



IF YOU'D LIKE TO LEARN MORE ABOUT HOW YOU CAN BE A SPONSOR, CALL 614.447.CREW.

# **2011 COLUMBUS CREW MEDIA GUIDE**

#### **COLUMBUS CREW**

One Black & Gold Blvd.
Columbus, OH 43211
Phone: (614) 447-2739 (CREW)
Fax: (614) 447-4109
TheCrew.com
Blog: BlackandGoldStandard.com
Twitter: twitter.com/Columbus\_Crew
Facebook: facebook.com/columbuscrew



INE CKEW	
Crew Directory and Staff	2
Remembering Our Founder Lamar Hunt	
Investor-Operator Clark K. Hunt	6
Ron Pizzuti and Local Investors	
HSG President John Wagner	
General Manager Mark McCullers	
Technical Director Brian Bliss	
Head Coach Robert Warzycha	10
Assistant Coaches	
Team Staff	
Crew Youth Development	13
Crew History	
Important Dates in Crew History	20
Crew Broadcast Information	28
Crew Name, Logos and Mascot.	
Crew in the Community, Crew Foundation	30
The Birth of Columbus Crew Stadium.	31
Crew Stadium Highlights	32
Crew Training Center at Obetz	
Columbus, Ohio	32

#### CDEW DI AVEDO

CREW FLAILRS	
Crew Head Shots	36
Crew Roster	38
How the Crew was Built	39
Pronunciation Guide	39
Crew Player Bios	40

2010 SI	EASON IN REVIEW	
	Results	
2010 Regula	ar Season Statistics	
2010 Stats-c	ıt-a-Glance	70
2010 Game	-by-Game	77
2010 Crew	Playoff Statistics	79
2010 Crew	Playoff Statistics at a Glance	80
2010 CON	CACAF Champions League Statistics	8
2010 U.S. C	pen Cup Statistics	82
2010 Crew	ineups	83
2010 Crew	Box Scores	85

#### **CREW HISTORY**

All-Time Records vs. MLS Opponents	88
All-Time Results	
All-Time MLS Crew Coaching Records	94
All-Time Regular Season Statistics	95
All-Time Regular Season Statistics at a Glance	98
All-Time Playoff Statistics	
All-Time Playoff Statistics at a Glance	
Lamar Hunt U.S. Open Cup	
All-Time Crew U.S. Open Cup Statistics	
All-Time Crew Open Cup Results	
All-Time Lineups	106
All-Time Award Winners	
All-Time Attendance	129
Crew Firsts	
Crew Draft History	131
All-Time Player Register	133
Condensed Player Register	

#### CREW RECORDS

Regular Season Team Records	162
Regular Season Individual Records.	167
Playoff Team Records	173
Playoff Individual Records	177
Crew Yearly Leaders	181
Bia Game Performances	

MAJOR LEAGUE SOCCER	
MLS Directory	192
2011 Player Rules and Regulations	193
MLS League Schedule & National TV	196
2010 MLS Standings, Playoffs, Statistical Leaders	199
Chicago Fire	200
D.C. United	202
Houston Dynamo	204
New England Revolution	206
New York Red Bulls	208
Philadelphia Union	210
Sporting Kansas City	211
Toronto FC	213
Chivas USA	214
Colorado Rapids	215
FC Dallas	217
Los Angeles Galaxy	218
Portland Timbers	220
Real Salt Lake	221
San Jose Earthquakes	222
Seattle Sounders FC	224
Vancouver Whitecaps	225

#### CREW MEDIA INFORMATION

THE THE PIRE IN THE PROPERTY OF THE PERSON O	
Crew on the Road	229
Key Media List	230
2011 Crew Schedule	

### CREDITS

Editors	Dave Stephany
Editorial Assistance	Anne Anderson
Page Design & Layout	
Cover Design	Ryan Partnership
	Jamie Sabau, Getty Images,
	Greg Bartram, Better Image Photography

WORK HARD. PLAY HARDER.



# **COLUMBUS CREW DIRECTORY**

CREW ADMINISTRATIVE STA	EE
President & General Manager	
Sr. VP, Sales and Marketing	
VP, Soccer Business Development/Executive	
Crew Juniors	
VP, Operations	
VP, Finance & Administration	
VP, Corporate Partnerships	Chris Previte
Sr. Director, Corporate Partnerships	
Sr. Director, Ticket Sales	David Melfi
Sr. Director, Stadium Business Development	Ryan Smith
Sr. Director, Communications & Community	Relations/
Executive Director, CSF	Dave Stephany
Director, Ticket Services	Carrie Harris
Director, Marketing & Promotions	
Director, Event Services	Amber Louck
Director, Soccer Business Development	Jeremy Parkins
Director, Partnership Relations	
Director, Stadium Grounds	
Director, Hispanic Business Development	
Director of Coaching, Crew Juniors	
Director of Coaching, Phoenix Crew Juniors.	Inman Eigla
Assistant to the Technical Director	
Digital Content Editor	
Merchandise Manager	
Communications Manager	
Community Relations Manager/Developmer	nt & Program
Specialist, CSF	
Advertising & Promotions Manager	
Hispanic Business Development Coordinator	rOlga Christina Kooi
Partnership Activation Coordinator	
Fan Development Coordinator	
Staff Accountant	
Maintenance Supervisor	
Facility/Event Services Coordinator	
Assistant Director of Stadium Grounds	
Groundskeeper	Ben Jackson
Assistant to the President/GM	Breanne Richey
Assistant to the Vice Presidents	Anne Barber
First Impressions Coordinator	Anne Anderson
Senior Account Executive	
Soccer Ticket Sales Manager	
Corporate Ticket Sales Manager	
Sales Coordinator	
Account Executives	
	, , , , , , , , , , , , , , , , , , , ,

Ticket Services Manager Ticket Services Coordinator Database Manager	Leeana Russell, Melanie Seiser, "John Sperry, Nick Volsko, Nick White Jason Decker Michelle Silm Jonathan Elson "Scott Bolster
Columbus Investors	The Hunt Family Ron Pizzuti and local investors John Wagner

TEAM STAFF				
	T.F. 6	_	CT	
	H = #	A MA		

TEAM STAFF	
Technical Director	Brian Bliss
Head Coach	Robert Warzycha
Assistant Coaches	Ricardo Iribarren,
	Mike Lapper, Vadim Kirillov
Strength and Fitness Coach:	
Director, Team Operations	Tucker Walther
Head Athletic Trainer	
Assistant Athletic Trainer	Skylar Richards
Equipment Manager	
Massage Therapist	Janet Diebley
Team Doctors	Pete Edwards M.D., Scott Johnson M.D.,
	Scott Van Steyn M.D., Roger Wilt M.D.
	Dr. Thomas Corbin
Team Dentist	Herb Postle, D.D.S.

#### SUPPORT STAFF

Public Address Announcer	Todd Bell
Crew Radio	English: 610 WTVN (AM);
	Spanish: La Mega 103.1 FM
	English: Neil Sika, John Bluem
	. Spanish: Carlos Cordova, Benny Pietrangelo
	Ohio News Network (ONN)
	Dwight Burgess, Duncan Oughton
	Steve Haller, Joe Merth, Dan Nelson

# CREW TRAINING CENTER AT OBETZ 4153 Alum Creek Dr. Obetz, OH 43207 Phone: (614) 492-1283 fux: (614) 492-1512



THE CREW

# **COLUMBUS CREW STAFF**



















































WORK HARD. PLAY HARDER.



### REMEMBERING OUR FOUNDER **LAMAR HUNT**

The Columbus Crew, Major League Soccer and the American sports community at large lost a true treasure on Dec. 13, 2006 when Crew Founder Lamar Hunt passed away peacefully at the age of 74, following a long, valiant battle with prostate cancel

He is survived by his wife, Norma, their four children, Lamar, Jr., Sharron Munson, Clark and Daniel, and 14 grandchildren. To honor his memory, in conjunction with the Hunt family, the Crew

developed Founder's Park, which was dedicated on July 7, 2007 The memorial tribute replaced Monument Park just south of the Crew Kicker Plaza. It incorporated the existing plaque-on-rock monuments conceived by Hunt and now features a new layout and landscape design, which was one of his interests.

Recognized as one of the greatest sports visionaries in American history, Hunt helped pioneer pro soccer in this country and his contributions to the sport have had a major impact on the sports landscape in the U.S. Bitten by the soccer bug during the 1966 FIFA World Cup, he attended every ensuing World Cup, with the exception of 1978 and 2006. In 2002, he witnessed at least part of a tournament match in each of the 20 venues spread across the co-hosting countries of South Korea and Japan. He served as the cochairman of the Dallas World Cup



Host Committee in 1994.
In 1967, Hunt became an original investor in the Dallas Tornado Soccer Club, in what was known as the United Soccer Association for one season and then the North American Soccer League starting in 1968. In 1971, Hunt won his first professional soccer championship when the Tornado defeated the Atlanta Chiefs, A model franchise during its 14 years, the organization and its legacy was an early catalyst in the development of the game, placing North Texas at the forefront of the American youth soccer explosion

The Hunt family once again stepped to the forefront of U.S. soccer in 1996 by becoming a charter investor in Major League Soccer. Lamar was joined by his son, Clark, in the Hunt Sports Group as MLS was created with a unique single-entity operating structure, in which investors own an interest in the league in addition to individual teams. The Hunts were the original investor-operators of both the Crew and the Kansas City Wizards.

Hunt made his greatest contribution to soccer in this country in 1998-99, when he funded the construction of Crew Stadium, the first major-league stadium built specifically for soccer in the United



Clark, Norma and Dan Hunt (I-r) at the ceremonial unveiling of the statue of their late husband and father, Crew Founder Lamar Hunt, in Crew Stadium's Founder's Park on Aug. 28, 2010.

States. The stadium broke ground on Aug. 14, 1998 and was built in just nine months and one day, opening on May 15, 1999 to a sold-out, overflow crowd of 24,741.

In recognition, Hunt was awarded the National Soccer Hall of Fame Medal of Honor that year, becoming just the second person to receive the medal reserved for extraordinary individuals whose positive contributions to soccer at

the national level affected the course of soccer history in the United

He also saw the U.S. Open Cup tournament renamed in his honor in 1999. The Lamar Hunt U.S. Open Cup, recognized as U.S. Soccer's National Championship, is an annual competition open to all amateur and professional soccer teams affiliated with U.S. Soccer Dating back to 1914, the single-elimination tournament is the oldest annual team tournament in U.S. sports history.

Hunt's MLS teams won three championships in his lifetime - the Crew's 2002 U.S. Open Cup title and Kansas City's MLS Cup 2000 and 2004 U.S. Open Cup crowns.

After taking over the operations of Dallas in 2003, Hunt's youngest son, Dan, joined Hunt Sports Group. HSG made soccer history again with the construction of Pizza Hut Park in Frisco, Texas, n 2004-05. It has the distinction of being the first soccer stadium built through a coordination of both private and public funds and has become the model for soccer-specific stadiums in the United States.

Following the 2004 season, Hunt was presented the Commissioner's Award by MLS Commissioner Don Garber for being one of the league's founding fathers, as well as a man who championed soccer in the United States for nearly 40 years. In 2005, the U.S. Soccer Foundation, the major charitable arm of socce in the United States, presented Hunt with the Foundation's Lifetime Achievement Award.

As far back as 1982, Hunt was honored for his efforts to help establish pro soccer in America by being inducted into the National Soccer Hall of Fame in Oneonta, N.Y. Hunt has also been inducted into both the Pro Football Hall of Fame and the International Tennis Hall of Fame, as well as the sports halls of fame of both Missouri and

Hunt is perhaps best known for helping make pro football history in 1960 by founding and organizing the American Football League and with innumerable subsequent contributions. The Founder of the Kansas City Chiefs, he has been credited with coining the term "Super Bowl" – a game his Chiefs won in 1970. He was the AFL's principal negotiator in the merger talks with the NFL and the AFC championship trophy bears his name

Appropriately nicknamed "Games" during his childhood, his love of sports was his true passion, an enthusiasm which led to his involvement in six different professional sports leagues and seven sports franchises.

Hunt was born on Aug. 2, 1932 in El Dorado, Ark., and graduated from SMU with a B.S. in Geology in 1956. While at SMU, he was a reserve end on the varsity football team. Hunt was an avid supporter of his alma mater and was an annual fixture at the Cotton Bowl. He and his wife, Norma, were also involved in numerous philanthropic and civic efforts.



WORK HARD. PLAY HARDER.

### **CLARK K. HUNT**

**INVESTOR-OPERATOR** 

A founding investor-operator of Major League Soccer, Clark Hunt remains one of the most innovative and influential members of the MLS Board of Governors. As chairman of the Hunt Sports Group, Hunt oversees the operations of the Hunt family's two MLS interests – the

Columbus Crew and FC Dallas. Son of the late American sports pioneer Lamar Hunt, Clark Hunt shares his father's passion for soccer and the family's vision for the sport's success in the United States. At Lamar's request, Clark engaged in the formative discussions for MLS lending his proven business acumen to the league's financial structure. Now in its 16th season, MLS has earned a stake in the landscape of professional sports and is well-positioned for future growth. In 1999, Clark Hunt



In 1999, Clark Hunt worked closely his with

father to construct the first "soccer-specific stadium" in the United States in Columbus. Realizing the vision of Lamar Hunt, the debut of professional soccer at Columbus Crew Stadium on May 15, 1999, represented a pivotal moment in the history of MLS and solidified the



long-term viability of soccer in the United States. Six years later, in 2005, Hunt Sports Group unveiled Pizza Hut Park, a 145-acre soccer complex in Frisco, Texas, and the home of FC Dallas.

complex in Frisco, lexas, and the home of PC Dallas.

With its 17 tournament-grade fields, permanent event stage and first-class design, Pizza Hut Park became the model for soccer-specific stadiums in North America. By the 2007 season, less than a decade after the inaugural match in Crew Stadium, more than half of all MLS teams had a soccer-specific stadium to call home – a credit to the vision of Lamar Hunt and leadership of the Hunt Sports Group.

As stadium construction, new investment, player development and a broadening fan base continue to shape the soccer marketplace in North America, Clark Hunt is intimately involved in the development and direction of MLS. Hunt currently serves as one of four members of the MLS Board of Governors appointed to Commissioner Don Garber's Executive Committee. He is also a member of the Competition Committee as well as the league's Labor and Philanthropy Committees.

In addition to his roles in MLS, Hunt is also a respected voice in the National Football League. Now is in his sixth year as Chairman of the Board of the Kansas City Chiefs, the storied franchise founded by his father, he is currently directing the expansion and renovation of the iconic Arrowhead Stadium – an extensive modernization project to keep Kansas City the "home of the Chiefs" for decades to come.

in 2006, Hunt was one of eight NFL owners to serve on the Commissioner Search Committee which recommended Commissioner Reger Goodell as the successor to then-Commissioner Paul Tagliabue. In 2007, Goodell appointed Hunt to the NFL's Digital Media and International Committees, as well as the Executive Committee of the NFL Management Council.

Hunt graduated first in his class at Southern Methodist University in 1987, earning a degree in business administration with a concentration in finance. He was a two-time recipient of the university's highest accademic honor, the Provost Award for Outstanding Scholar. While at SMU, he was also a four-year letterman on the Mustangs nationally ranked soccer team, earning first-team Academic All-America honors as a junior and senior and serving as a tri-captain his final season. He was recognized as one of the SMU Cox School of Business Outstanding Young Alumni in 2004 and, in 2005, he was appointed to the Cox School Executive Board of Trustees. Hunt currently serves on the SMU Board of Trustees. Hunt and his wife, the former Tavia Shackles of Kansas City, are

Hunt and his wife, the former Tavia Shackles of Kansas City, are involved in numerous philanthropic efforts. In 2004, the Hunts were part of the grassroots effort behind the formation of Lift Up America — an organization that facilitates widespread compassion and giving through strategic partnerships with corporations and sports teams. Since that time, more than 30 teams have partnered with Lift Up America, and corporations like Cinemark Theaters, Interstate Batteries and Tyson Foods have helped the organization distribute millions of pounds of food and countless other services to people in need

Clark Knobel Hunt was born on February 19, 1965 and graduated from the St. Mark's School of Dallas in 1983. The Hunts have three children – Gracelyn, Knobel and Ava.

# RON PIZZUTI

**INVESTOR-OPERATOR** 

Ronald A. Pizzuti and Pizzuti Sports Limited head a roster of local investors that includes Benlucas Limited, John G. Hondros, George Jenkins, Diane Keeler, Elizabeth Krumm, John P. McConnell, Joseph Milano Jr., Mark R. Mitchell, Michael T. Radcliffe, Riverside Sports Medicine Inc., TCS Limited Partnership, William White and Wolfe Enterprises Inc.

Pizzuti is Chairman and Chief Executive Officer of The Pizzuti Companies, one of the nation's leading real estate development firms. Headquartered in Columbus, Ohio, Pizzuti has offices in



Chicago and Orlando. Pizzuti's leadership has guided The Pizzuti Companies to planned, steady growth during the past 35 years. He oversees the company's daily perations and focuses on building and maintaining one of the industry's top teams of real estate professionals

Pizzuti founded the firm in 1976 after a successful career in retailing, which included executive positions at Feder-ated Department Stores and The Limited, Inc. Today, The izzuti Companies develops nstitutional-grade office, indus-

trial and mixed-use projects throughout the Midwest and Southeast and provides portfolio development, asset and property management, and investment services which stress quality leadership, innovation and attention to aesthetics. One notable example is SouthPark, a master-planned industrial park located in Grove City, Ohio, known for its beautiful park-like campus

with more than 4 million square feet of industrial buildings.

Pizzuti has expanded its portfolio to include well over 40 million square feet of development valued at more than \$1 billion nationwide, and its clients include Fortune 500 companies, as well as numerous national and international businesses.

In recent years, Pizzuti is best known locally for his work on Miranova, a \$150 million project designed by Arquitectonica along the Scioto River. Miranova is a mixed-use development featuring a Luxury high-rise condominium tower with more than 100 residences, a 242,000-square-foot Class A office building, a signature restaurant, service retail and a 750-car parking garage. Miranova has served as a catalyst for future downtown development.

A native of Kent, Ohio, Pizzuti is a 1962 graduate of Kent State

University, where he earned a bachelor's degree in Business Administration. He was awarded an Honorary Doctorate from Columbus College of Art and Design in 2000. An industry leader, Pizzuti is a licensed real estate broker in Ohio

and active member of numerous national and local real estate industry associations, including the National Association of Industrial and Office Properties (NAIOP) and the Columbus Board of Realtors.

In the community, Pizzuti has served as President of the Board of Trustees for the Columbus Museum of Art and presently serves on the Board of the Wexner Center Foundation. In addition, he served as chairman for both the Board of Trustees of Kent State University and the Columbus Symphony Orchestra.

In 1993, at the request of then-Columbus Mayor Lashutka, Pizzuti led an effort to attract major-league sports to Columbus and was successful in securing Major League Soccer (Crew) and National Hockey League (Blue Jackets) franchises. Pizzuti is a past Chairman of the Ohio Cultural Facilities Commission.

In February of 2000, the Greater Columbus Chamber of Commerce awarded Pizzuti its top honor, the Columbus Award, for his many years of service to the community. Pizzuti and his wife, Ann, received the American Red Cross of Greater Columbus' 2007 Humanitarian of the Year Award for their leadership and active roles in the positive development of the community.

Ron and Ann Pizzuti have three children and four grandchildren.

### JOHN WAGNER PRESIDENT, HSG

John Wagner serves as President of Hunt Sports Group, which is the management company responsible for overseeing certain Hunt family sports investments, including the Columbus Crew and Columbus Crew Stadium.

A member of the Major League Soccer and Soccer United Marketing Board of Governors, Wagner also serves on the league's Audit and Finance Committee and Business Development Committee.



During his years in public accounting, he managed a joint venture between Hunt Sports Group and Coopers and Lybrand, wherein the joint venture provided consultation on matters of state income tax jurisdictions for the NFL, NBA, NHL and applicable players unions to develop uniformity and efficiency in the complex area of professional

athletes' non-resident income tax filings. Wagner earned his Bachelor of Science Degree at the University of South Dakota and completed his MBA degree at the University of Missouri-Kansas City in 1986. He resides in Southlake, Texas, a Dalls-Fort Worth suburb, with his wife, Nancy, and their three children, Taylor, Amanda and Parker,





# MARK McCULLERS PRESIDENT & GENERAL MANAGER

In the midst of the most successful period in club history, Mark McCullers is in his seventh full season as General Manager of the Columbus Crew and fourth as its President. Over 12 years of dedicated service to the organization began in December 1998 when he came to Columbus to oversee the development of Crew Stadium, the first majorleague stadium built specifically for soccer in the U.S. In January 2001, he was promoted to Executive Vice President, before becoming

the Crew's third General Manager in July 2004 and President in May 2008. Under McCullers' vision,

Under McCullers' vision, the Crew's mandate has been to establish and sustain a league leadership role in every aspect of club operations. It has reached the pinnacle on the competition side, winning three MLS Supporters' Shield titles in the last seven seasons and storming to its first MLS Cup championship in 2008, with a 177-6 record and club-record 57 points. The back-to-back Shields in 2008 and 2009 marked just the second time in league

history that feat has been achieved. The Crew also became just the second MLS club to advance to the CONCACAF Champions League championship round in the 2009/10 tournament and did so again in

The dream 2008 season, in which the Crew became the first club in six years to claim the Shield-Cup double, capped a three-year rebuilding plan that was sparked by the audacious signing of Argentine superstar Guillermo Barros Schelotto in 2007, a move that has brought the club increased international attention and raised its profile on the global soccer stage.

on the global soccer stage.

McCullers initiated the launch of the organization's youth development program, which includes the Crew Soccer Academy, Crew Juniors and Crew Juniors affiliates. It was ranked No. 8 in the country by Soccer America in 2010, on the strength of U-20 and U-19 national championships. In fulfilling Major League Soccer's youth development mandate, the Crew has established a youth player experience unparalleled in its region, punctuated by the elite Crew Soccer Academy, the professional club's no-fee player development arm that implements a curriculum developed by the Crew technical staff.

One of McCullers' first strategic initiatives was a comprehensive and innovative promotional, marketing and player development agreement with the Ohio South Youth Soccer Association that continues to provide the Crew with a multifaceted platform to consistently communicate with the region's considerable youth soccer programs. That model is being expanded into the development of a network of regional youth soccer partnerships, which supports the club's overall regional brand vision.

McCullers' commitment to soccer's tremendous grassroots strength is paying dividends across the club's various business interests. ONN retains local TV rights and will broadcast 32 Crew regular-season matches in 2011, ensuring that all 34 games are again available either statewide or nationally, and its weekly show CrewXtra returns for a third season. Resulting from the club's partnership with dominant radio property Clear Channel Entertainment, the Crew is in its fourth season on flagship radio station News, Talk 610 WTVN, which is one of the area's top-rated stations.

McCullers has driven numerous stadium development projects during his tenure and the permanent amphitheatre-style stage completed in 2008 makes Crew Stadium one of the region's top summer outdoor concert venues.

McCullers' leadership and vision has quickly transformed the Crew into a sports and entertainment property with greater depth and capacity, with compelling new ideas and projects still on the horizon. Throughout his 20-year career, McCullers has maintained a taste

I hroughout his 20-year career, McCullers has maintained a taste for high-impact projects, and facility improvements remain a priority. On that agenda is working with local officials to prioritize upgrades to the Crew Stadium site to positively reflect on the multitude of visitors to the OEC campus and functionally service the entire complex of facilities. A diligent and lengthy quest to secure state funding for parking lot upgrades has borne fruit, with a \$5 million improvement project completed in 2010.

McCullers' appointment as General Manager in July 2004 coincided with the beginning of the club's 18-game unbeaten streak to end that season, in which it won the Supporter's Shield for the first time. The league-record unbeaten streak, which still stands, was ultimately extended to 19 games (9-0-10).

As General Manager of Crew Stadium, opened on May 15, 1999, McCullers was a key contributor in the historic venue's development and construction and he has been instrumental in luring a succession of marquee events to the facility. Among them are six World Cup Qualifiers, including the coveted USA/Mexico final-round qualifier in each of the last three cycles (2001, 2005 and 2009), the 2003 FIFA Women's World Cup, the 2000 and 2005 MLS All-Star Games, MLS Cup 2001 and the 2001 and 2003 NCAA Men's College Cups.

Prior to joining the Crew, McCullers served nine years at the D.C. Sports and Entertainment Commission, first as Event Manager for RFK Stadium and the D.C. Armory and then as Assistant Stadium Manager at RFK, During his career at RFK, he helped produce some of the most significant soccer events held in the U.S., including the 1994 World Cup, 1996 Olympic Soccer and MLS Cup 1997.

McCullers oversees the efforts of the club's charitable arm, the Crew Soccer Foundation, as President of its Board of Directors. He also serves on the Boards of the Buckeye Ranch Foundation, Nationwide Children's Hospital Foundation, Recreation Unlimited Foundation and Experience Columbus, as well as the Greater Columbus Sports Commission Advisory Board.



Mark McCullers with first-round selection Justin Meram and Crew head coach Robert Warzycha at the 2011 MLS SuperDraft.

### **BRIAN BLISS TECHNICAL DIRECTOR**

Former Crew defender Brian Bliss is in his fourth season as the club's Technical Director, having been the first person ever appointed to the post on Jan. 29, 2008.

The 45-year-old Bliss primarily supports President & General Manager Mark McCullers and head coach Robert Warzycha and the senior coaching staff in the management of player-personnel matters, player assessment and domestic and international scouting. Additionally, Bliss continues to play a significant role in the ongoing develop-ment of the Crew Soccer Academy program and the Crew's youth player-development curriculum.

In fact, he was the head coach of the club's remarkable



youth National Championship double in 2010, guiding both the U-19s to victory in the prestigious McGuire Cup and the U-20s to the United Soccer Leagues Super 20s league title.

A member of the Crew from 1996-97, when he scored two goals is all the control of the Crew from 1996-97.

in 31 games, Bliss has enjoyed a 22-year career in professional

A member of the 1990 U.S. World Cup team, Bliss earned 33 caps with the U.S. National Team overall, from 1984-95, tallying two goals. He also played in the 1995 Copa America tournament and represented the U.S. at the 1988 Olympic Games in Seoul, Korea.

His playing career culminated with Major League Soccer's first three seasons, where he scored two goals and added a pair of assists in 50 MLS games with the Crew, MetroStars and Wizards from 1996-98.

Bliss, who holds a U.S. Soccer Federation 'A' Coaching License, began his coaching career in 1999 as head coach of the A-League's Connecticut Wolves, which he guided to a 22-point improvement

that season.

He then returned to Kansas City, where he served as a Wizards assistant coach from 2000-July 2006 and as interim coach from July-Dec. 2006. During his tenure in K.C., the club won MLS Cup and the Supporteris Shield in 2000 and the 2004 U.S. Open Cup.
Following his long tenure with the Wizards, he spent 2007 as the Director of Coaching for the Kansas State Youth Soccer Association Prior to MLS, Bliss played for Carl Zeiss Jena (1992-95),
Chemnitzer FC (1991-92) and Energie Cottbus (1991) of the German Second Division, Boston Bolts (1990) and Albany Capitals (1989) of the APSI and Claveland Farre of MISI (1987-88)

the APSL and Cleveland Force of MISL (1987-88).

Anotive of Rochester, N.Y., Bliss played collegiately at Southern Connecticut State University, where he earned a B.S. in Economics. He and his wife, Jacki, have two children, daughter Stella and son

# **ROBERT WARZYCHA**

Robert Warzycha is now in his third full season as the Crew's



head coach. One of the Crew's all-time greats on the field, he is now in his 10th staff overall.

In his superlative first full eason at the helm, Warzycha uided the Crew to the 2009 Supporters' Shield title, with a 13.7-10 record, and into the championship round of the 2009-10 CONCACAF Chamions League. In recognition f his efforts, he was named a alist for 2009 MLS Coach of Year honors

Warzycha followed that up tith a 50-point campaign in 2010 (14-8-8) and advance-

ment to the CONCACAF Champions League Quarterfinals for a

second straight season.

In the midst of his tenure as an assistant coach, Warzycha distinguished himself during a 16-game stint as the Crew's interim head coach from July 12, 2005 through the end of that season. Warzycha took over a 4-10-2 team and went 7-6-3 the rest of the way, including and impressive 4-4-2 mark on the road.

Following that season he accepted the club's offer to remain on staff as Sigi Schmid's top assistant – in so doing becoming the first Crew assistant ever to sign a multi-year contract – and he played an instrumental role the process that resulted in the club's 2008 Support ers' Shield and MLS Cup championship season.

Warzycha's retirement following the 2002 season capped a highly decorated, 16-year playing career.

A native of Siemkowice, Poland, Warzycha (pronounced var-ZEE-hah) joined the Crew during its inaugural 1996 season and he remains the club's all-time career assists leader, with 61, while ranking fifth in games played (160) and fourth in points (99). He added 19 cook is exclusive season and read fisched with two peaks and income. goals in regular-season play and finished with two goals and nine assists in 17 career playoff games.

One of the more successful international signings in MLS history,

Warzycha was a two-time MLS All-Star and the Crew's team MVP in 2000. He is perhaps best remembered for his set-piece proficiency. He spent the 2002 U.S. Open Cup championship season as a player/assistant coach, before moving to the sidelines full-time in 2003.

Prior to joining the Crew, Warzycha made 47 appearances with the Polish National Team from 1988-95 and enjoyed a three-year stint with Everton of the English Premier League (1991-94), among many career highlights that also included time the Polish and Hungarian

Warzycha was born on Aug. 20, 1963. He and his wife, Eliza, now naturalized U.S. citizens, have three children, sons Konrad and Bartosz and daughter Olivia. Konrad currently plays for Sporting



(OT/PK)	Away	(OT/PK)
(0-1)	0-0-0	(0-0)
(0-0)	0-0-1	(0-1)
(0-0)	1-1-0	(1-0)
(0-1)	1-1-1	(1-1)

#### WARZYCHA'S COACHING RECORDS

All-Time ML	s kegular season			
Year	Team	Overall	Home	Away
2005	Columbus Crew (MLS)	7-6-3	3-2-1	4-4-2
2009	Columbus Crew (MLS)	13-7-10	9-2-4	4-5-6
2010	Columbus Crew (MLS)	14-8-8	10-3-2	4-5-6
Totals	(, ,	34-21-21	22-7-7	12-14-14
All-Time COI	NCACAF Champions League			
Year	Team	Overall	Home	Away
2009/10	Columbus Crew (MLS)	2-3-3	1-1-2	1-2-1
2010/11	Columbus Crew (MLS)	4-2-0	3-0-0	1-2-0
Totals	• •	6-5-3	4-1-2	2-4-1
All-Time U.S	. Open Cup			
Year	Team	Overall	(OT/PK)	Home
2005	Columbus Crew (MLS)	0-1-0	(0-1)	0-1-0
2009	Columbus Crew (MLS)	0-0-1	(0-1)	0-0-0
2010	Columbus Crew (MLS)	3-1-0	(1-0)	2-0-0
Totals		3-2-1	(1-2)	2-1-0
All-Time Rec	ords		w	ı
All-Time Reg	ular-Season Record		34	21
	nposite Record (incl. CCL, USOC)		43	28

### ASSISTANT COACHES

#### **RICARDO IRIBARREN**

Assistant Coach

Former Crew defender Ricardo Iribarren is in his third season as a member of the Crew's coach-

ing staff. The La Plata, Argentina, native (whose name is pronounced ee-REE-bah-RAIN) boasts 25 years of playing and coaching experience, most recently serving as the head coach and director of soccer for the American School Foundation in Mexico City.

Iribarren's coaching experience also includes serving as technical director and head coach for the Pittsburgh Riverhounds (USL1/ USL2) from 2003-05 and head coach of Chatham College's (Pa.)

women's team from 2001-03, as well as a number of posts at the high school and youth levels. Iribarren's Riverhounds teams went 35-16-4 overall, including a USL2-best 17:2-1 regularseason mark in 2004. During that year the Riverhounds won 17 matces in a row. Iribarren enjoyed a 17-year playing career that included stints in Ar

gentina, with Estudiantes, Belgrano and Almagro, and Ecuador, with Liga Deportiva Universitaria.

He joined the Crew during its inaugural 1996 season and returned in 1998, notching a goal and four assists in 49 games in Black & Gold overall. Stints with the Milwaukee Rampage (A-League), Dallas Burn (MLS) and Pittsburgh Riverhounds (A-League) followed. He retired upon being named Pittsburgh's head coach in July 2003. Iribarren, who became a naturalized U.S. citizen on Jan. 25 2011,

holds coaching licenses from the U.S., Argentine and Mexican federations and graduated with a degree in Economics from Universidad Nacional de La Plata in 1990. Born Nov. 2, 1967, he and his wife, Evie, have three children, Milena, Blas and Jeremias.

### **MIKE LAPPER**

Former Crew defender Mike Lapper is in his seventh year as a

member of the club's coaching staff.

Upon his retirement in July 2002, Lapper joined the Crew front office as Director of Soccer Business Development, a role he held through 2007 in which he ran

the organization's camp and clinic business. He joined the coaching staff concurrently in 2005.

A U.S. World Cup and Olympic Team veteran, Lapper earned his USSF "A" coaching license in January 2006. He has also coached in the national team program, serving as an assistant with the U.S. Under-20 National Team that competed at the 2005 FIFA World Youth Championship in Holland.

A hard-nosed defender

VfL Wolfsburg (Germany) and Southend (England). He played in college at perennial power UCLA, where he was a member of the Bruins' 1990 NCAA championship team and earned first-team All-America accolades in 1991

A native of Huntington Beach, Calif., Lapper was born on Aug. 28, 1970. He and his wife, Tara, have two sons, Kyle and Tyler.

### **VADIM KIRILLOV**

Vadim Kirillov is in his fifth season as the Crew's goalkeeper coach. He came to Columbus from the Metro New York area, where he was the goalkeepers coach for the MetroStars/New York Red Bulls reserves and youth devel-opment teams that competed the USL Super Y-League from 2005-06

At the same time, he an assistant coach at Adelphi University (Garden City, N.Y.), which in 2006 earned its first berth in the NCAA Division I tournament since 1992.


A native of Moscow and former player in the Soviet Union's Premier League, Kirillov coached goalkeepers of the U-14 U.S. National Team, ODP U.S. Region 1 club and ODP New Jersey state team.

Kirillov was born on Sept. 9, 1964 and holds a Master's degree in

Political and Economical Science from Moscow State University in Russia.









### **TEAM STAFF**



MIKE TREMBLE Strength & Fitness Couch

Mike Tremble is in his second season as the Crew's Strength & Fitness Coach, joining the Crew from Boston University's athletic department, where he served as a strength and conditioning graduate assistant coach for programs including men's soccer. He previously served as strength and conditioning coach for the Western Mass Pioneers of the United Soccer Leagues Second Division in 2007.

Tremble was responsible for designing and implementing strength and conditioning programs for BU's women's golf and men's and women's swimming and diving programs, in addition to men's soccer. While there, he worked toward his Master's of Education, with a concentration in coach education, and he expected to complete course work toward his Master's degree in the spring of 2010. He earned his undergraduate degree in Applied Exercise Science at Springfield College [Mass.].

Tremble also served as a strength and conditioning intern with the University of Texas basketball program from 2007-08. He also served as a performance trainer for Mike Boyle Strength and Conditioning in Boston, where he was responsible for coaching group-based training sessions.



DAVID LAGOW
Head Athletic Trainer

David Lagow is in his second season with the Crew. He previously served as head athletic trainer for the Charleston Battery (USL-1) from 2008 until he joined the Crew in 2010. He is a current member of U.S. Soccer's athletic trainer pool. He served as Athletic Trainer for the full U.S. Men's National Team during 2010 World Cup qualifying, friendly matches, 2007 CONCACAF Gold Cup and 2007 Copa America.

He has also provided athletic training services for U.S. Sand Soccer, U-23, U-20 and U-18 National Soccer teams, and in 2007 served as the Athletic Trainer for the U.S. Men's Beach Soccer National Team during that year's Beach Soccer World Cup.

Lagow also served as Assistant Athletic Trainer at Emory University (2005-2007) and the College of William and Mary (2003-2005). He received his Bachelor's degree in Physical Education from the College of Charleston in 2001 and his Masters in Physical Education from The Citadel where he also served as Resident Athletic Trainer from 2001-03. While in College, Lagow interned with the New York Knicks and the Atlanta Falcons. He resides in Columbus with his wife, Alison, and their dog Duke.



SKYLAR RICHARDS
Assistant Athletic Trainer

Skylar Richards is in his fifth season as the Crew's Assistant Athletic Trainer, after gaining experience with various organizations, including the Evansville Otters (Frontier League baseball), Indiana Athletic Training Association, Washington Nationals (MLB) and D.C. United (MLS).

Richards received his B.S. in Allielia Training from the University of Evansville, where he also served as the interim strength coach for a semester before becoming a football Athletic Training Graduate Assistant at the University of Akron, where he earned his Masters in Exercise Physiology. Richards is a certified strength

Richards is a certified strength and conditioning professional, certified massage therapist, and FMS specialist. Working closely with the rest of the athletic training and strength and fitness staffs, he focuses his skills on developing functional based injury prevention and performance programs, speaking at various athletic training seminars and coordinating the club's sports medicine interns.



**TUCKER WALTHER** 

Director, Team Operations
Tucker Walther is in his 11th
season with the Crew, having
been promoted to Director of Team
Operations following the 2009
campaign. Walther oversees all
of the team's preseason training
camps, team travel, scheduling
and administrative issues. He also
works closely with the technical
staff and players in the day-to-day

operation of the team.

Walther came to the Crew
from D.C. United as the club's
Equipment Manager in December
2000. While with D.C., he gained
experience in marketing, customer
relations, game-day operations
and equipment management.

and equipment management.
Following the 2004 season,
Walther was named the MLS
Kwik Goal Equipment Manager
of the Year. He has worked with
the league on MLS Cup 2000
and the 2005 Sierra Mist MLS
All-Star Game.

Simultaneous to his time with D.C. United, Walther worked for the U.S. Men's National Team and was also involved in ticket sales and game-day operations for the 1999 FIFA Women's World Cup at the Washington, D.C., venue.

Walther is a native of Ann Arbor, Mich., and earned a Bachelor of Science in Business Administration from Appalachian State University (Boone, N.C.).



### **RUSTY WUMMEL**

Equipment Manager Rusty Wummel is in his fifth season as the Crew's Equipment Manager.
Wummel came to Columbus after
spending the 2006 season as an assistant equipment manager with the Chicago Fire, a position he also held from 1999-2002.

In between, he was the New England Revolution's head equipment manager from 2003-05 and he was named the Kwik Goal MLS Equipment Manager of the Year following the 2005 campaign.

In December 2009, Wummel handled equipment duties on an 11-day Generation adidas trip to South Africa, during which the contingent had the opportunity to attend the draw for the 2010 FIFA World Cup. In August 2005, he had the distinction of being selected to travel to Spain as the equipment manager for the MLS Select team that took on worldpower Real Madrid at its famed Bernabeu Stadium.



#### PETE EDWARDS, MD

**Team Doctor** 

Dr. Pete Edwards is a proud member of the OhioHealth Sports Medicine Institute, the official healthcare provider of the Crew, and he has served the club as a team physician for all 15 seasons. A sports medicine physician and orthopedic surgeon at the Ohio Orthopedic Center of Excellence, he has also served the U.S. National Team program as a team physician over the years.

Dr. Edwards gained extensive sports experience in Oklahoma City, serving a fellowship with the Oklahoma Center for Athletes. The fellowship entailed being the team doctor for the Oklahoma City 89ers (the Texas Rangers AAA affiliate), the Okla-homa City Blazers of the Central Hockey League, and the Okla-homa City Slickers in the United Systems of Independent Soccer League (USISL).

Dr. Edwards is also an accomplished writer, having been published numerous times on the subject of sports rehabilitation, during his tenure as a team doc tor. He attended The Ohio State University as an undergraduate, then for graduate school and medical school, as well. He did his residency at West Virginia University Medical Center.

Doctors Scott Johnson, Scott Van Steyn, and Roger Wilt complete the staff.



#### **THOMAS CORBIN**

Team Chiropractor
Dr. Thomas Corbin has been the Official Chiropractor of the Columbus Crew since 2003. Dr. Corbin and Dr. Dean Haldeman opened Graceland Chiropractic in Clintonville in 2008. He has also worked with other Columbus teams, including the Columbus Destroyers, Columbus Comets and

Columbus Stars.
Dr. Corbin graduated from Findlay High School, where he was a goalkeeper on the soccer team recruited to play at Hiram College. While at Hiram, he received a Bachelor of Arts Degree in Finance and Accounting with a minor in Philosophy. Upon completion of his undergraduate degree, he furthered his education at National University earning a Bachelors of Science and a Doctorate Degree in Chiropractic. Dr. Corbin is a National Board Certified Chiropractic Physician as well as an Eagle Scout.



### **CREW YOUTH DEVELOPMENT**

At the foundation of the Crew's burgeoning youth development system, made up of the Crew Soccer Academy (CSA) and Crew Juniors, is the belief that the long-range success of the program is critical to the growth of soccer in the United States in general, and to the Crew in particular. Soccer America has recognized the club's efforts by ranking it No. 8 in the country in its annual youth club rankings in 2010, up from No. 23 in both 2008 and 2009

in both 2008 and 2009.
Directed by VP of Soccer Business
Development Andrew Arthurs, CSA and
Crew Juniors are committed to creating an
unparalleled environment for young players
by providing a truly unique experience and
aspirational model that includes access to
the finest coaches, competition and facilities
in the country. Former Crew midfielder Billy
Thompson serves as Crew Juniors Director
of Coaching, James Field is Phoenix Crew

Juniors DOC and Jeremy Parkins is Director of Soccer Business Development, while Technical Director Brian Bliss is heavily involved in youth development, in addition to the senior team.

Major League Soccer charted new territory among major professional sports leagues in the U.S. in 2006 by launching a league-mandated youth development initiative that enables - and incentivizes - teams to acquire, outside of the annual MLS SuperDraft, top young players that they've developed from their respective home territories, which is the State of Ohio in the Crew's case.

Crew Juniors is the critical base of the club's youth development pyramid, which consists of boys and girls teams from U-8 through U-20.

Given the size of the Crew's home territory, its model includes two local affiliates (Worthington Crew Juniors and Phoenix Crew Juniors), a Cincinnati offiliate (CUP Crew Juniors) and a regional partner in Michigan, the Grand Rapids Crew Juniors, which has enjoyed national success. Importantly, each affiliate shares the same vision, philosophy, curriculum and commitment to coaching continuing education - along with access to Crew coaches, players, and facilities.

The Crew Juniors base provides the opportunity to progress to the Crew Soccer Academy teams. Those teams are fully funded through the club's ownership group from coaching to gear, travel, accommodations and meals. With access to such facilities as Crew Stadium and the Crew Training Center at Obetz, along with a national caliber coaching staff, the goal is to provide the finest player development opportunity to up to the best 30 players in the state of Ohio in each age group, regardless of economic standing. They follow a schedule and system designed to replicate the senior team as much as possible, and participate in the LLS Soccer Development Academy.

the U.S. Soccer Development Academy.
In 2010, the club completed a remarkable double, winning National Championships at both the U-19 (McGuire Cup) and U-20 (USI Super-20 League) levels. In 2008, the 17/18s won their region with the fourth-best record in the nation and went unbeaten at the U.S. Development Academy National Finols, ultimately finishing third.


Finals, ultimately finishing third.

Dozens of Crew youth players have progressed to the collegiate ranks, and two were accorded prestigious national honors in 2010. Andrew Souders was named NSCAA/People to People Boys Youth Player of the Year and Wil Trapp was named NSCAA Boys High School Player of the Year.

Many of the players who have helped these teams succeed were developed by top local coaches and clubs and the Crew recognizes their critical role in developing players who can succeed at the Development Academy level.

Youth soccer in the United States is changing rapidly and MLS and U.S. Soccer committed to aligning and sharing their resources to enhance the quality of the player development process. The Crew's youth programs are positioned to be an innovative leader as that national landscape evalues.

More information on the Crew's youth development programs can be found at TheCrewYouth.com.



The Crew Juniors U-19s hoist the prestigious McGuire Cup in July 2010, celebrating the first of two national championships for the club that summer.

THE CREW

### **COLUMBUS CREW TEAM HISTORY**

#### The Beginning

On June 15, 1994, Columbus, Ohio, was introduced as the first of 10 inaugural Major League Soccer (MLS) clubs. With more than 11,500 season ticket deposits and plans to build a soccer-specific stadium, the decision to award a team to Ohio's capital city was an easy one.

Exactly four years and 11 months later, on May 15, 1999, the Crew forever etched its place in American sports history by christening Columbus Crew Stadium, the country's first major-league stadium built specifically for soccer. A standing-room only crowd of 24,741 looked on as the Crew defeated New England, 2-0, in what was hailed by then-MLS Commissioner Doug Logan as a "relaunching of the league."

In fact, the Crew has left behind a legacy of firsts on its way to establishing itself as one of the top organizations in Major League Soccer, both on and off the field.

Soccer, both on and off the field.

Born of the legacy of the 1994 World
Cup held in the United States, Major League
Soccer has harnessed the momentum of
what is widely considered to have been the
most successful World Cup in history. Not
only is MLS establishing itself as the fifth
major professional sports league in America,
but it also strives to create and sustain a
style of soccer that is both entertaining and
competitive on an international level.

#### 1996: Building The Foundation

The Crew's foundation began to take shape on February 6, 1996, when Columbus selected Brian McBride, a two-time All-American forward from Saint Louis University, with the first overall selection in the Inaugural MLS Draft.

Joining McBride on the first Crew roster was the team's first allocated player, international superstar Doctor Khumalo, arguably the most famous player ever to play for South Africa, and Brian Maisonneuve, the 1994 Hermann Trophy winner from Indiana University.

Playing its home matches at historic Ohio Stadium, the Crew kicked off its inaugural season at "The Horseshoe" against D.C. United in front of a crowd of 25,266. Using two McBride goals and great goalkeeping from Bo Oshoniyi, the Black & Gold cruised to the first victory in team history, blanking United 4-0.

The team's first season was a roller-coaster ride that saw the Crew endure the resignation of head coach Timo Liekoski 22 games into season. Despite that, the Crew was able to rally and go 9-1 in its last 10 games under interim coach Tom Fitzgerald. Joining Fitzgerald as a catalyst for the stretch run was goalkeeper Brad Friedel, who went 8-1 down the stretch. With the late-season surge, the Crew earned its first playoff berth.

On Sept. 25, the Crew hosted its first-ever playoff game, dropping a 2-0 decision to the Tampa Bay Mutiny. Although Columbus rallied to win Game 2, the Mutiny's home-field advantage proved to be

too much to overcome and the Black & Gold

were eliminated in three games.
Crew fans were also winners in 1996, as they were voted "best fans in the league" by USA Today. In its first season, the Crew averaged 18,950 per game and drew its single-game record crowd of 31,550 to the Sept. 15 regular-season finale, which ended in a 2-0 victory over the MetroStars.

In addition to being the best fans, the "Crew Experience" was graded an outstanding entertainment value by Gentleman Associates, an Indianapolis-based research firm that conducted such surveys in 1996.

#### 1997: First Appearance in the Conference Finals

The Crew kicked off its second season in March of 1997. Another up-and-down season saw The Crew advance to the East ern Conference Finals, where it fell to D.C. United, which went on to claim its second MIS Clur title in as many seasons.

MLS Cup title in as many seasons.

New to the team in 1997 were U.S.

National Team regulars Thomas Dooley
and Mike Lapper. Along with Friedel, they
formed the backbone of one of the league's
tan defenses.

The Crew completed the first two months of the season in first place, before a mid-season slide knocked it to fourth. Consistent with the team's hard-working image, Columbus was able to rebound late in the year, placing it in playoff contention. As the playoff race intensified, so did the Crew's play, as Coach Fitzgerald's squad captured victories in three of its final four games. The late run vaulted Columbus into third place in the Eastern Conference, up one spot from its finish in 1996.

The Crew's first-round series was a rematch of the previous year, but the result was dramatically different. The Crew turned the tables on the second-seeded Mutiny, gaining a measure of revenge for their first-round defeat in 1996 with a two-game sweep of Tampa Bay.

The upset gave the Crew its first ever playoff series victory and set the stage for the Eastern Conference Finals against D.C United.

The Conference Finals were a different story, as defending champ United put an end to the Crew's second MLS campaign, winning the series 2 games to 0.

#### 1998: A Soccer Stadium On The Horizon

As the 1998 season approached, the Crew's offseason was highlighted by player movement and the anticipation of plans for a new stadium

Perhaps the biggest change was star goalkeeper Brad Friedel's departure to Liverpool of the English Premier League. More than adequate replacements were found though, as U.S. National Team goalkeeper Juergen Sommer was lured from his English club team, Queens Park Rangers, and Mark Dougherty, MLS's all-time wins leader entering the 1998 season, was brought in from Tempa Bay.

In addition to player movement, the Crew's search for a stadium of its own continued to be a hot topic and a high priority. In May of 1997, the Crew witnessed the fall of Issue 1, a Franklin County proposal that would have provided the team with a downtown home. Then, on Feb. 10, 1998, City of Dublin voters rejected a proposal that would have provided a home for the Crew in their suburban community.

With renovations at Ohio Stadium scheduled to begin after the 1998 season, "America's Hardest Working Team" was confronting its biggest challenge to date: finding a new home for 1999.

So the most exciting news of 1998 had to be when the Ohio Expositions Commission voted 6:2 to approve the land lease for a soccer-specific stadium on the grounds of the Ohio Expo Center on May 12. The new stadium site cleared its last hurdle when then-Governor George Voinovich gave the project his stamp of approval on June 9. The Crew and its fans would finally have a home to call their own.

Plans for the site were officially unveiled on July 7 and the groundbreaking on August 14 featured then-MLS Commissioner Doug Logan, who announced that the Crew would host not only the MLS All-Star Game in 2000, but the MLS Cup in 2001.

On the field, another new mix of players would prove vital to the team's success in 1998, with the most significant addition between Stern John, a Trinidad & Tobago star who captured A-League Rookie of the Year honors in 1997.

The Crew was well represented at the 1998 World Cup in France, placing five players in the world's largest sporting event. Thomas Dooley, Brian McBride, Juergen Sommer and Brian Maisonneuve were all named to the U.S. National Team, while then-Crew midfielder Andy Williams played for his native Jamaica. Dooley captained the American squad, while McBride headed home the U.S.'s lone goal of the competition in a 2-1 loss to Iran.

The Crew's contributions to France '98 meant Columbus had to rely heavily on its depth, as the international players trained for and traveled to France through the heart of the Crew's MLS schedule. In their absence, Columbus went 3-4, with two of the losses coming via shootouts, and managed to stay in third place.

Using an array of lineups, the Crew even tually overtook the MetroStars for second place with a 3-0 victory over L.A. on Aug. 29. The team would later make a charge for first, before settling for a second place finish, which secured home-field advantage in the playoffs for the first time.

Crew players also excelled on an individual basis in 1998, including Budweiser Scoring Champion Stern John, who emerged



from the pack with a late-season explosion to finish the season with a league-high 57 points, on 26 goals and five assists.

Playing in his third straight MLS All-Star Game, McBride claimed the game's MVP award, notching one goal and adding two assists for the USA All-Stars in the first half. Following the All-Star game, McBride again displayed his knack for spectacular finishes by taking home the MasterCard Goal of the Year award for his acrobatic sidewinding full-volley goal in a 3-0 win over Chicago July 9 at Ohio Stadium.

Much like the regular season, the 1998 playoffs provided Crew fans with plenty of excitement. Columbus swept the MetroStars in the first round, completing the sweep in dramatic fashion when Juergen Sommer knocked away the final shootout attempt to give the Crew a 2-1 victory on the road at Giants Stadium.

In the Eastern Conference Finals, the Crew met a familiar foe in two-time defending MLS champ D.C. United. After falling in the opening game, Columbus returned home for the last MLS game ever played at Ohio Stadium. A torrential downpour failed to dampen the crowd's enthusiasm or bog down the Crew offense, as McBride exploded for his second two-goal game of the playoffs. Columbus cruised to a 4-2 victory, snapping United's MLS-record 13-game playoff win streak and forcing the series to a decisive third game in the process. But United would prevail in Game 3, riding the momentum of a raucous RFK Stadium crowd of over 20,000 to a 3-0 win.

of over 20,000 to a 3-0 win.
Yet another 1998 storyline was the Crew's run in the U.S. Open Cup. After advancing to the final through preliminary round games during the summer, the championship match against the Chicago Fire in Virginia Beach was postponed because of Hurricane Bonnie. The match was rescheduled for Oct. 30 at Soldier Field in Chicago. On a soggy night in the Windy City, the Crew was welcomed by nearly 19,000 fans waiting to welcome home their newly crowned MLS champions. A valiant Crew effort would fall just short, when the Fire's Frank Klopas scored the game-winner in sudden-death overtime, giving Chicago a 2-1 win and ending the Crew's 1998 campaign.

#### 1999: A Historic Season

As it waited for the May 1999 opening of Crew Stadium, the team and front office spent January, February, March and April preparing to make history and change the perception of soccer in the United States.

For Fitzgerald and company that entailed playing the first seven games of the season on the road before even playing a minute in the team's new home. Remarkably, the team emerged from the extended road trip with a 5-2 record and sole possession of first place in the Eastern Conference.

Meanwhile, back in central Ohio, Crew fans snatched up an MLS-record 9,282 season tickets, breaking the team's old league record of 9,078 set in 1996. The final 1,000 single-game tickets for Crew Stadium's Inaugural Game sold out in eight minutes, meaning that one of America's most important soccer spectacles sold out more than a month in advance.

Clearly, Crew Stadium's opening was the soccer story of the year in 1999. Some 39 publications ran more than 80 stories on the stadium and its Inaugural Game. Those articles reached an audience of more than 40 million readers, creating an estimated value of more than \$700,000 in advertising.

About the only thing which could have ruined the May 15 home opener would have been a Crew loss. Forward Jeff Cunningham put those fears to rest in the game's 10th minute however, when he rocketed an eightyard blast past New England goalkeeper Walter Zenga for the stadium's first goal. The overflow crowd of 24,741 rose to their feet and Columbus rode the momentum to a 2-0 win.

Although the Crew wouldn't go undefeated in their new home, it did help spark the team to a club best 19-13 record. Crew fans also took a liking to the new venue, and with an enthusicatic crowd of nearly 19,000 for the regular-season home finale, Columbus (MLS's smallest market) surged past LA. to capture the 1999 MLS attendance championship with an average home attendance of 17,696.

On the field, there were many stories to follow in 1999, not the least of which was the play of goalkeeper Mark Dougherty and the Crew defense, which posted the lowest GAA in the Eastern Conference.

Dougherty recorded his milestone 50th career victory, 42, Aug. 18 against the MetroStars at Giants Stadium. For his outstanding play and consistency, he also was recognized as the Crew's Most Valuable Player and BIC Defender of the Year at the end of the season.

Also in 1999, defender Mike Clark became the first Crew player to appear in 100 games for the Black & Gold, while Brian McBride notched his 100th career point by heading home corner kicks in the 76th and 81st minutes of a 21 win over the Miami Fusion on Sept. 26.

Unfortunately for the Crew's opponents, Stern John, the team's trinidadian super striker was also back in the mix for Columbus in 1999. MLS's 1998 Budweiser Scoring Champion managed to shake off a slight slump in the early going to post an 18-goal season, which featured two hat tricks among four multi-goal games and a game-tying goal in the final seconds of a shootout win against San Jose. John would later end his two-year stint

two-year stint with The Crew having amassed an astonishing 52 goals in 65 MLS appearances.

The Crew's hot start, with a 10-2 combined record against the West, enabled the team to occupy sole possession of second place from May 29 through Sept. 18, when Columbus clinched second place with a 1-0 shootout win at New England.

A familiar foe awaited the Crew in the Eastern Conference semifinals, as Columbus was matched against an improved Tampa Bay side that seemed primed to pull a firstround upset. The Crew had other intentions though, as a two-goal game by John and a three-point game by Brian West made quick work of the upstart Mutiny.

Another rematch with D.C. United in the

Another rematch with D.C. United in the Eastern Conference Finals was set, meaning that the Crew would need at least one win at RFK Stadium, where it was winless in its previous 11 visits

A late goal by Cunningham in Game
1 was not enough to overcome a steady
performance by United, which coasted to a
2-1 win. Back in Columbus, United quickly
gained the upper hand in Game 2, stunning
the Crew Stadium crowd with a seventhminute goal that gave D.C. a 1-0 lead.
The Crew's fortunes took a positive turn in

The Crew's fortunes took a positive turn in the 20th minute, when Ansil Elcock knotted the score at 1-1, and a brilliant goal by Cunningham just prior to halftime seemed to put United on its heels.

In what would be his final home game at Crew Stadium, John gave the Crew faithful perhaps the most fitting farewell possible, blitzing United for a second-half hat trick which eased Columbus to a 5-1 win. Despite his impending departure to Nottingham Forest of the English First Division (announced on Nov. 15), his feat that day merely reinforced the fact that John would remain a Crew leaven for years to come.

legend for years to come.

But Game 3 would not feature such a storybook ending, as United and a RFK throng of more than 21,000 fans were too much for the Crew to overcome. United would take the deciding game 4-0, en route to its third MLS Cup Championship.

### 2000: New Look For League, New Heights for Crew Stadium

MLS's fifth year arrived with an array of new looks instituted by new MLS Commissioner Don Garber. The most significant – and most hailed – changes were the elimination of both the shootout and the game clock that counted down from 45 minutes.

For the first time in 2000, MLS games could end in ties and official match time was kept on the field by the referee, bringing the league's rules more in line with the rest of the world. Realignment created three four-team divisions, replacing the two six-team conferences, and "MLS ExtraTime," ESPN2's weekly news and highlights program, debuted.

Columbus opened the season with many familiar faces, along with a few new ones. Defender/midfielders Mike Duhaney (the 1997 MLS Rookie of the Year, acquired in a trade from the MetroStars for Thomas Dooley) and Mario Gori, a member of D.C. United's 1996 and 1997 MLS Cup championship squads joined the fold and veteran forward Dante Washington returned to Columbus after a three-game stint in 1996.

All Washington did was put together one of the best offensive seasons in Crew history, with 39 points on a careerhigh 15 goals and nine assists. Veteran midfielder Robert Warzycha also fashioned the best season of his MLS career with six goals and a thenteam-record 13 assists for 25 points to earn the Crew's Honda MVP award.

But none of it was enough to keep Columbus from falling short in its bid to qualify for postseason play again, and the Crew was on the outside looking in as the playoffs began for the first time ever.

It didn't help that Brian McBride (U.S.) and Ansil Elcock (Trintidad & Tobago) missed significant time for 2002 World Cup qualifying and that McBride, along with a host of others, were bitten by the injury bug.

But the 2000 season will be remembered for many things, among them Warzycha scoring the first-ever regular-season golden goal in MLS history to defect San Jose 2-1 in the home opener; the emergence of Brian West, who came into his own in his third season in the league; Matt Napoleon's trip to Australia as the alternate goalie on the U.S. Men's Olympic Team; and the gritty, hard-nosed play of Gori and defender Mike Clark.

Most of all, 2000 will be remembered as the year Crew Stadium played host to its first MLS All-Star Game and World Cup qualifying match. Standing-room-only crowds packed the stadium on both occasions – with 23,495 on hand for the July 29 All-Star Game and 24,430 for the U.S-Costa Rica qualifier on Oct. 11 – further cementing Crew Stadium's important place on the U.S. soccer landscape.

#### 2001: Coaching Change, Change in Fortunes

The Crew's sixth season was marked in the early going by just the second coaching change in club history, but that change sparked a major turnaround which propelled Columbus back into the MLS Cup playoffs after a one-year absence.

The Crew was full of optimism entering the season, adopting the motto "Destiny 2001" as a rallying cry to reach MLS Cup 2001, which would be played at Crew Stadium on Oct. 21.

New arrivals Tom Presthus, a championship goalkeeper acquired in a draft-day trade with D.C. United, Tenywa Bonseu, a Ugandan international defender acquired via Allocation, and 2002 MLS SuperDraft picks Duncan Oughton and Edson Buddle joined a solid returning nucleus to fuel the optimism.

But following a 1-3-2 start, which made its record 1-8-2 in its last 11 matches stretching back to the end of the 2000 season, the Crew dismissed head coach Tom Fitzgerald—who had been at the helm since Aug. 1996—and replaced him on an interim basis with his top assistant, Greg Andrulis, on May 17.

Two nights later, on May 19, the Andrulis era commenced with a bang at Crew Stadium, though the new coach could hardly have imagined that his debut would turn out to be one of the most dramatic games in Crew history. With old rival D.C. United in town, Brian McBride gave Columbus a 1-0 lead in the 25th minute, energizing the crowd of 18,491.

The Crew maintained its advantage into the second half, but that's when the wheels appeared to fall off. Two red-card ejections in a span of eight minutes — Ansil Elcock in the 59th minute and Bonseu in the 67th —

had Columbus reeling. And D.C. did indeed equalize just two minutes after the second ejection.

Columbus dug in from there, though, and in epic fashion forced overtime, where Jeff Cunningham one-timed a John Harkes corner kick past United keeper Mike Ammann from the middle of the box in the 99th minute. That golden goal with a minute left in overtime, 32 minutes into a two-man disadvantage, capped the most improbable victory in Crew history and charted a remarkable course for the club that would see it go 12-44 in 20 games under Andrulis to finish 13-7-6

Along the way, the Crew fashioned a nine-game unbeaten streak, going 7-0-2 between July 4 and Aug. 19, went unbeaten in its last 11 regular-season home games [7-0-4], matched its all-time high point total (45) in six fewer games and experienced a 13.3 percent rise in attendance (to 17,511 per game).

Individually, forward Jeff Cunningham had a superlative season, becoming the first player in Crew history to record double-figure totals in both goals (10) and assists (13) and setting a new club mark with an eight-game point streak, while playmaking midfielder John Wilmar Perez dished out a then-team-record and league-lead-tying 15 assists.

The return of midfielder Brian Maisonneuve was also a key factor in the Crew's turnaround. After missing the entire 2000 season with a series of devastating ankle injuries and surgeries, Maisonneuve made a remarkable comeback in 2001, getting stronger and stronger as the season progressed and ultimately being named the MLS Player of the Month for August.

Like every other Team in the league, the regular season ended abruptly for the Crew, when the final week was cancelled in the aftermath of the Sept. 11 terrorist attacks on New York City and Washington, D.C. That left Columbus two games shy of completing the 28-game season, which had been adopted for the first time in 2001.

The Crew entered the playoffs as the No. 4 seed and was drawn against the fifthseedad San Jose Earthquakes, who sported an identical 13-7-6 record. Unfortunately for Andrulis' troops, they ran into a team peaking at the right time and the Quakes used their 2 games to 0 (6 points to 0) series win as a springboard to their first MLS Cup title, which they won at Crew Stadium over the L.A. Galaxy in overtime.

At the conclusion of the season, Andrulis was rewarded with a two-year contract extension and General Manager Jim Smith was named the MLS Executive of the Year.

#### 2002: Champions at last!

Major changes at the league level ushered in 2002. The MLS Board of Governors voted unanimously to contract by two teams on Jan. 8, following a comprehensive strategic review of the league's operations, and the Miami Fusion and Tampa Bay Multiny ceased operations immediately. MLS returned to a 10-team, two-conference align-

ment, with the Crew reentering the Eastern Conference.

Those changes, made with the league's long-term strength and stability in mind, followed the announcement on Dec. 6, 2001 that MLS investors committed to funding and operating the league for the next five years, through the 2006 season.

But for Crew fans, 2002 will go down in history as the year their beloved Black & Gold finally won a championship.

On October 24, the Crew defeated the newly crowned MLS Cup-champion L.A. Galaxy, 1-0, in the U.S. Open Cup final at Crew Stadium, to claim the prestigious piece of hardware. The U.S. Open Cup is the oldest soccer tournament in America.

Freddy Garcia's 30th-minute goal and Jon Busch's four-save shutout brought glory to Columbus. With the Open Cup title came a berth in the 2003 CONCACAF Champions Cup.

Cup.
The Crew had advanced to the final in dramatic and improbable fashion, coming back from a two-goal deficit midway through the second half to defeat the K.C. Wizards 3-2 in overtime at Crew Stadium in the semificula

Edson Buddle got Columbus on the board in the 76th minute and second-half substitute John Wilmar Perez scored the game-tying goal two minutes into second-half stoppage time, then banged in the winner 18 minutes into overtime.

Following an up-and-down 11-12-5 regular season, the Crew peaked at the right time, sweeping the defending-champion San Jose Earthquakes in the MLS Cup quarterfinals and advancing to the league semifinals for the fourth time in seven seasons, but for the first time since 1999. The Black & Gold ultimately fell in three games to New England

Dazzling forward Jeff Cunningham established new career highs in goals (16) and points (37) and was named to the MLS Pepsi Best 11, while young midfielder Kyle Martino was a revelation, winning the league's Rookie of the Year Award, a first for a Crew player.

While Brian McBride was in Korea/ Japan helping the U.S. to an unexpected quarterfinal finish at the 2002 FIFA World Cup, more than 27,000 people flocked to Crew Stadium to view the televised action at "Cup Headquarters."

"Cup Headquarters."

Over 7,500 fans were on hand for the
U.S.'s quarterfinal match vs. Germany and
the success of "Cup Headquarters" garnered
national media attention, including a feature
in the June 11, edition of USA Today, live
mentions by ESPN play-by-play announcers
Jack Edwards and JP Dellacamera during
different matches, and prominent mentions,
accompanied by video footage, on the June
17 edition of ESPN2's nightly news and
highlight show "World Cup 2Night."

In addition to the huge crowd on June 21, the U.S.-Germany viewing party was



attended by cameras from CBS's "The Early Show," which also sent a correspondent; ABC's Good Morning America," and NBC's "Today Show," both of which did live lookins throughout the match.

The 2002 season also saw it's share of milestones, as longtime Crew stalwarts Mark Dougherty, Todd Yeagley, Mike Lapper and Robert Warzycha all tetired, while veteran forwards McBride and Dante Washington both reached the 50-goal plateau for their MIS careers.

#### 2003: End of an Era

The 2003 season will be remembered, among other reasons, for being Brian McBride's and Mike Clark's last in Black & Gold

On the field, an improbable succession of injuries and national team call-ups to key players turned an extremely promising start into a disappointing season. In the end, the Crew missed the playoffs for just the second time in club history.

That was in stark contrast to the optimistic opening weeks of the season, when the key offseason additions of World Cup veteran Frankie Hejduk and All-Star midfielder Ross Paule to an already formidable lineup appeared to be paying dividends. The Crew advanced to the quarterfinals of the CONCACAF Champions Cup and was the talk of MLS in bolting to a 3-0-1 start in league play.

But, ultimately, the Crew's "Big Four" of McBride, Hejduk, goalkeeper Jon Busch and midfielder Kyle Martino, were able to start just 16 of the team's 30 games together. With them all in the starting lineup, the Crew went 7-4-5, but was 3-8-3 with any of them

missing.
With forward Edson Buddle added to that equation, the "Big Four" plus Buddle only started 11 times together. The club's record with those five was a gaudy 6-2-3, but just 4-10-5 without one or more of them in the liques.

Another key player, forward Jeff Cunningham, battled through his own share of nagging injuries, but he did manage to reach a major milestone, becoming the 14th player in MLS history to reach the 50-goal

The most dramatic moment of the season was provided by McBride and it is sure to remain among the most lasting images he left with Crew fans. Sidelined with a respiratory virus in the must-win, next-to-last game of the season at D.C., McBride came of the bench in the 62nd minute and proceeded to score two goals, including the game-winner in the final minute of overtime, to give Columbus a dramatic 3-2 win and keep the club's playoff hopes alive for another week.

During the offseason, McBride, the personification of the Crew since its inception, was transferred to Fulham F.C. of the English Premier League, while Clark, another Crew original, announced his retirement, signaling the end of one era and the dawn of a new one.

#### 2004: The Streak, the Shield

The Crew took the field with a decidedly different look in 2004, after missing the playoffs in 2003, and the dramatically rebuilt roster put together a historic season. Following a slow start, the Crew did not lose a game after June 26 in compiling the longest unbeaten streak in MLS history.

The 18-game unbeaten run (8-0-10) lasted through the end of the regular season and culminated in the club's first-ever Supporters Shield – awarded to the team with the top overall regular-season record – and first regular-season Eastern Conference title. The Crew finished 12-5-13, for 49 points, establishing new franchise records for most points and fewest losses in a season and head coach Greg Andrulis was named MLS Coach of the Year.

Unfortunately, the Crew's good fortune ran out in the playoffs, when it dropped a two-game, total-goals Eastern Conference Semifinal series to New England, by a 2-1 aggregate score. Incredibly, Columbus had two penalty kicks saved in the return leg at Crew Stadium and it saw its finest season ever end early.

The offseason addition of veteran stalwarts Robin Fraser and Simon Elliott bolstered the lineup, as did the rapid emergence of rookies Chad Marshall and Chris Wingert. Fraser, who was named MLS Defender of the Year at the conclusion of the season, was instrumental in helping to develop Marshall, the No. 2 overall pick in the 2004 MLS SuperDraft who went on to be named a finalist for MLS Rookie of the Year hangs.

The club's future received another boost on July 22, when The Crew won the rights to highly sought after 17-year-old U.S. youth national team star Danny Szetela in a weighted lottery televised live on ESPN News.

Jon Busch continued his steady ascension to the ranks of elite MLS goalkeepers in 2004, earning a trip to his first All-Star Game and posting a 12-5-12 record and a 1.07 goals-against average. Fraser and Frankie Hejduk Joined Busch at the All-Star Game. Edson Buddle led the way offensively, collecting 24 points, on 11 goals and two assists, including a club-record four-goal game on Sept. 18 against the MetroStars. Like any other, the 2004 season was not

Like any other, the 2004 season was not without change. President/General Manager Jim Smith left the club in July to accept an executive position with the NFL Atlanta Falcons and Crew Stadium GM Mark McCullers succeeded him as General Manager. Jeff Cunningham's 62nd and final goal in Black & Gold tied him with Brian McBride atop the club's all-time list, before he was traded to Colorado during the offseason. And after the season, the last active player from the inaugural 1996 campaign, Brian Maisonneuve, announced his retirement after battling ankle injuries for years.

#### 2005: Promising Season Derailed

As defending Supporters Shield winners with a largely unchanged roster, The Crew entered its 10th season with high hopes. But a series of debilitating injuries derailed those aspirations and by the time it was over, head coach Greg Andrulis had lost his job and the club finished out of the playoffs for just the third time in its history.

Despite the fact that important veterans Ross Paule (post-concussion syndrome/retirement) and Duncan Oughton (knee surgery) had already been lost for the season during the preseason, the Crew opened the season by extending its MLS-record regular-season unbeaten streak to 19 games (9-0-10) with a 3-0 win over L.A.

But the Crew won just three more times over the course of the first half of the season, struggling to a 4-10-2 mark a the midway point, and Andrulis was relieved of his duties and replaced in an interim basis by assistant coach Robert Warzycha. In the meantime, All-Star goalkeeper Jon Busch was lost for the season on May 26, with a torn ACL in his right knee, the club's most prominent offseason acquisition, forward Ante Razov, was traded to the MetroStars for John Wolyniec after wearing out his welcome and talented young midfielder Danny Szetela spent weeks with the U.S. Under 20 National Team, as it prepared for and competed in the FIFA World Youth Championship in Holland.

After taking over on July 12, Warzycha guided the Crew to a very credible 7-6-3 record in the second half of the season and he accepted the club's offer to stay on as Sigi Schmid's top assistant in the wake of his successful stint.

Goalkeeper Jonny Walker, acquired from the MetroStars on July 1 to fill the void created by Busch's injury, was a bright spot over the second half of the season, as were the performances of a number of developmental players – including Knox Cameron, Jamal Sutton and Eric Vasquez – given opportunities by Warzycha.

Following the season, changes were inevitable. Among the first of many were the retirement of Robin Fraser, one of the most respected and decorated defenders in league history, and the departure of midfielder Simon Elliott, who joined former Crew star Brian McBride with Fulham FC of the English Premier League after establishing a club record by playing every minute of every game and being named the team's MVP.

#### 2006: Season Begins, Ends with Promise

The 2006 Columbus Crew season was one of both frustration and promise. A season that had been eagerly anticipated following the offseason hiring of highly acclaimed head coach Sigi Schmid was ultimately derailed under the weight of an improbable string of injuries. But by the end of the year, it had provided a tantalizing glimpse of the future.

The Crew got out of the gates with a 4-4-2 record in its first 10 games, but by the end of the season had lost a remarkable 240 man-games to injury – an average of 7.5 per game – and the list of season-ending injuries included the club's top two goalkeepers, Jon Busch and Jonny Walker, and All-Star Frankie Heijduk. Five different players started in goal over the course of the season.

That instability was ultimately reflected in a final record of 8-15-9, but the team never gave up on the season and closed with a 4-4-1 flourish in its last nine games, scoring 43 percent of its total goals in that span (13 of 30). Included in that run were a 1-1 tie vs. eventual MLS Cup champion Houston and 3-0 victory over runner-up New England.

The emergence of dynamic newcomers Ricardo Virtuoso, Jacob Thomas and Jason Garey, the reigning M.A.C. Hermann Trophy winner, who all shined upon regaining full health and fitness, and the inspirational return of veteran Duncan Oughton from experimental knee surgery after a nearly-two year absence to provide an emotional lift and hard-nosed leadership were highlights.

Chilean Marcos Ġonzalez, who would be named team MVP in his first season with the club, and Chad Marshall, 22, formed the backbone of a solid young defensive corps and the midseason acquisition of Joseph Ngwenya, who tied Garey for the team scoring lead with five 5 goals and 2 assists, energized the attack.

Further fueling optimism for 2007 was the club's first major player-personnel move of the offseason, in which the Crew acquired local product Danny O'Rourke from Toronto FC. O'Rourke, a veteran of two MLS seasons spent with S.J. and N.Y., is a Worthington native who captained Worthington Kilbourne to the 2000 Division I state championship and led Indiana University to the 2003 NCAA Men's College Cup title. Both of those matches, incidentally, were played at Crew Stadium

#### 2007: Guille Joins Fold, Steady Progress Made

The Columbus Crew's 2007 season was characterized by steady growth, through ups and downs, but will be remembered most as the one in which Argentine superstar Guillermo Barros Schelotto was signed.

Following a 1-4-5 start, two shrewd personnel moves by General Manager Mark McCullers and head coach Sigi Schmid, including one of the most significant in club history, got the season back on track.

On April 19, the Black & Gold signed Schelotto, one of the most successful and beloved players in the history of famed Argentine club Boca Juniors, to much fanfare. That deal, along with the acquisition of forward Alejandro Moreno via trade in early May, signaled a change in fortunes.

With the improving attack and return from injury of defender Chad Marshall and goalkeeper William Hesmer to bolster the backline, the Crew went on a six-game unbeaten streak (4-0-2) and lost only three times in 13 games between June 16 and Sept. 2, vaulting it back into the playoff race and thrusting it directly into the fight for a top spot in the Eastern Conference standings.

Tough times would return down the stretch, however, as injuries and general misfortune combined to spoil the club's run at qualifying for the MLS playoffs. It did, however, finish strong with backto-back 3-2 victories on the road over Eastern Conference leaders New England, an eventual MLS Cup finalist, and D.C. United, the Supporters' Shield winner.

The Crew's final record of 9-11-10 represented a marked improvement over 2006. It also improved in virtually every offensive statistical category, including scoring, with a nine-goal improvement (39-30) in the forum care

30) in two fewer games.
Schelotto finished the season ranked fourth in MLS in assists and was named the club's MVP and to the MLS Best XI, while Moreno was the team's leading goal scorer and the league leader in fouls suffered for the third consecutive season.

The return to form of perennial national team defender Frankie Hejduk from a serious knee injury that sidelined him for most of 2006 and the continued emergence of Eddie Gaven and newcomer Robbie Rogers were also bright spots during the campaign.

The biggest news off the field came on Oct. 4, when the Crew and ICI Paints announced a landmark four-year partnership that positions the Glidden brand as the club's Presenting Partner, the most visible evidence of which is the prominent placement of the Glidden logo on the front of all Crew jerseys.

With a dynamic young nucleus returning to sport the club's new look in year three of the Sigi Schmid era, the future looks bright.

### 2008: Magical Season Yields MLS Cup, Supporters

The Crew's historic 2008 season was one of great excitement and fulfillment, as it earned its first MLS Cup Championship following a dominant regular season in which it went 17-7-6 and won the Supporters' Shield with a club-record 57 points. The Black & Gold also set new club marks for wins and goals (50) in the post-shootout era (since 2000). In addition, based on points earned in the standings per game played, the Crew's 2008 regular season (1.90 ppg) ranked as the fifth most successful in MLS history.

Argentine icon Guillermo Barros
Schelotto once again powered the Crew
attack, collecting seven goals and 19 assists
in 27 games, leading the league in assists
by a wide margin and setting a new Crew
record for assists in a season and tying
for the second most in a season in league
history. His extraordinary performance was

recognized when he became the first Crew player to be named the MLS MOst Valuable Player. Schelotto continued his brilliant play in the MLS Cup Playoffs, in which he registered six postseason assists, including a record three assists in MLS Cup 2008, and he was named MVP of the title match.

But Schelotto was not alone in his efforts, as young stars Chad Marshall and Robbie Rogers had breakout seasons and head coach Sigi Schmid was named MLS Coach of the Year. The imposing Marshall was honored as the MLS Defender of the Year and selected to the MLS Best XI squad at season's end. He made an impact at the offensive end, as well, notching a careerhigh four goals during the regular season and two more in the playoffs – the game-winners in both the Eastern Conference Championship and MLS Cup.

Meanwhile, Rogers collected six goals and three assists while terrorizing Crew opponents up and down the left flank. Rogers' stellar play was recognized throughout the soccer community as he was named to the MLS All-Star First XI, the U.S. Olympic squad that competed in Beijing, China and was a MLS Best XI selection at season's end.

The 2008 season will also be remembered for the transformation of the atmosphere at Crew Stadium by the formation of the Nordecke in the stadium's northeast corner. Following the construction of the permanent stage in the stadium's north end, the Crew's three primary supporter groups banded together in the northeast corner. The energy and excitement that emanated from the new location became one of the stories of the season – both locally and league-wide. Their drumbeats, chants and unbridled enthusiasm became a hallmark of Crew Stadium and Crew players and coaches repeatedly cited the Nordecke as a significant factor in the leam's success at home.

The dream season was capped with a 3-1 victory over New York in MLS Cup 2008 and the team returned to a roucous airport welcome and community celebration hosted by Gov. Ted Strickland at the Ohio Statehouse



### 2009: Warzycha takes reins, leads club to second straight Shield, Champions League advancement

With new head coach Robert Warzycha at the helm, the Crew successfully navigated a hectic season by winning its second consecutive Supporters' Shield and advancing to the CONCACAF Champions

League quarterfinals.

After a sluggish start – the Crew finally got its first win in the eighth game vs. K.C. on May 9 to put the finishing touches on Crew Stadium's 10th Anniversary celebration – the Black & Gold crested and sat atop the MLS standings for weeks, suffering only one loss between April 5 and Aug. 30.

Following a 2-1 setback at Dallas June 20. which eached a cinegarme uphorator.

Following a 2-1 setback at Dallas June 20, which ended a nine-game unbecten streak, the Crew would not lose again for more than two months, compiling a 6-0-2 mark that included three consecutive shutouts heading into mid-August and Champions league play.

Despite numerous injuries (including Schelotto missing almost two months with a hamstring strain), national team call-ups and suspensions, Warzycha kept the team rolling by giving some of the role players opportunities.

opportunities.

A 2-0 home victory over the Puerto Rico Islanders on Aug. 18 kicked off the Crew's first foray into the Champions League, and the six-match group stage, and a 1-1 tie at Puerto Rico secured advancement into the competition's quarterfinal round. In between, Columbus also became the first MLS club to win at Saprissa of Costa Rica's Estadio Ricardo Saprissa (known as "The Monster's Cave")

The Crew extended its league-record unbeaten streak to 22 games on Sept. 26, with a 2-0 win over L.A. and ultimately finished the the season with a 13.7-10 record and league-best 49 points, to clinch the third Supporters' Shield in club history.

Unfortunately, the Black & Gold ran into a red-hot Real Salt Lake squad – which went on to win MLS Cup – in the Eastern Conference Semifinals, where its own dream of repeating as MLS Cup champions ended. The Crew established a new club record

The Crew established a new club recorfor fewest goals allowed in a season, with 31, and Chad Marshall was named MLS Defender of the Year and Best XI for the second straight season.

#### 2010: 50 points, CCL and USOC success

The Crew got off to a terrific start in 2010 and rolled to just the second 50-point season in club history, advancing to the U.S. Open Cup Final and CONCACAF Champions League Quarterfinals along the way. But a first-round playoff exit left the Black & Gold feeling unfulfilled.

The busy competitive season actually began prior to the regular season, with a 2009-10 Champions League Quarterfinal series vs. Mexican Club Toluca in March.

The Crew gave Toluca all its could handle, coming from behind to earn a 22 draw at home and falling just short on the road, with Toluca eking out a 3-2 victory. Unbeaten through its first eight regular-

Unbeaten through its first eight regularseason games (6-0-2), the Crew finished 14-8-8 in league play, but was eliminated from the playoffs by the eventual MLS Cupchampion Colorado Rapids in a penalty kick shootout. It went 4-2-0 in the 2010-11 CCL Group Stage and 3-1-0 in Open Cup play, in which it fell to host Seattle, 2-1, before a record crowd of 31,311 in the Final.

The Crew was the only MLS club to qualify for the playoffs, while advancing to both the CCL Quarterfinals and Open

Goalkeeper William Hesmer started all 32 regularseason games and became the club's all-time career leader in wins and shutouts, while Andy Gruenebaum was in net for all 10 CCL and Open Cup matches

shutouts, while Andy Gruenebaum was in net for all 10 CCL and Open Cup matches. The Black & Gold was led offensively by Guillermo Barros Schelotto's nine goals and eight assists, and big center back Chad Marshall once again anchored the defense. Both were MLS All-Star First XI selections and started the All-Star Game vs. Manchester United in July.

The Crew continued its dominance at home, crafting a 10-3-2 record at Crew Stadium during the regular season, bringing its home record over the last three seasons to 30-7-8.

The 2010 season will also be remembered as being the last in Black & Gold for club legends Schelotto, Frankie Hejduk and Duncan Oughton.

### **IMPORTANT DATES IN CREW HISTORY**

#### 1993

**Dec. 17**-In fulfillment of U.S. Soccer's promise to FIFA, Alan Rothenberg announces the formation of Major League Soccer.

#### 1994

June 15 - The city of Columbus is awarded one of the 10 inaugural clubs in Major League Soccer (MLS).

#### 1995

June 8 - Lamar Hunt and Family are announced as the investor-operators of the Columbus Major League Soccer Team.

**July 7 -** Team Columbus names Jamey Rootes as the team's first general manager.

Oct. 17 - Columbus Mayor Greg Lashutka unveils Team Columbus 'name, logo, uniform and colors. Columbus resident Luis Orozco was the only entrant in a month long contest to suggest that the team be named the Columbus Crew. Pec. 5-The Columbus Crew names Timo Liekoski as its first head coach.

Dec. 21 - MLS assigns South African National Team star, Theophilus "Doctor" Khumalo, to The Crew. The Doctor becomes Columbus' first allocated player and first player ever.

#### 1996

Jan. 4 - Tom Fitzgerald is named the Crew's first

Feb. 1 - MLS assigns United States U-23 National Team player, Brian Maisonneuve, to the Crew. He becomes the Crew's second allocated player.

Feb. 3 - MLS assigns 1990 U.S. World Cup veteran and United States National Team veteran Brian Bliss to the Crew. Bliss becomes the Crew's third allocated player.

Feb. 4 - MLS assigns Uruguayan National Team player, Adrian Paz, to Columbus as its fourth allocated player. The Crew is awarded the first pick in the first-ever MLS Player Draft.

Feb. 6 - Major League Soccer conducts its first player draft in New York City. Brian McBride, a two-time All-American from St. Louis, is the first overall player selected by Columbus.

March 4 - The MLS supplemental and college drafts are held. With the 10th pick of the first round of the supplemental draft, the Crew selects 1990 and 1994 U.S. World Cup veteran Paul Caligiuri.

March 6 - Crew opens preseason training camp in Dublin, Ohio, at Soccer First at SportsOhio, unveils its local investors and announces that 1460 WBNS Radio has been named the team's radio station.

March 13 - Spring training opens in Boca Raton, Fla., for 10 days of preseason training and scrimmages.

April 13 - Crew's inaugural game against D.C. United results in a 4-0 victory in front of a crowd of 25,266. The first goal in club history is an 18th-minute own goal and Brian McBride becomes the first Crew player to find the back of the net, in the 29th minute.

May 17 - SportsChannel Ohio, SportsChannel Chicago and local station WB53 sign agree-

ments to air eight Crew matches.

June 4 - Crew signs its first discovery option player, Polish international Robert Warzycha.

June 24 - Britan McBride is selected to the first annual MLS Soccer All-Star game to be held on July 14 at Giants Stadium.

June 28 - Columbus receives its fifth allocation when Argentine defender Ricardo Iribarren is assigned to the Crew.

Aug. 2 - With the Crew in fifth place with a 6-16 record, head coach Timo Liekoski resigns. Assistant coach Tom Fitzgerald is immediately named head coach on an interim basis.

**Aug. 7 -** John Ellinger, the men's U.S. National "B" Team head coach, is named interim assistant coach.

Aug. 8 - Crew acquires U.S. National Team goalkeeper Brad Friedel.

Aug. 16 - The Village of Obetz, Ohio, is selected as the Crew's site for its state-of-the-art training facility.

Sept. 15 - Crew sets the season record for attendance in Columbus when 31,550 fans come out to see it defeat the MetroStars, 2-0, in the last regular season home game of the increase of the season home.

Sept. 25 - Crew makes its first-ever playoff appearance, losing at home, 2-0 to Tampa Bay.

Oct. 18 - Crew GM Jamey Rootes is recognized as the league's top executive and awarded the first-ever Major League Soccer Executive of the Year award.

Oct. 24 - Crew officially removes the interim title from Tom Fitzgerald's name, making him head coach after he led the team to a 9-1 run at the end of the season and into the playoffs.

Nov. 19 - Gentleman Associates, an Indianapolis based research company, grades the "Crew Experience" as outstanding after conducting supers during the incompany servers of the conducting supers of the conduction supers of the conducting supers of

surveys during the inaugural season.

Dec. 12 - Greg Andrulis, formerly the Crew's goalkeeper coach, is named assistant coach, filling the void left by the departure of Ellinger.

#### 1997

Feb. 24 - The Crew and MLS re-sign goalkeeper Brad Friedel

March 5 - Crew becomes first MLS team to land a local network television affiliate, as WTTE Fox 28 signs on to televise games. SportsChannel Ohio would also televise games.

March 18 - Columbus plays in the first "Dayton Cup for Charity" vs. K.C. at Centerville Soccer Stadium

April 9 - MLS announces that Chicago and Miami will join the league as expansion teams in 1998

teams in 1998. **April 16 -** The Crew's official website, www.

TheCrew.com, is unveiled.

May 1 - Brian McBride signs a four-year deal with MLS.

May 3 - Thomas Dooley, U.S. National Team star, signs with MLS and the Crew.

May 6 - Issue 1, a Franklin County vote to raise taxes .5 % for a downtown arena and stadium, fails.

May 14 - Crew defeats English Premier League opponent Leeds United, 2-1, at Ohio Stadium

in its first-ever international exhibition match. **June 3-**U.S. National Team veteran Mike Lapper signs with Crew and MLS.

**June 5 -** Crew's first Project-40 player, Ubusuku Abukusumo, is assigned.

June 5 - Ohio State and the Crew sign a lease extension through the 1998 season.

July 9 - Brian McBride scores the game-winning goal with two minutes left in the MLS All-Star Game at Giants Stadium to give the East a 5-4 win. Robert Warzycha also tallies for the East. Aug. 11 - Crew opens its state-of-the-art training center in Obetz, Ohio.

Oct. 8 - Columbus wins its first playoff series, beating Tampa Bay 2-0 to win the series two games to none and advance to its first Eastern Conference Finals series.

Conference Finals series.

Oct. 16 - ESPN, Inc. and MLS sign multi-year
TV deal. ABC will air 12 games for the 1998
season

Oct. 22 - Brad Friedel wins MLS Pepsi Goalkeeper of the Year Award.

**Nov. 17 -** Then-MLS wins leader Mark Dougherty is acquired from Tampa Bay in waiver draft.

#### 1998

Feb. 1 - A Dublin City referendum to provide a Northwest Suburban Columbus Stadium for The Crew fails

Feb. 26 - 21-year-old Trinidad and Tobago star SternJohn joins The Crew as a discovery player. Murth 11 - Crew inks television deals with WSYX-Ch. 6 (ABC), WTTE Fox 28 and FOX Sports Ohio to air eight games.

April 4 - Crew wins its last home opener in Ohio Stadium, downing two-time defending MLS Champion D.C. United 2-1.

April 18 - In first game against expansion Miami, Stern John scores his first career MLS goal in the 48th minute, then explodes for two more, giving him his first career hat trick in a 5-1 win. May 5 - U.S. National Team Head Coach Steve Sampson selects Crew players Brian McBride, Thomas Dooley, Juergen Sommer, and Brian Maisonneuve to U.S. National Team for the 1998 World Cup in France.

May 15 - The Ohio Expositions Commission votes

May 15 - The Ohio Expositions Commission votes 6-2 to approve the form and content of a land lease to build a soccer-specific stadium on the grounds of the Ohio Expo Center.

May 18 - The State of Ohio Controlling Board

May 18 - The State of Ohio Controlling Board approves the lease.

May 19- Crew announces plans for the construction of the country's first-ever soccer-specific stadium, on the grounds of the Ohio Expo Center. The 25-year lease paves the way for construction of a 22,500 seat stadium. NBBJ is the architect on the project.

May 28 - The Ohio Expositions Commission approves the site.

June 4 - The second to last signature required for the lease's approval is signed by the Ohio Dept. of Administrative Services.

June 9 - Gov. George Voinovich signs the lease, paving the way for the construction of the country's first major-league stadium built



cifically for soccer

June 14 - Rookie Andy Williams makes his first World Cup appearance for the Jamaican National team in a 3-1 loss to Croatia.

June 21 - Forward Brian McBride scores the

lone U.S. goal of the '98 World Cup in a 2-1 loss to Iran.

**July 7 -** Crew edges the Rochester Raging Rhinos, 2-1, in sudden-death overtime in the Crew's first-ever U.S. Open Cup Match. Todd Yeagley tallies the game-winning goal in the 03rd minute

July 7 - Preliminary plans for Columbus Crew **July 16 -** Crew's Brian McBride and Thomas Dooley are voted as starters for the USA MLS All-Stars for the 1998 MLS All-Star game in

Aug. 2 - Crew forward Brian McBride becomes first Crew player to be named MVP of the MLS All-Star Game, as he registered a goal and two assists in the first half of the MLS USA All-Stars' 6-1 victory over the MLS World All-Stars.

Aug. 14 - The most significant date in U.S. Soccer history occurs in Columbus, as the Crew breaks ground on a 22,500-seat soccer-specific stadium. MLS Commissioner Doug Logan announces that the new stadium will host the MLS All-Star Game in 2000 and the 2001 MLS Cup. Aug. 16 - Crew forward Stern John becomes first

player in MLS history to notch three hat tricks in a season, as he blitzes K.C. for three goals in 10 minutes, during the 5-3 win at Ohio Stadium Sept. 15 - Crew and Sports Radio 1460 WBNS

The Fan" extend radio partnership through the year 2000, allowing 1460 to remain as the flagship station for the Columbus Crew Radio Network

Sept. 18 - On the first day of the seat relocation process for the new stadium, the Crew sells 1,181 season tickets. The Club Loges also go quickly as 18 of the 20 available are sold club to increase number of loges to 30.

Sept. 27 - In regular season finale against D.C. Stern John scores two first half goals to secure the first MLS Budweiser Scoring Championship in Crew history. John finishes his rookie MLS season with 26 goals and five assists for 57 points. Sept. 30 - In just seven days, all 1,157 Club ats in new stadium sell out.

Oct. 18 - In the last MLS game ever played at Ohio Stadium, Crew leaves 'The Shoe' with a 4-2 playoff win over D.C., snapping United's MLS record 13-game playoff win streak. Crew ends Ohio Stadium era with an all-time home cord of 33-20.

Oct. 20 - Brian McBride captures 1998 Mas-Goal of the Year award.

Oct. 30 - In the rescheduled Open Cup Final, Crew loses 2-1 heartbreaker to Chicago in dden-death OT at Soldier Field.

Nov. 5 - The first pieces of turfgrass sod are laid at new stadium. Among those in attendance are Crew Founder Lamar Hunt and President GM Jamey Rootes. The entire field is installed in just over a week

Feb. 9 - Crew unveils an Inaugural Game logo and announces the creation of an Inaugural Game organizing committee.

March 15 - The Columbus Crew Stadium lights for the first time

April 10 - One thousand Crew single-game tickets for the Inaugural Game at Crew Stadium sell eight minutes

April 20 - Crew travels to Cincinnati to play its A-League affiliate, the Cincinnati Riverhawks, raising over \$15,000 for tornado relief after a tornado had torn through the greaterinnati area.

May 4 - Crew holds its first official practice at new stadium

May 8 - City, county, and state officials kick off Crew Week IV with a Crew Stadium Open House, the first-ever event in the new stadium.

May 14 - U.S. Soccer announces that Crew

Stadium will be the site for the 1999 U.S. Open Cup Championship.

May 15 - Crew Founder Lamar Hunt receives onal Soccer Hall of Fame's Medal of Honor May 15 - Crew Stadium, the first stadium built specifically for soccer in the U.S., hosts its inaugural game as the Crew downs New England, 2-0, before a sold-out crowd of 24,741. Jeff Cunningham scores the first goal in Crew Stadium history beating Revs goalkeeper Walter Zenga in the 10th minute. Stern John adds the second goal in the 59th minute.

May 22 - Columbus sets new record for seasonticket sales with 9,083, surpassing the previous mark of 9,078 set by the Crew in 1996. The Black & Gold end the year with a season-ticket ase of 9,282.

May 22 - Crew Stadium holds its first double-header as the U.S. U-17 squad downs the El salvador U-17s, 4-0, to secure a spot in the FIFA Under-17 World Championship, followed by the Crew's first loss at Crew Stadium, 1-0

(SO), to Tampa Bay.

May 29 - The Crew, Kellogg's and CD 101 sponsor the first non-soccer event in Crew Stadium when the pop band BoDeans plays st-game concert

June 16 - The first-ever Buck-A-Brat Night takes place at Crew Stadium. Crew fans devour 14,659 bratwurst.

July 17 - Stern John tallies a goal and Brian McBride has an assist as the East loses 6-4 to the West in the fourth All-Star Game. Crew defender Thomas Dooley also plays.

Aug. 3 - Head Coach Tom Fitzgerald signs

wo-year contract extension through the 2001 season.

Aug. 3 - Crew Stadium is named the site of the 9 Ohio High School Athletic Association State Soccer Championships. For the first time every division's championship game is held at ame venue.

Aug. 4 - MLS names Don Garber Commissione replacing Doug Logan who had been MLS ommissioner since the league's inception.

Aug. 18 - Crew goalkeeper Mark Dougherty collects MIS win No. 50 and Stern John sets a MLS record with his fifth career hat trick in a 4-2 win over the MetroStars.

Sept. 1 - The A-League's Rochester Raging Rhinos downs the Crew, 3-2, in OT in the semifinals of the U.S. Open Cup at the Virginia Beach

Sept. 7 - U.S. Soccer Federation Secretary General Hank Steinbrecher announces that the USSF has renamed the U.S. Open Cup Tournament the Lamar Hunt U.S. Open Cup Tournament in honor of his contributions to er in the United States.

Sept. 21 - Brian McBride signs a multi-year contract that will keep him in Columbus through the 2002 World Cup. Sept. 26 - Brian McBride becomes the first Crew

player and the 14th player in MLS history to eclipse the 100-career-point plateau after scoring two goals in a 2-1 home win over Miami. The win also set a new team mark for wins in ason with 19.

Oct. 3 - Crew Stadium hosts the U.S. Women's National Team in the opening double header of the 1999 Nike U.S. Women's Cup.

Oct. 10 - With a crowd of 18,979 in the final regular-season home game vs. Chicago, Columbus finishes the season with the top home attendance in the league, averaging 17,696 per game.

Oct. 12 - Crew and MLS unveil official 2000

MLS All-Star Game logo.

Nov. 13 - The Black & Gold fall one game short of MLS Cup, losing the decisive Game 3 of the Eastern Finals, 4-0, at D.C United.

Nov. 15 - Crew and MLS announce that Stern John has been sold to Nottingham Forest of the English First Division.

Nov. 17 - MLS discontinues use of shootout, changes the game clock direction and realigns the league into three divisions. MLS also announces that "Soccer Saturdays" and a Monday night highlight show will be part of its national TV package. Crew moves to Central Division with Dallas, Chicago and Tampa Bay.

Dec. 16 - Crew President/GM Jamey Rootes announces that he is leaving the organization to become VP of Sales and Marketing for the NEI's expansion franchise in Houston later named the Texans.

#### 2000

Jan. 11 - Crew Stadium is named the 2000 Foremost Sports Facility of the Year by the International Sports Summit, edging out the Staples Center in Los Angeles.

Jan. 25-Jim Smith is named Crew's new General Manager. Smith comes to the club from Ohio State University where he was Associate Athletic Director for Marketing and Communications.

Feb. 6 - MLS holds its first-ever SuperDraft in Fort Lauderdale. Taking the place of the previous college and supplemental drafts, the SuperDraft combined all collegiate, Project-40 and professional players who entered the draft. Crew trades its first round pick (No. 3 overall) to Dallas for forward Dante Washington.

March 25 - Robert Warzycha scores MLS's first-ever regular-season "Golden Goal" to propel Crew to a 2-1 victory over San Jose in its home opener.

May 3 - Crew snaps its 13-match winless streak at RFK Stadium, defeating D.C. United there for the first time ever, 2-1, on a Richie Williams

May 24 - Crew Stadium plays host to its first international exhibition match as German Bundesliga power Hamburg SV come to town, but it is the Crew which streaks to a decisive July 26 - In its second international exhibition match of the season, the Crew plays Newcastle United F.C. of the English Premier League to a 2-2 draw before 18,212 spectators at Crew

July 29 - A standing-room-only crowd of 23,495 s on hand as Crew Stadium plays host to the 2000 MLS All-Star Game. Mike Clark, Brian McBride and Dante Washington all represent

Sept. 6 - Matt Napoleon departs for Australia where he will serve as the alternate goalie for the U.S. Men's Olympic Team at the Sydney

Sept. 9 - With the Crew already eliminated from postseason contention for the first time ever a sellout crowd of 24,347 packs Crew Stadium for the the 2000 finale vs. Chicago

Sept. 13 - Brian McBride departs for England, on loan to First Division club Preston North End F.C. for the duration of the MLS offseason. Oct. 11 - The U.S. Men's National Team and Costa Rica play to a 0-0 draw in a CONCACAF World Cup qualifying match at Crew Stadium. The second-largest crowd in stadium history 24,430 witnesses the historic event.

Nov. 11 - The first game of the U.S. Women's National Team's Glory Tour, vs. Canada, is

Feb. 14 - Crew embarks on its first-ever overseas trip with departure for a 12-day training tour

Feb. 21 - Agreement is reached with North American Broadcasting Co. to have Eagle 103.9 (WEGE-FM) become the new flagship station of the Columbus Crew Radio Network. Feb. 28 - The U.S. Men's National Team defeats Mexico, 2-0, before a chilled, overfolw crowd of 24,624 at Crew Stadium, in a final-round ONCACAF World Cup qualifying match.

April 4 - Crew opens its first-ever international competition with a 2-0 loss to CD Saprissa in San Jose, Costa Rica, in the quarterfinals of the FC (CONCACAF) Giants Cup. The Giants Cup involved the confederation clubs with the top attendance marks. The teams played to a 1-1 draw a week later (April 11) at Crew Stadium and Saprissa advanced to the semifinals on aggregate (3-1).

April 19 - Crew launches 5th Major Sport program (now Soccer Rocks), a partnership with the greater-Columbus soccer community to promote the game of soccer.

May 17 - Tom Fitzgerald is dismissed as Crew head coach, after parts of six seasons, and replaced on an interim basis by his top assistant rea Andrulis.

May 19 - Crew pulls out a dramatic 2-1 overtime win over D.C. United in Greg Andrulis' debut as head coach. Jeff Cunningham scores golden goal in 99th minute after the Crew plays final 2 minutes two men down.

May 29 - Crew defeats Bayer Leverkusen of the German Bundesliga, 4-3, in an international exhibition match at Crew Stadium.

June 5 - Rookie forward Edson Buddle is named to the U.S. Under-20 National Team for the XIth FIFA World Youth Championship, held in Argentina June 17-July 8. Buddle appeared in three matches and scored one goal. June 7 - U.S. Men's National Team and Ecuador play to a 0-0 tie in an international friendly match tt Crew Stadium, with legendary guitarist Eric lapton in attendance.

June 16 - Dante Washington sets a new club record for points in a game (8), by scoring three goals and adding two assists in The Crew's 6-1

win over Tampa Bay.

July 6 - The 'interim' is lifted from head coach reg Andrulis' title, as GMJim Smith announces he will remain at the helm for the balance of

July 15 - Crew 'got milk?' billboards go up around greater-Columbus, featuring Mike Clark, Mike Duhaney, Brian Maisonneuve and Brian West. July 28 - Mike Clark Brian McBride and John Wilmar Perez represent the Crew in the 2001 All-Star Game in San Jose, Calif. With his five-point day (2g, 1a), McBride became the all-time leading scorer in all-star game history (6 GP, 5g-7a=17 pts.). **Aug. 1 -** Crew sells the 125,000th bratwurst in

history of its Buck-a-Brat Nights

Sept. 13 - MLS cancels the final week-and-a-half the 2001 regular season, in the aftermath of the Sept. 11 terrorist attacks on New York and Washington, D.C. The Crew's final two games are cancelled.

Oct. 9 - Crew forward Jeff Cunningham departs for a loan spell in Germany with Bayer Leverkusen of the German Bundesliga, following an impressive MLS season in which he became the first Crew player ever to achieve doublefigure totals in both goals (10) and assists (13) Oct. 20 - General Manager Jim Smith is named the 2001 MLS Executive of the Year.

Oct. 21 - The San Jose Earthquakes defeat the Los Angeles Galaxy, 2-1 in overtime, to win MLS Cup 2001 at Crew Stadium.

Oct. 25 - Crew signs head coach Greg Andrulis who posted a 12-4-4 regular-season record after

taking over, to a two-year extension. **Dec. 6 -** MLS announces that its investors committed to funding and operating the league for the next five years, through the 2006 season. **Dec. 9 -** Jeff Cunningham earns his first cap for the U.S. Men's National Team in an international friendly match at South Korea. The Jamaican-born Cunningham was sworn in as a U.S. citizen at the Federal Courthouse in Columbus on Nov. 13.

Dec. 16-The University of North Carolina defeats Indiana University, 2-0, at Crew Stadium in the final of the 2001 NCAA Men's College Cup which kicked off on Dec. 14 with two national semifinal matches.

#### 2002

Jan. 2 - MLS announces formation of a new company, Soccer United Marketing, to manage sales, service and broadcast production for a erty of properties.

Jan. 8 - MIS eliminates the Miami Fusion and Tampa Bay Mutiny via contraction, leaving a am league.

Jan. 17 - Veteran midfielder Robert Warzycha is named a player/assistant coach for the season

April 17 - Crew Founder Lamar Hunt announces the promotion of General Manager Jim Smith to the dual role of President/General Manager. April 20 - The first annual Connor Senn Memoal Match is played at Jesse Owens Memorial Stadium on the Ohio State University campus. The game pits the Crew against the OSU Buckeves with a portion of the proceeds benefiting the Connor Senn Memorial Scholarship Fund, established after the Ohio State freshman tragically lost his life after collapsing during a game on Sept. 26, 2001.

April 22 - Brian McBride named by head coach Bruce Arena to the U.S. World Cup Team that went on to compete in the 2002 FIFA World Cup in Korea and Japan. Crew teammates Brian Maisonneuve and Brian West are named

May 6 - Crew announces a partnership with the American Dairy Association & Dairy Council Mid East for a "got milk?" promotion. Tom Presthus, Brian Maisonneuve, Jeff Cunningham and Duncan Oughton sport milk moustaches OTA busses throughout Columbus area. May 15 - Crew defeats FC Numberg of the German Bundesliga, 7-2, in an international friendly at Crew Stadium.

May 31-June 30 - Crew Stadium is transformed into "Cup Headquarters" where it hosts view-ing parties for every game of the 2002 FIFA World Cup. More than 27,000 people attend the viewing parties, which attract national media attention

June 5 - Brian McBride tallies the game-winning goal as the U.S. Men's National Team kicks off the 2002 FIFA World Cup with a shocking 3-2 win over world power Portugal in Sowon, Korea June 15 - Dante Washington scores the 50th his MLS career

June 17 - Brian McBride tallies his second game winning goal of the 2002 FIFA World Cup as the U.S. downs rival Mexico, 2-0, to advance June 24-25 - As a part of the media blitz following the U.S. World Cup Team's successful run Korea, Brian McBride, along with several of his World Cup teammates, appear on a number of major national television programs, including The Late Show with David Letter man, Connie Chung Tonight, Good Morning America, Live! With Regis & Kelly and ESPN2's

World Cup Tonight.

June 25 - Veteran Todd Yeagley announces his retirement due to chronic injuries in his knee and foot. After announcing his retirement, Yeagley joins the Crew's front office as the Assistant to the President/General Manager for the

**June 26 -** Crew plays host to Club Tigres of the Mexican First Division in an exhibition match held at Crew Stadium. Columbus loses its first international exhibition against a Mexican

June 27 - At Columbus Celebrates Sports, a ceremony held by the Greater Columbus Convention & Visitors Bureau to announce the formation of the Greater Columbus Sports Commission, the U.S. vs. Mexico World Cu qualifier held at Crew Stadium on Feb. 28,



2001 is named the second greatest moment in Columbus sports history. The opening of Crew Stadium is also ranked among the top 20 moments in Columbus sports history. **July 3 -** Crew defender/midfielder Duncan

Oughton is named to the New Zealand National Team for the Oceana Nations Cup, its regional confederation championship, ultiwon by the Kiwis on home soil.

July 11 - Veteran defender Mike Lapper announces his retirement and joins the Crew's front office staff as Director of Soccer Business July 31 - Brian McBride scores his 50th career

MLS goal, all of them coming with the Crew. Aug. 3 - Brian McBride, Brian Maisonneuve and John Harkes compete for the U.S. National Team in the Pepsi MLS All-Star Game vs. the MLS Stars. Sent. 8 - The U.S. Women's National Team defeats Scotland, 8-2, at Crew Stadium in the first-ever meeting between the two countries. Sept. 10 - Crew comes from behind in dramatic and improbable fashion to defeat K.C., OT, in a U.S. Open Cup semifinal at Crew Stadium, after trailing 2-0 through 75 minutes

MLS Rookie of the Year, the first Crew player Oct. 19 - Jeff Cunningham is named to the MLS epsi Best XI team.

so honored.

Oct. 16 - Midfielder Kyle Martino is named

Oct. 24 - The Crew wins its first-ever championship, defeating Los Angeles, 1-0, to win the U.S. Open Cup title at Columbus Crew Stadium, behind Freddy Garcia's goal and Jon Busch's shutout.

Dec. - Brian McBride is one of four MLS players featured in the December issue of Vanity Fair. **Dec. 16 -** Crew all-time great Robert Warzycha announces his retirement and becomes a fulltime assistant coach after spending 2002 as a player/assistant.

Dec. 18 - Brian McBride signs a multi-year extension to keep him with The Crew through 2005 and beyond.

#### 2003

Jan. 6 - Jim Launder, former University of Wisconsin and University of Dayton head coach, ed an assistant coach

Jan. 10 - Brian McBride begins successful, three-month loan spell with Everton of the English Premier League, which sees him score goals in eight games.

Feb. 19 - Brian McBride and his wife Dina grace the pages of the 2003 Sports Illustrated

March 7 - U.S. World Cup and Olympic team <mark>ran Frankie Hejduk si</mark>gned.

April 16 - Crew defeats Monarcas Morelia of Mexico, 2-0, at Crew Stadium, but is eliminated from the CONCACAF Champion's Cup, 6-2 on aggregate, in the quarterfinal round. Columbus defeated Deportivo Arabe Unido of Panama in the Round of 16.

May 10 - Crew Stadium's Huntington Club is dedicated. Located on the mezzanine level in the southeast corner of the stadium, the fully enclosed, climate controlled, high-end hospitality space is utilized for exclusive group functions during Crew matches and other stadium events. May 10 - Jeff Cunningham becomes the 14th player in MLS history to score his 50th career l in a 2-0 win over Colorado.

June 7 - The Home Depot Center opens in Carson, Calif., becoming the second majorleague soccer-specific stadium to open in the (after Crew Stadium).

July 5 - Crew players, coaches and team staff receive their 2002 U.S. Open Cup championship rings in an on-field ceremony prior to

July 6 - The U.S. Men's National Team, including Brian McBride and Frankie Hejduk of the Crew, defeats Paraguay, 2-0, in a friendly at

Sept. 20, 24, 28 - Crew Stadium plays host to three first-round doubleheaders in the 2003 FIFA Women's World Cup. The U.S. defeats North Korea, 3-0, before a sellout crowd of 22,828 on Sept. 28.

Oct. 19 - Battling a respiratory infection, Brian McBride comes off the bench to score the 59th and 60th goals of his MLS career, the latter a dramatic game-winner in the final minute of OT at D.C.

#### 2004

Jan. 14 - Goalkeeper Tom Presthus retires months after "Tommy John" surgery to repair a torn ulnar collateral ligament in his right elbow.

Jan. 16 - Crew selects Chad Marshall with the second overall pick in the 2003 MLS SuperDraft. Jan. 20 - Brian McBride transferred to Fulham F.C. of the English Premier League, following eight standout seasons in Columbus.

Jan. 29 - Former New England assistant John

named an assistant coach

March 16 - Defender Mike Clark, the Crew's alltime games-played leader and a member of the nce the inaugural 1996 season, retires. March 24 - MLS Commissioner Don Garber announces that MLS regular-season contests will no longer feature overtime periods when games are tied after 90 minutes.

May 15 - Crew Stadium celebrates its fifth iversary with a 1-0 Crew win over New England, which was also the opponent when facility opened on May 15, 1999.

June 13 - The U.S. defeats Grenada, 3-0, at Crew Stadium in its 2006 FIFA World Cup

qualifying opener.

June 21 - Crew specialty license plates, featuring the club's logo, are introduced by the Ohio Bureau of Motor Vehicles.

July 9 - President/GM Jim Smith departs for an cutive position with the NFL Atlanta Falcons and Crew Stadium GM Mark McCullers is

July 14 - Real Salt Lake admitted to MLS as an ansion team for the 2005 season.

July 22 - Crew wins rights to 17-year-old U.S. youth national team star Danny Szetela in a veighted lottery televised live on ESPN News Aug. 2 - CD Chivas USA admitted to MLS as an expansion team for the 2005 season.

Sept. 18 - Edson Buddle establishes a new club record for goals in a game, scoring every Crew agal in a 4-2 win over the MetroStars.

Oct. 6 - Crew defeats Chicago, 1-0, to clinch first-ever regular-season Eastern Conference title and run unbeaten streak to 16 games, setting new league record.

Oct. 17 - Crew ties Colorado, 1-1, in regularseason finale to extend its MLS-record unbeaten streak to 18 games (8-0-10) and clinch Supporters Shield, won by the team with the top overall regular-season record (12-5-13, 49 pts.). Nov. 10 - MLS, Soccer United Marketing and adidas announce exclusive 10-year partner ship, making adidas official athletic sponsor

and licensed product supplier. The partnership incorporates every aspect of the game, from product creation, to grassroots programs, television rights and retail distribution.

Nov. 12 - Greg Andrulis is named MLS Coach of the Year, making him the first Crew coach so honored, and Robin Fraser is named MLS efender of the Year.

Nov. 13 - Defender Robin Fraser named to

RadioShack Best XI team. Nov. 17 - The U.S. ties Jamaica, 1-1, at Crew Stadiumin CONCACAF semifinal-round qualiying for the 2006 FIFA World Cup.

Nov. 19 - Defender Nelson Akwari and forward Erick Scott are selected by Real Salt Lake in the

Dec. 4 - Former head coach Tom Fitzgerald is killed in a motorcycle accident in Tampa, Fla.

#### 2005

Jan. 14 - Jeff Cunningham, the club's career co-goal-scoring leader is traded to Colorado after seven years in Black & Gold.

Jan. 19 - Mark McCullers has the "interim" removed from his title and is officially appointed eral Manager

Jan. 27 - Crew and the Ohio South Youth Soccer Association (OSYSA) announce multi-year partnership agreement that includes technical development, sponsorship development and promotional opportunities for both parties.

Jan. 31 - Brian Maisonneuve, the last remaining active player from the inaugural 1996 season announces his retirement after battling ankle

injuries for years.

March 27 - Ohio News Network becomes the local TV home of the Crew as part of broader three-year partnership with Dispatch Printing

Company.

April 2 - Crew opens its 10th season with 3-0 win over L.A. at Crew Stadium, extending league-record regular-season unbeaten streak to 19 games (9-0-10).

April 15 - MLS announces ratification of the first Collective Bargaining Agreement (CBA) in league history by the MLS Players Union. Agreement to run through 2009 MLS season.

May 30 - Danny Szetela named to U.S. Unter-20 National Team roster for 2005 FIFA World Youth Championship in Holland by head coach Sigi Schmid.

July 12 - Head coach Greg Andrulis relieved of duties. Assistant coach Robert Warzycha named interim head coach.

July 16 - Crew earns 1-1 tie at Chicago in Robert Warzycha's head coaching debut. Rookie midfielder Eric Vasquez scores the lone goal in his first professional game.

July 27 - Crew defeats Fulham FC of the English Premier League, 2-1, at Crew Stadium in an international exhibition against former star Brian McBride's team.

July 30 - MLS All-Stars defeat Fulham FC of the English Premier League, 4-1, before a sellout crowd of 23,309 at Crew Stadium in the 2005 Sierra Mist MLS All-Star Game.

Aug. 6 - Pizza Hut Park, the new home of FC

#### THE CREW

Dallas and the league's third soccer-specific

stadium, opens in Frisco, Texas.

Sept. 3 - U.S. Men's National Team defeats kico, 2-0, before a sellout crowd of 24 68.5 at Crew Stadium in a final-round CONCACAF

Sept. 16 - Crew Founder Lamar Hunt honored he U.S. Soccer Foundation's 2005 banquet its Lifetime Achievement Award

Oct. 20 - Sigi Schmid named the fifth head coach in Crew history. Interim head coach Robert Warzycha accepts offer to remain as chmid's top assistant.

Nov. 9 - Captain Robin Fraser, one of the most respected and decorated defenders in league history, announces his retirement.

Nov. 11 - Former Crew star Brian McBride named to the RadioShack All-Time Major League Soccer Best XI team

Dec. 15 - AEG announces that Houston is the new home of the San Jose Earthquakes. San Jose retains Quakes' name, colors and records.

Jan. 20 - Crew selects 2005 MAC Hermann Trophy winner Jason Garey with its first pick (No. 3 overall) in the 2006 MLS SuperDraft. Jan. 30 - Crew names promotion marketing agency Ryan Partnership as its agency of record for marketing services, advertising and

Feb. 17 - Strategic partnership with AEG LIVE to exclusively book and co-promote concerts at Crew Stadium is announced. The first of those concerts will be The Road & Radio Tour, featuring Kenny Chesney, on Saturday, May 27. March 9 - Red Bull Company Limited, the Austrian energy drink company, purchases MetroStars and team renamed New York Red Bulls.

March 10 - Announces that The Brew @ 105.7 (WBWR-FM), will serve as the Crew's new English radio home.

April 20 - Crew honored with a Central Ohio merald Award in the "Partnership" category, by the Solid Waste Authority of Central Ohio WACO), at its inaugural ceremony.

May 3 - Frankie Hejduk is diagnosed with a torn ACL in his right knee, one day after being named to the USA's 23-man roster for the 2006 FIFA World Cup.

May 11 - Maple Leaf Sports & Entertainment (MLSE) and MLS unveil Toronto FC. Toronto becomes 13th MLS team and the first outside U.S. June 9 - Crew Stadium holds viewing parties for

all 64 2006 FIFA World Cup games. July 26 - Crew battles Everton of the English

Premier League to a 1-1 tie in an international exhibition at Crew Stadium.

July 31 - Fox Soccer Channel inks new fiveyear programming deal with Soccer United Marketing (SUM) that includes live and exclusive English-language rights to a selection of Major League Soccer (MLS), international friendlies and U.S. Men's and Women's National Team natches through 2010.

Aug. 6 - ESPN Inc. reaches comprehensive multimedia gareement with Soccer United Marketing (SUM) for Major League Soccer

rights through 2014. **Sept. 25 –** Soccer United Marketing (SUM) reaches comprehensive agreement with Univ sion Communications Inc. for the broadcast rights to Major League Soccer and other top r properties through 2014.

Nov. 11 - Major League Soccer's Board of Governors unveils details of the 2007 MLS competition structure, including the implementation of a Designated Player Rule. That rule allows MLS clubs to sign players whose salary will fall outside of the team salary budget and whose cost above the salary budget charge will be the financial responsibility of the club A Designated Player's salary charge will be capped at \$400,000, but his salary could

Nov. 14 - Crew Stadium is resodded, with an entirely new natural playing surface being installed for the first time in its nearly eight-year history. Dec. 14 - Crew Founder Lamar Hunt, one of the most renown pioneers in American sports history, died following an eight-year battle with prostate cancer.

#### 2007

Jan. 11 - Global icon and world-renown soccer player David Beckham signs historic contract with the Los Angeles Galaxy. The 31-year-old midfielder would join the Galaxy after his tract with Real Madrid expired on June 30. Feb. 15 - Crew defeats Real Salt Lake 2-1 in third

annual Tom Fitzgerald Memorial Match at the Univ. of South Florida's Sun Dome

Crewwins the rights to 19-year-old U.S. U-20 midfielder Robbie Rogers via weighted lottery held at MLS Headquarters in NY

March 11 - Crew tops FC Dallas 3-0 in inaugural Lamar Hunt Pioneer Cup, created in honor of late Crew Founder and FC Dallas Investor-Operator Lamar Hunt

March 20 - Crew announces agreement with Columbus Sports Network (CSN) to broadcast 13 Crew regular season home games, ensuring that every Crew regular season game would be available on TV for the first time ever in 2007. March 22 - Crew announces that for the first time

ever all Crew games, home and away, would be broadcast in Spanish

April 7 - Crew honors late Founder Lamar Hunt on Opening Day with a limited edition commemorative coin. The two-sided coin features the likeness and signature of Mr. Hunt on one side, and the Crew logo along with an image of Crew Stadium on the reverse. The coin is now used for the official coin toss at all Crew

April 19 - Crew signs midfielder Guillermo Barros Schelotto, one of the most beloved players in the history of legendary Argentine lub Boca Juniors.

May 9 - Črew acquires forward Alejandro Moreno from Houston. Moreno goes on to lead the club in goals scored in 2007, with seven. May 24 - Frankie Hejduk is named to the U.S National Team Roster for the 2007 CONCA-CAF Gold Cup, his first call-up since suffering a

season-ending ACL tear in April 2006. June 15 - Robbie Rogers, Danny Szetela and Tim Ward are named to the U.S. roster for the FIFA Under-20 World Cup.

June 21 – Frankie Hejduk scores the U.S.'s opening goal in its 2-1 victory over Canada in the CONCA CAF Gold Cup semifinal.

June 24 - Frankie Hejduk is named to the 2007 CONCACAF Gold Cup All-Tournament

June 28 - Eddie Gaven is named to the U.S. roster for the CONMEBOL Copa America tournament. Gaven earns his fourth and fifth caps in the tournament.

June 30 - Crew midfielder Danny Szetela scores the lone U.S. goal in a 1-1 draw with Korea in the U-20 World Cup opener. Robbie Rogers and Tim Ward also start for the U.S. side and play the full 90 minutes.

July 3 - Danny Szetela scores two goals and Robbie Rogers notches two assists in the U.S.'s 6-1 victory over Poland in the U-20 World Cup. July 7 - Crew dedicates Founder's Park prior to its match against Real Salt Lake. A memorial tribute to Crew Founder Lamar Hunt just south of the Crew Kicker Plaza, the park incorporates existing plaque-on-rock monuments conceived by Mr. Hunt and now features a new layout and landscape design, which was one of his interests

July 18 - MLS announces that the San Jose Earthquakes will return to the league in 2008 as an expansion team, with an ownership group led by Lew Wolff and John Fisher, principal owners of the Oakland Athletics baseball club. July 19-Midfielder Guillermo Barros Schelotto and defender Frankie Heiduk are named to the 07 MLS All-Star Team.

July 23 - Guillermo Barros Schelotto is selected as MLS' Player of the Week after his two-goal performance against Toronto FC on July 22. luly 28 - Crew falls to Aston Villa FC of the English Premier League, 3-1, at Crew Stadium in an international exhibition. AVFC is owned by Cleveland Browns (NFL) owner Randy Lerner. Aug. 2 - Guillermo Barros Schelotto is selected as MLS' Player of the Month for July, after scor ing three goals and notching one assist in four

games during the month. Aug. 31 - Crew sells midfielder Danny Szetela to Racing de Santander of the Spanish Premier

Sept. 10 - Construction begins on 60'x120' permanent stage in Crew Stadium's north end. Sept. 30 - Crew fans sport dark apparel in an effort to "Black Out" the L.A. Galaxy at Crew Stadium. The standing-room-only crowd of 24,300 is the eighth largest home crowd

Oct. 4 - The Crew and ICI Paints announce a landmark long-term partnership that positions the Glidden paints brand as the Presenting Sponsor of the Crew. The most visible element of the partnership will be the prominent placement of the Glidden logo on the front of all Crew jerseys starting in 2008.

Oct. 16 - The Crew and Brad Friedel's Premier Soccer Academies (PSA) announce partnership to advance youth player development in the state of Ohio and beyond.



Nov. 13 - MLS announces that Seattle will join the league as an expansion team in 200 becoming the league's 15th team as a member of the Western Conference.

Nov. 17 – Midfielder Guillermo Barros Schelotto

named to the 2007 MLS "Best XI."

Dec. 18 - MLS announces that each team awarded one additional international player slot, that the distinction between Youth International and Senior International has been removed and that all international player slots will be tradable

#### 2002

Jan. 29 - Crew names Brian Bliss first Technical Pirector in club history.

Feb. 9 - The Crew Soccer Academy opens its inaugural season in the U.S. Soccer Development Academy league.

Feb. 19 - Crew announces three-year deal with ClearChannel by which News/Talk 610 WTV

becomes the club's English radio home.

Feb. 28 - MLS awards Philadelphia expansion franchise that will begin play in 2010 as ue's 16th team.

March 22 - Crew defeats CD Metapán of El Salvador in an international friendly at Crew

March 27 - Crew and Toronto FC announce plans for new competition between the geographic rivals called Trillium Cup, which efers to the official flower of the province of Ontario and official wildflower of the State of Ohio and will be awarded annually to the winner of the regular-season series between

March 29 - The Nordecke is born, as three main supporters groups come together for the first time in the northeast corner of the stadium

March 29 - Crew Stadium's new permanent concert stage is christened by national recording artists Saving Jane, which plays postgame show.

April 10 - Crew and charitable arm, Crew

Soccer Foundation, win 2008 Corporate Caring Award in Education category.

May 2 - Hunt Sports Group announces promotion of Mark McCullers to the expanded role of President and General Manager.

May 21 - Crew Juniors and Worthington United announce formal youth development club partnership.

June 9 - Crew Juniors and Cincinnati United announce strategic partnership whereby Cincinnati United's premier level (Cincinnati United Premier - CUP) becomes an official

July 9 - Crew defeats Independiente of Argentina, 2-1, in an international friendly at

July 10 - Frankie Hejduk and Robbie Rogers ed to 2008 MLS All-Star First XI.

July 17 - Robbie Rogers named to U.S. Olympic for 2008 Games in Beijing, China.

July 18 - Crew Soccer Academy U18s finish third at U.S. Soccer Development Academy (National) Finals.

July 20 - Crew falls to West Ham United of England's Premier League, 3-1, in an international friendly at Crew Stadium. **Aug. 7** - Robbie Rogers and Emmanuel Ekpo begin group play in the 2008 Olympic Games for the U.S. and Nigeria, respectively.

Sept. 2 - Official blog, The Black & Gold andard, is launched.

Sept. 13 - Crew wins inaugural Trillium Cup 5 points to 2, after 1-1 draw with Toronto FC at BMO Field.

Oct. 12 - Crew clinches 2008 Supporters' Shield with 2-2 tie at Chicago, coupled with the Houston's 0-0 tie vs. D.C. United.

Nov. 6 - Chad Marshall named 2008 MIS efender of the Year.

Nov. 8 - Crew defeats K.C. Wizards, 2-0, at Crew Stadium to win Eastern Conference Semifinal Series 3-1 on aggregate. Nov. 11 - Sigi Schmid named 2008 MLS Coach

Nov. 13 - Crew wins Eastern Conference

Championship, 2-1, over Chicago at Crew Stadium, advances to MLS Cup for first time. Nov. 20 - Guillermo Barros Schelotto named 2008 MLS Most Valuable Player.

Nov. 22 - Guillermo Barros Schelotto, Chad Marshall and Robbie Rogers named to 2008 MLS Best XI team.

Nov. 23 - Crew earns first-ever MLS Cup Championship, defeating the New York Red Bulls, 3-1, before 27,000 at the Home Depot Center in Carson, Calif. Guillermo Barros Schelotto named MLS Cup MVP after assisting on all three Crew goals, setting a new match record for assists.

Nov. 24 - A raucous, estimated crowd of 1,000 packs the baggage claim area at Port Columbus International Airport to welcome home the newly crowned MLS Cup champs.

Nov. 25 - Ohio Gov. Ted Strickland welcomes

the 2008 MLS Cup-champion Crew to the Ohio Statehouse for a community celebration. Dec. 2 - Crew exercises option on Guillermo

Barros Schelotto's contract, making the Argentine superstar the club's first Designated

**Dec. 22 -** Former Crew playing standout and longtime assistant coach Robert Warzycha is named the fifth head coach in club history.

#### 2009

Jan. 22 - Former Crew defender Ricardo Iribarren returns to the club as an assistant

Feb. 7 - Crew receives Award of Distinction at Touchdown Club of Columbus Annual Banquet, in recognition of its MLS Cup title.

Feb. 11 - U.S. Men's National Team defeats Mexico, 2-0, before a sellout crowd of 23,776 at Crew Stadium in a final round CONCACAF rld Cup Qualifier.

March 18 - Crew signs Dublin native and former Ohio State All-American Eric Brunner.

March 18 - Vancouver granted a MLS expansion team to begin play in 2011.

March 20 - Portland, Ore., granted a MLS

expansion team to begin play in 2011.

March 25 - Mayor Michael Coleman announces at Crew media day that Silver Dr. between Hudson and Velma ceremonially renamed MLS Champions Way and unveils street sign. May 9 - Crew Stadium's 10th birthday celebrated (six days early) in conjunction with game vs. K.C., a 3-2 Crew victory.




June 25 - Chad Marshall and Robbie Rogers named to U.S. National Team for 2009 CONCACAF Gold Cup. July 2 - Guillermo Barros Schelotto named MLS

Player of the Month for June.

July 7 - Crew Stadium plays host to 2009 CONCACAF Gold Cup doubleheader, featuring lamaica vs. Costa Rica and Canada El Salvador.

July 13 - The 2008 MLS Cup-champion Crew visits the White House at the invitation of President Barack Obama for a Rose Garden ceremony recognizing both its championship and longstanding commitment to community



July 13 - Guillermo Barros Schelotto and Chad nall named to MLS All-Star First XI.

July 25 - Jason Garey scored on a dramatic header from a Frankie Hejduk cross two minutes into stoppage time, completing a second-half comeback and giving the Crew a stunning 3-2 victory – and the 2009 Trillium Cup – over Toronto FC.

July 25 – With win over Toronto FC, Crew

establishes MLS record with its 19th consecutive gular-season home match without a loss.

July 27 - Crew Soccer Academy 17/18s defender Matt Wiet named to prestigious, national Development Academy Starting XI.

Aug. 18 - Crew defeats Puerto Rico Islanders, 2-0, at Crew Stadium in its first-ever CONCACAF Champions League match.

Sept. 2 - Chad Marshall named MLS Player of the Month for August.

Sept. 16 - Crew becomes first MLS team to win at Saprissa's Estadio Ricardo Saprissa, 1-0 in CONCACAF Champions League play.

Sept. 26 - Crew extends league-record home unbeaten streak to 22 games (16-0-6) with

Oct. 19 - "A Massive Season," Steve Sirk's book chronicling the Crew's 2008 championship campaign, is released.

Oct. 21 - Crew becomes only MLS team to reach quarterfinals of 2009/10 CONCACAF Champions League with 1-1 draw at Puerto Islanders.

Oct. 22 - Crew clinches its second consecutive Supporters' Shield

Nov. 5 - Chad Marshall named 2009 Defender Year for the second consecutive season Nov. 16 - Chad Marshall named to the 2009 MLS Best XI squad.

Nov. 17 - Crew head coach Robert Warzycha selected to lead 'Generation adidas' tour in South Africa

Nov. 25 - Alejandro Moreno selected by Philadelphia Union in 2009 MLS Expansion

Nov. 25 - Crew drawn to face Mexican Apertura champion Toluca in CONCACAF Champions League quarterfinals on March 9 and 17, 2010

#### 2010

Sergio Herrera.

Jan. 19 - Crew announces re-signing of Guillermo Barros Schelatto , keeping one of the most popular, prolific and decorated players in club history in Black & Gold for the 2010 season, his 20th in professional soccer. **Feb. 5** — Crew signs Colombian forward

Mar. 18 - Crew battled Toluca until the end, falling 3-2 in Champions League Quarters. Guillermo Barros Schelotto scored both Columbus goals as it valiantly bowed out of prestigious regional club championship tournament, 5-4 aggregate.

Mar. 19 - Columbus Crew and La Mega

103.1-FM announced that the station would serve as the new Spanish Radio Home for the Crew in 2010.

April 29 - Crew Juniors, the Columbus Crew's youth development club, and FC Phoenix announced a formal partnership to form Phoenix Crew Juniors (PCJ), providing families in surrounding communities an outstanding local option to be connected with one of the

most comprehensive youth soccer models in

Major League Soccer and the nation.

May 28 - Work on the first phase of the \$5 million project vastly improving the parking infrastructure surrounding Crew Stadium commenced. The portion of the Ohio Expo Center North Lot south of Black & Gold Blvd. east of Korbel Ave. and west of Wilnis Ave has now been graded, drained and paved.

May 29 - Columbus Crew forward Emilio enteria was voted Major League Soccer Player of the Week by the North American Soccer Reporters (NASR) for Week 9 of the 2010 MLS season. Renteria supplied two goals for the Crew in as many games played this week, one during the Crew's 3-1 midweek victory over the New York Red Bulls and the game-winner in their 1-0 win against the Kansas City Wizards on Sunday.

July 13 - Guillermo Barros Schelotto and Chad Marshall were named to the 2010 MLS

**June 11 - July 15 -** Nearly 10,000 fans flocked to Crew Stadium for live telecasts of all 64 games of the 2010 FIFA World Cup. The month-long tournament kicked off on June 11 and became the most-watched ever in the United States.

July 26 - Tyler Pollack scored the game's lone goal as the Crew Juniors Under-19 squad defeated FC Delco Hammerheads, 1-0, Saturday on national TV to win the McGuire Cup National Championship at the Overland Park Soccer Complex, in Overland Park Kan., where the country's top teams earned the opportunity to compete in the final step of the 2010 US Youth Soccer National

Championship Series.

Sept. 1 - The Columbus Crew staged a dramatic comeback to advance to the 2010 Lamar Hunt U.S. Open Cup Final with a 2-1 victo over D.C. United Wednesday at steamy RFK

Oct. 5 - Seattle Sounders FC defended their Lamar Hunt U.S. Open Cup title with a 2-1 win over the Columbus Crew Tuesday before a crowd of 31,311 at Qwest Field, which was largest ever for a final in the tournament's

Oct. 22 - The Crew defeated Joe Public FC of Trinidad, 4-1, Thursday to cap a successful Group Stage in the 2010/11 CONCACAF Champions League in which it advanced to the quarterfinals for the second straight season. Nov. 1 - The Crew was drawn to play MLS rival Real Salt Lake in the CONCACAF Champions League Quarterfinals. A pair of all-Mexican match-ups joined the all-U.S. affair in highlighting the quarterfinal stage.

#### 2011

Jan. 28 - The Columbus Crew announced the signing of Jeff Cunningham to a multi-year contract, returning one of the most prolific scorers in league history to the club where he spent his first seven professional seasons.

Feb. 3 - Crew icon Duncan Oughton announced his retirement from professional soccer, following a stellar 10-year career in which he became the longest-serving player in club history. Simultaneously, the Crew announced that he joined the front office as assistant technical director, a newly created role in which he will be involved in a variety of functional areas, including community relations, alumni relations, broadcasting, fan relations and youth player development.



### **CREW BROADCAST INFORMATION**

#### **TELEVISION**

For the fifth consecutive season, the Crew will have all 34 of its regular-season games broadcast on television, with 32 being televised regionally on ONN and two airing nationally on Fox Soccer Channel

Dwight Burgess will handle play-by-play duties for all local broadcasts, while Duncan Oughton will serve as lead analyst. Oughton will make his debut as a soccer analyst his season. He recently retired from playing and is the most tenured player in Crew history.

is the most tenured player in Crew history.
Burgess, the original "Voice of the Crew," returns for his 15th season behind the microphone for the Crew and his 20th calling professional soccer play-by-play. A 29-year broadcast veteron, Burgess is currently the men's and women's head coach at Capital University in Columbus.

Crew games will also be included in the MLS Direct Kick subscription package, which is available through satellite TV providers DIRECTV and DISH Network, along with digital cable provider iN DEMAND.

#### **CREWXTRA ON ONN**

CrewXtra returns for its third season on ONN-TV, airing every Wednesday during the season at 8 p.m. and 11 p.m. It is supplemented by CrewXtra.com, an interactive companion to the show in collaboration with The Columbus Dispatch and Dispatch. com. The show and site provide Crew fans with in-depth news and analysis, including game recaps and previews, while interspers ing other features, interviews and interactive elements.



### **CREW LOCAL TELEVISION SCHEDULE**

DATE	DAT	GAME	IIME (EI)	NEIWORK
3/19	Sat.	D.C. United* (MLS FirstKick 2011)	7:30 p.m.	ONN
3/26	Sat.	NEW YORK RED BULLS*	4 p.m.	ONN
4/9	Sat.	Chivas USA	10:30 p.m.	ONN
4/16	Sat.	SPORTING KANSAS CITY*	7:30 p.m.	ONN
4/23	Sat.	Toronto FC*	4:00 p.m.	ONN
4/30	Sat.	VANCOUVER WHITECAPS FC	7:30 p.m.	ONN
5/7	Sat.	SEATTLE SOUNDERS FC	7:30 p.m	ONN
5/14	Sat.	San Jose Earthquakes	10:30 p.m.	ONN
5/21	Sat.	Portland Timbers	11 p.m.	ONN
5/28	Sat.	CHIVAS USA	7:30 p.m.	ONN
6/4	Sat.	New York Red Bulls*	7:30 p.m.	ONN
6/8	Wed.	REAL SALT LAKE	7:30 p.m.	ONN
6/12	Sun.	CHICAGO FIRE*	4 p.m.	ONN
6/18	Sat.	Houston Dynamo*	8:30 p.m.	ONN
6/26	Sun.	COLORADO RAPIDS	8 p.m.	ONN
7/2	Sat.	FC Dallas	9 p.m.	ONN
7/6	Wed.	Vancouver Whitecaps FC	10 p.m.	ONN
7/16	Sat.	SAN JOSE EARTHQUAKES	7:30 p.m.	ONN
7/20	Wed.	LA Galaxy	10:30 p.m.	ONN
7/23	Sat.	PORTLAND TIMBERS	8 p.m.	ONN
7/30	Sat.	Real Salt Lake	9 p.m.	ONN
8/13	Sat.	NEW ENGLAND REVOLUTION*	7:30 p.m.	ONN
8/20	Sat.	PHILADELPHIA UNION*	7:30 p.m.	ONN
8/27	Sat.	Seattle Sounders FC	4 p.m.	ONN
9/10	Sat.	TORONTO FC*	7:30 p.m.	ONN
9/14	Wed.	HOUSTON DYNAMO*	7:30 p.m.	ONN
9/17	Sat.	Philadelphia Union*	7:30 p.m.	ONN
9/24	Sat.	LA GALAXY	7:30 p.m.	ONN
9/28	Wed	Sporting Kansas City*	8:30 p.m.	ONN
10/2	Sun.	D.C. UNITED*	4 p.m.	ONN
10/15	Sat.	New England Revolution *	7:30 p.m.	ONN
10/22	Sat.	Chicago Fire*	8:30 p.m.	ONN

#### **CREW NATIONAL TELEVISION SCHEDULE**

DATE	DAY	GAME	TIME (ET)	NETWORE
4/1	Fri.	FC DALLAS	7:30 p.m.	FSC
8/5	Fri.	Colorado Rapids	9:30 p.m.	FSC

#### **ENGLISH RADIO**

News/Talk 610 WTVN remains the Crew's English radio home for the fourth straight season. All 34 regular-season games, as well as any playoff contests, will

Neil Sika is in his fifth season as the Crew's primary radio play-by-play announcer, having filled in on occasion in previous seasons. Ohio State men's soccer head coach John Bluem will again provide color commentary on all home broadcasts.

coior continentary of all nome broadcasts. Sika provided radio play-by-play for Ohio State men's hockey from 2003-08 and served in the same capacity for Ohio State baseball from 2004-05. He has also done radio work for Monarch Sports.

His television work includes serving as an analyst on Miami University hockey telecasts on ONN, along with numerous national and regional events on Big Ten Network and Sports Time Ohio. He is a 2003 graduate of The Ohio State University.

#### **SPANISH RADIO**

For the fifth straight season, all 34 Crew regularseason games can be heard in Spanish, after five successive seasons in which all home games were broadcast in Spanish. La Mega 103.1 becomes the Spanish Radio Home of the Crew for the first time in 2010. The broadcast team is made up of Carlos Cordova and veteran Benny Pietrangelo, a former University of Akron star and professional player.



### **CREW NAME, LOGOS AND MASCOT**

☆

#### **PRIMARY LOGO**

ements must be considered when choosing a name for a professional sports team. The name must be unique, versatile, appeal to youth, and most importantly, capture the attitude and key values of the region or team it represents. With that in mind, and after evaluating numerous possibilities, the Major

League Soccer franchise in Columbus, Ohio, became the Columbus Crew

"In designing the logo and uniform, several factors were considered," said Peter Moore, worldwide creative director for adidas and designer of the Crew logo and uniform. "It was necessary to represent the Columbus community in an appropriate and positive manner. The name suggests a work-hard, show-me-don't-tell-me attitude. The name implies 'team,' people working together.'

Using the Crew's team colors of black,

yellow and metallic silver, the Crew logo remains consistent with the hard-working attitude for which the name was intended. The three construction workers featured in the logo, complete with hard hats and displaying a look of distinct seriousness, reflect the demeanor that is expected from "America's Hardest Work-



A secondary logo, featuring the same three construction workers,



has incorporated "Columbus," because the original logo, or rest, did not bear the city's

om a month-long contest in The Columbus Dispatch, which asked ccer fans to submit names or their new MLS franchise Thousands of entries were received, but when all was said

Luis Orozco of Columbus was the lone person to submit "The Crew" as a nickname. As a result, he received the contest's Grand Prize of two season tickets to the team's inaugural season at Ohio Stadium

#### **TEAM LETTERING**

The Crew's team lettering is the only version of its logo family without the construction workers. It is derived from the secondary logo and adorned the front of the club's jerseys from the 2003 through



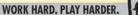
#### **MASCOT CREW CAT**

w Cat has been the official mascot of the Columbus Crew since the inaugural 1996 season.

Sporting a Crew uniform and trademark hard hat, the most popular feline in central Ohio has been delighting Crew fans of all ages with its antics ever since.

can be found throughout the area, making numerous appearances and representing the organization at a wide variety of events – especially anywhere that children and soccer balls converge.







### **CREW IN THE COMMUNITY**

The Crew and its charitable arm, the Crew Soccer Foundation, consider community service and involvement as important as winning soccer games. In both areas, the closely aligned organizations are never satisfied and constantly strive to expand upon their longstanding commitment to excellence off the field, as well as on it.

The Crew and CSF were humbled to have those efforts rec-

The Crew and CSF were humbled to have those efforts recognized with a 2008 Corporate Caring Award in Education and honored to be the first professional team to participate in President Obamais United We Serve community outreach initiative. As part of our White House visit to commemorate our 2008 MLS Cup Championship, we organized a soccer and life skills clinic for youth in Washington, D.C.

In concert with CSF, our players, coaches and front office staff, we work diligently to help make central Ohio a better place. Whether through distribution of Kicks for Kids tickets for deserving youngsters to experience the thrill of game day at Crew Stadium, in-kind donations, appearances by mascot Crew Cat, or player and staff outreach at charity events, clinics and festivals, the Crew is committed to playing a significant role in the lives of the greater-Columbus community, especially our youth.

The organization has worked toward achieving these goals each year with the support of strong community partnerships. We have such a partnership with Keep Columbus Beautiful ñ a City of Columbus community-improvement program ñ that has included neighborhood cleanups involving team and staff participation. To encourage youth participation in these community service projects, we provide complimentary Crew tickets through the Kicks for Kids program to all young people who volunteer.

The Crew Soccer Tour is a versatile, interactive presence that appears at a variety of events across the city, region and state. Its centerpiece is a 15-foot inflatable ball and it can include a variety of other elements.

Another aspect of the Crewis outreach efforts is aimed at visiting area schools, hospitals and recreation centers to lift spirits and provide messages about staying healthy, attending school, helping others and being a good sport. The front office has also participated in tutoring initiatives for many years.

Crew players, coaches and staff also participate in a number of community initiatives, including Habitat for Humanity projects to assist in building area homes, Easter Seals, Special Olympics and TOP Soccer. The Crew is also active in collaborations with two inner-city soccer programs (Kids Inner-City Developmental Soccer and the Near East Side Inner-City Youth Soccer Program).

#### **CREW SOCCER FOUNDATION**

The Crew Soccer Foundation plays a vital role in our community efforts, as well. CSF is dedicated to serving as a catalyst for community investment and development. Leveraging the organization is unique status as the states is and regionis in acknowledged soccer leader, CSF works to advance the sport at all levels and enrich the overall quality of life in central Ohio and beyond, with an emphasis on developing the poletrial of our great's young people.

overlat quality of the International Orlio and beyond, with an emphasis on developing the potential of our area's young people.

Now in its 13th year, Kicks for Kids is one of CSFis signature programs. It rallies monetary support from local businesses and individuals to afford deserving area youth the opportunity to enjoy a Major League Soccer experience at one-of-a-kind Columbus Crew Stadium.

Soccer Aid is a unique, annual month-long fund-raiser that combines on-line auctions of autographed Crew jerseys with an on-field, game-day experience at Crew Stadium. In its first seven years, it has raised more than \$35,000 for its primary beneficiary, the Juvenile Diabetes Research Foundation.

The Crew Soccer Foundation launched an innovative Referee Scholarship Program in 2008. It supports youngsters who have the desire but not the means to obtain referee training, certification and a uniform. The program

is unique as it not only recognizes deserving young people interested in the sport of soccer, but also provides a marketable skill and means of income for these youngsters

SOCCER

FOUNDATION

of income for these youngsters.
In addition, CSF has created the GOALS for KIDS Handbook.
Engaging youth through images of Crew Cat and the Crew brand,
the handbook focuses on teaching life skills through soccer.
Through interactive quizzes, activities and puzzles, the curriculum
helps children understand more about wellness, community service,
characterbuilding, leadership and scholarship. The handbook has
already been distributed to nearly 8,000 children through schools,
community centers and youth soccer programs.

More information on the Crew Soccer Foundation can be obtained by visiting CrewSoccerFoundation.org.



Defender Andy Iro with a group of aspiring writers at Olde Orchard Elementary School.

THE CREW

### THE BIRTH OF COLUMBUS CREW STADIUM



The contruction of historic Crew Stadium, which fulfilled the dream and vision of Crew Founder Lamar Hunt and soccer enthusiasts across America, remains one of the most important events in the sport's history in this country. Erected in a scant nine months and one day, at a cost of \$28.5 million, it was the first major-league stadium built specifically for soccer in the U.S.

Since opening on May 15, 1999, when the Crew downed the New England Revolution, 2-0, before a sellout crowd of 24,741 – a true watershed moment – Crew Stadium's impact on soccer in the United States has been recognized around the globe. The new facility sparked a new interest among soccer fans in central Ohio. Their loyalty would be evidenced by the fact that Columbus finished the 1999 regular season with the league's highest average home attendance of 17,696.

Plans for a soccer specific stadium in central Ohio had been in the works ever since the Crew's inaugural season, when the Black & Gold called historic Ohio Stadium home. Realizing that the Crew's days at the Horseshoe were numbered due to the facility's oversized seating capacity and downsized field width, team officials made the search for a suitable venue a top priority.

Just after the start of the 1997 season, after more than a year of in-depth studies, the Crew's first real chance at a home of its own came in the form of Issue I, a Franklin County vote to raise taxes 0.5 percent for a \$285 million downtown stadium and arena complex. Voters went to the polls on May 7, but the issue came up short, as the vote was defeated 56 percent to 44 percent.

The Crew's chances of building its own soccer-specific stadium suffered another blow six months later when The Ohio State University's Board of Trustees approved a \$150 million renovation project for Ohio Stadium on November 7, 1997. Construction would make Ohio Stadium unusable during the summer of 1999, giving the Crew less than 18 months to find or construct a suitable playing venue.

The search would lead the Crew to a 180-acre patch of land in Dublin, a Northwest Columbus suburb, where officials voted to purchase approximately 158 acres of the site in December of 1997. Planned for the site was a \$26 million, 25,000-seat soccer-specific stadium similar to the structure proposed on Issue I. However, a city referending logged on Fabricany, 10, 1998.

soccerspecific stations similar to the shadow proposed on Issue I. However, a city referendum loomed on February 10, 1998. The referendum failed by a margin of 59 percent to 41 percent, leaving the team with little time to spare until the start of the As the 1998 season wore on, time became the Crew's biggest foe. Less than three months after the defeat of the Dublin vote, the Crew proposed another stadium site that called for a 22,500-seat stadium that would be built on land leased from the Ohio Expositions Commission.

The first hurdle was cleared on May 15, when the Expositions Commission voted 6-2 in favor of the 25-year lease. Three days later, it was approved by the state of Chio's Controlling Board and on May 28 the Ohio Expositions Commission approved the stadium site.

When the stadium's design was unveiled on July 7, it illustrated a combination of European atmosphere and traditional American amenities. From the foundation up, Crew Stadium's sharp-cut industrial look was a steel and concrete masterpiece designed in the very image of America's Hardest Working Team.

At the stadium's ground breaking on Aug. 14, then-MLS Commissioner Doug Logan, made good on his previous promises by awarding Crew Stadium with the 2000 MLS All-Star Game and the MLS Cup 2001. The Crew, the city of Columbus and Major League Soccer had confronted the game's biggest challenge and defeated it soundly, leaving no doubt that the Crew was here to stay.

WORK HARD, PLAY HARDER.



#### **CREW STADIUM FAST FACTS**

MLS Capacity
SeatingBleacher-style
seating with backs, 1,191 club seats,
and 28 enclosed suites.
Lighting Four-corner
tilted lighting provides
a European lighting effect.
Playing Surface
SurfaceFour-Blend
Kentucky Blue Grass
AmenitiesConcession plazas
in all four corners offer clear sight
ines of the field:
the 57,000-square-foot Crew Kicker
Plazaembedded with an
84-foot-diameter concrete soccer
ball – for pregame festivities;
a 384-square-foot LED Video Board;
and a 60 x 120-foot permanent stage.



### **COLUMBUS CREW STADIUM**

- Highest average attendance in MLS in 1999 (17,696/game)
- · MLS Record for season tickets sold in 1999 (9,282)
- Named the 2000 Foremost Sports Facility of the Year by the International Sports Summit
- Recipient of a 1999 American Institute of Architects' Honor Award
- Awarded the 1999 Ohio Concrete Masonry Association's Merit Award for Outstanding
- Use of Concrete Masonry in Ohio
  Inaugural Game on 5/15/99 drew a stadium-record crowd of 24,741 for Crew's 2-0 win over New England

  • Hosted its first U.S. Soccer event, when the
- U.S. U-17 Men's National Team faced El Salvador's U-17 National Team prior to The
- Crew's game vs. Tampa Bay on 5/22/99 Hosted the 1999 and 2002 Lamar Hunt
- U.S. Open Cup Finals

   Hosted the 1999 Nike U.S. Women's Cup opening doubleheader in October 1999, attended by an SRO crowd of 23,101
- In 1999, also hosted special events such as the NFL Fan Fest with the Cincinnati Bengals, an Ohio High School Athletic Association regional football championship and the OHSAA State Soccer Finals for the first time
- Played host in 2000 to the Ohio State spring football game, joint, full-pad practice sessions involving the NFL's Cleveland Browns and Indianapolis Colts and the Ohio High
- School Kickoff Classic

  Hosted the first game of the Major League Lacrosse (MLL) Summer Showcase on 7/8/00
- Hosted the 2000 MLS All-Star Game on 7/29, which drew a sellout crowd of 23,495
- Hosted World Cup qualifying match between the U.S. and Costa Rica on 10/11/00, which drew an overflow crowd of 24,430

- Hosted first game of the U.S. Women's National Team's 2000 Glory Tour on
- Hosted a final-round World Cup qualifying match between the U.S. and Mexico on 2/28/01, which attracted an overflow crowd of 24,624
- Hosted an international friendly between the U.S. Men's National Team and Ecuador on 6/7/01
- Hosted Grange Insurance Ohio All-Star Classic high school football game 2001-06
- Hosted a sold-out \*NSYNC concert on 8/20/01
- Hosted MLS Cup 2001 on 11/21
  Hosted 2001 NCAA Men's College Cup, Dec. 14 & 16
- Hosted viewing parties for all 64 2002 FIFA World Cup matches, attended by more than 25,000 people
- Hosted 2002 Major League Lacrosse Championship Game, Sept.
- Hosted an international friendly between the U.S. Men's National Team and Paraguay on 7/6/03
- One of the venues for the 2003 FIFA Women's World Cup, hosted six matches and drew a sellout crowd of 22,828 for a first-round doubleheader featuring the U.S. vs. North Korea
- Hosted the 2003 NCAA Men's College Cup, Dec. 12 & 14
- Hosted World Cup qualifying match between the U.S. and Grenada on 6/13/04 Hosted World Cup qualifying match be-
- tween the U.S. and Jamaica on 11/17/04
- Hosted the 2005 Sierra Mist MLS All-Star Game on 7/30, which drew a sellout crowd of 23,309
- Hosted a final-round World Cup qualifying match between the U.S. and Mexico on 9/305, which attracted an overflow crowd of 24,685

- Hosted a sold-out Kenny Chesney concert on 5/27/06
- Hosted viewing parties for all 64 2006 FIFA World Cup matches
- Hosted a sold-out Rascal Flatts concert on 8/13/06
- Welcomed Raven-Symone, star of the hit Disney TV show "That's So Raven," for a pregame concert on 8/19/06
- Hosted inaugural Rock on the Range music festival on 5/19/07, headlined by Velvet Revolver, ZZ Top and Evanescence, which attracted a sold-out crowd of approx. 30,000.
- Hosted a sold-out Rascal Flatts concert on 10/12/07
- · Christened new permanent stage with postgame Saving Jane concert on 3/29/08.
- Hosted expanded two-day Rock on the Range music festival on 5/19/08, headlined by Stone Temple Pilots, which attracted a combined crowd of nearly 56,000
- Hosted Dave Matthews Band concert on 7/29/08
- Hosted a final-round World Cup qualifying match between the U.S. and Mexico on 2/11/09, which attracted an overflow crowd of 23,776
- · Celebrated 10th birthday six days early, on 5/9/09, with a 3-2 win over the Kansas City Wizards.
- Hosted a CONCACAF Gold Cup doubleheader on 7/709.

  Hosted first CONCACAF Champions
- League match, a 2-0 win over Puerto Rico, on 8/18/09.
- Hosted viewing parties for all 64 2010 FIFA World Cup matches.



A permanent 60 x 120-foot stage was constructed in Crew Stadium's north end between Sept. 2007 and April 2008. It features:

- A nine-truck loading dock
- Six bus parking spots with shore power
  Two Green Rooms with private bathroom/
- showers and sitting area (in addition to existing locker/support rooms)
- Backstage support staff bathroom and showers
- A show support room (catering)
- Adding one service elevator

- Enclosed storage areas
  3,200 amp of show power
  Stage grid system 48 feet above the stage floor
- Maximum rigging load of 100,000 lbs of evenly distributed weight Architects: 360 Architecture

Structural Engineer: Korda/Nemeth Engineers, Inc.

Contractor: Corna/Kokosing

# INTERNATIONAL AIRPORT

Departairport and take I-670 West toward downtown Columbus. Take I-670 West to I-71 North. Take I-71 North to the 17th Ave. exit. Turn left on 17th off of the exit ramp. Turn right at Velma Ave. and follow it directly north to the stadium.

# **CREW TRAINING CENTER**

AT OBETZ

The Crew Training Center at Obetz is a state-of-the-art training facility located in the Village of Obetz, Ohio, just south of Columbus, where the team's daily practices and training sessions take place.

Opened on August 11, 1997, The Crew

Training Center was the first facility of its kind in Major League Soccer. It underwent renovations prior to the 2006 season, which included a number of updates and an expan-

sion of its locker room.

It features two full-size soccer fields, one of which has outdoor lighting, and a spacious training room complete with exercise equipment and two whirlpools.

The center also houses offices for the

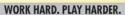
coaching staff, trainer, team manager and equipment manager, as well as a players' lounge and laundry facilities, in addition to the locker room.

#### **DIRECTIONS TO THE CREW** TRAINING CENTER AT OBETZ

From Port Columbus International Airport (CMH): Take 270 South to Alum Creek Dr. Go North (right) on Alum Creek and go approximately 1/4 mile to the facility driveway on the left. The Crew Training Facility at Obetz is located at 4153 Alum

Creek Dr. just before the railroad tracks.

From Columbus Crew Stadium: Take I-71 South to I-70 East towards Wheeling. Exit I-70 at Alum Creek Dr. and continue down the ramp to the stop light. Make a left at the light on to Alum Creek Dr., and continue South for 4.5 miles. The Crew Training Facility at Obetz is located on the right side of the road at 4153 Alum Creek Drive.





# **COLUMBUS, OHIO**

#### **HOME OF AMERICA'S HARDEST WORKING TEAM**

Visitors to the city – and residents, too – will find excellent arts and entertainment, attractions, sports, shopping and great dining that combine to make Columbus one of the Midwest's leading destinations.

Many of Columbus' performing arts groups can be found along Theater Row downlown, at the Ohio, Palace and Southern theaters. The three historic theaters host the Columbus Symphony Orchestra, ProMusica Chamber Orchestra, Columbus Jazz Orchestra and Ballet/Met, among others. Broadway in Columbus also routinely brings touring shows to town, while Shadowbox Cabaret performs its unique mix of comedy, skits and rock and roll at Easton Town Center.

Those interested in the visual arts can head to the Columbus Museum of Art, the Columbus College of Art & Design or the Belmont Building downtown, one of the temporary homes of the Wexner Center for the Arts.

The Arena District – home of Nationwide Arena, the Arena Grand Theatre, Lifestyles Communities Pavilion music house and a long list of bors and restaurants – is one of the city's most popular entertainment districts. Other hot nightspots include the Brewery District, Easton Town Center, German Village and Short North Arts District.

Columbus is home to a variety of family attractions, including the world-renowned Columbus Zoo and Aquarium, where Jack Hanna serves as director emeritus. Other must-see attractions include COSI Columbus, the city's interactive science center, Franklin Park Conservatory and Botanical Garden, Jack Nicklaus Museum, Motorcycle Hall of Fame Museum, Ohio Historical Center and Ohio Statehouse

Columbus has quickly become a leading sports destination. The Columbus Crew – champions of Major League Soccer in 2008 – NHL Columbus Blue Jackets and triple-A baseball's Clippers are among the city's professional teams. Ohio State University also fields varsity teams in 31 sports – including football, which won the 2002 national championship. The PGA Memorial Tournament and the Columbus Marathon are among major sporting events held in the city each year.

Those who like to shop can head to Easton Town Center on the northeast side, Polaris Fashion Place on the north side and the Mall at Tuttle Crossing on the northwest side. All offer a variety of shops and restaurants. Smaller shops and boutiques can



be found in the Short North, while nearby suburbs of Grandview Heights, Worthington and Westerville all feature quaint shops and restaurants.

Columbus is the largest city in Ohio and the 15th largest in the nation, with a population of more than 750,000. Ohio's capital city is one of few in the northeast quadrant of the country whose economy and population have grown steadily over the past three decades. Columbus covers 220 square miles, with most of the city located in Franklin Country

Government, manufacturing, finance, insurance and retail are among the area's leading industries. Nationally recognized companies that started in central Ohio include Wendy's International, Worthington Industries, CompuServe, Red Roof Inns, Bank One, Huntington Bancshares, The Limited, Nationwide Insurance, the Longaberger Company and Bob Evans Farms.

Major employers in central Ohio include American Electric Power, Ashland Chemical, Battelle Memorial Institute, Honda Manufacturing, Huntington Bancshares, Nationwide Insurance Enterprise, The Ohio State University, the State of Ohio, The Limited and Worthington Industries.

Ohio State is the largest and most well known of the area's colleges and universities. The school's 19 academic colleges attract many of the brightest students in the nation. Other colleges in central Ohio include Columbus State Community College, Columbus College of Art & Design and Franklin, Denison, Ohio Wesleyan and Ohio Dominican universities.

### GREATER COLUMBUS SPORTS COMMISSION

Experience Columbus, the region's convention and visitors bureau, created the Greater Columbus Sports Commission in June 2002 to attract professional, collegiate, amateur and youth sporting events to

The Sports Commission partners with the Crew, Columbus Blue Jackets, Ohio State University, City of Columbus, Greater Columbus Convention Center and various others public and private organizations to bring a variety of sporting events to the community on an annual basis.


In all of its efforts, the Sports Commission strives to create economic vitality through visitor spending, generate national attention to the city and improve the quality of life for area residents. The Sports Commission has assisted the Crew in attracting the 2003 FIFA Women's World Cup, MLS Cup, MLS All-Star Games, FIFA Men's World Cup qualifiers and NCAA Men's College Cups to Crew Stadium over the years. The Sports Commission also worked to move the Grange Insurance Ohio All-Star Classic, a statewide high-school all-star football game, to Crew Stadium in 2001.

The Sports Commission partnered with Ohio State to attract NCAA men's basketball tournament games to Columbus in 2004 and 2007, women's basketball tournament games in 2004 and 2009 and the 2005 Frozen Four national collegiate hockey championship played at the Schottenstein Center. The Sports Commission has also hosted a variety of amateur softball, volleyball, wresting, golf, bowling and fencing tournaments in recent years.

The Sports Commission also promotes the area's facilities, including Crew Stadium, which was once named by Soccer Digest as the 10th best soccer stadium in the world.

Several of the newest venues at Ohio State – including the Schottenstein Center (basketball and hockey), Ohio Stadium (football), Jesse Owens Memorial Stadium (track and field) and Bill Davis Stadium (baseball) – are also available to host events, as are downtown's Nationwide Arena and Huntington Park.







Robert Warzycha Head Coach



Ricardo Iribarren Assistant Coach



Mike Lapper Assistant Coach



Vadim Kirillov Assistant Coach



Andy Adlard



Bernardo Anor



Rich Balchan





Jeff Cunningham



Dilaver "Dilly" Duka



Emmanuel Ekpo



Shaun Francis



Josh Gardner



Eddie Gaven



Eric Gehrig



Leandre Griffit



Cole Grossman



Andy Gruenebaum



Tommy Heinemann



**1** William Hesmer



4 Andy Iro



26 Julius James



14 Chad Marshall



10 Andres Mendoza



**9** Justin Meram



21 Sebastian Miranda



5 Danny O'Rourke



20 Emilio Renteria



25 Alex Riggs



18 Robbie Rogers



**22** Dejan Rusmir



**24**Ben
Sippola



23 Korey Veeder



3 Josh Williams

## **COLUMBUS CREW ROSTER**

### **NUMERICAL ROSTER**

HOME	WICHT WORLT						
No.	Name	Pos.	Ht.	Wt.	Born	Hometown	2010 Team(s)
1	William Hesmer	GK	6-2	195	11/23/81	Wilson, NC	Columbus (MLS)
2	Rich Balchan	M	6-0	165	1/18/89	Carmel, IN	Indiana University
3	Josh Williams	D	6-2	192	4/18/88	Copley, OH	Columbus (MLS)
4	Andy Iro	D	6-5	205	11/26/84	Liverpool, England	Columbus (MLS)
5	Danny O'Rourke	M	6-0	165	5/31/83	Columbus, OH	Columbus (MLS)
6	Andy Adlard	M	5-9	180	8/7/88	Hartland, WI	Indiana University
7	Bernardo Anor	F	5-11	158	5/24/88	Caracas, Venezuela	University of South Florida
9	Justin Meram	F	6-1	165	12/4/88	Shelby Twshp, MI	Michigan
10	Andres Mendoza	F	6-0	174	4/26/78	Chincha Alta, Peru	Columbus (MLS)
- 11	Dilly Duka	M	5-9	160	9/15/89	Montville, NJ	Columbus (MLS)
12	Eddie Gaven	M/F	6-0	165	10/25/86	Hamilton, NJ	Columbus (MLS)
13	Leandre Griffit	M	5-8	155	5/21/84	Maubeuge, France	Columbus (MLS)
14	Chad Marshall	D	6-4	190	8/22/84	Riverside, CA	Columbus (MLS)
15	Kevin Burns	M	6-1	175	3/22/85	Greenfield, IN	Columbus (MLS)
16	Eric Gehrig	M/F	6-1			Schererville, IN	Loyola Chicago
17	Emmanuel Ekpo	M	6-2	165	12/20/87	Ekori, Nigeria	Columbus (MLS)
18	Robbie Rogers	F	5-10	165	5/12/87	Huntington Beach, CA	Columbus (MLS)
19	Cole Grossman	M	6-0	165	4/10/89	St. Louis, MO	Duke University
20	Emilio Renteria	F	5-9	178	10/9/84	Caracas, Venezuela	Columbus (Venezuela)
21	Sebastian Miranda	D	5-8	154	8/26/80	Santiago, Chile	Union Española (Chile)
22	Dejan Rusmir	M	6-1		1/28/80	Yugoslavia	Farul Constanta (Romania)
23	Korey Veeder	D	5-11		10/3/91	St. Petersburg, FL	Crystal Palace Baltimore (USSF D-2)
24	Ben Sippola	M	5-8	150	7/13/89	Northfield, MN	Butler
25	Alex Riggs	GK	6-4		3/17/88	St. Peters, MO	Missouri State University)
26	Julius James	D	6-0	180	7/9/84	Maloney Gardens	D.C. United
						(Trinidad and Tobago)	
29	Shaun Francis	D	6-0	165	10/2/86	Mandeville, Jamaica	Columbus (MLS)
30	Andy Gruenebaum	GK	6-1	200	12/30/82	Overland Park, KS	Columbus (MLS)
31	Josh Gardner	M	5-11	165	9/14/82	Freeport, TX	Carolina RailHawks (USSF D-2)
32	Tommy Heinemann	F	6-4	180	4/23/87	St. Louis, MO	Charleston Battery (USL-2)/Carolina RailHawks (D-2)
33	Jeff Cunningham	F	5-7	172	8/21/76	Crystal River, FL	FC Dallas

## **HOW THE CREW WAS BUILT**

Year	Allocation	Draft	Discovery	Trade
2004		Chad Marshall (1sd)		
2006		Andy Gruenebaum (1s)		Eddie Gaven (N.Y.)
2007		Robbie Rogers (11d) Kevin Burns (4s)		Danny O'Rourke (TOR) William Hesmer (TOR)
2008		Andy Iro (1sd)	Emmanuel Ekpo	
2009			Emilio Renteria	
2010		Dilly Duka (1sd, ga) Shaun Francis (4sd)	Leandre Griffit Andres Mendoza Josh Williams	
2011		Andy Adlard [3s] Bernardo Anor [3sd] Rich Balchan [1sd] Jeff Cunningham [2rd) Cole Grossman (2sd) Justin Meram [1sd] Ben Sippola [2s] Korey Veeder [1d]	Josh Gardner Eric Gehrig Tommy Heinemann Julius James Sebastian Miranda Alex Riggs Dejan Rusmir	

KEY: #-round the player was chosen; sd-SuperDraft; s-Supplemental Draft; ld-lottery draft; w-waiver draft; ga-Generation adidas; rd-re-entrydraft

No.	BETICAL ROSTER Name	Pos.	Ht.	Wt.	Born	Birthplace	College
6	Andy Adlard	M	5-9	180	8/7/88		Indiana
8	Bernardo Anor#	F	5-11	158	5/24/88	Caracas, Venezuela	University of South Florida
2	Rich Balchan	D	6-0	165	1/18/89		Indiana
15	Kevin Burns	M	6-1	175	3/22/85	Indianapolis, IN	Connecticut
33	Jeff Cunningham	F	5-7	172	8/21/76	Montego Bay, Jamaica	University of South Florida
- 11	Dilaver "Dilly" Duka*	M	5-9	160	9/15/89	Montville, NJ	Rutgers
17	Emmanuel Ekpo&	M	6-2	165	12/20/87	Ekori, Nigeria	
29	Shaun Francis#^	D	6-0	165	10/2/86	Mandeville, Jamaica	Lindsey Wilson
12	Eddie Gaven	M/F	6-0	165	10/25/86	Hamilton, NJ	-
31	Josh Gardner	D/M	5-11	165	9/14/82	Freeport, TX	Cincinnati
16	Eric Gehrig	M/F	6-1				Loyola Chicago
13	Leandre Griffit#	M	5-8	155	5/21/84	Maubeuge, France	
19	Cole Grossman	M	6-0	165	4/10/89	Sacramento, CA	Duke University
30	Andy Gruenebaum	GK	6-1	200	12/30/82	Kansas City, MO	Kentucky
32	Tommy Heinemann	F	6-4	180	4/23/87	St. Louis, MO	Rockhurst
1	William Hesmer	GK	6-2	195	11/23/81	Wilson, NC	Wake Forest
26	Julius James	D	6-0	180	7/9/84	Maloney Gardens (Trinidad)	Connecticut
4	Andy Iro&	D	6-5	205	11/26/84	Liverpool, England	UC-Santa Barbara
14	Chad Marshall	D	6-4	190	8/22/84	Riverside, CA	Stanford
9	Justin Meram	F	6-1	165	12/4/88	Shelby Twshp, MI	Michigan
10	Andres Mendoza#	F	6-0	174	4/26/78	Chincha Alta, Peru	-
21	Sebastian Miranda#	D	5-8	154	8/26/80	Santiago, Chile	
5	Danny O'Rourke	M	6-0	165	5/31/83	Columbus, OH	Indiana
20	Emilio Renteria#	F	5-9	180	10/9/84	Caracas, Venezuela	
25	Alex Riggs	GK	6-4		3/17/88	St. Louis, MO	Missouri State
18	Robbie Rogers	F	5-10	165	5/12/87	Huntington Beach, CA	Maryland
22	Dejan Rusmir#	M	6-1		1/28/80	Belgrade, Yugoslavia	
24	Ben Sippola	M	6-1		1/28/80		Butler
23	Korey Veeder	D	5-11		10/3/91	St. Petersburg, FL	-
3	losh Williams	D	6-2	192	4/18/88	Canton, OH	Clelveland State

A

### **2011 CREW PRONUNCIATION GUIDE**

No.	Player	Pos.	Pronunciation
1	William Hesmer	GK	HESS-muhr
2	Rich Balchan	D	BALL-shin
4	Andy Iro	D	EYE-roh
8	Bernardo Anor	F	AH-noor
9	Justin Meram		MEER-am
11	Dilaver "Dilly" Duka		DOO-kuh
12	Eddie Gaven	M/F	GAV-in
13	Leandre Griffit	M	LE-on-DRE GRIF-fee
17	Emmanuel Ekpo		ECK-poh
20	Emilio Renteria		EH-meel-EE-oh REHN-tuhr-EE-uh
22	Dejan Rusmir		DE-zhan ROOS-meer
30	Andy Gruenebaum	GK	Green-UH-bohm

Legena for riayer Bio Statistics

GP=Games Played, GS=Games Started, G=Goals, A=Assists, P=Points, SH=Shots, SOG=Shots on Goal, GW=Game-Winning Goals, GA=Game-Winning Assists, PG=Penalty Shot Goals, PA=Penalty Shots Attempted, SG=Shootout Goals, SA=Shootout Goals Attempted, BK=Blocks, FC=Fouls Committed, FS=Fouls Soffered, OF=Offisides, CK=Corner Kicks, C=Cautions, E=Ejections

GOALKEEPERS: GP=Games Played, GS=Games Started, MIN=Minutes, REC=Record, SOG=Shots on Goal, GA=Goals Against, GAA=Goals Against Average, SHUT=Shutouts



Roster Designations
\* - Generation adidas; # - International; ^ - Developmental Player; & - Green Card

## 1 KEVIN BURNS

Position: Midfielder Height: 6-1 Weight: 175

Born: March 22, 1985, Indianapolis, IN Hometown: Greenfield, IN Citizenship: United States College: Connecticut

College: Connecticut
Roster Status: Domestic
2010 Team: Columbus Cre

2010 Team: Columbus Crew, MLS How Acquired: Selected by the Crew in the fourth round (No. 50 overall) of the 2007 MLS Supplemental Draft and signed in

March 2008.

Professional Experience: Columbus Crew, MLS (2008-09); Rochester Rhinos, USL-1



MLS Career Highlights: MLS Career Highlights: Had appeared in 17 games, with eight starts, entering this season... Made his first career MLS start on 9/26/09 vs. L.A... Made his MLS and Crew debut on 5/27/09 vs. S.J. .. Originally drafted by the Crew in the fourth round (No. 50 overall) of the 2007 MLS Supplemental Draft and signed in March 2008... U.S. Open Cup Career Highlights: Had started in three matches entering this season... Scored his first professional Igoal in the U.S. Open Cup final in Seattle... CONCACAF Champions League Career Highlights: Had appeared in seven games, with five starts, entering this season.

**2010 MLS Season:** Has appeared in nine matches, with four starts... Missed matches on 5/15, 5/20, 5/33, 5/31, 6/2, 6/5, and 6/26 due to athletic pubaglia... Has one yellow card (9/25)... In his third season with the Crew... **2010 Playoffs:** Came on as a sub on 10/28 at Colorado... **2010-11 CONCACAF Champions League:** Started at Santos Laguna on 8/24, vs Joe Public on 9/14, vs. Santos Laguna on 9/21 and at Joe Public on 10/21... came on as a sub on 9/21 at Municipal... **2010 U.S. Open Cup:** Came on as a substitute on 9/1 at D.C. United. Started iun the final at Seattle Sounders (10/5)... Scored his first professional goal against Seattle in final.

**2009 MLS Season:** Appeared in eight matches, with four starts... Had one yellow card... Made his first career MLS start on 9/26 vs. L.A... Made his MLS and Crew debut on 5/27 vs. San Jose... Resigned by the Crew on 4/2/09... **2009 U.S. Open Cup:** Started in the Round of 16 match at Rochester... **2009-10 CONCACAF Champions League:** Appeared in two matches, with one start... Had one yellow card.

**Personal:** The son of Tom and Kathy Burns... Has a sister, Allison, and two brothers, Brian and Ben... Enjoys playing golf, basketball, reading and watching movies... Graduated from the University of Connecticut in Dec. 2006 with a degree in Psychology.



### **MLS SINGLE-GAME HIGHS**

Goals	)	Shots on Goal
Assists	)	Fouls Committed 2 (10/10/09 at N.E.)
Shots	)	Fouls Suffered

### MLS CAREER STATISTICS

Major L	eague Soccer - Regular Season														
Year	Team	GP	GS	MIN	G	Α	P	SH	SOG	BK	FC	FS	CK	C	E
2008	Columbus Crew				DIE	TON C	PLAY [	DUE TO	INJURY						
2009	Columbus Crew	8	4	359	0	0	0	3	1	0	5	4	0	-1	0
2010	Columbus Crew	9	4	433	0	0	0	2	- 1	0	6	5	0	1	0
Regular	Season Totals	17	8	792	0	0	0	5	2	0	11	9	0	2	0
• LEGEI	ND FOR STATISTICS ON PAGE 3	39													

### Major League Soccer - Playoffs

Year	Team	GP	GS	MIN	G	Α	P	SH	SOG	BK	FC	FS	CK	C	E
2010	Columbus Crew	2	0	45	0	0	0	1	0	0	1	1	0	0	0
Playoff T	Totals	2	0	45	0	0	0	1	0	0	1	1	0	0	0



Position: Forward Weight: 172

Born: Aug. 12, 1972, Montego Bay,

Jamaica Hometown: Crystal River, Fla. Citizenship: United States

College: University of South Florida
Roster Status: Domestic

2010 Team: FC Dallas How Acquired: Selected in Stage 2 of the

2010 Re-Entry Process

Professional Experience: FC Dallas (2008-2010), Toronto FC (2007-2008), Real Salt Lake (2006-2007), Colorado Rapids (2005), Columbus Crew (1998-2004)



MLS Career Highlights: Appeared in 344 matches with 229 starts ... Entered the 2011 MLS Career Highlights: Appeared in 344 matches with 229 starts ... Entered the 2011 season with 132 goals scored, one behind Jaime Moreno's league-leading scoring record ... Is tied with Brian McBride for Crew all-time scoring record with 62 ... recorded 69 assists ... Is a two-time MLS Golden Boot winner (2006 and 2009) ... was named to MLS Best XI team three times (2002, 2006, 2009) ... MLS Career Playoff Highlights: Appeared in 22 postseason matches with 15 starts ... Scored five goals and recorded five assists ... Reached the MLS Cup final with FC Dallas in 2010 ... U.S. Open Cup Career Highlights: Appeared in 15 games scoring 5 goals and recording eight assists ... recorded game-winning goal in 2002 quarterfinal against NY/NJ Metrostars (8/6).

**2010 MLS Season:** appeared in 27 matches starting 13... scored 11 goals and recorded 1 assist... **2010 Playoffs:** appeared in three matches starting one ... had one goal in Western Conference Semifinal against Real salt Lake (10/30/2010).

2009 MLS Season: Scored 17 goals to take home the 2009 MLS Golden Boot in the greatest second-half run in FC Dallas history, netting 16 goals during the team is final 14 games ... named to the MLS Best XI ... A finalist for the league MVP award ... FC Dallas team MVP ... appeared in 28 games, making 23 starts for the club ... added eight assists to his 17

**2008 MLS Season:** Scored five times in 11 games with FCD, finishing the year with eight total goals ... Tallied his 100th career MLS goal on Aug. 16 at Columbus, in his first appearance in a Dallas uniform. It was his first-ever goal scored against the Crew, his former club ... I fourth all-time in MLS history with 104 career regular season goals ... Scored twice and added an assist at Chicago on Sept. 21.

 $\textbf{2007 MLS Season:} \ \text{Cunningham joined TFC on } 5/22 \ \text{from Real Salt Lake already with } 3$ goals to his credit. He played in 16 games, 13 as starter, logging 1034 minutes. Cunningham made his debut on 5/26 at Columbus. His first goal for TFC was on 6/6 vs. New York in a 2-1 loss. He scored 3 goals for TFC in 2007, taking his career MLS total to 96. He was named to the 2007 Sierra Mist All-Star inactive roster.

**2006-2007 MLS Season:** Scored 18 goals in 32 games for Real Salt Lake. The 2006 season was Cunningham's best, as he led the league in scoring with 16 goals, earning him the MLS Golden Boot. He also added 11 assists that season.

2005 MLS Season: Scored 12 goals in 26 games for the Colorado Rapids. Appeared in the MLS All-Star game that season, and scored twice against Fulham F.C. of the FA Premier League.

### **MLS SINGLE-GAME HIGHS**

MILD DINGLE GAME INCHES	
Goals	Shots on Goal
Assists	Fouls Committed
Shots	Fouls Suffered

#### **MLS CAREER STATISTICS** Major League Soccer - Regular Season

Year	Team	GP	GS	MIN	G	Α	P	SH	SOG	BK	FC	FS	CK	C	E
1998	Columbus Crew	25	8	1076	8	1	17	47	20	0	15	19	3	-1	0
1999	Columbus Crew	28	15	1556	12	5	29	60	32	0	19	35	1	2	0
2000	Columbus Crew	29	16	1755	2	8	12	48	19	0	23	66	4	3	0
2001	Columbus Crew	22	20	1770	10	13	33	72	32	0	25	55	2	3	1
2002	Columbus Crew	27	21	1962	16	5	37	78	37	0	30	38	- 1	2	0
2003	Columbus Crew	21	13	1405	5	7	17	49	23	0	19	30	2	2	0
2004	Columbus Crew	30	19	1856	9	4	22	63	26	0	25	57	6	-1	0
2005	Colorado Rapids	26	17	1670	12	3	27	55	31	0	18	52	- 1	4	0
2006	Real Salt Lake	31	26	2404	16	11	43	83	45	0	25	49	0	6	0
2007	Real Salt Lake	7	7	602	3	0	6	-11	7	0	3	7	0	-1	0
2007	Toronto FC	16	13	1034	3	1	7	21	14	0	5	14	0	2	0
2007	Season Totals	23	20	1636	6	1	13	32	21	0	8	21	0	3	0
2008	Toronto FC	16	7	747	3	0	6	19	8	0	3	13	0	3	0
2008	FC Dallas	11	11	951	5	2	12	24	12	0	7	8	0	-1	0
2008	Season Totals	27	18	1698	8	2	18	43	20	0	21	39	0	4	0
2009	FC Dallas	28	23	1918	17	8	42	71	38	0	- 11	18	0	2	0
2010	FC Dallas	27	13	1464	11	1	23	58	25	0	8	13	0	0	0
Regukar	Season Totals	344	229	22170	132	69	333	759	369	0	236	474	20	33	1
Major L	eague Soccer - Playoffs														
Year	Team	GP	GS	MIN	G	Α	P	SH	SOG	BK	FC	FS	CK	С	Е
1998	Columbus Crew	2	0	45	0	0	0	2	1	0	2	2	0	0	0
1999	Columbus Crew	5	5	424	3	1	7	9	3	0	10	7	1	0	0
2001	Columbus Crew	2	2	180	0	0	0	4	1	0	1	8	0	0	0
2002	Columbus Crew	5	5	432	0	4	4	12	6	0	5	7	0	1	0
2004	Columbus Crew	2	0	70	0	0	0	0	0	0	2	3	0	0	0
2005	Colorado Rapids	3	2	230	-1	0	2	3	1	0	3	10	0	0	0
2010	FC Dallas	3	1	191	1	0	2	6	3	0	1	1	0	0	0
Playoff 7	Totals	22	15	1572	5	5	15	36	15	0	24	38	1	1	0
LEGEI	ND FOR STATISTICS ON PAGE	39													



2004 MLS Season: Appeared in 30 matches starting 19...had nine goals and 4 assists...tied Brian McBride's Crew all-time scoring record on 10/09 at N.Y. (62 goals)... 2004 MLS Playoffs: Appeared in both games as a sub.

2003 MLS Season: Appeared in 21 games, just 13 of them starts, as he battled a knee injury in the latter stages of the season Added five goals, seven assists and 17 points to his impressive career totals ... Had two game-winning goals and one gamewinning assist ... Missed three games, from 6/14-6/28, while with the U.S. National Team at the 2003 FIFA Confederations Cup in France ... Missed six games, from 8/23-9/28, with a sprained right MCL, which allowed him to start just one of the clubis last 10 games ... Crafted a five-game point-scoring streak from 5/3-5/31 (3g, 2a) ... Scored the 50th goal of his MLS career on 5/10, which also proved to be the game winner, in a 2-0 triumph over Colorado ... Scored the game-winning goal in the 90th minute of a 1-0 victory at MetroStars on 4/12 ... Assisted on Brian McBrideís game-winning goal in a 2-1 win at N.E. on 4/19... Scored The Crewis lone goal in a 1-1 tie vs. the MetroStars on 5/31. Assisted on both Crew goals in a 2-2 tie vs. Chicago on 8/13... Came off the bench at halftime of the season-finale, 10/26, to score one goal and assist on another in a 6-2 win over Chicago ... 2003 U.S. Open Cup: Assisted on all three Crew goals in a 4-3 loss to the MetroStars on 8/6 in the Round of 16. 2002 MLS Season: Appeared in 27 matches, 21 of them starts... Established new careerhighs in both goals (16) and points (37) in a season... With goal 5/25 vs. Dalas, he surpassed the 100-point plateau for his MLS career... Goal and assist on 5/18 vs. S.J. moved him into second place on The Crewis all-time scoring list... Assist on 6/15 vs. S.J. made him a 130 (goals)-30 (assists) manî (39g, 30a) and goal vs. K.C. on 6/19 made him a ì40-30 manî... Had a five-point night (2g, 1a) and scored the game-winning goal 8/18 at K.C.... Scored two goals 6/2 at Chicago... Named MLS Player of the Week for the week ending 8/4, after posting 1g, 1gwa 7/31 at the MetroStars. Scored three goals and one assist in The Crewis 7-2 exhibition win over FC Nurmberg erman Bundesliga on 5/15... 2002 MLS Playoffs: Started all five matches... Assisted on all four Columbus goals in its quarterfinal sweep of S.J., both on 9/25 at

**2001 MLS Season:** Appeared in 22 matches, 20 of them starts, over the course

S.J. and both on 9/28 at Crew Stadium... Tied Andy Williamsí Crew record for assists

in a playoff season (4)... Moved into third

place on the clubis all-time playoff scoring list, with 3g, 5a for 11 points... 2002 U.S.

Open Cup: Appeared in three matches,

all starts (including the final), in The Crewis run to the Open Cup title... Assisted on the

game-winning goal 8/7 at the MetroStars in

of a dazzling season in which he led the team in scoring with 33 points ... Become the first player in Crew history to accumulate double-figure totals in both goals (10) and assists (13) in a season... Finished fourth in the league in scoring and tied for third golden-goal winner in the 99th minute of the stunning 2-1 win over D.C. United on 5/19, in which The Crew played two men down for the final 32 minutes... Had a six-point night (2g, 2a) in 6-1 win over T.B. on 6/16. Had a club-record eight-game point-scoring streak (3g, 9a) from 7/4-8/15... Had five game-winning goals... Scored the winning goal and added an assist in The Crewis 4-3 exhibition victory over Bayer Leverkusen of the German Bundesliga on 5/29... 2001 MLS Playoffs: Played the full 180 minutes of The Crew's quarterfinal series vs. S.J.... 2001 U.S. Open Cup: Played the full 90 minutes in all three matches... Scored two goals and assisted on both of Dante Washingtonís tallies on 6/27 vs. Carolina (D3 Pro)... Scored both Crew goals on 7/11 vs. Miami.

2000 MLS Season: Played in 29 matches, starting 16 times, while battling through nagging hamstring injuries... Had two goals and eight assists for 12 points, fifth on the team... Scored the game-winning goal in The Crew's 3-1 win over N.E. on 6/24... His other goal came in the second minute of a 1-1 tie vs. D.C. on 6/3... Also contributed three game-winning assists, including two brilliant assists in a 2-1 win vs. Dallas on 5/20... His other game-winning assists came on 7/12 vs. N.E. and 8/2 at \$J.... Scored the game-tying goal in the 84th minute of The Crew's 2-2 draw vs. Newcastle United on 7/26... 2000 U.S. Open Cup: Started all three games.

1999 MLS Season: Played in 28 games, starting 15... Was second on the team in scoring with 12 goals and five assists for 29 . Scored the first-ever goal in Columbus Crew Stadium history, a game-winning tally in the 10th minute of The Crew's 2-0 win over N.E. on 5/15... Led the team with four game-winning goals and also had two game-winning assists... Had a pair of two goal games, both coming in 2-1 victories on the road (5/9 at S.) and 9/23 at Chicago)... Notched a goal and an assist vs. Dallas on 7/24... Had the first two-assist troStars... 1999 MLS Playoffs: Started all five playoff games, playing 90 minutes in four of the matches... Tallied three goals and one assist for seven points, including a game-winning score vs. D.C. on 11/7 in a 5-1 win... Had a series-clinching gamewinning assist in Game 2 of the Eastern onference Semifinals on 10/22 at T.B. 1999 U.S. Open Cup: Started and played in two of three games... Notched one assist, a game-winner in the round of 16 in a 3-0 win vs. the Carolina Dynamo.

**1998 MLS Season:** Was the fourthleading scorer on the team with eight goals

and one assist for 17 points... Played in 25 games with eight starts... Notched two game-winning goals and one game-winning assist... Had the first multiple-goal game of his career by tallying twice in the second half at Miami on 7/29, in a 3-2 setback... Made his MLS debut on 3/29 at Dallas in a 2-1 loss, coming off the bench... Made his first career start and scored his first career goal on 5/17 vs. L.A. ... Had a goal and an assist in a 4-1 win vs. S.J. on 5/30... 1998 MLS Playoffs: Made two appearances, no starts... Missed the first round series against the MetroStars with a sprained knee... Made his MLS playoff debut on 10/11, coming on as a sub in a 2-0 loss at D.C. ... 1998 Open Cup: Had a goal and an assist in three U.S. Open Cup games, including the game-winner in a 3-0 win over Miami on 7/22.

College: Attended the University of South Florida, where he earned first-learn All-Conference USA honours as a sophomore and junior, and was named the Conference USA Player of the Year as a senior. He finished his career at USF with 41 goals and 36 assists.

International:Born in Montego Bay, Jamaica, Cunningham earned one cap for Jamaica before becoming a U.S. citizen in 2001. He has since been capped 12 times for the United States, most recently scoring the only goal for the U.S. in two 2009 friendlies, netting a left-footed finish against Denmark on Nov. 18, 2009.

**Personal:** Jeff and his wife, Jocelyn welcomed the birth of their first child, Mikayla, on Sept. 15, 2008.



### THE 2011 COLUMBUS CREW

the quarterfinals

# DILAVER "DILLY"

Pronunciation: DOO-kuh Position: Midfielder Height: 5-9 Weight: 160

Born: September 15, 1989, Montville, NJ

Hometown: Montville, NJ Citizenship: United States College: Rutgers Roger Status: Domestic (Generation adidas) 2010 Term: Columbus Crew, MLS

2010 Team: Columbus Crew, MLS How Acquired: Selected in the first round (No. 8 overall) of the 2010 MLS

SuperDraft

Professional Experience: Columbus Crew,

MLS (2010)




**2010 MLS Season:** Appeared in three matches, with two starts... Had one yellow card [9/4]... Selected in the first round [No. 8 overall] of the 2010 MLS SuperDraft... Nissed match on 7/31 for R ankle sprain... Made his MLS debut 08/14/10 at Real Salt Lake... **2010-11 CONCACAF Champions League:** Started at Santos Laguna on 8/24, at Municipal on 9/29 and at Joe Public on 10/21 ... Came off the bench vs. Joe Public on 9/14... Had two assists both against Joe Public 9/14 and 10/21... **2010 U.S. Open Cup:** Appeared in three matches with two starts

**College Highlights:** Appeared in 36 games, with 35 starts, during his two seasons at Rutgers, while recording 10 goals and five assists in that time... Selected to the All-Big East Second Team in 2008.

**U.S. National Team:** Called up to the U.S. Under-20 National Team camp in January 2009 and was a regular for the U-20 squad throughout the year, earning 14 total appearances, while totaling two goals and one assist... Scored a goal and notched an assist in his first career international match on 3/6/09... Named to the U.S. squad for the 2009 FIFA U-20 World Cup in Egypt and made three appearances, with two starts, while registering one goal (9/29 vs. Cameroon).

**Personal:** The son of Rose and Frank Duka, he is of Albanian descent ... Enjoys spending his free time with his family.



### MIS SINGLE-GAME HIGHS

MILD VINGEL GAME INVIN	
Goals0	Shots on Goal
Assists	Fouls Committed 3 (9/4/10 at D.C.)
Shots	Fouls Suffered

### MLS CAREER STATISTICS

mujoi L	eugue sociei - Regului seusui														
Year	Team	GP	GS	MIN	G	Α	P	SH	SOG	BK	FC	FS	CK	(	E
	Columbus Crew		2	160	0	0	0	1	- 1	0	3	2	0	1	0
Regular	Season Totals	3	2	160	0	0	0	1	1	0	3	2	0	1	0
- IFOEN	ID FOR CTATICTICS ON I DAGE	20													



## TEMMANUEL EKPO

Pronunciation: ECK-poh Position: Midfielder Height: 6-2 Weight: 165

Born: Dec. 20, 1987, Ekori, Nigeria Hometown: Ekori, Nigeria

Citizenship: Nigeria Roster Status: Green Card 2010 Team: Columbus Crew, MLS How Acquired: Signed via discovery on

April 15, 2008.

Professional Experience: Columbus, MLS (2008-10); Enyimba FC, Nigerian Premier League (2007); Akwa United, Nigerian Premier League (2006-07); Rovers of Calabar, Nigerian Division One League



MLS Career Highlights: Had appeared in 69 games, with 42 starts, entering this season... Had four goals and seven assists in that time... Scored his first career MLS goal on 6/28/08 vs. COL... Tallied first career MLS assist on 5/10/08 at S.J. ... Made his Crew and MLS debut 5/3/08 vs. K.C. ... Signed by the Crew on 4/15/08 via discovery... MLS Career Playoff Highlights: Had seven appearances, with three starts, entering this season... Had two assists in that time... Was a member of the Crew's 2008 MLS Cup championship team... U.S. Open Cup Career Highlights: Had made six appearances, with five starts, entering this season... Had one goal and one assist in that time... CONCACAF Champions League Career Highlights: Had appeared in 10 matches, with six starts, entering this season... scored one goal and recorded one assist ...Had one yellow card.

2010 MLS Season: Appeared in 24 matches, with 13 starts... Had one yellow card (5/23)... Missed matches on 8/28, 9/4 for R groin strain... In his third season with the Crew... 2010 Playoffs: Started both matches against Colorado... Recorded a game-winning assist on 11/6 in second leg off Eastern Conference semifinal 2010-11 CONCACAF Champions League: Appeared in four matches, with three starts... Has recorded one goal [8/18]... Had one game-winning goal [8/18], and one assist [9/14]... 2010 U.S. Open Cup: Started in three matches [6/29, 7/6 and in final 10/5]... Had one assist [7/6].

2009 MLS Season: Appeared in 28 matches, with 22 starts... Had two goals and led the Crew with six assists... Had three game-winning assists... Had six yellow cards... Had one red card... Missed match on 10/17 due to red card suspension... Missed match on 7/18 due to yellow card accumulation... 2009 MLS Cup Playoffs: Appeared in both playoff matches vs. RSL, with one start... Had one assist... 2009 U.S. Open Cup: Appeared as a substitute in the Round of 16 match at Rochester... 2009 CONCACAF Champions League: Appeared in six matches, with three starts... Had one yellow card.

2008 MLS Season: Appeared in 17 games, with seven starts... Had two goals (6/28 vs. Colorado and 7/5 vs. CHI) and one assist [5/10 at 5,]... Had one game-winning goal (6/28)... Made first start of his Crew and MLS career on 6/7 vs. S.J. ... Made his Crew and MLS debut in the Crew's 2-1 victory over K.C. on 5/3... Had one yellow card (6/28)... Missed matches on 7/27, 8/2, 8/16 and 8/23 while with the Nigerian Olympic squad in Beijing, China... 2008 MLS Cup Playoffs: Came on as a sub in three MLS Cup Playoff matches in the Crew's run to MLS Cup title... Had one yellow card (11/8)... 2008 U.S. Open Cup: Started both USOC qualifying matches, vs. RSL on 5/27 and at Chicago, in Peoria, Ill., on 6/10... Scored first goal of his Crew career on 6/10... Had one yellow card (5/27)... 2008 Reserve Division: Appeared and started in five games... Had one assist (5/4 vs. K.C.).

Other Pro Highlights: Spent time in the Nigerian Premier League with Enyimba FC (2007) and Akwa United (2006-07)... Broke in with Rovers of Calabar, of the Nigerian Division One League, after coming up through its youth system.

Nigerian National Team: Earned a silver medal as a member of the Nigerian Olympic Team at the 2008 Summer Olympics in Beijing, China... Selected for the 2008 Nigeria Olympic soccer team on 7/10/08... Participated in 2008 African Games qualifying... Also represented Nigeria at the U-20 level.

**Personal:** The son of Mr. and Mrs. Ekpo Ekubi Dennis... Has one sister, named Mary... Enjoys going swimming, playing billiards and watching movies... Favorite music is blues and country... Favorite place to go in Columbus is Easton.


### **MLS SINGLE-GAME HIGHS**

Goals	 Shots on Goal
Assists	 Fouls Committed 4 (5/30/09 at SEA)
Shots .	 Fouls Suffered

## MLS CAREER STATISTICS Major Leggue Soccer - Regular Season

Year	Team	GP	GS	MIN	G	Α	P	SH	SOG	BK	FC	FS	CK	C	E
2008	Columbus Crew	17	7	742	2	- 1	3	14	7	0	10	6	1	1	0
2009	Columbus Crew	28	22	1936	2	6	10	38	8	0	32	24	7	6	1
2010	Columbus Crew	24	13	1178	0	0	0	16	3	0	1.5	23	1	1	0
Regulai	Season Totals	69	42	3856	4	7	13	68	18	0	57	53	9	8	1
Major	League Soccer - Playoffs														

Year	Team	GP	GS	MIN	G	Α	P	SH	SOG	BK	FC	FS	CK	C	E
2008	Columbus Crew	3	0	16	0	0	0	0	0	0	2	0	0	1	0
2009	Columbus Crew	2	-1	69	0	1	1	2	0	0	1	1	0	0	0
2010	Columbus Crew	2	2	171	0	- 1	1	2	1	0	3	3	0	1	0
Playoff '	Totals	7	3	256	0	2	2	4	1	0	6	4	0	2	0
<ul> <li>LÉGE</li> </ul>	ND FOR STATISTICS ON PAGE	GE 39													





Height: 6-0

Weight: 165 Born: October 2, 1986, Mandeville,

lamaica

Hometown: Mandeville, Jamaica

Citizenship: Jamaica

College: Lindsey Wilson College
Roster Status: International (Developmental)
2010 Team: Columbus Crew, MLS

How Acquired: Selected in the fourth round (No. 63 overall) of the 2010 MLS SuperDraft

Professional Experience: Columbus Crew,

MLS (2010)



**2010 MLS Season:** Appeared in 12 matches, with 10 starts... Made Crew and MLS debut on 7/17 vs. N.Y. when he came on as a substitute... Missed matches on 3/27, 4/10, 4/24 and 5/1 due to L ankle sprain... Had three yellow cards (7/31, 9/4, 9/25)...Recoded his first point in MLS with an assist on 9/25...Selected in the fourth round (No. 63 overall) of the 2010 MLS SuperDraft... **2010 Playoffs:** Started on 10/28 at Colorado... **2010-11 CON-CACAF Champions League:** Appeared in all six matches with four starts ... Received a yellow card vs. Joe Public (9/14)... **2010 U.S. Open Cup:** Started in three matches (6/29, 7/6 and in final 10/5)... Had one assist (7/6)... Has one Yellow Card (10/5)

**College Highlights:** Made 61 appearances, while scoring seven goals and nine assists in his three-year career at Lindsey Wilson... Captained the Blue Raiders to the 2009 NAIA National Championship, tallying three goals and four assists on the campaign... Named to the All Mid-South Conference First Team in 2008.

**Personal:** The son of Joy and Carlton Francis ... Has three brothers, Ronald Jackson, Carlton Francis and Dwayne Russell, and one sister, Debbie Tyson ... Studied communications at Lindsey Wilson College (Ky.) ... Likes to cook, listen to music and spend time with family and



### MLS SINGLE-GAME HIGHS

Goals	none Shots of	n Goal	none
Assists 1 (9/25/10	at N.F.) Foul Ca	ommitted	/10 at PHI)
Shots 2 (10/2/10			

### **MLS CAREER STATISTICS**

Year Team 2010 Columbus Crew Regular Season Totals	<b>GP</b> 12 12	<b>GS</b> 10 10	MIN 993 993	<b>G</b> 0 0	<b>A</b> 1	<b>P</b> 1 1	<b>SH</b> 3 3	<b>SOG</b> 0 0	<b>BK</b> 0 0	FC 19 19	<b>FS</b> 3 3	<b>CK</b> 0 0	3 3	0
Major League Soccer - Playoffs Year Team 2010 Columbus Crew	GP	GS	MIN 210	G	A	P	SH	SOG	<b>BK</b>	FC	FS	CK	C	<b>E</b>
Playoff Totals  • LEGEND FOR STATISTICS ON PAGE	2 E 39	2	210	Ö	Ö	Ö	1	0	0	2	ő	Ö	i	0



Height: 5-11 Weight: 180 Born: Sept. 14, 1982, Freeport, Texas Hometown: Freeport, Texas

Citizenship: USA
College: Cincinnati
Roster Status: Domestic

2010 Team: Carolina RailHawks (USSF D-2) How Acquired: Signed on Feb. 21, 2011 Professional Experience: Carolina RailHawks (USL-1, USSF D-2, 2009-10); Seattle Sounders (USL-1, 2007-2008); LA Galaxy (MLS, 2004-2006) 2010 Season: Appeared in 33 games for the Carolina RailHawks (USSF D-2) recording six goals and four assists

2009 Season: Appeared in 21 matches with Carolina RailHawks ... Had one goal and

2008 Season: Appeared in 25 matches for the Seattle Sounders (USL-1)... Had six goals

**2007 Season:** Appeared in 27 games and had one goal and three assists with the Sounders... Won the Commissioner's Cup and the USL First Division Championship

**2004-2006 MLS seasons**: Selected 13th overall by the LA Galaxy in the 2004 MLS SuperDraft...Appeared in 21 matches, logged 1,096 minutes and scored one goal...In 2005, he helped the Galaxy win MLS and U.S. Open Cup championships.

College Highlights: Appeared in all 60 matches at the University of Cincinnati 2001-03... As a freshman, was one of three players on the team to start all 19 games ...Led the team with five assists and was named Second-Team All-Conference USA as a sophomore... Tied for the team lead in goals (six) and assists (six) while starting every game of the season in his final season.

 $\begin{tabular}{ll} \textbf{Personal:} The son of Cheryl and Jim Gardner ... Has two sisters, Bethany and Taylor ... Is married to Michelle ... Has two young children, daughter Addison Grace and son Caleb$ Byron.





### **MLS SINGLE-GAME HIGHS**

Goals 1 (7/8/06 vs. RSL)	Shots on Goal
Assists 1, three times (Last: 7/22/06 at CLB)	Foul Committed
Shots	Fouls Suffered

## MLS CAREER STATISTICS

Major League Soccer - Regular Se	ason														
Year Team	GP	GS	MIN	G	Α	P	SH	SOG	BK	FC	FS	CK	C	E	
2004 LA Galaxy	2	0	25	0	0	0	- 1	0	1	1	0	0	0	0	
2005 LA Galaxy	1	0	13	0	0	0	0	0	0	2	0	0	0	0	
2006 LA Galaxy	18	12	1058	- 1	3	5	13	5	- 1	22	17	8	3	0	
Regular Season Totals	21	12	1096	1	3	5	14	5	2	25	17	8	3	0	

• LEGEND FOR STATISTICS ON PAGE 39



# 1 EDDIE GAVEN

**Pronunciation:** GAV-in **Position:** Midfielder/Forward

Height: 6-0 Weight: 165

Born: October 25, 1986, Hamilton, NJ

Hometown: Hamilton, NJ Citizenship: United States Roster Status: Domestic

2010 Team: Columbus Crew, MLS
How Acquired: From New York, with the
rights to Chris Leitch, in exchange for
Edson Buddle on March 28, 2006
Professional Experience: Columbus Crew, MLS
(2006-10); New York, MLS (2003-05)



MLS Career Highlights: Had appeared in 208 games, 190 of them starting assignments, entering this season... Accumulated 37 goals and 30 assists in that time... Acquired by the Crew from New York on 3/28/06, along with the rights to Chris Leitch, in exchange for forward Edson Buddle... Was selected for MLS All-Star Game and named MLS Best XI after tallying seven goals and seven assists in 2004... Turned pro at the age of 16 and already has six MLS seasons under his belt... Established New York club record for youngest player to appear in a game (16 years, 232 days) and youngest to score a goal (16 years, 253 days)... He also set the New York record for youngest player to earn an assist in a game... When he signed with MLS in 2003, became the youngest ever to do so at that time... Selected by New York in the second round (No. 12 overall) of the 2003 MLS SuperDraft... MLS Career Playoff Highlights: Had appeared in 14 postseason matches, with 13 starts, entering this season, and was a member of the Crew's 2008 MLS Cup championship team... Has two goals and one assist in postseason career... The first postseason goal was the game-winner in the 2008 Eastern Conference Championship 11/13/08 vs. Chicago... U.S. Open Cup Career Highlights: With the Crew, has made nine appearances, with eight starts... Has one goal and two assists... CONCACAF Champions League Career Highlights: Had nine appearances, with six starts, entering this season... Has one goal and one yellow card.

**2010 MLS Season:** Appeared and started in 27 matches... Had three goals (5/8, 5/20, 6/2) and four assists (5/1, 5/20, 7/3, 10/16)... Missed match on 8/5 for concussion... Has two game-winning assists... Played five minutes in goal after Will Hesmer was forced to leave the match injured on 10/24... Recorded two saves and has one goal against... **2010 Playoffs:** Started both matches against Colorado and tallied one goal... **2010-11 CONCACAF Champions League:** Has appeared in three matches, with two starts... Received a yellow card vs. Santos Laguna on 9/21... **2010 U.S. Open Cup:** Appeared in all four matches, with three starts... Had one goal (7/6) and one assist (6/29).

2009 MLS Season: Appeared in 30 matches, with 27 starts... Had six goals... Had three yellow cards... Had three game-winning goals... Converted one penalty kick in one attempt... Selected for the Crew Coaches award at the end of the season... 2009 MLS Cup Playoffs: Started both matches against RSL... 2009-10 CONCACAF Champions League: Appeared in all six matches, including four starts... Had one goal, the game-winner on 9/16.

2008 MLS Season: Appeared in 24 games, with 22 starts... Had three goals [8/30 at Dallas, 9/18 vs. N.Y. and 10/12 at Chicago] and two assists [3/29 vs. TFC and 8/23 vs. RSL]... Assist on 8/23 was the 25th of his career... Missed five games [6/14-7/12] with a sprained left ankle... Following the season, was named the Crew's U.S. Soccer Foundation Humanitarian of the Year... 2008 MLS Cup Playoffs: Started all four playoff matches in Crew's run to MLS Cup title... Scored first career playoff goal, the game-winner, in Eastern Conference Championship 11/13 vs. Chicago... 2008 U.S. Open Cup: Had two appearances, with one start.

**2007 MLS Season:** Appeared in 27 games, with 21 starts... Had five goals (6/20, 7/7, 9/2, 10/6, 10/13) and seven assists (6/23-2, 9/15-2, 9/22, 10/13, 10/20) on the season... Produced a goal and an assist on 10/13 at N.E. and enjoyed multiple assist games on 6/23 at L.A. and 9/15 at K.C. ... Missed games on 6/30 and 7/4 due to U.S. National Team duty at Copa America... **2007 U.S. Open Cup:** Started the Crew's USOC qualifier vs. L.A. on 4/24.

### MLS SINGLE-GAME HIGHS

MLJ JINGLE-GAME HIGHS	
Goals	Shots on Goal
Assists 2, twice (last: 9/15/07 at K.C.)	Foul Committed
Shots 8 (6/21/06 vs. N.E.)	Fouls Suffered 8 (8/21/05 with N.Y. vs. CHV)

### MLS CAREER STATISTICS

Major	eague Soccer - Regular Season														
Year	Team	GP	GS	MIN	G	Α	P	SH	SOG	BK	FC	FS	CK	C	E
2003	New York	12	7	691	1	- 1	3	13	9	1	11	19	8	0	0
2004	New York	29	29	2578	7	7	21	46	22	0	44	79	4	2	0
2005	New York	28	26	2257	8	4	20	34	19	0	31	67	1	0	0
2006	Columbus Crew	30	30	2560	4	4	12	57	27	1	23	62	33	3	0
2007	Columbus Crew	27	21	1923	5	7	17	59	33	0	18	50	50	1	0
2008	Columbus Crew	24	22	1848	3	2	8	30	12	0	11	43	7	2	0
2009	Columbus Crew	30	27	2420	6	0	12	41	21	0	27	45	3	3	0
2010	Columbus Crew	28	28	2384	3	5	- 11	42	18	0	23	54	7	0	0
Regular	Season Totals	208	190	16661	37	30	104	322	161	2	188	419	113	- 11	0

#### Major League Soccer - Playoffs Team New York New York Year GP GS MIN G P SH SOG BK FC FS CK C 135 180 New York 180 2008 Columbus Crew 2009 Columbus Crew 2010 Columbus Crew 350 180 210 1235

LEGEND FOR STATISTICS ON PAGE 39

2006 MLS Season: In his first season with the Crew, appeared in team-high 30 games, all of them starts, and notched four goals (7/4, 7/22, 9/2 and 10/7) and four assis Became the youngest player ever to score for the Crew on 7/4, at 19 years, 252 days... Tallied an assist in his first game as a member of the Crew, in the season opener at K.C. on 4/1... Acquired by the Crew from New York on 3/28, along with the rights to Chris Leitch, in exchange for forward Edson Buddle... 2006 U.S. Open Cup: Started both of the Crew's USOC matches.

**2005 MLS Season:** Scored eight goals and notched four assists in 28 games (26 starts) for New York... Two of the goals were game-winners and two of the assists were on game-winners... Departed for the 2005 FIFA World Youth Championship with the U.S. U-20 National team after the 5/31 game, and missed games on 6/4, 6/12 and 6/18... **2005** MLS Cup Playoffs: Started both New York playoff games

2004 MLS Season: Tallied seven goals and seven assists in his breakout season in New York, en route to being named to the MLS Best XI team at just 17 years of age... Scored goals in back-to-back matches twice (6/30-7/3 and 9/11-9/18)... Notched three game-winning assists... Missed the 7/10 contest due to senior National Team duty, during which he earned his first cap on 7/11... Became the youngest player to start an MLS All-Star Game when he did so for the Eastern side in the 2004 MLS All-Star Game in D.C. ... **2004 MLS Cup** Playoffs: Started both playoff matches.

2003 MLS Season: Played in 12 games, seven of them starts, in his rookie campaign in New York... Picked up one goal and one assist... Broke club records in his rookie campaign with N.Y. as he became the youngest player in team history and second youngest in league history at 16 years, 232 days when he made his debut on 6/14 vs. Chicago... Became the youngest player in team history and second youngest in MLS history at 16 years, 253 days to score a goal with the game-winner at D.C. on 7/5... Entered as a goalkeeper substitute and was switched to the field in order to remove the injured Mark Lisi and thus holds the team and league record for youngest goalkeeper in a game... 2003 MLS Cup Playoffs: Appeared in two games, starting one.

U.S. National Team: Had appeared eight times, including two starts, for the senior U.S. National Team as of November 2010... Has also played for the U.S. at the U-23, U-20, U-17, U-16 and U-14 levels, including spots on the U.S. rosters for the FIFA U-20 World Cup in 2005 and the FIFA U-17 World Championship in 2003... Graduated from U.S. Soccer's full-time U-17 Residency Program in Bradenton, Florida... **Senior:** Came on as a substitute on 1/24/09 vs. Sweden... Was named to the U.S. roster for 2007 Copa America, where he



earned two caps as a substitute, vs. Argentina on 6/28/07 and Colombia on 7 Made his National Team debut on 7/11/04 in a 1-1 draw vs. Poland in Chicago... His other appearances were 11/2/05 vs. Scotland and 3/9/05 vs. Colombia... U-23: In February 2004, at 17 years and 89 days, Gaven be came the youngest player ever to appear on a U.S. Olympic Qualifying squad, passing fellow U.S. Chympic Quainrying squaa, passing tenow N.J. native Claudio Reyna... **U-20:** Competed in the 2005 FIFA Under-20 World Cup on the U.S. squad coached by Sigi Schmid... **U-17:** Played every minute for the U.S. U-17 squad at the FIFA U-17 World Championship Finland 2003, helping the team to a quarterfinal berth.

Personal: Married his wife Paula on 1/18/08... The son of Ed and Janet Gaven... Has an older brother, Jim, and a younger sister, Megan... Graduated with a degree in Business Administration from American Intercontinental University in January 2006... Was named the Crew's 2008 U.S. Soccer Foundation Humanitarian of the Year.







Find your sports medicine physician at GetInTheGameOhio.com or call (614) 4-HEALTH.

From left to right: Roger Wilt, MD; Peter Edwards, Jr., MD; Scott J. Van Steyn, MD and Scott W. Johnson, MD



 $Together\ we\ are\ Ohio Health-mafaith-based, not-for-profit\ family\ of\ leading\ health care\ providers:$ 

## LEANDRE

**Pronunciation:** lay-ONN-druh grih-FEE **Position:** Midfielder

Position: Midtheight: 5-8
Weight: 155

Born: May 21, 1984, Maubeuge, France Hometown: Maubeuge, France Citizenship: France

Citizenship: France
Roster Status: International
2010 Team: Columbus Crew

How Acquired: Signed via discovery on May

13, 2010 by Columbus Crew Professional Experience: Columbus Crew, MLS (2010); Union Royale Sportive du Centre, Belgian third division (2009-10); Crystal Palace, English second division (2008-09); IFK Norrköping, Swedish second division (loan: 2007-08); IF Elsborg, Swedish first divison (2006-08); Rotherham United FC, English fourth division (loan: 2005); Leeds United, English second division (loan: 2004); Southampton FC, English First Divison

(2003-05); Amiens, French second division (2002-03)




**2010 MLS Season:** Appeared in three matches for the Crew... Netted his only goal [7/24] in his debut with the Crew... Signed by the Crew on 5/13.

**2010-11 CONCACAF Champions League**: Appeared in five matches, with four starts... Recorded game-winner vs. Joe Public on 9/14.

2010 U.S. Open Cup: Came on as a substitute on 7/6 vs. Charleston.

Other Pro Highlights: 2009-10: Signed with Belgium third division club Union Royale Sportive du Centre, where he tallied seven goals and four assists, including one tally in cup play...2008-09: Signed with English second division club Crystal Place... 2005-08: Signed with Swedish club first division club IF Elfsborg... Scored one goal in 21 appearances... Helped the club to the 2006 Swedish Allsvenskan Championship (league title), while also participating in rounds one and two of UEFA Champions League qualification... Loaned to Swedish second division side IFK Norrköping, for the 2007 season... Helped the club to the 2007 Swedish Superettan Championship (second division league title) and promotion to the Swedish first division... 2003-05: Signed with English Premier League club Southampton where he tallied two goals in seven appearances... Spent loan stints with English second division club Leeds United and fourth division club Rotherham... 2002-03: Signed with French second division club Amiens ... Began his career in the youth system of French club Racing Club de Lens.

**Personal:** The son of Brigitte and Sinclair Griffit... Practices Kickboxing in his spare time... Enjoys fashion and French cuisine.



### MLS SINGLE-GAME HIGHS

Goals	Shots on Goal
Assists	Fouls Committed
Shots	Fouls Suffered

### **MLS CAREER STATISTICS**

Major League Soccer - Regular Season

Year	Team	GP	GS	MIN	G	A	P	SH	SOG	BK	FC	FS	CK	C	E
2010	Columbus Crew	3	0	43	- 1	0	2	2	2	0	0	- 1	0	0	0
Regular	Season Totals	3	0	43	-1	0	2	2	2	0	0	1	0	0	0
- IFOR	ID FOR CTATICTICS ON LIDAOF	20													

• LEGEND FOR STATISTICS ON PAGE 39





Pronunciation: Green-UH-bohm
Position: Goalkeeper

Position: Goalked Height: 6-1 Weight: 190

Born: December 30, 1982, Kansas City,

MO

Hometown: Overland Park, KS Citizenship: United States College: Kentucky Roster Status: Domestic

2010 Team: Columbus Crew, MLS How Acquired: Selected by the Crew in the first round (No. 3 overall) of the 2006

MLS Supplemental Draft

Professional Experience: Columbus Crew, MLS

(2006-10)



MLS Career Highlights: Had appeared in 24 career regularseason matches, 23 of them starts, entering this season... Had a career record of 6-8-9 and a 1.39 goals-against average in that time, with four shutouts... Had a career-high seven saves on 10/14/06 at N.E.... Earned his first career win in his first start on 10/7/06 at Chicago... Earned his first career shutout in 0-0 tie vs. N.Y. on 4/7/07... Selected by the Crew in the first round (No. 3 overall) of the 2006 MLS Supplemental Draft... MLS Career Playoff Highlights: Appeared in two games recording a total of seven saves... Was a member of the Crew's 2008 MLS Cup championship team... CONCACAF Champions League: Started in six matches... Recorded three shutouts... U.S. Open Cup Career Highlights: Had appeared in seven games, with six starts, entering this season... Had two shutouts in that time.

**2010 MLS Season:** Did not appear in a regular season match... Missed matches on 3/27, 4/14, 4/24, 5/1, 5/8 and 5/15 due to R hip impingement... **2010 Playoffs:** Started both matches against Colorado... Recorded seven saves... **2010-11 CONCACAF Champions League:** Started in all six matches and went  $4\cdot2$ ... Recorded three shutouts, on 8/18 vs. Municipal, on 9/14 vs. Joe Public and on 9/21 vs. Santos Laguna... **2010 U.S. Open Cup:** Had started in all four matches in Run to Open Cup Final... Recorded a shutout on 7/6 vs. Charleston

**2009 MLS Season:** Appeared in 10 matches, all starts... Had two yellow cards... Missed matches on 9/20, 9/26, 10/3, 10/10, 10/17 and 10/25 due to R hip impingement... **2009 U.S Open Cup:** Started Round of 16 match at Rochester.

2008 MLS Season: Appeared in and started in one game, a 3-1 loss at N.Y. on 10/18... 2008 MLS Cup Playoffs: Was a member of the Crew's 2008 MLS Cup championship team, but did not see action in the playoffs... 2008 U.S. Open Cup: Started in the USOC Qualifier vs. RSL on 5/27, registering a shutout in the process... 2008 Reserve Division: Appeared and started in seven games... Finished with a 2-4-1 record and 1.29 goals-against average.

2007 ML5 Season: Started all 10 games in which he appeared... Followed up his first career shutout, earned in season-opening 0-0 tie vs. N.Y. on 4/7, with his second career clean sheet against RSL on 4/14, another scareless draw... Registered third shutout of season on 4/28, a 1-0 win over D.C. ... Went 1-4-5 on season with a 1.50 GAA... 2007 U.S. Open Cup: Came on as a sub and played the final 56 minutes of the Crew's USOC qualifier vs. L.A. on 4/24 and did not surrender a goal... 2007 Reserve Division: Started all five games in which he appeared, finishing with a 2-1-2 record... Posted a 1.40 GAA and one shutout.

**2006 MLS Season:** Appeared in three matches overall and started the final two games of the season, going 1-1-0... Earned his first career win in his first start on 10/7 at Chicago, making five soves in the 4-1 win... Made seven saves in 1-0 loss at N.E. on 10/14... Made his MLS debut on 5/20 vs. D.C., coming on as a substitute after Jon Busch tore his right ACL. Played the final five minutes with a broken right hand suffered in practice the day before... Missed 13 games with the broken hand... **2006 Reserve Division:** Appeared in nine games, eight of them starting assignments... Went 0-5-1 with one shutout and a 1.87 goalsgaginst average.

Other Pro Highlights: Trained with Blackburn Rovers of the English Premier League in January 2007.

**College:** Posted a 0.91 goals-against average and 21 shutouts in 66 career games at the University of Kentucky... **2005:** Played every minute of every game, going 6-6-6 with a 0.97 goals-against average and six shutouts... Was named to the Conference USA first team in the Wildcats' first year in the conference... Named to All-Great Lakes Region

Other Amateur Highlights: Won a USL Premier Development League Championship with the Des Moines Menace in 2005 and was named MVP of the PDL National Champion-

### **MLS SINGLE-GAME HIGHS**

### MLS CAREER STATISTICS

Year	Team	GP	GS	MIN	REC	SOG	SVS	GA	GAA	SHUT
2006	Columbus Crew	3	2	185	1-1-0	14	12	2	0.97	0
2007	Columbus Crew	10	10	900	1-4-5	53	35	15	1.50	3
2008	Columbus Crew	1	1	90	0-1-0	5	2	3	3.00	0
2009	Columbus Crew	10	10	900	4-2-4	36	21	12	1.20	1
Regular S	eason Totals	24	23	2075	6-8-9	108	70	32	1.39	4

Major	League Soccer - Playoffs									
Year	Team	GP	GS	MIN	REC	SOG	SVS	GA	GAA	SHUT
2010	Columbus Crew	2	2	210	1-1-0	9	7	2	0.86	0
Playoff	Totals	2	2	210	1-1-0	9	7	2	0.86	0
- IFOF	NID FOR STATISTICS ON I BACE	20								

ship Game... Helped the Menace advance to the fourth round of the 2005 U.S. Open Cup tournament... Named an All-American as a senior at Blue Valley North High School in Kansas... Claimed the NSCAA Kansas Player of the year award in 2000... Awarded a spot on the Midwest Region team in 2000.

Personal: The son of Mike and Kris Gruenebaum... Was married to the former Lacey Sims in Jan. 2010... Has an older brother, Ben, who is an Aerospace Engineer... Is an avid fan of the NHL New Jersey Devils... Enjoys movies and owns more than 500 DVDs... Majored in business at Kentucky.





Position: Forward Height: 6-4

Weight: 180
Born: April 23, 1987, St. Louis, MO
Hometown: St. Louis, MO

Hometown: St. Louis, MO
Citizenship: United States
College: Rockhurst
Roster Status: Domestic
2010 Team: Charleston Battery (USL-2),
Carolina RailHawks (USSF D-2)
How Arquired: Signed on January 7, 2011
Professional Experience: Charleston Battery
USL 1 USL 2, 2009 (Oracle) (USL-1, USL-2, 2009-2010), Carolina RailHawks (USSF D-2, 2010)



**2010 season:** Began 2010 with the Charleston Battery (USL-2), starting 21 of 25 matches... Recorded eight goals and seven assists on his way to helping the Battery to a USL-2 Championship... Appeared in 12 matches for the Carolina RailHawks (USSF D-2) following the USL-2

**College:** Attended Rockhurst University from 2006 to 2008... Was named NSCAA/adidas NCAA Division II Men's All-America team as a sophomore and a junior.

Other Amateur highlights: Played PDL for the St. Louis Lions...Netted 35 goals in 36

Personal: Married to Katrina... The son of Janet and Tom Heinemann... He has two sisters, Maggie and Karliee... Has been running a summer soccer camp in his native St. Louis since he was 11 years old.



## WILLIAM HESMER

Pronunciation: HESS-muhr Position: Goalkeeper Height: 6-2 Weight: 195

Born: November 23, 1981, Wilson, NC

Hometown: Wilson, NC Citizenship: United States College: Wake Forest Roster Status: Domestic 2010 Team: Columbus Crew, MLS How Acquired: From Toronto FC, with Danny

O'Rourke, in exchange for a partial allocation on Nov. 17, 2006

Professional Experience: Columbus Crew, MLS (2007-10); Kansas City Wizards, MLS (2004-06)



MLS Career Highlights: Had started all 101 games in which he appeared entering this season... Had 34 shutouts, including a career-high 11 in 2010, to his credit... Was a MLS Goalkeeper of the Year finalist in 2008... Had a career-high 11 saves against CHI on MLS Goalkeeper of the Year finalist in 2008... Had a careeringh 11 saves against CHI on 7/11/09... Made his first Heam league debut for K.C. on 6/10/06 at Crew Stadium, making three saves to post his first win and first shutout, 1-0, over the Crew... Acquired by the Crew on 11/17/06 from Toronto, along with midfielder Danny O'Rourke, in exchange for a partial allocation... Originally selected by Kansas City in the second round [No. 17 overall] of the 2004 MLS SuperDraft... scored the game tying goal at Toronto on 10/16/10 and is only second goalkeeper in MLS history to score a goal... Suffered a season ending injury in 2010 after starting every game of the regular season... MLS Career Playoff Highlights: Had started all six career postseason matches in which he had appeared entering this season...
Had a record of 3-2-1 in that time, along with one shutout and a 1.17 goals-against average...
Registered first career playoff shutout on 11/8/08 vs. K.C. ... Started in goal for the Crew's
3-1 win over N.Y. in 2008 MLS Cup... U.S. Open Cup Career Highlights: Had seen action in four games entering this season, earning two wins.

2010 MLS Season: Appeared and started in 30 matches... Had 11 shutouts (3/27, 4/24, 5/15, 5/23, 6/26, 7/10, 7/17, 7/24, 8/28, 9/4, 10/2)... Had three yellow cards (5/23, 3/13, 5/23, 6/26, // 10, // 17, //24, 6/26, 9/4, 10/2|... Had three yellow cards (3/23, 8/21, 9/25)... Became the all-time Crew leader in shutouts with a clean sheet at KC on 5/23... Played his 100th MLS match on 10/16... Celebrated his 100th MLS match by scoring a goal in stoppage time on 10/16... Is only the second goalkeeper to score a goal in MLS history.. Was forced to leave final game of regular season (10/24) with a broken shoulder and was replaced by midfielder Eddie Gaven.

2009 MLS Season: Appeared and started in 19 matches... Had a career-high 11 saves on 7/11 at Chicago... Had seven shutouts... Had one yellow card... Missed matches on 4/25, 5/2 and 5/9 with L knee sprain... Missed matches on 5/17, 5/27, 5/30, 6/6 and 6/14 with lumbar strain... **2009 MLS Cup Playoffs:** Started both playoff matches against RSL, finishing with a 0-2-0 record and 2.00 goals-against-average... **2009-10 CONCACAF Champions League:** Appeared and started in all six matches... Had two shutouts... Had

2008 MLS Season: Appeared in and started 29 games... Finished with a league-best record of 17-6-6 and fied for the league lead with 10 shutouts... Ranked third in goals-against average (1.14)... Saved three of five penalty kick attempts (3/29 vs. TFC, 4/5 at N.Y. and 5/24 vs. N.E.)... 2008 MLS Cup Playoffs: Started in all four matches in Crew's run to MLS Cup tille... Finished with a 3-0-1 record and 0.75 goals-against average... Registered first career playoff shutout on 11/8 vs. K.C. ... 2008 U.S. Open Cup: Started Open Cup qualifier at Chicago (in Peoria, III.) on 6/10, a 3-2 loss in OT.

**2007 MLS Season:** Started all 20 games in which he appeared... Had a then career-high nine saves against K.C. on 9/16... Had five shutouts on the season... Backstopped the Crew to a six-game unbeaten streak (4-0-2) from 6/16-7/7... Notched his first shutout as a member of the Crew on 6/30 vs. N.Y. ... Made his Crew debut on 6/16 at N.E... Missed seven games to start the season due to a right hamstring injury.

2006 MLS Season: Went 1-2-0 in three games, with the victory coming in his first-team league debut 6/10 at Columbus. Made three saves to post 1-0 shutout... **2006 U.S. Open Cup:** Picked up win in Round of 32 match vs. Des Moines Menace (PDL) on 7/12... Played the full 90 minutes in 2-0 Round of 16 loss to Chicago on 8/14.

### MLS SINGLE-GAME HIGHS

4, twice (last: 9/18/10 vs. SEA) 11 (7/11/09 at CHI)

**MLS CAREER STATISTICS** 

Year	Team	GP	GS	MIN	REC	SOG	SVS	GA	GAA	SHUT
2004-05	K.C. Wizards	0	0	0	0	0	0	0	-	0
2006	K.C. Wizards	3	3	270	1-2-0	12	9	4	1.33	1
2007	Columbus Crew	20	20	1800	8-7-5	99	<i>7</i> 1	29	1.45	5
2008	Columbus Crew	29	29	2610	17-6-6	132	97	33	1.14	10
2009	Columbus Crew	19	19	1719	9-4-6	86	68	18	0.95	7
2010	Columbus Crew	30	30	2695	14-8-8	122	84	33	1.10	- 11
Regular Se	ason Totals	101	101	9085	49-27-25	451	329	117	1.16	34

Major I	Major League Soccer - Playoffs														
Year	Team	GP	GS	MIN	REC	SOG	SVS	GA	GAA	SHUT					
2008	Columbus Crew	4	4	360	3-0-1	10	7	3	0.75	1					
2009	Columbus Crew	2	2	180	0-2-0	7	3	4	2.00	0					
Playoff To	otals	6	6	540	3-2-1	17	10	7	1.17	1					
• IÉGEN	ID FOR STATISTICS	ON PAG	F 30												



2005 MLS Season: Earned promotion from developmental roster to the senior squad and assumed role of backup goalkeeper, but did not appear in a regular-season match... 2005 Reserve Division: Made 10 starts, posting a 5-3-2 record with a 1.44 GAA and three shutouts... 2005 U.S. Open Cup: Made two starts in Open Cup play, earning a 6-1 win over the Des Moines Menace (PDL) on 8/3 in the fourth round.


**2004 MLS Season:** Spent his rookie professional season on the developmental roster, but did not appear in a regular-season match

Other Pro Highlights: Has twice been called into extended U.S. National Team camps in January (2008, 2009)... Was a member of the Generation adidas Euro Tour squad that played three games in England in December 2006... Appeared in two of the games and went the full 90 minutes of a 1-0 loss to the Coventry City Reserves on 12/5/06.

College: Compiled a record of 37-12-6 in four years at Wake Forest (2000-03)... Compiled a 0.83 goals-against average, .802 save percentage, 201 saves and 5,298 minutes... Named the 2003-04 Wake Forest University Student-Athlete of the Year... 2003: Was named a NSCAA/adidas and Soccer America All-American despite playing in just 15 games as a senior... Posted a 0.77 GAA before suffering a leg injury in the second-to-last game of the regular season... Missed the ACC tournament and NCAA tournament due to the injury... 2002: Turned in the best season by a goalkeeper in Wake Forest history as a junior... Posted nine shutouts and set a school single-season record with a 0.65 goals-against average... Had a scoreless streak of 569 minutes from 9/21 against St. John's until 10/19 against Clemson, a streak that included five complete shutouts... Ranked second nationally in GAA... Was named a Soccer America first-team All-American and a second-team NSCAA All-American... Named first-team All-ACC and All-South...

2001: A second-team All-ACC selection, started all 21 games in goal and posted a 0.91 GAA, the best mark by a Deacon goalkeeper since 1991... 2000: Named to ACC All-Tournament team as a freshman, allowing just three goals in 240 minutes while making 24 saves... Made his career debut as a surprise starter in the regular-season finale at Duke and started the team's two postseason games.

Personal: The son of Russell and Janet Hesmer... Has a sister, Anna Jane, and a brother, David... Was an Academic All-American at Wake Forest, where he majored in History... Served as a groomsman in teammate Brian Carroll's wedding... An excellent athlete who was named all-conference in basketball, football, baseball and soccer in high school... Named 2000 Athlete of the Year by the Wilson Daily Times... A member of the National Honor Society in high school... Enjoys golfing and fishing in





Pronunciation: EYE-roh Position: Defender Height: 6-5 Weight: 205

Born: November 26, 1984, Liverpool,

England

Hometown: Liverpool, England College: UC Santa Barbara Roster Status: International

2010 Team: Columbus Crew, MLS
How Acquired: Selected in the first round (No. 6 overall) of the 2008 MLS

SuperDraft.

Professional Experience: Columbus Crew,

MLS (2008-10)



MLS Career Highlights: Had appeared in 54 MLS games, with 43 starts, entering this MLS Career Highlights: Had appeared in 34 MLS games, win 4s starts, entering mis season... Had two goals in that time... Made his professional and Crew debut on 3/29/08 vs. TFC... Scored his first career goal on 9/6/08 vs. N.E. ... Selected by the Crew in the first round [No. 6 overall] of the 2008 MLS SuperProft... MLS Career Playoff Highlights: Had appeared in four career games starting one... U.S. Open Cup Career Highlights: Had started in fiveOpen Cup matches entering this season... scored two goals CONCACAF Champions League Career Highlights: Appeared in seven matches, starting six

**2010 MLS Season:** Appeared in 25 matches, with 24 starts... Had three goals (3/27, 5/20, 7/24)... Had two game-winning goals (3/27, 5/20)... Had one assist (9/11)... Had two yellow cards... In his third season with the Crew... **2010 Playoffs:** Started at Colorado on 10/28... 2010-11 CONCACAF Champions League: Appeared in all five matches, starting four [8/18, 8/24, 9/21 and 9/29]...Scored a goal on 9/29 at Municipal... 2010 U.S. Open Cup: Started in three matches (6/29, 9/1 and in final 10/5)... Had two goals (6/29, 9/1).

2009 MLS Season: Appeared in 11 matches, with eight starts... Had one goal (4/5). Had one yellow card (10/25)... Had one red card (4/5)... Missed matches on 4/25, 5/2, 5/9, 5/17, 5/27, 5/30 and 6/6 with L quad strain... Missed match on 4/11 due to red card susp. ... 2009 U.S. Open Cup: Started in the Round of 16 match at Rochester... 2009-10 CONCACAF Champions League: Started in two matches.

2008 MLS Season: Appeared in 18 games, with 11 starts... Had one goal, the first of his Crew and MLS career, 9/6 vs. N.E. ... Made his first Crew and MLS start on 6/14 at K.C... Made his professional and Crew debut in season opener vs. TFC on 3/29... Had four yellow cards (6/14, 6/28, 7/27, 8/30) on the season... 2008 MLS Cup Playoffs: Appeared in three matches, all as a substitute, in the Crew's run to the 2008 MLS Cup title... 2008 U.S. Open Cup: Started in the Open Cup qualifier at Chicago on 6/10... 2008 Reserve Division: Started all seven games in which he appeared

**College:** Scored 10 goals and added four assists in 86 games over four years as a stalwart defender at UC Santa Barbara... Started every game in which he appeared during his collegiate career and was honored with various accolades, including being named the Big West Defensive Player of the Year for three consecutive seasons (2005-07)... Was a NSCAA All-America second-team selection in 2006 and 2007 after being named to the hird team in 2005... Was named to the NSCAA All-Far West first team in 2006 and 2007... Was a member of the Gauchos' 2006 NCAA Championship squad

Personal: The son of Paul and Rose Iro... Has seven brothers and one sister, Jessie... Thinks of his mother and sister before every game... Graduated from UCSB with a degree in sociology and a minor in sports management... Roots for Newcastle United (England) and Juventus (Italy)... Is a fan of Fabio Cannavaro and Steven Gerrard... His favorite movie is "Gladiator"... Enjoys watching "Family Guy," "Entourage," and "South Park"... His favorite video game is "Winning Eleven."

### **MLS SINGLE-GAME HIGHS**

Goals	Shots on Goal
Assists	Fouls Committed 6 (10/16/10 at TOR)
Shots	Fouls Suffered


### MLS CAREER STATISTICS

Y	ear	Team	GP	GS	MIN	G	Α	P	SH	SOG	BK	FC	FS	CK	С	E
2	800	Columbus Crew	18	11	1079	1	0	2	9	3	0	18	8	0	4	0
2	009	Columbus Crew	- 11	8	631	1	0	2	4	1	0	12	4	0	- 1	- 1
2	010	Columbus CRew	25	24	2117	3	1	7	14	3	0	19	13	0	2	0
Re	egular	Season Totals	54	43	3827	5	1	- 11	27	7	0	49	25	0	7	- 1
N	laior	Leggue Soccer	- Playoffs													

Year	Team	GP	GS	MIN	G	Α	P	SH	SOG	BK	FC	FS	CK	C	E
2008	Columbus Crew	3	0	4	0	0	0	0	0	0	0	0	0	0	0
2010	Columbus Crew	1	1	90	0	0	0	1	- 1	0	1	0	0	0	0
Playoff 1	Totals	4	- 1	94	0	0	0	1	1	0	1	0	0	0	0

• LEGEND FOR STATISTICS ON PAGE 39





THE 2011 COLUMBUS CREW

## CHAD MARSHALL

Position: Defender Height: 6-4 Weight: 190

Hometown: Riverside, CA

Citizenship: United States

Citizenship: United States College: Stanford Roster Status: Domestic

2010 Team: Columbus Crew, MLS How Acquired: Selected in the first round (No. 2 overall) of the 2004 MLS

SuperDraft

Professional Experience: Columbus Crew,

MLS (2004-10)



MLS Career Highlights: Had appeared in 167 games, 164 of them starts, entering this season... Collected 13 goals and nine assists in that time... One of the top young American defenders, now in his eighth professional season... Was named the 2009 MLS Defender of the Year and selected to the 2009 MLS Best XI squad... Was named 2008 MLS Defender of the Year and selected to the 2008 MLS Best XI squad... Was already widely regarded as one of the league's best defenders as a rookie in 2004, when he didn't turn 20 until August... Was a Finalist for 2004 MLS Rookie of the Year honors... Scored his first career MLS goal on 7/9/05 vs. S.J. ... Picked up his first career point, with an assist 7/17/04 vs. N.E. ... Left Stanford after his sophomore year to sign with MLS and was the Crew's top pick (No. 2 overall) in the 2004 MLS SuperDraft... MLS Career Playoff Highlights: Had appeared in 10 postseason matches entering this season, all of them starts, including all four in the Crew's run to the 2008 MLS Cup title... Had two goals entering this season, including the game-winner in MLS Cup 2008... Scored first-ever playoff goal on 11/13/08 in 2008 Eastern Conference Championship... U.S. Open Cup Highlights: Had seen action in nine matches, startling seven, entering this season... Scored Crew's lone goal in 2-1 OT loss at D.C. on 8/1/06 in the Round of 16... CONCACAF Champions League Career Highlights: Had started five matches entering this season... Had one assist, the game-winner, on 8/18... Had one own and 18 (2018)

2010 MLS Season: Appeared and started in 24 matches... Had one goal (6/2)... Had two assists (8/21, 10/16)... Named to the 2010 MLS All-Star First XI squad on 7/13... Missed match on 4/24 and 5/1 due to L hamstring strain, match on 3/27 due to R hamstring strain and match on 9/25 due to neck spasms... Missed matches on 5/20 and 5/23 due to USMNT call-up... Called up to the USMNT World Cup Training Camp on 5/11... 2010 Playoffs: Started on 10/28 at Colorado and 11/6 vs. Colorado... 2010-11 CONCA-CAF Champions League: Started vs. Municipal on 8/18, vs Joe Public on 9/14, and vs. Santos Laguna on 9/21... 2010 U.S. Open Cup: Started in three matches [7/6,9/1 and in final 10/5].

2009 MLS Season: Appeared and started in 18 matches... Had four goals (4/25, 6/27, 8/1, 8/15)... Had two game-winning goals (8/1, 8/15)... Had one yellow card (6/20)... Named Had one red card (6/6)... Named the Crew's Defender of the Year on 10/26... Named MLS Player of the Month for August on 9/2... Named MLS Player of the Week for Week 22 on 8/17... Named to MLS All-Star First XI squad on 7/13... Missed matches on 9/20, 9/26, 10/3,10/10, 10/17 and 10/25 with L knee sprain... Missed matches on 7/4, 7/11, 7/18 and 7/25 due to call-up to U.S. MNT... Missed match on 6/14 due to red card suspension... Missed match on 4/11 due to facial contusion... 2009 MLS Cup Playoffs: Started both playoff matches against RSL... 2009-10 CONCACAF Champions League: Started in two matches... Had one assist, the game-winner, on 8/18... Had one own goal (8/26).

**2008 MLS Season:** Started all 29 games in which he appeared... Was selected as the 2008 MLS Defender of the Year and named to the 2008 MLS Best XI squad... Had four goals (6/14 at K.C., 7/17 vs. K.C., 8/23 vs. RSI and 9/27 at N.E.) and two assists [5/3 at K.C. and 9/6 vs. N.E.)... Three of his goals were game-winners (6/14, 8/23, 9/27)... Was shown just two yellow cards [5/24 vs. N.E. and 9/13 at TFC)... **2008 MLS Cup Playoffs:** Started all four matches in the Crew's run to the 2008 MLS Cup title... Scored twice, the tying goal in Eastern Conference Championship vs. Chicago on 11/13 and the game-winner in MLS Cup vs. NY, on 11/23... **2008 U.S. Open Cup:** Started and went the full 90 minutes in the USOC Qualifier vs. RSL on 5/27.

### MLS SINGLE-GAME HIGHS

Goals	 Shots on Goal
Assists	 Fouls Committed
Shots .	 Fouls Suffered

### MLS CAREER STATISTICS

major	Major League Soccer - Regular Season														
Year	Team	GP	GS	MIN	G	Α	P	SH	SOG	BK	FC	FS	CK	С	E
2004	Columbus Crew	28	27	2446	0	- 1	1	24	10	5	34	15	0	-1	0
2005	Columbus Crew	30	30	2655	1	3	5	25	10	1	29	16	2	- 1	0
2006	Columbus Crew	26	25	2255	1	1	3	11	3	1	36	17	0	- 1	0
2007	Columbus Crew	12	11	1020	2	0	4	8	3	0	7	6	0	0	0
2008	Columbus Crew	29	29	2485	4	2	10	23	7	2	26	11	0	2	0
2009	Columbus Crew	18	18	1580	4	0	8	18	12	0	15	12	0	- 1	- 1
2010	Columbus Crew	24	24	2160	1	2	4	- 11	3	0	16	13	0	0	0
Regular	Season Totals	167	164	14601	13	9	35	120	48	9	163	90	2	6	- 1

### Major League Soccer - Playoffs

Year	Team	GP	GS	MIN	G	Α	P	SH	SOG	BK	FC	FS	CK	C	E
2004	Columbus Crew	2	2	180	0	0	0	1	0	0	2	0	0	0	0
2008	Columbus Crew	4	4	359	2	0	4	5	2	0	4	1	0	0	0
2009	Columbus Crew	2	2	180	0	0	0	1	1	0	2	2	0	0	0
2010	Columbus Crew	2	2	210	0	0	0	1	1	0	2	2	0	0	0
Playoff 1	Totals	10	10	929	2	0	4	8	4	0	10	5	0	0	0

LEGEND FOR STATISTICS ON PAGE 39



2007 MLS Season: Appeared in 12 games, 11 of them starting assignments... Missed 17 games due to concussions... Scored two goals, 6/3 at Chicago and 6/23 at L.A., on the season... 2007 Reserve Division: Started both games in which he appeared... Scored one goal, in a 1-1 tie vs. Chivas USA on 5/13.

2006 MLS Season: Appeared in 26 games, starting 25... Had one goal, 4/8 at Colorado, and one assist, 5/6 at Real Sall take, which was on the game-winning goal... Missed 4/29 game with a right hip flexor, 5/13 game with a dislocated and fractured septum and the 8/19 match with a head injury... 2006 U.S. Open Cup: Appeared in both matches, starting one... Scored lone Crew goal in 2:1 OT loss at D.C. on 8/1 in Round of 16.

2005 MLS Season: Appeared in 30 games, all of them starts... Tallied one goal, 7/9 vs. S.J., and three assists on the season... Missed the game on 10/5 due to U.S. National Team commitment... 2005 U.S. Open Cup: Started and played the entire 120 minutes in The Crew's 3-1 overtime loss to FC Dallas on 8/3.

2004 MLS Season: Appeared in 28 matches, 27 of them starts, as one of the league's top rookies... Was a finalist for MLS Rookie of the Year honors... Made his MLS debut on 4/17 at K.C. ... Missed the opener on 4/3 with a separated right shoulder and the 7/3 game with a left-knee sprain... Became youngest Crew player ever start a game on 4/17 (erased later in the season by Danny Szetela)... Became the youngest Crew player ever to tally an assist (also later erased later in the season by Szetela) with his first career MLS point vs. N.E. on 7/17... 2004 MLS Playoffs: Played all 180 minutes of the of the Eastern Conference Semifinal series vs. N.E. ... 2004 U.S. Open Cup: Started both games in The Crew's Open Cup campaign.

U.S. National Team: Is expected to be in contention for a spot on the U.S. roster for the 2010 FIFA World Cup in South Africa... Has represented the U.S. at the Men's National Team, Under-23, U-20 and U-17 levels... Had four caps and one goal through March 2009... Notched his first goal in his first career cap on 3/9/05 in a friendly vs. Columbia... Senior: Had 11 caps through March 2010... Earned his first cap on 3/9/05, starting a friendly vs. Colombia, and scored a goal in his debut, a 3-0 U.S. victory... U-23: Made his U-23 debut in February 2004, appearing in four of the U.S.'s five matches (three starts) in the final round of CONCACAF Olympic qualifying in Mexico... **U-20:** Had 30 caps with the U-20 National Team... Started all five games at the 2003 FIFA World Youth Championship in December 2003, helping the U.S. to the quarterfinals... Was the only player to appear in all 19 international matches in 2003... **U-17:** Made 12 appearances at the U-17 level... Started two games at


the 2001 FIFA World Youth Championship in Trinidad & Tobago... Started all three matches at the 2001 CONCACAF Under17 World Championship qualifying tournament... His first international goal was the game winner in a 2-1 win against Jamaica in the tournament opener on 4/18... Tallied three goals from his backline spot in 2000.

College: A standout for two seasons at Stanford, where he appeared in 40 games, 39 of them starts, including the 2002 NCAA Men's College Cup final... Collected eight points, on three goals and two assists... 2003: A first-team All-Pac 10 selection as a sophomore, when he started all 19 games in which he appeared... Scored one goal and added an assist for three points... Selected to the NSCAA All-Far West Region second team... 2002: Had a strong rookie campaign, earning Soccer America Freshman of the Year and second-team All-Pac 10 honors... Appeared in 21 games, starting 20 times... Tallied two goals and one assist

for five points... Scored two dramatic, game-winning overtime goals in the NCAA Tournament, helping the Cardinal to a pair of 2-1 victories, over Furman on 12/1 in the third round and Creighton 12/13 in the NCAA College Cup semifinals... Played in the College Cup final, won by UCLA... Named to the NCAA College Cup All-Tournament Team.

Other Amateur Highlights: Was a NCSAA All-American as a senior at Rubidoux High School... A Parade All-America selection in 2001 and 2002 and named Parade's Best Defender in 2002... Was named the top college recruit in the country by Soccer America.

Personal: The son of Duane and Sandra Marshall ... Has a younger sister, Jaclyn... Has a golden retriever named Missy... Enjoys working on his house... Was an avid equestrian in his youth and had a horse named Frank



## **ANDRES** MENDOZA

Position: Forward Height: 6-0 Weight: 174

Born: April 26, 1978, Chincha Alta Peru

Hometown: Chincha Alta, Peru Citizenship: Peru

Roster Status: International 2010 Teams: Diyarbakirspor (Turkey);

Columbus Crew, MLS

How Acquired: Signed by the Crew via discovery on Aug. 10, 2010
Professional Experience: Columbus Crew

(MLS) 2010, Diyarbakirspor (Turkey) 2009 - 2010, Monarcas Morelia (Mexico), 2008 - 2009, Steaua Bucuresti (Roumania) 2008, Dynamo Moscow (Russia, on loan) 2006, Olympique Marseille (France, loan) 2005, Metalurh Donetsk (Ukraine) 2004 - 2007, Club Brugge (Belgium) 2000 - 2004, Sporting Cristal (Peru)

1996 - 1999



**2010 MLS Season:** Appeared in eight matches, starting once... Had two goals (9/11, 10/24)... Made his Crew debut on 9/4... In his first full season with the Crew.

2010 Playoffs: Came on as a sub at Colorado on 10/28.

2010-11 CONCACAF: Champions League: Started vs Joe Public on 9/14, vs Santos Laguna on 9/21, at Municipal on 9/29 and at Joe Public on 10/21... has two goals (Gamewinner vs. Santos Laguna 9/21 and at Joe Public (10/21).

2010 U.S. Open Cup: Came on as a sub in final at Seattle on 10/5.

Other Pro Highlights: Scored more than 125 goals in 14 years with clubs in eight different countries. 2009-10: Appeared in 15 matches for Diyarbakirspor [Turkey] and tallied five goals ... 2008-09: Started 2008 with Steaua Bucharest (Romania), where he made 15 appearances and scored two goals ... Transferred to Monarcas Morelia of Mexico in 2008, where he appeared in 27 matches and bagged 13 goals ... Was the second-leading scorer in the 2008 Apertura, with 10 goals in 16 games... Was a member of Morelia's 2009 SuperLiga runner-up squad ... 2004-07: Appeared in 51 matches for Metalurh Donetsk Superland in the properties for March 19 Appeared in 31 middles for Meladini Bottelsk (Ukraine) tallying 22 goals ... Spent part of 2006 season on loan to Dynamo Moscow (Russia), where he appeared in three matches of Spent the 2005 season on loan to Olympique Marseille (France), where he appeared in 11 matches and scored one goal ... Appeared in five UEFA Cup matches with Marseille... 2000-04: Appeared in 129 matches for Club In tive DEFA Cup matches with rivarsenies. 2000-04: Appeared in 127 matches to Cabol Brugge (Belgium), where he scored 54 goals and won a league title, two Belgian Cups and three Belgian Super Cups... Appeared in seven UEFA Champions League matches, scoring the game-winning goal against AC Milan at San Siro Stadium in 2004 ... Appeared in two UEFA Cup matches ... 1996-99: Began his professional career with Sporting Cristal of Peru, where he appeared in 100 matches and scored 31 goals.

**Peruvian National Team:** Appeared in 44 matches for Peru, recording seven goals, since earning his first cap in 1999... Represented his country at the 2004 and 2007 Copa America tournaments and in the last three World Cup Qualifying cycles.

Personal: His nickname is "El Condor" (the Condor)... Enjoys reading and movies in his



### MLS SINGLE-GAME HIGHS

Goals.		Shots on Goal
Assists	.0	Fouls Committed 2 (9/25/10 at N.E.)
Shots	1 four times (last: 10/24/10 vs. PHI)	Fouls Suffered 1 twice (last: 10/24/10 vs. PHI)

### MLS CAREER STATISTICS

Year Team	GP	GS	MIN	G	Α	P	SH	SOG	BK	FC	FS	CK	C	E
2010 Columbus Crew	8	1	204	2	0	2	4	2	0	3	2	0	0	0
Regular Season Totals	8	- 1	204	2	0	2	4	2	0	3	2	0	0	0
Major League Soccer - Play	offs													
Year Team	GP	GS	MIN	G	Α	P	SH	SOG	BK	FC	FS	CK	C	E
2010 Columbus Crew	2	- 1	87	0	0	0	1	0	0	0	0	0	0	0
Playoff Totals	2	- 1	87	0	0	0	1	0	0	0	0	0	0	0
A LECENID EOD STATISTICS ON D	MCE 20													





Position: Defender Height: 5-8 Weight: 154

Born: June, 26 1980 (Santiago, Chile)
Hometown: Santiago, Chile
Citizenship: Chilean

2010 Team: Unión Española (Chilean first

2010 Team: Union Española (Cinical IIII)
division)
How Acquired: Signed on 12/30/2010
Professional Experience: Unión Española
(2001-05), SV Red Bull Salzburg (Austrian
first division 2005), Unión Española (on
loan 2006), Universidad Católica (200607), Unión Española (2008-2010)



**Professional Experience:** Appeared in 88 matches for Unión Española of Chile from 2008 to 2010... appeared in 37 matches for Universidad Católica from 2006 to 2007 recording one goal...spent the 2005-2006 season on loan to Red Bull Salzburg appearing in four matches... Began his professional career at Unión Española in 1999 appearing in 117 matches and recording five goals over seven seasons.

**Personal:** He and his wife, Maria, have a young son named Joaquim... Enjoys spending time with his family, going to movies and watching soccer games on TV.





Position: Defender Height: 6-0 Weight: 165

Born: May 31, 1983, Columbus, Ohio Hometown: Columbus, Ohio

Citizenship: United States College: Indiana Roster Status: Domestic 2010 Team: Columbus Crew, MLS How Acquired: From Toronto FC, with William Hesmer, in exchange for a partial allocation, on Nov. 17, 2006

Professional Experience: Columbus Crew, MLS (2007-10); New York Red Bulls, MLS (2006); San Jose Earthquakes, MLS (2005)



MLS Career Highlights: Had appeared in 139 games, with 134 starts, entering this season... Had nine career assists in that span... Now in his fifth season with his hometown team... Acquired by the Crew with William Hesmer from Toronto FC on 11/17/06, after they were selected in the expansion draft, in exchange for a partial allocation... Was originally the No. 4 overall pick in the 2005 MLS SuperDraft by the San Jose Earthquakes... Traded by Houston (following its move from San Jose) to New York, in exchange for Adrian Serioux, on 3/24/06... MLS Career Playoff Highlights: Had appeared in seven games, with six starts, entering this season... Started all four games in the Crew's run to the 2008 MIS Cup championship... U.S. Open Cup Highlights: Had appeared in 11 games, with nine starts, entering this season... CONCACAF Champions League Career Highlights: Started in sixmatches.

**2010 MLS Season:** Appeared in 16 matches, with 13 starts... Had one assist (5/1)... Had two yellow cards (5/1)... Had two red cards (4/10, 5/1)... Missed matches on 4/24 and 5/8 due to automatic red card suspension... Missed matches on 5/31, 6/2, 6/5 and 6/26 due to R quad strain and on 9/11, 9/25, 10/2 and 10/8 for back... **2010-11 CONCA-CAF Champions League:** Started vs. Municipal on 8/18... **2010 U.S. Open Cup:** Appeared in three matches, with two starts... Had one yellow card (9/1).

2009 MLS Season: Appeared and started in 26 matches... Had one assist (7/25)... Had with yellow cards (5/2, 5/17, 6/6, 7/18, 8/15, 10/3)... Had one assist (7/25)... Had the Crew's Most Valuable Player at the end of the season... Missed match on 10/10 due to yellow card suspension... Missed match on 5/27 due to red card suspension... 2009 MLS Cup Playoffs: Started both playoff matches against RSL... 2009 U.S. Open Cup: Appeared as a substitute in Round of 16 match at Rochester... 2009-10 CONCACAF Champions League: Started in five matches.

2008 MLS Season: Started all 28 games in which he appeared... Tallied a career-high four assists (4/12 vs. Chivas, 6/14 at K.C., 10/4 vs. L.A. and 10/12 at Chicago)... Those on 4/12 and 10/4 were game-winners... Had five yellow cards (4/17, 6/14, 7/5, 7/27, 8/23) and one red card (5/31)... Missed match on 8/30 due to yellow card suspension... 2008 MLS Cup Playoffs: Started all four matches in the Crew's run to the 2008 MLS Cup title... Had one yellow card (11/13)... 2008 U.S. Open Cup: Started both Open Cup matches.

2007 MLS Season: Started all 27 games in which he appeared... Had one assist (9/15 at K.C.] on the season... Missed games on 6/10 (red card suspension) and 6/30 (yellow card accumulation)... Made Crew debut in season opener vs. N.Y. on 4/7... 2007 U.S. Open Cup: Started and went the full 90 minutes in the Crew's USOC qualifier vs. L.A. on 4/24.

2006 MLS Season: Saw action in 28 games for New York, starting 27 of them... Finished the season with two assists... Notched first point of his MLS career with an assist against D.C. United on 9/23... **2006 U.S. Open Cup:** Started both USOC matches in which he appeared.

**2005 MLS Season:** Started 12 of the 13 games in which he appeared in for San Jose during his rookie campaign... **2005 U.S. Open Cup:** Started both USOC matches in which he appeared.

### MLS SINGLE-GAME HIGHS

Goals.	0	Shots on Goal
Assists		Fouls Committed 7 (6/25/06 with N.Y. at CHI)
Shots .		Fouls Suffered

### MLS CAREER STATISTICS

Major	Major League Soccer - Regular Season														
Year	Team	GP	GS	MIN	G	Α	P	SH	SOG	BK	FC	FS	CK	C	E
2005	San Jose Earthquakes	13	12	1050	0	0	0	4	2	0	35	16	0	3	0
2006	New York Red Bulls	28	27	2400	0	2	2	7	1	0	59	43	0	7	-1
2007	Columbus Crew	27	27	2426	0	-1	1	- 11	1	0	46	33	0	6	-1
2008	Columbus Crew	28	28	2452	0	4	4	2	0	0	29	13	0	5	-1
2009	Columbus Crew	26	26	2338	0	1	1	3	1	1	37	23	0	6	-1
2010	Columbus Crew	17	14	1276	0	1	1	5	0	0	18	9	0	2	2
Regular	Season Totals	139	134	11942	0	9	9	32	5	1	224	137	0	29	6

Major	League Soccer - Playoffs														
Year	Team	GP	GS	MIN	G	Α	P	SH	SOG	BK	FC	FS	CK	C	E
2005	San Jose Earthquakes	1	0	1	0	0	0	0	0	0	0	0	0	0	0
2008	Columbus Crew	4	4	360	0	0	0	0	0	0	4	2	0	-1	0
2009	Columbus Crew	2	2	180	0	0	0	3	1	0	5	- 1	0	1	0
Playoff :	Totals	7	6	5.41	0	0	0	3	1	0	0	3	0	2	0

LEGEND FOR STATISTICS ON PAGE 39




College: Won the prestigious MAC Hermann Trophy (soccer's Heisman) in 2004, after helping Indiana to its second-straight NCAA championship... In his four years, the Hoosiers posted a goals-against average of 0.60 with 46 shutouts... Was a college teammate of current Crew teammate Jed Zayner... 2004: Served as tri-captain on national championship squad... Assisted on the winning goal in a 32-d auble-OT come-from-behind victory over Maryland in the College Cup semifinals... Scored the first two goals of his career in 2004 and registered a career-high four assists... Anchored a team defense that ranked among the national leaders with a GAA of 0.63 and 11 shutouts... In addition to the Hermann, was named NSCAA Scholar Athlete of the Year... An NSCAA All-America first team and All-Big Ten first team selection... 2003: Served as co-captain of national-championship squad... Started all 23 games in which he played... Was an All-Big Ten first team. Named NSCAA All-America honorable mention... One of only four unanimous selections to the All-Big Ten first team... Named to the All-Great Lakes Region first team... Was one of 11 Soccer America Collegiate MVPs from around the country... Earned academic All-Big Ten honors... 2002: A starter in all 15 matches in which he played... Was named to All-Big Ten first team... Was forced to miss the final six games of the regular season after suffering multiple broken bones in his face... Returned for conference and NCAA tournaments... Earned academic All-Big Ten honors... 2001: Started all 22 matches in which he appeared as a freshman and registered one assist.

Other Amateur Highlights: Captained Worthington Kilbourne High School to the 2000 Division I state title at Crew Stadium... Was Ohio Capital Conference Player of the Year, NSCAA All-American, All-District and All-State as a senior... His Kilbourne uniform No. 9 was retired by the school on 9/20/07.

Personal: A native of the Columbus area, he is the son of Mary and Dan O'Rourke... His father played football at Colorado State and professionally for the Houston Oilers... Has two sisters, Meghan and Caitie... Was named the Crew's 2007 U.S. Soccer Foundation Humanitarian of the Year... Majored in Biochemistry at Indiana... Also played basketball and ran track in high school... His favorite players are Steven Gerrard, Gennaro Gattuso, and Fabio Cannavaro.







Position: Forward Height: 5-9 Weight: 180

Born: October 9, 1984, Caracas, Venezuela

Hometown: Caracas, Venezuela Citizenship: Venezuela Roster Status: International 2010 Team: Columbus Crew, MLS

How Acquired: Signed via discovery on August 19, 2009
Professional Experience: Columbus Crew,

MLS (2009-10); Caracas FC, Venezuela (2007-09); UA Maracaibo, Venezuela (2005-07); Deportivo Italia, Venezuela (2004-05); Levante UD, Spain (2001-04)



MLS Career Highlights: Had appeared in 24 games, with 11 starts, entering this season... Had five goals and one assist in that time...Made his first career MLS start on 9/26/09 vs. L.A. ... Made his Crew and MLS debut on 9/20/09 at CHI... Signed by the Crew via discovery on 8/19/09... MLS Cup Playoff Career Highlights: Had started in his lone playoff appearance on 10/31/09 at RSL... CONCACAF Champions League Career Highlights: Made seven appearances, starting two matches, entering this season... Had three goal... His game-tying goal vs. Puerto Rico on 10/20/09 secured the Crew's entry into the 2009-10 quarterfinal round... U.S. Open Cup Highlights: Had appeared in three matches, starting one... had one goal during this time

**2010 ML5 Season:** Made 19 appearances, with nine starts... Had five goals [5/20, 5/23, 7/17, 7/24, 10/24]... Had four game-winning goals [5/23, 7/17, 7/24, 10/24]... Had one assist [8/5]... Had one game-winning assist [8/5]... Had one yellow card [6/5]... Scored first career Crew and MLS goal on 5/20 at NY and followed it up with his second career goal in his very next game on 5/23 at KC... Missed match on 9/25 due to adductor strain... **2010-11 CONCACAF Champions League:** Appeared in four matches, with two starts... had two goals (10/21 at Joe Public)... **2010 U.S. Open Cup:** Appeared in three matches (6/29, 7/6 and 10/5), with one start ... Had one goal [7/6).

**2009 MLS Season:** Appeared in five games, with two starts... Had one red card... Missed match on 10/25 due to red card suspension... Made his first career MLS start on 9/26 vs. L.A. ... Made his Crew and MLS debut on 9/20 at CHI... Signed by the Crew via discovery on 8/19/09... **2009 MLS Cup Playoffs:** Started one match in series vs. RSL.. Made MLS Cup Playoff debut on 10/31 at RSL... **2009-10 CONCACAF Champions League:** Made three appearances, all as a substitute, entering this season... Had one goal... His game-tying goal vs. Puerto Rico on 10/20/09 secured the Crew's entry into the 2009-10 quarterfinal round.

Other Pro Highlights: Begain his professional career in Spain, where he competed in the Spanish second division with Levante UD from 2001-04... He then returned to his homeland to compete in the Venezuelan first division, first with Deportivo Italia, where scored 12 goals during the 2004-05 season... Renteria then joined UA Maracaibo, where he totaled 14 goals in two seasons (2005-07), while also helping lead his side to two appearances in the Copa Libertadores, the most prestigious club competition in South America... Played for Caracas FC of the Venezuelan top flight from 2007-09, where he tallied 16 goals in that span, while once again helping his club to two appearances in Copa Libertadores, including a run to the quarterfinals in 2009, the club's best-ever finish in that competition.

Venezuelan National Team: Represented the Venezuelan National Team at the Under17, U-20, U-23 and Senior levels, totaling 19 total goals at the youth levels and three goals with the senior team in friendly matches.

Personal: Enjoys relaxing on the beach and listening to music.

MLS SINGLE-GAME H		nes Ila	st 10/24	/10 vs	PHII	Sho	nts on G	oal					5 (10	/24/1	O vs PHI
Assists								nitted							
Shots								ed							
MLS CAREER STATIST	rics														
Major League Soccer - Reg		n													
Year Team	GP	GS	MIN	G	Α	P	SH	SOG	BK	FC	FS	CK	C	E	
2009 Columbus Crew	5	2	177	0	0	0	6	- 1	0	4	6	0	0	1	
2010 Columbus Crew	19	9	857	5	- 1	-11	30	15	0	18	22	0	2	0	
Regular Season Totals	24	11	1034	5	1	11	36	16	0	22	28	0	2	- 1	
Major League Soccer - Play	roffs														
Year Team	GP	GS	MIN	G	Α	P	SH	SOG	BK	FC	FS	CK	C	E	
2009 Columbus Crew	1	1	77	0	0	0	1	0	0	1	3	0	0	0	
Regular Season Totals	1	1	77	0	0	0	1	0	Ω	1	3	0	0	0	



Position: Midfielder/Forward

Height: 5-11 Weight: 165

Born: May 12, 1987, Palos Verdes, CA Hometown: Huntington Beach, CA

Citizenship: United States
College: Maryland
Roster Status: Domestic

Roster Status: Domestic 2010 Team: Columbus Crew, MLS How Acquired: Rights assigned via weighted

lottery on March 8, 2007

**Professional Experience:** Columbus Crew, MLS (2007-10); SC Heerenveen, Dutch First Division (2006-07)



MLS Career Highlights: One of Major League Soccer's most dynamic young stars, he had appeared in 79 MLS games, 69 of hem starts, entering this season... Had 11 goals and five assists in that time... Was selected to the 2008 MLS Best XI squad... Also selected to 2008 MLS Best XI squad... Also selected to 2008 MLS Mester First XI, but was with U.S. Olympic Team and did not play... Won Player of the Week honors on 5/12/08... Won Goal of the Week honors on 9/24/08... Made his MLS debut on 4/14/07 at Real Salt latke... Notched first goal and assist of MLS and professional career on 6/16/07 at N.E. ... Acquired by the Crew via a special weighted lattery on 3/8/07... MLS Cup Playoff Career Highlights: Had made eight appearances, with seven starts, entering this season... Scored one goal in the Crew's run to the 2008 MLS Cup title on 11/8 vs. K.C. ... Scored the gamewinner against Colorado in the 2010 Eeastern Conference Semifinal... U.S. Open Cup Highlights: Had appeared in five games, with three starts, entering this season... Totaled one goal and one assist in that time... CONCACAF Champions League Career Highlights: Had made five appearances, with four starts, entering this season... Had two goals and one yellow card in that time.

2010 MLS Season: Appeared in 20 matches, with 17 starts... Had one goal (5/8)... Had one game-winning goal (5/8)... Had one yellow card (5/8)... Missed matches on 5/20 and 5/23 due to USMNT call-up... Missed matches on 8/5, 8/21, 8/28, 9/4, 9/11 and 9/25 due to knee injury... Called up to the USMNT World Cup Training Camp on 5/11... 2010 Playoffs: Started in both games scoring the gamewinner against Colorado on 11/6/10... 2010 U.S. Open Cup: Started vs. Rochester on 6/29... Came on as a sub in the final at Seattle on 10/5

2009 MLS Season: Appeared in 22 matches, with 20 starts... Had one goal (8/8) and a careerhigh five assists... Had four game-winning assists... Had low yellow cards... Missed matches on 7/4, 7/11, 7/18, 7/25 and 10/10 due to call-up with U.S. MNT... Missed matches on 3/28 and 4/11 with L hamstring strain... 2009 MLS Cup Playoffs: Made two appearances, with one start, in series vs. RSL... 2009-10 CONCACAF Champions League: Appeared in five matches, with four starts... Had two goals... Converted one penalty kick in one attempt... Had one yellow card.

2008 MLS Season: Appeared in 27 games, with 26 starts... Selected to 2008 MLS Best XI squad... Had six goals (two on 4/12 vs. Chivas, 5/3 at K.C., two on 5/10 at S.J. and 9/18 vs. N.Y.) and three assists (7/17 vs. K.C., 9/27 at N.E. and 10/12 at Chicago)... Three of his goals were game-winners (4/12, 5/3, 9/18)... His goal vs. N.Y. on 9/18 was named MLS Goal of the Week, a finalist for MLS Goal of the Year and Crew Goal of the Year... Selected to MLS All-Star First XI, but was with U.S. Olympic Team and did not play.. Won MLS Player of the Week honors 5/12 (Week 7)... Scored a goal in the international exhibition vs. Independiente of Argentina on 7/9... Missed matches on 7/27 and 8/2 while away with the U.S. Olympic Team in Beijing, China... 2008 MLS Cup Playoffs: Started all four games in the Crew's run to 2008 MLS Cup title... Scored his first career postseason goal in Game 2 of Eastern Conference Semifinals vs. K.C. on 11/8... 2008 U.S. Open Cup: Appeared in both USOC matches, with one start... Scored a goal in win over RSL on 5/27 and notched an assist at Chicago (in Peoria, III.) on 6/10.

**2007 MLS Season:** Appeared in 10 games, with six starts... Had three goals [6/16 at N.E. and two 10/20 at D.C.] and one assist (6/16 at N.E.) on the season... Made his MLS and Crew debut on 4/14, coming on as a sub against RSL... Made first start of his MLS care on 6/3 at Chicago... Notched first goal and assist of MLS and professional career on 6/16 at N.E. ... Missed six games from 6/20-7/14 while with the U.S. Under-20 National Team at FIFA Under-20 World Cup... Acquired by the Crew via weighted lottery on 3/8/07... **2007 U.S. Open Cup:** Started the Crew's USOC qualifier vs. L.A. on 4/24... **2007 Reserve Division:** Appeared in eight games, with seven starts... Had two goals and two assists in reserve division play.

### **MLS SINGLE-GAME HIGHS**

Goals	Shots on Goal
Assists 1, 9 times (last: 9/20/09 at CHI)	Fouls Committed 4 (6/6/09 at K.C.)
Shots	Fouls Suffered

### MLS CAREER STATISTICS

Major League Soccer - Regu	ılar Seasoı	n												
Year Team	GP	GS	MIN	G	Α	P	SH	SOG	BK	FC	FS	CK	C	E
2007 Columbus Crew	10	6	598	3	1	7	15	6	0	10	12	0	0	0
2008 Columbus Crew	27	26	2334	6	3	15	70	33	0	30	73	33	2	0
2009 Columbus Crew	22	20	1709	1	5	7	37	13	0	24	41	17	2	0
2010 Columbus Crew	20	17	1547	- 1	0	2	40	9	0	17	31	3	- 1	0
Regular Season Totals	79	69	6188	-11	9	31	162	61	0	81	157	53	5	0
Major League Soccer - Play														
Year Team	GP	GS	MIN	G	Α	P	SH	SOG	BK	FC	FS	CK	C	E
2008 Columbus Crew	4	4	358	- 1	0	2	8	3	0	8	3	0	1	0
2009 Columbus Crew	2	- 1	111	0	0	0	1	0	0	1	- 1	3	0	0
2010 Columbus Crew	2	2	180	1	0	2	6	3	0	0	3	0	1	0
Playoff Totals	8	7	649	2	0	4	15	6	0	9	7	3	2	0
IÉGEND FOR STATISTICS ON PAGE 39														




Other Pro Highlights: Passed up his three remaining seasons of eligibility at the University of Maryland to sign with SC Heerenveen, one of the top teams in the Dutch first division, in August 2006... Played with Heerenveen's reserves, getting time in five games, including three starts, and scoring two goals... Scored his first goal in just his second match with the reserves to help defeat PSV, 3-1, on 9/8... Scored his second goal against FC Twente on 9/26 in a 3-0 win... Secured his release in Feb. 2007 to sign with MLS.

U.S. National Team: Had 12 international caps with the USMNT as of November 2010... Has also represented the U.S. extensively at the U-23, U-20, U-18 and U-17 levels... 2010: Earned starts against Honduras on 1/23 and El Salvador on 2/24... 2009: Earned his first career cap with the senior national team on 1/24, starting friendly vs. Sweden... Represented the U.S. in the 2009 CONCACAF Gold Cup. Scored first career international goal on 7/4 Grenada in the opening match of the 2009 Gold Cup, and also had two assists in the match on the way to being named Man of the Match... Totaled one goal and three assists in 2009 international play... **2008:** Was a member of the U.S. Olympic Team that competed in Beijing, China... Started in all three Olympic matches for the U.S... 2007: Made his Under-23 debut in a pair of friendlies in China against its U-23s on 12/13 and 12/16, scoring in the latter... Started all 10 games in which he appeared for the U.S. U-20s in 2007, scoring one goal and registering five assists... At the U-20 World Cup in Canada, helped lead the U.S. to an impressive 3-1-1 record in a five-game run to the quarterfinals, where the squad was eliminated by Austria in overtime, 2-1... Finished the tournament with two assists while starting all five matches... Started all three games of the CONCACAF Qualifying Tournament for the 2007 FIFA U-20 World Cup... Contributed two assists in win over Haiti on 1/17 and tallied a goal and an assist in win over Panama on 1/21... 2006: Played in five international games for the U-20s, scoring two goals and registering one assist... Scored opening goal of a 2-1 win in a friendly against Canada... Scored opening goal of a 2-2 draw against Denmark in the 2006 Milk Cup... **2005:** Played in nine U-20 matches, all as a reserve... Was ng an injury, which hampered him. 2004: Played with both the U-18s and U-20s... Registered his first point for the U-20s, with an assist... Had a total of eight appearances with the U-18s over two years, starting five times... Didn't play in any internationals with the U-18s... **2002:** Was a member of U.S. Soccer's full-time Residency Program for one semester in the Fall of 2002

College: Spent one year at the University of Maryland, where he helped the Terrapins to the 2005 NCAA championship, along with current Crew teammate Jason Garey... Started 20 of the 22 matches in which he saw action, scoring seven goals

and registering five assists for a total of 19 points... Earned honorable mention on the SoccerTimes.com Men's All-American team. Selected to ACC All-Conference Freshman team, Top Drawer Soccer Rookie Team of the Year, Soccer America All-Freshman second team, and College Soccer News All-Freshmen third team

Other Amateur Highlights: Was a two-time Parade High School All-American at Mater Dei High School in California. Personal: The son of Theresa and Robert Rogers... Has three sisters, Alicia, Nicole and Katie, and a younger brother, Timmy... His maternal grandfather is a graduate of The Ohio State University and his mother spent her early childhood years in Dublin, Ohio, before the family moved to California... Enjoys music, surfing and ping pong in his free time... Lists Zlatan Ibrahimovich as his frayotife athlete





**Pronunciation:** DE-yan ROOS-meer **Position:** Midfielder

Height: 6-0"

Meight: 177
Born: January, 3 1980 (Belgrade, Serbia)
Hometown: Belgrade, Serbia
Citizenship: Serbia

Roster Status:International 2010 Team: Farul Constanta (Romania) How Acquired: Signed on Feb. 21, 2011



Professional Career: Appeared in 37 matches for Farul Constanta (Romanian First Division) over the course of two seasons (08/09 - 09/10) tallying six goals...Appeared in 53 matches for Cealhaulk of Romania recording 10 goals (2006-2008)...Played in 12 matches for EP Pad (Spekia) war those con-To goals (2006-2008)... "rayed in 12 matches for FK Rad (Serbia) over three seasons (2003-2006)... Began his professional career at Partizan Belgrade (Serbia) in 2001 appearing in 10 matches over two seasons.

## □KOREY VEEDER

Position: Defender Height: 5-11" Weight: 160

Born: October 3, 1991 (St. Petersburg, Fla.)

Hometown: St. Petersburg, Fla. Citizenship: United States

2010 Team: Crystal Palace Baltimore (USSF

D-2)

How Acquired: Acquired via weighted lottery



**Professional Career:** Began his professional career with Crystal Palace Baltimore (USSF D-2) where he appeared in 20 matches in

International: Has 21 caps for the United States U-17 National team... Was a member of the residency program in Bradenton from 2006 to 2008... Has 7 caps for the U-20 National team.



Position: Defender Height: 6-2" Weight: 192

Born: April 18, 1988 (Akron, Ohio)
Hometown: Copley, Ohio
Citizenship: United States

College: Cleveland State University 2010 Team: Cleveland Internationals (USL

How Acquired: Signed on Sept. 15, 2010



MLS Career Highlights: Had yet to make an appearance in MLS regular season match entering this seson.

CONCACAF Champions League: Made his Crew debut at Municipal on 9/29/10 playing 68 minutes.. Started at Joe Public on 10/21/10.



## **2011 KEY ADDITIONS**

## **ANDY □** ADLARD

Position: Midfielder Height: 5-9 Weight: 150

weight: 150
Born: Aug. 7, 1988 (Evansville, Ill.)
Hometown: Hartland, Wis.
Citizenship: United States/England
College: Indiana

Roster Status: Domestic

How Acquired: Selected in the Third Round of the 2011 Supplemental Draft (No. 48

overall)



College Highlights: Appeared in 86 matches 69... scored 19 goals and recorded 17 assists during that time... First Team All-Big Ten honoree in 2010... Second Team All-Big Ten selection in 2009 and 2010.

**Personal:** Born Aug. 7, 1988 ... The son of Stephen and Shelly Adlard ... Father played soccer professionally as a goalkeeper for the England National Team ... Mother holds the all-time women's basketball scoring record at the University of Evansville.

## **BERNARDO**

Position: Forward Pronunciation: AH-noor Height: 5-11 Weight: 158

Born: 5/24/88 (Caracas, Venezuela) Hometown: Caracas, Venzuela

Citizenship: Venezuela College: University of South Florida Roster Status: International

How Acquired: Selected in the Third Round of the 2011 MLS SuperDraft (No. 48 overall)



Position: Midfielder Pronunciation: BALL-shin Height: 6-0

Weight: 165

Born: Jan. 18, 1989 (Ann Arbor, Mich.)

Hometown: Carmel, Ind. Citizenship: United States College: Indiana

Roster Status: Domestic How Acquired: Selected in the First Round of the 2011 MLS SuperDraft (No. 12 overall)



College Highlights: Saw action in 59 matches for the University of South Florida Bulls scoring 21 goals and recording seven assists... led his team in scoring in 2010, 2009 (tied for first) and 2007.

**Prep:**Long-time member of the Venezuelan National Teams (U-15 - U-20) ... A member of several championship teams in Venezuela, among them was the U-17 Caracas Soccer Club, a team that seized the crown in the 2004-05 season and in 2005, repeated the championship run with the Ú-18 Federal

Personal: Born May 24, 1988 in Caracas, Venezuela ... Son of Bernardo Anor and Adriana Acosta ... Has two brothers and one sister ... Father was a professional tennis player in Venezuela.



College Highlights: appeared in all but two of the 80 matches he played in at Indiana University... Scored four goals and seven assists during his four year tenure (2007-2010)... Named to Firest Team All-Big Ten in 2010.

Prep: Honorable mention all-state as a senior ... Helped lead Carmel to the Indiana state championship with a 23-0 record and a No. 2 national ranking by the National Soccer Coaches Association of America ... Scored two goals in the state semi-finals against Lawrence North

Personal: Sports marketing and management major ... Born Jan. 18, 1989 ... Son of Daryl and Patricia Balchan.

## ERIC GEHRIG

Position: Midfielder/Forward

Height: 6-1 Weight: 170

Born: Dec. 25, 1987 (Harvey, Ill.) Hometown: Schererville, Ind. Citizenship: United States College: Loyola Chicago

Roster Status: Domestic How Acquired: Signed on Feb 21.2011



College Highlights: Appeared in 78 matches during his four year tenure at the Loyola University Chicago (2006-2009), scoring 10 goals and recording 10 assists... Named to All-Horizon League First Team three years in a row (07-09)... Closed Loyola career with 159 shots taken, good for fourth place in school history.

High School: Helped Lake Central to three sectional titles and three regional championships...First team all-area selection by the Hammond Times and Post-Tribune in 2004 and 2005...First team all-state selection and conference MVP as a senior.. Named to the NSCAA/adidas All-Region IV team his senior season...Nominee for Indiana Soccer Coaches Association (ISCA) Player of the Year...Two-time team captain. Honors student...Played club soccer for Ajax FC Chicago.

### **COLE** GROSSMAN

Position: Midfielder Height: 6-0

Weight:165 Born: April 10, 1989 (Sacramento, Calif.)

Hometown: St. Louis, Mo. Citizenship: United States College: Duke University Roster Status: Domestic

How Acquired: Selected in the second Round of the 2011 MLS SuperDraft (No.

28 overall)



College Highlights: Played in 70 career games and started 59 ... Finished career with 25 goals and 24 assists for 74 points ... Picked 28th by the Columbus Crew in the 2011 MLS SuperDraft ... A two-time NSCAA All-South Region second team pick ... Named to All-ACC teams twice (2nd 2009 and 1st in 2010) ... Played in over 5,000 minutes

Prep: Ranked No. 20 in Rise Magazine for 2007 top recruits ... 2006 adidas Youth All-America team ... Named to All-State, All-Metro, and All-Conference teams ... Led team to No. 2 ranking in Missouri in 2006 ... Sixtime club state champion with Scott Gallagher team ... Adidas ESP All-Star Two-time ODP regional team member.

Personal: Son of Skip and Karen Grossman Has one sister, Lauren (20) ... Holds a black belt in Chinese kempo karate ... Father, Skip, played soccer at Williams College and uncle, Cap, played baseball at Yale.



Pronunciation: MEER-am **Position:** Forward Height: 6-1 Weight: 165

Born: December 4, 1988 (Shelby

Township, Mich.)
Hometown: Shelby Township, Mich.
Citizenship: United States College: Yavapai College/Michigan

Roster Status: Domestic
How Acquired: Selected in First Round of

2011 MLS SuperDraft (No. 15 overall)



**College Highlights:** Split his college career between Michigan (2009 - 2010) and Yavapai College (2007 - 2008)... Started 40 of 41 matches played while at Michigan scoring 24 goals and recording 14 assists... Back-to-back Second Team All-BigTen honors (09-10)...started all 52 matches at Yavapai College with 51 goals and 30 assists... Earned two consecutive National Junior College Player of the Year honors (07 - 08).

**Prep:** Eisenhower (2007) ... Four-year varsity team member ... Earned MHSAA All-State first team honors as a senior ... Named MAC Conference Player of the Year as a senior.

**Personal:** Enrolled in the College of Literature, Science and the Arts at Michigan.





Position: Goalkeeper Height: 6-4 Weight: 200

weight: 200
Born: March 17, 1988 (St. Louis, Mo.)
Hometown: St. Peters, Mo.
Citizenship: United States
College: Missouri State

Roster Status: Domestic
How Acquired: Signed on Feb. 21, 2011



**College Highlights:** Appeared in 64 matches at Missouri State University from 2006 to 2010... Had a record of 28:25-10 during his tenure with 279 saves... Had a college GAA record of 0.92.

**Personal:** Son of Gary and Karen Riggs... Was born March 17, 1988, in St. Louis, Mo. ... Was a general business major at MSU.



Position: Midfielder
Height: 5-8
Weight: 150
Born: July 13, 1989 (Brookings, S.D.)
Hometown: Northfield, Minn.
Citizenship: United States
College: Butler
Roster Status: Domestic
How Acquired: Selected in the Second
Roound of the 2011 MLS Supplemental
Draft (No. 30 Overall)

Draft (No. 30 Overall)



College Highlights: Saw action in 56 games starting 55 at Butler University over four seasons (2007-2010)...Tallied 13 goals and 13 assists during that time...Named Horizion League Player of the Year in 2010... Semifinalist for MAC Hermann Trophy in 2010.

**Personal:** Son of David and Margaret Sippola... Avid fisherman keeps a blog about the joys of fly fishing, munstertrout. blogspot.com.



## **2010 CREW RESULTS**

# REGULAR-SEASON RESULTS: 14-8-8 (50 PTS.) 2ND PLACE (EASTERN CONFERENCE) vs. Major League Soccer Home: 10-3-2 Road: 4-5-6 (8 pts.) vs. East 10-2:2 (32 pts.) Home: 6-1-0 Road: 4-1-2 Road: 0-4-4 vs. West 4-6-6 (18 pts.) Home: 4-2-2 Road: 0-4-4

Sat.	TORONTO FC*	W, 2-0	10.50/
		11, 2-0	13,536
Sat.	FC Dallas	T, 2-2	10,556
Sat.	REAL SALT LAKE	W, 1-0	14,322
Sat.	Seattle	T, 1-1	36,219
Sat.	NEW ENGLAND*	W, 3-2	10,197
Sat.	CHIVAS USA	W, 1-0	15,027
Thurs.	New York*	W, 3-1	11,940
Sun.	Kansas City*	W, 1-0	10,385
Sat.	LOS ANGELES	L, 2-0	18,139
Wed.	San Jose	T, 2-2	8,033
Sat.	Colorado	L, 1-0	14,318
Sat.	D.C. UNITED*	W, 2-0	15,335
Sat.	CHICAGO*	W, 2-1	14,017
Sat.	Houston	T, O-O	13,486
Wed.	KANSAS CITY*	L, 1-0	11,304
Sat.	NEW YORK*	W, 2-0	14,378
Sat.	HOUSTON	W, 3-0	13,585
Sat.	Chivas USA	L, 3-1	13,419
Thurs.	Philadelphia*	W, 2-1	18,001
Sat.	Real Salt Lake	L, 2-0	16,906
Sat.	COLORADO	W, 3-1	16,063
Sat.	FC DALLAS	T, 0-0	16,708
Sat.	D.C. United*	W, 1-0	12,075
Sat.	Los Angeles Galaxy	L, 3-1	19,482
Sat.	SEATTLE	L, 4-0	17,144
Sat.	New England*	T, 2-2	13,533
Sat.	SAN JOSE	T, 0-0	10,867
Fri.	Chicago*	L, 2-0	15,124
Sat.	Toronto FC*	T, 2-2	18,084
Sun.	PHILADELPHIA*	W, 3-1	19,006
	Calanada	1.10	11.070
			11,872 10,322
Jui.	COLORADO	¥¥, Z-1	10,322
	Away: 1-1-0		
Tues.	Rochester Rhinos	W, 2-1	1,790
Tues.	Charleston Battery	W, 3-0	1,847
Weds.	D.C. United	W, 2-1	3,411
Tues.	Seattle Sounders	L, 2-1	31,311
ı	Sat. Sat. Sat. Thurs. Sun. Sat. Wed. Sat. Sat. Sat. Sat. Sat. Sat. Sat. Sat	Sat. Seattle  Sat. NEW ENGLAND*  Sat. CHIVAS USA  Thurs. New York*  Sun. Kansas City*  Sat. LOS ANGELES  Wed. San Jose  Sat. Colorado  Sat. D.C. UNITED*  Sat. CHICAGO*  Sat. Houston  Wed. KANSAS CITY*  Sat. HOUSTON  Sat. Chivas USA  Thurs. Philadelphia*  Sat. Real Salt Lake  Sat. COLORADO  Sat. LOS Angeles Galaxy  Sat. New England*  Sat. SAN JOSE  Fri. Chicago*  Sat. New England*  Sat. SAN JOSE  Fri. Chicago*  Sat. Toronto FC*  Sun. PHILADELPHIA*  XYOFFS  Thurs. Colorado  Sat. Colorado  Sat. Godester Rhimos  Tues. Rochester Rhimos  Tues. Charleston Battery  Weds. D.C. United  Tues. Charleston Battery  Weds. D.C. United	Sat.         Seatlle         T, 1-1           Sat.         NEW ENGLAND*         W, 3-2           Sat.         CHIVAS USA         W, 1-0           Thurs.         New York*         W, 3-1           Sun.         Kansas City*         W, 1-0           Sat.         LOS ANGELES         L, 2-0           Wed.         San Jose         T, 2-2           Sat.         Colorado         L, 1-0           Sat.         D.C. UNITED*         W, 2-0           Sat.         CHICAGO*         W, 2-1           Sat.         CHICAGO*         W, 2-1           Sat.         Houston         T, 0-0           Wed.         KANSAS CITY*         L, 1-0           Sat.         HOUSTON         W, 3-0           Sat.         Chivas USA         L, 3-1           Thurs.         Philadelphia*         W, 2-1           Sat.         Chivas USA         L, 3-1           Thurs.         Philadelphia*         W, 2-1           Sat.         COLORADO         W, 3-1           Sat.         FC DALLAS         T, 0-0           Sat.         Sat. D.C. United*         W, 1-0           Sat.         Sat. Sat. Jose Angeles Galaxy

HOME GAMES IN BOLD CAPS
\* Eastern Conference Opponent

**2010 SEASON IN REVIEW** 

## 2010 CREW REGULAR SEASON INDIVIDUAL STATISTICS

UNF	PLAYER	GP	GS	MIN	G	Α	SHT	SOG	FC	FS OFF	CK	C E		
7	Guillermo Barros Schelotto	29	29	2545	9	8	62	27	14	53	25	127	2	0
32	Steven Lenhart	27	17	1640	6	2	55	21	38	35	25	0	1	1
20	Emilio Renteria	19	9	857	5	- 1	30	15	18	22	12	0	2	0
12	Eddie Gaven	28	28	2384	3	5	42	18	23	54	7	7	0	0
6	Andy Iro	25	24	2117	3	- 1	14	3	19	13	2	0	2	0
9	Jason Garey	22	9	784	2	2	14	5	9	2	9	3	0	0
22	Adam Moffat	24	23	1951	2	- 1	41	17	21	18	5	0	8	0
10	Andres Mendoza	8	1	204	2	0	4	2	3	2	2	0	0	0
14	Chad Marshall	24	24	2160	- 1	2	- 11	3	16	13	1	0	0	0
18	Robbie Rogers	20	17	1547	1	0	40	9	17	31	12	3	1	0
23	Eric Brunner	14	13	1145	1	0	6	2	6	8	0	0	2	0
16	Brian Carroll	28	27	2390	1	0	7	3	28	9	1	0	3	0
13	Leandre Griffit	3	0	43	1	0	2	2	0	1	0	0	0	0
1	William Hesmer	30	30	2695	1	0	1	1	1	2	0	0	3	0
2	Frankie Hejduk	20	20	1736	0	2	8	4	25	24	1	0	4	- 1
29	Shaun Francis	12	10	993	0	- 1	3	0	19	3	0	0	3	0
5	Danny O'Rourke	17	14	1276	0	- 1	5	0	18	9	0	0	2	2
15	Kevin Burns	9	4	433	0	0	2	1	6	5	0	0	1	0
- 11	Dilly Duka	3	2	160	0	0	1	1	3	2	0	0	- 1	0
17	Emmanuel Ekpo	24	13	1178	0	0	16	3	15	23	1	1	1	0
4	Gino Padula	15	13	1001	0	0	0	0	9	6	0	0	2	0
24	Jed Zayner	8	4	570	0	0	0	0	8	3	0	0	2	0
8	Duncan Oughton	3	0	41	0	0	0	0	0	0	0	0	0	0
19	Sergio Herrera	1	0	1	0	0	0	0	0	0	0	0	0	0
	Own-goals received		-	-	2		-		-	-			-	-
	Team totals	30	30	2700	40	28	364	137	314	364	103	141	40	4
	Opponent totals	30	30	2700	34	3.	348	125	364	314	54	125	45	3

Game Winning Goals: Guillermo Barros Schelotto [4], Emilio Renteria [4], Andy Iro [2], Jason Garey [2], Robbie Rogers [1], Steven Lenhart [1] Game Winning Assists: Guillermo Barros Schelotto [3], Eddie Gaven [3], Emilio Renteria [1], Adam Moffat [1], Penalty Kicks Made / Attempted: Guillermo Barros Schelotto 5/6, Steven Lenhart 0/1

#### INDIVIDUAL GOALKEEPING

UNF	GOALKEEPER	GP	GS	MIN	SHTS	SV	GA	GAA	PG	PA	W	L	T	SO
1	William Hesmer	30	30	2695	122	84	33	1.10	4	4	14	8	8	- 11
12	Eddie Gaven	1	0	5	3	2	1	18.00	0	0	0	0	0	0
	Totals	30	30	2700	125	86	34	1.13	4	4	14	8	8	- 11
	Onnocition Totals	30	30	2700	127	05	40	1 22	5	7	9	1/1	2	0

REGULAR	r-SEASO	N TE <i>l</i>	AM STAT	ISTICS							
Scoring	1	2	Total	Offsides	1	2	Total	Ejections	1	2	Total
CREW	18	22	40	CREW	52	51	103	CREW	0	4	4
Орр.	22	12	34	Орр.	28	26	54	Орр.	0	3	3
Shots	1	2	Total	Corners	1	2	Total	PKPA	PG	Pct	
CREW	160	204	364	CREW	67	74	141	CREW	7	4	57%
Орр.	166	182	348	Орр.	55	70	125	Орр.	4	4	100%
SOG	1	2	Total	Cautions	1	2	Total				
CREW	56	81	137	CREW	11	29	40				
Орр.	58	67	125	Орр.	19	26	45				
Fouls	1	2	Total								
CREW	127	187	314								
Орр.	190	174	364								

REGULAR SEASON ATTENDANCE Home (Avg.) Away (Avg.) 219,628 (14,642) 216,437 (14,429)

High/Low 8,139 / 10,197 High/Low 36,219 / 8,033

### **2010 AT A GLANCE**

#### **CATEGORICAL WON-LOST-TIED**

CALLOCKICAL III	Home	Road	Overal
Overall	10-3-2	4-5-6	14-8-8
vs. Eastern	6-1-0	4-1-2	10-2-2
vs. Western	4-2-2	0-4-4	4-6-6
Scoring First	9-0-0	4-0-2	13-0-2
Opp. Scoring First	1-3-0	0-4-3	1-7-3
One-Goal Games	2-1-0	1-1-0	3-2-0
Leading at Half	6-0-0	2-0-0	8-0-0
Trailing at Half	1-2-0	0-4-3	1-6-3
Tied at Half	4-0-2	2-1-3	6-1-5
Leading at 75'	8-0-0	4-0-1	12-0-1
Trailing at 75'	1-2-0	0-4-2	1-6-2
Tied at 75'	2-0-2	0-1-3	2-1-5
Out-Shooting Opp.	6-2-2	1-1-3	7-3-5
Out-Shot by Opp.	4-1-0	3-2-2	7-3-2
Shots Even	0-0-0	0-2-1	0-2-1
Out-Fouling Opp.	2-1-1	2-1-1	4-2-2
Out-Fouled by Opp.	7-2-1	2-4-3	9-6-4
Fouls Even	1-0-0	0-0-2	1-0-2
Day Games	2-0-1	1-0-1	3-0-2
Night Games	8-3-1	3-5-5	11-8-6
In Black Uniforms	0-0-0	0-1-1	0-1-1
In Gold Uniforms	10-3-2	4-4-2	14-7-7
On Regional TV	8-3-2	1-5-6	9-8-8
On National TV	2-0-0	3-0-0	5-0-0
In March	1-0-0	0-0-0	1-0-0
In April	1-0-0	0-0-1	1-0-1
In May	2-1-0	2-0-1	4-1-1
In June	1-0-0	0-1-1	1-1-1
In July	3-1-0	0-1-1	3-2-1
In August	1-0-1	1-1-0	2-1-1
In September	0-1-0	1-1-1	1-2-1
In October	1-0-1	0-1-1	1-1-2

#### **CREW PENALTY KICK SUMMARY**

Penalty Kicks Taken	
Player	Result
Guillermo Barros Schelotto (82') - 4/10 at DAL	save
Guillermo Barros Schelotto (38') - 4/24 vs. RSL	goal
Guillermo Barros Schelotto (90') - 5/15 vs. CHV	goal
Steven Lenhart (92'+) - 6/26 vs. DC	save
Guillermo Barros Schelotto (6') - 8/21 vs. COL	goal
Guillermo Barros Schelotto (80') - 9/25 at NE	goal
Guillermo Barros Schelotto (15') - 10/24 vs. PHI	goal
Totals	5/7

Penalty Kicks Faced	
Player	Goals/Attempts
William Hesmer	4/4
Totals	4/4

Penalty Kicks Against	
Player	Result
Jeff Cunningham (29') - 4/10 at DAL	goal
Sebastien Le Toux (48'+) - 8/5 at PHL	goal
Nathan Sturgis (42') - 9/18 vsSEA	goal
Shalrie Joseph (56') - 9/25 at NE	goal
Totals	4/4

#### **2010 MISCELLANEOUS STATS**

Quickest	Goal
Unaccie	ted Goals

Game-Winning Goals after 75'

Game-Tying Goals after 75'

Own Goals

Gaven (5') 6/2 at SJ
Schelotto (82') 4/10 at DAL
Gaven (31') 5/8 vs. NE
Rogers (91'+) 5/8 vs. NE
Renteria (83') 5/20 at NY
Schelotto (57') 6/26 vs. DC
Moffat (43') 7/3 vs. CHI
Carroll (48') 7/17 vs. NY
Renteria (34') 7/24 vs. HOU
Griffit (91') 7/24 vs. HOU
Griffit (91') 7/24 vs. HOU
Garey (53') 8/21 vs. COL
Schelotto (23') 9/4 at DC
Mendoza (79') vs. NE
Schelotto (90') 5/15 vs. CHV
Schelotto (80') 9/25 at NE
Hesmer (92') at TOR
Lenhart (43' and 50') 8/5 at PHL

Hejduk (44') 7/3 vs. CHI

O'Rourke (93'+) 4/10 at DAL O'Rourke (87'+) 5/1 at SEA Hejduk (89') 7/17 vs. NY Lenhart((71') 10/16 at TOR

OPPONENTS
Phelan (2') 9/25 at NE
Avila (93'+) 4/10 at DAL
Boggs (29') 5/8 vs. NE
Gavin (45') 7/31 at CHV
Morales (60') 8/14 at RSL
Nkufo (4') 9/18 vs. SEA
Nkufo (39') 9/18 vs. SEA

Moor (85') 6/5 at COL

Avila (93'+) 4/10 at DAL Wondolowski (79') 6/2 at S.J. Morales (11' and 60') 8/14 at RSL Nkufo (4', 39', and 75') 9/18 vs. SEA Gibbs (35') 5/8 vs. NE Conway (14') 10/16 at TOR None

## **2010 CREW GAME BY GAME**

Date Game	Scoring	Goals (Assists)		Goalkeeper	Record		
Attend. 3/27/10 13,536	CREW vs. TOR	1-1=2 0-0=0	GWG in Caps CLB = IRO (Schelotto) 29'; Schelotto 86'	<b>Winner in Caps</b> HESMER Frei	( <b>Pts.)</b> 1-0-0 (3)		
4/10/10 10,556	CREW at DAL	0-2=2 1-1=2	CLB= Moffat (Lenhart, Hejduk) 52'; Schelotto 82' DAL= Cunningham (PK) 29'; Avila 93+'	Hesmer Hartman	1-0-1 (4)		
4/24/10 14,332	CREW vs. RSL	1-0=1 0-0=0	CLB= SCHELOTTO (PK) 38'	HESMER Rimando	2-0-1 (7)		
5/1/10 36,219	CREW at SEA	1-0=1 1-0=1	CLB= Lenhart (O'Rourke, Gaven) 46+' SEA= Zakuani (Ljungberg, Montero) 4'	Hesmer Keller	2-0-2 (8)		
5/8/10 10,197	CREW vs. N.E.	2-1=3 2-0=2	CLB= Gaven 31'; own goal (Gibbs) 35'; ROGERS 91' N.E.= Boggs 29'; Boggs (Dube, Phelan)	HESMER Burpo	3-0-2(11)		
5/15/10 15,027	CREW vs. CHV	0-1=1 0-0=0	CLB= SCHELOTTO (PK) 90'	HESMER Thornton	4-0-2 (14)		
5/20/10 11,940	CREW at N.Y.	2-1=3 0-1=1	CLB= Gaven (Hejduk) 35'; IRO (Gaven) 39'; Renteria 83' N.Y. = Tchani (Mendes) 81'	HESMER Coundoul	5-0-2 (17)		
5/23/10 10,385	CREW at K.C.	0-1=1 0-0=0	CLB= RENTERIA (Schelotto) 64'	HESMER Nielsen	6-0-2 (20)		
5/29/10 18,139	CREW vs. L.A.	0-0=0 1-1=2	L.A.= STEPHENS (Birchall, kirovski) 10' Bowen (Klein) 87'	Hesmer RICKETTS	6-1-2 (20)		
6/2/10 8,033	CREW at S.J.	1-1=2 1-1=2	CLB= Gaven (Garey) 5'; Marshall (Schelotto) 70' S.J.= Alvarez (Moreira) 6'; Wondolowski (Sealy, Convey) 79'	Hesmer Cannon	6-1-3 (21)		
6/5/10 14,318	CREW at COL	0-0=0 0-1=1	COL= Moor (Smith) 85'	Hesmer PICKENS	6-2-3 (21)		
6/26/10 15,335	CREW vs. D.C.	0-2=2	CLB= SCHELOTTO 57'; Brunner (Schelotto, Lenhart) 87'	HESMER Perkins	7-2-3 (24)		
7/3/10 14,017	CREW vs. CHI	2-0=2 1-0=0	CLB= Moffat 43', GAREY (Gaven) 47+' CHI= own goal (Hejduk) 44'	HESMER Dykstra	8-2-3 (27)		
7/10/10 13,486	CREW at HOU	0-0=0 0-0=0	None	Hesmer Onstad	8-2-4 (28)		
7/14/10 11.304	CREW vs. K.C.	0-0=0 1-0=1	K.C.= Bunbury (Smith, Espinoza) 14'	Hesmer NIELSEN	8-3-4 (28)		
7/17/10 14,378	CREW vs. N.Y.	1-1=2 0-0=0	CLB= RENTERIA (Schelotto, Moffat) 20' Carroll 48'	HESMER Coundoul	9-3-4 (31)		
7/24/10 13,585	CREW vs. HOU	1-2=3 0-0=0	CLB= RENTERIA 34', Iro (Schelotto) 84' Griffit 90'	HESMER Hall	10-3-4 (34)		
7/31/10 13,419	CREW at CHV	0-1=1 2-1=3	CLB= Lenhart (Garey) 88' CHV=Braun (Espinoza, Delgado) 37'; GAVIN 45'; Borja (Maldonado, Zemanski) 53'	Hesmer KENNEDY	10-4-4 (34)		
8/5/10 18,001	CREW at PHI	1-1=2 1-0=1	CLB = Lenhart (Schelotto) 43'; LENHART (Renteria) 50' PHI= Le Toux (PK) 48+'	HESMER Seitz	11-4-4 (37)		
8/14/10 16,906	CREW at RSL	0-0=0 1-1=2	RSL= MORALES (Espindola) 11'; Morales 60'	Hesmer RIMANDO	11-5-4 (37)		
8/21/10 16,063	CREW vs. COL	1-2=3 1-0=1	CLB= Schelotto (PK) 6'; GAREY 53'; Lenhart (Marshall, Schelotto) 80' COL= Mastroeni (Ballouchy) 46+'	HESMER Pickens	12-5-4 (40)		
8/28/10 16,708	CREW vs. DAL	0-0=0 0-0=0	None	Hesmer Hartman	12-5-5 (41)		
9/4/10 12,075	CREW at D.C.	1-0=1 0-0=0	CLB= SCHELOTTO 23'	HESMER Hamid	13-5-5 (44)		
9/11/10 19,482	CREW at L.A.	0-1=1 2-1=3	CLB= Mendoza (Iro) 85' L.A.= Buddle (Franklin, Donovan) 14'; KOVALENKO (Donovan, Kirovski) 35';	Hesmer RICKETTS	13-6-5 (44)		
			Kirovski (Dos Santos) 55'		1		

9/18/10 17,144	CREW vs. SEA	0-0=0 3-1=4	SEA= NKUFO 4'; Nkufo 39'; Sturgis (PK) 42'; Nkufo (Zakuani) 75'	Hesmer KELLER	13-7-5 (44)
9/25/10 13,533	CREW at N.E.	0-2=2 1-1=2	CLB= Lenhart (Francis) 62'; Schelotto (PK) 82' N.E.= Phelan (Perovic) 2; Joseph (PK) 56'	Hesmer Reis	13-7-6 (45)
10/2/10 10,867	CREW vs. S.J.	0-0=0 0-0=0	None	Hesmer Busch	13-7-7 (46)
10/8/10 15,124	CREW at CHI	0-0=0 1-1=2	CHI= LOWRY (Nyarko, Kinney) 30'; McBride (Nyarko, Ljungberg)	Hesmer DYKSTRA	13-8-7 (46)
10/16/10 18,084	CREW at TOR	1-1=2 2-0=2	CLB= own goal (Conway) 15'; Hesmer (Marshall, Gaven) 92+' TOR= dos Santos 29'; Peterson (Lindsay, LaBrocca) 38'	Hesmer Conway	13-8-8 (48)
10/24/10 19,006	CREW vs. PHI	2-1=3 0-1=1	CLB= Schelotto (PK) 15'; RENTERIA (Gaven) 42'; Mendoza 79' PHI= Le Toux (Moreno, Torres) 87'	HESMER	14-8-8 (50)



2010 SEASON IN REVIEW

## **2010 CREW PLAYOFF STATS**

### INDIVIDUAL STATISTICS

UNF	PLAYER	GP	GS	MIN	G	Α	SHT	SOG	FC	FS	CK	C	E
12	Eddie Gaven	2	2	210	- 1	0	4	1	1	7	3	0	0
19	Robbie Rogers	2	2	180	- 1	0	6	3	0	3	0	1	0
7	Guillermo Barros Schelotto	2	2	188	0	1	3	1	2	3	6	1	0
17	Emmanuel Ekpo	2	2	171	0	1	2	1	3	3	0	1	0
23	Eric Brunner	1	1	120	0	0	0	0	1	2	0	0	0
15	Kevin Burns	2	0	45	0	0	2	0	1	- 1	0	0	0
16	Brian Carroll	2	2	204	0	0	2	0	3	1	0	2	0
29	Shaun Francis	2	2	210	0	0	1	0	2	0	0	1	0
9	Jason Garey	2	0	77	0	0	0	0	1	0	0	0	0
2	Frankie Hejduk	2	2	210	0	0	1	1	2	- 1	0	0	0
6	Andy Iro	1	1	90	0	0	1	1	1	0	0	0	0
32	Steven Lenhart	2	1	98	0	0	3	0	2	2	0	0	0
14	Chad Marshall	2	2	210	0	0	1	1	2	2	0	0	0
10	Andres Mendoza	2	1	87	0	0	1	0	0	0	0	0	0
	Totals	2	2	210	2	2	27	9	21	29	9	6	0
	Onnocition Totals	2	2	210	2	3	30	Q	29	21	14	3	0

Game Winning Goals: Robbie Rogers 1 Game Winning Assists: Emmanuel Ekpo 1 Penalty Kicks Made/Attempted: None

#### INDIVIDUAL GOALKEEPING

UNF	GOALKEEPER	GP	GS	MIN	SHTS	SV	GA	GAA	PG	PA	W	L	T	SO	
30	Andy Gruenebaum	2	2	210	9	7	2	0.86	0	0	1	- 1	0	0	
	Totals	2	2	210	9	7	2	0.86	0	0	1	- 1	0	0	
	Opposition Totals	2	2	210	9	6	2	0.86	0	0	1	- 1	0	- 1	

#### **PLAYOFF TEAM STATISTICS**

Scoring	- 1	2	OT	Total	Fouls	- 1	2	OT	Total	Cautions	- 1	2	OT		Total
CREW	1	- 1	0-0	2	CREW	9	12	0-0	21	CREW	- 1	6	0-0		7
Орр.	1	-1	0-0	2	Орр.	12	13	2-2	29	Орр.	- 1	2	0-0		3
Shots	- 1	2	ОТ	Total	Offsides	- 1	2	ОТ	Total	Ejections	- 1	2	ОТ		Total
CREW	9	13	3-2	27	CREW	7	3	1-0	11	ĊREW	0	0	0-0		0
Орр.	18	11	0-1	30	Орр.	2	0	0-0	2	Орр.	0	0	0-0		3
SOG	- 1	2	OT	Total	Corners	1	2	ОТ	Total	PK	PA		PG	Pct	
CREW	4	4	0-1	9	CREW	6	3	0-0	9	CREW		0		0	0%
_		_	0.1		_	-	_	0.0	2.4			_		_	00/

#### **GAME BY GAME**

Date		1.5	Goals (Assists)	Goalkeeper	Round
Attend. 10/28/10 11,872	Game CREW at COL	Scoring O-O=O 1-O=1	GWG in Caps COL= MASTROENI (Cummings, Mullan) 24'	Winner in Caps Gruenebaum PICKENS	ECS 1
11/6/10	CREW	1-1-0-0=2	CLB= Gaven (Schelotto) 22';	GRUENEBAUM ECS 2	

11/6/10 CREW 1-1-0-0=2 CIB= Gaven (Schelatta) 22';
10,322 vs. COL 0-1-0-0=1 ROGERS (Ekpp) 70'
COL= Casey (Cummings) 84

NOTE: Colorado advances to Eastern Conference Championship game 1 penalty shootout (5-4)
CREW: Schelatta (Goal), Garey (Goal), Gaven (Goal), Brunner (Goal), Carroll (High)
COL: Casey (Goal), Kandji (Goal), Larentowicz (Goal), Lapez (Goal), Smith (Goal)

## **2010 CREW PLAYOFF STATS AT A GLANCE**

### CATEGORICAL WON-LOST-TIED

	Home	Road	Overall
Overall	1-0-0	0-1-0	1-1-0
vs. Eastern	0-0-0	0-0-0	0-0-0
vs. Western	1-0-0	0-1-0	1-1-0
Scoring First	1-0-0	0-0-0	1-0-0
Opp. Scoring First	0-0-0	0-1-0	0-1-0
Scoreless in Reg.	0-0-0	0-0-0	0-0-0
One-Goal Games	0-0-0	0-1-0	0-1-0
Leading at Half	1-0-0	0-0-0	1-0-0
Trailing at Half	0-0-0	0-1-0	0-1-0
Tied at Half	0-0-0	0-0-0	0-0-0
Leading at 75'	1-0-0	0-0-0	1-0-0
Trailing at 75'	0-0-0	0-1-0	0-1-0
Tied at 75'	0-0-0	0-0-0	0-0-0
Out-Shooting Opp	1-0-0	0-0-0	1-0-0
Out-Shot by Opp	0-0-0	0-1-0	0-1-0
Shots Even	0-0-0	0-0-0	0-0-0
Out-Fouling Opp	0-0-0	0-0-0	0-0-0
Out-Fouled by Opp	1-0-0	0-1-0	1-1-0
Fouls Even	0-0-0	0-0-0	0-0-0
Day Games	1-0-0	0-0-0	1-0-0
Night Games	0-0-0	0-1-0	0-1-0
In Black Uniforms	0-0-0	0-0-0	0-0-0
In Gold Uniforms	1-0-0	0-1-0	1-1-0
On Local TV	1-0-0	0-0-0	1-0-0
On National TV	1-0-0	0-1-0	1-1-0
In October	0-0-0	0-1-0	0-1-0
In November	1-0-0	0-0-0	1-0-0

### PENALTY KICK SUMMARY

Penalty Kicks Taken	
Player	Result
None	
Totals	0/0
Penalty Kicks Faced	

#### Goalkeeper Andy Gruenebaum Totals

ayer	Result
one	
otals	0/0

#### **2010 PLAYOFF MISCELLANEOUS STATS**

	Crew	Opponents
Quickest Goal	Gaven (22') 11/6 vs. COL	Mastroeni (24') 10/28 at COL
Unassisted Goals	None	None
Game-Winning Goals after 75'	None	None
Game-Tying Goals after 75'	None	None
Multi-Goal Games	None	None
Own Goals	None	None
Red Cards	None	None

### **PLAYOFF SCORING INTERVALS**

	0-10	11-20	21-30	31-40	41-45	46-50	51-60	61-70	71-80	81-90	OT	TOTAL
Crew Scoring	0	0	1	0	0	0	0	1	0	0	0	2
Opponent Scoring	0	0	1	0	0	0	0	0	0	1	0	2

# 2010-11 CONCACAF CHAMPIONS LEAGUE STATS

No.	PLAYER	GP	G	Α	c	E	
6	Andy Iro	5	1	0	1	0	
30	Andy Gruenebaum	6	0	0	1	0	
12	Eddie Gaven	3	0	0	1	0	
32	Steven Lenhart	4	1	0	1	0	
- 11	Dilly Duka	4	0	2	0	0	
20	Emilio Renteria	4	2	0	0	0	
13	Leandre Griffit	5	1	0	0	0	
10	Andres Mendoza	4	2	0	0	0	
5	Danny O'Rourke	1	0	0	1	0	
17	Emmanuel Ekpo	4	1	1	0	0	
22	Adam Moffat	4	0	0	1	0	
4	Gino Padula	2	0	0	1	0	
23	Eric Brunner	5	0	0	0	0	
16	Brian Carroll	3	0	0	0	0	
7	Guillermo Barros Schelotto	1	0	0	0	0	
3 2	Josh Williams	2	0	0	0	0	
2	Frankie Hejduk	2	0	1	1	0	
14	Chad Marshall	3	0	0	0	0	
29	Shaun Francis	6	0	0	- 1	0	
8	Duncan Oughton	4	1	1	1	0	
15	Kevin Burns	5	0	0	1	0	
9	Jason Garey	6	1	1	1	0	
	Own goals received	-	0	-		4.0	
	TOTALS	6	10	6	10	0	
	GOALKEEPING	GP	GA	GAA	w	ı	т
30	Andy Gruenebaum	6	4	0.66	4	2	0
	TOTALS	6	4	0.66	4	2	0

## CHAMPIONS LEAGUE RESULTS Overall: 4-2-0 Home: 3-0-0 Road: 1-2-0

Date	Round	Opponent	Result	Score
8/18/10	Rd. 1	MUNICIPAL (Guatemala)	W	1-0
8/24/10	Rd. 2	Santos (Mexico)	L	1-0
9/14/10	Rd. 3	JOE PUBLIC (Trinidad)	W	3-0
9/21/10	Rd. 4	SANTOS (Mexico)	W	1-0
9/29/10	Rd. 5	Municipal (Guatemala)	L	2-1
10/21/10	D-J - A	In a Dublic (Trinidad)	14/	4.1

CHAMP	IONS LEA	GUE GA	ME BY GAME		
Date	Game	Scoring	Goals (Assists) GWG in Caps	GK Winner in Caps	Round
8/18/10	CREW vs. MUN	1-0=1 0-0=0	CLB= EKPO (Hejduk) 14'	GRUENEBAUM Penedo	Rd. 1
8/24/10	CREW at SAN	0-0=0 0-1=1	SAN= ESTRADA 93+'	Gruenebaum BECERRA	Rd. 2
9/14/10	CREW vs JOE	0-3=3 0-0=0	CLB= GRIFFIT 47'; Garey (Ekpo) 51'; Lenhart (Duka) 79'	GRUENEBAUM Phillip	Rd. 3
9/21/10	CREW vs SAN	0-1=1 0-0=0	CLB= MENDOZA 87'	GRUENEBAUM Becerra	Rd. 4
9/29/10	CREW at MUN	1-0=1 2-0=2	CLB= Iro 45' SAN= Ramirez 19'; RAMIREZ 39'	Gruenebaum ALVAREZ	Rd. 5
10/21/10	CREW at JOE	1-3=4 1-0=1	CLB= Mendoza (Garey) 20'; RENTERIA 50'; Renteria 81'; Oughton (Duka) 90' JP= Noel 27'	GRUENEBAUM Goodridge	Rd/ 6

#### **CHAMPIONS LEAGUE SCORING INTERVALS**

	0-10	11-20	21-30	31-40	41-45	46-50	51-60	61-70	71-80	81-90	OT	TOTAL
Crew Scoring	0	2	0	0	1	2	1	0	1	3	0	10
Opponent Scoring	0	1	1	1	0	0	0	0	0	1	0	1

<b>-</b>		(dilib)	STATS

No.	PLAYER		GP	GS	MIN	G	Α	C	E			
2	Frankie Hejduk		2	2	210	0	0	0	0			
3	Josh Williams		0	0	0	0	0	0	0			
4	Gino Padula		1	1	68	0	0	0	0			
5	Danny O'Rourke		3	2	184	0	0	1	0			
6	Andy Iro		3	3	300	2	0	0	0			
7	Guillermo Barros Schelotto		2	2	210	1	0	1	0			
8	Duncan Oughton		1	1	90	0	- 1	0	0			
9	Jason Garey		2	0	54	0	1	0	0			
10	Andres Mendoza		1	0	12	0	0	0	0			
11	Dilly Duka		3	2	183	0	0	0	0			
12	Eddie Gaven		4	3	320	1	1	0	0			
13	Leandre Griffit		1	0	14	0	0	0	0			
14	Chad Marshall		3	3	300	0	0	0	0			
15	Kevin BUrns		2	2	120	1	0	0	0			
16	Brian Carroll		3	3	300	0	0	1	0			
17	Emmanuel Ekpo		3	3	244	0	1	0	0			
18	Robbie Rogers		2	1	99	0	0	0	0			
20	Emilio Renteria		3	1	108	1	0	0	0			
22	Adam Moffat		1	1	78	0	0	0	0			
23	Eric Brunner		2	2	180	0	0	0	0			
24	Jed Zayner		2	2	180	0	0	1	0			
29	Shaun Francis		3	3	180	0	0	1	0			
32	Steven Lenhart		4	4	376	2	1	2	0			
	Own goals received		-	-		0		-	-			
	TOTALS		4	4	390	8	5	7	0			
	GOALKEEPING	GP	GS	MIN	GA	GAA	PG/PA		w	L	T	SO
30	Andy Gruenebaum	4	4	390	4	1.00	1/1		3	1	0	1
	TOTALS	4	4	390	4	1.00	1/1		3	- 1	0	1

U.S. OPEN CUP RESULTS
Overall: 3-1-0 Home: 2-0-0 Road:1-1-0

Neutral Site: 0-0-0

6/29	Rd. of 16	Rochester Rhinos (USSF D-2)	W, 2-1	1,790
7/6	Quarterfinal	Charleston Battery (USL-2)	W, 3-0	1,847
9/1	Semifinal	D.C. United (MLS)	W, 2-1	3,411
10/5	Final	Seattle Sounders (MLS)	L, 2-1	31,31

### U.S. OPEN CUP SCORING SUMMARY

IN CUP	SCURINU S	UMMARI		
Game	Scoring	Goals (Assists)	GK	Round
CREW vs. ROC	1-1=2 0-1=1	CLB= Iro (Gaven) 30'; LENHART 94+' ROC = Spicer 69'	GRUENEBAUM Vallow	3rd Rd.
CREW vs. CHS	1-2=3 0-0=0	CLB= RENTERIA (PK) 38'; Lenhart (Oughton) 70'; Gaven (Ekpo) 87'	GRUENEBAUM Melia	Quarterfinal
CREW at D.C,	0-1-1-0=2 1-0-0-0=1	CLB= Iro (Garey) 89'; SCHELOTTO (PK) 98' D.C.= Hernandez (PK) 13'	GRUENEBAUM Hamid	Semifinal
CREW at SEA	1-0=1 1-1=2	CLB= Burns (Lenhart) 24' SEA= Nyassi (Sturgis) 38'; NYASSI 66'	Gruenebaum KELLER	Final
	Game CREW vs. ROC CREW vs. CHS CREW at D.C, CREW	Game         Storing           CREW         1.1 = 2 vs. ROC           Vs. ROC         0.1 = 1           CREW         1.2 = 3 vs. CHS           Vs. CHS         0.0 = 0           CREW         0.1-1.0 = 2 at D.C, 1-0.0 - 0 = 1           CREW         1.0 = 1	Game   Scoring   Goals (Assist)   GWG in Caps	Game   Scoring   Goals (Assists)   GK   Winner in Caps   Winner in Caps   GRUENEBAUM   Scoring   GRUENEBAUM   Scoring   GRUENEBAUM   Scoring   S

### U.S. OPEN CUP SCORING INTERVALS

	0-10	11-20	21-30	31-40	41-45	46-50	51-60	61-70	71-80	81-90	OT	TOTAL
Crew Scoring	0	0	2	1	0	0	0	1	0	3	1	8
Opponent Scoring	0	1	0	1	0	0	0	2	0	0	0	4

### **2010 CREW LINEUPS**

## Mar. 9, 2010 vs Toluca (CCL QF1)

Hesmer Padula Brunner O'Rourke Gaven Carroll Ekpo (Renteria) Rogers (Garey) Moffat (Burns) Lenhart -2

## Mar. 17, 2010

at Toluca (CCL QF2) 2-3 Hesmer Hejduk (Garey) Gaven (Renteria)
Carroll
Moffat Rogers (Ekpo) Schelotto -2 vs. Toronto 2-0 Hesmer Hejduk (Padula) Brunner Iro-1 O'Rourke

### Carroll Rogers Schelotto-1 Lenhart (Garey) April 10, 2010

Gaven Moffat

at Dallas 2-2 Hesmer Hejduk Marshall Gaven (Renteria) Moffat-1 Carroll Rogers (Ekpo) Lenhart (Garey)

### April 24, 2010 vs. Salt Lake 1-0 Hesmer

Hejduk Iro Padula (Zayner) Gaven Moffat Carroll Rogers Schelotto-1 (Burns)

Lenhart (Garey)

## May 1, 2010 at Seattle 1-1 Hejduk Brunner Iro O'Rourke

Gaven Moffat (Garey) Carroll Rogers Schelotto (Zayner) Lenhart-1

## May 8, 2010 vs. New England 3-2

Hesmer Hejduk Brunner Marshall Padula (Garey) Gaven-1 Moffat (Ekpo) Carroll Rogers-1 Schelotto Lenhart (Herrera)

## May 15, 2010 vs. Chivas USA 1-0

Hesmer Hejduk Brunner Marshall Padula (O'Rourke) Gaven (Ekpo) Moffat Carroll Rogers Schelotto-1 Lenhart (Garey)

### May 20, 2010 at New York 3-1

Hesmer Hejduk Brunner Iro-1 O'Rourke Gaven-1 Moffat (Zayner) Carroll Ekpo (Renteria-1) Garey Lenhart

#### May 23, 2010 at Kansas City 1-0

Hesmer Zayner Brunner O'Rourke (Padula) Gaven Moffat Carroll (Oughton) Ekpo (Renteria-1) Schelotto Lenhart

# May 29, 2010 vs. Los Angeles 0-2 Hesmer Zayner Marshall

Iro Padula (Renteria) Gaven Moffat (Ekpo) Carroll Rogers Schelotto Lenhart (Garey)

## June 2, 2010 ut San Jose 2-2 Hesmer Zayner Marshall-1

Brunner Padula Renteria (Ekpo) Gaven-1 Carroll Rogers Schelotto Garey (Lenhart)

## June 5, 2010 at Colorado

Hesmer Brunner (Zayner) Marshall Iro Padula (Renteria) Gaven Moffat (Ekpo) Carroll Rogers Schelotto Lenhart

## June 26, 2010 vs. DC 2-0

Hesmer Moffat Brunner-1 Marshall Padula (Iro) Renteria (Lenhart) Gaven Carroll Rogers Schelotto-1 Garey (Ekpo)

#### June 29, 2010 vs. Rochester (USOC) 2-1

Gruenebaum Zayner Brunner Iro-1 Francis Ekpo (O'Rourke) Gaven
Carroll
Rogers
Duka (Renteria)
Lenhart-1

## July 3, 2010 vs. Chicago 2-1

Hesmer Hejduk (O'Rourke) Marshall Padula Gaven Carroll Moffat-1 Rogers Schelotto (Lenhart) Garey-1 (Renteria)

## July 6, 2010 vs. Charleston (USOC) 3-0

Gruenebaum Zayner Brunner Marshall Marshall Francis Renteria-1 (Griffit) Oughton O'Rourke Duka (Gaven-1) Ekpo Lenhart-1 (Garey)

## July 10, 2010 at Houston 0-0

Padula Marshall Hejduk (O'Rourke) Rogers Carroll Moffat Gaven Schelotto (Ekpo) Garey (Lenhart) July 14, 2010 vs. Kansas City 0-1

### Hesmer Padula Iro Marshall Hejduk (Ekpo) Rogers (Renteria) Carroll Moffat

Gaven Schelotto Garey (Lenhart)

## July 17, 2010 vs. New York 2-0 Hesmer O'Rourke Iro Marshall

Hejduk Gaven Carroll-1 (Francis) Moffat Ekpo Schelotto (Rogers) Renteria-1 (Garey)



July 24, 2010
vs. Houston
3-0
Hesmer
O'Rourke
Marshall
Iro-1
Francis
Rogers (Griffit-1)
Moffat
Gaven
Ekpo (Zayner)
Schelotto
Renteria-1 (Garey)

July 31, 2010
at Chives
1-3
Hesmer
O'Rourke
Marshall
Iro (Lenhart-1)
Francis
Moffat
Gaven (Rogers)
Ekpo
Carroll
Schelotto
Renteria (Garey)

August 5, 2010 at Philadelphia 2-1 Hesmer Francis Marshall Iro Hejduk Ekpo (Griffit) O'Rourke

Carroll Garey (Lenhart-2) Schelotto Renteria (Oughton)

August 14, 2010 ar Real Salt Lake 0-2 Hesmer Francis Marshall Brunner Heijduk (Garey) Ekpo O'Rourke Moffat Renteria (Griffit)

August 18, 2010
vs. Municipal (CCL)
1-0
Gruenebaum
Hejduk
Marshall
Iro
Francis
Gaven
O'Rourke
Moffat (Renteria)
Ekpo -1 (Griffit)
Schelotto
Gargey

August 21, 2010
vs. Colorado
3-1
Hesmer
Hejduk
Morshall
Iro
Francis
Gaven
O'Rourke
Moffat
Ekpo (Carroll)
Schelotto -1
Garey-1 (Lenhart-1)

August 24, 2010 at Santos (CCL) 0-1 Gruenebaum Oughton Brunner Iro Francis Duka (Ekpo) Burns Carroll Griffit (Gaven) Lenhart Renteria (Garey)

August 28, 2010
vs. FC Dallas
0-0
Hesmer
O'Rourke
Marshall
Iro
Francis
Gaven
Carroll
Moffat
Renteria (Lenhart)
Schelotto (Burns)
Garey

Sept. 1, 2010 at DC (USOC) 2-1 Gruenebaum Hejduk Marshall Iro -1 Padula (Garey) Moffat (Burns) O'Rourke (Duka) Carroll Gaven Schelotto -1 Lenhart

Sept. 4, 2010 of DC 1-0 Hesmer O'Rourke Marshall Iro Padula (Francis) Duka (Garey) Carroll Burns Gaven Schelotto-1 (Mendoza) Lenhart

Sept. 11, 2010 at Los Angeles
1-3
Hesmer
Hejduk
Marshall
Iro
Francis
Duka (Ekpo)
Carroll
Moffat
Gaven
Schelotto (Renteria)
Lenhart (Mendoza-1)

Sept. 14, 2010
vs Joe Public (CCL)
3-0
Gruenebaum
Brunner
Brunner
Bruns
Francis
Marshall (Iro)
Ekpo (Duka)
Griffrt -1
Moffat
Oughton
Garey -1
Mendoza (Lenhart-1)

Sept. 18, 2010 vs. Seattle 0-4 Hesmer Hejduk Marshall Iro O'Rourke Burns (Renteria) Carroll Ekpo (Mendoza) Gaven Schelotto Lenhart

Sept. 21, 2010
vs. Santos Laguna (CCL)
1-0
Gruenebaum
Francis
Hejduk
Iro
Marshall (Brunner)
Burns
Carroll
Ekpo
Gaveza - (Lenhart)
Renteria (Garey)

Sept. 25, 2010 at New England 2-2 Hesmer Francis Hejduk Iro Brunner Burns Carroll Ekpo (Mendoza) Gaven Schelotto-1 Lenhart-1 (Moffat)

Sept. 29, 2010 at Municipal (CCL) 1-2 Gruenebaum Padula Iro -1 Brunner Williams (Lenhart) Griffit (Burns) Moffat Duka (Francis) Oughton Garey Mendoza

Oct. 2, 2010
vs. San Jose
0-0
Hesmer
Hejduk
Marshall
Iro
Francis
Gaven (Rogers)
Carroll
Burns
Ekpo (Renteria)
Schelotto
Lenhart (Mendoza)

Oct. 5, 2010 at Seattle (USOC) 1-2 Gruenebaum Hejduk Marshall Iro Francis Gaven (Rogers) Carroll Burns-1 (Renteria) Ekpo Schelotto Lenhart (Mendoza) Oct. 8, 2010 at Chitage 0-2 Hesmer Hejduk Marshall Brunner Padula Gaven (Ekpo) Carroll Woffat (Burns) Rogers Schelotto Mendoza (Lenhart)

Oct. 16, 2010 at Toronto 2-2 Hesmer -1 Moffat Marshall Iro Padula (Mendoza) Gaven Carroll Ekpo (Burns) Rogers Schelotto (Garey) Lenhart

Oct. 21, 2010

uf Jee Public (CCL)
4-1
Gruenebaum
Moffat
Williams (Francis)
Brunner
Padula
Duka
Oughton-1
Burns (Carroll)
Griffit
Garey
Mendoza-1 (Renteria-2)

Oct. 24 2010
vs. Philadelphia
3-1
Hesmer
Hejduk
Marshall
Iro (Brunner)
Francis
Ekpo (Burns)
Carroll
Gaven
Rogers
Schelotto-1
Renterio -1 (Mendoza-1)

Oct. 28, 2010
at Colorado (ECS 1)
0-1
Gruenebaum
Hejduk
Marshall
Iro
Francis
Ekpo
Carroll
Gaven
Rogers
Schelotto (Mendoza
Lenhart (Garey)

Nov. 6, 2010
vs. Colorado (ECS 2)
2-1
Gruenebaum
Hejduk
Marshall
Brunner
Francis
Ekpo (Burns)
Carroll
Gaven -1
Rogers-1 (Lenhart) Schelotto
Mendoza (Garey)


**2010 SEASON IN REVIEW** 

## **2010 CREW BOX SCORES**

				40.00							
	ica (CCL QF 1)		Crew vs. Nev			Crew at Colo			Crew vs. Kan		
Tuesday, Mai			Saturday, M			Saturday, Jui		1.0)		luly 14 - 7:30 p.m.	
Crew Stadiun		TOL	Crew Stadiu	m (W 3-2) Crew	NE	Dick's Sporti	ng Goods Park (L	(OL	Crew Stadium	(L I-U) Crew	КС
Caratan	Crew 2	2	Caratan	2-1=3	2-0=2	C	Crew 0-0=0	0-1=1	C	0-0=0	1-0=1
Scoring		11	Scoring	3-13=16	2-0=2	Scoring	4-5=9	3-6=9	Scoring	4-15=19	4-4=8
Shots SOG	16	5	Shots SOG	2-7=9	2-3=7	Shots SOG	4-3=9 0-1=1	1-3=4	Shots SOG	1-6=7	2-1=3
Saves	3	4	Saves	0-2=2	1-5=6	Saves	1-2=3	0-1=1	Saves	0-1=1	1-6=7
	8	9		2-9=11	4-0=4			2-7=9			9-5=14
Fouls	0	0	Fouls			Fouls	2-8=10		Fouls	5-4=9	
Offsides CK	7	2	Offsides CK	3-2=5 1-3=4	0-2=2	Offsides CK	0-0=0	1-0=1 0-1=1	Offsides CK	2-2=4	2-0=2 1-0=1
CK	/	2			1-2=3	CK	0-0=0	0-1=1	CK	4-4=8	1-0=1
Communitation	(CCI OF 2)		Crew vs. Chi			C DC			C N	. Vl.	
Crew at Tolu				ay 15 - 7:30 p.m.		Crew vs. DC	04 7.20		Crew vs. New		
	March 9 - 8 p.m.		Crew Stadius	m (W 1-U) Crew	CHV		ne 26 - 7:30 p.m.			y 17 - 7:30 p.m.	
ESTUDIO Neme	esio Diez (L 2-3) Crew	TOL	Scoring	0-1=1	0-0=0	Crew Stadium	Crew	DC	Crew Stadium	Crew	NY
Scoring	2	3	Shots	7-4=11	4-10=14	Scoring	0-2=2	0-0=0	Scoring	1-1=2	0-0=0
Shots	7	12	SOG	4-2=6	0-5=5	Shots	11-13=24	11-4=15	Shots	6-5=11	3-6=9
SOG	3	6	Saves	0-3=3	4-1=1	SOG	1-13=24	3-2=5	SOG	4-1=5	3-0=9
Fouls	10	11	Fouls	3-5=8	9-8=17	Saves	3-2=5	1-6=7	Saves	3-2=5	3-2=3
Offsides	10	2	Offsides	2-1=3	0-0=0	Fouls	2-6=8	5-7=12	Fouls	2-3=5	4-5=9
CK	2	2	CK	1-2=3	2-4=6	Offsides	1-1=2	0-1=1	Offsides	3-3=6	1-1=2
CK	2	2	CK	1-2=3	2-4=0	CK	2-4=6	3-3=6	CK	3-2=5	3-2=5
Crew vs. Toro	. wto		Crew at New	. Vaul		CK	2-4=0	3-3=0	CK	3-2=3	3-2=3
						Commune Day	haster (IICOC)		Crow we How	rten.	
	ırch 27 - 4 p.m.			ay 20 - 8 p.m.			hester (USOC) e 29 - 7:30 p.m.		Crew vs. Hou		
Crew Stadiun	n (w 2-u) Crew	TOR	Red Bull Are	na (vv 3-1) Crew	NY	Crew Stadium			Crew Stadium	y 24 - 7:30 p.m.	
Cassina	1-1=2	0-0=0	Cassina	2-1=3	0-1=1	Crew Studion	Crew	ROC	Crew Studion	Crew	HOU
Scoring Shots	7-8=15	2-4=6	Scoring Shots	5-5=10	7-12=19	Scoring	1-1=2	0-1=1	Scoring	1-2=3	0-0=0
SOG	2-4=6	1-2=3	SOG	2-3=5	1-5=6	Shots	8-6=14	3-2=5	Shots	9-7=16	2-3=5
Saves	1-2=3	1-2=3	Saves	1-4=5	0-2=2	SOG	3-1=4	1-2=3	SOG	3-4=7	1-0=1
	1-2=3	8-5=13	Fouls	4-4=8	8-7=15			2-0=2		1-0=1	
Fouls						Saves	1-1=2		Saves		2-2=4
Offsides	4-4=8	2-0=2	Offsides	3-0=3	0-1=1	Fouls	3-3=6	5-6=11	Fouls	1-3=4	4-8=12
CK	6-4=10	0-1=1	CK	3-1=4	6-5=11	Offsides CK	0-0=0 3-2=5	2-1=3 1-4=5	Offsides CK	3-2=5 0-1=1	0-0=0 3-2=5
Corres of Dolla			C V	Ct		CK	3-2=3	1-4=3	CK	0-1-1	0-2-3
Crew at Dalla			Crew at Kan					1-4=3			0-2-3
Saturday, Ap	ril 10 - 8:30 p.m		Sunday, May	/ 23 - 4 p.m.	W 1 0)	Crew vs. Chic	cago	1-4=3	Crew at Chive	15	0-2-3
	ril 10 - 8:30 p.m rk (T 2-2)		Sunday, May	/ 23 - 4 p.m. merica Ballpark (		Crew vs. Chio Saturday, Jul	cago ly 3 - 8 p.m.	1-4=3	Crew at Chive Saturday, Jul	ıs y 31 - 10:30 p.m.	0-2-3
Saturday, Ap Pizza Hut Par	ril 10 - 8:30 p.m rk (T 2-2) Crew	DAL	Sunday, May CommunityA	/ 23 - 4 p.m. merica Ballpark ( Crew	KC	Crew vs. Chic	cago ly 3 - 8 p.m. n (W 2-1)		Crew at Chive	y 31 - 10:30 p.m. Center (L 1-3)	
Saturday, Ap Pizza Hut Par Scoring	ril 10 - 8:30 p.m rk (T 2-2) Crew O-2=2	<b>DAL</b> 1-1=2	Sunday, May CommunityA Scoring	y 23 - 4 p.m. merica Ballpark ( Crew O-1 = 1	<b>KC</b> 0-0=0	Crew vs. Chio Saturday, Jul Crew Stadiun	cago ly 3 - 8 p.m. n (W 2-1) Crew	CHI	Crew at Chive Saturday, Jul Home Depot (	rs y 31 - 10:30 p.m. Center (L 1-3) Crew	СНЛ
Scoring Shots	ril 10 - 8:30 p.m rk (T 2-2) Crew 0-2=2 3-5=8	DAL 1-1=2 8-12=20	Sunday, May CommunityA Scoring Shots	7 23 - 4 p.m. merica Ballpark ( Crew O-1 = 1 4-3 = 7	0-0=0 7-11=18	Crew vs. Chie Saturday, Jul Crew Stadium Scoring	cago ly 3 - 8 p.m. n (W 2-1) Crew 2-0=2	<b>CHI</b> 1-0=1	Crew at Chive Saturday, Jul Home Depot (	y 31 - 10:30 p.m. Center (L 1-3) Crew O-1 = 1	<b>CHV</b> 2-1=3
Saturday, Ap Pizza Hut Par Scoring Shots SOG	ril 10 - 8:30 p.m rk (T 2-2) Crew 0-2=2 3-5=8 0-4=4	DAL 1-1=2 8-12=20 3-5=8	Scoring Shots SOG	7 23 - 4 p.m. merica Ballpark ( Crew 0-1=1 4-3=7 1-1=2	0-0=0 7-11=18 2-4=6	Crew vs. Chic Saturday, Jul Crew Stadium Scoring Shots	cago ly 3 - 8 p.m. n (W 2-1) Crew 2-0=2 5-6=11	<b>CHI</b> 1-0=1 7-9=16	Crew at Chive Saturday, Jul Home Depot C Scoring Shots	y 31 - 10:30 p.m. Center (L 1-3) Crew O-1 = 1 5-8 = 13	<b>CHV</b> 2-1=3 8-5=13
Saturday, Ap Pizza Hut Par Scoring Shots SOG Saves	ril 10 - 8:30 p.m rk (T 2-2) Crew 0-2=2 3-5=8 0-4=4 2-3=5	DAL 1-1=2 8-12=20 3-5=8 0-2=2	Scoring Shots SOG Saves	7 23 - 4 p.m. merica Ballpark ( Crew 0-1=1 4-3=7 1-1=2 2-4=6	7-11=18 2-4=6 1-0=1	Crew vs. Chic Saturday, Jul Crew Stadium Scoring Shots SOG	cago ly 3 - 8 p.m. n (W 2-1) Crew 2-0=2 5-6=11 2-1=3	<b>CHI</b> 1-0=1 7-9=16 1-1=2	Crew at Chive Saturday, Jul Home Depot O Scoring Shots SOG	y 31 - 10:30 p.m. Center (L 1-3) Crew 0-1=1 5-8=13 1-2=3	CHV 2-1=3 8-5=13 3-2=5
Saturday, Ap Pizza Hut Par Scoring Shots SOG Saves Fouls	ril 10 - 8:30 p.m rk (T 2-2) Crew 0-2=2 3-5=8 0-4=4 2-3=5 3-9=12	DAL 1-1=2 8-12=20 3-5=8 0-2=2 8-6=14	Sunday, May CommunityA Scoring Shots SOG Saves Fouls	7 23 - 4 p.m. merica Ballpark   Crew 0-1=1 4-3=7 1-1=2 2-4=6 5-7=12	7-11=18 2-4=6 1-0=1 8-2=10	Crew vs. Chic Saturday, Jul Crew Stadium Scoring Shots SOG Saves	2-0 = 2 5-6 = 11 2-1 = 2	CHI 1-0=1 7-9=16 1-1=2 0-1=1	Crew at Chive Saturday, Jul- Home Depot ( Scoring Shots SOG Saves	y 31 - 10:30 p.m. Center (L 1-3) Crew 0-1=1 5-8=13 1-2=3 1-1=2	CHV 2-1=3 8-5=13 3-2=5 1-1=2
Scoring Shots SOG Saves Fouls Offsides	ril 10 - 8:30 p.m rk (T 2-2) Crew 0-2=2 3-5=8 0-4=4 2-3=5 3-9=12 2-2=4	DAL 1-1=2 8-12=20 3-5=8 0-2=2 8-6=14 0-0=0	Sunday, May CommunityA Scoring Shots SOG Saves Fouls Offsides	/ 23 - 4 p.m. merica Ballpark (Crew 0-1 = 1 4-3 = 7 1-1 = 2 2-4 = 6 5-7 = 12 5-2 = 7	0-0=0 7-11=18 2-4=6 1-0=1 8-2=10 0-1=1	Crew vs. Chic Saturday, Jul Crew Stadiun Scoring Shots SOG Saves Fouls	cago ly 3 - 8 p.m. n (W 2-1) Crew 2-0=2 5-6=11 2-1=3 1-1=2 3-4=7	CHI 1-0=1 7-9=16 1-1=2 0-1=1 2-10=12	Crew at Chive Saturday, Jul- Home Depot ( Scoring Shots SOG Saves Fouls	y 31 - 10:30 p.m. Center (L 1-3) Crew 0-1=1 5-8=13 1-2=3 1-1=2 2-7=9	CHV 2-1=3 8-5=13 3-2=5 1-1=2 7-7=14
Saturday, Ap Pizza Hut Par Scoring Shots SOG Saves Fouls	ril 10 - 8:30 p.m rk (T 2-2) Crew 0-2=2 3-5=8 0-4=4 2-3=5 3-9=12	DAL 1-1=2 8-12=20 3-5=8 0-2=2 8-6=14	Sunday, May CommunityA Scoring Shots SOG Saves Fouls	7 23 - 4 p.m. merica Ballpark   Crew 0-1=1 4-3=7 1-1=2 2-4=6 5-7=12	7-11=18 2-4=6 1-0=1 8-2=10	Crew vs. Chie Saturday, Jul Crew Stadiun Scoring Shots SOG Saves Fouls Offsides	2-0 = 2 5-6=11 2-1 = 3 1-1 = 2 3-4=7 0-2=2	CHI 1-0=1 7-9=16 1-1=2 0-1=1 2-10=12 1-1=2	Crew at Chive Saturday, Jul- Home Depot ( Scoring Shots SOG Saves Fouls Offsides	y 31 - 10:30 p.m. Center (L 1-3) Crew 0-1=1 5-8=13 1-2=3 1-1=2 2-7=9 0-1=1	CHV 2-1=3 8-5=13 3-2=5 1-1=2 7-7=14 1-1=2
Saturday, Ap Pizza Hut Par Scoring Shots SOG Saves Fouls Offsides CK	ril 10 - 8:30 p.m rk (T 2-2) Crew 0-2=2 3-5=8 0-4=4 2-3=5 3-9=12 2-2=4 1-1=2	DAL 1-1=2 8-12=20 3-5=8 0-2=2 8-6=14 0-0=0	Sunday, May CommunityA Scoring Shots SOG Saves Fouls Offsides CK	7 23 - 4 p.m. merica Ballpark ( Crew 0-1=1 4-3=7 1-1=2 2-4=6 5-7=12 5-2=7 1-3=4	0-0=0 7-11=18 2-4=6 1-0=1 8-2=10 0-1=1	Crew vs. Chic Saturday, Jul Crew Stadiun Scoring Shots SOG Saves Fouls	cago ly 3 - 8 p.m. n (W 2-1) Crew 2-0=2 5-6=11 2-1=3 1-1=2 3-4=7	CHI 1-0=1 7-9=16 1-1=2 0-1=1 2-10=12	Crew at Chive Saturday, Jul- Home Depot ( Scoring Shots SOG Saves Fouls	y 31 - 10:30 p.m. Center (L 1-3) Crew 0-1=1 5-8=13 1-2=3 1-1=2 2-7=9	CHV 2-1=3 8-5=13 3-2=5 1-1=2 7-7=14
Saturday, Ap Pizza Hut Par Scoring Shots SOG Saves Fouls Offsides CK	ril 10 - 8:30 p.m rk (T 2-2) Crew 0-2=2 3.5=8 0-4=4 2-3=5 3-9=12 2-2=4 1-1=2	DAL 1-1=2 8-12=20 3-5=8 0-2=2 8-6=14 0-0=0 2-4=6	Sunday, May CommunityA Scoring Shots SOG Saves Fouls Offsides CK	/ 23 - 4 p.m. merica Ballpark Crew 0-1=1 4-3=7 1-1=2 2-4=6 5-7=12 5-2=7 1-3=4  * Angeles	0-0=0 7-11=18 2-4=6 1-0=1 8-2=10 0-1=1 1-2=3	Crew vs. Chi Saturday, Jul Crew Stadiun Scoring Shots SOG Saves Fouls Offsides CK	20 - 2 - 2 - 2 - 2 - 2 - 2 - 2 - 2 - 2 -	CHI 1-0=1 7-9=16 1-1=2 0-1=1 2-10=12 1-1=2	Crew at Chive Saturday, July Home Depot ( Scoring Shots SOG Saves Fouls Offsides CK	y 31 - 10:30 p.m. Center (L 1-3) Crew 0-1=1 5-8=13 1-2=3 1-1=2 2-7=9 0-1=1 0-3=3	CHV 2-1=3 8-5=13 3-2=5 1-1=2 7-7=14 1-1=2
Saturday, Ap Pizza Hut Par Scoring Shots SOG Saves Fouls Offsides CK	ril 10 - 8:30 p.m rk (T 2-2) Crew 0.2=2 3-5=8 0.4=4 2-3=5 3-9=12 2-2=4 1-1=2 I Lake ril 24 - 7:30 p.m	DAL 1-1=2 8-12=20 3-5=8 0-2=2 8-6=14 0-0=0 2-4=6	Sunday, May CommunityA Scoring Shots SOG Saves Fouls Offsides CK Crew vs. Los Saturday, M	/ 23 - 4 p.m. merica Ballpark Crew 0-1 = 1 4-3 = 7 1-1 = 2 2-4 = 6 5-7 = 12 5-2 = 7 1-3 = 4  * Angeles ay 29 - 7:30 p.m	0-0=0 7-11=18 2-4=6 1-0=1 8-2=10 0-1=1 1-2=3	Crew vs. Chia Saturday, Jul Crew Stadiun Scoring Shots SOG Saves Fouls Offsides CK Crew vs. Cha	2000 (W 2-1) (rew 2-0=2 5-6=11 2-1=3 1-1=2 3-4=7 0-2=2 3-0=3 (rleston (USOC)	CHI 1-0=1 7-9=16 1-1=2 0-1=1 2-10=12 1-1=2	Crew at Chive Saturday, Jul Home Depot of Scoring Shots SOG Saves Fouls Offsides CK	y 31 - 10:30 p.m. Lenter (L1-3) Crew 0-1=1 5-8=13 1-2=3 1-1=2 2-7=9 0-1=1 0-3=3 delphia	CHV 2-1=3 8-5=13 3-2=5 1-1=2 7-7=14 1-1=2
Saturday, Ap Pizza Hut Par Scoring Shots SOG Saves Fouls Offsides CK	ril 10 - 8:30 p.m rk (T 2-2) Crew 0-2=2 3-5 = 8 0-4=4 2-3=5 3-9=12 2-2=4 1-1=2	DAL 1-1=2 8-12=20 3-5=8 0-2=2 8-6=14 0-0=0 2-4=6	Sunday, May CommunityA Scoring Shots SOG Saves Fouls Offsides CK	/ 23 - 4 p.m. merica Ballpark Crew 0-1=1 4-3=7 1-1=2 2-4=6 5-7=12 5-2=7 1-3=4  * Angelss ay 29 - 7:30 p.m m (L 2-0)	0-0=0 7-11=18 2-4=6 1-0=1 8-2=10 0-1=1 1-2=3	Crew vs. Chin Saturday, Jul Crew Stadium Scoring Shots SOG Saaves Fouls Offsides CK Crew vs. Cha Tuesday, July	200 (W 2-1) (rew 2-0=2 5-6=11 2-1=3 1-1=2 3-4=7 0-2=2 3-0=3 2-1=10 (USOC) (r 6 - 7:30 p.m.	CHI 1-0=1 7-9=16 1-1=2 0-1=1 2-10=12 1-1=2	Crew at Chiv Saturday, Jul Home Depot ( Scoring Shots SOG Saves Fouls Offsides CK	y 31 - 10:30 p.m. Certer (L 1-3) Crew 0-1=1 5-8=13 1-2=3 1-1=2 2-7=9 0-1=1 0-3=3 delphia g. 5 - 8 p.m.	CHV 2-1=3 8-5=13 3-2=5 1-1=2 7-7=14 1-1=2
Saturday, Ap Pizza Hut Par Scoring Shots SOG Saves Fouls Offsides CK Crew vs. Salt Saturday, Ap Crew Stadiun	ril 10 - 8:30 p.m rk (T 2-2) Crew 0-2=2 3.5=8 0-4=4 2.3=5 3.9=12 2.2=4 1.1=2 ! Lake ril 24 - 7:30 p.m n (W 1-0) Crew	DAL 1-1=2 8-12=20 3-5=8 0-2=2 8-6=14 0-0=0 2-4=6	Sunday, May Community A Scoring Shots SOG Saves Fouls Offsides CK Crew vs. Los Saturday, M. Crew Stadiu	/ 23 - 4 p.m. merico Ballpark Crew 0.1=1 4.3=7 1.1=2 2.4=6 5.7=12 5.2=7 1.3=4 i Angeles ay 29 - 7:30 p.m m (L 2-0) Crew	CO-0=0 7-11=18 2-4=6 1-0=1 8-2=10 0-1=1 1-2=3	Crew vs. Chia Saturday, Jul Crew Stadiun Scoring Shots SOG Saves Fouls Offsides CK Crew vs. Cha	cago ly 3 - 8 p.m. n (W 2-1) Crew 2-0 = 2 5-6 = 11 2-1 = 3 1-1 = 2 3-4 = 7 0-2 = 2 3-0 = 3 releston (USOC) t 6 - 7:30 p.m. n (W 3-0)	CHI 1-0=1 7-9=16 1-1=2 0-1=1 2-10=12 1-1=2 0-3=3	Crew at Chive Saturday, Jul Home Depot of Scoring Shots SOG Saves Fouls Offsides CK	y 31 - 10:30 p.m. Center (L1-3) Crew 0-1=1 5-8=13 1-12=3 1-12=2 2-7=9 0-1=1 0-3=3 delphia 3,5-8 p.m.	CHV 2-1=3 8-5=13 3-2=5 1-1=2 7-7=14 1-1=2 1-1=2
Saturday, Ap Pizza Hut Pai Scoring Shots SOG Saves Fouls Offsides CK Crew vs. Salt Saturday, Ap Crew Stadiun	ril 10 - 8:30 p.m rk (T 2-2) Crew 0.2=2 3.5 = 8 0.4 = 4 2.3 = 5 3.9 = 12 2.2=4 1.1 = 2 1 Lake ril 24 - 7:30 p.m n (W 1-0) Crew	DAL 1-1=2 8-12=20 3-5=8 0-2=2 8-6=14 0-0=0 2-4=6	Sunday, May CommunityA Scoring Shots SOG Saves Fouls Offsides CK Crew vs. Los Saturday, M. Crew Stadiut	/ 23 - 4 p.m. merica Ballpark   Crew   0-1=1   4-3=7   1-1=2   2-4=6   5-7=12   5-2=7   1-3=4   i Angeles   ay 29 - 7:30 p.m (L 2-0)   Crew   0-0=0	8.2=10 0-1=1 1-2=3 1-1=2=3	Crew vs. Chic Saturday, Jul Crew Stadiun Scoring Shots SOG Saves Fouls Offsides CK Crew vs. Cha Tuesday, July Crew Stadiun	(193 - 8 p.m. n (W 2-1) (Crew 2-0=2 5-6=11 2-1=3 1-1=2 3-4=7 0-2=2 3-0=3 (Clean (USOC) 6 - 7:30 p.m. n (W 3-0) (Crew 1)	CHI 1-0=1 7-9=16 1-1=2 0-1=1 2-10=12 1-1=2 0-3=3	Crew at Chive Saturday, Jul Home Depot (Scoring Shots SOG Saves Fouls Offsides CK  Crew at Phila Thursday, Aup PPL Park (W	y 31 - 10:30 p.m. Center (L 1-3) Crew 0.1=1 5-8=13 1.2=3 1.1=2 2.7=9 0.1=1 0.3=3  delphia g, 5 - 8 p.m. 2-1) Crew	CHV 2-1=3 8-5=13 3-2=5 1-1=2 7-7=14 1-1=2 1-1=2
Saturday, Ap Pizza Hut Pai Scoring Shots SOG Saves Fouls Offsides CK Crew vs. Salt Saturday, Ap Crew Stadiun Scoring Shots	ril 10 - 8:30 p.m rk (T 2-2) Crew 0-2=2 3-5=8 0-4=4 2-3=5 3-9=12 2-2=4 1-1=2 P Lake ril 24 - 7:30 p.m n (W 1-0) Crew 1-0=1 5-9=14	DAL 1-1=2 8-12=20 3-5=8 0-2=2 8-6=14 0-0=0 2-4=6  RSL 0-0=0 4-7=11	Sunday, May CommunityA Scoring Shots SOG Saves Fouls Offsides CK Crew vs. Los Saturday, M Crew Stadius	/ 23 - 4 p.m. merica Ballpark (Crew 0-1=1 4-3=7 1-1=2 2-4=6 5-7=12 5-2=7 1-3=4 Angeles ay 29 - 7:30 p.m (L 2-0) Crew 0-0=0 10-11=21	KC   O-0=0   T-11=18   2-4=6   1-0=1   8-2=10   O-1=1   1-2=3     LA   1-1=2   2-1=3	Crew vs. Chi Saturday, Jul Crew Stadiun Scoring Shots SOG Saves Fouls Offsides CK Crew vs. Cha Tuesday, July Crew Stadiun	(ago ly 3 - 8 p.m. n (W 2-1) Crew 2-0 = 2 5-6 = 11 2-1 = 3 1-1 = 2 3-4 = 7 0-2 = 2 3-0 = 3 vrleston (USOC) 6 - 7:30 p.m. n (W 3-0) Crew 1-2 = 3	CHI 1.0=1 7.9=16 1.1=2 0.1=1 2.10=12 1.1=2 0.3=3 CHS 0.0=0	Crew at Chive Saturday, Juli Home Depot ( Scoring Shots SOG Saves Fouls Offsides CK Crew at Phila Thursday, Au, PPL Park (W	y 31 - 10:30 p.m. center (L1-3) Crew 0-1=1 5-8=13 1-2=3 1-1=2 2-7=9 0-1=1 0-3=3 delphia g, 5-8 p.m. 2-1)	CHV 2-1=3 8-5=13 3-2=5 1-1=2 7-7=14 1-1=2 1-1=2
Saturday, Ap Pizza Hut Pari Scoring Shots SOG Saves Fouls Offsides CK Crew vs. Salt Saturday, Ap Crew Stadiun Scoring Shots SOG	ril 10 - 8:30 p.m rk (T 2-2) Crew 0-2=2 3-5=8 0-4=4 2-3=5 3-9=12 2-2=4 1-1=2 ! Lake ril 24 - 7:30 p.m n (W 1-0) Crew 1-0=1 5-9=14 1-0=1	DAL 1.1=2 8.12=20 3.5=8 0.2=2 8.6=14 0.0=0 2.4=6  RSL 0.0=0 4.7=11 1.3=4	Sunday, May CommunityA Scoring Shots SOG Saves Fouls Offsides CK Crew vs. Los Saturday, M Crew Stadiut Scoring Shots SOG	/ 23 - 4 p.m. merica Ballpark   Crew 0-1=1 4-3=7 1-1=2 2-4=6 5-7=12 5-2=7 1-3=4 Angeles ay 29 - 7:30 p.m m (L 2-0) Crew 0-0=0 10-11=21 4-0=4	RC 0-0=0 7-11=18 2-4=6 1-0=1 8-2=10 0-1=1 1-2=3 LA 1-1=2 2-1=3 2-1=3	Crew vs. Chis Saturday, Jul Crew Stadium Scoring Shots SOG Saves Fouls Offsides CK Crew vs. Cha Tuesday, July Crew Stadium Scoring Shots	(vg 3 - 8 p.m. n (W 2-1) (rew 2-0=2 5-6=11 2-1=3 1-1=2 3-4=7 0-2=2 3-0=3 (rleston (USOC) 6 - 7:30 p.m. n (W 3-0) (rew 1-2=3 5-10=15 (res 1-1) (rew 1-2=3 5-10=15 (res 1-1) (res 1-1) (rew 1-2-3 5-10=15 (res 1-1) (rew 1	CHI 1-0=1 7-9=16 1-1=2 0-1=1 2-10=12 1-1=2 0-3=3 CHS 0-0=0 4-3=7	Crew at Chive Saturday, Jul Home Depot (Scoring Shots SOG Saves Fouls Offsides CK Crew at Phila Thursday, AupPL Park (W Scoring Shots	y 31 - 10:30 p.m. center (L1-3) Crew 0-1=1 5-8=13 1-2=3 1-1=2 2-7=9 0-1=1 0-3=3 delphia g, 5-8 p.m. 2-1) Crew 1-1=2 4-6=10	CHV 2-1=3 8-5=13 3-2=5 1-1=2 7-7=14 1-1=2 1-1=2 PHL 1-0=1 6-6=12
Saturday, Ap Pizza Hut Par Scoring Shots SOG Saves Fouls Offsides CK Crew vs. Salt Saturday, Ap Crew Stadium Scoring Shots SOG Saves	ril 10 - 8:30 p.m rk (T 2-2) Crew 0-2=2 3-5=8 0-4=4 2-3=5 3-9=12 2-2=4 1-1=2 i Luke ril 24 - 7:30 p.m n (W 1-0) Crew 1-0=1 5-9=14 1-0=1 1-3=4	DAL 1-1=2 8-12=20 3-5=8 0-2=2 8-6=14 0-0=0 2-4=6  RSL 0-0=0 4-7=11 1-3=4 0-0=0	Sunday, May CommunityA Scoring Shots SOG Saves Fouls Offsides CK Crew vs. Los Saturday, M Crew Stadiur Scoring Shots SOG Saves	/ 23 - 4 p.m. merica Ballpark (Crew 0 -1 = 1 4 -3 = 7 1 -1 = 2 2 -4 = 6 5 -7 = 12 5 -2 = 7 1 -3 = 4 4 Angeles ay 29 - 7:30 p.m m (L 2-0) Crew 0 -0 = 0 10 -11 = 21 4 -0 = 4 1 -0 = 1	KC   O-0=0   O-0=0   O-0=0   O-0=1   O-1=1   O-1=1   O-1=1   O-1=1   O-1=2   O-1=1   O-1=2   O-1=3   O-1=2   O-1=3   O-1=3   O-1=3   O-0=4	Crew vs. Chit Saturday, Jul Crew Stadium Scoring Shots SOG Saves Fouls Offsides CK Crew vs. Cha Tuesday, Jul Crew Stadium Scoring Shots SOG	(120 ctago )  y 3 - 8 p.m. n  (W 2-1)  Crew 2-0=2 5-6=11 2-1=3 1-1=2 3-4=7 0-2=2 3-0=3  srleston (USOC) 6 - 7:30 p.m. n  (W 3-0)  Crew 1-2=3 5-10=15 3-5=8	CHI 1-0=1 7-9=16 1-1=2 0-1=1 2-10=12 1-1=2 0-3=3  CHS 0-0=0 4-3=7 0-0=0	Crew at Chive Saturday, Juli Home Depot of Scoring Shots SOG Saves Fouls Offsides CK Crew at Phila Thursday, Au, PPL Park (W Scoring Shots SOG	15 y 31 - 10:30 p.m.  Lenter (L 1-3) Crew 0-1=1 5-8=13 1-2=3 1-1=2 2-7=9 0-1=1 0-3=3  delphia g. 5 - 8 p.m. 2-1) Crew 1-1=2 4-6=10 2-3=5	CHV 2-1=3 8-5=13 3-2=5 1-1=2 1-1=2 1-1=2 PHL 1-0=1 6-6=12 6-6-12
Saturday, Ap Pizza Hut Par Scoring Shots SOG Saves Fouls Offsides CK Crew vs. Salt Saturday, Ap Crew Stadium Scoring Shots SOG Saves Fouls Saturday, Ap Crew Stadium	ril 10 - 8:30 p.m rk (T 2-2) Crew 0-2=2 3-5=8 0-4=4 2-3=5 3-9=12 2-2=4 1-1=2 i Lake ril 24 - 7:30 p.m n (W 1-0) Crew 1-0=1 5-9=14 1-0=1 1-3=4 6-6=12	DAL 1-1=2 8-12=20 3-5=8 0-2=2 8-6=14 0-0=0 2-4=6  RSL 0-0=0 4-7=11 1-3=4 0-0=0 7-9=16	Sunday, May CommunityA Scoring Shots SOG Saves Fouls Offsides CK Crew vs. Los Saturday, M Crew Stadiut Scoring Shots SOG Saves Fouls	/ 23 - 4 p.m. merica Ballpark Crew 0.1 = 1 4.3 = 7 1.1 = 2 2.4 = 6 5.7 = 12 5.2 = 7 1.3 = 4 i Angeles ay 29 - 7:30 p.m m (1 2-0) Crew 0.0 = 0 10.11 = 21 4.0 = 4 1.0 = 1 2.2 = 4	KC 0-0=0 7-11=18 2-4=6 1-0=1 8-2=10 0-1=1 1-2=3 LA 1-1=2 2-1=3 2-1=3 4-0=4 5-7=12	Crew vs. Chi Saturday, Jul Crew Stadiun Scoring Shots SOG Saves Fouls Offsides CK Crew vs. Cha Tuesday, July Crew Stadiun Scoring Shots SOG Saves	tago (y 3 - 8 p.m. n (W 2-1) Crew 2-0=2 5-6=1 2-1=3 1-1=2 3-4=7 0-2=2 3-0=3 orleston (USOC) (y 6 - 7:30 p.m. n (W 3-0) Crew 1-2=3 5-10=15 3-5=8 0-0=0	CHI 1-0=1 7-9=16 1-1=2 0-1=1 2-10=12 1-1=2 0-3=3  CHS 0-0=0 4-3=7 0-0=0 1-3=4	Crew at Chive Saturday, Jul Home Depot (6 Scoring Shots SOG Saves Fouls Offsides CK Crew at Phila Thursday, Au PPL Park (W Scoring Shots SOG Saves Soves	y 31 - 10:30 p.m. center (L1-3) Crew 0-1=1 5-8=13 1-1=2 2-7=9 0-1=1 0-3=3 delphia 3, 5 - 8 p.m. 2-1) Crew 1-1=2 4-6=10 2-3=5 2-0=2	2:1=3 8:5=13 3:2=5 1:1=2 7:7=14 1:1=2 1:1=2 PHL 1:0=1 6:6=12 4:0=4
Saturday, Ap Pizza Hut Pau Scoring Shots SOG Saves Fouls Offsides CK Crew vs. Salt Saturday, Ap Crew Stadiun Scoring Shots Soors Soves Fouls Offsides Offsides Offsides	ril 10 - 8:30 p.m k (T 2-2) Crew 0.2=2 3.5=8 0.4=4 2.3=5 3.9=12 2.2=4 1.1=2 2.1 Lake ril 24 - 7:30 p.m n (W 1-0) Crew 1.0=1 1.3=4 6-6=12 2.0=2	DAL 1.1=2 8.12=20 3.5=8 0.2=2 8.6=14 0.0=0 2.4=6  RSL 0.0=0 4.7=11 1.3=4 0.0=0 7.9=16 3.3=6	Sunday, May CommunityA Scoring Shots SOG Saves Fouls Offsides CK Crew vs. Los Scaturday, M Crew Stadiut Scoring Shots SOG Saves Fouls	/ 23 - 4 p.m. merica Ballpark (Crew 0 -1 = 1 4 -3 = 7 1 -1 = 2 2 -4 = 6 5 -7 = 12 5 -2 = 7 1 -3 = 4 4 Angeles ay 29 - 7:30 p.m m (L 2-0) Crew 0 -0 = 0 10 -11 = 21 4 -0 = 4 1 -0 = 1 2 -2 = 4 3 -3 = 6	KC   O-0=0   7-11=18   2-4=6   1-0=1   8-2=10   O-1=1   1-2=3     LA   1-1=2   2-1=3   2-1=3   4-0=4   5-7=12   O-1=1     1-1=1   1-	Crew vs. Chic Saturday, Jul Crew Stadium Scoring Shorts SOG Saves Fouls Offsides CK Crew vs. Cha Tuesday, July Crew Stadium Scoring Shorts SOG Saves Fouls	(1800) (193 - 8 p.m. (192 - 1) (193 - 8 p.m. (193 - 1) (194 - 1) (195 - 1) (	CHI 1-0=1 7-9=16 1-1=2 0-1=1 2-10=12 1-1=2 0-3=3 CHS 0-0=0 4-3=7 0-0=0 1-3=4 4-5=9	Crew at Chive Saturday, Juli Home Depot of Scoring Shorts SOG Saves Fouls Offsides CK Crew at Phila Thursday, Auppl. Park (W Scoring Shorts SOG Saves Fouls	15 y 31 - 10:30 p.m. Lenter (L1-3) Crew 0-1=1 5-8=13 1-2=3 1-1=2 2-7=9 0-1=1 0-3=3 delphia 3-5 - 8 p.m. 2-1) Crew 1-1=2 4-6=10 2-3=5 2-0=2 6-6=12	CHV 2-1=3 8-5=13 3-2=5 1-1=2 7-7=14 1-1=2 1-1=2 1-1=2 4-0=4 1-2=3 4-0=4 1-2=3 8-5=13
Saturday, Ap Pizza Hut Par Scoring Shots SOG Saves Fouls Offsides CK Crew vs. Salt Saturday, Ap Crew Stadium Scoring Shots SOG Saves Fouls Saturday, Ap Crew Stadium	ril 10 - 8:30 p.m rk (T 2-2) Crew 0-2=2 3-5=8 0-4=4 2-3=5 3-9=12 2-2=4 1-1=2 i Lake ril 24 - 7:30 p.m n (W 1-0) Crew 1-0=1 5-9=14 1-0=1 1-3=4 6-6=12	DAL 1-1=2 8-12=20 3-5-8 0-2=2 8-6=14 0-0=0 2-4=6  RSL 0-0=0 4-7=11 1-3=4 0-0=0 7-9=16	Sunday, May CommunityA Scoring Shots SOG Saves Fouls Offsides CK Crew vs. Los Saturday, M Crew Stadiut Scoring Shots SOG Saves Fouls	/ 23 - 4 p.m. merica Ballpark Crew 0.1 = 1 4.3 = 7 1.1 = 2 2.4 = 6 5.7 = 12 5.2 = 7 1.3 = 4 i Angeles ay 29 - 7:30 p.m m (1 2-0) Crew 0.0 = 0 10.11 = 21 4.0 = 4 1.0 = 1 2.2 = 4	KC 0-0=0 7-11=18 2-4=6 1-0=1 8-2=10 0-1=1 1-2=3 LA 1-1=2 2-1=3 2-1=3 4-0=4 5-7=12	Crew vs. Chilsaturday, Jul Crew Stadium Scoring Shots SOG Saves Fouls Offsides CK Crew vs. Cha Tuesday, July Crew Stadium Scoring Shots SOG Saves Fouls	(xago (y 3 - 8 p.m. n (W 2-1) Crew 2-0=2 5-6=11 2-1=3 1-1=2 3-4=7 0-2=2 3-0=3 xrleston (USOC) (6 - 7:30 p.m. n (W 3-0) Crew 1-2=3 5-10=15 3-5=8 0-0=0 6-4=10 0-0=0	CHI 1-0=1 7-9=16 1-1=2 0-1=1 2-10=12 1-1=2 0-3=3  CHS 0-0=0 4-3=7 0-0=0 1-3=4 4-5=9 2-3=5	Crew at Chive Saturday, Juli Home Depot ( Scoring Shots SOG Saves Fouls Offsides CK Crew at Phila Thursday, Aup PPL Park (W Scoring Shots SOG Saves Fouls Offsides SOG Saves Fouls Offsides	15 y 31 - 10:30 p.m. Lenter (L1-3) Crew 0-1=1 5-8=13 1-2=3 1-1=2 2-7=9 0-1=1 0-3=3 delphite delphite delphite 2-3=5 2-10 Crew 1-1=2 4-6=10 2-3=5 2-0=2 6-6=12 1-3=4	CHV 2:1=3 8:5=13 3:2=5 7:7=14 1:1=2 1:1=2 PHL 1:0=1 6:6=12 4:0=4 1:2=3 8:5=13 2:0=2
Saturday, Ap Pizza Hut Pau Scoring Shots SOG Saves Fouls Offsides CK Crew vs. Sall Saturday, Ap Crew Stadiun Scoring Shots SOG Saves Fouls Offsides CK	ril 10 - 8:30 p.m k (T 2-2)  Grew 0-2-2 3-5-8 0-4-4 2-3-5 3-9-12 2-2-4 1-1-2 1-1-2 1-1-2 1-1-2 1-1-1 1-3-1 1-3-4 6-6-12 2-0-2 3-4-7	DAL 1.1=2 8.12=20 3.5=8 0.2=2 8.6=14 0.0=0 2.4=6  RSL 0.0=0 4.7=11 1.3=4 0.0=0 7.9=16 3.3=6	Sunday, May CommunityA Scoring Shots SOG Saves Fouls Offsides CK Crew vs. Los Saturday, M Crew Stadiur Scoring Shots SOG Saves Fouls Offsides CK	/ 23 - 4 p.m. merica Ballpark Crew 0 -1 = 1 4 -3 = 7 1 -1 = 2 2 -4 = 6 5 -7 = 12 5 -2 = 7 1 -3 = 4 4 Angeles ay 29 - 7:30 p.m m (L 2-0) Crew 0 -0 = 0 10 -11 = 21 4 -0 = 4 1 -0 = 1 2 -2 = 4 3 -3 = 6 7 -8 = 15	KC   O-0=0   7-11=18   2-4=6   1-0=1   8-2=10   O-1=1   1-2=3     LA   1-1=2   2-1=3   2-1=3   4-0=4   5-7=12   O-1=1     1-1=1   1-	Crew vs. Chic Saturday, Jul Crew Stadium Scoring Shorts SOG Saves Fouls Offsides CK Crew vs. Cha Tuesday, July Crew Stadium Scoring Shorts SOG Saves Fouls	(1800) (193 - 8 p.m. (192 - 1) (193 - 8 p.m. (193 - 1) (194 - 1) (195 - 1) (	CHI 1-0=1 7-9=16 1-1=2 0-1=1 2-10=12 1-1=2 0-3=3 CHS 0-0=0 4-3=7 0-0=0 1-3=4 4-5=9	Crew at Chive Saturday, Juli Home Depot of Scoring Shorts SOG Saves Fouls Offsides CK Crew at Phila Thursday, Auppl. Park (W Scoring Shorts SOG Saves Fouls	15 y 31 - 10:30 p.m. Lenter (L1-3) Crew 0-1=1 5-8=13 1-2=3 1-1=2 2-7=9 0-1=1 0-3=3 delphia 3-5 - 8 p.m. 2-1) Crew 1-1=2 4-6=10 2-3=5 2-0=2 6-6=12	CHV 2-1=3 8-5=13 3-2=5 1-1=2 7-7=14 1-1=2 1-1=2 1-1=2 4-0=4 1-2=3 4-0=4 1-2=3 8-5=13
Saturday, Ap Pizze Hut Par Scoring Shots SOG Saves Fouls Offsides CK Crew vs. Salt Saturday, Ap Crew Stadiun Scoring Shots SOG Saves Fouls CFW Stadiun Scoring Shots SOG Scoring Shots CK Crew Stadiun Scoring Shots SOG Saves Fouls CFW Stadiun Scoring Shots SOG Scoring Shots Social Scoring Shots Social Scoring Shots Social Scoring Shots Social Scoring Shots Social Scoring Shots Social Shots Shots Social Shots Social Shots Social Shots Social Shots Shots Shots Shots Social Shots Shots Social Shots	ril 10 - 8:30 p.m k (T 2-2)  Crew 0:2-2: 3.5-8 0:4-4 2:3-5 3:9-12 2:2-4 1:1-2 1 Lake ril 24 - 7:30 p.m n (W 1-0)  Crew 1:0-1 1:3-4 6:6-8-12 2:0-2 3:4-7	DAL 1-1=2 8-12=29 3-5=8 0-2=2 8-6=14 0-0=0 2-4=6 RSI 0-0=0 4-7=11 1-3=4 0-0=0 7-9=16 3-3-6 1-3=4	Sunday, May CommunityA Scoring Shots SOG Saves Fouls Offsides CK Crew vs. Los Saturday, M Crew Stadius Scoring Shots SOG Saves Fouls CK Crew vs. Los Saturday, M Crew Stadius Scoring Shots Source Saturday, M Crew Stadius Source Fouls CK CK Crew vs. Los Saturday, M Crew Stadius Source Fouls CK Crew vs. Los Saturday, M Crew Stadius Source Fouls CK CK Crew vs. Los Saturday, M Crew Stadius Source Fouls CK CK Crew vs. Los Saturday, M Crew Stadius Source Fouls CK Crew vs. Los Source Fouls CK Source Fouls CK Source Fouls CK Source Fouls CK Source Fouls CK Source Fouls CK Source Fouls CK Source Fouls CK Source Fouls CK Source Fouls CK Source Fouls CK Source Fouls Fou	(23 - 4 p.m. merica Ballpark Crew 0.1 = 1 4.3 = 7 1.1 = 2 2.4 = 6 5.7 = 12 5.2 = 7 1.3 = 4 4 Angeles ay 29 - 7:30 p.m m (L 2-0) Crew 0.0 = 0 0.1 = 21 4.0 = 4 1.0 = 1 2.2 = 4 3.3 = 6 7.8 = 15 Jose	KC   O-0=0   7-11=18   2-4=6   1-0=1   8-2=10   O-1=1   1-2=3     LA   1-1=2   2-1=3   2-1=3   4-0=4   5-7=12   O-1=1     1-1=1   1-	Crew vs. Chit Saturday, Jul Crew Stadium Scoring Shots SOG Sarves Fouls Offsides CK Crew vs. Cha Tuesday, Jul Crew Stadium Scoring Shots SOG Sarves Fouls Offsides CK	(1800) (1	CHI 1-0=1 7-9=16 1-1=2 0-1=1 2-10=12 1-1=2 0-3=3  CHS 0-0=0 4-3=7 0-0=0 1-3=4 4-5=9 2-3=5	Crew at Chive Saturday, Juli Home Depot of Scoring Shots SOG Saves Fouls Offsides CK Crew at Phila Thursday, Aup PPL Park (W Scoring Shots SOG Saves Fouls Offsides CK	15 y 31 - 10:30 p.m.  Center (L1-3) Crew 0-1=1 5-8=13 1-2=3 1-1=2 2-7=9 0-1=1 0-3=3  delphia g. 5 - 8 p.m. 2-1) Crew 1-1=2 4-6=10 2-3=5 2-0=2 6-6=12 1-3=4 1-1=2	CHV 2:1=3 8:5=13 3:2=5 7:7=14 1:1=2 1:1=2 PHL 1:0=1 6:6=12 4:0=4 1:2=3 8:5=13 2:0=2
Saturday, Ap Pizza Hut Pau Scoring Shots SOG Saves Fouls Offsides CK Crew vs. Sall Saturday, Ap Crew Stadium Scoring Shots SOG Saves Fouls Offsides CK	ril 10 - 8.30 p.m k (T 2-2)  Crew 0.2-2 3.5-8 0.4-4 2.3-5 3.9-12 2.2-4 1.1-2 1.1-2 1.1-2 1.1-2 1.1-2 1.1-3 1.1-2 1.1-3 1	DAL 1-1=2 8-12=29 3-5=8 0-2=2 8-6=14 0-0=0 2-4=6 RSI 0-0=0 4-7=11 1-3=4 0-0=0 7-9=16 3-3-6 1-3=4	Sunday, May CommunityA Scoring Shots SOG Saves Fouls Offsides CK Crew vs. Los Saturday, M Crew Stadiur Scoring Shots SOG Saves Fouls Offsides CK	/ 23 - 4 p.m. merica Ballpark Crew 0.1=1 4.3=7 1.1=2 2.4=6 5.7=12 5.2=7 1.3=4 i Angeles ay 29 - 7:30 p.m m (1 2-0) Crew 0.0=0 10.11=21 4.0=4 1.0=1 2.2=4 3.3=6 7.8=15 Jose June 2 - 7 p.m.	KC   O-0=0   7-11=18   2-4=6   1-0=1   8-2=10   O-1=1   1-2=3     LA   1-1=2   2-1=3   2-1=3   4-0=4   5-7=12   O-1=1     1-1=1   1-	Crew vs. Chic Saturday, Jul Crew Stadium Scoring Shorts SOG Saves Fouls Offsides CK Crew vs. Cha Tuesday, July Crew Stadium Scoring Shorts SOG Saves Fouls Offsides CK Crew at Hous	cago  ly 3 - 8 p.m.  n (W 2-1)  Crew 2-0 = 2 5-6 = 11 2-1 = 3 1-1 = 2 3-4 = 7 0-2 = 2 3-0 = 3 crieston (USOC) γ 6 - 7:30 p.m.  n (W 3-0)  Crew 1-2 = 3 5-10 = 15 3-5 = 8 0-0 = 0 6-4 = 10 0-0 = 0 3-3 = 6 ston	CHI 1-0=1 7-9=16 1-1=2 0-1=1 2-10=12 1-1=2 0-3=3  CHS 0-0=0 4-3=7 0-0=0 1-3=4 4-5=9 2-3=5	Crew at Chive Saturday, July Home Depot of Saturday, July Home Depot of Saturday, Saturday, Saturday, Saturday, Augher Depot of Saturday, Augher Depot of Saturday, Sa	y 31 - 10:30 p.m.  center (L1-3)	CHV 2:1=3 8:5=13 3:2=5 7:7=14 1:1=2 1:1=2 PHL 1:0=1 6:6=12 4:0=4 1:2=3 8:5=13 2:0=2
Saturday, Ap Pizze Hut Par Scoring Shots SOG Saves Fouls Offsides CK Crew vs. Salt Saturday, Ap Crew Stadiun Scoring Shots SOG Saves Fouls CFW Stadiun Scoring Shots SOG Scoring Shots CK Crew Stadiun Scoring Shots SOG Saves Fouls CFW Stadiun Scoring Shots SOG Scoring Shots Social Scoring Shots Social Scoring Shots Social Scoring Shots Social Scoring Shots Social Scoring Shots Social Shots Shots Social Shots Social Shots Social Shots Social Shots Shots Shots Shots Social Shots Shots Social Shots	ril 10 - 8:30 p.m k (T 2-2) Crew 0-2-2 3-5-8 0-4-4 2-3-5 3-9-12 2-2-4 1-1-2 1-1-2 1-1-2 1-1-2 1-1-2 1-1-2 1-1-2 1-1-3-4 6-6-12 2-0-2 3-4-7 11-1)	DAL 1-1=2 8-12=2-9 3-5=8 0-2=2 8-6-14 0-0=0 2-4=6  RSL 0-0=0 4-7=11 1-3=4 0-0=0 1-3=4	Sunday, May CommunityA Scoring Shots SOG Saves Fouls Offsides CK Crew vs. Los Saturday, M Crew Stadiur Scoring Shots SOG Saves Fouls Offsides CK	, 23 - 4 p.m. merica Ballpark Crew 0.1 = 1 4.3 = 7 1.1 = 2 2.4 = 6 5.7 = 12 5.2 = 7 1.3 = 4 4 Angeles ay 29 - 7:30 p.m m (L 2-0) Crew 0.0 = 0 10-11 = 21 4.0 = 4 1.0 = 1 2.2 = 4 3.3 = 6 7.8 = 15 Jose June 2 - 7 p.m. todium (T 2-2)	(C) -0.0-0 7-11=18 2-4-6 1-0-1 8-2=10 0-1=1 1-2=3 LA 1-1-2 2-1=3 2-1=3 4-0=4 5-7=12 0-1=1 0-0=0	Crew vs. Chit Saturday, Jul Crew Stadium Scoring Shots SOG Saves Fouls Offsides CK Crew vs. Cha Tuesday, July Crew Stadium Scoring Shots SOG Saves Fouls Offsides CK Crew at Hous Saturday, July	(1800) (193 - 8 p.m. n (W 2-1) (193 - 8 p.m. n (W 2-1) (194 - 20 - 2 (195 - 6 - 11 (195 - 1) (19	CHI 1-0=1 7-9=16 1-1=2 0-1=1 2-10=12 1-1=2 0-3=3  CHS 0-0=0 4-3=7 0-0=0 1-3=4 4-5=9 2-3=5	Crew at Chive Saturday, Juli Home Depart of Saturday, Juli Home Depart of Saves Fouls Offsides CK Crew at Phila Thursday, Aup PPL Park (W Scoring Shots SOG Saves Fouls Offsides CK Crew at Real Saturday, Aug	15 y 31 - 10:30 p.m.  Lenter (L1-3) Crew 0-1=1 5-8=13 1-2=3 1-1=2 2-7=9 0-1=1 0-3=3  delphia 9, 5 - 8 p.m. 2-1) Crew 1-1=2 4-6=10 2-3=5 2-0=2 6-6=12 1-3=4 1-1=2 Solit Lake 9, 14 - 9 p.m.	CHV 2:1=3 8:5=13 3:2=5 7:7=14 1:1=2 1:1=2 PHL 1:0=1 6:6=12 4:0=4 1:2=3 8:5=13 2:0=2
Saturday, Ap Pizza Hut Par Scoring Shots SOG Saves Fouls Offsides CK Crew vs. Salt Saturday, Ap Crew Stadium Scoring Shots SOG Saves Fouls CK Crew stadium Scoring Shots SOG Saves Fouls CK CK Crew vs. Salt Saturday, Ap Crew Stadium Scoring Shots SOG Saves Fouls Sours Sou	ril 10 - 8:30 p.m k (T 22)  Grew 0:2-2 3.5-8 0:4-4 2:3-5 3.9-12 2:2-4 1:1-2 1:Lake ril 24 - 7:30 p.m n (W 1-0) Grew 1:0-1 1:3-4 6:6-12 2:0-2 3:4-7 tle py 1 - 10:30 p.m	DAL 1-1=2 8-12=2 3-5=8 0·2=2 8-6=14 0·0=0 2-4=6 RSI 0·0=0 4-7=11 1-3=4 0·0=0 3-3=6 1-3=4	Sunday, May CommunityA Scoring Shots SOG Saves Fouls Offsides CK Crew vs. Los Saturday, M Crew Stadiur Scoring Shots SOG Saves Fouls Offsides CK	/ 23 - 4 p.m. merica Ballpark Crew 0.1=1 4.3=7 1.1=2 2.4=6 5.7=12 5.2=7 1.3=4 i. Angeles ay 29 - 7:30 p.m m (L 20) Crew 0.0=0 10.11=21 4.0=4 1.0=1 2.2=4 3.3=6 7.8=15 Jose June 2 - 7 p.m. taddium (T 2-2) Crew	CO-0-0 7-11=18 2-4-6 1-0-1 8-2=10 0-1-1 1-2=3 LA 1-1=2 2-1=3 2-1=3 2-1=3 4-0-4 5-7=12 0-1=1 0-0=0	Crew vs. Chit Saturday, Jul Crew Stadium Scoring Shots SOG Saves Fouls Offsides CK Crew vs. Cha Tuesday, July Crew Stadium Scoring Shots SOG Saves Fouls Offsides CK Crew at Hous Saturday, July	(1806) (1807) (1	CHI 1-0=1 7-9=16 1-1=2 0-1=1 2-10=12 1-1=2 0-3=3  CHS 0-0=0 4-3=7 0-0=0 1-3-4 4-5=9 1-4=5	Crew at Chive Saturday, July Home Depot of Saturday, July Home Depot of Saturday, Saturday, Saturday, Saturday, Augher Depot of Saturday, Augher Depot of Saturday, Sa	15 y 31 - 10:30 p.m.  Lenter (L1-3) Crew 0-1=1 5-8=13 1-2=3 1-1=2 2-7=9 0-1=1 0-3=3  delphia g.5-8 p.m. 2-1) Crew 1-1=2 4-6=10 2-3=5 2-0=2 6-6=12 1-3=4 1-1=2  Solt Lake lium (L0-2)	CHV 2-1=3 8-5=13 3-2=5 1-1=2 7-7=14 1-1=2 1-1=2 PHL 1-0=1 6-6=12 4-0=4 1-2=3 8-5=13 2-0=2 2-3=5
Saturday, Ap Pizza Hut Par Scoring Shots SOG Saves Fouls Offsides CK Crew vs. Sall Saturday, Ap Crew Stadiun Scoring Shots SOG Saves Fouls Offsides CK	ril 10 - 8:30 p.m k (T 2-2)  Crew 0-2-2 3-5-8 0-4-4 2-3-5 3-9-12 2-2-4 1-1-2 1-1-2 1-1-2 1-1-2 1-1-2 1-1-3 1-3-4 6-6-12 2-0-2 3-4-7 1-1-1 1-1 1-1 1-1 1-1 1-1 1-1 1-1 1-1	DAL 1-1=2 8-12=2-0 8-12=2-0 3-5=8 0-2=2 8-6-114 0-0=0 2-4=6  RSL 0-0=0 4-7-11 1-3=4 0-0=0 7-9-16 1-3=4	Sunday, May CommunityA Scoring Shots SOG Saves Fouls Offsides CK Crew Vs. Los Saturday, M Crew Stadiur Scoring Shots SOG Saves Fouls Offsides CK	r 23 - 4 p.m. merica Ballpark Crew 0 -1 = 1 4 -3 = 7 1 -1 = 2 2 -4 = 6 5 -7 = 12 5 -2 = 7 1 -3 = 4 Angeles ay 29 - 7:30 p.m m (1 2-0) Crew 0 -0 = 0 10 -11 = 21 4 -0 = 4 1 -0 = 1 2 -2 = 4 3 -3 = 6 7 -8 = 15 Jose June 2 - 7 p.m. crew 1 -1 = 1	(C 0.9=0 7.11=18 2.4=6 1.0=1 1.2=3 1.2=3 1.1=2 2.1=3 2	Crew vs. Chic Saturday, Jul Crew Stadium Scoring Shorts SOG Saves Fouls Offsides CK Crew vs. Cha Tuesday, July Crew Stadium Scoring Shorts SOG Saves Fouls Offsides CK Crew at Hous Saturday, Jul Robertson St	(100 c) (100 c	CHI 1-0=1 7-9=16 1-1=2 0-10=12 1-1=2 0-3=3 CHS 0-0=0 4-3=7 0-0=0 1-3=4 4-5=9 1-4=5	Crew at Chive Saturday, July Home Depart of Saturday, July Home Depart of Saves Fouls Offsides CK Crew at Phila Thursday, Aup PPL Park (W Scoring Shorts SOG Saves Fouls Offsides CK Crew at Real Saturday, Aug Rio Tinto Stat	15 y 31 - 10:30 p.m.  Lenter (L1-3) Crew 0.1=1 5-8=13 1.2=3 1.1=2 2.7=9 0.1=1 0.3=3  delphia 3,5 - 8 p.m. 2-1) Crew 1.1=2 4.6=10 2.3=5 2.0=2 6.6=12 1.3=4 1.1=2 Salt Lake 3,14 - 9 p.m. lium (L0-2) Crew Crew Crew	CHV 2-1-3 8-5=13 3-2=5 1-1=2 7-7=14 1-1-2 1-1-2 PHL 1-0=1 4-0=4 1-2=3 8-5=13 2-0=2 2-3=5
Saturday, Ap Pizze Hut Par Scoring Shots SOG Saves Fouls Offsides CK Crew vs. Salt Saturday, Ap Crew Stadiun Scoring Shots SOG Saves Fouls CK Crew stadiun Scoring Shots SOG Saves Fouls Soure Saturday, Ap Crew Stadiun Scoring Shots SOG Saves Fouls Soure Saves Fouls Soure Saves Fouls Soure Soure Soure Saves Fouls Soure Saves Fouls Soure Saves Fouls Soure Saves Fouls Soure Saves Fouls Soure Fouls Soure Saves Fouls Soure Fouls	ril 10 - 8:30 p.m k (T 2-2)  Crew 0:2-2 3.5-8 0:4-4 2:3-5 3.9-12 2:2-4 1:1-2 1:Lake ril 24 - 7:30 p.m n (W 1-0) Crew 1:0-1 1:3-4 6:6-12 2:0-2 3:4-7 ttle ay 1 - 10:30 p.m 17 1-1) Crew 1:0-1 3:4-7	DAL 1-1=2 8-12=2-9 8-12=2-9 0-2=2 8-6=14 0-0=0 2-4=6  RSI 0-0=0 4-7=11 1-3=4 0-0=0 7-9=16 3-3=6 1-3=4	Sunday, May CommunityA Scoring Shots SOG Saves Fouls Offsides CK Crew vs. Los Saturday, M Crew Stadiun Scoring Shots SOG Saves Fouls Offsides CK	/ 23 - 4 p.m. merica Ballpark Crew 0.1 = 1 4.3 = 7 1.1 = 2 2.4 = 6 5.7 = 12 5.2 = 7 1.3 = 4 4 Angeles ay 29 - 7:30 p.m m (L 2-0) Crew 0.0 = 0 10.11 = 21 4.0 = 4 1.0 = 1 2.2 = 4 3.3 = 6 7.8 = 15 Jose June 2 - 7 p.m. crew 1.1 = 1 7.4 = 11	CO-0-0-0 7-11=18 2-4-6 1-0-1 8-2=10 0-1-1 1-2=3 1-1-2 2-1-3 2-1-3 2-1-3 4-0-4 5-7-12 0-1-1 0-0-0	Crew vs. Chi Saturday, Jul Crew Stadium Scoring Shots SOG Sarves Fouls Offsides CK Crew vs. Cha Tuesday, Jul Crew Stadium Scoring Shots SOG Sarves Fouls Offsides CK Crew at Hous Saturday, Jul Robertson St	rago  ly 3 - 8 p.m.  n (W 2-1)  Crew 2-0=2 5-6=11 2-1=3 1-1=2 3-4=7 0-2=2 3-0-3 strleston (USOC)  f 6 - 7:30 p.m.  n (W 3-0)  Crew 1-2=3 5-10=15 3-5=8 0-0=0 6-4=10 0-0=0 3-3=6 ston  dium (T 0-0) Crew 0-0=0	CHI 1-0=1 7-9=16 1-1=2 0-1=1 2-10=12 1-1=2 0-3=3  CHS 0-0=0 4-3=7 0-0=0 1-3=4 4-5=5 1-4=5	Crew at Chive Saturday, Jul Home Depot of Scoring Shots SOG Saves Fouls Offsides CK Crew at Phila Thursday, Aup PPL Park (W Scoring Shots SOG Saves Fouls Offsides CK Crew at Real Saturday, Aug Rie Tinto Stat Scoring Scoring Saves Souls Saturday, Aug Rie Tinto Stat Scoring Scoring	15   10:30 p.m.	CHV 2-1=3 8-5=13 3-2=5 1-1=2 7-7=14 1-1=2 1-1=2 PHL 1-0=1 6-6=12 4-0=4 1-2=3 8-5=13 2-0=2 2-3=5
Saturdey, Ap Pizze Hut Par Scoring Shots SOG Saves Fouls Offsides CK Crew vs. Sall Saturdey, Ap Crew Stadium Scoring Shots SOG Saves Fouls Offsides CK Crew at Seat Saturdey, Ma Qwest Field ( Scoring Shots Socing Shots Socing Shots Socing Saturdey, Ap Saturdey, Ma Scoring Shots Socing Shots Socing Saturdey, Ap Saturdey, Ma Saturdey, Ma Saturdey, Ap Saturdey, Ma Saturdey, Ma Saturd	ril 10 - 8:30 p.m k (T 2-2)  Crew 0:2-2 3.5-8 0:4-4 2:3-5 3.9-12 2:2-4 1:1-2 1:Lake ril 24 - 7:30 p.m n (W 1-0) Crew 1:0-1 1:3-4 6:6-12 2:0-2 3:4-7 tle ny 1 - 10:30 p.m IT 1-1) Crew 1:0-1 3:4-7 10-1 10-1 10-1 10-1 10-1 10-1 10-1 10	DAL 1-1=2 8-12=20 8-12=20 3-5=8 0-2=2 8-6=14 0-0=0 2-4=6  RSL 0-0=0 4-7=11 1-3=4 0-0=0 7-9=16 3-3-6 1-3=4	Sunday, May CommunityA Scoring Shots SOG Saves Fouls Offsides CK  Crew vs. Los Saturday, M Crew Stadius Scoring Shots SOG Saves Fouls Offsides CK  Crew at San Wednesday, Buck Shots SoG Soves SoG Soves SoG Soves SoG Soves	/ 23 - 4 p.m. merica Ballpark Crew 0 -1 = 1 4 -3 = 7 1 -1 = 2 2 -4 = 6 5 -7 = 12 5 -2 = 7 1 -3 = 4 i Angeles ay 29 - 7:30 p.m m (1 2-0) Crew 0 -0 = 0 10 -11 = 21 4 -0 = 4 1 -0 = 1 2 -2 = 4 3 -3 = 6 7 -8 = 15 Jose June 2 - 7 p.m. radium (T 2-2) Crew 1 -1 = 1 7 -4 = 11 5 -1 = 6	CO-0-0 O-0-0 O-0-0 O-1-1 10-1 8-2-10 O-1-1 1.2-3 LA 1.1-2 2.1-3 2.1-3 2.1-3 4.0-4 5.7-12 O-1-1 O-0-0	Crew vs. Chic Saturday, Jul Crew Stadium Shorts SOG Saves Fouls Offsides CK Crew vs. Cha Tuesday, July Crew Stadium Scoring Shorts SOG Saves Fouls Offsides CK Crew at Hous Saturday, Jul Robertson St	cago  y 3 - 8 p.m. n (W 2-1) Crew 2-0=2 5-6=11 2-1=3 1-1=2 3-4=7 0-2=2 3-0=3 strieston (USOC) y 6 - 7:30 p.m. n (W 3-0) Crew 1-2=3 5-10=15 3-5=8 0-0=0 6-4=10 0-0=0 3-3=6 ston ly 10 - 7:30 p.m. addium (T0-0) Crew 0-0=0 4-5=9	CHI 1-0=1 7-9=16 1-1=2 1-1=2 0-3=3  CHS 0-0=0 4-3=7 0-0=0 1-3=4 4-5=9 2-3=5 1-4=5  HOU 0-0=0 3-4=7	Crew at Chive Saturday, July Home Depot of Social Shoring Saves Fouls Offsides CK  Crew at Real Saturday, Aug Rie Tinto Staturday, Aug Rie Tinto Staturday, Aug Rie Tinto Staturday, Social Shoring Sh	y 31 - 10:30 p.m. center (L1-3) Crew 0-1=1 5-8=13 1-2=3 1-1=2 2-7=9 0-1=1 0-3=3 delphia 3, 5-8 p.m. 2-1) Crew 1-1=2 4-6=10 2-3=5 2-0=2 6-6=12 1-3=4 1-1=2 Salt Lake 1-1-2 Salt Lake 1-1-2 Grew 0-0-0 3-7=10	CHV 2-1-3 3-2-5 1-1-2 1-1-2 1-1-2 PHL 1-0-1 1-0-1 4-0-4 1-2-3 8-5-13 2-0-2 2-3-5 RSL 1-1-2 1-1-2
Saturday, Ap Pizza Hut Par Scoring Shots SOG Saves Fouls Offsides CK Crew vs. Salt Saturday, Ap Crew Stadiun Scoring Shots SOG Saves Fouls Offsides CK Crew Stadiun Scoring Shots SOG Saves Fouls Offsides CK Crew Stadiun Soring	ril 10 - 8:30 p.m k (T 2-2)  Crew 0:2-2: 3.5-8 0:4-4-4 2:3-5: 3.9-12 2:2-4 1:1-2 1:Lake ril 24 - 7:30 p.m 1:0-1 5:9-14 1:0-1 1:3-4 6:6-12 2:0-2 3:4-7 the ny 1 - 10:30 p.m 1:1-1) Crew 1:0-1 1:0-1 1:3-4 1:0-1 1:3-1 1:1-2	DAL 1-1=2 8-12=2-9 3-5=8 0-2=2 8-6=14 0-0=0 2-4=6  RSI 0-0=0 4-7=11 1-3=4 0-0=0 7-9=16 3-3=6 1-0=1 7-9=16 2-1=3 1-1=2	Sunday, May CommunityA CommunityA Scoring Shots SOG Saves Fouls Offsides CK Crew vs. Los Saturday, Mi Crew Stadium Shots SOG Saves Fouls Offsides CK Crew at San Wednesday, Buck Shaw S Social Social Social Social Social So	/ 23 - 4 p.m. merica Ballpark Crew 0.1 = 1 4.3 = 7 1.1 = 2 2.4 = 6 5.7 = 12 5.2 = 7 1.3 = 4 4 Angeles ay 29 - 7:30 p.m m (L 2-0) Crew 0.0 = 0 0.1 = 21 4.0 = 4 1.0 = 1 2.2 = 4 3.3 = 6 7.8 = 15 Jose June 2 - 7 p.m. chadium (T 2-2) Crew 1.1 = 1 5.1 = 6 2.1 = 3	(C 0.9-0 0.9-0 7.11=18 2.4-6 1.0-1 1.2-3 1.2-3 1.1-1 0.0-0 0.1-1 0.0-0 1.3-1 0	Crew vs. Chit Saturday, Jul Crew Stadium Scoring Shots SOG Saves Fouls Offsides CK Crew vs. Cha Tuesday, Jul Crew Stadium Scoring Shots SOG Saves Fouls Offsides CK Crew at Hous Saturday, Jul Robertson St Scoring Shots So	(1800) (1	CHI 1.0=1 7.9=16 1.1=2 0.1=1 2.10=12 1.1=2 0.3=3  CHS 0.0=0 4.3=7 0.0=0 1.3=4 4.5=9 2.3=5 1.4=5  HOU 0.0=0 3.4=7 1.0=1	Crew at Chive Saturday, July Home Depart of Scoring Shots SOG Saves Fouls Offsides CK  Crew at Phila Thursday, Au, PPL Park (W Scoring Shots SOG Saves Fouls Offsides CK  Crew at Real Saturday, Au, Rio Tinto Stat Soog Shots Soog Saves Soog Shots Shots Soog Shots Soog Shots Soog Shots Shots Soog Shots Soog Shots Soog Shots Soog Shots Soog Shots Shots Soog Shots Shots Soog Shots	15 y 31 - 10:30 p.m.  Lenter (L1-3) Crew O-1=1 5-8=13 1-2=3 1-1=2 2-7=9 O-1=1 0-3=3  delphia g. 5 - 8 p.m. 2-1) Crew 1-1=2 4-6=10 2-3=5 2-0=2 6-6=12 1-3=4 1-1=2 Solt Lake g. 14 - 9 p.m. lium (L0-2) Crew O-0=0 3-7=10 1-3=4	CHV 2-1-3 8-5-13 8-5-13 8-5-13 8-2-5 1-1-2 7-7-14 1-1-2 1-1-2 PHL 1-0-1 6-6-12 4-0-4 1-2-3 8-5-13 2-0-2 2-3-5  RSI 1-1-2 9-5-14 3-2-5
Saturday, Ap Pizze Hut Par Scoring Shots SOG Saves Fouls Offsides CK Crew vs. Salts Saturday, Ap Crew Stadium Scoring Shots SOG Saves Fouls Offsides CK Crew stadium Scoring Shots SOG Saves Fouls Offsides CK Crew stadium Scoring Shots SOG Saves Fouls Offsides Coring Shots Soves Fouls Offsides Coring Shots Soves Fouls Offsides Coring Shots Soves Fouls Offsides Coring Shots Soves Fouls Offsides Coring Shots Soves Fouls Offsides Coring Shots Soves Fouls Offsides Coring Shots Soves Fouls Offsides Coring Shots Soves Fouls Offsides Coring Shots Soves Fouls Offsides Coring Shots Soves Fouls Offsides Coring Shots Soves Fouls Offsides Coring Shots Soves Fouls Offsides Coring Shots Soves Fouls Offsides Coring Shots Soves Fouls Offsides Coring Shots Soves Fouls Offsides Coring Shots Soves Fouls Offsides Coring Shots Soves Soves Fouls Offsides Coring Shots Soves Fouls Shots Soves Soves Shots Soves Soves Shots Soves Soves Shots Soves Shots Sh	ril 10 - 8.30 p.m k (T 2-2)  Grew 0.2-2 3.5-8 0.4-4 2.3-5-5 3.9=12 2.2-4 1.1-2	DAL 1-1=2 8-12=26 8-12=26 9-2-2 8-6=14 0-0=0 2-4=6  RSI 0-0=0 4-7=11 1-3=4 0-0=0 3-3=6 1-3=4  SEA 1-0=1 7-9=16 2-1=3 1-1=2 8-8=16	Sunday, May CommunityA Scoring Shots SOG Saves Fouls Offsides CK Crew vs. Los Saturday, M Crew Stadiut Scoring Shots SOG Saves Fouls CK Crew at San Wednesday, Buck Shots Social Scoring Shots Social Saves Fouls Social Saves Fouls Social Soci	/ 23 - 4 p.m. merica Ballpark Crew 0 -1 = 1 4 -3 = 7 1 -1 = 2 2 -4 = 6 5 -7 = 12 5 -2 = 7 1 -3 = 4 4 -3 = 7 1 -1 = 2 6 -2 = 7 -30 p.m m (L 2-0) Crew 0 -0 = 0 10 -11 = 21 4 -0 = 4 1 -0 = 1 2 -2 = 4 3 -3 = 6 7 -8 = 15 Jose June 2 - 7 p.m. tadium (T 2-2) 7 -4 = 11 5 -1 = 6 2 -1 = 3 4 -9 = 13	KC   O-0=0   O-0=0   O-0=0   O-0=0   O-0=0   O-1=1   I-2=3   I-1=2   O-1=1   O-0=0	Crew vs. Chic Saturday, Jul Crew Stadium Scoring Shots SOG Saves Fouls Offsides CK Crew vs. Cha Tuesday, July Crew Stadium Scoring Shots SOG Saves Fouls Offsides CK Crew at Hous Saturday, Jul Robertson St Scoring Shots So	cago  ly 3 - 8 p.m.  n (W 2-1)  Crew 2-0 = 2 5-6 = 11 2-1 = 3 1-1 = 2 3-4 = 7 0-2 = 2 3-0 = 3 striction (USOC)  f ο - 7:30 p.m.  n (W 3-0)  Crew 1-2 = 3 5-10 = 15 3-5 = 8 0-0 = 0 6-4 = 10 0-0 = 0 3-3 = 6 ston  ly 10 - 7:30 p.m.  addium (T 0-0)  Crew 0-0 = 0 4-5 = 9 1-1 = 2 1-0 = 1	CHI 1.0=1 7.9=16 1.1=2 1.1=2 0.3=3  CHS 0.0=0 4.3=7 0.0=0 1.3=4 4.5=9 2.3=5 1.4=5  HOU 0.0=0 3.4=7 1.0=1 1.1=2	Crew at Chive Saturday, July Home Depot of Saturday, July Home Depot of Saves Fouls Offsides CK Crew at Phila Thursday, Aup PPL Park (W Scoring Shots SOG Saves Fouls Offsides CK Crew at Real Saturday, Aug Rio Tinto Stat	y 31 - 10:30 p.m.  center (L1-3)	CHV 2-1-3 8-5=13 3-2-5 1-1-2 77=14 1-1-2 1-1-12 PHL 1-0-1 6-6-12 4-0-4 1-2-3 8-5=13 2-0-2 2-3-5 RSI 1-1-2 9-5=14 3-2-5 1-3-4
Seturday, Ap Pizze Hut Par Scoring Shots SOG Saves Fouls Offsides CK Crew vs. Salt Saturday, Ap Crew Stadiun SoG Saves Fouls Offsides CK Crew at Seat Saturday, Ma Crew Stadiun SoG Gwest Field ( Scoring Shots Saturday, Ap Crew Seat Saturday, Ap Crew Seat Soures Fouls Offsides CK	ril 10 - 8:30 p.m rk (T 2-2) Crew 0-2-2 3-5-8 0-4-4 2-3-5 3-9-12 2-2-4 1-1-2 1-1-2 1-1-2 1-1-2 1-1-2 1-1-2 1-1-3-4 6-6-12 2-0-2 3-4-7 11-1 1-1-3-4 1-1-3-	DAL 1-1=2 8-12=20 8-12=20 3-5=8 0-2=2 8-6-114 0-0=0 2-4=6  RSL 0-0=0 4-7=11 1-3=4 0-0=0 7-9=16 1-3=4 1-0=1 7-9=16 2-1=3 1-1=2 8-8=16 1-2=3	Sunday, May Community A Community A Community A Scoring Shots SOG Saves Fouls Offsides CK  Crew vs. Los Saturday, Mr. Crew Stadiun Scoring Shots SOG Saves Fouls Offsides CK  Crew at San Wednesday, Buck Show S Socing Shots SOG Saves Fouls Offsides CK Socing Shots Soring Shots Sh	/ 23 - 4 p.m. merica Ballpark Crew 0.1 = 1 4.3 = 7 1.1 = 2 2.4 = 6 5.7 = 12 5.2 = 7 1.3 = 4 4 Angeles ay 29 - 7:30 p.m m (L 2-0) Crew 0.0 = 0 10.11 = 21 4.0 = 4 1.0 = 1 2.2 = 4 3.3 = 6 7.8 = 15 Jose June 2 - 7 p.m. todium (T 2-2) Crew 1.1 = 1 7.4	(C) -0.0-0 7-11=18 2-4-6 1.0-1 8-2-10 0.1-1 1.2-3 1.1-2 2.1-3 2.1-3 2.1-3 4.0-4 5.7-12 0.0-0 1.1-1 6.5-11 3.2-5 4.0-4 10.6-16 3.4-6	Crew vs. Chic Saturday, Jul Crew Stadium Scoring Shots SOG Saves Fouls Offsides CK Crew vs. Cha Tuesday, July Crew Stadium Scoring Shots SOG Saves Fouls Offsides CK Crew at Hous Saturday, Jul Robertson St Scoring Shots S	(100 c) (100 c	CHI 1-0=1 7-9=16 1-1=2 0-10=12 1-1=2 0-3=3  CHS 0-0=0 4-3=7 0-0=0 1-3=4 4-5=9 2-3=5 1-4=5  HOU 0-0=0 3-4-7 1-0=1 1-1=2 5-3=8	Crew at Chive Saturday, July Home Depart of Saturday, July Home Depart of Saves Fouls Offsides CK Crew at Phila Thursday, Aup PPL Park (W Scoring Shots SOG Saves Fouls CK Crew at Real Saturday, Aug Rio Tinto Status SOG Saves Fouls Saturday, Saves Fouls Saturday, Saves Fouls Saves Fouls Shots SOG Saves Fouls Shots SOG Saves Fouls	15 y 31 - 10:30 p.m.  Lenter (L1-3) Crew 0-1=1 5-8=13 1-2=3 1-1=2 2-7=9 0-1=1 0-3=3  delphia 3, 5 - 8 p.m. 2-1) Crew 1-1=2 4-6=10 2-3=5 2-0=2 6-6=12 1-3=4 1-1=2 Salt Lake 0-0=0 3-7=10 1-3=4 1-1=2 7-6=13	CHV 2-1-3 8-5=13 3-2=5 1-1=2 7-7=14 1-1-2 1-1-2 PHL 1-0-1 6-6=12 4-0=4 1-2=3 8-5=13 2-0=2 2-3=5  RSI 1-1=2 RSI 1-1=2 1-1-2 RSI 1-1-2 RSI 1-1-2 RSI 1-1-2 RSI 1-1-2 RSI 1-1-2 RSI 1-1-3 RSI RSI 1-1-3 RSI RSI 1-1-3 RSI
Saturday, Ap Pizze Hut Par Scoring Shots SOG Saves Fouls Offsides CK Crew vs. Salts Saturday, Ap Crew Stadium Scoring Shots SOG Saves Fouls Offsides CK Crew stadium Scoring Shots SOG Saves Fouls Offsides CK Crew stadium Scoring Shots SOG Saves Fouls Offsides Coring Shots Soves Fouls Offsides Coring Shots Soves Fouls Offsides Coring Shots Soves Fouls Offsides Coring Shots Soves Fouls Offsides Coring Shots Soves Fouls Offsides Coring Shots Soves Fouls Offsides Coring Shots Soves Fouls Offsides Coring Shots Soves Fouls Offsides Coring Shots Soves Fouls Offsides Coring Shots Soves Fouls Offsides Coring Shots Soves Fouls Offsides Coring Shots Soves Fouls Offsides Coring Shots Soves Fouls Offsides Coring Shots Soves Fouls Offsides Coring Shots Soves Fouls Offsides Coring Shots Soves Fouls Offsides Coring Shots Soves Soves Fouls Offsides Coring Shots Soves Fouls Shots Soves Soves Shots Soves Soves Shots Soves Soves Shots Soves Shots Sh	ril 10 - 8.30 p.m k (T 2-2)  Grew 0.2-2 3.5-8 0.4-4 2.3-5-5 3.9=12 2.2-4 1.1-2	DAL 1-1=2 8-12=26 8-12=26 9-2-2 8-6=14 0-0=0 2-4=6  RSI 0-0=0 4-7=11 1-3=4 0-0=0 3-3=6 1-3=4  SEA 1-0=1 7-9=16 2-1=3 1-1=2 8-8=16	Sunday, May CommunityA Scoring Shots SOG Saves Fouls Offsides CK Crew vs. Los Saturday, M Crew Stadiut Scoring Shots SOG Saves Fouls CK Crew at San Wednesday, Buck Shots Social Scoring Shots Social Saves Fouls Social Saves Fouls Social Soci	/ 23 - 4 p.m. merica Ballpark Crew 0 -1 = 1 4 -3 = 7 1 -1 = 2 2 -4 = 6 5 -7 = 12 5 -2 = 7 1 -3 = 4 4 -3 = 7 1 -1 = 2 6 -2 = 7 -30 p.m m (L 2-0) Crew 0 -0 = 0 10 -11 = 21 4 -0 = 4 1 -0 = 1 2 -2 = 4 3 -3 = 6 7 -8 = 15 Jose June 2 - 7 p.m. tadium (T 2-2) 7 -4 = 11 5 -1 = 6 2 -1 = 3 4 -9 = 13	KC   O-0=0   O-0=0   O-0=0   O-0=0   O-0=0   O-1=1   I-2=3   I-1=2   O-1=1   O-0=0	Crew vs. Chic Saturday, Jul Crew Stadium Scoring Shots SOG Saves Fouls Offsides CK Crew vs. Cha Tuesday, July Crew Stadium Scoring Shots SOG Saves Fouls Offsides CK Crew at Hous Saturday, Jul Robertson St Scoring Shots So	cago  ly 3 - 8 p.m.  n (W 2-1)  Crew 2-0 = 2 5-6 = 11 2-1 = 3 1-1 = 2 3-4 = 7 0-2 = 2 3-0 = 3 striction (USOC)  f ο - 7:30 p.m.  n (W 3-0)  Crew 1-2 = 3 5-10 = 15 3-5 = 8 0-0 = 0 6-4 = 10 0-0 = 0 3-3 = 6 ston  ly 10 - 7:30 p.m.  addium (T 0-0)  Crew 0-0 = 0 4-5 = 9 1-1 = 2 1-0 = 1	CHI 1.0=1 7.9=16 1.1=2 1.1=2 0.3=3  CHS 0.0=0 4.3=7 0.0=0 1.3=4 4.5=9 2.3=5 1.4=5  HOU 0.0=0 3.4=7 1.0=1 1.1=2	Crew at Chive Saturday, July Home Depot of Saturday, July Home Depot of Saves Fouls Offsides CK Crew at Phila Thursday, Aup PPL Park (W Scoring Shots SOG Saves Fouls Offsides CK Crew at Real Saturday, Aug Rio Tinto Stat	y 31 - 10:30 p.m.  center (L1-3)	CHV 2-1-3 8-5=13 3-2-5 1-1-2 77=14 1-1-2 1-1-12 PHL 1-0-1 6-6-12 4-0-4 1-2-3 8-5=13 2-0-2 2-3-5 RSI 1-1-2 9-5=14 3-2-5 1-3-4

				n I II rees				
	ınicipal (CCL) , Aug. 18 - 8 p.		Crew vs. Joe	Public (CCL) ot. 14 - 8:00 p.m.		Crew at Tor	onto Oct 16 - 4:00 p.m.	
Crew Stadiu	, жиу. 16 - 6 р. ım (W 1-0)	m.	Crew Stadion	n (W 3-0)	•	BMO Field (		
	Crew			Crew	JP		Crew	TOR
Scoring	1-0=1		Scoring	0-3=3	0-0=0	Scoring	1-1=2	2-0=2
Shots SOG	5-10=15 5-2=7		Shots SOG	10-9=19 5-5=10	4-1=5 2-1=3	Shots SOG	5-7=12 1-3=4	6-3=9 3-1=4
Saves	2-1=3		Saves	2-1=3	5-2=7	Saves	1-1=2	0-2=2
Fouls	8-9=17		Fouls	9-4=14	4-8=12	Fouls	6-9=15	8-7=15
			Offsides	1-1=2	0 - 0 = 0	Offsides	1-1=2	0-0=0
Crew vs. Co	lorado vg. 21 - 7:30 p		CK	2-4=6	2-1=3	CK	2-5=7	2-2=4
Crew Stadiu		.m.	Crew vs. Sea	ttle		Crew at Col	orado (ECS 1)	
	Crew	COL		pt. 18 - 7:30 p.m.		Thursday, C	ct. 28 - 9:00 p.m.	
Scoring	1-2=3		Crew Stadium	n (L 0-4)		Dick's Spor	ting Goods Park (L	1-0)
Shots SOG	4-5=9 2-3=5		Cassina	<b>Crew</b> 0-0=0	SEA 3-1=4	Caarina	0-0=0	<b>COL</b> 1-0=1
Saves	1-2=3		Scoring Shots	7-7=14	9-7=16	Scoring Shots	1-8=9	10-5=15
Fouls	5-9=14		SOG	1-4=5	7-1=8	SOG	0-2=2	2-0=2
Offsides	2-4=6	0-0=0	Saves	4-0=4	1-4=5	Saves	1-0=1	0-2=2
CK	1-0=1 2-3=5		Fouls	7-9=16 1-0=1	8-4=12	Fouls	4-2=6 3-1=4	2-10=12 2-0=2
Offsides CK	3-3=6		Offsides CK	3-2=5	0-1=1 1-4=5	Offsides CK	2-3=5	3-6=9
CIC	0-0-0	4-1-5	CIC	0-2-3	1-4-5	Crew at Ne	w England	0-0-7
	itos Laguna (CC		Crew at Mun			Saturday, S	ept. 25 -7:30 p.m.	
Tuesday, Au	g. 24 - 10 p.m.		Wednesday,	Sept. 29 - 10 p.m		Gillette Sta	dium (T 2-2)	
Estadio Core	ona (L 0-1) Crew	SL	Estadio Nacio	onal (L 1-2) Crew	MUN	Cassina	Crew 0-2=2	NE 1-1=2
Scoring	Crew		Scoring	1-2=1	2-0=2	Scoring Shots	7-5=12	3-8=11
Shots	n/a		Shots	3-3=6	3-9=12	SOG	3-2=5	1-4=5
SOG	3	8	SOG	2-0=2	2-5=7	Saves	0-3=3	3-1=4
Saves	n/a		Saves	1-4=5	1-0=1	Fouls	9-11=20	5-6=11
Fouls Offsides	13 1		Fouls Offsides	5-7=12 2-0=2	4-7=11 3-2=5	Offsides CK	2-0=2 4-1=5	2-0=2 0-1=1
CK	2		CK	1-3=4	2-2=4	CK	4-1=3	0-1=1
							ittle (USOC)	
Crew vs. FC	Dallas		Crew at Chica	igo		Tuesday, O	rt. 5 - 10:00 p.m. 0	
	ug. 28 - 4 p.m.		Friday, Oct 8	- 9:00 p.m.		Caratan	Crew 1-0=1	SJ 1-1=2
Crew Stadio	ım (T 0-0) Crew	DAL	Toyota Park (	(L U-Z) Crew	СНІ	Scoring Shots	4-6=10	4-6=10
Scoring	0-0=0		Scoring	0-0=0	1-1=2	SOG	1-0=1	3-2=5
Shots	4-8=12	5-6=11	Shots	1-7=8	4-3=7	Saves	2-1=3	0-0=0
SOG	1-3=4		SOG	0-4=4	1-2=3	Fouls	5-5=10	6-5=11
Saves Fouls	0-2=2 7-3=10		Saves Fouls	0-1=1 8-4=12	0-3=3 7-7=14	Offsides CK	0-0=0 0-2=2	0-0=0 1-5=6
Offsides	1-2=3		Offsides	0-3=3	1-0=1	CK	0-2-2	1-5-0
CK	1-4=5	0-1=1	CK	3-2=5	3-3=6		Public (CCL)	
							ct. 21 - 8:00 p.m.	
Crew at DC	(USOC) . 1 - 7:30 p.m.		Crew vs. Phil	adelphia 24 - 4:00 p.m.		Marvin Lee	Stadium (W 4-1) Crew	JPFC
RFK Stadion	. 1 - 7:30 p.m. 1 (W 2-1)		Crew Stadium	n (W 3-1)		Scoring	4	1
	Crew	DC		Crew	PHI	Shots	9	7
	0-1-1-0=2	1-0-0-0=1	Scoring	2-1=3	0-1=1	SOG	4	3
Shots SOG	2-5-3-1=11 0-3-2-1=6	2-8-1-1=12 1-3-0-0=4	Shots SOG	5-6=11 4-3=7	4-12=16 1-8=9	Fouls	9 5	11
Saves	0-3-2-1=0	0-3-1-1=5	Saves	1-7=8	2-2=4	Offsides CK	5	2 3
	6-3-2-2=13	5-3-13=12	Fouls	7-3=10	5-5=10	Cit	3	
	2-3-0-2=7	1-0-0-0=1	Offsides	3-1=4	0 - 0 = 0		lorado (ECS 2)	
CK	0-1-1-0=1	2-2-0-0=4	CK	5-1=6	4-5=9	Saturday, N	lov. 6 - 4:00 p.m.	
Crew at D.C	United		Crow ve San	tos Laguna (CCL)		Crew Stadio	om (W 2-1) Crew	COL
	ept. 4 - 7:30 p.	.m.		t. 21 -8:00 p.m.		Scoring	1-1-0-0=2	0-1-0-0=1
RFK Stadiun	ı (W 1-0)		Crew Stadium	n (W 1-0)		Shots	8-5-3-2=18	8-6-0-1=15
	Crew			Crew	SAN	SOG	4-2-1-0=7	4-2-0-1=7
Scoring Shots	1-0=1 3-6=9		Scoring Shots	0-1=1 9-8-17	0-0=0 2-7=9	Saves Fouls	14-1-0-1=6 5-10-0-0=15	2-1-1-0=4 10-3-2-2=17
SOG	1-1=2		SOG	2-3=5	1-1=2	Offsides	4-2-1-0=7	0-0-0-0=0
Saves	0-0=0		Saves	1-1=2	2-2=4	CK	4-0-0-0=4	2-3-0-0=5
Fouls	2-10=12		Fouls	6-7=14	5-5=10			
Offsides	0-4=4		Offsides	3-0=3	1-0=1			
CK	1-3=4	3-1=4	CK	1-3=4	1-0=1			
Crew at Los	Angeles		Crew vs. San	Jose				
Saturday, S	ept. 11 - 10:30	p.m.	Saturday, Oc	t. 2 - 7:30 p.m.				
Home Depot	Center (L 1-3	)	Crew Stadium					
Scoring	O-1 = 1		Scoring	0-0=0	0-0=0			
Shots	5-3=8	8-3=11	Shots	11-6=17	5-5=10			
SOG	3-2=5	3-2=5	SOG	2-2=4	1-2=3			
Saves	1-1=2	3-1=4	Saves	1-2=3	2-2=4			
Fouls Offsides	3-3=6 3-3=6		Fouls	4-11=15 1-2=3	4-1=5 1-0=1			
Offsides CK	3-3=6 4-0=4		Offsides CK	1-2=3 3-4=7	2-1=3			

### 2010 SEASON IN REVIEW



## **ALL-TIME RECORDS VS. MLS OPPONENTS**

REGULAR SE	ASON											
Crew vs. Eastern												
Opponent	GP	W	L.	T	ОТ	SO	Pts.	Pct.	Home	Away	GF	GA
Chicago	42	- 11	18	13	0-0-3	0-1	46	.417	6-8-6	5-10-7	63	65
D.C. United	49	19	22	8	2-0-3	0-5	65	.469	13 <i>-7</i> -5	6-15-3	70	72
Kansas City	41	19	17	5	0-0-2	0-2	62	.524	11-8-3	8-9-2	70	62
New England	52	26	16	10	1-1-3	4-1	80	.596	14-6-6	12-10-4	81	65
New York	50	23	22	5	0-2-1	0-0	74	.510	14-9-2	9-13-3	61	67
Philadelphia	2	2	0	0	0-0-0	0-0	6	1.000	1-0-0	1-0-0	5	2
Toronto FC	- 11	5	0	6	0-0-0	0-0	21	.727	4-0-2	1-0-4	18	10
Eastern Totals	247	105	95	47	3-3-12	4-9	354	.520	63-38-24	42-57-23	368	343
Crew vs. Wester				т			ъ.				0.5	-
Opponent	GP	w	L		ОТ	SO	Pts.	Pct.	Home	Away	GF	GA
CD Chivas USA	12	4	6	2	0-0-0	0-0	14	.417	3-1-2	1-5-0	15	18
Colorado	33	10	15		0-1-3	1-2	36	.545	7-6-4	3-9-4	40	45
FC Dallas	38	15	15	8	0-1-4	1-1	51	.500	10-4-6	5-11-2	52	53 9
Houston	10	3	2	5	0-0-0	0-0	14	.550	3-1-1	0-1-4	11	
Los Angeles	34	15	- 11	8	0-0-3	3-0	47	.559	8-3-4	7-8-4	48	43
Real Salt Lake	12	7	4	1	0-0-0	0-0	22	.625	5-1-0	2-3-1	16	12
San Jose	33	18	12	3	1-1-1	2-3	53	.590	12-3-1	6-9-2	60	49
Seattle	4	0	2	2	0-0-0	0-0	2	.250	0-2-0	0-0-2	2	7
Western Totals	176	72	67	37	1-3-12	7-6	239	.514	48-21-18	24-46-19	244	236
Crew vs. Inactive	Clubs											
Opponent	GP	w	L	T	ОТ	SO	Pts.	Pct.	Home	Away	GF	GA
Miami	12	6	5	i	0-0-1	0-0	19	.542	5-0-1	1-5-0	24	19
Tampa Bay	23	10	13	ò	0-0-0	2-3	26	.435	4-7-0	6-6-0	39	43
Inactive Totals	35	16	18	ĭ	0-0-1	2-3	45	.471	9-7-1	7-11-0	63	62
All-Time Crew vs	. MLS T	otals										
	GP	W	L	T	OT	SO	Pts.	Pct.	Home	Away	GF	GA
Crew Totals	458	193	180	85	4-6-24	13-18	738	.514	120-66-4	3 73-114-42	675	641
DIAVALLA												
PLAYOFFS												
Crew vs. Eastern												
Crew vs. Eastern Opponent	GP	W	ı	Ţ	ОТ	so	Pct.	Home	Away	GF	GA	
Crew vs. Eastern Opponent Chicago	<b>GP</b>	<b>W</b>	0	0	0-0-0	0-0	1.00	1-0-0	<b>Away</b> 0-0-0	<b>GF</b> 2	- 1	
Crew vs. Eastern Opponent Chicago D.C. United	<b>GP</b> 1 8	<b>W</b> 1 2	0	0	0-0-0 0-0-0	0-0 0-0	1.00 .250	1-0-0 2-1-0	<b>Away</b> 0-0-0 0-5-0	<b>GF</b> 2 12	1 18	
Crew vs. Eastern Opponent Chicago D.C. United Kansas City	GP 1 8 2	1 2 1	0 6 0	0 0 1	0-0-0 0-0-0 0-0-0	0-0 0-0 0-0	1.00 .250 .750	1-0-0 2-1-0 1-0-0	<b>Away</b> 0-0-0 0-5-0 0-0-1	<b>GF</b> 2 12 3	1 18 1	
Crew vs. Eastern Opponent Chicago D.C. United Kansas City New England	GP 1 8 2 5	<b>W</b> 1 2 1 0	0 6 0 2	0 0 1 3	0-0-0 0-0-0 0-0-0 0-0-2	0-0 0-0 0-0 0-0	1.00 .250 .750 .300	1-0-0 2-1-0 1-0-0 0-1-1	Away 0-0-0 0-5-0 0-0-1 0-1-2	<b>GF</b> 2 12 3 3	1 18 1 5	
Crew vs. Eastern Opponent Chicago D.C. United Kansas City New England New York	GP 1 8 2 5 3	W 1 2 1 0 3	0 6 0 2 0	0 0 1 3 0	0-0-0 0-0-0 0-0-0 0-0-2 0-0-0	0-0 0-0 0-0 0-0 1-0	1.00 .250 .750 .300 1.00	1-0-0 2-1-0 1-0-0 0-1-1 2-0-0	Away 0-0-0 0-5-0 0-0-1 0-1-2 1-0-0	<b>GF</b> 2 12 3 3 9	1 18 1 5 5	
Crew vs. Eastern Opponent Chicago D.C. United Kansas City New England New York Toronto FC	GP 1 8 2 5 3 0	W 1 2 1 0 3 0	0 6 0 2 0	0 0 1 3 0	0-0-0 0-0-0 0-0-0 0-0-2 0-0-0 0-0-0	0-0 0-0 0-0 0-0 1-0 0-0	1.00 .250 .750 .300 1.00	1-0-0 2-1-0 1-0-0 0-1-1 2-0-0 0-0-0	Away 0-0-0 0-5-0 0-0-1 0-1-2 1-0-0 0-0-0	<b>GF</b> 2 12 3 3 9 0	1 18 1 5 5	
Crew vs. Eastern Opponent Chicago D.C. United Kansas City New England New York	GP 1 8 2 5 3	W 1 2 1 0 3	0 6 0 2 0	0 0 1 3 0	0-0-0 0-0-0 0-0-0 0-0-2 0-0-0	0-0 0-0 0-0 0-0 1-0	1.00 .250 .750 .300 1.00	1-0-0 2-1-0 1-0-0 0-1-1 2-0-0	Away 0-0-0 0-5-0 0-0-1 0-1-2 1-0-0	<b>GF</b> 2 12 3 3 9	1 18 1 5 5	
Crew vs. Eastern Opponent Chicago D.C. United Kansas City New England New York Toronto FC Eastern Totals	GP 1 8 2 5 3 0 19	W 1 2 1 0 3 0 <b>7</b>	0 6 0 2 0	0 0 1 3 0	0-0-0 0-0-0 0-0-0 0-0-2 0-0-0 0-0-0	0-0 0-0 0-0 0-0 1-0 0-0	1.00 .250 .750 .300 1.00	1-0-0 2-1-0 1-0-0 0-1-1 2-0-0 0-0-0	Away 0-0-0 0-5-0 0-0-1 0-1-2 1-0-0 0-0-0	<b>GF</b> 2 12 3 3 9 0	1 18 1 5 5	
Crew vs. Eastern Opponent Chicago D.C. United Kansas City New England New York Toronto FC Eastern Totals Crew vs. Western	GP 1 8 2 5 3 0 19	W 1 2 1 0 3 0 <b>7</b>	0 6 0 2 0	0 0 1 3 0	0-0-0 0-0-0 0-0-0 0-0-2 0-0-0 0-0-0	0-0 0-0 0-0 0-0 1-0 0-0	1.00 .250 .750 .300 1.00	1-0-0 2-1-0 1-0-0 0-1-1 2-0-0 0-0-0	Away 0-0-0 0-5-0 0-0-1 0-1-2 1-0-0 0-0-0 1-6-3	<b>GF</b> 2 12 3 3 9 0	1 18 1 5 5	
Crew vs. Eastern Opponent Chicago D.C. United Kansas City New England New York Toronto FC Eastern Totals	GP 1 8 2 5 3 0 19	W 1 2 1 0 3 0 7	0 6 0 2 0 0 8	0 0 1 3 0 0 <b>4</b>	0-0-0 0-0-0 0-0-0 0-0-2 0-0-0 0-0-2	0-0 0-0 0-0 0-0 1-0 0-0	1.00 .250 .750 .300 1.00 .000	1-0-0 2-1-0 1-0-0 0-1-1 2-0-0 0-0-0 <b>6-2-1</b>	Away 0-0-0 0-5-0 0-0-1 0-1-2 1-0-0 0-0-0	GF 2 12 3 3 9 0 29	1 18 1 5 5 0 <b>30</b>	
Crew vs. Eastern Opponent Chicago D.C. United Kansas City New England New York Toronto FC Eastern Totals Crew vs. Western Opponent CD Chivas USA	GP 1 8 2 5 3 0 19 n Confe GP 0	W 1 2 1 0 3 0 7	0 6 0 2 0 0 8	0 0 1 3 0 0 4	0-0-0 0-0-0 0-0-0 0-0-2 0-0-0 0-0-2	0-0 0-0 0-0 0-0 1-0 0-0 1-0	1.00 .250 .750 .300 1.00 .000 .474	1-0-0 2-1-0 1-0-0 0-1-1 2-0-0 0-0-0 <b>6-2-1</b> Home 0-0-0	Away 0-0-0 0-5-0 0-0-1 0-1-2 1-0-0 0-0-0 1-6-3	GF 2 12 3 3 9 0 0 29	1 18 1 5 5 0 30	
Crew vs. Eastern Opponent Chicago D.C. United Kansas City New England New York Toronto FC Eastern Totals Crew vs. Western Opponent	GP 1 8 2 5 3 0 19	W 1 2 1 0 3 0 7 Perence W 0	0 6 0 2 0 0 <b>8</b>	0 0 1 3 0 0 4	0-0-0 0-0-0 0-0-0 0-0-2 0-0-0 0-0-2	0-0 0-0 0-0 0-0 1-0 0-0 1-0	1.00 .250 .750 .300 1.00 .000 .474 Pct.	1-0-0 2-1-0 1-0-0 0-1-1 2-0-0 0-0-0 <b>6-2-1</b> Home 0-0-0 1-1-0	Away 0-0-0 0-5-0 0-0-1 0-1-2 1-0-0 0-0-0 1-6-3	GF 2 12 3 3 9 0 29 GF 0	1 18 1 5 5 0 30 GA	
Crew vs. Eastern Opponent Chicago D.C. United Kansas City New England New York Toronto FC Eastern Totals Crew vs. Western Opponent CD Chivas USA Colorado FC Dallas	GP 1 8 2 5 3 0 19 n Confe GP 0 2	W 1 2 1 0 3 0 7 Perence W 0 1	0 6 0 2 0 0 8	0 0 1 3 0 0 4	0-0-0 0-0-0 0-0-0 0-0-2 0-0-0 0-0-2	0-0 0-0 0-0 0-0 1-0 0-0 1-0	1.00 .250 .750 .300 1.00 .000 .474 Pct. .000 .500	1-0-0 2-1-0 1-0-0 0-1-1 2-0-0 0-0-0 <b>6-2-1</b> Home 0-0-0 1-1-0 0-0-0	Away 0-0-0 0-5-0 0-0-1 0-1-2 1-0-0 0-0-0 1-6-3  Away 0-0-0 0-1-0 0-0-0	GF 2 12 3 3 9 0 29 GF 0 0	1 18 1 5 5 0 30	
Crew vs. Eastern Opponent Chicago D.C. United Kansas City New England New York Toronto FC Eastern Totals  Crew vs. Western Opponent CD Chivas USA Colorado FC Dallas Houston	GP 1 8 2 5 3 0 19 n Confe GP 0 2 0	W 1 2 1 0 3 0 7 Perence W 0 1 0	0 6 0 2 0 0 <b>8</b>	0 0 1 3 0 0 4	0-0-0 0-0-0 0-0-0 0-0-2 0-0-0 0-0-2 OT 0-0-0 1-1-0 0-0-0	0-0 0-0 0-0 0-0 1-0 0-0 1-0	1.00 .250 .750 .300 1.00 .000 .474 Pct.	1-0-0 2-1-0 1-0-0 0-1-1 2-0-0 0-0-0 <b>6-2-1</b> Home 0-0-0 1-1-0	Away 0-0-0 0-5-0 0-0-1 0-1-2 1-0-0 0-0-0 1-6-3	GF 2 12 3 3 9 0 29 GF 0 0 0 0	1 18 1 5 5 0 30 30	
Crew vs. Eastern Opponent Chicago D.C. United Kansas City New England New York Toronto FC Eastern Totals Crew vs. Western Opponent CD Chivas USA Colorado FC Dallas	GP 1 8 2 5 3 0 19 n Confe GP 0 2 0 0	W 1 2 1 0 3 0 7 Perence W 0 1 0 0	0 6 0 2 0 0 <b>8</b> <b>L</b> 0 2 0	0 0 1 3 0 0 4 <b>T</b> 0 0 0	0-0-0 0-0-0 0-0-0 0-0-2 0-0-0 0-0-2 OT 0-0-0 1-1-0 0-0-0	0-0 0-0 0-0 0-0 1-0 0-0 1-0 <b>SO</b> 0-0 0-0 0-0	1.00 .250 .750 .300 1.00 .000 .474 Pct. .000 .500 .000	1-0-0 2-1-0 1-0-0 0-1-1 2-0-0 0-0-0 <b>6-2-1</b> Home 0-0-0 1-1-0 0-0-0 0-0-0	Away 0-0-0 0-5-0 0-0-1 0-1-2 1-0-0 0-0-0 1-6-3  Away 0-0-0 0-1-0 0-0-0 0-0-0	GF 2 12 3 3 9 0 0 29 GF 0 0 0 0 0 0 0	1 18 1 5 5 0 30 30	
Crew vs. Eastern Opponent Chicago D.C. United Kansas City New England New York Toronto FC Eastern Totals Crew vs. Western Opponent CD Chivas USA Colorado FC Dallas Houston Los Angeles	GP 1 8 2 5 3 0 19 m Confe GP 0 2 0 0 0	W 1 2 1 0 3 0 7 Perence W 0 1 0 0 0 0	0 6 0 2 0 0 8 <b>L</b> 0 2 0 0	0 0 1 3 0 0 4 <b>T</b> 0 0 0	0-0-0 0-0-0 0-0-0 0-0-2 0-0-0 0-0-2 OT 0-0-0 1-1-0 0-0-0 0-0-0	0-0 0-0 0-0 0-0 1-0 0-0 1-0 <b>SO</b> 0-0 0-0 0-0	1.00 .250 .750 .300 1.00 .000 .474 Pct. .000 .500 .000	1-0-0 2-1-0 1-0-0 0-1-1 2-0-0 0-0-0 <b>6-2-1</b> Home 0-0-0 1-1-0 0-0-0 0-0-0	Away 0.0-0 0.5-0 0-5-0 0-0-1 0-1-2 1-0-0 0-0-0 1-6-3  Away 0-0-0 0-1-0 0-0-0 0-0-0 0-0-0	GF 2 12 3 3 9 0 29 GF 0 0 0	1 18 1 5 5 0 30 30	
Crew vs. Eastern Opponent Chicago D.C. United Kansas City New England New York Toronto FC Eastern Totals Crew vs. Western Opponent CD Chivas USA Colorado FC Dallas Houston Los Angeles Real Solt Lake	GP 1 8 2 5 3 0 19 19 10 Confe GP 0 2 0 0 0 2	W 1 2 1 0 3 3 0 7 Perence W 0 1 0 0 0 0 0 0	0 6 0 2 0 0 8 <b>8</b> <b>L</b> 0 2 0 0 0	0 0 1 3 0 0 4 <b>T</b> 0 0 0	0-0-0 0-0-0 0-0-0 0-0-2 0-0-0 0-0-2 OT 0-0-0 1-1-0 0-0-0 0-0-0 0-0-0	0-0 0-0 0-0 0-0 1-0 0-0 1-0 <b>SO</b> 0-0 0-0 0-0 0-0	1.00 .250 .750 .300 1.00 .000 .474 Pct. .000 .500 .000	1-0-0 2-1-0 1-0-0 0-1-1 2-0-0 0-0-0 <b>6-2-1</b> Home 0-0-0 1-1-0 0-0-0 0-0-0 0-0-0	Away 0-0-0 0-5-0 0-0-1 0-1-2 1-0-0 0-0-0 1-6-3  Away 0-0-0 0-1-0 0-0-0 0-0-0 0-1-0	GF 2 12 3 3 9 0 29 GF 0 0 0 0 0 0 0 0 0 2	1 18 1 5 5 0 30 30	
Crew vs. Eastern Opponent Chicago D.C. United Kansas City New England New York Toronto FC Eastern Totals  Crew vs. Western Opponent CD Chivas USA Colorado FC Dallas Houston Los Angeles Real Salt Lake San Jose Western Totals	GP 1 8 2 2 5 3 0 19 19 10 Confe GP 0 2 0 0 0 2 4 6 6	W 1 2 1 0 3 0 7 Prence W 0 1 0 0 0 0 2	0 6 0 2 0 0 8 <b>L</b> 0 2 0 0 0 2 0 0	0 0 1 3 0 0 4 <b>T</b> 0 0 0 0	0-0-0 0-0-0 0-0-0 0-0-2 0-0-0 0-0-2 OT 0-0-0 1-1-0 0-0-0 0-0-0 0-0-0 0-0-0	0-0 0-0 0-0 0-0 1-0 0-0 1-0 <b>SO</b> 0-0 0-0 0-0 0-0 0-0	1.00 .250 .750 .300 1.00 .000 .474 Pct. .000 .500 .000 .000	1-0-0 2-1-0 1-0-0 0-1-1 2-0-0 0-0-0 <b>6-2-1</b> Home 0-0-0 1-1-0 0-0-0 0-0-0 0-1-0 1-1-0	Away 0-0-0 0-5-0 0-0-1 0-1-2 1-0-0 0-0-0 1-6-3  Away 0-0-0 0-1-0 0-0-0 0-1-0 1-1-0	GF 2 12 3 3 9 0 29 GF 0 0 0 0 0 0 2 2 5	1 18 1 5 0 30 30 GA 0 0 0 0 0 0 4 8	
Crew vs. Eastern Opponent Chicago D.C. United Kansas City New England New York Toronto FC Eastern Totals Crew vs. Western Opponent CD Chivas USA Colorado FC Dallas Houston Los Angeles Real Salt Lake San Jose Western Totals Crew vs. Inactive Crew vs. Inactive	GP 1 8 2 5 3 0 19 19 10 Confe GP 0 2 0 0 0 2 4 6 6 Clubs	W 1 2 1 0 3 0 7 7 Perence W 0 0 0 0 0 2 2 2	0 6 0 2 0 0 8 8 L 0 2 0 0 0 0 2 4 0 0 0 0 0 0 0 0 0 0 0 0	0 0 1 3 0 0 4 <b>T</b> 0 0 0 0 0 0	0.0 0 0.0 0.	0-0 0-0 0-0 1-0 0-0 1-0 0-0 0-0 0-0 0-0	1.00 .250 .750 .300 1.00 .000 .474 Pct. .000 .500 .000 .000 .000 .500 .333	1.0.0 21.0 0.1.1 2.0.0 0.0.0 6-2-1 Home 0.0.0 0.0.0 0.0.0 0.0.0 0.0.0 0.1.0 0.1.0 1.1.0	Away 0.0-0 0.5-0 0.5-0 0-1-1 0-1-2 1-0-0 0-0-0 1-6-3  Away 0.0-0 0-1-0 0-0-0 0-0-0 0-1-0 1-1-0 1-2-0	GF 2 12 3 3 9 0 29 GF 0 0 0 0 0	1 18 1 5 5 0 30 30 GA 0 0 0 0 0 0 4 8 12	
Crew vs. Eastern Opponent Chicago D.C. United Kansas City New England New York Toronto FC Eastern Totals Crew vs. Western Opponent CD Chivas USA Colorado FC Dallas Houston Los Angeles Real Sail Lake San Jose Western Totals Crew vs. Inactive Opponent	GP 1 8 2 2 5 3 0 19 19 n Confe GP 0 2 0 0 0 2 4 6 6 Clubs GP	W 1 2 1 0 3 0 7 Perence W 0 1 0 0 0 0 2 2 2	0 6 0 2 0 0 8 <b>L</b> 0 0 0 0 2 0 0 0 2 0 0 0 0 0 0 0 0 0 0	0 0 1 3 0 0 4 <b>T</b> 0 0 0 0 0 0 0	0.0.0 0.0.0 0.0.0 0.0.2 0.0.0 0.0.0 0.0.0 0.0.0 0.0.0 0.0.0 0.0.0 0.0.0 0.0.0	0-0 0-0 0-0 0-0 1-0 0-0 1-0 1-0 50 0-0 0-0 0-0 0-0 0-0 0-0	1.00 .250 .750 .300 1.00 .000 .474 Pct. .000 .500 .000 .000 .000 .500 .500	1-0-0 21-0 1-0-0 0-1-1 2-0-0 0-0-0 6-2-1  Home 0-0-0 1-1-0 0-0-0 0-1-0 1-1-2-0  Home	Away 0-0-0 0-5-0 0-0-1 0-1-2 1-0-0 0-0-0 1-6-3  Away 0-0-0 0-1-0 0-0-0 0-1-0 1-1-0 1-2-0	GF 2 12 3 3 9 0 0 29	1 18 1 5 0 30 30 GA 0 0 0 0 4 8 12	
Crew vs. Eastern Opponent Chicago D.C. United Kansas City New England New York Toronto FC Eastern Totals Crew vs. Western Opponent CD Chivas USA Colorado FC Dallas Houston Los Angeles Real Soit Lake San Jose Western Totals Crew vs. Inactive Opponent Miami	GP 1 8 2 5 3 0 119 119 119 119 119 119 119 119 119 1	W 1 2 1 0 3 0 7 Perence W 0 1 0 0 0 0 2 2 2	0 6 0 2 0 0 8 <b>L</b> 0 0 0 0 2 0 0 0 2 0 0 0 0 0 0 0 0 0 0	0 0 1 3 0 0 0 4	0.0.0 0.0.0 0.0.0 0.0.0 0.0.2 0.0.0 0.0.0 0.0.0 1-1.0 0.0.0 0.0.0 0.0.0 0.0.0 0.0.0 0.0.0 0.0.0 0.0.0 0.0.0	0-0 0-0 0-0 0-0 1-0 0-0 1-0 1-0 1-0 50 0-0 0-0 0-0 0-0 0-0	1.00 .250 .750 .300 1.00 .000 .474 Pct. .000 .500 .000 .000 .500 .333	1-0-0 21-0 0-1-1 20-0 0-0-0 6-2-1 Home 0-0-0 1-1-0 0-0-0 0-1-0 0-1-0 1-1-0 Home 0-0-0	Away 0.0-0 0.5-0 0.5-0 0-1-1 0-1-2 1-0-0 0-0-0 1-6-3  Away 0-0-0 0-1-0 0-0-0 0-1-0 1-2-0  Away 0-0-0 0	GF 2 12 3 3 9 0 29   GF 0 0 0 0 0 0 2 5 7   GF 0 0 0 0 0 0 0 0 0 0 0 0 0 0 0 0 0 0 0	1 18 1 5 5 0 30 30 GA 0 0 0 0 4 8 12	
Crew vs. Eastern Opponent Chicago D.C. United Kansas City New England New York Toronto FC Eastern Totals Crew vs. Western Opponent CD Chivas USA Colorado FC Dallas Houston Los Angeles Real Sail Loke San Jose Western Totals Crew vs. Inactive Opponent Miami Tampa Bay	GP 1 8 2 5 3 0 19 19 0 0 0 0 0 0 0 0 0 0 0 0 0 0 0 0	W 1 2 1 0 3 3 0 7 Perence W 0 1 0 0 0 0 2 2 2 W 0 5	0 6 0 2 0 0 8 <b>L</b> 0 2 0 0 0 2 4 <b>L</b>	0 0 1 3 0 0 0 4 4 7 7 0 0 0 0 0 0 0 0 0 0 0 0 0	0-0 0 0-0 0 0-0 0 0 0 0 0 0 0 0 0 0 0 0	0-0 0-0 0-0 0-0 1-0 0-0 1-0 0-0 0-0 0-0	1.00 .250 .750 .300 1.00 .000 .474 Pct. .000 .500 .000 .000 .500 .333	1-0-0 21-0 01-1 1-0-0 0-1-1 2-0-0 0-0-0 6-2-1  Home 0-0-0 0-0-0 0-0-0 0-1-0 1-1-0 1-2-0  Home 0-0-0 21-0 21-0	Away 0-0-0 0-5-0 0-0-1 0-1-2 1-0-0 0-0-0 1-6-3  Away 0-0-0 0-1-0 0-0-0 0-1-0 1-1-0 1-2-0  Away 0-0-0 3-1-0	GF 2 12 3 3 9 0 29 GF 0 0 0 0 0 2 5 7	1 18 1 5 5 0 30 30 GA 0 0 0 0 0 4 8 12	
Crew vs. Eastern Opponent Chicago D.C. United Kansas City New England New York Toronto FC Eastern Totals Crew vs. Western Opponent CD Chivas USA Colorado FC Dallas Houston Los Angeles Real Soit Lake San Jose Western Totals Crew vs. Inactive Opponent Miami	GP 1 8 2 5 3 0 119 119 119 119 119 119 119 119 119 1	W 1 2 1 0 3 0 7 Perence W 0 1 0 0 0 0 2 2 2	0 6 0 2 0 0 8 <b>L</b> 0 0 0 0 2 0 0 0 2 0 0 0 0 0 0 0 0 0 0	0 0 1 3 0 0 0 4	0.0.0 0.0.0 0.0.0 0.0.0 0.0.2 0.0.0 0.0.0 0.0.0 1-1.0 0.0.0 0.0.0 0.0.0 0.0.0 0.0.0 0.0.0 0.0.0 0.0.0 0.0.0	0-0 0-0 0-0 0-0 1-0 0-0 1-0 1-0 1-0 50 0-0 0-0 0-0 0-0 0-0	1.00 .250 .750 .300 1.00 .000 .474 Pct. .000 .500 .000 .000 .500 .333	1-0-0 21-0 0-1-1 20-0 0-0-0 6-2-1 Home 0-0-0 1-1-0 0-0-0 0-1-0 0-1-0 1-1-0 Home 0-0-0	Away 0.0-0 0.5-0 0.5-0 0-1-1 0-1-2 1-0-0 0-0-0 1-6-3  Away 0-0-0 0-1-0 0-0-0 0-1-0 1-2-0  Away 0-0-0 0	GF 2 12 3 3 9 0 29   GF 0 0 0 0 0 0 2 5 7   GF 0 0 0 0 0 0 0 0 0 0 0 0 0 0 0 0 0 0 0	1 18 1 5 5 0 30 30 GA 0 0 0 0 4 8 12	
Crew vs. Eastern Opponent Chicago D.C. United Kansas City New England New York Toronto FC Eastern Totals Crew vs. Western Opponent CD Chivas USA Colorado FC Dallas Houston Los Angeles Real Solt Lake San Jose Western Totals Crew vs. Inactive Opponent Miami Tampa Bay Inactive Totals	GP 1 8 2 2 5 3 3 0 19 19 10 Confe GP 0 2 0 0 0 2 4 6 6 Clubs GP 0 7 7 7	W 1 2 1 0 3 0 7 erence W 0 1 0 0 0 2 2 2	0 6 0 2 0 0 8 8 L 0 2 0 0 0 2 2 4 4	0 0 1 3 0 0 0 4 4 7 7 0 0 0 0 0 0 0 0 0 0 0 0 0	0-0 0 0-0 0 0-0 0 0 0 0 0 0 0 0 0 0 0 0	0-0 0-0 0-0 0-0 1-0 0-0 1-0 0-0 0-0 0-0	1.00 .250 .750 .300 1.00 .000 .474 Pct. .000 .500 .000 .000 .500 .333	1-0-0 21-0 01-1 1-0-0 0-1-1 2-0-0 0-0-0 6-2-1  Home 0-0-0 0-0-0 0-0-0 0-1-0 1-1-0 1-2-0  Home 0-0-0 21-0 21-0	Away 0-0-0 0-5-0 0-0-1 0-1-2 1-0-0 0-0-0 1-6-3  Away 0-0-0 0-1-0 0-0-0 0-1-0 1-1-0 1-2-0  Away 0-0-0 3-1-0	GF 2 12 3 3 9 0 29 GF 0 0 0 0 0 2 5 7	1 18 1 5 5 0 30 30 GA 0 0 0 0 0 4 8 12	
Crew vs. Eastern Opponent Chicago D.C. United Kansas City New England New York Toronto FC Eastern Totals Crew vs. Western Opponent CD Chivas USA Colorado FC Dallas Houston Los Angeles Real Sail Loke San Jose Western Totals Crew vs. Inactive Opponent Miami Tampa Bay	GP 1 8 2 2 5 3 3 0 19 19 10 Confe GP 0 2 0 0 0 2 4 6 6 Clubs GP 0 7 7 7	W 1 2 1 0 3 0 7 erence W 0 1 0 0 0 2 2 2	0 6 0 2 0 0 8 8 L 0 2 0 0 0 2 2 4 4	0 0 1 3 0 0 0 4 4 7 7 0 0 0 0 0 0 0 0 0 0 0 0 0	0-0 0 0-0 0 0-0 0 0 0 0 0 0 0 0 0 0 0 0	0-0 0-0 0-0 0-0 1-0 0-0 1-0 0-0 0-0 0-0	1.00 .250 .750 .300 1.00 .000 .474 Pct. .000 .500 .000 .000 .500 .333	1-0-0 21-0 01-1 1-0-0 0-1-1 2-0-0 0-0-0 6-2-1  Home 0-0-0 0-0-0 0-0-0 0-1-0 1-1-0 1-2-0  Home 0-0-0 21-0 21-0	Away 0-0-0 0-5-0 0-0-1 0-1-2 1-0-0 0-0-0 1-6-3  Away 0-0-0 0-1-0 0-0-0 0-1-0 1-1-0 1-2-0  Away 0-0-0 3-1-0	GF 2 12 3 3 9 0 29 GF 0 0 0 0 0 2 5 7	1 18 1 5 5 0 30 30 GA 0 0 0 0 0 4 8 12	

## **ALL-TIME RESULTS**

1996
Overall: 15-17 (37 pts.), 4th Place
Home: 8-8 Road: 7-9
Shootouts: 4-5, vs. East: 9-7, vs. West: 6-10
Eastern Conference Semifinals: Defeated in three games (T.B.)
Coach: Timo Liekoski (6-16), \*Tom Fitzgerald (9-1)
\*Fitzgerald replaced Liekoski as head coach on Aug. 2

Date	Opponent	Result	Score	Attend.
4/13	D.C.	W	4-0	25,266
4/20	TAMPA BAY	L	2-1	24,343
4/27	at New York	W	2-0	26,416
5/2	at Kansas City	L	6-4	8,848
5/5	at Dallas	L (SO)	1-0 (3-1)	35,255
5/11	NEW ENGLAND	W	3-2	24,750
5/15	at D.C.	L	5-2	7,422
5/19	COLORADO	L	4-2	20,184
5/26	at Los Angeles	L	3-2	15,231
6/1	at San Jose	L (SO)	3-2 (2-1)	16,077
6/8	KANSAS CITY	L (SO)	4-3 (4-1)	16,526
6/19	COLORADO	L (SO)	3-2 (4-1)	13,093
6/22	at Tampa Bay	W (SO)	4-3 (3-2)	8,767
6/27	at New England	W (SO)	2-1(2-1)	15,209
6/30	NEW YORK	L	4-0	17,261
7/4	at Tampa Bay	L	4-1	18,761
7/7	at Colorado	L	2-1	7,911
7/11	NEW ENGLAND	L (SO)	2-1(3-0)	13,751
7/20	SAN JOSE	L	4-3	18,156
7/25	TAMPA BAY	W	1-0	12,832
7/28	at D.C.	L	2-0	11,173
7/31	DALLAS	L	2-1	13,190
8/4	at Los Angeles	W (SO)	2-1 (3-2)	16,089
8/10	D.C.	W	3-2	18,587
8/14	at Dallas	W (SO)	3-2 (3-2)	7,338
8/18	SAN JOSE	W	2-0	16,629
8/24	KANSAS CITY	W	2-1	20,249
8/28	los angeles	W	2-0	16,747
9/7	at Kansas City	W	5-1	12,141
9/15	NEW YORK	W	2-0	31,550
9/18	at New York	L	1-0	14,007
9/21	at New England	W	1-0	38,633
9/25	TAMPA BAY *	L	2-0	20,807
9/28	at Tampa Bay *	W	2-1	13,009
10/2	at Tampa Bay *	L	4-1	6,871
* Playoffs	5			

Exhibit	ions			
Date	Opponent	Result	Score	Attend.
6/14	U.S. U-23s	L	3-2	13,630

Overall: 15-17 (39 pts.), 3rd Place
Home: 11-5 Road: 4-12
Shoolouts: 34, vs. East: 8-8, vs. West: 7-9
Eastern Conference Semifinals: Advanced in two games (T.B.)
Eastern Conference Finals: Defeated in two games (D.C.)
Coach: Tom Fitzgerald

Date	Opponent	Result	Score	Attend.
3/29	COLORADO	W (SO)	2-1 (3-2)	14,485
4/5	at Colorado	L	2-0	15,325
4/13	DALLAS	W	2-1	10,662
4/19	SAN JOSE	W (SO)	2-1 (2-1)	18,358
4/26	at New York	L	2-1	18,107
5/3	at San Jose	W	3-1	14,295
5/9	at New England	W	2-0	10,732
5/11	NEW YORK	W	3-0	14,701
5/17	at Colorado	L (SO)	2-1 (2-1)	10,054
5/22	at Kansas City	L	3-1	8,151
5/25	at Los Angeles	L	1-0	13,186
5/29	D.C.	L	3-2	12,299
6/7	at Tampa Bay	L	3-1	10,152
6/15	COLORADO	L	2-0	12,694
6/21	NEW YORK	W	2-1	17,190
7/4	KANSAS CITY	L	2-1	16,743
7/13	DALLAS	L	2-1	12,329
7/20	NEW ENGLAND	W	1-0	14,248
7/25	at D.C.	L(SO)	2-1 (3-1)	18,140
7/27	TAMPA BAY	L (SO)	1-0 (3-1)	12,340
7/30	at D.C.	L	4-2	11,504
8/2	at Los Angeles	W	2-1	24,344
8/9	at San Jose	L (SO)	2-1 (4-3)	11.799

8/16	D.C.	W	2-0	15,355
8/23	NEW ENGLAND	W	2-1	15,718
8/30	LOS ANGELES	W	2-0	16,167
9/6	at Dallas	L	3-0	10,383
9/12	at New England	L	1-0	21,619
9/14	KANSAS ČITY	W	4-0	15,132
9/18	at Tampa Bay	L	2-1	6,983
9/25	at New York	W	1-0	15,570
9/28	TAMPA BAY	W (SO)	2-1 (2-1)	22,259
10/5	at Tampa Bay *	W	2-1	8,272
10/8	TAMPA BAY *	W	2-0	13,102
10/12	at D.C. *	L	3-2	11,820
10/15	D.C. *	L	1-0	9,508
* Playoffs				

Exhibit	ions			
Date	Opponent	Result	Score	Attend.
5/14	LEEDS UNITED	W	2-1	10,610

#### 1998

Overall: 15-17 (45 pts.), 2nd Place
Home: 11-5 Road: 4-12
Shootouts: 0-5, vs. East: 11-9, vs. West: 4-8
Eastern Conference Semifinals: Advanced in two games (N.Y.)
Eastern Conference Finals: Defeated in three games (D.C.)
Coach: Tom Fitzgerald

Date	Opponent	Result	Score	Attend.
3/21	at Tampa Bay	W	2-1	16,122
3/29	at Dallas	L	2-1	10,216
4/4	D.C.	W	2-1	14,148
4/11	NEW ENGLAND	W	3-2	10,121
4/18	MIAMI	W	5-1	12,636
4/26	at D.C.	L (SO)	2-1 (3-2)	11,338
4/30	at Tampa Bay	W	1-0	4,892
5/9	at Miami	L	2-0	9,010
5/17	LOS ANGELES	L	4-2	10,854
5/22	at New England	W	2-0	14,302
5/27	at Kansas Čity	L(SO)	2-1 (3-2)	5,027
5/30	SAN JOSE	W	4-1	10,903
6/6	at Chicago	L	2-0	19,801
6/13	D.C.	L (SO)	4-3 (4-3)	13,347
6/20	NEW YORK	W	2-1	10,801
7/3	at San Jose	L (SO)	2-1 (4-2)	10,326
7/9	CHICAGO	W	3-0	10,091
7/19	at New York	L	3-0	13,826
7/25	DALLAS	L	2-1	15,628
7/29	at Miami	L	3-2	8,182
8/8	NEW ENGLAND	W	6-1	13,712
8/12	at New York	L	3-1	12,117
8/16	KANSAS CITY	W	5-3	11,992
8/22	TAMPA BAY	W	3-1	15,110
8/29	at Los Angeles	W	3-0	19,633
9/6	NEW YORK	W	4-3	13,598
9/9	MIAMI	W	1-0	9,305
9/12	at New England	L	2-0	35,462
9/16	COLORADO	L	4-2	9,165
9/19	at Colorado	L	2-1	23,452
9/24	TAMPA BAY	L	4-3	14,552
9/27	at D.C.	L (SO)	3-2 (3-2)	14,440
9/30	NEW YORK *	W	5-3	10,996
10/3	at New York *	W (SO)	2-1 (3-2)	11,686
10/11	at D.C.*	L	2-0	17,755
10/18	D.C.*	W	4-2	13,193
10/21	at D.C.*	L	3-0	21,453
* Playoffs				

1998 U	.S. Open Cup			
Date	Opponent	Result	Score	Attend.
7/7	at Rochester (AL)	W	2-1 (OT)	9,287
7/22	vs. Miami **	W	3-0	3,757
8/4	vs. New York ***	W	1-0	6,142
10/30	at Chicago	L	2-1 (OT)	18,615
** at Ch	attanooga, Tenn. (Finle	ey Stadium)		
*** at /\	Netairie, La. (Zephyr Fie	eld)		
AL=A-Lec	ague			
Lost in Fir	nals			٨



1999
Overall: 19-13 [45 pts.], 2nd Place
Home: 10-6 Road: 9-7
Shoolouts: 6-4, vs. East: 9-11, vs. West: 10-2
Eastern Conference Semifinals: Advanced in two games [T.B.]
Eastern Conference Finals: Defeated in three games [D.C.]
Coach: Tom Fitzgerald

Date	Opponent	Result	Score	Attend.
3/28	at New York	L	1-0	20,307
4/3	at Tampa Bay	W	3-2	13,456
4/8	at Los Angeles	W (SO)	2-1 (3-2)	4,825
4/17	at New England	W (SO)	1-0 (4-1)	14,732
4/24	at Dallas	L	2-0	12,241
4/28	at Kansas City	W	1-0	6,069
5/9	at San Jose	W	2-1	9,931
5/15	NEW ENGLAND	W	2-0	24,741
5/22	TAMPA BAY	L (SO)	1-0 (3-1)	20,782
5/29	LOS ANGELES	W (SO)	2-1 (3-0)	16,596
6/5	at D.C.	L	1-0	18,234
6/13	D.C.	L	2-1	17,386
6/16	NEW ENGLAND	W (SO)	2-1 (2-1)	14,005
6/26	NEW YORK	W	2-1	18,632
6/30	SAN JOSE	W (SO)	4-3 (2-1)	15,397
7/4	at Colorado	W	3-0	51,025
7/7	D.C.	L (SO)	2-1 (2-0)	18,101
7/10	at Miami	L	2-0	10,123
7/24	DALLAS	W	4-1	19,356
8/1	MIAMI	W	4-0	13,891
8/8	KANSAS CITY	W	2-1	16,639
8/14	at D.C.	L	2-1	15,312
8/18	at New York	W	4-2	7,246
8/22	TAMPA BAY	L (SO)	2-1 (3-0)	19,070
8/27	at Tampa Bay	L	2-1	14,188
9/4	COLORADO	W	2-1	19,521
9/12	NEW YORK	L	2-1	14,782
9/18	at New England	W (SO)	1-0 (4-1)	16,278
9/23	at Chicago	W	2-1	13,550
9/26	MIAMI	W	2-1	15,251
10/3	at Miami	L	4-1	5,862
10/10	CHICAGO	L (SO)	3-2 (2-1)	18,979
10/17	TAMPA BAY*	W	2-0	9,188
10/22	at Tampa Bay*	W	2-0	14,392
10/31	at D.C.*	L	2-1	14,529
11/7	D.C.*	W	5-1	12,778
11/13	at D.C.*	L	4-0	21,451
* Playoffs				

1999 ເ	J.S. Open Cup			
Date	Opponent	Result	Score	Attend.
7/13	Carolina (D-3)	W	3-0	11,257
8/11	at Los Angeles*	W	3-1	5,478
9/1	vs. Rochester (AL)**	L	2-3	2,109
* at Cal	St. Fullerton (Titan Field)	; ** at Virgi	inia Beach (S	portsPlex)
D-3 - D-3	Pro Loggue: Al - A-loge	wo: Lost in S	Samifinals	

**2000**Overall: 11-16-5 (38 pts.), 4th Place Home: 7-6-3 Road: 4-10-2 vs. Central: 1-10-1, vs. East: 6-2-2, vs. West: 4-4-2 Did Not Qualify for Playoffs Coach: Tom Fitzgerald

Date	Opponent	Result	Score	Attend.
3/18	at Tampa Bay	L	5-1	11,779
3/25	SAN JÖSE	W	2-1 (2OT)	16,095
4/1	CHICAGO	L	2-0	12,952
4/8	LOS ANGELES	T	2-2 (2OT)	10,797
4/15	at New York	W	1-0	12,399
4/22	COLORADO	L	3-2	12,295
4/29	at Dallas	L	2-1	15,277
5/3	at D.C. United	W	2-1	11.872
5/6	NEW YORK	L	2-0	17,558
5/13	at Tampa Bay	L	3-1	10,212
5/20	DALLAS	W	2-1	13.548
5/27	at Miami	W	4-2	7,308
6/3	D.C. UNITED	T	1-1 (2OT)	19,431
6/7	at Dallas	L	3-2	27.815
6/10	DALLAS	T	1-1 (2OT)	14,925
6/17	at Colorado	T	0-0 (2OT)	6.442
6/24	NEW ENGLAND	W	3-1	15,039
6/28	TAMPA BAY	1	2-1	13,030
7/1	SAN JOSE	W	2-1	14,068
7/4	at Los Angeles	1	1-0	53,844
7/8	at Chicago	i	3-1	10,879
7/12	NEW ENGLAND	W	4-1	12,998
7/15	KANSAS CITY	W	2-0	18,004
,,	10 11 10 10 0111		20	.5,004

7/22 8/2 8/5 8/16 8/26 8/30 9/1 9/6	at Kansas City at San Jose at New England MIAMI at New England TAMPA BAY at San Jose at Chicago	L W T W L L L	3-1 2-1 1-1 (2OT) 2-0 2-1 4-3 3-0 3-1	8,629 7,643 19,809 16,192 17,867 15,941 26,853 7,075
9/6	at Chicago CHICAGO	L	3-1	24,347

Exhibit	rions			
Date	Opponent	Result	Score	Attend.
5/24	Hamburg SV (Germany)	W	4-2	12,776
7/26	Newcastle	T	2-2	18,212

2000 U	J.S. Open Cup			
Date	Opponent	Result	Score	Attend.
6/14	at Cape Cod (D-3)	* W	2-0	848
7/19	Hamp. Rds. (AL)	W	4-1	3,297
8/9	NEW YORK	T (L)	1-1 (6-7 PKs)	4,177
* at Sou	th Yarmouth, MA; D-3=	D-3 Pro Led	ague; AL=A-Lea	gue;
Lost in O	uarterfinals			~

**2001**Overall: 13-7-6 (45 pts.), 2nd Place
Home: 7-1-5 Road: 5-6-1
vs. Central: 6-3-2, vs. East: 4-3-1, vs. West: 3-1-3
League Quarterfinals: Defauted in two games (S.J.)
Coach: Tom Fitzgerald (1-3-2), Greg Andrulis (12-4-4) \*
\* Andrulis replaced Fitzgerald as head coach on May 17

		n 1		
Date	Opponent	Result	Score	Attend.
4/7	CHICAGO	T	1-1 (2OT)	17,947
4/14	at Tampa Bay	W	2-1	16,823
4/21	KANSAS CITY	L	3-0	14,488
5/5	MIAMI	Ţ	0-0 (2OT)	13,975
5/12	at Dallas	L	4-0	14,087
5/16	at New England	L	2-1	7,864
5/19	D.C. UNITED	W	2-1 (OT)	18,491
5/26	COLORADO	T	3-3 (2OT)	12,630
6/2	LOS ANGELES	T	1-1 (2OT)	15,174
6/9	at Chicago	L	1-0	15,233
6/16	TAMPA BAY	W	6-1	19,128
6/23	at Dallas	W	2-1	10,940
6/30	at Miami	L	4-3	14,856
7/4	at Los Angeles	W	2-0	52,634
7/7	DALLAS	T	2-2 (2OT)	18,93 <i>7</i>
7/18	NEW YORK	W	2-1	15,855
7/21	SAN JOSE	W	2-1	20,272
8/1	CHICAGO	W	3-0	17,705
8/4	at Kansas City	W	3-1	9,292
8/11	at San Jose	T	2-2 (2OT)	8,119
8/15	DALLAS	W	3-0	19,008
8/19	at NEW YORK	W	1-0	16,229
8/25	at D.C. United	L	2-1	13,855
8/29	at Chicago	L	2-1	12,733
9/1	NEW ENGLAND	W	4-1	24,033
9/9	at Tampa Bay	W	2-1	9,932
9/12	at Colorado	Cancelled^		
9/15	TAMPA BAY	Cancelled^		
9/22	SAN JOSE*	L	3-1	20,883
9/26	at San Jose*	L	3-0	10,419
* Playoffs				

^ End of regular season cancelled following 9/11 terrorist attacks

### FC (CONCACAF) GIANTS CUP Date Opponent Result

	- pp-mem			
4/4	at Saprissa		2-0	N/A
	(Costa Rica)			
4 /11		-	1.1	0.007
4/11	SAPRISSA		1-1	8,887
	(Costa Rica)			
Exhibit	ions			
Date	Opponent	Result	Score	Attend.
5/20	RAVED	\//	1-3	0.380

	LEVERKUSEN (Gen	many)		
2001 U Date	I.S. Open Cup Opponent	Result	Score	Attend.
6/27	Carolina (D-3)	W	5-1	9,339
7/11	MIAMI	W	2-1	4,916
7/24	at New England	L	2-1	5,695
D-3=D-3	Pro League; Lost in Q	uarterfinals		

### **CREW HISTORY**

#### 2002

Overall: 11-12-5 (38 pts.), 1st Place \*
\*Tied with N.E., which won head-to-head tie breaker over the Crew (2-1-1)
Home: 6-4-4 Road: 5-8-1
vs. Easten: 77-2, vs. Westen: 4-5-3
League Quarterfinals: Advanced in two games [S.J.]
League Semiffinals: Defeated in three games (N.E.)
Coach: Greg Andrulis

Date	Opponent	Result	Score	Attend.
3/23	CHICAGO	L	2-0	18,450
3/27	at New York	W	1-0	45,511
4/6	NEW YORK	L	2-1 (2OT)	11,103
4/20	NEW ENGLAND	L	2-0	13,493
4/27	D.C. UNITED	W	1-0	14,997
5/4	at San Jose	L	3-2	6,317
5/12	at D.C. United	T	1-1 (2OT)	30,413
5/18	SAN JOSE	W	2-0	15,712
5/25	DALLAS	T	1-1 (2OT)	13,773
6/2	at Chicago	L	5-4	10,241
6/12	at New England	W	2-1 (2OT)	7,701
6/15	SAN JOSE	W	2-1	19,085
6/19	KANSAS CITY	T	1-1 (2OT)	14,098
6/29	at Dallas	L	1-0 (2OT)	16,186
7/4	at New England	L	4-1	10,903
7/6	NEW YORK	L	3-2	19,756
7/13	at D.C. United	W	3-1	13,665
7/20	COLORADO	T	1-1 (2OT)	21,432
7/24	D.C. UNITED	W	1-0	17,368
7/27	at Los Angeles	L	2-1	14,177
7/31	at New York	W	3-2	10,602
8/10	at Colorado	L	2-1	13,252
8/14	LOS ANGELES	W	3-2	17,860
8/18	at Kansas City	W	4-0	8,364
8/31	NEW ENGLÂND	T	0-0 (2OT)	24,422
9/7	at San Jose	L	4-3 (OT)	14,792
9/14	CHICAGO	W	2-0	22,459
9/22	at Chicago	L	2-1	15,487
9/25	at San Jose*	W	2-1	8,069
9/28	SAN JOSE*	W	2-1	13,004
10/6	at New England *	T	0-0 (2OT)	11,387
10/9	NEW ENĞLAND *	L	1-0	10,245
10/12	at New England *	T	2-2 (2OT)	9,216
* Playoffs	0			

E	χl	h	i	b	i	t	i	o	ı	1	S

Date	Opponent	Result	Score	Attend.
5/15	FC NURNBERG	W	7-2	8,805
	(Germany)			
6/26	CLUB TIGRES	L	2-1	9,274
	(Maxica)			

### 2002 U.S. Open Cup

Date	Opponent	Result	Score	Attend.
7/17	RICHMOND (AL)	W	3-0	7,887
8/7	at New York	W	2-1	8,314
9/10	KANSAS CITY	W	3-2 (2OT)	2,103
10/24	LOS ANGELES	W	1-0	6,054
AL=A-Lec	aue			

U.S. Open Cup Champions

**2003**Overall: 10-12-8 (38 pts.), 5th Place Home: 6-3-6 Road: 4-9-2 vs. Eastern: 5-6-5, vs. Western: 5-6-3 Did Not Qualify for Playoffs Coach: Greg Andrulis

Date	Opponent	Result	Score	Attend.
4/5	LOS ANGELES	T	1-1 (2OT)	22,058
4/12	at New York	W	1-0	23,786
4/19	at New England	W	2-1	15,827
4/26	NEW YORK	L	1-0	12,165
5/3	at Kansas City	T	2-2 (2OT)	16,006
5/10	COLORADO	W	2-0	16,555
5/17	at San Jose	L	4-3	7,180
5/24	NEW ENGLAND	L	3-2	13,186
5/31	NEW YORK	T	1-1 (2OT)	12,518
6/7	SAN JOSE	W	1-0	16,481
6/14	at D.C. United	L	3-0	13,907
6/21	at San Jose	L	2-1	8,058
6/28	D.C. UNITED	W	3-0	16,489
7/5	DALLAS	T	0-0 (2OT)	14,412
7/19	KANSAS CITY	L	1-0	16,472
7/23	NEW ENGLAND	T	1-1 (2OT)	14,632
7/30	at Los Angeles	L	2-1	21,806
8/9	at Los Angeles	L	3-1	22,063

8/13	CHICAGO	T	2-2 (2OT)	17,193
8/16	at Colorado	L	2-1 (OT)	11,671
8/23	at Dallas	W	2-1	<i>7</i> ,950
8/31	KANSAS CITY	W	1-0	18,147
9/6	at Chicago	T	1-1 (2OT)	15,136
9/13	DALLAS	W	3-2	16,049
9/20	at New York	L	1-0 (2OT)	16,507
9/28	at New England	L	3-2 (2OT)	8,594
10/4	D.C. UNITED	T	1-1 (2OT)	17,995
10/10	at Chicago	L	2-0	30,845
10/19	at D.C. United	W	3-2 (2OT)	14,368
10/26	CHICAGO	W	6-2	19,404

2003 l	J.S. Open Cup			
Date	Opponent	Result	Score	Attend.
8/6	NEW YORK	L	3-4	5,509
Lost in Ro	ound of 16			

#### 2003 CONCACAF CHAMPIONS CUP

Date	Opponent	Result	Score
3/16	at DAU (Panama)	L	1-2
3/23	DAU (PANAMA)	W	3-0 (won 4-2 agg.)
4/9	at Morelia (Mexico)	L	0-6
4/16	MORELIA (MEXICO)	W	2-0 (lost 6-2 agg.)
Lost in G	Puarterfinals		-

2004
Overall: 12-5-13 (49 pts.), 1st Place
Eastern Conference Regular Season Champions; Supporters' Shield Winners
Home: 8-2-5 Road: 4-3-8
vs. Eastern: 7-2-7, vs. Western: 5-3-6
Eastern Conference Semifinals: Defeated in two games (N.E.)
Coach: Greg Andrulis

Date	Opponent	Result	Score	Attend.
4/3	NEW YORK	L	3-1	20,356
4/17	at Kansas City	L	1-0	9,682
4/24	at Los Angeles	L	2-0	20,317
5/1	DALLAS	T	0-0	13,271
5/8	at D.C. United	T	1-1	18,376
5/15	NEW ENGLAND	W	1-0	16,694
5/23	at Chicago	W	3-1	10,854
5/29	SAN JOSE	W	1-0	14,555
6/6	at New England	W	2-1	7,047
6/12	KANSAS ČITY	T	2-2	13,680
6/19	at D.C. United	L	3-1	1 <i>7</i> ,1 <i>7</i> 6
6/26	COLORADO	L	2-1	13,407
7/3	CHICAGO	W	2-0	13,059
7/10	at Dallas	T	0-0	7,223
7/17	NEW ENGLAND	T	1-1	13,373
7/24	at Colorado	T	0-0	8,437
7/28	DALLAS	W	2-1	13,069
8/7	at New England	T	2-2	9,156
8/14	at Los Angeles	T	0-0	21,285
8/18	KANSAS CITY	W	2-1	14,580
8/21	D.C. UNITED	T	2-2	23,849
8/29	at New York	T	1-1	14,397
9/4	LOS ANGELES	W	3-1	17.928
9/8	at San Jose	W	1-0	7.137
9/18	NEW YORK	W	4-2	18,233
9/25	D.C. UNITED	W	1-0	23,775
10/2	CHICAGO	T	3-3	23,250
10/6	at Chicago	W	1-0	10,158
10/9	at New York	T	1-1	15,007
10/16	at Colorado	Ť	1-1	12.412
10/23	at New England *	i i	1-0	5,679
10/31	NEW ENGLAND *	Ť	1-1	15.224
* Playoffs				-,
-,-,-				

2004 L	J.S. Open Cup			
Date	Opponent	Result	Score	Attend.
6/30	SYRACUSE (AL)	W	2-1	5,288
7/20	CHICAGO	L	2-1 (OT)	5,426
AL=A-Le	ague			
1 D	1 (1/			



Q005
Overall: 11-16-5 (38 pts.), 6th Place
Home: 78-1 Road: 4-8-4 vs. Eastern: 5-11-4 vs. Western: 6-5-1
Did Not Qualify for Playoffs
Coach: Greg Andrulis (4-10-2), Robert Warzycha (7-6-3) \*
\* Warzycha replaced Andrulis as interim head coach on July 16

Date	Opponent	Result	Score	Attend.
4/2	los angeles	W	3-0	14,358
4/9	at New England	L	3-0	9,727
4/15	D.C. UNITED	W	1-0	12,449
4/23	at Colorado	L	2-0	10,165
4/30	CHICAGO	L	2-0	11,111
5/07	at D.C. United	L	3-1	14,894
5/14	KANSAS CITY	L	4-0	9,260
5/21	REAL SALT LAKE	W	2-0	10,575
5/25	at Los Angeles	T	0-0	18,066
5/28	NEW YORK	L	3-0	9,413
6/11	COLORADO	W	1-0	11,224
6/18	at NEW YORK	L	3-2	11,666
6/22	NEW ENGLAND	L	3-1	10,799
6/29	at Kansas City	T	1-1	5,519
7/2	D.C. UNITED	L	1-0	12,998
7/09	SAN JOSE	L	2-1	12,539
7/16	at Chicago	T	1-1	54,432
7/20	NEW YÖRK	W	1-0	10,990
7/23	KANSAS CITY	W	2-0	14,579
8/6	at San Jose	L	2-1	9,465
8/14	at New York	L	2-1	10,775
8/20	FC DALLAS	W	1-0	15,525
8/26	at Kansas City	W	1-0	6,030
9/3	at Chivas USÁ	W	3-0	15,770
9/10	at New England	L	3-1	9,167
9/17	CHICAGO	L	2-1	18,517
9/21	NEW ENGLAND	T	1-1	11,769
9/24	at Real Salt Lake	W	2-1	14,352
10/1	CHIVAS USA	L	1-0	20,548
10/5	at FC Dallas	L	2-1	6,961
10/8	at Chicago	W	2-1	21,090
10/15	at D.C. United	T	2-2	22,463

Exhibit	ions			
Date	Opponent	Result	Score	Attend
6/4	CATOLICA (Chile)	W	4-1	6,022
7/27	FULHAM FC	W	2-1	

2005 L	J.S. Open Cup			
Date	Opponent	Result	Score	Attend.
8/3	FC DALLAS	L	3-1	1,222
Lock to De	d af 22			

2006 Overall: 8-15-9 (33 pts.), 6th Place Home: 4-6-6 Road: 4-9-3 vs. Eastern: 3-12-5 vs. Western: 5-3-4 Did Not Qualify for Playoffs Coach: Sigi Schmid

Date	Opponent	Result	Score	Attend.
4/1	at Kansas City	L	1-3	18,143
4/8	at Colorado	L	1-3	12,124
4/15	CHICAGO	T	1-1	20,818
4/22	at Los Angeles	W	1-0	19,666
4/29	KANSAS CITY	L	0-1	13,399
5/6	at Real Salt Lake	W	1-0	15,804
5/13	COLORADO	W	1-0	8,920
5/20	D.C. UNITED	T	1-1	12,646
5/31	at D.C. United	L	1-5	11,725
6/3	at FC Dallas	W	2-1	11,085
6/10	KANSAS CITY	L	0-1	11,754
6/18	at Chivas USA	L	0-2	12,293
6/21	NEW ENGLAND	T	1-1	9,491
6/24	CHIVAS USA	T	1-1	12,095
6/28	at New York	T	0-0	7,783
7/4	at Houston	T	1-1	8,497
7/8	D.C. UNITED	L	0-1	14,134
7/15	at D.C. United	L	2-3	20,227
7/19	NEW YORK	L	0-2	10,537
7/22	LOS ANGELES	T	1-1	16,942
7/29	at Chicago	T	0-0	11,626
8/12	at Kansas City	L	0-4	9,145
8/16	REAL SALT LAKE	L	1-2	14,618
8/19	NEW YORK	W	1-0	20,149

8/27	at New England	L	0-1	12,112
9/2	NEW ENĞLAND	W	3-0	11,341
9/9	CHICAGO	L	1-2	10,472
9/16	at New York	L	0-1	11,141
9/23	HOUSTON	T	1-1	11,878
9/30	FC Dallas	W	3-1	13,505
10/7	at Chicago	W	4-1	20,054
10/14	at New England	1	0-1	19 166

Exhibit	ions			
Date	Opponent	Result	Score	Attend.
7/26	EVERTON FC	T	1-1	10,259
	(England)			
11/8	CSD MUNICIPAL	W	2-0	5,704
	(Guatemala)			

2006	U.S. Open Cup			
Date	Opponent	Result	Score	Attend.
7/12	at Michigan (PDL) *	W	4-1	N/A
8/1	at D.C. United **	L	2-1 (OT)	4,774
* at Roo	chester Hills, Mich., PDL	=USL Premie	r Developmen	t League
** at G	Fermantown, Md.			
Lost in R	ound of 16			

**2007**Overall: 9-11-10 (37 pts.), óth Place Home: 55-5 Road: 4-6-5 vs. Eastern: 7-6-5 vs. Western: 2-5-5 Did Not Qualify for Playoffs Coach: Sigi Schmid

Date	Opponent	Result	Score	Attend.
4/7	NEW YORK	T	0-0	13,782
4/14	Real Salt Lake	T	0-0	16,157
4/19	NEW ENGLAND	T	2-2	13,290
4/28	D.C. UNITED	W	1-0	13,572
5/5	Kansas City	L	1-0	7,426
5/12	CHIVAS UŚA	T	1-1	12,545
5/19	New York	L	4-0	10,321
5/26	Toronto FC	T	2-2	11,755
6/3	Chicago	L	3-2	10,115
6/10	HOUSTON	L	2-1	12,661
6/16	New England	T	3-3	22,412
6/20	KANSAS CITY	W	2-1	10,254
6/23	Los Angeles	W	3-2	20,109
6/30	NEW YORK	W	1-0	11,435
7/4	Colorado	T	0-0	18,086
7/7	REAL SALT LAKE	W	2-0	14,203
7/14	Chivas USA	L	2-1	10,214
7/22	TORONTO FC	W	2-0	13,479
8/4	Chicago	T	0-0	20,358
8/11	FC Dallas	L	3-2	14,818
8/18	D.C. UNITED	L	2-0	21,639
8/25	Houston	T	1-1	14,351
9/2	COLORADO	T	2-2	16,036
9/8	CHICAGO	L	1-0	19,983
9/15	Kansas City	L	3-2	10,217
9/22	Toronto FC	W	2-1	20,127
9/30	los angeles	L	2-1	24,300
10/6	FC DALLAS	L	3-1	19,51 <i>7</i>
10/13	New England	W	3-2	22,295
10/20	D.C. United	W	3-2	23,149
Exhibiti	ions			
Date	Opponent	Result	Score	Attend.
7/28	ASTON VILLA FC	L	3-1	10,317
	(England)			

11/13	(England) TECOS UAG (Mexico)	W	2-0	5,430
2007 L Date	J.S. Open Cup Opponent	Result	Score	Attend.
4/24 Lost in G	LOS ANGELES tualifying Round 1	L	1-0	5,424

### **CREW HISTORY**

Q008

Overall: 177-6 (57 pts.), 1st Place
Supporters' Shield Winners; MLS Cup Champions
Home: 11-2-2 Road: 6-5-4
vs. Eastern: 8-3-5 vs. Western: 9-4-1
Eastern Conference Semilfinals: Advanced in two games (K.C.)
Eastern Conference Finals: Defeated CHI
MLS Cup: Defeated N.Y.
Coach: Sigi Schmid

Date	Opponent	Result	Score	Attend.
3/29	TORONTO FC	W	2-0	13,843
4/5	New York	L	2-0	17,119
4/12	CHIVAS USA	W	4-3	6,733
4/17	D.C. United	W	2-1	13,329
4/26	HOUSTON	W	1-0	15,271
5/3	KANSAS CITY	W	2-1	10,447
5/10	San Jose	W	3-2	9,318
5/17	Toronto FC	T	0-0	20,358
5/24	NEW ENGLAND	L	1-0	5,621
5/31	Chivas USA	L	2-0	12,388
6/7	SAN JOSE	L	2-0	11,704
6/14	Kansas City	W	3-0	10,385
6/21	Los Angeles	T	3-3	27,000
6/28	COLORADO	W	2-1	12,254
7/5	CHICAGO	T	2-2	17,172
7/12	Real Salt Lake	L	2-0	12,378
7/17	KANSAS CITY	T	3-3	16,117
7/27	Colorado	W	2-0	10,647
8/2	Houston	L	2-0	15,371
8/16	FC DALLAS	W	2-1	17,647
8/23	REAL SALT LAKE	W	3-0	12,448
8/30	FC Dallas	W	2-1	10,590
9/6	NEW ENGLAND	W	4-0	16,918
9/13	Toronto FC	T	1-1	19,657
9/18	NEW YORK	W	3-1	10,881
9/27	New England	W	1-0	15,035
10/4	los angeles	W	1-0	22,685
10/12	Chicago	T	2-2	14,994
10/18	New York	L	3-1	18,546
10/26	D.C. UNITED	W	1-0	19,591
11/1	Kansas City*	T	1-1	10,385
11/8	KANSAS ĆITY*	W	2-0	11,153
11/13	CHICAGO*	W	2-1	14,688
11/23	NEW YORK*	W	3-1	27,000

Exhibit	ions			
Date	Opponent	Result	Score	Attend.
7/9	INDEPENDIENTE (Argentina)	W	2-1	5,383
7/20	WEST HAM UNITED (England)	L	3-1	9,117

2008 L	J.S. Open Cup			
Date	Opponent	Result	Score	Attend.
5/27	REAL SALT LAKE	W	2-0	4,816
6/10	Chicago Fire	L	3-2 (OT)	3,829

2009
Overall: 13-7-10 (49 pts.), 1st Place
Supporters' Shield Winners
Home: 92-4 Road: 45-6
s. Eastern: 5-3-6 vs. Western: 8-8-4
Eastern Conference Semifinals: Defeated in two games (RSL)
Coach: Robert Warzycha

Date	Opponent	Result	Score	Attend.
3/21	at Houston	T	1-1	16,053
3/28	TORONTO FC	T	1-1	14,686
4/2	Real Salt Lake	L	4-1	11,806
4/5	at Chivas USA	L	2-1	12,827
4/11	COLORADO	T	1-1	7,465
4/25	CHICAGO	T	2-2	16,628
5/2	at Toronto FC	T	1-1	19,998
5/9	KANSAS CITY	W	3-2	14,271
5/17	at Los Angeles	T	1-1	16,649
5/27	SAN JOSE	W	2-1	8,793
5/30	at Seattle	T	1-1	29,126
6/6	at Kansas City	W	2-0	10,385
6/14	CHIVAS USA	W,	2-1	12,658
6/20	at FC Dallas	L	2-1	8,041
6/27	NEW YORK	W,	1-0	15,575
7/4	D.C. UNITED	T	1-1	14,370
7/11	at Chicago	T	0-0	18,123
7/18	REAL SALT LAKE	W	3-1	12,922
7/25	TORONTO FC	W	3-2	13,775
8/1	at Colorado	W	1-0	10,851

8/8	at San Jose	W	3-0	61,572
8/15	FC DALLAS	W	2-0	19,115
8/30	at New York	L	1-0	10,323
9/13	HOUSTON	W	2-1	14,306
9/20	at Chicago	T	2-2	16,549
9/26	LOS ANĞELES	W	2-0	20,966
10/3	SEATTLE	L	1-0	14,372
10/10	at New England	W	1-0	13,297
10/17	at D.C. United*	L	1-0	16,274
10/25	NEW ENGLAND	L	1-0	16,797
10/31	at Real Salt Lake*	L	1-0	11,499
11/4	REAL SAIT LAKE*		3-2	10 109

2009 l	J.S. Open Cup			
Date	Opponent	Result	Score	Attend.
6/30	at Rochester (USL-1)	T	0-0 (3-5 PK)	6,098

#### 2009/10 CONCACAF Champions League

Date	Opponent	Result	Score	Attend.
8/18	PUERTO RICO	W	2-0	6,161
8/26	Cruz Azul (Mexico)	L	5-0	2,669
9/16	Saprissa (Costa Rica)	W	1-0	5,600
9/23	CRUZ AZUL (Mexico)	L	2-0	7,921
9/29	SAPRISSA (Costa Rica	) T	1-1	5,715
10/20	Puerto Rico	T	1-1	300
Group Sto	ige			

### 2010

2010
Overall: 14-8-8 (50 pts.), 2nd Place
Home: 10-3-2 Road: 4-5-6
vs. Eastern: 10-2-2 vs. Western: 4-6-6
Eastern Conference Semifinals: Defeated PK Shootout [COL]
Coach: Robert Warzycha

Date	Opponent	Result	Score	Attend.
3/27	TORONTO FC	W	2-0	13,536
4/10	at FC Dallas	T	2-2	10,556
4/24	REAL SALT LAKE	W	1-0	14,322
5/1	at Seattle	T	1-1	36,219
5/8	NEW ENGLAND	W	3-2	10,197
5/15	CHIVAS USA	W	1-0	15,027
5/20	at New York	W	3-1	11,940
5/23	at Kansas City	W	1-0	10,385
5/29	los angelés	L	2-0	18,139
6/2	at San Jose	T	2-2	8,033
6/5	at Colorado	L	1-0	14,318
6/26	D.C. UNITED	W	2-0	15,335
7/3	CHICAGO	W	2-1	14,017
7/10	at Houston	T	0-0	13,486
7/14	KANSAS CITY	L	1-0	11,304
7/17	NEW YORK	W	2-0	14,378
7/24	HOUSTON	W	3-0	13,585
7/31	at Chivas USA	L	3-1	13,419
8/5	at Philadelphia	W	2-1	18,001
8/14	at Real Salt Lake	L	2-0	16,906
8/21	COLORADO	W	3-1	16,063
8/28	FC DALLAS	T	0-0	16,708
9/4	at D.C. United	W	1-0	12,075
9/11	at Los Angeles	L	3-1	19,482
9/18	SEATTLE	L	4-0	17,144
9/25	at New England	T	2-2	13,533
10/2	SAN JOSE	T	0-0	10,867
10/8	at Chicago	L	2-0	15,124
10/16	at Toronto FC	T	2-2	18,084
10/24	PHILADELPHIA	W	3-1	19,006
10/28	at Colorado*	L	1-0	11,872
11/6	COLORADO*	W	2-1	10,322
* Playoff	Games			

2010 U	.S. Open Cup			
Date	Opponent	Result	Score	Attend.
6/29	RÖCHESTER RHINC	S W	2-1	1,790
7/6	CHARLESTON BATT	ERY VV	3-0	1,847
9/1	at D.C. United	W	2-1	3,411
10/5	at Seattle Sounders	L	2-1	31,311

Score
1-0
1-0
3-0
1-0
2-1
4-1



#### **ALL-TIME MLS CREW COACHING RECORDS**

		Over	rall			Re	gular	Seaso	n	Play	offs			
Coach	Year(s)	Games	W	L	T	Pct.	W	L	T	Pct.	W	L	T	Pct.
Timo Liekoski	1996	22	6	16	-	.273	6	16		.273	-	-	-	.000
Tom Fitzgerald	1996-01	161	79	75	7	.512	70	67	7	.510	9	8	0	.529
Greg Andrulis	2001-05	133	51	47	35	.520	49	43	32	.524	2	4	3	.389
Sigi Schmid	2006-08	96	37	33	26	.521	34	33	25	.505	3	0	-1	.875
Robert Warzycha	2005, '09-'10	78	35	22	21	.583	34	21	21	.586	- 1	3	0	.250
All Coaches	14 Years	490	208	103	20	515	103	120	25	51/	15	15	4	500

#### **COACHING QUICK NOTES**

- Fitzgerald replaced Liekoski 22 games into the 1996 season and was named permanent head coach at the conclusion of the 1996 season.

  Andrulis replaced Fitzgerald six games into the 2001 season and was named permanent head coach at the conclusion of the 2001 season.

  Warzycha replaced Andrulis on an interim basis 16 games into the 2005 season. He remained on the coaching staff under Sigi Schmid.

  Warzycha took over for Sigi Schmid, as head coach, in 2009 after he left for the Seattle Sounders.



The late Tom Fitzgerald led the Crew to three consecutive appearances in the Eastern Conference Finals (1997-99).

### **CREW HISTORY**

## **ALL-TIME REGULAR SEASON STATISTICS**

INI	DIVID	UAL STATISTICS												
#	Р	PLAYER	GP	GS	MIN G	Α	SHT	SOG	FC	FS	OFF	CK	С	Е
20	F	Brian McBride	161	158	13973 62	45	460	206	132	407	81	2	11	0
11	F	Jeff Cunningham	182	112	11380 62	43	417	189	156	300	171	19	14	1
14 12	F	Stern John	55 106	51 75	4463 44 6852 42	7 15	220 269	92 112	99 135	122	76 72	0	2 7	0
7	M/F	Edson Buddle Guillermo Barros Schelotto	100	96	8182 33	42	209	97	84	214	76	423	14	0
99	F	Dante Washington	76	53	4945 28	14	156	88	78	123	40	1	14	0
10	M	Brian Maisonneuve	172	159	13920 23	37	187	85	316	247	28	21	20	0
12	M	Eddie Gaven	139	128	11135 21	18	229	111	102	254	44	100	9	0
10	F	Alejandro Moreno	74	69	6238 20	12	122	62	111	192	79	0	8	0
19	M F	Robert Warzycha	160	134	12149 19 2929 19	61	319	111	184 71	275	22	503	28	2
12 17	F	Pete Marino Brian West	57 132	25 99	2929 19 8945 18	8 29	90 126	60 57	170	64 151	58 64	1	2 14	0
9	F	Jason Garey	83	40	3776 15	6	85	47	54	32	38	3	5	0
14	D	Chad Marshall	167	164	14601 13	9	120	48	163	90	2	2	6	1
32	F	Steven Lenhart	63	30	2983 13	4	95	39	85	64	43	0	5	2
14	M	John Wilmar Perez	75	66	5961 12	22	93	35	64	146	6	121	7	0
12	M	Jason Farrell	98 79	67	6012 11	17	105	45	71	45	14	28	5	0
19 16	M/F M	Robbie Rogers Ross Paule	50	69 48	6188 11 4271 11	10	162 50	61 28	81 65	1 <i>57</i> 3 <i>7</i>	30 2	53 120	5 4	0
21	M	Kyle Martino	106	93	8169 10	19	118	54	138	293	34	37	12	2
22	F	Marcelo Carrera	66	31	3158 8	7	69	33	45	69	9	60	1	0
2	M	Frankie Heiduk	147	143	12817 7	16	122	55	189	193	14	0	40	3
13	D	Ansil Elcock	116	92	8579 6	13	57	25	176	138	13	6	20	2
11	M	Adrian Paz	27	19	1802 6	10	48	25	36	54	36	23	1	0
6	M	Todd Yeagley	138	113	10081 6	8	34	15	159	157	6	2	16	2
2	D	Mike Lapper	110	99	9038 5	10	47	16	149	109	1	0	18	1
15	M	Doctor Khumalo	43	41	3253 5 5015 5	6	48 57	26	47	69	13	10	4	0
5 10	D F	Thomas Dooley	63 25	57 22	5015 5 1816 5	4 3	32	29 15	48 32	48 36	2 30	0	3 5	0
3	F	Joseph Ngwenya Brad Evans	30	19	1864 5	2	39	14	13	14	2	0	3	1
6	D	Andy Iro	54	43	3287 5	1	27	7	49	25	3	Ö	7	i
22	M	Adam Moffat	44	36	3085 5	i i	66	23	46	24	7	1	12	i i
20	F	Emilio Renteria	24	11	1034 5	- 1	36	16	22	28	16	0	2	1
16	F	Kei Kamara	36	13	1405 5	0	42	16	29	26	17	1	- 1	0
9	M	Billy Thompson	75	61	5353 4	18	50	22	44	114	11	83	4	0
17	M	Emmanuel Ekpo	69	42	3856 4	7	68	18	57	53	10	9	8	- 1
26	F M	Cornell Glen	22	13 27	1241 4 2481 4	4	52 44	20	24 31	35	18	0 13	3	
11 26	F	Ned Grabavoy Andy Herron	36 18	10	2481 4 794 4	4 2	19	20 10	17	40 8	4 7	4	2	0
18	F	Knox Cameron	30	12	1159 4	1	18	8	24	10	10	1	0	0
3	D	Mike Clark	221	216	18942 3	13	69	26	308	197	16	Ö	40	4
8	D	Duncan Oughton	136	93	9018 3	13	89	39	176	185	10	32	23	0
6	M	Eric Denton	67	63	5521 3	7	22	13	75	57	3	20	12	0
16	M	Rob Smith	67	36	3743 3	5	40	15	67	29	12	12	6	0
15	M/D	Stefani Miglioranzi	37	24	2093 3	3	20	7	31	13	2	0	4	0
5 22	D F	Paul Caligiuri	22 16	21 16	1869 3 1276 3	2	15 34	5 10	24 19	22 20	1 7	1	2	1
22	M	A.J. Wood Sebastian Rozental	20	15	1270 3	1	29	12	17	24	3	44	1	0
11	F	John Wolyniec	18	8	922 3	i	20	9	15	14	7	1	Ó	Ö
30	M	Eric Vasquez	23	12	1207 3	Ó	18	7	15	12	1	12	Ö	Ö
15	D	Mike Duhaney	45	39	3369 2	4	24	13	53	46	9	0	3	Ō
16	M	Brian Carroll	84	83	7375 2	3	33	7	79	31	1	1	13	0
19	M	Chris Henderson	21	21	1767 2	3	28	9	25	20	12	38	2	0
23	D/M	Ezra Hendrickson	60	48	4408 2	2	31	13	65	18	3	0	7	1
34	M D	Jacob Thomas	28 39	17	1476 2	2	3 <i>7</i> 18	1 <i>7</i> 5	18	41	19	2	I	0
23 20	M	Eric Brunner Tony Sanneh	39	36 6	321 <i>7</i> 2 513 2	1	5	2	26 9	25	0	0	2	0
8	D	Brian Bliss	31	29	2413 2	0	19	5	46	38	3	5	4	0
8	F	Miles Joseph	20	8	767 2	Ö	17	9	16	8	Ö	1	2	Ö
10	F	Andres Mendoza	8	1	204 2	0	4	2	3	2	2	Ó	ō	Ō
7	M	Simon Elliott	59	58	5233 1	21	49	13	54	56	3	153	8	0
8	F	Andy Williams	34	22	2203 1	15	60	21	47	80	4	77	0	0
15	M	Freddy Garcia	27	13	1493 1	8	48	14	21	26	7	40	2	0
7	M	Jorge Salcedo	28	26	2240 1	5	21	4	24	33	0	0	3	0
4	D	Ricardo Iribarren	40	37	3080 1	4	7	4	62	24	- !	0	13	2
4 23	D F	Gino Padula	56 33	54	4549 1 1474 1	4	18	2	35 31	33 24	1	17	8 5	1
13	D	David Testo Brian Dunseth	46	16 43	4025 1	3	14 15	6 8	59	22	0	0	11	0
11	F	Manny Lagos	23	10	953 1	3	10	3	18	18	1	0	3	0
11	F	Pat Noonan	16	8	737 1	3	12	6	5	10	4	0	1	Ö
24	D	John DeBrito	30	25	2170 1	2	8	3	43	24	Ö	15	9	Ö
3	M	Ritchie Kotschau	26	23	2109 1	2	6	1	33	11	ī	2	4	0
5	D	Chad McCarty	37	27	2402 1	2	9	1	55	28	0	0	13	2
6	D	Marcos Gonzalez	48	47	4016 1	- 1	33	7	87	42	0	1	9	2
9	F	Ante Razov	7	5	505 1	1	16	5	4	8	5	5	0	0
15	M	lose Retiz	22	21	1732 1		22	/	41	47		22	/	



CREW HISTORY

0.5	_	And I have been	1.5		410										_
25	F	Michael Ritch	15 9	4	418	1	1	9	4	6	4 7	0	0	- !	0
27		Jamal Sutton		3	335	1	1	7	2	4		2 7	0	1	0
25	M	Ricardo Virtuoso	18	12	1022	1	1	26	12	26	32	/	25	2	0
21	M	Leonard Bisaku	7	4	336	1	0	6	3	11	7	0	- !	2	0
4	D	Mario Gori	25	19	1656	1	0	13	2	33	19	3	1	5	0
13	M	Leandre Griffit	3	0	43		0	2	2	0	1	0	0	0	0
1	GK	William Hesmer	98	98	8815	1	0	-1	1	2	6	0	0	8	0
24	M	Jeff Matteo	7	3	300	1	0	2	1	9	10	0	6	1	0
28	M/F	Domenic Mediate	11	4	478	1	0	12	7	8	10	1	0	0	0
9	M	Mario Rodriguez	19	15	1310	1	0	22	9	24	27	16	20	2	1
7	M	Diego Walsh	14	6	612	-1	0	9	4	19	4	3	1	2	- 1
5	M	Danny O'Rourke	98	95	8492	0	7	21	2	130	78	0	0	19	5
7	M	John Harkes	29	23	2146	Ö	5	14	4	36	38	Ö	56	5	Ö
30	M/D	Tenywa Bonseu	24	24	2160	Ö	3	6	1	21	8	Ö	0	4	2
7	D		15	9	750	Ö	3	2	Ó		9	1	0	0	Ó
7		Scott Cannon		9	730		3			6	9	1			
	D	Matt Kmosko	14		785	0	3 3 2 2	6	1	17		3	0	1	0
17	M	Danny Szetela	34	24	2107	0	3	29	8	58	34	2		/	0
28	M	Andrew Gregor	10	3	357	0	2	7	3	6	9	0	2	3	0
24	D	Sergio Miguez	17	16	1361	0	2	1	0	28	17	0	2	1	0
23	M	Alex Pineda Chacon	8	3	325	0	2	8	5	2	2	0	0	0	0
17	D	Jake Traeger	2	0	15	0	2	1	1	0	0	0	0	0	0
19	D	Chris Wingert	49	36	3384	0	2	21	6	75	31	3	0	12	0
7	M	Roland Aguilera	18	3	520	0	1	10	1	19	8	0	2	2	1
13	F	Marc Burch	7	5	479	0	-1	2	0	12	7	1	7	0	0
99	F	Ryan Coiner	6	4	282	0	1	8	4	3	7	3	0	O	0
29	D	Shaun Francis	12	10	993	Ö	1	3	0	19	3	0	0	3	Ö
1	GK	Brad Friedel	38	38	3419	0	1	0	0	1	8	0	0	3	1
23	F	Jimmy Glenn	5	3	242	0	1	2	2	Ó	2	2	0	0	0
		Alan Crandi	3	1	127	0	1	0	0	2	1	0	0	0	0
3	M	Alex Grendi	3				1			37	21				
23	D	Chris Leitch	37	29	2651	0	1	6	4		21	4	0	5	0
21	M	Mario Longo	4	0	32	0	1	2	0	3	0	0	0	1	0
17	M	Todd Miller	6	3	238	0	1	2	1	4		1	0	0	0
14	M	Obi Monome	1	0	26	0	-1	0	0	0	0	0	0	0	0
- 1	GK	Bo Oshoniyi	13	13	1170	0	-1	0	0	0	2	0	0	3	0
4	D	Rusty Pierce	39	37	3104	0	-1	9	2	62	49	- 1	0	10	0
22	GK	Tom Presthus	47	46	4287	0	1	0	0	0	13	0	0	1	0
13	D	Mark Schulte	19	18	1540	0	1	2	0	30	20	0	0	3	0
33	GK	Juergen Sommer	21	21	1890	0	1	2	1	1	4	Ö	0	Ō	0
18	M/F	Marcus Storey	12	3	382	Ö	1	6	- 1	3	8	1	1	ő	Ö
4	D	Daniel Torres	33	29	2647	Ö	1	3	- 1	56	40	2	Ó	8	1
24	D				2076	0	-		1	37	23	Ó	0		Ó
		Jed Zayner	36	21			1	6	4	7				5	
25	D	Ubusuku Abukusumo	11	4	430	0	0	0	0		4	0	0	0	0
29	D	Kevin Adams	5	0	42	0	0		0	1	1	0	0	1	0
18	D	Nelson Akwari	30	21	1888	0	0			26	9	0	0	5	0
16	M	Steve Armas	4	4	276	0	0	4	- 1	5	2	- 1	0	2	0
34	M	Stephen Armstrong	7	2	246	0	0	5	1	4	3	2	0	0	0
15	F	Devin Barclay	4	1	91	0	0	0	0	1	3	0	2	0	0
14	M	Shane Battelle	15	10	841	0	0	4	1	14	15	0	0	2	0
15	M	Kevin Burns	17	8	792	0	0	5	2	11	9	0	0	2	0
1	GK	Jon Busch	84	83	7520	0	0	0	0	2	11	0	0	6	0
15	M	Altimont Butler	1	1	45	Ō	0	0	0	0	0	Ō	0	0	0
15	D	Matt Chulis	10	5	425	0	Ö	0	Ö	12	5	Ö	Ö	3	0
2	F	Mac Cozier	13	Ö	155	Ö	O	2	1	6	3	3	Ö	1	Ö
1	GK	Mark Dougherty	69	68	6103	Ö	O	1	Ö	2	15	Ö	Ö	2	Ö
11	M		3	2	160	Ö	0	i	1	3	2	0	0	1	0
26	M	Dilly Duka	2	0		0	0	0	Ó	0	0	0	0	0	0
		Cory Elenio	57		26		0								
4	D	Robin Fraser		57	5127	0		1	0	68	14	0	0	10	1
31	GK	Bill Gaudette	17	16	1485	0	0	0	0	0	4	0	0	2	0
17	M	Ricci Greenwood	1	0	7	0	0	0	0	1	0	0	0	0	0
30	GK	Andy Gruenebaum	24	23	2075	0	0	0	0	1	2	0	0	2	0
29	GK	Pat Harrington	4	4	294	0	0	0	0	0	0	0	0	0	0
5	D	Stephen Herdsman	15	15	1142	0	0	3	0	15	8	0	0	1	0
20	F	Nicolas Hernandez	5	1	110	0	0	1	0	0	0	0	3	0	0
19	F	Sergio Herrera	1	0	1	0	0	0	0	0	0	0	0	0	0
21	F	Rob Jachym	3	1	95	0	0	2	2	3	0	0	0	1	0
22	GK	Matt Jordan	3	3	270	0	0	0	0	0	0	0	0	0	0
27	D	Ryan Junge	6	3	298	0	0	1	0	1	0	0	0	0	0
33	D/M	Ryan Kelly	7	3	296	0	0	0	0	2	1	0	0	0	0
26	D	Joel Kitamirike	1	Ō	19	0	0	0	Ō	1	0	Ō	Ō	1	0
4	M	Janusz Michallik	41	34	2937	0	Ö	17	2	35	29	Ö	2	2	Ö
5	M	Brandon Moss	20	17	1610	Ö	Ö	8	2	37	18	Ö	0	5	1
18	GK	Matt Napoleon	10	8	806	Ö	0	1	Ó	0	0	0	0	0	Ó
29	GK	Noah Palmer	10	10	900	0	0	0	0	o	1	0	0	0	0
			10	0		0	0	0	0	0	0	0	0	0	0
26	M	Trevor Perea			34										
13	M	Andrew Peterson	2	2	144	0	0	0	0	3	2	0	0	0	0
27	GK	Dan Popik	1	1	90	0	0	0	0	1	0	0	0	1	0
25	M	Silvio Rudman	6	2	191	0	0	5	2	2	1	- 1	0	1	0
23	M/D	Miroslaw Rzepa	5	4	352	0	0	2	0	9	3	0	4	1	1
22	M/D	Dominic Schell	7	1	138	0	0	1	0	8	6	0	0	0	0
25	GK	Kenny Schoeni	1	1	90	0	0	0	0	0	0	0	0	0	0
9	F	Erick Scott	6	2	143	0	0	0	0	4	5	3	0	0	0
88	GK	Jonny Walker	16	16	1440	0	0	Ō	Ō	0	2	0	0	0	0
21	M	Brandon Ward	6	3	304	0	Ö	1	1	7	6	Ö	Ö	Ö	Ö
20	D	Tim Ward	17	12	1144	Ö	0	9	3	17	20	0	8	1	0
13	D	Mark Watson	14	14	1260	0	0	1	0	15	12	0	0	2	0
4	D	Mark Williams	5	5	391	0	0	3	0	16	2	0	0	5	0
	GK	David Winner	12	9	878	0	0	0	0		0	0	0	2	0
26								2		1				2	
16	M	lan Woan	3	0	41	0	0	2	0	4	0	0	0	0	0

Paul Young	4	- 1	137	0	0	5	4	0	4	0	2	0	0
Own-goals received	-	-	-	9	-	-	-	-	-	-	-		-
Team totals	458	458	41527	675	743	5901	2493	6457	6774	1416	2310	739	53
Opponent totals	458	458	41527	641	687	6291	2623	6942	6275	1047	2355	841	59

### **ALL-TIME REGULAR SEASON STATISTICS**

#		GOALKEEPER	GP	GS	MIN	SHTS	SV	GA	GAA	PG	PA	w	L	T	SO
25	GK	Kenny Schoeni	1	1	90	5	4	1	1.00	0	0	0	1	0	0
1	GK	Brad Friedel	38	38	3419	234	177	42	1.11	4	5	22	16	0	11
88	GK	Jonny Walker	16	16	1440	87	66	18	1.13	0	0	6	8	2	5
1	GK	William Hesmer	98	98	8815	439	320	113	1.15	8	12	48	25	25	33
29	GK	Pat Harrington	4	4	294	11	6	4	1.22	0	0	1	2	0	1
-1	GK	Jon Busch	84	83	7520	488	367	104	1.24	14	17	35	24	23	25
29	GK	Noah Palmer	10	10	900	56	40	13	1.30	0	0	1	5	4	1
22	GK	Matt Jordan	3	3	270	23	18	4	1.33	2	3	1	0	2	0
30	GK	Andy Gruenebaum	24	23	2075	108	70	32	1.39	1	2	6	8	9	4
31	GK	Bill Gaudette	17	16	1485	93	66	23	1.39	1	2	4	8	4	4
22	GK	Tom Presthus	47	46	4287	311	230	72	1.51	4	6	16	20	11	9
1	GK	Mark Dougherty	69	68	6103	405	271	103	1.52	12	14	33	30	3	10
33	GK	Juergen Sommer	21	21	1890	143	106	35	1.67	1	2	11	10	0	4
18	GK	Matt Napoleon	10	8	806	47	31	16	1.79	0	1	2	5	2	- 1
26	GK	David Winner	12	9	878	58	33	22	2.26	2	2	4	7	0	0
- 1	GK	Bo Oshoniyi	13	13	1170	101	64	33	2.54	2	2	3	10	0	2
27	GK	Dan Popik	1	1	90	- 11	7	5	5.00	1	1	0	1	0	0
12	M	Eddie Gaven	1	0	5	3	2	1	18.00	0	0	0	0	0	0
		Team totals	458	458	41527	2623	1878	641	1.39	52	70	193	180	85	114
	Opp	onent totals	458	458	41527	2493	1701	675	1.46	52	66	180	193	85	94

GAME-WINNING GOALS: Jeff Cunningham, 19; Brian McBride, 17; Edson Buddle, 11; Guillermo Barros Schelotto, 11; Stern John, 8; Brian Maisonneuve, 8; Dante Washington, 8; Jason Garey, 7; Chad Marshall 6; Brian West, 6; Eddie Gaven, 4; Robbie Rogers, 5; Alejandro Moreno, 4; Robert Warzycha, 4; Ansil Elcock, 3; Brad Evans, 3; Cornell Glen, 3; Kyle Marlino, 3; Doctor Khumalo, 2; Ross Paule, 2; Tony Sanneh, 2; Jacob Thomas, 2; Billy Thompson, 2; Sleven Lenhart, 2; Brian Bliss, 1; Knox Cameron, 1; Paul Caligiuri, 1; Marcelo Carrera, 1; Milke Clark, 1; Eric Denton, 1; Thompson, 2; Sleven Lenhart, 2; Brian Bliss, 1; Knox Cameron, 1; Paul Caligiuri, 1; Marcelo Carrera, 1; Milke Clark, 1; Eric Denton, 1; Thompson, 2; Sleven Lenhart, 1; Jason Fortell, 1; Ned Grabovoy, 1; Frankie Hejduk, 1; Chris Henderson, 1; Eric Hendrickson, 1; Kei Kamara, 1; Ritchie Kotschau, 1; Milke Lapper, 1; Pete Marino, 1; Stefani Migliaranzi, 1; Adam Moffal, 1; Joseph Ngwenya, 1; Gino Padula, 1; Adrian Paz, 1; John Wilmar Perez, 1; Rob Smith, 1; Jamal Sutton, 1; Eric Vasquez, 1; A.J. Wood, 1; Todd Yeagley, 1

GAME-WINNING ASSISTS: Robert Worzycha, 16; Jeff Cunningham, 14; Guillermo Barros Schelotto, 11; Brian McBride, 11; Simon Elliott, 8; Brian Maisonneuve, 8; John Wilmar Perez, 7; Brian West, 7; Frankie Hejduk, 5; Andy Williams, 5; Mike Clark, 4; Eddie Gaven, 4; Mike Lapper, 4; Emilio Renteria, 4; Emmanuel Ekpo, 3; Stern John, 3; Kyle Martino, 3; Alejandro Moreno, 3; Robbie Roges, 4; Billy Thompson, 3; Edson Buddle, 2; Marcelo Carrera, 2; Eric Denton, 2; Ansil Elcock, 2; Jason Farrell, 2; Ned Grabavoy, 2; Ricardo Iribarren, 2; Doctor Khumdon, 2; Manny Lagos, 2; Peter Martino, 2; Stefani Migliorarai, 2; Danny O'Rourke, 2; Ross Paule, 2; Josop Galcado, 2; Danne Washington, 2; Tennywa Bonseu, 1; Knox Cameron, 1; Scott Cannon, 1; Brian Carroll, 1; John DeBrito, 1; Thomas Dooley, 1; Mike Duhaney, 1; Brian Dunseth, 1; Freddy Garcia, 1; Cornell Glen, 1; John Harkes, 1; Chris Henderon, 1; Ezra Hendrickson, 1; Andy Herron, 1; Matt Kmosko, 1; Chris Leich, 1; Chad Marshall, 1; Sergio Miguez, 1; Todd Miller, 1; Adam Moffat, 1; Joseph Ngwenya, 1; Duncan Oughton, 1; Gino Padula, 1; Alex Pineda Chaccon, 1; Emilio Renteria, 1; Rob Smith, 1; Marcus Storey, 1; David Testo, 1; Daniel Torres, 1; Chris Wingert, 1; Todd Yeagley, 1

PENALTY KICKS: Guillermo Barros Schelotto, 13/15; Brian McBride, 11/13; Jeff Cunningham, 7/7; Ross Paule, 4/4; Sebastian Rozenthal, 3/3; Doctor Khumalo, 2/2; Robert Warzycha, 2/2; Eddie Gaven, 2/3; Kyle Martino, 2/3; Simon Elliott, 1/1; Cornell Glen, 1/1; Andy Herron, 1/1; Brian Maisonneuve, 1/1; Adrian Paz, 1/1; Stern John, 1/2; Ned Grabavoy, 0/1; Chris Henderson, 0/1; Alejandro Moreno, 0/1; Mario Rodriguez, 0/1; Pete Marino, 0/2; Steven Lenhart, 0/1;

BLOCKS: Mike Clark, 1.4; Chad Marshall, 11; Todd Yeogley, 11; Robert Warzycha, 10; Mike Lapper, 7; Ansil Elcock, 4; Robin Fraser, 4; Ricardo Iribarren, 3; Kyle Martino, 3; Duncan Oughton, 3; Mark Watson, 3; Tenywa Bonseu, 2; Marcelo Carrera, 2; Thomas Dooley, 2; Ned Grabavoy, 2; Daniel Torres, 2; Brandon Ward, 2; Brian Carrell, 1; John DeBrito, 1; Eric Denton, 1; Brian Dunseth, 1; Simon Elliott, 1; Eddie Gaven, 1; Marcos Gonzalez, 1; Mario Gori, 1; Erar Hendrickson, 1; Miles Joseph, 1; Richie Kotschau, 1; Chris Leitch, 1; Chad McCarry, 1; Stefantiornazi, 1; Sergio Miguez, 1; Brandon Moss, 1; Joseph Ngwenya, 1; Rusty Pierce, 1; Mario Rodriguez, 1; Jorge Salcedo, 1; Rob Smith, 1; David Testo, 1; Billy Thompson, 1; Brian West, 1; Chris Wingert, 1





## **ALL-TIME REGULAR SEASON STATS AT A GLANCE**

ALL-TIME	CATEGORICAL
Win-Loss-Tie	
	Uam

2033	Home	Road	Overall
Overall	119-66-43	73-114-42	193-180-85
vs. Eastern	56-34-22	38-52-22	94-86-44
vs. Western	55-25-20	28-51-20	83-76-40
Scoring First	99-17-21	56-23-15	155-40-36
Opp. Scores First	22-47-15	14-88-14	36-135-29
Scoreless in Reg.	0-3-5	2-4-11	2-7-16
One-Goal Games	49-32-0	35-46-0	84-78-0
Leading at Half	67-9-14	40-13-5	107-22-19
Trailing at Half	10-32-8	3-60-11	13-92-19
Tied at Half	45-24-22	28-40-26	73-64-48
Leading at 75'	99-4-14	50-9-5	149-13-19
Trailing at 75'	9-43-5	1-80-6	9-123-11
Tied at 75'	20-18-22	19-24-30	39-42-52
Out-Shooting Opp.	64-49-21	21-23-9	85-72-30
Out-Shot by Opp.	49-18-18	47-83-29	96-101-47
Shots Even	8-2-4	4-8-4	12-10-8
Shootout (1996-99)	6-9	7-9	13-18
Day Games	24-17-10	10-16-12	34-33-22
Night Games	97-49-33	62-98-30	159-147-63
On Regional TV	29-9-10	42-60-24	71-69-34
On National TV	29-9-12	15-20-9	44-29-21
In March	4-1-1	2-3-1	6-4-2
In April	13-10-8	12-14-2	25-24-10
In May	19-10-8	10-19-9	29-29-17
In June	17-12-7	9-16-6	26-28-13
In July	21-15-9	5-19-8	26-34-17
In August	24-4-4	15-18-7	39-22-11
In September	19-9-3	12-17-4	31-26-7
In October	4-5-3	7-7-5	11-12-8
In November	3-0-0	0-0-1	3-0-1

## ALL-TIME REGULAR SEASON PK SUMMARY

Individual Penalty Kicks		
Player	Goals/Attempts	%
Jeff Cunningham	7-for-7	100%
Ross Paule	4-for-4	100%
Sebastian Rozenthal	3-for-3	100%
Doctor Khumalo	2-for-2	100%
Robert Warzycha	2-for-2	100%
Simon Elliott	1-for-1	100%
Cornell Glen	1-for-1	100%
Andy Herron	1-for-1	100%
Brian Maisonneuve	1-for-1	100%
Adrian Paz	1-for-1	100%
Guillermo Barros Schelotto	13-for-15	87%
Brian McBride	11-for-13	85%
Eddie Gaven	2-for-3	67%
Kyle Martino	2-for-3	67%
Stern John	1-for-2	50%
Ned Grabavoy	0-for-1	0%
Chris Henderson	0-for-1	0%
Alejandro Moreno	0-for-1	0%
Mario Rodriguez	0-for-1	0%
Steven Lenhart	0-for1	0%
Pete Marino	0-for-2	0%
Crew Totals	48-for-61	79%

Penalty Kicks Faced		
Goalkeeper	Goals/Attempts	Save %
Matt Napoleon	O-for-1	100%
Bill Gaudette	1-for-2	50%
Andy Gruenebaum	1-for-2	50%
Juergen Sommer	1-for-2	50%
William Hesmer	8-for-12	33%
Tom Presthus	4-for-6	33%
Matt Jordan	2-for-3	33%
Brad Friedel	4-for-5	20%
Jon Busch	14-for-17	18%
Mark Dougherty	12-for-14	14%
Bo Oshoniyi	2-for-2	0%
Dan Popik	1-for-1	0%
David Winner	2-for-2	0%
Crew Totals	51-for-66	17%

### ALL-TIME REGULAR SEASON SHOOTOUT SUMMARY (1996-99)

Individual Shootout Attempts		
Player	Goals/Attempts	%
Shane Battelle	1-for-1	100%
Jeff Cunningham	6-for-9	67%
Jorge Salcedo	2-for-3	67%
Pete Marino	9-for-14	64%
Marcelo Carrera	6-for-10	60%
Brian West	2-for-4	50%
A.J. Wood	1-for-2	50%
Stern John	6-for-13	46%
Ansil Elcock	4-for-10	40%
Jason Farrell	2-for-5	40%
Robert Warzycha	4-for-10	40%
Billy Thompson	6-for-16	38%
Brian McBride	4-for-12	33%
Adrian Paz	1-for-3	33%
Todd Yeagley	2-for-6	33%
Mike Clark	2-for-8	25%
Brian Maisonneuve	1-for-7	14%
Brian Bliss	O-for-1	0%
Paul Caligiuri	0-for-2	0%
Mac Cozier	O-for-1	0%
Thomas Dooley	0-for-2	0%
Janusz Michallík	0-for-2	0%
Rob Smith	O-for-1	0%
Brandon Ward	O-for-2	0%
Andy Williams	O-for-1	0%
Crew Totals	59-for-145	41%

nootout Goalkeeping		
Goalkeeper	Goals/Attempts	Save %
David Winner	13-for-33	61%
Nark Dougherty	22-for-50	56%
Brad Friedel	17-for-39	56%
Bo Oshoniyi	13-for-17	24%
uergen Sommer	7-for-9	22%
Crew Totals	72-for-148	51%

**CREW HISTORY** 

## **ALL-TIME CREW PLAYOFF STATISTICS**

IND	IVIC	UAL STATISTICS													
#	Р	Player	GP	GS	MIN	G	Α	SHT	SOG	FC	FS	OFF	CK	С	Е
20	F	Brian McBride	22	22	1933	9	3	53	25	20	48	13	0	3	0
14	F	Stern John	10	10	894	8	2	35	20	18	37	15	0	0	0
11	F	Jeff Cunningham	16	12	1151	3	5	27	11	20	27	8	1	1	0
12	M M/F	Jason Farrell	14 7	9 7	818 623	3 2	2 7	15 14	6 5	11 12	6 15	4	5 23	2	0
19	M	Guillermo Barros Schelotto Robert Warzycha	17	13	1268	2	5	40	9	31	27	1	45	9	0
12	F	Edson Buddle	7	4	371	2	2	15	7	13	3	3	0	1	0
5	D	Thomas Dooley	10	9	816	2	ī	6	2	5	17	Ö	Ö	3	0
15	M	Freddy Garcia	5	5	470	2 2 2	1	16	9	10	10	2	29	1	0
12	M	Eddie Gaven	8	8	740	2	1	10	5	7	15	1	3	0	0
14	D	Chad Marshall	10	10	929	2	0	8	4	10	5 7	1	0	0	0
19	M/F	Robbie Rogers	8	7	649	2	0	15	6	9		4	3	2	0
13 10	D F	Ansil Elcock Alejandro Moreno	14	12	1089 450	- 1	5 3	5	4	27 5	23 15	0 2	3	2	0
17	F	Brian West	16	6	618	- 1	2	11	6	13	5	8	0	0	0
3	M	Brad Evans	4	4	360	1	Ó	5	2	3	2	Ö	ő	1	Ö
2	M	Frankie Hejduk	10	10	914	i	Ö	10	4	10	13	Ö	Ö	2	Ö
32	F	Steven Lenhart	6	2	212	1	0	8	3	5	6	2	0	0	0
11	M	Adrian Paz	3	2	106	1	0	3	2 2	3	2	3	0	0	0
16	M	Rob Smith	15	9	876	- 1	0	7	2	15	12	3	1	1	- 1
99	F	Dante Washington	5	2	264	1	0	7	3	5	3	3	0	0	0
22 8	F	A.J. Wood	3 7	1 5	100 417	0	0	2 10	1	3	23	1 3	0 13	0	0
10	M	Andy Williams Brian Maisonneuve	17	16	1317	0	6	18	3	26	24	3	2	- 1	0
6	M	Todd Yeagley	17	16	1448	Ö	3	5	2	29	27	Ö	2	4	0
3	D	Mike Clark	22	22	1869	Ö	2	2	ō	36	17	Ö	ō	8	0
24	D	John DeBrito	5	5	395	0	2 2	1	0	10	2	0	2	2	0
17	M	Emmanuel Ekpo	7	3	256	0	2 2	4	1	6	4	0	0	2	0
21	M	Kyle Martino	6	3 2	333	0	2	- 1	1	7	13	1	5	1	0
22	F	Marcelo Carrera	4	2	185	0	1	7	2	3	5	0	1	0	0
16 12	M	Brian Carroll Pete Marino	8 7	8	744 174	0	1	4	0	10	5 2	0	0	4	0
16	M	Ross Paule	2	2	180	0	1	5	2	1	2	0	2	0	0
20	M	Tony Sanneh	2	2	180	0	i	1	1	i	1	Ö	Ó	Ö	0
25	D	Ubusuku Abukusumo	3	ī	133	Ö	Ö	i	Ö	3	i	Ö	Ö	Ö	0
14	M	Shane Battelle	1	0	20	0	0	0	0	0	0	0	0	0	0
30	M/D	Tenywa Bonseu	2	2	180	0	0	0	0	1	0	0	0	0	0
23	D	Eric Brunner	3	3	300	0	0	3	1	1	4	0	0	0	0
15	W	Kevin Burns	2 7	0 7	45	0	0	2	0	1	1	0	0	0	0
5	GK D	Jon Busch Paul Caligiuri	3	3	650 270	0	0	2	0	0	8	0	0	0	0
6	M	Eric Denton	5	5	470	0	0	2	1	6	4	1	ő	1	0
1	GK	Mark Dougherty	5	5	450	Ö	0	0	Ö	0	1	Ö	Ö	Ö	Ö
15	D	Mike Duhaney	2	2	103	0	0	1	1	3	3	2	0	0	0
13	D	Brian Dunseth	2 5 2 2 2 7	2 5 2 2	470	0	0	2	0	11	4	0	0	1	0 0
7	M	Simon Elliott	2	2	153	0	0	2	1	1	3	0	7	0	0
29 4	D D	Shaun Francis	2	2	210 180	0	0	1	0	2 2	0	0	0	1	0
1	GK	Robin Fraser Brad Friedel	7	2 7 0	630	0	0	0	0	0	0	0	0	1	0
9	F	Jason Garey	4	Ó	96	0	Ö	1	1	1	0	Ö	ő	ó	0
30	GK	Andy Gruenebaum	2	2	210	Ö	Ö	0	Ö	Ö	0	Ö	Ö	Ö	0 0 0
7	M	John Harkes	2	2	166	0	0	3	0	2	3	0	2	0	0
23	D/M	Ezra Hendrickson	1	0	1	0	0	0	0	0	0	0	0	0	0
1	GK	William Hesmer	6	6 7	540	0	0	0	0	0	2	0	0	1	0 0
4	D	Ricardo Iribarren	7		574	0	0	0	0	14	6	0	0	5	0
6 15	D M	Andy Iro Doctor Khumalo	4	1 2	94 163	0	0	1	1	1 3	0 5	2	0	0	0
2	D	Mike Lapper	11	11	936	0	0	2	0	27	18	Ó	Ó	1	0
5	D	Chad McCarty	5	5	369	Ö	0	3	1	6	1	Ö	Ö	Ö	0 0 0 0 0
10	F	Andres Mendoza	2	1	87	0	0	1	0	1	3	1	0	0	0
4	M	Janusz Michallik	- 1	- 1	84	0	0	0	0	0	0	0	0	0	0
17	M	Todd Miller	1	0	10	0	0	0	0	1	0	0	0	0	0
5	M	Danny O'Rourke	6	6	540	0	0	3	1	9	3	0	0	2	0
8	D	Duncan Oughton	7	7	641	0	0	8	3	20 7	1 <i>7</i>	0	0	1 2	0
4	D M	Gino Padula John Wilmar Perez	5	3	533 274	0	0	5	0 2	1	4	1	16	0	0 0 0 0
22	GK	Tom Presthus	2	2	180	0	0	0	0	0	0	0	0	0	0
20	F	Emilio Renteria	1	1	77	0	O	1	Ö	1	3	1	ő	ő	0
7	M	Jorge Salcedo	2	0	31	0	0	1	0	2	1	0	0	0	0 0
33	GK	Juergen Sommer	2 5	5	450	0	0	0	0	0	1	0	0	0	0
17	M	Danny Szetela	2	0	22	0	0	2	1	1	0	0	0	0	0
9	M	Billy Thompson	<i>7</i> 5	3	290	0	0	2	2	3	7 1	1	1	0	0
19	D D	Daniel Torres Chris Wingert	5	2	292 134	0	0	0 2	0	4	3	0	0	0	0
14	Team	otals	34	34	3110	49	64	434	179	535	551	101	168	73	1
		ent totals	34	34	3110	52	69	419	178	563	517	85	156	47	3

## **ALL-TIME CREW PLAYOFF STATISTICS**

#	GOALKEEPER	GP	GS	MIN	SHTS	SV	GA	GAA	PG	PA	w	L	T	SO	RECORD (OT)
30	Andy Gruenebaum	2	2	210	9	7	2	0.86	0	0	- 1	1	0	0	1-1-0
1	Jon Busch	7	7	650	35	27	7	0.97	0	0	2	2	3	- 1	0-0-2
1	William Hesmer	6	6	540	17	10	7	1.17	- 1	- 1	3	2	- 1	- 1	0-0-0
1	Mark Dougherty	5	5	450	27	17	7	1.40	0	0	3	2	0	2	0-0-0
1	Brad Friedel	7	7	630	47	34	12	1.71	0	0	3	4	0	- 1	0-0-0
33	Juergen Sommer	5	5	450	29	17	- 11	2.20	1	- 1	3	2	0	0	0-0-0
22	Tom Presthus	2	2	180	14	8	6	3.00	0	0	0	2	0	0	0-0-0
	Team totals	34	34	3110	178	121	52	1.50	2	2	15	15	4	5	1-1-2
	Opponent totals	34	34	3110	179	124	49	1.42	- 1	3	15	15	4	- 11	1-1-2

POSTSEASON GAME-WINNING GOALS: Brian McBride, 4; Jeff Cunningham, 1; Brad Evans, 1; Eddie Gaven, 1; Jason Farrell, 1; Freddy Garcia, 1; Chad Marshall, 1; Stern John, 1; Brian West, 1; AJ. Wood, 1; Robbie Rogers, 1

POSTSEASON GAME-WINNING ASSISTS: Jeff Cunningham, 3; Guillermo Barros Schelotto, 2; Edson Buddle, 2; John DeBrito, 2; Brian Carroll, 1; Ansil Elcock, 1; Jason Farrell, 1; Brian Maisonneuve, 1; Pete Marino, 1; Alejandro Moreno, 1; Robert Warzycha, 1; Brian West, 1; Andy Williams, 1; Todd Yeagley, 1

### **ALL-TIME PLAYOFF STATS AT A GLANCE**

<b>ALL-TIME CAT</b>	EGORICAL		
Won-Loss			
	Home	Road	Overall
Overall	10-5-1	5-10-3	15-15-4
In Regulation	9-5-1	4-10-1	13-15-2
In Overtime	1-1-0	0-0-2	1-1-2
Shootout (96-99)	0-0	1-0	1-0
PK Shootout	0-1	0-0	0-1
vs. Eastern	8-3-1	4-7-3	12-10-4
vs. Western	2-2-0	1-3-0	3-5-0
Scoring First	8-1-0	4-0-0	12-1-0
Opp. Scoring First	2-4-1	1-10-2	3-14-3
Scoreless in Reg.	0-0-0	0-0-1	0-0-1
One-Goal Games	2-2-0	4-5-0	6-7-0
Leading at Half	7-0-0	2-0-0	9-0-0
Trailing at Half	1-2-0	0-8-2	1-10-2
Tied at Half	2-2-2	3-2-1	5-5-2
Leading at 75'	8-0-0	2-0-0	10-0-0
Trailing at 75'	0-4-0	0-9-2	0-13-2
Tied at 75'	2-1-1	3-1-1	5-2-2
Out-Shooting Opp	8-3-1	1-2-3	9-5-4
Out-Shot by Opp	2-2-0	4-8-0	6-10-0
Shots Even	0-0-0	0-0-0	0-0-0
Day Games	5-0-0	1-4-2	6-4-2
Night Games	5-5-1	4-6-1	9-11-2
On Local TV	2-0-0	3-3-3	5-3-3
On National TV	7-2-1	1-7-0	8-9-1
In September	2-2-0	2-1-0	4-3-0
In October	2-2-1	4-8-2	6-10-3

ALL-TIME PENA Individual Penalty Kicks	LTY KICK SUM	MARY
Player	Gls./Atts.	%
Robert Warzycha	1/1	100
Ross Paule	0/1	C
Tony Sanneh	0/1	C
Totals	1/3	33
Individual Penalty Kicks Aga	inst	
Player	Goals/Atts	%
Robbie Findley	1/1	100
Mike Sorber	1/1	100
Totals	1/1	100
Penalty Kicks Faced		
Goalkeeper	Gls./Atts.	Sv. %
William Hesmer	1/1	C
luergen Sommer	1/1	0

ALL-TIME SHOO Individual Shootouts	1001 Johnma	KI (1770-7
Player	Gls./Att.	%
Thomas Dooley	1/1	100
Stern John	1/1	100
Billy Thompson	1/1	100
Andy Williams	0/1	0
Todd Yeagley	0/1	0
Totals	3/5	60
Shootout Goalkeeping		
Goalkeeper	Gls./Atts.	Sv. %
Juergen Sommer	2/5	60
Totals	2/5	60

CREW ALL-TIM	E INDIVIDU	JAL	
SHOOTOUT SUI	MMARY (19	996-991	
Shootouts (Numbers include		,	
Player	Reg. Season	Playoffs	Overall
Pete Marino	9-for-14	'	9-for-14
Stern John	6-for-13	1-for-1	7-for-14
Billy Thompson	6-for-16	1-for-1	7-for-17
Jeff Cunningham	6-for-9		6-for-9
Marcelo Carrera	6-for-10		6-for-10
Ansil Elcock	4-for-10		4-for-10
Robert Warzycha	4-for-10		4-for-10
Brian McBride	4-for-12		4-for-12
Jorge Salcedo	2-for-3		2-for-3
Brian West	2-for-4		2-for-4
Jason Farrell	2-for-5		2-for-5
Todd Yeagley	2-for-6	0-for-1	2-for-7
Mike Clark	2-for-8		2-for-8
Shane Batelle	1-for-1		1-for-1
A.J. Wood	1-for-2		1-for-2
Thomas Dooley	0-for-2	1-for-1	1-for-3
Adrian Paz	1-for-3		1-for-3
Brian Maisonneuve	1-for-7		1-for-7
Brian Bliss	0-for-1		0-for-1
Mac Cozier	0-for-1		0-for-1
Rob Smith	0-for-1		0-for-1
Paul Caligiuri	0-for-2		0-for-2
Janusz Michallik	0-for-2		0-for-2
Brandon Ward	0-for-2		0-for-2
Andy Williams	0-for-1	0-for-1	0-for-2
Totals	59-for-145	3-for-5	62-for-150
	41%	60%	41%

**CREW HISTORY** 

Totals

## THE CREW IN THE LAMAR HUNT **U.S. OPEN CUP**

Dating back to 1914, the Lamar Hunt U.S. Open Cup (known as the U.S. Open Cup until 1999) is the oldest cup competition in American soccer and among the oldest soccer tournaments in the world. The 97-year-old single-elimination event is open to every affiliated amateur and professional team in the U.S.

single-elimination event is open to every affiliated amateur and professional team in the U.S.

Renamed in September of 1999 to honor Columbus Crew Founder Lamar Hunt's contributions to the game of soccer, the Open Cup tournament is similar to many of the domestic cup competitions which are popular throughout the rest of the world. Most domestic up competitions run concurrently with a country's league season and are open to any club that can qualify, giving local amateur teams a chance to compete against the country's elite professional sides.

The 2002 tournament proved to be purely magical as the Crew brought home its first title of any kind. Playing at home at Crew Stadium, Freddy Garcia provided the only socring of the game as the Crew downed 2002 MLS Cup-champion Los Angeles, 1-0.

Prior to the 2002 title, Columbus' best finish was a runner-up performance in 1998, when it fell to Chicago, 2-1, in overtime.

The U.S. Open Cup champion has its name engraved into the prestigious Dewar Cup, which has been permanently retired at the National Soccer Hall of Fame in Oneonta, N.Y. It was officially adopted as the U.S. Open Cup trophy in Powtucket, R.I., prior to the Brocklyp Field Club's inaugural championship in 1914. It is named for British sportsman and philanthropist Sir Thomas Dewar, who donated it to the American Amateur Football Association prior to the 1912 Olympic Games.

The 1999 final was also held at Crew Stadium, where the A-League's (now USL First Division) Rochester Rhinos upset MLS's Colorado Rapids 2-0.

#### **CREW OPEN CUP HISTORY**

Overall: 19-10-1 Home: 11-4-1 Road: 6-5-0 Neutral: 2-1-0 vs. MLS: 9-9-1 vs. A-League: 4-1-0 vs. USSF D-2: 1-0-0 vs. D-3 Pro: 4-0-0 vs. PDL: 1-0-0



1998	Finalist
1999	Semifinalist 3-2 loss vs. Rochester (A-League)
2000	Quarterfinalist 1-1 tie vs. New York (MLS); lost 7-6 in PK
2001	Quarterfinalist 2-1 loss at New England (MLS)
2002	Champion1-0 win vs. Los Angeles (MLS)
2003	Round of 16 4-3 loss vs. New York (MLS)
2004	Round of 16 2-1 (OT) loss vs. Chicago (MLS)
2005	Round of 32 3-1 (OT) loss vs. Dallas (MLS)
2006	Round of 16 2-1 (OT) loss at D.C. United (MLS)
2007	Qualifying 1-0 loss vs. L.A. Galaxy (MLS)
2008	Qualifying 3-2 (OT) loss at Chicago (MLS)
2009	Round of 16 1-1 (3-5 PKs) loss at Rochester (USL-1)
2010	Finalist



Crew Founder Lamar Hunt, for whom the tournament is named, celebrates the Crew's 2002 championship with son Clark.



# ALL-TIME CREW U.S. OPEN CUP INDIVIDUAL STATS

IMP	IWID	HAL	CTATICTICS	

IND	IVIDUAL STATISTICS										
#	PLAYER	GP	GS	MIN	G	Α	PTS	GW	GA	C	E
11	Jeff Cunningham	16	14	1,230	5	8	18	2	3	1	0
20	Brian McBride	13	13	1,188	8	1	17	ī	Ö	Ó	Ö
12	Edson Buddle	6	4	393	4	i	9	Ó	1	2	1
									0		
9	Dante Washington	5	2	185	4	1	9	1		0	0
14	John Wilmar Perez	7	6	582	4	0	8	1	0	0	0
14	Stern John	5	5	433	3	0	6	0	0	1	0
17	Brian West	14	10	863	2	4	8	- 1	1	1	1
10	Kyle Martino	7	4	496	2	3	7	1	0	2	0
12	Jason Farrell	8	6	631	2	1	5	2	0	0	0
19	Robert Warzycha	8	7	637	1	4	6	0	0	1	0
8	Miles Joseph	3	2	181	1	2	4	0	1	0	0
8	Duncan Oughton	14	9	996	1	3	5	0	0	2	0
10	Brian Maisonneuve	13	12	959	i	1	3	0	1	5	1
13		9	7	664	i	i	3	1	Ö	4	Ó
	Ansil Elcock	5							0		
2	Frankie Hejduk		5	508	1	1	3	0		1	1
18	Robbie Rogers	5	3	301	1	1	3	0	0	1	0
22	Dominic Schell	2	1	97	1	1	3	0	1	0	0
6	Todd Yeagley	10	10	863	1	0	2	1	0	0	0
14	Chad Marshall	9	8	795	1	0	2	0	0	0	0
15	Mike Duhaney	6	5	433	1	0	2	0	0	1	0
16	Ross Paule	3	2	251	1	0	2	1	0	0	0
9	Jason Garey	5	2	300	1	1	3	0	0	0	0
17	Emmanuel Ekpo	6	5	483	i i	i	3	Ö	Ö	ĭ	Ö
32	Steven Lenhart	7	7	609	3	i	7	2	Ö	2	Ö
7		3	2	177	1	Ö	2	0	0	1	0
	Roland Aguilera										
23	Ezra Hendrickson	2	2	154	1	0	2	0	0	0	0
4	Ricardo Iribarren	2	2	147	1	0	2	1	0	0	0
15	Freddy Garcia	3	1	135	1	0	2	1	0	0	0
19	Ivan Becerra	1	1	90	1	0	2	1	0	0	0
7	Jacob Thomas	1	0	19	1	0	2	0	0	0	0
22	Sebastian Rozenthal	2	2	165	0	3	3	0	1	0	0
3	Mike Clark	18	18	1,631	0	2	2	0	0	1	0
24	Jed Zayner	5	5	485	Ō	1	1	0	0	3	Ō
12	Eddie Gaven	9	7	634	1	2	4	0	0	0	0
30	Eric Vasquez	3	3	303	Ó	1	1	0	0	1	0
7		3	3	270	0	i	1	0	0	i	0
	John Harkes								_		
6	Chris Wingert	3	3	256	0	1	1	0	0	0	0
8	Andy Williams	3	2	205	0	1	1	0	1	0	0
31	Stanley Nyazamba	1	- 1	120	0	1	1	0	0	0	0
9	Erick Scott	1	1	80	0	1	1	0	0	0	0
21	Mario Longo	2	0	31	0	1	1	0	0	0	0
2	Mike Lapper	8	8	750	0	0	0	0	0	1	0
1	Mark Dougherty	6	6	540	0	0	0	0	0	0	0
16	Eric Denton	7	5	502	0	0	0	0	0	i	0
13	Brian Dunseth	5	5	469	0	0	0	0	0	i	0
1	Jon Busch	4	4	379	0	0	0	0	0	Ó	0
5	Thomas Dooley	5	4	362	0	0	0	0	0	0	0
16		6	3	328	0	0	0	0	0	0	0
	Rob Smith										
4	Robin Fraser	3	3	315	0	0	0	0	0	0	0
18	Matt Napoleon	3	3	300	0	0	0	0	0	0	0
1	Juergen Sommer	4	3	292	0	0	0	0	0	1	0
6	Marcos Gonzalez	3	3	273	0	0	0	0	0	1	0
30	Tenywa Bonseu	3	3	270	0	0	0	0	0	2	0
30	Andy Gruenebaum	7	6	656	0	0	0	0	0	0	0
5	Danny O'Rourke	7	5	514	0	0	0	0	0	1	0
10	Alejandro Moreno	3	2	240	Ö	Ö	Ö	Ö	Ö	Ö	Ö
6	Andy Iro	5	5	540	2	0	4	Ö	Ö	Ö	0
5	Brandon Moss	3	3	237	0	0	0	0	0	1	0
		3									
4	Mario Gori		2	228	0	0	0	0	0	0	0
20	Tim Ward	3	3	215	0	0	0	0	0	1	0
27	Ryan Junge	2	2	210	0	0	0	0	0	0	0
18	Knox Cameron	2	2	199	0	0	0	0	0	0	0
16	Brian Carroll	5	5	490	0	0	0	0	0	1	0
4	Daniel Torres	3	2	189	0	0	0	0	0	0	0
23	Chris Leitch	2	2	180	0	0	0	0	0	0	0
22	Tom Presthus	2	2	180	0	0	0	0	0	0	0
7	Simon Elliott	2	2	179	0	0	0	0	0	0	0
		_	_						-	-	-

5	Chad McCarty	4	2	178	0	0	0	0	0	3	1
24	John DeBrito	3	2	173	0	0	0	Ö	0	0	Ó
7	Scott Cannon	2	2	168	0	0	0	0	0	0	0
9	Billy Thompson	2	2	164	0	0	0	0	0	0	0
17	Danny Szetela	3	1	134	0	0	0	0	0	0	1
15	Andrew Gregor	2	1	132	0	0	0	0	0	0	0
18 4	Bill Gaudette Ubusuku Abukusumo	2 5	2 2	127 126	0	0	0	0	0	0	0
3	Ritchie Kotschau	2	1	120	0	0	0	0	0	0	0
1	William Hesmer	1	i	120	0	0	0	Ö	0	0	o
88	Jonny Walker	i	1	120	0	0	0	0	Ō	0	Ō
23	Eric Brunner	3	3	300	0	0	0	0	0	0	0
22	Adam Moffat	2	2	168	0	0	0	0	0	1	0
15	Stefani Miglioranzi	1	1	90	0	0	0	0	0	0	0
5	Danny O'Rourke	1	1	90 90	0	0	0	0	0	0	0
26 7	Andy Herron Diego Walsh	1	- 1	90	0	0	0	0	0	0	0
15	Kevin Burns	4	4	390	1	0	Ö	Ö	0	0	0
26	Cory Elenio	i	- 1	86	0	0	0	0	0	1	0
3	Brad Evans	2	1	76	0	0	0	0	0	0	0
26	Cornell Glen	1	1	74	0	0	0	0	0	0	0
19	Chris Henderson	1	1	73	0	0	0	0	0	0	0
3	Alex Grendi	1	1	55	0	0	0	0	0	2	1
9 27	Mario Rodriguez	1	0	47 46	0	0	0	0	0	0	0
22	Jamal Sutton Manny Lagos	1	1	45	0	0	0	0	0	0	0
16	lan Woan	i	Ó	45	0	0	Ö	0	0	0	0
16	Kei Kamara	2	0	41	0	0	0	0	0	0	0
23	Alex Pineda Chacon	1	0	40	0	0	0	0	0	0	0
15	Jose Retiz	1	0	36	0	0	0	0	0	0	0
24	Jeff Matteo	1	1	34	0	0	0	0	0	0	0
13	Andrew Peterson	2	0	30	0	0	0	0	0	0	0
29 10	Devin Barclay	1	0	29 27	0	0	0	0	0	0	0
22	Joseph Ngwenya Marcelo Carrera	i	0	25	0	0	0	0	0	0	0
16	Steve Armas	i	Ö	24	0	Ö	Ö	Ö	Ö	Ö	0
99	Ryan Coiner	1	0	21	0	0	0	0	0	0	0
11	Ned Grabavoy	1	0	17	0	0	0	0	0	0	0
18	Nelson Akwari	1	0	15	0	0	0	0	0	0	0
5	Stephen Herdsman	1	0	15	0	0	0	0	0	0	0
25	George Josten		0	13 10	0	0	0	0	0	0	0
25 4	Michael Ritch Gino Padula	1	1	68	0	0	0	0	0	0	0
7	Guillermo Barros Schelotto	2	2	210	1	0	2	1	0	1	0
10	Andres Mendoza	1	0	12	Ö	Ö	0	Ó	Ö	Ö	Ö
11	Dilly Duka	3	2	183	0	0	0	0	0	0	0
13	Leandre Griffit	1	0	14	0	0	0	0	0	0	0
20	Emilio Renteria	3	1	108	- 1	0	2	1	0	0	0
29	Shaun Francis	3	3	180	0	0	0	0	0	1	0
	CREW TOTALS OPPONENT TOTALS	31 31	31 31	2,979 2,979	64 38	51 20	179 96	19 10	10 6	50 61	7
	OTT CHEMI TOTALS	31	31	2,717	30	20	70	.0	Ů	01	, i
#	GOALKEEPER	GP	GS	MIN	REC	SHT	SVS	GA	GAA	SO	PK
18	Matt Napolean	3	3	120	2-0-1	15	13	2	0.60	1	0/0
1	Juergen Sommer	3	3	292	2-1-0	20	16	3	0.93	1	1/1
30	Andy Gruenebaum	7	6	656	4-2-0	26	18	4	0.54	2	1/1
1	Jon Busch	6	6	574	5-1-0	35	29	6	0.94	2	2/2
18	Bill Gaudette	2	2	127	0-2-0	15	12	3	1.50	0	0/0
1	Mark Dougherty	6	6	540	5-1-0	21	14	6	1.00	2	0/0
29 88	Noah Palmer	1	1	90 120	1-0-0 0-1-0	8	7 8	1	1.00 2.25	0	0/0 1/1
22	Jonny Walker Tom Presthus	2	2	180	0-1-0	12	8 7	6	3.00	0	1/1
1	William Hesmer	1	1	120	0-2-0	7	4	3	3.00	0	1/1
- '	CREW TOTALS	31	31	2,979	19-11-1	170	128	38	1.14	8	7/7
	OPPONENT TOTALS	31	31	2,979	11-19-1	218	144	64	1.93	i	3/3



## **ALL-TIME CREW U.S. OPEN CUP RESULTS**

1998 U.S. DATE	Open Cup Match CREVV @	<b>SCORING</b> 1-O-1=2	GOALS (ASSISTS) CLB=McBride (pk) 13', YEAGLEY (OT) 103'	GK (SAVES) SOMMER (4)	Site (Round) Rochester, NY
9,287	Rochester (A-League)	0-1-0=1	ROC=Tilley (McKay) 60'	Onstad (7)	(Round of 16)
7-22 3,757	CREW vs. Miami (MLS)	3-0=3 0-0=0	CLB=CUNNINGHAM 12', McBride (West) 36', McBride (Cunningham) 44'	DOUGHERTY (5) Cassar/Napoleon (3)	Chattanooga, TN (Quarterfinals)
8-4 6,142	CREW vs. New York (MLS)	1-0=1 0-0=0	CLB=Iribarren (Williams) 5'	SOMMER (6) Meola (7)	Metairie, LA (Semifinals)
10-30 18,615	CREW @ Chicago (MLS)	0-1-0=1 1-0-1=2	CLB=John (Warzycha) 53' CHI=Podbrozny (pk) 45', Klopas (Razov) 99'	Sommer (6) THORNTON (5)	Chicago (Soldier Fiel (Fnals)
1999 U.S.					
<b>DATE</b> 7-13 11,257	Match CREVV vs. Carolina (D3)	1-2=3 0-0=0	GOALS (ASSISTS)  CLB=ELCOCK (Cunningham) 36',  John (Clark) 47', John (Warzycha) 84'	GK (SAVES) DOUGHERTY (2) Powell (9)	Site (Round) Columbus, OH (Round of 16)
8-11 5,478	CREW @ Los Angeles (MLS)	1-2=3 1-0=1	CLB=McBride (West) 4', FARRELL 65', McBride (Clark) 88' LA=Vanney 37'	DOUGHERTY (2) Reis (7)	Fullerton, CA (Quarterfinals)
9-1 2,109	CREW vs. Rochester (AL)	0-2=2 0-3=3	CLB=Warzycha 56', West (Elcock) 77' ROC=Tilley (Tanner) 68', Schweitzer 86', HARDY 90'	Dougherty (3) ONSTAD (4)	VA. Beach, VA (Semifinals)
2000 U.S.	Open Cup				
<b>DATE</b> 6-14 848	Match CREVV @ Cape Cod (D3)	SCORING 0-2=2 0-0=0	GOALS (ASSISTS) CLB=WEST (Schell) 46', Aguilera (West) 55'	GK (SAVES) NAPOLEON (3) Nelson (13)	Site (Round) S. Yarmouth, MA (Rd. of 32)
7-19 3,297 (A-League	CREW vs. Hampton Roads	2-2=4 1-0=1 Schell (Farrell)	CLB=Joseph (Warzycha) 25', FARRELL (Joseph) 30', Duhaney (Joseph) 60', 93+'	NAPOLEON (4) Idzahl (6)	Columbus, OH (Rd. of 16)
, , ,			H.R.=Fenger (Martinez) 39'		
8-9 4,1 <i>77</i>	CREW vs. New York (MLS)	0-1-0-0=1 0-1-0-0=1	CLB=McBride [Warzycha] 74" PKs (b): Warzycha (G), McBride (G), Perez (G), Joseph (G), Farrell (sv), Aguilera (G), Yeagley (G) Lapper (Miss-WR) N.Y.=Ramos (Comas) 62" PKs (7): Volateria (G), Walsh (G), Chung (G), Joli		Columbus, OH (Quarterfinals)
			Ramos (sv), Corrales (G), Shak (G), PETKE (G)		
2001 U.S.					
<b>DATE</b> 6-27 9,339	Match CREW vs. Carolina (D3)	<b>SCORING</b> 2-3=5 0-1=1	GOALS (ASSISTS)  CIB – Washington (Cunningham) 33',  WASHINGTON (Cunningham) 44',  Cunningham (Washington) 52', Perez  (Harkes) 79', Cunningham (Longo) 88'  CAR–Benjamin (Thelen) 82'	GK (SAVES) DOUGHERTY (2) Lowery (5)	Site (Round) Columbus, Ohio (Rd. of 32)
7-11 4,916	CREW vs. Miami (MLS)	0-2=2 1-0=1	CLB=Cunningham (McBride) 52', CUNNINGHAM, (Maisonneuve) 89' MIA=Rooney 24'	DOUGHERTY (0) Cassar (5)	Columbus, Ohio (Rd. of 16)
7-24	CREW @	0-1=1	CLB=Perez (Oughton) 85'	Presthus (5)	Foxboro, Mass.
5,695	New England (MLS	5)0-2=2	N.E.=Cate (pk) 50', SUNSING (Williams) 62'	FERNANDEZ (5)	(Quarterfinals)
2002 U.S.				AV /441/F41	au an II
7-17 7,887	Match CREVV vs. Richmond (AL)	1-2=3 0-0=0	GOALS (ASSISTS)  CLB=McBRIDE (pk) 34', Washington (Martino) 6'  Washington (Martino) 73'	GK (SAVES) 9', BUSCH (5) Pascale (6)	Site (Round) Columbus, OH (Rd. of 16)
8-7 8,314	CREW @ New York (MLS)	1-1=2 0-1=1	CLB=McBride (Oughton) 34', MARTINO (Cunningham) 46', N.Y.=Faria 49'	BUSCH (3) Grafer (2)	Uniondale, NY (Quarterfinals)
9-10 2,103	CREW vs. Kansas City (MLS)	0-2-0-1 = 3 1-1-0-0 = 2	CLB=Buddle (Martino) 76', Perez 92+', PEREZ (Buddle) 109', K.C.=Own Goal (McCarty) 2', Brown (Quill) 62'	BUSCH (5) Meola (5)	Columbus, OH (Semifinals)
10-24 6,054	CREW vs. Los Angeles (MLS)	1-0=1 0-0=0	CLB=GARCIA (West) 30'	BUSCH (4) Reis (4)	Columbus, OH (Final)

003 U.S. C	Open Cup Match	SCORING	GOALS (ASSISTS)	GK (SAVES)	Site (Round)
-6	CREW vs.	3-0=3	CLB= Buddle 10' (Cunningham), Buddle 11'	Presthus (2)	Columbus, OH
5,509	New York (MLS)	1-3=4	[Cunningham], Maisonneuve 43' [Cunningham] NY:= Own Goal 24' [Maisonneuve], Jolley 54' [Williams], Pope 77' [Wolyniec], POPE 86' [Guevara]	WALKER (5)	(Rd. of 16)
004 U.S. C					
ATE 0/30	Match CREVV vs.	SCORING 0-2=2	GOALS (ASSISTS) CLB=Buddle (Scott) 70'; PAULE 91+' (pk)	GK (SAVES) BUSCH (O)	Site (Round) Columbus, OH
,288	Syracuse (AL)	0-1=1	SYR=Schweitzer 81'	Nagy	(Rd. of 32)
7/20	CREW vs.	1-0-0=1	CLB=Hejduk (Wingert) 27'	Busch (13)	Columbus, OH
,426	Chicago (MLS)	0-1-1=2	CHI=Ralph 66' pk;	RING	(Rd. of 16)
			RALPH (Armas) 106+'		
005 U.S. C	Open Cup				
ATE	Match	SCORING	GOALS (ASSISTS)	GK (SAVES)	Site (Round)
,222	CREW vs.	1-0-0=1 1-0-2=3	CLB=Martino (Hejduk) 36'	Walker (8) CASSAR (3)	Columbus, OH (Rd. of 32)
,222	FC Dallas (MLS)	1-0-2=3	DAL= Talley (Pareja) 29'; THOMPSON 113' Johnson 116' (pk)	CASSAR (S)	(Kd. of 32)
006 U.S. C	Onon Cun				
ATE	Match	SCORING	GOALS (ASSISTS)	GK (SAVES)	Site (Round)
/12	CREW at	1-3=4	CLB=Hendrickson (Rozental) 16'; BECERRA	PALMER (7)	Rochester Hills, /
2,511	Michigan (USL PDL)	1-0=1	(Rozental) 59'; Thomas (Rozental) 87', Own Goal 89 MCH=Rice 22	Clark (9)	(Rd. of 32)
3/1	CREW at	1-0-0=1	CLB=Marshall (Vasquez) 18'	Gaudette (10)	Germantown, N
1,774	D.C. United (MLS)	1-0-1=2	D.C.=Moreno (Gomez) 22; Walker (Gomez) 93'	RIMANDO (4)	(Rd. of 16)
007 U.S. C					
ate 1/24	Match CREVV vs.	SCORING OO=O	GOALS (ASSISTS) LA.=  AQUA (Donovan) 17"	GK (SAVES) Gaudette (2)/Gruenebaum (2)	Site (Round) Columbus, OH
,424	Los Angeles (MLS)	1-0=1	EA=JAGOA(DORONI) 17	CRONIN (3)	(Qualifier)
008 U.S. C	) Cun				
ate	Match	SCORING	GOALS (ASSISTS)	GK (SAVES)	Site (Round)
/27	CREW vs.	1-1=2	CLB=Lenhart 26'; Rogers 53'	GRUENEBAUM (7)	Columbus, OH
1,816	Real Salt Lake (MLS	6)0-0=0		Rimando (8)	(Qualifier)
/10	CREW at	0-2-0=2	CLB=Ekpo (Gaven) 63';		
,829	Chicago (MLS)	1-1-1=3	Garey (Zayner, Rogers) 67'	Hesmer (4)	Peoria, IL
	CHI=King 10'; F HERRON (pk) 11		Plotkin] 65';	BUSCH	(Qualifier)
009 U.S. C	Open Cup				
ate	Match	SCORING	GOALS (ASSISTS)	GK (SAVES)	Site (Round)
/30/09		1-0=1	CLB= Oughton (Nyazamaba) 37'	Gruenebaum MFIIA	Rd. of 16
,098 Rocheste	at Rochester (USL-1) r wins on penalty kic	1-0=1 ks. 5-3	ROC= Harden (Menyongar) 32'	MEUA	
010 U.S. 0	)pen Cup Match	Scoring	Goals (Assists)	GK (Saves)	Site(Round)
/29/10		1-1=2	CLB= Iro (Gaven) 30'; LENHART 94+'	GRUENEBAUM (2)	Columbus, OH
,790	vs. ROC	0-1=1	ROC = Spicer 69'	Vallow	(Rd. of 16)
7/6/10	CREW	1-2=3	CLB= RENTERIA (PK) 38';	GRUENEBAUM	Columbus, OH
,847	vs. CHS	0-0=0	Lenhart (Oughton) 70'; Gaven (Ekpo) 87'	Melia	(Quarterfinal)
1 40 -11			100gmon, 70, outen texpor or		, accincilinary
	CREW	0-1-1-0=2	CLB= Iro (Garey) 89';	GRUENEBAUM (5)	Washington, D.0
0/1/10		1-0-0-0=1	SCHELOTTO (PK) 98'	Hamid	(Semifinal)
0/1/10 8,411	at D.C,		D.C.= Hernandez (PK) 13'		
	at D.C,		B.C. Tiomanacz (TK) TO		
3,411		1-0=1		Gruenebaum	Seattle WA
,411	at D.C,  CREW at SEA	1-0=1 1-1=2	CLB= Burns (Lenhart) 24'	Gruenebaum KELLER	Seattle, VVA Final
,411 0/5/10	CREW				

	0-10	11-20	21-30	31-40	41-45	46-50	51-60	61-70	71-80	81-90	OT	TOTAL
Crew Scoring	3	5	7	8	3	4	7	6	5	13	3	64
Opponent Scoring												

CREW

### **ALL-TIME LINEUPS**

1996
4-13-96
vs. D.C. United
4-0 (1 own goal)
Oshoniyi
Clark
Watson
Michallik
Thompson
Khumalo
Battelle (Yeagley)
Bliss

Marino-1 (Maisonneuve) McBride-2 Paz (Cozier)

4-20-96
vs. Tampa Bay
1-2
Oshoniyi
Clark
Watson
Michallik
Thompson
Khumalo-1
Battelle
Bliss (Carrera)
Marino (Maisonneuve)
McBride

Paz

4-27-96
at New York
2-0
Oshoniyi
Clark
Watson
Michallik
Thompson-1
Khumalo

Battelle (Yeagley) Bliss-1 Maisonneuve (Ward) McBride Paz (Carrera)

5-2-96
at Kansas City
4-6 (1 own goal)
Oshoniyi
Clark-1
Watson
Michallik
Thompson
Khumalo
Battelle (Marino)
Bliss (Carrera)
Yeagley-1
McBride-1
Paz

5-5-96
at Dallas
0-1 \$0
Oshoniyi
Ward
Watson
Michallik
Thompson
Khumalo
Battelle
(Marino,Cozier)
Bliss
Yeagley
McBride
Paz (Carrera)

5-11-96
vs. New England
3-2
Oshoniyi
Clark
Watson
Michallik
Thompson
Khumalo
Battelle
Bliss (Young)
Yeagley (Carrera)
McBride-2
Paz (Marino-1)

5-15-96
at D.C. United
2-5
Oshoniyi
Clark
Watson
Michallik
Thompson
Khumalo
Battelle (Carrera)
Ward (Yeagley)
Young (Marino)
McBride-1
Paz-1

5-19-96
vs. Colorado
2-4
Oshoniyi
Clark
Watson
Michallik
Thompson
Khumalo-1
Battelle
Carrera (Yeagley)
Bliss (Cozier)
McBride-1
Paz (Young)

5-26-96 at Los Angeles 2-3 Oshoniyi Clark Yeagley Watson Michallik Thompson (Cozier) Khumalo Ward (Carrera) Bliss Marino-2 Paz (Young)

6-1-96
at San Jose
2-3 50
Oshoniyi
Clark
Caligiuri
Watson
Thompson
Carrera
Bliss
Michallik
Marino-1 (Ward)
McBride-1
Paz

6-8-96
vs. Kansas City
3-4-50
Oshoniyi
Clark
Caligiuri
Watson
Thompson
Carrera
Bliss
Michallik
Marino-1 (Ward)
McBride
Paz-2

Winner (Fearon)
Clark
Michallik (Watson)
Ward (Battelle)
Thompson
Warzycha-1
Bliss
Yeagley
Carrera (Greenwood)
Cozier-1
Paz (Marino)

6-14-96 (Exh.)

2-3 @ Ohio Stadium

6-19-96
vs. Colorado
2-3 50
Oshoniyi
Clark
Bliss
Watson
Thompson-1
Warzycha
Battelle (Cozier)
Michallik
Marino
McBride
Paz (Carrera-1)

6-22-96
at Tampa Bay
4-3 50
Winner
Clark
Bliss
Watson
Michallik
Thompson
Warzycha
Caligiuri-1
Khumalo-1 (Battelle)
Marino-1
Paz (Carrera)

6-27-96
at New England
2-1 SO
Winner
Clark
Bliss (Battelle)
Wotson
Michallik
Thompson
Warzycha
Caligiuri
Khumalo (Carrera)
Marino-1
Paz (Cozier)

6-30-96
vs. New York
0-4
Winner
Clark
Bliss
Michallik (Cozier)
Thompson
Warzycha (Yeagley)
Caligiuri
Khumalo (Carrera)
Marino
McBride
Paz

7-4-96
at Tampa Bay
1-4
Winner
Clark
Caligiuri
Battelle (Iribarren)
Michallik (Khumalo)
Thompson
Warzycha
Bliss
Paz (Carrera)
Marino-1
McBride

7-7-96
at Colorado
1-2
Winner
Clark (Michallik)
Iribarren
Caligiuri
Thompson
Warzycha-1
Khumalo (Cozier)
Bliss
Marino
McBride
Paz (Carrera)

7-11-96
vs. New England
2-1 SO
Winner
Michallik
Iribarren
Caligiuri-1
Thompson
Warzycha
Khumalo (Yeagley)
Bliss
Marino
McBride
Carrera

7-20-96
vs. San Jose
3-4
Oshoniyi
Clark
Iribarren
Caligiuri
Thompson
Warzycha-1
Khumalo
Bliss (Washington)
Marino (Paz)
McBride-2
Carrera

7-25-96 vs. Tampa Bay 1-0 Harrington Clark Iribarren Caligiuri Thompson Warzycha Khumalo (Cozier) Bliss (Michallik) Marino-1 (Washington)

7-28-96 at D.C. United 0-2 Harrington Clark Iribarren Caligiuri

McBride

Carrera

Michallik (Yeagley) Thompson Warzycha Maisonneuve Carrera (Paz) Marino (Washington) McBride

7-31-96 vs. Dallas Harrington Clark Iribarren (Yeagley) Caligiuri Michallik (Paz) Thompson Warzycha Maisonneuve Khumalo Marino McBride-1 (Carrera)

8-4-96 at Los Angeles 2-1 SO

Harrington (Winner) Clark Iribarren Caligiuri Michallik (Paz-1) Thompson Warzycha (Marino) Maisonneuve Yeagley Khumalo McBride (Carrera)

8-10-96 vs. D.C. United 3-2

Friedel Smith Iribarren-1 Caligiuri Michallik Thompson (Paz-1, Cozier) Warzycha Maisonneuve Yeagley McBride-1 (Carrera)

8-14-96 at Dallas 3-2 SO Friedel Clark Iribarren Caligiuri Michallik (Marino) Warzycha (Carrera-1) Maisonneuve Yeagley Smith Khumalo McBride-1 (Paz)

8-18-96 vs. San Jose 2-0 Friedel Smith Yeagley Clark Michallik Paz-1 (Cozier) Warzycha Maisonneuve-1 Khumalo (Caligiuri) McBride Carrera (Marino)

8-24-96 vs. Kansas City 2-1 Friedel Clark Iribarren Caligiuri Smith Paz (Marino, Michallik) Warzycha Yeagley Maisonneuve-1 McBride-1 Khumalo

8-28-96 vs. Los Angeles 2-0

Friedel Smith Iribarren Caligiuri-1 Michallik (Cozier) Carrera (Greenwood) Warzycha Yeagley (Miller) Maisonneuve McBride-1 Marino

9-7-96 at Kansas City 5-1 Friedel Smith Iribarren Caligiuri Michallik Miller (Cozier) Warzycha Yeagley Maisonneuve-3

McBride (Marino-1)

Carrera-1 (Moneme)

9-15-96 vs. New York 2-0 Friedel Clark Iribarren

Caligiuri Michallik Smith Maisonneuve Yeagley Carrera-1 Miller (Battelle) McBride-1 (Marino, Paz)

9-18-96 @ New York 0-1 Friedel Clark Iribarren Caligiuri Michallik (Paz) Smith (Khumalo) Warzycha Yeagley Carrera (Battelle) Maisonneuve

Marino

1-0

9-21-96 4-5-97 at New England 0-2 Friedel Friedel Clark Iribarren (Battelle) Caliaiuri Michallik Smith Smith Warzycha Yeagley Khumalo (Carrera) McBride-1 (Marino)

9-25-96 (ECS-1) vs. Tampa Bay 0-2 Friedel Clark (Paz) Iribarren Caligiuri Michallik (Carrera) Smith Warzycha Yeagley Khumalo McBride (Marino)

9-28-96 (ECS-2) at Tampa Bay 2-1 Friedel Clark Iribarren Caligiuri Smith Maisonneuve Warzycha (Miller) Yeagley Carrera (Battelle) McBride-1 Paz-1 (Marino)

10-2-96 (ECS-3) at Tampa Bay Friedel Clark Iribarren Caligiuri Smith Maisonneuve Warzycha Yeagley Carrera McBride-1 Paz (Marino)

1997 3-29-97 vs. Colorado 2-1 SO Friedel Michallik (Marino-1) Yeagley Clark Miguez Butler (Smith) Warzycha Salcedo Carrera Maisonneuve McBride

at Colorado Miller (Elcock) Yeagley Clark (Marino) Miguez Warzycha Salcedo Carrera (Rudman) Maisonneuve McBride

4-13-97 vs. Dallas 2-1 Friedel Smith Yeagley Clark Elcock Warzycha Maisonneuve Salcedo Khumalo (Miguez) Carrera (Marino) McBride-2

4-19-97 vs. San Jose 2-1 SO Winner Smith Yeagley Clark Elcock Warzycha Maisonneuve Salcedo Khumalo (Jachym) Carrera (Rudman) Marino-1

4-26-97 at New York Friedel Smith Yeagley Clark (Bliss) Elcock Warzycha Maisonneuve Salcedo Michallik (Jachym) Carrera (Rudman) McBride-1

5-3-97 at San Jose 3-1 Friedel Elcock Yeagley Miguez Salcedo Bliss-1 (Miller) Warzycha Maisonneuve Carrera (Rudman) Khumalo-1 (Smith) McBride-1

5-9-97 at New England 2-0 Friedel Elcock Yeagley Miguez Salcedo-1 Bliss (Clark) Warzycha (Michallik) Maisonneuve Khumalo Carrera-1 (Smith) McBride



5-11-97
vs. New York
3-0
Friedel
Elcock
Yeagley
Miguez
Salcedo
Bliss (Smith)
Warzycha
Maisonneuve-1
Khumalo-1 (Clark)
Carrera-1

McBride (Marino)

5-14-97 (Exh.)
vs. Leeds United
2-1 at Ohio Stadium
Friedel (Winner)
Elcock
Yeagley
Miguez (Smith)
Salcedo (Miller)
Clark
Warzycha-1 (Michallik)
Maisonneuve
Khumalo (Jachym)
Carrera-1 (Marino)
Rudman

5-17-97
at Colorado
1-2 SO
Friedel
Elcock
Yeagley
Miguez
Salcedo
Bliss (Clark)
Warzycha
Maisonneuve
Khumalo (Smith)
Carrera
Rudman (Marino-1)

5-22-97
at Kansas City
1-3
Friedel
Clark
Yeagley-1
Elcock
Salcedo (Smith)
Bliss
Warzycha
Maisonneuve
Miguez (Farrell)
Jachym (Carrera)
Marino

5-25-97 at Los Angeles 0-1 Friedel Michallik Yeagley Clark Miguez (Farrell) Salcedo Bliss (Elcock) Warzycha Carrera Maisonneuve Rudman (Marino)

vs. D.C. United 2-3 Friedel Elcock (Bliss) Yeagley Clark Miguez Warzycha Maisonneuve Carrera (Smith) Khumalo Farrell-1 Marino-1

5-29-97

6-7-97
at Tampa Bay
1-3
Friedel
Clark
Yeagley
Lapper
Miguez (Michallik)
Warzycha
Salcedo (Marino)
Maisonneuve
Bliss (Smith)
Carrera-1

6-15-97
vs. Colorado
0-2
Friedel
Clark
Michallik
Lapper (Miller)
Bliss (Carrera)
Elcock (Smith)
Warzycha
Maisonneuve
Khumalo
Farrell
Marino

6-21-97 vs. New York 2-1 Friedel Dooley-1 Clark (Yeagley) Lapper Bliss

Bliss
Maisonneuve
Warzycha
Carrera
Elcock (Farrell)
Khumalo (Marino)
McBride-1
7-4-97
vs. Kansas City

vs. Kansas City
1-2
Friedel (Winner)
Dooley
Clark
Lapper
Yeagley (Carrera)
Bliss
Farrell
Warzycha (Marino-1)
Maisonneuve
Smith
McBride
7-13-97

vs. Dallas
1-2
Winner
Dooley (Marino)
Clark
Lapper
Miguez
Salcedo
Warzycha
Maisonneuve
Khumalo (Farrell)
Wood (Yeagley)
McBride-1

7-20-97
vs. New England
1-0
Friedel
Dooley
Clark
Lapper
Miguez
Salcedo
Warzycha-1 (Michallik)
Maisonneuve
Farrell
Wood (Yeagley)
McBride

7-25-97
at D.C. United
1-2 SO
Friedel
Dooley
Clark
Lapper
Miguez
Salcedo (Smith)
Maisonneuve
Khumalo (Yeagley)
Warzycha
Wood (Marino-1)
McBride

7-27-97
vs. Tampa Bay
0-1 S0
Friedel
Dooley
Clark
Lapper
Miguez
Yeagley
Salcedo (Elcock)
Warzycha
Michallik (Maisonneuve)
Wood
McBride (Marino)

7-30-97
at D.C. United
2-4
Friedel
Dooley
Clark
Lapper
Miguez (Farrell)
Yeagley
Salcedo (Elcock)
Maisonneuve (Smith)
Warzycha
Marino-1
Wood-1

8-2-97
at Los Angeles
2-1
Friedel
Dooley
Clark
Lapper-1
Miguez
Salcedo
Warzycha (Elcock)
Maisonneuve
Khumalo (Thompson-1)
Marino
Wood (Farrell)

8-9-97
at San Jose
1-2 SO
Friedel
Dooley-1
Clark
Lapper
Elcock
Salcedo
Warzycha (Farrell)
Maisonneuve
Khumalo (Thompson)
Marino

8-16-97
vs. D.C. United
2-0
Friedel
Dooley-1 (Farrell)
Clark
Lapper
Elcock (Smith)
Yeagley
Salcedo
Thompson
Warzycha
Maisonneuve
Wood (Marino-1)

8-23-97
vs. New England
2-1
Friedel
Dooley
Clark
Lapper
Elcock-1
Yeagley
Salcedo (Carrera)
Thompson (Smith)
Warzycha
Maisonneuve
Wood-1 (Marino)

8-30-97
vs. Los Angeles
2-0
Friedel
Dooley
Clark
Lapper
Elcock
Salcedo
Thompson
Warzycha-2
Khumalo (Smith)
Maisonneuve
Wood (Marino)

9-6-97
at Dallas
0-3
Winner
Salcedo
Clark
Lapper
Elcock
Smith
Warzycha
Maisonneuve (Yeagley,
Marino)
Khumalo
Farrell
Wood

9-12-97 at New England 0-1 Friedel Dooley Clark Lapper Elcock

Elcock
Salcedo (Carrera)
Michallik (Smith)
Warzycha
Khumalo (Marino)
Maisonneuve

9-14-97 vs. Kansas City 4-0 Friedel Dooley-1

Clark
Lapper
Thompson (Smith)
Maisonneuve
Warzycha
Yeagley-1
Elcock
Farrell-1 (Marino)
Wood-1 (Salcedo)

9-18-97 at Tampa Bay 1-2 Friedel Dooley (Salcedo) Clark Lapper Smith (Carrera) Maisonneuve-1 Warzycha

Yeagley (Marino) Elcock Farrell Wood

9-25-97
at New York
10
Triedel
Salcedo
Clark-1
Lapper
Elcock
Yeagley
Khumalo (Smith)
Maisonneuve
Warzycha (Michallik)

Wood

9-28-97
vs. Tampa Bay
2-1 SO
Friedel
Salcedo
Clark

Lapper

Elcock

Smith

Farrell (Marino)

Khumalo (Maisonneuve-1) Carrera (Abukusumo) Yeagley

Farrell (Marino) Wood 10-5-97 (ECS-1) at Tampa Bay

at Tampa Bay
2-1
Friedel
Dooley
Clark
Yeagley
Lapper
Thompson (Wood-1)
Maisonneuve
Khumalo (Salcedo)
Warzycha
Farrell-1 (Marino)

McBride 10-8-97 (ECS-2) vs. Tampa Bay 2-0 Friedel Dooley Elcock Lapper

Thompson (Smith) Maisonneuve Yeagley Warzycha-1 Farrell (Marino) McBride-1 (Salcedo)

10-12-97 (ECF-1) at D.C. United 2-3

Friedel
Dooley-1
Elcock (Smith)
Lapper
Clark
Farrell-1
Yeagley (Marino)
Warzycha
Maisonneuve
Wood (Thompson)
McBride

10-15-97 (ECF-2)
vs. D.C. United
0-1
Friedel
Dooley
Clark
Lapper (Wood)
Elcock
Yeagley (Marino)
Thompson
Maisonneuve
Warzycha
McBride
Farrell (Carrera)

1998
3-21-98
at Tampa Bay
2-1
Dougherty
Lapper
Clark
Yeagley
Cannon
Thompson
Maisonneuve-1
Elcock (John)
Warzycha (Carrera)
McBride-1 (Smith)
Farrell

3-29-98 at Dallas 1-2 Sommer

Lapper Clark Yeagley Cannon (Cunningham) Thompson Maisonneuve Farrell (Elcock) Warzycha (Carrera)

4-4-98 vs. D.C. United 2-1

McBride-1

Sommer

Lapper-1

John

Clark
Elcock
Dooley (Iribarren)
Yeagley (Farrell)
Warzycha
Maisonneuve
Thompson
McBride-1

John (Cannon)

4-11-98
vs. New England
3-2
Sommer
Clark
Iribarren
Elcock
Dooley
Farrell-1
Maisonneuve
Warzycha-1 (Carrera)
Thompson
John
(Cunningham,Cannon)

McBride-1

4-18-98
vs. Miami
5-1
Sommer
Clark
Iribarren
Lapper
Dooley
Farrell-1 (Thompson)
Maisonneuve (Yeagley)
Warzycha
Elcock
John-3 (Cunningham)
McBride-1

4-26-98
at D.C. United
1-2 50
Sommer
Clark
Iribarren (Carrera)
Lapper
Dooley
Farrell (Thompson)
Maisonneuve (Yeagley)
Warzycha
Elcock
John-1

McBride

4-30-98
at Tampa Bay
1-0
Sommer
Clark
Iribarren
Lapper
Yeagley-1
Elcock (Thompson)
Dooley
Smith (Warzycha)
Farrell
John (Cunningham)

McBride

5-9-98
at Miami
0-2
Sommer
Iribarren
Lapper
Dooley (Carrera)
Smith
Farrell
Maisonneuve
Thompson
Warzycha (Cannon)
John (Cunningham)
McBride

5-17-98
vs. Los Angeles
2-4
Dougherty
Clark
Elcock
Iribarren
Smith
Farrell
Thompson (West)
Warzycha
Carrera-1
Glenn (Yeagley)
Cunningham-1

5-22-98
at New England
2-0
Dougherty
Clark
Iribarren
Cannon
Elcock
Thompson
Warzycha-1
Carrera (Yeagley)
Farrell (Gregor)
Cunningham-1
Glenn (Smith)

5-27-98
at Kansas City
1-2 50
Dougherty
Clark (West)
Iribarren (Smith)
Cannon
Yeagley
Elcock
Thompson
Warzycha
Farrell- 1
Cunningham
Glenn (Gregor)

5-30-98
vs. San Jose
4-1
Dougherty
Clark
Elcock
Cannon
Yeagley
Thompson (Gregor)
Carrera (Smith)
Warzycha
Farrell
Cunningham-l
John-3 (Glenn)

6-6-98
at Chicago
0-2
Dougherty
Clark
Iribarren
Cannon (Gregor)
Yeagley (Carrera)
Elcock
Thompson
Warzycha
Farrell
Cunningham (Glenn)
John

6-13-98
vs. D.C. United
3-4-50
Dougherty (Winner)
Clark
Iribarren
Cannon (Smith)
Elcock
West-1 (Cunningham)
Yeagley
Gregor
Farrell-1
Carrera



### 6-20-98 vs. New York Dougherty Clark Iribarren (Abukusumo) Elcock Yeagley Thompson-Gregor Carrera (Smith) Farrell West (Cunningham)

### 7-3-98 at San Jose 1-2 SO Sommer Clark Iribarren (West) Dooley (Gregor) Elcock Yeagley Thompson Maisonneuve-1 Farrell John (Cunningham) McBride

John-1

### 7-7-98 - Open Cup\*\* at Rochester (A-League) 2-1 OT Sommer Clark Elcock Cannon Yeagley-1 Maisonneuve (Smith) Gregor Thompson (West) Farrell John (Cunningham) McBride-1

### 7-9-98 vs. Chicago 3-0 Clark Elcock Dooley (West) Smith-1 Thompson Maisonneuve (Gregor) Yeagley Farrell John-1 McBride-1(Cunningham)

### 7-19-98 at New York 0-3 Sommer Clark (Carerra) Dooley Yeagley Thompson Gregor (Cunningham) Smith Farrell (West) John McBride

### 7-22-98 - Open Cup\*\*\* vs. Miami Fusion 3-0 at Chatt., Tenn. Dougherty Clark Dooley (Gregor) Cannon (Carrera) Abukusumo Thompson Smith Yeagley West (Sommer) McBride- 2 Cunningham-1 7-25-98

### vs.Dallas 1-2 Sommer Clark Dooley Cannon (Carrera) Abukusumo Thompson Smith Yeagley-1 West (Gregor) McBride Cunningham

### 7-29-98 at Miami 2-3 Somme Clark Dooley Cannon (Williams) Abukusumo (Iribarren) Thompson Yeagley (Warzycha) Smith West McBride Cunningham-2

### 8-4-98 - Open Cup\*\*\*\* vs. New York 1-0 at Metairie, La. Sommer Clark Dooley Iribarren-1 (Farrell) Smith Williams Yeagley Warzycha (Abukusumo) Elcock

John

### McBride (Cunningham) 8-8-98 vs. New England 6-1 Sommer Clark (Thompson) Dooley-1 Yeagley Elcock Williams Farrell-1 (Cannon) Smith-1 Warzycha (Carrera) John- 2 McBride- 1

### 8-12-98 at New York 1-3 Sommer Clark Iribarren (Cunningham-1) Dooley Smith Williams Farrell (Thompson) Elcock Warzycha (Yeagley) McBride

John

### 8-16-98 vs. Kansas City 5-3 (1 own goal) Sommer Clark (Abukusumo) Dooley Iribarren Yeagley Elcock Warzycha (Smith) Williams Farrell Cunningham-1 (John-3) McBride

### 8-22-98 9-16-98 vs. Tampa Bay vs. Colorado 2-4 Sommer Clark Dooley Dooley Iribarren Elcock Yeagley Yeagley Thompson(Cunningham) Smith Thompson Williams- 1 Farrell (Warzycha) Elcock McBride McBride (Cannon) John-2

8-29-98
at Los Angeles
3-0
Sommer
Clark (Cannon)
Dooley
Elcock
Iribarren
Thompson
Williams (Warzycho
Yeagley (Abukusumo
Smith
John-2
McBride-1

9-6-98
vs. New York
4-3 (1 own goal)
Sommer
Clark
Iribarren
Elcock (Cunningham
Dooley
Thompson
Yeagley (Warzycha
Williams (Carrera)
Smith-1
John-1
McBride-1

vs. Miami
1-0
Sommer
Clark
Dooley
Iribarren (Cunningham-1)
Elcock
Thompson
Warzycha
Williams (Farrell)
Smith
John
McBride (Carrera)

9-9-98

9-12-98
at New England
0-2
Sommer
Clark
Iribarren (Cunningham)
Dooley
Thompson (Maisonneuve
Elcock
Smith (Farrell)
Warzycha
Williams
John
McBride

# Clark (Cunningham) Warzycha (West) Williams (Farrell)

9-19-98
at Colorado
1-2
Dougherty
Clark
Dooley
Elcock
Iribarren (West)
Smith
Thompson
Warzycha (Cunning
ham)
Maisonneuve (Wil-
liams)
Farrell
John-1

9-24-98
vs. Tampa Bay
3-4
Dougherty
Abukusumo
Dooley
Iribarren (West)
Yeagley (Smith)
Thompson (Warzycha)
Maisonneuve-1
Williams
Farrell
John-1
McBride-1

9-27-98
at D.C. United
2-3 SO
Dougherty
Dooley
Clark
Iribarren (Abukusumo
Elcock
Yeagley
Maisonneuve (Smith)
Williams
Farrell (West)
McBride
John-2

### 9-30-98 (ECS-1) vs. New York

Vs. New York
5-3
Sommer
Clark
Dooley
Iribarren
Smith-1
Farrell-1
Maisonneuve (Yeagle

Maisonneuve (Yeagley) Williams (Warazycha) Elcock (Thompson) John-1

McBride-2

### 10-3-98 (ECS-2) at New York 2-1 SO

Sommer Clark Dooley Elcock Iribarren (Abukusumo) Farrell (Thompson) Williams Yeagley Smith (West) John-1 McBride

### 10-11-98 (ECF-1) at D.C. United 0-2

Sommer Clark Dooley Elcock Iribarren (West) Farrell Williams (Cunningham) Yeagley Smith John McBride (Thompson)

### 10-18-98 (ECF-2) vs. D.C. United 4-2

Sommer Clark Dooley-1 Iribarren Elcock Farrell (Abukusumo) Yeagley Smith West (Williams) John-1 McBride-2 (Warzycha)

### 10-21-98 (ECF-3) at D.C. United

0-3
Sommer
Clark
Dooley
Elcock
Abukusumo
Farrell
Yeagley (Cunningham)
Smith
West (Warzycha)
John
McBride

### 10-30-98 - Open Cupe at Chicago Fire 1-2 OT (Soldier Field)

1-2 OT (Soldier Field)
Sommer
Dooley
Clark
Iribarren
Smith
Warzycha (Farrell)
Maisonneuve (Yeagley)
Williams

### 1999 3-28-99 at New York

Elcock

John-1 McBride

O-1
Dougherty
Clark
Dooley
Lapper
Yeagley (West)
Elcock
Warzycha
Williams
Farrell (Kmosko)
Cunningham
(Maisonneuve)

# McBride 4-3-99 at Tampa Bay

at Tampa Bay
3-2
Dougherty
Clark
Dooley (Cunningham)
Lapper (Williams)
Yeagley-1
Elcock
Warzycha
Maisonneuve (Smith)
Farrell
John-1

### 4-8-99 at Los Angeles 2-1 SO

McBride

McBride-1

2-1 50
Dougherty
Clark
Dooley
Lapper
West (Warzycha)
Yeagley
Williams (Cunningham)
Maisonneuve
Farrell (Smith)

### 4-17-99 at New England 1-0 SO

Dougherty Clark Dooley Lapper West (Elcock) Yeagley Kmosko (Cunningham)

Kmosko (Cunningha Maisonneuve Farrell John McBride

### 4-24-99 at Dallas 0-2

Dougherty Clark (Elcock) Dooley Lapper West (Cunningham) Yeagley (Williams) Kmosko Maisonneuve Farrell

### 4-28-99 at Kansas City

McBride

1-0
Dougherty (Napoleon)
Kmosko
Dooley
Elcock
Lapper
Warzycha (West)
Williams
Maisonneuve
Thompson (Farrell-1)
John (Cunningham)

# McBride 5-9-99 at San Jose 2-1

Dougherty

Clark
Dooley (Elcock)
Lapper
Kmosko
Yeagley
Williams (Farrell)
Maisonneuve
Thompson
Cunningham-2
Clark
Clulis
Clark
Clulis
Clark
Clark
Clark
Clark
Clark
Clark
Clark
Clark
Clark
Clulis
Clark
Clulis
Clark
Clark
Clark
Clulis
Clark
Clark
Clulis
Clulis
Clark
Clulis
Clulis
Clark
Clulis
C

### 5-15-99 vs. New England 2-0 Dougherty

Clark

McBride (John)

Dooley Lapper Kmosko Yeagley Williams (Elcock) Maisonneuve (Warzycha) Thompson (Farrell) Cunningham-1 John-1

### 5-22-99 vs. Tampa Bay 0-1 SO

Dougherty Clark Dooley Lapper Kmosko (Warzycha) Yeagley Williams Maisonneuve Thompson (Farrell) Cunningham (Elcock)

### 5-29-99 vs. Los Angeles 2-1 SO

Dougherty Clark Dooley (Kmosko) Lapper Warzycha (Elcock) Yeogley (Thompson) Williams Maisonneuve

Maisonneuve Farrell Cunningham-1 John

### 6-5-99 at D.C. United 0-1

Dougherty
Clark (Thompson)
Chulis
Lapper
Kmosko
Yeagley (Warzycha)
Williams
Maisonneuve
Farrell
Cunningham

### 6-13-99 vs. D.C. United

John

1-2
Dougherty
Clark
Chulis (Williams)
Lapper
Kmosko (Cunningham-1)
Dooley
Thompson
Maisonneuve
Farrell

### 6-16-99 vs. New England 2-1 SO Dougherty

McBride

Clark

Dooley Lapper Thompson Maisonneuve (Elcock) Warzycha Farrell (Kmosko) Cunningham-1 John McBride

### 6-26-99 vs. New York

Vs. new lork
2-1
Dougherty
Clark
Dooley
Lapper
Elcock
Maisonneuve-1
Warzycha (Yeagley)
Farrell
Cunningham (Kmosko)
John-1 (Williams)
McBride

### 6-30-99 vs. San Jose 4-3 SO

4-3 50
Dougherty
Clark
Dooley
Lapper (Yeagley)
Farrell
Maisonneuve
Warzycha
Elcock-1 (West)
Thompson
John-2
McBride

### 7-4-99 at Colorado

3-0
Dougherty
Clark
Dooley
Lapper-1
Farrell (Kmosko)
Maisonneuve (Williams)
Warzycha
Elcock
Yeagley
John-2 (West)
McBride

### 7-7-99 vs. D.C. United

1-2 SO
Dougherty
Clark
Dooley (Thompson)
Lapper
Farrell (Cunningham)
Maisonneuve (West)
Warzchya
Elcock
Yeagley
John-1
McBride



7-10-99
at Miami
0-2
Dougherty
Clark
Yeagley
Elcock
Kmosko (Abukusumo)
Maisonneuve
Warzycha

Warzycha Williams Thompson (Cunningham) John McBride (West)

7-13-99 - Open Cup\*\*
vs. Carolina
(A-League)
3-0 (Crew Stadium)

Dougherty
Clark
Abukusumo
Lapper
Yeagley (Smith)
Farrell
Elcock-1
Warzycha
Cunningham (DeBrito)
John-2
West

7-24-99
vs. Dallas
4-1
Dougherty
Clark
Yeagley
Lapper
Maisonneuve
Farrell (West-1)
Elcock-1 (Smith)
Warzycha
DeBrito
Cunningham-1
John-1 (Abukusuma)

8-1-99
vs. Miami
4-0
Dougherty
Clark
Yeagley
Lapper
DeBrito
Farrell (Thompson)
Maisonneuve-1
Warzycha
Elcock (Dooley)
John-3
Cunningham (West)

8-8-99 vs. Kansas City 2-1

Dougherty Clark Yeagley Lapper DeBrito Elcock-1 Maisonneuve Warzycha-1

Farrell West (Williams) McBride

8-11-99 - OpenCup\*\*\*
vs. L.A. Galaxy
3-1 (Fullerton, Calif.)
Dougherty
Clark
Yeagley
Lapper
DeBrito
Elcock (Dooley)
Maisonneuve
Warzycha
Farrell-1 (Abukusumo)
West (Smith)

8-14-99
at D.C. United
1-2
Dougherty
Clark
Yeagley
Lapper
DeBrito (Dooley)
Elcock
Maisonneuve
Warzycha
Farrell (John)
West (Cunningham-1)
McBride

8-18-99
at New York
4-2
Dougherty
Clark
Yeagley
Lapper
DeBrito-1 (Dooley)
Elcock (Thompson)
Maisonneuve
Warzycha (Williams)
Cunningham
John-3
McBride

8-22-99
vs. Tampa Bay
1-2 SO
Dougherty
Clark (Williams)
Dooley
Lapper
Yeagley
West (Thompson)
Maisonneuve
Warzycha
Elcock (Farrell)
McBride-1
John

8-27-99 at Tampa Bay 1-2 Dougherty Clark (Williams) Dooley (Chulis) Lapper Yeagley West

Yeagley
West
Maisonneuve
Warzycha-1
Farrell (Cunningham)
McBride
John
9-1-99 - Open Cup\*\*\*\*

vs. Rochester

(A-League)

2-3 @ Va. Beach, Va.
Dougherty
Clark
Dooley
Lapper
Yeagley
West-1 (Abukusumo)
Warzycha-1
Elcock

Elcock Cunningham (Williams) McBride John

9-4-99
vs. Colorado
2-1
Dougherty
Clark
Yeagley
Lapper
Elcock
West (Dooley)
Maisonneuve
Warzycha-1
Smith (Farrell)
McBride
John-1 (Cunningham)

9-12-99
vs. New York
1-2
Dougherty
Clark
Yeagley
Lapper
Elcock
West (Cunningham)
Maisonneuve
Warzycha
Smith (Farrell)
McBride-1
John (Williams)

9-18-99
at New England
1-0 SO
Dougherty
Clark
Yeagley
Lapper
DeBrito
West
Maisonneuve (Cunningham)
Warzycha
Elcock
McBride
John

9-23-99
at Chicago
2-1
Dougherty
Clark
Yeagley
Lapper
DeBrito
West (Dooley)
Farrell
Williams (Thompson)
Elcock (Smith)
McBride
Cunningham-2

9-26-99
vs. Miami
2-1
Dougherty
Clark (Dooley)
Yeagley
Lapper
DeBrito (West)
Elcock
Warzycha
Farrell (Smith)
Cunningham
McBride-2
John

10-3-99
at Miami
1-4
Napoleon
Abukusumo (Lapper)
Yeagley
Chulis
Elcock
West
Dooley (Warzycha)
Williams
Thompson (Farrell)
Cunningham-l
John

10-10-99
vs. Chicage
2-3 50
Dougherty
Clark
Yeagley
Lapper
Smith (Elcock)
West
Maisonneuve
Warzycha
Cunningham-1
McBride
John-1

10-17-99 (ECS-1)
vs. Tampa Bay
2-0
Dougherty
Clark
Yeagley
Lapper
DeBrito
Elcock (Farrell)
Maisonneuve (Smith)
Warzycha
Cunningham (West)
McBride
John-2

10-22-99 (ECS-2) at Tampa Bay 2-0
2-0
Dougherty
Clark
Yeagley
Lapper
DeBrito
West-1 (Farrell)
Maisonneuve (Smith)
Warzycha
Cunningham-1
McBride
John (Dooley)

10-31-99 (ECF-1) at D.C. United 1-2 Dougherty Clark Yeagley Lapper DeBrito (Farrell) West (Williams) Warzycha Smith (Elocok) Cunningham-1 McBride John

11-7-99 (ECF-2)
vs. D.C. United
5-1
Dougherty
Clark (West)
Yeagley
Lapper
DeBrito (Smith)
Cunningham-1
Warzycha
Williams (Farrell)
Elcock-1
McBride
John-3

11-13-99 (ECF-3) at D.C. United 0-4 Dougherty Clark (Smith) Yeagley Lapper DeBrito (Farrell) Cunningham Warzycha Williams (West) Elcock McBride John

2000 3-18-00 at Tampa Bay Dougherty Duhaney Lapper Gori Smith (DeBrito) West Perez (Schell) Warzycha Farrell (Cunningham) Washington-1 McBride 3-25-00 vs. San Jose 2-1, 20T Dougherty Clark Lapper Duhaney DeBrito

4-1-00
vs. Chicage
0-2
Dougherty
Clark
Lapper
Duhaney
DeBrito (Farrell)
West
Warzycha
Perez (Gori)
Cunningham (Schell)
Washington
McBride

Cunningham (West-1)

Warzycha-1

Washington

Perez

Elcock

McBride

4-8-00
vs. Los Angeles
2-2, 20T
Dougherty
Clark
Elcock
Lapper
Duhaney
DeBrito (Schell)
West (Farrell)
Warzycha
Perez (Gori)
Washington-2
McBride

4-15-00
at New York
1-0
Dougherty
Clark
Elcock
Lapper
DeBrito
West
Perez
Warzycha
Duhaney (Gori)
Washington (Schell)
McBride-1

4-22-00
vs. Colorado
2-3
Dougherty (Napoleon)
Clark
Elcock
Lapper (Cunningham)
DeBrito (Aguilera)
West
Warzycha

Perez

Gori (Duhaney) Washington-2

McBride

4-29-00
at Dallas
1-2
Dougherty
Clark
Elcock
Yeagley
Duhaney (Chulis)
DeBrito
Schell (West)
Perez
Gori
Washington-1
McBride (Farrell)

5-3-00
at D.C. United
2-1 (I own goal)
Dougherty
Clark
Yeagley
Duhaney
Gori
DeBrito (Cunningham)
Warzycha-1
Perez
West (Joseph)
McBride
McBride

5-6-00
vs. New York
0-2
Napoleon
Clark (Aguilera)
Yeagley
Duhaney
Gori
DeBrito (Farrell)
Warzycha
Perez
West
McBride
Joseph (Cunningham)

5-13-00
at Tampa Bay
1-3
Dougherty
Clark
Yeagley
Elcock
Duhaney (West)
Warzycha-1
Perez
Aguilera (McBride)
Gori (Joseph)
Cunningham
Washington

5-20-00
vs. Dallas
2-1
Dougherty
Clark
Yeagley
Gori (Lapper)
West-1 (Farrell)
Warzycha
Perez
Joseph (Schell)
McBride

Cunningham

Washington-1

6-10-00

vs. Dallas

1-1, 20T

Yeagley

Clark

Gori

West

Clark

Yeagley Gori

Schell

Duhaney

Joseph

Farrell

6-17-00

0-0, 20T

Yeagley

DeBrito

Elcock

West

6-24-00

Napoleon

Clark

Elcock

Yeagley

DeBrito

West

vs. New England

Armas (Lapper)

Perez-1 (Aguilera)

Farrell-1 (Cunningham-1)

Warzycha

Warzycha

Farrell (Cunningham)

Perez (Aguilera) McBride (Washington)

Clark

Gori

at Colorado

Napoleon

DeBrito (Armas)

Aguilera-1 (Elcock)

Cunningham (West-1)

Napoleor

Warzycha

Aguilera (DeBrito)

Elcock (Farrell-1)

Washington (Joseph) Cunningham

6-14-00 - Open Cup\* at Cape Cod (D3 Pro) 2-0 at S. Yarmouth, MA

5-24-00 (Exh.)
vs. Hamburg SV
4-1
Napoleon
Clark-1
Elcock-1
Yeagley
Gori-1
DeBrito
West (Schell)
Warzycha (Aguilera)
Joseph (Farrell)
Washington-1 (Chulis)
McBride (Perez)

5-27-00
at Miami
4-2
Dougherty
Clark
Yeagley
Elcock
Joseph (Gori)
Perez (DeBrito)
West
Warzycha
Washington-2
McBride-2
Cunningham (Farrell)

6-3-00

vs. D.C. United
1-1, 20T
Dougherty
Clark
Elcock
Yeagley
DeBrito (Aguilera)
Farrell
Warzycha
Gori
West
Washington (Joseph)
Cunningham-1 (Lapper)

6-7-00
at Dallas
2-3
Napoleon
Clark
Gori
Yeagley
Aguilera (Farrell)
Elcock
Perez-1
West-1
Warzycha
Washington
Cunningham (Joseph)

6-28-00
vs. Tampa Bay
1-2
Napoleon
Clark (Lapper)
Elcock
Yeagley
Armas (Joseph)
DeBrito
Warzycha
Perez
Farrell (Cunningham)
Washington
West-1

7-1-00
vs. San Jose
2-1
Dougherty
Lapper (Duhaney)
Yeagley
Gori
Armas (Aguilera)
DeBrito (Farrell)
Warzycha-1
Perez
Cunningham
West
Washington-1

7-4-00
at Los Angeles
0-1
Dougherty
Lapper
Clark
Gori
Yeagley
Perez
Armas (Elcock)
Warzycha
DeBrito (Cunningham)
Washington
West (Farrell)

7-8-00
at Chicage
1-3
Dougherty
Clark
Yeagley
Lapper (Aguilera)
Gori
Farrell
Duhaney (Warzycha)
Perez
Joseph (Cunningham)
West
Washington-1

7-12-00
vs. New England
4-1
Dougherty
Clark
Yeagley
Lapper
DeBrito
Farrell
Warzycha
Perez (Aguilera)
Gori (Cunningham)
Washington-2 (Duhaney)
West-2

ER. CREW

7-15-00 vs. Kansas City 2-0 Dougherty Clark Yeagley Lapper
DeBrito (Aguilera) West (Duhaney) Warzycha Farrell-1 Perez Cunningham (Joseph) Washington-1

7-19-00 - Open Cup\*\* vs. Hamp. Rds. (A-League)

Napoleon Clark Yeagley Lapper Warzycha Farrell-1 Aquilera Duhaney-1 (Schell-1) Perez (Longo) Cunningham (Gori) Joseph-1

7-22-00 at Kansas City

Dougherty Lapper Clark Yeagley Gori (Águilera) Warzycha-1 Farrell (Joseph) Perez Duhaney Washington Cunningham

7-26-00 (Exh.) vs. Newcastle Utd.

Dougherty (Napoleon) Clark Yeagley Lapper Chulis (Gori) Schell (Elcock)

Warzycha Duhaney (Joseph-1) Perez (Águilera, Longo) Farrell

Cunningham-1

8-2-00 at San Jose 2-1 Dougherty Clark (Gori)

Yeagley Lapper-1 Farrell Perez Warzycha Elcock McBride-1

Cunningham (Chulis)

Washington (Joseph)

8-5-00 at New England 1-1, 2**0**T Dougherty Gori (Aguilera) Yeagley

Lapper Elcock Perez (Chulis) Warzycha-1 Farrell McBride

Joseph (Duhaney) Cunningham

8-9-00 - Open Cup\*\*\* vs. New York 1-1, 2 OT/L 7-6 in PKs Napoleon

Clark Yeagley Lapper Gori (Joseph) Elcock (Duhaney) Perez

Warzycha McBride-1 Cunningham (Aguilera)

Farrell

8-16-00 vs. Miami 2-0 Dougherty Yeagley Lapper DeBrito (Rzepa) Farrell Warzycha Perez (Duhaney)

Washington-1 (Joseph) Cunningham 8-26-00 at New England 1-2 Dougherty

Clark Yeagley (Joseph) Lapper Rzepa (Gori) Elcock Perez Farrell (West) McBride-1

Washington

Cunningham

8-30-00 vs. Tampa Bay 3-4 Doughertry

Lapper Rzepa Gori (Yeagley) Chulis (Cunningham) Joseph-2 (Farrell) Warzycha Perez-1

Duhaney West Washington 9-1-00 at San Jose 0-3

Napoleon Clark Rzepa (Aguilera) Lappe Chulis (Cunningham) Joseph

Perez Duhaney (Schell) Warzycha West Washington

9-6-00 at Chicago 1-3 Dougherty Clark

Rzepa Yeagley (Cunningham) Warzycha West Perez (Joseph)

Elcock-1 Washington McBride

9-9-00 vs. Chicago 2-3 Dougherty Clark Yeagley

Lapper (Washington) Elcock West Warzycha Duhaney-1 Joseph (Aguilera) Cunningham McBride-1

2001

4-4-01 at Saprissa (Costa Rica) 0-2 (FC Giants Cup QF-1) Presthus Yeagley Bonseu Clark Lapper Warzycha Maisonneuve (Buddle) Duhaney West

Mucino (Cunningham) 4-7-01

vs. Chicago 1-1, 20T Presthus Yeagley (Lapper) Bonseu Clark Elcock Cunningham

Warzycha Maisonneuve (Aguilera)

West Buddle (DeBrito) Washington-1

4-11-01 vs. Saprissa (Costa Rica) 1-1 (FC Giants Cup QF-2) Presthus Elcock Bonseu

Yeagley (Yeagley) Aguilera (Mucino) Maisonneuve-1 Warzycha Perez

Buddle Washington West (Cunningham)

4-14-01 at Tampa Bay 2-1 Presthus Elcock Bonseu (Yeagley) Clark

Duhaney Cunningham (DeBrito) Warzycha Maisonneuve Perez-1

West-1 (Lapper) Washington

4-21-01 vs. Kansas City 3-0

Presthus Yeagley (Buddle) Clark (Adams) Bonseu Duhaney West Maisonneuve Perez

Warzycha (Aguilera) Cunningham Washington

5-5-01 vs. Miami 0-0 Presthus Lapper Clark Bonseu Duhaney Yeagley West (Washington) Maisonneuve Perez Elcock McBride

5-12-01 at Dallas 0-4 Presthus Lapper (Buddle) Clark Bonseu Harkes Maisonneuve Elcock (Adams) Perez Duhaney (Oughton) West

5-16-01 at New England 1-2

McBride

Presthus Bonseu Lapper Clark Oughton Harkes Maisonneuve (Perez)

Duhaney McBride West Buddle-1

5-19-01 vs. D.C. United 2-1, 20T Presthus Bonseu Clark Duhaney Oughton Harkes West (Cunningham-1) Perez Maisonneuve (Elcock) Buddle (Lapper) McBride-1

5-26-01 vs. Colorado 3-3, 20T Presthus Lapper Clark Duhaney (Cunningham) Oughton Harkes (Longo)

West-1 Perez-1 Maisonneuve-1 Buddle (Washington) McBride

### 5-29-01 (Exh.) vs. Bayer Lever. (Germany) 4-3

4-3
Dougherty
Lapper
Bonseu
Clark
Duhaney (Gori)
West (Adams)
Oughton (Longo)
Maisonneuve (Elcock)
Perez-1 (Iribarren)
Washington
McBride-2 (Cunning-ham-1)

6-2-01 vs. Los Angeles 1-1, 20T Presthus Lapper

Bonseu

Clark Oughton (Buddle) West Maisonneuve (Harkes)

Perez-1 Duhaney Cunningham (Washington) McBride

### 6-9-01 at Chicago

McBride

0-1
Presthus
Lapper
Bonseu
Clark
Duhaney (Elcock)
Harkes
Oughton (West)
Perez (Washington)
Maisonneuve
Cunningham

6-16-01
vs. Tampa Bay
6-1
Presthus
Lapper
Clark (Adams)
Bonseu
Duhaney-1
Harkes (Longo)
West
Perez
Maisonneuve (Oughton)
Cunningham-2

Washington-3

6-23-01
at Dallas
2-1
Presthus
Lapper-1
Clark
Bonseu
Duhaney
Harkes
West-1 (Elcock)
Perez (Oughton)
Maisonneuve
Cunningham
Washington (McBride)

6-27-01 - Open Cup\*
vs. Carolina
(D3 PRO)
5-1
Dougherty
Lapper
Clark
Bonseu
Duhaney
Harkes
West (Longo)
Perez-1
Maisonneuve [Woan)
Cunningham-2
Washington-2 (Oughton)

at Miami (Orange Bowl) 3-4 Presthus Lapper (Longo) Clark Bonseu Duhaney (Oughton) Harkes West Perez (Woan) Maisonneuve-1 Buddle-1 Washington-1

6-30-01

7-4-01 at Los Angeles 2-0 Presthus Lapper Clark

Bonseu Duhaney Harkes West-2 (Washington) Perez (Oughton) Maisonneuve (Buddle) Cunningham McBride

7-7-01 vs. Dallas 2-2, 20T Presthus (Dougherty) Lapper (Elcock) Clark Bonseu

Duhaney

Harkes (Perez-1)
West
Maisonneuve
McBride
Cunningham

Cunningham Washington (Buddle-1) 7-11-01 - Open Cup\*\* vs. Miami (MLS)

2-1
Dougherty
Lapper
Clark
Bonseu
Duhaney (Elcock)
Harkes
Maisonneuve
Perez
West (Oughton)
Cunningham-2
McBride

7-18-01
vs. New York
2-1 (1 own goal)
Presthus
Lapper
Clark
Bonseu
Duhaney
Oughton
Maisonneuve
Perez (Washington-1)
West (Elcock)
McBride
Cunningham (Buddle)

7-21-01
vs. San Jose
2-1
Presthus
Lapper
Clark
Bonseu
Duhaney
Oughton
Maisonneuve
Perez-1
Elcock-1 (Woan)
McBride
Cunningham (Buddle)

7-24-01 - Open Cup\*\*\* at New England (MLS) 1-2 Presthus

Lapper Clark Bonseu Duhaney (Buddle) Harkes Maisonneuve Perez-1 West (Oughton) Cunningham McBride

8-1-01
vs. Chicago
3-0
Presthus
Clark
Bonseu
Oughton
Duhaney
Harkes
West (Warzycha)
Maisonneuve-1
Perez-1 (Woan)
McBride (Washington)
Cunningham-1

8-4-01
@ Kansas City
3-1
Dougherty
Lapper
Clark
Bonseu
Duhaney
Harkes
West (Warzycha)
Maisonneuve-1
Perez-1
McBride (Washington)

8-11-01 at San Jose 2-2, 20T Presthus Lapper Clark Oughton Harkes Warzycha-1 (Elcock) Maisonneuve Duhaney Perez McBride

Cunningham-1

Cunningham-1 (Oughton)

8-15-01
vs. Dallas
3-0
Presthus
Lapper
Bonseu
Oughton
Harkes
Warzycha (Elcock)
Maisonneuve-1
Duhaney
Perez-1
Washington-1 (Adams)
Cunningham (Buddle)

8-19-01
at New York
1-0
Presthus
Lapper
Bonseu
Clark
Harkes
Warzycha
Maisonneuve-1
Duhaney
Perez (Oughton)
Washington (Elcock)
Cunningham (Buddle)

8-25-01 at D.C. United 1-2 Presthus Lapper Bonseu Clark Harkes (Oughton) Maisonneuve Elcock (West) Duhaney Perez Washington (Buddle) Cunningham-1

8-29-01 at Chitago 1-2 Presthus Lapper (Buddle) Bonseu Clark Oughton Warzycha-1 West Duhaney Perez Washington Cunningham



9-1-01 vs. New England 4-1 Presthus Lapper Clark (Buddle) Maisonneuve-1 (Longo) Warzycha-1 Oughton Duhaney Perez Washington (Adams) Cunningham-2

Presthus Lapper Bonseu Clark Maisonneuve-1 Warzycha (Harkes) West (Elcock) Duhaney Perez Washington Cunningham-1 (Yeagley)

9-22-01 (QF-1)

9-9-01

@ Tampa Bay

vs. San Jose 1-3 Presthus Lapper (Elcock) Bonseu Clark Harkes (Buddle) Maisonneuve Duhaney (Warzycha-1) Perez Washington Cunningham

9-26-01 (QF-2) at San Jose 0-3 Presthus Lapper (Torres) Clark Harkes Maisonneuve Elcock (Buddle) Duhaney (West) Warzycha Perez Cunningham

2002 3-23-02 vs. Chicago 0-2 Presthus Clark (Buddle) McCarty (Washington) Torres Denton Maisonneuve Warzycha Perez West Cunningham (Martino) McBride

3-27-02 at New York 1-0 Presthus Clark McCarty Torres Denton Warzycha Maisonneuve Perez (Oughton) West (Harkes) Cunningham-1 Washington (Dunseth) 4-6-02

vs. New York 1-2 (OT) Presthus Clark (Harkes) Dunseth Torres Denton Oughton Maisonneuve West (Yeagley) Cunningham Washington-1 (Buddle)

4-20-02 vs. New England 0-2 Presthus (Busch) Clark McCarty (Washington) Dunseth Denton (Martino) Harkes Maisonnevue Perez (Buddle) West McBride Cunningham

vs. D.C. United 1-0 Busch Oughton (Lapper) Dunseth Torres Denton Harkes (Warzycha) Maisonneuve-1 Martino West (Clark) Washington McBride

4-27-02

5-4-02 at San Jose 2-3 Presthus Clark Dunseth Torres Denton Harkes Maisonneuve Martino Buddle Washington-1 (Warzycha) Cunningham-1

5-12-02 at D.C. United 1-1 (20T) Presthus Clark Dunseth Torres Oughton Harkes (Perez) Maisonneuve (Buddle) Martino West (Warzycha) Washington-1 Cunningham

5-15-02 (Exh.) vs. FC Nurnberg (Ger.) 7-2 Busch Torres McCarty Lapper Oughton (Washington-1) Yeagley (Dunseth) Maisonneuve (Leitch) Perez-1 Denton Buddle-2 Cunningham-3 (Warzycha) Buddle (Washington-1)

5-18-02 vs. San Jose 2-0 Presthus Torres Clark Dunseth Oughton
Denton (McCarty) Harkes (Lapper) Martino (Yeagley) Maisonneuve Cunningham-1 Buddle-1

5-25-02 vs. Dallas 1-1 (20T) Presthus Torres Clark (Lapper) Dunseth Oughton Denton Yeagley (West) Martino Maisonneuve Cunningham-1 (McCarty) Buddle

6-2-02 at Chicago 4-5 Presthus Torres Lapper (McCarty) Dunseth Oughton (Washington) Maisonneuve West Martino-1 Cunningham-2 Buddle-1

6-12-02 @ New England 2-1 (2OT) Busch Torres McCarty-1 Dunseth Oughton Denton (Leitch) Maisonneuve West Martino (Perez) Cunningham (Washington) Buddle-1

6-15-02 vs. San Jose Presthus Torres McCarty Dunseth Oughton Denton Maisonneuve West (Harkes) Martino (Perez)

6-19-02 vs. Kansas City 1-1 (2OT) Presthus Torres (Warzycha) McCarty Dunseth Oughton Denton Maisonneuve West Martino (Perez) Cunningham-1 Buddle (Washington)

6-26-02 (Exh.) vs. Club Tigres (Mexico) Busch (Presthus) Oughton Dunseth McCarty Denton (Clark, Leitch) Maisonnneuve Warzycha (Harkes) Perez (Martino) West Buddle-1 Washington (Cunningham)

6-29-02 at Dallas 0-1 (20T) Presthus Denton McCarty Dunseth<sup>2</sup> Oughton Maisonneuve (Perez) Harkes West (Clark) Martino (Warzycha) Cunningham Buddle

7-4-02 at New England 1-4 Presthus McCarty Clark (Perez) Dunseth Torres Maisonneuve Denton West Martino (Harkes) Cunningham (Buddle) McBride-1

7-6-02 vs. New York 2-3 Presthus Leitch (Buddle) Clark Dunseth Torres Harkes (Warzycha) West Maisonneuve Perez Maisonneuve Washington (Cunningham -11 McBride-1

7-13-02 at D.C. United Busch Leitch Clark Dunseth Torres Maisonneuve West (Warzycha) Denton Perez-1 (McCarty) Washington (Cunningham) McBride-2

7-17-02 - Open Cup\*\*

vs. Richmond (A-League) 3-0 Busch Leitch Clark (McCarty) Dunseth Torres Maisonneuve West (Oughton) Denton Perez (Martino) Washington-2 (Garcia) McBride-1

7-20-02
vs. Colorado
1-1 (20T)
Busch
Leitch
Clark
Dunseth
Torres
Maisonneuve
West (Martino)
Denton
Perez

Washington-1 (Oughton) McBride (Cunningham)

7-24-02 vs. D.C. United 1-0 Busch

Leitch McCarty (Martino) Dunseth

Torres Maisonneuve (Oughton) West

Denton Perez Washington-1(Cunningham) McBride

7-27-02 at Los Angeles 1-2

Busch Leitch (Cunningham) Clark-1 Dunseth

Torres Maisonneuve West Denton (Garcia) Perez (Martino) Washington

7-31-02 at New York 3-2 Busch

McBride

Leitch
Dunseth
Clark
Torres
Oughton
Maisonneuve
West-1 (Warzycha)
Martino (Denton)
Cunningham-1
McBride-1 (Washington)

8-7-02 - Open Cup\*\*\* at New York 2-1

Busch
Leitch
Dunseth
Clark
Torres
Oughton
Maisonneuve
West (McCarty)
Martino-1 (Denton)
Cunningham (Washington)
McBride-1 (Buddle)

8-10-02 at Colorado 1-2 Presthus Leitch Dunseth McCarty Denton (Garcia) Maisonneuve (Warzycha) Oughton (Buddle-1) West

8-14-02 vs. Los Angeles 3-2 Busch Leitch Dunseth Clark Torres

Martino

Washington

Cunningham

Oughton West Martino-1 Washington (McCarty) Buddle-1 (Warzycha)

8-18-02 at Kansas City 4-0 Busch Leitch Dunseth McCarty Torres

Torres
Oughton (Matteo)
West (Warzycha)
Maisonneuve (Garcia)
Perez
Cunningham-2

Buddle-2 8-31-02 vs. New England 0-0

Busch
McCarty
Clark
Dunseth
Torres
Oughton
West (Perez)
Maisonneuve
Martino (Washington)
McBride (Buddle)
Cunningham

9-7-02
at San Jose
3-4
Busch
McCarty
Clark (Martino)
Dunseth
Torres
Warzycha (Leitch)
Buddle-2
Denton (Garcia)
Perez
McBride
Cunningham-1

9-10-02 - Open Cup\*\*\*\* vs. Kansas City 3-2 (OT)

McCarty (Washington)
Dunseth
Clark (Garcia)
Denton

Oughton Buddle-1 Maisonneuve (Perez-2) Martino Cunningham McBride (West)

9-14-02 vs. Chicago 2-0

Busch Leitch (Torres) Dunseth Clak Denton-1 Oughton Buddle Maisonneuve

Maisonneuve (West) Perez (Warzycha) McBride Cunningham-1

9-22-02 at Chicago 1-2 Busch

Dunseth
Clark (Torres)
Denton
Oughton (Martino)
Buddle
Garcia

Garcia
Perez
McBride
Cunningham-1

9-25-02 (QF-1) at San Jose 2-1

Busch
McCarty
Dunseth
Clark
Denton
Oughton
Buddle-1 (West)
Garcia-1
Maisonneuve (Martino)
McBride
Cunningham (Torres)

9-28-02 (QF-2) vs. San Jose 2-1 Busch

Busch
McCarty (West)
Dunseth
Clark
Denton
Oughton(Perez)
Buddle
Garcia-1
Martino (Maisonneuve)
McBride-1
Cunningham

10-6-02 (SF-1) at New England 0-0 (20T) Busch McCarty

Dunseth
Clark (Torres)
Denton
Oughton
Buddle (West)
Garcia
Maisonneuve
McBride
Cunningham

10-9-02 (SF-2) vs. New England 0-1

Busch
McCarty (Washington)
Dunseth
Torres
Denton
Oughton
West (Martino)
Garcia
Maisonneuve (Perez)
McBride

10-12-02 (SF-3) at New England 2-2 (20T)

Cunningham

Busch
McCarty (Martino)
Dunseth
Torres
Denton
Oughton
Maisonneuve
Garcia
Perez (Washington-1)
McBride-1

10-24-02 - Open Cupe vs. Los Angeles 1-0 Busch McCarty Dunseth

Cunningham (West)

Clark
Denton
Oughton
Maisonneuve [Warzycha]
Garcia-1 (Torres)
West (Martino)
Cunningham (Washington)
McBride

2003 3-16-03 CONCACAF CC# at DAU (Panama) 1-2

Busch

Clark

Hejduk

Dunseth Denton West (Paule) Martino McCarty (Maisonneuve) García Buddle-1 Cunningham

3-23-03 CONCACAF CC# vs. DAU (Panama) 3-0 Busch

Busch Hejduk Clark (McCarty) Torres Maisonneuve (O

Maisonneuve (Oughton) Buddle-2

Dunseth Garcia West (Paule) McBride-1 Martino

4-5-03 vs. Los Angeles 1-1 (20T) Busch Hejduk Clark Dunseth Torres Maisonneuve (Ough-

Maisonneuve (Oughton)
Paule (Cunningham)
Martino
Garcia (Denton)
Buddle 1

4-9-03 CONCACAF CC# at Morelia (Mex.) 0-6

McBride

Busch Clark McCarty Denton Oughton Maisonneuve (Walsh) Buddle (Cunningham) García Paule (West) Akwari McBride



4-12-03 at New York 1-0 Busch Hejduk Clark Dunseth Denton Maisonneuve Paule (West) Martino (Oughton) Buddle (Cunningham-1) McBride

4-16-03 CONCACAF CC#

2-0

Presthus

McCarty

Akwari

Denton

Walsh

Oughton

vs. Morelia (Mex.)

Hejduk (Traeger)

Garcia (Maisonneuve)

Buddle-1 (McBride)

Cunningham-1

McBride-1 5-10-03 vs. Colorado 2-0 Busch Heiduk Clark Dunseth Denton Maisonneuve (Ough ton) Paule Martino (Walsh) Garcia Cunningham-1 McBride-1 (McCarty)

Cunningham (West)

5-3-03

Busch

Heiduk

Clark

Dunseth

Denton

Martino-1

Oughton

at Kansas City

2-2 (2OT)

5-17-03 4-19-03 vs. New England at San Jose 3-4 2-1 Busch Busch Hejduk Heiduk Clark Clark Dunseth Dunseth Denton (Torres) Denton-1 Garcia Maisonneuve (Oughton Oughton (Walsh) Martino Paule-1 West Garcia (McCarty) Buddle (Cunningham) Cunningham-1 McBride-1 McBride-1

4-26-03 vs. New York 0-1 Busch Hejduk Clark Dunseth Denton (Walsh) Maisonneuve Paule (West) Martino Garcia Cunningham McBride

vs. New England 2-3 Busch Hejduk Clark Dunseth-1 Denton Martino Oughton (Walsh) Paule-1 West Cunningham McBride 5-31-03 vs. New York

5-24-03

1-1 (20T) Busch Hejduk Clark McCarty Torres Garcia (West) Martino (Walsh) Oughton (Dunseth) Cunningham-1 McBride

6-7-03 vs. San Jose 1-0 Busch Heiduk Clark Dunseth McCarty (Garcia) Torres (West) Maisonneuve (Torres) Walsh Paule Cunningham (Akwari) McBride-1

7-19-03

Presthus

Dunseth

McCarty

Denton

Martino

Oughton

Oughton (Ritch)

8-6-03 Open Cup\*\*

vs. New York

3-4

Presthus

Hejduk

Dunseth

Denton

Ougthon Walsh

Matteo (Paule)

Maisonneuve-1

Cunningham

(Chacon)

(West) Buddle-2 (Akwari)

Clark

Clark

6-14-03 at D.C. United 0-3 Presthus Clark (Akwari) Dunseth McCarty Torres (Buddle) Denton Garcia Maisonneuve (Perea) Paule West McBride 6-21-03

at San Jose 1-2 at Los Angeles Busch (Presthus) 1-2 Clark Presthus Dunseth Hejduk Denton McCarty Clark Dunseth Garcia McCarty Maisonneueve Denton Paule Maisonneuve-1 West (Buddle, Akwari) Martino (Buddle) McBride - 1 Matteo (Walsh) Cunningham 6-28-03

vs. D.C. United 3-0 Presthus Hejduk Dunseth (Akwari) Torres McCarty Denton Maisonneueve (Oughton) Paule West -1 (Garcia) Walsh - 1 McBride - 1 7-5-03

vs. Dallas 0-0 (2OT) Presthus Clark Dunseth McCarty Torres Oughton West (Cunningham) Maisonneuve Denton (Garcia) Walsh McBride

8-9-03 vs. Kansas City at Los Angeles 1-3 Busch Clark Dunseth McCarty Oughton Hejduk (Cunningham) Maisonneuve Denton Walsh (Ritch) West (Garcia) Matteo (West) Paule Cunningham Buddle-1 Chacon

7-23-03 vs. New England 8-13-03 1-1 (20T) vs. Chicago Presthus 2-2 (20T) Clark Busch Dunseth Oughton McCarty Clark Denton McCarty Oughton Denton Maisonneuve Maisonneuve Matteo-1 West-1 (Garcia) Walsh (Buddle) Paule Chacon (Matteo) Buddle-1 (Akwari) Martino (Ritch) (Buddle) Cunningham 7-30-03

8-16-03 at Colorado 1-2 (OT) Busch Heiduk Clark McCarty (Dunseth) Denton Maisonneuve Oughton
Paule (Martino) Garcia Buddle-1 Cunningham

8-23-03 @ Dallas 2-1 Busch Akwari Clark Denton Hejduk Garcia (Maisonneuve) Martino (West) Oughton Paule-1 (Walsh) Buddle-1 McBride

8-31-03 vs. Kansas City 1-0 Busch Hejduk Akwari Clark McCarty (Maisonneuve) Martino (Matteo) Oughton West-1 (Garcia) Buddle McBride

9-6-03 at Chicago 1-1 (20T) Busch Hejduk Clark Akwari Denton Oughton West (McCarty) Martino (Chacon) Garcia Buddle-1 (Maison-McBride

9-13-03 vs. Dallas 3-2 Busch Hejduk Clark Akwari Denton Oughton (Mc-Carty) West (Garcia) Martino (Chacon) Paule Buddle-2 (Maisonneuve) McBride-1

9-20-03 at New York 0-1 (2OT) Busch Hejduk Clark Denton Williams (Akwari) Oughton West (McCarty) Martino (Chacon) Paule Buddle McBride

9-27-03 at New England 2-3 (2OT) Busch Heiduk Clark Williams Denton-1 Maisonneuve (Matteo) West Martino-1 Paule Buddle McBride

10-4-03 vs. D.C. United 1-1 (20T) Busch Hejduk Clark (Cunningham) Williams Denton Maisonneuve (Garcia) West Martino (Chacon) Paule-1 Buddle McBride

10-10-03 at Chicago 0-2 Busch Hejduk Clark McCarty (Garcia) Akwari Maisonneuve (Cunningham) Paule (Martino) Chacon West Buddle

McBride

10-19-03 at D.C. United 3-2 (20T) Busch Oughton Clark Williams (Mc Bride-2) Denton Maisonneuve (Walsh) West-1 Martino (Chacon) Paule Buddle Cunningham

10-26-03 vs. Chicago 6-2 Busch Oughton Williams (Garcia-1) Hejduk Maisonneuve (Traeger) West (Cunningham-1) Martino Paule Buddle-2 McBride-2

2004 4-3-04 vs. New York 1-3 Busch Herdsman Fraser Akwari (Oughton) Denton (Sutton) Elliott Paule Martino Heiduk-1 Testo (Ritch) Cunningham 4-17-04

at Kansas City 0-1 Busch Herdsman Fraser Marshall Denton (Paule) Elliott Oughton Maisonneuve (Martino) Hejduk Buddle (Scott)

Cunningham 4-24-04 at Los Angeles 0-2 Busch Denton (Scott) Fraser Herdsman Marshall Maisonneuve (Paule) Martino Oughton (Testo) Buddle Cunningham

5-1-04 vs. Dallas 0-0 Busch Herdsmar Fraser Marshall Hejduk Elliott Paule (Oughton) Martino Maisonneuve (Wingert) Buddle Cunningham

5-8-04 at D.C. 1-1 Busch Herdsman Fraser Marshall Hejduk Elliott Paule-1 Denton Martino (Lagos) Scott (Oughton) Cunningham (Buddle) 5-15-04 vs. New England

1-0 Busch Herdsmar Akwari Marshall Hejduk Elliott Martino (Oughton) Paule Denton Buddle-1 (Ritch) Cunningham (Scott)

5-23-04 at Chicago 3-1 Busch Herdsman Fraser Marshall Hejduk Elliott Paule Martino-1 (Oughton) Denton Scott (Ritch-1) Cunningham-1 (Testo) 5-29-04 6-26-04 vs. San Jose vs. Colorado 1-0 Busch Busch Herdsman (Akwari) Akwari (Oughton) Fraser Fraser Marshall Marshall Hejduk Denton Denton Elliott Maisonneuve (Lagos) Hejduk (Ritch) Martino (Wingert) Lagos Paule Martino Ritch Testo (Buddle-1) Cunningham-1

Cunningham

vs. Chicago

2-0

Busch

Akwari

Fraser

Oughton

Denton

Martino

Wingert (Traeger)

Buddle-1 (Ritch)

Elliott

Paule

6-6-04 6-30-04 Open Cup\* at New England vs. Syracuse 2-1 Busch Busch Akwari Oughton Fraser Fraser Marshall Marshall Wingert (Barclay) Lagos (Martino) Hejduk-1 Denton Lagos (Testo) Paule-1 Martino (Wingert) Maisonneuve Paule Denton Ritch (Buddle) Scott (Ritch) Cunningham-Buddle-1 7-3-04

6-12-04 vs. Kansas City 2-2 Busch Akwari Fraser Marshall Denton Lagos (Elliott) Martino (Barclay) Oughton Paule Ritch (Testo) Cunningham-2 6-19-04

at D.C.

Busch

Fraser

Elliott

Testo

Lagos-1

Akwari

Marshall

1-3

7-10-04 at Dallas 0-0 Busch Oughton Denton Denton (Wingert) Marshall Wingert (Hejduk) Elliott Oughton Paule (Martino) Paule Martino (Akwari) Buddle Cunningham (Ritch) Cunningham (Lagos)

7-17-04 vs New England 1-1 Busch Fraser Marshall Oughton Denton (Wingert) Elliott Hejduk Martino-1 Paule Buddle (Ritch) Cunningham (Lagos)

7-20-04 Open Cup\*\* vs Chicago 1-2 (OT) Busch Fraser Marshall (Maisonneuve) Oughton Elliott Hejduk-1 Martino Paule Wingert (Herdsman, Denton) Buddle Cunningham

7-24-04 at Colorado 0-0 Busch Fraser Marshall Oughton Hejduk Elliott Martino (Maison-Cunningham-1 (Scott) neuve) Paule Lagos (Wingert) Buddle (Testo) Cunningham

> vs. Dallas 2-1 Busch Fraser Oughton Hejduk Lagos (Maisonneuve) Paule Wingert (Denton) ningham) Martino

7-28-04



8-18-04 at New England 2-2 Busch Fraser Marshall Oughton Flliott Heiduk Lagos (Maison Paule (Szetela) Wingert (Cunningham) Buddle-1

Martino-1

8-14-04 at Los Angeles 0-0 Busch Akwari Fraser Marshall Hejduk Elliott Oughton Paule Wingert (Denton) Buddle (Cunningham) Martino (Barclay)

8-18-04 vs. Kansas City Busch Akwari Fraser Marshall Wingert Paule-1 Oughton Denton (Cun ningham) Buddle (Testo, Lagos)

8-21-04 vs. D.C. United 2-2 Busch Akwari (Szetela) Fraser Marshall Hejduk Paule-1 Oughton-1 Elliott Wingert Martino Buddle (Cunningham)

8-29-04 at New York Busch Akwari (Szetela) Fraser Marshall Hejduk (Testo) Paule-1 Oughton Elliott Wingert Martino (Cunningham) Buddle

9-4-04 vs. Los Angeles 3-1 Busch Akwari Fraser Marshall Oughton Sanneh (Lagos) Paule-3 Elliott Wingert Martino (Cunningham) Buddle (Ritch)

9-8-04 at San Jose 1-0 Busch Akwari Fraser Marshall Oughton Sanneh-1 Paule Elliott Wingert (Testo) Martino (Lagos)
Buddle (Cunningham)

9-18-04 vs. New York Busch Oughton Fraser Marshall Hejduk Sanneh Paule Elliott Wingert (Testo) Martino (Cunningham) Buddle-4 (Szetela) 9-25-04 vs. D.C. United 1-0 Busch Oughton (Akwari) Fraser Marshall Hejduk (Cunning ham) Sanneh-1 Paule Elliott Wingert Martino (Testo) Buddle

10-2-04 vs. Chicago 3-3 Busch Sanneh Fraser Marshall Hejduk Oughton Szetela (Lagos) Elliott Wingert (Testo) Martino-1 Cunningham-2

10-6-04 at Chicago 1-0 Busch Akwari Fraser Marshall Szetela Oughton Martino (Maison neuve) Wingert Buddle-1 (Testo) Cunningham (Lagos)

at New York 1-1 Jordan Akwari Wingert Denton Barclay (Oughton) Maisonneuve Lagos Szetela Testo (Marshall) Ritch (Buddle) Cunningham-1

10-9-04

10-16-04 4-9-05 at Colorado 0-3 Busch Busch Akwari Fraser Marshall Fraser Marshall Szetela Elliott Sanneh Oughton-1 Elliott Buddle Wingert Martino Martino Razov Buddle Testo (Mediate)

10-23-04 (ECS-1) at New England Busch Fraser Marshall Sanneh Elliott (Washington) Heiduk Oughton Paule Wingert (Szetela) Martino Buddle (Cunningham)

10-31-04 (ECS-2) vs. New England 1-1 Busch Marshall Oughton Fraser Hejduk Wingert (Buddle-1) Ėlliott Paule Sanneh 4-30-05 Washington (Cunningham) Martino (Szetela)

2005 4-2-05 vs. Los Angeles 3-0 Busch Fraser (Kelly) Marshall Schulte Elliott Lagos Martino Szetela Testo (Mediate)

Buddle-2

eron)

Razov-1 (Cam-

at New England Schulte (Kelly) Lagos (Hejduk) Szetela

4-15-05 vs. D.C. United 1-0 Busch Fraser Kelly Marshall Elliott Heiduk Martino (Lagos) Szetela (Wingert) Testo (Mediate) Buddle-1

4-23-05 at Colorado 0-2 Busch Fraser Kelly (Wingert) Marshall Elliott Heiduk Martino (Barclay) Rodriguez Szetela Buddle Razov

vs. Chicago 0-2 Busch Fraser Marshall Schulte (Glen) Elliott Hejduk Martino (Sutton) Szetela (Storey) Wingert Buddle Razov

5-7-05 at D.C. United 1-3 Busch Hejduk Marshall Wingert Elliott Martino (Lagos) Mediate-1 (Storey) Rodriguez Szetela (Razov) Buddle Glen

5-14-05 vs. Kansas City Busch Heiduk Herdsman (Razov) Marshall Wingert Elliott Martino Mediate Rodriguez Buddle (Lagos) Glen (Cameron)

5-21-05 vs. Real Salt Lake 2-0 Busch Fraser Hejduk-2 Herdsman (Mediate) Marshall Elliott Martino (Kelly) Rodriguez Wingert Buddle (Cameron) Glen

5-25-05 at Los Angeles 0-0 Busch (Gaudette) Hejduk Marshall Wingert Elliott Herdsman Rodriguez Henderson Buddle (Cameron) Martino (Szetela)

5-28-05 vs. New York 0-3 Gaudette Fraser Hejduk Herdsman (Storey) Marshall Elliott Henderson Martino Rodriguez Wingert (Glen) Buddle (Mediate)

6-4-05 (Exh.) vs. Catolica (Chile) Gaudette (Baumstark) Fraser (Kelly) Herdsman Marshall-1 (Mediate) Schulte Elliott (Vasquez) Storey Wingert Henderson (Testo) Cameron-2 (Buddle)

6-11-05 vs. Colorado 1-0 Gaudette Fraser Hejduk Herdsman Schulte Elliott Henderson Martino (Wingert) Rodriguez Cameron (Wolyniec) Glen-1 (Buddle)

6-18-05 at New York 2-3 Gaudette Fraser Hejduk Marshall Wingert Elliott Henderson (Testo) Martino (Cameron) Rodriguez (Wolyniec) Buddle-1

6-22-05 vs. New England 1-3 Gaudette Fraser Hejduk Herdsman (Testo) Marshall Elliott Martino (Wolyniec) Rodriguez (Storey) Wingert Buddle-1 Glen

6-29-05 at Kansas City Gaudette Fraser Herdsman (Kelly) Marshall Schulte Elliott Henderson Martino (Armstrong) Rodriguez-1 Buddle (Wingert) Wolyniec

7-2-05 vs. D.C. United 0-1 Walker Fraser Kelly (Armstrong) Marshall Schulte Elliott Henderson Martino Rodriguez (Testo) Buddle (Cameron) Wolyniec

7-9-05 vs. San Jose 1-2 Walker Fraser Marshall-1 Schulte Wingert (Wolyniec) Elliott Henderson Rodriguez Szetela Buddle (Cameron) Testo (Sutton)

at Chicago 1-1 . . Walker Marshall Schulte Wingert Elliott Henderson Testo (Sutton) Vasquez-1 Cameron Martino (Glen) Szetela (Rodri-

7-16-05

7-20-05 vs. New York 1-0 Walker Fraser Marshall Wingert Flliott Henderson Testo (Rodriguez) Vasquez Cameron Glen (Sutton-1) Martino (Storey)

7-23-05 vs. Kansas City Walker Fraser Marshall Wingert Elliott Henderson Testo (Rodriguez) Vasquez Cameron-2 (Wolyniec) Maritno (Szetela)

7-27-05 (Exh.) vs. Fulham FC (England) 2-1 Walker (Gaudette) Fraser (Schulte) Marshall Wingert Elliott (Rodriguez) Szetela Vasquez (Barclay) Henderson (Medi-Cameron (Wolyniec) Martino (Sutton) Storey-1 (Buddle)

8-3-05 - Open Cup\* vs. FC Dallas 1-3 Walker Marshall Wingert Fraser Hejduk Elliott (Szetela) Vasquez Henderson (Rodriquez) Martino-1 Cameron Glen (Sutton)

8-6-05 at San Jose 1-2 Walker Fraser Marshall Wingert Elliott Henderson-1 (Szetela) Testo (Hejduk) Vasquez Cameron Glen (Wolyniec) Martino

8-14-05 at New York 1-2 Walker Fraser Marshall Wingert Hejduk (Storey) Henderson Szetela (Vasquez) Cameron (Glen) Wolyniec-1 Martino

8-20-05 vs. FC Dallas 1-0 Walker Fraser 1-2 Marshall Schulte Fraser Elliott Hejduk (Vasquez) Henderson Szetela Martino Elliott Storey (Mediate) Heiduk Wolyniec (Glen-1) Glen 8-26-05

at Kansas City 1-0 Walker Fraser Marshall Schulte Henderson-1 Flliott Martino (Cameron) Szetela Testo Wolyniec (Wingert) Glen (Storey)

9-3-05 at Chivas USA 3-0 Walker Fraser Marshall Schulte Henderson Elliott Szetela Testo (Wingert) Storey Wolyniec-2 (Cameron) Glen-1 (Rodri-

quez)

9-10-05 at New England Walker Fraser Marshall Henderson (Heiduk-1) Elliott Szetela (Vasquez) Testo Matino Wolynied Glen (Cameron)

9-17-05 vs. Chicago 10-5-05 Walker 1-2 Marshall Schulte (Buddle) Henderson (Cameron-1) Vasquez (Wingert) Martino Wolyniec

vs. New England Marshall Rodriguez Buddle (Sutton) Cameron-1 (Wolyniec)

9-21-05

Walker

Fraser

Schulte

Hejduk

Martino

Wingert

Elliott

1-1

9-24-05 at Real Salt Lake Walker Fraser Marshall Schulte Elliott Henderson (Armstrong) Martino Rodriguez Wingert Buddle-2 (Wolyniec) Cameron (Glen)

10-1-05 vs. Chivas USA Walker Fraser Marshall (Armstrona) Schulte Elliott Henderson Martino Rodriguez (Glen) Wingert Buddle Cameron (Wolyniec)

at FC Dallas Walker Fraser Schulte Wingert Armstrong Elliott Henderson (Glen) Vasquez Sutton (Storey) Testo-1 (Mediate)

10-8-05 at Chicago 2-1 Jordan Fraser Marshall Wingert Armstrong (Testo) Elliott-1 Storey (Schulte) Vasauez-1 Buddle Mediate (Glen) Sutton



### 10-15-05 at D.C. United T 2-2

Jordan Fraser Marshall Schulte (Armstrong) Elliott

Henderson (Testo) Vasquez Wingert Buddle-2 Mediate (Storey) Sutton

### 2006 4-1-06 at Kansas City 1-3

Busch Marshall Gonzalez (Ward) Pierce Kotschau Szetela Moss Rozental (Thomas) Martino (Garey) Gaven

### Kamara-4-8-06 at Colorado 1-3

Busch Hejduk Marshall-1 Pierce Kotschau Gaven Moss (Vasquez) Szetela (Retiz) Martino Kamara (Wolyniec)

### 4-15-06 vs. Chicago 1-1

Hejduk Gonzalez Marshall Pierce Thomas Moss Szetela (Kitamirike) Gaven

Rozental-1 (Garey) Kamara (Matino)

### 4-22-06 at Los Angeles

1-0 Busch Hejduk Gonzalez (Kotschau) Marshall Pierce Thomas (Martino-1) Moss Retiz Gaven

### 4-29-06 vs. Kansas City 0-1

Rozental

Kamara (Garey)

Busch Hejduk . Kotschau Pierce Ward Martino Moss Retiz (Vasquez) Gaven (Kamara)

### 5-6-06 at Real Salt Lake 1-0

Rozental (Cameron)

Busch Hendrickson Kotschau Marshall Pierce Kamara (Cameron) Moss Retiz Martino (Leitch) Garey-1

Rozental (Ward)

### 5-13-06 vs. Colorado 1-0 Busch

Hendrickson

Kotschau

Pierce Leitch Kamara (Grabavoy-1) Moss Ward (Cameron) Ngwenya Garey Rozental (Bisaku)

### 5-20-06

vs. D.C. United Busch (Gruenebaum) Hendrickson Marshall Pierce (Leitch) Nawenya-1 Retiz Gaven Garey

Rozental (Grabavoy)

### 5-31-06 at D.C. United 1-5

Popik Hendrickson (Gonzalez) Kotschau Marshall Leitch Ngwenya-1 Moss Retiz (Grabavoy) Gaven Garey

Rozental (Thomas)

### 6-3-06 at FC Dallas

2-1 Palmer Gonzalez Kotschau-1 Marshall Leitch Grabavoy (Bisaku-1) Gaven Retiz Garey

Ngwenya (Kamara)

### 6-10-06 vs. Kansas City

Palmer Leitch Gonzalez Marshall Kotschau Thomas (Kamara) Grabavoy (Ward) Retiz Gaven Garey

Ngwenya (Rozental)

### 6-18-06 at Chivas USA 0-2

Palmer Hendrickson Kotschau Marshall Pierce Thomas (Garey) Bisaku (Ward) Retiz Gaven Cameron (Grabavoy) Ngwenya

### 6-21-06 vs. New England

Pierce (Kotschau) Gonzalez Marshall Ward Leitch Moss Retiz Gaven Ngwenya (Garey) Cameron (Ka-

mara-1)

1-1

Palmer

Marshall

Kotschau

Gonzalez

Gaven

Moss

Leitch

6-28-06

Palmer

0-0

at New York

Gonzalez

Kotschau

Marshall

Gaven

Moss

Retiz

tuoso)

7-4-06

Palmer

1-1

at Houston

Hendrickson

Kotschau

Marshall

Gaven-1

Retiz (Bisaku)

Virtuoso (Ward)

Ngwenya Kamara (Cameron)

Leitch

Moss

Ward (Leitch)

Cameron (Rozental)

Ngwenya (Vir-

Hendrickson

Hendrickson

Kamara (Ngwenya)

### 7-12-06 Open Cup\* at Michigan Bucks 6-24-06 4-1 vs. Chivas USA

Palmer Gonzalez Hendrickson-1 (Kotschau) Leitch (Marshall) Ward Becerra-1 Moss Rozental Retiz-1 (Vasquez) Vasquez Cameron (Kamara) Garey (Cameron)

7-8-06

Palmer

Gonzalez

Kotschau

Marshall

Ward

Thomas

Ngwenya

Hendrickson

Bisaku (Moss)

Gaven (Cameron)

Retiz (Rozental)

0-1

vs. D.C. United

### 7-15-06 at D.C. United

Gaven (Thomas-1)

2-3 Palmer Hendrickson Kotschau Marshall Leitch Gaven Bisaku (Vasquez-1) Retiz (Moss) Ward (Burch) Kamara-1 Thomas

### 7-19-06 vs. New York 0-2

Palmer Hendrickson Gonzalez Kotschau Leitch Thomas (Kamara) Retiz Vasquez Burch (Rozental) Gaven Coiner (Cameron)

### 7-22-06 vs. Los Angeles 1-1

Gaudette Hendrickson Gonzalez Kotschau Leitch Thomas (Szetela) Bisaku (Moss) Vasquez Burch Coiner (Kamara) Gaven-Ì

### 7-26-06 (Exh.) vs. Everton FC (Eng.)

Gaudette (Palmer) Hendrickson (Leitch) Kotschau (Gonzalez) Marshall (Becerra) Ward (Gaven) Thomas (Burch) Retiz (Moss) Rozental-1 (Eberson) Szetela (Vasquez) Kamara (Cameron)
Garey (Coiner)

### 7-29-06 at Chicago

Gaudette Gonzalez Kotschau Marshall Hendrickson Gaven (Garey) Retiz Vasquez Leitch Thomas (Kamara) Coiner (Rozental)

### 8-1-06 Open Cup \*\* at D. C. United

Gaudette Gonzalez Kotschau Marshall Hendrickson Gaven Moss (Retiz) . Vasquez Ward (Leitch) Garey (Coiner) Rozental (Szetela)

### 8-12-06 at Kansas City

Gaudette Hendrickson Kotschau Marshall Leitch Thomas Retiz Rozental Vasquez (Grabavoy) Gaven (Ngwenya) Coiner (Garey)

### 8-16-06 vs. Real Salt Lake

1-2 Gaudette Hendrickson Gonzalez Marshall Kotschau Thomas (Vasquez) Moss Rozental-1 (Burch) Gaven (Coiner) Garey Ngwenya

vs. New York 1-0 Gaudette Leitch (Kotschau) Gonzalez Hendrickson Pierce Oughton (Vasquez) Rozental Retiz Ngwenya-1 Garey

8-27-06 at New England 0-1 Gaudette Leitch (Virtuoso) Gonzalez Hendrickson Pierce Ngwenyo Oughton (Grabavoy) Retiz Gaven Garey Rozental (Vasquez)

9-2-06 vs. New England 3-0 Gaudette Pierce Gonzalez Hendrickson-1 Leitch Gaven-1 Oughton (Marshall) Retiz Rozental (Grabavoy) Virtuoso (Kamara) Garey-1

9-9-06 vs. Chicago 1-2 Gaudette Leitch (Coiner) Gonzalez Marshall Pierce Gaven Oughton Retiz (Hendrickson) Rozental-1 Virtuoso Garey (Ngwenya)

9-16-06 at New York Gaudette Leitch Gonzalez Marshall Pierce Hendrickson Oughton (Vasquez) Gaven Ngwenya Garey (Thomas) Virtuoso (Kamara)

9-23-06 vs. Houston Gaudette Leitch Kotschau Marshall Burch Moss Oughton Rozental (Thomas) Gaven (Kamara) Garey-1 Virtuoso (Hendricksonl

9-30-06 vs. FC Dallas 3-1 Gaudette Pierce Gonzalez Marshall Kotschau Gaven Moss Oughton Ngwenya-1 (Leitch) Garey-1 (Hendricksonl Virtuoso (Thomas-1)

10-7-06 at Chicago 4-1 Gruenebaum Pierce Gonzalez (Hendrickson) Marshall Kotschau (Virtuoso-1) Ngwenya-1 (Leitch) Grabavoy Oughton Burch Gaven-1 Garey-1

10-14-06 at New England 0-1 Gruenebaum Burch Pierce Hendrickson Marshall Nawenya (Thomas) Oughton

Virtuoso (Leitch)

Moss

Garey

Gaven

11-8-06 (Exh.) vs. Municipal (Guat.) 2-0 Gruenebaum (Palmer) Pierce (Rozental) Moss (Leitch) Ward (Burch) Hendrickson Ngwenya (Thoms) Grabavoy (Szetela) Miglioranzi Virtuoso (Retiz) Garey (Coiner) Gaven (Kamara)

2007

4-7-07

vs. New York

0-0 Gruenebaum Hejduk Gonzalez Hendrickson Pierce Ngwenya Grabavoy O'Rourke Gaven (Evans) Herron (Oughton) Garey (Kamara) 4-14-07 at Real Salt Lake 0-0 Gruenebaum Hejduk Gonzalez Hendrickson Pierce Ngwenya (Rogers) Grabavoy O'Rourke Gaven (Oughton)

Herron

Garey (Kamara)

4-19-07 5-12-07 vs. New England vs. Chivas USA 2-2 Hejduk Hejduk Gonzalez Gonzalez Hendrickson Hendrickson Pierce Ngwenya (Ka-Miglioranzi (Oughton) Grabavoy-1 mara-1) Grabavoy-1 O'Rourke O'Rourke Gaven (Virtuoso) Gaven Herron Moreno Schelotto Virtuoso (Evans)

5-19-07

Heiduk

Pierce

ton)

Gonzalez

Grabavoy O'Rourke

Moreno

5-26-07

Hejduk

Pierce

Gonzalez

Grabavoy

O'Rourke

Moreno

Schelotto

Hendrickson

Miglioranzi (Evans)

Herron-2 (Virtuoso)

2-2

vs. Toronto FC

Gruenebaum

Evans (Gaven)

0-4

at New York

Gruenebaum

Hendrickson

Miglioranzi (Ough-

Schelotto (Kamara)

4-24-07 Open Cup^ vs. Los Angeles 0-1 Gaudette (Gruenebaum! Ward Moss Gonzalez Miglioranzi Szetela Oughton (Graba voy) O'Rourke Gaven (Kamara) Herron Rogers (Ngwenya)

4-28-07 vs. D.C. United 1-0 Gruenebaum Hejduk Gonzalez Hendrickson-1 Pierce Ngwenya Grabavoy O'Rourke Gaven Kamara (Garey) Virtuoso (Miglioranzi) 5-5-07

0-1

6-3-07 at Chicago 2-3 at Kansas City Gruenebaum Hejduk Gruenebaum Gonzalez Hendrickson Hejduk - C Gonzalez (Marshall-1) Hendrickson Pierce (Gaven) Oughton-1 (Evans) Pierce Grabavoy Nawenya Grabavoy O'Rourke O'Rourke Moreno Rogers (Kamara) Schelotto Gaven (Rogers) Kamara (Garey) Virtuoso (Schelotto)

6-10-07 vs. Houston Gruenebaum Ward Gonzalez Marshall Pierce (Garey) Grabavoy Oughton Schelotto Rogers Herron (Gaven) Moreno-1

6-16-07 at New England Hesmer Ward Gonzalez Marshall Pierce (Miglioranzi) Oughton (Szetela) Grabavoy (Gaven) O'Rourke Schelotto-1 Roaers-1 Moreno-1

6-20-07 vs. Kansas City 2-1 Hesmei Hendrickson (Zayner) Marshall Gonzalez Miglioranzi-1 Oughton Grabavoy O'Rourke Schelotto (Kamara) Gaven-1 Moreno

6-23-07 at Los Angeles 3-2 Hesmei Hendrickson Marshall-1 Gonzalez Miglioranzi Grabavoy (Garey) Oughton O'Rourke Schelotto (Pierce) Gaven Moreno-1 (Kamara)

6-30-07 vs. New York 1-0 Hesme Hejduk Marshall Gonzalez Pierce Grabayov Oughton Miglioranzi (Zayner) Thomas (Herron) Kamara-1 (Garey) Moreno

7-4-07 at Colorado 0-0 Hesmer Hejduk Marshall Gonzalez Pierce Grabavoy Hendrickson (Miglioranzi) O'Rourke Schelotto (Herron) Kamara (Thomas) Moreno

7-7-07 vs. Real Salt Lake 2-0 Hesmer Hejduk Marshall Gonzalez Pierce Grabavoy (Gaven-1) Miglioranzi Schelotto-1 Thomas (Herron) Moreno (Kamara)

7-14-07 at Chivas USA 1-2 Hesmer Hejduk Marshall Gonzalez (Hendrickson) Pierce O'Rourke Miglioranzi-1 (Kamara) Gaven Schelotto Herron (Grabavoy) Moreno

7-22-07 8-18-07 vs. Toronto FC 2-0 0-2 Hesmei Hesmer Hejduk Marshall Gonzalez Miglioranzi O'Rourke (Gaven) Pierce Szetela Grabavoy Gaven Schelotto Moreno

7-28-07 (Exh.) vs. Aston Villa FC (Eng.) 3-1 Hesmer (Gruenebaum) Hendrickson Marshall (Ward, Peterson) Gonzalez (Zayner) Pierce O'Rourke (Oughton) Szetela (Garey-1) Grabavoy (Virtuoso, Hunter) Rogers (Herron) Schelotto (Gaven) Moreno (Kamara)

8-4-07 at Chicago 0-0 Hesmer Hejduk Marshall Gonzalez Miglioranzi O'Rourke Szetela Grabavoy (Ough ton) Gaven (Herron) Schelotto Moreno

8-11-07 at FC Dallas 2-3 Hesmer Heiduk Marshall Gonzalez-1 Miglioranzi O'Rourke Szetela Grabavoy Gaven (Rogers) Schelotto Moreno (Herron-1) vs. D.C. United Hejduk-C . Gonzalez Miglioranzi O'Rourke Szetela (Oughton) Grabavoy Schelotto Virtuoso (Gaven) Moreno

8-25-07 at Houston 1-1 Hesmer Hejduk Gonzalez Hendrickson Pierce (Grabavoy) O'Rourke Oughton Gaven Schelotto (Szetela) Virtuoso (Miglioranzi) Moreno-1

9-2-07 vs. Colorado Hesme Hejduk Hendrickson Pierce Miglioranzi O'Rourke Oughton (Thomas) Schelotto Gaven-1 Moreno (Herron)

9-8-07 vs. Chicago 0-1 Hesmer Hejduk Gonzalez Pierce (Hendrickson) Miglioranzi O'Rourke Oughton Gaven Thomas (Kamara) Schelotto (Virtuoso) Moreno

9-15-07 at Kansas City Hesmer O'Rourke Gonzalez Hendrickson Ward Grabavov Oughton Gaven Thomas (Herron-1) Moreno-Garey (Miglioranzi)

9-22-07 at Toronto FC Hesmer O'Rourke Gonzalez Hendrickson Heiduk Grabavoy Oughton Gaven Herron (Thomas-1) Moreno Garey-1 (Kamara)

9-30-07 vs. Los Angeles 1-2 2-0 Hesmer Hesmer O'Rourke Gonzalez . Ward Hendrickson Heiduk Grabavoy (Miglioranzi) Oughton Gaven Rogers Herron (Thomas) Gaven Moreno-1 Moreno Garey (Kamara)

10-6-07 vs. FC Dallas 1-3 Hesmer Ward Gonzalez Hendrickson Hejduk Miglioranzi Oughton (Schelotto) Gaven-1 Herron (Kamara) Moreno Rogers (Thomas)

4-5-08 10-13-07 at New England 0-2 Hesme Hesmer Ward (Pierce) Hejduk Marshall Gonzalez Hendrickson O'Rourke Hejduk Miglioranzi drickson) O'Rourke Gaven-1 Herron (Schelotto) Carroll Moreno Rogers Rogers (Thomas)

10-20-07 at D.C. United 3-2 Hesmer Ward Hendrickson O'Rourke Peterson (Junge) Miglioranzi Moffat Gaven Schelotto Moreno

11-13-07 (Exh.) vs. Tecos UAG (Mex.) (Gruenebaum) Hendrickson Gonzalez Peterson (Junge) Miglioranzi (Burns) Moffat (Grabavoy) Virtuoso (Kamara, Zayner)

2008 3-29-08 vs. Toronto 2-0 Hesmer Hejduk Marshall O'Rourke Miglioranzi Gaven Moffat-1 Carroll Rogers (Evans) Schelotto (Iro) Moreno-1

at New York Miglioranzi (Hen-Moffat (Evans) Schelotto (Hernandez) Moreno

4-12-08

4-3

vs. Chivas USA

Hesmei Hejduk Marshall O'Rourke Padula Gaven (Hendrickson) Moffat (Miglioranzi) Carroll Rogers-2 Schelotto-1 Moreno-1 4-17-08 at D.C. United 2-1 Hesmer Hejduk Marshall O'Rourke Padula Gaven (Evans) Moffat (Miglioranzi) Carroll Rogers (Hendrickson) Schelotto Moreno-1

4-26-08 vs. Houston 1-0 Hesmei Hejduk Marshall O'Rourke Padula (Hendrickson) Gaven (Evans) Moffat Carroll Rogers Schelotto (Iro) Moreno-1

5-3-08 vs. Kansas City 2-1 Hesmer Hejduk Marshall O'Rourke Hendrickson Gaven (Evans) Moffat -1 (Ekpo) Carroll Rogers-1 Schelotto (Hernandez) Moreno

5-10-08 at San Jose 3-2 Hesmer Hejduk Marshall O'Rourke Hendrickson (Iro) Gaven (Ekpo) Miglioranzi (Evans-1) Carroll Rogers-2 Schelotto Moreno

5-17-08 at Toronte FC 0-0 Hesmer Hejduk Marshall O'Rourke Hendrickson (Zayner) Gaven Evans

Carroll Rogers Schelotto (Hernandez) Moreno

5-24-08
vs. New England
0-1
Hesmer
Hejduk
Marshall
O'Rourke
Hendrickson
Gaven (Ekpo)
Evans
Carroll
Rogers
Schelotto

Moreno
5-27-08
U.S. Open Cup^
vs. Real Salt Lake
2-0
Gruenebaum
Zayner
Marshall
O'Rourke
Junge
Ekpo (Peterson)
Carroll (Evans)
Moffat
Rogers-1 (Gaven)
Moreno (Josten)

Lenhart-1

5-31-08 at Chivas USA 0-2 Hesmer Hejduk Marshall O'Rourke Hendrickson Gaven (Ekpo) Evans Carroll Rogers (Lenhart) Schelotto (Moffat) Moreno

6-7-08
vs. San Jose
0-2
Hesmer
Hejduk
Marshall
Hendrickson (Junge)
Zayner (Iro)
Ekpo (Gaven)
Evans
Carroll
Rogers
Schelotto
Moreno

6-10-08
U.S. Open Cup^
at Chicage
2-3
Hesmer
Junge
Iro
O'Rourke
Zayner (Peterson)
Ekpo-1
Gaven (Oughton)
Carroll
Evans (Rogers)
Lenhart (Garey-1)
Moreno

at Kansas City
3-0
Hesmer
O'Rourke
Marshall-1
Iro
Junge
Ekpo (Elenio)
Oughton
Carroll
Rogers
Schelotto (Garey)
Moreno-2 (Hernandez)

6-14-08

6-21-08
at los Angeles
3-3
Hesmer
Hejduk
O'Rourke
Marshall
Junge
Hernandez (Lenhart-1)
Evans-1
Carroll
Rogers
Schelotto-1
Moreno

6-28-08
vs. Colorado
2-1
Hesmer
Hejduk
Marshall
Iro
O'Rourke
Ekpo -1 (Lenhart)
Evans
Carroll
Rogers
Schelotto-1 (Junge)
Moreno

7-5-08
vs. Chicago
2-2
Hesmer
Hejduk-C
Marshall
Iro (Lenhart-1)
O'Rourke
Ekpo-1 (Garey)
Evans (Miglioranzi)
Carroll
Rogers
Schelotto
Moreno
7-9-08 (Exh.)

vs. Independiente (Arg.) 2-1 Gruenebaum (Schoeni) Zayner O'Rourke (Miller) Iro (Hendrickson) Junge (Rogers-1) Ekpo (Peterson) Oughton Miglioranzi (Evans) Elenio (McKenney) 7-12-08
at Real Sait Lake
0-2
Hesmer
Hejduk
Marshall
O'Rourke
Junge (Miglioranzi)
Ekpo (Oughton)
Evans
Carroll
Rogers
Schelotto (Lenhart)
Moreno

7-17-08
vs. Kansas City
3-3
Hesmer
Hejduk
Iro
Marshall-1
O'Rourke
Ekpo (Evans)
Miglioranzi
(Lenhart)
Carroll
Rogers
Schelotto-1
Moreno-1

7-20-08 (Exh.) vs. West Ham United (Eng.) Gruenebaum Zayner Hendrickson (Marshall) Junge (Iro) Peterson Elenio (Josten) Evans (Miller) Oughton (Miglioranzi) Gaven (Carroll) Garey-1 (Pierre-Louis Lenhart (Moreno) 7-27-08

at Colorado 2-0 Hesmer O'Rourke Iro Marshall Hejduk Carroll Schelotto (Garey-1) Miglioranzi (Evans) (Zayner) Gaven Lenhart-1 Moreno 8-2-08
at Houston
0-2
Hesmer
Zayner
Iro
Marshall (Hendrickson)
O'Rourke
Gaven
Carroll
Evans (Oughton)
Peterson (Garey)
Schelotto

8-16-08
vs. FC Dallas
2-1
Hesmer
Hejduk
O'Rourke
Marshall
Padula [Zayner)
Gaven
Carroll-1
Evans-1 (Miglioranzi)

Moreno

8-23-08

vs. Real Salt Lake
3-0
Hesmer
Hejduk
O'Rourke
Marshall-1
Padula
Gaven
Carroll
Evans-1 (Miglioranzi)
Rogers
Schelotto-1 (Noonan)
Moreno (Garey)

Z-I
Hesmer
Hejduk
Marshall
Iro
Padula
Gaven-1 (Noonan)
Carroll
Evans
Rogers (Zayner)
Schelotto (Miglioranzi)
Moreno-1

at FC Dallas

9-6-08
vs. New England
4-0
Hesmer
O'Rourke
Marshall
Iro-1
Padula
Gaven
Carroll
Evans
Rogers (Noonan)
Schelotto-1 (Ekpo)
Lenhart (Garey-2)

9-13-08
at Toronto FC
1-1
Hesmer
Hejduk
Marshall
Iro
Padula
Gaven
Carroll
Miglioranzi (Ekpo)
Rogers
Noonan-1 (Garey)
Moreno

9-18-08
vs. New York
3-2
Hesmer
Hejduk-1
Marshall
O'Rourke
Padula
Gaven-1
Carroll
Miglioranzi (Ekpo,
Iro)
Rogers-1
Noonan (Garey)

9-27-08 at New England 1-0 Hesmer Hejduk Marshall-1 O'Rourke Padula Gaven (Ekpo) Carroll Evans (Hendrickson) Rogers Noonan (Iro) Moreno

10-4-08
vs. Los Angeles
1-0
Hesmer
O'Rourke
Marshall
Iro
Padula
Gaven (Ekpo)
Carroll
Evans
Rogers
Schelotto (Noonan)
Moreno-1

CREW

10-12-08 at Chicago 2-2 Hesmer O'Rourke Marshall Iro Padula Gaven-1 (Ekpo) Carroll Evans Rogers Schelotto-1 (Garey) Noonan (Lenhart)

10-18-08 at New York 1-3 Hesmer O'Rourke Hendrickson Iro Padula Ekpo Carroll (Oughton) Evans Noonan (Gaven) Schelotto

Lenhart-1 (Garey)

10-26-08
vs. D.C. United
1-0
Hesmer
Hejduk
O'Rourke
Marshall
Padula
Gaven
Carroll (Iro)
Evans-1 (Oughton)
Rogers
Schelotto (Noonan)
Moreno

11-1-08 (ECS-1) at Kansas City 1-1 Hesmer Hejduk O'Rourke Marshall Padula Gaven (Lenhart-1) Carroll Evans Rogers (Ekpo) Schelotto Moreno

11-8-08 (ECS-2)
vs. Kansas City
2-0
Hesmer
Hejduk
O'Rourke
Marshall (Iro)
Padula (Hendrickson)
Gaven
Carroll
Evans
Rogers
Schelotto (Ekpo)
Moreno

11-13-08 (ECF)
vs. Chicago
2-1
Hesmer
Hejduk
O'Rourke
Marshall
Padula
Gaven (Iro)
Carroll
Evans
Rogers
Schelotto (Ekpo)

11-23-08 (MLS Cup) vs. New York 3-1 Hesmer Hejduk-1 O'Rourke Marshall-1 Padula Gaven (Lenhart) Carroll Evans Rogers Schelotto (Iro) Moreno-1

Moreno

2009
3-21-09
at Houston
1-1
Hesmer
Hejduk-C
Marshall
O'Rourke
Padula (Garey)
Gaven
Carroll
Ekpo (Oughton)
Rogers (Grendi)
Schelotto-1
Moreno

3-28-09
vs. Toronto
1-1
Hesmer
Zayner
Marshall
O'Rourke
Padula
Gaven
Carroll
Ekpo
Grendi (Elenio)
Schelotto-C-1 (Lenhart)
Garey

Garey

4-2-09
at Salt Lake
1-4
Hesmer
Zayner (Iro)
Marshall
O'Rourke
Padula (Lenhart)
Gaven
Carroll
Ekpo
Rogers (Moreno)
Schelotto-C

Garey-1

4-5-09 at Chivas USA 1-2 Hesmer O'Rourke Marshall (Zayner) Iro-1 Padula Gaven (Lenhart) Carroll Ekpo Rogers (Oughton) Schelotto-C

Moreno

4-11-09

vs. Colorado
1-1
Hesmer
Zayner (Lenhart)
O'Rourke
Brunner
Padula
Gaven
Moffat (Oughton)
Carroll
Ekrol
Schelotto-C-1
Moreno

4-25-09
vs. Chicago
2-2
Gruenebaum
O'Rourke
Brunner
Marshall-1
Padula
Gaven
Moffat (Zayner)
Carroll
Ekpo (Rogers)
Schelotto-C (Lenhart)
Moreno-1

5-2-09
at Toronto
1-1
Gruenebaum
Zayner
Brunner
Marshall
O'Rourke
Ekpo-1 (Grendi)
Gaven
Carroll
Rogers
Schelotto-C (Noonan)
Moreno

5-9-09
vs. Kansas City
3-2
Gruenebaum
Hejduk-C
O'Rourke
Marshall
Padula
Ekpo-1
Gaven-1 (Oughton)
Carroll
Rogers (Brunner)
Schelotto-1
Moreno

5-17-09
at Los Angeles
1-1
Gruenebaum
Hejduk-C
O'Rourke
Marshall
Padula
Ekpo (Oughton)
Gaven
Carroll
Rogers (Noonan)
Schelotto-1 (Brunner)

Moreno

5-27-09
vs. San Jose
2-1
Gruenebaum
Zayner
Brunner
Marshall
Padula
Ekpo (Lenhart)
Gaven-1
Carroll (Burns)
Rogers
Schelotto-1
Moreno

5-30-09
at Seattle
1-1
Gruenebaum
Zayner
Brunner
Marshall
Padula
Ekpo (Lenhart)
Gaven
O'Rourke (Oughton)
Rogers
Noonan (Schelotto)
Moreno-C-1

6-6-09

at Kansas City
2-0
Gruenebaum
Zayner
Brunner
Marshall
Padula
Ekpo (Garey)
Gaven
O'Rourke
Rogers
Schelotto-C-2 (Lenhart)

6-14-09
vs. Chivas USA
2-1
Gruenebaum
Zayner
Brunner
O'Rourke
Padula
Ekpo (Lenhart)
Gaven
Carroll (Burns)
Rogers
Schelotto-C-2
Moreno (Noonan)

6-20-09
at Dallas
1-2
Gruenebaum
O'Rourke
Brunner-1
Marshall
Padula (Lenhart)
Ekpo (Garey)
Gaven
Carroll
Regers
Schelotto-C
Moreno

6-27-09
vs. New York
1-0
Hesmer
Hejduk-C
Brunner
Marshall-1
Padula
Gaven (Ekpo)
O'Rourke
Carroll
Rogers
Schelotto
Lenhart (Garey)

6-30-09
at Rochester (USOC)
1-1 (3-5 PK)
Gruenebaum
Zayner
Brunner
Irro
Grendi
Elenio (Ekpo)
Burns (O'Rourke)
Oughton
Nyazamba
Lenhart (Moreno)
Garey

7-4-09 ws. D.C. 1-1 Hesmer Hejduk-C Brunner Iro (Lenhart) Padula Gaven O'Rourke Carroll Ekpo (Burns) Schelotto Moreno-1

7-11-09
at Chicago
0-0
Hesmer
Heijduk-C
Brunner
Iro
Padula
Gaven
O'Rourke
Carroll
Ekpo
Schelotto (Zayner)
Garey (Lenhart)

7-18-09
vs. Salt Lake
3-1
Hesmer
Hejduk-C
Brunner
Iro
Padula
Gaven
O'Rourke
Carroll
Oughton
Garey-2 (Zayner)
Lenhart-1 (Burns)

vs. Toronto
3-2
Hesmer
Hejduk-C
Brunner
Iro
Padula (Moffat)
Gaven-1
O'Rourke
Carroll
Oughton (Ekpo)
Garey-1
Lenhart-1

7-25-09

8-1-09
at Colorado
1-0
Hesmer
Zayner
Brunner
Marshall-1
Padula
Gaven (Moffat)
O'Rourke
Carroll-C
Rogers (Ekpo)
Garey (Moreno)
Lenhart

8-8-09
at San Jose
3-0
Hesmer
Zayner
Brunner
Marshall
Padula
Gaven (Ekpo)
O'Rourke
Carroll-C
Rogers-1
Garey (Moreno-1)
Lenhart (Moffat-1)

8-15-09
vs. Dallas
2-0
Hesmer
Zayner
Brunner
Marshall-1
Padula
Ekpo (Schelotto)
O'Rourke
Moffat (Oughton)
Rogers
Moreno-C
Lenhart (Gaven-1)

8-18-09
vs. Puerto Rico (CCL)
2-0
Hesmer
Zayner (Lenhart-1)
Brunner
Marshall-1
Padula
Ekpo (Gaven)
O'Rourke
Carroll
Rogers-1
Schelotto-C (Moffat)
Moreno

8-26-09
at Cruz Azul (CCL)
0-5
Hesmer
Hejduk-C
Brunner
Marshall
Padula
Gaven
O'Rourke
Carroll
Rogers (Lenhart)
Schelotto (Moffat)
Moreno (Ekpo)

8-30-09
at New York
0-1
Gruenebaum
Hejduk-C (Schelotto)
Brunner
Marshall
Padula
Gaven
Moffat (Rogers)
Carroll
Ekpo
Garey (Moreno)
Lenhart

9-13-09 vs. Houston 2-1 Hesmer Hejduk-C-1 Brunner Marshall Padula (Moffat) Gaven-1 O'Rourke Carroll Rogers (Ekpo) Schelotto (Lenhart)

at Saprissa (CCL)
1-0
Hesmer
Oughton
O'Rourke
Iro
Zayner
Gaven-1
Moffat
Carroll-C
Ekpo
Garey (Rogers)
Lenhart

9-16-09

9-20-09
at Chicago
2-2
Hesmer
Hejduk-C
Iro (Lenhart)
Brunner
Padula
Ekpo (Gaven)
O'Rourke
Carroll
Ekpo
Schelotto-2 (Renteria)

Moreno

9-23-09 vs. Cruz Azul (CCL) 0-2 Hesmer Brunner O'Rourke Padula Gaven (Burns) Moffat Oughton (Ekpo) Rogers Schelotto-C

Lenhart (Renteria)

Moreno

9-26-09
vs. Los Angeles
2-0
Hesmer
Hejduk-C
Brunner
O'Rourke
Zayner
Ekpo
Burns (Moffat)
Carroll
Gaven-1
Renteria (Moreno)
Lenhart-1 (Iro)

9-29-09

vs. Saprissa
1-1
Hesmer
Hejduk-C
Brunner
O'Rourke
Padula
Ekpo
Moffat
Carroll
Rogers-1
Schelotto (Gaven)
Moreno (Renteria)
10-3-09

vs. Seattle
0-1
Hesmer
Zayner (Lenhart)
Brunner
O'Rourke
Padula
Gaven
Burns (Ekpo)
Carroll
Rogers
Schelotto-C
Moreno (Renteria)

10-10-09
at New England
1-0
Hesmer
Zayner
Brunner
Iro
Padula-1
Ekpo
Burns (Garey)
Carroll-C
Gaven
Renteria (Moffat)
Lenhart

10-17-09 at D.C. 0-1 Hesmer Hejduk-C O'Rourke Brunner Zayner Gaven Burns (Iro) Moffat Rogers Schelotto (Garey) Lenhart (Renteria)

10-20-09 at Puerto Rico (CCL) 0-1 Hesmer Hejduk-C (Lenhart) Brunner Iro Padula Ekpo (Renteria) Burns (Moffat) Carroll Gaven Schelotto Moreno

10-25-09
vs. New England
0-1
Schoeni
Hejduk-C
Iro
Zayner (Garey)
Padula
Ekpo (Gaven)
Moffat
Carroll
Rogers
Schelotto
Moreno (Lenhart)

10-31-09 (ECS) at Real Salt Lake 0-1 Hesmer Hejduk Marshall Brunner Padula Gaven Carroll O'Rourke Rogers Lenhart Renteria 11-5-09 (ECS) vs. Real Salt Lake 2-3 Hesmer Hejduk Marshall Brunner Padula Gaven Carroll O'Rourke Ekpo Schelotto -2 Moreno

KEY

^ U.S. Open Cup
Gualifier

\* U.S. Open Cup Rd.
of 32

\*\* U.S. Open Cup Rd.
of 16

\*\*\* U.S. Open Cup
Guarterfinals

• U.S. Open Cup
Semifinals

• U.S. Open Cup
Final
# CONCACAF Champions Cup Quarterfinals

CCL - CONCACAF Champions League ECS - MLS Eastern Conference Semifinals ECF - MLS Eastern Conference Finals MLS Cup - MLS Cup Final QF - MLS Quarterfinals SF - MLS Semifinals

### **EDITOR'S NOTES:**

• Crew home matches were played at Ohio Stadium from 1996-98. • The lineups for the 2010 season can be found in the 2010 Season in Review section.

DER. CREW

## **ALL-TIME AWARD WINNERS**

CR	- 1	. A	345	8 P	B 6
	₽ W	1 N	w	n K	110

Hond	a Most Valuable Player
2010	Eddie Gaven
2009	Danny O'Rourke
2008	Guillermo Barros Schelotto
2007	Guillermo Barros Schelotto
2006	Marcos Gonzalez
2005	Simon Elliot
2004	Jon Busch

2002 Jeff Cunningham 2001 John Wilmar Perez 2000 Robert Warzycha 1999 Mark Dougherty

### Defender of the Year

2005 Jonny Walker 2004 Robin Fraser 1999 Mark Dougherty 1998 Thomas Dooley 1997 Brad Friedel

### **Budweiser Scoring Champion**

Aleiandro Moreno 2003 Brian McBride

### Glidden Man of the Year

2005 Robin Fraser 2002 Brian McBride 2001 Brian Maisonne 2001 Brian Maisonneuve 2000 Robert Warzycha 1999 Mark Dougherty 1998 Mike Clark

1996 Todd Yeagley Crew Coaches Award Eddie Gaven
Brian Carroll/Alejandro Moreno 2004 Simon Elliott Robert Warzycha Mike Lappe 1996 Paul Caligiuri

### Crew Newcomer of the Year

2006 Jason Garey 2005 Jonny Walker 2004 Chad Marshall

### **U.S. Soccer Foundation Humanitarian of the Year**

2010 Jason Garey 2009 Steven Lenhart 2009 Steven Lenhart 2008 Eddie Gaven 2007 Danny O'Rourke 2006 Jed Zayner 2005 Jon Busch 2004 Nelson Akwari 2003 Mike Clark 2002 Brian Dunseth 2001 Todd Yeagley 2000 John DeBrito

### OhioHealth Comeback Player of the Year

Sierra Mist Goal of the Year William Hesmer Jason Garey Robbie Rogers Alejandro Moreno 2007 Alejandro Moreno 2006 Joseph Ngwenya 2005 Eric Vasquez & Jamal Sutton 2004 Edson Buddle 2003 Briting March 2003 Brian McBride & Diego Walsh 2002 Edson Buddle 2001 Brian Maisonneuve

### CSF Crew Chiefs Hardest Working Man

of the Year 2010 Steven Lenhart 2009 Gino Padula 2006 Brian Carroll 2007 Alejandro Moreno 2006 Jacob Thomas 2005 Chris Henderson 2004 Chris Wingert 2003 Frankie Hejduk 2002 Duncan Oughton Tom Presthus

### **MLS AWARDS**

MLS Most Valuable Player 2008 Guillermo Barros Sche

MLS Cup Most Valuable Player

MLS Coach of the Year 2008 Sigi Schmid 2004 Greg Andrulis

### MLS Defender of the Year

2009 Chad Marshall 2008 Chad Marshall 2004 Robin Fraser

**Budweiser Scoring Champion** 

### **Aquafina Goalkeeper of the Year**

### MLS Best XI

MLS Best XI
2009 Chad Marshall
2008 Guillerme Barros Schelotto
Chad Marshall/Robbie Rogers
2007 Guillerme Barros Schelotto
2004 Robin Fraser
2002 Jeff Cunningham
1998 Stern John and Thomas Dooley
1999 Brad Friedel and Thomas

### Fair Play Award

2003 Brian McBride 1998 Thomas Dooley

### Player of the Week

2010 Emilio Renteria (5/25)
2009 Guillermo Barros Schelotto (6/15)
Chad Marshall (8/17)
2008 Guillermo Barros Schelotto
(4/14, 7/22, 8/25, 9/8, 11/17)
Robbie Rogers (5/12)
2007 Guillermo Barros Schelotto
(7/23, 10/15)
2005 Edena Buddi (4/27) 2007 Guillermo Barros Schelotto (7/23, 10/15)
2005 Edson Buddle (4/1)
Jon Busch (4/18)
2004 Jeff Cunningham (6/13)
Edson Buddle (8/1, 9/19)
Kyle Martino (8/22)
2003 Edson Buddle (14/7)
Brian McBride (14/21)
Jeff Cunningham (7/29)
2001 Dante Washington (6/17)
2000 Dante Washington (6/17)
2000 Dante Washington (7/16)
1999 Jeff Cunningham (5/10)
Stern John (7/4)
Brian McBride (9/26)
1998 Jason Farrell (4/12)
Jene John (4/19, 6/1, and 8/17)
1997 Thomas Dooley (8/17)
1996 Brad Friedel (9/1 and 9/22),
Brian Maisonneuve (9/8),
Brian McBride (4/3) and 5/12),
Bo Oshoniyi (4/28),
Artine Par (8/18)

### Adrian Paz (8/18)

Player of the Month Guillermo Barros Schelotto (June) Chad Marshall (August) Guillermo Barros Schelotto (August) Guillermo Barros Schelotto (July) 2008 2007 2004 2002 2001 2000 1998 Jon Busch (September)
Edson Buddle (August)
Brian Maisonneuve (August)
Dante Washington (July) 1998 Juergen Sommer (April)
Stern John (August)
1997 Brad Friedel (August)
1996 Brad Friedel (September)

MLS All-Stars
2010 Guillermo Barros Schelotto
Chad Marshall Chad Marshall
2009 Guillermo Barros Schelotto
Chad Marshall
2008 Guillermo Barros Schelotto,
Frankie Hejduk, Robbie Rogers 2007 Frankie Hejduk, Jon Busch John Harkes, Brian McBride
2001 Mike Clark, Brian McBride,

John Wilmar Perez

2000 Mike Clark, Brian McBride,
Dante Washington
1999 Thomas Dooley, Stern John,
Brian Maisonneuve,
Brian McBride,
Robert Warzycha
1998 Thomas Dooley,
Brian McBride,
Brian McBride,
Brian McBride,
Brian McBride
1996 Brian McBride
1996 Brian McBride
1996 Brian McBride
1906 Brian McBride
1907 Brian McBride
1908 Brian McBride
1908 Brian McBride

All-Star Game MVP

### **MLS EXECUTIVE AWARDS**

Executive of the Year 2001 Jim Smith 1996 Jamey Rootes

Marketing Executive of the Year

**Equipment Manager of the Year** 2004 Tucker Walther

Athletic Trainer of the Year

Operations Executive of the Year

2005 Scott DeBolt 1999 Eddie Rockwell

## **CREW ATTENDANCE**



### **CREW ALL-TIME HOME ATTENDANCE**

m 1996-98)

Kegular	Season (Hon	ne matches were p	layea at Onio 5	taaium trom
Year	Games	Home Record	Total	Average
1996	16	8-8	303,202	18,950
1997	16	11-5	240,650	15,041
1998	16	11-5	196,394	12,275
1999	16	10-6	283,129	17,696
2000	16	7-6-3	247,220	15,451
2001	13	7-1-5	227,644	17,511
2002	14	6-4-4	243,999	17,429
2003	15	6-3-6	243,756	16,250
2004	15	8-2-5	253,079	16,872
2005	16	<i>7</i> -8-1	206,654	12,916
2006	16	4-6-6	212,699	13,294
2007	15	5-5-5	228,451	15,230
2008	15	11-2-2	219,332	14,622
2009	15	9-2-4	216,699	14,447
2010	15	10-3-2	219,628	14,642
Totals	229	120-73-43	3,542,536	15,470

### Playoffs (Home matches were played at Ohio Stadium from 1996-98)

Year	Games	Home Record	Total	Average
1996	1	0-1-0	20,807	20,807
1997	2	1-1-0	22,610	11,305
1998	2	2-0-0	24,189	12,094
1999	2	2-0-0	21,966	10,983
2001	1	0-1-0	20,883	20,883
2002	2	1-1-0	23,249	11,625
2004	1	0-0-1	15,224	15,224
2008	2	2-0-0	25,841	12,921
2009	1	0-1-0	10,109	10,109
2010	1	1-0-0	10,322	10,322
Totals	15	9-5-1	176,150	11,743

IOP	10 HOME CROWDS		
1.	31,550	Sept. 15, 1996	vs. New York
2.	25,266	April 13, 1996	vs. D.C. United
3.	24,750	May 11, 1996	vs. New England
4.	24,741	May 15, 1999	vs. New England
5.	24,433	April 20, 1996	vs. Tampa Bay
6.	24,422	Aug. 31, 2002	vs. New England
7.	24,347	Sept. 9, 2000	vs. Chicago
8.	24,300	Sept. 30, 2007	vs. Los Angeles
9.	24,033	Sept. 1, 2001	vs. New England
10	23.849	Aug. 21 2004	vs DC United

### TO

P	10 AWAY CROWDS		
	61,572	August 8, 2009	at San Jose
	54,432	July 16, 2005	at Chicago
	53,844	July 4, 2000	at Los Angeles
	52,634	July 4, 2001	at Los Angeles
	51,025	July 4, 1999	at Colorado
	45,511	March 27, 2002	at New York
	38,633	Sept. 21, 1996	at New England
	36,219	May 1, 2010	at Seattle
	35,462	Sept. 12, 1998	at New England
	35,250	May 5, 1996	at Dallas
	30.845	Oct 10 2003	at Chicago



# **CREW FIRSTS**

### **TEAM FIRSTS**

TEAM FIRSTS	
Game	
Starting Lineup	Bo Oshoniyi (GK),
	Mike Clark (D), Mark Watson (D),
	Janusz Michallik (D), Billy Thompson (M),
	Doctor Khumalso (M), sattelle (M), Brian Bliss (M), Pete Marino (F),
	Brian McBride (F), Adrian Paz (F)
	4/8/00 vs. L.A. (2-2)
	Lee - own goal, 4/13/96 vs. D.C. (18')
	Warzycha, 3/25/00 vs. S.J. (101+)
	5/5/96 @ DAL (0-1)
	6/22/96 @ T.B. (4-3)
	5/5/96 @ DAL (0-1)
	Carrera, 5/5/96 @ DAL (4th shot)
	Oshoniyi, 5/5/96 @ DAL
	McBride, 5/11/96 vs. N.E. (48')
	Oshoniyi vs. Ramos, 4/27/96 @ N.Y.
	9/25/96 vs. T.B. (0-2)
	9/28/96 @ T.B. (2-1)
Playoff Goal	Paz, 9/28/96 @ T.B. (1')
DI (f Cl ) \//:-	0/5/97 @ T.B. (2-1), 10/8/97 vs. T.B. (2-0) 
Caution	Clark, 4/13/96 vs. D.C. (39')
	Yeagley, 5/26/96 @ L.A. (23')
Multi Goal Gamo	McBride, 4/13/96 vs. D.C. (29',48')
	Buddle, 9/18/04 vs. N.Y.
	Thompson, 5/2/96 @ K.C.
3-Assist Game	
10-Save Game	Friedel, 9/21/96 @ N.E. (12 saves)
15-Save Game	None
Shutout	Oshoniyi, 4/13/96 vs. D.C.

### MISCELLANEOUS FIRSTS

4/27/96 @ New Yo	rk - SportsChannel Ohio
Local Home TV Broadcast	24/00 vs. N.E WSYX
National TV Broadcast	5/2/96 @ K.C ESPN2
Radio Broadcast4/13/96	vs. D.C WBNS 1460
Employee General Mananger,	Jamey Rootes - 7/7/95
Player/International Allocation	
Theophilus (Doc	
Draft PickBrian McBride - :	2/6/96 (No. 1 Overall)
International Friendly5/14/9	77 vs. Leeds United (2-1)
U.S. Open Cup Match7/7/9	
MLS Cup	11/23/08 vs. N.Y. (3-1)

### HOME FIRSTS

HOME FIRSTS	
Game	
Win	
Loss	
Tie	
Goal	Lee - own goal, 4/13/96 vs. D.C. (18')
Assist	McBride, 4/13/96 vs. D.C. (48')
Golden Goal	Warzycha, 3/25/00 vs. S.J. (101+)
	5/15/99 vs. N.E. (2-0)
Shutout	
Shutout by Opponent	6/30/96 vs. N.Y. (0-4)
Day Game	5/19/96 vs. COL (2-4)
Shootout	6/8/96 vs. K.C. (3-4)
Shootout Win	3/29/97 vs. COL (2-1)
Shootout Loss	
	, =, := ::::=: (= :)

### ROAD FIRSTS

Game	4/27/96 @ N.Y. (2-0)
Win	
	5/2/96 @ K.C. (4-6)
	Khumalo, 4/27/96 @ N.Y. (87')
	4/2/96 @ N.Y. (2-0)
	5/5/96 @ DAL (0-1)
Shootout	5/5/96 @ DAL (0-1)
	9/28/96 @ T.B. (2-1)
ridyon Loss	10/2/70 @ 1.0. (1-4)

### COLUMBUS CREW STADIUM FIRSTS

COLUMBOS CREW SIADIUM FIRSIS
Day of Construction 8/14/98
Game
Sellout
Crew Win/Shutout
Goalkeeper – Mark Dougherty
Goal
Crew Loss/Shutout by an Opponent
vs. T.B. (1-0 SO); Goalkeeper – Scott Garlick
Caution Kelderman, 5/15/99 vs. N.E. (15'-Hard Foul)
Ejection
Goal by Opponent
Open Cup Match
USSF Event
El Salvador U-17 Men (4-0)
World Cup Qualifier/Full International
CONICACAE: [:

### STARTING LINEUPS

SIAKIING LI	NEUPS
Crew	Mark Dougherty (GK), Mike Clark (D),
	Thomas Dooley (D), Mike Lapper (D),
	Matt Kmosko (M), Todd Yeagley (M),
	Andy Williams (M), Brian Maisonneuve (M),
	Billy Thompson (M),
	Jeff Cunningham (F), Stern John (F)
Revolution	Walter Zenga (GK), Brian Dunseth (D),
	Ted Chronopoulos (D), Dan Calichman (D),
	Paulo Dos Santos (M), Ivan McKinley (M),
	Edwin Gorter (M), Kris Kelderman (M),
	Johnny Torres (F), Joe-Max Moore (F),

## **CREW DRAFT HISTORY**

	Draft (Feb	<b>r I 3</b> . 6-7, 1996)		
Rd. Pos.	Overall	Player	Pos.	College
1 1	1	Brian McBride	F	St. Louis
2 1	11	Mark Watson	D	4
3 1	21	Billy Thompson	F	UCLA
4 1	31	Michael Clark	D	Indiana
5 1	41	Bo Oshoniyi	GK	So. Conn.
6 1	51	Brandon Ward	M	Indiana
7 1	61	Janusz Michallik	D	
8 1	71	Todd Yeagley	M	Indiana
9 1	81	Ramiro Corrales	D	-
10 1	91	Marcelo Carrera	M	-
11 1	101	Shane Battelle	D	St. Louis
12 1	111	Pete Marino	F	Brevard C.C.
13 1	121	Paul Young	M	Syracuse
14 1	131	Laurence Piturro	D	So. Conn.
15 1	141	Todd Haskins	M	N. Carolina
16 1	151	Manny Catana	M	Park College

### College Draft (March 4, 1996)

Rd.	Pos.	Overall	Player	Pos.	College
1	10	10	Mac Cozier	F	UNC-Charlotte
2	10	20	Ricci Greenwood	F	Seattle Pacific
3	10	30	Todd Miller	M	Westminister C

Rd. Pos.	Overall	Player	Pos.	Club/College		
1 10	10	Paul Caligiuri	D	UCLA		
2 3	13*	Michael Robles	M	Glendale C.C.		
2nd 10	20	Rob Smith	M	South Carolina		
3rd 10	30	Kevin East	GK	Keane		

\* Acquired from San Jose in exchange for Ramiro Corrales

# 1997 MLS DRAFTS College Draft (Feb. 1-2, 1997)

	Pos.	Overall	Player	Pos.	College
1	3	3	Rob Jachym	M	Hartford
2	3	13	John Smith	F	Rollins College
3	3	23	Todd DeNault	F	South Florida

### Supplemental Draft (Feb. 2, 1997)

Rd.	Pos.	Overall	Player	Pos.	Club/College	
2	3	13	Jason Farrell	M	Seattle Pacific	
3	8	28*	Billy Clifford	D	Charleston	

\* Tampa Bay sent its second pick of the third round of the 1997 Supplemental Draft (No. 28 overall) to Columbus for the Crew's third-round pick in the 1998 Supplemental Draft.

Pos. College

### **Waiver Draft**

Rd.	Pos.	Overall	Player	Pos.	Club/College
1			Mark Dougharty	CK	Tampa Bay

### 1998 MLS DRAFTS

- II		f. /:	0.1	10001
COIL	eae vr	aft (Jan.	JI.	1998)
ВЧ	Pos	Overal		Plaver

1	9	9	Jeff Cunningham	F	South Florida	
2	9	21	Andrew Gregor	M	Portland	
2	12	24*	Henrik Nebrilius	F	Tampa	
3	9	33	Nick Thesolff	M	UCLA	
* Cr	ew acquii	red the No.	24 overall college	draft pick	from D.C. in exch	ang
Crev	s second	d-round pick	of the 1999 Colleg	ge Draft.		

### Supplemental Draft (Feb. 1, 1998)

Rd.	Pos.	Overall	Player	Pos.	Club/College
1	12	12	Brandon Ward	M	Richmond (A-L)
2	9	21	Scott Cannon	D	Richmond (A-L)

## 1999 MLS DRAFTS College Draft (Feb. 7, 199

R	ld.	Pos.	Overall	Player	Pos.	College
- 1		9	9	Matt Chulis	D	Virginia
2		6	18*	Jeff Bilyk	M	Clemson
3		9	33	Randy Merkel	D	Maryland
*	Cre	ew obt	ained the No.	18 overall pick	from Miarr	ni in exchange for D/M Matt
K	mos	ko and	the Crew's 20	00 first-round col	lege pick (d	pick later sent to Kansas City
				to the table to the		

| Supplemental Draft (Feb. 7, 1999) | Rd. | Pos. | Overall | Player | Pos. | Club/College | Pos. | Pos. | Club/College | Pos. |

Waiver Draft (Nov. 24, 1999) Rd. Pos. Overall Player Pos. Club/College
4 9 9 Mario Gori D New Eng. (MLS)

### 2000 MLS SUPERDRAFT (FEB. 6, 2000)

Rd.	Pos.	Overall	Player	Pos.	Club/College
1	3	3*	TRADE		
2	9	21	Roland Aguilera	M	Tahuichi Acad.
3	9	33	Brian Winters	M	Portland
4	9	45	Christof Lindenmo	ayerF	Loyola College
5	9	57	Dominic Schell	Ď	Univ. of Mobile
6	9	69	PASS		

\* Dallas obtained the No. 3 overall pick from the Crew in exchange for forward Dante Washington. Colorado later obtained the No. 3 overall pick from Dallas in exchange for the No. 5 overall pick and Colorado's first-round SuperDraft pick in 2001.

### 2001 MLS SUPERDRAFT (FEB. 5, 2001)

Rd.	Pos.	Overall	Player	Pos.	Club/College
1	10	10*	Duncan Oughton	M/F	Cal St. Fullerton
3	3	27	Edson Buddle	F	Long Is. (A-L)
3	6	30	Kevin Adams	D	Joe Pub. (T&T)
4	3	39	McKinley Tennyso	n F	UCLA
5	3	51	Scott Powers	M	Brown Univ.
6	3	63	Phil Karn	F	Pittsburgh (A-L)
* C.	row trad	ad the third o	ick of the first round	I to D.C.	in overhange for th

pick and GK Tom Presthus.

### **2002 MLS DRAFTS**

DIS	persai	pratt (Jan.	. 11, 2002)					
Rd.	Pos.	Overall	Player	Pos.	Club/College			
1	7	7	Brian Dunseth	D	Miami (MLS)			
1	9	9*	Eric Denton	D	Tampa Bay (MLS)			
* C	* Crew traded a third-round pick (38th overall) in the 2002 MLS SuperDraft to L.A.							
in e	xchange	for the 9th p	ick.					

### Waiver Draft (Jan. 17, 2002)

Rd. Pos.	Overall	Player	Pos.	Club/College
1 4	4*	Chad McCarty	D	Tampa Bay (MLS)
* Columbus	traded a fifth	round pick (57th	overall) in	the 2002 MLS SuperDraft to
K.C. in exch	ange for the 4	Ith pick.		

### SuperDraft (Feb. 10, 2002)

- 15	u. Pos.	Overdii	ridyer	POS.	Club/ College
-1	8	8	Kyle Martino	M	Virginia
2	8	20	Jeff Matteo	M	St. John's
2	11	23	Jon Busch	GK	Hershey (A-L)
3	10	35	John Barry Nusum	F	Furman
4	. 8	47	Chris Leitch	D	North Carolina
5	2	51*	Christof Lindenma	yerM	Hershey (A-L)
6	7	67	Scott Leber	M/D	Stanford



	SuperDraft (Jan. 17, 2003)									
Rd.	Pos.	Overall	Player	Pos.	Club/College					
1	7	7	Diego Walsh	M	Southern Methodist					
2	7	17	TRADED *							
4	7	37	Michael Ritch	F	Auburn-Mongomery					
5	7	47	Guy Abrahamson	D/M	Rutgers					
6	8	58	Jake Traeger **	D	Ohio State					

Consisted its second-round pick [No. 17 overall] to New York in exchange for D Nelson Akwari and N.Y.'s second-round pick in 2004.
\*\* Crew traded its third-round pick [No. 27 overall] to Colorado for their third-round pick in 2004 and their 2003 sixth-round pick.

Suppl	lemental	Draft	(Feb.	28,	2003)

Rd.	Pos.	Overall	Player	Pos.	Club/College
1	7	7	lan Joy	M	Kidderminster (Eng.

### **2004 MLS DRAFTS**

SUP	ervra	rr (Jan. 10,	2004)		
Rd.	Pos.	Overall	Player	Pos.	Club/College
- 1	2	2	Chad Marshall	D	Stanford
2	2	12	Chris Wingert	D	St. John's
3	5	25	TRADED *		
4	2	32	Jamal Sutton	F	SW Missouri St.
5	1	41	Adom Crew	F	Brown
5	2	42	Luke Vercollone	M	Seton Hall
6	2	52	Matt Haefner	GK	Pennsylvania
		The street of the state of the	1 . 1	100 - 60	

\* Crew traded its third-round pick [No. 25 overall] to Colorado in exchange for 200: conditional draft pick that Columbus had sent to the Rapids in the Robin Fraser trade and also obtained the rights to defender Stephen Herdsman.

### **2005 MLS DRAFTS**

SuperDraft (Jan. 14, 2005)								
Rd.	Pos.	Overall	Player	Pos.	Club/College			
2	8	20	Marcus Storey	M	North Carolina			
2	11	23	Domenic Mediate	M	Maryland			
4	8	44	Knox Cameron	F	Michigan			

300	pieille	mai bran			
Rd.	Pos.	Overall	Player	Pos.	Club/College
1	8	8	Matt Oliver	D	Virginia
1	9	9	Bill Gaudette	GK	St. John's
2	8	20	Eric Vasquez	M	Central Florida (PDL)
3	8	32	Ryan Kelly	D	St. John's

# 2006 MLS DRAFTS SuperDraft (Jan. 20, 2006) Rd. Pos. Overall Player

1	3	3	Jason Garey	F	Maryland
1	9	9	Kei Kamara	F	Cal State Dominguez
2	1	13	Jed Zayner	D	Indiana
3	3	27	Brandon Moss	M	New Mexico
3	9	33	Dayton O'Brien	M/F	Memphis
4	2	38	Duke Hashimoto	M	Southern Methodist

Pos Club/College

Hills

### Supplemental Draft (Jan. 26, 2006)

	Rd.	Pos.	Overall	Player	Pos.	Club/College	
	1	3	3	Andy Gruenebaum	GK	Kentucky	
	2	3	15	David Chun	M	Southern Methodist	
	2	2	27	Land Danier		LIC Courte Dank and	

### **2007 MLS DRAFTS**

30 P	Soperbrail (Juli. 12, 2007)								
Rd.	Pos.	Overall	Player	Pos.	Club/College				
1	2	2	TRADED *						
2	2	15	Brad Evans	M	UC Irvine				
4	2	41	Aaron Chandler	F	San Francisco				
4	10	49	Ben Hunter	F	North Carolina				

\* Crew traded its first-round pick (No. 2 overall) to Chicago, along with F Ryan Coiner, in exchange for F Andy Herron.

### Supplemental Draft (Jan. 18, 2007)

Rd	Pos.	Overall	Player	Pos.	Club/College
2	2	15	Ryan Junge	D	Creighton
2	10	23	Tonci Skroce	M	Illinois-Chicago
4	2	41	Ted Niziolek	M	Seton Hall
4	11	50	Kevin Burns	M	Connecticut

### **2008 MLS DRAFTS**

Sup	SuperDraft (Jan. 18, 2008)								
Rd.	Pos.	Overall	Player	Pos.	Club/College				
1	6	6	Andy Iro	D	UC Santa Barbara				
2	6	20	George Josten	F/M	Gonzaga				
2	8	22*	Ricardo Pierre-Lo	uis F	Lee				
3	3	31*	Ryan Miller	D/M	Notre Dame				
4	6	48	Steven Lenhart	F	Azusa Pacific				

\* Crew acquired No. 22 and No. 31 overall picks from Dallas in ex-natural second and third round picks in the 2010 MLS SuperDraft.

Su	Supplemental Draft (Jan. 24, 2008)								
Ro	. Pos.	Overall	Player	Pos.	Club/College				
-1	6	6	Billy Chiles	GK	Towson				
2	6	20	Cory Elenio	M	Evansville				
3	6	34	Lukasz Tumicz	F	Rhode Island				
3	10	38*	Zola Short	M/D	Virginia				
4	6	10**	TRADED		0				

4 0 48\*\* IRADED

\*\* Crew acquired No. 38 overall pick from DC United, in exchange for D Marc Burch.

\*\*Crew traded No. 48 overall pick to Chicago, for the rights to D Leonard Griffin.

### **2009 MLS SUPERDRAFT**

Su	perDrai				
Rd	. Pos.	Overall	Player	Pos.	Club/College
- 1	15	15	TRADED*		
2	15	30	Paul Gerstenbe	rger D	Boston College
3	1.5	4.5	Alex Grendi	M	Pennsylvania

\*Crew traded its first-round pick (No. 15 overal) to New England in exchange for

### **2010 MLS DRAFTS**

Sup	erDrafi	t (Jan. 14,	2010)			
Rd.	Pos.	Overall	Player	Pos.	Club/College	
1	8	8*	Dilly Duka	M	Rochester	
1	12	12	Bright Dike	F	Notre Dame	
4	12	60	Kwaku Nyamekye	D	Harvard	
4	13	61*	Othaniel Yanez	M	Louisville	

4 15 61\* Othaniel Tanez M Louisville
4 15 63\* Shaun Francis D Lindsey Wilson (Ky.)

\* Crew acquired No. 61 overall pick from Chicago, as part of

\*\* Crew acquired No. 63 overall pick from L.A., as part of Stefani Miglioranzi trade.

Re-entry Process Stage One (Dec. 8, 2010)
Rd. Pos. Overall Player Pos.
1 10 Aaron Hohlbein D Club/College
Sporting Kansas City

# Re-entry Process Stage Two (Dec. 15, 2010) Rd. Pos.Overall Player Pos. Club/College 1 10 10 Jeff Cunningham F FC Dallas

### **2011 MLS DRAFTS**

Sup	erDra	ft (Jan. 13 <sub>,</sub>	, 2011)		
Rd.	Pos.	Overall	Player	Pos.	Club
1	12	12	Rich Balchan	D	India

Rd.	Pos.	Overall	Player	Pos.	Club/College	
1	12	12	Rich Balchan	D	Indiana	
1	15	15*	Justin Meram	F	Michigan	
2	10	28**	Cole Grossman	M	Duke	
3	12	48	Bernardo Anor	F	USF	
* C-		action of foreign	C 1 : f f	C+	The allower would will a seed	٠.

\* Crew acquired from S.J. in exchange for Steven Lennart
\*\* Crew acquired from PHI as part of Brain Carroll trade

# Supplemental Draft (Jan. 18, 2011) Rd. Pos. Overall Player Pos. Club/College 2 12 30 Ben Sippola M Butler 3 12 48 Andy Adlard M Indiana

# **ALL-TIME PLAYER REGISTER**

Abukusumo, Ubusuku - DEF, #4 Hometown: Albuquerque, NM

Register includes only players with at least one regular season appearance for the Crew or appeared in a Crew reserve game as a rostered member of the team. Players currently on the official Crew roster are not included.

Weight: 175

Born: March 24, 1977

Regular Season GP 1997 1 1998 7 1999 3 Totals 11 Playoffs	GS MI 0 19 3 30 1 10 4 43	0 0 0 0 0 0 0 0 0 0 0 0 0 0 0 0 0 0 0 0	A 0 0 0	PTS 0 0 0 0	SHT 0 0 0 0	SOG 0 0 0	BK 0 0 0	FC 0 3 4 7	FS 0 2 2 4	OF 0 0 0	CK 0 0 0	C 0 0 0	E O O O	
GP	GS MI 1 13	IN G 33 0	A 0	PTS O	SHT 1	SOG 1	BK 1	FC 3	FS 1	OF 0	CK 0	C	E O	
U.S. Open Cup GP 1998 2 1999 3 Totals 5 Acquired: Assigne Departed: Waived	GS MI 1 11 1 11 2 22 d to the Crev d on Nov. 23	11 0 15 0 26 0 w as a Pro	A 0 0 0 0 oject-40	PTS 0 0 0 0 player	GWG 0 0 0 on June	0	C 0 0 0 .	E 0 0						
Adams, Kevin Hometown: Ho	DEF, #29 pe Villag	e, Toba	go	Heig	ht: 5-9		Weig	ght: 1 <i>7</i>	0	Born	: May	20, 1	980	
Regular Season GP 2001 5 Acquired: Drafted Departed: Waived	GS MI 0 42 in the third re d on Nov. 10	2 0 ound (30t	A O h overc	PTS O all) of the	SHT 1 2001	SOG 0 MLS Supe	BK O erDraft a	FC 1 s a Junio	FS 1 r Interna	OF O tional.	CK 0	C 1	E O	
Aguilera, Rola Hometown: Sa	nd - MID, nta Cruz,	#7 Bolivia			Heigl	nt: 5-8		Weig	ght: 15	0	Bori	n: Dec	. 7, 1978	
Regular Season GP 2000 16 2001 2 Totals 18 U.S. Open Cup	GS MI 3 45 0 75 3 53		A 1 0 1	PTS 1 0 1	SHT 8 2 10	SOG 1 0 1	BK O O O	FC 16 3 19	FS 8 0 8	OF 0 0 0	CK 2 0 2	C 2 0 2	E O 1	
U.S. Open Cup GP 2000 3 Acquired: Drafted Departed: Traded	GS MI 2 17 in the secon- with a condi	77 1 d round (2	A O 21 st ov k in the	PTS 2 erall) of 2002	GWG 0 the 200 MLS Sup	O O MLS St	C 1 uperDraf New E	E O t as a Jur ngland a	nior Inter on May	national. 11, 200	2 for Joh	ın Hark	es.	
Akwari, Nelso Hometown: Ho	n - DEF, #1 ouston, TX	18			(UCL/ Heigl	A) nt: 6-0		Weig	ght: 18	80		Bor	n: Feb. 4, 1982	2
Regular Season GP 2003 11 2004 19 Totals 30 Playoffs		IN G 38 0 400 0 388 0	A 0 0	PTS O O O	SHT 1 0 1	SOG 1 0 1	BK 0 0 0	FC 7 19 26	FS 3 6 9	OF 0 0 0	CK 0 0	C 1 4 5	E O O O	
2004 GP	GS MI	IN G	A O	PTS O	SHT 0	SOG 0	BK O	FC 0	FS O	OF 0	CK 0	C	E O	
U.S. Open Cup GP 2003 1 2004 0 Totals 1 Acquired: From N Departed: Selecti	GS MI 0 15 0 0 0 15 N.Y., and a 3 ed by Real S	5 0 0 5 0 2004 sec	A 0 0 0 cond ro	PTS 0 0 0 und dra r fifth pi	GWG 0 0 0 ft pick, ir ck in the	0 0 0 exchang	C 0 0 0 ge for the pansion	E 0 0 0 e No. 17 Draft on	<sup>7</sup> pick in Novem	the 200 ber 19,	)3 Super 2004.	Draft.		
Armas, Steve - Hometown: Po	MID, #16 tomac, M	D			Heigl	(Mary	rland)	Weig	ght: 15	55	Borr	ı: Feb	. 3, 1977	
Regular Season GP 2000 4	GS MI		A	PTS O	SHT 4	SOG	BK O	FC 5	FS 2	OF 1	CK 0	C 2	E O	
U.S. Open Cup GP 2000 1	GS MI 0 24 as a Discove	IN G 4 0 ery Player	A O on June	PTS 0 ∋ 3, 20	GWG 0 00.	GWA 0	C	E O						
Armstrong, Ste Hometown: Co	phen - Mi pe Town,	ID, #34 South A	Africa		(Butle Heigl	er) nt: 5-10		Weig	ght: 17	75	Born	n: July	23, 1976	
Regular Season GP 2005 7 Acquired: Signed Departed: Waived	GS MI 2 24 by the Crew d on Nov. 13	on June	A 0 18, 20	PTS O O5.	SHT 5	SOG 1	BK O	FC 4	FS 3	OF 2	CK 0	C	E O	
Barclay, Devin Hometown: Ar Regular Season	- FWD/M	ID, #15 MD			Heigl	nt: 5-11		Weig	ght: 16	55	Borr	n: Apr	il 9, 1983	
					SHT	SOG	BK	FC	FS	OF	CK		E	

```
Barros Schelotto, Guillermo - MID/FWD, #7
Hometown: La Plata, Argentina
                                                                                         Height: 5-8
                                                                                                                                                Weight: 160
                                                                                                                                                                                     Born: May 4, 1973
                                            MIN G
                                                                                                                                  Е
                                                                                                                                                                         Born: Oct. 5, 1971
                                                                                                                                  Weight: 165
                           GS MIN G A PTS SHT SOG BK
10 844 0 0 0 4 1 0
                                                                                                                                                                         CK C
0 2

        Playoffs
        GP
        GS
        MIN
        G
        A
        PTS
        SHT
        SOG
        BK
        FC

        1996
        1
        0
        20
        0
        0
        0
        0
        0
        0
        0
        0
        0
        0
        0
        0
        0
        0
        0
        0
        0
        0
        0
        0
        0
        0
        0
        0
        0
        0
        0
        0
        0
        0
        0
        0
        0
        0
        0
        0
        0
        0
        0
        0
        0
        0
        0
        0
        0
        0
        0
        0
        0
        0
        0
        0
        0
        0
        0
        0
        0
        0
        0
        0
        0
        0
        0
        0
        0
        0
        0
        0
        0
        0
        0
        0
        0
        0
        0
        0
        0
        0
        0
        0
        0
        0
        0
        0
        0
        0
        0
        0
        0
        0</td
Becerra, Ivan - FWD, #19
Hometown: Los Angeles, CA
                                                                                         (UC Santa Barbara)
Height: 6-2
                                                                                                                                              Weight: 190
                                                                                                                                                                                   Born: May 22, 1984
Hometown: Los Angeres, var.
U.S. Open Cup

GP GS MIN G A PTS GWG GWA C
2006 1 1 90 1 0 2 1 0 0
Acquired: Drafted in the third round [No. 27 overall] of the 2006 Suppleme
Departed: Waived on March 1, 2007.
Bisaku, Leonard - MID, #21
Hometown: Zagreb, Croatia
Regular Season
                                                                                                                                  Weight: 160 Born: Oct. 22, 1974
                                                                                        Height: 5-10
Hometown: Zagreb, Craina Regular Season SP CK C E 2006 7 4 336 1 0 2 6 3 0 11 7 0 1 2 0 Acquired: Signed by the Crew on April 4, 2006. Departed: Waived on Aug. 18, 2006.
Bliss, Brian - DEF, #8
Hometown: North Royalton, OH
                                                                                        (Southern Connecticut St.)
Height: 5-8 Weight: 150
                                                                                                                                                           Born: Sept. 28, 1965
Bonseu, Tenywa - DEF, #30
Hometown: Kampala, Uganda
                                                                                         (Martin Methodist, Tenn.)
Height: 6-1 Weight: 168
                                                                                                                                                            Born: Sept. 28, 1976
                           GS MIN G A PTS SHT SOG BK FC FS 24 2,160 0 3 3 6 1 2 21 8
                                            MIN G
180 0
                                                                                       SHT SOG BK FC FS OF
Brunner, Eric - DEF, #23
Hometown: Dublin, OH
                                                                                         (Ohio State)
Height: 6-4
                                                                                                                                   Weight: 170
                                                                                                                                                                         Born: Feb. 12, 1986
                GP
25
14
39
                                                                                                                                  FC
20
6
26
 2009
2010
Totals
U.S. Open
```

Buddle, Edson - FWD Hometown: New Ro	, #12 chelle, I	NY			(State Heigh	Fair Co t: 6-1	c, MO)	Weig	ht: 17	0	Born	: May	21, 1981
Regular Season GP GS 2001 17 5	MIN 556	G 3	A 2	PTS 8	SHT 24	SOG 12	BK O	FC 9	FS 2	OF 5	CK 0	C	E O
2001 17 5 2002 21 13 2003 21 16 2004 24 20 2005 23 21 Totals 106 75	1304 1509 1721 1762	9 10 11	5 4 2 2	23 24 24	51 59 65	19 26 31	0 0	27 24 47	15 20 33 30	11 21 17	0	2 2 3	0
2004 24 20 2005 23 21 Totals 106 75	1762 6852	9 42	2 15	20 99	70 269	24 112	0	28 135	30 100	18 72	1 2	0 7	0
Playoffs GP GS	MIN	G 0		PTS	SHT 3			FC 3 7		OF 0 2			E
GP GS 2001 2 0 2002 3 3 2004 2 1	31 244 96	1	A 0 2	0 4 2	8	SOG 0 5 2	BK 0 0		FS 0 2	2	CK 0 0	C 0 0	E 0 0 0
U.S. Open Cup	96 371	2	0 2	2 6	15	7	0	3 13	3	3	0	1	0
GP GS 2001 1 0 2002 2 1	MIN 20 111	G 0 1	A 0 1	PTS O 3	GWG 0 0	GWA 0 1	C 0 1	E 0 0					
2001 1 0 2002 2 1 2003 1 1 2004 2 2 2005	75 187	2	0	4 2 NOT PI	0 0 LAY	0	0	0					
Acquired: Selected in th	393 e third rou	4 und (No	1 5. 27	9 overall)	O of the 2	1 001 MLS	2 SuperDro	1 oft.					
Departed: Traded to Ne Departed: on March 28 Burch, Marc - DEF, #	, 2006.	readle	Gave	n ana n	(Mary		Leirch						
<b>Hometown: Cincinno</b> Regular Season	ıti, OH	_		DTC	Heigh	t: 6-2	DIK		ht: 19			: May	7, 1984
GP GS 2006 7 5 Acquired: From Los Ang	MIN 479 eles, in ex	G 0 cchange	A 1 e for th	PTS 1 ne Crew	SHT 2 v's secon	SOG 0 d-round p	BK O oick in the	FC 12 2007 <i>I</i>	FS 7 WLS Su	OF 1 oplemento	CK 7 al Draft o	O on July 1	0 1, 2006.
Departed: Traded to D.C Busch, Jon - GK, #1	C. United,	in exch	hange	for D.C	(Nort	al third-ró h Carol	und pick ina - Ch	in the 20 arlotte	008 MI e)	S Supplei	mental [	Oralt, on	April 4, 2007
Hometown: Albany, Regular Season		SHTS	5 9	SVS	Heigh	t: 5-10		Weig PKC	ht: 16		Born	_	ist 18, 1976 HU
2002 14 13	MIN 1,236 2,194	SHTS 80 144	6	5VS 53 104 132	C/P 55 88	GA 15 35	GAA 1.09 1.44 1.07	0/3	2 8	W-L-T 8-3-2 9-8-6		2	
2003 24 24 2004 29 29 2005 9 9 2006 8 8	2,194 2,610 765 715	169 50 45	- 3	32 34 34	124 0 0	31 14 9	1.07 1.65 1.13	6/1 0/1 0/1	0	12-5-12 3-5-1 3-3-2		3	0
Iotals 84 83 Plavoffs	7,520	488	3	367	267	104	1.24	14,	/17	35-24-2	!3		5
GP GS 2002 5 5 2004 2 2 Totals 7 7	MIN 470 180	SHTS 27 8	5 2	SVS 21	C/P 15 6	GA 5 2 7	GAA 0.96 1.00	0/1	∋/A 0 0	W-L-T 2-1-2 0-1-1		) 1 0	⊣U
Totals 7 7 U.S. Open Cup GP GS	650	35	2	27	21 GA		0.97	0/	0	2-2-3		i	
2002 4 4 2003	MIN 379	REC 4-0	19	SVS DID N	GA 16 OT PLAY	GAA 3	SO 0.71	PKG/A	1/1				
2002 4 4 2003 2004 2 2 2005 2006	195	1-1	16	DID N	13 ∩t play	DUE TO	1.50 INJURY	0	0/0				
Acquired: Selected in th	574 e second	5-1 round (	35 [No. 2	23 over	29 all) of the	DUE TO 6 2002 A	0.94 ALS Super	2 Draft.	1/1				
Departed: Waived on N Butler, Freddie (Altin	nont)-M		14		(New	Hamps	shire)						
Hometown: Brookly Regular Season GP GS	n, NY MIN			PTS	Heigh	t: 5-10		Weig	ht: 15		Born		21, 1968 F
1997 1 1 Acquired: Obtained in a	45 trade with	G 0 the Sc	A O on Jose	O Clash	SHT 0 on Nov.	SOG 0 6, 1996	BK 0 in excho	o inge for	FS 0 Mac C	OF 0 ozier.	0	0	0
Departed: Left the Crew of Caligiuri, Paul - DEF,	#5		/ to j	oin the J	(UCLA	.)							
Hometown: Walnut, Regular Season	Califor	<b>nia</b> G	٨	pTC	Heigh	t: 5-10		Weig	ht: 17		Born	: Marc	h 9, 1964
1996 22 21 Playoffs	1,869	3	A 2	PTS 8	SHT 15	SOG 5	BK O	24	22	OF 1	1	0	ì
GP GS	MIN 270	G 0 the first	A 0	PTS O	SHT 2	SOG 1 of the 10	BK 1 06 MIS 9	FC 8	FS 8 antal Dr	OF O	CK 0	C 2	E 0
Acquired: Drafted by the Departed: Reallocated to		xchang	ge for	future co			Narch 23	, 1997.	ui Di				
Cameron, Knox - FW Hometown: Bronx, I Regular Season	NY #18				(Mich Heigh	f: 6-3		Weig	ht: 20	)1	Born	: Sept	17, 1983
GP GS 2005 20 9 2006 10 3	MIN 804 355	G 4	A 1 0	PTS 9	SHT 15	SOG 7	BK O	FC 16 8	FS 7 3	OF 6 4	CK 1	000	E 0 0
Totals 30 12 U.S. Open Cup	1159	4	Ĭ	9	18	8	Ō	24	10	10	1	0	0
GP GS 2005 1 1 2006 1 1	MIN 120 79	G 0 0	A 0 0	PTS O O	GWG 0 0	GWA 0 0	0	E 0 0					
Totals 2 2 Acquired: Selected in the	199 fourth rour	0 nd (No.	0 . 44 c	O overall) o	0	0	0	ő					
Departed: Contract expi	#7	ec. 31,	2006	).	(Evan	sville)			L. 1-				00.1070
Hometown: Evansvi Regular Season GP GS	MIN	G	A	PTS	Heigh SHT	sog	BK	FC	<b>ht: 17</b> FS	OF	CK	C	<b>22, 1968</b>
1998 1.5 9	750	Ō	A 3	3	2	0	0	6	9	1	0	0	0
U.S. Open Cup GP GS	MIN	G	A 0	PTS	GWG	GWA	С	F					

GP GS MIND G A PTS SHT SOG BK FC FS OF CK C E 100 1 10 380 2 12 17 0 1 10 380 2 18 1 0 1 0 1 0 0 1 0 1 0 0 0 1 0 1 0 0 0 1 0 0 1 0 0 0 0 1 0 0 0 0 1 0	Carrera,	Marc	elo - N	NID, #2	2				u-1-1	4. F. C		VAT.	alas T	60	P-	m. Oct. 1.1
CFP   CSS   MIN   G   A   PTS   SHT   SOG   BK   FC   FS   OF   CK   C   E	Regular Ser	ason GP		MINI	G 4	A	PTS	SHT	SOG	BK	FC 1.5	FS	OF	СК		
CFP   CSS   MIN   G   A   PTS   SHT   SOG   BK   FC   FS   OF   CK   C   E	1997 1998 Totals	20 16	14	393		2 3 7	8	26 17 69	11 6	1	20 10 45	25 8 60		27 18	0	0
aber Cup	Playoffs			MIN		- 1		SHT		BK			OF		CC	Е
Duthled by the claw in the 10 town of 10 st overall of the 1996 MIJS Dafet.	1997 Totals	1 4 Cup	0 2	19		Ö	0		1 2	0		0 5	2	Ö	0	0
Worked on Cct. 31, 1998.	998 cquired:	1 Drafted	0 I by the	25 Crew in	the 1	A O Oth rou	0	0	0	0	Ō					
Season   GP   GS   MIN   G   A   PTS   SHT   SOG   BK   FC   FS   OF   CK   C   E	Departed: Carroll, I	Waive Brian	d on Oo - MID,	et. 31, 1 #16	998.			(Wal	ke Fores	st)						00.000
GP GS MIN G A PTS SHT SOG BK FC FS OF CK C E	Regular Se	ason ' GP	GS	MINI	G	A		SHT	SOG	BK		FS	OF		′	E
GP GS MIN G A PTS SHT SOG BK FC FS OF CK C E	2008 2009 2010	26 28	26 27	2692 2293 2390	3 0	0	1	9 7	1	0	16 28	11 9	0	0		0
2	otals Playoffs 2008	GP	ĢS	MIN	G				SOG	BK	FC	FS	OF.	CK		E
See No.   See	2006 2009 2010 otals	2		180 204	0		0		0	0	2	1	0	0	2	0
3 3 300 0 0 0 0 0 0 1 0 0 1 0 0 0 0 0 0	J.S. Open 2008	Cup GP	GS	MIN	G	Α	PTS	GWC	GWA	С	Е					
A   Alex   Pineda - MID   #23   Rown: Santa Cruz de Yojoa   Honduras Height: 5-8   Weight: 150   Born: Dec. 19, 1969	009 010 otals	3 5	3 5	300 490	0	0	0	0	0	1	0					
Season	cquired: eparted:						e for K , .2010	ei Kamaro O in excho	a, on Nov ange for c	7. 26, 20 1 second	007 round p	ick in 20	11 Sup	erDraft.		
Description   Color   Color	Chacon, Hometov Legular Se	wn: So ason	anta C	ruz de	Yojo	a, Ho		_								969
1	2003 J.S. Open	8 Cup		325	0		2	8	5	0	FC 2	FS 2	OF O	CK 0	0	E O
Company   Comp	003 cquired:	1 From L	0 os Angel	40 les on Ju	0 ly 31,	2003	for a 1	0	0	0 aft condi	E O tional pi	ck.				
Season   GP   GS   MIN   G   A   PTS   SHT   SOG   BK   FC   FS   OF   CK   C   E	handle	r, Aar	on – M	ID/FW			(Sa	n Franc	isco)		Wei	aht: 16	.0	Borr	n: Oct	3 1083
Appendix   Indiana   Ind	egular Sei 2007	GP 0	GS 0	MIN	G	A	PTS	-	SOG	BK O	FC	_	OF	СК		Е
Matt - DEF, #3   Continue   Matt - DEF, *3   Continue	*Only app Acquired:	eared Selec	n reserv	e games e fourth	round		- 1									
Seaso   GF   GS   MIN   G   A   PTS   SHT   SOG   BK   FC   FS   OF   CK   C   E	hulis, N	latt - vn: C	DEF, #	5				(Virg	jinia) ht: 5-10	)	Wei	ght: 15	5	Borr	n: Aug	g. 29, 197
10   5   425   0   0   0   0   0   0   12   5   0   0   3   0	egular Sei 999	aso		MIN	G	A	0	SHT	SOG 0	BK O	FC 4	FS	OF	CK 0	C	E O
Company   Comp	000 otals cquired:	10 Drafted	5 by the	425 Crew in	0 the fir	0 st roun	0	0	0	0	12	5 raft.	0	0	3	
Section   GF   GS   MIN   G   A   PTS   SHT   SOG   BK   FC   FS   OF   CK   C   E   27   27   27   27   279   1   3   13   4   2   31   27   1   0   5   2   31   28   2.484   1   2   4   6   4   2   34   28   4   0   3   0   0   30   0   2.558   0   3   3   7   3   2   5   3   24   2   2   0   3   0   30   2.558   0   3   3   7   3   2   5   3   24   2   0   3   0   288   28   2.448   0   3   3   12   5   3   3   41   22   1   0   6   0   0   25   2   28   28   2.488   0   1   1   0   0   0   3   28   25   5   5   0   7   0   0   0   2   2   2   2   2   2   2	lark, M	ike - I	DEF, #3	3		1.		(Indi	ana)		144-1	abe 10	0	P		16 1070
31	lometov legular Sei	ason GP		MIN	G	A		SHT	SOG	BK	FC			CK		1 - 12
GP GS MIN G A PTS SHT SOG BK FC FS OF CK C E 3 3 3 264 0 1 1 0 0 0 3 1 0 0 0 0 4 4 360 0 1 1 0 0 0 9 4 0 0 0 0 5 5 5 450 0 0 0 1 0 0 10 4 0 0 1 0 5 5 5 413 0 0 0 1 0 0 1 3 0 0 0 2 0 2 2 180 0 0 0 0 0 0 0 6 3 0 0 2 0 3 3 202 0 0 0 0 0 0 6 3 0 0 2 0 22 22 1,869 0 2 2 2 2 0 1 36 12 0 0 6 0	997 998 999	31 30 30	28 30	2,48 2,57 2,55	4 1 1 0 8 0	2 2 3			4	2	34 41	28 34 24	1	0	3	1
GP GS MIN G A PTS SHT SOG BK FC FS OF CK C E 3 3 3 264 0 1 1 0 0 0 3 1 0 0 0 0 4 4 360 0 1 1 0 0 0 9 4 0 0 0 0 5 5 5 450 0 0 0 1 0 0 10 4 0 0 1 0 5 5 5 413 0 0 0 1 0 0 1 3 0 0 0 2 0 2 2 180 0 0 0 0 0 0 0 6 3 0 0 2 0 3 3 202 0 0 0 0 0 0 6 3 0 0 2 0 22 22 1,869 0 2 2 2 2 0 1 36 12 0 0 6 0	2000 2001 2002	28 25 21	28 25 19	2,44 2,28 1,59	8 0	1	3	12	5	3 3	41	22 25	1	0		0
3 3 264 0 1 1 0 0 0 3 1 0 0 0 0 0 5 4 3 0 0 0 0 0 5 5 5 4 5 0 0 0 0 1 0 0 0 0 0 0 0 0 0 0 0 0 0 0	2002 2003 Totals Playoffs	29 221	29	2,67	30	1	1	10	2		44	22	2 17	0	5	1
22 22 1,609 0 2 2 2 0 1 30 12 0 0 0 0 0 0 0 0 0 0 0 0 0 0 0 0 0 0		3	3	MIN 264 360		A 1	PTS 1					1		0		
22 22 1,609 0 2 2 2 0 1 30 12 0 0 0 0 0 0 0 0 0 0 0 0 0 0 0 0 0 0	1996 1997 1998 1999 2001	5 5 2	5 5 2	450 413 180	000	000	0 0	1	0	0	10 3 6	4 0 3	0	0	1 2 2	0 0
GP GS MIN G A PTS GWG GWA C E 4 4 382 0 0 0 0 0 0 0 0 0 0 0 0 0 0 0 0 0 0 0	2001 2002 otals J.S. Open	3 22 Cup		1,00		0 2				0		0	0	0		0
3 3 300 0 0 0 0 0 0	1000	GP 4 3	GS 4 3	MIN 382 240	G 0 0	A 0 2	PTS 0 2	GWC 0 0	GWA 0 0	C 0 0	E 0 0					
3 3 300 0 0 0 0 0 0 0 0 0 0 0 0 0 0 0 0	1999 2000 2001 2002 2003	3 4	4	300 300 319	000	000	0000	000	0	1	0					
d: Selected by the Crew in the fourth round (31st overall) of the 1996 Inaugural MLS Draft.	2003 Totals Acquired: Departed:	Selec	i8 ted by th	1,63 ne Crew	in the	fourth	0 2 round	0 0 (31st over	0 0 rall) of the	1	0	MLS Dro	aft.			

ner, Ryan - F metown: Alis	WD, # o Viej	99 o, CA			(San Heig	Diego ht: 6-1	)	Weig	ht: 185		Born:	Sept.	7, 19	979
ular Season GP 06 6	GS 4	MIN 282	G 0	A 1	PTS 1	SHT 8	SOG 4	BK O	FC 3	FS 7	OF 3	CK 0	C 0	E 0
Open Cup GP 06 1 uired: Signed	GS 0	MIN 21	G	A 0	PTS O	GWG 0	GWA 0	C 0	E O					
arted: Iraded	with the	Crew's	first rou	and c				erDraft to	Chicag	o for Ar	ndy Herror	n on Jar	. 12,	2007.
rier, Mac - FV metown: Ord ular Season GP	inge P	ark, F			Heig	C-Charl	SOG		ht: 16		Born:			
6 13	by the C	MIN 149 Crew in	G 0 the firs	A 0 t rour	PTS 0 nd (10th	SHT 2 overall)	1 of the 19 for Freddi	BK 0 96 MLS	FC 6 College	FS 3 Draft.	OF 3	CK 0	0	E 1
Brito, John - I			404. 0	, 17	(Sou		Connetic	ut St.)			n: Dec. (	3, 196	8	
Season GP 8	GS 8	MIN 656	G	A 1	PTS 3	SHT 3	SOG	BK O	FC 10	FS 5	OF O O	CK 1	C 2 7	E 0 0
) 20	17	1,466 48 2,170	0	1 0 2	1 0 4	4 1 8	1 1 3	0	30 3 43	19 0 24	0	14 0 15	7 0 9	0
S	GS 5	MIN 395	G	A 2	PTS 2	SHT	SOG 0	BK O	FC 10	FS 2	OF 0	CK 2	C	E O
Open Cup GP 2	GS 1	MIN 107	G	A 0	PTS O	GWG	GWA 0	C	E O					
2 2 3 ired: Selected	1 2 by the C	66 173 Crew in	0 0 the sec	0	0 0 round (1	0 0 21st over	0 0 all) of the	0	0	lemento	ıl Draft.			
arted: Waived nton, Eric - Di netown: Ma			)1.			(Sant	a Clara	)	14/-!-	La. 15	_	D		
ular Season GP		MIN	G	A	PTS	SHT	sog	BK	FC 27	ht: 15 FS 22	OF	CK 18	C C	5. <b>8, 1</b>
offe	GS 22 25 16 96	1875 2336 1310 8519	1 2 0 4	4 1 2 12	6 5 2 20	8 10 4 35	4 7 2 20	0 1 0 3	31 17 102	25 10 85	0 0 3 4	2 0 38	7 4 19	0
GP )2 5 ls 5	GS 5 5	MIN 470 470	G 0 0	A 0 0	PTS O O	SHT 2 2	SOG 1 1	BK O O	FC 6 6	FS 4 4	OF 1 1	CK 0 0	C 1	E 0 0
Open Cup GP 2 4 3 1 4 2	GS 3	MIN 310 90	G 0 0	A 0	PTS O	GWG	0	C	E 0 0					
1 2 7	5	102 502	0	000	0	0	0	0	0					
ired: Selected irted: Waived	on Feb.	9, 200	15.	9 OV	erail) or	irie 200.	Z IVILO DIS	persur L	idii.					
i <b>etown: Mis</b> ar Season	sion V	iejo, C		Α	PTS	SHT	Heigh SOG	nt: 6-1 BK	FC		g <b>ht: 170</b> OF	CK		n: Ma
GP 7 15 8 23 9 25 s 63	GS 15 23 19 57	MIN 1,310 2,008 1,697 5,015	4 1 0 5	1 2 1 4	PTS 9 4 1 14	26 21 10 57	15 9 5 29	0 1 1 2	FC 15 20 13 48	FS 17 13 18 48	0 0 2 2 2	0000	C 0 2 1 3	E 0 0 0
7 4	GS 4	MIN 360	G	A 1	PTS 3	SHT 4	SOG	BK O	FC 4	FS 10	OF 0	CK 0	C 2	E 0
s 10	5 0 9	450 6 816	0 2	0	0 5	0 6	0 2	0	1 0 5	0 17	0	0	0	0
Open Cup GP 3 2	GS 3	MIN 249	Goo	A 0	PTS O	GWG	0	Co	E O					
5 ed: Allocated ed: Traded to	4 I to the (	113 362 Crew on	0 0 May	0 0 3, 19	0 0 997. ander M	0 0 Nika Dubi	0 0	0 0	0 0					
gherty, Mar letown: Cup	k - GK	, #1	inge io	. uel	CHUCI IV	and Dull	(Fres	no St.) nt: 6-2	_500.	Wei	ght: 19	0	Bor	n: No
ar Season GP	GS	MIN	SHTS 78	ò	SVS 49	C/P 29	GA	GAA	PK/	G/A	SOC /A	W-I		SHU
31 25 25 26 69	11 31 25	989 2,745 2,269 100	78 152 170 6		106	29 104 69 0	21 35 46 1	1.91 1.15 1.82 0.90	4/ 6/ 0/	4 4 6 0 /14	6/9 16/41 NA NA 22/50	4-6 18-1 10-1 1-0-0	2 2-3	6 3 0 10
offs		100 6,103 MIN			5 271 SVS 17	0 202 C/P 20	103 GA 7	0.90 1.52 GAA			22/50 SOG/A 0/0	1-0-0 33-3 W-L 3-2		10 SHU 2
Open Cup		MIN 450 MIN	SHTS 27 REC					GAA 1.40 SO	O/ PK	G/A 0	0/0	3-2		2
08 1 09 3 01 2 ls 6	1 3 2 6	MIN 90 270 180 540	REC 1-0 2-1 2-0 5-1	5 12 4 21	T SVS	GA 5 7 2	GAA 0 4 2	SO 0.00 1.33 1.00 1.00	1 1 0 2	0/0 0/0 0/0 0/0				
	1	F 40	F 1	0.1		14	6	1.00	2	0/0				

haney, M metown:	ike - DEI San Die	F/MID, a	#15				(Neve	ada-La nt: 5-11	s Vega	ıs) Weig	ht: 16	5	Borr	n: April	5, 1974
ular Season GF 00 20 01 25 ls 45	GS 14 25 39	MIN 1,205 2,164 3,369	G 5 1	A 2 2 4	PTS 4 4 8	SHT 13 11	SOG 8 5	BK 0 0	FC 18 35 53	FS 16 30 46	OF 3 6	CK 0 0	C 1 2 3	E 0 0	
ls 45 roffs GF 01 2		3,369 MIN 103	9 2 G 0	4 A O	PTS O	24 SHT	13 SOG	O BK O	53 FC 3	46 FS 3	9 OF	O CK O	3 C 0	O E O	
. Open Cup	GS 2	MIN	G	A	PTS 2	GWG	GWA 0	C	E 0 0	3	2	U	U	0	
00 3 01 3 ls 6 uired: Acqu	3 5 ired in a t	188 245 433 rade from	0 1 N.Y.	0 0 in excl	0 2 hange f	0 0 or defend	Ö O er Thoma	0 1 as Dooley	ō	28, 20	00.				
nseth, Bri metown:	an - DEF	F. #13	:. 31,	2001			(Cal S	State Fu	llerto	n) Weig	ıht: 18	30	Bor	n: Marc	h 2, 1977
ular Season GF 02 27 03 19	GS 26 17	MIN 2,436 1,589	G 0	A 1	PTS 1	SHT 7 8	SOG 4 4	BK 1 0	FC 31 28	FS 13 9	OF 0	CK 0	C 5	E O	
ls 46 offs GF	43	4,025 MIN	) I	2 3 A	4 5 PTS	15	8 SOG	1 BK	59	22 FS	0 0 OF	0 0	6 11	0 0	
Open Cup		470 MIN	G O G	0 A 0	O PTS	SHT 2 GWG	0 GWA	î C	FC 11	4	o.	CK 0	C	E O	
)2 4 )3 1 ls 5 uired: Selec	4 1 5 cted by the	379 90 469 Crew in	G 0 0 the fir	0 0 st roun	0 0 0 d (7th c	0 0 0 overall) of	0 0 0 the 2002	1 0 1 2 MLS Di	E O O O ispersal [	Draft.					
ock, Ansil netown:	- DEF/A	AID, #13	3	1, 200	3 tor a		.S Superl ugustin it: 5-11			dratt pick		Bori	n: Ma	rch 17, 1	1969
ular Season GF 97 26	GS 21	MIN 1,856	G l	A	PTS 2	SHT	SOG 1	BK !	FC 38	FS 31	OF 2	CK 0	C 4	E 1	
GF 27 26 28 28 29 28 20 19 21 15 31 11	21 27 20 18 6	2,409 1,908 1,679 725 8,577	3 3	8 3 2 0	8 9 4 2	12 16 16 3	4 9 8 2	0 2 0	44 40 37 16 175	24 32 35 16 138	4 4 0 3	3	4 2 5 3	0 0 0 1	
roffs		MIN	7 6 G O O	13 A	25 PTS	56 SHT	SOG	BK	FC 4	FS 8	OF O	4 CK 0	18 C	2 E O O	
77 3 28 5 29 4 20 2 20 2	3	261 443 284 100 1,088	0	3 1 0 5	3 3 0 7	3 0 5	1 2 0 4	0	8 10 5 27	9 4 2 23	0000	3 0 0 3	C 0 2 0 0 2	0	
Open Cup GF	GS 3	MIN 292	G	A	PTS O	GWG 0	GWA 0	C 3	E O						
99 3 00 2 01 1	3 1 0	247 120 5	0	0	3 0	0 0	000	0	0						
	ned as a aived on Jo		Playe 001.	er on M	Varch 3	1, 1997.	0	4	0						
nio, Cory metown: ular Season	- MID, # Ann Arl						(Evan Heigh	sville) it: 6-1			ght: 16	5	Bor	n: Aug.	14, 1986
GF 08 1 09 1 ls 2	GS 0 0 0	MIN 9 17 26	G 0 0	A 0 0	PTS O O O	SHT O O O	SOG 0 0	BK 0 0 0	FC 0 0 0	FS 0 0 0	OF 0 0	CK 0 0	C 0 0 0	E 0 0	
Open Cup GF 09 1 uired: Sel	1 ected in th	MIN 86 ne second	G 0 round	A 0 1 (No.	PTS 0 20 ove	GWG 0 rall) of the	GWA 0 2008 A	C 1 ALS Supp	E O	l Draft					
ott, Simo metown:	n - MID,	#7			4	Waiel	·· 6-0	(Star	nford)	ght: 18	5	Ro-	ar lu-	ie 10, 19	07/
ular Season GP	GS	MIN	G	А	PTS	SHT	sog	ВК	FC.	FS	OF	СК	_	Е	7/4
04 27 05 32 ls 59		2353 2880 5233	0	10 11 21	13 23	18 31 49	4 9 13	1 0 1	28 26 54	29 27 56	2 1 3	87 66 153	3 5 8	0	
GF 04 2 . Open Cup GF	2	MIN 153	G	A 0	PTS O	SHT 2	SOG 1	BK O	FC 1	FS 3	OF 0	CK 7	C	E O	
GF 04 1 05 1 ls 2	GS 1 1	MIN 105 74 179	G 0 0 0	A 0 0	PTS 0 0	GWG 0 0	GWA 0 0	000	E 0 0						

- 1	Evans, B Hometo	wn: Pl	MID, # hoenix	3 , AZ					(UC Ir Heigh	vine) it: 6-1		Wei	ight: 16	0 Borr	n: Ap	oril 20	, 1985
	Regular Se 200 <i>7</i> 2008	GP 4	GS 1	MIN 108 1756	G 0 5 5	A 1	PTS 1 11	SHT 2 37	SOG	BK O O	FC 1	FS 1 13	OF 0 2 2	CK 0 0	C 0 3	E 0	
Ţ	Totals Playoffs	26 30 GP	18 19 GS	1864 MIN	5 G	2	12 PTS	39 SHT	13 14 SOG	o BK	12 13 FC	14 FS	2 OF	0 CK	3 3 C	Î	
i	2008 J.S. Oper	4	GS GS	360 MIN	1	A 0	2 PTS	5 GWG	2 GWA	0 C	3 E	2	0	0	ĩ	E 0	
- 2	2007 2008 Totals	2	1			LAY DI	JE TÖ II	VJURÝ O O	0	0	0						
A	Acquired: Departed:	Drafted	d by the ed by Se	Crew in	the se	conď r	ound (N	√o. 15 ov	erall) of t	he 2007 2008.		Oraft.					
- 1	Farrell, . Hometo Regular Se	wn: Se			#12			(Seat	tle Paci Heigh	fic) it: 5-10	0		Weig	ht: 17	О	Во	rn: Dec. 31,
	1997 1998 1999	GP 18 28 28	GS 10 24 20	MIN 1,026 2,002 1,725	G 5 2 2 5 5 1	A 3 10	PTS 7 20	SHT 24 31	SOG 8 12	BK O O	FC 11 24	FS 10 15	OF 4 3	CK 0 12	C 0 0	E 0 0	
2	1999 2000 Totals	28 24 98	20 13 67	1,725 1,257 6,010	5 1 7 3 11	3 2 18	5	24 25 104	16 9 45	0000	24 22 14 71	8 12 45	6	14 2 28	1 4	0000	
F	'layotts	GP 3 5	GS 3	MIN 250	G 2	A	PTS 5	SHT 8	SOG 4	BK O	FC 3	FS 2 3	OF 2	CK 0	4 C 0	E O	
	1997 1998 1999	5	5 0	416 80 746	1 0 3	0 2	3 0 8	5 2 15	2	0000	6 2 11	3 0 5	2 0 4	1 5	2 0 2	0000	
l	Totals J.S. Oper	13 Cup GP	GS GS	MIN	3 G 0	A 0	PTS	GWG	6 GWA	0	E O	3	4	J	2	0	
- 2	1998 1999 2000	GP 3 2 3	2 3	166 165 300	1	0	0 2 3	1	000	0000	000						
F	otals Acquired: eb. 19,	1998 fro	om Ćhic	ago in e	xchan	ge for	Frank K	13th ove lopas.	O rall) of the	e 1997	MLS Su	pplemen	tal Draft; I	Lost to (	Chicas	go in th	e Nov. 6, 1
F	Fraser, F	Contract	DEF,	44	5. 31,	2000	).		da Inte		nal)						17.00
R	Regular Se	wn: Do cason GP	enver,	MIN 2520	G	A 0	PTS O	SHT	Heigh SOG 0	BK 0	FC 37	FS	OF 0	<b>5</b> CK 0	<b>Bo</b> C 3	rn: De	ec. 17, 1966
Ţ	2004 2005 Totals	28 29 57	GS 28 29 57	2520 2607 5127	G 0 0	0	0	1 0 1	0	0 4 4	37 31 68	6 8 14	0	0	3 7 10	0	
F 2	Playotts 2004	GP 2	GS 2	MIN 180	G 0	A O	PTS O	SHT 0	SOG 0	BK O	FC 2	FS 1	OF 0	CK 0	C	E O	
l	J.S. Oper 2004 2005	GP 2	GS 2	MIN 195 120	G	A	PTS O	GWG 0	GWA 0	C 0 0	E 0 0						
T	otals	1 3 From C	1 3 Colorado	315	0	0 0 for the	0 0 No. 1	0	0 0 oick in the	0	0	perDraft	and a cor	nditiona	ıl pick	in the 2	2005 SuperD
F	Friedel,	Brad -	GK, #	1		)5.		(UCLA	A)								
R	Hometo Regular Se	wn: Bo	gy Vill	age, O MIN 810	SH	TS	SVS 47	Heigh C/P 37	GA 7	GAA 0.78	ght: 13	KG/A	SOG/		18,	SHU	
Ţ	1996 1997 Totals	9 29 38	9 29 38	810 2,609 3,419	62 9 18 9 24		47 131 178	37 104 141	7 35 42	0.78 1.21 1.11	4	/0	2/9 15/29 17/38			4 8 12	
F	Playoffs 1996	GP 3	GS 3	MIN 270 360	SH 22 25	TS	SVS 14	C/P	GA 7	GAA	Pł	KG/A	SOG/A 0/0 0/0			SHU 0	
I	1997 Totals	4	4 7 from Do	630	47		20 34	12 15 ante Was	5 12 hington a	2.33 1.25 1.71 and a 19	0 0 97 first-	/0 /0	0/0	3-4	pick.	1	
	Departed: Gallarde				erpoo	of the	e English	Premier I	League o	n Oct. 2	24, 199	7.	pplement				
R	Hometo Regular Se	wn: Po cason GP	aso Ca	noas, i	G	Α	PTS		sog	BK		ght: 15				ne <b>27</b> ,	1986
4	2005 *Only app Acquired:	0 peared i	GS 0 in reserv	MIN 0 e games developm	G 0 nental i	0 plaver	0	SHT 0	SOG 0	BK O	FC 0	FS O	OF 0	CK 0	0	0	
Ī	Departed:	Contr	act expi	red on D	ec. 31	1, 200	05.	il 28, 200									
R	Hometo Regular Se	wn: Pi	GS	Barrios	, 000	itemo	aiu		sog				DOI III.	Jan.	12,	,,,,	
2	2002 2003 Totals	GP 5 22 27	1 12 13	MIN 215 1,278 1,493	G 0 8 1 3 1	A 2 6 8	PTS 2 8 10	SHT 7 41 48	SOG 2 12 14	BK 0 0 0	FC 9 12 21	FS 3 23 26	OF 2 5 7	CK 4 36 40	C 2 0 2	E 0 0	
F	Playoffs	GP	GS 5	MIN 470	G 2	A	PTS 5	SHT	SOG	BK O	FC 10	FS 10	OF 2	CK 29	C	E O	
	2002 J.S. Oper	G۲	GS	MIN	G G	A	PTS	16 GWG	GWA	С	Е	10	Z	29		0	
T	2002 2003 Totals	3 0 3	O Di	135 0 135	0	0	0 0	0	0	0	0						
[	Acquired: Departed:	Acquir	ed by N	scovery lunicipal	(Guat	on Jul emala	on Feb	oruary 12,	2004.								

Garey, Jason - FWD, # 9 Hometown: Gonzales, LA	(Maryland) Height: 6-0	Weight:	80 Bori	n: July 19, 1984
Regular Season  GP GS MIN G 2006 25 18 1712 5 2007 11 5 18 1712 5 2007 11 5 18 1712 5 2007 11 5 18 1712 5 2007 11 5 18 1712 5 2007 11 5 18 1712 5 18 1712 5 18 17 18 17 18 17 18 18 18 18 18 18 18 18 18 18 18 18 18	A PTS SHT SOG 2 12 31 17 0 2 13 6 0 6 11 7 2 10 16 12 2 6 14 5 6 36 85 47 A PTS SHT SOG 0 0 1 1 0 0 0 1 A PTS GWG GWA 0 0 0 0	BK FC FS 20 1 1 0 0 6 2 1 0 0 6 2 1 0 0 6 2 1 0 0 6 2 1 0 0 0 1 0 0 0 0 0 0 0 0 0 0 0 0 0 0	OF CK 115 0 5 0 3 0 6 0 9 3 38 3 OF CK 0 0 0 0	C E 0 1 0 1 0 0 0 0 0 0 0 0 0 0 0 0 0 0 0
Totals 3 1 174 0 Acquired: Selected in the first round (No 3 Departed: Traded to Houston on Dec. 3, 2  Gaudette, Bill - GK, # 18	2010 in exchange for a 2015	0 0 erDraft SuperDraft pick		
Hometown: Hummelstown, PA   Regular Season   GP   GS   MIN   C2005   6 5   495   C2006   11   11   990   C2007   0 0   C2007   16   148   C2005   0 0   C2005   0 0   C2005   0 0   C2006   1   93   C2005   1   93   C2007   1   34   C2017   C2018   C2018	60 45 10 5 93 66 2 5 93 66	GAA GAA PK 0 1.82 1/ 3 1.18 0/ 0 0.00 0/ 0.3 1.39 1/ GA GAA PK 0.00 0/ 1.94 0/ 1.04 0/ 1.04 0/ 1.04 0/ 1.04 0/ 1.04 0/	1 1-3-1 1 3-5-3 0 0-0-0 2 4-8-4 G/A W-L-T 0 0-0-0 0 0-1-0 0 0-1-0	s. 14, 1981 SHU 1 3 0 4 SHU 0 0 0 0
Glen, Cornell - FWD, #26 Hometown: Port of Spain, Trinida Regular Season		Weight:		n: Oct. 21, 1980
GP GS MIN G 2005 22 13 1241 4 U.S. Open Cup GP GS MIN G 2005 174 0 Acquired: Acquired from FC Dallas on Ap	A PTS SHT SOG 4 12 52 20  A PTS GWG GWA 0 0 0 0 0  ril 26, 2005 in exchange for T ge for Ritchie Kotschau on Nove	BK FC FS 0 24 35 C E 0 0 he Crew's natural seconder 29, 2005.	OF CK 18 0	C E 5 1
Glen, Jimmy - FWD, #23 Hometown: San Antonio, TX Regular Season	(Clemson) Height: 5-11	Weight: 180	Born: Aug.	9, 1972
GP GS MIN G 998 5 3 242 0 cquired: Called up from Rochester (A-Lea eparted: Sent back to Rochester on June	A PTS SHT SOG 1 1 2 2 ague) on May 12, 1998. 16, 1998.	BK FC FS 0 0 2	OF CK 2 0	C E 0 0
Gonzalez, Marcos - DEF, #6 Hometown: Santiago, Chile	Height: 6-2	Veight: 180 Bo	rn: June 9, 198	во
Regular Season         GP         GS         MIN         G           2006         21         20         1660           2007         27         27         2356         1           Iotals         48         47         4016         1           U.S. Open Cup         GP         GS         MIN         G           2006         2         183         0           2007         1         1         90         0           Acquired: Signed on January 11, 2006.         2006.         2         2007.         2007.           2007         1         3         3         273.         0           Acquired: Signed on January 11, 2006.         2007.         300.         300.         300.           2007         1         500.         300. <td>A PTS SHT SOG 0 0 0 12 1 3 21 5 1 3 33 7 A PTS GWG GWA 0 0 0 0 0 0 0 0 0 0</td> <td>BK FC FS 2 1 44 0 43 21 1 87 42 C E 1 0 0 0 0 0</td> <td>OF CK 21 0 0 1 0 1</td> <td>C E 0 5 4 1 9 2</td>	A PTS SHT SOG 0 0 0 12 1 3 21 5 1 3 33 7 A PTS GWG GWA 0 0 0 0 0 0 0 0 0 0	BK FC FS 2 1 44 0 43 21 1 87 42 C E 1 0 0 0 0 0	OF CK 21 0 0 1 0 1	C E 0 5 4 1 9 2
Grabavoy, Ned - MID, # 11 Hometown: New Lenox, IL	(Indiana) Height: 5-7	Weight:		n: July 1, 1983
Regular Season GP GS MIN G 2006 10 3 388 2 2007 26 24 2093 3 3 3 3 3 3 3 3 3 3 3 3 3 3 3 3 3 3	A PTS SHT SOG 7 11 29 12 3 9 37 17 10 18 36 29 A PTS GWG GWA 0 0 0 0	BK FC FS 0 39 43 2 22 34 2 61 77 C E 0 0	OF CK 2 30 2 11 4 41	C E 3 O 2 O 4 O
2007 1 0 17 0 Acquired: From Los Angeles, with Joseph Departed: Selected by San Jose in the 20	0 0 0 0 Ngwenya, in exchange for Ky 2007 Expansion Draft on Noverr		/olyniec, on May	12, 2006.
Gori, Mario - MID/DEF, #4 Hometown: Rosario, Argentina Regular Season GP GS MIN G 2000 25 19 1,656 1 U.S. Open Cup	Height: 5-7  A PTS SHT SOG 0 2 13 2	Weight: 165  BK FC FS 1 33 19	OF CK	C E 5 0
GP GS MIN G 2000 3 2 228 0 Acquired: Selected by the Crew in the 19 Departed: Waived on Feb. 3, 2001.		C E O O		
Greenwood, Ricci - MID, #17 Hometown: Seattle, WA Regular Season	(Seattle Pacific Height: 6-2			n: August 8, 1973
GP GS MIN G 1996 1 0 7 0	A PTS SHT SOG 0 0 0 0	BK FC FS	OF CK	C E 0 0

```
Gregor, Andrew - MID, #15
Hometown: Portland, OR
                                 (University of Portland)
Height: 5-11 Weight: 160 Born: Nov. 22, 1975
Regular Season GP GS MIN G A PTS SHT SOG BK FC FS OF CK C E 1998 10 3 357 0 2 2 7 3 0 6 9 0 2 3 0
Grendi, Alex - MID, #3
Hometown: Cold Spring Harbor, NY Height: 5-11 Weight: 165 Born: July 7, 1987
"Only appeared in reserve games.

"Only appeared in reserve games.

Acquired: Selected by the Crew in the 4rd round (No. 38 overall) of the 2006 MLS SuperDraft.

Departed: Traded to Real Soll take with the Crew's first round draft pick of the 2007 Supplemental Draft for Noah Palmer on May 24, 2006.
Hejduk, Frankie - DEF, # 2
Hometown: Cardiff, CA
Regular Season
GP GS MIN G
2003 23 23 2128 0
          GS MIN G
23 2128 0
19 1644 2
15 1396 3
4 360 0
24 2160 0
24 2135 1
14 1258 1
20 1736 0
7 143 12817 7
                          A PTS SHT SOG
4 4 25 10
0 4 28 14
0 6 16 7
0 0 5 1
       24 24
24 24
14 14
20 20
147 143
                                  8 4
122 55
                                  SHT SOG
2 0
4 3
0 0
1 1
10 4
                 MIN G
180 0
360 1
164 0
210 0
914 1
       GP
2
4
2
            GS
2
4
2004
2008
2009
2010
```

enderson, Cl ometown: E	hris - M verett, \	ID, #19 NA	_		(UCL	A) Heigh	ht: 5-9		Wei	ght: 15	0		Bor	n: Dec. 11, 1970
gular Season GP	GS 29	MIN	G 3	A 8	PTS 14	SHT	SOG	BK	FC 32	FS 29	OF 18	CK 53	C	E O
005 29 S. Open Cup GP		2428				33	11	0		29	18	53	2	0
00.5	GS 1	MIN 73	G 0	A 0	PTS O	GWG	0	0	E 0	C III		25 1	2005	The Comment of the Iller of the D.C. for
:quired: Acqu Henderson, wh eparted: Trade	ile D.C. s d to N.Y.	ent defe in exch	nder M anae fo	ompiei Nike Pe or Tim	etke to ( Ward (	Colorado On Ianua	aae wiin o. rv 12. 20	Coloraa 206.	o ana D	.C. Unii	ea on /v	iay 23, 2	2003.	The Crew sent a partial allocation to D.C. for t
endrickson,	Ezra - D	EF, #2	3		(Dra	ke)								
ometown: Lo gular Season	g <b>you, s</b> i GS	MINI	ent	٨	PTS	ht: 6-4	SOG	BK	ght: 19	<b>5</b>	OF	: Jan.	10, 1	
006 24	20	1869	1	A 2	4	15	5	1	FC 25	12 5	2	CK 0	]	E O
007 23 008 13 als 60	21 7 48	688 4408	0	0 0 2	0	5 31	3	0	30 10 65	1 18	0	0	3 7	0
ryoffs GP	GS	MIN	G		PTS	SHT	SOG	BK	FC	FS	OF	СК		
008 1 S. Open Cup GP	ō	1	Ō	A 0	0	Ö	Ō	Ō	0	0	Ō	0	0	E O
006 2	GS 2	MIN 154	G 1	A 0	PTS 2	GWG 0	GWA 0	C	E O					
007	0	DID N	OT PLA 0	0	E TO IN	JJURY O	0	0	0					
als 2 quired: From C	2 Chivas US	154 A, in exc	1 change	0 for a	2 conditi	0 onal pick	0 c in the 2	0 007 Sup	O perDraft,	on April	28, 20	06.		
eparted: Retired														
erdsman, Sto ometown: C gular Season	oral Spi	rings, I	FL			Heigh	t: 5-11		Weig	ght: 17	0	Born	: Oct.	6, 1975
- GP	GS 8	MIN 675	G	A	PTS O	SHT 3	SOG 0	BK O	FC 9	FS 4	OF 0	CK 0	C	E O
004 8 005 7 tals 15	7 15	467 1142	0	000	0	0	0	0	6 15	4	0	0	0	0
S. Open Cup GP	GS	MIN	G	Α	PTS	GWG	GWA	С	Е					
04 1	O olorado	15 with a c	0 ondition	0 nal se	0 lection i	0 n the 20	0 05 MLS	0 SuperDro	O aft, in ex	change	for the N	lo. 25 o	verall p	ick in the 2004 SuperDraft.
quired: From C	ololudo,													
quired: From C parted: Waive	d on Mar	ch 1, 20												
equired: From C eparted: Waive ernandez, N ometown: B	d on Mar icolas -	ch 1, 20 MID, #	20	tina	Heig	ht: 5-1	o w	/eight:	165		Born	: May	4, 19	79
equired: From Ceparted: Waive ernandez, Nometown: B igular Season GP 008 5	icolas - uenos A GS	MID, # Aries, A MIN 110	20 krgen	A O	PTS O	SHT	SOG 0	BK O	FC 0	FS O	OF 0	CK 3	C	E O
equired: From Ceparted: Waive ernandez, Nometown: B gular Season GP 008 5 equired: From C	icolas - uenos A GS 1 Colorado,	MID, # Aries, A  MIN 110 in excho	G O O	A O	PTS O	SHT	SOG 0	BK O	FC 0	0	OF 0	CK 3	C	E
ernandez, Nometown: B gular Season GP 008 5 quired: From C eparted: Waive	GS Colorado, Colorado, GO - FWI	MID, # Aries, A MIN 110 in excho 28, 20	G O onge fo	A O or Tim	PTS O Ward o	SHT 1 and the C	SOG 0 Crew's na	BK O	FC O d-round s	0 selection	OF O in the 2	CK 3 009 Sup	C 0 oplemen	E O ntal Draft, on Feb. 27, 2008
equired: From C eparted: Waive ernandez, N ometown: B gular Season GP 008 5	GS 1 Colorado, ed on June	MID, # Aries, A MIN 110 in excho 28, 20	G O onge fo	A O or Tim	PTS O Ward o	SHT 1 and the C	SOG 0 Crew's na	BK O utural thire	FC 0 d-round s	0 selection ght: 18	OF O in the 2	CK 3 009 Sup Borr	C O opplemen	E 0 ntal Draft, on Feb. 27, 2008 rch 15, 1981
quired: From C parled: Waiver ernandez. B gular Season GP quired: From C parled: Waive errera, Serg gular Season GP gular Season GP gular Season GP	GS 1 Colorado, ed on June GS 2 Colorado, ed on June GS 6 GS 0	MID, # Aries, A MIN 110 in excho 228, 20 D, #19 berme	k20 Argen G O ange fo	A O or Tim	PTS O Ward o	SHT 1 and the C	SOG 0 Crew's na	BK O	FC O d-round s	0 selection	OF O in the 2	CK 3 009 Sup	C 0 oplemen	E O ntal Draft, on Feb. 27, 2008
quired: From C eparted: Waive ernandez, N cometown: B gular Season GP 008 5 cuparted: Waive errera, Serg cometown: B gular Season GP 010 1 quired: Signec eparted: Releas	GS 1 Colorado, ad on June GS 0 d via discoved on Jun	MID, #Aries, A MIN 110 in excha e 28, 20 D, #19 iberme MIN 1 overy on e 28, 2	Goods. Seja, Co	A O or Tim	PTS O Ward o	SHT 1 and the C	SOG 0 Crew's na	BK O utural thire	FC 0 d-round s	0 selection ght: 18	OF O in the 2	CK 3 009 Sup Borr	C O opplemen	E 0 ntal Draft, on Feb. 27, 2008 rch 15, 1981
quired: From C paraled: Waive prandez, N pometown: B gular Season 5 squired: From C paraled: Waive errera, Serg pometown: B gular Season 100 (GP 1010) (GP 1	GS O Via discorded on June  GS O Via discorded on June  GS O Via discorded on June  FWD,	MID, #Aries, A MIN 110 in excho 28, 20 D, #19 iberme MIN 1 Overy on e 28, 20 #26	GOOR.	A O or Tim	PTS O Ward o	SHT 1 and the C	SOG 0 Crew's na	BK O utural thire	FC 0 Weig	0 selection ght: 18	OF O in the 2	CK 3 009 Sup <b>Borr</b> CK 0	C 0 opplements: Man	E 0 ntal Draft, on Feb. 27, 2008 rch 15, 1981
quired: From C parted: Waive prandez, N prometown: B gular Season S quired: From C parted: Waive prerera, Serg pre	GS Colorado, do no Mara GS O di via disco ded on June FWD, perto Lir	MID, #Aries, A MIN 110 in excho 28, 20 D, #19 iberme MIN 1 Overy on e 28, 20 #26	G O Stall	A O O Tim	PTS O Ward o	SHT 1 1 2 2 2 2 2 2 2 2 2 2 2 2 2 2 2 2 2	SOG OCrew's no	BK O utural third BK O	FC O Weig	O selection  ght: 18  FS O FS	OF OF OF	CK 3 009 Sup Born CK 0	C O O O O O O O O O O O O O O O O O O O	E 0 10 10 10 10 10 10 10 10 10 10 10 10 1
quired: From C Popular Season Plo Quired: Signer Season Q Plo Q Pl	GS Od via discoved on June  GS Od via discoved on June  GS Od via discoved on June  FWD,  Juerto Lir	MID, #Aries, A MIN, 110 in excho 228, 20 D, #19 iberme MIN 1 20 20 20 20 20 20 20 20 20 20 20 20 20	G O O O O O O O O O O O O O O O O O O O	A O or Tim	PTS O Ward o	SHT 1 2 2 2 2 2 2 2 2 2 2 2 2 2 2 2 2 2 2	SOG OCTEM'S not SOG OCTEM'S 5-9	BK O stural thire BK O	FC 0 Weig	O selection  ght: 18  FS O	OF O in the 2	CK 3 0009 Sup Born CK 0	C 0 opplements: Man	E 0 0 11 12 12 12 12 12 12 12 12 12 12 12 12
quired: From C year of the comment o	GS Colorado, do no Mara GS O di via disco ded on June FWD, perto Lir	MID, #Aries, A MIN 110 in excho 228, 20 D, #19 iberme MIN 1 Overy on e 28, 2  #26 mon, C MIN 794 794	GO Stale	A O O Tim	PTS O O PTS 10 10 PTS	SHT 1 2 2 2 2 2 2 2 2 2 2 2 2 2 2 2 2 2 2	SOG 0 Crew's notes 6-0 SOG 0  nt: 5-9 SOG 10 10	BK O stural thire BK O	FC O Weig	O selection  ght: 18 FS O FS	OF OF OF	CK 3 009 Sup Born CK 0	C O O O O O O O O O O O O O O O O O O O	E 0 10 10 10 10 10 10 10 10 10 10 10 10 1
quired: From C ported: Walves Promandez, N pmetown: B gular Season GP 08 5 quired: From C ported: Walves Promandez, N pmetown: B gular Season GP 10 GP 18 als 18 S. Open Cup GP 10 G	d on Mare icolas - uenos A  GS 1 Colorado, d on June io - FWI arranca  GS 0 Via discoced on Jun - FWD, perto Lir  GS 10 GS 10 GS 1	MID, #Aries, A MID, #Aries, A MIN 110 in exchole 28, 20 D, #19 berme MIN 1 Dovery on e 28, 20 #26 mon, C MIN 794 794 MIN 90 90	Argeni G O O O O O O O O O O O O O O O O O O O	A O O Tim  A O O O O O O O O O O O O O O O O O O	PTS O O PTS O O O O	SHT 1 1 1 1 1 1 1 1 1 1 1 1 1 1 1 1 1 1 1	SOG 0 Orew's not so of the social soc	BK O stural thire	FC O Weight FC O FC	opht: 18 FS O	OF O OF	CK 3 0009 Sup Born CK 0	C O O O O O O O O O O O O O O O O O O O	cch 15, 1981  E O O O O O O O O O O O O O O O O O O
quired: From C ported: Walve Promated: Release Promate	GS Colorado, de on Marco A Colorado, de on June Col	MID, #Aries, MIN 110 in excha 28, 20 D, #19 iberme MIN 10 overy on e 28, 20 min 4794 MIN 90 90 90 in excha	te 20 hrgen GOOR GOOR GOOR GOOR GOOR GOOR GOOR GOO	A O O Tim	PTS O O PTS O O O O	SHT 1 1 1 1 1 1 1 1 1 1 1 1 1 1 1 1 1 1 1	SOG 0 Orew's not so of the social soc	BK O stural thire	FC O Weight FC O FC	opht: 18 FS O	OF O OF	CK 3 0009 Sup Born CK 0	C O O O O O O O O O O O O O O O O O O O	cch 15, 1981  E O O O O O O O O O O O O O O O O O O
quired: From C ported: Walve  Parandez, M ported: Walve  Parandez, M ported: Walve  Political Service  Polit	icolas - uenos A GS Colorado, d on June io - FWI arranca GS 0 d via disce ed on Jun - FWD, Jerto Lir GS 10 G	MID, # Tries, A MIN 110 in exchange 28, 20 MIN 110 in exchange 28, 20 MIN 110 in exchange 28, 20 MIN 110 MIN 1	F20 trgen: G O of Feb. 5 O O O O O O O O O O O O O O O O O O	A O O Tim	PTS O O PTS O O O O	Height SHT 19 19 19 19 and the (North	SOG 0 Orew's not so of the social soc	BK O O O O O O O O O O O O O O O O O O O	FC O Weight FC 17 17 E	opht: 18 FS O	OF O in the 2	CK 3 0009 Sup  Born CK 0  Born CK 4 4 4	C O O O O O O O O O O O O O O O O O O O	cch 15, 1981  E O O O O O O O O O O O O O O O O O O
quired: From C ported: Volveier  pranadez, N pretown: B guira Season  gu	d on Mare icolas - uenos A  GS Colorado, d on June io - FWI arranca  GS O discoced on June - FWD, perto Lir  GS 10 10 Citicago, i act expired concaste	MIN 110 MIN 794 MIN 90 90 In exchad d on Dec 28, 22, Fr. Finglian MIN 110 MIN	F20 trgen  G on get for the first of the fir	A O O Timm A O O O O O O O O O O O O O O O O O O O	PTS 0 0 0 PTS 10 0 Coiner	Height SHT 19 GWG 0 and the	SOG Ont: 6-0 SOG O SOG O SOG O Crew's fi	BK O BK O C O O O O O O O O O O O O O O O O O	FC O Weight FC O FC I 7 I 7 E	Ophelection  ght: 18 FS O  ght: 15 FS 8 8	OF O	CK 3 0009 Sup  Born CK 0  Born CK 4 4 4  uperDraf	C O O O O O O O O O O O O O O O O O O O	E 0 ottol Draft, on Feb. 27, 2008  rch 15, 1981  E 0 ottol 2, 1978  E 0 o o o o o o o o o o o o o o o o o o
quired: From C gpular Season  GP  Tolking Season  Tolking	icolas - Colorado, GS Colorado, do n June GS O O O O O O O O O O O O O O O O O O	MIN 190 ON 190 O	#20 Irigen G Office On the Control of Contro	A O O O O O O O O O O O O O O O O O O O	PTS 0 0 VVard of 0 VVa	Height SHT 0  Height SHT 0  GWG 0 and the C	SOG ont: 6-0 SOG ont: 5-9 SOG 10 GWA O Crew's fit	BK O O O C O O O O O O O O O O O O O O O	FC 0 Weig FC 0 Pick in 17	O selection  Spht: 18  FS O  Spht: 15  S 8 8	OF O in the 2	CK 3 0009 Sup  Born CK 0  Born CK 4 4 4	C O O O O O O O O O O O O O O O O O O O	cch 15, 1981  E 0  cch 2, 1978  E 0  n. 12, 2007.
quired: From C ported: Wolves  Pranandez, N preforms: B gular Season  GP  OB  OB  OB  OB  OB  OB  OB  OB  OB  O	d on Mari  icolas -  GS  Colorado, de on June  GS  I via disceeded on June	MIN	#20 Irrgen G O Feb. 5 O O O O O O O O O O O O O O O O O O	A 0 0 0 0 0 0 0 0 0 0 0 0 0 0 0 0 0 0 0	PTS 0 0 VVard of 0 VVa	Height SHT 0  Height SHT 0  GWG 0 and the C	SOG ont: 6-0 SOG ont: 5-9 SOG 10 GWA O Crew's fit	BK O O O C O O O O O O O O O O O O O O O	FC 0 Weig FC 0 Pick in 17	Ophelection  Spht: 18  FS O  Spht: 15  FS 8 8	OF O	CK 3 0009 Sup  Born CK 0  Born CK 4 4 4  uperDraf	C O O O O O O O O O O O O O O O O O O O	E 0 ottol Draft, on Feb. 27, 2008  rch 15, 1981  E 0 ottol 2, 1978  E 0 o o o o o o o o o o o o o o o o o o
quired; From C gpular Season  GP  ON  Table  The Season  GP  The Season  The Season  GP  The Season  The Season  GP  The Season  T	d on Man  GS Colorado, GS Color	MIN. # MIN. MIN. MIN. MIN. MIN. MIN. MIN. MIN.	t20 trigen G O O O O O O O O O O O O O O O O O O	A 0 0 0 0 0 0 0 0 0 0 0 0 0 0 0 0 0 0 0	PTS 0 0 VVard of 0 VVa	SHT 1 and the C Height SHT 0 SHT 19 GWG 0 0 and the C Northeight SHT 0 The GWG 11 of the GWG 12 of t	SOG Crew's natt 6-0 SOG SOG CWA SOG	BK O O O C O O O O O O O O O O O O O O O	Weight FC 0 Weight FC 0 Pick in 10 FC 0 Profit.	o o o o o o o o o o o o o o o o o o o	OF O	CK 3 CK 4 CK 4	C Opplement C O	E 0 ontal Draft, on Feb. 27, 2008  rch 15, 1981  E 0 ontal Draft, on Feb. 27, 2008  rch 2, 1978  E 0 ontal Draft, on Feb. 27, 2008  rch 15, 1981  E 0 ontal Draft, on Feb. 27, 2008
quired: From C popular Season (SP) 100 1 18	d on Man  GS  Clorado,  GS  Clorado,  do n June  GS  Va discus  GS	MIN. # MIN. MIN. MIN. MIN. MIN. MIN. MIN. MIN.	GO onge for State of	A 0 0 0 0 0 0 0 0 0 0 0 0 0 0 0 0 0 0 0	PTS 0 Ward of bia PTS 0 0 0 PTS 10 0 0 Coiner PTS 0 0 0 PTS 0 0 0 PTS 0 0 0 PTS 0 0 0 PTS	SHT 1 1 Height SHT 19 19 0 0 and the CO (Northeight O) I) of the Height Height SHT 10 10 10 10 10 10 10 10 10 10 10 10 10	SOG Crew's nat: 6-0 SOG	BK O O O O O O O O O O O O O O O O O O O	FC O Weight FC O Pick in 1 Weight FC O Pick in 1 Weight FC O D Profit.	PS O S S S S S S S S S S S S S S S S S S	OF O	CK 3  Borrr CK 0  Borrr CK 4  4  Borrr CK 0	C O O O O O O O O O O O O O O O O O O O	E 0 ontal Draft, on Feb. 27, 2008  cch 15, 1981  E 0 ch 2, 1978  E 0 0 on. 12, 2007.  e 16, 1985  E 0 0  111, 1967
quired: From Coparded: From Coparded: Waive promoted by the component of t	d on Man  GS  Clorado,  GS  Clorado,  do n June  GS  Va discus  GS	MIN. # MIN. MIN. MIN. MIN. MIN. MIN. MIN. MIN.	Google for the control of the contro	A 0 0 0 0 0 0 0 0 0 0 0 0 0 0 0 0 0 0 0	PTS 0 Ward of bia PTS 10 10 10 PTS 0 0 0 Coiner PTS 0 9 overal	SHT 1  Height SHT 0  Height SHT 19 19 GWG 0 0 and the (Northeight SHT 0)  Height SHT 19 19 GWG 19 19 SHT 5 19 SHT 5 2	SOG Crew's natt 6-0 SOG SOG CWA SOG	BK O O O O O O O O O O O O O O O O O O O	FC O Weight FC O Pick in 1 Weight FC O Pick in 1 Weight FC O D Profit.	O	OF O	CK 3 Borrr CK 0 Borr CK 4 4 4 Borr CK 0 CK	C opplement in: Mail C o	E 0 1tol Draft, on Feb. 27, 2008  rch 15, 1981  E 0 0 0 0 0 0 0 0 0 0 0 0 0 0 0 0 0 0
quired: From Control Season  Graphical From Control  G	d on Man  GS Colorado, GS Color	MIN MID, # In exchange of the second of the	Google for the control of the contro	A 0 0 0 0 0 0 0 0 0 0 0 0 0 0 0 0 0 0 0	PTS 0 Ward of bia PTS 10 10 10 PTS 10 0 0 Coiner PTS 0 9 overal	SHT 1 Height SHT 0  Height SHT 19 19 GWG 0 0 and the (Northeight SHT 19 II) of the Height SHT 5 2 7	SOG Crew's nat: 6-0 SOG	BK O BK O C O O O O O O O O O O O O O O O O O	FC O Weight FC O Weight FC O Weight FC O Profit.	O	OF O	CK 3 3 0009 Sup Borr CK 0 0 0 0 0 0 0 0 0 0 0 0 0 0 0 0 0 0	C Opplement C O	E 0 1tol Draft, on Feb. 27, 2008  rch 15, 1981  E 0 0 0 0 0 0 0 0 0 0 0 0 0 0 0 0 0 0
quired: From Control Season  Graphical From Control  G	d on Man  GS Colorado, GS Color	MIN 110 MIN 11	GO OFeb. 5. 31, and GO OFeb. 28, 20 of GO OFeb. 5. 31, and GO OFE OFE OFE OFE OFE OFE OFE OFE OFE OF	A 0 0 0 0 0 0 0 0 0 0 0 0 0 0 0 0 0 0 0	PTS 0 Ward of bia PTS 0 0 0 Coiner	SHT 1 1 1 1 1 1 1 1 1 1 1 1 1 1 1 1 1 1 1	SOG Crew's na ht: 6-0 SOG 10 GWA 0 Crew's fi 10 GWA 0 SOG 0 SOG 10 10 SOG 10 SoG 10 SoG 10 SoG 10 SoG 10 SoG 10 SoG 10 SoG 10 SoG 10 SoG 10 Sog 10 Sog 10 Sog 10 Sog 10 Sog 10 Sog 10 Sog 10 Sog 10 Sog 10 So	BK O O BK O O O O O O O O O O O O O O O	FC O Weight FC O Weight FC O Weight FC O Profit.	PS	OF O I I OF	Borr CK 4 4 4 4 4 Borr CK O CK	C O O O O O O O O O O O O O O O O O O O	E 0 ontal Draft, on Feb. 27, 2008  cch 15, 1981  E 0 ch 2, 1978  E 0 0 on. 12, 2007.  e 16, 1985  E 0 ch 11, 1967  E 1 1 2 2 E
quired: From C ported: Wolves  Pranandez, N preform: B gular Season  GP QP Quired: From C ported: Wolves  Preform C QP	d on Man  GS Colorado, GS Color	MIN MID, # In exchange of the second of the	Google for the control of the contro	A 0 0 0 0 0 0 0 0 0 0 0 0 0 0 0 0 0 0 0	PTS 0 Ward of bia PTS 10 10 10 PTS 10 0 0 Coiner PTS 0 9 overal	SHT 1 Height SHT 0  Height SHT 19 19 GWG 0 0 and the (Northeight SHT 19 II) of the Height SHT 5 2 7	SOG Crew's nather 6-0 SOG O SOG O SO	BK O BK O C O O O O O O O O O O O O O O O O O	FC O Weight FC O Pick in IT FC	O O O O O O O O O O O O O O O O O O O	OF O	CK 3 3 0009 Sup Borr CK 0 0 0 0 0 0 0 0 0 0 0 0 0 0 0 0 0 0	C opplement in: Mail C o	E 0 1tol Draft, on Feb. 27, 2008  rch 15, 1981  E 0 0 0 0 0 0 0 0 0 0 0 0 0 0 0 0 0 0
quired: From C ported: Wolves  ranandez, N pmetown: B gular Season G G G G G G G G G G G G G G G G G G G	d on Man  GS  Clorado,  GS  Clorado,  do n June  GS  Va discus  GS	MIN 794 MIN 1794 MIN 110 MIN 110 MIN 110 MIN 110 MIN 110 MIN 1794 MIN 1794 MIN 10 MIN 1794 MIN 10 MI	GO OFeb. 5	A 0 0 0 0 0 0 0 0 0 0 0 0 0 0 0 0 0 0 0	PTS 0 Ward of PTS 0 O O PTS 10 O O PTS 0 O O PTS 0 O O O O O O O O O O O O O O O O O O	Height SHT 0 SHT 19 GWG 0 and the Chert Height SHT 19 GWG 10 The Chert SHT 19 T	SOG Crew's na ht: 6-0 SOG 10 GWA 0 Crew's fi 10 GWA 0 SOG 0 SOG 10 10 SOG 10 10 SOG 10 10 SOG 10 10 SOG 10	BK O	Weight FC O Draft.  Weight FC O FC	PS	OF on the 2	Borr CK 4 4 4 4 4 4 4 4 4 4 4 4 4 4 4 4 4 4	C O O O O O O O O O O O O O O O O O O O	E 0 ontal Draft, on Feb. 27, 2008  cch 15, 1981  E 0 ch 2, 1978  E 0 0 on. 12, 2007.  e 16, 1985  E 0 ch 11, 1967  E 1 1 2 2 E

Jachym, Hometov	Rob - I vn: Me	FWD, # eriden,	21 CT				(Hartf Heigh	ord) t: 6-0		Weig	ht: 16	2	Born	Oct.	28, 1974
Regular Sec	GP 3	GS 1	MIN 95	G 0	A O	PTS O	SHT 2	SOG 2	BK O	FC 3	FS O	OF 0	CK 0	C 4	E O
Playoffs 1997	GP 0	GS 0	MIN 0	G	A O	PTS O	SHT 0	SOG 0	BK O	FC 0	FS O	OF 0	CK 0	C	E O
Acquired: Departed:		I in the fi ct expire			verall 1997	of the	1997 M								
John, Ste Hometov	rn - FV vn: Tur	ND, #14 napuna	4 ı, Trinic	dad			(Merce Heigh	er Comi t: 6-1	n. Coll	ege) Weig	ht: 18	0	Born	Oct.	30, 1976
Regular Sec	GP 27	GS 25	MIN 2,170 2,293	G 26 18	A 5	PTS 57	SHT 116	SOG 47	BK O	FC 55	FS 68	OF 39	CK 0	C 2	E O
1999 Totals Playoffs	28 55	25 26 51	4,463	44	5 2 7	38 95	104 220	45 92	0	44 99	54 122	3/ 76	0	0 2	0
1998 1999	GP 5	GS 5	MIN 450 444	G 3 5	A 1	PTS 7	SHT 14 21	SOG 7 13	BK O O	FC 7 11	FS 22 15	OF 4 11	CK 0 0	000	E O
Totals U.S. Open	10 Cup GP	5 10 GS	890	8 G	2 A	18 PTS	35 GWG	20 GWA	ŏ C	18 E	37	15	ŏ	0	0
1998 1999	3 2	3	MIN 253 180	1	0	2 4	0	0	0	0					
Totals Acquired: Departed:	Claime Signed	od as a d with No	433 liscovery ottingham	3 option Forest	O on fe of the	6 b. 26, e Englisl	0 1998. h First Div	0 vision on	1 Nov. 15	0 , 1999.					
Jordan, I Hometov	Matt -	GK. #2	2				(Clems	son)			ht: 18	5	Born	Oct.	13, 1975
Regular Sec 2004	GP 1	GS 1	MIN 90	SHTS	S	VS	C/P	GA 1	GAA 1.00	PKC	€/A	SOG/A	W-L-T	SI	HU
2005 Totals Acquired:	2 3 Signad	2 3 with the	180 270	16 23	1	3 8 004.	NA 9	3 4	1.50	1/2	2	NA NA	1-0-1 1-0-2	0	
Departed:	Traded	to Color	ado on	January	20,	2006 i		ge for a	3rd round	d pick in	the 20	06 Super	rDraft.		
Joseph, I Hometov Regular Sec	vn: Cli	fton Pa	rk, NY				(Clems Heigh	t: 5-9		_	ht: 16		Born	May	2, 1974
2000 U.S. Open	GP 20	GS 8	MIN 767	G 2	A 0	PTS 4	SHT 1 <i>7</i>	SOG 9	BK 1	FC 16	FS 8	OF O	CK 1	C 2	E O
2000 Acquired:	Cup GP 3	GS 2 ed in a tr	MIN 181	G 1 NV/N	A 2	PTS 4	GWG 0	GWA 1 Crow's s	C 0	E 0	in the	2001 MI	S Super	Draft or	May 3, 2000
Departed:	Iraded	to Dalla	s on Ma	rch 21,	200	11 in ex			ound pic	k in the	2002 S	uperDraft	t.	Didii O	n May 3, 2000.
Josten, G Hometov Regular Sec	vn: Ido						(Gonz Heigh				ht: 18			- 1	12, 1986
2008 *Only app	GP 0 eared in	GS 0 reserve	MIN 0 games	G 0	A 0	PTS O	SHT 0	SOG 0	BK O	FC 0	FS O	OF 0	CK 0	0	E O
2008 *Only app U.S. Open 2008	Cup GP	GS 0	MIN 13	G	A O	PTS O	GWG	0	C	E O					
Acquired:	Selected	by the ( on Nov	Crew in t	he seco	and re	ound (N	lo. 20 ov	verall) of t	he 2008	SuperD	raft.				
Junge, Ry Hometov	vn: On	DEF, #2 naha, I	7 NE				(Creig Heigh	hton) t: 6-1		Weig	ht: 170	0	Born	: Sept	. 7, 1984
Regular Sec 2007	GP 1	GS 0	MIN 15	G	A	PTS O	SHT 0	SOG 0	BK O	FC 0	FS O	OF 0 0 0	CK 0	C 0 0 0	E O
2008 Totals U.S. Open	5 6 Cup	3	283 298	0	0	0	1	0	0	1	0	0	0	0	0
2008	GP 2	GS 2 I by the (	MIN 210 rew in t	G 0 the seco	A O and re	PTS 0 ound (N	GWG 0	GWA 0 verall) of t	C 0 he 2007	E O Supple	mental [	Oraft			
Departed: Kamara,	Waived	on Nov	. 26, 20	008.				tate - D		- ''					
Hometov Regular Sec	vn: Ke	nema,	Sierra		<b>e</b>	DTC	Heigh	t: 6-2		Weig	ht: 16			Sept	. 1, 1984
2006 2007	19 17	GS 9 4	MIN 931 475	G 3 2	0	PTS 6 4	SHT 26 16	SOG 9 7	BK 0 0	18	FS 14 12	OF 12 5 17	CK 1 0	0	0
Totals U.S. Open	36 Cup GP	13 GS	1405 MIN	5 G	O A	10 PTS	42 GWG	16 GWA	0 C	29 E	26	17	1	1	0
2006 2007 Totals:	1 1 2	0	11 30 41	0 0 0	000	0	0	0	0000	E 0 0					
Acquired: Departed:	Selecte Traded	d in the	first roun	d (No.	9 ove	erall) of	the 200	5 MLS Su 1 Novemb	perDraft.						
Kelly, Ry Hometov	an - Di vn: Ma	EF, #33 irlton,	NJ				(St. Jo Heigh	hn's) t: 6-1		Weig	ht: 18	0	Born	: Nov.	1, 1981
Regular Sec 2005	GP 7	GS 3	MIN 296	G	A O	PTS O	SHT	SOG 0	BK O	FC 2	FS 1	OF 0	CK 0	C	E O
Acquired: Departed:	Signed Waive	as a de d on No	velopme v. 15, 2	ntal pla 005.	ryer o	n April	2, 2005								

	wn: So ason	weto,	South	Africo	ı "			nt: 6-1			ht: 17		Borr	n: Jur	ne 26, 1967
96 97 als	GP 25 18 43	GS 23 18 41	MIN 1,930 1,323 3,253	G 3 2 5	A 2 4 6	PTS 8 8 16	SHT 25 23 48	SOG 13 13 26	BK 0 0 0	FC 24 23 47	FS 48 21 69	OF 9 4 13	CK 7 3 10	C 2 2 4	E O O
yoffs 96 97 als	GP 1 1 2 2	GS 1 1 2	MIN 90 73 163	G000	A 0 0	PTS O O O	SHT 0 0 0	SOG 0 0	BK 0 0	FC 2 1 3	FS 2 3 5	OF 2 0 2	CK 0 1	0000	E O O O
quired: parted:			e Crew o		1997	tirst allo 7.	cated pl	ayer on [	Jec. 21,	1995.					
itamiri ometo gular Se	ke, Joe wn: Lo	el - DE ondon,	F, #26 Englan	d			Heigl	nt: 6-0		Weig	ht: 1		Born	ı: Apr	il 5, 1984
006 cquired: eparted:	GP 1	GS 0 d on Jan ed on A	MIN 19 Juary 11, pril 28, 2	G 0 2006 2006.	A 0	PTS O	SHT 0	SOG 0	BK O	FC 1	FS O	OF 0	CK 0	C	E 0
mosko	, Matt	- MID,					(Hart Heial	wick Control	ollege)	Weid	ıht: 1	80	Borr	n: Jan	. 8, 1972
egular Se 999 cquired:	ason GP	GS	MIN	G	A 3 vith the	PTS 3 e secon	SHT	SOG	BK 0 e 1999 (	FC	FS	OF	СК	C	E 0 s firstround pick in the 2000 Draf
eparted: otschai ometor	u, Ritcl	hie - D	EF, #3	999.			(Geo	rge Ma nt: 5-10	son)		ht: 16				v. 22, 1975
egular Se	ason GP	GS 23	MIN	G 1	A 2	PTS	SHT	şog	ВК	FC 33	FS 11	OF .	CK	C 4	E 0
006 .S. Oper 006	2	GS 1	2109 MIN 122	G 0	A O	PTS 0	0	GWA 0	C	E O			2	4	0
eparted:	Selecte	ed by To		with the	OOS fro eir nint	om the th pick	Colorad in the 20	o Kapids )06 Expa	in exchar insion Dra	ft on N	ov. 17,	en. 2006.			
agos, N ometo		- MID, . Paul,	#11 MN				(Wisc Heigl	onsin - nt: 6-0	Milwa	vkee) Weig	ht: 18	15	Born	n: Jun	e 11, 1971
egular Se 004	GP 18	GS 8	MIN 766 187	G 1	A 2	PTS 4	SHT 10	SOG 3	BK O	FC 14	FS 14	OF 1	CK 0	C 2	E 0
005 stals .S. Oper	23 Cup	10	953	0	3	5	10	0	0	18	18	0	0	3	0
004 cauired	GP 1 From S	GS 0 an lose	MIN 45 in exchar	G 0 nge for	A O a thire	PTS O d-round	GWG 0 selectio	0	C 0 2005 MIS	E O SuperF	raft on	lanuary	13 20	04	
				005.			(UCL)		2005 MLS		,	,,	,		
							Heid	nt: 6-0		Mois	ht: 17	2	Borr	ı: Auc	J. 28, 1970
ometo	wn: H	DEF, # unting	ton Bea	icn, C	A					AAGIĆ					
ometor egular Se	wn: Ho ason GP	unting	MIN 1,785	G		PTS 4	SHT	SOG 4	BK 1	FC 32	FS 26	OF	CK 0	C 2	E O
ometor egular Se 997 998	ason GP 20 7 31 24	GS 20 7 30	MIN 1,785 560 2,700	G 1	A 2 0 4 1	4 2 6 3	SHT	SOG 4 1 6	BK 1 0 4	FC 32	FS 26 8 34	OF 0 0	CK 0 0	C 2 1 6 4	0 1 0
ometor egular Se 997 998 999 000 001 002	wn: Ho ason GP 20 7 31 24 24 4	GS 20 7 30 20 21 1	MIN 1,785 560 2,700 1,923 1,929	G 1 1 1 1 1	A 2 0 4 1 3 0	4 2 6 3 5 0	SHT 12 4 14 14 3 0	SOG 4 1 6 3 2 0	1 0 4 1 1 0	FC 32 11 42 37 26	FS 26 8 34 22 17 2	OF 0 0 1 0 0	CK 0 0 0 0	C 2 1 6 4 5 0	0 1 0 0 0
egular Se 997 998 999 000 001 001 002 otals ayoffs	wn: Heason GP 20 7 31 24 24 4 110	GS 20 7 30 20 21 1 99 GS	MIN 1,785 560 2,700 1,923 1,929 141 9,038	G 1 1 1 1 0 5	A 2 0 4 1 3 0 10 A	4 2 6 3 5 0 20 PTS	SHT 12 4 14 14	SOG 4 1 6 3	1 0 4 1	FC 32	FS 26 8 34 22 17 2 109 FS	OF 0 0 1 0 0 0 0	CK 0 0 0 0 0 0 0	C 2 1 6 4 5 0 18	O 1 0 0 0 0 1
ometo egular Se 997 998 999 000 001 002 otals ayoffs 997 998	wn: Heason GP 20 7 31 24 24 4 110	GS 20 7 30 20 21 1	MIN 1,785 560 2,700 1,923 1,929 141 9,038 MIN 351 450	G 1 1 1 0 5 6 0	A 2 0 4 1 3 0 10 A 0 0	4 2 6 3 5 0 20 PTS 0	SHT 12 4 14 14 3 0 47 SHT 1 DID N	SOG 4 1 6 3 2 0 16	1 0 4 1 0 7 BK 0 DUE TO I	FC 32 11 42 37 26 1	FS 26 8 34 22 17 2 109	OF 0 0 1 0 0 0 1 OF 0	CK 0 0 0 0 0 0 0 0 0 0 0 0 0	C 2 1 6 4 5 0	0 1 0 0 0 0 1 E
ometo egular Se 997 998 999 000 001 002 otals ayoffs 997 998 999 001 otals	wn: Hi ason GP 20 7 31 24 24 110 GP 4	GS 20 7 30 20 21 1 99 GS 4	MIN 1,785 560 2,700 1,923 1,929 141 9,038 MIN 351	G 1 1 1 0 5 G 0	A 2 0 4 1 3 0 10 A 0	4 2 6 3 5 0 20 PTS 0	SHT 12 4 14 14 3 0 47 SHT 1 DID N 1 0 2	SOG 4 1 1 6 3 2 0 1 16 SOG 0 OT PLAY 0 0 0 0	1 0 4 1 1 0 7 BK 0 DUE TO I 1 0	FC 32 11 42 37 26 1 149 FC 11 NJURY 10 6 27	FS 26 8 34 22 17 2 109 FS 4	OF 0 0 1 0 0 0 1	CK 0 0 0 0 0 0 0 0 0 0	C 2 1 6 4 5 0 18 C 0	0 1 0 0 0 0 1 E
ometo egular Se 997 998 999 000 001 002 otals ayoffs 997 998 999 001 otals 599	wn: Hi ason GP 20 7 31 24 24 4 110 GP 4	GS 20 7 30 20 21 1 99 GS 4 5 2 11 GS	MIN 1,785 5500 2,700 1,923 1,929 141 9,038 MIN 351 450 135 936 MIN	G   1   1   0   5   5   G   0   0   0   G   G   G   G   G   G	A 2 0 4 1 3 0 10 A 0 0 0 0 A	4 2 6 3 5 0 20 PTS 0 0 0 0 PTS	SHT 12 4 14 14 3 0 47 SHT 1 DID N 1 0 2	SOG 4 1 1 6 3 2 0 116 SOG 0 OT PLAY 0 0 0 0	BK O DUE TO I	FC 32 11 42 37 26 1 149 FC 11 NJURY 10 6 27	FS 26 8 34 22 17 2 109 FS 4 12 2	OF 0 0 1 0 0 0 1 OF 0	CK 0 0 0 0 0 0 0 0 0 0 0 0 0	C 2 1 6 4 5 0 18 C 0	0 1 0 0 0 0 1 E
ometor egular Se 9977 9998 9999 000 001 002 stals ayoffs 9998 999 101 stals s.S. Oper	wn: Hi ason GP 20 7 31 24 24 110 GP 4	GS 20 7 30 20 21 1 99 GS 4 5 2 11 GS 3 2 2 3	MIN 1,785 560 2,700 1,923 1,929 141 9,038 MIN 351 450 135 936 MIN 270 210 270	G 1 1 1 0 5 5 G 0 0 0 0 0 0 0 0 0 0 0 0 0 0 0 0	A 200 4 1 3 0 10 A 0 0 0 0 A 0 0 0 0 0 0 0 0 0 0 0	4 2 6 3 5 0 20 PTS 0 0 0 0 0 0 0	SHT 12 4 14 14 3 0 47 SHT 1 DID N 1 0 2 GWG DID N 0 0	SOG 4 1 6 3 2 2 0 16 SOG 0 0 0 0 0 0 0 0 0 0 0 0 0 0 0 0 0 0 0	1 0 4 1 1 0 7 BK 0 DUE TO 1 0 1	FC 32 11 42 37 26 1 149 FC 11 NJURY 10 6 27 E NJURY 0 0	FS 26 8 34 22 17 2 109 FS 4 12 2	OF 0 0 1 0 0 0 1 OF 0	CK 0 0 0 0 0 0 0 0 0 0 0 0 0	C 2 1 6 4 5 0 18 C 0	0 1 0 0 0 0 1 E
ometo egular Se 997 997 9998 999 0001 002 otals ayoffs 997 998 999 001 otals s.S. Oper 998 999 000 001 otals causing description	wn: Hi asson GP 20 7 31 24 4 110 GP 4 5 2 11 1 Cup GP 3 2 3 8 8 Allocate	GS 20 7 30 20 21 1 99 GS 4 5 2 11 GS 3 2 3 8 ed to Co	MIN 1,785 560 2,700 1,923 1,929 141 9,038 MIN 351 450 135 936 MIN 270 210 270 70 olumbus ir	G 1 1 1 0 5 5 G 0 0 0 0 0 0 0 0 0 0 0 0 0 0 0 0	A 20041130010 A 00000 A 00000	4 2 6 3 5 0 20 PTS 0 0 0 0 PTS	SHT 12 4 14 14 3 0 47 SHT 1 DID N 1 0 2 GWG DID N 0	SOG 4 1 6 3 2 0 16 SOG 0 0 0 0 0 0 GWA OT PLAY 0 0 0 0 0 0 0 0 0 0 0 0 0 0 0 0 0 0 0	BK O DUE TO I	FC 32 11 42 37 26 1 149 FC 11 NJURY 10 6 27 E NJURY 0	FS 26 8 34 22 17 2 109 FS 4 12 2	OF 0 0 1 0 0 0 1 OF 0	CK 0 0 0 0 0 0 0 0 0 0 0 0 0	C 2 1 6 4 5 0 18 C 0	0 1 0 0 0 0 1 E
egular Se ggular Se ggular Se 997 998 999 000 001 001 002 001 001 001 001 001 001	wn: Hi ason GP 20 7 31 24 24 4 110 GP 4 5 2 11 Cup GP 3 2 3 8 8 Allocate Retired	GS 20 7 30 201 1 99 GS 4 5 2 1 1 GS 3 2 3 8 ed to Ccon July DEF, #\$	MIN 1.785 5.60 2.700 1.929 1.41 9.038 MIN 270 210 270 7.500 1.1, 200:333	G 1 1 1 0 5 5 G 0 0 0 0 0 0 0 0 0 0 0 0 0 0 0 0	A 20041130010 A 00000 A 00000	4 2 6 3 5 0 20 PTS 0 0 0 0 0 0 0	SHT 12 4 14 14 14 3 0 47 SHT 1 0 2 GWG DID N	SOG 4 1 6 3 2 0 16 SOG 0 TPLAY 0 0 0 0 0 0 0 0 0 0 0 0 0 0 0 0 0 0 0	BK O DUE TO I O I O I O I O I O I O I O I O I O	FC 32 11 42 37 26 1 149 FC 11 NJURY 10 6 27 E NJURY 0 0 0 0	FS 26 8 34 22 17 2 109 FS 4 12 2 18	OF 0 0 1 0 0 0 1 OF 0	CK 0 0 0 0 0 0 0 0 0 0 0 0 0 0 0 0 0 0 0	C 2 1 6 4 4 5 5 0 1 8 C 0 0 1 1	0 1 0 0 0 0 1 E 0
gentar Se gentar Se	wn: Hr asson GP 20 7 31 24 4 1110 GP 4 5 2 11 11 Cup GP 3 2 3 8 Allocate Wn: Be	GS 20 7 30 201 1 99 GS 4 5 2 1 1 GS 3 2 3 8 ed to Ccon July DEF, #\$	MIN 1,785 1,760 2,700 2,700 1,923 1,929 1,41 9,038 MIN 351 450 135 936 MIN 270 210 270 750 columbus ir 11, 200: 33 re, OH	G 1 1 1 1 1 1 1 1 1 1 1 1 1 1 1 1 1 1 1	A 2 0 4 1 3 0 10 A 0 0 0 0 A 0 0 0 0 1997.	4 2 6 3 5 0 20 PTS 0 0 0 0 PTS	SHT 12 4 14 14 3 0 47 SHT 1 DID N 1 0 2 GWG DID N 0 0 0 0 0 (Northeigh	SOG 4 1 6 3 2 0 16 SOG 0 0 0 0 0 0 0 0 0 0 0 0 0 0 0 0 0 0 0	BK O DUE TO I O I O I O I O I O I O I O I O I O	FC 322 42 42 37 26 1 149 FC 111 NJURY 10 6 27 E NJURY 0 0 0 0 0 Weig	FS 26 8 34 22 17 2 109 FS 4 12 2 18	OF 0 0 1 0 0 0 1 OF 0	CK 0 0 0 0 0 0 0 0 0 0 0 0 0 0 0 0 0 0 0	C 2 1 6 4 5 0 0 1 8 C 0 0 1 1 1 1 1 1 1 1 1 1 1 1 1 1 1 1 1	0 0 0 0 0 1 E 0 0
equiar Se goular	wn: H ( sason GP	GS 20 21 1 999 GS 4 5 2 111 GS 3 2 3 8 8d to CG on July DEF, #3 118 29	MIN 270 270 2770 711, 2001 33 37e, OH MIN 989 1,662 2,651	G 1 1 1 1 0 0 5 5 G 0 0 0 0 0 0 0 0 0 0 0 0 0 0 0	A 2 0 4 1 1 3 0 0 1 0 0 0 0 0 0 0 0 0 0 0 0 0 0	4 2 6 3 5 0 2 0 0 0 0 0 0 0 0 0 0 0 0	SHT 12 4 14 14 14 14 14 17 19 10 10 10 10 10 10 10 10 10 10 10 10 10	SOG 4 1 1 6 3 2 2 0 0 1 16 SOG 0 0 0 0 0 0 0 0 0 0 0 0 0 0 0 0 0 0 0	BK 1 0 1 1 1 1 1 1 1 1 1 1 1 1 1 1 1 1 1	FC 322 11 42 26 1 149 26 1 1 1 1 1 1 1 1 1 1 1 1 1 1 1 1 1 1	FS 26 8 34 22 17 2 109 FS 4 12 2 18	OF 00 1 00 00 1 OF 0	CK 0 0 0 0 0 0 0 0 0 0 0 0 0 0 0 0 0 0 0	C 2 1 6 4 4 5 5 0 1 8 C 0 0 1 1	0 1 0 0 0 0 1 E 0
ometov ggular Se	wn: H. 200	GS 20 7 30 200 21 1 999 GS 4 5 2 1 1 GS 3 2 2 3 8 ed to CC on July 18 18 29 GS 2 1 1 1 1 1 1 1 1 1 1 1 1 1 1 1 1 1 1	MIN 1,785 560 560 560 1,723 31 31,760 7,700 1,700 1,700 7,70	G 1 1 1 0 5 5 G 0 0 0 0 G 0 0 0 0 0 0 0 0 0 0 0	A 2 0 4 1 3 0 10 A 0 0 0 0 0 A 0 0 0 0 0 0 1 1 1 A 0 0 0 0	4 2 6 3 5 0 2 0 0 0 0 0 0 0 0 0 0 0 0 0 0 0	SHT 12 4 14 14 3 0 47 SHT 1 DID N 1 0 2 GWG DID N 0 0 0 0 0 0 0 0 0 0 0 0 0 0 0 0 0 0	SOG 4 1 1 6 3 2 0 0 16 0 0 0 0 0 0 0 0 0 0 0 0 0 0 0 0	BK O DUE TO I O I O I O I O I O I O I O I O I O	FC 322 11 422 26 1 149 10 6 27 E NJURY 0 0 0 0 0 Weig	FS 26 8 344 222 17 2 109 FS 4 12 2 18 htt: 16 FS 11 100 21	OF 0 0 1 0 0 0 1 0 0 0 0 0 0 0 0 0 0 0 0	CK 0 0 0 0 0 0 0 0 0 0 0 0 0 0 0 0 0 0 0	C 2 1 6 4 4 5 0 18 C 0 0 1 1 1 C 3 2	il 1, 1979

Lenhart, Hometo	wn: Y	n - FW orba L	D, # 32 inda, C	A		(Azu Heig	sa Pac ht: 6-1	ific)		Weig	jht: 19	0	Bori	n: Au	g. 28, 1986
Regular Se 2008 2009 2010 Totals Playoffs	GP 10 26 27 63	GS 3 10 17 30	MIN 278 1065 1640 2983	G 4 3 6 13	A 0 2 2 4	PTS 8 8 14 30	SHT 8 32 55 95	SOG 5 13 21 39	BK 0 0 0	FC 14 33 38 85	FS 6 23 35 64	OF 3 15 25 43	CK 0 0 0	C 0 4 1 5	E 1 0 1 2
2008 2009 2010 Totals U.S. Oper	GP 2 2 2 6	GS 0 1 1 2	MIN 8 106 98 212	G 1 0 0	A 0 0 0 0	PTS 2 0 0 2	SHT 1 4 3 8	SOG 1 2 0 3	BK 0 0 0	FC 0 3 2 5	FS 0 4 2 6	OF 0 1 1 2	CK 0 0 0	C 0 0 0	E 0 0 0
2008 2009 2010 Totals Acquired:	GP 2 1 4 7	GS 2 1 4 7	MIN 156 77 376 609 fourth rou	G 1 0 2 3	A 0 0 1 1	PTS 2 0 3 5	GWG 1 0 1 2 of the 20	0 0 0	C 0 0 2 2	E 0 0 0					
Departed:			fourth rou Jose on Jo #21	an. 13,	201	1 for a	first roun	d pick in	the 201	1 SuperE	Oraft				
Regular Se	wn: Ro	aleigh,	NC			DTO		nt: 5-11	DI		jht: 16				. 12, 1980
2000 2001 U.S. Oper	GP 4	GS 0	MIN 32	G 0	A 1	PTS 1	SHT DID N 2	SOG IOT PLAY 0	BK O	FC 3	FS O	OF O	CK 0	C 1	0
2000 2001 Totals Acquired:	GP 1 1 2 Claim	GS 0 0 0 ed from	MIN 11 20 31 the Nike	G 0 0 0 Project	A 0 1 1 1-40 re	PTS 0 1 1 oster on	GWG 0 0 0 May 8,	GWA 0 0 0 2000 us	C 0 0 0 ing MLS	E 0 0 0 lottery p	rocess.				
Maisonr Hometo	neuve,	Brian	lov. 16, 2 - MID, # . MI				(India	ına) nt: 5-11		Weid	jht: 17	0	Bori	n: Jun	e 28, 1973
Regular Se 1996 1997 1998 1999 2000 2001	eason GP 15 32 13 29	GS 13 30 12 28	MIN 1209 2734 903 2495	G 5 3 3 2	A 2 9 7 8 5	PTS 12 15 13 12 DID N 21	SHT 22 52 15 28 NOT PLAY	SOG 12 23 7 15 DUE TO	BK 1 0 0 0 0 INJURY	FC 24 52 12 40 57	FS 27 50 14 42 28	OF 2 14 1 4	CK 4 13 1 0	C 1 2 0 2	E 0 0 0 0
2002 2003 2004 Totals Playoffs	26 23 9 172	26 20 5 159	2238 1730 427 13920		6 0 0 27	8 2 0 83	29 9 6 187	9 3 2 85	0 0 0	57 55 19 316	52 25 8 247	3 1 0 28	0 0 0 21	5 5 4 20	0 0 0
1996 1997 1998 1999 2001 2002 2004 Totals U.S. Oper	GP 3 4 1 2 2 5 0	GS 3 4 1 2 2 4 0 16	MIN 270 360 6 142 180 359 0 1317	G00000000	A 1 2 0 0 0 0 0 0 0 3	PTS 1 2 0 0 0 0 0 0 0 3	SHT 3 7 0 1 2 5 0 18	SOG 2 3 0 0 1 3 0 9	BK 0 0 0 0 0 0	FC 4 7 1 6 1 7 0 26	FS 9 6 0 2 3 4 0 24	OF 1 0 0 1 0 1 0 3	CK 2 0 0 0 0 0	000000000000000000000000000000000000000	E 0 0 0 0 0 0
1998 1999 2000 2001 2002 2003 2004 Totals Acquired:	GP 2 1 0 3 4 1 2	GS 2 1 0 3 4 1 1 12 ed to Th	MIN 150 50 0 225 332 57 112 959 e Crew o	G 0 0 0 0 1 0 1 on Febro	A 0 0 0 0 1 0 0 0 1 1 0 0 0 1 1 0 0 0 1 1 0 0 0 1 1 0 0 0 1 1 0 0 0 1 1 0 0 0 1 1 0 0 1 1 0 0 1 1 0 1 1 0 1	PTS 0 0 0 0 1 0 2 0 3	GWG 0 0 0 0 0 0	GWA 0 0 0 0 1 0 0 0	C 1 2 0 1 0 0 1 5	E 0 1 0 0 0 0					
Departed: Marino,	Retired	on Janu	ary 31, 2	2005.	,			ard CC							
Hometo Regular Se	wn: Po eason	mpan	o Beaci			DTC		ard CC			ht: 14			n: Apr	il 24, 1973
1996 1997 Totals	GP 29 28 57	GS 18 7 25	MIN 1,700 1,239 2,939	G 11 8 19	A 4 4 8	PTS 26 20 46	SHT 52 38 90	SOG 36 24 60	BK 0 0 0	FC 41 30 71	FS 34 30 64	OF 28 30 58	CK 0 1	0 6	E O O
Playoffs 1996 1997 Totals Acquired: Departed:	GP 3 4 7 Drafte Trade	GS 0 0 0 d by the	MIN 92 82 174 Crew in sas City o	G 0 0 0 the 12 on Oct	A 0 1 1 2th rou . 30,	PTS 0 1 1 1 1 1997 f	SHT 1 0 1 1th overd or Frank	SOG 0 0 0 all) of the Klopas.	BK 0 0 0 1996 N	FC 0 1 1 NLS Draft.	FS 2 0 2	OF 2 2 4	CK 0 0 0	C 0 0	E 0 0

Martino, K	yle- MID,	#10			(Vire	ginia)														
<b>Hometown</b> Regular Seaso	: Westpor	+, CT				jinia)  ht: 5-1			ght: 144			: Feb.	19, 19	981						
2002 2 2003 2 2004 2 2005 2 2006 6	9 27 7 27	MIN 1455 1765 2301 2248	G 2 2 5 0	A 5 4 2 8	PTS 9 8 12 8	SHT 28 25 31 24	SOG 11 13 17 9	BK 0 1 2 0	FC 29 36 36 32	FS 43 79 84 77	OF 2 3 12 15 2	20 10 2 3 2	C 3 1 1 6	0 0 1						
Iotals I Playoffs	06 93 SP GS	400 8169 MIN 174	10 G 0	0 19 A 2	2 39 PTS 2	10 118 SHT 0	4 54 SOG 0	0 3 BK 0	5 138 FC 5	10 293 FS 5	2 34 OF	37 CK	12 C 0	0 2 E 0						
2002 4 2004 2 Totals 6 U.S. Open Cu G 2002 4	3	174 159 333 MIN 226	0 0 0 G	A 2 0 2 A 3	O 2 PTS	GWG	1	0 0 0 C	5 2 7 E 0	8	0	0 5	1	0 0 0						
2003 2004 2 2005 1 Totals 7	1 1 4	150 120 496	0 1 2	DID 0 0 3	0 2 7	0	0 0 0	1 0 2	0											
Acquired: Sele Departed: Trad Matteo, Jel Hometown	ded to the Lo	s Angele	s Gala:	xy wit	h John	Wolynied (St. J	c, in exchi ohn's)	ange for							2, 2006	5.				
Regular Seaso	n	MIN	G	Α	PTS	SHT	ht: 5-5	BK	ght: 140	FS	OF	: Aug. CK		80 F						
23, 2003 atte	0 6 6 Selected in the er being rele	14 286 300 ne second ased by 1	N.Y.		0 2 2 20 ov	0 2 2 erall) of t	0 1 1 he 2002	O O O MLS Su		1 25 26 Signed	0 1 1 to a de	0 0 velopme							waiver	on Mo
Departed: 1 McBride, Br Hometown	raded to N. rian - FWI	Y., with C D, #20	Jhris Le		n excho	(Sain	t Louis)		arch 13, 3			t was no			end of t	the 20	03 sea	son.		
Regular Seaso	n				PTS 37		sog	BK O	FC.			CK	_	F						
1996 2 1997 1 1998 2 1999 2 2000 1	3 13 4 24 5 25 8 17	MIN 2,307 1,069 2,117 2,209 1,523	10	A 3 6 7 10 5	18 27 20 17	SHT 79 40 80 79 47	44 18 30 31 22	0 0 0	21 8 26 19	FS 46 29 68 57 48	OF 10 9 17 11	0 0 0	0 3 2 1	0000						
2001 1 2002 1 2003 2 Totals 1	5 14 4 14 4 23 61 158	1,326 1,239 2,183 13,97	3 62	6 5 3 45	8 15 27 169	30 37 68 460	13 14 34 206	0 0 0	14 12 20 132	31 50 78 407	5 9 15 81	0 0 0 2	0 1 3 11	0 0 0						
1996 3 1997 4 1998 5 1999 5 2001 2002 5	6P GS 3 4 5 5	MIN 258 334 421 450	G 2 1 4 0	A 0 1 0 2	PTS 4 3 8 2	SHT 5 7 12 9	SOG 2 3 8 3 OT PLAY I	BK 0 0 0 0	FC 2 3 6 6 INJURY	FS 7 11 5	OF 0 6 2 3	CK 0 0 0	C 0 0 2 0	E 0 0 0						
2002 5 otals 2 J.S. Open Cu	2 22	470 1933	2 9	0 3	4 21	20 53	9 25	0	3 20	6 48	2 13	0	3	0						
1998 4 1999 2 2000 1	4 2 1 2	MIN 357 180 120 180	G 3 2 1 0	A 0 0 0	PTS 6 4 2	GWG 0 0 0	0 0 0	0000	E 0 0 0											
2002 4 2003 0	4 0 3 13 elected by th	180 351 0 1188	0 2 0 8 in the fi	0 0 1	4 0 17 nd (1st	0	0	0 0 0 0	0 0 0 0 uural MIS	Draft										
Departed: S  McCarty, C  Hometown	elected by the	#5	the Eng	glish P			of Was				Borr	: Oct.	5 10	77						
Regular Seaso 2002 1 2003 1	P GS 8 13 9 14	MIN 1,176 1,226 2,402	G 1	A 2 0 2	PTS 4 0	SHT 5 4	SOG 1 0	BK 1	FC 31 24 55	FS 16 12 28	OF 0 0	CK 0 0 0	C 8 5	E 2 0 2						
	GP GS 5 elected by th	MIN 369 ie Crew i	G 0 in the fi	A O rst rou		9 SHT 3 overall)	SOG 1 of the 200	BK O O2 Wai	FC 6	28 FS 1	OF O	CK 0	13 C 0	2 E O						
Mediate, D Hometown	: Southlal	MID, #2		us sec	(Mai	ryland) ht: 5-9	}	Weig	ght: 165		Born	: June	1, 19	82						
Regular Seasc G 2005 1 Acquired: Sele Departed: Trae	SP GS 1 4 ected in the s	MIN 478 second ro in excho	1 ound (N	A 0 lo. 23 r D.C.	PTS 2 overa	SH 12	SOG 7 2005 ML	BK 8 S Superl	FC 1 Draft. 2007 Suj	FS O oplemer	OF 1 Ital Draf	CK 0 t, on Ma	0	E 0 , 2006.						
Michallik, J Hometown	lanusz - D : Glaston	EF, #4			(Tun		nmunity	/ Colle				: Apri								
Regular Seasc G 1996 3 1997 1 Totals 4 Playoffs	6P GS 1 28 0 6	MIN 2,490 447 2,937	G 0 0	A 0 0	PTS O O O	SHT 14 3 17	SOG 2 0 2	BK 0 0 0	FC 30 5 35	FS 23 6 29	OF 0 0	CK 0 2 2	C 2 0 2	E O O						
1ayotts 1996 1	1	MIN 83	G	A	PTS O	SHT 0	SOG 0 rall) in 19	BK O	FC 0	FS O	OF 0	CK 0	C	E O						

### CREW HISTORY

Migliora						(St	John's)								
Hometor Regular Se	ason						ht: 6-1			jht: 180			: Sept		
2007 2008	GP 23 14	GS 17 7	MIN 1622 471	G 3 0	2	PTS 8	SHT 18 2	SOG 7 0	BK 1 O	FC 26 5	FS 11	OF 1	CK 0	C	0 0
Totals	37	24	2093	3	3	9	20	7	ĭ	31	13	2	ŏ	2	ŏ
U.S. Oper 2007	GP 1	GS 1	MIN 90	G	A 0	PTS O	GWG 0	GWA 0	C	E O					
2008 Acquired:	From Lo	os Angel	es, in exc	hange	tor a	conditi	onal thir	d-round sel	ection in	the 200	8 Super	Draft, o	n Jan. 1	9, 200	07.
Departed:						tor a co	onditiona	ıl tourth-rou	ind selec	ction in th	e 2010	SuperL	ratt, on	Jan. 9,	2009.
Miguez, Hometor Regular Se	vn: So	an Isidi	, #24 ro, Arg	entine	0	Heig	ht: 5-7	7	Weig	ht: 150		Born	: June	6, 19	67
1997	GP 17	GS 16	MIN 1,361	G	A 2	PTS 2	SHT 1	SOG 0	BK 1	FC 28	FS 17	OF 0	CK 2	C 1	E O
Acquired: Departed:	Signe Contr	d as a d act expir	liscovery ed on De	player c. 31,	on M	arch 13 7.	5, 1997								
Miller, R	yan -	MID, #	21			(Not	re Dan jht: 5-1	ne)	Wois	jht: 165		Born	: Dec.	14 10	9.4
Regular Se	ason GP	GS	MINI	G	А	PTS			BK		FS				
2008 *Only app Acquired:	0 peared i	0 n reserve	0 e aames	G 0	0	0	SHT 0	SOG 0	0	FC 0	0	OF O	CK 0	0	E O
Acquired: Departed:	Selecte Waive	d by the	Črew in ot. 12, 2	the thi	rd rou	nd (No	. 31 ove	erall) of the	2008 3	SuperDra	t.				
Miller, To	odd - I	MID, #	17				stminst			jht: 180		Born	: Nov.	20 1	973
Regular Se	ason GP		MIN	G	Α	PTS	SHT	SOG	BK	FC	FS	OF			
1996 1997	3	GS 2 1	1 <i>57</i> 81	Ö	0	0	1	0	0	0	0	0	0 0	0	E 0 0
Totals Playoffs	6 CB	3	238	0	1	] DTC	2	1	0	4	1	1	0	0	0
1996 Acquired:	GP 1 Soloci	GS 0	MIN 10	G O	A O	PTS 0	SHT	SOG 0 all) in the 1	0 0 006 MI	FC 1	FS O	OF 0	CK 0	0	E 0
Departed:	Waiv	ed on A	ug. 12, 1	997.	iliu ic	ona jo	Jili Oveic	any mrine r	770111	Diuli.					
Moffat, Hometo	wn: G			and		Heig	ht: 6-0	)	Weig	ht: 175	;	Born	: May	15,	1986
Regular Se 2007	GP 1	GS	MIN 90	G	A	PTS O	SHT	SOG	BK O	FC 0	FS O	OF 0	CK 0	C	E O
2008 2009	<i>7</i> 12	6	513 531	2	0	4	15	4	0	10 15	1	1	1	3	Ŏ 1
2010 Totals	24 44	23 36	1951 3085	2 5	1	5 11	41 66	1 <i>7</i> 23	0	21 46	18 24	5 7	0	8 12	0
U.S. Oper	GP GP	GS	MIN	G	A	PTS	GWG	GWA	С	Е					
2007 2008 2009	1	1	90	0	TON O TON	0	0	0	1	0					
2010 Totals	1	1 2	78 168	0	0	0	0	0	0	0					
Acquired: Departed:	Signed Selecte	via disc	overy on rtland in	Sept.	18 20 10 Ex	007 pansion	n Draft								
Monome	wn: Cı						o Wes jht: 6-0		Weig	jht: 180	,	Born	: Marc	h 2,	1975
Regular Se	GP 1	GS 0	MIN 26	G	A	PTS	SHT	SOG	BK O	FC 0	FS O	OF 0	CK 0	C	E O
Acquired: Departed:	Caller Sent b	d up fror	n the Ohi he USISL	о Хоас	gz of 1 ot. 9,	he USI 1996.		pt. 5, 199		O	0	0	0	0	0
Moreno, Hometo	Aleja	ndro -	FWD, #	10		(UN	C-Gree jht: 5-9	nsboro)	Wain	jht: 170		Dann	a luba	0 10	70
Regular Se			MIN		А	PTS	SHT	SOG	BK	FC.	FS	OF	: July CK		
2007 2008 2009	25 27 22	GS 25 27 17	2205 2428 1605	G 7 9	A 7 4	21	52 46	31 19 12	0	50 34	86 69	31 25 23	0	C 3 1	E 0 0
Totals	22 74	1 <i>7</i> 69	1605 6238	4 20	12	9 52	24 122	12 62	0	27 192	37 79	23	8	4	0
Playoffs 2008	GP 4	GS 4	MIN 360	G	A 3	PTS	SHT 8	SOG 3	BK O	FC 5	FS 10	OF	CK 0	C	E O
2009 Totals	1 5	1 5	90 1260	0	0	0 5	1 9	1 4	0	0 5	5	0	0	Ĭ	0
U.S. Oper	GP 2	GS	MIN	G 0	Α	PTS	SHT	SOG	BK	FC	FS	OF	СК	C	F
2008	2	0	197	0	0	0	0	0	0	0	0	0	0	0	0
Totals Acquired: Departed:	From Select	2 Houston ted by Pl	240 , in excha	0 inge fo	0 or Jose e 200	0 ph Ngv 9 Expr	o wenya, o	0 on May 9, raft on No	0 2007. v 25.2	0	0	0	0	0	0
Moss, Bi	randoi	n- DEF,	# 21		200		w Mexi								
Regular Se	wn: A ason GP	upudu 20	MIN	NM G	А	Heig PTS	<b>sht: 6-</b> 1	SOG	Weig! BK	ht: 185	FS	Born OF	: May		1984 E
2006 2007	20	17	1610	0	0	0	8	2 NOT PLA	1	FC 37 O INIUR'	18	0	0	C 5	ī
Totals U.S. Oper	20 Cup	17	1610	0	0	0	8	2		O INJUR'		0	0	5	1
2006	GP 2	GS 2		MIN 147		G	A 0	PTS O	GWG	7	GWA		C 1		E 0
2007 Totals Acquired:	1 3 Solocto	1 3	third ro	90 237	27	0	0 0 of the 20	0	0	-fe	0		0		0
Departed:	Retired	on Janu	ary 25, 2	2008.	. 2/ 0	verali)	or me 20	JOU IVILS S	operur	art.					

Napoleo	n, Mai	t - GK	, #18		-	Colu	mbia)								
Hometov Regular Sec	vn: Fe				ì	leigh	nt: 6-1		Weigl	ht: 175		Born:	Aug.	18, 1	977
1999 2000 Totals	GP 2 8 10	GS 1 7 8	MIN 135 671 806	SHTS 9 38 47		C/P 5 26 31	GA 7 19 26	GAA 4 12 16	PKG/A 2.67 1.61 1.79	SOG// 0/0 0/1 0/1	AW-L 0/0 N/A 0/0	SHU	1-1 1-4-2 2-5-2	0	
J.S. Open 2000 Acquired:	Cup GP 3 Acquire	GS 3 d in a tro	MIN 300 ade with	REC 2-0-1 Migmi i	SHT S 15 in exch	SVS lange	GA 13	GAA 2	SO 0.60 on Jan.	PKG/A	0/0				
Departed:	Waived	on Apri	il 13, 20	001.		_									
<b>Ngweny</b> Hometov Regular Sec	<b>vn: Bu</b> ason	laway	o, Zimi	babwe	e f	Heigh	tal Car nt: 6-1			nt: 175		Born:			1981
2006 2007	GP 20 5	GS 17 5	MIN 1398 418	G 5 0		PTS 12 2	SHT 27 5	SOG 13 2	BK O 1	FC 26 6	FS 29 7	OF 27 3	CK 0 0	C 5 0	E 2 0
Totals J.S. Open	25 Cup GP	GS GS	1816 MIN	5 G		14 PTS	32 GWG	15 GWA	1 C	32 E	36	30	0	5	2
2007 Acquired: Departed:	1	0	27	0	0 0	)	0	O John Wo no, on Ma	0 olyniec, c	0 n May 1 07	2, 200	6.			
Noonan, Hometov	Pat -	MID/F\	WD, #1		(	India		-,		ht: 170		Born:	Aug.	2, 19	80
Regular Se		GS	MIN 531	G		PTS	SHT 9	SOG 4	BK O	FC 4	FS 9	OF 2	CK 0	C	E O
2008 2009 Totals	5 16	6 2 8	206 737	0	1 1	1	3 12	2	0	1 5	10	2 4	000	0	0
Acquired: Departed:	Tradeo	os Angel to Hous	es, in ex ston, in e	change xchange	tor Kyl e for Al	e Mar lejandr	tino and to Morer	John Wo no, on Ma	ay 9, 20	n May 1 07.	2, 200	0.			
<b>Nyazam</b> Hometov Regular Se	vn: Bu	ınley - laway	MID, # o, Ziml	:31 babwe	) (	Lee) Heigh	nt: 6-1		Weigl	ht: 172		Born:	Jan. 6	, 198	33
		GS 0	MIN 0	G	0 0		SHT 0 0	SOG 0	BK O	FC 0	FS O	OF 0	CK 0	000	E 0 0
2008 2009 *Only app J.S. Open	eared ir Cup		games	Ō	0 (			0	0	0	0	0	0	0	0
2009 Acquired:	GP 1	GS 1	MIN 120	G 0 Sept	1 1	PTS 1 008.	GWG 0	GWA 0	C	E O					
Departed:			covery or ed Dec. 3	31, 200			-61.1								
<b>O'Brien,</b> Hometov Regular Se	vn: Me ason				,	Heigh	phis) nt: 5-11			ht: 155		Born:	Oct. 2	9, 19	
2006 Only app	GP 0 eared ir	GS 0 reserve	MIN 0 games.	G 0	0 0		SHT 0	SOG 0	BK O	FC 0	FS O	OF 0	OK 0	0	E O
Acquired: Departed:	Selecte Waive	ed by the d July 1	Crew ir 1, 2006	the 3rd	rounc	l (No.	33 over	all) of the	2006 /	ALS Supe	rDraft.				
Oshoniyi Hometov	vn: Po	GK, #1 ughke	epsie, I	NY			hern Co nt: 6-1	onnecti	cut St.) Weigl	ht: 190		Born:	Nov.	3, 19	71
Regular Ser 1996	GP 13	GS 13	MIN 1170	SHTS 109	SV 64	i i	C/P 62	GA 33	GAA 2.54	PKG 2/3		SOG/A 13/17	W-L 3-10	9	SHU 3
Acquired: Departed:	Selecte			the tittle	1 round	1 (4 l st	overall	of the 19		Draft.					
		d on No	ov. 7, 19	96.											
Hometov	, Dunc	d on No an - M	ov. 7, 19 IID, # 8	96.	l í	Heigh		ullerton	)	ht: 160		Born:		14, 1	977
Hometov Regular Sec	Dunc vn: Ko cason GP 20	an - Marori, N	ov. 7, 19  IID, # 8  New Ze	96. ealand	A F	Heigh PTS I	state Funt: 5-9	<b>illerton</b> SOG	) Weigl BK O	FC	FS	Born: OF O	June CK 0	C	Е
Hometov Regular Sec	, Dunc vn: Ko ason GP	d on No an - M	ov. 7, 19 IID, # 8 New Ze	96. ealand	A F 1 1 4 4 4 0 0 0 1 5	Heigh PTS I 4 O 5	SHT 16 15 16 20	SOG 5 7 8	Weigl			Born:	<b>June</b> CK		
Hometov Regular Sec 2001 2002 2003 2004 2005 2006 2007	yn: Ko ason GP 20 20 23	GS 12 17 18	MIN 1233 1608 1717 2020	96. ealand G 0 0	A F 1 1 4 4 4 0 0 0 1 5 DID N 2 2 2	Heigh PTS 1 4 0 5 NOT PL 2	SHT 16 15 16 20	SOG 5 7	) Weigl BK 0 0 0 0 0	FC 28 30 32	FS 38 33 26 32	Born: OF O O	June CK 0 10 5 1	C 3 7 6	E 0 0 0
Hometov Regular Sex 2001 2002 2003 2004 2005 2006 2006 2007 2008	yn: Koason GP 20 20 23 28 9 19	GS 12 17 18 21 9 13 1 2	MID, # 8 New Ze MIN 1233 1608 1717 2020 776 1231 174 218	ealand G 0 0 2 0 1	A F 1 1 4 4 4 0 0 0 1 5 DID N 2 2 4 6 0 0 1 1 1 1	Heigh PTS 1 4 2 5 5 NOT PL 2 6 0	SHT 16 15 16 20 AY DUE 8 9 2 3	SOG 5 7 8 8 TO INJUF 3 5 1	Weigl BK 0 0 0 0 0 0 0 0 0 0	FC 28 30 32 43 19 17 4 3	FS 38 33 26 32 20 26 5 5	Born: OF 0 0 0 3 0 4 1	June CK 0 10 5 1 13 0 1 2	C 3 7 6 2 1 3 1 0	E 0 0 0 0 0 0 0 0 0 0 0 0 0 0 0 0 0 0 0
Oughton Hometov Regular Ses 2001 2002 2003 2004 2005 2006 2007 2007 2008 2009 2010 Totals Playoffs	yn: Korson GP 20 20 23 28 9 19 5 9 3 136	GS 12 17 18 21 9 13 1 2 0 93	MID, # 8 New Ze MIN 1233 1608 1717 2020 776 1231 174 218 41 9018	996. G 0 0 0 2 0 1 0 0 0 2	A F 1 1 4 2 0 0 0 1 5 DID N 2 2 2 4 6 0 0 1 1 0 0 1 1 3 1	Heigh PTS 1 4 4 0 5 5 NOT PL 2 6 6 0 1 1 0	SHT 16 20 AY DUE 8 9 2 3 0 89	SOG 5 7 8 8 TO INJUE 3 5 1 2 0 39	) Weigl  BK 0 0 0 0 0 0 0 0 0 0 0 0 0 0 0 0	FC 28 30 32 43 19 17 4	FS 38 33 26 32 20 26 5 5 0 185	Born: OF O O O O A I I O I O I O	June CK 0 10 5 1 13 0 1 2 0 32	C 3 7 6 2 1 3 1 0 0 23	E 0 0 0 0 0 0 0 0 0 0 0 0 0 0 0 0 0 0 0
Hometov Regular Ses 2001 2002 2003 2004 2005 2006 2007 2008 2007 2008 2009 2010 Totals Playoffs	, Dunc vn: Ko asson GP 20 20 23 28 9 19 5 9	GS 12 17 18 21 9 13 1 2 0	MIN 1233 1608 1717 2020 776 1231 174 218 41	ealand G 0 0 2 0 1	A F 1 1 4 2 0 0 0 0 1 3 1 0 0 0 0 0 0 0 0 0 0 0 0 0	Heigh PTS 1 4 0 5 5 NOT PL 2 6 0 1 1 0 1 9	SHT 16 15 20 AY DUE 8 9 2 3 0 89 SHT 7 1	SOG 5 7 8 8 TO INJUE 3 5 1 2	Weigl  BK 0 0 0 0 RY 0 0 0 0 0 0 0 0 0 0 0 0 0 0	FC 28 30 32 43 19 17 4 3 0	FS 38 33 26 32 20 26 5 5 0	Born:  OF  O  O  O  A  I  I  O	June CK 0 10 5 1 13 0 1 2 0	C 3 7 6 2 1 3 1 0 0	E 0 0 0 0 0 0 0 0 0 0 0 0 0 0 0 0 0 0 0
Hometov Regular Ser 2001 2002 2003 2004 2005 2006 2006 2007 2008 2009 2010 2010 2010 2010 2002 2004	yn: Korson GP 20 20 23 28 9 19 5 9 3 136	GS 12 17 18 21 9 13 1 2 0 93 GS	MIN 461	G 0 0 0 2 0 1 0 0 0 3 G 0 0 0 0 3	A F 1 1 4 2 2 2 2 2 2 2 2 2 2 2 2 2 2 2 2 2	Heigh PTS 1 4 4 5 5 NOT PL 2 6 6 1 1 1 7 1 1 1 1 1 1 1 1 1 1 1 1 1 1	SHT 16 15 20 AY DUE 8 9 2 3 0 89 SHT 7 1 AY AY	SOG 57 8 8 TO INJUI 3 5 1 2 0 39 SOG 3	) Weigl  BK  0  0  0  0  0  0  RY  0  0  0  0  BK	FC 28 30 32 43 19 17 4 3 0 176	FS 38 33 26 32 20 26 5 5 0 185 FS 14	Born:  OF  O  O  O  A  I  I  O  O  O  O  O  O  O  O  O  O  O	June CK 0 10 5 1 13 0 1 2 0 32 CK 0	C 3 7 6 2 1 3 1 0 0 0 23 C 1	E 0 0 0 0 0 0 0 0 0 0 0 0 0 0 0 0 0 0 0
Hometox Regular Ser 2001 2002 2003 2004 2005 2005 2006 2007 2008 2009 2010 (Intals, 2002 2004 2008 2009 2010 2008 2009 2009 2009 2009 2009 2009 200	, Dunc yn: Ko cason GP 20 20 23 28 9 19 5 9 3 136 GP 5	d on No an - M arori, N GS 12 17 18 21 9 13 1 2 0 93 GS 5 2	MIN 1233 1608 1717 2020 776 1231 174 218 41 9018 MIN 461 180 641	996.  G 0 0 0 2 0 1 0 0 3 G 0 0	A F 1 1 1 4 4 4 6 0 0 0 0 0 0 0 0 0 0 0 0 0 0 0 0	Heigh PTS 1 4 0 5 5 NOT PL 2 6 0 1 1 0 NOT PL	SHT 16 20 15 20 20 3 0 8 8 9 2 3 0 8 8 9 8 8 9 8 8 9 8 8 9 8 8 9 8 8 9 8 8 9 8 8 9 8 8 9 8 8 9 8 8 9 8 8 9 8 8 9 8 8 9 8 8 9 9 8 9	SOG 57 8 8 TO INJUL 3 5 1 2 0 39 SOG 3 0	) Weigl  BK  0  0  0  0  0  0  RY  0  0  0  0  BK	FC 28 30 32 43 17 4 3 0 176 FC 13 7	FS 38 33 26 32 20 26 5 5 0 185 FS 14	Born:  OF  O  O  O  A  I  I  O  O  O  O  O  O  O  O  O  O  O	June CK 0 10 5 1 13 0 1 2 0 32 CK 0	C 3 7 6 2 1 3 1 0 0 0 23 C 1	E 0 0 0 0 0 0 0 0 0 0 0 0 0 0 0 0 0 0 0
Hometox Regular Ser 2001 2001 2002 2003 2004 2005 2006 2007 2008 2009 2010 fotals 2008 2009 2010 fotals 2009 2010 fotals 2000 5200 64 2005 2006 2007 2008 2009 2010 65 2009 2010 67 2009 2010 67 2009 2010 67 2009 2010 67 2009 2010 67 2009 67 67 67 67 67 67 67 67 67 67 67 67 67	yn: Ki ason GP 20 20 223 228 9 19 5 9 136 GP 5 2 2 7 Cupper	GS 12 1 2 1 2 1 2 1 2 2 1 2 2 7 GS	MIN 1233 1608 1717 2020 776 1231 174 218 41 9018 MIN 461 180 641 MIN	996.  G 0 0 0 2 0 1 0 0 3 G 0 0	A F 1 1 1 4 4 4 6 0 0 0 0 0 0 0 0 0 0 0 0 0 0 0 0	Heigh PTS 1 44 2 55 56 GOT PL 2 7 1 1 1 1 1 1 1 1 1 1 1 1 1 1 1 1 1 1	SHT 15 16 20 AY DUE 8 9 2 2 3 0 89 SHT 7 1 AY AY AY AY AY AY 8 GWG	SOG 5 7 8 8 1 TO INJUL 3 3 5 1 2 0 3 3 9 SOG 3 0 GWA	) Weigl  BK 00 00 00 00 00 00 00 00 00 00 00 00 00	FC 28 30 32 43 19 17 4 3 0 176 FC 13 7	FS 38 33 26 32 20 26 5 5 0 185 FS 14 3	Born:  OF  O  O  O  O  O  O  O  O  O  O  O  O	June CK 0 10 5 1 13 0 1 2 0 32 CK 0 0	C 3 7 6 2 1 3 1 0 0 2 3 C 1 0	E 000000000000000000000000000000000000
Hometox Regular Ser 2001 2001 2002 2003 2004 2005 2006 2007 2008 2009 2010 fotals 2008 2009 2010 fotals 2009 2010 fotals 2000 5200 64 2005 2006 2007 2008 2009 2010 65 2009 2010 67 2009 2010 67 2009 2010 67 2009 2010 67 2009 2010 67 2009 67 67 67 67 67 67 67 67 67 67 67 67 67	, Dunc yn: Ko cason GP 20 20 23 28 9 19 5 9 3 136 GP 5	d on No an - M arori, N GS 12 17 18 21 9 13 1 2 0 93 GS 5 2	MIN 1233 1608 1717 2020 776 1231 174 218 41 9018 MIN 461 180 641	ealand G 0 0 0 2 0 1 0 0 0 2 0 0 0 0 0 0 0 0 0 0	A F 1 1 1 1 1 1 1 1 1 1 1 1 1 1 1 1 1 1	Heigh PTS 1 4 4 5 5 5 4 4 7 7 7 7 7 7 7 7 7 7 7 7 7	SHT 16 15 16 15 16 16 15 16 16 16 16 16 16 16 16 16 16 16 16 16	SOG 5 7 8 8 8 TO INJUS 3 5 1 2 0 3 9 SOG 3 0 0 0 0 0 0 0 0 0 0 0 0 0 0 0 0 0 0	) Weigl BK 00000000000000000000000000000000000	FC 28 30 32 43 17 4 3 0 176 FC 13 7	FS 38 33 26 32 20 26 5 5 0 185 FS 14 3	Born:  OF  O  O  O  O  O  O  O  O  O  O  O  O	June CK 0 10 5 1 13 0 1 2 0 32 CK 0 0	C 3 7 6 2 1 3 1 0 0 2 3 C 1 0	E 000000000000000000000000000000000000
Hometox Regular Ser 2001 2001 2002 2003 2004 2005 2006 2007 2008 2009 2010 fotals 2008 2009 2010 fotals 2009 2010 fotals 2000 5200 64 2005 2006 2007 2008 2009 2010 65 2009 2010 67 2009 2010 67 2009 2010 67 2009 2010 67 2009 2010 67 2009 67 67 67 67 67 67 67 67 67 67 67 67 67	Punckers Korson Kanada	d of No.	xx. 7, 19  IIID, # 8 New Ze  MIN 1233 1608 1717 2020 776 1231 174 401 9018  MIN 461 180  641 MIN 655 318 90 195	G 0 0 0 0 0 0 0 0 0 0 0 0 0 0 0 0 0 0 0	A F C C C C C C C C C C C C C C C C C C	Heigh PTS 1 4 4 4 5 5 5 6 6 7 7 7 8 7 8 7 8 7 8 8 8 8 8 8 8 8 8	SHT 16 15 20 AY DUE 8 9 2 2 3 0 8 9 SHT 7 1 AY	SOG 57 8 8 170 INJUL 3 3 5 1 2 2 0 3 3 9 SOG 3 0 0 0 0 170 INJUL 10 INJUL 1	) Weigl BK 0 0 0 0 0 0 0 0 0 0 0 0 0 0 0 0 0 0	FC 28 30 32 43 19 17 4 3 0 176 FC 13 7 7 20 E 0 0 0 0 0	FS 38 33 26 32 20 26 5 5 0 185 FS 14 3	Born:  OF  O  O  O  O  O  O  O  O  O  O  O  O	June CK 0 10 5 1 13 0 1 2 0 32 CK 0 0	C 3 7 6 2 1 3 1 0 0 2 3 C 1 0	E 000000000000000000000000000000000000
Hometox Regular Ser 2001 2002 2003 2004 2005 2005 2006 2007 2008 2009 2010 (Intals, 2002 2004 2008 2009 2010 2008 2009 2009 2009 2009 2009 2009 200	Punckers Korson Kanada	d of No	MIN 651 890 195	996.  G 0 0 0 2 0 1 0 0 3 G 0 0	A F 1 1 1 1 1 1 1 1 1 1 1 1 1 1 1 1 1 1	Heigh PTS   1   4   4   5   5   6   6   7   7   7   7   7   7   7   7   7   7	SHT 16 20 AY DUE 8 9 2 3 0 89 SHT 7 1 AY AY AY AY AY AY AY DUE 8 6 GWG 0 0 0 AY DUE	SOG 5 7 8 8 8 TO INJUS 3 5 1 2 0 3 9 SOG 3 0 0 0 0 0 0 0 0 0 0 0 0 0 0 0 0 0 0	) Weigl BK 00000000000000000000000000000000000	FC 28 30 32 43 19 17 4 3 0 176 FC 113 7 20 E 0 0 0 0	FS 38 33 26 32 20 26 5 5 0 185 FS 14 3	Born:  OF  O  O  O  O  O  O  O  O  O  O  O  O	June CK 0 10 5 1 13 0 1 2 0 32 CK 0 0	C 3 7 6 2 1 3 1 0 0 2 3 C 1 0	E 000000000000000000000000000000000000

### **CREW HISTORY**

Padula, Gind Hometown:	- DEF, : Lanus,	# 4 Argenti	ina		Heig	ght: 5-9	9	Weig	ght: 16	5	Born	ı: July	11, 1	976
Regular Season GP 2008 14 2009 27 2010 15 Totals 56	GS 14 27 13 54	MIN 1227 2321 1001 4549	G 0 1 0	A 0 4 0 4	PTS 0 6 0 6	SHT 8 10 0	SOG 1 1 0 2	BK 0 1 2 3	FC 14 12 9 35	FS 9 18 6 33	OF 0 1 0	CK 0 17 0	C 2 4 2 8	E 0 1 0
Playoffs GP 2008 4 2009 2 2010 Totals 6	GS 4 2	MIN 359 174 533	G 00 0	A 0 0	PTS O O DID I	SHT 1 2 NOT PLA 3	SOG 0 0	BK O O	FC 7 0 7	FS 6 3	OF 0 1	CK 0 1	C 2 0 2	E 0 0
U.S. Open Cup GP 2008 2009 2010 1	GS 1	MIN 68	G 0	A 0	PTS DID I DID I	GWC NOT PLA NOT PLA O	GWA Y O	C 0	E O					
Totals 1 Acquired: Signe Departed: Opti	on not exe	68 overy on ercised in	0 March	0 24, 1	0 2008	ő	ŏ	ŏ	ő					
Pacheco, And Hometown: Regular Season	Trinidac	r, #29			Heig	ght: 6-	1	Weig	ght: 18		Born	ı: Sept.	20,	1984
2007 0 *Only appeared Acquired: Sig Departed: Cor	ned on Au ntract expi	red on De	G 0 2007 ec. 31	A 0 , 200		SHT O	SOG 0	BK O	FC 0	FS O	OF 0	CK 0	Co	E 0
Palmer, Noa Hometown: Regular Season	h - GK, William	#29 sburg, `	VA		(Ma Hei	ryland ght: 6-	3	Wei	ght: 19	9	Born	ı: April	<b>21</b> , 1	983
GP 2006 10	GS 10 om Real So ved in Nov	MIN 900 alt Lake in vember 21	SHT 56 excho 006.		SVS 40 or the C	C/P O Crew's firs	GA 13 st round dr	GAA 1.30 raft pick		(G/A 007 MLS	W-L-T 1-5-4 S Supplei	SHU 1 mental D	raft an	d the r
Paule, Ross - Hometown:	MID, #	16 a, TN			(Cre	ighton ght: 5-	lo l	Weig	ght: 16	0	Born	ı: April	4, 19	976
Regular Season GP 2003 25 2004 25 2005 Totals 50	GS 25 23 48	MIN 2212 2059 4271	G 4 7	A 7 2 9	PTS 15 16	SHT 27 23 DID N 50	SOG 15 13 IOT PLAY 28	BK O O DUE TO O	FC 33 32 INJURY 65	FS 22 15 37	OF 2 0 2	CK 86 34	C 2 2	E 0 0
Playoffs GP 2004 2	GS 2	MIN 180	G 0	A 1	PTS 1	SHT 5	SOG 2	BK O	FC 1	FS 2	OF 0	CK 2	C	E O
U.S. Open Cup GP 2003 1 2004 2 Totals 3 Acquired: Fron Departed: Reti	GS 0 2 2	MIN 56 195 251 exchanging the 20	G 0 1 1 1 1 (005 si	A 0 0 0 Chris Le	PTS 0 2 2 eitch ar	GWC 0 1 1 nd Jeff M	GWA 0 0 0 atteo, on I	C 0 0 0 March 1	E 0 0 0 3, 2003	3.				
Paz, Adrian Hometown:	- FWD,	<b>#11</b>				ght: 5-1	11	Wei	ght: 17	0	Born	ı: Sept.	9, 19	968
Regular Season GP 1996 27 Playoffs	GS 19	MIN 1810	G 6	A 10	PTS 22	SHT 48	SOG 28	BK O	FC 38	FS 53	OF 36	CK 23	C	E O
GP 1996 3 Acquired: Ass	GS 2 igned to the	MIN 107 ne Crew o b. 1, 199	G 1 as the 97 as	A 0 team's a part	PTS 2 s fourth of a th	SHT 3 allocatio ree-way	SOG 1 n on Feb. deal with	BK 0 4, 1996 Colorad	FC 3 5. o and Lo	FS 2 os Angele	OF 3 es for Jor	CK 0 ge Salce	C 0	E O
Perea, Trevo Hometown: Regular Season	r - MID, Dallas,	#26 TX			(Dul	ke) ght: 5-	3	Wei	ght: 13		Born	ı: Aug.	19, 1	981
2003 I	GS 0 ned to a c sived on A				PTS O et in Mo	SHT O irch 200	SOG 0 3.	BK O	FC 0	FS O	OF O	CK 0	Co	E 0
Peterson, An Hometown:	drew - Edina, M	DEF, #1: AN	3		reight eight:			Wei	ght: 15	5	Born	: Dec.	2, 19	84
Regular Season GP 2007 1 2008 1 Totals 2 U.S. Open Cup	GS 1 1 2	MIN 75 69 144	G 0 0 0	A 0 0	PTS O O O	SHT 0 0 0	SOG 0 0	BK 0 0 0	FC 1 2 3	FS 0 2 2	OF 0 0 0	CK 0 0 0	C 0 0 0	E 0 0
2008 2	GS 0	MIN 30	G	A	PTS O	GW0	GWA	C	E					

Perez, J	ohn W	ilmar .	MID #	14										
Hometo Regular Se	wn: M	edellin	, Colon	nbia	Hei	ght: 5-7		Weig	ht: 15	0	Born	: Feb :	2, 19	70
2000 2001 2002 Totals	GP 30 25 20 75	GS 30 23 13 66	MIN 2600 2105 1256 5961	G 3 8 1 12	A PTS 3 9 15 31 4 6 22 46	SHT 31 41 21 93	SOG 9 20 6 35	BK 0 0 0	FC 28 19 17 64	FS 64 52 30 146	OF 4 2 0 6	CK 18 60 43 121	C 4 3 0 7	E 0 0 0
Playoffs 2001 U.S. Oper	GP 2 n Cup	GS 2	MIN 180	G 0	A PTS O O	SHT 3	SOG 2	BK O	FC 1	FS 2	OF 0	CK 7	C	E O
2000 2001 2002 Totals Acquired: Departed:	GP 2 3 2 7 Alloco Contro	GS 2 3 1 6 ated to th	MIN 199 270 113 582 e Crew i	G 0 2 2 4 In Marcl	A PTS 0 0 0 4 0 4 0 8 h 2000.	GWG 0 0 1	GWA 0 0 0	0000	E 0 0 0					
Pierce, I Hometo	Rusty - wn:	DEF, #			(UN	IC - Gree ght: 5-1	ensbord 0	<b>)</b>	Weig	ght: 16	5	Bori	n: Jul	y 24, 1979
Regular Se 2006 2007 Totals Acquired:	18 21 39	GS 18 19 37 Real Salt	MIN 1524 1580 3104 Lake, in	G 0 0 0 exchan	A PTS 0 0 1 1 1 1 ae for a thi	SHT 8 1 9 rd-round p	SOG 2 0 2 sick in the	BK 1 0 1 2007 M	FC 39 23 62 NS Supr	FS 25 24 49	OF 0 1 1 Draft, o	CK 0 0 0 n Feb.	C 5 5 10 22, 20	E 0 0 0 0
Pierre-L Hometo					ge for a thi 2007. (Lee)									
Regular Se	eason GP	GS	MINI	G	(Lee) Hei	SHT	SOG	BK	FC .	ght: 18	OF O	CK	n: No	<b>E</b> 0
*Only ap Acquired:	peared i Selecte Waive	n reserve d by the	games Crew in	the seco	ond round	0 (No. 22 c	overall) of	the 200	8 Super	O Draft.	0	0	0	0
Plotkin, Hometo	Brian	- MID.	#20			liana) ght: 5-9				ght: 15	0	Bori	1: Au	gust 3, 198
Regular Se 2008 *Only ap Acquired: Departed:	eason	GS	MINI	G 0 08. 008.	A PTS O O	SHT 0	SOG 0	BK O	FC 0	FS O	OF 0	CK 0	Co	E O
Popik, I Hometo	Dan - G wn: Lo	K, #27	,		(St. Hei	John's) ght: 6-3			Wei	ght: 20	00	Bori	n: Mo	rch 23, 19
Regular Se 2006 Acquired: Departed:	GP 1 Signe	GS 1 d on Ma ed on Jur	MIN 90 y 28, 20 ne 5, 20	SHTS 11 006. 06.	SVS 7	C/P 0	GA 5	GAA 5.00	PK O,	G/A 0	W-L-T 0-1-0	SHU 0		
Presthu: Hometo	wn: Ec	- GK, i lina, M	‡22 N		(So Hei	uthern M ght: 6-4	Methodi	ist)	Weig	ght: 20	)5	Borr	1: Ap	ril 5, 1975
Regular Se 2001 2002 2003 Totals Playoffs	GP 25 15 7 47	GS 25 15 6 46	MIN 2309 1365 613 4287	SHTS 178 103 30 311	SVS 136 73 21 230	C/P 65 39 28 132	GA 35 28 9 72	GAA 1.36 1.85 1.32 1.53	PK 2, 2, 0, 4,		SOG/A N/A N/A N/A N/A	4 W-L-T 12-7- 3-9-3 1-4-2 16-2	-6	SHU 5 2 2 9
2001 2002 Totals	GP 2 0 2	GS 2 0 2	MIN 180 0 180	SHTS 14 0 14	SVS 8 0 8	C/P 7 0 7	GA 6 0 6	GAA 3.00 0.00 3.00	PK 0, 0, 0,	G/A /0 /0 /0	SOG/A N/A N/A N/A	4 W-L- 0-2- 0-0- 0-2-		SHU 0 0 0
U.S. Opei 2001 2002 2003	GP 0	GS 1 0 1 2 red from	MIN 90 0 90 180 D.C., al	REC 0-1 0-0 0-1 0-2 ong with	SHT SVS 7 0 5 12 h the 10th	GA 5 0 2 7 overall sel	GAA 2 0 4 6 ection in	SO 2.00 0 4.0 3.00 the 2001	PKG/ 0 0 0 0 0 MLS S	1/1 0 0 1/1	ft, in exch	iange fo	or the S	3rd overall pic
Totals Acquired:	Acqui	on lan		2004.		LA) ght: 6-1				ght: 17				rch 2, 1974
Totals Acquired: Departed:	Anto - I	FWD #	9 eles. C4		Hei					,	_	2011		
Totals Acquired: Departed: Razov, Hometo Regular Se 2005 Acquired:	Ante - I wn: Lo eason GP 7 From	GS S Chicago	MIN 505 in exch	G 1 anae fo	A PTS 1 3 r Tony San	SHT 16 neh. on la	SOG 5 nuary 30	BK 0 , 2005.	FC 4	FS 8	OF 5	CK 5	CO	E O
Totals Acquired: Departed: Razov, Hometo Regular Se 2005 Acquired: Departed: Retiz, Jo	Ante - I wn: La eason GP 7 From I Trade	GS 5 Chicago d to N.Y	MIN 505 , in exch . with a p	G 1 ange fo portion o	A PTS 1 3 r Tony San of an alloco	SHT 16 neh, on Jar ation, in ex	5 nuary 30 kchange f	0 , 2005. or John V	4 Volynied	8 on June	e 7, 200.	5.	C 0	E O
Totals Acquired: Departed: Razov, A Hometo Regular Se 2005 Acquired: Departed:	Ante - I wn: La eason GP 7 From Trader ose - M wn: Ac eason GP	GS 5 Chicago d to N.Y	MIN 505 , in exch . with a p	G 1 ange fo portion o	A PTS 1 3 r Tony San of an alloco	SHT 16 neh, on Jar ation, in ex	5 nuary 30 kchange f	0 , 2005. or John V	4 Volynied	8	e 7, 200.	5.	C 0	

```
Ritch, Michael - FWD, #25
Hometown: Montgomery, AL
Regular Season
                                                                                            (Auburn – Montgomery)
Height: 6-3
                                                                                                                                                            Weight: 190
                                                                                                                                                                                                             Born: April 26, 1981
                         Sen GP GS MIN G A PTS SHT 3 0 21 0 0 0 0 0 12 4 397 1 1 3 9 15 4 418 1 1 3 9
 Rodriguez, Mario - MID, #9
Hometown: Guatemala City, Guatemala Height: 5-9
                                                                                                                                                              Weight: 155
FC FS OF CK C E 24 27 16 20 2 1

        Rozental, Sebastian - MID, #22
Hometown: Santiago, Chile
        Height: 5-10
        Weight: 175
        Born: Sept. 1, 19

        Regular Season
Regular Season
2006 20 15 1231 3 1 7 29 12 0 17 24 3 44 1 0
        O 17 24 3 44 1 0

                                                                                                                                                                                                              Born: Sept. 1, 1976
Height: 6-1 Weight: 180 Born: March 4, 1969
Rzepa, Miroslaw - DEF/MID, #16
Hometown: Bydgoszcz, Poland
Regular Season
P GS MIN G A PTS SHT SOG BK FC FS OF CK C E
Acquired: Signed on Aug. 9, 2000.
Depanted: Waived on Nov. 1, 2000.
                                                                                                                                                                                                              Born: Dec. 27, 1968
 Salcedo, Jorge - DEF, #7
Hometown: Cerritos, CA
                                                                                                           (UCLA)
Height: 6-1
                                                                                                                                                              Weight: 175
   legular Season
GP GS MIN G A PTS SHT SOG BK FC FS OF
1997 28 26 2,240 1 6 8 21 4 1 23 34 0
 Playoffs

GP GS MIN G A PTS SHT SOG BK FC FS OF CK C
1997 2 0 33 0 0 0 1 0 2 1 0 0 0 0
Acquired: Acquired in exchange for Adrian Paz as part of a three-way deal between LA. and Colorado on Feb. 2, 1997
Departed: Selected by the Chicago Fire on Nov. 6, 1997 in the MIS Expansion Draft.
Born: June 1, 1971

        Schoeni, Kenny - GK, #25
        (Vanderbilt/UC-Irvi Height: 6-3)

        Hometown: Cincinnati, OH
        Regular Season

        GP
        GS
        MIN
        SHTS
        SVS
        C/P
        GA
        GAA

        2009
        1
        1
        90
        5
        4
        0/0
        1
        1.00

        1 olds
        1
        90
        5
        4
        0/0
        1
        1.00

                                                                                                           (Vanderbilt/UC-Irvine)
Height: 6-3
                                                                                                                                                                         Weight: 185 Born: Jan. 4, 1984
Acquired: Signed on 10/25/2009
Departed: Retired on May 17, 2010
 Schulte, Mark - DEF, #13
Hometown: Brecksville, OH
                                                                                                           (Dayton)
Height: 6-3
                                                                                                                                                             Weight: 210 Born: Oct. 4, 1977
| Hometown: precision: | Figure | Figur
```

ometow gular Seas	n: Lin	VD, #9	osta Ri	ica			Heigl	nt: 5-7		Wei	ght: 16	54	Born	ı: Ma	y <b>29</b> ,	1981
20.4	ĢΡ	GS 2	MIN 143	G 0	A 0	PTS O	SHT O	SOG 0	BK O	FC 4	FS 5	OF 3	CK 0	C	E O	
04 S. Open C 04 quired:	1 Signed	GS 1 I as a d	MIN 80 liscovery	G 0 player	A 1 in M		GWG 0 004.	0	C 0	E 0	N	1. 10	0004			
ith, Rol	b - M n: Wi		6 ton, DE		n the	ir I Oth p	(Sout	h Caro ht: 5-10	lina)		ght: 1	mber 19, :		ı: Au	g. 20,	, 1973
gular Seas 96	GP 9	GS 9	MIN 765	G	A 1	PTS 1	SHT 6	SOG 2	BK 1	FC 15 12	FS 5	OF 1	CK 1	C 2 1	E 0 0	
998 999 000	25 24 8 1 67	8 15 3 1 36	1,112 1,502 331 39 3,749	3 0	0 2 1 1 5	0 8 1 1	11 16 7 0 40	2 8 3 0 15	0 0 0 0	12 26 11 3 67	12 10 2 0 29	7 3 0 1 12	7 2 2 0 12	1 2 1 0 6	0 0 0 0	
yotts	GP	GS	MIN	G	Α	PTS	SHT	sog	BK	FC	FS	OF	ÇK	С	Е	
199 tals	3 2 5 5 15	3 0 5 1 9	270 33 435 139 877	0 0 1 0	0000	0 0 2 0 2	0 0 6 1 7	0 1 1 2	0 0 0	3 2 8 2 15	0 8 2 12	0 2 0 3	0 0 0 1	0 0 1 0 1	0 0 0 0 1	
998 999 tals	Cup GP 4 2 6 rafted	GS 3 0 3 by the 0	MIN 299 29 328 Crew in t	G 0 0 0	A 0 0 0	PTS 0 0 0 0	GWG 0 0 0	GWA 0 0 0 0	C 0 0 0	E 0 0 0	lementa	l Draft				
parted: R , Guilhe ometow	etired	on May - <b>FWD</b>	, 4, 200 , <b>#11</b>	0.				nt: 5-11			ght: 15		Born	· An	ril 22	, 1986
gular Seas		GS	MIN	G	A O	PTS	SHT	SOG	BK O	FC 0	FS O	OF O	CK	C	E O	, 1700
08 Inly apper quired: Signarted: R	gried c	III /VIGIC	0 e games :h 28, 20	0	0	0	0	0	0	0	0	0	0	0	0	
mmer, . ometow	n: No	en - G iples,	К, #33 FL	1			(India	ina Uni nt: 6-5	iversity	) Wei	ght: 2	15	Born	ı: Fek	o. 27,	1969
gular Seas 98 99 yoffs	ion GP 21	GS 21	MIN 1,890	SHTS 143	5	SVS 106	C/P 93 DID N	GA 35 OT PLAY	GAA 1.67 DUE TO	1,	G/A /2	SOG/A	W-L 11-1	0	SHU 4	
98 99	GP 5	GS 5	MIN 450	SHTS 29	5	SVS 17	C/P 26 DID N	GA 11 OT PLAY	GAA 2.20 DUE TO	Pk 1, INJURY	G/A /1	SOG/A 3/5	3-2		SHU 0	
S. Open C 298 cquired: A	GP 3 Ilocate	GS 3 d to the	MIN 292 Crew in	REC 2-1 Januar	y 19	SHT 20 98.	SVS 16	GA 3	GAA 1.00	S( 1		PKG/A 1/1		17 AAIG		D (
orey, Mo	arcus n: Ho	- MID	, #18	on /vk	зу го	5, 2000	(Nort	h Caro h: 5-9	lina)	eight:		d pick in th				1982
gular Seas 2005 equired: Se eparted: Tre	GP 12 lected	GS 3 in the s	MIN 38 second ro	G 2 ound (N Houstor	A O lo. 20	PTS 1 0 overal	SHT 1 1) of the 3	SOG 6 2005 ML of the 20	BK 1 .S SuperE 107 Supp	FC 3 Oraft on	FS 8 lanuary l Draft o	OF 1 14, 2005 n February	CK 1	C 0	E 0	
tton, Ja	mal -	FWD,	, #27					nt: 5-9			ght: 16				ırch 2	2, 198
gular Seas		GS	MIN	G	A	PTS	SHT	SOG	BK	FC	FS	OF	СК	C	E O	
04 05 als . Open 0	8 9 Cup	0 3 3	330 335	0 1 1	0	0 3 3	0 7 7	0 2 2 2	0	0 4 4	0 7 7	0 2 2	0	1	0	
005 equired:	GP 1 Selecte Contra	GS 0 ed in the ct expir	MIN 46 e fourth ro red Decer	G ound (N mber 3	0 lo. 3 1, 20	PTS 0 2 overa 005.	GWG 0 II) of the	0	C 0 LS Super[	E O Oraft.						
etela, D metow	anny n: Cli	- MID	, #17					nt: 6-0			ght: 17	72	Born	ı: Jur	ne <b>7</b> , 1	1987
204	ion GP 8	GS 4	MIN 374	G 0	A 1	PTS 1	SHT 6	SOG 1	BK O	FC 12	FS 7	OF 2	CK 0	C 3	E	
006 007 tals	16 4 6 30	13 3 4 24	1117 237 379 2107	0 0 0	1 0 3	1 0 3	16 4 3 29	3 3 8	0 0 0	36 5 5 5	20 5 2 34	0 0 0 2	0 1 0 1	3 0 1 7	0 0 0	
yotts 1004	GP 2	GS 0	MIN 22	G	A O	PTS O	SHT 2	SOG 1	BK O	FC 1	FS O	OF 0	CK 0	C	E O	
005 006 007	Cup GP 1	GS 0 0	MIN 26 18	G 0 0	A 0 0	PTS O O	GWG 0 0	GWA 0 0	C 0 0	E 1 0						

Thomas, Hometov	vn: Joi						(St. Le Heigh	ouis) nt: 5-10		Weig	ght: 17	8	Bori	n: Feb	. 14, 1977
Regular Sec 2006 2007 Totals Acquired: 1 Departed:	GP 19 9 28	GS 13 4 17 by the C	MIN 1074 402 1476 Crew on d	G 1 1 2 March 2. 31,	A 2 0 2 28, 2 2007	PTS 4 2 6 2006.	SHT 21 16 37	SOG 9 8 17	BK 0 0 0	FC 14 4 18	FS 33 8 41	OF 15 4 19	CK 2 0 2	C 1 0	E O O
Thompso Hometov	vn: Cu	y - MII pertin	D, #9 o, CA				(UCL/ Heigh	A) nt: 5-6		Weig	ght: 14	0	Bori	n: Ma	y 5, 1968
Regular Sec 1996 1997 1998 1999 Totals Playoffs	GP 24 6 29 16 75	GS 24 4 24 9 61	MIN 2,074 296 2,191 791 5,352	1	A 8 1 8 1 18	PTS 12 3 10 1 26	SHT 21 6 17 5 49	SOG 8 4 8 2 22	BK 0 0 1 0	FC 8 1 23 12 44	FS 44 6 52 12 114	OF 2 2 3 4	CK 32 10 35 5 82	C 1 0 2 1 4	E O O O O
1997 1998 Totals U.S. Open	GP 4 3 7 Cup GP 2	GS 3 0 3 3 GS 2	MIN 241 48 289 MIN 164	G000 G0	A 0 0 0 A 0	PTS O O O PTS O	SHT 1 1 2 GWG 0	0	BK 0 0 0 0	FC 3 0 3	FS 5 2 7	OF 0 1	CK 1 0 1	C 0 0 0	E O O O
Acquired: Departed:	Waive	d by the	e Crew o	the thing in Feb.	21, 2	nd (21s 2000.	st overall)	of the 19	996 ML:	S Dratt.					
Testo, Da Hometow Regular Sec	n: Arc	len, N	C			DTG	_	nt: 5-10	BIG		ht: 16				just 7, 1981
2004 2005 Totals Acquired: S Departed: N	GP 16 17 33 Signed a	GS 4 12 16 is a disc ived on	MIN 443 1031 1474 covery pl	G 0 1 1 ayer, o 1, 200	A 1 3 4 In loar	PTS 1 5 6 n from R	SHT 7 7 14 lichmond	SOG 4 2 6 (A-leagu	BK 0 1 1 e), on Fe	FC 9 22 31 ebruary 2	FS 6 18 24 20, 200	OF 1 0 1 4.	CK 1 6 7	C 1 4 5	E O O O
Torres, D	aniel - vn: Mo	DEF,	#4				Heigl	nt: 5-11		Weig	ght: 1:	58	Bori	n: Oct	. 14, 1977
Regular Sec 2001 2002 2003 Totals Playoffs	GP 0 25 8 33	GS 0 23 6 29	MIN 0 2,085 562 2,647	G 0 0 0	A 0 1 0	PTS O 1 O 1	SHT 0 3 0 3	SOG 0 1 0	BK 0 1 1 2	FC 0 45 11 56	FS 0 35 5 40	OF 0 1 1 2	CK 0 0 0	C 0 7 1 8	E O 1 O 1
2001 2002 Totals	GP 1 4 5 Cup GP	GS 0 2 2	MIN 18 274 292	G 0 0	A 0 0	PTS O O O	SHT 0 0 0	SOG 0 0	BK 0 0 0	FC 0 4 4	FS 1 0 1	OF 0 0	CK 0 0 0	C 0 1	E O O O
2001 2002 2003 Totals Acquired: Departed:	0 3 0 3	GS 0 2 0 2 as a d ed by S	MIN 0 189 0 189 iscovery aprissa (	G 0 0 0 0 player Costa F	A 0 0 0 0 on Se Rica) o	PTS 0 0 0 0 eptembe	GWG 0 0 0 0 er 8, 200 2, 2003.	0 0 0	00000	E 0 0 0					
Traeger, Hometov		DEF,	#28 .CO				(Ohio	State) nt: 5-11		Weig	ght: 16	5	Bori	n: Apı	ril 16, 1980
Regular Sec 2003 2004 Totals Acquired: Departed:	GP 1 1 2 Selecte	GS 0 0 0 ed in the d on Jul	MIN 12 3 15 sixth rou y 22, 20	G 0 0 0 und (No	A 2 0 2 0. 58	PTS 2 0 2 overall)	SHT 1 0 1 of the 2	SOG 1 0 1 003 MLS	BK O O O SuperD	FC O O O Oraft.	FS 0 0 0	OF 0 0 0	CK 0 0 0	C000	E O O
Vasquez, Hometov	vn: Mi	MID, i ami, F	#30 L					ral Flori nt: 5-10		Weig	ght: 17	70	Bori	n: No	v. 18, 1982
Regular Sec 2005 2006 Totals U.S. Open	GP 11 12 23 Cup GP	GS 8 4 12	MIN 703 504 1207	G 2 1 3	A 0 0 0	PTS 4 2 6	SHT 9 9 18	SOG 5 2 7	BK 0 0 0	FC 7 8 15	FS 4 8 12	OF 0 1	CK 0 12 12	C 0 0 0	E O O
2005 2006 Totals Acquired: Departed:	1 2 3 Selecte	GS 1 2 3 ed in the	MIN 120 183 303 se second ovember,	G 0 0 0 round 2006.	A 0 1 1 (No. :	PTS 0 1 1 20 over	GWG 0 0 0 rall) of the	GWA 0 0 0 0 ≥ 2005 N	C 1 0 1 ALS Sup	E O O O plementa	l Draft.				
Virtuoso, Hometov	Ricare	do - F	WD, # :	25			Heigl	nt: 5-8		Weig	ght: 15	5	Bori	n: Mc	ırch 1, 1984
Regular Sec 2006 2007 Totals Acquired: 1 Departed: 2	10 8 18	GS 7 5 12 on May on Ma	MIN 571 451 1022 28, 200 arch 3, 2	G 1 0 1 06.	A 0 1	PTS 2 1 3	SHT 15 11 26	SOG 8 4 12	BK 0 0 0	FC 15 11 26	FS 18 14 32	OF 2 5 7	CK 8 17 25	C 1 1 2	E O O

```
(Southern Methodist)
Height: 6-0 Weight: 180
                  GS MIN G A PTS SHT SOG BK FC FS OF CK C E 6 612 1 0 2 9 4 0 19 4 3 1 2 1
    (Indiana)
Height: 5-9
                                                              Weight: 160
                                                                                Born: Dec. 11, 1972
    Ward, Tim - DEF, # 20
Hometown: Waukesha, WI
Regular Season
                                            (Saint Louis)
Height: 6-0
   Weight: 165
                                                                                 Born: Feb. 28, 1987
                                            SHT 2 7 9
                                                 SOG
    Warzycha, Robert - MID, #19
Hometown: Siemkowice, Poland
Regular Season
                                            Height: 5-8
                                                               Weight: 160
                                                               184
MIN G
260 0
360 1
63 0
450 0
135 1
                                                                                CK
9
10
4
17
5
                                                               FC
8
10
                                                                     FS
5
7
                                 PTS GWG GWA
1 1 0 0 0
2 2 0 0 0
DID NOT PLAY
0 0 0 0
4 6 0
                        1,268 2
                                                               31
                                                                                 45 9
                        MIN G
156 0
270 1
210 0
    Washington, Dante - FWD, #99
Hometown: Columbia, MD
Regular Season
GP GS MIN G
                                                               Weight: 190
                                                                                 Born: Nov. 21, 1970
                        MIN G
60 0
2541 15
1203 7
1122 6
19 0
4945 28
                                   A PTS
0 0
9 39
3 17
2 14
0 0
14 70
                                                                     FS OF
1 0
58 17
36 13
28 10
0 0
123 40
                                                               FC
                                                  88
                                      PTS
0
2
0
2
                        MIN G
90 0
88 1
86 0
264 1
                                            SHT
2
5
0
                  ĢS
                                                               FC
     2001
2002
2004
                        MIN G
57 2
128 2
185 4
     2001
2002
Totals
Acquired:
```

### **CREW HISTORY**

Watson, Hometon	Mark	- DEF,	#13 er, BC				(Univ.	of Brit	ish Col	umbia) Weigl	ht: 17	0	Borr	ı: Sep	t. 7, 1970
Regular Se	GP 1.4	GS	MIN	G	A	PTS	SHT	sog	BK	FC 12	FS	OF O	CK 0	C	E O
Acquired: Departed:	Selec	ted by th	e Crew in ne 28, 1	n the se	econd	round (	11th ove	erall) of th	e 1996	MLS Draf	t. 12	O			
West, Br		MID/FV olumbi	VD, #17 a, MD	,			(Virgi Heigh	nia) it: 5-9		Weig	ht: 15	55	Borr	ı: Jun	e 10, 1978
Regular Se 1998	GP 13	GS 4	MIN 478	G	A 2	PTS 4	SHT 10	SOG 4	BK O	FC 16	FS 19	OF 5	CK 5	C	E O
1999 2000 2001	22 28 21	13 24 19	1,074 2,249 1,657	6 5	4 6 5	6 18 15	11 30 23	3 17 12	0	20 44 30	16 42 25	10 19 10	0	1 5 2	0
2002 2003 Totals	24 24 132	22 17 99	1,944 1,543 8,945	1 4 18	8 4 29	10 12 65	30 20 124	11 10 57	0	36 24 1 <i>7</i> 0	31 18 151	13 7 64	0 0 6	3 2 14	0 0 0
Playoffs 1998	GP 4	GS	MIN 164	G	A O	PTS O	SHT	SOG	BK O	FC 5	FS	OF 2	CK 0	C	E O
1999 2001 2002	5 2 5	2	209 122 123	0	0	3	4 3	2	0	5	2	4 0 2	0	0	0
Totals U.S. Open	16 Qup	6	618	0	2	4	11	6	0	0	5	8	Ö	0	ő
1998 1999 2000	GP 2 3	GS 1 3	MIN 104 253 45	G 0 1	A 1	PTS 1 3	GWG 0 0	GWA 0 0	C 0 0	E 0 0					
2000 2001 2002	3	0 3 3	45 218 232	0	0	3	0	0	0	0					
2003 Totals	1	0	863	0	0	0 8	0	0	0	Ī					
Acquired: Departed:					and N	40 piay Najor Lei				3 season					
Willams, Hometon Regular Se	, Andy wn: K	r - MID ingstor		ica			Heigh	le Islan it: 5-8		Weig	ht: 15	5	Born	: Sep	t. 23, 1977
1998 1999	GP 13	GS 11	MIN 976 1,227 2,203	G 1	A 12 3 15	PTS 14	SHT 30	SOG 12	BK O	FC 16	FS 42	OF 3	CK 47	000	E O O
Totals Playoffs	21 34	22		0		3 17	29 59	8 20	0	31 47	34 76	4	30 77	0	
1998 1999	GP 4 3	GS 3 2	MIN 253 164	G 0 0	A 4 2	PTS 4 2	SHT 6 4	SOG 1 2	BK O O	FC 5 3	FS 15 8	OF 3 0	CK 11 2	C 1 0	E O O
Totals U.S. Open	7 Cup GP	5 GS	417 MIN	0 G	6 A	6 PTS	10 GWG	3 GWA	ō C	8 E	23	3	13	1	0
1998 1999	2	2	189 16	0	0	1 0	0	1 0	000	0					
Totals Acquired: Departed:	Signe Trade	d by the d to Mia	205 Crew as mi in exc	0 a disc hange	overy for th	option e third c	0 on Marc overall pic	1 h 2, 199 ck in the :	8	LS Super[	Draft.				
Williams								nt: 6-0		Weig		9	Borr	ı: Sep	t. 28, 1970
Regular Se	GP GP	GS 5	MIN 391	G	A O	PTS O	SHT 3	SOG	BK O	FC 16	FS 2	OF O	CK	C 5	E O
U.S. Open	GP GP	GS 0	MIN	G	Α	PTS	GWG	GWA	C	E O	-		ŭ	Ü	
2003 Acquired: Departed:	Signe Contr	d as a d act expir	0 iscovery ed on De	0 player c. 31,	0 on Au 200	0 igust 20 3.	), 2003.	U	U	0					
Wingert	, Chris	- DEF	#6				(St. Jo	ohn's) it: 5-10		Weig	ht: 15	5	Borr	ı: Jun	e 16, 1982
Regular Se	ason GP	GS 16	MIN 1488	G 0	A 2	PTS	SHT 11	SOG 5	BK O	FC	FS 15	OF 2	CK 0	C 4	E 0
2004 2005 Totals	22 27 49	20 36	1896 3384	0	0 2	0 2	10 21	1 6	1	25 50 75	16 31	1 3	0	8 12	0
Playoffs 2004	GP 2	GS 2	MIN 134	G 0	A 0	PTS O	SHT 2	SOG 1	BK O	FC 0	FS 3	OF 0	CK 0	C	E O
U.S. Open 2004	GP 2	GS 2	MIN 136	G 0	A 1	PTS 1	GWG 0	GWA 0	C	E O					
2005 Totals Acquired:	1 3 Selec	1 3 ted in the	136 120 256 second	0 0	0 1 (No	0 1 12 over	0 0 all) of the	0 0 2004 N	0 0 ALS Supe	O O rDraft					
Departed: Winner,	Trade	d to Col	orado on	Januar	y 20,	2006	for a cor	iditional p	oick in the	e 2007 S					
Hometov Regular Se	wn: D	avie, F	L	CLIT	C) (C)	6/5				Weig			Born	: Apr	il 23, 1971
1996 1997	GP 7 4	GS 6 3	MIN 606 271	SHTS 39 19	22	36 9	GA 16 6 0	GAA 2.38 1.99	PKF 2/2 0/0 0/0	SOF 8/22 1/5	W-L 3-4 1-2	SHU 0 0			
1998 Totals Acquired:	1 12 Calle	0	1 878	0	0	0	22	0.00	') /')	4/6 13/33 1996.	0-1	0			
Departed:	Waiv	ed on Jui	n the Tam ne 30, 1	998.	у Сус	iories Ol	ine USIS	L OII IVIUI	Cil 17, 1	770.					

```
Woan, Ian - MID, #16
Hometown: Heswall, England
                                                                                                                                                                                                                                     Height: 5-10
                                                                                                                                                                                                                                                                                                                                                Weight: 163 Born: Dec. 14, 1967
                     | Hometown: Heswall, England | Regular Season | GP GS MIN G A PTS SHT SOG BK FC FS OF CK C E | 2001 3 0 41 0 0 0 2 0 0 4 0 0 0 0 0 | U.S. Open Cup GP GS MIN G A PTS GWG GWA C E | 2001 1 0 45 0 0 0 0 0 0 0 0 | Acquired: Signed as a Discovery Player on May 9, 2001. | Departed: Traded to Miami on Aug. 16, 2001 in exchange for a conditional pick in the 2002 MLS SuperDraft.
                                                                                                                                                                                                                                                                                                                                                 Weight: 185
                      Wood, A.J. - FWD, #8
Hometown: Cerritos, CA
                                                                                                                                                                                                                                           (Virginia)
Height: 6-2
                                                                                                                                                                                                                                                                                                                                                Weight: 195
                                                                                                                                                                                                                                                                                                                                                                                                                                              Born: August 17, 1973
                      | Hometown: Cerritos, CA | Regular Season | Regular Seaso
                     Yeagley, Todd - MID/DEF, #6
Hometown: Bloomington, IN
Regular Season
(PG)
GS MIN
1996 22 15 1,251
1997 27 22 1,997
1998 27 22 1,998
1999 29 27 2,356
2000 25 24 2,192
2001 5 3 2,544
2002 3 1,74
                                                                                                                                                                                                                                                                                                                                                Weight: 180
                                                                  ason GP GS MIN G 22 15 1,251 1 27 22 1,958 2 2 1,958 2 29 27 2,356 1 254 0 3 1 74 0 138 114 10,082 6
                                                                                                                                                                                                                                             10
12
MIN G
270 0
309 0
419 0
450 0
                                                                                                                                                                                                                                      SHT SOG
2 1
2 0
                                                                                                                                MIN
315
248
300
                                                                                                                                                                                                              2 1
0 0
0 0
DID NOT PLAY

        Young, Paul - FWD, #17
        (Syracuse) Height: 5-9
        Weight: 160
        Born: April 11

        Regular Season
        GP
        GS
        MIN
        G
        A
        PTS
        SHT
        SOG
        BK
        FC
        FS
        OF
        CK
        C
        E

        1996
        4
        1
        139
        0
        1
        5
        4
        0
        0
        4
        0
        2
        0
        0

        Acquired:
        Selected by the Crew in the 13th round (121st overall) of the 1996 MLS Draft.
        Departed:
        Waived on June 6, 1996.
        1996.
        Weight: 160
        Born: April 11

                                                                                                                                                                                                                                                                                                                                                Weight: 160 Born: April 11, 1968
                                                                                                                                                                                                                                                                              (Indiana)
Weight: 165 Born: December 13, 1984
                                                                                                                                                                                          Height: 5-11
                                                                                                                                                                                                                                                                                                                                                                               1
20
2
23
                                                                                                                          MIN
```

## **CONDENSED ALL-TIME PLAYER REGISTER**


Register includes only players with at least one regular season appearance for the Crew or appeared in a Crew reserve game as a rostered member of the team. Players currently on the official Crew roster are not included.

Δ								
Player	Pos.	Num.	College	Hometown	Ht.	Wt.	Birthdate	Season(s)
Abukusumo, Ubusuku	D	4	N.C. State	Albuquerque, NM	6-2	175	3/24/77	1997-99
Adams, Kevin	D	29	-	Hope Village, Tobago	5-9	170	5/20/80	2001
Aguilera, Roland	М	7		Santa Cruz, Bolivia	5-8	150	12/7/78	2000-01
Akwari, Nelson	D	28	UCLA	Houston, TX	6-0	180	2/4/82	2003-04
Armas, Steve	M	6	Maryland	Potomac, MD	5-8	155	2/3/77	2000
Armstrong, Stephen	M	34	Butler	Cape Town, South Africa	5-10	175	7/23/76	2005
д,р							.,,.	
В								
Player	Pos.	Num.	College	Hometown	Ht.	Wt.	Birthdate	Season(s)
Barclay, Devin	F/M			Annapolis, MD	5-11	165	4/9/83	2004-05
Barros Schelotto, Guillermo	M	7		La Plata, Argentina	5-8	160	5/4/73	2007-10
Battelle, Shane	M	7	St. Louis	St. Louis, MO	5-11	165	10/5/71	1996
Becerra, Ivan	F	19	UC Santa Barbara	Los Angeles, CA	6-2	190	5/22/84	2006
Bisaku, Leonard	M	21		Zagreb, Croatia	5-10	160	10/22/74	2006
Bliss, Brian	D	8	Southern Connecticut St.	Rochester, NY	5-8	150	9/28/65	1996-97
Bonseu, Tenywa	D	30	Martin Methodist, TN	Kampala, Uganda	6-1	168	9/28/76	2001
Brunner, Eric	D	23	Ohio State	Dublin, OH	6-4	170	12/12/86	2009-10
Buddle, Edson	F	12	State Fair CC, MO	New Rochelle, NY	6-1	170	5/21/81	2001-05
Burch, Marc	D	13	Maryland	Cincinnati, OH	6-2	190	5/7/84	2006
Busch, Jon	GK	1	UNC-Charlotte	Albany, NY	5-10	165	8/18/76	2002-06
Butler, Freddie (Altimont)	M	14	New Hampshire	Brooklyn, NY	5-10	158	7/21/68	1997
C								
Player	Pos.		College	Hometown	Ht.	Wt.		Season(s)
Caligiuri, Paul	D	5	UCLA	Walnut, CA	5-10	175	3/9/64	1996
Cameron, Knox	F	18	Michigan	Bronx, NY	6-3	201	9/17/83	2005-06
Cannon, Scott	D	7	Evansville	Evansville, IN	5-9	175	7/22/68	1998
Carrera, Marcelo	M	22	T	Canton, OH	5-8	160	10/1/63	1996-98
Carroll, Brian	M	16	Wake Forest	Springfield, VA	5-10	155	7/20/81	2008-10
Chacon, Alex Pineda	M	22	-	Santa Cruz de Yojoa, Honduras	5-8	150	12/19/69	2003
Chandler, Aaron	M/F	29	San Francisco	Riverside, CA	6-1	160	10/3/83	2007
Chulis, Matt	D D	5	Virginia	Central Islip, NY	5-10	155	8/29/77	1999-2000
Clark, Mike	F	99	Indiana	Indianapolis, IN	6-0 6-1	180 185	12/16/72	1996-2003
Coiner, Ryan	F	2	San Diego UNC-Charlotte	Aliso Viejo, CA	5-8	165	9/7/79	2006 1996
Cozier, Mac	F	11	South Florida	Orange Park, FL Crystal River, FL	5-8	155	10/23/73 8/21/76	1998-2004
Cunningham, Jeff	г	11	South Florida	Crystal River, FL	3-6	133	0/21//0	1996-2004
D								
Player	Por	Num	College	Hometown	Ht.	Wt.	Birthdate	Season(s)
DeBrito, John	M	24	Southern Connecticut St.	Waterbury, CT	6-2	176	12/3/68	1999-2001
Denton, Eric	D/M		Santa Clara	Manteca, CA	5-9	155	2/8/78	2002-04
Dooley, Thomas	D	5	Juliu Ciulu	Mission Viejo, CA	6-1	170	5/12/61	1997-99
Dougherty, Mark	GK	i	Fresno St.	Cupertino, CA	6-2	190	11/7/67	1998-2001
Duhaney, Mike	D/M		UNLV	San Diego, CA	5-11	165	4/5/74	2000-01
Dunseth, Brian	D	13	Cal State Fullerton	Upland, CA	6-1	180	3/2/77	2002-03
				- p			-, -,	
E								
Player	Pos.	Num.	College	Hometown	Ht.	Wt.	Birthdate	Season(s)
Elcock, Ansil	D/M		St. Augustine, Trinidad	Caroni, Trinidad	5-11	160	3/17/69	1997-2001
Elenio, Corey	M	26	Evansville	Ann Arbor, MI	6-1	165	8/14/86	2008-09
Elliott, Simon	M	7	Stanford	Wellington, New Zealand	6-0	185	6/10/74	2004-05
Evans, Brad	M	3	UC-Irvine	Phoenix, AZ	6-1	160	4/20/85	2007-08
F								
Player			College	Hometown	Ht.	Wt.	Birthdate	Season(s)
Farrell, Jason		12	Seattle Pacific	Seattle, WA	5-10	170	12/31/70	1997-2000
Fraser, Robin	D	4	Florida International	Denver, CO	6-1	175		2004-05
Friedel, Brad	GK	1	UCLA	Bay Village, OH	6-4	175	5/18/71	1996-97
G								
Player			College	Hometown	Ht.	Wt.	Birthdate	
Gallardo, Luis	M	21		Paso Canoas, Panama	5-8	155	6/27/86	2005
Garcia, Freddy	M	15	14 1 1	Puerto Barrios, Guatemala	5-6	132	1/12/77	2002-03
Garey, Jason	F	9	Maryland	Gonzales, LA	6-0	180	7/19/84	2006-10
Gaudette, Bill	GK	18	St. John's	Hummelstown, PA	6-2	200	9/14/81	2005-07
Glen, Cornell	F	26	Claman	Port of Spain, Trinidad	5-9	160 180	10/21/80	2005
Glen, Jimmy	D	23	Clemson	San Antonio, TX	5-11		8/9/72	1998
Gonzalez, Marcos		6	Indiana	Santiago, Chile	6-2 5-7	180 155	6/9/80 7/1/83	2006-07
Grabavoy, Ned	M M/D		mulana	New Lenox, IL	5-7	165	1/6/73	2006-07 2000
Gori, Mario Greenwood, Ricci	M/D	17	Seattle Pacific	Rosario, Argentina Seattle, WA	5-/ 6-2	190	8/8/73	1996
Greenwood, Ricci Gregor, Andrew	M	15	University of Portland	Portland, OR	5-11	160	11/22/75	1998
Griffin, Leonard	D	4	UCLA	Palmdale,CA	6-1	185	9/11/82	2007-08
Griffit, Leandre	M	13	-	Maubege, France	5-8	155	5/21/84	2010
z.mn, countre					0.0	.55	3,2.,04	-0.0

н								
Player	Pos	Num	College	Hometown	Ht.	Wt.	Rirthdate	Season(s)
Harkes, John	M	7	Virginia	Kearny, NJ	5-11	165	3/8/67	2001-02
Harrington, Pat	GK	29	Trent	Montreal, Quebec	6-3	190	4/17/65	1996
Hashimoto, Duke	F/M		Southern Methodist	Kapolei, HI	5-7	150	10/29/83	2006
Hejduk, Frankie	D	2	UCLA	Cardiff, CA	5-8	155	8/5/74	2003-10
Henderson, Chris	M	19	UCLA	Everett, WA	5-9	150	12/11/70	2005
Hendrickson, Ezra	D	23	Drake	Layou, St. Vincent	6-4	195	1/16/72	2006-08
Herdsman, Stephen	D	5	-	Coral Springs, FL	5-11	170	10/6/75	2004-05
Hernandez, Nicolas	М	20		Buenos Aries, Argentina	5-10	165	5/4/79	2008
Herrera, Sergio	F	19		Barrancabermeja,Colombia	6-0	185	3/15/81	2010
Herron, Andy	F	26		Puerto Limon, Costa Rica	5-9	155	3/2/78	2007
Hunter, Ben	F	28	North Carolina	Doncaster, England	6-0	170	6/16/85	2007
1			Troini Garoniia	Donication, England	0.0	., 0	0, 10, 00	2007
Player	Doc	Nivers	College	Hometown	Ht.	Wt.	Birthdate	Season(s)
Iribarren, Ricardo	D D	4	College		6-0	175	2/11/67	1996, 1998
iribarren, kicarao	U	4		La Plata, Argentina	0-0	1/3	2/11/0/	1990, 1990
J	_					140	and the	- "
Player			College	Hometown	Ht.	Wt.	Birthdate	Season(s)
Jachym, Rob	F	21	Hartford	Meriden, CT	6-0	162	10/28/74	1997
John, Stern	F	14	Mercer CC	Tunapuna, Trinidad	6-1	180	10/30/76	1998-99
Jordan, Matt	GK	22	Clemson	Aurora, CO	6-2	185	10/13/75	2004-05
Joseph, Miles	M/F	8	Clemson	Clifton Park, NY	5-9	165	5/2/74 5/12/86	2000
Josten, George	M	25	Gonzaga	Idaho Falls, ID	6-0	180	5/12/86	2008
Junge, Ryan	D	27	Creighton	Omaha, NE	6-1	170	9/7/84	2007-08
K								
Player			College	Hometown	Ht.	Wt.	Birthdate	Season(s)
Kamara, Kei	F	16	Cal State - Dominguez Hills		6-2	165	9/1/84	2006-07
Kelly, Ryan - DEF, #33	D	33	St. John's	Marlton, NJ	6-1	180	11/1/81	2005
Khumalo, Theophilus (Doctor)	M	15	-	Soweto, South Africa	6-1	170	6/26/67	1996-97
Kitamirike, Joel	D	26	-	London, England	6-0	185	4/5/84	2006
Kmosko, Matt	M	7	Hartwick College	Ship Bottom, NJ	6-1	180	1/8/72	1999
Kotschau, Ritchie	D	3	George Mason	Levittown, NY	5-10	166	11/22/75	2006
L								
Player	Pos.		College	Hometown	Ht.	Wt.		Season(s)
Lagos, Manny	M	11	Wisconsin-Milwaukee	St. Paul, MN	6-0	185	6/11/71	2004-05
Lapper, Mike	D	2	UCLA	Huntington Beach, CA	6-0	172	8/28/70	1997-2002
Leitch, Chris	D	33	North Carolina	Baltimore, OH	5-11	165	4/1/79	2002, 2006
Longo, Mario	M	21		Raleigh, NC	5-11	168	12/12/80	2000-01
M								
	Pos.	Num.	College	Hometown	Ht.	Wt.	Birthdate	Season(s)
Player Maisonneuve, Brian	Pos.	<b>Num.</b> 10	College Indiana	Hometown Warren, MI	<b>Ht.</b> 5-11	Wt. 170		Season(s) 1996-2004
Player				Warren, MI			6/28/73 4/24/73	
Player Maisonneuve, Brian	M	10	Indiana Brevard CC	Warren, MI Pompano Beach, FL	5-11	170	6/28/73 4/24/73	1996-2004
Player Maisonneuve, Brian Marino, Pete Martino, Kyle Matteo, Jeff	M F M	10 12	Indiana	Warren, MI	5-11 5-7	170 145	6/28/73 4/24/73 2/19/81 8/8/80	1996-2004 1996-97 2002-06 2002-03
Player Maisonneuve, Brian Marino, Pete Martino, Kyle Matteo, Jeff	M F M	10 12 10	Indiana Brevard CC Virginia St. John's St. Louis	Warren, MI Pompano Beach, FL Westport, CT Stormville, NY	5-11 5-7 5-10	170 145 144	6/28/73 4/24/73 2/19/81 8/8/80	1996-2004 1996-97 2002-06
Player Maisonneuve, Brian Marino, Pete Martino, Kyle Matteo, Jeff McBride, Brian	M F M	10 12 10 24	Indiana Brevard CC Virginia St. John's St. Louis	Warren, MI Pompano Beach, FL Westport, CT Stormville, NY Arlington Heights, IL	5-11 5-7 5-10 5-5	170 145 144 140	6/28/73 4/24/73 2/19/81 8/8/80 6/19/72	1996-2004 1996-97 2002-06 2002-03
Player Maisonneuve, Brian Marino, Pete Martino, Kyle Matteo, Jeff	M F M M	10 12 10 24 20	Indiana Brevard CC Virginia St. John's	Warren, MI Pompano Beach, FL Westport, CT Stormville, NY	5-11 5-7 5-10 5-5 6-0	170 145 144 140 175	6/28/73 4/24/73 2/19/81 8/8/80	1996-2004 1996-97 2002-06 2002-03 1996-2003
Player Maisonneuve, Brian Marino, Pete Martino, Kyle Matteo, Jeff McBride, Brian McCarty, Chad	M F M F D	10 12 10 24 20 20	Indiana Brevard CC Virginia St. John's St. Louis Washington	Warren, MI Pompano Beach, FL Westport, CT Stormwille, NY Arlington Heights, IL Clovis, CA Southlake, TX Glastonbury, CT	5-11 5-7 5-10 5-5 6-0 5-11	170 145 144 140 175 190	6/28/73 4/24/73 2/19/81 8/8/80 6/19/72 10/5/77	1996-2004 1996-97 2002-06 2002-03 1996-2003 2002-03
Player Maisonneuve, Brian Marino, Pete Martino, Kyle Matteo, Jeff McBride, Brian McCarty, Chad Mediate, Domenic	M F M F D	10 12 10 24 20 20 28	Indiana Brevard CC Virginia St. John's St. Louis Washington Maryland	Warren, MI Pompano Beach, FL Westport, CT Stormville, NY Arlington Heights, IL Clovis, CA Southlake, TX	5-11 5-7 5-10 5-5 6-0 5-11 5-9	170 145 144 140 175 190 165	6/28/73 4/24/73 2/19/81 8/8/80 6/19/72 10/5/77 6/1/82	1996-2004 1996-97 2002-06 2002-03 1996-2003 2002-03 2005
Player Maisonneuve, Brian Marino, Pete Martino, Kyle Matteo, Jeff McBride, Brian McCarty, Chad Mediate, Domenic Michallik, Janusz	M F M F D M	10 12 10 24 20 20 28 4	Indiana Brevard CC Virginia St. John's St. Louis Washington Maryland Tunxis CC	Warren, MI Pompano Beach, FL Westport, CT Stormwille, NY Arlington Heights, IL Clovis, CA Southlake, TX Glastonbury, CT	5-11 5-7 5-10 5-5 6-0 5-11 5-9 5-11	170 145 144 140 175 190 165 170	6/28/73 4/24/73 2/19/81 8/8/80 6/19/72 10/5/77 6/1/82 4/22/66	1996-2004 1996-97 2002-06 2002-03 1996-2003 2002-03 2005 1996-97
Player Maisonneuve, Brian Marino, Pete Martino, Kyle Martino, Kyle McBrot, Jeff McBride, Brian McCarty, Chad Mediate, Domenic Michallik, Janusz Miglioranzi, Stefani Miguez, Sergio	M F M F D M D	10 12 10 24 20 20 28 4 15	Indiana Brevard CC Virginia St. John's St. Louis Washington Maryland Tunxis CC	Warren, MI Pompano Beach, FL Westport, CT Stormville, NY Adlington Heights, IL Clovis, CA Southlake, TX Glastonbury, CT Port Chester, NY	5-11 5-7 5-10 5-5 6-0 5-11 5-9 5-11 6-1	170 145 144 140 175 190 165 170 180	6/28/73 4/24/73 2/19/81 8/8/80 6/19/72 10/5/77 6/1/82 4/22/66 9/20/77	1996-2004 1996-97 2002-06 2002-03 1996-2003 2002-03 2005 1996-97 2007-08 1997
Player Maisonneuve, Brian Marino, Pete Martino, Kyle Martino, Kyle McBride, Brian McCarty, Chad McGarty, Chad McGlate, Domenic Michallik, Janusz Miglioranzi, Sefani Migloranzi, Sefani Miguez, Sergio Miller, Ryan Miller, Todd	M F M F D M D D D M M	10 12 10 24 20 20 28 4 15 24 21	Indiana Brevard CC Virginia St. John's St. Louis Washington Maryland Tunxis CC St. John's	Warren, MI Pompano Beach, FL Westport, CT Stormville, NY Arlington Heights, IL Clovis, CA Southloke, TX Glastonbury, CT Port Chester, NY San Isidro, Argentina Barrington, IL Salt Lake City, UT	5-11 5-7 5-10 5-5 6-0 5-11 5-9 5-11 6-1 5-7 5-11 6-1	170 145 144 140 175 190 165 170 180 150 165 180	6/28/73 4/24/73 2/19/81 8/8/80 6/19/72 10/5/77 6/1/82 4/22/66 9/20/77 6/6/67 12/14/84 11/29/73	1996-2004 1996-97 2002-06 2002-03 1996-2003 2002-03 2005 1996-97 2007-08 1997 2008 1996-97
Player Maisonneuve, Brian Marino, Pete Martino, Kyle Martino, Kyle McBride, Brian McCarty, Chad Mcdiate, Domenia Michallik, Janusz Miglioranzi, Stefani Miguez, Sergio Miller, Ryan	M F M F D M D D D M	10 12 10 24 20 20 28 4 15 24 21	Indiana Brevard CC Virginia St. John's St. Iouis Washington Maryland Tunxis CC St. John's - Notre Dame	Warren, MI Pompano Beach, FL Westport, CT Stormville, NY Arlington Heights, IL Clovis, CA Southloke, TX Glastonbury, CT Port Chester, NY San Isidro, Argentina Barrington, IL Salt Lake City, UT	5-11 5-7 5-10 5-5 6-0 5-11 5-9 5-11 6-1 5-7 5-11	170 145 144 140 175 190 165 170 180 150 165	6/28/73 4/24/73 2/19/81 8/8/80 6/19/72 10/5/77 6/1/82 4/22/66 9/20/77 6/6/67 12/14/84	1996-2004 1996-97 2002-06 2002-03 1996-2003 2002-03 2005 1996-97 2007-08 1997 2008
Player Maisonneuve, Brian Marino, Pete Martino, Kyle Martino, Kyle McBride, Brian McCarty, Chad Mediate, Domenic Michallik, Janusz Miglioranzi, Stefani Miguez, Sergio Miller, Ryan Miller, Todd Moffat, Adam Monome, Obi	M F M F D M D D D M M M	10 12 10 24 20 20 28 4 15 24 21 17 22 14	Indiana Brevard CC Virginia St. John's St. Iouis Washington Maryland Tunxis CC St. John's - Notre Dame	Warren, MI Pompano Beach, FL Westport, CT Stormville, NY Adington Heights, IL Clovis, CA Southlake, TX Glastonbury, CT Port Chester, NY San Isidro, Argentina Barrington, IL	5-11 5-7 5-10 5-5 6-0 5-11 5-9 5-11 6-1 5-7 5-11 6-1 6-0 6-0	170 145 144 140 175 190 165 170 180 150 165 180 175 180	6/28/73 4/24/73 2/19/81 8/8/80 6/19/72 10/5/77 6/1/82 4/22/66 9/20/77 6/6/67 12/14/84 11/29/73 5/15/86 3/2/75	1996-2004 1996-97 2002-06 2002-03 1996-2003 2002-03 2005 1996-97 2007-08 1997 2008 1996-97 2007-10 1996
Player Maisonneuve, Brian Marino, Pete Martino, Kyle Martino, Lift McBride, Brian McCarty, Chad McGarty, Chad McGarty, Chad Migleo, Sergio Migler, Sergio Miller, Ryan Miller, Todd Moffat, Adam	M F M F D M D D D M M	10 12 10 24 20 20 28 4 15 24 21 17 22	Indiana Brevard CC Virginia St. John's St. Louis Washington Maryland Tunxis CC St. John's - Notre Dame Westminster -	Worren, MI Pompano Beach, FL Westport, CT Stormville, NY Arlington Heights, IL Clovis, CA Southlake, TX Glastonbury, CT Port Chester, NY San Isidro, Argentina Barrington, IL Salt Lake City, UT Glasgow, Scolland	5-11 5-7 5-10 5-5 6-0 5-11 5-9 5-11 6-1 5-7 5-11 6-1 6-0	170 145 144 140 175 190 165 170 180 150 165 180 175	6/28/73 4/24/73 2/19/81 8/8/80 6/19/72 10/5/77 6/1/82 4/22/66 9/20/77 6/6/67 12/14/84 11/29/73 5/15/86	1996-2004 1996-97 2002-06 2002-03 1996-2003 2002-03 2005- 1996-97 2007-08 1997 2008 1996-97 2007-10
Player Maisonneuve, Brian Marino, Pete Martino, Kyle Martino, Kyle McBride, Brian McCarty, Chad Mediate, Domenic Michallik, Janusz Miglioranzi, Stefani Miguez, Sergio Miller, Ryan Miller, Todd Moffat, Adam Monome, Obi	M F M F D M D D D M M M	10 12 10 24 20 20 28 4 15 24 21 17 22 14	Indiana Brevard CC Virginia St. John's St. Louis Washington Maryland Tunxis CC St. John's - Notre Dame Westminster - Ohio Wesleyan	Warren, MI Pompano Beach, FL Westport, CT Stormville, NY Arlington Heights, IL Clovis, CA Southloke, TX Glastonbury, CT Port Chester, NY San Isidro, Argentina Barrington, IL Salt Lake City, UT Glasgow, Scotland Crestline, OH	5-11 5-7 5-10 5-5 6-0 5-11 5-9 5-11 6-1 5-7 5-11 6-1 6-0 6-0	170 145 144 140 175 190 165 170 180 150 165 180 175 180	6/28/73 4/24/73 2/19/81 8/8/80 6/19/72 10/5/77 6/1/82 4/22/66 9/20/77 6/6/67 12/14/84 11/29/73 5/15/86 3/2/75	1996-2004 1996-97 2002-06 2002-03 1996-2003 2002-03 2005 1996-97 2007-08 1997 2008 1996-97 2007-10 1996
Player Maisonneuve, Brian Marino, Pete Martino, Kyle Martino, Kyle McBride, Brian McCarty, Chad Mediate, Domenic Michallik, Janusz Miglioranzi, Stefani Miguez, Sergio Miller, Ryan Miller, Todd Moffat, Adam Monome, Obi	M F M M D D D M M M D	10 12 10 24 20 20 28 4 15 24 21 17 22 14 21	Indiana Brevard CC Virginia St. John's St. Louis Washington Maryland Tunxis CC St. John's - Notre Dame Westminster - Ohio Wesleyan New Mexico	Warren, MI Pompano Beach, FL Westport, CT Stormville, NY Arlington Heights, IL Clovis, CA Southloke, TX Glastonbury, CT Port Chester, NY San Isidro, Argentina Barrington, IL Salt Lake City, UT Glasgow, Scotland Crestline, OH	5-11 5-7 5-10 5-5 6-0 5-11 5-9 5-11 6-1 5-7 5-11 6-1 6-0 6-0	170 145 144 140 175 190 165 170 180 150 165 180 175 180	6/28/73 4/24/73 2/19/81 8/8/80 6/19/72 10/5/77 6/1/82 4/22/66 9/20/77 6/6/67 12/14/84 11/29/73 5/15/86 3/2/75	1996-2004 1996-97 2002-06 2002-03 1996-2003 2002-03 2005 1996-97 2007-08 1997 2008 1996-97 2007-10 1996
Player Maisonneuve, Brian Marino, Pete Martino, Kyle Martino, Kyle McBride, Brian McCarty, Chad Mediale, Domenic Michallik, Janusz Miglioranzi, Stefani Miguez, Sergio Miller, Ryan Miller, Todd Moffat, Adam Monome, Obi Moss, Brandon	M F M M D D D M M M D	10 12 10 24 20 20 28 4 15 24 21 17 22 14 21	Indiana Brevard CC Virginia St. John's St. Louis Washington Maryland Tunxis CC St. John's - Notre Dame Westminster - Ohio Wesleyan	Warren, MI Pompano Beach, FL Westport, CT Stormville, NY Arlington Heights, IL Clovis, CA Southloke, TX Glastonbury, CT Port Chester, NY San Isidro, Argentina Barrington, IL Salt Lake City, UT Glasgow, Scotland Crestline, OH	5-11 5-7 5-10 5-5 6-0 5-11 5-9 5-11 6-1 5-7 5-11 6-1 6-0 6-0	170 145 144 140 175 190 165 170 180 150 165 180 175 180	6/28/73 4/24/73 2/19/81 8/8/80 6/19/72 10/5/77 6/1/82 4/22/66 9/20/77 6/6/67 12/14/84 11/29/73 5/15/86 3/2/75	1996-2004 1996-97 2002-06 2002-03 1996-2003 2002-03 2005 1996-97 2007-08 1997 2008 1996-97 2007-10 1996
Player Maisonneuve, Brian Marino, Pete Martino, Kyle Martino, Kyle McBride, Brian McCarty, Chad Mediate, Domenic Michallik, Janusz Miglioranzi, Stefani Miguez, Sergio Miller, Ryan Miller, Todd Moffat, Adam Monome, Obi Moss, Brandon	M F M M D D D M M M D	10 12 10 24 20 20 28 4 15 24 21 17 22 14 21	Indiana Brevard CC Virginia St. John's St. Louis Washington Maryland Tunxis CC St. John's - Notre Dame Westminster - Ohio Wesleyan New Mexico	Warren, MI Pompano Beach, FL Westport, CT Stormville, NY Arlington Heights, IL Clovis, CA Southloke, TX Glastonbury, CT Port Chester, NY San Isidro, Argentina Barrington, IL Salt Lake City, UT Glasgow, Scotland Crestline, OH Albuquerque, NM	5-11 5-7 5-10 5-5 6-0 5-11 5-9 5-11 6-1 5-7 5-11 6-0 6-0 6-0	170 145 144 140 175 190 165 170 180 150 165 180 175 180 175 180	6/28/73 4/24/73 2/19/81 8/8/80 6/19/72 10/5/77 6/1/82 4/22/66 9/20/77 6/6/67 12/14/84 11/29/73 5/15/86 3/2/75 3/12/84	1996-2004 1996-97 2002-06 2002-03 1996-2003 2005 1996-97 2007-08 1997 2008 1996-97 2007-10 1996 2006-07
Player Maisoneuve, Brian Marino, Pete Martino, Kyle Martino, Kyle Martino, Kyle McCarty, Chad McCarty, Chad McGarty, Chad Miglioranzi, Stefani Miglioranzi, Stefani Miguez, Sergio Miller, Ryan Miller, Todd Moffat, Adam Monome, Obi Moss, Brandon  N Player	F M M F D D D D M M M M D D D D M M M M	10 12 10 24 20 20 28 4 15 24 21 17 22 14 21	Indiana Brevard CC Virginia St. John's St. Louis Washington Maryland Tunxis CC St. John's - Notre Dame Westminster - Ohio Wesleyan New Mexico	Worren, MI Pompano Beach, FL Westport, CT Stormville, NY Alfington Heights, IL Clovis, CA Southlake, TX Glastonbury, CT Port Chester, NY San Isidro, Argentina Barrington, IL Sall Lake City, UT Glasgow, Scotland Crestline, OH Albuquerque, NM	5-11 5-7 5-10 5-5 6-0 5-11 5-9 5-11 6-1 5-7 5-11 6-0 6-0 6-1	170 145 144 140 175 190 165 170 180 150 165 180 175 180 185	6/28/73 4/24/73 2/19/81 8/8/80 6/19/72 10/5/77 6/1/82 4/22/66 9/20/77 6/6/67 12/14/84 11/29/73 5/15/86 3/2/75 3/12/84	1996-2004 1996-97 2002-06 2002-03 1996-2003 2002-03 2005 1996-97 2007-08 1997 2008 1996-97 2007-10 1996 2006-07
Player Maisonneuve, Brian Marino, Pete Martino, Kyle Martino, Kyle McCarty, Chad McCarty, Chad Mcdiale, Domenic Mikhallik, Janusz Miglioranzi, Stefani Miguez, Sergio Miller, Ryan Miller, Todd Moffat, Adam Monome, Obi Moss, Brandon  N Player Napoleon, Matt	F M M F D D D M M M M D D D M M M M M D D D M M M M M D D D M M M M M D D D M M M M M D D M M M M M M D D M M M M M M D D M M M M M M D D M M M M M M D D M M M M M M D D M M M M M M D D M M M M M M D D M M M M M M D D M M M M M M M D D M M M M M M M M D D M	10 12 10 24 20 20 28 4 15 24 21 17 22 14 21	Indiana Brevard CC Virginia St. John's St. Iouis Washington Maryland Tunxis CC St. John's - Notre Dame Westminster - Ohio Wesleyan New Mexico	Warren, MI Pompano Beach, FL Westport, CT Stormville, NY Adington Heights, IL Clovis, CA Southlake, TX Glastonbury, CT Port Chester, NY San Isidro, Argentina Barrington, II Salt Lake City, UT Glasgow, Scotland Crestline, OH Albuquerque, NM	5-11 5-7 5-10 5-5 6-0 5-11 5-9 5-11 6-1 6-0 6-0 6-1	170 145 144 140 175 190 165 170 180 150 165 180 175 180 185	6/28/73 4/24/73 2/19/81 8/8/80 6/19/72 10/5/77 6/1/82 4/22/66 9/20/77 6/6/67 12/14/84 11/29/73 3/12/84 Birthdate 8/18/77	1996-2004 1996-97 2002-06 2002-03 1996-2003 2002-03 2005 1996-97 2007-08 1996-97 2007-10 1996 2006-07
Player Maisonneuve, Brian Marino, Pete Martino, Kyle Martino, Kyle McCarty, Chad McCarty, Chad Mcdiale, Domenic Mikhallik, Janusz Miglioranzi, Stefani Miguez, Sergio Miller, Ryan Miller, Todd Moffat, Adam Monome, Obi Moss, Brandon  N Player Napoleon, Matt	F M M F D D D M M M M D D D M M M M M D D D M M M M M D D D M M M M M D D D M M M M M D D M M M M M M D D M M M M M M D D M M M M M M D D M M M M M M D D M M M M M M D D M M M M M M D D M M M M M M D D M M M M M M D D M M M M M M M D D M M M M M M M M D D M	10 12 10 24 20 20 28 4 15 24 21 17 22 14 21	Indiana Brevard CC Virginia St. John's St. Iouis Washington Maryland Tunxis CC St. John's - Notre Dame Westminster - Ohio Wesleyan New Mexico	Warren, MI Pompano Beach, FL Westport, CT Stormville, NY Adington Heights, IL Clovis, CA Southlake, TX Glastonbury, CT Port Chester, NY San Isidro, Argentina Barrington, II Salt Lake City, UT Glasgow, Scotland Crestline, OH Albuquerque, NM	5-11 5-7 5-10 5-5 6-0 5-11 5-9 5-11 6-1 6-0 6-0 6-1	170 145 144 140 175 190 165 170 180 150 165 180 175 180 185	6/28/73 4/24/73 2/19/81 8/8/80 6/19/72 10/5/77 6/1/82 4/22/66 9/20/77 6/6/67 12/14/84 11/29/73 3/12/84 Birthdate 8/18/77	1996-2004 1996-97 2002-06 2002-03 1996-2003 2002-03 2005 1996-97 2007-08 1996-97 2007-10 1996 2006-07
Player Maisonneuve, Brian Marino, Pete Martino, Kyle Martino, Kyle McCarty, Chad Mediate, Domenic Miclaelik, Janusz Miglioranzi, Stefani Miguez, Sergio Miller, Ryan Miller, Todd Moffat, Adam Monome, Obi Moss, Brandon  N Player Napoleon, Matt Ngwenya, Joseph  O	M F M M F D M M D D D M M M M D D D M M M F D D M M M M	10 12 10 24 20 20 28 4 15 24 21 17 22 14 21 Num.	Indiana Brevard CC Virginia St. John's St. Louis Washington Maryland Tunxis CC St. John's - Notre Dame Westminster - Ohio Wesleyan New Mexico  College Columbia Coastal Carolina	Warren, MI Pompano Beach, FL Westport, CT Stormville, NY Arlington Heights, IL Clovis, CA Southloke, TX Glastonbury, CT Port Chester, NY San Isidro, Argentina Barrington, IL Glasgow, Scotland Crestline, OH Albuquerque, NM	5-11 5-7 5-10 5-5 6-0 5-11 5-9 5-11 6-1 6-1 6-1 6-1 6-1	170 145 144 140 175 190 165 170 165 180 150 165 180 175 180 185	6/28/73 4/24/73 2/19/81 8/8/80 6/19/72 10/5/77 6/6/67 12/14/84 11/29/73 5/15/86 3/2/75 3/12/84 Birthdate 8/18/77 3/30/81	1996-2004 1996-97 2002-06 2002-03 2002-03 2002-03 2002-03 2002-03 1996-97 2007-08 1997 2008 1998-97 2007-10 1996-97 2007-00 1996-97 2007-00 1996-97 2007-00 1996-97 2007-00 1996-97 2007-00 1996-97 2007-00 2006-07
Player Maisoneuve, Brian Marino, Pete Marino, Kyle Martino, Kyle Martino, Kyle McBride, Brian McCarty, Chad McGarty, Chad McGarty, Chad Miglioranzi, Stefani Monome, Obi Moss, Brandon  N Player Napoleon, Matt Ngwenya, Joseph  O Player	M F M M F D M M D D D M M M M D D Pos. GK F	10 12 10 24 20 20 28 4 15 24 21 17 22 14 21 Num.	Indiana Breverd CC Virginia St. John's St. Iouis Washington Maryland Tunxis CC St. John's Notre Dame Westminster Ohio Wesleyan New Mexico  College Columbia Coastal Carolina	Worren, MI Pompano Beach, FL Westport, CT Stormville, NY Allington Heights, IL Clovis, CA Southlake, TX Glastonbury, CT Port Chester, NY Son Isidro, Argentina Barrington, IL Salt Lake City, UT Glasgow, Scotland Crestline, OH Albuquerque, NM  Hometown Hometown  Hometown	5-11 5-7 5-10 5-5 6-0 5-11 5-7 5-11 6-1 6-0 6-0 6-1 Ht.	170 1445 1444 1400 175 1900 165 1700 1800 1501 1801 175 1800 185	6/28/73 4/24/73 2/19/81 8/8/80 6/19/72 10/5/77 6/1/82 4/22/66 9/20/77 6/6/67 12/14/84 11/29/73 5/15/86 3/2/75 3/12/84 Birthdate 8/18/77 3/30/81	1996-2004 1996-97 2002-06 1996-97 2002-03 1996-903 2002-03 2002-03 2002-03 2002-03 2002-03 2002-03 2002-03 2002-07 2008-07 Season(s) 1999-2000 2006-07
Player Maisonneuve, Brian Marino, Pete Martino, Kyle Martino, Kyle McBride, Brian McCarty, Chad Mcdiate, Domenic Michallik, Janusz Miglioranzi, Stefani Miguez, Sergio Miller, Ryan Miller, Todd Moffat, Adam Monome, Obi Moss, Brandon  N Player Napoleon, Matt Ngwenya, Joseph  O Player O'Brien, Dayton	M F M M F D M D D D D M M M M M D D Pos. GK F	10 12 10 24 20 20 28 4 15 24 21 17 22 14 21 Num.	Indiana Brevard CC Virginia St. John's St. Louis Washington Maryland Tunxis CC St. John's - Notre Dame Westminster - Ohio Wesleyan New Mexico  College Columbia Coastal Carolina  College Memphis	Worren, MI Pompano Beach, FL Westport, CT Stormville, NY Adington Heights, IL Clovis, CA Southlake, TX Glastonbury, CT Port Chester, NY San Isidro, Argentina Barrington, IL Salt Itake City, UT Glasgow, Scotland Crestline, OH Albuquerque, NM  Hometown Feasterville, PA Bulawayo, Zimbabwe  Hometown Memphis, TN	5-11 5-7 5-10 5-5 6-0 5-11 6-1 5-7 5-11 6-1 6-0 6-1 Ht. 5-11	170 145 144 140 175 190 185 170 180 150 165 180 175 180 175 180 175 185	6/28/73 4/24/73 4/24/73 8/8/80 6/19/72 10/5/77 6/1/82 4/22/66 9/20/77 6/6/67 12/14/84 11/29/73 5/15/86 3/2/75 3/12/84 Birthdate 8/18/77 3/30/81	1996-2004 1996-97 2002-06 2002-03 1996-203 2002-03 2002-03 2002-03 2002-03 2005 1998-97 2007-10 1996 2006-07  Season(s) 1999-2000 2006-07
Player Maisonneuve, Brian Marino, Pete Martino, Kyle Martino, Kyle Martino, Kyle McBride, Brian McCarty, Chad McGarty, Chad McGarty, Chad Miglicranzi, Stefani Miglicranzi, Stefani Miguez, Sergio Miller, Ryan Miller, Todd Moffat, Adam Monome, Obi Moss, Brandon  N Player Napoleon, Matt Ngwenya, Joseph  O Player O'Brien, Dayton O'Shoniyi, Bo	M F M M F D M M D D D M M M M D D Pos. GK F	10 12 10 24 20 228 4 15 24 21 17 22 14 21 Num. 18	Indiana Breverd CC Virginia St. John's St. Iouis Washington Maryland Tunxis CC St. John's Notre Dame Westminster Ohio Wesleyan New Mexico  College Columbia Coastal Carolina	Worren, MI Pompano Beach, FL Westport, CT Stormville, NY Allington Heights, IL Clovis, CA Southlake, TX Glastonbury, CT Port Chester, NY Son Isidro, Argentina Barrington, IL Salt Lake City, UT Glasgow, Scotland Crestline, OH Albuquerque, NM  Hometown Hometown  Hometown	5-11 5-7 5-10 5-5 6-0 5-11 5-7 5-11 6-1 6-0 6-0 6-1 Ht.	170 1445 1444 1400 175 1900 165 1700 1800 1501 1801 175 1800 185	6/28/73 4/24/73 2/19/81 8/8/80 6/19/72 10/5/77 6/1/82 4/22/66 9/20/73 5/15/86 3/2/75 3/12/84 Birthdate 8/18/73 3/30/81	1996-2004 1996-97 2002-06 1996-97 2002-03 1996-903 2002-03 2002-03 2002-03 2002-03 2002-03 2002-03 2002-03 2002-07 2008-07 Season(s) 1999-2000 2006-07
Player Maisonneuve, Brian Marino, Pete Martino, Kyle Martino, Kyle McBride, Brian McCarty, Chad Mcdiate, Domenic Michallik, Janusz Miglioranzi, Stefani Miguez, Sergio Miller, Ryan Miller, Todd Moffat, Adam Monome, Obi Moss, Brandon  N Player Napoleon, Matt Ngwenya, Joseph  O Player O'Brien, Dayton	M F M M F D D D M M M M D D Pos. GK F	10 12 10 24 20 20 20 22 8 4 15 24 21 17 22 14 21 17 22 14 10	Indiana Brevard CC Virginia St. John's St. Louis Washington Maryland Tunxis CC St. John's - Notre Dame Westminster - Ohio Wesleyan New Mexico  College Columbia Coastal Carolina  College Memphis Southern Connecticut St.	Warren, MI Pompano Beach, FL Westport, CT Stormville, NY Alfington Heights, IL Clovis, CA Southlake, TX Glastonbury, CT Port Chester, NY San Isidro, Argentina Barrington, IL Glosgow, Scotland Crestline, OH Albuquerque, NM  Hometown Feasterville, PA Bulawayo, Zimbabwe  Hometown Memphis, TN Poughkeepsie, NY	5-11 5-7 5-10 5-5 6-0 5-11 6-1 5-7 5-11 6-1 6-0 6-1 Ht. 6-1	170 145 144 140 175 190 180 150 175 180 175 180 175 180 175 185 Wt. 175 175	6/28/73 4/24/73 4/24/73 8/8/80 6/19/72 10/5/77 6/1/82 4/22/66 9/20/77 6/6/67 12/14/84 11/29/73 5/15/86 3/2/75 3/12/84 Birthdate 8/18/77 3/30/81	1996-2004 1996-97 2002-06 1996-97 2002-03 1996-2003 2002-03 2002-03 2002-03 2002-08 1998-97 2007-10 1998-97 2006-07  Season(s) 1908-07  Season(s) 2006-07
Player Maisonneuve, Brian Marino, Pete Martino, Kyle Martino, Kyle Martino, Kyle McBride, Brian McCarty, Chad McGarty, Chad McGarty, Chad Miglicranzi, Stefani Miglicranzi, Stefani Miguez, Sergio Miller, Ryan Miller, Todd Moffat, Adam Monome, Obi Moss, Brandon  N Player Napoleon, Matt Ngwenya, Joseph  O Player O'Brien, Dayton O'Shoniyi, Bo	M F M M F D D D M M M M D D Pos. GK F	10 12 10 24 20 20 20 22 8 4 15 24 21 17 22 14 21 17 22 14 10	Indiana Brevard CC Virginia St. John's St. Louis Washington Maryland Tunxis CC St. John's - Notre Dame Westminster - Ohio Wesleyan New Mexico  College Columbia Coastal Carolina  College Memphis Southern Connecticut St.	Warren, MI Pompano Beach, FL Westport, CT Stormville, NY Alfington Heights, IL Clovis, CA Southlake, TX Glastonbury, CT Port Chester, NY San Isidro, Argentina Barrington, IL Glosgow, Scotland Crestline, OH Albuquerque, NM  Hometown Feasterville, PA Bulawayo, Zimbabwe  Hometown Memphis, TN Poughkeepsie, NY	5-11 5-7 5-10 5-5 6-0 5-11 6-1 5-7 5-11 6-1 6-0 6-1 Ht. 6-1	170 145 144 140 175 190 180 150 175 180 175 180 175 180 175 185 Wt. 175 175	6/28/73 4/24/73 2/19/81 8/8/80 6/19/72 10/5/77 6/1/82 4/22/66 9/20/73 5/15/86 3/2/75 3/12/84 Birthdate 8/18/73 3/30/81	1996-2004 1996-97 2002-06 1996-97 2002-03 1996-2003 2002-03 2002-03 2002-03 2002-08 1998-97 2007-10 1998-97 2006-07  Season(s) 1908-07  Season(s) 2006-07
Player Maisonneuve, Brian Marino, Pete Marino, Pete Marino, Kyle Martino, Kyle Martino, Kyle McBride, Brian McCarty, Chad McGarty, Chad McGarty, Chad Miglicarani; Stefani Monome, Obi Moss, Brandon  N Player Napoleon, Matt Ngwenya, Joseph  O Player O'Brien, Dayton Oshonipi, Bo Oughton, Duncan  P	M F M M F D M M M M D D Pos. GK F	10 12 10 24 20 20 28 4 15 24 21 17 22 14 21 17 8 10	Indiana Brevard CC Virginia St. John's St. Iouis Washington Maryland Tunxis CC St. John's Notre Dame Westminster Ohio Wesleyan New Mexico  College Columbia Coastal Carolina  College Memphis Southern Connecticut St. Cal State Fullerton	Warren, MI Pompano Beach, FL Westport, CT Stormville, NY Alfington Heights, IL Clovis, CA Southlake, TX Glastonbury, CT Port Chester, NY Son Isidro, Argentina Barrington, IL Salt Lake City, UT Glasgow, Scotland Crestline, OH Albuquerque, NM  Hometown Feasterville, PA Bulawayo, Zimbabwe  Hometown Memphis, TN Poughkeepsie, NY Karori, New Zealand	5-11 5-7 5-10 5-5 6-0 5-11 6-1 6-1 6-1 6-1 Ht. 6-1 6-1 6-1 5-9	170 144 140 175 170 165 170 180 165 180 185 Wt. 175 Wt. 155 190 165	6/28/73 4/24/73 2/19/81 8/8/80 6/19/72 10/5/77 6/1/82 4/22/66 9/20/77 5/15/86 3/2/75 3/12/84 Birthdate 8/18/77 3/30/81 Birthdate 10/29/83 11/3/71 6/14/77	1996-2004 1996-97 2002-06 1996-97 2002-03 1996-97 2007-08 1997 2008 1996-97 2007-10 1996-97 2006-07  Season(s) 1999-2000 2006-07  Season(s) 1996-97 2001-10
Player Maisonneuve, Brian Marino, Pete Martino, Kyle Martino, Kyle McBride, Brian McCarty, Chad Mediate, Domenic Michallik, Janusz Miglioranzi, Stefani Miguez, Sergio Miller, Ryan Miller, Todd Moffat, Adam Monome, Obi Moss, Brandon  N Player Napoleon, Matt Ngwenya, Joseph  O Player O'Brien, Dayton Oshoniji, Bo Oughlon, Duncan P Player	M F M M F D D D D D D D D D D D D D D D	10 12 10 24 20 28 4 15 24 21 17 22 14 21 17 22 14 10 Num. 13 1 8	Indiana Brevard CC Virginia St. John's St. Louis Washington Maryland Tunxis CC St. John's - Notre Dame Westminster - Ohio Wesleyan New Mexico  College Columbia Coastal Carolina  College Memphis Southern Connecticut St.	Worren, MI Pompano Beach, FL Westport, CT Stormville, NY Arlington Heights, IL Clovis, CA Southlake, TX Glastonbury, CT Port Chester, NY San Isidro, Argentina Barrington, IL Salt Lake City, UT Glasgow, Scolland Crestline, OH Albuquerque, NM  Hometown Feasterville, PA Bulawayo, Zimbabwe  Hometown Memphis, TN Poughkeepsie, NY Karori, New Zealand  Hometown	5-11 5-7 5-10 5-5 6-0 5-11 5-9 5-11 5-7 5-11 6-1 6-1 6-1 6-1 6-1 6-1 6-1 6-1 6-1	170 145 144 140 175 170 165 170 165 170 165 180 175 185 Wt. 175 175 Wt. 155 175 Wt.	6/28/73 4/24/73 4/24/73 8/8/80 6/19/72 10/5/77 6/1/82 4/22/66 9/20/77 6/6/67 12/14/84 11/29/73 5/15/86 3/2/75 3/12/84 Birthdate 8/18/77 3/30/81 Birthdate 10/29/83 11/3/71 6/14/77	1996-2004 1996-97 2002-06 2002-03 2002-08 2002-03 2002-08 1996-97 2008 1997 2008 1998-97 2007-08 1998-97 2007-08 1998-97 2007-00 1996-97 2007-00 1996-97 2007-10 1996-97 2007-10 1996-97 2007-10 1996-97 2007-10 1996-97 2007-10 1999-2000 2006-07
Player Maisonnewe, Brian Marino, Pete Marino, Kyle Martino, Kyle McCarty, Chad Mediale, Domenic Miclaelik, Janusz Miglioranzi, Stefani Miguez, Sergio Miller, Ryan Miller, Ryan Miller, Todd Moffat, Adam Monome, Obi Moss, Brandon  N Player Napoleon, Matt Ngwenya, Joseph  O Player O'Brien, Dayton Oshoniyi, Bo Oughton, Duncan  P Player Pacheco, Andrei	M F M M F D M M D D D M M M M M D D Pos. GK F	10 12 10 24 20 28 4 15 24 21 17 22 14 21 17 22 14 21 10 Num. 13 1 8	Indiana Brevard CC Virginia St. John's St. Iouis Washington Maryland Tunxis CC St. John's Notre Dame Westminster Ohio Wesleyan New Mexico  College Columbia Coastal Carolina  College Memphis Southern Connecticut St. Cal State Fullerton	Warren, MI Pompano Beach, FL Westport, CT Stormville, NY Arlington Heights, IL Clovis, CA Southlake, TX Glastonbury, CT Port Chester, NY San Isidro, Argentina Barrington, IL Salt Lake City, UT Glasgow, Scotland Crestline, OH Albuquerque, NM  Hometown Feasterville, PA Bulawayo, Zimbabwe  Hometown Memphis, TN Poughkeepsie, NY Karori, New Zealand  Hometown Princes Town, Trinidad	5-11 5-7 5-10 5-5 6-0 5-11 5-9 5-11 6-1 6-1 6-1 6-1 6-1 6-1 6-1 6-1 6-1	170 145 144 140 175 190 165 180 180 185 Wt. 175 175 Wt. 155 190 165 Wt.	6/28/73 4/24/73 2/19/81 8/8/80 6/19/72 10/5/77 6/1/82 4/22/66 9/20/77 35/15/86 3/2/75 3/15/86 3/2/75 8/18/73 3/10/84  Birthdate 10/29/83 11/3/71 6/14/77  Birthdate 9/20/84	1996-2004 1996-97 2002-06 1996-97 2002-06 1996-90 2005 1996-97 2007 1996-97 2008 1997 2008 1997 2007 2008 1999-2000 2006-07  Season(s) 1999-2000 2006-07  Season(s) 1996-97 2006-07
Player Maisonneuve, Brian Marino, Pete Martino, Kyle Martino, Kyle McCarty, Chad Mediale, Brian McCarty, Chad Mediale, Domenic Miglioranzi, Stefani Miguez, Sergio Miller, Ryan Miller, Todd Moffat, Adam Monome, Obi Moss, Brandon  N Player Napoleon, Matt Ngwenya, Joseph  O Player O'Brien, Dayton Oshoniyi, Bo Oughton, Duncan  P Player Pacheco, Andrei Padula, Gino	M F M M F D D D D D M M M M D D D M M M M	10 12 10 24 20 22 28 4 15 24 17 22 14 21 17 22 14 21 8 10	Indiana Brevard CC Virginia St. John's St. Iouis Washington Maryland Tunxis CC St. John's Notre Dame Westminster Ohio Wesleyan New Mexico  College Columbia Coastal Carolina  College Memphis Southern Connecticut St. Cal State Fullerton  College -	Worren, MI Pompano Beach, FL Westport, CT Stormville, NY Arlington Heights, IL Clovis, CA Southlake, TX Glastonbury, CT Port Chester, NY San Isidro, Argentina Barrington, IL Sall Lake City, UT Glasgow, Scotland Crestline, OH Albuquerque, NM  Hometown Feasterville, PA Bulawayo, Zimbabwe  Hometown Memphis, TN Poughkeepsie, NY Karori, New Zealand  Hometown Princes Town, Trinidal Lanus, Argentina	5-11 5-7 5-10 5-5 6-0 5-11 5-9 5-11 6-1 6-1 6-1 6-1 6-1 6-1 6-1 6-1 6-1	170 145 144 140 175 170 165 170 165 170 165 180 175 180 Wt. 175 175 Wt. 155 190 165	6/28/73 4/24/73 2/19/81 8/8/80 6/19/72 10/5/77 6/1/82 4/22/66 9/20/77 6/6/6/67 12/14/84 11/29/73 5/15/86 3/2/75 3/12/84  Birthdate 8/18/77 3/30/81  Birthdate 10/29/83 11/3/71 6/14/77  Birthdate 9/20/84 7/11/76	1996-2004 1996-97 2002-06 1996-97 2002-03 1996-97 2005-08 1996-97 2007-10 1996 2006-07  Season(s) 1999-2000 2006-07  Season(s) 2006 Season(s) 2007 2007 2008 2008 2008 2008 2008 2008
Player Maisonnewe, Brian Marino, Pete Marino, Kyle Martino, Kyle McCarty, Chad Mediale, Brian McCarty, Chad Mediale, Domenic Misplace, Sergio Miller, Ryan Miller, Todd Moffat, Adam Monome, Obi Moss, Brandon  N Player Napoleon, Matt Ngwenya, Joseph  O'Brien, Dayton Oshoniyi, Bo Oughton, Duncan  P Player Pacheco, Andrei Padula, Gino Palmer, Nooh	M F M M F D M M D D D M M M M D D D D M M M M	10 12 10 24 20 20 22 8 4 15 21 17 22 11 17 22 11 18 10 Num. 13 1 8 8	Indiana Brevard CC Virginia St. John's St. Louis Washington Maryland Tunxis CC St. John's - Notre Dame Westminster - Ohio Wesleyan New Mexico  College Columbia Coastal Carolina  College Memphis Southern Connecticut St. Cal State Fullerton  College	Warren, MI Pompano Beach, FL Westport, CT Stormville, NY Arlington Heights, IL Clovis, CA Southlake, TX Glastonbury, CT Port Chester, NY San Isidro, Argentina Barrington, IL Glasgow, Scotland Crestline, OH Albuquerque, NM  Hometown Feasterville, PA Bulawayo, Zimbabwe  Hometown Memphis, TN Poughkeepsie, NY Karori, New Zealand  Hometown Princes Town, Trinidad Lanus, Argentina Williamsburg, VA	5-11 5-7 5-10 5-5 6-0 6-1 5-9 5-11 6-1 6-1 6-1 6-1 6-1 6-1 6-1 6-1 6-1	170 145 144 140 147 175 190 165 180 175 180 175 180 175 185 Wt. 175 175 Wt. 185	6/28/73 4/24/73 2/19/81 8/8/80 6/19/72 10/5/77 6/1/82 4/22/66 9/20/77 3/12/14/84 11/29/73 3/12/84  Birthdate 8/18/77 3/30/81  Birthdate 9/20/84 7/11/76 4/21/83	1996-2004 1996-97 2002-06 2002-03 2002-06 2002-03 2002-03 2002-03 2002-08 1996-97 2008 1997 2008 1998-97 2007-10 1996-97 2006-07  Season(s) 1999-2006-07  Season(s) 2006-1996 2001-10  Season(s) 2007 2008-10 2008-10 2008-10
Player Maisonnewe, Brian Marino, Pete Martino, Kyle Martino, Kyle Martino, Kyle McCarty, Chad Medictle, Brian McCarty, Chad Medictle, Domenic Michallik, Janusz Miglioranzi, Stefani Miguez, Sergio Miller, Ryan Miller, Todd Moffat, Adam Monome, Obi Moss, Brandon  N Player Napoleon, Matt Ngwenya, Joseph  O Player O'Brien, Dayton Oshoniyi, Bo Oughton, Duncan  P Player Pacheco, Andrei Padula, Gino Palmer, Noah Paluel, Ross	M F M M F D M M M M D D D M M M M M D D Pos. M G K M Pos. D D D G K M M M M M M M M M M M M M M M M M M	10 12 10 24 20 20 22 8 4 15 22 11 7 22 11 17 22 11 18 10 <b>Num.</b> 18 18 10 <b>Num.</b>	Indiana Brevard CC Virginia St. John's St. Iouis Washington Maryland Tunxis CC St. John's Notre Dame Westminster Ohio Wesleyan New Mexico  College Columbia Coastal Carolina  College Memphis Southern Connecticut St. Cal State Fullerton  College -	Warren, MI Pompano Beach, FL Westport, CT Stormville, NY Alfington Heights, IL Clovis, CA Southlake, TX Glastonbury, CT Port Chester, NY Son Isidro, Argentina Barrington, IL Salt Lake City, UT Glasgow, Scotland Crestline, OH Albuquerque, NM  Hometown Feasterville, PA Bulawayo, Zimbabwe  Hometown Memphis, TN Poughkeepsie, NY Karori, New Zealand  Hometown Princes Town, Trinidad Lanus, Argentina Williamsburg, VA Cordova, TN	5-11 5-7 5-10 5-5 6-0 5-11 5-9 5-11 6-1 6-1 6-1 6-1 6-1 6-1 6-1 5-9 Ht. 6-1 5-9 Ht. 6-1 5-9 5-10	170 145 144 140 165 190 165 180 165 180 185 Wt. 175 175 190 165 Wf. 185 Wf. 165 190 165	6/28/73 4/24/73 2/19/81 8/8/80 6/19/72 10/5/77 6/1/82 4/22/66 9/20/77 6/6/6/67 12/14/84 11/29/73 5/15/86 3/2/75 3/12/84  Birthdate 8/18/77 3/30/81  Birthdate 10/29/83 11/3/71 6/14/77  Birthdate 4/4/76	1996-2004 1996-97 2002-06 1996-97 2002-03 1996-97 2007-08 1997 2008-07 2008-07  Season(s) 1996-2000 Season(s) 2006-07
Player Maisonnewe, Brian Marino, Pete Marino, Kyle Martino, Kyle Martino, Kyle McBride, Brian McCarty, Chad Mediate, Domenic Michallik, Janusz Miglioranzi, Stefani Miguez, Sergio Miller, Ryan Miller, Todd Montome, Obi Moss, Brandon  N Player Napoleon, Matt Ngwenya, Joseph  O Player O'Brien, Dayton Oshoniyi, Bo Oughton, Duncan  Player Pacheco, Andrei Padula, Gino Palmer, Noah Paule, Ross Pauz, Adrian	M F M M F D M M M M D D D M M M M D D D M M M M	10 12 10 24 20 20 20 28 4 15 21 17 22 14 21 18 10 <b>Num.</b> 13 1 8	Indiana Breward CC Virginia St. John's St. Louis Washington Maryland Tunxis CC St. John's - Notre Dame Westminster - Ohio Wesleyan New Mexico  College Columbia Coastal Carolina  College Memphis Southern Connecticut St. Cal State Fullerton  College - Maryland Creighton	Warren, MI Pompano Beach, FL Westport, CT Stormville, NY Arlington Heights, IL Clovis, CA Southlake, TX Glastonbury, CT Port Chester, NY San Isidro, Argentina Barrington, IL Glasgow, Scotland Crestline, OH Albuquerque, NM  Hometown Feasterville, PA Bulawayo, Zimbabwe  Hometown Memphis, TN Poughkeepsie, NY Karori, New Zealand  Hometown Princes Town, Trinidad Lanus, Argentina Williamsburg, VA Cordova, TN Montevideo, Uruguay	5-11 5-7 5-10 5-5 6-0 5-11 5-9 5-11 6-1 6-1 6-1 6-1 6-1 6-1 6-1 6-1 6-1	170 145 144 140 147 165 190 165 180 150 180 185 Wt. 175 175 180 165 180 185 Wt. 185 175 175 175 175 175 175 170 165 180 177 177 177 177 177 177 177 177 177 17	6/28/73 4/24/73 2/19/81 8/8/80 6/19/72 10/5/77 6/1/82 4/22/66 9/20/77 5/15/86 3/2/75 3/12/84  Birthdate 8/18/77 3/30/81  Birthdate 9/20/84 7/11/76 4/21/83 4/4/76 9/9/68	1996-2004 1996-97 2002-06 2002-03 2002-06 2002-03 2002-03 2002-03 2002-08 1996-97 2008-10 1996-97 2007-08 1997 2008-10 1996-97 2006-07  Season(s) 1999-2006-07  Season(s) 1999-2006-07  Season(s) 1999-2006-07
Player Maisonnewe, Brian Maisonnewe, Brian Marino, Fele Martino, Kyle Martino, Kyle McCarty, Chad Mediale, Domenic Miclaelik, Janusz Miglioranzi, Stefani Miguez, Sergio Miller, Ryan Miller, Ryan Miller, Todd Moffat, Adam Monome, Obi Moss, Brandon  N Player Napoleon, Matt Ngwenya, Joseph  O Player O'Brien, Dayton Oshoniyi, Bo Oughton, Duncan  P Player Pacheco, Andrei Padula, Gino Palmer, Nooh Paule, Ross Paz, Adrian Perea, Trevor	M F M M F D M M D D D D M M M M D D D D	10 12 10 24 20 20 20 28 4 15 17 22 14 21 17 8 Num. 18 10 Num. 18 10	Indiana Brevard CC Virginia St. John's St. Louis Washington Maryland Tunxis CC St. John's - Notre Dame Westminster - Ohio Wesleyan New Mexico  College Columbia Coastal Carolina  College Memphis Southern Connecticut St. Cal State Fullerton  College	Warren, MI Pompano Beach, FL Westport, CT Stormville, NY Alfington Heights, IL Clovis, CA Southlake, TX Glastonbury, CT Port Chester, NY San Isidro, Argentina Barrington, IL Salt Lake City, UT Glasgow, Scotland Crestline, OH Albuquerque, NM Hometown Feasterville, PA Bulawayo, Zimbabwe  Hometown Memphis, TN Poughkeepsie, NY Karori, New Zealand  Hometown Princes Town, Trinidad Lanus, Argentina Williamsburg, VA Cordova, TN Montevideo, Uruguay Dallas, TX Montevideo, Uruguay Dallas, TX	5-11 5-7 5-11 6-1 6-1 6-1 5-9 Ht. 6-1 5-9 5-10 5-10 5-10 5-10 5-10 5-10 5-10 5-10	170 145 144 140 165 190 165 180 185 175 180 185 Wt. 175 175 Wt. 175 190 165 Wf. 175 175 175 175 175 175 175 175 175 175	6/28/73 4/24/73 2/19/81 8/8/80 6/19/72 10/5/77 6/1/82 4/22/66 9/20/77 5/15/86 3/2/75 3/12/84 Birthdate 8/18/77 3/30/81 Birthdate 9/20/84 7/11/76 Birthdate 9/20/84 7/11/76 4/21/83 4/21/76	1996-2004 1996-97 2002-06 1996-97 2002-03 1996-903 2002-03 2002-03 2002-03 2002-03 2002-08 1996-97 2008-1999-2000 2006-07  Season(s) 1996-2006 2006-07  Season(s) 1996-2006 2006-07  Season(s) 1996-2006 2006-07  Season(s) 1996-2006 2001-10
Player Maisonneuve, Brian Marino, Fete Martino, Kyle Martino, Kyle Matteo, Jeff McBride, Brian McCarty, Chad Mediate, Domenic Michallik, Janusz Miglioranzi, Stefani Miguez, Sergio Miller, Ryan Miller, Ryan Miller, Ryan Miller, Ryan Miller, Broan Monome, Obi Moss, Brandon  N Player Napoleon, Matt Ngwenya, Joseph  O Player O'Brien, Dayton Oshoniyi, Bo Oughton, Duncan  P Player Pacheco, Andrei Padula, Gino Palmer, Noch Paule, Ross Paz, Adrian Perea, Trevor Peterson, Andrew	M F M M F D M M M D D D M M M M D D Pos. GK F Pos. M GK M F M D D D D GK M F M D D D D GK M F M D D D GK M F M D D D D D GK M F M D D D D D GK M F M D D D D D GK M F M D D D D D D D D D D D D D D D D D	10 12 10 24 20 20 20 28 4 15 17 22 11 17 22 11 18 10 Num. 13 1 8 8 4 29 16 11 26 11 3	Indiana Breward CC Virginia St. John's St. Louis Washington Maryland Tunxis CC St. John's - Notre Dame Westminster - Ohio Wesleyan New Mexico  College Columbia Coastal Carolina  College Memphis Southern Connecticut St. Cal State Fullerton  College - Maryland Creighton	Worren, MI Pompano Beach, FL Westport, CT Stormville, NY Alfington Heights, IL Clovis, CA Southlake, TX Glastenbury, CT Port Chester, NY Son Isidro, Argentina Barrington, IL Sall Lake City, UT Glasgow, Scolland Crestline, OH Albuquerque, NM  Hometown Feasterville, PA Bulawayo, Zimbabwe  Hometown Memphis, TN Poughkeepsie, NY Karori, New Zealand  Hometown Princes Town, Trinidal Lanus, Argentina Williamsburg, VA Cordova, TN Montevideo, Uruguay Dallas, TX Edina, MN	5-11 5-7 5-10 5-5 6-0 5-11 6-1 5-7 5-11 6-1 6-1 6-1 6-1 6-1 6-1 6-1 6-1 6-1	170 145 144 140 175 190 165 170 180 175 180 175 180 175 185 Wt. 155 175 Wt. 180 185	6/28/73 4/24/73 2/19/81 8/8/80 6/19/72 10/5/77 6/1/82 4/22/66 9/20/77 6/6/6/67 12/14/84 11/29/73 3/12/84  Birthdate 8/18/77 3/30/81  Birthdate 9/20/84 7/11/76  Birthdate 9/20/84 4/21/83 4/4/76 9/9/68 8/19/81	1996-2004 1996-97 2002-06 1996-97 2002-03 1996-97 2007-08 1997 2008-07 2008-07 2008-07 2008-07 2008-07 2008-07 2008-07 2008-07 2008-07 2008-07 2008-07 2008-07 2008-07
Player Maisonnewe, Brian Marino, Pete Marino, Kyle Martino, Kyle McCarty, Chad McCarty, Chad Mcdide, Domenic Misloralik, Janusz Miglioranzi, Stefani Miguez, Sergio Miller, Ryan Miller, Ryan Miller, Todd Moffat, Adam Monome, Obi Moss, Brandon  N Player Napoleon, Matt Ngwenya, Joseph  O'Brien, Dayton Oshoniyi, Bo Oughton, Duncan  P Player Pacheco, Andrei Padula, Gino Palmer, Noah Paule, Ross Pauz, Adrian Perea, Trevor Pelerson, Andrew Perez, John Willmar	M F M M F D M M M M D D D M M M M M D D D D	10 12 10 24 20 20 20 28 4 4 15 22 11 17 22 11 18 10 Num. 18 10 Num. 29 4 29 16 13 11 26 13 11 4	Indiana Brevard CC Virginia St. John's St. Louis Washington Maryland Tunxis CC St. John's Notre Dame Westminster Ohio Wesleyan New Mexico  College Columbia Coastal Carolina  College Memphis Southern Connecticut St. Cal State Fullerton  College	Warren, MI Pompano Beach, FL Westport, CT Stormville, NY Arlington Heights, IL Clovis, CA Southlake, TX Glastonbury, CT Port Chester, NY Son Isidro, Argentina Barrington, IL Glasgow, Scotland Crestline, OH Albuquerque, NM  Hometown Feasterville, PA Bulawayo, Zimbabwe  Hometown Memphis, TN Poughkeepsie, NY Karori, New Zealand  Hometown Princes Town, Trinidad Lanus, Argentina Williamsburg, VA Cordova, TN Montevideo, Uruguay Dallas, TX Edina, MN Medellin, Colombia	5-11 5-7 5-11 6-1 6-1 6-1 6-1 5-9 Ht. 6-1 5-9 5-11 5-9 5-11 6-1 5-9 5-11 6-1 5-9 5-11 6-1 5-9 5-11 6-1 5-9 5-11 5-3 5-10 5-11 5-3 5-11 5-7 5-7	170 145 144 140 165 170 165 180 165 180 185 Wt. 175 175 Wt. 185 Wt. 185 180 185 185 185 185 185 185 185 185 185 185	6/28/73 4/24/73 2/19/81 8/8/80 6/19/72 10/5/77 6/1/82 4/22/66 9/20/77 3/15/86 3/2/75 3/12/84  Birthdate 8/18/77 6/14/77  Birthdate 9/20/84 7/11/76 4/21/83 4/4/76 9/9/68 8/19/81 12/2/84 2/2/70	1996-2004 1996-97 2002-06 2002-03 2002-08 2002-03 2002-03 2002-03 2002-08 1996-97 2008-1996-97 2007-10 1996-97 2006-07  Season(s) 1999-2006 2006-07  Season(s) 1999-2006 2006-07  Season(s) 1999-2006 2006-07  Season(s) 1999-2006 1999-2006 2001-10  Season(s) 2007-2008-10 2008-10 2008-10 2008-10 2008-10 2008-2003 2007-08 2000-08 2000-09
Player Maisonneuve, Brian Marino, Pete Martino, Kyle Martino, Kyle Matter, Jeff McBride, Brian McCarty, Chad Mediale, Domenic Miglioranzi, Stefani Miguez, Sergio Miller, Ryan Miller, Todd Moffat, Adam Monome, Obi Moss, Brandon  N Player Napoleon, Matt Ngwenya, Joseph Oghrien, Dayton Oshoniyi, Bo Oughton, Duncan  P Player Pacheco, Andrei Padula, Gino Palmer, Noah Palue, Ross Paz, Adrian Perez, John Wilmar Pierce, Rusty	M F M M F D D D M M M M D D D D M M M M	10 12 10 24 20 20 20 28 4 15 17 22 14 12 1 17 22 14 18 10 Num. 13 1 8 8 4 29 16 11 26 13 14 4	Indiana Brevard CC Virginia St. John's St. Iouis Washington Maryland Tunxis CC St. John's Notre Dame Westminster Ohio Wesleyan New Mexico  College Columbia Coastal Carolina  College Memphis Southern Connecticut St. Cal State Fullerton  College	Worren, MI Pompano Beach, FL Westport, CT Stormville, NY Alfington Heights, IL Clovis, CA Southlake, TX Glastonbury, CT Port Chester, NY Son Isidro, Argentina Barrington, IL Salt Lake City, UT Glasgow, Scotland Crestline, OH Albuquerque, NM  Hometown Featserville, PA Bulawayo, Zimbabwe  Hometown Memphis, TN Poughkeepsie, NY Karori, New Zealand  Hometown Princes Town, Trinidad Lanus, Argentina Williamsburg, VA Cordova, TN Montevideo, Uruguay Dallas, TX Edina, MN Medellin, Colombia The Woodlands, TX	5-11 5-7 5-10 5-5 6-0 5-11 6-1 6-1 6-1 6-1 6-1 6-1 6-1 6-1 5-9 6-3 6-1 6-1 5-9 6-3 6-1 5-9 6-3 6-1 5-9 6-3 6-1 6-1 5-9 6-1 6-1 5-9 6-1 6-1 6-1 6-1 6-1 6-1 6-1 6-1 6-1 6-1	170 145 144 140 175 190 165 170 180 175 180 175 180 175 180 175 175 175 175 175 175 175 175 175 175	6/28/73 4/24/73 2/19/81 8/8/80 6/19/72 10/5/77 6/1/82 4/22/66 9/20/77 6/6/6/67 12/14/84 11/29/73 5/15/86 3/2/75 3/12/84  Birthdate 8/18/77 3/30/81  Birthdate 10/29/83 11/3/71 6/14/77  Birthdate 9/20/84 7/11/76 4/21/83 4/4/76 9/9/68 8/19/81 12/2/84 2/2/70	1996-2004 1996-97 2002-06 1996-97 2002-03 1996-97 2007-08 1997 2008-10 1996-2000  Season(s) 1996-2000  Season(s) 1996-2000 2006-07  Season(s) 2007-10 1996-2000 2006-07  Season(s) 1996-2000 2006-07
Player Maisonnewe, Brian Marino, Pete Marino, Kyle Martino, Kyle Martino, Kyle McCarty, Chad Mediale, Domenic Miclaeliki, Janusz Miglioranzi, Stefani Miguez, Sergio Miller, Ryan Miller, Todd Moffat, Adam Moname, Obi Moss, Brandon  N Player Napoleon, Matt Ngwenya, Joseph  O Player O'Brien, Dayton Oshoniyi, Bo Oughlon, Duncan  P Player Pacheco, Andrei Padula, Gino Palmer, Nooh Paule, Ross Pauz, Adrian Perea, Trevor Peterson, Andrew Perez, John Wilmar Pierce, Rusty Pierre-Louis, Ricardo Pierre-Peterson, Andrew Perez, John Wilmar Pierce, Rusty Pierre-Louis, Ricardo	M F F D D D D M M M M D D D D D D D D D	10 12 10 24 20 20 20 28 4 15 24 21 17 22 114 21 8 10 Num. 13 1 8 29 16 11 26 13 14 4 4 29	Indiana Brevard CC Virginia St. John's St. Louis Washington Maryland Tunxis CC St. John's - Notre Dame Westminster - Ohio Wesleyan New Mexico  College Columbia Coastal Carolina  College Memphis Southern Connecticut St. Cal State Fullerton  College	Warren, MI Pompano Beach, FL Westport, CT Stormville, NY Arlington Heights, IL Clovis, CA Southlake, TX Glastonbury, CT Port Chester, NY San Isidro, Argentina Barrington, IL Glasgow, Scotland Crestline, OH Albuquerque, NM  Hometown Feasterville, PA Bulawayo, Zimbabwe  Hometown Memphis, TN Poughkeepsie, NY Karori, New Zealand Lanus, Argentina Williamsburg, VA Cordova, TN Montevideo, Uruguay Dallas, TX Edina, MN Medellin, Colombia The Woodlands, TX Leogane, Hoiti	5-11 5-7 5-10 6-1 6-1 5-9 Hr. 6-1 5-9 5-11 5-7 5-10 5-5 5-1 5-9 5-11 5-7 5-10 6-1 5-9 6-1 5-9 6-1 5-1 5-7 5-10 6-1 6-1 6-1 6-1 6-1 6-1 6-1 6-1 6-1 6-1	170 144 140 141 145 144 140 140 145 145 145 145 145 145 145 145 145 145	6/28/73 4/24/73 2/19/81 8/8/80 6/19/72 10/5/77 6/1/82 4/22/66 9/20/77 12/14/84 11/29/73 3/12/84  Birthdate 8/18/77 3/30/81  Birthdate 9/20/84 7/11/76 9/20/88 8/19/77 10/29/83 11/3/71 6/14/77	1996-2004 1996-97 2002-06 2002-06 2002-03 2002-08 1996-97 2008 1997 2008 1998-97 2007-08 1998-97 2007-10 1996-97 2006-07  Season(s) 1999-2006 2006-07  Season(s) 1999-2008 1999-2008 2006-07  Season(s) 1999-2008 2006-07  Season(s) 2007 2008-10 2008-10 2008-10 2008-10 2008-2009-2008-2008 2009-2008-2008-2008 2009-2008-2008-2008 2009-2008-2008-2008 2009-2008-2008 2009-2008-2008 2008-2008-2008-2008 2008-2008-
Player Maisonnewe, Brian Marino, Pete Martino, Kyle Martino, Kyle Martino, Kyle McCarty, Chad Medicle, Brian McCarty, Chad Medicle, Domenic Michallik, Janusz Miglioranzi, Stefani Miguez, Sergio Miller, Ryan Miller, Ryan Miller, Ryan Miller, Todd Moffat, Adam Monome, Obi Moss, Brandon  N Player Napoleon, Matt Ngwenya, Joseph O O Player O'Brien, Dayton Oshoniyi, Bo Oughton, Duncan  P Player Pacheco, Andrei Padula, Gino Palmer, Noah Paller, Noah Parea, Trevor Peterson, Andrew Perez, John Wilmar Pierce, Rusty Pierre-Roust, Ricardo Plotkin, Brian Pierre, Ricard Pierre, Rush P	M F M M F D D D M M M M D D D D D M M M M	10 12 10 12 10 12 10 12 10 12 10 12 10 12 10 10 10 11 10 10 10 11 10 10 11 10 10	Indiana Brevard CC Virginia St. John's St. Louis Washington Maryland Tunxis CC St. John's Notre Dame Westminster Ohio Wesleyan New Mexico  College Columbia Coastal Carolina  College Memphis Southern Connecticut St. Cal State Fullerton  College	Warren, MI Pompano Beach, FL Westport, CT Stormville, NY Alfington Heights, IL Clovis, CA Southlake, TX Glastonbury, CT Port Chester, NY Son Isidro, Argentina Barrington, IL Salt Lake City, UT Glasgow, Scotland Crestline, OH Albuquerque, NM  Hometown Feasterville, PA Bulawayo, Zimbabwe  Hometown Memphis, TN Poughkeepsie, NY Karori, New Zealand  Hometown Princes Town, Trinidad Lanus, Argentina Williamsburg, VA Cordova, TN Montevideo, Uruguay Dallas, TX Edina, MN Medellin, Colombia The Woodlands, TX Leogane, Haiti Chicago, IL	5-11 5-7 5-10 5-5 6-0 5-11 6-1 6-1 6-1 6-1 6-1 6-1 6-1 6-1 5-9 Fill 6-1 5-9 Fill 6-1 5-9 Fill 6-1 5-9 Fill 5-9 5-10 5-11 6-1 5-10 6-1 5-10 6-1 5-10 6-1 6-1 6-1 6-1 6-1 6-1 6-1 6-1 6-1 6-1	170 145 144 140 147 175 190 165 170 180 175 180 175 180 175 180 175 185 Wt. 175 185 Wt. 175 180 165 180 165 180 165 180 165 180 165 180 165 180 165 180 165	6/28/73 4/24/73 2/19/81 8/8/80 6/19/72 10/5/77 6/1/82 4/22/66 9/20/77 5/15/86 3/2/75 3/12/84  Birthdate 8/18/77 3/30/81  Birthdate 10/29/83 11/3/71 6/14/77  Birthdate 4/21/76 4/21/84 4/11/76 4/21/84 4/21/79 11/2/84 8/3/84	1996-2004 1996-97 2002-06 1996-97 2002-06 1996-97 2002-03 1996-97 2007-10 1996-97 2006-07  Season(s) 1999-2000 2006-07  Season(s) 1996-97 2006-07 2008-10 2006-07 2008-10 2006-07 2008-10 2006-07 2008-2006-07 2008-2008-2008
Player Maisonnewe, Brian Marino, Pete Marino, Kyle Martino, Kyle Martino, Kyle McCarty, Chad Mediale, Domenic Miclaeliki, Janusz Miglioranzi, Stefani Miguez, Sergio Miller, Ryan Miller, Todd Moffat, Adam Moname, Obi Moss, Brandon  N Player Napoleon, Matt Ngwenya, Joseph  O Player O'Brien, Dayton Oshoniyi, Bo Oughlon, Duncan  P Player Pacheco, Andrei Padula, Gino Palmer, Nooh Paule, Ross Pauz, Adrian Perea, Trevor Peterson, Andrew Perez, John Wilmar Pierce, Rusty Pierre-Louis, Ricardo Pierre-Peterson, Andrew Perez, John Wilmar Pierce, Rusty Pierre-Louis, Ricardo	M F F D D D D M M M M D D D D D D D D D	10 12 10 24 20 20 20 28 4 15 24 21 17 22 114 21 8 10 Num. 13 1 8 29 16 11 26 13 14 4 4 29	Indiana Brevard CC Virginia St. John's St. Louis Washington Maryland Tunxis CC St. John's - Notre Dame Westminster - Ohio Wesleyan New Mexico  College Columbia Coastal Carolina  College Memphis Southern Connecticut St. Cal State Fullerton  College	Warren, MI Pompano Beach, FL Westport, CT Stormville, NY Arlington Heights, IL Clovis, CA Southlake, TX Glastonbury, CT Port Chester, NY San Isidro, Argentina Barrington, IL Glasgow, Scotland Crestline, OH Albuquerque, NM  Hometown Feasterville, PA Bulawayo, Zimbabwe  Hometown Memphis, TN Poughkeepsie, NY Karori, New Zealand Lanus, Argentina Williamsburg, VA Cordova, TN Montevideo, Uruguay Dallas, TX Edina, MN Medellin, Colombia The Woodlands, TX Leogane, Hoiti	5-11 5-7 5-10 6-1 6-1 5-9 Hr. 6-1 5-9 5-11 5-7 5-10 5-5 5-1 5-9 5-11 5-7 5-10 6-1 5-9 6-1 5-9 6-1 5-1 5-7 5-10 6-1 6-1 6-1 6-1 6-1 6-1 6-1 6-1 6-1 6-1	170 144 140 141 145 144 140 140 145 145 145 145 145 145 145 145 145 145	6/28/73 4/24/73 2/19/81 8/8/80 6/19/72 10/5/77 6/1/82 4/22/66 9/20/77 12/14/84 11/29/73 3/12/84  Birthdate 8/18/77 3/30/81  Birthdate 9/20/84 7/11/76 9/20/88 8/19/77 10/29/83 11/3/71 6/14/77	1996-2004 1996-97 2002-06 2002-06 2002-03 2002-08 1996-97 2008 1997 2008 1998-97 2007-08 1998-97 2007-10 1996-97 2006-07  Season(s) 1999-2006 2006-07  Season(s) 1999-2008 1999-2008 2006-07  Season(s) 1999-2008 2006-07  Season(s) 2007 2008-10 2008-10 2008-10 2008-10 2008-2009-2008-2008 2009-2008-2008-2008 2009-2008-2008-2008 2009-2008-2008-2008 2009-2008-2008 2009-2008-2008 2008-2008-2008-2008 2008-2008-

### CREW HISTORY

R								
Player	Pos.	Num.	College	Hometown	Ht.	Wt.	Birthdate	Season(s)
Razov, Ante	F	9	UCLA	Los Angeles, CA	6-1	175	3/2/74	2005
Retiz, Jose	M	15		Acapulco, Mexico	6-0	170	1/22/79	2006
Ritch, Michael	F	25	Auburn-Montgomery	Montgomery, AL	6-3	190	4/26/81	2003-04
Rodriguez, Mario	M	9	-	Guatemala City, Guatemala	5-9	155	9/14/81	2005
Rozental, Sebastian	M	22		Santiago, Chile	5-10	175	9/1/76	2006
Rudman, Silvio	M	25		Buenos Aires, Argentina	6-1	180	3/4/69	1997
Rzepa, Miroslaw	D/M			Bydgoszcz, Poland	6-0	171	12/27/68	
S	_							
Player				Hometown	Ht.	Wt.		Season(s)
Salcedo, Jorge	D	7		Cerritos, CA	6-1	175	9/27/72	1997
Sanneh, Tony	M/D			St. Paul, MN	6-2	190	6/1/71	2004
Schell, Dominic	M/D		Mobile	Dallas, TX	5-7	155	7/27/77	2000
Schoeni, Kenny	HK	25		Cincinnati, OH	6-3	185	1/4/84	2008-10
Schulte, Mark	D	13	Dayton	Brecksville, OH	6-3	210	10/4/77	2005
Scott, Erick	F	9	-	Puerto Limon, Costa Rica	5-7	164	5/29/81	2004
Smith, Rob	M	16	South Carolina	Wilmington, DE	5-10	155	8/20/73	1996-2000
Só, Guilherme	F	11		Porto Alegre, Brazil	5-11	150	4/22/86	2008
Sommer, Juergen	GK	33	Indiana	Naples, FL	6-5	215	2/27/69	1998-99
Storey, Marcus	M	8	North Carolina	Houston, TX	5-9	155	11/9/82	2005
Sutton, Jamal	F	27	-	Wichita, KS	5-9	160	3/22/82	2004-05
Szetela, Danny	M	17		Clifton, NJ	6-0	172	6/7/87	2004-07
T <sub>i</sub>								
Player				Hometown	Ht.	Wt.	Birthdate	
Thomas, Jacob	F	34		Jonestown, TX	5-10	178	2/14/77	2006-07
Thompson, Billy	M	9	UCLA	Cupertino, CA	5-6	140	5/5/68	1996-99
Testo, David	F	23		Arden, NC	5-10	165	8/7/81	2004-05
Torres, Daniel	D	4	-	Moravia, Costa Rica	5-11	158	10/14/77	2001-03
Traeger, Jake	D	28	Ohio State	Littleton, CO	5-11	165	4/16/80	2003-04
v								
V	_							
Player				Hometown	Ht.	Wt.		Season(s)
Vasquez, Eric	M	30		Miami, FL	5-10	170	11/18/82	2005-06
Virtuoso, Ricardo	F	25		Guarapuava, Brazil	5-8	155	3/1/84	2006-07
W								
Player	Pos.	Num.	College	Hometown	Ht.	Wt.	Birthdate	Season(s)
Walsh, Diego	M	7		Miami, FL	6-0	180	12/8/79	2003
Walker, Jonny	GK	88		Memphis, TN	6-3	180	9/13/74	2005-06
Ward, Brandon	M	21		Westerville, OH	5-9	160	12/11/72	
Ward, Tim	D	20		Waukesha, WI	6-0	165	2/28/87	2006-07
	М	19			5-8	160	8/20/63	1996-2002
Warzycha, Robert	F	99		Siemkowice, Poland		190		
Washington, Dante	D D		Radford	Columbia, MD	5-11			1996, 2000-02, 2004
Watson, Mark		13	British Columbia (Canada)		6-0	170	9/7/70	1996
West, Brian	, .	17		Columbia, MD	5-9	155	6/10/78	1998-2003
Willams, Andy	M	8	Rhode Island	Kingston, Jamaica	5-8	155	9/23/77	1998-99
Williams, Mark	D	4	1	Stalybridge, England	6-0	169	9/28/70	2003
Wingert, Chris	D	6	St. John's	Babylon, NY	5-10	155	6/16/82	2004-05
Winner, David	GK	18	Татра	Davie, FL	6-1	185	4/23/71	1996-98
Woan, Ian	M	16		Heswall, England	5-10	163	12/14/67	2001
Wolyniec, John	F	11		Staten Island, NY	6-2	185	1/24/77	2005-06
Wood, A.J.	F	8	Virginia	Cerritos, CA	6-2	195	8/17/73	1997
Z								
Player	Pos	Num.	College	Hometown	Ht.	Wt.	Birthdate	Season(s)
Zayner, Jed	D	24		Orland Park, IL	5-11	165	12/13/84	

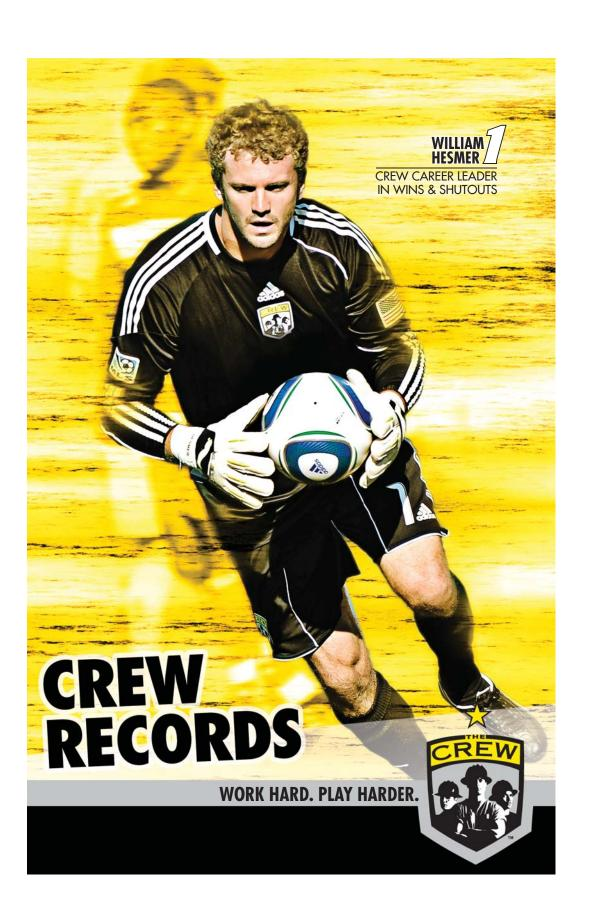


MLS teams stay here, what about you? Hyatt on Capitol Square, Official Hotel of the Columbus Crew, invites you to make us your headquarters for all things Crew. Score a preferred Fan Rate\* for a deluxe guestroom, 24-hour StayFit facility and three restaurants, only ten minutes from Crew Stadium. Be sure to hit Darby's Sports Bar for specially-priced food, brews and spirits. Your experience will be more than in step with the Crew and that's our goal. You're More Than Welcome.

\*To secure your discounted guestroom rate, visit **capitolsquare.hyatt.com** and enter MEDIA in the special offer code box when making your reservation.



614 228 1234 Capitolsquare.hyatt.com



## **REGULAR SEASON TEAM RECORDS**

### **GAME**

Goals	
	6 (5/2/96 @ K.C.)
	5 (5/2/96 @ K.C 2nd)
	10 (5/2/96 @ K.C.)
Most Goals Combined-Half	8 (5/2/96 @ K.C 2nd)
Fastest Goal Allowed from Start of Game	
Fastest Goal Scored from Start of the Second Half	
Fastest Goal Allowed from Start of the Second Half	
Fastest Goal Scored from Start of OT	(4d ), wise (10st. kullius / 24/79/s s. D.C.]
Fastest Goal Allowed from Start of OT	
Fastest Two Goals Scored in Row	
Fastest Two Goals Allowed in Row	
Fastest Three Goals Scored in Row	5', twice (last: Iribarren 55', McBride 57' and Paz 60', 8/10/96 vs. D.C.)
Fastest Three Goals Allowed in Row	
Most Unanswered Goals	
Most Unanswered Goals Against	5 (5/15/96 @ D.C., 5-2)
Points	
Most Points Against-Game.	18, twice (last: 3/18/00 @ T.B.)
	21 (10/26/03 vs. CHI - 2nd)
	14 (5/2/96 vs. K.C 2nd)
Most Points Combined-Game	29 (5/2/96 vs. K.C.)
Most Points Combined-Halt	
Assists	
Assists Communication Communic	
Most Assists-Game	8, twice (last: 6/30/01 @ MIA)
	9 (10/26/03 vs. CHI - 2nd)
	6, twice (last: 6/30/01 @ MIA - 1st)
Most Assists Combined Come	
Most Assists Combined-Galle	9, twice (last: 10/26/03 vs. CHI - 2nd)
Mosi Assisis Combined-ridii	9, Iwice (Idsi: 10/20/03 vs. Crii - 2iid)
Shots	
	28, twice (last: 8/13/03 vs. CHI)
	19 (5/27/00 @ MIA - 2nd)
Most Shots Combined-Game	
Most Shots Combined-Half	31 (5/27/00 @ MIA - 2nd)
	4, twice (last: 4/5/03 vs. L.A.)
Most Shots Against-OT	5 (4/6/02 vs. N.Y.)
Most Shots Combined-OT.	
	3 (5/20/06 @ CHI)
Fewest Shots Against-Game	3, (last: 10/17/09 @ D.C.)
Fewest Shots-Half	
Fewest Shots Against-Half	
Fewest Shots Combined-Game	
Fewest Shots Combined-Half	
Fewest Shots-OT	
Fewest Shots Against-OT	
Fewest Shots Combined-OT	
Shots on Goal (SOG)	
Most SOG-Game	
Most SOG Against-Game	14 (6/5/99 @ D.C.)
Most SOG Halt	11 (4/18/98 vs. MIA)
Most SOG Against-Halt	9, five times (last: 7/15/06 @ D.C 1st)
Most SOG Combined-Game	24 (5/27/00 @ MIA)
Most SOG-OT	2, three times (last: 5/31/03 vs. N.Y.)
Most SOG Against-OI	
rewest SOG Half	0 (9/4/10 @ D.C)
rewest 30G-nair	0, 70 times (last: 6/20/09 vs. DAL - 2nd)
rewest SOC Combined Come	0, 47 times (last: 9/4/10 @ D.C 2nd)
rewest SOC Combined Half	
Tewest SOC OT	1, 10 times (last: 9/4/10 @ D.C 2nd)
Fewers SOC Agricus OT	
	0, 16 times (last: 10/19/03 @ D.C.) 0, 12 times (last: 9/6/03 @ CHI)
Tomosi dod Combined-OT	

Penalty Kicks (PK) Most PK Goals-Game	1 54times (last: 10/24/10 vs. PHI)
Most PK Goals Against-Game	2 (7/30/97 @ D.C.)
Most PK Goals-Half	1. 54 times (last: 10/24/10 vs. PHI - 1st)
Most PK Goals Against Half	1 53 times (last: 0/25/10 @ N.F. 2nd)
Most PK Goals Combined-Game	2, 10 times (last: 9/25/10 @ N.E.)
Most PK Goals Combined-Game Most PK Goals Combined-Half	2, five times (last: 6/21/08 @ L.A 2nd)
PK Goals in OT	None
PK Goals Against in OT	None
Most PK Attempts-Game	2, twice (last: 10/3/99 @ MIA)
Most PK Attempts Against-Game	2, three times (last: 6/6/04 @ N.E.)
Most PK Attempts-Half	
Most PK Attempts Against-Half	
Most PK Attempts Combined-Game.	
Most PK Attempts Combined-Half	
PK Attempts in OT	None None
	None
Blocks Most Blocks-Game	414/27/04 @ N.V.
Most Blocks (Opponent)-Game	
Most Blocks Combined Game	
	,,,,,,,,,,,,,,,,,,,,,,,,,,,,,,,,,,,
Fouls Committed (FC) Most FC-Game	20 I7/31/02 @ NIVI
Most FC (Opponent)-Game	31 (5/25/02 vs. DAI)
Most FC-Half.	16 (7/31/02 @ N.Y 2nd)
Most FC (Opponent)-Half.	19 twice (last: 6/12/02 @ N.F 2nd)
Most FC Combined-Game	53 (10/10/99 vs CHI)
Most FC Combined-Galle.	28 (10/10/99 vs. CHI - 2nd)
Most FC-OT	4 twice (last: 8/31/02 vs. N.E.)
Most FC (Opponent)-OT	4. four times (last: 10/19/03 @ D.C.)
Most FC Combined-OT	6. twice (last: 10/19/03 @ D.C.)
Fewest FC-Game	3 (5/19/96 vs. COI)
Fewest FC-Half	
Fewest FC Combined-Game Fewest FC Combined-Half	14 (8/16/06 vs. RSL)
Fewest FC Combined-Half	
Fewest FC-OT	0. eight times (last: 9/6/03 @ CHI)
Fewest FC-OT	
Fewest FC-OT Fewest FC (Opponent)-OT Fewest FC Combined-OT	
Fewest FC-OT. Fewest FC Copponent)-OT. Fewest FC Combined-OT.  Fouls Suffered (FS)	
Fewest FC-OT. Fewest FC (Opponent)-OT. Fewest FC Combined-OT.  Fouls Suffered (FS) Most FS-Game	O, five times (last: 7/5/03 vs. DAU 0 (8/16/03 @ COL) 31 (5/25/02 vs. DAU
Fewest FC-OT.   Fewest FC (Opponent)-OT.   Fewest FC Combined-OT.   Fouls Suffered (FS)   Most FS-Game	
Fewest FC-OT. Fewest FC Copponent)-OT. Fewest FC Combined-OT.  Fouls Suffered (FS) Most FS-Game Most FS (Opponent) Most FS-Holf	0, five times (last: 7/5/03 vs. DAL) 0 (8/16/03 @ COL) 31 [5/25/02 vs. DAL) 29 [7/31/02 @ N.Y.] 19 [8/29/01 @ CHI - 2nd)
Fewest FC-OT. Fewest FC (Opponent)-OT. Fewest FC Combined-OT.  Fouls Suffered (FS) Most FS-Game Most FS (Opponent) Most FS-Half. Most FS (Opponent)-Half.	0, five times (last: 7/5/03 vs. DAL) 0 (8/16/03 @ COL) 31 (5/25/02 vs. DAL) 29 (7/31/02 @ N.Y.) 19 (8/29/01 @ CHI - 2nd) 16 (7/31/02 @ N.Y.)
Fewest FC-OT. Fewest FC (Opponent)-OT. Fewest FC Combined-OT.  Fouls Suffered (FS) Most FS-Game Most FS (Opponent) Most FS Holf Most FS (Opponent)-Holf Most FS (Opponent)-Holf Most FS (Opponent)-Holf Most FS (Opponent)	0, five times (last: 7/5/03 vs. DAL) 0 (8/16/03 @ COL) 31 [5/25/02 vs. DAL] 29 [7/31/02 @ N.Y.] 19 [8/29/01 @ CH1 - 2nd] 16 [7/31/02 @ N.Y.] 52 [10/10/99 vs. CHI]
Fewest FC-OT. Fewest FC (Opponent)-OT. Fewest FC Combined-OT.  Fouls Suffered (FS) Most FS-Game Most FS (Opponent) Most FS (Opponent) Most FS (Opponent)-Most FS (Opp	0, five times (last: 7/5/03 vs. DAL) 0 (8/16/03 @ COL) 31 (5/25/02 vs. DAL) 29 (7/31/02 @ N.Y.) 19 (8/29/01 @ CHI - 2nd) 16 (7/31/02 @ N.Y.) 52 (10/10/99 vs. CHI) 28 (10/10/99 vs. CHI) 28 (10/10/99 vs. CHI)
Fewest FC-OT. Fewest FC (Opponent)-OT. Fewest FC Combined-OT.  Fouls Suffered (FS) Most FS-Game Most FS (Opponent). Most FS-Half. Most FS (Opponent).Half. Most FS Combined-Game Most FS Combined-Half. Most FS Combined-Half	0, five times (last: 7/5/03 vs. DAL)
Fewest FC-OT. Fewest FC (Opponent)-OT. Fewest FC Combined-OT.  Fouls Suffered (FS) Most FS-Game Most FS (Opponent). Most FS-Half. Most FS (Opponent).Half. Most FS Combined-Game Most FS Combined-Half. Most FS Combined-Half	0, five times (last: 7/5/03 vs. DAL)
Fewest FC-OT	0, five times (last: 7/5/03 vs. DAL) 0 (8/16/03 @ COL) 31 (5/25/02 vs. DAL) 29 (7/31/02 @ N.Y.) 19 (8/29/01 @ CHI - 2nd) 16 (7/31/02 @ N.Y.) 52 (10/10/99 vs. CHI - 2nd) 28 (10/10/99 vs. CHI - 2nd) 4 (5/25/02 vs. DAL) 4, twice (last: 8/31/02 vs. N.E.) 5, five times (last: 5/5/02 vs. N.E.)
Fewest FC-OT.   Fewest FC (Opponent)-OT.   Fewest FC Combined-OT.   Fewest FC Combined-OT.   Fewest FC Combined-OT.   Fewest FC Combined-OT.   Fewest FS-Game	0, five times [last: 7/5/03 vs. DAL] 0 (8/16/03 @ COL) 31 [5/25/02 vs. DAL] 29 [7/31/02 @ N.Y.] 19 [8/29/01 @ CHI - 2nd] 16 [7/31/02 @ N.Y.] 52 [10/10/99 vs. CHI - 2nd] 28 [10/10/99 vs. CHI - 2nd] 28 [10/10/99 vs. CHI - 2nd] 4 [5/25/02 vs. DAL] 4, twice [last: 8/31/02 vs. NEL] 5, five times [last: 5/25/02 vs. DAL] 5 [8/6/06 vs. RSL]
Fewest FC-OT. Fewest FC (Opponent)-OT Fewest FC Combined-OT.  Fouls Suffered (FS) Most FS-Game. Most FS (Opponent). Most FS-Holf. Most FS (Opponent). Most FS Combined-Game. Most FS Combined-Game. Most FS Combined-Holf. Most FS Combined-Holf. Most FS Combined-OT. Fewest FS-OT. Fewest FS-Holf.	0, five times (last: 7/5/03 vs. DAL) 0 (8/16/03 @ COL) 31 (5/25/02 vs. DAL) 29 (7/31/02 @ N.Y.) 19 (8/29/01 @ CHI - 2nd) 16 (7/31/02 @ N.Y.) 52 (10/10/99 vs. CHI) 28 (10/10/99 vs. CHI) 28 (10/10/99 vs. CHI) 4 (5/25/02 vs. DAL) 4, twice (last: 8/31/02 vs. N.E.) 5, five times (last: 5/25/02 vs. DAL) 1, three times (last: 4/14/07 @ SS. L-201)
Fewest FC-OT.  Fewest FC (Opponent)-OT.  Fewest FC Combined-OT.  Fouls Suffered (FS)  Most FS-Game  Most FS (Opponent)  Most FS-Half  Most FS (Opponent)  Most FS (Opponent)  Most FS Combined-Game  Most FS Combined-Half  Most FS Combined-Half  Most FS (Opponent)  Most FS (Opponent)  FS (Opponent)  Most FS (Opponent)  Most FS (Opponent)  FS (Opponent)  FS (Opponent)  FS (Opponent)  FS (Opponent)  Most FS (Opponent)  Most FS (Opponent)  Most FS (Opponent)  FS (Opponent)  Most FS (	0, five times (last: 7/5/03 vs. DAL) 0 (8/16/03 @ COL) 31 (5/25/02 vs. DAL) 29 (7/31/02 @ N.Y.) 19 (8/29/01 @ CHI - 2nd) 16 (7/31/02 @ N.Y.) 52 (10/10/99 vs. CHI - 2nd) 28 (10/10/99 vs. CHI - 2nd) 4 (5/25/02 vs. DAL) 4, twice (last: 8/31/02 vs. N.E.) 5, five times (last: 5/25/02 vs. DAL) 5 (8/16/06 vs. RSL) 1, three times (last: 4/14/07 @ RSL - 2nd) 14, (8/16/06 vs. RSL) 14, (8/16/06 vs. RSL)
Fewest FC-OT. Fewest FC (Opponent)-OT. Fewest FC Combined-OT.  Fouls Suffered (FS) Most FS-Game Most FS-Game Most FS (Opponent). Most FS (Opponent). Most FS (Opponent). Most FS Combined-Game Most FS Combined-Half. Most FS Combined-OT. Fewest FS-Game. Fewest FS-Half. Fewest FS Combined-Game. Fewest FS Combined-Game. Fewest FS Combined-Game.	0, five times [last: 7/5/03 vs. DAL] 0 (8/16/03 @ COL) 31 (5/25/02 vs. DAL) 29 (7/31/02 @ N.Y.) 19 (8/29/01 @ CH. 2-04) 1-16 (7/31/02 @ N.Y.) 52 (10/10/99 vs. CHI) 28 (10/10/99 vs. CHI - 2-04) 4 (5/25/02 vs. DAL) 4, twice [last: 8/31/02 vs. N-E.] 5, five times [last: 5/25/02 vs. DAL] 5, five times [last: 4/14/07 @ RSL - 2-04) 1, three times [last: 4/14/07 @ RSL - 2-04) 14 (8/16/06 vs. RSL) 4 (7/28/96 @ D.C 2-04)
Fewest FC-OT.  Fewest FC (Opponent)-OT.  Fewest FC Combined-OT.  Fouls Suffered (FS)  Most FS-Game  Most FS (Opponent)  Most FS Combined-Game  Most FS Combined-Half  Most FS (Opponent)  Most FS (Opponent)  Foul  Foul  Foul  Fewest FS (FS (Gme  Fewest FS Combined-Game  Fewest FS Combined-Game  Fewest FS Combined-Half	0, five times (last: 7/5/03 vs. DAL) 0 (8/16/03 @ COL) 31 (5/25/02 vs. DAL) 29 (7/31/02 @ N.Y.) 19 (8/29/01 @ CHI - 2nd) 16 (7/31/02 @ N.Y.) 52 (10/10/99 vs. CHI) 28 (10/10/99 vs. CHI) 4 (5/25/02 vs. DAL) 4 (5/25/02 vs. DAL) 5, five times (last: 8/31/02 vs. N.E.) 5, five times (last: 4/14/07 @ RSL - 2nd) 1, three times (last: 4/14/07 @ RSL - 2nd) 1, three times (last: 4/14/07 @ RSL - 2nd) 1, three times (last: 4/14/07 @ RSL - 2nd) 0, three times (last: 4/14/07 @ RSL - 2nd)
Fewest FC-OT. Fewest FC (Opponent)-OT. Fewest FC Combined-OT.  Fouls Suffered (FS) Most FS-Game Most FS (Opponent) Most FS (Opponent) Most FS (Ombined-Game Most FS Combined-Half Most FS Combined-Half Most FS Combined-Half Most FS Combined-Half Most FS OT. Most FS OT. Most FS OT. Most FS Combined-FoT. Fewest FS Combined-FoT. Fewest FS Combined-Game Fewest FS Combined-Game Fewest FS Combined-Game Fewest FS Combined-Game Fewest FS Combined-Half. Fewest FS Combined-Half. Fewest FS Combined-Half. Fewest FS Combined-Half. Fewest FS (Opponent)-OT.	0, five times [last: 7/5/03 vs. DAL] 0 (8/16/03 @ COL) 31 (5/25/02 vs. DAL) 29 (7/31/02 @ N.Y.) 19 (8/29/01 @ CH. 2-04) 1.6 (7/31/02 @ N.Y.)
Fewest FC-OT. Fewest FC (Opponent)-OT. Fewest FC Combined-OT.  Fouls Suffered (FS) Most FS-Game Most FS (Opponent) Most FS (Opponent)-Half Most FS Combined-Half Most FS Combined-Half Most FS Combined-Half Most FS (Opponent)-OT. Most FS (Opponent)-OT. Most FS (Opponent)-OT. Most FS Combined-OT. Fewest FS-Game. Fewest FS-Game. Fewest FS-Combined-Game. Fewest FS Combined-Game. Fewest FS Combined-Game. Fewest FS Combined-Half. Fewest FS Combined-Half. Fewest FS Combined-OT. Fewest FS (Opponent)-OT. Fewest FS (Opponent)-OT. Fewest FS (Opponent)-OT. Fewest FS Combined-OT.	0, five times [last: 7/5/03 vs. DAL] 0 (8/16/03 @ COL) 31 (5/25/02 vs. DAL) 29 (7/31/02 @ N.Y.) 19 (8/29/01 @ CH. 2-04) 1.6 (7/31/02 @ N.Y.)
Fewest FC-OT. Fewest FC (Opponent)-OT. Fewest FC Combined-OT.  Fouls Suffered (FS) Most FS-Game Most FS (Opponent). Most FS-Half Most FS (Opponent). Most FS Combined-Half Most FS Combined-Half Most FS Combined-Half Most FS Combined-OT. Most FS Combined-OT. Fewest FS-Game Fewest FS-Game Fewest FS-Game Fewest FS-Gombined-Game Fewest FS Combined-Game Fewest FS Combined-Game Fewest FS Combined-Half Fewest FS Combined-Half Fewest FS Combined-Half Fewest FS Combined-OT Fewest FS Combined-OT  Offsides  Offsides  Offsides Most Offsides-Game  Offsides  Offsides  Offsides  Offsides  Most Offsides-Game	0, five times [last: 7/5/03 vs. DAL) 0 (8/16/03 @ COL) 31 [5/25/02 vs. DAL) 29 (7/31/02 @ N.Y.) 19 [8/29/01 @ CHI - 2nd) 16 [7/31/02 @ N.Y.] .52 [10/10/99 vs. CHI - 2nd) 28 [10/10/99 vs. CHI - 2nd) .52 [10/10/99 vs. CHI - 2nd) .4, twice [last: 8/31/02 vs. DAL] .5, five times [last: 5/25/02 vs. DAL] .5 [8/6/06 vs. RSL] .1, three times [last: 4/14/07 @ RSL - 2nd) .1, three times [last: 8/31/02 vs. N.E.] .0, six times [last: 7/20/02 vs. COL] .1, five times [last: 7/20/02 vs. COL]
Fewest FC-OT. Fewest FC (Opponent)-OT. Fewest FC Combined-OT.  Fouls Suffered (FS) Most FS-Game Most FS (Opponent). Most FS-Half Most FS (Opponent). Most FS Combined-Half Most FS Combined-Half Most FS Combined-Half Most FS Combined-OT. Most FS Combined-OT. Fewest FS-Game Fewest FS-Game Fewest FS-Game Fewest FS-Gombined-Game Fewest FS Combined-Game Fewest FS Combined-Game Fewest FS Combined-Half Fewest FS Combined-Half Fewest FS Combined-Half Fewest FS Combined-OT Fewest FS Combined-OT  Offsides  Offsides  Offsides Most Offsides-Game  Offsides  Offsides  Offsides  Offsides  Most Offsides-Game	0, five times [last: 7/5/03 vs. DAL) 0 (8/16/03 @ COL) 31 [5/25/02 vs. DAL) 29 (7/31/02 @ N.Y.) 19 [8/29/01 @ CHI - 2nd) 16 [7/31/02 @ N.Y.] .52 [10/10/99 vs. CHI - 2nd) 28 [10/10/99 vs. CHI - 2nd) .52 [10/10/99 vs. CHI - 2nd) .4, twice [last: 8/31/02 vs. DAL] .5, five times [last: 5/25/02 vs. DAL] .5 [8/6/06 vs. RSL] .1, three times [last: 4/14/07 @ RSL - 2nd) .1, three times [last: 8/31/02 vs. N.E.] .0, six times [last: 7/20/02 vs. COL] .1, five times [last: 7/20/02 vs. COL]
Fewest FC.OT. Fewest FC (Opponent)-OT. Fewest FC Combined-OT.  Fouls Suffered (FS) Most FS-Game Most FS (Opponent) Most FS-Holf. Most FS (Opponent)-Half. Most FS Combined-Game Most FS Combined-Half. Most FS Combined-Half. Most FS (Opponent)-OT. Most FS (Opponent)-OT. Most FS (Opponent)-OT. Fewest FS-Game. Fewest FS-Game. Fewest FS-Combined-Game. Fewest FS Combined-Half. Fewest FS Combined-Half. Fewest FS (Opponent)-OT.	0, five times [last: 7/5/03 vs. DAL) 0 (8/16/03 @ COL) 31 [5/25/02 vs. DAL) 29 (7/31/02 @ N.Y.) 19 [8/29/01 @ CHI - 2nd) 16 [7/31/02 @ N.Y.] .52 [10/10/99 vs. CHI - 2nd) 28 [10/10/99 vs. CHI - 2nd) .52 [10/10/99 vs. CHI - 2nd) .4, twice [last: 8/31/02 vs. DAL] .5, five times [last: 5/25/02 vs. DAL] .5 [8/6/06 vs. RSL] .1, three times [last: 4/14/07 @ RSL - 2nd) .1, three times [last: 8/31/02 vs. N.E.] .0, six times [last: 7/20/02 vs. COL] .1, five times [last: 7/20/02 vs. COL]
Fewest FC-OT. Fewest FC (Opponent)-OT. Fewest FC Combined-OT.  Fouls Suffered (FS) Most FS-Game Most FS (Opponent) Most FS (Opponent) Most FS (Opponent) Most FS (Opponent) Most FS Combined-Game Most FS Combined-Half Most FS Combined-Half Most FS Combined-Half Most FS (Opponent)-OT. Most FS (Opponent)-OT. Most FS (Opponent)-OT. Fewest FS Combined-Game Fewest FS-Game Fewest FS-Combined-Game Fewest FS Combined-Game Fewest FS Combined-Half. Fewest FS Combined-Half. Fewest FS Combined-Game. Fewest FS Combined-Half. Fewest FS Combined-OT. Fewest FS Combined-OT.  Fowest FS Combined-OT.  Fowest FS Combined-OT.  Fowest FS Combined-OT.	0, five times [last: 7/5/03 vs. DAL) 0 (8/16/03 @ COL) 31 [5/25/02 vs. DAL) 29 (7/31/02 @ N.Y.) 19 [8/29/01 @ CHI - 2nd) 16 [7/31/02 @ N.Y.] .52 [10/10/99 vs. CHI - 2nd) 28 [10/10/99 vs. CHI - 2nd) .52 [10/10/99 vs. CHI - 2nd) .4, twice [last: 8/31/02 vs. DAL] .5, five times [last: 5/25/02 vs. DAL] .5 [8/6/06 vs. RSL] .1, three times [last: 4/14/07 @ RSL - 2nd) .1, three times [last: 8/31/02 vs. N.E.] .0, six times [last: 7/20/02 vs. COL] .1, five times [last: 7/20/02 vs. COL]
Fewest FC-OT. Fewest FC (Opponent)-OT. Fewest FC Combined-OT.  Fouls Suffered (FS) Most FS-Gome Most FS (Opponent). Most FS (Opponent). Most FS (Opponent). Most FS (Opponent). Most FS Combined-Game Most FS Combined-Half Most FS Combined-Half Most FS Combined-OT. Fewest FS Component. Fewest FS-Gome Fewest FS-Gome Fewest FS-Gome Fewest FS-Combined-Game Fewest FS Combined-Game Fewest FS Combined-Game Fewest FS Combined-Game Fewest FS Combined-Game Fewest FS Combined-OT Fewest FS Combined-OT Fewest FS Combined-OT Fewest FS Combined-OT  Offsides Most Offsides-Game Most Offsides-Game Most Offsides-Game Most Offsides-Half Most Offsides-Half Most Offsides-Half Most Offsides-Half Most Offsides-Half Most Offsides-Half Most Offsides-(Opponent)-Half	0, five times [last: 7/5/03 vs. DAL) 0 (8/16/03 @ COL) 31 [5/25/02 vs. DAL) 29 [7/31/02 @ N.Y.] 19 [8/29/01 @ CH.] 2-04 16 [7/31/02 @ N.Y.]
Fewest FC-OT Fewest FC (Opponent)-OT Fewest FC Combined-OT  Fouls Suffered (FS) Most FS-Game Most FS (Opponent) Most FS-Holf Most FS (Opponent)-Holf Most FS Combined-Game Most FS Combined-Game Most FS Combined-Holf Most FS Combined-Holf Most FS Combined-Tolf Most FS (Opponent)-OT Most FS (Opponent)-OT Fewest FS-Game Fewest FS-Holf. Fewest FS-Combined-Holf. Fewest FS Combined-Holf. Fewest FS Combined-Holf. Fewest FS Combined-Holf. Fewest FS (Opponent)-OT Fewest FS (Opponent)-Game Most Offsides (Opponent)-Game Most Offsides (Opponent)-Game Most Offsides (Opponent)-Holf Most Offsides (Opponent)-Holf Most Offsides (Opponent)-Holf Most Offsides Combined-Game	0, five times [last: 7/5/03 vs. DAL] 0 (8/16/03 @ COL) 31 (5/25/02 vs. DAL) 29 (7/31/02 @ N.Y.) 19 (8/29/01 @ CH-1 - 2nd) 16 (7/31/02 @ N.Y.) 52 (10/10/99 vs. CHI) 28 (10/10/99 vs. CHI) 28 (10/10/99 vs. CHI) 28 (10/10/99 vs. CHI) 4 (5/25/02 vs. DAL) 4, twice [last: 8/31/02 vs. N.E.] 5, five times [last: 5/25/02 vs. DAL] 1, three times [last: 5/25/02 vs. DAL] 1, three times [last: 8/31/02 vs. N.E.] 0, six times [last: 7/20/02 vs. COL] 1, five times [last: 7/20/02 vs. COL] 1, five times [last: 7/20/02 vs. COL] 1, five times [last: 6/18/05 @ N.Y.] 7, three times [last: 6/18/05 @ N.Y.] 7, three times [last: 8/18/02 @ K.C 2nd] 1, five lines [last: 6/18/05 @ N.Y.] 7, three times [last: 8/18/02 @ K.C 2nd] 18, twice [last: 6/18/05 @ N.Y.]
Fewest FC-OT Fewest FC (Opponent)-OT Fewest FC Combined-OT  Fouls Suffered (FS) Most FS-Game Most FS (Opponent) Most FS-Holf Most FS (Opponent)-Holf Most FS Combined-Game Most FS Combined-Game Most FS Combined-Holf Most FS Combined-Holf Most FS Combined-Tolf Most FS (Opponent)-OT Most FS (Opponent)-OT Fewest FS-Game Fewest FS-Holf. Fewest FS-Combined-Holf. Fewest FS Combined-Holf. Fewest FS Combined-Holf. Fewest FS Combined-Holf. Fewest FS (Opponent)-OT Fewest FS (Opponent)-Game Most Offsides (Opponent)-Game Most Offsides (Opponent)-Game Most Offsides (Opponent)-Holf Most Offsides (Opponent)-Holf Most Offsides (Opponent)-Holf Most Offsides Combined-Game	0, five times [last: 7/5/03 vs. DAL] 0 (8/16/03 @ COL) 31 (5/25/02 vs. DAL) 29 (7/31/02 @ N.Y.) 19 (8/29/01 @ CH-1 - 2nd) 16 (7/31/02 @ N.Y.) 52 (10/10/99 vs. CHI) 28 (10/10/99 vs. CHI) 28 (10/10/99 vs. CHI) 28 (10/10/99 vs. CHI) 4 (5/25/02 vs. DAL) 4, twice [last: 8/31/02 vs. N.E.] 5, five times [last: 5/25/02 vs. DAL] 1, three times [last: 5/25/02 vs. DAL] 1, three times [last: 8/31/02 vs. N.E.] 0, six times [last: 7/20/02 vs. COL] 1, five times [last: 7/20/02 vs. COL] 1, five times [last: 7/20/02 vs. COL] 1, five times [last: 6/18/05 @ N.Y.] 7, three times [last: 6/18/05 @ N.Y.] 7, three times [last: 8/18/02 @ K.C 2nd] 1, five lines [last: 6/18/05 @ N.Y.] 7, three times [last: 8/18/02 @ K.C 2nd] 18, twice [last: 6/18/05 @ N.Y.]
Fewest FC-OT. Fewest FC (Opponent)-OT. Fewest FC Combined-OT.  Fouls Suffered (FS) Most FS-Game Most FS (Opponent) Most FS-Holf. Most FS (Opponent)-Holf. Most FS (Ombined-Game Most FS Combined-Holf. Most FS Combined-Holf. Most FS Combined-Holf. Most FS Combined-Game Fewest FS-Game. Fewest FS-Game. Fewest FS-Combined-Game. Fewest FS-Combined-Game. Fewest FS-Combined-Game. Fewest FS Combined-Holf. Fewest FS Combined-Holf. Fewest FS Combined-OT. Fewest FS Combined-OT. Fewest FS (Opponent)-OT.	0, five times [last: 7/5/03 vs. DAL) 0 (8/16/03 @ COL) 31 (5/25/02 vs. DAL) 29 (7/31/02 @ N.Y.) 19 (8/29/01 @ CH. 2-04) 1.16 (7/31/02 @ N.Y.)
Fewest FC-OT Fewest FC (Opponent)-OT Fewest FC Combined-OT  Fouls Suffered (FS) Most FS-Game Most FS (Opponent) Most FS-Holf Most FS (Opponent)-Holf Most FS Combined-Game Most FS Combined-Game Most FS Combined-Holf Most FS Combined-Holf Most FS Combined-Tolf Most FS (Opponent)-OT Most FS (Opponent)-OT Fewest FS-Game Fewest FS-Holf. Fewest FS-Combined-Holf. Fewest FS Combined-Holf. Fewest FS Combined-Holf. Fewest FS Combined-Holf. Fewest FS (Opponent)-OT Fewest FS (Opponent)-Game Most Offsides (Opponent)-Game Most Offsides (Opponent)-Game Most Offsides (Opponent)-Holf Most Offsides (Opponent)-Holf Most Offsides (Opponent)-Holf Most Offsides Combined-Game	0, five times [last: 7/5/03 vs. DAL) 0 (8/16/03 @ COL) 31 (5/25/02 vs. DAL) 29 (7/31/02 @ N.Y.) 19 (8/29/01 @ CHI - 2nd) 16 (7/31/02 @ N.Y.) 52 [10/10/99 vs. CHI] 28 [10/10/99 vs. CHI] 28 [10/10/99 vs. CHI] 4 (5/25/02 vs. DAL) 4 (5/25/02 vs. DAL) 5, five times [last: 5/25/02 vs. DAL] 5, five times [last: 5/25/02 vs. DAL] 1, three times [last: 8/31/02 vs. N.E.] 0, three times [last: 8/31/02 vs. N.E.] 1, three times [last: 7/20/02 vs. COL] 1, five times [last: 7/20/02 vs. COL] 1, five times [last: 7/20/02 vs. COL] 1, five times [last: 6/18/02 @ K.C 2nd] 7 [8/16/97 vs. D.C. 2nd] 7 [8/16/97 vs. D.C. 2nd] 18, twice [last: 6/18/02 @ K.C 2nd] 18, twice [last: 6/18/02 @ K.C 2nd] 19 [7/7/96 @ COL - 1st] 1, five times [last: 5/3/03 @ K.C.]
Fewest FC-OT Fewest FC (Opponent)-OT Fewest FC Combined-OT  Fouls Suffered (FS) Most FS-Game Most FS (Opponent) Most FS-Holf Most FS (Opponent)-Half Most FS Combined-Game Most FS Combined-Half Most FS Combined-Half Most FS Combined-Tot Most FS (Opponent)-OT Most FS (Opponent)-OT Fewest FS-Holf Fewest FS-Holf Fewest FS-Holf Fewest FS-Holf Fewest FS-Holf Fewest FS Combined-Half Most FS (Opponent)-OT Fewest FS Combined-Half Fewest FS (Opponent)-OT Fewest FS (Opponent)-Game Most Offsides (Opponent)-Game Most Offsides (Opponent)-Half Most Offsides Combined-Game Most Offsides Combined-Game Most Offsides Combined-Game Most Offsides Combined-Half Most Offsides Combined-OT	0, five times [last: 7/5/03 vs. DAL) 0 (8/16/03 @ COL) 31 (5/25/02 vs. DAL) 29 (7/31/02 @ N.Y.) 19 (8/29/01 @ CHI - 2nd) 16 (7/31/02 @ N.Y.) 52 [10/10/99 vs. CHI] 28 [10/10/99 vs. CHI] 28 [10/10/99 vs. CHI] 4 (5/25/02 vs. DAL) 4 (5/25/02 vs. DAL) 5, five times [last: 5/25/02 vs. DAL] 5, five times [last: 5/25/02 vs. DAL] 1, three times [last: 8/31/02 vs. N.E.] 0, three times [last: 8/31/02 vs. N.E.] 1, three times [last: 7/20/02 vs. COL] 1, five times [last: 7/20/02 vs. COL] 1, five times [last: 7/20/02 vs. COL] 1, five times [last: 6/18/02 @ K.C 2nd] 7 [8/16/97 vs. D.C. 2nd] 7 [8/16/97 vs. D.C. 2nd] 18, twice [last: 6/18/02 @ K.C 2nd] 18, twice [last: 6/18/02 @ K.C 2nd] 19 [7/7/96 @ COL - 1st] 1, five times [last: 5/3/03 @ K.C.]
Fewest FC-OT. Fewest FC (Opponent)-OT. Fewest FC Combined-OT.  Fouls Suffered (FS) Most FS-Game Most FS (Opponent). Most FS-Half Most FS (Opponent). Most FS-Half Most FS (Opponent). Most FS Combined-Game Most FS Combined-Half Most FS Combined-OT. Fewest FS Combined-OT. Fewest FS-Game Fewest FS-Game Fewest FS-Game Fewest FS-Combined-Half Fewest FS-Combined-Half Fewest FS Combined-Game Fewest FS Combined-Game Fewest FS Combined-Game Fewest FS Combined-OT Fewest FS (Opponent)-OT Fewest FS (Opponent)-OT Fewest FS (Opponent)-OT Fewest FS (Opponent)-OT Most Offsides-Game Most Offsides Game Most Offsides (Opponent). Half Most Offsides (Opponent). Half Most Offsides Combined-Game Most Offsides Combined-Half Most Offsides Combined-OT  Cereer Kicks (CK)	0, five times [last: 7/5/03 vs. DAL) 0 (8/16/03 @ COL) 31 [5/25/02 vs. DAL) 29 [7/31/02 @ N.Y.] 19 [8/29/01 @ CH.] 2-04 16 [7/31/02 @ N.Y.]
Fewest FC OTponent)-OT Fewest FC Combined-OT  Fouls Suffered (FS)  Most FS-Game  Most FS (Opponent)  Most FS (Opponent)  Most FS Half  Most FS (Opponent)  Most FS Combined-Game  Most FS Combined-Game  Most FS Combined-Half  Most FS OT  Most FS (Opponent)-OT  Most FS (Opponent)-OT  Most FS (Opponent)-OT  Fewest FS-Half  Fewest FS-Half  Fewest FS-Half  Fewest FS Combined-Game  Fewest FS Combined-Game  Fewest FS Combined-OT  Fowest FS Combined-OT  Fowest FS Combined-OT  Fowest FS Combined-OT  Offsides  Most Offsides-Game  Most Offsides-Game  Most Offsides-Game  Most Offsides-Game  Most Offsides-Game  Most Offsides-Game  Most Offsides (Opponent)-Game  Most Offsides Combined-Game  Most Offsides Combined-Half  Most Offsides Combined-Half  Most Offsides Combined-Half  Most Offsides Combined-Half  Most Offsides Combined-OT  Most Offsides Combined-OT  Corer Kicks (CK)  Corer Kicks (CK)	0, five times [last: 7/5/03 vs. DAL) 0 (8/16/03 @ COL) 31 (5/25/02 vs. DAL) 29 (7/31/02 @ N.Y.) 19 (8/29/01 @ CH. 2-04) 1.16 (7/31/02 @ N.Y.)
Fewest FC OT Fewest FC (Opponent)-OT Fewest FC (Opponent)-OT Fewest FC Combined-OT Fouls Suffered (FS)  Most FS-Game Most FS (Opponent) Most FS-Game Most FS (Opponent)-Half Most FS (Opponent)-Half Most FS Combined-Game Most FS Combined-Half Most FS Combined-OT Fewest FS (Opponent)-OT Most FS (Opponent)-OT Most FS (Opponent)-OT Most FS (Opponent)-OT Fewest FS-Game Fewest FS-Game Fewest FS-Game Fewest FS-Game Fewest FS-Combined-Game Fewest FS Combined-Half Fewest FS-OT Fewest FS (Opponent)-OT Fewest FS (Opponent)-Game Most Offsides-Game Most Offsides (Opponent)-Half Most Offsides (Opponent)-Half Most Offsides Combined-Game Most Offsides Combined-Half Most Offsides Combined-OT Most Offsides Combined-OT Most Offsides (Opponent)-OT Most Offsides Combined-OT Most Offsides (CM) Most Offsides Combined-OT Corex Kicks (KK) Most OK-Game Most Of Kajants-Game	O, five times [last: 7/5/03 vs. DAL]  0 (8/16/03 @ COL)  31 [5/25/02 vs. DAL] 29 (7/31/02 @ N.Y.)  19 (8/29/01 @ CH - 2nd) 16 [7/31/02 @ N.Y.] .52 [10/10/99 vs. CHI - 2nd) 28 [10/10/99 vs. CHI - 2nd) 38 [31/02 vs. NE.] 5, five times [last: 5/25/02 vs. DAL] 5 [8/6/06 vs. RSL] 1, three times [last: 5/25/02 vs. DAL] 6 [8/16/06 vs. RSL] 1, three times [last: 3/31/02 vs. N.E.] 0, three times [last: 8/31/02 vs. N.E.] 0, six times [last: 7/20/02 vs. COL] 1, five times [last: 7/20/02 vs. COL] 11 [10/10/10/10/10/10/10/10/10/10/10/10/10/1
Fewest FC OTponent)-OT Fewest FC Combined-OT  Fouls Suffered (FS)  Most FS-Game  Most FS (Opponent)  Most FS (Opponent)  Most FS (Opponent)  Most FS (Opponent)  Most FS Combined-Game  Most FS (Opponent)  Most FS Combined-Half  Most FS (Opponent)  Fewest FS (Opponent)  Fewest FS Combined-Game  Fewest FS Combined-Game  Fewest FS (Opponent)  Fewest FS (Opponent)  Most Offisides  Most Offisides Game  Most Offisides (Opponent)  Most Offisides (Opponent)  Most Offisides (Opponent)  Most Offisides Combined-Game  Most Offisides Combined-Game  Most Offisides Combined-Half  Most Offisides Combined-UT  Correr Kirks (KK)  Most CK Game  Most CK Against-Game  Most CK Against-Game  Most CK Against-Game	0, five times [last: 7/5/03 vs. DAL) 0 (8/16/03 @ COL) 31 (5/25/02 vs. DAL) 29 (7/31/02 @ N.Y.) 19 (8/29/01 @ CH. 2-04) 1-16 (7/31/02 @ N.Y.) 25 (10/10/99 vs. CHI) 28 (10/10/99 vs. CHI) 28 (10/10/99 vs. CHI) 28 (10/10/99 vs. CHI) 4 (5/25/02 vs. DAL) 4, twice [last: 8/31/02 vs. N.E.] 5, five times [last: 5/25/02 vs. DAL) 5, 8/16/06 vs. RSL) 1, three times [last: 4/14/07 @ RSL - 2nd) 14, (8/16/06 vs. RSL) 4 /7/28/96 @ D.C 2nd) 0, three times [last: 8/31/02 vs. N.E.] 0, six times [last: 7/20/02 vs. COL) 11, five times [last: 7/20/02 vs. COL) 11, five times [last: 6/18/05 @ N.Y., 7, three times [last: 6/18/05 @ N.Y., 7, three times [last: 6/18/05 @ N.Y., 1, five times [
Fewest FC OTponent)-OT Fewest FC Combined-OT  Fouls Suffered (FS) Most FS-Game Most FS (Opponent) Most FS (Opponent) Most FS (Opponent)-Half Most FS (Opponent)-Half Most FS Combined-Game Most FS Combined-Half Most FS Combined-OT  Most FS (Opponent)-OT Most FS (Opponent)-OT Most FS (Opponent)-OT Fewest FS (Opponent)-OT Fewest FS-Half Fewest FS-Half Fewest FS-Half Fewest FS-Ombined-Half Fewest FS Combined-Half Most Offsides-OT  Fewest FS (Opponent)-OT Fewest F	0, five times [last: 7/5/03 vs. DAL] 0 (8/16/03 @ COL) 1 (8/16/03 @ COL) 29 (7/31/02 @ N.Y.) 19 (8/29/01 @ CHL) 2-04 16 (7/31/02 @ N.Y.) 52 (10/10/99 vs. CHL) 28 (10/10/99 vs. CHL) 28 (10/10/99 vs. CHL) 28 (10/10/99 vs. CHL) 4 (5/25/02 vs. DAL) 4, twice [last: 8/31/02 vs. N.E.] 5, five times [last: 5/25/02 vs. DAL] 1, three times [last: 5/25/02 vs. DAL] 1, three times [last: 8/31/02 vs. N.E.] 0, six times [last: 8/31/02 vs. N.E.] 1, three times [last: 8/31/02 vs. N.E.] 0, six times [last: 7/20/02 vs. COL] 1, five times [last: 7/20/02 vs. COL] 1, five times [last: 6/18/05 @ N.Y.] 7, three times [last: 8/18/02 @ K.C 2-04] 1, five times [last: 5/36/03 @ K.C.] 2, [5/5/01 vs. MIA] 1, [17/727/08 @ COL] 1, [17/727/08 @ COL] 1, [17/708 @ COL] 1, [17/04/08 @ COL] 1, [17/708 @ COL] 1, [17/708 @ COL] 1, [17/708 @ COL]
Fewest FC OT, Fewest FC (Opponent)-OT, Fewest FC Combined-OT.  Fouls Suffered (FS)  Most FS-Game Most FS (Opponent) Most FS-Gompend) Most FS-Half Most FS (Opponent)-Half Most FS (Opponent)-Half Most FS Combined-Game Most FS Combined-Half Most FS Combined-OT, Most FS (Opponent)-OT, Most FS (Opponent)-OT, Most FS Combined-OT, Fewest FS-Game. Fewest FS-Game. Fewest FS-Gombined-Game. Fewest FS Combined-Half. Fewest FS Combined-Half. Fewest FS Combined-OT Fewest FS (Opponent)-OT Fewest FS (Opponent)-OT, Fewest FS (Opponent)-OT, Fewest FS (Opponent)-OT, Fewest FS (Opponent)-OT, Fewest FS (Opponent)-Half Most Offsides-Half Most Offsides (Opponent)-Half Most Offsides Combined-Game. Most Offsides Combined-Half. Most Offsides Combined-OT.  Corner Kicks (CK) Most CK-Game. Most CK Against-Game Most CK Against-Game Most CK Against-Game Most CK Against-Half. Most CK CAgainst-Half.	0, five times [last: 7/5/03 vs. DAL] 0 (8/16/03 @ COL) 31 [5/25/02 vs. DAL] 29 [7/31/02 @ N.Y.] 19 [8/29/01 @ CH.] 2-04 16 [7/31/02 @ N.Y.] 25 [10/10/09 vs. CH.] 28 [10/10/99 vs. CH.] 34 [5/25/02 vs. DAL] 5, five times [last: 5/25/02 vs. DAL] 5, five times [last: 5/25/02 vs. DAL] 5, five times [last: 5/25/02 vs. DAL] 1, three times [last: 8/31/02 vs. N.E.] 0, three times [last: 8/31/02 vs. N.E.] 0, three times [last: 8/31/02 vs. N.E.] 0, times [last: 7/20/02 vs. COL] 1, five times [last: 7/20/02 vs. COL] 110, twice [last: 6/18/05 @ N.Y.] 7, three times [last: 6/18/05 @ N.Y.] 10 [7/796 @ COL - 2nd] 11 [7/27/08 @ COL]
Fewest FC OT, Fewest FC (Opponent)-OT Fewest FC Combined-OT  Fouls Suffered (FS) Most FS-Game Most FS (Opponent) Most FS (Opponent) Most FS Half Most FS Combined-Game Most FS Combined-Game Most FS Combined-Half Most FS Combined-OT Most FS Combined-OT Most FS Combined-OT Fewest FS-Half. Fewest FS-Half. Fewest FS-Half. Fewest FS Combined-Half. Fewest FS Combined-Half. Fewest FS Combined-For Most FS Combined-For Most FS Combined-Half. Fewest FS Combined-Half. Fewest FS Combined-For Fewest FS Combined-For Most Offisides Gopponent)-OT Fewest FS Combined-OT  Offisides Most Offisides-Game. Most Offisides Combined-Game. Most Offisides Combined-Game. Most Offisides Combined-Game. Most Offisides Combined-Half. Most Offisides Combined-Half. Most Offisides Combined-OT  Corner Kirks (CK) Most CK-Game. Most CK Against-Game Most CK Against-Game Most CK Against-Half. Most CK Combined-Game. Most CK Combined-Game Most CK Combined-Game Most CK Against-Half. Most CK Combined-Game Most CK Combined-Half	0, five times [last: 7/5/03 vs. DAL] 0 (8/16/03 @ COL) 1 (8/16/03 @ COL) 29 (7/31/02 @ N.Y.) 19 (8/29/01 @ CH.) 2-04 16 (7/31/02 @ N.Y.) 19 (8/29/01 @ CH.) 2-04 16 (7/31/02 @ N.Y.) 52 (10/10/99 vs. CHI) 28 (10/10/99 vs. CHI) 29 (10/10/99 vs. CHI) 20 (10/10/29 vs. DAL) 4 (5/25/02 vs. DAL) 5, five times (last: 5/25/02 vs. DAL) 11, three times (last: 4/14/07 @ RSL - 2-04) 14, (8/16/06 vs. RSL) 1, three times (last: 8/31/02 vs. N.E.) 0, six times (last: 8/31/02 vs. N.E.) 0, six times (last: 7/20/02 vs. COL) 1, five times (last: 8/18/02 @ K.C 2-04) 7 (8/16/97 vs. D.C 2-04) 18, twice (last: 6/18/05 @ N.Y.) 10 (7/7/96 @ COL) 11, five times (last: 8/18/05 @ N.Y.) 10 (7/7/96 @ COL) 11, five times (last: 8/18/05 @ N.Y.) 11, five times (last: 8/18/05 @ N.Y.) 12 (5/5/01 vs. MIA) 13 (5/5/01 vs. MIA) 14 (5/10/08 @ S.J.) 17 (7/27/08 @ COL) 11 (5/10/08 @ COL) 11 (5/10/08 @ S.J.) 17 (7/27/08 @ COL) 11 (7/27/08 @ COL) 11 (7/27/08 @ COL) 11 (7/27/08 @ COL)
Fewest FC OT, Fewest FC (Opponent)-OT, Fewest FC Combined-OT.  Fouls Suffered (FS)  Most FS-Game Most FS (Opponent) Most FS-Gompend) Most FS-Half Most FS (Opponent)-Half Most FS (Opponent)-Half Most FS Combined-Game Most FS Combined-Half Most FS Combined-OT, Most FS (Opponent)-OT, Most FS (Opponent)-OT, Most FS Combined-OT, Fewest FS-Game. Fewest FS-Game. Fewest FS-Gombined-Game. Fewest FS Combined-Half. Fewest FS Combined-Half. Fewest FS Combined-OT Fewest FS (Opponent)-OT Fewest FS (Opponent)-OT, Fewest FS (Opponent)-OT, Fewest FS (Opponent)-OT, Fewest FS (Opponent)-OT, Fewest FS (Opponent)-Half Most Offsides-Half Most Offsides (Opponent)-Half Most Offsides Combined-Game. Most Offsides Combined-Half. Most Offsides Combined-OT.  Corner Kicks (CK) Most CK-Game. Most CK Against-Game Most CK Against-Game Most CK Against-Game Most CK Against-Half. Most CK CAgainst-Half.	0, five times [last: 7/5/03 vs. DAL] 0 (8/16/03 @ COL) 31 [5/25/02 vs. DAL] 29 [7/31/02 @ N.Y.] 19 [8/29/01 @ CH-1 - 2nd] 16 [7/31/02 @ N.Y.]

Cautions (Yellow Cards) Most Cautions-Game	
Most Cautions Half	
Most Cautions (Opponent)-Half	
Most Cautions Combined-Game	11 (9/1/01 vs. N.E.)
	8 (7/29/98 @ MIA - 2nd)
	1, seven times (last: 10/19/03 @ D.C.)
Most Cautions (Opponent)-OT.	2 (10/19/03 @ D.C.)
Most Cautions Combined-OT.	3 (10/19/03 @ D.C.)
Ejections (Red Cards)	0
	2, twice (last: 9/16/06 @ N.Y.)
	2, three times (last: 4/12/08 vs. CHV)
	2 (5/19/01 vs. D.C 2nd) 2, twice (last: 4/12/08 vs. CHV)
	3, twice (last: 9/16/06 @ N.Y.)
	2, 12 times (last: 10/16/10 @ TOR - 2nd)
Most Ejections-OT	1 (9/7/02 @ S.J.)
Most Ejections (Opponent)-OT.	1, twice (last: 10/19/03 @ D.C.)
	1, three times (last: 10/19/03 @ D.C.)
Shootouts (SO) (1996-99)	
	4, three times (last: 9/18/99 @ N.E.)
	3, seven times (last: 8/22/99 vs. T.B.)
	7, three times (last: 6/13/98 @ D.C.)
	9, twice (last: 8/14/96 @ DAL)
	9, twice (last: 8/14/96 @ DAL)
Most Consecutive SO Misses	
	6, twice (last: 8/14/96 @ DAL)
	10 (6/27/96 @ N.E.)
Largest Margin of Victory	(-, -, ,
Road	4 goals, twice (last: 8/18/02 @ K.C., 4-0)
Largest Deficit Overcome	2 goals, three times (last: 10/26/03 vs. CHI, 6-2)
Largest Margin of Defeat	
Home	4 goals, three times (last: 9/18/10 vs. SEA, 0-4)
	4 goals, four times (last: 5/19/07 @ N.Y., 0-4)
Largest Lead Blown	2 goals, seven times (last: 9/28/03 @ N.E., 2-3)
and a second	
SEASON	
Wins	
Wins Most Wins	
Wins Most Wins Most Home Wins	11, three times (1997, 1998, 2008)
Wins Most Wins Most Home Wins	
Wins Most Wins Most Home Wins	
Wins Most Wins Most Home Wins Most Road Wins Most Regulation Wins Most Overtime Wins	
Wins Most Wins Most Home Wins Most Regulation Wins Most Overtime Wins Most Overtime Wins Most Obotout Wins	11, three times (1997, 1998, 2008) 9 (1999) 17 (2008) 1, four times (2000, 2001, 2002, 2003) 6 (1999)
Wins           Most Wins           Most Home Wins           Most Road Wins           Most Rogalction Wins           Most Overtime Wins           Most Shootout Wins           Fewest Wins	11, three times (1997, 1998, 2008) 9 (1999) 17 (2008) 1, four times (2000, 2001, 2002, 2003) 6 (1999) 8 (2006)
Wins           Most Wins           Most Home Wins           Most Regulation Wins           Most Overtime Wins           Most Shootout Wins           Fewest Wins           Fewest Home Wins	11, three times (1997, 1998, 2008) 9 (1999) 17 (2008) 1, four times (2000, 2001, 2002, 2003) 6 (1999) 8 (2006) 4 (2006)
Wiss           Most Wins           Most Home Wins           Most Road Wins           Most Rogulation Wins           Most Overtime Wins           Most Shootout Wins           Fewest Wins           Fewest Home Wins           Fewest Home Wins           Fewest Road Wins	11, three times (1997, 1998, 2008) 9 (1999) 17 (2008) 1, four times (2000, 2001, 2002, 2003) 6 (1999) 8 (2006) 4, 10 times (1997, 1998, 2000, 2003, 2004, 2005, 2006, 2007, 2009, 2010)
Wins           Most Wins           Most Home Wins           Most Road Wins           Most Regulation Wins           Most Overtime Wins           Fewest Wins           Fewest Home Wins           Fewest Road Wins           Fewest Road Wins           Fewest Road Wins	11, three times (1997, 1998, 2008) 9 (1999) 17 (2008) 1, four times (2000, 2001, 2002, 2003) 6 (1999) 8 (2006) 4, 10 times (1997, 1998, 2000, 2003, 2004, 2005, 2006, 2007, 2009, 2010) 8 (2006)
Wiss  Most Wins	11, three times (1997, 1998, 2008) 9 (1999) 17 (2008) 1, four times (2000, 2001, 2002, 2003) 6 (1999) 8 (2006) 4, 10 times (1997, 1998, 2000, 2003, 2004, 2005, 2006, 2007, 2009, 2010)
Wins  Most Wins Most Home Wins Most Road Wins Most Regulation Wins Most Overtime Wins Most Shootout Wins Fewest Home Wins Fewest Home Wins Fewest Road Wins Fewest Road Wins Fewest Road Wins Fewest Road Wins Fewest Shootout Wins	11, three times (1997, 1998, 2008) 9 (1999) 17 (2008) 1, four times (2000, 2001, 2002, 2003) 8 (2006) 4 (2006) 4, 100 times (1997, 1998, 2000, 2003, 2004, 2005, 2006, 2007, 2009, 2010) 8 (2006) 1, four times (2000, 2001, 2002, 2003)
Wins  Most Wins	11, three times (1997, 1998, 2008)
Wins  Most Wins Most Home Wins Most Road Wins Most Regulation Wins Most Overtime Wins Most Shootout Wins Fewest Wins Fewest Home Wins Fewest Road Wins Fewest Road Wins Fewest Road Wins Fewest Road Wins Fewest Overtime Wins Fewest Shootout Wins Fewest Shootout Wins Fewest Shootout Wins Fewest Shootout Wins	11, three times (1997, 1998, 2008) 9 (1999) 17 (2008) 1, four times (2000, 2001, 2002, 2003) 6 (1999) 8 (2006) 4 (2006) 4, 10 times (1997, 1998, 2000, 2003, 2004, 2005, 2006, 2007, 2009, 2010) 8 (2006) 1, four times (2000, 2001, 2002, 2003) 0 (1998)
Wins  Most Wins	11, three times (1997, 1998, 2008)
Wins  Most Wins	11, three times (1997, 1998, 2008)  9 (1999)  17 (2008)  1, four times (2000, 2001, 2002, 2003)  8 (2006)  4, 10 times (1997, 1998, 2000, 2003, 2004, 2005, 2007, 2009, 2010)  8 (2006)  1, four times (2000, 2001, 2002, 2003)  1, four times (2000, 2001, 2002, 2003)  17, three times (1996, 1997, 1998)  8, twice (1996, 2005)  12, twice (1997, 1998)
Wiss  Most Wins	11, three times (1997, 1998, 2008)  11, four times (2000, 2001, 2002, 2003)  1, four times (2000, 2001, 2002, 2003)  8 (2006)  4 (2006)  4, 10 times (1997, 1998, 2000, 2003, 2004, 2005, 2006, 2007, 2009, 2010)  8 (2006)  1, four times (2000, 2001, 2002, 2003)  0 (1998)  17, three times (1996, 1997, 1998)  8, wice (1996, 2005)  12, twice (1997, 1998)  15, twice (1997, 1998)
Wins  Most Wins  Most Home Wins  Most Road Wins  Most Regulation Wins  Most Overtime Wins  Most Shootout Wins  Fewest Wins  Fewest Home Wins  Fewest Home Wins  Fewest Regulation Wins  Fewest Regulation Wins  Fewest Regulation Wins  Fewest Nood Wins  Fewest Nood Wins  Fewest Overtime Wins  Fewest Overtime Wins  Fowest Overtime Wins  Fowest Overtime Wins  Fowest Regulation Losses  Most Road Losses  Most Road Losses  Most Regulation Losses  Most Regulation Losses  Most Regulation Losses  Most Overtime Losses	11, three times (1997, 1998, 2008)
Wins  Most Wins	11, three times (1997, 1998, 2008)  11, four times (2000, 2001, 2002, 2003)  12, (2008)  13, (2008)  14, (2006)  4, (2006)  4, (10 times (1997, 1998, 2000, 2003, 2004, 2005, 2006, 2007, 2009, 2010)  14, (2006)  15, (2008)  16, (2008)  17, three times (1996, 1997, 1998)  18, (2008)  19, (1998)  11, (2008)  11, (2008)  12, (2008)  12, (2008)  13, (2008)  14, (2008)  15, (2008)  16, (2008)  17, (2008)  18, (2008)  19, (2008)  19, (2008)  10, (2008)  10, (2008)  10, (2008)  10, (2008)  11, (2008)  11, (2008)  12, (2008)  13, (2008)  14, (2008)  15, (2008)  16, (2008)  17, (2008)  18, (2008)  19, (2008)  19, (2008)  10, (2008)  10, (2008)  10, (2008)  10, (2008)  10, (2008)  10, (2008)  10, (2008)  10, (2008)  10, (2008)  10, (2008)  10, (2008)  10, (2008)  10, (2008)  10, (2008)  11, (2008)  11, (2008)  11, (2008)  12, (2008)  13, (2008)  14, (2008)  14, (2008)  15, (2008)  16, (2008)  17, (2008)  18, (2008)  18, (2008)  19, (2008)  19, (2008)  19, (2008)  10, (2008)
Wiss  Most Wins	11, three times (1997, 1998, 2008)
Wins  Most Wins	11, three times (1997, 1998, 2008)
Wiss  Most Wins	11, three times (1997, 1998, 2008)  11, four times (2000, 2001, 2002, 2003)  11, four times (2000, 2001, 2002, 2003)  12, tolor times (2000, 2001, 2002, 2003)  13, four times (2000, 2001, 2002, 2003)  14, (2006)  15, four times (2000, 2007, 2009, 2010)  16, tour times (2000, 2001, 2002, 2003)  17, three times (1996, 1997, 1998)  18, twice (1996, 2005)  19, twice (1997, 1998)  10, twice (2000, 2005)  11, tour times (2000, 2005)  12, twice (2000, 2005)  13, (2004)  14, (2004)  16, (2004)  17, three (2000, 2005)  18, twice (2000, 2005)  19, twice (2000, 2005)  19, twice (2000, 2005)  11, (2004)  11, (2004)  12, (2004)
Wins Most Wins Most Home Wins Most Road Wins Most Road Wins Most Road Wins Most Roy Wins Most Stagulation Wins Fewest Wins Fewest Home Wins Fewest Home Wins Fewest Regulation Wins Fewest Regulation Wins Fewest Road Wins Fewest Noad Wins Fewest Noad Wins Fewest Overtime Wins Fewest Overtime Wins Fewest Regulation Wins Losses Most And Cosses Most Regulation Losses Most Regulation Losses Most Shootout Losses Most Shootout Losses Fewest Losses Fewest Losses Fewest Home Losses Fewest Road Losses	11, three times (1997, 1998, 2008)
Wiss  Most Wins	11, three times (1997, 1998, 2008)  11, four times (2000, 2001, 2002, 2003)  11, four times (2000, 2001, 2002, 2003)  12, (2008)  13, (2008)  14, (2008)  14, (2008)  15, (2008)  16, (2008)  17, (2008)  17, (2008)  18, (2008)  1998)  117, (2008)  117, (2008)  117, (2008)  118, (2008)  119, (
Wiss  Most Wins	11, three times (1997, 1998, 2008)
Wins  Most Wins	11, three times (1997, 1998, 2008)
Wins  Most Wins	11, three times (1997, 1998, 2008)  11, four times (2000, 2001, 2002, 2003)  11, four times (2000, 2001, 2002, 2003)  12, (2008)  13, (2008)  14, (2008)  14, (2008)  15, (2008)  16, (2008)  17, (2008)  17, (2008)  18, (2008)  1998)  117, (2008)  117, (2008)  117, (2008)  118, (2008)  119, (
Wins Most Wins	11, three times (1997, 1998, 2008)  1, four times (2000, 2001, 2002, 2003)  1, four times (2000, 2001, 2002, 2003)  8 (2006)  4 (2006)  4, 10 times (1997, 1998, 2000, 2003, 2004, 2005, 2006, 2007, 2009, 2010)  8, (2006)  1, four times (2000, 2001, 2002, 2003)  0 (1998)  17, three times (1996, 1997, 1998)  8, twice (1996, 2005)  12, twice (1997, 1998)  16, twice (2000, 2001)  5, twice (1996, 1997, 1998)  3 (2002)  5, twice (1996, 1997, 1998)  1, tour times (2000, 2001)  1, tour times (2000, 2001)  2, twice (2000, 2001)  3, (2004)  1, (2001)  4, twice (1997, 1999)
Wins Most Wins Most Home Wins Most Road Wins Most Road Wins Most Road Wins Most Rogulation Wins Most Solvertime Wins Most Shootout Wins Fewest Wins Fewest Home Wins Fewest Home Wins Fewest Regulation Wins Fewest Regulation Wins Fewest Shootout Usses Most Road Losses Most Regulation Losses Most Shootout Losses Fewest Road Losses Fewest Road Losses Fewest Road Losses Fewest Road Losses Fewest Shootout Losses Fewest Road Losses Fewest Shootout Losses Fewest Nort Road Ties Most Home Ties Most Home Ties Most Road Ties	11, three times (1997, 1998, 2008)
Wins Most Wins	11, hree times (1997, 1998, 2008)  11, four times (2000, 2001, 2002, 2003)  11, four times (2000, 2001, 2002, 2003)  12, (2006)  13, (2006)  14, (2006)  15, (2007)  16, (2007)  17, (2008)  17, (2008)  18, (2006)  1998)  117, (2008)  117, (2008)  118, (2009)  11998)  11996, (2008)  11996, (2
Wins Most Wins	11, three times (1997, 1998, 2008)
Wins Most Wins	11, hree times (1997, 1998, 2008)  11, four times (2000, 2001, 2002, 2003)  11, four times (2000, 2001, 2002, 2003)  12, (2006)  13, (2006)  14, (2006)  15, (2007)  16, (2007)  17, (2008)  17, (2008)  18, (2006)  1998)  117, (2008)  117, (2008)  118, (2009)  11998)  11996, (2008)  11996, (2
Wins  Most Wins	11, three times (1997, 1998, 2008)
Wins Most Wins Most Home Wins Most Road Wins Most Road Wins Most Road Wins Most Roy Wins Most Stagulation Wins Most Stagulation Wins Fewest Wins Fewest Home Wins Fewest Home Wins Fewest Regulation Wins Fewest Regulation Wins Fewest North Wins Fewest North Wins Fewest Stagulation Wins Fewest Stagulation Wins Fewest Stagulation Stagulation Losses. Most Road Losses Most Regulation Losses Most Shootout Losses Fewest Nord Losses Fewest Stagulation Losses Fewest Stagulation Losses Fewest Nord Losses Fewest Nord Losses Fewest Nord Losses Fewest Shootout Losses Fewest Shootout Losses Fewest Home Lies Most Home lies Most Home lies Fewest Home Lies Most Consecutive Wins	11, three times (1997, 1998, 2008)
Wins Most Wins	11, three times (1997, 1998, 2008)  1, four times (2000, 2001, 2002, 2003)  8, (2006)  4, 10 times (1997, 1998, 2000, 2003, 2004, 2005, 2006, 2007, 2009, 2010)  8, (2006)  4, 10 times (1997, 1998, 2000, 2003, 2004, 2005, 2006, 2007, 2009, 2010)  1, four times (2000, 2001, 2002, 2003)  0, (1998)  17, three times (1996, 1997, 1998)  8, twice (1996, 2005)  12, twice (1997, 1998)  13, (2002)  5, twice (1996, 1997, 1998)  1, twice (2000, 2001)  1, (2001)  1, (2001)  1, (2001)  1, (2001)  1, (2002)  1, (2003, 2006)  8, (2004)  5, three times (2000, 2002)  1, (2005)
Wins Most Wins. Most Home Wins. Most Road Wins. Most Road Wins. Most Road Wins. Most Rose Wins. Most Stagulation Wins. Most Stagulation Wins. Fewest Wins Fewest Home Wins. Fewest Road Wins. Fewest Regulation Wins Fewest Regulation Wins Fewest Regulation Wins Fewest Shootout Wins  Losses Most I Comment of Wins Most Home Losses. Most Road Losses. Most Road Losses. Most Road Losses. Most Road Losses. Fewest Regulation Losses Fewest Road Losses. Fewest Road Losses. Fewest Road Losses. Fewest Home Losses Fewest Road Losses. Fewest Road Ties. Most Home Ties. Most Road Ties. Fewest Road Ties. Fowest Road Ties. Most Consecutive Wins Overall.	11, three times (1997, 1998, 2008)

Lancard Halandra Charalta	
Longest Unbeaten Streaks	19 (9 0 10 7/2/04 CHI to 10/14/04 @ COI)
Overall	22 (14 0 4 4/29/09 vs. COL to 0/24/09 vs. L A )
Home Road	0 (2 0 7 7/10/04 @ DAL to 10/14/04 @ COL)
Over the course of more than one season	10 (0.0 10, 7/2 (0.4 vs. CHI, 4/2 (0.5 vs. I. A.)
Over the course of more than one season	19 (9-0-10, 7/3/04 vs. CHI - 4/2/03 vs. L.A.)
Most Consecutive Losses	
Overall	6 (5/17/97 @ COL to 6/15/97 vs. COL)
Home	6 (5/19/96 vs. COL to 7/20/96 vs. S.L.)
Road	6 twice (last: 5/17/03 @ \$ 1 to 8/16/03 @ COI)
NOUG.	
Longest Winless Streaks	
Overall	13 (0-7-6 6/10/06 vs. K.C. to 8/16/06 vs. RSI)
Home	8 (0-4-4 5/20/06 vs. D.C. to 8/16/06 vs. RSI)
Road	9 10-6-3 4/9/05 @ N F to 8/14/05 @ N Y )
NOUG.	
Most Consecutive Ties	
Overall	4. (6/21/06 vs. N.F. to 7/4/06 @ HOU)
Home	3 (3/28/09 vs. TOR to 4/25/09 vs. CHI)
Road	
Overtime Games (OT)	
Most OT Games.	12 (2003)
Most Home OT Games.	6. twice (2001, 2003)
Most Road OT Games.	
Fewest OT Games	6 (2000)
Fewest Home OT Games.	
Fewest Road OT Games	
Most Consecutive OT Games	
Overall	
Home	
Road	
Standings Points	
Most Standings Points Earned	57 (2008)
Fewest Standings Points Earned	33 (2006)
Most Points Scored	
Most Points Scored Most Points Scored	
Most Points Scored	
Most Points Scored Fewest Points Scored  Goals  Most Goals  Most Goals Allowed  Fewest Goals Allowed  Fewest Goals Allowed	
Most Points Scored Fewest Points Scored  Goals Most Goals Most Goals Allowed Fewest Goals Allowed Fewest Goals Allowed Most Shutouts Recorded	
Most Points Scored . Fewest Points Scored .  Geals .  Most Goals .  Most Goals Allowed . Fewest Goals .  Fewest Goals .  Most Shutouts Recorded .  Most Shutouts Recorded Against	
Most Points Scored . Fewest Points Scored .  Geals .  Most Goals .  Most Goals Allowed . Fewest Goals .  Fewest Goals .  Most Shutouts Recorded .  Most Shutouts Recorded Against	
Most Points Scored Fewest Points Scored  Gals  Most Goals Most Goals Allowed Fewest Goals Allowed Most Shutouts Recorded Most Shutouts Recorded Against Highest Goals Per-Game Average	
Most Points Scored . Fewest Points Scored .  Goals  Most Goals .  Most Goals Allowed . Fewest Goals .  Fewest Goals Allowed .  Most Shutouts Recorded .  Most Shutouts Recorded Against .  Highest Goals-Per-Game Average .  Lowest Goals-Par-Game Average .  Highest Goals-Against-Per-Game .	
Most Points Scored  Fewest Points Scored  Gals  Most Goals  Most Goals Allowed  Fewest Goals Allowed  Most Shutouts Recorded  Most Shutouts Recorded Against  Highest Goals Per-Game Average  Lowest Goals-Against-Per-Game Average	
Most Points Scored Fewest Points Scored  Geals  Most Goals  Most Goals Allowed Fewest Goals  Fewest Goals Allowed Most Shutouts Recorded  Most Shutouts Recorded Against Highest Goals-Per-Game Average Lowest Goals-Per-Game Average Lowest Goals-Against-Per-Game Average Lowest Goals-Against-Per-Game Average Lowest Goals-Against-Per-Game Average Most Consecutive Minutes Without Goal	
Most Points Scored Fewest Points Scored  Gals  Most Goals Most Goals Allowed Fewest Goals Allowed Fewest Goals Allowed Most Shutouts Recorded Most Shutouts Recorded Against Highest Goals-Per-Game Average Lowest Goals-Pagainst-Per-Game Average Lowest Goals-Against-Per-Game Average Most Consecutive Minutes Without Goal	
Most Points Scored Fewest Points Scored  Gals  Most Goals Most Goals Allowed Fewest Goals Allowed Fewest Goals Allowed Most Shutouts Recorded Most Shutouts Recorded Against Highest Goals-Per-Game Average Lowest Goals-Pagainst-Per-Game Average Lowest Goals-Against-Per-Game Average Most Consecutive Minutes Without Goal	
Most Points Scored Fewest Points Scored  Gals  Most Goals Most Goals Allowed Fewest Goals Fewest Goals Allowed Most Shutouts Recorded Against Highest Goals-Per-Game Average Lowest Goals-Per-Game Average Lowest Goals-Against-Per-Game Average Lowest Goals-Against-Per-Game Average Most Consecutive Minutes Without Goal Most Consecutive Minutes Without Goal Most Consecutive Minutes Without Goal Most Consecutive Games with a Goal Most Consecutive Games with a Goal Most Consecutive Games without Goal	
Most Points Scored Fewest Points Scored  Gals  Most Goals Most Goals Allowed Fewest Goals Fewest Goals Allowed Most Shutouts Recorded Against Highest Goals-Per-Game Average Lowest Goals-Per-Game Average Lowest Goals-Against-Per-Game Average Lowest Goals-Against-Per-Game Average Most Consecutive Minutes Without Goal Most Consecutive Minutes Without Goal Most Consecutive Minutes Without Goal Most Consecutive Games with a Goal Most Consecutive Games with a Goal Most Consecutive Games without Goal	
Most Points Scored Fewest Points Scored  Gals  Most Goals Most Goals Allowed Fewest Goals Fewest Goals Allowed Most Shutouts Recorded Against Highest Goals-Per-Game Average Lowest Goals-Per-Game Average Lowest Goals-Against-Per-Game Average Lowest Goals-Against-Per-Game Average Most Consecutive Minutes Without Goal Most Consecutive Minutes Without Goal Most Consecutive Minutes Without Goal Most Consecutive Games with a Goal Most Consecutive Games with a Goal Most Consecutive Games without Goal	
Most Points Scored Fewest Points Scored  Gals  Most Goals Most Goals Allowed Fewest Goals Allowed Fewest Goals Allowed Most Shutouts Recorded Most Shutouts Recorded Against Highest Goals-Per-Game Average Lowest Goals-Pagainst-Per-Game Average Lowest Goals-Against-Per-Game Average Most Consecutive Minutes Without Goal	
Most Points Scored Fewest Points Scored  Gals  Most Goals Most Goals Allowed Fewest Goals Fewest Goals Allowed Most Shutouts Recorded Against Highest Goals-Per-Game Average Lowest Goals-Per-Game Average Lowest Goals-Against-Per-Game Average Lowest Goals-Against-Per-Game Average Most Consecutive Minutes Without Goal Most Consecutive Minutes Without Goal Most Consecutive Minutes Without Goal Most Consecutive Games with a Goal Most Consecutive Games with a Goal Most Consecutive Games without Goal	
Most Points Scored Fewest Points Scored  Gals  Most Goals Most Goals Allowed Fewest Goals Fewest Goals Allowed Most Shutouts Recorded Against Highest Goals-Per-Game Average Lowest Goals-Per-Game Average Lowest Goals-Against-Per-Game Average Lowest Goals-Against-Per-Game Average Most Consecutive Minutes Without Goal Most Consecutive Minutes Without Goal Most Consecutive Minutes Without Goal Most Consecutive Games with a Goal Most Consecutive Games without a Goal by Opponents Most Consecutive Games without a Goal by Opponents	
Most Points Scored Fewest Points Scored  Geals  Most Goals Most Goals Allowed Fewest Goals Fewest Goals Fewest Goals Most Shutouts Recorded Most Shutouts Recorded Against Highest Goals-Per-Game Average Lowest Goals-Per-Game Average Lowest Goals-Per-Game Average Lowest Goals-Per-Game Average Lowest Goals-Per-Game Average Most Consecutive Minutes Without Goal Most Consecutive Minutes Without Goal Most Consecutive Games with a Goal by Opponents Most Consecutive Games with a Goal by Opponents Most Consecutive Games without a Goal by Opponents Most Consecutive Games without a Goal by Opponents Most Assists Most Assists Against	
Most Points Scored Fewest Points Scored  Geals  Most Goals Most Goals Allowed Fewest Goals Fewest Goals Fewest Goals Most Shutouts Recorded Most Shutouts Recorded Against Highest Goals-Per-Game Average Lowest Goals-Per-Game Average Lowest Goals-Per-Game Average Lowest Goals-Per-Game Average Lowest Goals-Per-Game Average Most Consecutive Minutes Without Goal Most Consecutive Minutes Without Goal Most Consecutive Games with a Goal by Opponents Most Consecutive Games with a Goal by Opponents Most Consecutive Games without a Goal by Opponents Most Consecutive Games without a Goal by Opponents Most Assists Most Assists Against	
Most Points Scored Fewest Points Scored  Gals  Most Goals  Most Goals Allowed Fewest Goals Fewest Goals Allowed Most Shutouts Recorded Most Shutouts Recorded Against Highest Goals-Per-Game Average Lowest Goals-Per-Game Average Lowest Goals-Against-Per-Game Average Lowest Goals-Against-Per-Game Average Most Consecutive Minutes Without Goal Most Consecutive Minutes Without Goal Most Consecutive Minutes Without Goal Most Consecutive Games with a Goal Most Consecutive Games with a Goal Most Consecutive Games with a Goal Most Consecutive Games without a Goal by Opponents Most Consecutive Games without a Goal by Opponents Most Consecutive Games without a Goal by Opponents Most Assists	
Most Points Scored Fewest Points Scored  Goals  Most Goals  Most Goals Allowed Fewest Goals Sewer Sewe	
Most Points Scored Fewest Points Scored  Geals  Most Goals  Most Goals Allowed Fewest Goals Fewest Goals Fewest Goals Most Shutouts Recorded Most Shutouts Recorded Against Highest Goals-Per-Game Average Lowest Goals-Per-Game Average Lowest Goals-Against-Per-Game Average Lowest Goals-Against-Per-Game Average Most Consecutive Minutes Without Goal Most Consecutive Minutes Without Goal Most Consecutive Games with a Goal Most Consecutive Games with a Goal Most Consecutive Games without a Goal by Opponents Most Consecutive Games without a Goal by Opponents Most Assists Most Assists Most Assists Against Fewest Assists Against Fewest Assists Against	
Most Points Scored Fewest Points Scored  Goals  Most Goals Allowed Fewest Goals Allowed Fewest Goals Allowed Most Shutouts Recorded Most Shutouts Recorded Against Highest Goals-Per-Game Average Lowest Goals-Per-Game Average Lowest Goals-Per-Game Average Lowest Goals-Per-Game Average Lowest Goals-Per-Game Serverage Most Consecutive Minutes Without Goal Most Consecutive Minutes Without Goal Most Consecutive Games with a Goal L Most Consecutive Games with a Goal Most Consecutive Games without a Goal by Opponents Most Assists Most Assists Most Assists Fewest Assists Against Fewest Assists Against  Shots Most Shots	
Most Points Scored Fewest Points Scored  Geals  Most Goals  Most Goals Allowed Fewest Goals Allowed Fewest Goals Allowed Most Shutouts Recorded Most Shutouts Recorded Against Highest Goals-Per-Game Average Lowest Goals-Per-Game Average Lowest Goals-Per-Game Average Most Consecutive Minutes Without Goal Most Consecutive Minutes Without Goal Most Consecutive Games with a Goal Most Consecutive Games with a Goal Most Consecutive Games without a Goal by Opponent Most Consecutive Games without a Goal Most Sonsecutive Games without a Goal Most Sonsecutive Games without a Goal Most Sonsecutive Games without a Goal by Opponents Most Sonsecutive Games without a Goal by Opponents  Most Assists Fewest Assists Against Fewest Assists Against  Shots Most Shots Against Most Shots Against	
Most Points Scored Fewest Points Scored  Geals  Most Goals  Most Goals Allowed Fewest Goals Allowed Fewest Goals Allowed Most Shutouts Recorded Most Shutouts Recorded Against Highest Goals-Per-Game Average Lowest Goals-Per-Game Average Lowest Goals-Per-Game Average Most Consecutive Minutes Without Goal Most Consecutive Minutes Without Goal Most Consecutive Games with a Goal Most Consecutive Games with a Goal Most Consecutive Games without a Goal by Opponent Most Consecutive Games without a Goal Most Sonsecutive Games without a Goal Most Sonsecutive Games without a Goal Most Sonsecutive Games without a Goal by Opponents Most Sonsecutive Games without a Goal by Opponents  Most Assists Fewest Assists Against Fewest Assists Against  Shots Most Shots Against Most Shots Against	
Most Points Scored Fewest Points Scored  Goals  Most Goals Allowed Fewest Goals Allowed Fewest Goals Fewest Goals Fewest Goals Allowed Most Shutouts Recorded Against Highest Goals-Per-Game Average Lowest Goals-Per-Game Average Lowest Goals-Per-Game Average Lowest Goals-Per-Game Average Highest Goals-Against-Per-Game Average Most Consecutive Minutes Without a Goal by Opponent Most Consecutive Minutes Without a Goal by Opponent Most Consecutive Games with a Goal by Opponents Most Consecutive Games with a Goal by Opponents Most Consecutive Games with a Goal by Opponents Most Consecutive Games without a Goal by Opponents Fowest Assists Most Assists Fewest Assists Against Fewest Assists Against Fewest Assists Against Most Shots	
Most Points Scored Fewest Points Scored  Geals  Most Goals  Most Goals Allowed Fewest Goals Allowed Fewest Goals Allowed Most Shutouts Recorded Most Shutouts Recorded Against Highest Goals-Per-Game Average Lowest Goals-Per-Game Average Lowest Goals-Per-Game Average Most Consecutive Minutes Without Goal Most Consecutive Minutes Without Goal Most Consecutive Games with a Goal Most Consecutive Games with a Goal Most Consecutive Games without a Goal by Opponent Most Consecutive Games without a Goal Most Sonsecutive Games without a Goal Most Sonsecutive Games without a Goal Most Sonsecutive Games without a Goal by Opponents Most Sonsecutive Games without a Goal by Opponents  Most Assists Fewest Assists Against Fewest Assists Against  Shots Most Shots Against Most Shots Against	
Most Points Scored Fewest Points Scored  Goals  Most Goals Allowed Fewest Goals Allowed Fewest Goals Allowed Most Shutouts Recorded Most Shutouts Recorded Against Highest Goals-Per-Game Average Lowest Goals-Per-Game Average Lowest Goals-Per-Game Average Lowest Goals-Per-Game Average Most Consecutive Minutes Without Goal Most Consecutive Minutes Without a Goal by Opponent Most Consecutive Games with a Goal Most Consecutive Games with a Goal Most Consecutive Games without a Goal by Opponents Most Assists Most Assists Against Fewest Assists Against Fewest Shots Against Fewest Shots Against Fewest Shots Against Fewest Shots Against Shots Goal (506)	
Most Points Scored Fewest Points Scored  Gals  Most Goals  Most Goals Allowed Fewest Goals Fewest Goals Allowed Most Shutouts Recorded Most Shutouts Recorded Against Highest Goals-Per-Game Average Lowest Goals-Per-Game Average Lowest Goals-Against-Per-Game Average Lowest Goals-Against-Per-Game Average Most Consecutive Minutes Without Goal Most Consecutive Minutes Without Goal Most Consecutive Minutes Without Goal Most Consecutive Games with a Goal Most Consecutive Games with a Goal Most Consecutive Games with a Goal by Opponents Most Consecutive Games without a Goal by Opponents Most Consecutive Games without a Goal by Opponents Most Consecutive Games without a Goal by Opponents  Assists Most Assists Against Fewest Assists Against Fewest Assists Against Fewest Assists Against Fewest Shots Fewest Shots Against	
Most Points Scored Fewest Points Scored  Geals  Most Goals Allowed Fewest Goals Allowed Fewest Goals Allowed Most Shutouts Recorded Against Highest Goals-Per-Game Average Lowest Goals-Per-Game Average Lowest Goals-Per-Game Average Lowest Goals-Per-Game Average Lowest Goals-Per-Game Average Most Onsecutive Minutes Without Goal Most Consecutive Minutes Without a Goal by Opponent Most Consecutive Games with a Goal Most Consecutive Games without a Goal by Opponents Most Sconsecutive Games without a Goal by Opponents Most Sconsecutive Games without a Goal by Opponents  Most Assists Most Assists Most Assists Against Fewest Assists Against Fewest Assists Against Fewest Assists Against Fewest Shots Against Fewest Shots Against Fewest Shots Against Fewest Shots Against Shots on Goal (SOG) Most SOG Against	
Most Points Scored Fewest Points Scored  Geals  Most Goals Allowed Fewest Goals Allowed Fewest Goals Allowed Most Shutouts Recorded Against Highest Goals-Per-Game Average Lowest Goals-Per-Game Average Lowest Goals-Per-Game Average Lowest Goals-Per-Game Average Lowest Goals-Per-Game Average Most Onsecutive Minutes Without Goal Most Consecutive Minutes Without a Goal by Opponent Most Consecutive Games with a Goal Most Consecutive Games without a Goal by Opponents Most Sconsecutive Games without a Goal by Opponents Most Sconsecutive Games without a Goal by Opponents  Most Assists Most Assists Most Assists Against Fewest Assists Against Fewest Assists Against Fewest Assists Against Fewest Shots Against Fewest Shots Against Fewest Shots Against Fewest Shots Against Shots on Goal (SOG) Most SOG Against	
Most Points Scored Fewest Points Scored  Goals  Most Goals  Most Goals Allowed Fewest Goals Fewest Goals Allowed  Most Shutouts Recorded  Most Shutouts Recorded Against Highest Goals-Per-Game Average Lowest Goals-Per-Game Average Lowest Goals-Per-Game Average  Lowest Goals-Per-Game Average  Lowest Goals-Against-Per-Game Average  Most Consecutive Minutes Without a Goal  Most Consecutive Minutes Without a Goal  Most Consecutive Games with a Goal  Most Consecutive Games with a Goal  Most Consecutive Games without a Goal by Opponents  Most Assists  Most Assists  Fewest Assists Against  Fewest Assists Against  Fewest Assists Against  Fewest Shots Fewest Shots Against  Shots on Goal (SOG)  Most SOG	
Most Points Scored Fewest Points Scored  Goals Most Goals Allowed Fewest Goals Allowed Fewest Goals Allowed Most Shutouts Recorded Most Shutouts Recorded Against Highest Goals-Per-Game Average Lowest Goals-Per-Game Average Lowest Goals-Per-Game Average Lowest Goals-Per-Game Average Most Consecutive Minutes Without Goal Most Consecutive Minutes Without Goal Most Consecutive Games with a Goal Most Consecutive Games with a Goal Most Consecutive Games with a Goal Most Consecutive Games without a Goal by Opponents Most Sociated Sagainst Fewest Assists Most Assists Against Fewest Assists Against Fewest Shots Most Shots Against Fewest Shots Against Fewest Shots Against Fewest Shots Against Shots on Goal (506) Most SOG Against Fewest SOG Against Fewest SOG Against	
Most Points Scored Fewest Points Scored  Geals  Most Goals  Most Goals Allowed Fewest Goals Fewest Goals Allowed Most Shutouts Recorded Most Shutouts Recorded Against Highest Goals-Per-Game Average Lowest Goals-Per-Game Average Lowest Goals-Against-Per-Game Average Most Consecutive Minutes Without Goal Most Consecutive Minutes Without a Goal by Opponent Most Consecutive Games with a Goal Most Consecutive Games with a Goal Most Consecutive Games without a Goal by Opponents  Assists  Most Assists Against Fewest Assists Against Fewest Assists Against Fewest Shots Against Fewest Shots Against Fewest Shots Against Fewest Shots Against Fewest Soo Against Fewest SOG Against Fewest SOG Against Game-Winning Goals (GWG)	
Most Points Scored Fewest Points Scored  Geals  Most Goals  Most Goals Allowed Fewest Goals Fewest Goals Allowed Most Shutouts Recorded Most Shutouts Recorded Against Highest Goals-Per-Game Average Lowest Goals-Per-Game Average Lowest Goals-Against-Per-Game Average Most Consecutive Minutes Without Goal Most Consecutive Minutes Without a Goal by Opponent Most Consecutive Games with a Goal Most Consecutive Games with a Goal Most Consecutive Games without a Goal by Opponents  Assists  Most Assists Against Fewest Assists Against Fewest Assists Against Fewest Shots Against Fewest Shots Against Fewest Shots Against Fewest Shots Against Fewest Soo Against Fewest SOG Against Fewest SOG Against Game-Winning Goals (GWG)	
Most Points Scored Fewest Points Scored  Goals Most Goals Allowed Fewest Goals Allowed Fewest Goals Allowed Most Shutouts Recorded Most Shutouts Recorded Against Highest Goals-Per-Game Average Lowest Goals-Per-Game Average Lowest Goals-Per-Game Average Lowest Goals-Per-Game Average Most Consecutive Minutes Without Goal Most Consecutive Minutes Without Goal Most Consecutive Games with a Goal Most Consecutive Games with a Goal Most Consecutive Games with a Goal Most Consecutive Games without a Goal by Opponents Most Sociated Sagainst Fewest Assists Most Assists Against Fewest Assists Against Fewest Shots Most Shots Against Fewest Shots Against Fewest Shots Against Fewest Shots Against Shots on Goal (506) Most SOG Against Fewest SOG Against Fewest SOG Against	

State -	0 10 1 1 1 1 (000)	
Fewer   Golden   Fewer   Few	Game-Winning Assists (GWA)	22 (1008)
Paulin   Rids   PK		
Mast PK Gools Allowed		
Mast PK Altempts		0 (2004)
Most PK Altempts Against		
Most PK Atlemphs Against		
Fewer R Cools		
Fewest PK Cools Allowed.   1, twice (2006, 2009) Fewest PK Attempts.   1 (2001) Fewest PK Attempts Against .   1 (2001) Fewest PK Attempts Against .   1 (2001) Fewest PK Attempts Against .   2, twice (2006, 2009) Most Consecutive Gemes with a PK Goal by Opponent .   3 (8)/9/03 e LA to 8 (1/40/38 e CM) Most Consecutive Gemes with a PK Goal by Opponent .   3 (8)/9/03 e CM   3 (8)/9/03 e C		
Fewer FX Attempts   1 (201)	Fewest PK Goals Allowed	1. twice (2006, 2009)
Fewer   F. Altempts Against   2, twice   2006, 2009  Most Consecutive Gemes with a PK Goal by Opponent   3,   18/19/09 s. H. Dr. 19/20/09 e. Ch. II   Most Consecutive Gemes with a PK Goal by Opponent   3,   18/19/03 e. L. A. is 91/40/3 e. Ch. II   Most Consecutive Gemes with a PK Athempt   3,   18/19/03 e. Ch. II   Most Consecutive Gemes with a PK Athempt   3,   18/19/03 e. Ch. II   Most Consecutive Gemes with a PK Athempt   3,   18/19/03 e. Ch. II   Most Consecutive Gemes with a PK Athempt by Opponent   3,   18/19/03 e. Ch. II   Most Goalmouth Blocks   3,   18/19/03 e. Ch. II   Most Goalmouth Blocks   4,   18/19/09 e. Ch. II   Most Goalmouth Blocks   5,   18/19/09 e. Ch. II   Most Goalmouth Blocks   4,   18/19/09 e. Ch. II   Most FC.   3,   18/19/09 e. Ch. II   Most FC.   18/19/09 e. Ch. II		
Most Consecutive Games with o PK Gool   2, four times (last 9/13/09 vs. POLD s 9/20/09 CH)   3   8/9/03 eV.		
Most Consecutive Games with a PK God by Opponent		
Blacks	Most Consecutive Games with a PK Goal by Opponent	
Blacks	Most Consecutive Games with a PK Attempt	
Most Golmouth Blocks by Opponent. 18   1996   Fewest Goalmouth Blocks by Opponent. 18   1996   Fewest Goalmouth Blocks by Opponent. 3   2006   Fewest Goalmouth Blocks by Opponent. 3   2006   Fewest Goalmouth Blocks by Opponent. 3   2006   Fewest FC. 512   2008   Fewest FC. 326   2008   Fewest FC. 326   2008   Fewest FC. 326   2008   Fewest FC. 327   2009   Fowest FS. 375   2009   Fowest FS. 375   2009   Offisides	Most Consecutive Games with a PK Attempt by Opponent	
Most Goolmouth Blocks by Opponent	Blocks	
Most Goolmouth Blocks by Opponent		
Fewest Goalmouth Blacks by Opponent 3 (2006) Fewest Goalmouth Blacks by Opponent 3 (2006) Fewest FC. 512 (2006) Fewest FC. 512 (2006) Fewest FC. 326 (2008) Fewest FC. 326 (2008) Fewest FC. 326 (2008) Fouls Suffered (FS)  ### Most of FS. 543 (2000) Offisides		
Fosts Committed (FC)         512 (2006)           Fewest FC         312 (2008)           Fewest FC         326 (2008)           Fost Seffered (FS)         43 (2000)           Most PS         543 (2000)           Fewest FS         375 (2009)           Offsides         117 (2006)           Most Offsides by Opponent         117 (1996)           Fewest Offsides         72 (2001)           Fewest Offsides by Opponent         32 (1998)           Corner Kicks (KC)         188 (1998)           Most CK         188 (1998)           Most CK by Opponent         123 (2001)           Fewest CK by Opponent         123 (2001)           Fewest Ck by Opponent         72 (2000)           Corner Kicks (KG)         123 (2001)           Most Cautions by Opponent         127 (2007)           Certics (Yellow Cards)         33 (1997)           Most Cautions by Opponent         9 (2003)           Fewest Cutions by Opponent         9 (2003)           Fewest Cutions by Opponent         9 (2007)           Fewest Cutions by Opponent         9 (2007)           Fewest Epicions by Opponent         9 (2007)           Most Epictions by Opponent         9 (2007)           Fewest Sto Goods	Fewest Goalmouth Blocks	
Most FC	Fewest Goalmouth Blocks by Opponent	
Most FC	Fauls Committed (EC)	
Fewest FC	Most FC	512 (2006)
Fauls Suffered (FS)  Most PS		
Most   S.		
Fewest FS         375 (2009)           Offsides         117 (2006)           Most Offsides by Opponent         117 (1906)           Fewest Offsides         72 (2001)           Fewest Offsides by Opponent         32 (1998)           Corner Kicks (CK)         88 (1998)           Most CK by Opponent         188 (1998)           Fewest CK         123 (2001)           Fewest CK by Opponent         127 (2007)           Cautions (Yellow Cards)         55 (2003)           Most Cautions by Opponent         72 (2000)           Fewest Cautions         33 (1997)           Fewest Cautions by Opponent         72 (2000)           Fewest Cautions by Opponent         45 (2010)           Most Games Between Cautions         5 (6/20/07 vs. K.C. to 7/22/07 vs. T.OR)           Fjections (Red Cards)         7 (2009)           Most Ejections by Opponent         8 (1998)           Fewest Ejections by Opponent         9 (1999)           Most Ejections by Opponent         9 (1999)           Most Ejections by Opponent         9 (1999)           Most Gomes         9 (1999)           Fewest Ejections by Opponent         9 (1999)           Most Good Gomes         10 (1999)           Most Good Gomes         9 (1999)	Fouls Suffered (FS)	£42 (2000)
Offsides         117 (2006)           Most Offsides by Opponent         117 (1996)           Fewest Offsides by Opponent         117 (1996)           Fewest Offsides by Opponent         32 (1998)           Corner Kicks (CK)           Wost CK by Opponent         188 (1998)           Most CK by Opponent         188 (1998)           Fewest CK by Opponent         123 (2001)           Fewest CK by Opponent         127 (2007)           Cautions (Yellow Cards)           Most Cautions by Opponent         72 (2000)           Fewest Custions by Opponent         72 (2000)           Fewest Custions by Opponent         45 (2010)           Most Ejections by Opponent         5 (6/20/07 vs. K.C. to 7/22/07 vs. TOR)           Ejections (Red Cards)         7 (2009)           Most Ejections by Opponent         8 (1998)           Fewest Ejections by Opponent         8 (1998)           Fewest Ejections by Opponent         9 (1999)           Most Ejections by Opponent         9 (1999)           Fewest Ejections by Opponent         9 (1999)           Fewest Ejections by Opponent         9 (1999)           Most Godmes         9 (1999)           Fewest Ejections by Opponent         9 (1999)		
Most Offsides by Opponent	7 0 1 0 1 0 1 0 1 0 1 0 1 0 1 0 1 0 1 0	
Most Offsides by Opponent		
Fewest Offsides   72 (2001)		
Corner Kicks (KK)	Most Offsides by Opponent	
Corner Kirks (CK)         188 [1998]           Most CK         188 [1998]           Most CK by Opponent         188 [1998]           Fewest CK         123 [2001]           Fewest CK by Opponent         127 (2007)           Cutions (Vellow Cards)           Most Cautions by Opponent         72 (2000)           Fewest Cutions         33 [1997]           Fewest Cautions by Opponent         45 [2010]           Most Games Between Cautions of (6/20/07 vs. K.C. to 7/22/07 vs. TOR)         45 [2010]           Most Ejections         7 [2009]           Most Ejections by Opponent         8 [1998]           Fewest Ejections by Opponent         8 [1998]           Fewest Ejections by Opponent         9 [1999]           Fewest Ejections by Opponent         1 [2005]           Most Games Between Ejections         49 [8/8/98 vs. N.E. to 4/15/00 @ N.Y.]           Shootust (50) (1996-99)         10 [1999]           Most SG Games         10 [1999]           Fewest SG Goals         9 rounds, twice (last: 8/14/96 @ DAL)           Most SO Goals         9 rounds, twice (last: 8/14/96 @ DAL)           Most SO Goals         9 rounds, twice (last: 8/14/96 @ DAL)           Most SO Goals         9 rounds, twice (last: 8/14/96 @ DAL)           Most SO Goals <td>Fewest Ottsides.</td> <td>/2 (2001)</td>	Fewest Ottsides.	/2 (2001)
Most CK by Opponent   188   1998   Fewest CK by Opponent   188   1998   Fewest CK   123   2001   Fewest CK   123   2001   Fewest CK   123   2001   Fewest CK by Opponent   127   2007	rewest Offsides by Opponent	32 (1998)
Most Ck by Opponent   188 [1998]   Fewest CK   123 [2001]   Fewest CK by Opponent   127 [2007]   127 [2007]   127 [2007]   127 [2007]   127 [2007]   127 [2007]   127 [2007]   127 [2007]   127 [2008]   127 [2008]   127 [2008]   127 [2008]   127 [2008]   127 [2008]   128 [2008]		
Fewest CK by Opponent 127 (2007)  Cutions (Yellow Cards)  Most Cautions Sy Opponent		
Fewest CK by Opponent       127 (2007)         Cautions (Yellow Cards)       .65 (2003)         Most Cautions       .72 (2000)         Fewest Cautions       .33 (1997)         Fewest Cautions by Opponent       .45 (2010)         Most Games Between Cautions       .5 (6/20/07 vs. K.C. to 7/22/07 vs. TOR)         Ejections (Red Cards)       .7 (2009)         Most Ejections by Opponent       .8 (1998)         Fewest Ejections by Opponent       .8 (1998)         Fewest Ejections by Opponent       .1 (2005)         Most Games Between Ejections       .49 (8/8/98 vs. N.E. to 4/15/00 @ N.Y.)         Shootusts (50) (1996-99)		
Cautions (Yellow Cards)           Most Cautions         .65 (2003)           Most Cautions by Opponent.         .72 (2000)           Fewest Cautions         .33 (1997)           Fewest Cautions by Opponent.         .45 (2010)           Most Games Between Cautions         .5 (6/20/07 vs. K.C. to 7/22/07 vs. TOR)           Ejections (Red Cards)         .7 (2009)           Most Ejections         .7 (2009)           Most Ejections by Opponent.         .8 (1998)           Fewest Ejections         .0 (11999)           Fewest Ejections by Opponent.         .1 (2005)           Most Gomes Between Ejections         .49 (8/8/98 vs. N.E. to 4/15/00 @ N.Y.)           Shooteuts (50) (1996-99)	Fewest CK	123 (2001)
Most Cautions       .65 (2003)         Most Cautions by Opponent.       .72 (2000)         Fewest Cautions by Opponent.       .33 (1997)         Fewest Cautions by Opponent.       .45 (2010)         Most Games Between Cautions       .5 (6/20/07 vs. K.C. to 7/22/07 vs. TOR)         Ejettions (Red Cards)       .7 (2009)         Most Ejections by Opponent.       .8 (1998)         Fewest Ejections       .0 (1999)         Fewest Ejections       .49 (8/8/98 vs. N.E. to 4/15/00 @ N.Y.)         Shootust (50) (1996-99)	Tewest Ck by Oppolletii	127 (2007)
Most Cautions by Opponent	Cautions (Yellow Cards)	
Fewest Cautions       33 (1997)         Fewest Cautions by Opponent		
Fewest Cautions by Opponent.       .45 [2010]         Most Games Between Cautions       5 [6/20/07 vs. K.C. to 7/22/07 vs. TOR]         Ejetions (Red Cards)       .7 [2009]         Most Ejections       .7 [2009]         Most Ejections by Opponent.       .8 [1978]         Fewest Ejections by Opponent.       .0 [1999]         Fewest Ejections by Opponent.       .1 [2005]         Most Games Between Ejections       .49 [8/8/98 vs. N.E. to 4/15/00 @ N.Y.]         Shooteuts (50) [1996-99]		
Most Games Between Cautions   5 (6/20/07 vs. K.C. to 7/22/07 vs. TOR)     Figetions (Red Cards)   7 (2009)     Most Ejections   9 (1998)     Fewest Ejections by Opponent   8 (1998)     Fewest Ejections by Opponent   1 (2005)     Most Games Between Ejections   49 (8/8/98 vs. N.E. to 4/15/00 @ N.Y.)     Shootust (50) (1996-99)     Most SO Games   10 (1999)     Fewest SO Games   5 (1998)     Longest SO   9 (1998)     Longest SO   9 (1998)     Fewest SO Games   5 (1998)     Longest SO   9 (1998)     Fewest SO Games   5 (1998)     Longest SO   9 (1999)     Fewest SO Games   5 (1998)     Longest SO   9 (1999)     Fewest SO Games   1 (1998)     Longest SO   9 (1999)     Fewest SO Games   1 (1998)     Longest SO   9 (1999)     Fewest SO Games   1 (1998)     Longest SO   9 (1999)     Fewest SO Games   1 (1998)     Longest SO   1 (1998)     Longe		
Ejections (Red Cards)         7 (2009)           Most Ejections         7 (2009)           Most Ejections by Opponent.         8 (1978)           Fewest Ejections         0 (1979)           Fewest Ejections by Opponent.         1 (2005)           Most Games Between Ejections         49 (8/8/98 vs. N.E. to 4/15/00 @ N.Y.)           Shootust (SO) (1996-99)         8           Most SO Games.         10 (1979)           Fewest SO Games         5 (1978)           Longest SO.         9 rounds, twice (last: 8/14/96 @ DAL)           Most SO Gools.         20 (1979)           Fewest SO Gools.         11 (1978)           Most SO Attempts         46 (1976)           Fewest SO Gools Allowed         25 (1978)           Most SO Gools Allowed         5 (1979)           Most SO Attempts Against.         48 (1976)           Fewest SO Gools Allowed         5 (1979)           Most Consecutive Games Going to a SO.         5 (6/1/96 @ S.J. to 6/27/96 @ N.E.)           Most Consecutive Games Without a SO.         9 (5/22/97 @ K.C. to 7/20/97 vs. N.E.)           Most Consecutive Games Without a SO.         3 (5/29/99 vs. L.A. to 6/30/99 vs. S.J. to 6/27/99 vs. S.J. to 6/27/	Most Cames Between Cautions	5 (A/20/07 vs. K.C. to 7/22/07 vs. TOP)
Most Ejections         7 (2009)           Most Ejections by Opponent.         8 (1998)           Fewest Ejections by Opponent.         0 (1999)           Most Gomes Between Ejections         49 (8/8/98 vs. N.E. to 4/15/00 @ N.Y.)           Shootouts (50) (1996-99)         9           Most SO Games.         10 (1999)           Fewest SO Games         5 (1998)           Longest SO.         9 rounds, twice (last: 8/14/96 @ DAL)           Most SO Gools.         20 (1999)           Fewest SO Gools.         11 (1998)           Most SO Attempts         25 (1998)           Most SO Attempts         25 (1998)           Most SO Gools Allowed         23 (1994)           Fewest SO Gools Allowed         23 (1994)           Fewest SO Gools Allowed         5 (1997)           Fewest SO Gools Allowed         5 (1998)           Fewest SO Hampts Against         48 (1996)           Fewest SO Hampts Against         48 (1996)           Fewest SO Attempts Against         48 (1998)           Most Consecutive Games Going to a SO         5 (6/1/96 @ S.J. to 6/27/96 @ N.E.)           Most Consecutive Games Without a SO         9 (5/22/97 @ K.C. to 7/20/97 vs. N.E.)           Most Consecutive Gomes Without a SO         9 (5/22/97 ws. L.A. to 6/30/99 vs. S.J.)	Wosi Odilies between Cabilons	3 (0/20/0/ vs. R.C. 10 //22/0/ vs. 10K)
Most Ejections by Opponent.       8 [1998]         Fewest Ejections       0 [1999]         Fewest Ejections by Opponent.       1 [2005]         Most Gomes Between Ejections.       49 [8/8/98 vs. N.E. to 4/15/00 @ N.Y.]         Shooteuts (50) [1996-99]       8         Most SO Games.       5 [1998]         Longest SO.       9 rounds, Invice (last: 8/14/96 @ DAL)         Most SO Gools       20 [1999]         Fewest SO Gools.       11 [1998]         Most SO Attempts.       46 [1996]         Fewest SO Attempts.       25 [1998]         Most SO Gools Allowed.       5 [1998]         Most SO Gools Allowed.       6, twice (1997), 1999.         Most SO Attempts Against.       48 [1996]         Fewest SO Attempts Against.       48 [1996]         Fewest SO Attempts Against.       48 [1996]         Most Consecutive Games Going to a SO.       5 [6/1/96 @ S.J. to 6/27/96 @ N.E.]         Most Consecutive Games Without a SO.       9 [5/22/97 @ K.C. to 7/20/97 vs. N.E.]         Most Consecutive Games Without a SO.       3 [5/99/99 vs. L.A. to 6/30/99 vs. S.J.)           Most Consecutive Gomes Without a SO.       3 [5/99/99 vs. L.A. to 6/30/99 vs. S.J.)		
Fewest Ejections         0 (1999)           Fewest Ejections by Opponent.         1 (2005)           Most Games Between Ejections         49 (8/8/98 vs. N.E. to 4/15/00 @ N.Y.)           Shooteust (50) (1996-99)         10 (1999)           Most SO Games.         10 (1999)           Fewest SO Games         5 (1998)           Longest SO.         9 rounds, twice (last: 8/14/96 @ DAL)           Most SO Goals         11 (1998)           Most SO Goals.         11 (1998)           Most SO Attempts         46 (1996)           Fewest SO Attempts         25 (1998)           Most SO Goals Allowed         5 (1978)           Fewest SO Coals Allowed         6, twice (1997, 1999)           Most SO Attempts Against.         24 (1998)           Fewest SO Attempts Against.         24 (1998)           Most Consecutive Games Going to a SO         5 (6/1/96 @ S.J. to 6/27/96 @ N.E.)           Most Consecutive Games Without a SO.         9 (5/22/97 @ K.C. to 7/20/97 vs. N.E.)           Most Consecutive Games Without a SO.         9 (5/22/97 @ K.C. to 7/20/97 vs. N.E.)           Most Consecutive SO Wins         3 (5/29/99 vs. L.A. to 6/30/99 vs. S.J.)		
Fewest Ejections by Opponent.         1 (2005)           Most Games Between Ejections         49 (8/8/98 vs. N.E. to 4/15/00 @ N.Y.)           Shootust (50) (1996-99)	Most Ejections by Opponent.	8 (1998)
Most Games Between Éjections	Fewest Ejections	
Sheotouts (50) (1996-99)           Most SO Games         10 (1999)           Fewest SO Games         5 (1998)           Longest SO         9 rounds, twice (last: 8/14/96 @ DAL)           Most SO Goals         20 (1999)           Fewest SO Goals         11 (1998)           Most SO Attempts         46 (1996)           Fewest SO Attempts         25 (1998)           Most SO Goals Allowed         23 (1996)           Fewest SO Goals Allowed         6, twice (1997, 1999)           Most SO Attempts Against         48 (1996)           Fewest SO Attempts Against         48 (1996)           Most Consecutive Games Going to a SO         5 (6/1/96 @ S.J. to 6/27/96 @ N.E.)           Most Consecutive Games Without a SO         9 (5/22/97 @ K.C. to 7/20/97 vs. N.E.)           Most Consecutive SO Wins         3 (5/29/99 vs. L.A. to 6/30/99 vs. S.J.)	Fewest Ejections by Opponent	1 (2005)
Most SO Games       10 (1999)         Fewest SO Games       5 (1998)         Longest SO       9 rounds, twice (last: 8/14/96 @ DAL)         Most SO Gools       20 (1999)         Fewest SO Gools       11 (1998)         Most SO Gols       46 (1996)         Fewest SO Attempts       25 (1998)         Most SO Gools Allowed       23 (1996)         Fewest SO Goals Allowed       6, twice (1997, 1999)         Most SO Gools Alloweds       48 (1996)         Fewest SO Hatempts Against       48 (1996)         Fewest SO Attempts Against       24 (1998)         Most Consecutive Games Going to a SO       5 (6/1/96 @ S.). to 6/27/96 @ N.E.         Most Consecutive Games Without a SO       9 (5/22/97 @ K.C. to 7/20/97 vs. N.E.)         Most Consecutive SO Wins       3 (5/29/99 vs. L.A to 6/30/99 vs. S.)	Most Games between Ejections	49 (0/0/96 VS. IN.E. 10 4/ 13/00 @ IN.T.)
Fewest SO Games         5 [1998]           Longest SO         9 rounds, twice (last: 8/14/96 @ DAL)           Most SO Goals         20 [1999]           Fewest SO Goals         11 [1998]           Most SO Attempts         46 [1996]           Fewest SO Attempts         23 [1998]           Fewest SO Goals Allowed         23 [1996]           Fewest SO Goals Allowed         6, [1997], 1999           Most SO Attempts Against         48 [1996]           Fewest SO Attempts Against         24 [1998]           Most Consecutive Games Going to a SO         5 [6/1/96 @ S.J. to 6/27/96 @ N.E.]           Most Consecutive Games Without a SO         9 [5/22/97 @ K.C. to 7/20/97 vs. N.E.]           Most Consecutive SO Wins         3 [5/29/99 vs. L.A to 6/30/99 vs. S.J. to 6/39/99 vs. S.J. to 6/30/99 vs. S.J. to 6		
Longest SO         9 rounds, twice (last: 8/14/96 @ DAL)           Most SO Gools         20 (1999)           Fewest SO Gools         11 (1998)           Most SO Attempts         46 (1996)           Fewest SO Attempts         25 (1998)           Most SO Gools Allowed         23 (1996)           Fewest SO Gools Allowed         6, twice (1997, 1999)           Most SO Attempts Against         24 (1998)           Fewest SO Attempts Against         24 (1998)           Most Consecutive Games Soing to a SO         5 (6/1/96 @ S.J. to 6/27/96 @ N.E.)           Most Consecutive Games Without a SO         9 (5/22/97 @ K.C. to 7/20/97 vs. N.E.)           Most Consecutive SO Wins         3 (5/29/99 vs. L.A to 6/30/99 vs. S.J. to 6/		
Most SO Goals     20 (1999)       Fewest SO Goals     11 (1998)       Most SO Attempts     46 (1996)       Fewest SO Attempts     25 (1998)       Most SO Goals Allowed     23 (1996)       Fewest SO Goals Allowed     6, twice (1997, 1999)       Most SO Goals Allowed     48 (1996)       Fewest SO Hatempts Against     48 (1996)       Fewest SO Attempts Against     24 (1998)       Most Consecutive Games Going to a SO     5 (6/1/96 @ SJ. to 6/27/96 @ N.E.)       Most Consecutive Games Without a SO     9 (5/22/97 @ K.C. to 7/20/97 vs. N.E.)       Most Consecutive SO Wins     3 (5/29/99 vs. L.A to 6/30/99) vs. S.J.)	Fewest SO Games	
Fewest SO Goals     11 (1998)       Most SO Attempts     46 (1996)       Fewest SO Attempts     25 (1998)       Most SO Goals Allowed     23 (1996)       Fewest SO Goals Allowed     6, twice (1997, 1999)       Most SO Attempts Against     48 (1996)       Fewest SO Attempts Against     24 (1998)       Most Consecutive Games Soing to a SO     5 (6/1/96 @ S.J. to 6/27/96 @ N.E.)       Most Consecutive Games Without a SO     9 (5/22/97 @ K.C. to 7/20/97 vs. N.E.)       Most Consecutive SO Wins     3 (5/29/99 vs. L.A to 6/30/99 vs. S.J.)		
Most SO Attempts     46 [1996]       Fewest SO Attempts     25 [1998]       Most SO Gools Allowed     23 [1996]       Fewest SO Goals Allowed     6, twice [1997, 1999]       Most SO Gools Allowed     48 [1996]       Fewest SO Attempts Against     48 [1996]       Fewest SO Attempts Against     24 [1998]       Most Consecutive Games Going to a SO     5 [6/1/96 @ S.l. to 6/27/96 @ N.E.]       Most Consecutive Games Without a SO     9 [5/22/97 @ K.C. to 7/20/97 vs. N.E.]       Most Consecutive SO Wins     3 [5/29/99 vs. LA. to 6/30/99 vs. S.J.]		
Fewest SO Attempts         25 [1998]           Most SO Goals Allowed         23 [1996]           Fewest SO Goals Allowed         6, twice (1997, 1999)           Most SO Attempts Against         48 [1996]           Fewest SO Attempts Against         12 [1998]           Most Consecutive Games Going to a SO         5 [6/1/96 @ S.J. to 6/27/96 @ N.E.]           Most Consecutive Games Without a SO         9 [5/22/97 @ K.C. to 7/20/97 vs. N.E.]           Most Consecutive SO Wins         3 [5/29/99 vs. L.A. to 6/30/99 vs. S.J.)		
Most SO Goals Állowed         23 (1996)           Fewest SO Goals Allowed         6, twice (1997, 1999)           Most SO Attempts Against         48 (1996)           Fewest SO Attempts Against         24 (1998)           Most Consecutive Games Going to a SO         5 (6/1/96 @ S.J. to 6/27/96 @ N.E.)           Most Consecutive Games Without a SO         9 (5/22/97 @ K.C. to 7/20/97 vs. N.E.)           Most Consecutive SO Wins         3 (5/29/99 vs. LA. to 6/30/99 vs. S.J.)		
Fewest SO Goals Allowed         6, twice (1997, 1999)           Most SO Attempts Against         48 (1996)           Fewest SO Hattempts Against         24 (1998)           Most Consecutive Games Going to a SO         5 (6/1/96 @ S.J. to 6/72/96 @ N.E.)           Most Consecutive Games Without a SO         9 (5/22/97 @ K.C. to 7/20/97 vs. N.E.)           Most Consecutive SO Wins         3 (5/29/99 vs. L.A. to 6/30/99 vs. S.J.)		
Most SO Attempts Against.		
Fewest SO Attempts Against		
Most Consecutive Games Going to a SO.         5 (6/1/96 @ S.L.) to 6/27/96 @ N.E.)           Most Consecutive Games Without a SO.         9 (5/22/97 @ K.C. to 7/20/97 vs. N.E.)           Most Consecutive SO Wins         3 (5/29/99 vs. LA to 6/30/99 vs. S.J.)		
Most Consecutive Games Without a SO.         9 [5/22/97 @ K.C. to 7/20/97 vs. N.E.]           Most Consecutive SO Wins         3 [5/29/99 vs. L.A. to 6/30/99 vs. S.J.]		
Most Consecutive SO Wins 3 (5/29/99 vs. L.A. to 6/30/99 vs. S.J.)	Most Consecutive Games Without a SO	9 I5/22/97 @ K.C. to 7/20/97 vs. N.F.I
	Most Consecutive SO Wins	3 (5/29/99 vs. L.A. to 6/30/99 vs. S.I.)

## **REGULAR SEASON INDIVIDUAL RECORDS**

GAME	
Goals	
Most Goals	
Most Goals Against	
Assists	
Most Assists	3. three times (last: Washington 6/24/00 vs. N.F.)
Most Assists Against	
Consecutive Games with an Assist	
Points	
Most Points	
Most Points Against	
Consecutive Games with a Point	
Shots	
Most Shots	10 Cunningham (5/31/03 vs. N.Y.)
Most Shots Against	9. three times (last: Diorkaeff 8/14/05 @ N.Y.)
Those of the Figure 1	,, mod miles (last. 5) states of 14, 65 € 11.1.
Shots on Goal (SOG)	
Most SOG	
Most SOG Against	
n to will one	
Penalty Kicks (PK)	1.50 5 1
Most PK Goals Most PK Goals Against	
Most PK Goals Against  Most PK Attempts	
Most PK Attempts Against.	
Most IX Alicinpis Aguits.	1, 07 miles (idsi. 03cpii 7/ 25/ 10 @ 14.E.)
Blocks	
Most Blocks	
Most Blocks Against	
Fouls Committed (FC)	
Most FC	
Most FC Against	
Fouls Suffered (FS)	
Most FS	9 McBride (4/1/00 vs. CHI)
Most FS Against	
Offsides	
Most Offsides	
Most Offsides Against	6, Thompson (9/30/06 vs. DAL)
e 10 1 cen	
Corner Kicks (CK) Most CK	10 Sahalawa (5/10/00 @ S I )
Most CK Against	
Mosi CK Aguillsi	13, Cooke (7/27/00 @ COL)
Goal Streaks	
Fastest Goal Scored from Opening Kickoff	2', four times (last: Moreno 9/30/07 vs. L.A.)
Fastest Goal Scored from 2nd Half Kickoff	
Fastest Two Goals Scored in a Row	
Fastest Hat Trick (3 goals)	
Fastest Four Goals Scored in a Row	
Most Goals In Consecutive Games	
Consecutive Games with a Goal (one season)	
Consecutive Games with a Goal (over two seasons)	
Games Played Streaks	
Games Played Streaks Most Consecutive Games Played	
Games Played Streaks Most Consecutive Games Played Most Consecutive Games Started	
Most Consecutive Games Played Most Consecutive Games Started	
Most Consecutive Games Played	
Most Consecutive Games Played Most Consecutive Games Started  Youngest Player Records Youngest to Appear in a Game.	
Most Consecutive Games Played Most Consecutive Games Started  Youngest Player Records Youngest to Appear in a Game Youngest Distra d Game	
Most Consecutive Games Played Most Consecutive Games Started  Youngest Player Records Youngest to Appear in a Game. Youngest to Start a Game. Youngest to Score a Goal.	
Most Consecutive Games Played Most Consecutive Games Started  Youngest Player Records Youngest to Appear in a Game Youngest Distra d Game	
Most Consecutive Games Played Most Consecutive Games Started  Youngest Player Records Youngest to Appear in a Game. Youngest to Start a Game. Youngest to Score a Goal. Youngest to Record an Assist	
Most Consecutive Games Played Most Consecutive Games Started  Youngest Player Records Youngest to Appear in a Game. Youngest to Start a Game. Youngest to Score a Goal Youngest to Record an Assist	
Most Consecutive Games Played Most Consecutive Games Started  Youngest Player Records Youngest to Appear in a Game. Youngest to Start a Game. Youngest to Score a Goal. Youngest to Record an Assist  Oldest Player Records Oldest Appear in a Game.	
Most Consecutive Games Played Most Consecutive Games Started  Youngest Player Records Youngest to Appear in a Game. Youngest to Score a Goal. Youngest to Record an Assist  Oldest Player Records Oldest to Start a Game. Oldest to Start a Game. Oldest to Start a Game. Oldest o Start a Game. Oldest o Start a Game. Oldest o Start a Game.	
Most Consecutive Games Played Most Consecutive Games Started  Youngest Player Records  Youngest to Appear in a Game. Youngest to Score a Goal. Youngest to Record an Assist  Oldest Player Records Oldest to Appear in a Game.	



GOALKEEPING	
Shots On Goal Faced (SF)	14 D 1 4 1/5/00 @ D C )
Most SF	
Most SF - Opponent	
Fewest SF	
Fewest SF - Opponent	
Saves	
Most Saves	
Most Saves-Opponent	
Fewest Saves	
Fewest Saves-Opponent	
C-1-1 /P1 (C /P) (1004 2004)	
Catches/Punches (C/P) (1996-2004)	1/ 0 1/7/20/01/02/01
Most C/P	
Most C/P- Opponent	
Goals Against (GA)	
Most GA	6 Ochanivi 15/2/06 @ V C )
Most GA-Opponent	
Fewest GA	
Fewest GA-Opponent	
Penalty Kick (PK) Goals Allowed	
	0.5: 1.1/7/00/07 @ 0.61
Most PK Goals Allowed	
Most PK Goals Allowed-Opponent.	
Penalty Kick (PK) Attempts Faced	
Most PK Attempts Faced	2 throatimes (last: Rusch 6/6/04 @ NLE)
Most PK Attempts Faced-Opponent	
Shootout (SO) Goals (1996-99)	
Most SO Goals Allowed	4 five times (last: Sommer 7/3/98 @ S I )
Most SO Goals Allowed-Opponent	
Fewest SO Goals Allowed.	
Fewest SO Goals Allowed-Opponent	
rewest 30 Godis Allowed-Opponent	
Shootout (SO) Attempts Faced (1996-99)	
Most SO Attempts Faced	Q twice (last: Friedal 8/14/06 @ DAI)
Most SO Attempts Faced-Opponent	
Fewest SO Attempts Faced	
Fewest SO Attempts Faced-Opponent	3, three times (last: Garlick 8/22/99 vs. 1.B.)
Youngest Player Records	
Youngest to Appear in a Game.	Napoleon (21 vrs 253 days) 4/28/99 @ K C
Youngest to Start a Game	
Youngest to Record a Shutout	Nanalaga (22 yrs., 40 ddys) 10/3/99 @ MIA
Youngest to Record a Win	
Oldest Player Records	
Oldest to Appear in a Game	Dougharty (33 yrs 270 days) 8/4/01 @ V C
Oldest to Start a Game	
Oldest to Record a Shutout	
Oldest to Record a Win	Dougnerry (33 yrs., 2/0 days) 8/4/01 @ K.C.

CE	ACON		Game-Winning Assists
	ASON		1. Guillermo B. Schelo
	ies Played		John Wilmar Perez.
1.	Simon Elliott	2005	Simon Elliott
	Brian Maisonneuve 32	1997	Robert Warzycha
3.	Mike Lapper31	1999	
	Mike Clark31	1997	Robbie Rogers
	Robert Warzycha31	1997	B I WILCI
	Janusz Michallik31	1996	Penalty-Kick Goals
			1. Guillermo B. Schelo
Gan	ies Started		<ol><li>Guillermo B. Schelo</li></ol>
	Simon Elliott32	2005	Ross Paule
2	Robert Warzycha31	1997	4. Brian McBride
	William Hesmer30	2010	Jeff Cunningham
D.:	CII		Sebastian Rozental
DII	an Carroll	2008	Guillermo B. Schelo
	Eddie Gaven30	2006	Comornio B. Conoro
	Chad Marshall 30	2005	Penalty-Kick Attempts
	John Wilmar Perez30	2000	
	Mike Clark30	1999	<ol> <li>Guillermo B. Schelo</li> <li>Guillermo B. Schelo</li> </ol>
	Mike Lapper30	1999	
	Mike Clark30	1998	Brian McBride
	Brian Maisonneuve 30	1997	Ross Paule
			<ol><li>Brian McBride</li></ol>
Min	utes Played		Doctor Khumalo
1	Simon Elliott 2,880	2005	Jeff Cunningham
	Brian Maisonneuve 2,734	1997	Blocks
	Robert Warzycha 2,720	1997	Chad Marshall
	Mike Lapper	1999	Robin Fraser
5.	William Hesmer 2,695	2010	
			Mike Lapper
Goa			4. Koberi Warzycha
1.	Stern John 26	1998	Mark Watson
	Stern John 18	1999	Todd Yeagley
	Brian McBride 17	1996	Todd Yeagley
	Jeff Cunningham 16	2002	Mike Clark
5	Dante Washington 15	2000	Robert Warzycha
٥.	Danie Trasmigioni	2000	Mike Clark
Hat	Tricks		
		1998	Fouls Committed
٦.	Stern John		1. Brian Maisonneuve
۷.	Stern John	1999	2. Brian Maisonneuve
٥.	Brian Maisonneuve1	1996	Stern John
	Dante Washington1	2001	4. Mike Clark
	Ross Paule1	2004	Brian Maisonneuve
			J. Difuli Muisoilleuve.
	r-Goal Games		Caule Cuffered
	r-Goal Games Edson Buddle1	2004	Fouls Suffered
		2004	1. Alejandro Moreno
	Edson Buddle 1	2004	Alejandro Moreno     Kyle Martino
1. Assi	Edson Buddle 1	2004	Alejandro Moreno     Kyle Martino     Kyle Martino
Assi	Edson Buddle 1  ists  Guillermo B. Schelotto 19	2008	Alejandro Moreno     Kyle Martino     Kyle Martino     Brian McBride
1. Assi 1. 2.	Edson Buddle	2008 2001	Alejandro Moreno     Kyle Martino     Kyle Martino
1. Assi 1. 2.	Edson Buddle	2008 2001 2001	Alejandro Moreno     Kyle Martino     Kyle Martino     Brian McBride     Kyle Martino
1. Assi 1. 2. 3.	Edson Buddle     1       sts     19       Guillermo B. Schelotto     19       John Wilmar Perez     15       Jeff Cunningham     13       Robert Warzycha     13	2008 2001 2001 2000	Alejandro Moreno     Kyle Martino     Kyle Martino     Kyle Martino     Kyle Martino     Kyle Martino     Kyle Martino
1. Assi 1. 2. 3.	Edson Buddle     1       ists     Guillermo B. Schelotto     19       John Wilmar Perez     15       Jeff Cunningham     13       Robert Warzycha     13       Robert Warzycha     12	2008 2001 2001 2000 1999	Alejandro Moreno     Kyle Martino     Kyle Martino     Kyle Martino     Kyle Martino     Kyle Martino     Kyle Martino
1. Assi 1. 2. 3.	Edson Buddle     1       sts     19       Guillermo B. Schelotto     19       John Wilmar Perez     15       Jeff Cunningham     13       Robert Warzycha     13	2008 2001 2001 2000	Alejandro Moreno     Kyle Martino     Kyle Martino     Brian McBride     Kyle Martino     Indian McBride     Moreno
1. Assi 1. 2. 3.	Edson Buddle     1       sts     Guillermo B. Schelotto     19       John Wilmar Perez     15       Jeff Cunningham     13       Robert Warzycha     13       Robert Warzycha     12       Andy Williams     12	2008 2001 2001 2000 1999	Alejandro Moreno     Kyle Martino     Kyle Martino     Kyle Martino     Brian McBride     Kyle Martino  Offsides     Jeff Cunningham  Stern John
1. Assi 1. 2. 3. 5. Poir	Edson Buddle	2008 2001 2001 2000 1999 1998	Alejandro Moreno     Kyle Martino     Kyle Martino     Brian McBride     Kyle Martino      Glisher     Serri John     Serri John     Serri John
1. Assi 1. 2. 3. 5. Poir 1.	Edson Buddle	2008 2001 2001 2000 1999 1998	Alejandro Moreno     Kyle Martino     Kyle Martino     Brian McBride     Kyle Martino     Brian McBride     Kyle Martino     Style Martino     Style Martino     Stern John     Alejandro Moreno     Alejandro Moreno
1. Assi 1. 2. 3. 5. Point 1. 2.	Edson Buddle     1       sts     Guillermo B. Schelotto     19       John Wilmar Perez     15       Jeff Cunningham     13       Robert Warzycha     13       Robert Warzycha     12       Andy Williams     12       sts     57       Dante Washington     39	2008 2001 2001 2000 1999 1998	Alejandro Moreno     Kyle Martino     Kyle Martino     Brian McBride     Kyle Martino      Glisher     Serri John     Serri John     Serri John
1. Assi 1. 2. 3. 5. Poir 1. 2. 3.	Edson Buddle	2008 2001 2001 2000 1999 1998 1998	Alejandro Moreno.     Kyle Martino     Kyle Martino     Brian McBride     Kyle Martino     Brian McBride     Kyle Martino      Wisides     I. Jeff Cunningham     Stern John     Stern John     Alejandro Moreno     Pete Marino
1. Assi 1. 2. 3. 5. Poir 1. 2. 3.	Edson Buddle     1       sts     Guillermo B. Schelotto     19       John Wilmar Perez     15       Jeff Cunningham     13       Robert Warzycha     13       Robert Warzycha     12       Andy Williams     12       sts     57       Dante Washington     39	2008 2001 2001 2000 1999 1998	Alejandro Moreno     Kyle Martino     Syle Martino     Brian McBride     Kyle Martino     Syle Martino
1. Assi 1. 2. 3. 5. Poir 1. 2. 3.	Edson Buddle	2008 2001 2001 2000 1999 1998 1998	Alejandro Moreno.     Kyle Martino
1. Assi 1. 2. 3. 5. Poir 1. 2. 3.	Edson Buddle	2008 2001 2001 2000 1999 1998 2000 1998 2000	Alejandro Moreno     Kyle Martino     Stern John     Stern John     Alejandro Moreno     Pete Marino     Corner Kicks     Guillermo B. Schelott     Guillermo B. Schelott
1. Assi 1. 2. 3. 5. Point 1. 2. 3. 4.	Edson Buddle     1       sts     Guillermo B. Schelotto     19       John Wilmar Perez     15       Jeff Cunningham     13       Robert Warzycha     12       Andy Williams     12       sts     57       Dante Washington     39       Stern John     38       Jeff Cunningham     37       Brian McBride     37	2008 2001 2001 2000 1999 1998 2000 1998 2000	Alejandro Moreno.     Kyle Martino
1. Assi 1. 2. 3. 5. Point 1. 2. 3. 4.	Edson Buddle     1       sts     Guillermo B. Schelotto     19       John Wilmar Perez     15       Jeff Cunningham     13       Robert Warzycha     12       Andy Williams     12       sts     57       Dante Washington     39       Stern John     38       Jeff Cunningham     37       Brian McBride     37	2008 2001 2001 2000 1999 1998 1998 2000 1999 2002 1996	Alejandro Moreno     Kyle Martino     Kyle Martino     Kyle Martino     Brian McBride     Style Martino     Style Martino     Style Martino     Style Martino      Style Martino      Stern John     Alejandro Moreno     Pete Marino      Corner Kicks     Guillermo B. Schelott     Robert Warzycha     Robert Warzycha
1. Assi 1. 2. 3. 5. Poir 1. 2. 3. 4.	Edson Buddle     1       sts     Guillermo B. Schelotto     19       John Wilmar Perez     15       Jeff Cunningham     13       Robert Warzycha     12       Andy Williams     12       Its     57       Dante Washington     39       Stern John     38       Jeff Cunningham     37       Brian McBride     37	2008 2001 2001 2000 1999 1998 2000 1998 2000	Alejandro Moreno.     Kyle Martino
1. Assi 1. 2. 3. 5. Poir 1. 2. 3. 4. Sho	Edson Buddle         1           sts         Guillermo B. Schelotto         19           John Wilmar Perez         15           Jeff Cunningham         13           Robert Warzycha         13           Robert Warzycha         12           Andy Williams         12           Its         Stern John           Stern John         39           Stern John         38           Jeff Cunningham         37           Brian McBride         37           Stern John         116           Stern John         104           Stern John         104	2008 2001 2001 2000 1999 1998 1998 2000 1999 2002 1996	Alejandro Moreno.     Kyle Martino
1. Assi 1. 2. 3. 5. Poir 1. 2. 3. 4. Sho 1. 2. 3.	Edson Buddle         1           sts         Guillermo B. Schelotto         19           John Wilmar Perez         15           Jeff Cunningham         13           Robert Warzycha         12           Andy Williams         12           Its         57           Stern John         57           Dante Washington         39           Stern John         38           Jeff Cunningham         37           Is         Stern John           Stern John         116           Stern John         104           Robert Warzycha         92	2008 2001 2001 2000 1999 1998 1998 2000 1999 2002 1996	Alejandro Moreno     Kyle Martino     Setern John     Alejandro Moreno     Pete Martino     Corner Kicks     Guillermo B. Schelott     Robert Warzycha     Kobert Warzycha     Robert Warzycha     Robert Warzycha Coutions (Yellow Cards)
1. Assi 1. 2. 3. 5. Poir 1. 2. 3. 4. Sho 1. 2. 3.	Edson Buddle         1           sts         Guillermo B. Schelotto         19           John Wilmar Perez         15           Jeff Cunningham         13           Robert Warzycha         12           Andy Williams         12           Its         Stern John         57           Dante Washington         39           Stern John         38           Jeff Cunningham         37           Brian McBride         37           Is         Stern John           Stern John         116           Stern John         104           Robert Warzycha         92           Jonte Washington         80	2008 2001 2001 2000 1999 1998 1998 2000 1999 2002 1996	Alejandro Moreno     Kyle Martino     Setern John     Alejandro Moreno     Pete Martino     Corner Kicks     Guillermo B. Schelott     Robert Warzycha     Kobert Warzycha     Robert Warzycha     Robert Warzycha Coutions (Yellow Cards)
1. Assi 1. 2. 3. 5. Poir 1. 2. 3. 4. Sho 1. 2. 3.	Edson Buddle         1           sts         Guillermo B. Schelotto         19           John Wilmar Perez         15           Jeff Cunningham         13           Robert Warzycha         12           Andy Williams         12           Its         57           Stern John         57           Dante Washington         39           Stern John         38           Jeff Cunningham         37           Is         Stern John           Stern John         116           Stern John         104           Robert Warzycha         92	2008 2001 2001 2000 1999 1998 1998 2000 1999 2002 1996	Alejandro Moreno.     Kyle Martino
1. Assi 1. 2. 3. 5. Point 1. 2. 3. 4. Sho 1. 2. 3. 4.	Edson Buddle	2008 2001 2001 2000 1999 1998 1998 2000 1999 2002 1996	Alejandro Moreno.     Kyle Martino     Kyle Martino     Brian McBride     Brian McBride     Style Martino     Brian McBride     Style Martino     Style Martino     Style Martino     Stern John     Alejandro Moreno.     Pete Marino     Corner Kicke     Guillermo B. Schelott     Guillermo B. Schelott     Guillermo B. Schelott     Robert Warzycha     Robert Warzycha     Robert Warzycha     Robert Warzycha     Robert Warzycha     Trankie Hejduk     Trankie Hejduk     Adam Moffatt     Adam Moffatt
1. Assi 1. 2. 3. 5. Point 1. 2. 3. 4. Sho 1. 2. 3. 4.	Edson Buddle	2008 2001 2001 2000 1999 1998 1998 2000 1999 2002 1996	Alejandro Moreno.     Kyle Martino     Kyle Martino     Kyle Martino     Kyle Martino     Brian McBride     Kyle Martino     Workino     Medicale     Jeff Cunningham     Stern John     Alejandro Moreno     Pete Marino  Corner Kicks     Guillermo B. Schelott     Robert Warzycha
1. Assi 1. 2. 3. 5. Poir 1. 2. 3. 4. Sho 1. 2. 3. 4.	Edson Buddle	2008 2001 2001 2000 1999 1998 1998 2000 1999 2002 1996 1998 1999 1997 2000 1998	Alejandro Moreno.     Kyle Martino     Kyle Martino     Kyle Martino     Kyle Martino     Brian McBride     Style Martino     Wisher Martino     Style Martino     Wisher Martino     Stern John     Alejandro Moreno.     Pete Marino     Grene Kicks     Guillermo B. Schelott     Guillermo B. Schelott     Robert Warzycha.     Robert Warzycha     Robert Warzycha
1. Assis 1. 2. 3. 5. Point 1. 2. 3. 4. Sho 1. 2. 3. 4. Sho 1. 2. 3. 4.	Sts   Guillermo B. Schelotto   19	2008 2001 2001 2000 1999 1998 1998 2000 1999 2002 1996	Alejandro Moreno.     Kyle Martino     Kyle Martino     Kyle Martino     Kyle Martino     Brian McBride     Kyle Martino     Workino     Medicale     Jeff Cunningham     Stern John     Alejandro Moreno     Pete Marino  Corner Kicks     Guillermo B. Schelott     Robert Warzycha
1. Assi 1. 2. 3. 5. Poir 1. 2. 3. 4. Sho 1. 2. 3. 4. Sho 1. 2. 3. 4.	Edson Buddle         1           sts         Guillermo B. Schelotto         19           John Wilmar Perez         15           Jeff Cunningham         13           Robert Warzycha         12           Andy Williams         12           Its         57           Dante Washington         39           Stern John         38           Jeff Cunningham         37           Brian McBride         37           Its         35           Stern John         116           Stern John         104           Robert Warzycha         92           Dante Washington         80           Brian McBride         80           Stern John         47           Brian McBride         46           Stern John         47           Brian McBride         46	2008 2001 2001 2000 1999 1998 2000 1999 2002 1996 1996 1998 1997 2000 1999 1997 2000 1998	Alejandro Moreno.     Kyle Martino     Kyle Martino     Kyle Martino     Kyle Martino     Kyle Martino     Kyle Martino     Style Martino     Style Martino     Style Martino     Stern John     Stern John     Alejandro Moreno     Pete Marino  Corner Kicks     Guillermo B. Schelott     Robert Warzycha     Robert Warzycha
1. Assi 1. 2. 3. 5. Poir 1. 2. 3. 4. Sho 1. 2. 3. 4. 4.	Edson Buddle	2008 2001 2001 2000 1998 1998 1998 2000 1999 2002 1996 1998 1999 2000 1998	Alejandro Moreno.     Kyle Martino     Kyle Martino     Brian McBride     Brian McBride     Style Martino     Brian McBride     Style Martino     Style Martino     Style Martino     Stern John     Alejandro Moreno.     Pete Marino     Guner Kicks     Guillermo B. Schelott     Guillermo B. Schelott     Robert Warzycha     Robert Warzycha
1. Assi 1. 2. 3. 5. Poir 1. 2. 3. 4. Sho 1. 2. 3. 4. 4.	Edson Buddle         1           sts         Guillermo B. Schelotto         19           John Wilmar Perez         15           Jeff Cunningham         13           Robert Warzycha         12           Andy Williams         12           Its         57           Dante Washington         39           Stern John         38           Jeff Cunningham         37           Brian McBride         37           Its         35           Stern John         116           Stern John         104           Robert Warzycha         92           Dante Washington         80           Brian McBride         80           Stern John         47           Brian McBride         46           Stern John         47           Brian McBride         46	2008 2001 2001 2000 1998 1998 1998 2000 1999 2002 1996 1998 1999 2000 1998	Alejandro Moreno.     Kyle Martino     Kyle Martino     Kyle Martino     Kyle Martino     Kyle Martino     Kyle Martino     Style Martino     Western John     Stern John     Alejandro Moreno     Setern John     Mejandro     Media     Setern John     Mejandro     Media     Setern John     Mejandro     Setern John     Setern John     Setern John     Maryon     Setern John     Setern John     Media     Maryon     Setern John     Media     Media     Setern John     Media     Media     Setern John     Media     Media
1. Assi 1. 2. 3. 5. Point 1. 2. 3. 4. Sho 1. 2. 3. 4. Sho 1. 2. 3. 4. 5.	Edson Buddle	2008 2001 2001 2000 1998 1998 1998 2000 1999 2002 1996 1998 1999 2000 1998	Alejandro Moreno.     Kyle Martino     Kyle Martino     Kyle Martino     Kyle Martino     Kyle Martino     Serian McBride     Serian McBride     Serian McBride     Serian McBride     Serian John     Serian John     Alejandro Moreno.     Pete Marino     Corne Kicks     Guillermo B. Schelott     Guillermo B. Schelott     Robert Warzycha.     Robert Warzycha     Serian Martino     Robert Warzycha     Serian Warzycha     Robert Warzycha     Serian Warzycha     Robert Warzycha
1. Assi 1. 2. 3. 5. Point 1. 2. 3. 4. Sho 1. 2. 3. 4. Sho 1. 2. 3. 4. 5.	Edson Buddle	2008 2001 2001 2000 1998 1998 1998 2000 1999 2002 1996 1998 1999 2000 1998	Alejandro Moreno.     Kyle Martino     Kyle Martino     Kyle Martino     Kyle Martino     Brian McBride     Style Martino     Style Martino     Style Martino     Style Martino     Style Martino     Stern John     Alejandro Moreno     Stern John     Malejandro Moreno     Stern John     Stern John     Malejandro Moreno     Stellat Martino     Stellat Martino     Stellat Marzycha     Stellat Marzycha     Stellat Marzycha     Stellat Marzycha     Stellat Marzycha     Stellat Marzycha     Robert Warzycha     Robert Warzycha     Stellat Marzycha
1. Assi 1. 2. 3. 5. Point 1. 2. 3. 4. Sho 1. 2. 3. 4. Sho 1. 2. 3. 4. 5. Gan	Edson Buddle	2008 2001 2001 2000 1998 1998 1998 2000 1999 2002 1996 1998 1999 2000 1998	Alejandro Moreno.     Kyle Martino     Kyle Martino     Kyle Martino     Kyle Martino     Kyle Martino     Kyle Martino     Style Mar
1. Assi 1. 2. 3. 5. Foir 1. 2. 3. 4. Sho 1. 2. 3. 4. 5. Gan 1. 1. 2. 3. 4. 5. Gan 1. 1. 1. 1. 1. 1. 1. 1. 1. 1. 1. 1. 1.	Edson Buddle	2008 2001 2001 2000 1999 1998 1998 2000 1999 2002 1996 1998 1997 2000 1998 1998 1998 1998 1998	Alejandro Moreno.     Kyle Martino     Kyle Martino     Kyle Martino     Kyle Martino     Brian McBride     Style Martino     Style Martino     Style Martino     Style Martino     Style Martino     Stern John     Alejandro Moreno     Stern John     Malejandro Moreno     Stern John     Stern John     Malejandro Moreno     Stellat Martino     Stellat Martino     Stellat Marzycha     Stellat Marzycha     Stellat Marzycha     Stellat Marzycha     Stellat Marzycha     Stellat Marzycha     Robert Warzycha     Robert Warzycha     Stellat Marzycha
1. Assi 1. 2. 3. 5. Foir 1. 2. 3. 4. Sho 1. 2. 3. 4. 5. Gan 1. 1. 2. 3. 4. 5. Gan 1. 1. 1. 1. 1. 1. 1. 1. 1. 1. 1. 1. 1.	Edson Buddle	2008 2001 2001 2000 1999 1998 1998 2000 1999 2002 1996 1998 1997 2000 1998 1998 1998 1998 1999 1997 2000 1998	Alejandro Moreno.     Kyle Martino     Kyle Martino     Kyle Martino     Kyle Martino     Kyle Martino     Style Ma
1. Assi 1. 2. 3. 5. Foir 1. 2. 3. 4. Sho 1. 2. 3. 4. 5. Gan 1. 1. 2. 3. 4. 5. Gan 1. 1. 1. 1. 1. 1. 1. 1. 1. 1. 1. 1. 1.	Step	2008 2001 2001 2000 1999 1998 1998 2000 1999 2002 1996 1998 1997 2000 1998 1997 2000 1998 1999 1997 2000 1999 2000 2002	1. Alejandro Moreno. 2. Kyle Martino. 3. Kyle Martino. 4. Brian McBride. 5. Kyle Martino. Offsides 1. Jeff Cunningham 2. Stern John. 4. Alejandro Moreno. 5. Pete Marino. Corner Kicks 1. Guillermo B. Schelott 2. Guillermo B. Schelott 2. Guillermo B. Schelott 3. Guillermo B. Schelott 4. Robert Warzycha. 4. Robert Warzycha. 5. Robert Warzycha. 1. Frankie Hejduk. 2. Adam Moffatt. Chris Wingert. Chad McCarty. Ricardo Iribarren. Ejections (Red Cards) 1. Danny O'Rourke. Chad McCarty. Tenywa Bonseu. Mike Clark. Joseph Ngwenya. Joseph Ngwenya. Shootout Gadis (1996-99)
1. Assi 1. 2. 3. 5. Point 1. 2. 3. 4. Sho 1. 2. 3. 4. 5. Gan 1. 2. 3. 4. 5.	Edson Buddle	2008 2001 2001 2000 1999 1998 1998 2000 1999 2002 1996 1998 1999 1997 2000 1998 1998 1998 1998 1999 1999 2000 2002	1. Alejandro Moreno. 2. Kyle Martino. 3. Kyle Martino. 4. Brian McBride. 5. Kyle Martino. Offsides 1. Jeff Cunningham 2. Stern John. 4. Alejandro Moreno. 5. Pete Marino. Corner Kicks 1. Guillermo B. Schelott 2. Guillermo B. Schelott 2. Guillermo B. Schelott 3. Guillermo B. Schelott 4. Robert Warzycha. 4. Robert Warzycha. 5. Robert Warzycha. 1. Frankie Hejduk. 2. Adam Moffatt. Chris Wingert. Chad McCarty. Ricardo Iribarren. Ejections (Red Cards) 1. Danny O'Rourke. Chad McCarty. Tenywa Bonseu. Mike Clark. Joseph Ngwenya. Joseph Ngwenya. Shootout Gadis (1996-99)
1. Assi 1. 2. 3. 5. Point 1. 2. 3. 4. Sho 1. 2. 3. 4. 5. Gan 1. 2. 3. 4. 5.	Edson Buddle	2008 2001 2001 2000 1999 1998 2000 1999 2002 1996 1998 1997 2000 1998 1998 1998 1998 1998 1999 2000 1998	Alejandro Moreno.     Kyle Martino     Style Martino     Style Martino     Style Martino     Style Martino     Style Martino     Style Martino     Stern John     Alejandro Moreno     Spete Marino     Stern John     Stern John     Stern John     Malejandro Moreno     Spete Marino     Stellow Marzycha     Skobelott Warzycha     Skobert Warzych
1. Assi 1. 2. 3. 5. Point 1. 2. 3. 4. Sho 1. 2. 3. 4. 5. Gan 1. 2. 3. 4. 5.	Edson Buddle	2008 2001 2001 2000 1999 1998 1998 2000 1999 2002 1996 1998 1997 2000 1998 1998 1998 1998 1998 1998 1998 1	1. Alejandro Moreno. 2. Kyle Martino
1. Assi 1. 2. 3. 5. Point 1. 2. 3. 4. Sho 1. 2. 3. 4. 5. Gan 1. 2. 3. 4. 5.	Edson Buddle	2008 2001 2001 2000 1999 1998 1998 2000 1999 2002 1996 1998 1997 2000 1998 1998 1998 1998 1998 1998 1998 1	1. Alejandro Moreno. 2. Kyle Martino. 3. Kyle Martino. 4. Brian McBride. 5. Kyle Martino. Offsides 1. Jeff Cunningham. 2. Stern John. 4. Alejandro Moreno. 5. Pete Martino. Corner Kicks 1. Guillermo B. Schelott 2. Guillermo B. Schelott Robert Warzycha. 4. Robert Warzycha. 5. Robert Warzycha. 6. Robert Warzycha. 7. Robert Warzycha. 8. Robert Warzycha. 9. Robert Warzycha. 1. Frankie Hejduk. 2. Adam Moffatt. Chris Wingert Chad McCarty. Ricardo Iribarren. Ejections (Red Cards) 1. Danny O'Rourke. Chad McCarty. Tenywa Bonseu. Mike Clark. Joseph Ngwenya. Shootout Gools (1996-99) 1. Pete Marino. 2. Stern John. Marcelo Carrera.
1. Assi 1. 2. 3. 5. Point 1. 2. 3. 4. Sho 1. 2. 3. 4. 5. Gan 1. 2. 3. 4. 5.	Edson Buddle	2008 2001 2001 2000 1999 1998 1998 2000 1999 2002 1996 1998 1997 2000 1998 1998 1998 1998 1998 1998 1998 1	1. Alejandro Moreno. 2. Kyle Martino. 3. Kyle Martino. 4. Brian McBride. 5. Kyle Martino. 0154ides. 1. Jeff Cunningham. 2. Stern John. 4. Alejandro Moreno. 5. Pete Martino. Corner Kids 1. Guillermo B. Schelott Robert Warzycha. 4. Robert Warzycha. 5. Robert Warzycha. 6. Robert Warzycha. 7. Robert Warzycha. 8. Robert Warzycha. 8. Robert Warzycha. 9. Robert Warzycha. 1. Frankie Hejduk. 2. Adam Moffatt. Chris Wingert. Chad McCarty. Ricardo Iribarren . Fjections (Red Cards) 1. Danny O'Rourke. Chad McCarty. Tenywa Bonseu. Mike Clark. Joseph Ngwenya. Shootaut Gauls (1996-99) 1. Pete Marino. 2. Stern John. Marcelo Carrera. 4. Jeff Cunningham.
1. Assi 1. 2. 3. 5. Point 1. 2. 3. 4. Sho 1. 2. 3. 4. 5. Gan 1. 2. 3. 4. 5.	Edson Buddle	2008 2001 2001 2000 1999 1998 1998 2000 1999 2002 1996 1998 1997 2000 1998 1998 1998 1998 1998 1998 1998 1	1. Alejandro Moreno. 2. Kyle Martino. 3. Kyle Martino. 4. Brian McBride. 5. Kyle Martino. Offsides 1. Jeff Cunningham. 2. Stern John. 3. Stern John. 4. Alejandro Moreno. 5. Pete Martino. Corner Kicks 1. Guillermo B. Schelott 2. Abert Warzycha. 5. Robert Warzycha. Coutiens (Yellow Cards) 1. Frankie Heijduk. 2. Adam Moffatt. Chris Wingert Chad McCarty. Ricardo Iribarren Ejections (Red Cards) 1. Danny O'Rourke. Chad McCarty. Tenywa Bonseu. Mike Clark. Joseph Ngwenya. Shootout Gouls (1996-99) 1. Pete Marino. 2. Stern John. Marcelo Carrera. 4. Jeff Cunningham.
1. Assi 1. 2. 3. 5. Point 1. 2. 3. 4. Sho 1. 2. 3. 4. 5. Gan 1. 2. 3. 4. 5.	Edson Buddle	2008 2001 2001 2000 1999 1998 1998 2000 1999 2002 1996 1998 1997 2000 1998 1998 1998 1998 1998 1998 1998 1	1. Alejandro Moreno. 2. Kyle Martino. 3. Kyle Martino. 4. Brian McBride. 5. Kyle Martino. 0154ides. 1. Jeff Cunningham. 2. Stern John. 4. Alejandro Moreno. 5. Pete Martino. Corner Kids 1. Guillermo B. Schelott Robert Warzycha. 4. Robert Warzycha. 5. Robert Warzycha. 6. Robert Warzycha. 7. Robert Warzycha. 8. Robert Warzycha. 8. Robert Warzycha. 9. Robert Warzycha. 1. Frankie Hejduk. 2. Adam Moffatt. Chris Wingert. Chad McCarty. Ricardo Iribarren . Fjections (Red Cards) 1. Danny O'Rourke. Chad McCarty. Tenywa Bonseu. Mike Clark. Joseph Ngwenya. Shootaut Gauls (1996-99) 1. Pete Marino. 2. Stern John. Marcelo Carrera. 4. Jeff Cunningham.

	- Window Andrew	
Gan	ne-Winning Assists Guillarma B. Scholatta 5	2008
1.	John Wilmar Perez 5	2008
	Simon Elliott	2004
3.	Guillermo B. Schelotto         5           John Wilmar Perez         5           Simon Elliott         5           Robert Warzycha         4	1998
	Robbie Rogers 4	2009
Pen	alty-Kick Goals	0016
1.	Guillermo B. Schelotto 5 Guillermo B. Schelotto 4	2010
2.	Guillermo B. Schelotto 4	2008 2004
4.	Ross Paule 4 Brian McBride 3	1004
-	Jett Cunningham3	2004
	Sebastian Rozental	2006
	Guillermo B. Schelotto 3	2009
ren	alty-Kick Attempts Guillarma B. Scholatta	2010
2.	Guillermo B. Schelotto 6 Guillermo B. Schelotto 4	2008
۷.	Brian McBride	1996
	Ross Paule 4	2004
5.	Brian McBride 3	1998
	Doctor Khumalo 3	1996
	Jeff Cunningham3	2004
Dla	de .	
Bloo		2004
2.	Robin Fraser 4	2004
-	Mike Lapper4	1999
4.	Robert Warzycha3	1996
	Mark Watson3	1996
	lodd Yeagley3	1996 1999
	Chad Marshall         5           Robin Fraser         4           Mike Lapper         4           Robert Warzycha         3           Mark Watson         3           Todd Yeagley         3           Todd Yeagley         3           Mike Clark         3           Robert Warzycha         3	1999
	Robert Warzycha 3	2000
	Robert Warzycha 3 Mike Clark 3	2000
Fou	ls Committed	
1.	Brian Maisonneuve	2001 2003
2.	Brian Maisonneuve 55	2003
1	### ### ### ### ### ### ### ### ### ##	1998 1999
4.	Brian Maisonneuve 52	1999
٥.	J. G. I PHOISOINIEUVE JZ	.,,,
	ls Suffered	
1.	Alejandro Moreno 86	2007 2004
2	Vida Martina 04	2004
3.	Kyle Martino	2003
4.	Kyle Martino         84           Kyle Martino         79           Brian McBride         78           Kyle Martino         77	2003 2005
J.	Nyle Mullino//	2003
Off	sides	
1	Jeff Cuppingham 40	2002
2.	Stern John 39	1998
3.	Stern John         39           Stern John         37           Alejandro Moreno         31	1999
4. 5.	Alejandro Moreno	2007 1997
J.	1 ele /viulillo	177/
Cor	ner Kicks	
1.	Guillermo B. Schelotto127	2010
2.	Robert Warzycha 105 Robert Warzycha 98 Robert Warzycha 98 Robert Warzycha 98	2008
,	Robert Warzycha126	2000
4.	Robert Warzycha 105	1999 1997
٥.	Robert Warzycha98	1997
	tions (Yellow Cards)	
1	Frankie Heiduk 9	2008
2.	Adam Moffatt8	2010
	Chris Wingert 8	2005 2002
	Adam Moffatt.         8           Chris Wingert         8           Chad McCarty         8           Ricardo Iribarren         8	2002
	Kicardo Iribarren 8	1998
Fier	tions (Red Cards)	
1.	tions (Red Cards) Danny O'Rourke2	2010
	Chad McCarty2	2002
	Tenywa Bonseu 2	2001
	Chad McCarty   2	1996
	Joseph Ngwenya2	2006
cL.		
00د ا	otout Goals (1996-99)	1997
2	Stern John 5	1997
-	Marcelo Carrera 5	1996
4.	Pete Marino         6           Stern John         5           Marcelo Carrera         5           Jeff Cunningham         4	1999
5	Datas Made Datala 2	1000

(1996-99)	1000
1. Stern John 10	1999
2. Jeff Cunningham7	1999
Pete Marino7	1997
Pete Marino	1996
Billy Thompson 7	1996
, , , , , , , , , , , , , , , , , , , ,	
CEACON	
SEASON	
GOALKEEPING	
Games Played	
1. Mark Dougherty31	1999
2. William Hesmer30	2010
3. William Hesmer	2008
Brad Friedel	1997
Jon Busch	2004
Games Started	
1. Mark Dougherty31	1999
2. William Hesmer	2010
3. William Hesmer	2008
Brad Friedel 29 Jon Busch 29	1997
Ion Busch 29	2004
JOH BUSCH27	2004
Minutes Played	
	1999
1. Mark Dougherty2,745	
2. William Hesmer 2,695	2010
3. William Hesmer2,610	2008
Jon Busch2,610	2004
5. Brad Friedel 2,609	1997
Shots on Goal	
1. Brad Friedel181	1997
2. Tom Presthus178	2001
2. Tom Presthus       178         3. Mark Dougherty       170         4. Jon Busch       169         5. Mark Dougherty       152	2000
4. Jon Busch	2004
5. Mark Dougherty152	1999
o. man boognon,	
Saves	
1. Tom Presthus136	2001
1. Tom Freshios	2001
2. Jon Busch	1997
3. Brad Friedel	
4. Mark Dougherty	2000
5. Mark Dougherty 106	1999
Juergen Sommer 106	1998
Catches/Punches (1996-2004)	
1. Jon Busch       124         2. Mark Dougherty       104         Brad Friedel       104	2004
2. Mark Dougherty 104	1999
Brad Friedel 104	1997
4. Juergen Sommer	1998
5. Jon Busch	2003
Goals Against	
Mark Dougherty46	2000
2 Ion Busch 35	2003
2. Jon Busch	2003
2. Jon Busch	2001
Jon Busch	2001 1999
Jon Busch	2001 1999 1998
2. Jon Busch	2001 1999
2. Jon Busch     35       Tom Presthus     35       Mark Dougherty     35       Juergen Sommer     35       Brad Friedel     35	2001 1999 1998
2. Jon Busch	2001 1999 1998 1997
2. Jon Busch	2001 1999 1998 1997
Z. Jon Busch	2001 1999 1998 1997 2009 2004
2. Jon Busch	2001 1999 1998 1997 2009 2004 2002
2. Jon Busch     35       Tom Presthus     35       Mark Dougherty     35       Juergen Sommer     35       Brad Friedel     35       Lowest GAA (goals-against average)     1       Milliam Hesmer     0.95       2. Jon Busch     1.07       3. Jon Busch     1.09       4. William Hesmer     1.10	2001 1999 1998 1997 2009 2004 2002 2010
2. Jon Busch	2001 1999 1998 1997 2009 2004 2002
2. Jon Busch     35       Tom Presthus     35       Mark Dougherty     35       Juergen Sommer     35       Brad Friedel     35       Lowest GAA (goals-against average)     1       1. William Hesmer     0.95       2. Jon Busch     1.07       3. Jon Busch     1.09       4. William Hesmer     1.10       5. Jonny Walker     1.13	2001 1999 1998 1997 2009 2004 2002 2010
2. Jon Busch	2001 1999 1998 1997 2009 2004 2002 2010
2. Jon Busch	2001 1999 1998 1997 2009 2004 2002 2010 2005
2. Jon Busch	2001 1999 1998 1997 2009 2004 2002 2010 2005 2002 2000 2006 2008
2. Jon Busch	2001 1999 1998 1997 2009 2004 2002 2010 2005 2006 2008 2009 2009 2005
2. Jon Busch	2001 1999 1998 1997 2009 2004 2002 2010 2005 2002 2000 2006 2008 2009

Shootout Attempts



Wins		Goals		Game-Winning Assists	
Mark Dougherty	18 1999	Brian McBride	62	Robert Warzycha	1
William Hesmer		Jeff Cunningham		Jeff Cunningham	
3. Jon Busch		3. Stern John		3. Brian McBride	
4. William Hesmer		4. Edson Buddle	42	4. Eddie Gaven	1
Brad Friedel		<ol><li>Guillermo Barros Schelotto</li></ol>		Guillermo Barros Schelotto	
		6. Dante Washington		6. Simon Elliott	
Losses		7. Brian Maisonneuve	23	Brian Maisonneuve	
1. Brad Friedel	15 1997	8. Eddie Gaven	21	8. John Wilmar Perez	
2. Mark Dougherty	/12 2000	9. Alejandro Moreno	20	Brian West	
Mark Dougherty	/12 1999	10. Pete Marino	19	10. Robbie Rogers	
4. Juergen Sommer	r 10 1998	Robert Warzycha	19	Andy Williams	
Bo Oshoniyi	10 1996			Frankie Hejduk	
		Four-Goal Games			
Shutouts		Edson Buddle	1	Penalty Kick Goals	
<ol> <li>William Hesmer</li> </ol>				Brian McBride	
<ol><li>William Hesmer</li></ol>		Hat Tricks		<ol><li>Guillermo Barros Schelotto</li></ol>	
	10 2004	1. Stern John		Jeff Cunningham	
	8 1997	Brian Maisonneuve		4. Ross Paule	
William Hesmer	8 2009	Ross Paule		5. Sebastian Rozental	
al		Dante Washington	I	6. Kyle Martino	
Shootout Winning %				Robert Warzycha	
(1996-99)		Multi-Goal Games	10	Doctor Khumalo	
2 5 110	Rec. %	1. Stern John		9. 8 tied with 1	
1. D. Winner	3-1 75 1996	Jeff Cunningham		n to will be a	
2. M. Dougherty	6-4 60 1999	Brian McBride		Penalty Kick Attempts	
3. B. Friedel	2-4 33 1997	Edson Buddle		Guillermo Barros Schelotto	
Character C. Of		5. Dante Washington		2. Brian McBride	
Shootout Save %		6. Guillermo Barros Schelotto		3. Jeff Cunningham	
(1996-99)	Cla /Att 0/	7. Robbie Rogers		4. Ross Paule	
1. D. Winner	<b>Gls./Att.</b> % 8/2264 1996	8. Brian West 9. 14 tied with 1	Z	5. Kyle Martino	
		9. 14 fled with 1		Sebastian Rozental	
<ol> <li>M. Dougherty</li> <li>B. Friedel</li> </ol>		Australia		Eddie Gaven	
		Assists	41	8. Robert Warzycha	
4. M. Dougherty		1. Robert Warzycha	01	Doctor Khumalo Pete Marino	
5. B. Oshoniyi	13/17 24 1996	Brian McBride     Jeff Cunningham	43	Stern John	
		Guillermo Barros Schelotto		Siem John	
CAREER		Brian Maisonneuve		Blocks	
Games Played		Brian West		Mike Clark	,
	221	7. John Wilmar Perez	22		
2. Jeff Cunningham	1182	8. Simon Elliott		Todd Yeagley     Robert Warzycha	
	uve172	9. Kyle Martino		4. Chad Marshall	
4. Chad Marshall.	167	10. Billy Thompson		5. Mike Lapper	
	161	Eddie Gaven		6. Robin Fraser	
	na 160	Ladie Gaveii	10	Ansil Elcock	
	147	Shots		8. Mark Watson	
	139	Brian McBride	460	Ricardo Iribarren	
	138	Jeff Cunningham	417	Kyle Martino	
10. Duncan Oughton	n136	3. Robert Warzycha	310	Duncan Oughton	
		4. Edson Buddle		Duncan Ougmon	
Games Started		5. Eddie Gaven		Fouls Committed	
<ol> <li>Mike Clark</li> </ol>	216	6. Stern John		Brian Maisonneuve	31
<ol><li>Chad Marshall.</li></ol>	164	7. Guillermo Barros Schelotto		2. Mike Clark	
	uve159	8.Brian Maisonneuve		3. Frankie Hejduk	18
4. Brian McBride	158	9. Robbie Rogers	162	4. Robert Warzycha	18
5. Frankie Hejduk.	143	10. Dante Washington		5. Ansil Elcock	17
Robert Warzych	na134			Duncan Oughton	17
/. Eddie Gaven	128	Shots on Goal		7. Brian West	17
	113	Brian McBride	206	8. Chad Marshall	16
9. Jeff Cunningham	1112	Jeff Cunningham		9. Todd Yeagley	15
IV. Mike Lapper	99	3. Edson Buddle		10. Jeff Cunningham	15
Brian West	99	4. Robert Warzycha	111		
Minutes Dis.		5. Eddie Gaven	111	Fouls Suffered	
Minutes Played	10.040	<ol><li>Guillermo Barros Schelotto</li></ol>	o 97	Brian McBride	40
Mike Clark      Prime Man Delah	18,942	7. Stern John		Jeff Cunningham	30
	13,973	Dante Washington	88	3. Kyle Martino	29
Brian Maisonne     Chad Maisonne	uve13,920	Brian Maisonneuve	85	4. Robert Warzycha	27
	14,601	10. Alejandro Moreno	62	5. Eddie Gaven	25
6. Pobort Warrush	12,817 na12,149			Brian Maisonneuve	
	12,149	Game-Winning Goals		<ol><li>Guillermo Barros Schelotto</li></ol>	21
	11,135	Jeff Cunningham	19	8. Mike Clark	19
9 Todd Vagalar	10,081	Brian McBride		9. Frankie Hejduk	19
10 Mike Lanner	9,038	3. Edson Buddle		10. Alejandro Moreno	19
10. Mike Lupper	7,030	Guillermo Barros Schelotto			
Points		5. Stern John		Offsides	
	169	Dante Washington		Jeff Cunningham	17
	1167	Brian Maisonneuve		Brian McBride	3
	s Schelotto107	8. Chad Marshall		3. Alejandro Moreno	7
4 Edson Buddle	99	9. Brian West		4. Stern John	
	na99	10. Robbie Rogers	5	Guillermo Barros Schelotto	
6 Stern John	95			5. Edson Buddle	7
7. Brian Maisonne	uve83			6. Brian West	6
	79			7. Pete Marino	5
	on70			8. Eddie Gaven	4
	65			9. Steven Lenhart	
				<ol><li>Dante Washington</li></ol>	4

	ner Kicks	
1.	Robert Warzycha	. 503
2.		
3. 4.	Simon Elliott	153
5.	Poss Paulo	120
6.	Eddie Gaven	100
7.	Billy Thompson	83
8.	Andy Williams	77
9.	Billy Thompson	60
10	. John Harkes	56
Cau	tions (Yellow Cards)	40
1.	Mike Clark Frankie Hejduk Robert Warzycha	40
2. 3.	Robert Warzycha	28
4.	Duncan Quahton	23
5.	Duncan OughtonAnsil Elcock	20
6.	Brian Maisonneuve	20
7.	Danny O'Rourke	19
8.	Mike Lapperodd Yeagley Brian West	18
9.T	odd Yeagley	16
10	Brian West	14
	Jeff Cunningham	14
	Guillermo Barros Schelotto	14
F1	tions (Red Cards)	
Elec	Mike Clark	4
- 1.	Danny O'Rourke	4 4
3	Frankie Hejduk	2
٥.	Marcos Gonzalez	
	Kyle Martino	2
	Robert Warzycha	2
	Tenywa Bonseu	2
	Ansil Elcock	2
	lodd Yeagley	2
	Ricardo Iribarren Chad McCarty	2
	Chad McCarty	2
	Joseph Ngwenya Steven Lenhart	2
	Steven Lenhart	2
Sho		2
	otout Goals (1996-99)	
- 1.	Pete Marino	9 6
	Pete Marino	9 6
- 1.	otout Goals (1996-99) Pete Marino	9 6 6
- 1.	otout Goals (1996-99) Pete Marino	6 6
- 1.	otout Goals (1996-99) Pete Marino	6 6
- 1.	eteut Goals (1996-99) Pete Marino Stern John Jeff Cunningham Billy Thompson Marcelo Carrera Brian McBride Robert Warzycha	9 6 6 6
- 1.	otout Goals (1996-99) Pele Marino Stern John Jeff Cunningham Billy Thompson Marcelo Carrera Brian McBride Robert Warzycha Ansil Elocok	9 6 6 6 4 4
- 1.	otout Gads (1996-99) Pete Marino Stern John Jeff Cunningham Billy Thompson Marcelo Carrera Brian McBride Robert Warzycha Ansil Eleock Mike Clark	9 6 6 6 4 4
- 1.	otout Gads (1996-99) Pete Marino Stern John Jeff Cunningham Billy Thompson Marcelo Carrera Brian McBride Robert Warzycha Ansil Eleock Mike Clark	9 6 6 6 4 4
- 1.	eteut Gaals (1996-99) Pete Marino Stern John Jeff Cunningham Billy Thompson Marcelo Carrera Brian McBride Robert Warzycha Ansil Elocak Mike Clark Brian West Todd Yeagley	966444222
- 1.	eteut Gaals (1996-99) Pete Marino Stern John Jeff Cunningham Billy Thompson Marcelo Carrera Brian McBride Robert Warzycha Ansil Elocak Mike Clark Brian West Todd Yeagley	966444222
- 1.	otout Gads (1996-99) Pete Marino Stern John Jeff Cunningham Billy Thompson Marcelo Carrera Brian McBride Robert Warzycha Ansil Eleock Mike Clark	966444222
6.	oteut Geals (1996-99) Pete Marino Stern John Jeff Cunningham Billy Thompson Marcelo Carrera Brian McBride. Robert Warzycha Ansil Elcock Mile Clark Brian West Todd Yeagley Jorge Salcedo Jason Farrell.	966444222
1. 2. 6. 9. Sho	eteut Gaals (1996-99) Pele Marino Stern John. Jeff Cunningham. Billy Thompson Marcelo Carrera Brian McBride Robert Warzycha Ansil Elcock Mike Clark. Brian West. Todd Yeagley Jorge Salcedo Jason Farrell  dout Attempts (1996-99) Billy Thompson	996
1. 2. 6. 9. Sho	otout Goals (1996-99) Pete Marino Stern John Jeff Cunningham Billy Thompson Marcelo Carrera Brian McBride Robert Warzycha Ansil Elcock Mike Clark Brian West Todd Yeagley Jorge Salcedo Jason Farrell.  otout Attempts (1996-99) Billy Thompson	9
1. 2. 6. 9. Sho	otout Goals (1996-99) Pete Marino Stern John Jeff Cunningham Billy Thompson Marcelo Carrera Brian McBride Robert Warzycha Ansil Elcock Mike Clark Brian West Todd Yeagley Jorge Salcedo Jason Farrell.  otout Attempts (1996-99) Billy Thompson	9
1. 2. 6. 9. Should be shou	otout Goals (1996-99) Pete Marino Stern John Jeff Cunningham. Billy Thompson Marcelo Carrera Brian McBride. Robert Warzycha Ansil Elcock Mike Clark. Brian West. Todd Yeagley. Jorge Salcedo Jason Farrell otout Attempts (1996-99) Billy Thompson Stern John Stran McBride.	9 6 6 4 4 2 2 2 2
1. 2. 6. 9. Sho	otout Gods (1996-99) Pete Marino Stern John Jeff Cunningham Billy Thompson Marcelo Carrera Brian McBride Robert Warzycha Ansil Elcock Mike Clark Brian West Todd Yeagley Jorge Salcedo Jason Farrell  otout Attempts (1996-99) Billy Thompson Pete Marino Stern John Brian McBride Robert Warzycha	9 6 6 4 4 2 2 2 2 2 2
1. 2. 6. 9. Should be shou	oteut Geals (1996-99) Pete Marino Stern John Jeff Cunningham Billy Thompson Marcelo Carrera Brian McBride. Robert Warzycha Ansil Elcock Mike Clark Brian West. Todd Yeagley. Jorge Salcedo Jason Farrell.  oteut Attempts (1996-99) Billy Thompson Pete Marino Stern John Brian McBride. Robert Warzycha Ansil Elcock Ansil Elcock Brian McBride. Robert Warzycha Ansil Elcock	96644222216131210
1. 2. Sha 1. 2. 3. 4. 5.	oteut Geals (1996-99) Pete Marino Stern John Jeff Cunningham Billy Thompson Marcelo Carrera Brian McBride. Robert Warzycha Ansil Elcock Mike Clark Brian West. Todd Yeagley. Jorge Salcedo Jason Farrell.  oteut Attempts (1996-99) Billy Thompson Pete Marino Stern John Brian McBride. Robert Warzycha Ansil Elcock Ansil Elcock Brian McBride. Robert Warzycha Ansil Elcock	96644222216131210
1. 2. 6. 9. Sha 1. 2. 3. 4. 5.	otout Goals (1996-99) Pete Marino Stern John Jeff Cunningham Billy Thompson Marcelo Carrera Brian McBride Robert Warzycha Ansil Elcock Mike Clark Brian West Todd Yeagley Jorge Salcedo Jason Farrell  otout Attempts (1996-99) Billy Thompson Pete Marino Stern John Brian McBride Robert Warzycha Ansil Elcock Marcelo Carrera Jeff Cunningham	99 66 66 66 66 44 4 44 42 22 22 22 22 22 21 10 10 10 10 10 99
1. 2. 6. 9. Sha 1. 2. 3. 4. 5. 8. 9.	otout Gods (1996-99) Pete Marino Stern John Jeff Cunningham. Billy Thompson Marcelo Carrera Brian McBride. Robert Warzycha Ansil Elcock Mike Clark. Brian West. Jorge Salcedo Jason Farrell atout Attempts (1996-99) Billy Thompson Stern John Brian McBride. Robert Warzycha Ansil Elcock Ansil Elcock Ansil Elcock Ansil Elcock Marcelo Carrera Jeff Cunningham. Mike Clark	99 66 66 66 66 44 44 44 42 22 22 22 22 22 21 166 110 110 110 110 110 110 110 110 11
1. 2. 6. 9. Sha 1. 2. 3. 4. 5. 8. 9.	otout Goals (1996-99) Pete Marino Stern John Jeff Cunningham Billy Thompson Marcelo Carrera Brian McBride Robert Warzycha Ansil Elcock Mike Clark Brian West Todd Yeagley Jorge Salcedo Jason Farrell  otout Attempts (1996-99) Billy Thompson Pete Marino Stern John Brian McBride Robert Warzycha Ansil Elcock Marcelo Carrera Jeff Cunningham	99 66 66 66 66 44 44 44 42 22 22 22 22 22 21 166 110 110 110 110 110 110 110 110 11
1. 2. 6. 9. Sho 1. 2. 3. 4. 5. 8. 9. 10	otout Gods (1996-99) Pete Marino Stern John Jeff Cunningham Billy Thompson Marcelo Carrera Brian McBride Robert Warzycha Ansil Elcock Mike Clark Brian West Todd Yeagley Jorge Salcedo Jason Farrell  otout Attempts (1996-99) Billy Thompson Pete Marino Stern John Brian McBride Robert Warzycha Ansil Elcock Mike Clark	9 6 6 6 6 4 4 2 2 2 2 2 2 2 2 16 114 110 110 110 110 9 9 8 8 7 7
1. 2. 6. 9. Shot 1. 2. 3. 4. 5. 8. 9. 10 Shot Shot Shot Shot Shot Shot Shot Shot	otout Gods (1996-99) Pete Marino Stern John Jeff Cunningham Billy Thompson Marcelo Carrera Brian McBride Robert Warzycha Ansil Elcock Mike Clark Brian West Todd Yeagley Jorge Salcedo Jason Farrell Stern Mille Clark Brian West Todd Yeagley Jorge Salcedo Jason Farrell Stern John Brian McBride Robert Warzycha Ansil Elcock Marcelo Carrera Jeff Cunningham Mike Clark Brian McBride Brian McBride Brian McBride Robert Warzycha Marcelo Carrera Jeff Cunningham Mike Clark Brian Maisonneuve	9 6 6 6 6 6 6 4 4 4 2 2 2 2 2 2 2 2 2 2 10 10 10 10 10 10 9 8 8 7 7
1. 2. 6. 9. Shoot 1. 2. 3. 4. 5. 10 Shoot 1. 1. 1. 1. 1. 1. 1. 1. 1. 1. 1. 1. 1.	otout Gods (1996-99) Pete Marino Pete Marino Stern John Jeff Cunningham Billy Thompson Marcelo Carrera Brian McBride Robert Warzycha Ansil Elcock Mike Clark Brian West Todd Yeagley Jorge Salcedo Jason Farrell  otout Attempts (1996-99) Billy Thompson Pete Marino Stern John Brian McBride Robert Warzycha Ansil Elcock Mike Clark Brian McBride Robert Warzycha Ansil Elcock Mike Clark Brian McBride Robert Warzycha Ansil Elcock Marcelo Carrera Jeff Cunningham Mike Clark Brian Maisonneuve  otout % (1996-99)  Gls./Att. Jeff Cunningham	99 667 66 66 66 66 66 66 66 66 66 66 66 66
1. 2. 6. 9. Shoot 1. 2. 3. 4. 5. 10 Shoot 1. 2. 2. 2. 3. 4. 5. 10 Shoot 1. 2. 2. 3. 4. 3. 4. 5. 10 Shoot 1. 2. 2. 3. 4.	otout Goals (1996-99) Pete Marino Pete Marino Stern John Jeff Cunningham Billy Thompson Marcelo Carrera Brian McBride Robert Warzycha Ansil Elcock Mike Clark Brian West Todd Yeagley Jorge Salcedo Jason Farrell  otout Attempts (1996-99) Billy Thompson Pete Marino Stern John Brian McBride Robert Warzycha Ansil Elcock Marcelo Carrera Jeff Cunningham Mike Clark Brian Maisonneuve  otout % (1996-99)  stern (1996-99)  dis / Att. Jeff Cunningham Jeff Cunningham Jeff (1996-99)  dis / Att. Jeff Cunningham Jeff (1996-99)	9 66 66 66 66 66 66 66 66 66 66 66 66 66
1. 2. 6. 9. Shaa 1. 2. 3. 4. 5. 8. 9. 10 Shaa 1. 2. 3. 3. 4. 5.	otout Goals (1996-99) Pete Marino Stern John Jeff Cunningham Billy Thompson Billy Thompson Marcelo Carrera Brian McBride Robert Warzycha Ansil Elcock Mike Clark Brian West Jorge Salcedo Jason Farrell  otout Attempts (1996-99) Billy Thompson Pete Marino Stern John Brian McBride Robert Warzycha Ansil Elcock Marcelo Carrera Jeff Cunningham Mike Clark Brian McBride Brian McBride Brian McBride Ansil Elcock Marcelo Carrera Jeff Cunningham Mike Clark Brian McBride Br	99 664 660 99 99 99 99 99 99 99 99 99 99 99 99 99
1. 2. 6. 9. Sho 1. 2. 3. 4. 5. 10 Sho 2. 3. 4. 4. 5. 10 Sho 3. 4. 4. 4. 4. 4. 4. 4. 4. 4. 4. 4. 4. 4.	otout Geals (1996-99) Pete Marino Stern John Jeff Cunningham Billy Thompson Marcelo Carrera Brian McBride Robert Warzycha Ansil Elcock Mike Clark Brian West Todd Yeagley Jorge Salcedo Jason Farrell  otout Attempts (1996-99) Billy Thompson Pete Marino Stern John Brian McBride Robert Warzycha Ansil Elcock Mike Clark Brian West Todd Yeagley Jorge Salcedo Jason Farrell  otout Attempts (1996-99) Billy Thompson Pete Marino Stern John Brian McBride Robert Warzycha Ansil Elcock Marcelo Carrera Jeff Cunningham Mike Clark Brian Maisonneuve  otout % (1996-99)  eteut % (1996-99)  eteut % (1996-99)  eteut % (1996-99)  eteut % (1996-99)  fils /Att. Adarcelo Carrera 6/10 Stern John Marcelo Carrera 6/13	9999
1. 2. 6. 9. Shaa 1. 2. 3. 4. 5. 8. 9. 10 Shaa 1. 2. 3. 3. 4. 5.	oteut Geals (1996-99) Pete Marino Pete Marino Stern John Jeff Cunningham Billy Thompson Marcelo Carrera Brian McBride Robert Warzycha Ansil Elcock Mike Clark Brian West Todd Yeagley Jorge Salcedo Jason Farrell  oteut Attempts (1996-99) Billy Thompson Pete Marino Stern John Stern John Brian McBride Robert Warzycha Ansil Elcock Mike Clark Brian West  oteut Attempts (1996-99) Billy Thompson Pete Marino Stern John Brian McBride Robert Warzycha Ansil Elcock Mike Clark Brian Mise Clark Brian Misonneuve  oteut % (1996-99)  Jeff Cunningham 6/9 Pete Marino 9/14 Marcelo Carrera 6/10 Stern John 6/13 Ansil Elcock Marcelo Carrera 6/10 Stern John 6/13 Ansil Elcock 4/10	99
1. 2. 6. 9. Shoot 1. 2. 3. 4. 5. 1. 2. 3. 4. 5.	oteut Geals (1996-99) Pete Marino Pete Marino Stern John Jeff Cunningham Billy Thompson Marcelo Carrera Brian McBride Robert Warzycha Ansil Elcock Mike Clark Brian West Todd Yeagley Jorge Salcedo Jason Farrell  oteut Attempts (1996-99) Billy Thompson Pete Marino Stern John Stern John Brian McBride Robert Warzycha Ansil Elcock Mike Clark Brian West  oteut Attempts (1996-99) Billy Thompson Pete Marino Stern John Brian McBride Robert Warzycha Ansil Elcock Mike Clark Brian Mise Clark Brian Misonneuve  oteut % (1996-99)  Jeff Cunningham 6/9 Pete Marino 9/14 Marcelo Carrera 6/10 Stern John 6/13 Ansil Elcock Marcelo Carrera 6/10 Stern John 6/13 Ansil Elcock 4/10	9996
1. 2. 6. 9. Sho 1. 2. 3. 4. 5. 10 Sho 5. 7.	oteut Geals (1996-99) Pete Marino Pete Marino Stern John Jeff Cunningham Billy Thompson Marcelo Carrera Brian McBride Robert Warzycha Ansil Elcock Mike Clark Brian West Todd Yeagley Jorge Salcedo Jason Farrell  oteut Attempts (1996-99) Billy Thompson Pete Marino Stern John Stern John Brian McBride Robert Warzycha Ansil Elcock Mike Clark Brian West  oteut Attempts (1996-99) Billy Thompson Pete Marino Stern John Brian McBride Robert Warzycha Ansil Elcock Mike Clark Brian Mise Clark Brian Misonneuve  oteut % (1996-99)  Jeff Cunningham 6/9 Pete Marino 9/14 Marcelo Carrera 6/10 Stern John 6/13 Ansil Elcock Marcelo Carrera 6/10 Stern John 6/13 Ansil Elcock 4/10	99
1. 2. 6. 9. Shoot 1. 2. 3. 4. 5. 10 Sho 5. 7. 8.	oteut Geals (1996-99) Pete Marino Pete Marino Stern John Jeff Cunningham Billy Thompson Marcelo Carrera Brian McBride Robert Warzycha Ansil Elcock Mike Clark Brian West Todd Yeagley Jorge Salcedo Jason Farrell  oteut Attempts (1996-99) Billy Thompson Pete Marino Stern John Stern John Brian McBride Robert Warzycha Ansil Elcock Mike Clark Brian West  oteut Attempts (1996-99) Billy Thompson Pete Marino Stern John Brian McBride Robert Warzycha Ansil Elcock Mike Clark Brian Mise Clark Brian Misonneuve  oteut % (1996-99)  Jeff Cunningham 6/9 Pete Marino 9/14 Marcelo Carrera 6/10 Stern John 6/13 Ansil Elcock Marcelo Carrera 6/10 Stern John 6/13 Ansil Elcock 4/10	99
1. 2. 6. 9. Sho 1. 2. 3. 4. 5. 10 Sho 5. 7.	oteut Geals (1996-99) Pete Marino Pete Marino Jeff Cunningham Billy Thompson Marcelo Carrera Brian McBride Robert Warzycha Ansil Elcock Mike Clark Brian West Todd Yeagley Jorge Salcedo Jason Farrell  oteut Attempts (1996-99) Billy Thompson Pete Marino Stern John Brian McBride Robert Warzycha Ansil Elcock Mike Clark Brian West Todd Yeagley Jorge Salcedo Joson Farrell  oteut Attempts (1996-99) Billy Thompson Pete Marino Stern John Brian McBride Robert Warzycha Ansil Elcock Marcelo Carrera Jeff Cunningham Mike Clark Brian Maisonneuve  oteut % (1996-99)  Stern John Jorge Salcedo Joson Garrera Jeff Cunningham Jorge Salcedo Jorge	99

C	REER GOALKEEPING	
	nes Played	
(mi	nimum 10 games)	
1.	William Hesmer9	8
2.	Ion Busch 8	4
3.	Mark Dougherty6	9
4.	Mark Dougherty 6 Tom Presthus 4 Brad Friedel 3	7
5.	Brad Friedel 3	8
6.	Andy Gruenebaum 2	1
<i>7</i> . 8.		
9.	Bill Gaudette 1 Jonny Walker 1	<i>/</i>
	. Bo Oshoniyi1	3
		-
Gar	nes Started	
1.	William Hesmer9	8
7.	Jon Busch 8	3
3.	Mark Dougherty6	
4. 5.	Tom Presthus	8
6.		4
7.	Juergen Sommer	ī.
8.	Bill Gaudette1	6
	Jonny Walker1	6
10.	Jonny Walker	3
Min	utes Played	_
1.	William Hesmer	5
2. 3.	Jon Busch	3
4.	Tom Presthus 4,28	7
5.	Brad Friedel	9
6.	Andy Gruenebaum2,0/	5
7.	Juergen Sommer1.89	0
8.	Bill Gaudette	5
9.	Jonny Walker 1,44	0
10.	. Bo Óshoniyi 1,17	0
Wir		
1.		R
2	Ion Busch 3	5
3	Jon Busch	3
4.	Brad Friedel 2	2
5.	Tom Presthus1	6
6.	Juergen Sommer1	1
7.	Andy Gruenebaum	6
9.	Jonny Walker Bill Gaudette	0
7.	David Winner	4
	David Trillion	7
Los	ses	
1.	Mark Dougherty	0
2.	William Hesmer	5
3.		4
4.	Tom Presthus	0
5. 6.	Brad Friedel	0
0.	Bo Oshoniyi	
8.	Andy Gruenebaum	8
	Bill Gaudette	8
	Bill Gaudette	8
Ties		
1.	William Hesmer         2           Jon Busch         2	5
2.	Jon Busch	3
4.	Tom Presthus	9
5.	Bill Gaudette	4
	Noah Palmer	4
7.	Mark Dougherty Jonny Walker	3
8.	Jonny Walker	2
	Matt Napoleon	2
W	aning 9/4	
AAII	nning %Rec.	%
1.	14 (III) 11 0 ( 1777 )	3
	Brad Friedel	8
3.	Jon Busch35-24-23 5	7
4.	William Hesmer34-17-17 6 Brad Friedel	2
,	Juergen Sommer	2
6.	Andy Gruenebaum 6-8-9 4	6
8	Andy Gruenebaum 6-8-9 4	

Shots Faced	
1. Jon Busch	
2. William Hesmer	
3. Mark Dougherty	
4. Tom Presthus 311 5. Brad Friedel 234	
5. Brad Friedel	
6. Juergen Sommer	
6. Juergen Sommer. 143 Andy Gruenebaum 108 8. Bo Oshoniyi 101	
8. Bo Óshoniyi	
9. Bill Gaudette	
10. Johnly Walker 67	
Saves	
1. Jon Busch	
2. William Hesmer	
3. Mark Dougherty	
4. Tom Presthus	
5. Brad Friedel	
6. Juergen Sommer 106 Andy Gruenebaum 70	
8. Bill Gaudette	
Jonny Walker	
10. Bo Oshoniyi	
Catches/Punches	
(1996-2004)	
1. Jon Busch	
2. Mark Dougherty203	
3. Brad Friedel       141         4. Tom Presthus       132	
5. Juergen Sommer	
6. Bo Oshoniyi	
6. Bo Oshoniyi	
8. Matt Napoleon	
Goals Against	
1. William Hesmer	
2. Jon Busch	
3. Mark Dougherty       103         4. Tom Presthus       72	
5. Brad Friedel	
6. Juergen Sommer	
7. Bo Oshoniyi	
9. Bill Gaudette	
10. David Winner	
Louis CAA	
Lowest GAA (goals-against average)	
1. Brad Friedel 1.11	
2. Jonny Walker 1.12	
3. William Hesmer	
4. Jon Busch1.24	
5. Noah Palmer	
6. Andy Gruenebaum	
7. Bill Gaudette 1.39 8. Tom Presthus 1.51	
8. Tom Presthus       1.51         9. Mark Dougherty       1.52	
1.32	
Penalty Kick Goals Allowed	
1. Jon Busch	
2. Mark Dougherty12	
3. William Hesmer	
Brad Friedel 4 Tom Presthus 4	
6. Bo Oshoniyi 2	
David Winner	
8. Andy Gruenebaum 1	
Juergen Sommer	
Bill Gaudette 1	
Penalty Kick Attempts Faced	
1 Jon Busch 17	
1. Jon Busch	
1. Jon Busch       17         2. Mark Dougherty       14         3. William Hesmer       12	
1. Jon Busch       17         2. Mark Dougherty       14         3. William Hesmer       12	
1. Jon Busch	
1. Jon Busch	
1. Jon Busch	
1. Jon Busch.     17       2. Mark Dougherty.     14       3. William Hesmer.     12       4. Tom Presthus     6       5. Brad Friedel     5       6. Andy Gruenebaum     2       Juergen Sommer.     2       Bo O'shoniyi     2	
1. Jon Busch	



# Penalty Kick Save % Sv.% 100 50 50 50 33 33 20 18 14 0

Shutouts	
William Hesmer	33
2. Jon Busch	25
3. Brad Friedel	11
4. Mark Dougherty	10
5. Tom Presthus	9
6. Jonny Walker	5
7. Andy Gruenebaum	
Juergen Sommer	4
Bill Gaudette	4
10. Bo Oshoniyi	2

### Shootout Save %

117	70-77)		
	Gls.,	/Att.	Sv.%
1.	David Winner13		60
2.	Brad Friedel 17	/39	56
	Mark Dougherty22	/50	56
4.	Bo Oshoniyi	/17	24
5.	Juergen Sommer	7/9	22

### Shootout Winning % (1996-99)

W-L	%
1. David Winner 4-2	66
2. Mark Dougherty6-6	50
3. Brad Friedel 3-4	43
4. Bo Oshoniyi 0-4	0
Juergen Sommer 0-2	0

Editor's Note
... Season Lengths
1996-2000, 2005-06: 32 Games; 2001: 26
Games'; 2002: 28 Games; 2003-2004, 2007-08,
2010: 30 Games;
\* Shortened from scheduled 28 games by 9-11-01
terrorist attacks in New York, Washington, D.C.
and Pennsylvania.



William Hesmer is the Crew's all-time leader in wins and shutouts.

### **PLAYOFF TEAM RECORDS**

PLAYOFF TEAM RECORDS	
GAME	
Goals	
Most Goals-Game	
Most Goals Allowed-Game	
Most Goals-Half	4 (9/30/98 vs. N.Y 1st)
Most Goals Combined-Game	4 four times (last: 11/5/09 vs. RSI - 1st)
Fewest Combined Goals-Game	
Fastest Goal Scored from Start of Game.	1', A. Paz (9/28/96 @ T.B.)
Fastest Goal Allowed from Start of Game	3', twice (last: J. Heaps 10/9/02 vs. N.E.)
Fastest Goal Scored from Start of the Second Half	
Fastest Goal Allowed from Start of the Second Half	2' (47'), R.D. Arce (10/15/97 vs. D.C.)
Fastest Two Goals Scored in a Row	
Fastest Three Goals Scored in a Row	
Fastest Three Goals Allowed in a Row	
Most Unanswered Goals	
Most Unanswered Goals Against	
Assists Most Assists-Game	8 /11 /7/00 D.C.I
Most Assists Against-Game	
Most Assists-Half	
Most Assists Against-Half	
Most Assists Combined-Game	
Most Assists Combined-Half	
Shots	
Most Shots-Game	24 (10/12/02 @ N.F.)
Most Shots Against-Game	
Most Shots-Half	
Most Shots Against-Half	
Most Shots Combined-Game	
Most Shots Combined-Half	
Fewest Shots-Game Fewest Shots Against-Game	7, three times (last: 10/31/09 @ KSL)
Fewest Shots-Half	
Fewest Shots Against-Half	1. three times (last: 11/1/08 @ K.C.)
Fewest Shots Combined-Game	
Fewest Shots Combined-Half	
Shots on Goal (SOG)	
Most SOG-Game	
Most SOG Against-Game	
Most SOG Half	
Most SOG Against-Half	
Most SOG Combined-Game	
Most SOG Combined-Half	
Fewest SOG Against-Game	1 twice (11/23/08 vs. N.Y.)
Fewest SOG Against-Game	
Fewest SOG Against-Half	
Fewest SOG Combined-Game	4, twice (last: 10/28/10 @ COL)
Fewest SOG Combined-Half	
Penalty Kicks (PK)	
Most PK Goals-Game	
Most PK Goals Against-Game	
Most PK Goals-Half	
Most PK Goals Against-Half	
Most PK Goals Combined-Game  Most PK Goals Combined-Half	1 three times (last: 11/5/09 vs. RSL)
Most PK Goals Combined-Half  Most PK Attempts-Game.	
Most PK Attempts Against-Game	
Most PK Attempts-Half	
Most PK Attempts Against-Half	
Most PK Attempts Combined-Game	
Most PK Attempts Combined-Half	

WORK HARD. PLAY HARDER.

......1, five times (last: 10/6/02 @ N.E.) .....1, five times (last: 10/23/04 @ N.E.) .....2 (10/6/02 @ N.E.)



Most FC Coppose   Game	Fouls Committed (FC)	
Mar   C.   Cappacen   Came   3   10/3/98 e NY   10   11/17/99   D.C.   Is   10/17/99   D.		
Mas F Chall    18   11/7/99 a D. 2   13   18   18   17/99 a D. 2   18   18   18   18   18   18   18	Most FC (Opponent)-Game	
Mas   FC   Disposer   Half	Most FC-Half	
Fewest FC -Game	Most FC (Opponent)-Half	
Fewest FC -Game	Most FC Combined-Game	
Fewest F.C. Combined-Gome (1) (2) (2) (2) (2) (2) (2) (2) (2) (2) (2	Most FC Combined-Half	
Fewer IEC Combined-Graine	Fewest FC-Game	
Fewest PS Combined-Holf	Fewest FC-Half	
Faul Seffered (FS)	Fewest FC Combined-Game	
Most PS Capponent	Fewest FC Combined-Half	
Most PS Capponent	Fouls Suffered (FS)	
Mast 15 (Opponent)		29 (10/3/98 @ NY)
Most FS (Opponent) Half	Most FS (Opponent)	29 (11/7/99 vs. D.C.)
Mast 15 (Opponent)-Holf		
Mast PS Combined-Irial   30   10/18/98 vs. D.C.	Most FS (Opponent)-Half	16 (11/17/99 vs. D.C 1st)
Most PS Combined-Half		
Fewest   S-Game	Most FS Combined-Half	
Fewest FS Combined-Game		
Fewest   S. Combined-Gome.   20   10 / 11/98 @ D.C.	Fewest FS-Half.	2 (10/28/10 @ COL - 1st)
Fewest FS Combined-Holf.	Fewest FS Combined-Game	20 (10/11/98 @ D.C.)
Offsides         Most Offsides Game.         9, twice [last: 10/17/99 vs. T.B. 15/13/19/99 ® RSI, Most Offsides Plati         6, twice [last: 10/17/99 vs. T.B. 15/13/19/99 ® RSI, Most Offsides Plati         6, twice [last: 10/17/99 vs. T.B. 15/13/19/99 ® RSI, Most Offsides Combined Game.         1, twice [last: 10/18/98 vs. D.C. 15/13/19/19/19/19/19/19/19/19/19/19/19/19/19/	Fewest FS Combined-Half	
Mast Offisides   Came   9, Nerice   Ilast 1.0/17/99 vs. 1.B.		
Most Offisides   Opponent -Game	Offsides	
Most Offisides Half		
Most Offsides Combined-Game	Most Offsides (Opponent)-Game	6, twice (last: 10/31/09 @ RSL)
Most Offsides Combined-Game	Most Ottsides-Halt	
Certer Kicks   Most Corner Kicks-Game   11, twice   last: 10/12/02 @ N.E.   Most Corner Kicks Against-Game   8, three times   last: 19/25/02 @ S.J.   Most Corner Kicks Against-Game   8, three times   last: 10/9/02 w. N.E 1st   Most Corner Kicks Against-Half   6, twice   last: 19/25/02 @ S.J.   Most Corner Kicks Against-Half   6, twice   last: 10/12/02 @ N.E.   Most Corner Kicks Combined-Game   16, twice   last: 10/12/02 @ N.E.   Most Corner Kicks Combined-Half   11   9/28/02 vs. S.J 2nd   Most Carner Kicks Combined-Half   12   9/28/02 vs. S.J 2nd   Most Cautions Game   5, twice   last: 11/6/10 vs. COL  Most Cautions Game   4/9/30/98 vs. N.Y.   Most Cautions (Opponent)-Game   4/9/30/98 vs. N.Y.   Most Cautions (Opponent)-Half   4, twice   last: 11/6/62 @ N.E. 2nd   Most Cautions (Opponent)-Half   5, twice   last: 11/6/62 @ N.E. 2nd   Most Cautions Cornbined-Game   8   10/6/02 @ N.E. 2nd   Most Cautions Cornbined-Game   8   10/6/02 @ N.E. 2nd   Most Cautions Cornbined-Half   6, lor/602 @ N.E. 2nd   Most Cautions Cornbined-Half   6, lor/602 @ N.E. 2nd   Most Cautions Cornbined-Half   6, lor/602 @ N.E. 2nd   Most Ejections (Opponent)-Half   7, three times   last: 10/12/97 @ D.C 1st   Most Ejections (Opponent)-Half   1, three times   last: 11/1/08 @ K.C. 2nd   Most Ejections (Opponent)-Half   1, three times   last: 11/1/08 @ K.C. 2nd   Most Ejections (Opponent)-Half   1, three times   last: 11/1/08 @ K.C. 2nd   Most Ejections (Opponent)-Half   1, three times   last: 11/1/08 @ K.C. 2nd   Most Ejections (Opponent)-Half   1, three times   last: 11/1/08 @ K.C. 2nd   Most Ejections (Opponent)-Half   1, three times   last: 11/1/08 @ K.C. 2nd   Most Ejections (Opponent)-Half   1, three times   last: 11/1/08 @ K.C. 2nd   Most Ejections (Opponent)-Half   1, three times   last: 11/1/08 @ K.C. 2nd   Most Ejections (Opponent)-Half   1, three times   last: 11/1/08 @ K.C. 2nd   Most Ejections (Opponent)-Half   1, three times   last: 11/1/08 @ K.C. 2nd   Most Ejections (Opponent)-Half   1, three times   last: 11/1/0	Most Offsides (Opponent)-Half	5, twice (last: 10/18/98 vs. D.C 1st)
Certer Kicks   Most Corner Kicks-Game   11, twice   last: 10/12/02 @ N.E.   Most Corner Kicks Against-Game   8, three times   last: 19/25/02 @ S.J.   Most Corner Kicks Against-Game   8, three times   last: 10/9/02 w. N.E 1st   Most Corner Kicks Against-Half   6, twice   last: 19/25/02 @ S.J.   Most Corner Kicks Against-Half   6, twice   last: 10/12/02 @ N.E.   Most Corner Kicks Combined-Game   16, twice   last: 10/12/02 @ N.E.   Most Corner Kicks Combined-Half   11   9/28/02 vs. S.J 2nd   Most Carner Kicks Combined-Half   12   9/28/02 vs. S.J 2nd   Most Cautions Game   5, twice   last: 11/6/10 vs. COL  Most Cautions Game   4/9/30/98 vs. N.Y.   Most Cautions (Opponent)-Game   4/9/30/98 vs. N.Y.   Most Cautions (Opponent)-Half   4, twice   last: 11/6/62 @ N.E. 2nd   Most Cautions (Opponent)-Half   5, twice   last: 11/6/62 @ N.E. 2nd   Most Cautions Cornbined-Game   8   10/6/02 @ N.E. 2nd   Most Cautions Cornbined-Game   8   10/6/02 @ N.E. 2nd   Most Cautions Cornbined-Half   6, lor/602 @ N.E. 2nd   Most Cautions Cornbined-Half   6, lor/602 @ N.E. 2nd   Most Cautions Cornbined-Half   6, lor/602 @ N.E. 2nd   Most Ejections (Opponent)-Half   7, three times   last: 10/12/97 @ D.C 1st   Most Ejections (Opponent)-Half   1, three times   last: 11/1/08 @ K.C. 2nd   Most Ejections (Opponent)-Half   1, three times   last: 11/1/08 @ K.C. 2nd   Most Ejections (Opponent)-Half   1, three times   last: 11/1/08 @ K.C. 2nd   Most Ejections (Opponent)-Half   1, three times   last: 11/1/08 @ K.C. 2nd   Most Ejections (Opponent)-Half   1, three times   last: 11/1/08 @ K.C. 2nd   Most Ejections (Opponent)-Half   1, three times   last: 11/1/08 @ K.C. 2nd   Most Ejections (Opponent)-Half   1, three times   last: 11/1/08 @ K.C. 2nd   Most Ejections (Opponent)-Half   1, three times   last: 11/1/08 @ K.C. 2nd   Most Ejections (Opponent)-Half   1, three times   last: 11/1/08 @ K.C. 2nd   Most Ejections (Opponent)-Half   1, three times   last: 11/1/08 @ K.C. 2nd   Most Ejections (Opponent)-Half   1, three times   last: 11/1/0	Most Ottsides Combined-Game.	
Most Carrer Kicks-Game  8. Brize times   101/12/02 ⊕ N.E.   Most Carrer Kicks Against-Game  8. Brize times   101/12/02 ⊕ N.E.   Most Carrer Kicks Against-Malf  6. three times   10st: 19/25/02 ⊕ S.J Ist) Most Carrer Kicks Against-Half  Most Carrer Kicks Against-Half  Most Carrer Kicks Combined-Game  10, twice   last: 10/12/02 ⊕ N.E.   Most Carrer Kicks Combined-Game  11   9/28/02 vs. S.J 2nd   Cuttions (Yallow Cards)  Most Cautions Game  5, twice   last: 11/6/10 vs. COL  Most Cautions-Game  5, twice   last: 11/6/10 vs. COL  Most Cautions-Game  4   (9/30/98 vs. NY, Most Cautions-Half  4, twice   last: 10/6/02 ⊕ N.E 2nd  Most Cautions (Opponent)-Game  8   10/6/02 ⊕ N.E 2nd  Most Cautions Combined-Game  9   10/6/02 ⊕ N.E 2nd  Most Cautions Combined-Half  8   10/6/02 ⊕ N.E 2nd  Most Cautions Combined-Half  9   10/6/02 ⊕ N.E 2nd   Figerians (Red Cards)  Most Ejections Combined-Half  1, three times   10st: 11/1/08 ⊕ K.C 2nd  Most Ejections (Opponent)-Game  1, three times   11/1/08 ⊕ K.C 2nd  Most Ejections Component-Half  1, three times   10st: 11/1/08 ⊕ K.C 2nd  Most Ejections Combined-Half  1, three times   11/1/09 ⊕ K.C 2nd  Most Ejections Combined-Half  1, three times   10st: 11/1/08 ⊕ K.C 2nd  Most Ejections Combined-Half  1, three times   10st: 11/1/08 ⊕ K.C 2nd  Most Ejections Combined-Half  1, three times   10st: 11/1/08 ⊕ K.C 2nd  Most Ejections Combined-Half  1, three times   10st: 11/1/08 ⊕ K.C 2nd  Most Ejections Combined-Half  1, three times   10st: 11/1/08 ⊕ K.C 2nd  Most Ejections Combined-Half  1, three times   10st: 11/1/08 ⊕ K.C 2nd  Most Ejections Combined-Half  1, three times   10st: 11/1/08 ⊕ K.C 2nd  Most Ejections Combined-Half  1, three times   10st: 11/1/08 ⊕ K.C 2nd  Most Ejections Combined-Half  1, three times   10st: 11/1/08 ⊕ K.C 2nd  Most Ejections Combined-Half  1, three times   10st: 11/1/08 ⊕ K.C 2nd  Most Ejections Combined-Half  1, three times   10st: 11/1/08 ⊕ K.C 2nd  Most Ejections Combined-Half  1, three times   1	Most Ottsides Combined-Halt	
Most Carrer Kicks-Game  8. Brize times   101/12/02 ⊕ N.E.   Most Carrer Kicks Against-Game  8. Brize times   101/12/02 ⊕ N.E.   Most Carrer Kicks Against-Malf  6. three times   10st: 19/25/02 ⊕ S.J Ist) Most Carrer Kicks Against-Half  Most Carrer Kicks Against-Half  Most Carrer Kicks Combined-Game  10, twice   last: 10/12/02 ⊕ N.E.   Most Carrer Kicks Combined-Game  11   9/28/02 vs. S.J 2nd   Cuttions (Yallow Cards)  Most Cautions Game  5, twice   last: 11/6/10 vs. COL  Most Cautions-Game  5, twice   last: 11/6/10 vs. COL  Most Cautions-Game  4   (9/30/98 vs. NY, Most Cautions-Half  4, twice   last: 10/6/02 ⊕ N.E 2nd  Most Cautions (Opponent)-Game  8   10/6/02 ⊕ N.E 2nd  Most Cautions Combined-Game  9   10/6/02 ⊕ N.E 2nd  Most Cautions Combined-Half  8   10/6/02 ⊕ N.E 2nd  Most Cautions Combined-Half  9   10/6/02 ⊕ N.E 2nd   Figerians (Red Cards)  Most Ejections Combined-Half  1, three times   10st: 11/1/08 ⊕ K.C 2nd  Most Ejections (Opponent)-Game  1, three times   11/1/08 ⊕ K.C 2nd  Most Ejections Component-Half  1, three times   10st: 11/1/08 ⊕ K.C 2nd  Most Ejections Combined-Half  1, three times   11/1/09 ⊕ K.C 2nd  Most Ejections Combined-Half  1, three times   10st: 11/1/08 ⊕ K.C 2nd  Most Ejections Combined-Half  1, three times   10st: 11/1/08 ⊕ K.C 2nd  Most Ejections Combined-Half  1, three times   10st: 11/1/08 ⊕ K.C 2nd  Most Ejections Combined-Half  1, three times   10st: 11/1/08 ⊕ K.C 2nd  Most Ejections Combined-Half  1, three times   10st: 11/1/08 ⊕ K.C 2nd  Most Ejections Combined-Half  1, three times   10st: 11/1/08 ⊕ K.C 2nd  Most Ejections Combined-Half  1, three times   10st: 11/1/08 ⊕ K.C 2nd  Most Ejections Combined-Half  1, three times   10st: 11/1/08 ⊕ K.C 2nd  Most Ejections Combined-Half  1, three times   10st: 11/1/08 ⊕ K.C 2nd  Most Ejections Combined-Half  1, three times   10st: 11/1/08 ⊕ K.C 2nd  Most Ejections Combined-Half  1, three times   10st: 11/1/08 ⊕ K.C 2nd  Most Ejections Combined-Half  1, three times   1	Carray Vishe	
Most Corner Kicks Against-Game		11 huiss (lest, 10/12/02 @ N E )
Most Corner Kicks-Halif.	Most Corner Viels Against Come	0 three times (lest, 0/25/02 @ 11.L.)
Most Corner Kicks Against- Half	Most Corner Kicks Against-Game	6 three times (last: 10/0/02 vs. N.E., Jat)
Most Corner Kicks Combined-Game   16, twice (last: 10/12/02 @ N.E.)	Most Corner Viels Against Helf	6 huise (last 0/25/02 @ C L lat
Cautins (Yellow Cards   Most Countries (Yellow Cards   Most Cautions Game	Most Corner Nicks Against- nair	
Courions (Yellow Cards)   Statistics   Sta		
Most Cautions-Game	Most Corner Kicks Combined Half	
Most Cautions (Opponent)-Game	Most Corner Kicks Combined-Game  Most Corner Kicks Combined-Half	
Most Cautions-Holf	Most Corner Kicks Combined-Half	
Most Cautions-Holf	Most Corner Kicks Combined-Half	
Most Cautions Combined-Game	Most Corner Kicks Combined-Half  Cautions (Yellow Cards)  Most Cautions-Game  Most Cautions (Opponent)-Game	
Most Cautions Combined-Game	Most Corner Kicks Combined-Half	
Flections (Red Cards)	Most Corner Kicks Combined-Half  Cautions (Yellow Cards)  Most Cautions-Game  Most Cautions (Opponent)-Game  Most Cautions (Opponent)-Half  Most Cautions (Opponent)-Half	
Most Ejections Gome	Most Corner Kicks Combined-Half  Cautions (Yellow Cards)  Most Cautions-Game  Most Cautions (Opponent)-Game  Most Cautions-Half  Most Cautions (Opponent)-Half  Most Cautions Combined-Game	5, twice (last: 11/6/10 vs. COL)
Assemble	Most Corner Kicks Combined-Half  Cautions (Yellow Cards)  Most Cautions-Game  Most Cautions (Opponent)-Game  Most Cautions-Half  Most Cautions (Opponent)-Half  Most Cautions Combined-Game	.5, twice (last: 11/6/10 vs. COL)
Most Ejections (Opponent)-Game.	Most Corner Kicks Combined-Half  Cautions (Yellow Cards)  Most Cautions-Game  Most Cautions (Opponent)-Game  Most Cautions Half  Most Cautions (Opponent)-Half  Most Cautions Combined-Game  Most Cautions Combined-Game	.5, twice (last: 11/6/10 vs. COL)
Most Ejections (Opponent)-Half. 1, three times (last: 11/1/08 @ K.C. 2nd) Most Ejections Combined-Game 1, three times (last: 11/1/08 @ K.C. 2nd) Most Ejections Combined-Game 1, three times (last: 11/1/08 @ K.C. 2nd) Most Ejections Combined-Half 2, three times (last: 11/1/08 @ K.C. 2nd)  Shactivity (SO) (1996-99)  Most SO Goals 3 (loved 2 (loved 2) (loved 3) (loved	Most Corner Kicks Combined-Half  Cautions (Yellow Cards)  Most Cautions-Game.  Most Cautions (Opponent)-Game.  Most Cautions-Half.  Most Cautions (Opponent)-Half.  Most Cautions Combined-Game.  Most Cautions Combined-Half.	
Most Ejections (Opponent)-Half.       1, three times [last: 11/1/08 @ K.C 2nd)         Most Ejections Combined-Game.       1, three times [last: 11/1/08 @ K.C 2nd)         Shootouts (SO) (1996-99)       3 [10/3/98 @ N.Y.]         Most SO Goals.       3 [10/3/98 @ N.Y.]         Most SO Goals Allowed       2 [10/3/98 @ N.Y.]         Most SO Goals Allowed       5 [10/3/98 @ N.Y.]         Most SO Goals Combined       5 [10/3/98 @ N.Y.]         Most SO Attempts       5 [10/3/98 @ N.Y.]         Most SO Attempts       5 [10/3/98 @ N.Y.]         Most SO Attempts Against       5 [10/3/98 @ N.Y.]         Most SO Attempts Combined       10 [10/3/98 @ N.Y.]         Most Consecutive SO Goals Allowed       None         Most Consecutive SO Goals Combined       2 [10/3/98 @ N.Y.]         Most Consecutive SO Misses       2 [10/3/98 @ N.Y.]         Most Consecutive SO Misses       None         Most Consecutive SO Misses Combined       2 [10/3/98 @ N.Y.]         Most Consecutive SO Misses Combined       2 [10/3/98 @ N.Y.]         Most Consecutive SO Misses Combined       2 [10/3/98 @ N.Y.]         Most Consecutive SO Misses Combined       2 [10/3/98 @ N.Y.]         Most Consecutive SO Misses Combined       2 [10/3/98 @ N.Y.]         Largest Margin of Victory       4 goals [11/7/9 vs. D.C., 5-1] <td>Most Corner Kicks Combined-Half  Cautions (Yellow Cards)  Most Cautions-Game  Most Cautions (Opponent)-Game  Most Cautions (Opponent)-Half  Most Cautions (Opponent)-Half  Most Cautions Combined-Game  Most Cautions Combined-Half  Ejections (Red Cards)  Most Ficitions Grappe</td> <td></td>	Most Corner Kicks Combined-Half  Cautions (Yellow Cards)  Most Cautions-Game  Most Cautions (Opponent)-Game  Most Cautions (Opponent)-Half  Most Cautions (Opponent)-Half  Most Cautions Combined-Game  Most Cautions Combined-Half  Ejections (Red Cards)  Most Ficitions Grappe	
Most Ejections Combined-Game     1, three times [last: 11/1/08 @ K.C.]       Most Ejections Combined-Half     1, three times [last: 11/1/08 @ K.C 2nd]       Shacolouts (SO) (1996-99)     3 [10/3/98 @ N.Y.]       Most SO Goals     3 [10/3/98 @ N.Y.]       Most SO Goals Allowed     5 [10/3/98 @ N.Y.]       Most SO Goals Combined     5 [10/3/98 @ N.Y.]       Most SO Attempts     5 [10/3/98 @ N.Y.]       Most SO Attempts Against     5 [10/3/98 @ N.Y.]       Most SO Attempts Combined     10 [10/3/98 @ N.Y.]       Most Consecutive SO Goals     2 [10/3/98 @ N.Y.]       Most Consecutive SO Goals Allowed     2 [10/3/98 @ N.Y.]       Most Consecutive SO Misses     None       Most Consecutive SO Misses     None       Most Consecutive SO Misses Combined     2 [10/3/98 @ N.Y.]       Most Consecutive SO Misses Combined     2 [10/3/98 @ N.Y.]       Most Consecutive SO Misses Combined     2 [10/3/98 @ N.Y.]       Most Consecutive SO Misses Combined     2 [10/3/98 @ N.Y.]       Most Consecutive SO Misses Combined     2 [10/3/98 @ N.Y.]       Most Consecutive SO Misses Combined     2 [10/3/98 @ N.Y.]       Largest Margin of Victory     4 goals [11/7/99 vs. D.C., 5-1]       Home     2 goals, twice [last: 10/22/99 @ T.B., 2-0]       Largest Margin of Defeat     2 goals, twice [last: 9/22/01 vs. S.J., 1-3]       Home     2 goals [11/1	Most Corner Kicks Combined-Half  Cautions (Yellow Cards)  Most Cautions-Game	5, twice (last: 11/6/10 vs. COL)  4, twice (last: 11/6/10 vs. COL)  4, twice (last: 11/8/08 vs. K.C. 2nd)  3, three times (last: 10/6/02 @ N.E. 2nd)  8, 10/6/02 @ N.E. 2nd)  1, 1 [10/12/97 @ D.C.]  1, three times (last: 11/1/08 @ K.C.)
Shootouts (50) (1996-99)   Most SO Goals	Most Corner Kicks Combined-Half  Cautions (Yellow Cards)  Most Cautions-Game  Most Cautions (Opponent)-Game  Most Cautions (Opponent)-Half  Most Cautions (Opponent)-Half  Most Cautions Combined-Game  Most Cautions Combined-Half  Ejections (Red Cards)  Most Ejections-Game  Most Ejections (Opponent)-Game  Most Ejections (Opponent)-Game  Most Ejections-Half	
Shootouts (50) (1996-99)   Most SO Goals	Most Corner Kicks Combined-Half  Cautions (Yellow Cards)  Most Cautions-Game	5, twice (last: 11/6/10 vs. COL)
Most SO Goals       3 (10/3/98 @ N.Y.)         Most SO Goals Combined       2 (10/3/98 @ N.Y.)         Most SO Goals Combined       5 (10/3/98 @ N.Y.)         Most SO Attempts       5 (10/3/98 @ N.Y.)         Most SO Attempts Against.       5 (10/3/98 @ N.Y.)         Most SO Attempts Combined       10 (10/3/98 @ N.Y.)         Most SO Attempts Combined       2 (10/3/98 @ N.Y.)         Most Consecutive SO Goals       None         Most Consecutive SO Goals Allowed       None         Most Consecutive SO Misses       None         Most Consecutive SO Misses       None         Most Consecutive SO Misses Combined       2 (10/3/98 @ N.Y.)         Largest Margin of Victory       4 goals (11/7/99 vs. D.C., 5-1)         Road       2 goals, twice (last: 10/22/99 @ T.B., 2-0)         Largest Margin of Defeat       2 goals, twice (last: 11/13/08 vs. CHI)         Largest Margin of Defeat       2 goals, twice (last: 9/22/01 vs. S.J., 1-3)         Home       2 goals, twice (last: 9/22/01 vs. S.J., 1-3)         Road       4 goals [11/13/99 @ D.C., 0-4)	Most Corner Kicks Combined-Half  Cautions (Yellow Cards)  Most Cautions-Game  Most Cautions (Opponent)-Game  Most Cautions (Opponent)-Half  Most Cautions (Opponent)-Half  Most Cautions Combined-Game  Most Cautions Combined-Half  Ejections (Red Cards)  Most Ejections-Game  Most Ejections (Opponent)-Game  Most Ejections (Opponent)-Game  Most Ejections (Opponent)-Half	5, twice (last: 11/6/10 vs. COL)
Most SO Goals       3 (10/3/98 @ N.Y.)         Most SO Goals Combined       2 (10/3/98 @ N.Y.)         Most SO Goals Combined       5 (10/3/98 @ N.Y.)         Most SO Attempts       5 (10/3/98 @ N.Y.)         Most SO Attempts Against.       5 (10/3/98 @ N.Y.)         Most SO Attempts Combined       10 (10/3/98 @ N.Y.)         Most Consecutive SO Goals       2 (10/3/98 @ N.Y.)         Most Consecutive SO Goals Allowed       None         Most Consecutive SO Misses       None         Most Consecutive SO Misses       None         Most Consecutive SO Misses       None         Most Consecutive SO Misses Combined       2 (10/3/98 @ N.Y.)         Largest Margin of Victory       4 goals (11/7/99 vs. D.C., 5-1)         Mone       2 goals, twice (last: 10/22/99 @ T.B., 2-0)         Largest Margin of Defeat       2 goals, twice (last: 19/22/01 vs. S.J., 1-3)         Home       2 goals, twice (last: 9/22/01 vs. S.J., 1-3)         Road       4 goals (11/13/99 @ D.C., 0-4)	Most Corner Kicks Combined-Half  Cautions (Yellow Cards)  Most Cautions-Game  Most Cautions (Opponent)-Game  Most Cautions (Opponent)-Half  Most Cautions (Opponent)-Half  Most Cautions Combined-Game  Most Cautions Combined-Half  Ejections (Red Cards)  Most Ejections-Game  Most Ejections (Opponent)-Game  Most Ejections (Opponent)-Game  Most Ejections (Opponent)-Half	5, twice (last: 11/6/10 vs. COU)
Most SO Goals Allowed       2 [10/3/98 @ N.Y.]         Most SO Goals Combined       5 [10/3/98 @ N.Y.]         Most SO Attempts       5 [10/3/98 @ N.Y.]         Most SO Attempts Against       5 [10/3/98 @ N.Y.]         Most SO Attempts Combined       10 [10/3/98 @ N.Y.]         Most SO Attempts Combined       2 [10/3/98 @ N.Y.]         Most Consecutive SO Goals       2 [10/3/98 @ N.Y.]         Most Consecutive SO Goals Allowed       2 [10/3/98 @ N.Y.]         Most Consecutive SO Misses       None         Most Consecutive SO Misses       None         Most Consecutive SO Misses Combined       2 [10/3/98 @ N.Y.]         Largest Margin of Victory       4 goals [11/7/99 vs. D.C., 5-1]         Road       2 goals, twice [last: 10/22/99 @ T.B., 2-0]         Largest Deficit Overcome       1 goal, three times [last: 11/13/08 vs. CHI]         Largest Margin of Defeat       2 goals, twice (last: 9/22/01 vs. S.J., 1-3)         Home       2 goals, twice (last: 9/22/01 vs. S.J., 1-3)         Road       4 goals [11/13/99 @ D.C., 0-4)	Most Corner Kicks Combined-Half  Cautions (Yellow Cards)  Most Cautions-Game	5, twice (last: 11/6/10 vs. COU)
Most SO Goals Combined       5 [10/3/98 @ N.Y.)         Most SO Attempts       5 [10/3/98 @ N.Y.)         Most SO Attempts Against       5 [10/3/98 @ N.Y.)         Most SO Attempts Combined       10 [10/3/98 @ N.Y.]         Most Consecutive SO Goals       2 [10/3/98 @ N.Y.]         Most Consecutive SO Goals Allowed       None         Most Consecutive SO Goals Combined       2 [10/3/98 @ N.Y.]         Most Consecutive SO Misses       None         Most Consecutive SO Misses Combined       2 [10/3/98 @ N.Y.]         Most Consecutive SO Misses Combined       2 [10/3/98 @ N.Y.]         Most Consecutive SO Misses Combined       2 [10/3/98 @ N.Y.]         Largest Margin of Victory       4 goals [11/7/99 vs. D.C., 5-1]         Road       2 goals, twice [last: 10/22/99 @ T.B., 2-0]         Largest Margin of Defeat       2 goals, twice (last: 11/13/08 vs. CHI)         Largest Margin of Defeat       2 goals, twice (last: 9/22/01 vs. S.J., 1-3)         Home       2 goals, twice (last: 9/22/01 vs. S.J., 1-3)         Road       4 goals [11/13/99 @ D.C., 0-4)	Most Corner Kicks Combined-Half  Cautions (Yellow Cards)  Most Cautions-Game  Most Cautions (Opponent)-Game  Most Cautions (Opponent)-Half  Most Cautions (Opponent)-Half  Most Cautions Combined-Game  Most Cautions Combined-Half  Ejections (Red Cards)  Most Ejections-Game  Most Ejections (Opponent)-Game  Most Ejections (Opponent)-Half  Most Ejections (Opponent)-Half  Most Ejections (Opponent)-Half  Most Ejections Combined-Game  Most Ejections Combined-Game  Most Ejections Combined-Game  Most Ejections Combined-Half  Most Ejections Combined-Half  Most Ejections Combined-Half  Shootouts (SO) (1996-99)  Most SO Gools	5, twice (last: 11/6/10 vs. COU
Most SO Attempts	Most Corner Kicks Combined-Half  Cautions (Yellow Cards)  Most Cautions-Game  Most Cautions (Opponent)-Game  Most Cautions (Opponent)-Half  Most Cautions (Opponent)-Half  Most Cautions Combined-Game  Most Cautions Combined-Half  Ejections (Red Cards)  Most Ejections-Game  Most Ejections (Opponent)-Game  Most Ejections (Opponent)-Half  Most Ejections (Opponent)-Half  Most Ejections (Opponent)-Half  Most Ejections Combined-Game  Most Ejections Combined-Game  Most Ejections Combined-Game  Most Ejections Combined-Half  Most Ejections Combined-Half  Most Ejections Combined-Half  Shootouts (SO) (1996-99)  Most SO Gools	5, twice (last: 11/6/10 vs. COU
Most SO Altempts Against.       5 [10/3/98 @ N.Y.]         Most SO Altempts Combined       .10 [10/3/98 @ N.Y.]         Most Consecutive SO Goals.       2 [10/3/98 @ N.Y.]         Most Consecutive SO Goals Allowed       .0ne         Most Consecutive SO Goals Combined       2 [10/3/98 @ N.Y.]         Most Consecutive SO Misses       None         Most Consecutive SO Misses Combined       2 [10/3/98 @ N.Y.]         Most Consecutive SO Misses Combined       2 [10/3/98 @ N.Y.]         Largest Margin of Victory       4 goals [11/7/99 vs. D.C., 5-1]         Road       2 goals, twice [last: 10/22/99 @ T.B., 2-0]         Largest Deficit Overcome       1 goal, three times (last: 11/13/08 vs. CHI)         Largest Margin of Defeat       2 goals, twice (last: 9/22/01 vs. S.J., 1-3)         Home       2 goals, twice (last: 9/22/01 vs. S.J., 1-3)         Road       4 goals [11/13/99 @ D.C., 0-4)	Most Corner Kicks Combined-Half  Cautions (Yellow Cards)  Most Cautions-Game	5, twice (last: 11/6/10 vs. COL) 4 (9/30/98 vs. N.Y.) 4, twice (last: 11/8/08 vs. K.C. 2nd) 3, three times (last: 10/6/02 @ N.E. 2nd) 8 (10/6/02 @ N.E. 2nd) 1 (10/12/97 @ D.C.) 1, three times (last: 11/1/08 @ K.C.) 1, three times (last: 11/1/08 @ K.C. 2nd) 1, three times (last: 11/1/08 @ K.C. 2nd) 3, three times (last: 11/1/08 @ K.C. 2nd) 1, three times (last: 11/1/08 @ K.C. 2nd) 3 (10/3/98 @ N.Y.) 2 (10/3/98 @ N.Y.)
Most SO Altempts Combined       10 (10/3/98 @ N.Y.)         Most Consecutive SO Goals       2 (10/3/98 @ N.Y.)         Most Consecutive SO Goals Allowed       None         Most Consecutive SO Goals Combined       2 (10/3/98 @ N.Y.)         Most Consecutive SO Misses       None         Most Consecutive SO Altempts Missed Against       None         Most Consecutive SO Misses Combined       2 (10/3/98 @ N.Y.)         Largest Margin of Victory       4 goals (11/7/99 vs. D.C., 5-1)         Home       2 goals, twice (last: 10/22/99 @ T.B., 2-0)         Largest Deficit Overcome       1 goal, three times (last: 11/13/08 vs. CHI)         Largest Margin of Defeat       2 goals, twice (last: 9/22/01 vs. S.J., 1-3)         Home       2 goals, twice (last: 10/13/99 @ D.C., 0-4)	Most Corner Kicks Combined-Half  Cautions (Yellow Cards)  Most Cautions (Opponent)-Game  Most Cautions (Opponent)-Half  Most Cautions (Opponent)-Half  Most Cautions Combined-Game  Most Cautions Combined-Half  Ejections (Red Cards)  Most Ejections-Game  Most Ejections (Opponent)-Game  Most Ejections (Opponent)-Half  Most Ejections (Opponent)-Half  Most Ejections (Opponent)-Half  Most Ejections (Opponent)-Half  Most Ejections Combined-Game  Most Ejections Combined-Half  Steptions Combined-Half  Steptions Combined-Half  Shootouts (30) (1996-99)  Most SO Goals Allowed  Most SO Goals Combined  Most SO Goals Combined	5, twice (last: 11/6/10 vs. COL)
Most Consecutive SO Goals         2 (10/3/98 @ N.Y.)           Most Consecutive SO Goals Allowed         None           Most Consecutive SO Goals Combined         2 (10/3/98 @ N.Y.)           Most Consecutive SO Misses         None           Most Consecutive SO Alterpts Missed Against         None           Most Consecutive SO Misses Combined         2 (10/3/98 @ N.Y.)           Largest Margin of Victory         4 goals (11/7/99 vs. D.C., 5-1)           Road         2 goals, twice (last: 10/22/99 @ T.B., 2-0)           Largest Deficit Overcome         1 goal, three times (last: 11/13/08 vs. CHI)           Largest Margin of Defeat         2 goals, twice (last: 9/22/01 vs. S.J., 1-3)           Home         2 goals, twice (last: 9/22/01 vs. S.J., 1-3)           Road         4 goals (11/13/99 @ D.C., 0-4)	Most Corner Kicks Combined-Half  Cautions (Yellow Cards)  Most Cautions-Game  Most Cautions (Opponent)-Game  Most Cautions (Opponent)-Half  Most Cautions (Opponent)-Half  Most Cautions Combined-Game  Most Cautions Combined-Half  Ejections (Red Cards)  Most Ejections-Game  Most Ejections (Opponent)-Game  Most Ejections (Opponent)-Half  Most Ejections (Opponent)-Half  Most Ejections (Opponent)-Half  Most Ejections Combined-Game  Most Ejections Combined-Half  Most Ejections Combined-Half  Most Ejections Combined-Half  Shootouts (50) (1996-99)  Most SO Goals  Most SO Goals Allowed  Most SO Goals Combined	5, twice (last: 11/6/10 vs. COU
Most Consecutive SO Goals Allowed	Most Corner Kicks Combined-Half  Cautions (Yellow Cards)  Most Cautions-Game	
Most Consecutive SO Goals Combined       2 (10/3/98 @ N.Y.)         Most Consecutive SO Misses       None         Most Consecutive SO Misses       None         Most Consecutive SO Misses Combined       2 (10/3/98 @ N.Y.)         Largest Margin of Victory       4 goals (11/7/99 vs. D.C., 5-1)         Road       2 goals, twice (last: 10/22/99 @ T.B., 2-0)         Largest Deficit Overcome       1 goal, three times (last: 11/13/08 vs. CHI)         Largest Margin of Defeat       2 goals, twice (last: 9/22/01 vs. S.J., 1-3)         Home       2 goals, twice (last: 9/22/01 vs. S.J., 1-3)         Road       4 goals (11/13/99 @ D.C., 0-4)	Most Corner Kicks Combined-Half  Cautions (Yellow Cards)  Most Cautions-Game  Most Cautions (Opponent)-Game  Most Cautions (Opponent)-Game  Most Cautions (Opponent)-Half  Most Cautions Combined-Game  Most Cautions Combined-Half  Ejections Cautions Combined-Half  Most Ejections Game  Most Ejections (Opponent)-Game  Most Ejections (Opponent)-Half  Most Ejections (Opponent)-Half  Most Ejections Combined-Game  Most Ejections Combined-Game  Most Ejections Combined-Half  Most Ejections Combined-Half  Most Ejections Combined-Half  Most SO Goals Allowed  Most SO Goals Allowed  Most SO Goals Combined  Most SO Attempts Against.  Most SO Attempts Against.  Most SO Attempts Combined  Most SO Attempts Combined  Most SO Attempts Combined	5, twice (last: 11/6/10 vs. COU
Most Consecutive SO Misses         None           Most Consecutive SO Misses Combined         2 (10/3/98 @ N.Y.)           Largest Margin of Victory         4 goals (11/7/99 vs. D.C., 5-1)           Road         2 goals, twice (last: 10/22/99 @ T.B., 2-0)           Largest Margin of Defeat         2 goals, twice (last: 9/22/01 vs. S.J., 1-3)           Road         2 goals, twice (last: 9/22/01 vs. S.J., 1-3)           Road         4 goals (11/13/99 @ D.C., 0-4)	Most Corner Kicks Combined-Half  Cautions (Yellow Cards)  Most Cautions-Game	5, twice (last: 11/6/10 vs. COL)  4 (9/30/98 vs. N.Y.)  4, twice (last: 11/8/08 vs. K.C. 2nd)  3, three times (last: 10/6/02 @ N.E. 2nd)  8 (10/6/02 @ N.E. 2nd)  1 (10/12/97 @ D.C.)  1, three times (last: 11/1/08 @ K.C.)  1, three times (last: 11/1/08 @ K.C. 2nd)  1, three times (last: 11/1/08 @ K.C. 2nd)  3 (10/3/98 @ N.Y.)  5 (10/3/98 @ N.Y.)  5 (10/3/98 @ N.Y.)  5 (10/3/98 @ N.Y.)  5 (10/3/98 @ N.Y.)  1 (10/3/98 @ N.Y.)  2 (10/3/98 @ N.Y.)
Most Consecutive SO Altempts Missed Against         None           Most Consecutive SO Misses Combined         2 (10/3/98 @ N.Y.)           Largest Margin of Victory         4 goals (11/7/99 vs. D.C., 5-1)           Road         2 goals, twice (last: 10/22/99 @ T.B., 2-0)           Largest Deficit Overcome         1 goal, three times (last: 11/13/08 vs. CHI)           Largest Margin of Defeat         2 goals, twice (last: 9/22/01 vs. S.J., 1-3)           Road         4 goals (11/13/99 @ D.C., 0-4)	Most Corner Kicks Combined-Half  Cautions (Yellow Cards)  Most Cautions (Opponent)-Game  Most Cautions (Opponent)-Game  Most Cautions (Opponent)-Half  Most Cautions (Opponent)-Half  Most Cautions Combined-Game  Most Cautions Combined-Half  Ejections (Red Cards)  Most Ejections-Game  Most Ejections (Opponent)-Game  Most Ejections (Opponent)-Half  Most Ejections (Opponent)-Half  Most Ejections (Opponent)-Half  Most Ejections Combined-Game  Most Ejections Combined-Half  State (So) (1996-99)  Most SO Goals  Most SO Goals Allowed  Most SO Attempts  Most SO Attempts Against.  Most SO Attempts Combined  Most Consecutive SO Goals Allowed	5, twice (last: 11/6/10 vs. COU
Most Consecutive SO Misses Combined ∑       2 (10/3/98 @ N.Y.)         Largest Margin of Victory       .4 goals (11/7/99 vs. D.C., 5-1)         Home	Most Corner Kicks Combined-Half  Cautions (Yellow Cards)  Most Cautions-Game  Most Cautions (Opponent)-Game  Most Cautions (Opponent)-Half  Most Cautions (Opponent)-Half  Most Cautions Combined-Game  Most Cautions Combined-Half  Ejections (Red Cards)  Most Ejections-Game  Most Ejections (Opponent)-Game  Most Ejections (Opponent)-Half  Most Ejections (Opponent)-Half  Most Ejections (Opponent)-Half  Most Ejections Combined-Game  Most Ejections Combined-Half  Most Ejections Combined-Half  Sheotouts (\$0) (1996-99)  Most SO Goals Allowed  Most SO Goals Allowed  Most SO Attempts Against.  Most SO Attempts Against.  Most SO Attempts Combined  Most Consecutive SO Goals Allowed  Most Consecutive SO Goals Combined	5, twice (last: 11/6/10 vs. COU
Largest Margin of Victory     4 goals [11/7/99 vs. D.C., 5-1]       Home.     2 goals, twice (last: 10/22/99 @ T.B., 2-0)       Largest Deficit Overcome     1 goal, three times (last: 11/13/08 vs. CHI)       Largest Margin of Defeat     2 goals, twice (last: 9/22/01 vs. S.J., 1-3]       Home.     2 goals, twice (last: 9/22/01 vs. S.J., 1-3)       Road     4 goals [11/13/99 @ D.C., 0-4]	Most Corner Kicks Combined-Half  Cautions (Yellow Cards)  Most Cautions-Game	5, twice (last: 11/6/10 vs. COL)  4 (9/30/98 vs. N.Y.)  4, twice (last: 11/8/08 vs. K.C. 2nd)  3, three times (last: 10/6/02 @ N.E. 2nd)  8 (10/6/02 @ N.E. 2nd)  6 (10/6/02 @ N.E. 2nd)  1 (10/12/97 @ D.C.)  1, three times (last: 11/1/08 @ K.C. 2nd)  1, three times (last: 11/1/08 @ K.C. 2nd)  1, three times (last: 11/1/08 @ K.C. 2nd)  3 (10/3/98 @ N.Y.)  2 (10/3/98 @ N.Y.)  5 (10/3/98 @ N.Y.)  5 (10/3/98 @ N.Y.)  10 (10/3/98 @ N.Y.)  10 (10/3/98 @ N.Y.)  2 (10/3/98 @ N.Y.)  None  2 (10/3/98 @ N.Y.)
A goals (11/7/99 vs. D.C., 5-1)   Road   2 goals, twice (last: 10/22/99 @ T.B., 2-0)   Largest Deficit Overcome   1 goal, three times (last: 11/13/08 vs. CHI)   Largest Margin of Defeat   2 goals, twice (last: 9/22/01 vs. S.J., 1-3)   Road   4 goals (11/13/99 @ D.C., 0-4)	Most Corner Kicks Combined-Half  Cautions (Yellow Cards)  Most Cautions-Game  Most Cautions (Opponent)-Game  Most Cautions (Opponent)-Half  Most Cautions Combined-Game  Most Cautions Combined-Game  Most Cautions Combined-Half  Ejections (Red Cards)  Most Ejections-Game  Most Ejections (Opponent)-Half  Most Ejections (Opponent)-Half  Most Ejections (Opponent)-Half  Most Ejections Combined-Game  Most Ejections Combined-Half  Most SO Goals  Most SO Goals  Most SO Goals Allowed  Most SO Goals Allowed  Most SO Attempts Against  Most SO Attempts Against  Most Consecutive SO Goals Allowed  Most Consecutive SO Misses	5, twice (last: 11/6/10 vs. COL)
Road         2 goals, twice [last: 10/22/99 @ T.B., 2-0]           Largest Deficit Overcome         1 goal, three times (last: 11/13/08 vs. CHI)           Largest Margin of Defeat         2 goals, twice (last: 9/22/01 vs. S.J., 1-3)           Home         2 goals, twice (last: 9/22/01 vs. S.J., 1-3)           Road         4 goals [11/13/99 @ D.C., 0-4]	Most Corner Kicks Combined-Half  Cautions (Yellow Cards)  Most Cautions-Game	5, twice (last: 11/6/10 vs. COL)
Largest Deficit Overcome     1 goal, three times (last: 11/13/08 vs. CHI)       Largest Margin of Defeat     2 goals, twice (last: 9/22/01 vs. S.J., 1-3)       Home     4 goals (11/13/99 @ D.C., 0-4)	Most Corner Kicks Combined-Half  Cautions (Yellow Cards)  Most Cautions-Game	5, twice (last: 11/6/10 vs. COL)  4 (9/30/98 vs. N.Y.)  4, twice (last: 11/8/08 vs. K.C. 2nd)  3, three times (last: 10/6/02 @ N.E. 2nd)  1 (10/6/02 @ N.E. 2nd)  1 (10/12/97 @ D.C.)  1, three times (last: 11/1/08 @ K.C. 2nd)  1, three times (last: 11/1/08 @ K.C. 2nd)  1, three times (last: 11/1/08 @ K.C. 2nd)  3 (10/3/98 @ K.C. 2nd)  3 (10/3/98 @ N.Y.)  5 (10/3/98 @ N.Y.)  5 (10/3/98 @ N.Y.)  5 (10/3/98 @ N.Y.)  1 (10/3/98 @ N.Y.)  2 (10/3/98 @ N.Y.)  2 (10/3/98 @ N.Y.)  None  None  None  None
Home	Most Corner Kicks Combined-Half  Cautions (Yellow Cards)  Most Cautions-Game	5, twice (last: 11/6/10 vs. COL)
Home         2 goals, twice (last: 9/22/01 vs. S.J., 1-3)           Road         4 goals (11/13/99 @ D.C., 0-4)	Most Corner Kicks Combined-Half  Cautions (Yellow Cards)  Most Cautions-Game	5, twice (last: 11/6/10 vs. COL)  4 (9/30/98 vs. NY.)  4, twice (last: 11/8/08 vs. KC 2nd)  3, three times (last: 10/6/02 @ N.E 2nd)  6 (10/6/02 @ N.E 2nd)  1 (10/12/97 @ D.C.)  1, three times (last: 11/1/08 @ K.C 2nd)  3 (10/3/98 @ K.C 2nd)  3 (10/3/98 @ NY.)  2 (10/3/98 @ NY.)  5 (10/3/98 @ NY.)  5 (10/3/98 @ NY.)  10 (10/3/98 @ NY.)  10 (10/3/98 @ NY.)  10 (10/3/98 @ NY.)  10 (10/3/98 @ NY.)  None  2 (10/3/98 @ NY.)  None  None  2 (10/3/98 @ NY.)  None  None  4 goals (11/7/99 vs. D.C., 5-1)  2 goals, twice (last: 10/22/99 @ T.B., 2-0)
Home         2 goals, twice (last: 9/22/01 vs. S.J., 1-3)           Road         4 goals (11/13/99 @ D.C., 0-4)	Most Corner Kicks Combined-Half  Cautions (Yellow Cards)  Most Cautions-Game	5, twice (last: 11/6/10 vs. COL)  4 (9/30/98 vs. N.Y.)  4, twice (last: 11/8/08 vs. K.C 2nd)  3, three times (last: 10/6/02 @ N.E 2nd)  1 (10/12/97 @ D.C.)  1, three times (last: 11/1/08 @ K.C 2nd)  3 (10/3/98 @ K.C 2nd)  3 (10/3/98 @ N.Y.)  2 (10/3/98 @ N.Y.)  5 (10/3/98 @ N.Y.)  5 (10/3/98 @ N.Y.)  10 (10/3/98 @ N.Y.)  10 (10/3/98 @ N.Y.)  10 (10/3/98 @ N.Y.)  None  2 (10/3/98 @ N.Y.)  None  3 (10/3/98 @ N.Y.)  None  4 goals (11/7/99 vs. D.C., 5-1)  2 goals, twice (last: 10/22/99 @ T.B. 2-0)
Road 4 goals (11/13/99 @ D.C., 0-4)	Most Corner Kicks Combined-Half  Cautions (Yellow Cards)  Most Cautions-Game	5, twice (last: 11/6/10 vs. COL)  4 (9/30/98 vs. N.Y.)  4, twice (last: 11/8/08 vs. K.C 2nd)  3, three times (last: 10/6/02 @ N.E 2nd)  1 (10/12/97 @ D.C.)  1, three times (last: 11/1/08 @ K.C 2nd)  3 (10/3/98 @ K.C 2nd)  3 (10/3/98 @ N.Y.)  5 (10/3/98 @ N.Y.)  5 (10/3/98 @ N.Y.)  5 (10/3/98 @ N.Y.)  10 (10/3/98 @ N.Y.)  10 (10/3/98 @ N.Y.)  10 (10/3/98 @ N.Y.)  None  2 (10/3/98 @ N.Y.)  None  3 (10/3/98 @ N.Y.)  None  4 goals (11/7/99 vs. D.C., 5-1)  2 goals, twice (last: 10/22/99 @ T.B. 2-0)
4 gais [1] [13] 79 @ D.C., 0-4]	Most Corner Kicks Combined-Half  Cautions (Yellow Cards)  Most Cautions-Game	5, twice (last: 11/6/10 vs. COL)
	Most Corner Kicks Combined-Half  Cautions (Yellow Cards)  Most Cautions-Game  Most Cautions (Opponent)-Game  Most Cautions (Opponent)-Half  Most Cautions Combined-Game  Most Cautions Combined-Half  Most Cautions Combined-Half  Most Ejections (Deponent)-Half  Most Ejections-Game  Most Ejections (Opponent)-Half  Most Ejections (Opponent)-Half  Most Ejections (Opponent)-Half  Most Ejections Combined-Game  Most Ejections Combined-Half  Most Ejections Combined-Half  Most Ejections Combined-Half  Most Signation Combined-Half  Most So Goals  Most SO Goals  Most SO Goals  Most SO Goals  Most SO Goals Allowed  Most SO Attempts Against  Most SO Attempts Combined  Most SO Attempts Combined  Most Consecutive SO Goals Allowed  Most Consecutive SO Goals Allowed  Most Consecutive SO Goals Allowed  Most Consecutive SO Misses  Most Consecutive SO Attempts Missed Against  Most Consecutive SO Misses  Most Consecutive SO Misses  Most Consecutive SO Misses Combined  Largest Margin of Victory  Home  Road  Largest Margin of Defeat  Home	5, twice (last: 11/6/10 vs. COL)

SEASON	
Wins	
Most Wins	
Most Home Wins	3 (2008)
Most Regulation Wins.	3 (2008)
Most Shootout Wins	
Fewest Wins	
Fewest Home Wins	0, five times (1996, 2001, 2004, 2009, 2010)
Fewest Road Wins	
Fewest Regulation Wins Fewest Shootout Wins	0, three times (2001, 2004, 2009)
Tewest Sticolout vviits	O, linee lines (1770, 1777, 1777)
Most Consecutive Wins	
Overall Home	
Home	
KOGG	
Losses	
Most Losses.	
Most Home Losses	
Most Road Losses	
Most Regulation Losses  Most Shootout Losses	
Fewest Losses	
Fewest Home Losses	
Fewest Road Losses.	
Fewest Regulation Losses	
Fewest Shootout Losses	
Most Consecutive Losses	
Overall	2. three times (last: 10/31/09 @ RSI to 11/5/09 vs. RSI)
Home	1 (10/9/02 vs. N.E Active)
Home	
Ties	
Most Ties	
Most Home Ties.	2 (2004)
Most Road Ties	0 thre times (1999, 2001, 2009)
Enwest Home Ties	
Tewest Florite Ties	
Fewest Road Ties.	
Fewest Road Ties	0, three times (1999, 2001, 2009)
Fewest Road Ties  Most Consecutive Ties	Ö, three times (1999, 2001, 2009)
Fewest Road Ties	
Fewest Road Ties Most Consecutive Ties	
Fewest Road Ties  Most Consecutive Ties  Overall  Home  Road	
Fewest Road Ties  Most Consecutive Ties Overall	
Fewest Road Ties  Most Consecutive Ties Overall. Home	
Fewest Road Ties  Most Consecutive Ties Overall. Home	
Fewest Road Ties  Most Consecutive Ties Overall	
Fewest Road Ties  Most Consecutive Ties Overall	
Fewest Road Ties  Most Cansecutive Ties Overall	
Fewest Road Ties  Most Consecutive Ties Overall	
Fewest Road Ties  Most Consecutive Ties Overall. Home. Road.  Geals Most Goals. Most Goals Allowed Fewest Goals Allowed Fewest Goals Allowed Most Shutouts Recorded Most Shutouts Recorded Most Shutouts Recorded Lowest Goals Per Game Average. Lowest Goals Per Game Average.	
Fewest Road Ties  Most Cansecutive Ties Overall Home Road  Goals Most Goals Most Goals Allowed Fewest Goals Allowed Fewest Goals Allowed Most Shutouts Recorded Most Shutouts Recorded Most Shutouts Recorded Lighest Goals Per Game Average Lowest Goals Against Highest Goals Against Per Game Average.	
Fewest Road Ties  Most Consecutive Ties Overall	
Fewest Road Ties  Most Consecutive Ties Overall	
Fewest Road Ties  Most Consecutive Ties Overall	
Fewest Road Ties  Most Cansecutive Ties Overall	
Fewest Road Ties  Most Cansecutive Ties Overall	
Fewest Road Ties  Most Cansecutive Ties Overall	
Fewest Road Ties  Most Cansecutive Ties Overall	
Fewest Road Ties  Most Cansecutive Ties Overall	
Fewest Road Ties  Most Cansecutive Ties Overall	
Fewest Road Ties  Most Cansecutive Ties Overall	
Fewest Road Ties  Most Cansecutive Ties Overall	
Fewest Road Ties  Most Cansecutive Ties Overall. Home	
Fewest Road Ties  Most Cansecutive Ties Overall	
Fewest Road Ties  Most Cansecutive Ties Overall Home Road  Geals Most Goals Most Goals Most Goals Most Goals Allowed Fewest Goals Fewest Goals Fewest Goals Most Shutouts Recorded Most Shutouts Recorded Against Highest Goals Per Game Average Lowest Goals Per Game Average. Lowest Goals Against Per Game Average. Lowest Goals Against Per Game Average. Most Consecutive Minutes Without a Goal Most Consecutive Minutes Without a Goal Most Consecutive Games with a Goal Most Consecutive Games with a Goal Most Consecutive Games without a Goal by Opponent Most Consecutive Games without a Goal by Opponent Most Sonsecutive Games without a Goal by Opponent  Most Shots Against Fewest Assists Against  Shots Most Shots Against Most Shots Against	
Fewest Road Ties  Most Cansecutive Ties Overall Home Road  Goals  Most Goals Most Goals Most Goals Allowed Fewest Goals Fewest Goals Allowed Nost Shutouts Recorded Most Shutouts Recorded Most Shutouts Recorded Against Highest Goals Per Game Average Lowest Goals Per Game Average Lowest Goals Per Game Average Lowest Goals Per Game Average Most Consecutive Minutes Without Goal Most Consecutive Minutes Without Goal Most Consecutive Games with a Goal Most Consecutive Games with a Goal Most Consecutive Games with a Goal Most Consecutive Games without a Goal Most Consecutive Games without a Goal Most Consecutive Games with a Goal by Opponent. Most Consecutive Games with a Goal by Opponent.  Assists Most Assists Fewest Assists Fewest Assists Against Fewest Assists Against Fewest Shots Most Most Most Most Most Most Most Most	
Fewest Road Ties  Most Cansecutive Ties Overall Home Road  Geals Most Goals Most Goals Most Goals Most Goals Allowed Fewest Goals Fewest Goals Fewest Goals Most Shutouts Recorded Most Shutouts Recorded Against Highest Goals Per Game Average Lowest Goals Per Game Average. Lowest Goals Against Per Game Average. Lowest Goals Against Per Game Average. Most Consecutive Minutes Without a Goal Most Consecutive Minutes Without a Goal Most Consecutive Games with a Goal Most Consecutive Games with a Goal Most Consecutive Games without a Goal by Opponent Most Consecutive Games without a Goal by Opponent Most Sonsecutive Games without a Goal by Opponent  Most Shots Against Fewest Assists Against  Shots Most Shots Against Most Shots Against	
Fewest Road Ties  Most Cansecutive Ties Overall Home Road  Goals  Most Goals Most Goals Most Goals Allowed Fewest Goals Fewest Goals Allowed Nost Shutouts Recorded Most Shutouts Recorded Most Shutouts Recorded Against Highest Goals Per Game Average Lowest Goals Per Game Average Lowest Goals Per Game Average Lowest Goals Per Game Average Most Consecutive Minutes Without Goal Most Consecutive Minutes Without Goal Most Consecutive Games with a Goal Most Consecutive Games with a Goal Most Consecutive Games with a Goal Most Consecutive Games without a Goal Most Consecutive Games without a Goal Most Consecutive Games with a Goal by Opponent. Most Consecutive Games with a Goal by Opponent.  Assists Most Assists Fewest Assists Fewest Assists Against Fewest Assists Against Fewest Shots Most Most Most Most Most Most Most Most	
Fewest Road Ties  Most Cansecutive Ties Overall Home Road  Goals Most Goals Most Goals Most Goals Allowed Fewest Goals Fewest Goals Fewest Goals Fewest Goals Most Shutouts Recorded Against Highest Goals Fer Game Average Lowest Goals Per Game Average. Lowest Goals Against Per Game Average. Highest Goals Against Per Game Average. Most Consecutive Minutes Without Goal Most Consecutive Minutes Without Goal Most Consecutive Games with a Goal by Opponent Most Consecutive Games with a Goal Most Consecutive Games without a Goal by Opponent Most Consecutive Games without a Goal by Opponent Most Consecutive Games without a Goal by Opponent Most Consecutive Games without a Goal by Opponent Most Sonsecutive Games without a Goal by Opponent  Assists  Most Assists Against Fewest Assists Against Fewest Shots Against  Shots an Goal (SOG) Most SOG	
Fewest Road Ties  Most Consecutive Ties Overall	
Fewest Road Ties  Most Cansecutive Ties Overall Home Road  Goals Most Goals Most Goals Most Goals Allowed Fewest Goals Fewest Goals Fewest Goals Fewest Goals Most Shutouts Recorded Against Highest Goals Fer Game Average Lowest Goals Per Game Average. Lowest Goals Against Per Game Average. Highest Goals Against Per Game Average. Most Consecutive Minutes Without Goal Most Consecutive Minutes Without Goal Most Consecutive Games with a Goal by Opponent Most Consecutive Games with a Goal Most Consecutive Games without a Goal by Opponent Most Consecutive Games without a Goal by Opponent Most Consecutive Games without a Goal by Opponent Most Consecutive Games without a Goal by Opponent Most Sonsecutive Games without a Goal by Opponent  Assists  Most Assists Against Fewest Assists Against Fewest Shots Against  Shots an Goal (SOG) Most SOG	

Game-Winning Goals (GWG)	
Most GWG	
Fewest GWG	
Game-Winning Assists (GWA)	
Most GWA	
Fewest GWA	
Penalty Kicks (PK)	
Most PK Goals	
	None
Most Consecutive Games with a PK Attempt by Opponent	
Blocks	
Most Goalmouth Blocks	
Most Goalmouth Blocks by Opponent	
Fewest Goalmouth Blocks by Opponing	
rewest Coulinount blocks by Oppotietti	
Offsides	
	2 (2007)
, 11	
Corner Kicks (CK)	
	8 (2009)
	5 (2009)
Fouls Committed (FC)	
Fewest FC	
Fouls Suffered (FS)	
Fewest FS.	
Cautions (Yellow Cards)	
	8 (1998)
	3 (2009)
Fewest Cautions by Opponent	
Ejections (Red Cards)	
	1 (1997)
Shootouts (SO) (1996-99)	1 (1000)
	3 (1998)
Fewest SO Goals	0, three times (1996, 1997, 1999)
Most SO Attempts Against.	
Most Consecutive Games Going to a SO	
Most Consecutive Games Going to a SO	

## PLAYOFF INDIVIDUAL RECORDS

### GAMI

GAME	
Goals	0.11 (2) (7)(00 0.0)
	3, John (11/7/99 vs. D.C.)
Most Goals Against	2, six times (last: Donovan 9/22/01 vs. S.J.)
Goal Streaks	
	1', Paz (9/28/96 @ T.B.)
	2' (47'), McBride (10/18/98 vs. D.C.)
	3', McBride (9/30/98 vs. N.Y.)
Fastest Hat Trick (3 goals)	
Most Goals In Consecutive Games	
Consecutive Games with a Goal	
Assists	
	3, Etcheverry (11/13/99 @ D.C.)
Points	
Shots	
	7, twice (last: Lassiter 11/13/99 @ D.C.)
Wosi Oliois Aguilisi	7, Twice (ids). Edssilor 11, 10, 77 & D.C.
Shots on Goal (SOG)	
	4, John (11/7/99 vs. D.C.)
Most SOG Against	
Penalty Kick (PK) Goals	
	1, twice (last: Findley 11/5/09 vs. RSL)
Penalty Kick (PK) Attempts	
	1, twice (last: Findley 11/5/09 vs. RSL)
Thosa i it i main più i gamai i	
Blocks	
	1, five times (last: Dunseth 10/6/02 @ N.E.)
Most Blocks Against	
Fouls Committed (FC)	
	6, Elcock (11/7/99 vs. D.C.)
Most FC Against	
Fouls Suffered (FS)	
	9, twice (last: Williams & John 10/3/98 @ N.Y.)
Offsides	
	5 Jahn (30/17/00 T.D.)
Mosi Offsides Against	4, Twice (last. 10/31/04 vs. N.E.)
Corner Kicks (CK)	
	9, Garcia (10/6/02 @ N.E.)
Most CK Against	8, Etcheverry (10/18/98 vs. D.C.)

GOALKEEPING	
Shots Faced	
	10. Friedel (9/25/96 vs. T.B.)
	10, Theder (7/25/70 vs. 1.B.)
	1, twice (last: Hesmer 11/23/08 vs. N.Y.)
	2, five times (last: Pickens 10/28/10 @ COL)
	8, Busch (9/25/02 @ S.J.)
	10, Brown (10/12/02 @ N.E.)
	1, Hartman (11/8/08 vs. K.C.)
Catches/Punches (CP) (1996-2004)	
Most Catches/Punches	
Most Catches/Punches - Opponent	9, Garlick (10/15/97 vs. D.C.)
Goals Against (GA)	
	5, twice (last: Presthus 11/7/99 vs. D.C.)
Fewest GA - Opponent.	
Penalty Kick (PK) Goals Allowed	
	1, Sommer (9/30/98 vs. N.Y.)
Most PK Goals Allowed - Opponent	1, Cannon (9/22/01 vs. S.J.)
Penalty Kick (PK) Attempts Faced	
Most PK Attempts Faced - Opponent	1, Cannon (9/22/01 vs. S.J.)
Shootout (SO) Goals Allowed	
	3, Meola (10/3/98 @ N.Y.)
	2, Sommer (10/3/98 @ N.Y.)
Fewest SO Goals Allowed-Opponent	
Shootout (SO) Attempts Faced (1996-99)	
	5, Sommer (10/3/98 @ N.Y.)
Fewest SO Attempts Faced - Opponent.	5, Meola (10/3/98 @ N.Y.)



	ASON
	ies Played
1.	12 tied with
	10 tied with
	Eight fied with
Gam	es Started
1.	Soven tied with 5 1008
	Eight tied with
	Nine tied with
Min	
Mini	Five tied with 470 2002
2	Five tied with
	Three tied with
Goa	
1.	Stern John         5         1999           Brian McBride         4         1998
2.	loff Cunningham 3 1000
٥.	Jeff Cunningham 3 1999 Stern John 3 1998 Guillermo B. Schelotto 2 2009
5.	Guillermo B. Schelotto 2 2009
6.	Chad Marshall         2         2008           Freddy Garcia         2         2002           Brian McBride         2         2002           Jason Farrell         2         1997
	Freddy Garcia
	Brian McBride
	Jason Farrell         2         1997           Brian McBride         2         1996
	Brian McBride
Assi	sts
1.	Guillermo B. Schelotto 6 2008 Jeff Cunningham 4 2002
2.	Jeff Cunningham42002
	Andy Williams 4 1998
4. 5.	Ansil Elcock
Э.	Edson Buddle
	John DeBrito 2 1999
	Brian McBride
	Robert Warzycha2 1999
	Andy Williams 2 1999
	Todd Yeagley2 1999
	Edson Buddle. 2 2002 Kyle Martino. 2 2 2002 John DeBrito. 2 1999 Brian McBride 2 1999 Robert Warzycha. 2 1999 Andy Williams 2 1999 Todd Yeagley. 2 1999 Brian Maisonneuve 2 1997 Robert Warzycha. 2 1997
	Robert Warzycha2 1997
Poin	ts
1.	Stern John     11     1999       Brian McBride     8     1998       Jeff Cunningham     7     1998       Stern John     7     1998       Guillermo B. Schelotto     6     2008
2.	Brian McBride 1998
3.	Jeff Cunningham/ 1999
5.	Guillermo B Schelotto 6 2008
٥.	Alejandro Moreno62008
Shot	
1.	Stern John         21         1999           Brian McBride         20         2002
2. 3.	Brian McBride
4.	Robert Warzycha 17 1997 Freddy Garcia 16 2002 Stern John 14 1998
5.	Stern John 14 1998
	s on Goal
1.	Stern John         13         1999           Freddy Garcia         9         2002           Brian McBride         9         2002
2.	Brian McBrida 9 2002
4.	Brian McBride 8 1998
5.	Brian McBride
Gan	e-Winning Goals
1.	Robbie Rogers         1         2010           Brad Evans         1         2008
	Eddie Gaven 1 2008
	Chad Marshall
	Chad Marshall       1       .2008         Freddy Garcia       1       .2002         Brian McBride       1       .2002
	Brian McBride 1 2002
	Jeff Cunningham
	Stern John         1         1999           Brian West         1         1999
	Jason Farrell 1998
	Jason Farrell       1       1998         Brian McBride       1       1998         Brian McBride       1       1997
	Brian McBride 1 1997
	A.J. Wood
	Brian McBride 1 1996

Game	-Winning Assists	
1.	Guillermo B. Schelotto 2  Edson Buddle	2008
	Edson Buddle 2	2002
	Jeff Cunningham 2	2002
	John DeBrito2	1999
5.	John DeBritio   2   Emmanuel Ekpo   1	2010
	Brian Carroll 1	2008
	Alejandro Moreno1	2008
	Jeff Cunningham 1	1999
	Brian West1	1999
	Andy Williams 1	1999
	lodd Yeagley	1998
	Ansil ElcockI	1997
	Jason Farrell I	1997
	Pete MarinoI	1997
	Robert Warzycha	1004
	bridii Maisonneuve i	1770
Penal	ty Kicks	
1.	Robert Warzycha1	2001
Block	s	
1.	Brian Dunseth 1	2002
	Brian Dunseth 1	1999
	Mike Lapper 1	1999
	Robert Warzycha1	1999
	Ubusuku Abukusumo 1	1998
	Robert Warzycha	1996
	Committed	
1.	Todd Yeagley13	1998
	Duncan Oughton 13	2002
3.	Brian Dunseth 11	2002
	Stern John 11	1999
	Committee         13           Todd Yeagley         13           Duncan Oughton         13           Brian Dunseth         11           Stern John         11           Mike Lapper         11	1997
	Suffered	1000
1.	Deing AA-Deide	1000
2.	Charallaha 15	1000
٥.	And. (M/:II: and 15	1000
	Stern John         22           Brian McBride         19           Stern John         15           Andy Williams         15           Todd Yeagley         15	1008
	Toda Teagley15	1770
Offsi	des	
1.	Stern John 11	1999
2.		
3.	Brian West4	1999
	Stern John 4	1998
5.	Andres Mendoza3	2010
	Jeff Cunningham3	2001
	Brian McBride3	1999
	Andy Williams 3	1998
	Brian McBride 6 Brian West 4 Stern John 4 Andres Mendoza 3 Jeff Cunningham 3 Brian McBride 3 Andy Williams 3 Adrian Paz 3	1996
Corne	er Kicks	
1.	Freddy Garcia	2002
2.	kobert warzycha	1999
3.	Andy Williams	1998
4. 5.	Debast Wassishe 10	1007
J.	Robert Warzycha10	177/
Cauti	ons (Yellow Cards)	
1.	Ricardo Iribarren3	1998
	Robert Warzycha3	1997
3.	Gino Padula 2	2008
	Mike Clark 2	2001
	Mike Clark2	1999
	John DeBrito2	1999
	Robert Warzycha2	1999
	Todd Yeagley2	1999
	Ansil Elcock2	1998
	Jason Farrell2	1998
	Brian McBride2	1998
	Mike Clark2	1997
	Thomas Dooley2	1997
	Paul Caligiuri2	1996
	Ricardo Iribarren 2	1996
	Ricardo Iribarren.   3   Robert Warzycha   3   3   3   3   3   3   3   3   3	1996
Fiorti	ons (Red Cards)	
1.	Rob Smith1	1997

Shoo	stouts (1996-99)
1	Thomas Dooley 1/1 1998
	Stern John   1/1   1998   1/1   1998   1/1   1998   1/1   1998   1/1   1998   1/1   1998   1/1   1998   1/1   1998   1/1   1998   1/1   1998   1/1   1998   1/1   1998   1/1   1998   1/1   1/
4.	Billy Thompson
**.	Todd Yeagley0/1 1998
SE	ASON
GO	ALKEEPING
Gam	es Played
1.	Jon Busch         5         2002           Mark Dougherty         5         1999           Juergen Sommer         5         1998           William Hesmer         4         2008
	Juergen Sommer
4.	William Hesmer
Min	I D I 470 0000
1. 2.	Jon Busch       470       2002         Mark Dougherty       450       1999         Juergen Sommer       450       1998         William Hesmer       360       2008
	Juergen Sommer450 1998
4.	William Hesmer3602008
5.	Brad Friedel
Shot 1.	Brad Friedel 40 1006
2.	Juergen Sommer
3.	Jon Busch272002
5.	Brad Friedel.     40     1996       Juergen Sommer     29     1998       Jon Busch     27     2002       Mark Dougherty     27     1999       Brad Friedel     25     1997
٥.	Brad Triedel23 1777
Save	95
1.	Brad Friedel 20 1996
3.	Mark Dougherty 17 1999
	Jon Busch         21         2002           Brad Friedel         20         1996           Mark Dougherty         17         1998           Juergen Sommer         17         1998           Part Friedel         14         1907
5.	Brad Friedel14 1997
Cato	hes/Punches 6-2004)
1.	Juergen Sommer 26 1998
2.	Mark Dougherty20 1999
3. 4.	Jon Busch
5.	Duergen Sommer
	s Against
1.	Signature   1   1998
2.	Mark Dougherty7 1999
4.	Brad Friedel
5.	Jon Busch
	Brad Friedel5 1997
Low	est GAA
(god	ls-against average)
1.	William Hesmer 0.752008
3.	Jon Busch
4.	Andy Gruenebaum       0.86       2010         Jon Busch       0.96       2002         Jon Busch       1.00       2004         Brad Friedel       1.25       1997
5.	Brad Friedel 1.25 1997
Pend	ılty Kicks
1.	William Hesmer 1/1 2009
	Gls./Att. William Hesmer
Win	
1.	\\/:  :=== 4 2009
	Mark Dougherty3 1999
4.	Juergen Sommer
7.	Wildlin Hesinet     4       Mark Dougherty     3     1999       Juergen Sommer     3     1998       Jon Busch     2     2002       Brad Friedel     2     1997
1	
Loss	William Hesmer22009
	Tom Procthus 2 2001
	Mark Dougherty 2 1999
	Juergen Sommer         2         1998           Brad Friedel         2         1997



Shut	outs
1.	Mark Dougherty
2.	William Hesmer 12008
	William Hesmer       1       2008         Jon Busch       1       2002         Brad Friedel       1       1 1997
	brad Friedei 1 1997
Shor	stout Record (1996-99)
1	Juergen Sommer 1-0 1998
	Joseph Common
	otout Goals Faced
(199	6-99)
	Gls./Att.
1.	Juergen Sommer 2/5 1998
CA	REER
Gam	es Played
- 1.	Brian McBride22
	Mike Clark 22
3.	Todd Yeagley17
	Robert WarzychaI/
	Brian Maisonneuve 17
C	es Started
Gam 1.	Brian McBride22
1.	Mike Clark 22
3.	Todd Yeagley
0.	Brian Maisonneuve
4.	Robert Warzycha13
Minu	otes Played
1.	Brian McBride
2.	Mike Clark 1,869
3.	lodd Yeagley
4.	Brian Maisonneuve
5.	Robert Warzycha
Goal	
1.	Brian McBride9
2.	Stern John 8
3.	Stern John
٠.	Jeff Cunningham3
5.	Guillermo Barros Schelotto2
	Eddie Gaven2
	Chad Marshall2
	Edson Buddle2
	Robert Warzycha2
	Thomas Dooley
	Freddy Garcia2
Unt	Tricks
1.	Stern John 1
	Oldin John
Assi	sts
1.	Guillermo Barros Schelotto7
2.	Andy Williams6
3.	Andy Williams
	Robert Warzycha5
	Jeff Cunningham5
Poin	le .
1.	Brian McBride21
2.	Stern John
3.	Jeff Cunningham
	Stern John         18           Jeff Cunningham         11           Guillermo Barros Schelotto         11
5.	Robert Warzycha9
Shot	
1.	Brian McBride53
2.	Robert Warzycha
3. 4.	Stern John
5.	Freddy Garcia
0.	,
	s on Goal
1.	Brian McBride25
2.	Stern John20
3.	Jeff Cunningham 11
4.	Robert Warzycha9
	Freddy Garcia
	Brian Maisonneuve9
Gam	e-Winning Goals
1	Brian McBride4
	T et leul 1

Gam		
	e-Winning Assists	
1.		3
2.	Guillermo B. Scho	elotto2
	Edson Buddle John DeBrito	2
_	John DeBrito	
5.	Ten tied with	1
Pone	ılty Kicks	
1.	Robert Warzycho	
Bloc		
-1.	Six tied with	1
Foul	s Committed	
1.	Mike Clark	36
2.	Robert Warzycho	3 31
3.	Todd Yeagley	29
4.	Mike Clark Robert Warzycho Todd Yeagley Ansil Elcock Mike Lapper	27
	Mike Lapper	2/
Foul	. CII	
1.	Brian McBride	48
۷.	Stern John	37
3.	Todd Yeagley	27
	Robert Warzycho	127
	Brian McBride Stern John Todd Yeagley Robert Warzycho Jeff Cunningham	2/
Offs	ides	
1.	Stern John Brian McBride . Brian West	15
2.	Brian McBride .	13
3.	Brian West	
5.	Jen Commingnam	
J.	Emilio Renteria Jason Farrell	
	Pete Marino	
	er Kicks	4.
1. 2.	Robert Warzycho	143
3.	Guillermo Barros	Schelotto 17
4.	John Wilmar Pere	z10
5.	Freddy Garcia Guillermo Barros John Wilmar Pere Andy Williams	13
Caut		
1.	Pobort Warzycho	, (
2.	Miles Clark	
3.	Ricardo Iribarren Todd Yeagley Thomas Dooley Brian McBride	5
4. 5.	lodd Yeagley	4
٥.	Brian McBride	
	bridii Mebrido	
Eject		
1.	Rob Smith	
Shor	otout Attempts	
(199	(6-99)	
		Gls./Att%
1.	Thomas Dooley	1/1 100
	Stern John	
		1/1 100
4.	Billy Thompson Andy Williams	1/1100 1/1100 0/1
4.	Andy Williams Todd Yeagley	1/1100 1/1100 0/10
4.	Billy Thompson Andy Williams Todd Yeagley	1/1 100 1/1 100 1/1 100 0/1 0
	Andy Williams Todd Yeagley	1/1 100 1/1 100 0/1 0
GO	Andy Williams Todd Yeagley  DALKEEPING  Jes Played	
GO	Andy Williams Todd Yeagley  DALKEEPING  Jes Played	
GO Gam	Andy Williams Todd Yeagley  DALKEEPING  Jes Played	
GO Gam 1.	Andy Williams Todd Yeagley  DALKEEPING Les Played Jon Busch Brad Friedel William Hesmer,	
GO Gam	Andy Williams Todd Yeagley  DALKEEPING  les Played Jon Busch  Brad Friedel William Hesmer .  Mark Doughetty	
GO Gam 1. 3. 4.	Andy Williams Todd Yeagley  DALKEEPING  Les Played  Jon Busch  Brad Friedel  William Hesmer.  Mark Dougherty.  Juergen Sommer	
GO Gam 1. 3. 4.	Andy Williams Todd Yeagley  DALKEEPING es Played Jon Busch Brad Friedel William Hesmer Mark Dougherty Juergen Sommer	
GO Gam 1. 3. 4.	Andy Williams Todd Yeagley  DALKEEPING es Played Jon Busch Brad Friedel William Hesmer Mark Dougherty Juergen Sommer	
GC Gam 1. 3. 4. Gam 1.	Andy Williams Todd Yeagley  ALKEEPING  Les Played  Jon Busch  Brad Friedel  William Hesmer.  Mark Dougherty.  Juergen Sommer  Les Started  Jon Busch  Brad Friedel  William Hesmer.	
GO Gam 1. 3. 4.	Andy Williams Todd Yeagley  SALKEEPING  Bes Played Jon Busch Brad Friedel William Hesmer. Mark Dougherty. Juergen Sommer  Brad Friedel Jon Busch Brad Friedel William Hesmer. Mark Dougherty. Mark Dougherty. Mark Dougherty.	
GC Gam 1. 3. 4. Gam 1.	Andy Williams Todd Yeagley  PALKEEPING  es Played Jon Busch  William Hesmer Mark Dougherty Juergen Sommer  tes Started Jon Busch  Brad Friedel	
Gam 1. 3. 4.  Gam 1. 3. 4.	Andy Williams Todd Yeagley  ALKEEPING  Brot Friedel  William Hesmer.  Mark Dougherty.  Juergen Sommer  Jon Busch  Brot Friedel  William Hesmer.  Mark Dougherty.  Juergen Sommer  William Hesmer.  Mark Dougherty.  Juergen Sommer	
Gam 1. 3. 4.  Gam 1. 4.  Mino	Andy Williams Todd Yeagley  DALKEEPING  ses Played Jon Busch Brod Friedel William Hesmer Mark Dougherty Juergen Sommer  ses Started Jon Busch Brod Friedel William Hesmer Mark Dougherty Juergen Sommer  starte Played	
Gam 1. 3. 4.  Minu 1. 2.	Andy Williams Todd Yeagley  DALKEEPING  ses Played Jon Busch Brod Friedel William Hesmer Mark Dougherty Juergen Sommer  ses Started Jon Busch Brod Friedel William Hesmer Mark Dougherty Juergen Sommer  starte Played	, , , , , , , , , , , , , , , , , , ,
Gam 1. 3. 4.  Minu 1. 2. 3.	Andy Williams Todd Yeagley  ALKEEPING  Jon Busch  Brad Friedel  William Hesmer.  Mark Dougherty.  Juergen Sommer  Juergen Friedel  Mark Dougherty.  Juergen Sommer  Juergen Friedel  William Hesmer.  Jon Busch  Brad Friedel  William Hesmer.	
Gam 1. 3. 4.  Minu 1. 2.	Andy Williams Todd Yeagley  ALKEEPING  Brot Friedel  William Hesmer.  Mark Dougherty.  Juergen Sommer  Jon Busch  Brot Friedel  William Hesmer.  Mark Dougherty.  Juergen Sommer  William Hesmer.  Mark Dougherty.  Juergen Sommer	65( 630 630 544

Shot	
	s Faced
1.	Brad Friedel
2.	Jon Busch35
3.	Juergen Sommer
4.	Mark Dougherty27
5.	William Hesmer 17
Save	
1.	Brad Friedel34
2.	Jon Busch27
3.	Mark Dougherty17
	Juergen Sommer 17
5.	Juergen Sommer         17           William Hesmer         10
٥.	vviiiiam nesmer10
Catc	hes/Punches
(199	6-2004)
1.	Juergen Sommer26
2	In Bush 21
	Jon Busch
3.	Mark Dougherty20
4.	Brad Friedel
5.	Tom Presthus7
Goal	s Against
1.	Brad Friedel12
2.	
	Juergen Sommer 11
3.	Mark Dougherty7
	Jon Busch7
	William Hesmer7
Low	est GAA
(non	Is-naninst average)
(900	Andy Gruppohaum 0.86
2 1	n Busch 0.07
2.10	Andy Gruenebaum. 0.86 on Busch. 0.97  William Hesmer . 1.17
٥.	VVIIIIdm Hesmer1.17
4.	Mark Dougherty
5.	Brad Friedel1.71
Pend	ılty Kicks
	Gls./AttSv.%
- 1	William Hesmer 1/1 0
	Juergen Sommer 1/1 0
	William Hesmer 1/10  Juergen Sommer 1/10
w.	
Win	s
Win:	William Hesmer3
	William Hesmer
1.	William Hesmer
l.	William Hesmer
Loss	William Hesmer
l.	William Hesmer 3 Mark Dougherty 3 Brad Friedel 3 Juergen Sommer 3   8  Brad Friedel 4 Jo Busch 2
Loss	William Hesmer
Loss	William Hesmer 3 Mark Dougherty 3 Brad Friedel 3 Juergen Sommer 3   8  Brad Friedel 4 Jo Busch 2
loss 1. 2.	William Hesmer
loss 1. 2.	William Hesmer
loss 1. 2.	William Hesmer 3 Mark Dougherty 3 Brad Friedel 3 Juegen Sommer 3  ses Brad Friedel 4 Jon Busch 2 Mark Dougherty 2 Juegen Sommer 2  sining %
Loss 1. 2.	William Hesmer 3 Mark Dougherty 3 Brad Friedel 3 Juergen Sommer 3   8  Brad Friedel 4 Jon Busch 2 Mark Dougherty 2 Juergen Sommer 2  ming %  Ret%
loss 1. 2.	William Hesmer 3 Mark Dougherty 3 Brad Friedel 3 Juergen Sommer 3  es Brad Friedel 4 Jon Busch 2 Mark Dougherty 2 Juergen Sommer 2  ning %  Ret
1. Loss 1. 2. Winn 1.	William Hesmer 3 Mark Dougherty 3 Brad Friedel 3 Juergen Sommer 3  es Brad Friedel 4 Jon Busch 2 Mark Dougherty 2 Juergen Sommer 2  ning %  Ret
1. Loss 1. 2. Wind	William Hesmer
1. Loss 1. 2. Winn 1.	William Hesmer
1. Loss 1. 2. Wind	William Hesmer
1. Loss 1. 2. Wind	William Hesmer
1. Loss 1. 2. Winn 1. 3. 4.	William Hesmer
1. Loss 1. 2. Wint 1. 3. 4. Shut	William Hesmer
1. Loss 1. 2. Wint 1. 3. 4. Shut 1.	William Hesmer
1. Loss 1. 2. Wint 1. 3. 4. Shut	William Hesmer
1. Loss 1. 2. Wint 1. 3. 4. Shut 1.	William Hesmer
1. Loss 1. 2. Wint 1. 3. 4. Shut 1.	William Hesmer
1. Loss 1. 2. Wint 1. 3. 4. Shut 1.	William Hesmer
1. Loss 1. 2. Wind 1. 3. 4. Shut 1. 2.	William Hesmer
1. Loss 1. 2. Winn 1. 3. 4. Shut 1. 2. Shoo	William Hesmer
1. Loss 1. 2. Winn 1. 3. 4. Shut 1. 2. Shoo	William Hesmer
Losss 1. 2. Wind 1. 3. 4. Shut 1. 2. Short (199	William Hesmer
1. Loss 1. 2. Winn 1. 3. 4. Shut 1. 2. Shoo	William Hesmer
Loss 1. 2. Wind 1. 3. 4. Shut 1. 2. Short (199	William Hesmer
Loss 1. 2. Wind 1. 3. 4. Shot (199 1. Shot Shot Shot Shot Shot Shot Shot Shot	William Hesmer
Loss 1. 2. Wind 1. 3. 4. Shot (199 1. Shot Shot Shot Shot Shot Shot Shot Shot	William Hesmer
Loss 1. 2. Wind 1. 3. 4. Shot (199 1. Shot Shot Shot Shot Shot Shot Shot Shot	William Hesmer

### CREW RECORDS

## **CREW YEARLY LEADERS**

RFGI	JLAR SEASON		Goals	
Games			2010	Guiller
			2009	Guiller
(Field P		00	2009	
2010	Guillermo B. Schelotto			Alejan
2009	Eddie Gaven		2007	Alejan
			2006	Jason (
2007	Eddie Gaven			Joseph
	Marcos Gonzalez		2005	Edson
	Danny O'Rourke	27	2004	Edson
2006	Eddie Gaven	30	2003	Brian A
2005	Simon Elliott	32	2002	Jeff Cu
2004	Jeff Cunningham	30	2001	Jeff Cu
2003	Jeff Cunningham Mike Clark	29	2000	Dante '
2002	Brian Dunseth	27	1999	Stern Jo
2002	Jeff Cunningham	27	1998	Stern Jol
2001	Mike Clark		1997	Pete M
2001	Mike Duhaney		1996	Brian A
	Brian Maisonneuve		1770	briair
			Australia	
	John Wilmar Perez		Assists	0 11
2000	John Wilmar Perez		2010	Guiller
	Robert Warzycha	30	2009	Emmar
	Dante Washington		2008	Guiller
1999	Mike Lapper		2007	Guiller
1998	Mike Clark	30	2006	Eddie (
1997	Brian Maisonneuve	32	2005	Simon
1996	Janusz Michallik	31	2004	Simon
			2003	Jeff Cu
Games	Started			Ross Po
(Field P			2002	Brian \
2010	Guillermo B. Schelotte	20	2001	John W
2009	Eddie Gaven		2000	Robert
2009			1999	Robert
	Gino Padula			
2008	Brian Carroll	30	1998	Andy W
2007	Marcos Gonzalez	2/	1997	Robert
	Danny O'Rourke	27	1996	Robert V
2006	Eddie Gaven			
2005	Simon Elliott	32	Points	
2004	Robin Fraser	28	2010	Guiller
2003	Mike Clark		2009	Guiller
2002	Brian Dunseth		2008	Guiller
	Brian Maisonneuve		2007	Alejan
2001	Mike Clark			Guiller
2001	Mike Duhaney		2006	Jason (
	Brian Maisonneuve		2000	Joseph
2000	John Wilmar Perez	20		Eddie
2000			0005	
1999	Mike Clark		2005	Edson
	Mike Lapper		2004	Edson
1998	Mike Clark	30	2003	Brian A
1997	Robert Warzycha	31	2002	Jeff Cu
1996	Brian McBride	28	2001	Jeff Cu
	Janusz Michallik	28	2000	Dante
			1999	Stern J
Minutes	s Played		1998	Stern Jo
(Field P	Players)		1997	Pete M
2010	Guillermo B. Schelotte	2 5/15	1996	Brian A
2009	Eddie Gaven			
2008	Brian Carroll		Shots	
2007			2010	Guiller
	Danny O'Rourke			Guiller
2006	Eddie Gaven		2009	
2005	Simon Elliott		2008	Robbie
2004	Robin Fraser		2007	Eddie (
2003	Mike Clark		2006	Eddie (
2002	Brian Dunseth		2005	Edson
2001	Mike Clark	2,280	2004	Edson
2000	Robert Warzycha	2,646	2003	Brian A
1999	Mike Lapper	2,700	2002	Jeff Cu
1998	Michael Clark	2.571	2001	Jeff Cu
1997	Brian Maisonneuve		2000	Dante
1996	Janusz Michallik	2 490	1999	Stern J
1775	Januar Hilonanik	2,470	1998	Stern Jo

2010	Guillermo B. Schelotto
	O dill o o o l l di
2009	Guillermo B. Schelotto12
8009	Aleiandro Moreno 9
2007	Alejandro Moreno
2007	Alejandro Moreno/
2006	Jason Garey5
	Learnin Management 6
	Joseph Ngwenya5
2005	Edson Buddle
	Ed D. Jalle 11
2004	Edson Buddle11
2003	Brian McBride 12
2002	Jeff Cunningham16
	Jerr Cunningnam10
2001	Jeff Cunningham10
2000	Danta Washington 15
	Danie vvasningion
999	Stern John
998	Dante Washington         15           Stern John         18           Stern John         26
	Sierri John
997	Pete Marino 8
996	Brian McBride17
,,,	Bridit McBride
ssists	
	0.00 0.011.00 0.00
2010	Guillermo B. Schelotto 8
2009	Emmanuel Ekpo
	Cuillana D. Cabalana 10
2008	Guillermo B. Schelotto
2007	Guillermo B. Schelotto 11
2006	Eddia Causa
	Eddie Gaven
2005	Simon Elliott11
2004	Simon Elliott10
	Simon Ellioff10
2003	Jeff Cunningham7
	Ross Paule7
	KOSS I GUIE/
2002	Brian West 8
2001	John Wilmar Poroz 15
1001	John William Ferez
2000	Robert Warzycha 13
999	Pohort Warzycha 12
	t I stalle
998	Andy Williams 12
997	Brian West   8   John Wilmar Perez   15   5   Robert Warzycha   13   Robert Warzycha   12   Andy Williams   12   Robert Warzycha   11   Robert Warzycha   12   Robert Warzycha   13   Robert Warzycha   14   Robert Warzycha   15   Robert Warzycha   16   Robert Warzycha   17
996	D. L. 1147
990	Robert WarzychaII
oints	
2010	Guillermo B. Schelotto26
2010	Guillermo B. Schelotto26
2010	Guillermo B. Schelotto26 Guillermo B. Schelotto27
2010	Guillermo B. Schelotto
2010 2009 2008	Guillermo B. Schelotto
2010	Guillermo B. Schelotto
2010 2009 2008 2007	Guillermo B. Schelotto
2010 2009 2008 2007	Guillermo B. Schelotto
2010 2009 2008	Guillermo B. Schelotto
2010 2009 2008 2007	Guillermo B. Schelotto.         27           Guillermo B. Schelotto.         33           Alejandro Moreno.         21           Guillermo B. Schelotto.         21           Jason Garey.         12           Joseph Nawenya         12
2010 2009 2008 2007	Guillermo B. Schelotto.         27           Guillermo B. Schelotto.         33           Alejandro Moreno.         21           Guillermo B. Schelotto.         21           Jason Garey.         12           Joseph Nawenya         12
2010 2009 2008 2007 2006	Guillermo B. Schelotto.         27           Guillermo B. Schelotto.         33           Alejandro Moreno.         21           Guillermo B. Schelotto.         21           Jason Garey.         12           Joseph Nawenya         12
2010 2009 2008 2007 2006	Guillermo B. Schelotto. 27 Guillermo B. Schelotto. 33 Alejandro Moreno 21 Guillermo B. Schelotto 21 Jason Garey. 12 Joseph Ngwenya 12 Eddie Gaven 12 Edson Buddle 20
2010 2009 2008 2007 2006	Guillermo B. Schelotto. 27 Guillermo B. Schelotto. 33 Alejandro Moreno 21 Guillermo B. Schelotto 21 Jason Garey. 12 Joseph Ngwenya 12 Eddie Gaven 12 Edson Buddle 20
2010 2009 2008 2007 2006 2005 2004	Guillermo B. Schelotto. 27 Guillermo B. Schelotto. 33 Alejandro Moreno 21 Guillermo B. Schelotto 21 Jason Garey. 12 Joseph Ngwenya 12 Eddie Gaven 12 Edson Buddle 20
2010 2009 2008 2007 2006 2005 2004 2003	Guillermo B. Schelotto. 27 Guillermo B. Schelotto. 33 Alejandro Moreno 21 Guillermo B. Schelotto. 21 Jason Garey. 12 Joseph Ngwenya 12 Eddie Geven 12 Eddson Buddle 20 Edson Buddle 24 Brian McBride 27
2010 2009 2008 2007 2006 2005 2004 2003 2002	Guillermo B. Schelotto         27           Guillermo B. Schelotto         33           Alejandro Moreno         21           Guillermo B. Schelotto         21           Jason Garey         12           Joseph Ngwenya         12           Eddie Gaven         12           Edson Buddle         20           Edson Buddle         24           Brian McBride         27           Jeff Cunningham         37
2010 2009 2008 2007 2006 2005 2004 2003 2002	Guillermo B. Schelotto         27           Guillermo B. Schelotto         33           Alejandro Moreno         21           Guillermo B. Schelotto         21           Jason Garey         12           Joseph Ngwenya         12           Eddie Gaven         12           Edson Buddle         20           Edson Buddle         24           Brian McBride         27           Jeff Cunningham         37
2010 2009 2008 2007 2006 2005 2004 2003 2002 2001	Guillermo B. Schelotto 27 Guillermo B. Schelotto
2010 2009 2008 2007 2006 2004 2003 2002 2001 2000	Guillermo B. Schelotto         27           Guillermo B. Schelotto         33           Alejandro Moreno         21           Guillermo B. Schelotto         21           Jason Garey         12           Joseph Ngwenya         12           Eddie Gaven         12           Edson Buddle         20           Edson Buddle         24           Brian McBride         27           Jeff Cunningham         37           Jeff Cunningham         33           Drante Weshington         39
2010 2009 2008 2007 2006 2004 2003 2002 2001 2000	Guillermo B. Schelotto         27           Guillermo B. Schelotto         33           Alejandro Moreno         21           Guillermo B. Schelotto         21           Jason Garey         12           Joseph Ngwenya         12           Eddie Gaven         12           Edson Buddle         20           Edson Buddle         24           Brian McBride         27           Jeff Cunningham         37           Jeff Cunningham         33           Drante Weshington         39
2010 2009 2008 2007 2006 2004 2003 2002 2001 2000 2999	Guillermo B. Schelotto         27           Guillermo B. Schelotto         33           Alejandro Moreno         21           Guillermo B. Schelotto         21           Jason Garey         12           Joseph Ngwenya         12           Eddie Gaven         12           Edson Buddle         20           Edson Buddle         24           Brian McBride         27           Jeff Cunningham         37           Jeff Cunningham         33           Drante Weshington         39
2010 2009 2008 2007 2006 2006 2004 2003 2002 2001 2000 1999 1998	Guillermo B. Schelotto         27           Guillermo B. Schelotto         33           Alejandro Moreno         21           Guillermo B. Schelotto         21           Jason Garey         12           Joseph Ngwenya         12           Eddie Gaven         12           Edson Buddle         20           Edson Buddle         24           Brian McBride         27           Jeff Cunningham         37           Jeff Cunningham         33           Drante Weshington         39
2010 2009 2008 2007 2006 2004 2003 2002 2001 2000 2999	Guillermo B. Schelotto         27           Guillermo B. Schelotto         33           Alejandro Moreno         21           Guillermo B. Schelotto         21           Jason Garey         12           Joseph Ngwenya         12           Eddie Gaven         12           Edson Buddle         20           Edson Buddle         24           Brian McBride         27           Jeff Cunningham         37           Jeff Cunningham         33           Drante Weshington         39
2010 2009 2008 2007 2006 2005 2004 2003 2002 2001 2000 1999 1998	Guillermo B. Schelotto         27           Guillermo B. Schelotto         33           Alejandro Moreno         21           Guillermo B. Schelotto         21           Jason Garey         12           Joseph Ngwenya         12           Eddie Gaven         12           Edson Buddle         20           Edson Buddle         24           Brian McBride         27           Jeff Cunningham         33           Jeff Cunningham         33           Stern John         38           Stern John         38           Stern John         57           Pete Marrino         20
2010 2009 2008 2007 2006 2006 2004 2003 2002 2001 2000 1999 1998	Guillermo B. Schelotto         27           Guillermo B. Schelotto         33           Alejandro Moreno         21           Guillermo B. Schelotto         21           Jason Garey         12           Joseph Ngwenya         12           Eddie Gaven         12           Edson Buddle         20           Edson Buddle         24           Brian McBride         27           Jeff Cunningham         37           Jeff Cunningham         33           Drante Weshington         39
2010 2009 2008 2007 2006 2005 2004 2003 2002 2001 2000 1999 1998	Guillermo B. Schelotto         27           Guillermo B. Schelotto         33           Alejandro Moreno         21           Guillermo B. Schelotto         21           Jason Garey         12           Joseph Ngwenya         12           Eddie Gaven         12           Edson Buddle         20           Edson Buddle         24           Brian McBride         27           Jeff Cunningham         33           Jeff Cunningham         33           Stern John         38           Stern John         38           Stern John         57           Pete Marrino         20
2010 2009 2008 2007 2006 2005 2004 2003 2002 2001 2000 999 998 997 996	Guillermo B. Schelotto         27           Guillermo B. Schelotto         33           Alejandro Moreno         21           Guillermo B. Schelotto         21           Jason Garey         12           Joseph Ngwenya         12           Eddie Gaven         12           Edson Buddle         20           Edson Buddle         24           Brian McBride         27           Jeff Cunningham         33           Jeff Cunningham         33           Jonne Washington         39           Stern John         38           Stern John         57           Pete Marrino         20
2010 2009 2008 2007 2006 2005 2004 2000 2000 2000 2000 2000 999 998 997 996 hbts	Guillermo B. Schelotto 27 Guillermo B. Schelotto
2000 2000 2000 2000 2000 2000 2000 200	Guillermo B. Schelotto. 27 Guillermo B. Schelotto. 33 Alejandro Moreno 21 Guillermo B. Schelotto. 21 Jason Garcey. 12 Joseph Ngwenya 12 Eddie Gaven 12 Eddie Gaven 12 Eddie Gaven 22 Edson Buddle 20 Edson Buddle 24 Brian McBride 27 Jeff Cunningham 37 Jeff Cunningham 33 Dante Washington 39 Stern John 38 Stern John 38 Stern John 57 Pete Marino 20 Brian McBride 37 Guillermo B. Schelotto 62
2000 2000 2000 2000 2000 2000 2000 200	Guillermo B. Schelotto. 27 Guillermo B. Schelotto. 33 Alejandro Moreno 21 Guillermo B. Schelotto. 21 Jason Garcey. 12 Joseph Ngwenya 12 Eddie Gaven 12 Eddie Gaven 12 Eddie Gaven 22 Edson Buddle 20 Edson Buddle 24 Brian McBride 27 Jeff Cunningham 37 Jeff Cunningham 33 Dante Washington 39 Stern John 38 Stern John 38 Stern John 57 Pete Marino 20 Brian McBride 37 Guillermo B. Schelotto 62
2006 2009 2008 2006 2006 2006 2001 2000 2001 2000 2001 2000 2001 2000 2001 2000 2001 2000 2001 2000 2001 2000 2	Guillermo B. Schelotto         27           Guillermo B. Schelotto         33           Alejandro Moreno         21           Guillermo B. Schelotto         21           Jason Garey         12           Joseph Ngwenya         12           Eddie Gaven         12           Edson Buddle         20           Edson Buddle         24           Abrian McBride         27           Jeff Cunningham         33           Jonte Washington         39           Stern John         38           Stern John         57           Pete Marino         20           Brian McBride         37           Guillermo B. Schelotto         62           Guillermo B. Schelotto         53
2000 2009 2008 2006 2006 2006 2000 2000 2000 2000	Guillermo B. Schelotto         27           Guillermo B. Schelotto         33           Alejandro Moreno         21           Guillermo B. Schelotto         21           Jason Garey         12           Joseph Ngwenya         12           Eddie Gaven         12           Eddson Buddle         20           Edson Buddle         24           Brian McBride         27           Jeff Cunningham         37           Jeff Cunningham         39           Stern John         38           Stern John         57           Pete Marino         20           Brian McBride         37           Guillermo B. Schelotto         62           Guillermo B. Schelotto         53           Robbie Rogers         70
2000 2009 2008 2006 2006 2006 2000 2000 2000 2000	Guillermo B. Schelotto         27           Guillermo B. Schelotto         33           Alejandro Moreno         21           Guillermo B. Schelotto         21           Jason Garey         12           Joseph Ngwenya         12           Eddie Gaven         12           Eddson Buddle         20           Edson Buddle         24           Brian McBride         27           Jeff Cunningham         37           Jeff Cunningham         39           Stern John         38           Stern John         57           Pete Marino         20           Brian McBride         37           Guillermo B. Schelotto         62           Guillermo B. Schelotto         53           Robbie Rogers         70
2006 2009 2006 2006 2006 2006 2006 2004 2002 2000 2000	Guillermo B. Schelotto         27           Guillermo B. Schelotto         33           Alejandro Moreno         21           Guillermo B. Schelotto         21           Jason Garey         12           Joseph Ngwenya         12           Eddie Gaven         12           Edson Buddle         20           Edson Buddle         24           Brian McBride         27           Jeff Cunningham         37           Jeff Cunningham         39           Stern John         38           Stern John         57           Pete Marino         20           Brian McBride         37           Guillermo B. Schelotto         62           Guillermo B. Schelotto         53           Robbie Rogers         70           Eddie Gaven         59
2000 2009 2009 2006 2006 2006 2004 2000 2000 2000 999 998 1997 1996 2010 2000 2000 2000 2000 2000 2000 200	Guillermo B. Schelotto 27 Guillermo B. Schelotto
2006 2009 2006 2006 2006 2006 2006 2004 2002 2000 2000	Guillermo B. Schelotto         27           Guillermo B. Schelotto         33           Alejandro Moreno         21           Guillermo B. Schelotto         21           Jason Garey         12           Joseph Ngwenya         12           Eddie Gaven         12           Edson Buddle         20           Edson Buddle         24           Brian McBride         27           Jeff Cunningham         37           Jeff Cunningham         39           Stern John         38           Stern John         57           Pete Marino         20           Brian McBride         37           Guillermo B. Schelotto         62           Guillermo B. Schelotto         53           Robbie Rogers         70           Eddie Gaven         59
2006 2009 2008 2006 2006 2005 2003 2003 2000 2000 999 998 2010 2000 999 998 2010 2000 2000 2000 2000 2000 2000 200	Guillermo B. Schelotto. 27 Guillermo B. Schelotto. 33 Alejandro Moreno
2006 2009 2008 2006 2006 2006 2006 2006 2001 2000 2000	Guillermo B. Schelotto 27 Guillermo B. Schelotto
2006 2009 2008 2006 2006 2006 2006 2006 2001 2000 2000	Guillermo B. Schelotto. 27 Guillermo B. Schelotto. 33 Alejandro Moreno. 21 Guillermo B. Schelotto. 21 Jason Garcey. 12 Joseph Ngwenya. 12 Eddie Gaven. 12 Eddie Gaven. 12 Eddie Gaven. 12 Eddie Gaven. 12 Edson Buddle. 20 Edson Buddle. 24 Brian McBride. 27 Jeff Cunningham. 37 Jeff Cunningham. 37 Jeff Cunningham. 39 Stern John. 38 Stern John. 38 Stern John. 38 Stern John. 37 Guillermo B. Schelotto. 53 Guillermo B. Schelotto. 53 Guillermo B. Schelotto. 53 Robbie Rogers. 70 Eddie Gaven. 57 Eddie Gaven. 57 Eddie Gaven. 57 Edson Buddle. 65
2006 2009 2006 2006 2006 2006 2006 2006	Guillermo B. Schelotto. 27 Guillermo B. Schelotto. 33 Alejandro Moreno. 21 Guillermo B. Schelotto. 21 Jason Garcey. 12 Joseph Ngwenya. 12 Eddie Gaven. 12 Eddie Gaven. 12 Eddie Gaven. 12 Eddie Gaven. 12 Edson Buddle. 20 Edson Buddle. 24 Brian McBride. 27 Jeff Cunningham. 37 Jeff Cunningham. 37 Jeff Cunningham. 39 Stern John. 38 Stern John. 38 Stern John. 38 Stern John. 37 Guillermo B. Schelotto. 53 Guillermo B. Schelotto. 53 Guillermo B. Schelotto. 53 Robbie Rogers. 70 Eddie Gaven. 57 Eddie Gaven. 57 Eddie Gaven. 57 Edson Buddle. 65
2010 2009 2008 2007 2006 2004 2003 2002 2000 2000 999 998 2010 2000 2009 2006 2006 2006 2006 2006 200	Guillermo B. Schelotto. 27 Guillermo B. Schelotto. 33 Alejandro Moreno. 21 Guillermo B. Schelotto. 21 Jason Garcey. 12 Joseph Ngwenya. 12 Eddie Gaven. 12 Eddie Gaven. 12 Eddie Gaven. 12 Eddie Gaven. 12 Edson Buddle. 20 Edson Buddle. 24 Brian McBride. 27 Jeff Cunningham. 37 Jeff Cunningham. 37 Jeff Cunningham. 39 Stern John. 38 Stern John. 38 Stern John. 38 Stern John. 37 Guillermo B. Schelotto. 53 Guillermo B. Schelotto. 53 Guillermo B. Schelotto. 53 Robbie Rogers. 70 Eddie Gaven. 57 Eddie Gaven. 57 Eddie Gaven. 57 Edson Buddle. 65
2000 2009 2009 2000 2000 2000 2000 2000	Guillermo B. Schelotto. 27 Guillermo B. Schelotto. 33 Alejandro Moreno. 21 Guillermo B. Schelotto. 21 Jason Garcey. 12 Joseph Ngwenya. 12 Eddie Gaven. 12 Eddie Gaven. 12 Eddie Gaven. 12 Eddie Gaven. 12 Edson Buddle. 20 Edson Buddle. 24 Brian McBride. 27 Jeff Cunningham. 37 Jeff Cunningham. 37 Jeff Cunningham. 39 Stern John. 38 Stern John. 38 Stern John. 38 Stern John. 37 Guillermo B. Schelotto. 53 Guillermo B. Schelotto. 53 Guillermo B. Schelotto. 53 Robbie Rogers. 70 Eddie Gaven. 57 Eddie Gaven. 57 Eddie Gaven. 57 Edson Buddle. 65
2000 2009 2009 2000 2000 2000 2000 2000	Guillermo B. Schelotto. 27 Guillermo B. Schelotto. 33 Alejandro Moreno. 21 Guillermo B. Schelotto. 21 Jason Garcey. 12 Joseph Ngwenya. 12 Eddie Gaven. 12 Eddie Gaven. 12 Eddie Gaven. 12 Eddie Gaven. 12 Edson Buddle. 20 Edson Buddle. 24 Brian McBride. 27 Jeff Cunningham. 37 Jeff Cunningham. 37 Jeff Cunningham. 39 Stern John. 38 Stern John. 38 Stern John. 38 Stern John. 37 Guillermo B. Schelotto. 53 Guillermo B. Schelotto. 53 Guillermo B. Schelotto. 53 Robbie Rogers. 70 Eddie Gaven. 57 Eddie Gaven. 57 Eddie Gaven. 57 Edson Buddle. 65
2000 2009 2008 2007 2006 2006 2002 2001 2000 2000 2000 2000	Guillermo B. Schelotto. 27 Guillermo B. Schelotto. 33 Alejandro Moreno. 21 Guillermo B. Schelotto. 21 Jason Garcey. 12 Joseph Ngwenya. 12 Eddie Gaven. 12 Eddie Gaven. 12 Eddie Gaven. 12 Eddie Gaven. 12 Edson Buddle. 20 Edson Buddle. 24 Brian McBride. 27 Jeff Cunningham. 37 Jeff Cunningham. 37 Jeff Cunningham. 39 Stern John. 38 Stern John. 38 Stern John. 38 Stern John. 37 Guillermo B. Schelotto. 53 Guillermo B. Schelotto. 53 Guillermo B. Schelotto. 53 Robbie Rogers. 70 Eddie Gaven. 57 Eddie Gaven. 57 Eddie Gaven. 57 Edson Buddle. 65
2000 2009 2006 2006 2006 2006 2006 2001 2000 2001 2000 2001 2000 2007 2006 2007 2006 2007 2006 2007 2006 2007 2006 2007 2006 2007 2006 2007 2006 2007 2006 2007 2006 2007 2006 2007 2006 2007 2006 2007 2007	Guillermo B. Schelotto 27 Guillermo B. Schelotto
2000 2009 2009 2000 2000 2000 2000 2000	Guillermo B. Schelotto 27 Guillermo B. Schelotto
2010 2009 2008 2007 2006 2006 2007 2006 2001 2000 2001 2007 2006 2007 2008 2007 2008 2007 2008 2009 2008 2009 2009 2009 2009 2009	Guillermo B. Schelotto. 27 Guillermo B. Schelotto. 33 Alejandro Moreno. 21 Guillermo B. Schelotto. 21 Jason Garcey. 12 Joseph Ngwenya. 12 Eddie Gaven. 12 Eddie Gaven. 27 Jeff Cunningham. 37 Jeff Cunningham. 33 Dante Washington. 38 Stern John. 38 Stern John. 37 Guillermo B. Schelotto. 20 Brian McBride. 20 Guillermo B. Schelotto. 33 Guillermo B. Schelotto. 53 Robbie Rogers. 70 Eddie Gaven. 59 Eddie Gaven. 59 Eddie Gaven. 59 Eddie Groen. 57 Edson Buddle. 65 Brian McBride. 68 Jeff Cunningham. 78 Jeff Cunningham. 79 Jeff Cunn
2010 2009 2008 2008 2008 2006 2005 2005 2006 2002 2001 2009 2009 2009 2009 2009 2009	Guillermo B. Schelotto. 27 Guillermo B. Schelotto. 33 Alejandro Moreno. 21 Guillermo B. Schelotto. 21 Jason Garcey. 12 Joseph Ngwenya. 12 Eddie Gaven. 12 Eddie Gaven. 27 Jeff Cunningham. 37 Jeff Cunningham. 33 Dante Washington. 38 Stern John. 38 Stern John. 37 Guillermo B. Schelotto. 20 Brian McBride. 20 Guillermo B. Schelotto. 33 Guillermo B. Schelotto. 53 Robbie Rogers. 70 Eddie Gaven. 59 Eddie Gaven. 59 Eddie Gaven. 59 Eddie Groen. 57 Edson Buddle. 65 Brian McBride. 68 Jeff Cunningham. 78 Jeff Cunningham. 79 Jeff Cunn
2010 2009 2008 2007 2006 2006 2007 2006 2001 2000 2001 2007 2006 2007 2008 2007 2008 2007 2008 2009 2008 2009 2009 2009 2009 2009	Guillermo B. Schelotto. 27 Guillermo B. Schelotto. 33 Alejandro Moreno. 21 Guillermo B. Schelotto. 21 Jason Garcey. 12 Joseph Ngwenya. 12 Eddie Gaven. 12 Eddie Gaven. 27 Jeff Cunningham. 37 Jeff Cunningham. 33 Dante Washington. 38 Stern John. 38 Stern John. 37 Guillermo B. Schelotto. 20 Brian McBride. 20 Guillermo B. Schelotto. 33 Guillermo B. Schelotto. 53 Robbie Rogers. 70 Eddie Gaven. 59 Eddie Gaven. 59 Eddie Gaven. 59 Eddie Groen. 57 Edson Buddle. 65 Brian McBride. 68 Jeff Cunningham. 78 Jeff Cunningham. 79 Jeff Cunn
2010 2009 2008 2008 2008 2006 2005 2005 2006 2002 2001 2009 2009 2009 2009 2009 2009	Guillermo B. Schelotto 27 Guillermo B. Schelotto

Shots or	n Goal
2010	Guillermo B. Schelotto 27
2009	Guillermo B. Schelotto 25
2008	Robbie Rogers33
2007	Eddie Gaven33
2006	Eddie Gaven 27
2005	Edson Buddle 24
2004	Edson Buddle31
2003	Brian McBride 34
2002	Jeff Cunningham37
2001	Jeff Commission Island
	Jeff Cunningham32
2000	Dante Washington 44
1999	Stern John
1998	Stern John
1997	Robert Warzycha
1996	Brian McBride 44
Game-V	Vinning Goals
2010	Guillermo B. Schelotto
2010	
	Emilio Renteria4
2009	Guillermo B. Schelotto 3
	Eddie Gaven 3
	Chad Marshall 3
2008	Brad Evans
	Chad Marshall
	Robbie Rogers 3
2007	Guillermo B. Schelotto 3
	Guillermo B. Schelotto
2006	Jason Garey3
2005	Edson Buddle 3
	Cornell Glen
2004	Edson Buddle
2004	
2003	Brian McBride 4
2002	Jeff Cunningham 3
2001	Jeff Cunningham5
2000	Dante Washington
	Danie washington
1999	Jeff Cunningham 4
1998	Stern John 6
1997	Doctor Khumalo
	Brian McBride 2
	Robert Warzycha 2
1996	Brian McBride 3
	Brian Maisonneuve 3
C	Vinctor Andrew
	Vinning Assists
2010	Eddie Gaven 3
2009	Robbie Rogers 4
2008	Guillermo B. Schelotto
2007	Seven tied with
2006	Six tied with 1
2005	Simon Elliott
	Kyle Martino 3
2004	Simon Elliott
2003	Seven tied with1
2002	Jeff Cunningham
	Brian Maisonneuve 3
2001	John Wilmar Perez
2000	Jeff Cunningham3
	Robert Warzycha 3
	Brian West
1999	Brian McBride
	DITUIT MICDITUE



Penalty	Kick Goals
2010	Guillermo B. Schelotto
2009	Guillermo B. Schelotto 3
2009	Guillermo B. Schelotto
2008	Guillermo B. Schelotto
2007	Guillermo B. Schelotto
	Andy Herron 1
2006	Sebastian Rozental
	Simon Elliott 1
2005	
	Cornell Glen
2004	Ross Paule 4
2003	Brian McBride 2
2002	Jeff Cunningham
2002	
	Kyle Martino 1
	Brian McBride
2001	Jeff Cunningham1
2000	Robert Warzycha 2 Jeff Cunningham 1
1999	L (C
	Jeff Cunningham1
1998	Brian McBride Z
1997	Brian McBride 2
1996	Brian McBride 3
1770	bridir Mcbride
Penalty	Kick Attempts
2010	Guillermo B. Schelotto
2009	Guillermo B. Schelotto
2008	Guillermo B. Schelotto 4
	N. J. Carle
2007	Ned Grabavoy
	Guillermo B. Schelotto
	Andy Herron 1
2006	Sebastian Rozental 3
2005	Fig. 1 - 1 - 14
	Five tied with
2004	Ross Paule 4
2003	Brian McBride 2
2002	Jeff Cunningham1
2002	Kyle Martino
	Brian McBride 1
2001	Jeff Cunningham 1
2000	Robert Warzycha 2
1999	Jeff Cunningham1
1777	Stern John 1
	Stern John         1           Brian McBride         3
1998	Brian McBride 3
1997	Pete Marino 2
	Brian McBride 2
1996	Brian McBride 4
1770	bridii McBride4
Blocks	
2009	Chad Marshall
2008	Chad Marshall 2
2007	Ned Grabavoy2
2006	Seven tied with
	Seven ned willi
2005	Robin Fraser 4
2004	Chad Marshall
2003	Duncan Oughton 2
2002	Six tied with 1
2002	Mike CLark
2000	Mike Clark 3
	Robert Warzycha 3
1999	Mike Lapper 4
1998	Ricardo Iribarren 2
1770	Dalant Managel and O
1000	Robert Warzycha 2
1997	Mike Clark 2 Todd Yeagley 2
	Todd Yeagley 2
1996	
	Mark Watson 3
	Todd Yeagley 3
	Mark Watson 3 Todd Yeagley 3
Fouls Co	mmitted
2010	Steven Lenhart
2009	Danny O'Rourke37
2009	Brian Carroll 35
2008	
2007	Alejandro Moreno 50
2006	Marcos Gonzalez44
2005	Chris Wingert
	Ciliis vviligeri
2004	Edson Buddle
2003	Brian Maisonneuve55
2002	Brian Maisonneuve 57
2001	Brian Maisonneuve 57
2001	Data Maria
	Brian West
1999	Mike Clark 53
1998	Stern John 55
1997	
	Brian Maisonneuve 52
	Brian Maisonneuve
1996	Brian Maisonneuve

Fouls Su		
2010	Eddie Gaven	54
2009	Eddie Gaven	
2008	Robbie Rogers	73
2007	Alejandro Moreno 8	7.4
2006	Eddie Gaven	
2005	Kyle Martino	77
2004	Kýle Martino	34
2003	Kyle Martino	79
2002	Brian Maisonneuve	50
	brian Maisonneuve	22
2001	Jeff Cunningham	55
2000	Jeff Cunningham	56
1999	Brian McBride	55
1998	Stern John	58
1770	Duian MaDuida	60
1997	Bridii McBride	20
	Robert Warzycha	/ 2
1996	Robert Warzycha	55
Offsides	s	
2010	Guillermo B. Schelotto	25
2010		
0000	Steven Lenhart	23
2009	Alejandro Moreno	23
2008	Alejandro Moreno	25
2007	Alejandro Moreno	31
2006	Joseph Ngwenya	27
2005	Edson Buddle	18
2003	C II OI	10
	Cornell Glen	18
2004	Jeff Cunningham	27
2003	Jeff Cunningham	26
2002	Jeff Cunningham	40
2001	Jeff Cunningham	
2000	Jen Commignan	
	Jeff Cunningham	22
1999	Stern John	3/
1998	Stern John	
1997	Pete Marino	30
1996	Adrian Paz	
.,,,	71011011102	00
Corner I	V:-l	
2010	Guillermo B. Schelotto	127
2009	Guillermo B. Schelotto	97
2008	Guillermo B. Schelotto	.126
2007	Guillermo B. Schelotto	73
2006	Sebastian Rozental	11
2005	C: FII:	44
	Simon Elliott Simon Elliott Ross Paule	00
2004	Simon Elliott	8/
2003	Ross Paule	86
2002	John Wilmar Perez	40
2001		43
2000	John Wilmar Perez	43 60
	John Wilmar Perez	60
	John Wilmar Perez Robert Warzycha	60
1999	John Wilmar Perez Robert Warzycha Robert Warzycha	60
1998	John Wilmar Perez Robert Warzycha Robert Warzycha Robert Warzycha	60 .126 .105 61
1998 1997	John Wilmar Perez Robert Warzycha Robert Warzycha Robert Warzycha Robert Warzycha	60 .126 .105 61 97
1998 1997	Koss Paule John Wilmar Perez John Wilmar Perez Robert Warzycha Robert Warzycha Robert Warzycha Robert Warzycha Robert Warzycha Robert Warzycha	60 .126 .105 61 97
1998 1997	John Wilmar Perez Robert Warzycha Robert Warzycha Robert Warzycha Robert Warzycha	60 .126 .105 61 97
1998 1997 1996	Robert Warzycha	60 .126 .105 61 97 83
1998 1997 1996	s (Yellow Cards)	00
1998 1997 1996 Caution: 2010	s (Yellow Cards) Adam Moffat	8
1998 1997 1996	s (Yellow Cards) Adam Moffat	8
1998 1997 1996 Caution: 2010	s (Yellow Cards) Adam Moffat Emmanuel Ekpo Danny O'Rourke	8
1998 1997 1996 Caution: 2010	s (Yellow Cards) Adam Moffat Emmanuel Ekpo Danny O'Rourke Frankie Hejduk	8
1998 1997 1996 <b>Caution:</b> 2010 2009	s (Yellow Cards) Adam Moffat Emmanuel Ekpo Danny O'Rourke Frankie Hejduk	8
1998 1997 1996 <b>Caution:</b> 2010 2009 2008 2007	s (Yellow Cards) Adam Moffat. Emmanuel Ekpo. Danny O'Rourke. Frankie Hejduk. Danny O'Rourke.	6
1998 1997 1996 <b>Caution</b> : 2010 2009 2008 2007 2006	s (Yellow Curds) s (Adam Moffat. Emmanuel Ekpo. Danny O'Rourke Frankie Hejduk. Danny O'Rourke Jose Reliz.	6
1998 1997 1996 <b>Caution:</b> 2010 2009 2008 2007 2006 2005	Adam Moffat. Emmanuel Ekpo. Danny O'Rourke Frankie Hejduk Danny O'Rourke Jose Reiz Chris Wingert.	8 6 6 6 6
1998 1997 1996 <b>Caution:</b> 2010 2009 2008 2007 2006 2005 2004	(Yellow Cards) Adam Moffat. Emmanuel Ekpo. Danny O'Rourke Frankie Hejduk Danny O'Rourke Jose Reliz Chris Wingert. Five tied with	8 6 6 9 6
1998 1997 1996 <b>Caution:</b> 2010 2009 2008 2007 2006 2005 2004 2003	Adam Moffat. Emmanuel Ekpo. Danny O'Rourke. Frankie Hejduk. Danny O'Rourke. Jose Reliz. Chris Wingert. Five lied with.	8 6 6 7 8
1998 1997 1996 <b>Caution:</b> 2010 2009 2008 2007 2006 2005 2004	Adam Moffat. Emmanuel Ekpo. Danny O'Rourke. Frankie Hejduk. Danny O'Rourke. Jose Reliz. Chris Wingert. Five lied with.	8 6 6 7 8
1998 1997 1996 <b>Caution:</b> 2010 2009 2008 2007 2006 2005 2004 2003	Syellow Cards) Adam Moffat. Emmanuel Ekpo. Danny O'Rourke Frankie Hejduk Danny O'Rourke Jose Reliz Chris Wingert. Five lied with Eric Denton Chad McCarty Mike Clark	8 6 6 7 8 7
1998 1997 1996 Caution: 2010 2009 2008 2007 2006 2005 2004 2003 2002 2001	Syellow Cards) Adam Moffat. Emmanuel Ekpo. Danny O'Rourke Frankie Hejduk Danny O'Rourke Jose Reliz Chris Wingert. Five lied with Eric Denton Chad McCarty Mike Clark	8 6 6 7 8 7
1998 1997 1996 Caution: 2010 2009 2008 2007 2006 2005 2004 2003 2002 2001 2000	Adam Moffat. Emmanuel Ekpo	8 6 6 6 7 8 7
1998 1997 1996 Caution: 2010 2009 2008 2007 2006 2005 2004 2003 2002 2001	Kyellow Cards) Adam Moffat. Emmanuel Ekpo. Danny O'Rourke Frankie Hejduk. Danny O'Rourke Jose Keliz. Chris Wingert. Frive tied with Eric Denton Chad McCarty. Mike Clark. John DeBrito. Robert Warzycha	
1998 1997 1996 <b>Caution:</b> 2010 2009 2008 2007 2006 2005 2004 2003 2002 2001 2000 1999	Syellow Cards) Adam Moffat. Emmanuel Ekpo. Danny O'Rourke Frankie Hejduk. Danny O'Rourke Jose Reliz. Chris Wingert. Five lied with Eric Denton Chad McCarty Mike Clark. John DeBrito. Robert Warzycha Mike Idark. Mike Lapper	
1998 1997 1996 Caution: 2010 2009 2008 2007 2006 2005 2004 2003 2002 2001 2000 1999	(Yellow Cards) Adam Moffat. Emmanuel Ekpo. Danny O'Rourke Frankie Hejduk Danny O'Rourke Jose Reliz Chris Wingert. Frive tied with Eric Denton Chad McCarty Mike Clark John DeBrito Robert Warzycha Mike lapper Ricardo Iribarren	
1998 1997 1996 Caution: 2010 2009 2008 2007 2006 2005 2004 2003 2002 2001 2000 1999	(Yellow Cards) Adam Moffat. Emmanuel Ekpo. Danny O'Rourke Frankie Hejduk Danny O'Rourke Jose Reliz Chris Wingert. Frive tied with Eric Denton Chad McCarty Mike Clark John DeBrito Robert Warzycha Mike lapper Ricardo Iribarren	
1998 1997 1996 Caution: 2010 2009 2008 2007 2006 2005 2004 2003 2002 2001 2000 1999	(Yellow Cards) Adam Moffat. Emmanuel Ekpo. Danny O'Rourke Frankie Hejduk Danny O'Rourke Jose Reliz Chris Wingert. Frive tied with Eric Denton Chad McCarty Mike Clark John DeBrito Robert Warzycha Mike lapper Ricardo Iribarren	
1998 1997 1996 Caution: 2010 2009 2008 2007 2006 2005 2004 2003 2002 2001 2000 1999	Syellow Cards) Adam Moffat. Emmanuel Ekpo. Danny O'Rourke Frankie Hejduk. Danny O'Rourke Jose Reliz. Chris Wingert. Five lied with Eric Denton Chad McCarty Mike Clark. John DeBrito. Robert Warzycha Mike Idark. Mike Lapper	

2010	Danny O'Rourke
2009	7 players tied with 1
2008	4 players tied with
2007	4 players tied with
2007	Fzra Hendrickson 1
	Danny O'Rourke 1
2006	Joseph Ngwenya2
2005	Cornell Glen 1
	Kyle Martino 1
	Mario Rodriguez 1
2004	Mario Rodriguez 1 Robin Fraser 1
2004	KODIII I I I SEL
	Frankie Hejduk1
2003	Mike Clark
	Diego Walsh
2002	Chad McCarty
2001	Tenywa Bonseu 2
2000	Miroslaw Rzepa 1
2000	Robert Warzycha 1
1000	Robert Warzycha 1 Mike Clark 1
1998	Mike Clark
	Ricardo Iribarren 1
	Mike Lapper1
1997	Ansil Floock
	Ansil Elcock 1 Brad Friedel 1
	Todd Yeagley 1
1004	
1996	Mike Clark
Four-Go	al Games Edson Buddle 1
2004	Edson Buddle 1
1996-0	03, 05-07None
Hat Tric	ks
2010	None
2009	None
2008	None
2007	None
2006	
	None
2005	None
2004	Ross Paule 1
2003	None
	None
2002	
2001	Dante Washington 1
2001 2000	Dante Washington
2001 2000	Dante Washington
2001 2000 1999	Dante Washington
2001 2000 1999 1998	Dante Washington         1           None         2           Stern John         3
2001 2000 1999 1998	Dante Washington
2001 2000 1999 1998 1996	Dante Washington         1           None         2           Stern John         2           Stern John         3           Brian Maisonneuve         1
2001 2000 1999 1998 1996	Dante Washington         1           None         2           Stern John         2           Stern John         3           Brian Maisonneuve         1           t Goals
2001 2000 1999 1998 1996 Shootou (1996-9	Dante Washington
2001 2000 1999 1998 1996 Shootou (1996-9	Dante Washington
2001 2000 1999 1998 1996 Shootou (1996-9	Dante Washington     1       None     2       Stern John     3       Brian Maisonneuve     1       1 t Goals     9)       Stern John     5       Jeff Cunningham     2
2001 2000 1999 1998 1996 Shootou (1996-9	Dante Washington       1         None       2         Stern John       3         Brian Maisonneuve       1         1 t Goals       9)         Stern John       5         Jeff Cunningham       2
2001 2000 1999 1998 1996 Shootou (1996-9	Dante Washington     1       None     2       Stern John     3       Briran Maisonneuve     1       1 Goals     9)       Stern John     5       Jeff Cunningham     2       Ansil Elcock     2
2001 2000 1999 1998 1996 Shootou (1996-9	Dante Washington
2001 2000 1999 1998 1996 Shootou (1996-9 1999 1998	Dante Washington
2001 2000 1999 1998 1996 Shootou (1996-9 1999	Dante Washington
2001 2000 1999 1998 1996 Shootou (1996-9 1999 1998	Dante Washington
2001 2000 1999 1998 1996 Shootou (1996-9 1999 1998	Dante Washington
2001 2000 1999 1998 1996 Shootou (1996-9 1998 1997 1996 Shootou (1996-9	Dante Washington
2001 2000 1999 1998 1996 Shootou (1996-9 1998 1997 1996 Shootou (1996-9	Dante Washington
2001 2000 1999 1998 1996 Shootou (1996-9 1998 1997 1996 Shootou (1996-9 1998	Dante Washington
2001 2000 1999 1998 1996 Shootou (1996-9 1998 1997 1996 Shootou (1996-9 1999 1998	Dante Washington
2001 2000 1999 1998 1996 Shootou (1996-9 1998 1997 1996 Shootou (1996-9 1999 1998	Dante Washington
2001 2000 1999 1998 1996 Shootou (1996-9 1998 1997 1996 Shootou (196-9 1999 1998	Dante Washington
2001 2000 1999 1998 1996 Shootou (1996-9 1998 1997 1996 Shootou (1996-9 1998 1997 1998	Dante Washington   1
2001 2000 1999 1998 1996 Shootou (1996-9 1998 1997 1996 Shootou (1996-9 1998 1997 1996 GOAI	Dante Washington
2001 2000 1999 1998 1996 Shootou (1996-9 1998 1997 1996 Shootou (1996-9 1998 1997 1996 GOAI	Dante Washington
2001 2000 1999 1998 1996 Shootou (1996-9 1998 1997 1996 Shootou (1996-9 1999 1998 1997 1996	Dante Washington
2001 2000 1999 1998 1996 Shootou (1996-9 1998 1997 1996 Shootou (1996-9 1998 1997 1998 1997 1998 1999 1998	Dante Washington
2001 2000 1999 1998 1996 Shootou (1996-9 1998 1997 1996 Shootou (1996-9 1998 1997 1996 GOAI Games I 2010 2009	Dante Washington
2001 2000 1999 1998 1996 Shootou (1996-9 1998 1997 1996 Shootou (1996-9 1998 1997 1996 GOAI Games I 2010 2009	Dante Washington
2001 2000 1999 1998 1996 Shootou (1996-9 1998 1997 1996 Shootou (196-9 1999 1997 1996 GOAI Games I 2010 2009 2008 2007	Dante Washington
2001 2000 1999 1998 1996 Shootou (1996-9 1998 1997 1996 Shootou (1996-9 1998 1997 1996 GOAI Games I 2010 2009	Dante Washington
2001 1999 1998 1996 1999 1998 1997 1998 1997 1996 <b>Shootou</b> (1996-9 1999 1998 1997 1996 <b>GOAI</b> <b>Games I</b> 2010 2008 2007 2008	Dante Washington
2001 1999 1998 1996 Shootou 1999 1998 1996 Shootou (1996-9 1996 GOAL Guees t 2010 2009 2006 2007	Dante Washington
2001 2000 1999 1998 1996 1997 1998 1997 1998 1997 1996 GOAL Gomes I 2010 2009 2008 2009 2006 2005 2004	Dante Washington
2001 1999 1998 5hostou (1996-9 1997 1998 1997 1996 60Al 60mes 1 2010 2009 2004 2007 2008 2005 2004 2005 2004 2005 2004 2005 2004 2005 2004 2005 2004 2005 2006 2006 2006 2007 2008 2008 2008 2008 2008 2008 2008	Dante Washington
2001 2000 1999 1998 Shootou(1996-9 1999 1998 1997 1996 Shootou 1999 1998 60Al	Dante Washington
2001 1999 1998 Shootoutility 1996 1998 1997 1998 1997 1998 2010 2009 2008 2007 2008 20002 2001 2003 2002 2002	Dante Washington
2001 1999 1998 1996 5hoctou (1996-9 1999 1998 1997 1998 6008 1997 1998 6008 2009 2008 2009 2008 2002 2001 2002 2002 2001 2002 2002	Dante Washington
2001 1999 1998 Shootoutility 1996 1998 1997 1998 1997 1998 2010 2009 2008 2007 2008 20002 2001 2003 2002 2002	Dante Washington
2001 2000 1999 1998 1996 1997 1998 1997 1998 1997 1996 60Al 60Mes 1 2010 2009 2008 2002 2001 2000 2001	Dante Washington
2001 1999 1998 1996 5hoctou (1996-9 1999 1998 1997 1998 6008 1997 1998 6008 2009 2008 2009 2008 2002 2001 2002 2002 2001 2002 2002	Dante Washington

Games	Started
2010	William Hesmer30
2009	William Hesmer19
2008	William Hesmer29
2007	William Hesmer
2006	Bill Gaudette11
2005	Janes Walker 16
2003	Jonny Walker         16           Jon Busch         29           Jon Busch         24
	Jon Busch
2003	Jon Busch
2002	Tom Presthus15
2001	Tom Presthus
2000	Mark Dougherty 25
1999	Mark Dougherty31
1998	Juergen Sommer21
1997	Brad Friedel 29
1996	Brad Friedel 29 Bo Oshoniyi 13
1770	bo Canoniyi
Minutos	Played
2010	William Hesmer2,695
2009	William Hesiner2,093
	William Hesmer         1,710           William Hesmer         2,610
2008	William Hesmer2,610
2007	William Hesmer1,800
2006	Bill Gaudette 990
2005	Johny Walker 1 440
2004	Jon Busch
2003	Ion Busch 2 194
2002	Jon Busch         2,610           Jon Busch         2,194           Tom Presthus         1,365           Tom Presthus         2,309
2001	Tam Prosthus 2 200
2000	Maril Daniel anti-
1999	Mark Dougherty
	Mark Dougherty2,745
1998	Juergen Sommer         1,890           Brad Friedel         2,609           Bo Oshoniyi         1,170
1997	Brad Friedel 2,609
1996	Bo Oshoniyi 1,170
	n Goal Faced
2010	William Hesmer122
2009	William Hesmer
2008	William Hesmer 132
2007	William Hesmer
2006	Bill Gaudette
2005	Jonny Walker87
	Johny Walker
2004	Jon Busch         169           Jon Busch         144
2003	Jon Busch144
2002	Tom Presthus103
2001	Tom Presthus 178 Mark Dougherty 170 Mark Dougherty 152 Juergen Sommer 143
2000	Mark Dougherty 170
1999	Mark Dougherty 152
1998	Juergen Sommer143
1997	Brad Friedel181
1996	Brad Friedel 181 Brad Friedel 123
Saves	
2010	William Hosmor 84
2009	William Hesmer
2009	William Hesmer97
	VVIIIIam Hesmer9/
2007	William Hesmer71
2006	Bill Gaudette
2005	Jonny Walker 66
2004	Jon Busch132
2003	Jonny Walker         66           Jon Busch         132           Jon Busch         104
2002	Tom Presthus73
2001	Tom Presthus 136
2000	Mark Dougherty
1999	Mark Dougherty 106
1998	Juargan Sammar 106
1997	Dan J Fair July 100
1997	Brad Friedel
1990	Bo Osnoniyi 64
Catal	/nl
Carches	/Punches
(1996-2	
2004	Jon Busch124
2003	Jon Busch
2002	Jon Busch         88           Jon Busch         55
2001	Tom Practhus 65
2000	Mark Dougherty69
1999	Mark Dougherty
1998	Juergen Sommer
1997	Brad Friedel
100/	2.23.11040

Goals Aq	ainst
2010	William Hesmer33
2009	William Hesmer18
2008	William Hesmer33
2007	William Hesmer
2006	Bill Gaudette
2000	Noah Palmer
2005	Jonny Walker
2003	Jonny vvaiker
2004	Ion Busch 35
2003	
2001	Tom Presthus
2000	Mark Dougherty
1999	Mark Dougherty 35
1998	Juergen Sommer
1997	Brad Friedel 35
1996	Bo Oshoniyi
	jainst Average
2010	William Hesmer1.10
2009	William Hesmer0.95
2008	William Hesmer1.14
2007	William Hesmer1.45
2006	Jon Busch
2005	Jonny Walker 1.13
2004	Ion Busch 1 07
2003	Tom Presthus 1.32
2002	Tom Presthus         1.32           Jon Busch         1.09           Tom Presthus         1.36
2001	Tom Presthus 1.36
2000	Mark Dougherty1.82
1999	Mark Dougherty 1.02
1998	Mark Dougherty
1997	Design Sommer
1997	Brad Friedel
1996	Brad Friedel
DV C I	an I
	Allowed
2010	William Hesmer4
2010 2009	William Hesmer
2010 2009 2008	William Hesmer         4           Andy Gruenebaum         1           William Hesmer         2
2010 2009 2008 2007	William Hesmer         4           Andy Gruenebaum         1           William Hesmer         2           William Hesmer         2
2010 2009 2008 2007 2006	William Hesmer       4         Andy Gruenebaum       1         William Hesmer       2         William Hesmer       2         Dan Popik       1
2010 2009 2008 2007	William Hesmer
2010 2009 2008 2007 2006 2005	William Hesmer.       4         Andy Gruenebaum       1         William Hesmer.       2         William Hesmer.       2         Dan Popik       1         Bill Gaudette       1         Matt Jordan.       1
2010 2009 2008 2007 2006 2005	William Hesmer     4       Andy Gruenebaum     1       William Hesmer     2       William Hesmer     2       Dan Popik     1       Bill Gaudette     1       Matt Jordan     1       Jon Busch     6
2010 2009 2008 2007 2006 2005 2004 2003	William Hesmer.     4       Andy Gruenebaum     1       William Hesmer.     2       William Hesmer.     2       Dan Popik     1       Bill Gaudette     1       Matt Jordan.     1       Jon Busch     6       Jon Busch     8
2010 2009 2008 2007 2006 2005 2004 2003 2002	William Hesmer     4       Andy Gruenebaum     1       William Hesmer     2       William Hesmer     2       Dan Popik     1       Bill Gaudette     1       Matt Jordan     1       Jon Busch     6       Jon Busch     8       Tom Presthus     2
2010 2009 2008 2007 2006 2005 2004 2003 2002 2001	William Hesmer.     4       Andy Gruenebaum     1       William Hesmer.     2       William Hesmer.     2       Dan Popik     1       Bill Gaudette     1       Matt Jordan     1       Jon Busch     6       Jon Busch     8       Tom Presthus     2       Zom Presthus     2
2010 2009 2008 2007 2006 2005 2004 2003 2002	William Hesmer.     4       Andy Gruenebaum     1       William Hesmer.     2       William Hesmer.     2       Dan Popik     1       Bill Gaudette     1       Matt Jordan     1       Jon Busch     6       Jon Busch     8       Tom Presthus     2       Zom Presthus     2
2010 2009 2008 2007 2006 2005 2004 2003 2002 2001	William Hesmer.     4       Andy Gruenebaum     1       William Hesmer.     2       William Hesmer.     2       Dan Popik     1       Bill Gaudette     1       Matt Jordan     1       Jon Busch     6       Jon Busch     8       Tom Presthus     2       Zom Presthus     2
2010 2009 2008 2007 2006 2005 2004 2003 2002 2001 2000	William Hesmer.     4       Andy Gruenebaum     1       William Hesmer.     2       William Hesmer.     2       Dan Popik     1       Bill Gaudette     1       Matt Jordan     1       Jon Busch     6       Jon Busch     8       Tom Presthus     2       Zom Presthus     2
2010 2009 2008 2007 2006 2005 2004 2003 2002 2001 2000 1999 1998	William Hesmer     4       Andy Gruenebaum     1       William Hesmer     2       William Hesmer     2       Dan Popik     1       Bill Gaudette     1       Jon Busch     6       Jon Busch     8       Tom Presthus     2       Tom Presthus     2       Mark Dougherty     6       Mark Dougherty     4       Mark Dougherty     2
2010 2009 2008 2007 2006 2005 2004 2003 2002 2001 2000 1999 1998 1997	William Hesmer     4       Andy Gruenebaum     1       William Hesmer     2       William Hesmer     2       Dan Popik     1       Bill Gaudette     1       Matt Jordan     1       Jon Busch     6       Jon Busch     8       Tom Presthus     2       Tom Presthus     2       Tom Presthus     2       Mark Dougherty     6       Mark Dougherty     4       Mark Dougherty     4       Mard Foedbel     4
2010 2009 2008 2007 2006 2005 2004 2003 2002 2001 2000 1999 1998	William Hesmer     4       Andy Gruenebaum     1       William Hesmer     2       William Hesmer     2       Dan Popik     1       Bill Gaudette     1       Jon Busch     6       Jon Busch     8       Tom Presthus     2       Tom Presthus     2       Mark Dougherty     6       Mark Dougherty     4       Mark Dougherty     2
2010 2009 2008 2007 2006 2005 2004 2003 2002 2001 2000 1999 1998 1997 1996	William Hesmer         4           Andy Gruenebaum         1           William Hesmer         2           William Hesmer         2           Dan Popik         1           Bill Gaudette         1           Matt Jordan         1           Jon Busch         6           Jon Busch         8           Tom Presthus         2           Tom Presthus         2           Tom Presthus         2           Mark Dougherty         6           Mark Dougherty         4           Mark Dougherty         2           Brad Friedel         4           Bo Oshoniyi         2
2010 2009 2008 2007 2006 2005 2004 2003 2002 2001 2000 1999 1998 1997 1996 PK Atten	William Hesmer.
2010 2009 2008 2007 2006 2005 2004 2003 2002 2001 2000 1999 1998 1997 1996 PK Attent 2010	William Hesmer     4       Andy Gruenebaum     1       William Hesmer     2       William Hesmer     2       Dan Popik     1       Bill Gaudette     1       Matt Jordan     1       Jon Busch     6       Jon Busch     8       Tom Presthus     2       Tom Presthus     2       Tom Presthus     2       Mark Dougherty     6       Mark Dougherty     4       Mark Dougherty     2       Brad Friedel     4       Bo Oshoniyi     2       **william Hesmer     4
2010 2009 2008 2007 2006 2005 2004 2003 2002 2001 2000 1999 1998 1997 1996 PK Attem 2010 2009	William Hesmer.     4       Andy Gruenebaum     1       William Hesmer.     2       William Hesmer.     2       Dan Popik     1       Bill Gaudette.     1       Matt Jordan.     1       Jon Busch.     6       Jon Busch.     8       Tom Presthus.     2       Tom Presthus.     2       Mark Dougherty.     4       Mark Dougherty.     4       Brad Friedel.     4       Bo Oshoniyi.     2       upts Faced.     William Hesmer.       Andy Gruenebaum.     2
2010 2009 2009 2008 2007 2006 2005 2004 2003 2002 2001 2000 1999 1998 1997 1996 PK Atten 2010 2009 2008	William Hesmer       4         Andy Gruenebaum       1         Villiam Hesmer       2         William Hesmer       2         Dan Popik       1         Bill Gaudette       1         Jon Busch       6         Jon Busch       8         Tom Presthus       2         Tom Presthus       2         Mark Dougherty       6         Mark Dougherty       4         Mark Dougherty       2         Brad Friedel       4         Bo Oshoniyi       2         Inpts Faced       William Hesmer       4         Andy Gruenebaum       2         William Hesmer       5
2010 2009 2009 2007 2006 2005 2004 2003 2002 2001 2000 1999 1998 1997 1996 PK Atten 2010 2009 2008 2007	William Hesmer.       4         Andy Gruenebaum       1         William Hesmer.       2         William Hesmer.       2         Dan Popik       1         Bill Gaudette       1         Matt Jordan       1         Jon Busch       6         Jon Busch       8         Tom Presthus       2         Tom Presthus       2         Tom Presthus       2         Tom Presthus       4         Mark Dougherty       6         Mark Dougherty       4         Mark Dougherty       2         Prad Friedel       4         Bo Oshoniyi       2         william Hesmer       4         Andy Gruenebaum       2         William Hesmer       5         William Hesmer       3
2010 2009 2009 2008 2007 2006 2005 2004 2003 2002 2001 2000 1999 1998 1997 1996 PK Atten 2010 2009 2008	William Hesmer.         4           Andy Gruenebaum         1           William Hesmer.         2           William Hesmer.         2           Dan Popik         1           Bill Gaudette         1           Matt Jordan.         1           Jon Busch         6           Jon Busch         8           Tom Presthus         2           Tom Presthus         2           Mark Dougherty         4           Mark Dougherty         4           Brad Friedel         4           Bo Oshoniyi         2           upts faced         William Hesmer.         4           Andy Gruenebaum         2           William Hesmer.         5           William Hesmer.         5           Bill Gaudette         1
2010 2009 2008 2007 2006 2005 2004 2003 2002 2001 2000 1999 1998 1997 1996 PK Atten 2010 2009 2008 2007 2006	William Hesmer         4           Andy Gruenebaum         1           William Hesmer         2           William Hesmer         2           Dan Popik         1           Bill Gaudette         1           Matt Jordan         1           Jon Busch         6           Jon Busch         8           Tom Presthus         2           Tom Presthus         2           Mark Dougherty         6           Mark Dougherty         4           Mark Dougherty         2           Brad Friedel         4           Bo Oshoniyi         2           villiam Hesmer         4           Andy Gruenebaum         2           William Hesmer         5           William Hesmer         3           Bill Gaudette         1           Dan Popik         1
2010 2009 2009 2008 2007 2006 2005 2004 2003 2002 2001 2000 1999 1998 1997 1996 PK Atten 2010 2009 2009 2006 2007 2006	William Hesmer.         4           Andy Gruenebaum         1           William Hesmer.         2           William Hesmer.         2           Dan Popik         1           Bill Gaudette.         1           Matt Jordan.         1           Jon Busch.         6           Jon Busch.         8           Tom Presthus.         2           Tom Presthus.         2           Mark Dougherty.         6           Mark Dougherty.         4           Bo Oshoniyi.         2           Pard Friedel.         4           William Hesmer.         4           Andy Gruenebaum.         2           William Hesmer.         5           William Hesmer.         3           Bill Gaudette.         1           Dan Popik         1           Matt Jordan.         2
2010 2009 2008 2008 2007 2006 2005 2004 2003 2002 2001 2000 1999 1998 1997 1996 PK Atten 2010 2009 2008 2007 2006 2006 2006 2006 2005	William Hesmer         4           Andy Gruenebaum         1           William Hesmer         2           William Hesmer         2           Dan Popik         1           Bill Gaudette         1           Matt Jordan         1           Jon Busch         6           Jon Busch         8           Tom Presthus         2           Tom Presthus         2           Mark Dougherty         6           Mark Dougherty         4           Mark Dougherty         2           Brad Friedel         4           Be Oshoniyi         2           William Hesmer         4           Andy Gruenebaum         2           William Hesmer         5           William Hesmer         5           William Hesmer         3           Bill Gaudette         1           Dan Popik         1           Matt Jordan         2           Jon Busch         7
2010 2009 2008 2007 2006 2005 2004 2002 2001 2000 2009 1998 1997 1998 1997 1998 2009 2009 2009 2009 2009 2009 2009 2	William Hesmer.         4           Andy Gruenebaum         1           William Hesmer.         2           William Hesmer.         2           Dan Popik         1           Bill Gaudette         1           Matt Jordan.         1           Jon Busch.         6           Jon Busch.         8           Tom Presthus.         2           Tom Presthus.         2           Tom Presthus.         2           Tom Presthus.         2           Fara Friedel.         4           Mark Dougherty.         4           Bo Oshoniyi.         2           Puts Facel.         William Hesmer.         4           Andy Gruenebaum.         2           William Hesmer.         3           Bill Gaudette.         1           Dan Popik.         1           Matt Jordan.         2           Jon Busch.         7           Jon Busch.         8
2010 2009 2008 2007 2006 2005 2002 2001 2002 2001 1999 1998 2010 2019 2019 2019 2019 2019 2019 2019	William Hesmer.         4           Andy Gruenebaum         1           William Hesmer.         2           William Hesmer.         2           Dan Popik         1           Bill Gaudette         1           Matt Jordan.         1           Jon Busch         6           Jon Busch         8           Tom Presthus         2           Tom Presthus         2           Mark Dougherty         4           Mark Dougherty         4           Bo Oshoniyi         2           Profested         William Hesmer           William Hesmer         5           William Hesmer         5           William Hesmer         1           Dan Popik         1           Matt Jordan         2           Jon Busch         7           Jon Busch         8           Tom Presthus         3
2010 2009 2008 2007 2006 2005 2006 2001 2000 2001 2000 1999 1998 1997 1996 2010 2008 2007 2008 2007 2008 2007 2006 2006 2007 2008 2007 2008 2008 2009 2008 2009 2008 2009 2009	William Hesmer         4           Andy Gruenebaum         1           William Hesmer         2           William Hesmer         2           Dan Popik         1           Bill Gaudette         1           Matt Jordan         1           Jon Busch         6           Jon Busch         8           Tom Presthus         2           Tom Presthus         2           Tom Presthus         2           Mark Dougherty         4           Mark Dougherty         4           Mark Dougherty         2           Prad Friedel         4           Bo Oshoniyi         2           William Hesmer         4           Andy Gruenebaum         2           William Hesmer         3           Bill Gaudette         1           Dan Popik         1           Matt Jordan         2           Jon Busch         7           Jon Busch         8           Tom Presthus         3
2010 2009 2008 2007 2006 2005 2002 2001 2002 2001 1999 1996 PK Atten 2010 2009 2006 2007 2006 2005 2006 2007 2006 2007 2008 2007 2008 2009 2009 2009 2009 2009 2009 2009	William Hesmer.         4           Andy Gruenebaum         1           William Hesmer.         2           William Hesmer.         2           Dan Popik         1           Bill Gaudette         1           Matt Jordan.         1           Jon Busch.         6           Jon Busch.         8           Gark Dougherty.         2           Mark Dougherty.         4           Mark Dougherty.         4           Brad Friedel.         4           Bo Oshoniyi.         2           Interpretation of the street of t
2010 2009 2008 2007 2006 2005 2004 2003 2002 2001 2000 1999 1997 1996 2008 2009 2009 2006 2005 2004 2005 2006 2007 2006 2007 2006 2007 2006 2007 2008 2009 2009 2009 2009 2009 2009 2009	William Hesmer.         4           Andy Gruenebaum         1           William Hesmer.         2           William Hesmer.         2           Dan Popik         1           Bill Gaudette         1           Matt Jordan.         1           Jon Busch.         6           Jon Busch.         8           Gark Dougherty.         2           Mark Dougherty.         4           Mark Dougherty.         4           Brad Friedel.         4           Bo Oshoniyi.         2           Interpretation of the street of t
2010 2009 2008 2007 2006 2005 2004 2003 2002 2001 2000 1998 1997 1998 1997 2010 2009 2009 2009 2009 2009 2009 2009	William Hesmer.         4           Andy Gruenebaum         1           William Hesmer.         2           William Hesmer.         2           Dan Popik         1           Bill Gaudette.         1           Matt Jordan.         1           Jon Busch.         6           Jon Busch.         8           Tom Presthus.         2           Tom Presthus.         2           Tom Presthus.         2           Arark Dougherty.         4           Mark Dougherty.         2           Profested.         4           William Hesmer.         4           Andy Gruenebaum.         2           William Hesmer.         5           William Hesmer.         3           Bill Gaudette.         1           Dan Popik.         1           Matt Jordan.         2           Jon Busch.         7           Jon Busch.         8           Tom Presthus.         3           Tom Presthus.         3           Tom Presthus.         3           Mark Dougherty.         6           Mark Dougherty.         4           Mark Dougherty.
2010 2009 2008 2007 2006 2005 2006 2005 2001 2000 2001 2000 1998 1997 1996 2010 2009 2008 2007 2006 2005 2006 2007 2006 2007 2008 2009 2009 2009 2009 2009 2009 2009	William Hesmer.         4           Andy Gruenebaum         1           William Hesmer.         2           William Hesmer.         2           Dan Popik         1           Bill Gaudette.         1           Matt Jordan.         1           Jon Busch.         6           Jon Busch.         8           Tom Presthus.         2           Tom Presthus.         2           Tom Presthus.         2           Arark Dougherty.         4           Mark Dougherty.         2           Profested.         4           William Hesmer.         4           Andy Gruenebaum.         2           William Hesmer.         5           William Hesmer.         3           Bill Gaudette.         1           Dan Popik.         1           Matt Jordan.         2           Jon Busch.         7           Jon Busch.         8           Tom Presthus.         3           Tom Presthus.         3           Tom Presthus.         3           Mark Dougherty.         6           Mark Dougherty.         4           Mark Dougherty.
2010 2009 2008 2007 2006 2005 2004 2003 2002 2001 2000 1998 1997 1998 1997 2010 2009 2009 2009 2009 2009 2009 2009	William Hesmer.         4           Andy Gruenebaum         1           William Hesmer.         2           William Hesmer.         2           Dan Popik         1           Bill Gaudette.         1           Matt Jordan.         1           Jon Busch.         6           Jon Busch.         8           Tom Presthus.         2           Mark Dougherty.         4           Mark Dougherty.         4           Bo Oshoniyi.         2           Part Faced.         William Hesmer.         4           William Hesmer.         4         4           Andry Gruenebaum.         2         2           William Hesmer.         3         3           Bill Gaudette.         1         1           Dan Popik.         1         1           Matt Joughetty.         6         4           Mark Dougherty.         6         4           Mark Dougherty.         4           Mark Dougherty.         4 </td
2010 2009 2008 2007 2006 2005 2006 2005 2001 2000 2001 2000 1998 1997 1996 2010 2009 2008 2007 2006 2005 2006 2007 2006 2007 2008 2009 2009 2009 2009 2009 2009 2009	William Hesmer.         4           Andy Gruenebaum         1           William Hesmer.         2           William Hesmer.         2           Dan Popik         1           Bill Gaudette.         1           Matt Jordan.         1           Jon Busch.         6           Jon Busch.         8           Tom Presthus.         2           Tom Presthus.         2           Tom Presthus.         2           Arark Dougherty.         4           Mark Dougherty.         2           Profested.         4           William Hesmer.         4           Andy Gruenebaum.         2           William Hesmer.         5           William Hesmer.         3           Bill Gaudette.         1           Dan Popik.         1           Matt Jordan.         2           Jon Busch.         7           Jon Busch.         8           Tom Presthus.         3           Tom Presthus.         3           Tom Presthus.         3           Mark Dougherty.         6           Mark Dougherty.         4           Mark Dougherty.

Most Wir	15
2010	William Hesmer14
2009	William Hesmer9
2008	William Hesmer17
2007	William Hesmer 8
2006	Bill Gaudette
	Jon Busch
2005	Jonny Walker 6
2004	Jon Busch12
2003	Jon Busch9
2002	Ion Rusch 8
2001	Tom Prosthus 12
2000	Mark Dougherty 10
1999	Mark Dougherty 18
1998	Tom Presthus.         12           Mark Dougherty.         10           Mark Dougherty.         18           Juergen Sommer.         11
1997	Brad Friedel 14
1996	Brad Friedel
1770	Didd Tricder
Most Los	ses
2010	William Hesmer 8
2009	William Hesmer4
2008	William Hesmer6
2007	William Hesmer
2006	Bill Gaudette 5
2000	Noah Palmer
2005	Jonny Walker 8
2004	Jon Busch
2003	Jon Busch 8
2002	Tom Presthus 9
2001	Tom Presthus
2000	Mark Dougharty 12
1999	Mark Dougherty
1998	Juargan Sammar 10
1997	Brad Friedel15
1996	Bo Oshoniyi10
Most Ties	Bo Oshoniyi10
	ts Broke Ties 1996-99)
2010	William Hesmer 8
2009	William Hesmer
2008	William Hesmer
2007	William Hesmer
2007	Andy Gruenebaum
2006	Noah Palmer 4
2005	Noah Palmer 4 Jonny Walker 2
2003	Ion Busch 12
2003	Jon Busch
2003	Tom Presthus
2001	Tom Presthus
2000	Mark Dougherty 3
2000	Walk Dougherry
Shutouts	
2010	William Hesmer11
2009	William Hesmer
2008	William Hesmer10
2007	William Hesmer
2006	Bill Gaudette
2000	Jon Busch
2005	Jonny Walker 5
2004	Jon Busch
2003	Jon Busch
2002	Jon Busch
2001	Tom Presthus
2000	Mark Dougherty 3
1999	Mark Dougherty 6
1998	Mark Dougherty
1997	Brad Friedel
1996	Brad Friedel
.,,,	5.00 m300i 4
Shootout	Wins (1996-99)
1999	Mark Dougherty 6
1998	None
1997	Brad Friedel 1
	David Winner1
1004	D: d. W.:



ci	1 (1007 00)	B		nt t		
1999	Losses (1996-99) Mark Dougherty 4	2010	Eddie Gaven2	Blocks 2010	None	
1998	Mark Dougherty	2010	Robbie Rogers	2009	None	
1770	Juergen Sommer 2	2009	Guillermo B. Schelotto	2007	None	
1997	Brad Friedel	2007	Guillermo B. Schelotto	2004	None	
1996	Bo Oshoniyi	2000	Alejandro Moreno	2002	Brian Dunseth	1
1770	Bo Oshoniyi	2004	Edson Buddle 2	2002	None	٠,
SO Attor	npts Faced (1996-99)	2002	Freddy Garcia5	1999	Mike Clark	1
1999	Mark Dougherty41	2001	Robert Warzycha 2	1///	Mike Lapper	
1998	Mark Dougherty 9	1999	Stern John11		Robert Warzycha	
.,,,	Juergen Sommer	1998	Brian McBride 8	1998	Ubusuku Abukusumo	
1997	Brad Friedel	1997	Jason Farrell	1997	None	٠,
1996	Bo Oshoniyi	1777	Robert Warzycha 5	1996	Paul Caligiuri	1
.,,,	20 00110111/1111111111111111111111111111	1996	Brian McBride 4	.,,,	r dor cangiori	
SO Goals	Allowed (1996-99)	.,,,	Dian Median	Fouls Co	ommitted	
1999	Mark Dougherty16			2010	Brian Carroll	. 3
1998	Juergen Sommer	Shots			Emmanuel Ekpo	
1997	Brad Friedel15	2010	Robbie Rogers 6	2009	Danny O'Rourke	
1996	Bo Oshoniyi13	2009	Guillermo B. Schelotto	2008	Guillermo B. Schelotto	
	,		Steven Lenhart4		Robbie Rogers	. 8
DI AV	DEEC	2008	Alejandro Moreno 8	2004	Duncan Oughton	. 7
PLAY			Robbie Rogers 8	2002	Duncan Oughton	13
Games P		2004	Ross Paule	2001	Mike Clark	. 6
2010	12 tied with	2002	Brian McBride 20		Mike Lapper	
2009	11 tied with2	2001	Jeff Cunningham4	1999	Stern John	
2008	10 tied with	1999	Stern John21	1998	Todd Yeagley	
2004	14 tied with	1998	Stern John14	1997	Mike Lapper	
2002	10 tied with	1997	Robert Warzycha17	1996	Paul Caligiuri	. 8
2001	13 tied with	1996	Robert Warzycha9			
1999	11 tied with	Shots o		Fouls Su	ffered	
1998	Eight tied with	2010	Robbie Rogers 3	2010	Eddie Gaven	. 7
1997	Nine tied with4	2009	Guillermo B. Schelotto 3	2009	Eddie Gaven	
1996	11 tied with	2008	Frankie Hejduk 3		Alejandro Moreno	. 5
			Alejandro Moreno 3	2008	Guillermo B. Schelotto	10
Games S			Robbie Rogers 3		Alejandro Moreno	
2010	Eight tied with	2004	Edson Buddle, Ross Paule 2	2004	Kyle Martino	
2009	Seven tied with	2002	Freddy Garcia9	2002	Duncan Oughton	14
2008	10 tied with		Brian McBride 9	2001	Jeff Cunningham	. 8
2004	10 tied with	2001	John Wilmar Perez2	1999	Brian McBride	19
2002	Eight tied with5		Robert Warzycha 2	1998	Stern John	22
2001	Nine tied with	1999	Stern John	1997	Brian McBride	11
1999	Eight tied with	1998	Brian McBride 8	1996	Brian Maisonneuve	. 8
1998	Seven tied with	1997	Robert Warzycha5			
1997	Seven tied with	1996	Marcelo Carrera2	Offside		
1996	Nine tied with		Brian Maisonneuve	2010	Andres Mendoza	. 4
			Brian McBride 2	2009	Steven Lenhart	. 1
			Bridit McBrido	2007		
	Played		2		Emilio Renteria	
2010	four tied with210		Vinning Goals	2008	Emilio Renteria	. 2
2010 2009	four tied with	2010	Vinning Goals Robbie Rogera1	2008 2004	Emilio Renteria	. 2 . 1
2010 2009 2008	four tied with	2010 2009	Vinning Goals Robbie Rogera	2008 2004 2002	Emilio Renteria	. 2 . 1 . 2
2010 2009 2008 2004	four tied with	2010	Vinning Goals Robbie Rogera 1 None Brad Evans 1	2008 2004 2002 2001	Emilio Renteria	. 2 . 1 . 2 . 3
2010 2009 2008 2004 2002	four tied with	2010 2009	Vinning Goals Robbie Rogera	2008 2004 2002 2001 1999	Emilio Renteria	. 2 . 1 . 2 . 3
2010 2009 2008 2004 2002 2001	four tied with 210 Five tied with 180 Five tied with 360 Seven tied with 180 Five tied with 470 Six tied with 180	2010 2009 2008	Vinning Goals         1           Robbie Rogera         1           None         1           Brad Evans         1           Eddie Gaven         1           Chad Marshall         1	2008 2004 2002 2001 1999 1998	Emilio Renteria. Alejandro Moreno Four tied with Five tied with. Jeff Cunningham Stern John Stern John	. 2 . 1 . 2 . 3 11 . 4
2010 2009 2008 2004 2002 2001 1999	four tied with 210 Five tied with 180 Five tied with 360 Seven tied with 180 Five tied with 180 Five tied with 470 Six tied with 180 Four tied with 450	2010 2009 2008 2004	Vinning Goals Robbie Rogera	2008 2004 2002 2001 1999 1998 1997	Emilio Renteria. Alejandro Moreno Four tied with Five tied with Jeff Cunningham Stern John Stern John Stern John	. 2 . 3 . 3 . 4 . 6
2010 2009 2008 2004 2002 2001 1999 1998	four tied with 210 Five tied with 180 Five tied with 360 Seven tied with 180 Five tied with 470 Six tied with 180 Four tied with 450 Three tied with 450 Three tied with 450	2010 2009 2008	Vinning Goals         1           Robbie Rogera         1           None         1           Brad Evans         1           Eddie Gaven         1           Chad Marshall         1           None         1           Freeddy Garcia         1	2008 2004 2002 2001 1999 1998	Emilio Renteria. Alejandro Moreno Four tied with Five tied with Jeff Cunningham Stern John Stern John	. 2 . 3 . 3 . 4 . 6
2010 2009 2008 2004 2002 2001 1999 1998 1997	four tied with 210 Five tied with 180 Five tied with 360 Seven tied with 180 Five tied with 180 Five tied with 470 Six fied with 180 Four tied with 450 Three tied with 450 Five tied with 360	2010 2009 2008 2004 2002		2008 2004 2002 2001 1999 1998 1997 1996	Emilio Renteria. Alejandro Moreno Four fied with Five tied with Jeff Cunningham Stern John Stern John Brian McBride Adrian Paz.	. 2 . 3 . 3 . 4 . 6
2010 2009 2008 2004 2002 2001 1999 1998	four tied with 210 Five tied with 180 Five tied with 360 Seven tied with 180 Five tied with 470 Six tied with 180 Four tied with 450 Three tied with 450 Three tied with 450	2010 2009 2008 2004 2002 2001	Vinning Goals           Robbie Rogera         1           None         1           Brad Evans         1           Eddie Gaven         1           Chad Marshall         1           None         1           Freddy Garcia         1           Brian McBride         1           None         1	2008 2004 2002 2001 1999 1998 1997 1996	Emilio Renteria.  Alejandro Moreno Four tied with Five tied with. Jeff Cunningham Stern John Stern John Brian McBride Adrian Paz.  (licks	.2 .3 .11 .4 .6 .3
2010 2009 2008 2004 2002 2001 1999 1998 1997 1996	four tied with 210 Five tied with 180 Five tied with 360 Seven tied with 180 Five tied with 180 Five tied with 470 Six fied with 180 Four tied with 450 Three tied with 450 Five tied with 360	2010 2009 2008 2004 2002		2008 2004 2002 2001 1999 1998 1997 1996	Emilio Renterio. Alejandro Moreno Four lied with Five lied with. Jeff Cunningham Stern John Stern John Brian McBride Adrian Paz  licks Guillermo B. Schelotto	.2 .3 11 .4 .6 .3
2010 2009 2008 2004 2002 2001 1999 1998 1997 1996	four ited with 210 Five ited with 880 Five tied with 800 Seven ited with 800 Seven ited with 800 Six fied with 800 Five ited with 800 Four ited with 800 Four ited with 450 Three lied with 450 Five ited with 360 Five ited with 270	2010 2009 2008 2004 2002 2001		2008 2004 2002 2001 1999 1998 1997 1996 <b>Corner I</b> 2010 2009	Emilio Renteria.  Alejandro Moreno Four lied with Five tied with. Jeff Cunningham Stern John Stern John Brian McBride Adrian Paz.  (icks  Guillermo B. Schelotto	.2 .3 .3 .4 .6 .3
2010 2009 2008 2004 2002 2001 1999 1998 1997 1996	four tied with 210 Five tied with 180 Five tied with 360 Seven tied with 180 Five tied with 470 Six tied with 450 Three tied with 450 Three tied with 450 Three tied with 270 Five tied with 270  Eddie Gaven 1	2010 2009 2008 2004 2002 2001 1999	Vinning Goals   Robbie Rogera	2008 2004 2002 2001 1999 1998 1997 1996 <b>Corner I</b> 2010 2009 2008	Emilio Renteria.  Alejandro Moreno Four tied with Five tied with. Jeff Cunningham. Stern John. Stern John. Brian McBride. Adrian Paz	.2 .3 .11 .4 .6 .3
2010 2009 2008 2004 2002 2001 1999 1998 1997 1996 <b>Goals</b> 2010	four tied with 210 Five tied with 180 Five tied with 360 Seven tied with 180 Five tied with 470 Six fied with 80 Four tied with 450 Five tied with 450 Five tied with 450 Five tied with 360 Five tied with 270  Eddie Gaven 1 Robbie Rogers 1	2010 2009 2008 2004 2002 2001		2008 2004 2002 2001 1999 1998 1997 1996 <b>Corner I</b> 2010 2009 2008 2004	Emilio Renterio. Alejandro Moreno Four lied with Five tied with Jeff Cunningham Stern John Stern John Brian McBride Adrian Paz.  Kitks Guillermo B. Schelotto. Guillermo B. Schelotto. Simon Elliotto.	.2 .3 .11 .4 .6 .3 .34
2010 2009 2008 2004 2002 2001 1999 1998 1997 1996 <b>Goals</b> 2010	four ited with 210 Five tied with 180 Five tied with 360 Seven tied with 180 Five tied with 470 Six tied with 180 Four tied with 450 Three fied with 450 Three fied with 270 Five tied with 270  Eddie Goven 1 Robbie Rogers 1 Goilletmo B. Schelotto 2	2010 2009 2008 2004 2002 2001 1999	Vinning Goals   Robbie Rogera	2008 2004 2002 2001 1999 1998 1997 1996 <b>Corner I</b> 2010 2009 2008 2004 2002	Emilio Renteria.  Alejandro Moreno Four tied with Five tied with. Jeff Cunningham Stern John Stern John Brian McBride Adrian Paz.  (icks Guillermo B. Schelotto. Guillermo B. Schelotto. Simon Elliott Freddy Garcia.	.2 .3 .11 .4 .6 .3 .7 29
2010 2009 2008 2004 2002 2001 1999 1998 1997 1996 <b>Goals</b> 2010	four tied with	2010 2009 2008 2004 2002 2001 1999 1998		2008 2004 2002 2001 1999 1998 1997 1996 <b>Corner I</b> 2010 2009 2008 2004 2002 2001	Emilio Renteria. Alejandro Moreno Four fied with Five tied with Jeff Cunningham Stern John Brian McBride Adrian Paz.  (ticks Guillermo B. Schelotto. Guillermo B. Schelotto. Simon Elliott Freddy Garcia John With Preddy Garcia John Wilmar Perez	.2 .3 .11 .4 .6 .3 .7 .29 .7
2010 2009 2008 2004 2002 2001 1999 1998 1997 1996 <b>Goals</b> 2010 2009 2008 2004	four ited with 210 Five ited with 80 Five tied with 80 Five ited with 80 Seven ited with 80 Five ited with 450 Five ited with 450 Five ited with 360 Five ited with 270  Eddie Gaven 1 Robbie Rogers 1 Guillermo B. Schelotto 2 Chad Marshall 2 Edson Buddle 1	2010 2009 2008 2004 2002 2001 1999	Vinning Goals   Robbie Rogera	2008 2004 2002 2001 1999 1998 1997 1996 Corner I 2010 2009 2008 2004 2002 2001 1999	Emilio Renteria. Alejandro Moreno Four tied with Five tied with Jeff Cunningham Stern John Stern John Brian McBride Adrian Paz.  (itks Guillermo B. Schelotto. Guillermo B. Schelotto. Simon Elliott Freddy Garcia John Wilmar Perez. Robert Warzycha	. 2 . 1 . 2 . 3 . 11 . 4 . 6 . 3 . 7 . 7 . 7 . 7
2010 2009 2008 2004 2002 2001 1999 1998 1997 1996 <b>Goals</b> 2010	four tied with 210 Five tied with 180 Five tied with 180 Five tied with 360 Seven tied with 180 Five tied with 470 Six tied with 450 Three tied with 450 Three tied with 450 Three tied with 360 Five tied with 270  Eddie Gaven 1 Robbie Rogers 1 Guillermo B. Schelotto 2 Chad Marshall 2 Edson Buddle 1 Freeddy Garcia 2	2010 2009 2008 2004 2002 2001 1999 1998 1997 1996		2008 2004 2002 2001 1999 1998 1997 1996 Corner 2010 2009 2008 2004 2002 2001 1999 1998	Emilio Renteria. Alejandro Moreno Four fied with Five fied with Jeff Cunningham Stern John Stern John Brian McBride Adrian Paz.  Guillermo B. Schelotto. Guillermo B. Schelotto. Guillermo B. Schelotto. Freddy Garcia John William Parez. Robert Warzycha Andy Williams	.2 .3 .11 .4 .6 .3 .7 .29 .7 .17 .11
2010 2009 2008 2004 2002 2001 1999 1998 1997 1996 Goals 2010 2009 2008 2004 2002	four tied with 210 Five tied with 180 Five tied with 360 Seven tied with 180 Five tied with 470 Six tied with 450 Three tied with 450 Three tied with 450 Three tied with 450 Three tied with 270  Eddie Gaven 1 Robbie Rogers 1 Guillermo B. Schelotto 2 Chad Marshall 2 Edson Buddle 1 Freddy Garcia 2 Brian McBride 2 Robert Warzycha 1	2010 2009 2008 2004 2002 2001 1999 1998 1997 1996 Game-V	Vinning Goals   Robbie Rogera	2008 2004 2002 2001 1999 1998 1997 1996 Corner 2010 2009 2008 2004 2002 2001 1999 1998	Emilio Renterio. Alejandro Moreno Four fied with Five tied with Jeff Cunningham Stern John Stern John Brian McBride Adrian Paz.  Kicks Guillermo B. Schelotto. Guillermo B. Schelotto. Guillermo B. Schelotto. Simon Elliott Freddy Garcia John Williams Robert Warzycha Andy Williams Robert Warzycha	. 2 . 1 . 2 . 3 11 . 4 . 6 . 3 . 7 . 7 . 7 17 11 10
2010 2009 2008 2004 2002 2001 1999 1998 1997 1996 <b>Gods</b> 2010 2009 2008 2004 2002	four tied with 210 Five tied with 180 Five tied with 360 Seven tied with 180 Five tied with 470 Six tied with 450 Three tied with 450 Three tied with 450 Three tied with 450 Three tied with 270  Eddie Gaven 1 Robbie Rogers 1 Guillermo B. Schelotto 2 Chad Marshall 2 Edson Buddle 1 Freddy Garcia 2 Brian McBride 2 Robert Warzycha 1	2010 2009 2008 2004 2002 2001 1999 1998 1997 1996 <b>Game-V</b> 2010	Vinning Goals   Robbie Rogera	2008 2004 2002 2001 1999 1998 1997 1996 Corner 2010 2009 2008 2004 2002 2001 1999 1998	Emilio Renteria. Alejandro Moreno Four fied with Five fied with Jeff Cunningham Stern John Stern John Brian McBride Adrian Paz.  Guillermo B. Schelotto. Guillermo B. Schelotto. Guillermo B. Schelotto. Freddy Garcia John William Parez. Robert Warzycha Andy Williams	. 2 . 1 . 2 . 3 11 . 4 . 6 . 3 . 7 . 7 . 7 17 11 10
2010 2009 2008 2004 2002 2001 1999 1998 1997 1996 <b>Gods</b> 2010 2009 2008 2004 2002	four tied with 210 Five tied with 180 Five tied with 360 Seven tied with 180 Five tied with 470 Six tied with 470 Six tied with 480 Four tied with 450 Three tied with 450 Three tied with 450 Five tied with 270  Eddie Gaven 1 Robbie Rogers 1 Guillermo B. Schelotto 2 Chad Marshall 2 Edson Buddle 1 Freddy Carcia 2 Brian McBride 2	2010 2009 2008 2004 2002 2001 1999 1998 1997 1996 <b>Game-V</b> 2010 2010		2008 2004 2002 2001 1999 1998 1997 2010 2010 2009 2004 2004 2002 2001 1999 1998	Emilio Renteria. Alejandro Moreno Four fied with Five tied with Jeff Cunningham Stern John Brian McBride Adrian Paz.  (ticks Guillermo B. Schelotto. Guillermo B. Schelotto. Guillermo B. Schelotto. Simon Elliott Freddy Garcia John Williams Robert Warzycha Robert Warzycha Robert Warzycha	. 2 . 1 . 2 . 3 11 . 4 . 6 . 3 . 7 . 7 . 7 17 11 10
2010 2009 2008 2004 2002 2001 1999 1998 1997 1996 <b>Goals</b> 2010 2009 2008 2004 2002	four tied with 210 Five tied with 180 Five tied with 360 Seven tied with 180 Five tied with 470 Six tied with 450 Five tied with 500 Five tied with 500 Five tied with 270  Eddie Gaven 1 Robbie Rogers 1 Guillermo B. Schelotto 2 Chad Marshall 2 Edson Buddle 1 Freddy Garcia 2 Brian McBride 2 Robert Warzycha 1 Stern John 5	2010 2009 2008 2004 2002 2001 1999 1998 1997 1996 <b>Game-V</b> 2010 2009 2008	Vinning Goals   Robbie Rogera	2008 2004 2002 2001 1999 1998 1997 1996 Corner 2010 2009 2008 2004 2002 2001 1999 1998 1997	Emilio Renteria. Alejandro Moreno Four fied with Five tied with Jeff Cunningham Stern John Stern Jo	. 2 . 3 . 11 . 4 . 6 . 3 6 . 4 . 13 . 7 . 17 . 11 . 10 . 8
2010 2009 2008 2004 2002 2001 1998 1997 1996 Goals 2010 2009 2008 2004 2002 2001 1999 1998 1997	four tied with 210 Five tied with 180 Five tied with 360 Seven tied with 180 Five tied with 360 Seven tied with 180 Five tied with 470 Six tied with 450 Three tied with 450 Three tied with 450 Five tied with 450 Five tied with 500 Five tied with 270  Eddie Gaven 1 Robbie Rogers 1 Guillermo B. Schelotto 2 Chad Marshall 2 Edson Buddle 1 Freedy Garcia 2 Brian McBride 2 Robert Warzych 1 Stern John 5 Brian McBride 4 Jason Farrell 5 Jason Farrell 2	2010 2009 2008 2004 2002 2001 1999 1998 1997 1996 Game-V 2010 2009 2008 2004		2008 2004 2002 2001 1999 1998 1997 2010 2009 2008 2004 2002 2001 1999 1998 1997 1996 Caution	Emilio Renteria. Alejandro Moreno Four fied with Five fied with Jeff Cunningham Stern John Stern John Brian McBride Adrian Paz.  Kitks Guillermo B. Schelotto. Guillermo B. Schelotto. Guillermo B. Schelotto. Simon Elliott Freddy Garcia John Wilmar Perz Robert Warzycha Andy Williams Robert Warzycha Robert Warzycha Schelotto Robert Warzycha Robert Warzycha Robert Warzycha St Yellow Cards Strellow Cards	. 2 . 3 . 11 . 4 . 6 . 3 . 6 . 4 . 13 . 7 . 17 . 11 . 10 8
2010 2009 2008 2004 2002 2001 1999 1998 1997 1996 Goals 2010 2009 2008 2004 2002 2001 1999 1998	four ited with 210 Five tied with 180 Five tied with 360 Seven ited with 180 Five ited with 180 Five ited with 180 Five ited with 470 Six ited with 450 Four ited with 450 Three tied with 450 Five ited with 250 Five ited with 270 Five ited with 270 Five ited with 270  Eddie Gaven 1 Robbie Rogers 1 Guillermo B. Schelotto 2 Chad Marshall 2 Edson Buddle 1 Freddy Carcia 2 Brian McBride 2 Robert Warzycha 1 Stern John 5 Five ited with 270 Five ited with	2010 2009 2008 2004 2002 2001 1999 1998 1997 1996 Game-V 2010 2009 2008 2004 2002		2008 2004 2002 2001 1999 1998 1997 1996 Corner 1 2010 2009 2008 2004 2002 2001 1999 1998 1997 1996 Caution 2010	Emilio Renterio. Alejandro Moreno Four fied with Five tied with Jeff Cunningham Stern John Stern John Stern John Stern John Guillermo B. Schelotto. Simon Elliott Freddy Garcia John Wilmar Perez Robert Warzycha Andy Williams Robert Warzycha Robert Warzycha Sterlevant Warzycha Sterlevant Warzycha Robert Warzycha Sterlevant War	.2 .3 .11 .4 .6 .3 .7 .7 .7 .7 .17 .10 .8 .2 .1
2010 2009 2008 2004 2004 2001 1999 1998 1997 1996 <b>Geals</b> 2010 2009 2008 2004 2002 2001 1999 1998 1997 1996	four tied with 210 Five tied with 180 Five tied with 360 Seven tied with 180 Five tied with 360 Seven tied with 470 Six tied with 470 Six tied with 450 Five tied with 450 Three tied with 450 Five tied with 450 Five tied with 270  Eddie Gaven 1 Robbie Rogers 1 Robbie Rogers 1 Guillermo B. Schelotto 2 Chad Marshall 2 Edson Buddle 1 Freddy Garcia 2 Robert Warzycha 1 Stern John 5 Brian McBride 4 Jason Farrell 2 Brian McBride 4 Jason Farrell 2 Brian McBride 2	2010 2009 2008 2004 2002 2001 1999 1998 1997 1996 Game-V 2010 2009 2008 2004 2002 2001		2008 2004 2002 2001 1999 1998 1997 1996 Corner I 2010 2009 2008 2004 42002 2001 1999 1998 1997 1996 Cution 2010 2010 2010 2010 2010 2010 2010 201	Emilio Renteria. Alajandro Moreno Four fied with Five fied with Jeff Cunningham Stern John Stern John Brian McBride Adrian Paz.  Guillermo B. Schelotto. Guillermo B. Schelotto. Guillermo B. Schelotto. Guillermo B. Schelotto. Freddy Garcia John Wilmar Perez Robert Warzycha Andy Williams Robert Warzycha Sobert Warzycha	.2 .3 .11 .4 .6 .3 .6 .4 .13 .7 .29 .7 .17 .11 .10 .8 .2 .1 .2
2010 2009 2008 2004 2002 2001 1999 1998 1997 1996 <b>Goals</b> 2010 2009 2008 2004 2002 2001 1999 1998 1997 1996	four tied with 210 Five tied with 180 Five tied with 360 Seven tied with 180 Five tied with 180 Five tied with 180 Five tied with 470 Six tied with 450 Five tied with 450 Three tied with 450 Three tied with 450 Five tied with 270 Five tied with 270  Eddie Gaven 1 Robbie Rogers 1 Robbie Rogers 1 Robbie Rogers 2 Chad Marshall 2 Edson Buddle 1 Freddy Carcia 2 Brian McBride 2 Robert Warzycha 1 Stern John 5 Brian McBride 4 Jason Farrell 2 Brian McBride 2  Emmanuel Ekpo 1	2010 2009 2008 2004 2002 2001 1999 1998 1997 1996 Game-V 2010 2009 2008 2004 2002 2001 1999		2008 2004 2002 2001 1999 1998 1997 1996 Corner I 2010 2009 2004 2002 2001 1999 1998 1997 1996 Cutlon 2010 2010 2020 2031 2031 2031 2031 2031	Emilio Renteria. Alejandro Moreno Four fied with Five tied with Jeff Cunningham Stern John Brian McBride Adrian Paz.  (ticks Guillermo B. Schelotto. Guillermo B. Schelotto. Guillermo B. Schelotto. Guillermo B. Schelotto. Horizon Schelotto. Guillermo B. Schelotto. Guillermo B. Schelotto. Simon Elliott Freddy Garcia John Wilmar Perez Robert Warzycha Andy Williams Robert Warzycha Robert Warzycha Styellow Cards Styellow Cards  Styellow Cards  Three tied with Gino Padula.  Four tied with	.2 .3 .11 .4 .6 .3 .6 .4 .13 .7 .29 .7 .17 .10 .8 .2 .1 .2 .1
2010 2009 2008 2004 2002 2001 1999 1998 1997 1996 <b>Goals</b> 2010 2009 2008 2004 2002 2001 1999 1999 1997 1996 <b>Assists</b> 2010	four tied with 210 Five tied with 80 Five tied with 450 Five tied with 450 Five tied with 270  Eddie Gaven 1 Robbie Rogers 1 Robbie Rogers 1 Guillermo B. Schelotto 2 Chad Marshall 2 Edson Buddle 1 Freddy Garcia 2 Robert Warzycha 1 Stern John 5 Brian McBride 4 Jason Farrell 2 Brian McBride 2  Emmanuel Ekpo 1 Guillermo B. Schelotto 1	2010 2009 2008 2004 2002 2001 1999 1998 1997 1996 Game-V 2010 2009 2008 2004 2002 2001 1999		2008 2004 2002 2001 1999 1998 1997 1996 Corner 2010 2009 2008 2004 2002 2001 1999 1998 1997 1996 Caution 2010 2009 2008 2010 2010 2009 2008	Emilio Renterio. Alejandro Moreno Four fied with Five tied with Jeff Cunningham Stern John Stern John Stern John Brian McBride Adrian Paz.  Kitks Guillermo B. Schelotto. John Wilmar Perez. Robert Warzycha Andy Williams Robert Warzycha Robert Warzycha Stern Warzycha Ster	. 2 . 3 . 11 . 4 . 6 . 3 . 7 . 7 . 7 . 17 . 10 8 2 1 2 1 2 1 10 
2010 2009 2008 2004 2002 2001 1999 1998 2010 2009 2008 2004 2002 2001 1999 1998 1997 1996 4 Assists 2010	four ited with 210 Five ited with 180 Five ited with 360 Seven ited with 180 Five ited with 360 Seven ited with 180 Five ited with 470 Six ited with 450 Three ited with 450 Three ited with 450 Three ited with 360 Five ited with 270  Eddie Gaven 1 Robbie Rogers 1 Guillermo B. Schelotto 2 Chad Marshall 2 Edson Buddle 1 Freddy Carcia 2 Robert Warzycha 1 Stern John 5 Brian McBride 2 Robert Marshall 2 Brian McBride 3 Brian McBride 4 Jason Farrell 2 Brian McBride 2  Emmanuel Ekpo 1 Guillermo B. Schelotto 1 Emmanuel Ekpo 1 Guillermo B. Schelotto 1 Emmanuel Ekpo 1	2010 2009 2008 2004 2002 2001 1999 1998 1997 1996 Game-V 2010 2009 2008 2004 2002 2001 1999		2008 2004 2002 2001 1999 1998 1997 1996 Corner I 2010 2009 2008 2001 1999 1998 1997 1996 Caution 2010 2009 2008 2004 2002 2001 2009 2008 2004 2002 2001 2009 2008 2004 2009 2008 2004 2009 2008 2009 2008 2009 2008 2009 2008 2009 2008 2009 2008 2009 2008 2009 2008 2009 2008 2009 2008 2009 2009	Emilio Renteria. Alejandro Moreno Four fied with Five tied with Jeff Cunningham Stern John Brian McBride Adrian Paz.  (ticks Guillermo B. Schelotto. Guillermo B. Schelotto. Guillermo B. Schelotto. Simon Elliott Freddy Garcia John Wilmar Perz Robert Warzycha Andy Williams. Robert Warzycha Robert Warzycha Strein Warzycha Robert Warzycha Strein Warzycha Robert Warzycha Robert Warzycha Strein Warzycha Strein Warzycha Strein Warzycha Groroll Three tied with Gino Padula Four fied with Nine tied with Mice Clark	. 2 . 3 . 11 . 4 . 6 . 3 . 6 . 4 . 13 . 7 . 17 . 11 . 10 
2010 2009 2008 2004 2002 2001 1999 1998 1997 1996 <b>Gouls</b> 2010 2009 2008 2004 2002 2001 1999 1998 1999 1998 1999 1998 1999 2010 2010 2010 2010 2010 2010 2010	four tied with 210 Five tied with 180 Five tied with 360 Seven tied with 180 Five tied with 360 Seven tied with 180 Five tied with 470 Six tied with 450 Three tied with 450 Three tied with 450 Three tied with 450 Five tied with 270  Eddie Gaven 1 Robbie Rogers 1 Guillermo B. Schelotto 2 Chad Marshall 2 Edson Buddle 1 Freddy Garcia 2 Brian McBride 2 Brian McBride 4 Joson Farrell 5 Brian McBride 4 Joson Farrell 2 Brian McBride 2  Emmanuel Ekpo 1 Guillermo B. Schelotto 1 Emmanuel Ekpo 1 Guillermo B. Schelotto 1 Emmanuel Ekpo 1 Guillermo B. Schelotto 6 Guillermo B. Schelotto 6 Guillermo B. Schelotto 1	2010 2009 2009 2008 2004 2002 2001 1999 1998 1997 2010 2009 2008 2004 2002 2001 1999 1998 1997		2008 2004 2002 2001 1999 1998 1997 1996 Corner I 2010 2009 2008 2004 2002 2001 1999 1998 1997 1996 Caution 2010 2009 2008 2004 2010 2010 2010 2010 2010 2010 2010	Emilio Renterio. Alejandro Moreno Four fied with Five tied with Jeff Cunningham Stern John Stern John Stern John Stern John Stern John Guillermo B. Schelotto. Simon Elliott Freddy Garcia John Wilmar Perez Robert Warzycha Andy Williams Robert Warzycha Robert Warzycha styfelow Cards Brian Carroll Three tied with Nine tour tied with Nine tied with Nine tied with Nine four tied with	.2 .3 11 .4 .6 .3 .6 .4 .13 .7 .29 .7 .7 .11 .10 .8 2 1 2 1
2010 2008 2004 2008 2004 2001 2001 1999 1998 1997 2010 2009 2008 2004 2002 2011 2009 2008 2004 2002 2010 2009 2008 2004 2002 2001 2009 2008 2004 2002 2001 2009 2008 2004 2009 2008 2000	four ited with 210 Five ited with 180 Five tied with 360 Seven ited with 80 Five ited with 470 Six ited with 470 Six ited with 450 Five ited with 270  Eddie Gaven 1 Robbie Rogers 1 Robbie Rogers 1 Guillermo B. Schelotto 2 Chad Marshall 2 Edson Buddle 1 Freddy Garcia 2 Robert Warzycha 1 Stern John 55 Brian McBride 4 Jason Forrell 2 Brian McBride 2 Emmanuel Ekpo 1 Guillermo B. Schelotto 1 Emmanuel Ekpo 1 Guillermo B. Schelotto 1 Emmanuel Ekpo 1 Guillermo B. Schelotto 6 Ross Paule, Fony Sanneh 1	2010 2009 2009 2008 2004 2002 2001 1999 1998 1997 2010 2009 2008 2004 2002 2001 1999 1998 1997		2008 2004 2002 2001 1999 1998 1997 1996 Corner I 2010 2009 2008 2004 2002 2001 1999 1998 1997 1996 Caution 2010 2009 2008 2004 2002 2010 2010 2010 2009 2008 2004 2010 2010 2010 2010 2010 2010 2010	Emilio Renteria. Alejandro Moreno Four fied with Five fied with Jeff Cunningham Stern John Stern John Brian McBride Adrian Paz.  (ticks Guillermo B. Schelotto. Guillermo B. Schelotto. Guillermo B. Schelotto. Simon Elliott Freddy Garcia John Wilmar Perez Robert Warzycha Andy Williams Robert Warzycha solvert Warzycha solvert Warzycha Sterne Warzycha	.2 .3 11 .4 .6 .3 .6 .4 .13 .7 .29 .7 .7 .11 .10 .8 2 1 2 1 2 2 2 2 2 2
2010 2009 2008 2004 2019 1999 1997 1996 Gouls 2010 2009 2008 2004 2002 2011 2009 2008 2004 2002 2011 2009 2008 2004 2002 2001 2009 2008 2004 2002 2001 2009 2008 2004 2002 2001 2009 2008 2004 2002 2001 2009 2008 2004 2002 2001 2009 2008 2004 2002 2001 2009 2008 2004 2002 2009 2008 2004 2002 2009 2008 2004 2002 2009 2008	four tied with 210 Five tied with 180 Five tied with 360 Seven tied with 180 Five tied with 180 Five tied with 180 Five tied with 470 Six tied with 450 Five tied with 450 Three tied with 450 Three tied with 450 Five tied with 270  Eddie Gaven 1 Robbie Rogers 1 Guillermo B. Schelotto 2 Chad Marshall 2 Edson Buddle 1 Freddy Carcia 2 Frian McBride 2 Robert Warzycha 1 Stern John 5 Firon McBride 2 Brian McBride 2  Emmanuel Ekpo 1 Guillermo B. Schelotto 1 Emmanuel Ekpo 1 Guillermo B. Schelotto 1 Emmanuel Ekpo 1 Guillermo B. Schelotto 6 Ross Paule, Tony Sanneh 1 Jeff Cunningham 4	2010 2009 2008 2004 2002 2001 1999 1998 1997 1996 Game-V 2010 2009 2008 2004 2002 2001 1999 1998 1997		2008 2004 2002 2001 1999 1998 1997 1996 Corner I 2010 2009 2008 2004 2002 2001 1999 1998 1997 1996 Caution 2010 2009 2008 2004 2010 2010 2010 2010 2010 2010 2010	Emilio Renteria. Alejandro Moreno Four fied with Five tied with Jeff Cunningham Stern John Stern John Brian McBride Adrian Paz.  (icks Guillermo B. Schelotto. Simon Elliott Freddy Garcia John Wilmar Perez Robert Warzycha Andy Williams. Robert Warzycha Robert Warzycha Stellow Cards) Brian Carroll Three tied with Nine tied with Nine tied with Mike Clark Four fied with Ricardo Iribarren Mike Clark Four fied with Ricardo Iribarren Mike Clark Fiour fied with Ricardo Iribarren Mike Clark Fiour fied with Ricardo Iribarren Mike Clark Fiour fied with Ricardo Iribarren Mike Clark Kierdo Iribarren Mike Clark	.2 .1 .2 .3 .1 .4 .6 .3 .7 .7 .7 .7 .7 .1 .1 .1 .1 .1 .1 .1 .1 .1 .1 .1 .1 .1
2010 2008 2004 2008 2004 2001 2001 1999 1998 2010 2009 2008 2001 2009 2008 2004 2010 2009 2008 2004 2002 2001	four tied with 210 Five tied with 180 Four tied with 180 Five tied with 180 Five tied with 250 Five tied with 270  Eddie Gaven 1 Robbie Rogers 1 Guillermo B. Schelotto 2 Chad Marshall 2 Edson Buddle 1 Freddy Garcia 2 Five tied with 270 Five tied with 270  Eddie Gaven 1 Robbie Rogers 1 Guillermo B. Schelotto 2 Firend McBride 1 Freddy Garcia 2 Firend McBride 2 Firend McBride 2 Firend McBride 4 Jason Farrell 2 Brinn McBride 2  Emmanuel Ekpo 1 Guillermo B. Schelotto 1 Firend McBride 3 Firend McBride 3 Firend McBride 3 Firend McBride 4 Firend McBride 3 Firend McBride 4 Firend McBride 5 Firend McBride 5 Firend McBride 6 Firend McBride 6 Firend McBride 7 Firend McB	2010 2009 2008 2008 2004 2002 2001 1999 1998 1997 2010 2010 2010 2009 2009 2008 2004 2010 1999 1998 1997		2008 2004 2002 2001 1999 1998 1997 1996 Corner I 2010 2009 2008 2004 2002 2001 1999 1998 1997 1996 Caution 2010 2009 2008 2004 2002 2010 2010 2010 2009 2008 2004 2010 2010 2010 2010 2010 2010 2010	Emilio Renteria. Alajandro Moreno Four fied with Five fied with Jeff Cunningham Stern John Stern John Brian McBride Adrian Paz.  Guillermo B. Schelotto. Guillermo B. Schelotto. Guillermo B. Schelotto. Guillermo B. Schelotto. Simon Elliott Freddy Garcia John Wilmar Perez. Robert Warzycha Andy Williams Robert Warzycha Sobert Warzycha	.2 .1 .2 .3 .1 .4 .6 .3 .6 .4 .1 .7 .7 .7 .7 .1 .1 .1 .1 .1 .1 .1 .1 .1 .1 .1 .1 .1
2010 2009 2008 2004 2002 2001 1999 1998 2010 2009 2008 20002 2001 2009 2008 20004 2002 2011 2009 2008 2001 2009 2008 20002 2001 2009 2008 20002 2001 2009 2008	four tied with 210 Five tied with 180 Five tied with 360 Seven tied with 180 Five tied with 360 Seven tied with 180 Five tied with 470 Six tied with 470 Six tied with 450 Five tied with 450 Five tied with 450 Five tied with 450 Five tied with 270  Eddie Gaven 1 Robbie Rogers 1 Guilletmo B. Schelotto 2 Chad Marshall 2 Edson Buddle 1 Freddy Garcia 2 Fire Marzycha 1 Stern John 5 Fire Index Marzycha 1 Stern John 5 Fire Index Marzycha 2 Firen McBride 2  Emmanuel Ekpo 1 Guilletmo B. Schelotto 1 Emmanuel Ekpo 1 Guilletmo B. Schelotto 6 Ross Paule, Tony Sanneh 1 Jeff Cunningham 4 None Five tied with 22	2010 2009 2008 2004 2002 2001 1999 1998 1997 1996 Game-V 2010 2009 2008 2004 2002 2001 1999 1998 1997		2008 2004 2002 2001 1999 1998 1997 1996 Corner I 2010 2009 2008 2004 2002 2001 1999 1998 1997 1996 Caution 2010 2009 2008 2004 2002 2010 2010 2010 2009 2008 2004 2010 2010 2010 2010 2010 2010 2010	Emilio Renteria. Alejandro Moreno Four fied with Five tied with Jeff Cunningham Stern John Brian McBride Adrian Paz.  Kitks Guillermo B. Schelotto. Horizon B. Schelotto. Simon Elliott Freddy Garcia John Wilmar Perez Robert Warzycha Andy Williams. Robert Warzycha Styellow Cards Frian Carroll Three tied with Siran Carroll Three tied with Nine tied with Nine tied with Nine tied with Ricardo Iribarren Mike Clark. Four fied with Ricardo Iribarren Mike Clark. Floet Warzycha Robert Warzycha	.29.77.11.10.8
2010 2009 2008 2004 2002 2001 1998 1997 2010 2009 2008 2001 2009 2008 2001 2009 2008 2001 2009 2008 2001 2009 2008 2000 2009 2001 2009 2008 2000 2009 2008 2000 2009 2008	four tied with 210 Five tied with 180 Five tied with 360 Seven tied with 360 Seven tied with 180 Five tied with 470 Six tied with 450 Three tied with 450 Three tied with 450 Three tied with 450 Three tied with 450 Five tied with 50 Five tied with	2010 2009 2009 2008 2004 2002 2001 1999 1996 Game-V 2008 2004 2002 2001 1999 1998 1997 1996 Penalty 2010 2010 2010 2010 2010 2010 2010 201		2008 2004 2002 2001 1999 1998 1997 1996 Corner I 2010 2009 2004 2002 2001 1999 1998 1997 1996 Caution 2010 2010 2010 2010 2010 2010 2010 201	Emilio Renterio. Alejandro Moreno Four fied with Five tied with Jeff Cunningham Stern John Stern John Stern John Stern John Stern John Guillermo B. Schelotto. Guillermo B. Schelotto. Guillermo B. Schelotto. Guillermo B. Schelotto. Simon Elliott Freddy Garcia John Wilmar Perez Robert Warzycha Andy Williams Robert Warzycha Stern Garcia John Wilmar Perez Robert Warzycha Robert Warzycha Stern Garcia John Wilmar Stern Freddy Garcia John Wilmar John Freddy Garcia John John John John John John John John	.29.7711108
2010 2009 2008 2004 2002 2001 1999 1998 2010 2009 2008 20002 2001 2009 2008 20004 2002 2011 2009 2008 2001 2009 2008 20002 2001 2009 2008 20002 2001 2009 2008	four ited with 210 Five ited with 180 Five ited with 180 Five ited with 360 Seven ited with 180 Five ited with 180 Five ited with 180 Five ited with 180 Five ited with 180 Four ited with 180 Four ited with 450 Five ited with 360 Five ited with 360 Five ited with 270  Eddie Gaven 1 Robbie Rogers 1 Guillermo B. Schelotto 2 Chad Marshall 2 Edson Buddle 1 Freddy Carcia 2 Five ited with 2 Five ited with 360 Five i	2010 2009 2009 2008 2004 2002 2001 1999 1998 1997 1996 6ame-V-2009 2009 2004 2002 2001 1999 1998 1997 1996 Penelly 2010 2010 2009 2010 2010 2010 2010 2010		2008 2004 2002 2001 1999 1998 1997 1996 Corner I 2010 2009 2004 2002 2001 1999 1998 1997 1996 Caution 2010 2010 2010 2010 2010 2010 2010 201	Emilio Renteria. Alejandro Moreno Four fied with Five fied with Jeff Cunningham Stern John Stern John Brian McBride Adrian Paz.  (ticks Guillermo B. Schelotto. Guillermo B. Schelotto. Guillermo B. Schelotto. Simon Elliott Freddy Garcia John Wilmar Perez Robert Warzycha Andy Williams Robert Warzycha Stern John Strian Grant Strian	.2 .3 .11 .4 .6 .3 .6 .4 .13 .7 .2 .7 .11 .10 .82222222222
2010 2009 2008 2004 2002 2001 1998 1997 2010 2009 2008 2001 2009 2008 2004 2002 2010 2009 2008 2000 2009 2008 2000 2009 2008 2009 2008 2009 2009	four tied with 210 Five tied with 180 Five tied with 360 Seven tied with 360 Seven tied with 180 Five tied with 360 Seven tied with 180 Five tied with 470 Six tied with 450 Five tied with 450 Three tied with 450 Five tied with 450 Five tied with 560 Five tied with 270  Eddie Gaven 1 Robbie Rogers 2 Firen McBride 2 Robert Warzycha 1 Stern John 5 Brian McBride 2 Brian McBride 2 Brian McBride 2  Emmanuel Ekpo 1 Guillermo B. Schelotto 1 Emmanuel Ekpo 1 Guillermo B. Schelotto 1 Emmanuel Ekpo 1 Robert Warzycha 2 Robert Warzycha 2	2010 2009 2008 2009 2008 2001 1999 1998 1997 1996 6me-l*0 2010 2009 2008 1997 1996 Penelly 2010 2010 2020 2020 2020 2020 2020 2020		2008 2004 2002 2001 1999 1998 1997 1996 Corner I 2010 2009 2004 2002 2001 1999 1998 1997 1996 Caution 2010 2010 2010 2010 2010 2010 2010 201	Emilio Renterio. Alejandro Moreno Four fied with Five tied with Jeff Cunningham Stern John Stern John Stern John Stern John Stern John Guillermo B. Schelotto. Guillermo B. Schelotto. Guillermo B. Schelotto. Guillermo B. Schelotto. Simon Elliott Freddy Garcia John Wilmar Perez Robert Warzycha Andy Williams Robert Warzycha Stern Garcia John Wilmar Perez Robert Warzycha Robert Warzycha Stern Garcia John Wilmar Stern Freddy Garcia John Wilmar John Freddy Garcia John John John John John John John John	.2 .3 .11 .4 .6 .3 .6 .4 .13 .7 .2 .7 .11 .10 .82222222222
2010 2009 2008 2004 2002 2001 1998 1997 2010 2009 2008 2001 2009 2008 2001 2009 2008 2001 2009 2008 2001 2009 2008 2000 2009 2001 2009 2008 2000 2009 2008 2000 2009 2008	four ited with 210 Five ited with 80 Five tied with 80 Five tied with 80 Seven ited with 80 Five tied with 360 Five tied with 360 Five tied with 360 Five tied with 270  Eddie Gaven 1 Robbie Rogers 1 Robbie Rogers 1 Guillermo B. Schelotto 2 Chad Marshall 2 Edson Buddle 1 Freddy Garcia 2 Robert Warzycha 1 Stern John 55 Brian McBride 4 Jason Forrell 2 Brian McBride 2  Emmanuel Ekpo 1 Guillermo B. Schelotto 1 Emmanuel Ekpo 1 Guillermo B. Schelotto 6 Ross Paule, Tony Sanneh 1 Jeff Cunningham 4 None Five tied with 2 Andy Williams 4 Brian Missonneuve 2 Robert Warzycha 2 Robert Warzycha 1  Seried with 2 Andy Williams 4 Ross Paule, Tony Sanneh 1 Jeff Cunningham 4 Rone Five tied with 2 Roder Warzycha 2 Robert Warzycha 2 Robert Warzycha 2 Robert Warzycha 2	2010 2009 2008 2009 2008 2001 1999 1998 1997 1996 6me-l*0 2010 2009 2008 1997 1996 Penelly 2010 2010 2020 2020 2020 2020 2020 2020		2008 2004 2002 2001 1999 1998 1997 1996 Corner I 2010 2009 2004 2002 2001 1999 1998 1997 1996 Caution 2010 2010 2010 2010 2010 2010 2010 201	Emilio Renteria. Alejandro Moreno Four fied with Five fied with Jeff Cunningham Stern John Stern John Brian McBride Adrian Paz.  (ticks Guillermo B. Schelotto. Guillermo B. Schelotto. Guillermo B. Schelotto. Simon Elliott Freddy Garcia John Wilmar Perez Robert Warzycha Andy Williams Robert Warzycha Stern John Strian Grant Strian	.2 .3 .11 .4 .6 .3 .6 .4 .13 .7 .2 .7 .11 .10 .82222222222
2010 2009 2008 2004 2002 2001 1998 1997 2010 2009 2008 2001 2009 2008 2004 2002 2010 2009 2008 2000 2009 2008 2000 2009 2008 2009 2008 2009 2009	four tied with 210 Five tied with 180 Five tied with 360 Seven tied with 360 Seven tied with 180 Five tied with 360 Seven tied with 180 Five tied with 470 Six tied with 450 Five tied with 450 Three tied with 450 Five tied with 450 Five tied with 560 Five tied with 270  Eddie Gaven 1 Robbie Rogers 2 Firen McBride 2 Robert Warzycha 1 Stern John 5 Brian McBride 2 Brian McBride 2 Brian McBride 2  Emmanuel Ekpo 1 Guillermo B. Schelotto 1 Emmanuel Ekpo 1 Guillermo B. Schelotto 1 Emmanuel Ekpo 1 Robert Warzycha 2 Robert Warzycha 2	2010 2009 2009 2008 2004 2002 2001 1999 1996 6me-le 2010 2009 2008 2004 2010 2010 2010 2009 2009 2004 2002 2004 2002 2004 2002 2004 2002 2004 2002 2009 2009		2008 2004 2002 2001 1999 1998 1997 1996 Corner I 2010 2009 2004 2002 2001 1999 1998 1997 1996 Caution 2010 2010 2010 2010 2010 2010 2010 201	Emilio Renteria. Alejandro Moreno Four fied with Five fied with Jeff Cunningham Stern John Stern John Brian McBride Adrian Paz.  (ticks Guillermo B. Schelotto. Guillermo B. Schelotto. Guillermo B. Schelotto. Simon Elliott Freddy Garcia John Wilmar Perez Robert Warzycha Andy Williams Robert Warzycha Stern John Strian Grant Strian	.2 .3 .11 .4 .6 .3 .6 .4 .13 .7 .2 .7 .11 .10 .82222222222

### CREW RECORDS

Ejections	s (Red Cards)
2010 2009	None None
2009	None
2006	None None
1998-2	2002None
1997	Rob Smith
1996	None
Shootou	t Goals (1996-99)
1999	None
1998	Thomas Dooley 1
	Stern John 1
1996-9	Billy Thompson 1
1990-9	P7 None
Shootou	t Attempts
(1996-9	
1999	None
1998	Five tied with
1996-9	77 None
	WEEDING
	LKEEPING
Games F	Played
2010	Andy Gruenebaum 2
2009 2008	William Hesmer 2 William Hesmer 4
2008	Jon Busch
2004	Jon Busch
2002	Tom Presthus
1999	Mark Dougherty 5
1998	Mark Dougherty
1997	Brad Friedel 4
1996	Brad Friedel 3
Games S	
2010 2009	Andy Gruenebaum
2009	William Hesmer
2008	Jon Busch
2002	Jon Busch
2001	Tom Presthus
1999	Mark Dougherty5
1998	Juergen Sommer
1997	Brad Friedel 4
1996	Brad Friedel 3
	m
Minutes	Played
2010 2009	Andy Gruenebaum
2009	William Hesmer
2004	Jon Busch
2002	I D L 470
2001	Tom Presthus180
1999	Mark Dougherty 450
1998	Juergen Sommer 450
1997	Brad Friedel
1996	Jon Dusch
Most Wi	
Andy C	ins Gruenebaum1 None
2009	None
2008	William Hesmer3
2004	None
2002	Jon Busch
2001	None
1999	Mark Dougherty 3
1998	Juergen Sommer
1997 1996	Brad Friedel
1770	brad Friedel
Most Lo	sses
2010	Andy Gruenebaum 1
2009	William Hesmer
2008	None
2004	Jon Busch 1
2002	Jon Busch
2001 1999	Iom Presthus
1999	Mark Dougherty
1998	Juergen Sommer
1996	Brad Friedel
	Z

Most Tie	
201	None
2009	None
2008	William Hesmer1
2004	Jon Busch 1
2002	Jon Busch
2001	None
1999	None
Shutout	
2010	None
2009	None
2008	William Hesmer
2004	None
2002	Jon Busch
2001	None
1999	Mark Dougherty2
1998	None
1997	Brad Friedel
1996	None
1770	THORE
Shots or	ı Goal Faced
2010	Andy Gruenebaum 9
2009	William Hesmer7
2008	William Hesmer10
2004	Jon Busch 8
2002	Jon Busch
2001	Tom Presthus14
1999	Mark Dougherty27
1998	Juergen Sommer 29
1997	Brad Friedel 25
1996	Brad Friedel
Saves	
2010	Andy Gruenebaum 7
2009	William Hesmer
2008	William Hesmer
2004	Jon Busch
2002	Jon Busch21
2001	Tom Presthus 8
1999	Mark Dougherty17
1998	Juergen Sommer
1997	Brad Friedel
1996	Brad Friedel
.,,,	5144 1116461
	/Punches
(1996-2	
2004	Jon Busch6
2002	Jon Busch15
2001	Tom Presthus
1999	Mark Dougherty 20
1998	Juergen Sommer26
1997	Brad Friedel12
1996	Brad Friedel 3

ioals A	
2010	Andy Gruenebaum 2
2009	William Hesmer4
800	William Hesmer3
004	Jon Busch
002	Jon Busch5
2001	Tom Presthus
999	Mark Dougherty 7
998	Juergen Sommer11
997	Brad Friedel 5
996	Brad Friedel 7
Goals-	Against Average
2010	Andy Gruenebaum0.86
2009	William Hesmer 2.00
800	William Hesmer0.75
004	Jon Busch
002	Jon Busch0.96
2001	Tom Presthus 3.00
999	Mark Dougherty1.40
998	Juergen Sommer2.20
997	Brad Friedel1.25
996	Brad Friedel2.33
K Goal	s Allowed
010	None
009	William Hesmer 1
800	None
004	None
999-2	
998	2002 None Juergen Sommer 1
996-9	77None
K Atte	npts Faced
010	None
2009	William Hesmer
800	None
004	None
999-2	2002None
998	2002 None Juergen Sommer 1
996-9	77None
	t Wins (1996-99)
999	None
998	Juergen Sommer 1
996-9	77None
	. 1 (100/ 00)
hootou	t Losses (1996-99)
990 -	1999 None
hootou	t Attempts Faced
1996-9	
	None
	Juergen Sommer 5
996-0	77None
. , 0-,	,
hootou	t Gogls Allowed
1996-	
000	

## **BIG GAME PERFORMANCES**

ur-Goal Games		Jeff Cunningham Brian McBride	5/9/9	9 @ S.J
ayer	Game	Brian McBride	10/18/98 v	s. D.C.
dson Buddle	9/18/04 vs. N.Y.	Brian McBride	9/30/98 \	/s. N.Y.1
		Stern John	9/27/98	@ D.C
at Tricks (three goals)		Stern John	9/27/98 9/16/98	vs. CO
ayer		Stern John	8/29/9	8 @ L.A
oss Paule	9/4/()4 vs. I.A.	Stern John	8/22/98	3 vs. T.B
ante Washington	6/16/01 vs. T.B. 11/7/99 vs. D.C.*	Stern John	8/8/98 7/29/98	vs. N.E
ern John	11/7/99 vs. D.C.*	Jeff Cunningham	7/29/98	3 @ MIA
ern John	8/18/99 @ N.Y.	Robert Warzycha	8/30/97	vs. L.A
ern John	8/1/99 vs. S.J. 8/16/98 vs. K.C.	Brian McBride	4/13/97 7/20/96	vs. DA
ern John	8/16/98 vs. K.C.	Brian McBride	7/20/96	5 vs. S.J
ern John	5/30/98 vs. S.J.	Adrian Paz	6/8/96	vs. K.C
ern John	4/18/98 vs. MIA	Pete Marino	5/26/9	6 @ L.A
rian Maisonneuve	9/7/96 @ K.C.	Brian McBride	5/11/96 4/13/96	vs. N.E
ve or More Points Scored		Brian McBride	4/13/96	vs. D.C
ayerayers scorea	Points	Three-Assist Games		
dson Buddle	9/18/04 vs. N.Y	Player		Gam
ante Washington	6/16/01 vs. T.B 8 (3g, 2a)	Guillermo Barros Schelatto	11/23/08	/s. N.Y.
ern John	1/18/98 vs MIA 7 (3g 1g)	Dante Washington		vs. N.E
oss Paule	9/4/04 vs. L.A	Robert Warzycha	8/18/99	@ N Y
dson Buddle	8/18/02 @ K.C 6 (2g, 2g)	Ansil Elcock	9/30/98	s. NY
off Cunningham		Ansil Floock	4/18/98	vs. MI
ern John	11/7/99 vs. D.C.* 6 (3g)	Licota		. 5
ern John	11/7/99 vs. D.C.*	All-Time Shutouts		
ern John	8/1/99 vs. S.J	Player	Game	Scot
ern John	8/16/98 vs. K.C	William Hesmer	3/27/10 vs. TOR	oto
ern John ern John	5/20/00 vs. K.C	William Hesmer William Hesmer	4/24/10 vs. IUK	2-
	5/30/98 vs. S.J	William Hesmer William Hesmer	4/24/10 vs. RSL	[-
ian Maisonneuve	7///90 @ K.C		3/13/10 vs. CHV	1-
dson Buddle	10/26/03 vs. CHI 5 (2g, 1a)	William Hesmer William Hesmer	5/23/10 @ K.C	[-
ian McBride	10/26/03 vs. CHI 5 (2g, 1a)		7/3/10 vs. CHI	2-
ff Cunningham	8/18/02 @ K.C 5 (2g, 1a) 9/1/01 vs. N.E 5 (2g, 1a)	William Hesmer	7/10/10 @ HOU	0-
ff Cunningham	9/1/01 vs. N.E 5 (2g, 1a)	William Hesmer	7/17/10 vs. N.Y	2-
ian McBride	5/27/00 @ MIA 5 (2g, 1a)	William Hesmer	7/23/10 vs. HOU	3-0
ern John	8/22/98 vs. T.B	William Hesmer	8/28/10 vs. DAL	0-
drian Paz	6/8/96 vs. K.C 5 (2g, 1a)	William Hesmer	9/4/10 @ D.C	1-
rian McBride	4/13/96 vs. D.C 5 (2g, 1a)	William Hesmer	10/2/10 vs. S.J	0-0
		William Hesmer	6/27/09 vs. N.Y	1-0
vo-Goal Games		William Hesmer	7/11/09 @ CHI	0-0
ayer	Game	William Hesmer	8/1/09 @ COL	1-
even Lenhart		William Hesmer	8/8/09 @ S.J	3-0
uillermo Barros Schelotto	6/6/09 @ K.C.	William Hesmer	8/15/09 vs. DAL	2-0
uillermo Barros Schelotto	6/14/09 vs. CHV	William Hesmer	9/26/09 vs. L.A	2-0
uillermo Barros Schelotto	9/20/09 @ CHI	William Hesmer	10/10/09 @ N.F.	1-0
ison Garey	9/20/09 @ CHI 7/18/09 vs. RSL 6/14/08 @ K.C. 5/10/08 @ S.J.	William Hesmer	11/8/08 vs. K.C.* 10/26/08 vs. D.C	2-/
lejandro Moreno	6/14/08 @ K.C	William Hesmer	10/26/08 vs. D.C	1-
obbie Rogers	5/10/08 @ S J	William Hesmer	10/4/08 vs. L.A	1-
obbie Rogers	4/12/08 vs. CHV 	William Hesmer	9/27/08 @ N.E	1-4
bbie Rogers	10/20/07 @ D.C	William Hesmer	9/6/08 vs. N.E	4-
uillermo Barros Schelatto	7/22/07 vs TOR	William Hesmer	8/23/08 vs. RSL	3.
ndy Herron	5/26/07 vs. TOR	William Hesmer	7/27/08 @ COL	2
son Buddle		William Hesmer	6/14/08 @ K C	2-
Ison Buddle	9/24/05 @ RSL	William Hesmer	6/14/08 @ K.C 5/17/08 @ TFC	0
nn Wolvniec	9/3/05 @ CHV	William Hesmer	4/26/08 vs. HOU	1
ov Camoron	7/3/05 @ CHV 7/23/05 vs. K.C.	William Hesmer	3/29/08 vs. TFC	1-
ankin Heiduk	5/21/05 vs. N.C.	William Hesmer William Hesmer	3/29/08 vs. IFC	2-
ankie Hejauk	5/21/05 vs. RSL 4/2/05 vs. L.A.	William Hesmer William Hesmer	7/22/07 vs. TFC	0-
(Cupingham		William Hesmer William Hesmer	7/22/0/ vs. IFC	2-
Loop Buddle	7/00/04 vs. CHI	William Heart	7/1/07 % COL	2-
Soil buddle	7/28/04 vs. DAL	William Hesmer	7/4/07 @ COL	0
T Cunningham	6/12/04 vs. K.C.	William Hesmer	6/30/07 vs. N.Y 4/28/07 vs. D.C	-
son Buddle	10/26/03 vs. CHI	Andy Gruenebaum	4/28/0/ vs. D.C	1.
an McBride		Andy Gruenebaum	4/14/07 @ RSL	0
an McBride		Andy Gruenebaum	4/7/07 vs. N.Y	0
son Buddle		Bill Gaudette	9/2/06 vs. N.E	3
son Buddle	9/7/02 @ S.J.	Bill Gaudette	8/19/06 vs. N.Y	1-
son Buddle		Bil Gaudette	7/29/06 @ CHI	
f Cunningham	8/18/02 @ K.C. 7/13/02 @ D.C.	Noah Palmer	6/28/06 @ N.Y	0-
an McBride	7/13/02 @ D.C.	Jon Busch	5/13/06 vs. COL	1-
f Cunningham.	6/2/02 @ CHI	Jon Busch	5/6/06 @ RSI	1.
f Cunningham	9/1/01 vs. N.E.	Jon Busch	4/22/06 @ L.A	1-
ian West	9/1/01 vs. N.E. 7/4/01 @ L.A.	Jonny Walker	4/22/06 @ L.A 9/3/05 @ CHV	3-
ff Cunningham	6/16/01 vs. T.B.	Jonny Walker	8/26/05 vs. K.C	1-
ian West	7/12/00 vs. N.F.	Jonny Walker	8/20/05 vs. DAL	1-
ante Washington	7/12/00 vs. N.F	Jonny Walker	7/23/05 vs. K.C	
ante Washington		Jonny Walker Jonny Walker	7/20/05 vs. N.Y	1.
ian McBride	5/27/00 @ MIA	Bill Gaudette	6/11/05 vs. COL	1
ante Washington	4/15/00 @ NIX	Busch/Gaudette	5/25/05 @ L A	
anto Washington	4/15/00 @ N.Y. 4/8/00 vs. L.A. 10/17/99 vs. T.B.*		5/25/05 @ L.A 5/21/05 vs. RSL	-0-
unie vvasningion		Jon Busch Jon Busch	3/21/05 vs. K5L	2-
em jonn	10/1//99 vs. 1.B.*	Jon Busch Jon Busch	4/15/05 vs. D.C	1-
ton AA-Dutala				
rian McBride	9/26/99 vs. MIA		4/2/05 vs. L.A	
rian McBride If Cunninaham	9/26/99 vs. MIA 9/23/99 @ CHI 7/4/99 @ COL	Jon Busch Jon Busch	10/6/04 @ CHI 9/25/04 vs. D.C	1-4

### CREW RECORDS

Jon Busch	8/14/04 @ L.A	0.0
Jon Busch	7/24/04 @ COL	
Jon Busch	7/10/04 @ DAL	
Jon Busch	7/3/04 vs. CHI	
Jon Busch	5/29/04 vs. S.J	
Jon Busch	5/15/04 vs. N.E	
Jon Busch	5/1/04 vs. DAL	
Jon Busch	8/31/03 vs. K.C	
Tom Presthus	7/5/03 vs. DAL	0-0 (2OT)
Tom Presthus	6/28/03 vs. D.C	
Jon Busch	6/7/03 vs. S.J	
Jon Busch	5/10/03 vs. COL	
Jon Busch	4/12/03 @ N.Y	1-0
Jon Busch	10/6/02 @ N.E.*	0-0
Jon Busch	9/14/02 vs. CHI	
Jon Busch	8/31/02 vs. N.E	0-0
Jon Busch	8/18/02 @ K.C	4-0
Jon Busch	7/24/02 vs. D.C	
Tom Presthus	5/18/02 vs. S.J	2-0
Jon Busch	4/27/02 vs. D.C	1-0
Tom Presthus	3/27/02 @ N.Y	
Tom Presthus	8/19/01 @ N.Y	
Tom Presthus	8/15/01 vs. DAL	
Tom Presthus	8/1/01 vs. CHI	
Tom Presthus	7/4/01 @ L.A	
Tom Presthus	5/5/01 vs. MIA	
Mark Dougherty	8/16/00 vs. MIA	
Mark Dougherty	7/15/00 vs. K.C	
Mark Napoleon	6/17/00 @ COL	
Mark Dougherty	4/15/00 @ N.Y	
Mark Dougherty	10/22/99 @ T.B.*	
Mark Dougherty	10/17/99 vs. T.B.*	
Mark Dougherty Mark Dougherty	9/18/99 @ N.E 8/1/99 vs. MIA	
Mark Dougherty	7/4/99 @ COL	
Mark Dougherty	5/22/99 vs. T.B	
Mark Dougherty	5/15/99 vs. N.E	
Dougherty/Napoleon	4/28/99 @ K.C	
Mark Dougherty	4/17/99 @ N.E	
Juergen Sommer	9/9/98 vs. MIA	1-0
Juergen Sommer	8/29/98 @ L.A	3-0
Juergen Sommer	7/9/98 vs. CHI	
Mark Dougherty	5/22/98 @ N.E	
Juergen Sommer	4/30/98 @ T.B	
Bred Friedel	10/8/97 vs. T.B.*	
Brad Friedel	9/25/97 @ N.Y	1-0
Brad Friedel	9/14/97 vs. K.C	4-0
Brad Friedel	8/30/97 vs. L.A	2-0
Brad Friedel	8/16/97 vs. N.Y	2-0
Brad Friedel	7/27/97 vs. T.B	
Brad Friedel	7/20/97 vs. N.E	
Brad Friedel	5/11/97 vs. N.Y	
Brad Friedel	5/9/97 @ N.E	
Brad Friedel	9/21/96 @ N.E	
Brad Friedel	9/15/96 vs. N.Y	
Brad Friedel	8/28/96 vs. L.A	
Brad Friedel	8/18/96 vs. S.J	
Pat Harrington	7/25/96 vs. T.B	
Bo Oshoniyi	5/5/96 @ DAL	
Bo Oshoniyi Bo Oshoniyi	4/27/96 @ N.Y 4/13/96 vs. D.C	
denoies playon game; 14	ote: Prior to 2000, games tied o	mer regulation

decided by a shootout.

## **ALL-TIME PENALTY KICK RECORD**

### ALL-TIME PENALTY KICKS TAKEN

	Shooter	Goglkeeper	Result	Opponent (Result)
				vs. New England (W 3-2)
	Paz			
				vs. Colorado (L 4-2)
				vs. New York (L 4-0)
	McBride			
	McBride			
	Marino			
				vs. New York (W 3-0)
6/21/97	McBride	Meola	G	vs. New York (W 2-1)
	Marino			
	McBride			
				vs. D.C. (L 4-3, SO)
				vs. New York (W 4-3) vs. Tampa Bay (L 4-3)
	John			
				vs. San Jose (W 2-1)
				vs. New England (W 4-1)
				vs. New England (VV 4-1)
	Cunningham			
				vs. Los Angeles (W 3-2)
				vs. Los Angeles (VV 3-2)
	McBride			
	Paule			
				vs. New York (L 3-0)
				vs. Colorado (W 1-0)
	Henderson			
				vs. D.C. United (L 1-0)
	Elliot			
	Rozental			
7/4/06	Gaven	Onstad	G	
8/16/06	Rozental	Garlick	G	vs. Salt Lake (L 2-1)
8/27/06	Gaven	Reis	NG	
	Rozental			
				vs. Salt Lake (W 2-0)
	Herron			
				vs. Chivas USA (W 4-3)
				vs. Colorado (W 2-1)
				vs. Salt Lake (W 3-0)
	Moreno			
	Schelotto			
				vs. Houston (W 2-1)
	Schelotto			
	Schelotto			
	Schelotto			
				vs. Salt Lake (W 1-0)
				vs. Chivas USA (W 1-0)
				vs. D.C. United (W 2-0)
				vs. Colorado (W 3-1)
9/25/10	Schelotto	Reis	G	
		Seitz		vs. Philadelphia (W 3-1)
*denotes playoff of	game			

CREW RECORDS


	GoalKeeper			
	Oshoniyi			
5/8/96	Oshoniyi	Preki	G	vs. Kansas City (L 4-3, S
				@ Tampa Bay (W 4-3, S
				@ Los Angeles (W 2-1. S
1/5/97	Friedel	Wegerle	G	@ Colorado (L 2-0)
5/9/97	Friedel	J-M. Moore	NG	@ New England (W 2-0
	Friedel			
	Friedel			
	Friedel			
				@ Tampa Bay (W 2-1)
	Sommer			
	Dougherty			
	Sommer			
/10/90	Sommer	nerrera		@ Midmi (L 3-2)
	Dougherty			
9/19/98	Dougherty	Vermes	NG	vs. Colorado (L 4-2)
	Dougherty			
3/14/99	Dougherty	J. Moreno	G	@ D.C. (L 2-1)
3/22/99	Dougherty	Diaz Arce	G	vs. Tampa Bay (L 2-1, So
0/10/99	Dougherty	Razov	G	vs. Chicago (L 3-2, SO)
				vs. San Jose (W 2-1, 20
	Napoleon			
				vs. New England (W 4-
	Dougherty			
				@ New England (L 2-1)
				vs. Tampa Bay (L 4-3)
	Dougherty			
5/12/01	Presthus	Rodriguez	G	@ Dallas (L 4-0)
				@ New England (L 2-1)
3/19/01	Presthus	Villegas	NG	@ New York (W 1-0)
5/12/02	Presthus	J. Moreno	NG	@ D.C. (T 1-1)
	Presthus			
	Presthus			
	Busch			
	Busch			
				@ Kansas City (T 2-2, 2
				vs. New York (T 1-1, 2C
	Busch			
				vs. Chicago (T 2-2, 201
				@ Colorado (L 2-1, OT)
	Busch			
	Busch			
0/26/03	Busch	Marsch	G	vs. Chicago (W 6-2)
	Busch			
5/6/04	Busch	Cancela	G	@ New England (W 2-1
				@ New England (W 2-1
3/7/04	Busch	Ralston	G	@ New England (T 2-2)
	Busch			
	Busch			
0/2/04	Busch	Calana Barr	G	
	Busch			
5/18/05	Gaudette	Djorkaett	G	@ New York (L 3-2)
	Jordan			
	Jordan			
	Popik			
	Gaudette			
/23/07	Hesmer		NG	@ Los Angeles (W 3-2)
2/15/07		Johnson	G	
0/20/07	Hesmer		G	
	Hesmer			
	Hesmer			
				vs. Kansas City (W 2-1)
				vs. New England (L 1-0
				@ Los Angeles (T 3-3)
	Gruenebaum			
	Gruenebaum			
	Hesmer			
	Hesmer			
3/5/10	Hesmer	Le Toux	G	@ Philadelphia (W 2-1)
	Hesmer			
	Hesmer			

WORK FARD. TALK HARDER.



610wtvn.com





# MAJOR LEAGUE SOCCER AND SOCCER UNITED MARKETING



420 Fifth Avenue, 7th Floo New York, NY 10018 Phone: (212) 450-1200 Fax: (212) 450-1300

www.MLSsoccer.com			
		DUCINESS DEVELOPMENT	
COMMISSIONER'S OFFICE		BUSINESS DEVELOPMENT	
Commissioner	Don Garber	VP, Business Development:	Michael Gandler
President, Major League Soccer: President, SUM:	Mark Abbott	Manager, Business Development:  Manager, Business Development:  Acct. Exec., Business Development:	
Executive VP, MLS:	IoAnn Neale	Acct Evec Business Development:	Luis Rodriguez
Chief Financial Officer:	Sean Prendergast	Executive Assistant:	Monique Beau
Chief Marketing Officer:	J. Russell Findlay	EXOCUTE / ISSUERIE	qoo bodo
Executive Assistant to the Commissioner:	Erin Grady		
Executive Assistant, MLS:	Ashley Drezner	PARTNERSHIP MARKETING	
Executive Assistant, SUM	Alyssa Enverga	VP, Partnership Marketing:	David Wright
		Senior Director, Partnership Marketing:	Russell Sargeant
BROADCASTING		Director, Hispanic Business:	Camilo Durano
Senior Director, Broadcasting:	Larry Tiscornia	Marketing Operations Manager:	Craig McCarthy
Coordinator, Broadcasting:	Johanna Rojas	Manager, Partnership Marketing: Account Executive, Partnership Marketing:	Casey Komany
		Account Executive, Partnership Marketing:  Account Executive, Partnership Marketing:	Emily Robneko
<b>COMMUNICATIONS &amp; MLS INTERN</b>	ET NETWORK	Account Executive, Partnership Marketing:	Ixzchel Salaado
EVP, Marketing and Communications:	Dan Courtemanche	Coordinator, Partnership Marketing:	Brendan Fitzaerald
Sr. Director, International Communications:		, ·, ·, ·, ·, ·, ·, ·	
Director, Communications:	Will Kuhns	CONSUMER PRODUCTS	
Director, Corporate Communications:	Sean Dennison		Ch. Countril
Manager, Communications:	Lauren Brophy	VP, Consumer Products: Coordinator, Consumer Products:	Tanya Poias
Coordinator, International Communications:	Irene Gutierez	Coordinator, Consumer Products	ranya kojas
Coordinator, New Media Public Relations:		MADVETING O COMMUNITY DELL	TIONS
Consultant, Communications:	Kick Lawes	MARKETING & COMMUNITY RELA	
Consultant, International Communications:	Gabriel Gabor	Manager, Marketing:	
		Director, Community Relations:	Jan Greenberg
FINANCE		Coordinator, Community Relations:  Creative Director:	Katie Proudman
Director, Payroll & Tax:	Walter Konopka	Traffic Coordinator:	I nibauit Chevillara
Financial Director: Accounting Manager:	Josh Neier	Graphic Designer:	
Accounting Manager:	Yesenia Martinez	Graphic Designer:	Brian Ketrouze
Finance Manager:	Dustin Smith	Coordinator, Marketing Programs:	lesse Perl
Coordinator, Accounts Payable:	Camille Carillo	3 13 1	
Staff Accountant:	Edwin Fernandez	COMPETITION, LABOR RELATIONS	2 DI AVED
Staff Accountant:	Oscar Oriendo		O PLAILI
oldii 7 loosiilaiii	Oscar Oriolido	DEVELOPMENT	
INFORMATION TECHNOLOGY		EVP, Competition, Labor and Player Relations:	J. Todd Durbin
VP Information Technology	Labor Calliana	EVP, Competition, Technical & Game Operations:	Nelson Rodriguez
VP, Information Technology: Coordinator, Information Technology:	Christian Bassis	VP, Player Relations:	Lino DiCuollo
Coordinator, Information Technology.	Chrishan barris	Director, Player Programs:	Altonso Mondelo
ALLE ADEDITIONS		Director, Player Relations & Competition: Director, Player Relations & Competition:	IIM Bezbachenko
GAME OPERATIONS		Manager, Player Relations:	Incring Minetti
Senior Director, Operations:	Evan Dabby	Coordinator, Player Relations & Competition:	Meahan Cameron
Consultant, Manager, Operations:  Consultant, MLS Team Travel:	Jan Osbourne	Coordinator, Flayor Rolations & Componition	
Consultant, MLS Team Travel:	Stephanie Teichman	CLUB SERVICES	
		Head of Club Services:	D  A4-44
HUMAN RESOURCES & ADMINISTR		VP, Club Services:	Brad Purcel
Sr. Director, Human Resources & Administration:	Susie DeFrancis	Senior Director, Club Services:	Bryant Pfeiffer
Coordinator, Human Resources & Administration:	Donna Martinez	Account Executive, Club Services	
Benefits Manager:	Yanick Sohan	Consultant, Club Services.	Dave Mosca
Office Administrator:  Receptionist:	Georgia Crosby		
кесернония.	Cullierine irick	DIGITAL STRATEGY & SALES	
INTERNATIONAL PUBLICA		VP, SUM Digital Network	Eria Vanan
INTERNATIONAL BUSINESS		Director, Digital Strategy:	Chris Schlossor
Executive VP, International Business & Special Events:	Will Wilson	Director, SUM Digital Network	Amanda Angelini
Senior Director, SUM International:	Orlando Conguta	Coordinator, SUM Ad Network	Tim Ritcev
Director, International Business	Marco Liceaga	Consultant, Digital Strategy	Juan Carlos Delgado
Manager, SUM Game Operations:	Court Jeske	, , , , , , , , , , , , , , , , , , , ,	
Operations Coordinator, SUM International	Art Castro	MLSSOCCER.COM AND FUTBOLMLS	COM
Consultant, International Business & Operations:	Thom Meredith	Editor-in-Chief	
continuit, informational bosiness & operations		Managing Editor	Jonah Froodman
LEGAL		Editor, FutbolMLS.com.	Kristel Valencia
Senior VP and General Counsel:	\A/:  : 7 O	Director, Video Content, MLS Digital:	
Legal Counsel:		Digital Content Manager	Shawn Francis
Legal Counsel:	Brett Lachbrook	Digital Content Manager	Chris Bettin
Administrator, Legal:		Lead Producer:	Scott Riddell
, animon and , together animon a	Jusiiiii kivelu	Multimedia Coordinator/Editor for Broadcasting	Daniel Haiek
		SPECIAL EVENTS	
		VP, Special Events:	Jen Maurillo
		Manager, Special Events:	Lindsay Nevins
		Manager, Special Events:	Alexandra Rieben

### MAJOR LEAGUE SOCCER

## 2011 MLS PLAYER RULES AND REGULATIONS SUMMARY

#### I. MLS ROSTER COMPOSITION

A Major League Soccer club's first team roster is comprised of up to 30 players.

All 30 players are eligible for selection to each 18-player game-day squad during the regular season and playoffs.

#### Salary & Budget:

- Salary & Budget:

  Players occupying roster spots 1-20 count against the club's 2011 salary budget of \$2,675,000, and are referred to collectively as the club's Salary Budget Players.
  - o Roster spots 19 and 20 are not required to be filled, and leams may spread their salary budget across only 18 Salary Budget Players. A minimum salary budget charge will be imputed against a team's salary budget for each unfilled senior roster slot below 18.
- budget for each unfilled senior roster slot below 18.

  o The maximum budget charge for a single player is \$335,000.\*
  o A Designated Player counts \$335,000 against the club's salary budget,
  unless the player joins his club in the middle of the season, in which case
  his budget charge will be \$167,500.

  \* See section entitled Allocation Money below, under Player Acquisition
  Mechanisms, for details on buying down a player's budget charge.

   Players occupying roster spots 21-30 do not count against the club's salary
  budget, and are referred to collectively as the club's Off-Budget Players (maximum
  of 10 per team).

- o All Generation adidas players are Off-Budget players.

  Players occupying roster spots 1-24 will earn at least \$42,000 in 201
- Players occupying roster spots 1-24 will earn at least \$42,000 in 2011.
  o Clubs may elect to leave up to two of these roster spots (25-30) vacant and use \$35,000 for each empty spot as allocation money.
  o Clubs may sign up to two Home Grown Players to Generation adidas

#### Age Designations:

Any player making \$32,600 must be under the age 25 (does not turn 25 or older in 2011).

#### Domestic/International:

- DOMESTIC) INTERNATIONAL:

  In 2011, a total of 144 international slots are divided among the 18 clubs.

  Each club began with eight international slots, which are tradable. There is no limit on the number of international slots on each club's roster.
  - o The remaining roster slots must belong to domestic players. For clubs based in the United States, a domestic player is either a U.S. citizen, a permanent resident (green card holder) or the holder of other special status (e.g., refugee or asylum status).
- The two MLS clubs based in Canada Toronto FC and Vancouver Whitecaps C began with eight international slots, but their domestic slots may be filled with either Canadian or U.S. domestic players.
  - o MLS clubs based in Canada are required to have a minimum of three Canadian domestic players on their rosters.

    o Players with the legal right to work in Canada are considered Canadian
  - domestic players (i.e., Canadian citizen, permanent resident, part of a

protected class).

NOTE: The terms Home Grown and Generation adidas are used to describe mechanisms by which players are acquired. They are not roster designations. All players' roster slots are determined by their compensation and/or age as

#### II. PLAYER ACQUISITION MECHANISMS

teams may acquire players and add them to their rosters via the following

#### (A) ALLOCATION RANKING

(A) ALLOCATION NANKING
The allocation tranking is the mechanism used to determine which MLS club has first priority to acquire a U.S. National Team player who signs with MLS after playing abroad, or a former MLS player who returns to the League after having gone to a club abroad for a transfer fee. The allocation rankings may also be used in the event two or more clubs file a request for the same player on the same day. The allocations will be ranked in reverse order of finish for the 2010 season, taking playoff performance into account.

Once the club uses its allocation ranking to acquire a player, it drops to the bottom of the list. A ranking can be traded, provided that part of the compensation received in return is another club's ranking. At all times, each club is assigned one ranking. The rankings reset at the end of each MLS League season.

#### ALLOCATION MONEY

Allocation money is a resource available to clubs in addition to their respective salary budgets.

(1) failure to qualify for the MLS Cup Playoffs; (2) the transfer of a player to a club outside of MLS for value;

(4) qualification for the CONCACAF Champions League;

Each year the MLS Competition Committee determines the allocation amount to be made available to each club. Allocation money can be traded by clubs. Allocation money does not count against a club's salary budget and can be used

- To sign players new to MLS (that is, a player who did not play in MLS during
- To resign an existing MLS player, subject to League approval.
  To "buydown" a player's salary budget charge below the League maximum of \$335,000.
- In connection with the exercise of an option to purchase a player's rights or the extension of a player's contract for the second year provided the player was new to MLS in the immediately prior year.

NOTE: To protect the interests of MLS and its clubs during discussions with prospective players or clubs in other leagues, amounts of allocation money held by each club will not be shared publicly. [Similarly, most clubs in other countries do not announce the amount of money they plan to spend during a given transfer window.]

The Designated Player Rule allows clubs to acquire up to three players whose salaries exceed their budget charges, with the club bearing financial responsibility for the amount of compensation above each player's budget charge. Designated Player slots may be used to acquire players new to MLS or to retain current MLS players, subject to League approval.

In 2011, a Designated Player's salary budget charge will be \$335,000, unless the player joins his club in the middle of the season, in which case his budget charge will be \$167,500.

Each club has two Designated Player slots, and clubs are allowed to "purchase" a third Designated Player slot for a one-time fee of \$250,000 that will be dispersed in the form of allocation money to all clubs that do not have three Designated Players.

Clubs have the option of "buying down" the budget charge of a Designated Player vith allocation money. The reduced charge may not be less than \$150,000

The 2011 MLS SuperDraft, held Jan. 13 in Baltimore, Md., consisted of three rounds of 18 picks for a total of 54 player selections. A supplemental draft was held Jan. 18 via teleconference and consisted of three rounds.

The majority of draft prospects are NCAA college seniors who have exhausted their college eligibility. Generation adidas players and non-collegiate international players are also eligible for selection in the SuperDraft and supplemental draft. Clubs may nominate players for the League's draft-eligible list, and only players

Generation adidas is a joint program between MLS and adidas that is dedicated to developing exceptional domestic talent in a professional environment. Each year, a handful of top domestic underclassmen and youth national team players are signed to the league and placed in the SuperParti through this program. Generation adidas players also receive an educational stipend.

Draft Order: Through the Expansion Priority Draft, Vancouver Whitecaps FC earned the first selection in the 2011 MLS SuperDraft while the Portland Timbers selected second. The next six selections went to clubs that did not qualify for the 2010 MLS Cup Playoffs beginning with the club with fewest regular season points (3 points per win, one point per tie). The remaining eight positions were ranked by fewest regular season points among the teams that were eliminated in the same round of the MLS Cup Playoffs.

Unless claimed on waivers, a player who was drafted by a particular team through the SuperDraft or supplemental draft and did not sign with the League, is placed on that team's "College Protected List" until the second December 31 following the draft in question, after which the team loses the rights to the player.



#### (D) TRADES

(D) TRADES
Players, SuperDraft and supplemental draft picks, allocation money, allocation rankings, and international player slots may all be exchanged in trades approved by the MLS League Office, provided all of the necessary rules regarding roster and salary budget compliance are met and the trade is completed during a valid trading period. No trades may occur after the Roster Freeze Deadline of September 15, 2011 at 5 p.m. ET.

#### (E) DISCOVERY SIGNINGS

Clubs may make discovery claims on players not yet under MLS contract who are not subject to the allocation ranking or lottery mechanisms.

Each club has the opportunity to make six discovery signings per season (expansion teams may make 10 discovery signings in their inaugural season). A club may have up to 10 discovery claims on unsigned players at any time and may remove or add players at any time. The last day for discovery player signings is September 15, 2011 – coinciding with the roster freeze date and trade deadline.

The six discovery signings can be used to fill senior roster spots only. If multiple clubs claim the same player using a discovery, the club that filed the claim first will have first rights to the player. Discovery claims expire following each season.

If the League and player are unable to reach an agreement during the season, the club that first filed the discovery retains the right of first refusal in the event the player is later signed by the League.

Note: To protect interests of MLS clubs in scouting and negotiations with prospective players, the League office will not publicize the names of players on club discovery lists, nor specify if a discovery claim has been filed on a particular player.

#### (F) HOME GROWN PLAYER SIGNINGS

A club may sign a player to his first professional contract without subjecting him to the MLS SuperDraft if the player has trained for at least one year in the club's youth development program and has met League criteria. Players joining MLS through this mechanism are known as Home Grown Players.

There is no limit to the number of Home Grown Players a club may sign in a given year

#### (G) RE-ENTRY PROCESS

The 2011 Re-Entry Process will commence after MLS Cup. The priority order for the Re-Entry Draft is reverse order of finish in 2011, taking into account playoff performance.

- Available to all teams in Stage 1 of the Re-Entry draft will be:

  1. Players who are at least 23 years old and have a minimum of three years experience in MLS whose options were not exercised by their clubs (available at option salary for 2012).
- 2. Players who are at least 25 years old with a minimum of four years of MLS experience who are out of contract and whose club does not wish to re-sign them at their previous salary (available for at least their 2011 salary).
- 3. Players who are at least 30 years old with a minimum of eight years of MLS experience who are out of contract and whose club does not wish to re-sign them experience who are out of contract and whose clul (available for at least 105% of their 2011 salary).

Players who are not selected in Stage 1 of the Re-Entry Draft will be made available in Stage 2. Clubs selecting players in Stage 2 will negotiate a new salary with the player.

Players who remain unselected after Stage 2 will be available to any MLS club on a first come, first serve basis.

#### (H) WAIVERS

(h) MAVERS

A team may place a player on waivers at any time during the regular season at which point he is made available to all other teams. The waiver claiming period shall commence on the first business day after the League delivers notice to teams and shall expire at 5 p.m. EST on the second business day after the Waiver Period Commencement Date. The claiming period is 48 hours.

The Waiver Draft order is determined via points per game once all teams have played at least three MLS League games. If the waiver takes place prior to all teams playing in at least three League games, priority shall be granted based upon the prior year's performance, taking playoff performance first, with teams eliminated from playoff contention at the same stage separated according to their point totals through the end of the regular season. New expansion teams shall be at the bottom of the waiver order.

Once a team selects a player off waivers, that club is automatically moved to the bottom of the priority list for subsequent waiver selections in a given season, regardless of its points-per-game total. Players who may be placed on the MLS waiver wire are as follows

- (i) A player waived by an MLS team in the current season,
- (ii) A player who completed his college eligibility within the past season, who was not made available in the SuperDraft or supplemental draft;
- (iii) A player who has remaining college eligibility (and was not made available

in the SuperDraft or supplemental draft), but the League at its discretion and after taking into account exceptional circumstances determines the player may be offered an MLS contract:

- (iv) A player who has played in MLS previously where his last MLS team does not wish to exercise their right of first refusal, except in the case of returning U.S. National Team players as stated above.
- (v) A player who was drafted in the SuperDraft or supplemental draft, and who after a trial with the club is not offered a contract by the first Monday of June.

#### (I) LOTTERY

Some players shall be assigned to MLS teams via the weighted Lottery process. Any team assigned a player through the lottery in any particular season shall not be assigned another lottery player that season unless and until all teams have received a lottery player or have agreed to waive their option to participate in a Lottery. The players made available through lotteries include:

- (i) Generation adidas players signed after the MLS SuperDraft;
- (ii) Draft eligible players to whom an MLS contract was offered but who failed to sign with the League prior to the Draft.

The weighted lottery takes into consideration each team's performance over its The weighted lattery takes into consideration each team's performance over its last 30 regular season games and the most recent postseason. The team with the worst record over its last 30 regular season games (dating back to previous season if necessary and taking playoff performance into account) will have the greatest probability of winning the lattery. Teams are not required to participate in a lattery. Players are assigned via the lattery system in order to prevent a player from potentially influencing his destination club with a strategic holdout.

#### (I) EXTREME HARDSHIP CALL-LIPS

Teams may add players to their roster in cases of "extreme hardship" as follows:

[1] a club with three goalkeepers on its 30-man roster, but has less than two available goalkeepers or [2] a team has less than 15 available players. Extreme hardship call-ups are made on a game-by-game basis.

#### (K) SEASON-ENDING INJURY REPLACEMENTS

(A) SEASON-ENDING INCLEMENTS
A team with a player lost to a season-ending injury can replace that player on its roster, while remaining responsible for the full amount of the injured player's salary. A player can be placed on the season-ending injury list once another player has been signed as a replacement (provided the team has budget space). International player limits still apply at the time a season-ending replacement is made (with the player being replaced not counting against those limits).

#### (L) SHORT-TERM INJURY REPLACEMENTS

A team with a player who has a short-term injury can replace that player on its roster, while remaining responsible for the full amount of the injured player's salary. A player can be placed on the short-term injured reserve list once another player has been signed as a replacement (provided the team has budget space). Note that the injured player will have to sit out a minimum of six MLS teague matches before he can rejoin the team's roster. International player limits still apply at the time a short-term replacement is made (with the player being replaced not counting against those limits).

NOTE: No changes may be made to a team's active full roster during the period beginning on September 16, 2011 (day after Roster Freeze Date) through the day after MLS Cup. Nevertheless, a team may obtain players in accordance with the extreme hardship rules and procedures to replace players who are injured or otherwise legitimately unavailable after the Roster Freeze Date. Any other replacements after the Roster Freeze Date may only be made in exceptional circumstances in the League's sole and absolute discretion.

#### III. METHODS OF RELEASING PLAYERS

#### (A) WAIVERS

Teams may waive players based on performance at any time during the MLS season. Players with guaranteed contracts will continue to have their salary budget charge applied to the team salary budget, subject to any settlement. Players on charge applied to the team's aary budget, subject to any semiement, riayers on semi-guaranteed contracts can be waived prior to July 1 of any year and free up the corresponding budget space. If a player on a semi-guaranteed contract is waived after July 1, his salary budget charge will count against the team's salary budget and the team waiving the player will not receive a replacement except under the normal player acquisition mechanisms. Any settlement amount will be charged to the team's salary budget.

#### (B) TRANSFERS AND LOANS

An MLS player may be transferred or loaned at any time to a team outside the League (subject to that team's Federation's transfer window), subject to the consent of the player.

The registration windows – the dates between which MLS may request the transfer certificate of a player under contract in another country – are as follows:

January 21 – April 15 (Primary Window) July 15 – August 14 (Secondary Window)

#### **MAJOR LEAGUE SOCCER**

#### (C) CONTRACT EXPIRATION

When a player's contract expires, the player does not count against the roster or budget of the team in question. Subject to the Re-Entry Draft rules, a team retains the rights to the player indefinitely following the expiration of a contract only if attempts were made to re-sign the player.

#### (D) BUYOUT OF GUARANTEED CONTRACT

- (D) BUYOUT OF GUARANTEED CONTRACT
  Teams may have the ability to buyout one guaranteed player as follows:

   A Team may buy out one (1) guaranteed player (including a DP's) contract during the off-season and free up the corresponding budget space. Such a buyout is at the particular MLS Team's own expense.

   A Team may not free up budget space with a buyout of a player's salary budget charge during the season. Such a buyout will be conducted by the League and count on a Club's budget in a manner consistent with current MLS guidelines.

#### IV. RIGHT OF FIRST REFUSAL

Right of first refusal grants one MLS club the first opportunity to add a player to its roster in the event that the player signs with MLS. Holding a right of first refusal applies only within MLS and does not indicate holding of the player's International Transfer Certificate.

OUT OF CONTRACT PLAYERS / OPTIONS NOT PICKED UP: Subject to the Re-Entry Draft rules, a team retains the right of first refusal to the player indefinitely only if attempts were made to re-sign the player.

DRAFTED BUT NOT SIGNED: A player who was drafted by a particular team through the SuperDraft or supplemental draft and did not sign, or who as of the first Monday in June is not offered a contract offer a trial and clears waivers, is placed on that team's "College Protected List" until the second December 31 immediately following the draft in question, after which the team loses the rights to sign the player.

PLAYER TRANSFERRED OUTSIDE MLS: If a team receives allocation money as a result of a player's transfer, the team does not retain a right of first refusal.



# 2011 MLS COMPOSITE SCHEDULE, WITH NATIONAL TV

starday, April 30
San Jose Earthquakes at Philadelphia Union, 4 p.m.
Yancouver Whitecaps FC at Columbus Crew, 7:30 p.m.
Sporting Kansas City at New York Red Bulls, 7:30 p.m.
Chicago Fire at Colorado Rapids, 9 p.m.
New England Revolution at Chivas USA, 10:30 p.m.
Real Sall take at Portland Timbers, 10:30 p.m.
Toronto FC at Seattle Sounders FC, 10:30 p.m. Tuesday, March 15 Seattle Sounders FC, 9:30 p.m. (ESPN) aturduy, March 19
Toronto FC at Vancouver Whitecaps FC, 6:30 p.m. (TSN)
Columbus Crew at D.C. United, 7:30 p.m.
Seattle Sounders FC at New York Red Bulls, 7:30 p.m.
Chicago Fire at FC Dallas, 8:30 p.m. Sunday, May 1 LA Galaxy at FC Dallas, 7 p.m. (Galavisión)
Wednesday, May 4 Philadelphia Union at Houston Dynamo, 8:30 p.m.
Portland Timbers at Colorado Rapids, 9 p.m. [FSC]
Sporting Kansas City at Chivas USA, 10:30 p.m.
Real Salt Lake at San Jose Earthquakes, 10:30 p.m. reanesaay, may 4
Seattle Sounders FC at D.C. United, 7:30 p.m.
Colorado Rapids at Houston Dynamo, 8:30 p.m. New England Revolution at LA Galaxy. 8 p.m. (Galavisión) Friday, March 25 Philadelphia Union at Portland Timbers, 10:30 p.m. (FSC) Saturday, May 7
Chivas USA at Real Salt Lake, 4 p.m. (TeleFutura)
Houston Dynamo at Toronto FC, 7 p.m.
Seattle Sounders FC at Columbus Crew, 7:30 p.m. Houston Dynamo at Seattle Sounders FC, 10 p.m. (FSC)
Saturday, March 26 Seattle Sounders FC at Columbus Crew, 7:30 p.m.
FC Dallas at D.C. United, 7:30 p.m.
Colorado Rapids at New England Revolution, 7:30 p.m.
Vancouver Whitecaps FC at Chicago Fire, 8:30 p.m.
New York Red Bulls at LA Galaxy, 11 p.m. [ESPN2] sturday, March 26
Portland Timbers at Toronto FC, 2 p.m. (TSN)
Sporting Kansas City at Chicago Fire, 4 p.m. (TeleFutura)
New York Red Bulls at Columbus Crew, 4 p.m.
Vancouver Whitecaps FC at Philadelphia Union, 4 p.m.
D.C. United at New England Revolution, 4:30 p.m.
San Jose Earthquakes at FC Dallas, 9 p.m. New York Red Duils at LA Galaxy, 11 p.m. (ESTIN2)
Wednesday, May 11
LA Galaxy at Philadelphia Union, 7:30 p.m.
Toronto FC at FC Dallas, 9 p.m.
San Jose Earthquakes at Vancouver Whitecaps FC, 10 p.m. LA Galaxy at Real Salt Lake, 9 p.m. Colorado Rapids at Chivas USA, 10:30 p.m. startardy, May 14
Chicago Fire at Toronto FC, 7 p.m. (TSN2)
Colorado Rapids at D.C. United, 7:30 p.m.
Vancouver Whitecaps FC at New England Revolution, 7:30 p.m.
Philadelphia Union at FC Dallas, 8:30 p.m.
Houston Dynamo at Real Salt Lake, 9 p.m. (FSC) allas at Columbus Crew, 7:30 p.m. (FSC) Saturday, April 2 sturday, April 2
Chivas USA at Toronto FC, 1 p.m. [TSN]
Sporting Kansas City at Vancouver Whitecaps FC, 7 p.m.
Portland Timbers at New England Revolution, 7:30 p.m.
Houston Dynamo at New York Red Bulls, 7:30 p.m.
Philadelphia Union at LA Galaxy, 10:30 p.m.
Seattle Sounders FC at San Jose Earthquakes, 10:30 p.m. Sporting Kansas City at LA Galaxy, 10:30 p.m. Columbus Crew at San Jose Earthquakes, 10:30 p.m. Portland Timbers at Seattle Sounders FC, 11 p.m. (ESPN2) Sunday, May 15 Chivas USA at New York Red Bulls, 7 p.m. (Galavisión) nited at Colorado Rapids, 7 p.m. (Galavisión) aturday, May 21
Chicago Fire at Philadelphia Union, 8 p.m. (Galavisión)
New York Red Bulls at Houston Dynamo, 8:30 p.m.
LA Galaxy at Chivas USA, 10 p.m. (ESPN2)
Sporting Kansas City at Seattle Sounders FC, 10 p.m.
Columbus Crew at Portland Timbers, 10:30 p.m. land Revolution at Vancouver Whitecaps FC, 10 p.m. (TSN) Colorado Rapids at FC Dallas, 9 p.m. (FSC)
Saturday, April 9 Saturday, April 9

Chicago Fire at Seattle Sounders FC, 4 p.m.

New York Red Bulls at Philadelphia Union, 7 p.m. (ESPN2)

LA Galaxy at D.C. United, 7:30 p.m.

Real Salt Lake at New England Revolution, 7:30 p.m.

Columbus Crew at Chivas USA, 10:30 p.m.

Toronto FC at San Jose Earthquakes, 10:30 p.m.

Sunday, April 10

Vargouver Whitecapus FC at Houston Dynamo, 7 p.m. (Galan) New England Revolution at San Jose Earthquakes, 10:30 p.m.
Sunday, May 22
Real Salt Lake at FC Dallas, 7 p.m. Toronto FC at Colorado Rapids, 7 p.m. Wednesday, May 25
Colorado Rapids at New York Red Bulls, 7:30 p.m.
FC Dallas at Seattle Sounders FC, 10 p.m. er Whitecaps FC at Houston Dynamo, 7 p.m. (Galavisión) LA Galaxy at Toronto FC, 8 p.m. Colorado Rapids at Real Salt Lake, 9 p.m. Thursday, April 14 Houston Dynamo at LA Galaxy, 10:30 p.m. Houston Dynamo at I.A Galaxy, 10:30 p.m.

Saturdy, My 28

Philadelphia Union at Toronto FC, 4 p.m.

New York Red Bulls at Vancouver Whitecaps FC, 7 p.m. (TSN2)

Chivas USA at Columbus Crew, 7:30 p.m.

LA Galaxy at New England Revolution, 8 p.m. (Galavisión)

San Jose Earthquakes at Chicago Fire, 8:30 p.m.

FC Dallas at Houston Dynamo, 8:30 p.m.

Scortina Knews Ciiv at Coloranda Rapids, 9 p.m. e at Portland Timbers, 11 p.m. (ESPN2) aturday, April 16
Seattle Sounders FC at Philadelphia Union, 4 p.m.
D.C. United at Toronto FC, 7 p.m. (FSC)
Chivas USA at Vancouver Whitecaps FC, 7 p.m.
Sporting Kansas City at Columbus Crew, 7:30 p.m.
San Jose Earthquakes at New York Red Bulls, 7:30 p.m. Sporting Kansas City at Colorado Rapids, 9 p.m. Seattle Sounders FC at Real Salt Lake, 9 p.m. Sunday, May 29 D.C. United at Portland Timbers, 5 p.m. Sunday, April 17 JAGGY, APRI 17

LA Galaxy at Chicago Fire, 4 p.m. (TeleFutura)

FC Dallas at Portland Timbers, 6 p.m.

New England Revolution at Houston Dynamo, 7 p.m. Wednesday, June 1

Vancouver Whitecaps FC at Chivas USA, 10:30 p.m.

Friday, June 3 Thursday, April 21 D.C. United at LA Galaxy, 11 p.m. (FSC) Saturday, June 4
Sporting Kansas City at Toronto FC, 7 p.m.
Columbus Crew at New York Red Bulls, 7:30 p.m. Red Bulls at D.C. United, 8 p.m. (ESPN2) Friday, April 22 Sounders FC at Colorado Rapids, 9:30 p.m. (FSC) Seattle Sounders FC at Chicago Fire, 8:30 p.m. New England Revolution at FC Dallas, 8:30 p.m. Philadelphia Union at Colorado Rapids, 9 p.m. Saturday, April 23 aturday, April 23
Chivas USA at San Jose Earthquakes, 4 p.m. (TeleFutura)
Columbus Crew at Toronto FC, 4 p.m.
FC Dallas at Vancouver Whitecaps FC, 7 p.m.
Sporting Kansas City at New England Revolution, 7:30 p.m.
Houston Dynamo at Chicago Fue, 8:30 p.m. Vancouver Whitecaps FC at Real Salt Lake, 9 p.m.
Portland Timbers at Chivas USA, 10:30 p.m.
Houston Dynamo at San Jose Earthquakes, 10:30 p.m. (Galavisión) Wednesday, June 8 Philadelphia Union at Real Salt Lake, 9 r Portland Timbers at LA Galaxy, 11 p.m. (FSC) Real Salt Lake at Columbus Crew, 7:30 p.m.

Thursday, June 9

Chicago Fire at Sporting Kansas City, 10 p.m. (ESPN2)

### MAJOR LEAGUE SOCCER

United at Houston Dynamo, 8:30 p.m. (FSC)

Friday, June 10 Columbus Crew at LA Galaxy, 10:30 p.m. ngland Revolution at New York Red Bulls, 8:30 p.m. (FSC) Saturday, June 11
San Jose Earthquakes at D.C. United, 7:30 p.m.
Real Salt Lake at Philadelphia Union, 7:30 p.m.
Chivas USA at Houston Dynama, 8:30 p.m.
Vancouver Whitecaps FC at Seattle Sounders FC, 10 p.m. (FSC, TSN2)
Tononto FC at LA Galaxy, 10:30 p.m.
Colorado Rapids at Portland Timbers, 10:30 p.m. (Galavisión)
Sunday, June 12
Chicaps Figure & Colorado Saturday, July 23 aturday, July 23
FC Dallas at New York Red Bulls, 6 p.m. (Galavisión)
Porlland Timbers at Columbus Crew, 8 p.m.
Toronto FC at Sporting Kansas City, 8:30 p.m.
New England Revolution at Colorado Rapids, 9 p.m.
San Jose Earthquakes at Real Salt Lake, 10 p.m. Philadelphia Union at Seattle Sounders FC, 10 p.m. Houston Dynamo at Chivas USA, 10:30 p.m Wednesday, July 27 Chicago Fire at Columbus Crew, 4 p.m.
Sporting Kansas City at FC Dallas, 7 p.m.
Wednesday, June 15 MLS AT&T All-Star Game, Red Bull Arena, Harrison, N.J., 8:30 p.m. Friday, July 29 Colorado Rapids at Philadelphia Union, 7:30 p.m. (FSC) Saturday, July 30 Toronto FC at New England Revolution, 8 p.m. (TSN)
Friday, June 17 aturday, July 30
LA Galaxy at Vancouver Whitecaps FC, 7:30 p.m. (FSC, TSN)
Seattle Sounders FC at Houston Dynamo, 8:30 p.m.
New England Revolution at Sporting Kansas City, 8:30 p.m.
Columbus Crew at Real Salt Lake, 9 p.m.
D.C. United at San Jose Earthquakes, 10:30 p.m. se Earthquakes at Sporting Kansas City, 8:30 p.m. (FSC) Saturday, June 18 iaturday, June 18
Seattle Sounders FC at Toronto FC, 7 p.m.
Chicago Fire at New England Revolution, 7:30 p.m.
Columbus Crew at Houston Dynamo, 8:30 p.m.
LA Galaxy at Colorado Rapids, 9 p.m. Toronto FC at Portland Timbers, 11 p.m Sunday, July 31 LA Galaxy at Colorado Rapius, 7 p.m. D.C. United at Real Salt Lake, 9 p.m. Chivas USA at FC Dallas, 7 p.m. (Galavisión) Wednesday, August 3
San Jose Earthquakes at New England Revolution, 7:30 p.m.
Real Salt Lake at Sporting Kansas City, 8:30 p.m.
Philadelphia Union at Chicago Fire, 9 p.m. Philadelphia Union at Vancouver Whi FC Dallas at Chivas USA, 10:30 p.m. Sunday, June 19 w York Red Bulls at Portland Timbers, 7 p.m. (Galavisión) LA Galaxy at Portland Timbers, 11 p.m.

Friday, August 5

Columbus Crew at Colorado Rapids, 9:30 p.m. (FSC) Wednesday, June 22 Pednesday, June 22 Sporting Kansas City at Philadelphia Union, 7:30 p.m. Real Salt Lake at Chicago Fire, 8:30 p.m. Saturday, August 6 Thursday, June 23 Toronto FC at D.C. United, 7:30 p.m. (TSN)
Chivas USA at New England Revolution, 7:30 p.m
Houston Dynamo at Philadelphia Union, 7:30 p.m w York Red Bulls at Seattle Sounders FC, 10 p.m. (ESPN2) Saturday, June 25 aturday, June 25 Chivas USA at Philadelphia Union, 7:30 p.m. Houston Dynamo at D.C., United, 8 p.m. (Galavisión) Vancouver Whitecaps FC at Sporting Kansas City, 8:30 p.m. (TSN) Portland Timbers at FC Dallas, 8:30 p.m. Seattle Sounders FC at Sporting Kansas City, 8:30 p.m. New York Red Bulls at Real Salt Lake, 9 p.m. FC Dallas at LA Galaxy, 10:30 p.m. Toronto FC at Real Salt Lake, 9 p.m.
LA Galaxy at San Jose Earthquakes, 11 p.m. (FSC)
Sunday, June 26 Portland Timbers at San Jose Earthquakes, 10:30 p.m Sunday, August 7 Chicago Fire at Vancouver Whitecaps FC, 7 p.m. (Galavisión)
Saturday, August 13 Sunday, June 26
New York Red Bulls at Chicago Fire, 2 p.m. (ESPN)
New England Revolution at Seattle Sounders FC, 4 |
Colorado Rapids at Columbus Crew, 8 p.m.
Wednesday, June 29 interdary, August 13
Chivas USA at Seattle Sounders FC, 4 p.m.
Real Salt Lake at Toronto FC, 7 p.m.
New England Revolution at Columbus Crew, 7:30 p.m.
Vancouver Whitecaps FC at D.C. United, 7:30 p.m.
Chicago Fire at New York Red Bulls, 7:30 p.m.
FC Dallas at Philadelphia Union, 7:30 p.m.
LA Galaxy at Sporting Kansas City, 8:30 p.m. [FSC]
Colorado Rapids at San lose Enrhaudeks. 10:30 p.m. er Whitecaps FC at Toronto FC, 7:30 p.m. (TSN) Saturday, July 2
Philadelphia Union at D.C. United, 7 p.m. (FSC) Columbus Crew at FC Dallas, 9 p.m. (165)
Chicago Fire at Chivas USA, 10 p.m. (Galavisión)
New York Red Bulls at San Jose Earthquakes, 10:30 p.m. (ESPN2)
Sporting Kansas City at Portland Timbers, 11 p.m. Colorado Rapids at San Jose Earthquakes, 10:30 p.m. Sunday, August 14
Portland Timbers at Houston Dynamo, 9 p.m. (Galavisión)
Wednesday, August 17 Sunday, July 3 Wednesday, August 17
Houston Dynamo at New England Revolution, 7:30 p.m.
Portland Timbers at Sporting Kansas City, 8:30 p.m.
Thursday, August 18
D.C. United at Chicago Fire, 9 p.m. (ESPN2) Dynamo at Colorado Rapids, 9 p.m. (ESPN2) New England Revolution at Real Salt Lake, 8:30 p.m. (ESPN2)
Seattle Sounders FC at LA Galaxy, 10:30 p.m. (ESPN2) Seattle Sounders FC at LA Galaxy, 10:30 p.m. (ESPN2)

Wednesday, July 6
Toronto FC at New York Red Bulls, 8 p.m. (TSN)
Colorado Rapids at Sporting Kansas City, 8:30 p.m.
Columbus Crew at Vancouver Whitecaps FC, 10 p.m. (TSN)
San Jose Earthquakes at Chivas USA, 10:30 p.m. Saturday, August 20 Philadelphia Union at Columbus Crew, 7:30 p.m. New York Red Bulls at New England Revolution, 7:30 p.m. Real Salt Lake at Houston Dynamo, 8:30 p.m. Chivas USA at Colorado Rapids, 9 p.m.
Seattle Sounders FC at FC Dallas, 9 p.m.
Vancouver Whitecaps FC at Portland Timbers, 10 p.m. (FSC, TSN) Saturday, July 9 aturday, July 9 Chivas USA at Sporting Kansas City, 7:30 p.m. (Galavisión) D.C. United at New York Red Bulls, 7:30 p.m. Toronto FC at Houston Dynamo, 8:30 p.m. Vancouver Whitecaps FC at Colorado Rapids, 9 p.m. San Jose Earthquakes at LA Galaxy, 10:30 p.m. Soni Jose La Inquaes ar de College Sunday, August 21 Toronto FC at Chicago Fire, 7 p.m. D.C. United at Sporting Kansas City, 7 p.m. (Galavisión) FC Dallas at Real Salt Lake, 9 p.m. Chicago Fire at LA Galaxy, 10:30 p.m. (FSC) Philadelphia Union at San Jose Earthquakes, 10:30 p.m. Wednesday, August 24 Chivas USA at P Saturday, August 27 at Portland Timbers, 11 p.m Sunday, July 10 Columbus Crew at Seattle Sounders FC, 4 p.m. Seattle Sounders FC at Portland Timbers, 5 p.m. (ESPN) Columbus Crew at Seattle Sounders FC, 4 p.m.
San Jose Earthquakes at Toronto FC, 7 p.m.
Houston Dynamo at Vancouver Whitecaps FC, 7 p.m. (TSN2)
Portland Timbers at D.C. United, 7:30 p.m. Saturday, July 16 Colorado Rapids at Seattle Sounders FC, 4 p.m. (FSC) Real Salt Lake at Vancouver Whitecaps FC, 4 p.m.
San Jose Earthquakes at Columbus Crew, 7:30 p.m.
Philadelphia Union at New England Revolution, 7:30 p.m. Colorado Rapids at Chicago Fire, 8:30 p.m. FC Dallas at Sporting Kansas City, 8:30 p.m.
Real Salt Lake at Chivas USA, 10:30 p.m. (FSC)
Sunday, August 28 Portland Timbers at Chicago Fire, 8:30 p.m. Sporting Kansas City at Houston Dynamo, 8:30 p.m. D.C. United at FC Dallas, 9 p.m. New York Red Bulls at Chivas USA, 10:30 p.m. (Galavisión) LA Galaxy at New York Red Bulls, 7 p.m. (ESPN2) New England Revolution at Philadelphia Union, 7 p.m. (Galavisión) Friday, September 9 Wednesday, July 20 reanesady, July 20
New England Revolution at D.C. United, 7:30 p.m.
FC Dallas at Toronto FC, 8 p.m. (TSN)
New York Red Bulls at Colorado Rapids, 9:30 p.m.

Vancouver Whitecaps FC at San Jose Earthquakes, 10 p.m. (TSN)

WORK HARD. PLAY HARDER.

Colorado Rapids at LA Galaxy, 11 p.m. (FSC)



#### Saturday, September 10

Saturday, September 10
Houston Dynamo at Sporting Kansas City, 4 p.m. (TeleFutura)
Real Salt Lake at Seattle Sounders FC, 4 p.m.
Toronto FC at Columbus Crew, 7:30 p.m.
Vancouver Whitecaps FC at New York Red Bulls, 7:30 p.m.
Portland Timbers at Philadelphia Union, 7:30 p.m.
Chicago Fire at San Jose Earthquakes, 10:30 p.m.
D.C. United at Chivas USA, 10:30 p.m.
Sunday, September 11
FC Dell'area the Feet Lake

Sunday, September 11
FC Dallas at New England Revolution, 7:30 p.m.
Wednesday, September 14
Houston Dynamo at Columbus Crew, 7:30 p.m.
Friday, September 16
New England Revolution at Portland Timbers, 11 p.m. (FSC)
Saturday, September 17
Clairy September 17

nturday, September 17
Chivas USA at Chicago Fire, 4 p.m. (TeleFutura)
Columbus Crew at Philadelphia Union, 7:30 p.m.
Colorado Rapids at Toronto FC, 7:30 p.m. (TSN)
New York Red Bulls at FC Dallas, 8:30 p.m. New York Red Bulls at FC Dallas, 8:30 p.m.
San Jose Earthquakes at Houston Dynamo, 8:30 p.m.
Sporting Kansas City at Real Salt Lake, 9 p.m.
D.C. United at Seattle Sounders FC, 9 p.m.
Vancouver Whitecaps FC at LA Galaxy, 10:30 p.m.
Wednesday, September 21
Chivas USA at D.C. United, 7:30 p.m.
Real Salt Lake at New York Red Bulls, 7:30 p.m.
San Jose Earthquakes at Portland Timbers, 10:30 p.m.
Friday, September 23
Philadelphia Union at Sporting Kansas City, 8:30 p.m. (FSC)
Saturday, September 24
Houston Dynamo at FC Dallas, 4 p.m. (TeleFutural

aturday, September 24
Houston Dynama at FC Dallas, 4 p.m. (TeleFutura)
LA Galaxy at Columbus Crew, 7:30 p.m.
Real Salt Lake at D.C. United, 7:30 p.m.
Portland Timbers at New York Red Bulls, 7:30 p.m.
Seattle Sounders FC at Vancouver Whitecaps FC, 7:30 p.m. (TSN)
San Jose Earthquakes at Colorada Rapids, 9 p.m.
Toronto FC at Chivos USA, 10:30 p.m.

New England Revolution at Chicago Fire, 4 p.m.

Wednesday, September 28

Columbus C.

Wednesday, September 28
Columbus Crew at Sporting Kansas City, 8:30 p.m.
Chicago Fire at Real Salt Lake, 9 p.m.
Thursday, September 29
D.C. United at Philadelphia Union, 8 p.m. (ESPN2)

#### Saturday, October 1

aturday, October 1
Chicago Fire at Houston Dynamo, 4 p.m. (TeleFutura)
Seattle Sounders FC at New England Revolution, 7:30 p.m.
New York Red Bulls at Toronto FC, 7:30 p.m. (FSC, TSN)
FC Dallas at Colorado Rapids, 9 p.m.
Red Salt Lake at LA Galaxy, 10:30 p.m.
Sporting Kansas City at San Jose Earthquakes. 10:30 p.m.

Sunday, October 2
D.C. United at Columbus Crew, 4 p.m.
Portland Timbers at Vancouver Whitecaps FC, 4:30 p.m. (TSN2)
Philadelphia Union at Chivas USA, 8 p.m.
Wednesday, October 12
FC Dull

FC Dallas at Chicago Fire, 8:30 p.m.
D.C. United at Vancouver Whitecaps FC, 10 p.m.
Friday, Orober 14
Page 15-11

riday, October 14

Real Salt Lake at Colorado Rapids, 10:30 p.m. (ESPN2)

Houston Dynamo at Portland Timbers, 10:30 p.m.

#### Saturday, October 15

Seturday, October 15

New York Red Bulls at Sporting Kansas City, 4 p.m. (TeleFutura)

Toronto FC at Philadelphia Union, 4 p.m. (TSN)

Chicago Fire at D.C. United, 7:30 p.m.

Columbus Crew at New England Revolution, 7:30 p.m.

Vancouver Whitecaps FC at FC Dallas, 8:30 p.m.

San Jose Earthquakes at Seattle Sounders FC, 10:30 p.m. (FSC)

Sunday, October 16

Chiyas 1824 at 14 Colony 2 p.m. (FSC)

### Chivas USA at LA Galaxy, 9 p.m. (ESPN)

Chivas us A at LA Galaxy, 9 p.m. (ESPN)
Thursday, October 20
Philadelphia Union at New York Red Bulls, 8 p.m. (ESPN2)
Saturday, October 22

Saturday, October 22

New England Revolution at Toronto FC, 12:30 p.m. (TSN)
Colorado Rapids at Vancouver Whitecaps FC, 7 p.m.
Sporting Kansas City at D.C. United, 7:30 p.m.
Columbus Crew at Chicago Fire, 8:30 p.m.
Portland Timbers at Real Salt Lake, 9 p.m.
Seattle Sounders FC at Chivas USA, 10:30 p.m.
FC Dallas at San Jose Earthquakes, 10:30 p.m.
Sunday, October 23

LA Galaxy at Houston Dynamo, 7 p.m. (Galavisión)

## **2010 MLS STANDINGS, PLAYOFFS AND** STATISTICAL LEADERS

		ENCE

FWAIFIGH 6	OILI P		-				
TEAM	W	L	T	PTS	GF	GA	GD
New York	15	9	6	51	38	29	9
Columbus	14	8	8	50	40	34	6
Kansas City	- 11	13	6	39	36	35	1
Chicago	9	12	9	36	37	38	-1
Toronto FC	9	13	8	35	33	41	-8
New England	9	16	5	32	32	50	-18
Philadelphia	8	15	7	31	35	49	-14
D.C. United	6	20	4	22	21	47	-26

#### **WESTERN CONFERENCE**

W	L	T	PTS	GF	GA	GD
18	7	5	59	44	26	18
15	4	- 11	56	45	20	25
12	4	14	50	42	28	14
14	10	6	48	39	35	4
12	8	10	46	44	32	12
13	10	7	46	34	33	- 1
9	15	6	33	40	49	-9
8	18	4	28	31	45	-14
	18 15 12 14 12 13	18 7 15 4 12 4 14 10 12 8 13 10 9 15	18 7 5 15 4 11 12 4 14 14 10 6 12 8 10 13 10 7 9 15 6	18 7 5 59 15 4 11 56 12 4 14 50 14 10 6 48 12 8 10 46 13 10 7 46 9 15 6 33	18 7 5 59 44 15 4 11 56 45 12 4 14 50 42 14 10 6 48 39 12 8 10 46 44 13 10 7 46 34 9 15 6 33 40	18         7         5         59         44         26           15         4         11         56         45         20           12         4         14         50         42         28           14         10         6         48         39         35           12         8         10         46         44         32           13         10         7         46         34         33           9         15         6         33         40         49

#### **2010 MLS CUP PLAYOFF RESULTS**

MLS Cup 2010 BMO Field - Toronto Colorado Rapids 2, FC Dallas 1

Conference Championship Games Colorado Rapids 1, San Jose Earthquakes 0 FC Dallas 3, LA Galaxy 0

#### Fastern Conference Semifinals

Eastern Conterence Seminans (Home-and-Home, Total Goals) Colorado Rapids def. Columbus, 2-2 aggregate (1-0, 1-2) [5-4, PK) San Jose def. New York 3-2 aggregate (0-1, 3-1)

### **GOALKEEPING LEADERS (MINIMUM 1,000 MINUTES)**

	PLAYER	TEAM	GP	MIN	SHTS	SVS	GA	GAA	W-L-T	SHO
- 1	Kevin Hartman	DAL	20	1755	68	56	12	0.62	10-1-8	9
2	Nick Rimando	RSL	27	2430	96	78	18	0.67	15-4-8	14
3	Donovan Ricketts	LA	29	2610	105	79	26	0.90	18-7-4	- 11
4	Bouna Coundoul	NY	27	2430	133	105	28	1.04	14-8-5	- 11
5	Jon Busch	SJ	18	1620	100	81	19	1.06	7-6-5	7
6	William Hesmer	CLB	30	2695	117	84	33	1.10	14-8-8	- 11
7	Matt Pickens	COL	29	2610	120	88	32	1.10	11-8-10	7
8	Kasey Keller	SEA	30	2655	116	82	34	1.15	14-10-5	- 11
9	Joe Ćannon	SJ	12	1080	52	38	14	1.17	6-4-2	6
10	Jimmy Nielsen	KC	29	2610	114	80	34	1.17	10-13-6	10

### **2010 MLS AWARD WINNERS**

Award Honda Most Valuable Player Visa Defender of the Year Rookie of the Year Budweiser Golden Boot Goalkeeper of the Year AT&T Goal of the Year Comeback Player of the Year Coach of the Year Humanitarian of Year Fair Play Award Newcomer of the Year adidas Referee of the Year adidas Assistant Referee of the Year

Goalkeeper Defender Defender Defender Midfielder Midfielder Midfielder Midfielder Midfielder Forward Forward

Player David Ferreira Jamison Olave Andy Najar Chris Wondoolowski Donovan Ricketts Marco Pappa Bobby Convey Schellas Hyndman Seth Stammler Sebastien Le Toux Alvaro Saborio Kevin Stott Craig Lowry

#### Player

Donovan Ricketts Nat Borchers Omar Gonzalez Jamison Olave Javier Morales Sebastien Le Toux Landon Donovan Dwayne De Rosario David Ferreira Edson Buddle Chris Wondolowski

#### **Western Conference Semifinals**

Western Conterence seminary (Home-and-Home, Total Goals) LA Galaxy def. Seattle, 3-1 aggregate (1-0, 2-1) FC Dallas def. Real Salt Lake, 3-2 aggregate (2-1, 1-1)

#### **2009 MLS STATISTICAL LEADERS**

	Name	Team	Games	Goals
- 1	Chris Wondolowski	SJ	28	18
2	Edson Buddle	LA	25	17
3	Dwane De Rosario	TOR	27	15
4	Omar Cummings	COL	29	14
	Sebastien Le Toux	SEA	28	14
6	Juan Pablo Angel	NY	30	13
	Conor Casey	COL	27	13
8	Alvaro Saborio	RSL	27	12
9	Jeff Cunningham	DAL	27	- 11
10	Kei Kamara	KC	29	10
	FredyMontero	SEA	29	10
	Sreve Sakuani	SEA	29	10

Assist	Leaders			
	Name	Team	Games	Assists
- 1	Landon Donovan	LA	24	16
2	David Ferreira	DAL	30	13
3	Brad Davis	HOU	27	12
4	Sebastien Le Toux	PHI	28	- 11
5	Bobby Convey	SJ	28	10
	Freddie Ljungberg	CHI	30	10
	Fredy Montero	SEA	29	10
	Patrick Nyarko	CHI	27	10
9	Guillermo Barros Schelotto	CLB	29	9
	lavier Morales	RSI	26	0

Team
FC Dallas
Real Salt lake
DC United
San Jose Earthquakes
LA Galaxy
Chicago Fire
San Jose Earthquakes
FC Dallas
Ne York Red Bulls
Philadelphia Union
Real Salt Lake

Team

LA Galaxy
Real Salt Lake
LA Galaxy
Real Salt Lake
Real Salt Lake
Real Salt Lake
Real Salt Lake
Tolidaelphia Union
LA Galaxy
Toronto FC
FC Dallas
LA Galaxy
San Jose Earthquakes



## **CHICAGO FIRE**

7000 S. Harlem Avenue Bridgeview, IL 60455 Phone: (708) 594-7200 Fax: (708) 496-6050







Loga

Carlos de los Cobos

### QUICK FACTS

Media Relations:	
Brendan Hannan	(708) 496-6725
Press Box Phone:	(708) 496-6891
Founded:	1998
Home Field:	TOYOTA Park
Investor-Operator:	Andell Holdings Inc.
President:	Julian Posada
Technical Director:	Frank Klopas
Head Coach:	Carlos de los Cobos
Assistant Coach:	Leo Percovich

#### CREW VS. CHICAGO SERIES HISTORY

SERI	ES HIST	ORY		
MLS Reg	ular Season			
Year	Overall	Н	Α	(SO)
1998	1-1	1-0	0-1	0-0
1999	1-1	0-1	1-0	0-1
2000	0-4-0	0-2-0	0-2-0	_
2001	1-2-1	1-0-1	0-2-0	_
2002	1-3-0	1-1-0	0-2-0	
2003	1-1-2	1-0-1	0-1-1	
2004	3-0-1	1-0-1	2-0-0	
2005	1-2-1	0-2-0	1-0-1	
2006	1-1-2	0-1-1	1-0-1	
2007	0-2-1	0-1-0	0-1-1	
2008	0-0-2	0-0-1	0-0-1	
2009	0-0-3	0-0-1	0-0-2	
2010	1-1-0	1-0-0	0-1-0	
Totals	11-18-13	6-8-6	5-10-7	0-1

MLS Play	offs			
Year	Overall	H	Α	(SO)
2008	1-0	1-0	0-0	
U.S. Oper	1 Cup			
Year	Overall	H	Α	N
1998	0-1	0-0	0-1	0-0
2004	0-1	0-1	0-0	0-0
2008	0-1	0-0	0-1	0-0
Totals	0-3	0-1	0-2	0-0

#### 2011 CREW VS. FIRE

FIRE		
SITE	TIME (ET)	TV
Crew Stadium	4 p.m.	ONN
TOYOTA Park	8:30 p.m.	ONN
	SITE Crew Stadium	SITE TIME (ET) Crew Stadium 4 p.m.

All-Time Regu (CLB Listed Fir		n Results	
Date	Result	Score	Site
6/6/98	L	0-2	A
7/9/98	W	3-0	Н
9/23/99	W	2-1	Α
10/10/99	L	2-3 (SO)	H
4/1/00	L	0-2	Н
7/8/00	L	1-3	Α
9/6/00	L	1-3	Α
9/9/00	L	2-3	H
4/7/01	T	1-1 (2OT)	H
6/9/01	L	0-1	Α
8/1/01	W	3-0	H
8/29/01	L	1-2	Α
3/23/02	L	0-2	H
6/2/02	L	4-5	Α
9/14/02	W	2-0	Н
9/22/02	L	1-2	Α
8/13/03	T	2-2 (20)	Н
9/6/03	T	1-1 (2OT)	Α
10/10/03	L	0-2	Α
10/26/03	W	6-2	H
5/23/04	W	3-1	Α
7/3/04	W	2-0	Н
10/2/04	T	3-3	H
10/6/04	W	1-0	A
4/30/05	L	0-2	H
7/16/05	Ţ	1-1	A
9/17/05	L	1-2	H
10/8/05	W	2-1	A
4/15/06	T	1-1	H
7/29/06 9/9/06	- i	0-0 1-2	H
10/7/06	W	4-1	A
6/3/07	L	2-3	A
8/4/07	Ť	0-0	A
9/8/07	i	0-0	Ĥ
7/5/08	Ť	2-2	H
10/12/08	Ť	2-2	A
4/25/09	Ť	2-2	Ĥ
7/11/09	Ť	0-0	A
9/20/09	Ť	2-2	A
7/3/10	w	2-1	H
10/8/10	ï	0-2	A
, -,			

ate	Result	Score	Site
1/13/08	W	2-1	Н
II-Time U.S.	Open Cup	Results	
CLB Listed Fir	rst)		
ate	Result	Score	Site
0/30/98	L	1-2 (OT)	A*
/20/04	L	1-2 (OT)	H
/10/08			Α
U.S. Ope			a realist

Note: Crew home matches were played at Ohio Stadium from 1996-98.

#### **CREW VS. CHICAGO ALL-TIME STATISTICS**

	Crew				Chicago			
Category	1	2	OT	Totals	1	2	OT	Totals
Goals	25	38	0	63	34	31	0	65
Shots	222	310	4	536	273	300	6	579
Shots on Goal	97	134	- 1	232	115	122	2	239
Fouls	308	329	4	641	309	355	9	673
Offsides	42	49	0	91	51	37	0	88
Corner Kicks	95	103	2	200	99	9.4	1	10/

#### Goals Scored in 15-Minute Intervals

	1-15	10-30	31-45	40-00	01-/0	76-90	UI	lotai
CLB	5	6	14	15	11	12	0	63
CHI	14	9	11	9	11	11	0	65

#### **ALL-TIME REGULAR-SEASON SERIES LEADERS**

Crew
13, Jeff Cunningham
55, Jeff Cunningham
55, Jeff Cunningham
33, Jeff Cunningham
32, Frankie Hejduk
58, Jeff Cunningham Chicago 11, Ante Razov Goals 11, Ante Razov 6, Armas/ Nowak 92, Ante Razov 45, Ante Razov 46, Chris Armas 51, DaMarcus Beasley Goals Assists Shots Shots on Goal Fouls Committed Fouls Suffered

#### Goalkeeping

5, Jon Busch 6, Mark Dougherty 3, Jon Busch 49, Jon Busch 16, Busch/ Dougherty 12, Zach Thornton Saves Goals Allowed

#### **ALL-TIME REGULAR-SEASON SERIES GAME HIGHS**

Crew
2, 6 players tied
2, 7 players tied
8, Buddle/McBride
5, Brian McBride (10/26/03)
8, Brian McBride (10/26/03)
9, Brian McBride (4/1/00) Chicago
2, 7 players tied
2, 4 players tied
9, Ante Razov (7/8/00)
7, Ante Razov (8/13/03)
6, 3 players tied
12, Cuauhtemoc Blanco (8/4/07) Assists
Shots
Shots on Goal
Fouls Committed
Fouls Suffered

#### Goalkeeping

11, Busch/Hesmer 5, Tom Presthus (6/2/02) 8, 4 players tied 6, Curtis Spiteri (10/26/03) Saves Goals Allowed

#### **PLAYOFFS**

	Crew				Chicago			
Category	1	2	OT	Totals	1	2	OT	Totals
Goals	0	2	0	2	1	0	0	1
Shots	9	4	0	13	4	7	0	11
Shots on Goal	1	3	0	4	2	3	0	5
Fouls	4	7	0	- 11	6	7	0	13
Offsides	0	0	0	0	1	0	0	1
Corner Kicks	1	1	0	2	2	3	0	5

#### Goals Scored in 15-Minute Intervals

	1-15	16-30	31-45	46-60	61-75	76-90	OT	Total
CLB	0	0	0	2	0	0	0	2
CHI	0	1	0	0	0	0	0	1

### **ALL-TIME POSTSEASON SERIES GAME HIGHS**

 
 Crew
 Chicage

 1, Gaven/Marshall
 1, Brian McBride (11/13/08)

 2, Guillermo B. Schelotto (11/13/08)
 1, Justin Mapp (11/13/08)

 4, Chad Marshall (11/13/08)
 3, John Thorrington (11/13/08)

 1, 4 players fied
 2, Brian McBride (11/13/08)

 2, Padula/Rogers
 2, 3 players fied

 3, Schelotto/Moreno
 4, Cuauhtemoc Blanco (11/13/08)
 Goals Assists Shots Shots on Goal Fouls Committed Fouls Suffered

#### Goalkeeping

4, William Hesmer (11/13/08) 1, William Hesmer (11/13/08) Saves Goals Allowed 2, Jon Busch (11/13/08) 2, Jon Busch (11/13/08)

## D.C. UNITED

2400 East Capitol Street, SE Washington, DC 20003 Phone: (202) 587-5000 Fax: (202) 587-5400







Ben Olson

### QUICK FACTS

Media Relations:	
Kyle Sheldon	(202) 587-5450
Alex Caulfield	(202) 587-5429
Press Box Phone:	(202) 547-0927
Founded:	Charter Member (1996)
Home Field:	RFK Stadium
Investor-Operator:	William H. C. Chang
Executive Chairman:	Will Chang
President and CEO:	Kevin Payne
	Stephen Zack
	Dave Kasper
	Ben Olsen
	.Chad Ashton, Pat Onstad

## CREW VS. D.C. UNITED SERIES HISTORY

SEKIES HISTORY							
MLS Regu	ılar Season						
Year	Overall	Н	Α	(SO)			
1996	2-2	2-0	0-2	0-0			
1997	1-3	1-1	0-2	0-1			
1998	1-3	1-1	0-2	0-3			
1999	0-4	0-2	0-2	0-1			
2000	1-0-1	0-0-1	1-0	_			
2001	1-1-0	1-0-0	0-1-0	_			
2002	3-0-1	2-0-0	1-0-1				
2003	2-1-1	1-0-1	1-1-0				
2004	1-1-2	1-0-1	0-1-1				
2005	1-2-1	1-1-0	0-1-1				
2006	0-3-1	0-1-1	0-2-0				
2007	2-1-0	1-1-0	1-0-0				
2008	2-0-0	1-0-0	1-0-0				
2009	0-1-1	0-0-1	0-1-0				
2010	2-0-0	1-0-0	1-0-0				
Totals	19-22-8	13-7-5	6-15-3	0-5			

MLS Playotts								
Year	Overall	H	Α	(SO)				
1997	0-2	0-1	0-1	0-0				
1998	1-2	1-0	0-2	0-0				
1999	1-2	1-0	0-2	0-0				
Totals	2-6	2-1	0-5	0-0				

U.S. Oper	n Cup			
Year	Overall	Н	Α	N
2006	0-1	0-0	0-1	0-0
2010	1-0	0-0	1-0	0-0
Totals	1-1	0-0	1-1	0-0

## 2011 CREW VS. D.C. UNITED SITE

DATE	SITE
Saturday, March 19	RFK Stadium
Sunday, Oct. 2	Crew Stadium

All-Time Regular Season Results (CLB Listed First)						
	Result	Score	Site			
4/13/96	W	4-0	Н			
5/15/96	ï	2-5	A			
7/28/96	i	0-2	A			
8/10/96	W	3-2	Н			
5/29/97	L	2-3	Н			
7/25/97	L	1-2 (SO)	Α			
7/30/97	L	2-4	Α			
8/16/97	W	2-0	H			
4/4/98	W	2-1	H			
4/26/98	L	1-2 (SO)	Α			
6/13/98	Ĭ.	3-4 (SO)	H			
9/27/98	ũ	2-3 (SO)	Α			
6/5/99	i	0-1	Â			
6/13/99	i	1-2				
			H			
7/7/99	L	1-2 (SO)	H			
8/14/99	L	1-2	Α			
5/3/00	W	2-1	Α			
6/3/00	T	1-1	H			
5/19/01	W	2-1 (OT)	H			
8/25/01	L	1-2	Α			
4/27/02	W	1-0	Н			
5/12/02	T	1-1 (2OT)	Α			
7/13/02	w	3-1	A			
7/24/02	w	1-0	Ĥ			
6/14/03	Ľ	0-3	A			
	W					
6/28/03		3-0	Н			
10/4/03	T	1-1 (2OT)	H			
10/19/03	W	3-2 (2OT)	Α			
5/8/04	T	1-1	Α			
6/19/04	L	1-3	Α			
8/21/04	T	2-2	H			
9/25/04	W	1-0	Н			
4/15/05	W	1-0	H			
5/7/05	L	1-3	Α			
7/2/05	1	0-1	н			
10/15/05	Ť	2-2	Α			
5/20/06	Ť	1-1	H			
5/31/06	Ĺ	1-5	A			
7/8/06	i		Ĥ			
		0-1				
7/15/06	L	2-3	A			
4/28/07	W	1-0	Н			
8/18/07	L	0-2	H			
10/20/07		3-2	Α			
4/17/08	W	2-1	Α			
10/26/08	W	1-0	Н			
7/4/09	T	1-1	Н			
10/17/09	L	0-1	Α			
6/26/10	W	2-0	Н			
9/4/10	W	1-0	Α			
, .,						

TIME (ET)	TV
7:30 p.m.	ONN
4.00 n m	ONN

All-Time Playoff Results CLB Listed First)						
Date	Result	Score	Site			
10/12/97	L	2-3	Α			
10/15/97	L	0-1	Н			
10/11/98	L	0-2	Α			
10/18/98	W	4-2	H			
10/21/98	L	0-3	Α			
10/31/99	L	1-2	Α			
11/7/99	W	5-1	H			
11/13/99	1	0-4	Α			

All-Time U.S				
Date	Result	Score	Site	
8/1/06	L	1-2 (OT)	A*	
9/1/10	W	2-1 (OT)	Α	
* Germantown, MD				

All-Competitions Composite						
Overall	H	Α	N			
21-29-8	15-8-5	7-21-3	0-0-0			

Note: Crew home matches were played at Ohio Stadium from 1996-98.

#### **CREW VS. D.C. UNITED ALL-TIME STATISTICS**

CI C			CIEW			D.C. Ollifed		
Category	1	2	OT	Total	1	2	OT	Total
Goals	32	36	2	70	33	39	0	72
Shots	243	325	6	574	327	329	- 11	667
Shots on Goal	111	136	3	250	158	143	8	309
Fouls	364	329	6	699	367	365	10	742
Offsides	75	86	- 1	162	56	58	0	114
Corner Kicks	96	112	3	211	143	131	4	278

31-45 1-15 11 6 46-60 61-75 OT Total 16-30 16 9

#### **ALL-TIME REGULAR-SEASON SERIES LEADERS**

D.C. United
15, Jaime Moreno
11, Marco Etcheverry
84, Jaime Moreno
48, Jaime Moreno Crew 11, Brian McBride 8, Brian Maisonneuve 54, Brian McBride 25, Brian McBride 41, Mike Clark 50, Brian McBride Goals Assists
Shots
Shots on Goal
Fouls Committed
Fouls Suffered 48, Jaime Moreno 77. Jaime Moreno

Goalkeeping

6, Jon Busch 5, Mark Dougherty 4, Jon Busch 54, Jon Busch 14, Jon Busch 7, Tom Presthus 5, Nick Rimando 2, Perkins/ Rimando 38, Nick Rimando Saves Goals Allowed

#### **ALL-TIME REGULAR-SEASON SERIES GAME HIGHS**

D.C. United
3, Steve Rammel (5/15/96)
3, Marco Etcheverry (5/15/96)
7, Christian Gomez (7/4/09)
4, 5 players tied
8, Dema Kovalenko (10/19/03)
7, Freddy Adu (4/15/05) Crew
2, 6 players tied
2, 4 players tied
7, 3 players fied
4, Brian McBride [10/19/03]
6, John/Clark
8, Brian Maisonneuve (10/19/03) Assists
Shots
Shots on Goal
Fouls Committed
Fouls Suffered

Goalkeeping

12, Mark Dougherty (6/5/99) 5, Oshoniyi/Popik 9, Simpson/Warren 4, Jeff Causey (4/13/96) Saves Goals Allowed

#### **PLAYOFFS**

	Crew D.C. United							
Category	1	2	OT	Totals	1	2	OT	Totals
Goals	4	8	0	12	9	9	0	18
Shots	33	64	0	97	55	63	0	118
Shots on Goal	14	29	0	43	23	32	0	55
Fouls	76	72	0	148	77	75	0	152
Offsides	12	17	0	29	12	14	0	26
Corner Kicks	15	20	0	35	17	27	0	44

#### Goals Scored in 15-Minute Intervals

	1-15	16-30	31-45	46-60	61-75	76-90	OT	Total
CLB	1	1	2	3	2	3	0	12
DC	4	2	3	2	3	4	0	18

### **ALL-TIME POSTSEASON SERIES GAME HIGHS**

D.C. United

5. Marco Etcheverry (11/13/99)
23 players fied
3, Marco Etcheverry (11/13/99)
7, Etcheverry/Lassiter
4, Roy Lassiter (11/13/99)
7, Ben Olsen (10/21/98)
7, Jaime Moreno (10/15/97) Crew
6, Stern John (11/7/99)
3, Stern John (11/7/99)
2, Williams/Yeogley
7, Robert Warzycha (10/15/97)
4, Stern John (11/7/99)
6, Ansil Elcock (11/7/99)
8, Brian McBride (11/13/99) Points Goals Assist Shots Shots on Goal Fouls Committed Fouls Suffered

Goalkeeping

Saves Goals Allowed 7, Brad Friedel (10/15/97) 4, Mark Dougherty (11/13/99) 5, Garlick/Presthus 5, Tom Presthus (11/7/99)



## **HOUSTON DYNAMO**

1415 Louisiana St., Suite 3400 Houston, TX 77002 Phone: (713) 276-7500 Fax: (713) 276-7572







### **QUICK FACTS**

Media Relations:	
Lester Gretsch	(713) 276-7522
Jonathan Yardley	(713) 276-7520
Press Box Phone:	TBI
Founded:	2000
Home Field:	Robertson Stadiur
Investor-Operator:	AEG, Brener International
Group, Golden Boy I	Promotions,
President :	Chris Canet
Head Coach:	Dominic Kinned
Accident Const.	AA/ D. D. Charles D. Lake

## CREW VS. HOUSTON SERIES HISTORY

9=1/1=							
MLS Regular Season							
Year	Overall	Н	Α				
2006	0-0-2	0-0-1	0-0-1				
2007	0-1-1	0-1-0	0-0-1				
2008	1-1-0	1-0-0	0-1-0				
2009	1-0-1	1-0-0	0-0-1				
2010	1-0-1	1-0-0	0-0-1				
Totals	3-2-5	3-1-1	0-1-4				

MLS Playoffs			
Year	Overall	Н	Α
NI AA-A			

U.S. Open Cup				
Year	Overall	H	Α	N
Never Met				

All-Time Regular Season Results (CLB Listed First)					
Date	Result	Score			
7/4/06	T	1-1			
9/23/06	T	1-1			
6/10/07	L	1-2			
8/25/07	T	1-1			
4/26/08	W	1-0			

All-Time Playe (CLB Listed Fir	£	· ·	
7/24/10	W	3-0	Н
7/10/10	T	0-0	Α
9/13/09	W	2-1	H
3/21/09	1	1-1	

Never Met	Kesult	Score	Sit
All-Time U.S. (CLB Listed F		Results	
Date Never Met	Result	Score	Sit

All-Compet	itions Compo	site	
Overall	H i	Α	N
2-2-4	2-1-1	0-1-3	0-0-0

#### 2011 CREW VS. DYNAMO

ZUII CREW VS. DINAMO					
DATE	SITE	TIME (ET)	TV		
Saturday, June 18	Robertson Stadium	8:30 p.m.	ONN		
Wednesday, Sept. 14	Crew Stadium	7:30 p.m.	ONN		

### **CREW VS. HOUSTON ALL-TIME STATISTICS**

		Crew				Houston		
Category	1	2	OT	Total	1	2	OT	Total
Goals	5	6	0	- 11	5	4	0	9
Shots	46	47	0	93	43	54	0	97
Shots on Goal	14	20	0	34	16	18	0	34
Fouls	69	64	0	133	63	64	0	127
Offsides	- 11	- 11	0	22	14	10	0	24
Corner Kicks	17	20	0	37	17	3.5	0	52

Goals Scored in 15-Minute Intervals								
	1-15	16-30	31-45	46-60	61-75	76-90	OT	Total
CLB	0	3	2	0	1	5	0	11
HOU	2	2	1	2	0	2	0	9

#### ALL-TIME REGULAR-SEASON SERIES LEADERS

ALL TIME K	Crew	Houston
Goals	3, Alejandro Moreno	3, Brian Ching
Assists	3, Guillermo Barros Schelotto	2, Brian Mullan
Shots	14, Guillermo Barros Schelotto	14, Brian Ching
Shots on Goal	5, 3 players tied	5, 3 players tied
Fouls Committed	13, Chad Marshall	12, Brian Mullan
Fouls Suffered	20, Alejandro Moreno	16, Brian Mullan

Fouls Committed Fouls Suffered	13, Chad Marshall 20, Alejandro Moreno	12, Brian Mullo 16, Brian Mullo
Goalkeeping		
Wins	3, William Hesmer	2, Pat Onstad
Losses	1, Gruenebaum/Hesmer	2, Pat Onstad
Shutouts	3, William Hesmer	2, Pat Onstad
Saves	13, William Hesmer	18, Pat Onstad
Goals Allowed	5, William Hesmer	8, Pat Onstad

ALL-TIME	REGULAR-SEASON SERIES	GAME HIGHS
	Crew	Houston
Goals	1, 11 players tied	1, 8 players tied
Assists	1, 6 players tied	1, 8 players tied
Shots	4, Guillermo B. Schelotto (8/2/08)	<ol> <li>Dwayne De Rosario (9/23/06)</li> </ol>
Shots on Goal	2, 5 players tied	2, 5 players tied
Fouls Committee	5, Chad Marshall (9/23/06)	7, Ricardo Clark (7/4/06)
Fouls Suffered	7, Alejandro Moreno (6/10/07)	8, Alejandro Moreno (7/4/06
Goalkeeping		
Saves	6, William Hesmer (4/26/08)	4, Tally Hall (7/24/10)
Goals Allowed	2, Gruenebaum/Hesmer	3, Tally Hall (7/24/10)

### 2011 MAJOR LEAGUE SOCCER



## IT'S A GOOD THING THE **COLUMBUS CREW DOESN'T HAVE BLURRED VISION.**

## THEY KEEP THINGS IN FOCUS BY VISITING DR. TED SMILEY AND DR. PATRICK DOLLENMAYER AT COLUMBUS EYECARE ASSOCIATES.

- O COMPREHENSIVE EYE & VISION EXAMINATIONS
- O DIAGNOSIS & TREATMENT OF EYE DISEASES
- OVER 50 YEARS OF COMBINED EXPERIENCE REFRACTIVE SURGERY CONSULTATION
  - SPECIALTY CONTACT LENSES. INCLUDING BIFOCALS
  - EXTENSIVE DESIGNER EYEWEAR COLLECTION

## 459-0600

4775 KNIGHTSBRIDGE BLVD., SUITE 102 EVENING AND SATURDAY HOURS AVAILABLE. MOST INSURANCE ACCEPTED.



COLUMBUS EYECARE ASSOCIATES, INC.

THE OFFICIAL OPTOMETRISTS FOR THE COLUMBUS CREW



# NEW ENGLAND REVOLUTION

Gillette Stadium One Patriots Place Foxborough, MA 02035 Phone: (508) 543-8200 Fax: (508) 549-0405







Mat

### QUICK FACTS

Lizz Summers	(508) 549-0496
Alex Cantor	(508) 549-0468
Missy Wade	(508) 384-4372
	(508) 549-0185
Jason Dalrymple	(508) 384-4334
	(508) 548-0508
Press Box Phone:	
Founded:	
Home Field:	Gillette Stadium
Investor-Operator:	Robert K. Kraft
& Jonathan A. Kraft	
President:	Sunil Gulati
Chief Operating Officer:	Brian Bilello
V/D Dl D	
vr, ridyer rersonnei:	Michael Burns
Head Coach:	
	Steve Nicol

## CREW VS. NEW ENGLAND

SERI	ES HIST	ORY			
MLS Reg	ular Season				
Year	Overall	Н	Α	(SO)	
1996	3-1	1-1	2-0	1-1	
1997	3-1	2-0	1-1	0-0	
1998	3-1	2-0	1-1	0-0	
1999	4-0	2-0	2-0	3-0	
2000	2-1-1	2-0-0	0-1-1		
2001	1-1-0	1-0-0	0-1-0		
2002	1-2-1	0-1-1	1-1-0		
2003	1-2-1	0-1-1	1-1-0		
2004	2-0-2	1-0-1	1-0-1		
2005	0-3-1	0-1-1	0-2-0		
2006	1-2-1	1-0-1	0-2-0		
2007	1-0-2	0-0-1	1-0-1		
2008	2-1-0	1-1-0	1-0-0		
2009	1-1-0	0-1-0	1-0-0		
2010	1-0-1	1-0-0	0-0-1		
Totals	26-16-10	14-6-6	12-10-4	4-1	

MLS Play	roffs			
Year	Overall	H	Α	(SO)
2002	0-1-2	0-1-0	0-0-2	
2004	0-1-1	0-0-1	0-1-1	
Totals	0-2-3	0-1-1	0-1-3	

### **2011 CREW VS. REVOLUTION**

DATE	SITE
Saturday, Aug. 13	Crew Stadium Gillette Stadium
Saturday, Oct. 15	Gillette Staalum

n Cup			
Overall	Н	Α	N
0-1-0	0-0-0	0-1-0	0-0-
		Overall H	Overall H A

All-Time Re		n Results					
(CLB Listed Date	Result	Score	Site				
5/11/96	W	3-2	Н				
6/27/96	W	2-1(SO)	Α				
7/11/96	ï	1-2 (SO)	Ĥ				
9/21/96	w	1-0	Α				
5/9/97	w	2-0	A				
7/20/97	w	1-0	H				
8/23/97	W	2-1	H				
9/12/97	ï	0-1	Α				
4/11/98	W	3-2	Н				
5/22/98	W	2-0	Α				
8/8/98	W	6-1	Н				
9/12/98	L	0-2	Α				
4/17/99	W	1-0 (SO)	Α				
5/15/99	W	2-0	Н				
6/16/99	W	2-1 (SO)	H				
9/18/99	W	1-0 (SO)	Α				
6/24/00	W	3-1	Н				
7/12/00	W	4-1	Н				
8/5/00	T	1-1	Α				
8/26/00	L	1-2	Α				
5/16/01	L	1-2	Α				
9/1/01	W	4-1	H				
4/20/02	L	0-2	H				
6/12/02	W	2-1 (2OT)	Α				
7/4/02	L	1-4	Α				
8/31/02	T	0-0 (2OT)	H				
1/19/03	\//	2-1	Δ				

3/10/01	L	1-2	A
9/1/01	W	4-1	H
4/20/02	L	0-2	Н
6/12/02	W	2-1 (2OT)	Α
7/4/02	L	1-4	Α
8/31/02	T	0-0 (2OT)	Н
4/19/03	W	2-1	Α
5/24/03	L	2-3	H
7/23/03	T	1-1 (2OT)	H
8/28/03	L	2-3 (2OT)	Α
5/15/04	W	1-0	H
6/6/04	W	2-1	Α
7/17/04	T	1-1	H
8/7/04	T	2-2	Α
4/9/05	L	0-3	Α
6/22/05	L	1-3	H
9/10/05	L	1-3	Α
9/21/05	T	1-1	H
6/21/06	T	1-1	H
8/27/06	L	0-1	Α
9/2/06	W	3-0	H
10/14/06	L	0-1	Α
4/19/06	T	2-2	Н
6/16/07	T	3-3	Α
10/13/07	W	3-2	Α
5/24/08	L	0-1	Н
9/6/08	W	4-0	Н
9/27/08	W	1-0	Α
10/10/09	W	1-0	Α
10/25/09	L	0-1	Н
5/8/10	W	3-2	Н
9/25/10	T	2-2	Α

TIME (ET)	TV
7:30 p.m.	ONN
7:30 p.m.	ONN

All-Time Playoff Results (CLB Listed First)							
Date	Result	Score	Site				
10/6/02	T	0-0 (2OT)	Α				
10/9/02	L	0-1	H				
10/12/02	T	2-2 (2OT)	Α				

10/31/04	- '	1-1	- "
All-Time U.S.		Results	
Date	Result	Score	Site
7/24/01	L	1-2	Α

All-Competitions Composite						
Overall	H	Α	N			
26-19-13	14-7-7	12-12-6	0-0-0			

**Note:** Crew home matches were played at Ohio Stadium from 1996-98.

### 2011 MAJOR LEAGUE SOCCER

#### **CREW VS. NEW ENGLAND ALL-TIME STATISTICS**

	Clew				new England			
Category	1	2	OT	Total	1	2	OT	Total
Goals	35	45	- 1	81	32	32	1	65
Shots	331	333	9	673	320	366	9	695
Shots on Goal	134	145	2	281	159	150	4	313
Fouls	365	421	9	795	401	403	9	813
Offsides	106	99	1	206	40	59	- 1	100
Corner Viele	122	117	2	2.41	120	1/2		277

Goals Scored in 15-Minute Intervals

	1-15	16-30	31-45	46-60	61-75	76-90	OT	Total
CLB	10	6	20	9	12	23	1	81
N.F.	10	8	14	3	10	19	1	6.5

#### **ALL-TIME REGULAR-SEASON SERIES LEADERS**

New England

9, Taylor Twellman

7, Steve Ralston

64, Taylor Twellman

39, Taylor Twellman

54, Shalrie Joseph

52, Taylor Twellman Crew
8, Brian McBride
7, Brian McBride
62, Brian McBride
30, Brian McBride
44, Mike Clark Goals Assists Shots Shots on Goal Fouls Committed Fouls Suffered 55, Brian McBride

Goalkeeping

6, Mark Dougherty 3, Busch/Presthus 4, Mark Dougherty 48, Jon Busch 15, Jon Busch 7, Matt Reis 7, Matt Reis 5, Matt Reis 74, Matt Reis 30, Matt Reis Saves Goals Allowed

#### **ALL-TIME REGULAR-SEASON SERIES GAME HIGHS**

HIGHS
New England
3, Taylor Twellman (9/10/05)
2, 8 players tied
8, 3 players fied
6, Taylor Twellman (9/10/05)
7, Taylor Twellman (4/20/02)
7, Galderisi/Diaz Arce Crew
2, 6 players tied
3, Dante Washington (6/24/00)
8, Buddle/Gaven
5, McBride/Gaven
6, Martino/Virtuoso
8, 4 players tied Assists
Shots
Shots on Goal
Fouls Committed
Fouls Suffered

11, Brad Friedel (9/21/96) 4, Tom Presthus (7/4/02) 9, Matt Reis (9/6/08) 6, Ian Feuer (8/8/98) Saves Goals Allowed

#### **PLAYOFFS**

		Crew			New England			
Category	1	2	OT	Total	1	2	OT	Total
Goals	0	2	1	3	3	2	0	5
Shots	34	44	4	82	21	24	1	46
Shots on Goal	16	17	2	35	12	9	0	21
Fouls	38	39	3	80	38	29	4	71
Offsides	4	3	1	8	2	5	1	8

#### Goals Scored in 15-Minute Intervals

	1-15	16-30	31-45	46-60	61-75	76-90	OT	Total
CLB	0	0	0	0	0	2	1	3
NF	1	2	0	1	0	1	0	5

### **ALL-TIME POSTSEASON SERIES GAME HIGHS**

Crew
2, 3 players fied
1, 3 players fied
1, 4 players fied
6, Brian McBride (10/12/02)
3, Brian Maisonneuve (10/12/02)
5, Edson Buddle (10/6/02)
5, Kyle Martino (10/23/04) Points Goals Assists Shots

New England
2, 5 players tied
1, 5 players tied
1, 7 players tied
4, Taylor Twellman (10/31/04)
3, Brian Kamler (10/12/02)
5, Heaps/Joseph
8, Taylor Twellman (10/6/02) Shots on Goal Fouls Committed Fouls Suffered

Goalkeeping

Saves Goals Allowed 5, Jon Busch (10/12/02) 2, Jon Busch (10/12/02) 10, Adin Brown (10/12/02) 2, Adin Brown (10/12/02)

## **NEW YORK RED BULLS**

Red Bull Arena 600 Cape May Street Harrison, NJ 07029 Phone: (877) 727-6223 Fax: (708) 496-6050







### **QUICK FACTS**

Media Relations:	
Jurgen Mainka	(973) 268-7247
Ernesto Motta	(973) 268-7244
Brian Tsao	(973) 268-7246
Robert Sierra	(973) 268-7242
Michael Antonaccio	(973) 268-7243
Press Box Phone:	TBD
Founded:	Charter Member (1996)
Home Field:	Red Bull Arena
Investor-Operator:	Red Bull GmbH
GM/Sporting Director:	Erik Soler
Managing Director:	Erik Stover
Head Coach:	Hans Backe
Assistant Coaches:	Jan Halvor Halvorsen

#### **CREW VS. NEW YORK** CEDIEC HISTORY

MISRon	ular Season	UKI		
Year	Overall	н	Α	(SO)
1996	2-2	1-1	1-1	0-0
1997	3-1	2-0	1-1	0-0
1998	2-2	2-0	0-2	0-0
1999	2-2	1-1	1-1	0-0
2000	1-1-0	0-1-0	1-0-0	_
2001	2-0-0	1-0-0	1-0-0	_
2002	2-2-0	0-2-0	2-0-0	
2003	1-2-1	0-1-1	1-1-0	
2004	1-1-2	1-1-0	0-0-2	
2005	1-3-0	1-1-0	0-2-0	
2006	1-2-1	1-1-0	0-1-1	
2007	1-1-1	1-0-1	0-1-0	
2008	1-2-0	1-0-0	0-2-0	
2009	1-1-0	1-0-0	0-1-0	
2010	2-0-0	1-0-0	1-0-0	
Totals	23-22-5	14-9-2	9-13-3	0-0

MLS Play	offs			
Year	Overall	Н	Α	(SO)
1998	2-0	1-0	1-0	1-0
2008	1-0	1-0	0-0	0-0
U.S. Oper	n Cup			
Year	Overall	н	Α	N
1998	1-0	0-0	0-0	1-0
2000	0-0-1	0-0-1	0-0	0-0
2002	1-0-0	0-0	1-0-0	0-0
2003	0-1-0	0-1	0-0	0-0
Tatala	211	011	100	100

## 2011 CREW VS. RED BULLS

DATE	SITE
Saturday, March 26	Crew Stadium
Saturday, June 4	Red Bull Areno

Site

All-Time Regu	lar Season I	Results
(CLB Listed Fi	rst)	
Date	Result	Scor
1/27/06	۱۸/	2.0

4/27/96	W	2-0	Α
6/30/96	L	0-4	H
9/15/96	W	2-0	Н
9/18/96	L	0-1	Α
4/26/97	L	1-2	Α
5/11/97	W	3-0	Н
6/21/97	W	2-1	Н
9/25/97	W	1-0	Α
6/20/98	W	2-1	Н
7/19/98	L	0-3	Α
8/12/98	L	1-3	Α
9/6/98	W	4-3	Н
3/28/99	L	0-1	Α
6/26/99	W	2-1	Н
8/18/99	W	4-2	Α
9/12/99	L	1-2	Н
4/15/00	W	1-0	Α
5/6/00	L	0-2	Н
7/18/01	W	2-1	Н
8/19/01	W	1-0	Α
3/27/02	W	1-0	Α
4/6/02	L	1-2 (2OT)	Н
7/6/02	ĩ	2-3	н
7/31/02	W	3-2	Α
4/12/03	w	1-0	A
4/26/03	ï	0-1	H
5/31/03	Ť	1-1 (2OT)	н
9/20/03	Ĺ	0-1 (2OT)	Α
4/3/04	ĩ	1-3	Ĥ
8/29/04	Ť	1-1	Α
9/18/04	w	4-2	H
10/9/04	T	1-1	Α
5/28/05	Ĺ	0-3	H
6/18/05	Ĺ	2-3	Α
7/20/05	w	1-0	Ĥ
8/14/05	Ľ	1-2	Α
6/28/06	Ť	0-0	A
7/19/06	i	0-2	Ĥ
8/19/06	w	1-0	н
0/1//00			
9/16/06			Δ
9/16/06	L	0-1	A
4/7/07	L T	0-1 0-0	Н
4/7/07 5/19/07	L T L	0-1 0-0 0-4	H A
4/7/07 5/19/07 6/30/07	L T L	0-1 0-0 0-4 1-0	H A H
4/7/07 5/19/07 6/30/07 4/5/08	L T L	0-1 0-0 0-4 1-0 0-2	H A H A
4/7/07 5/19/07 6/30/07 4/5/08 9/18/08	L T L W L	0-1 0-0 0-4 1-0 0-2 3-2	H A H A
4/7/07 5/19/07 6/30/07 4/5/08 9/18/08 10/18/08	L T L W L	0-1 0-0 0-4 1-0 0-2 3-2 1-3	H A H A H A
4/7/07 5/19/07 6/30/07 4/5/08 9/18/08 10/18/08 6/27/09	L T L W L W	0-1 0-0 0-4 1-0 0-2 3-2 1-3 1-0	H A H A H A
4/7/07 5/19/07 6/30/07 4/5/08 9/18/08 10/18/08 6/27/09 8/30/09	L T L W L W L	0-1 0-0 0-4 1-0 0-2 3-2 1-3 1-0 0-1	H A H A H A
4/7/07 5/19/07 6/30/07 4/5/08 9/18/08 10/18/08 6/27/09	L T L W L W	0-1 0-0 0-4 1-0 0-2 3-2 1-3 1-0	H A H A H A

TIME (ET)	TV
4:00 p.m.	ONN
7:30 n m	ONN

## All-Time Playoff Results (CLB Listed First)

Dat	e	Result	Score	Site
9/	30/98	W	5-3	H
10	/3/98	W	2-1 (SO)	Α
-11,	/23/08	W	3-1	H

### All-Time U.S. Open Cup Results (CLB Listed First)

Date	Result	Score	Site
8/4/98	W	1-0	N*
8/9/00	T^	1-1	H
8/7/02	W	2-1	Α
8/6/03	L	3-4	H
* Zephyr F	ield, Metai	irie, LA	
^ Lost 7-6 i			

 All-Competitions Composite

 Overall
 H
 A
 N

 28-23-6
 16-10-3
 11-13-3
 1-0-0

**Notes:** Crew home matches were played at Ohio Stadium from 1996-98; The New York franchise was known as the MetroStars from 1996-2005.

#### **CREW VS. NEW YORK ALL-TIME STATISTICS**

		Crew				New Tork		
Category	- 1	2	OT	Total	1	2	OT	Total
Goals	29	32	0	61	22	43	2	67
Shots	319	363	5	687	324	404	9	737
Shots on Goal	138	146	3	287	126	162	7	295
Fouls	362	357	6	725	387	385	5	777
Offsides	95	102	1	198	57	47	0	104
Corner Kicks	120	153	2	275	100	121	4	224

#### Goals Scored in 15-Minute Intervals

	1-15	16-30	31-45	46-60	61-75	76-90	OT	Total
CLB	8	10	11	8	13	- 11	0	61
N.Y.	8	6	8	13	11	19	2	67

### **ALL-TIME REGULAR-SEASON SERIES LEADERS**

(rew 8, Brian McBride 8, Robert Warzycha 61, Jeff Cunningham 30, Jeff Cunningham 49, Brian Maisonneuve New York
6, John Wolyniec
4, 3 players tied
34, Youri Djorkaeff
15, Guevara/Magee
27, Seth Stammler
30, Tab Ramos Goals Assists Shots Shots on Goal Fouls Committed Fouls Suffered 58, Brian McBride

#### Goalkeeping

5, William Hesmer 3, 3 players tied 3, Friedel/Hesmer 49, Jon Busch 11, Jon Busch 6, Tony Meola 8, Tony Meola 4, Conway/Meola 70, Tony Meola 18, Tony Meola Saves Goals Allowed

#### **ALL-TIME REGULAR-SEASON SERIES GAME HIGHS**

Crew
4, Edson Buddle (9/18/04)
3, Robert Warzycha (8/18/99)
10, Jeff Cunningham (5/31/03)
6, Cunningham/Buddle
7, Iribarren/Maisonneuve
8, Jeff Cunningham (3/27/02) New York
2, 5 players tied
2, 4 players tied
9, Youri Djorkaeff (twice)
4, 5 players tied
7, Antony De Avila (9/18/96)
9, Andy Williams (7/31/02) Assists
Shots
Shots on Goal
Fouls Committed
Fouls Suffered

### Goalkeeping

8, 4 players tied 4, 3 players tied 12, Jon Busch (8/29/04) 4, Winner/Gruenebaum Saves Goals Allowed

#### **PLAYOFFS**

	Crew					New Tork		
Category	1	2	OT	Total	1	2	OT	Total
Goals	6	3	0	9	1	4	0	5
Shots	16	15	0	31	18	18	0	36
Shots on Goal	10	6	0	16	5	5	0	10
Fouls	20	29	0	49	29	24	0	53
Offsides	6	4	0	10	1	1	0	2
Corner Kicks	4	11	0	1.5	8	2	0	10

#### Goals Scored in 15-Minute Intervals

	1-15	16-30	31-45	46-60	61-75	76-90	OT	Total
CLB	2	1	3	2	0	1	0	9
NY	1	0	0	3	0	1	Ω	5

### **ALL-TIME POSTSEASON SERIES GAME HIGHS**

New York
4, Mike Sorber (9/30/98)
1, 5 players tied
2, Mike Sorber (9/30/98)
3, Eduardo Hurtado (twice) Crew
4, Brian McBride (9/30/98)
2, Brian McBride (9/30/98)
3, Elcock/Schelotto
4, Brian McBride (9/30/98)
3, Brian McBride (9/30/98)
5, Todd Yeagley (10/3/98)
9, John/Williams Points Goals Assists Shots Shots on Goal 1, 10 players tied 5, Mike Sorber (10/3/98) 4, Hurtado/Ramos Fouls Committed Fouls Suffered

#### Goalkeeping

Saves Goals Allowed 4, Juergen Sommer (9/30/98) 3, Juergen Sommer (9/30/98) 3, Danny Cepero (11/23/08) 5, Tony Meola (9/30/98)

## **PHILADELPHIA UNION**

2501 Seaport Drive Switch House Suite 500 Chester, PA 19013 Phone: (416) 497-1657







Sebastien Le Toux

#### QUICK FACTS

doing i wais	
Media Relations:	
Judah Levine	(610) 497-6287
Aimee Cicero	(610) 497-8186
Cristina Maillo-Belda	(610) 497-8187
Press Box Phone:	TBD
Home Field:	
Founded:	2009
Chairman:	Jay Sugarman
CEO/Operating Partner:	
President:	
Executive VP/CFO:	David Debusschere
Head Coach:	Peter Nowak
Assistant Coaches:	John Hackworth,
	Rob Vartughian

CREW V	VS. PI	HILAD	ELPI	НΙΔ
SERIES		UKI		
MLS Regular				
Year 0	Jverall 2-0-0	H	<b>A</b> 1-0-0	
2010 2	2-0-0	1-0-0	1-0-0	
MLS Playoffs				
Year C		н	Α	
Never Met				
U.S. Open Cu				
Year O		н	Α	N
Never Met				
All-Time Reg	ular Seasa	n Results		
(CLB Listed F				
Date	Result	Sco	re S	ite
8/5/10	W	2-1		Α
10/24/10	W	3-	ı	Н
All-Time Play (CLB Listed F		is		
Date CLD LISIEU F	Result	Score		Site
Never Met	Kesuii	30016		one
14CVCI IVICI				
All-Time U.S.	Open Cup	Results		
(CLB Listed F	irst)			
Date	Result	Score	9 9	ite
Never Met				

All-Competi	tions Compos	ite
Overall	H	
2-0-0	1-0-0	1-

н	Α	N
1-0-0	1-0-0	0-0-0

#### 2011 CREW VS. UNION

DATE	SITE	TIME (ET)	TV
Saturday, Aug. 20	Crew Stadium	7:30 p.m.	ONN
Saturday, Sept. 17	Chester Stadium	7:30 p.m.	ONN

#### CREW VS. PHILADELPHIA ALL-TIME STATISTICS

			Crew				Union		
Category		1	2	OT	Total	1	2	OT	Total
Goals		3	2	0	5	1	1	0	2
Shots		9	12	0	21	10	18	0	28
Shots on Goal		6	6	0	12	5	8	0	13
Fouls		13	9	0	22	13	10	0	23
Offsides		4	4	0	8	2	0	0	2
Corner Kicks		6	2	0	8	6	8	0	14
Goals Scored in 1									
	1-15	16-	30	31-45	46-60	61-75	76-90	OT	Total

#### **ALL-TIME REGULAR-SEASON SERIES LEADERS**

ALL-TIME RECOLAR-SEASON SERIES LEADERS					
	Crew	Union			
Goals	2, Steven Lenhart	2, Sebastien Le Toux			
Assists	1, 3 players tied	1, Moreno/Torres			
Shots	8, Emilio Renteria	11, Sebastien Le Toux			
Shots on Goal	6, Emilio Renteria	4, Sebastien Le Toux			
Fouls Committed	6, Shaun Francis	5, Califf/Fred			
Fouls Suffered	4, 3 players tied	5 Alejandro Moreno			
Goalkeeping					
Wins	2, William Hesmer	None			
Losses	None	2, Chris Seitz			
Charles	Name	Nlana			

Goalkeeping		
Wins	2, William Hesmer	None
Losses	None	2, Chris Seitz
Shutouts	None	None
Saves	8 William Hesmer	7, Chris Zeitz
Goals Allowed	1, Gaven/Hesmer	5, Chris Seitz

### **ALL-TIME REGULAR-SEASON SERIES GAME HIGHS**

ALL-IIME KEY	JULAK-JEAJUN JEKIEJ UAN	NE NIONS
	Crew	Union
Goals	2, Steven Lenhart (8/5/10)	1, Sebastien Le Toux (Twice)
Assists	1, 3 players tied	1, Moreno/Torres
Shots	5, Emilio Renteria (10/24/10)	6, Sebastien Le Toux (10/24/10)
Shots on Goal	5, Emilio Renteria (10/24/10)	2, 4 players tied
Fouls Committed	4, Shaun Francis (8/5/10	5, Fred (8/5/10)
Fouls Suffered	4, Frankie Hejduk (8/5/10)	3 Mapp/Moreno
Goalkeeping		
Saves	6, William Hesmer (10/24/10)	4, Chris Seitz (10/24/10)
Goals Allowed	1, Hesmer/Gaven	3, Chris Seitz (10/24/10)

# SPORTING KANSAS CITY

210 W. 19th Terrace Kansas City, MO 64108 Phone: (913) 387-3400 Fax: (913) 387-3401







Omar

#### **OUICK FACTS**

QUICK INCIS	
Media Relations:	
Rob Thomson	(913) 387-3405
Dave Borchardt	(913) 387-3423
Kurt Austin	(913) 387-3554
Kyle Rogers	(913) 387-3443
Press Box Phone:	TBD
Founded:	Charter Member (1996)
	Sporting Park
Investor-Operator:	ÖnGoal, LLC
President & CEO:	Robb Heineman
Technical Director/Head	Coach: Peter Vermes
Assistant Coaches:	Octavio Zambrano
Ko	rry Zavagnin Zoran Savic

## CREW VS. KANSAS CITY

SERIES HISTORY					
MLS Requ	ılar Season				
Year	Overall	Н	Α	(SO)	
1996	2-2	1-1	1-1	0-1	
1997	1-2	1-1	0-1	0-0	
1998	1-1	1-0	0-1	0-1	
1999	2-0	1-0	1-0	0-0	
2000	1-1-0	1-0-0	0-1-0	_	
2001	1-1-0	0-1-0	1-0-0	_	
2002	1-0-1	0-0-1	1-0-0		
2003	1-1-1	1-1-0	0-0-1		
2004	1-1-1	1-0-1	0-1-0		
2005	2-1-1	1-1-0	1-0-1		
2006	0-4-0	0-2-0	0-2-0		
2007	1-2-0	1-0-0	0-2-0		
2008	2-0-1	1-0-1	1-0-0		
2009	2-0-0	1-0-0	1-0-0		
2010	1-1-0	0-1-0	1-0-0		
Totals	19-17-5	11-8-3	8-9-2	0-2	

MLS Play	offs			
Year	Overall	Н	Α	(SO)
2008	1-0-1	1-0-0	0-0-1	

U.S. Oper	ı Cup			
Year	Overall	Н	Α	N
2002	1-0-0	1-0-0	0-0-0	0-0-0

### All-Time Regular Season Results

All-Time Regular 3	euson K	530113	
(CLB Listed First)			
Date	Result	Score	Site
5/2/96	L	4-6	Α
6/8/96	L	3-4 (SO)	Н
8/24/96	W	2-1	Н
9/7/96	W	5-1	Α
5/22/97	L	1-3	Α
7/4/97	L	1-2	Н
9/14/97	W	4-0	Н
5/27/98	L	1-2 (SO)	Α
8/16/98	W	5-3	Н
4/28/99	W	1-0	Α
8/8/99	W	2-1	Н
7/15/00	W	2-0	Н
7/22/00	L	1-3	Α
4/21/01	L	0-3	Н
8/4/01	W	3-1	Α
6/19/02	T	1-1 (2OT)	Н
8/18/02	W	4-0	Α
5/3/03	T	2-2 (2OT)	Α
7/19/03	L	0-1	Н
8/31/03	W	1-0	Н
4/17/04	L	0-1	Α
6/12/04	T	2-2	Н

### **2011 CREW VS. SPORTING KC**

DATE		SITE		TIME (ET)		TV		
Saturday, Apr	il 16	Crew St	adium	7:30 p.m.		ONN		
Wednesday,		Sporting	Park	8:30 p.m.		ONN		
,,		' '						
0 /10 /0 /	147	0.1		All Tr DI (C)				
8/18/04	W	2-1	Н	All-Time Playoff I				
5/14/05	L	4-0	H	(CLB Listed First)				
6/29/05	T	1-1	Α	Date	Result	Score	Site	
7/23/05	W	2-0	H	11/1/08	T	1-1	Α	
8/26/05	W	1-0	Α	11/8/08	W	2-0	Н	
4/1/06	L	1-3	Α					
4/29/06	i i	0-1	Н	All-Time U.S. Ope	n Cup Re	sults		
6/10/06	i i	0-1	H	(CLB Listed First)				
8/12/06	i i	0-4	A	Date	Result	Score	Site	
	- 1							
5/5/07	L	0-1	A	9/10/02	W	3-2 (2OT)	Н	
6/20/07	W	2-1	H					
9/15/07	L	2-3	A	All-Competitions	Composit	е		

21-17-6	13-8-3	8-9-3	
			i.

Note: Crew home matches were played at Ohio Stadium from 1996-98.

### CREW VS. KANSAS CITY ALL-TIME STATISTICS

		Crew				Kansas	City	
Category	1	2	OT	Total	1	2	ÓT	Total
Goals	33	37	0	70	24	38	0	62
Shots	254	264	2	520	273	336	1	610
Shots on Goal	103	114	- 1	218	115	133	0	248
Fouls	297	278	3	578	288	307	2	597
Offsides	49	69	1	119	46	49	0	95
Corner Kicks	102	98	1	201	74	116	0	190

Goals S	Scored in 1	5-Minute Int	ervals					
	1-15	16-30	31-45	46-60	61-75	76-90	OT	Total
CLB	8	5	20	11	15	11	0	70
K C	4	14	6	11	8	19	0	62

### ALL-TIME REGULAR-SEASON SERIES LEADERS

	Crew	Kansas City
Goals	7, Jeff Cunningham	8, Preki
Assists	9, Robert Warzycha	8, Preki
Shots	45, Jeff Cunningham	74, Preki
Shots on Goal	21, Jeff Cunningham	21, Preki
Fouls Committed	23, Mike Clark	38, Kerry Zavagnin
Fouls Suffered	37, Kyle Martino	44, Dave Arnaud
Goalkeeping		
Wins	4, William Hesmer	4, Meola/Oshoniyi
Losses	4, Jon Busch	5, Kevin Hartman
Shutouts	2, Busch/Walker	3, Meola/Oshoniyi
Saves	34, Jon Busch	34, Tony Meola
Goals Allowed	14 Ion Busch	17 Kevin Hartman



### ALL-TIME REGULAR-SEASON SERIES GAME HIGHS

	Crew	Kansas City
Goals	3, Maisonneuve/John	2, 8 players ti
Assists	2, 14 players tied	2, 7 players ti
Shots	7, Jeff Cunningham (8/4/01)	8, Preki (twice
Shots on Goal	4, Thomas Dooley (9/14/97)	4, Rideout/Se
Fouls Committed	6, Rusty Pierce (4/1/06)	7, Mo Johnstoi
Fouls Suffered	6, 6 players tied	7, Johnson/Se

Saves	9, William Hesmer (9/15/07)	9, Tony Meola (7/19/03)
Goals Allowed	6, Bo Oshoniyi (5/2/96)	5, Lagerwey/Ammann

### PLAYOFFS

		Crew				Kansas C	ity	
Category 1	2	OT	Total	1	2	OT	Total	
Goals	1	2	0	3	0	1	0	1
Shots	10	13	0	23	3	8	0	- 11
Shots on Goal	3	4	0	7	1	3	0	4
Fouls	12	17	0	29	14	14	0	28
Offsides	0	1	0	1	2	0	0	2
Corner Kicks	2	3	0	5	0	4	0	4

ALL-TIME POST	TSEASON SERIES GAME HI	GHS
	Crew	Kansas City
Points	2, 3 players tied	2, Davy Arnaud (11/1/08)
Goals	1, 3 players tied	1, Davy Arnaud (11/1/08)
Assists	1, 4 players tied	1, Claudio Lopez (11/1/08)
Shots	4, Brad Evans (11//8/08)	3, Herculez Gomez (11/1/08
Shots on Goal	2, Hejduk/Evans	1, 4 players tied
Fouls Committed	3, 5 players tied	4, Abe Thompson (11/1/08)
Fouls Suffered	4, Padula/Moreno	7, Davy Arnaud (11/8/08)

ioalkeeping		
aves	2, William Hesmer (11/8/08)	3, Kevin Hartman (11/1/08)
Goals Allowed	1, William Hesmer (11/1/08)	2, Kevin Hartman (11/8/08)

## **TORONTO FC**

BMO Field Exhibition Place 170 Princes' Boulevard Toronto, ON M6K 3C3 Phone: (416) 815-5400 Fax: (416) 815-5452







Dwayne DeRosario

### QUICK FACTS

Media Relations:	
Luke Wileman	(416) 815-5400 ext. 5375
Mike Masaro	(416) 815-5400 ext. 5399
Press Box Phone:	(416) 263-5863
Home Field:	BMO Field
Founded:	2007
Investor-Operator:	Maple Leaf
Sports & Entertainme	
Chairman of the Board:	.Lawrence M. Tanenbaum
President & CEO:	Richard A. Peddie

Sports & Entertainment Ltd.
Chairman of the Board: .Lawrence M. Tanenbaum
President & CEO:Richard A. Peddie
Sr. Director, Business Operations:Paul Beirne
Director of player development: Paul Mariner
Head Coach:
Assistant Coach:
Mital Danasta Danas Dialita

### 2011 CREW VS. TORONTO FC

DATE	SITE	TIME (ET)	TV
Saturday, April 23	BMO Field	4 p.m.	ONN
Saturday, Sept. 10	Crew Stadium	7:30 p.m.	ONN

### CREW VS. TORONTO ALL-TIME STATISTICS

		CICY	¥			10101110		
Category	1	2	OT	Total	1	2	OT	Total
Goals	8	10	0	18	6	4	0	10
Shots	64	71	0	135	49	58	0	107
Shots on Goal	33	36	0	69	23	24	0	47
Fouls	50	56	0	106	73	71	0	144
Offsides	21	28	0	49	12	9	0	21
Corner Kicks	28	35	0	63	21	22	0	43

Goals Scored in 15-Minute Intervals								
	1-15	16-30	31-45	46-60	61-75	76-90	OT	Total
CLB	2	3	3	3	1	6	0	18
TEC	2	2	2	2	1	1	0	10

## CREW VS. TORONTO SERIES HISTORY

MLS Regu	lar Season		
Year	Overall	Н	Α
2007	2-0-1	1-0-1	1-0-0
2008	1-0-2	1-0-0	0-0-2
2009	1-0-2	1-0-1	0-0-1
2010	1-0-1	1-0-0	0-0-1
Totals	5-0-6	4-0-2	1-0-4

MLS Pla	yoffs		
Year	Overall	н	- 1
Never	Mot		

U.S. Open Cup			
Year Ov	erall H	Α	N
Never Met			

#### ....

All-time Regular Season Results				
(CLB Listed First)				
Date	Result	Score	Site	
5/26/07	T	2-2	Н	
7/22/07	W	2-0	H	
9/22/07	W	2-1	Α	
3/29/08	W	2-0	H	
5/17/08	T	0-0	Α	
9/13/08	T	1-1	Α	
3/28/09	T	1-1	Н	
5/2/09	T	1-1	Α	
7/25/09	W	3-2	Н	
3/27/10	W	2-0	Н	
10/16/10	T	2-2	Α	

All-Time Pl	ayott Results		
(CLB Listed	First)		
Date	Result	Score	

Date	Result	Score	51
Never Met			

(CLB Listed Fit			
Date	Result	Score	Si
Never Met			

All-Competit	ions Compos	ite	
Overall	H	Α	N
5-0-6	4-0-2	1-0-4	0-0-0

#### **ALL-TIME REGULAR-SEASON SERIES LEADERS**

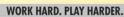
ALL-IIME KE	GOLAK-SEASON SEKIES	LEAVERS
	Crew	Toronto
Goals	3, Guillermo Barros Schelotto	1, 9 players tied
Assists	4, Frankie Hejduk	2, Amado Guevar
Shots	20, Robbie Rogers	11, Jim Brennan
Shots on Goal	13, Alejandro Moreno	5, Jim Brennan
Fouls Committed	11, Eddie Gaven	13, Jim Brennan
Fouls Suffered	23, Eddie Gaven	8, Rohan Ricketts

#### Goalkeeping

Outkeeping		
Wins	5, William Hesmer	0
Losses	0	2, Stefan Frei
Shutouts	4, William Hesmer	1, Greg Sutton
Saves	32, William Hesmer	20, Stefan Frei
Goals Allowed	7, William Hesmer	7, Stefan Frei

#### ALL-TIME REGULAR-SEASON SERIES GAME HIGHS

ALL-IIME REGU	ILAR-SEASON SERIES G	AME HIGHS
	Crew	Toronto
Goals	2, Schelotto/Herron	1, 9 players tied
Assists	2, Frankie Hejduk (7/25/09)	1, 10 players tied
Shots	5, 4 players tied	4, 3 players tied
Shots on Goal	4, 3 players tied	3, Jeff Cunningham (5/26/07
Fouls Committed	6, Zayner/Iro	5, Dan Gargan (10/16/10)
Fouls Suffered	5, Alejandro Moreno (9/22/07)	5, Jacob Peterson (10/16/10)
Goalkeeping		
Saves	6, William Hesmer (5/17/08)	8, Stefan Frei (7/25/09)
Goals Allowed	2,3 Players fied	3, Stefan Frei (7/25/09)
Cods/ dorred	2,01 layasilaa	0, dicidi 11 (c ( / 25/ 07)





## **CHIVAS USA**

The Home Depot Center 18400 Avalon Blvd., Suite 500 Carson, CA 90746 Phone: (310) 630-4550 Fax: (310) 630-4551







#### **OUICK FACTS**

QUICK INCID	
Media Relations:	
Eduard Cauich	(310) 630-4554
David Lindholm	(310) 974-4552
Press Box Phone:	(310) 630-2288
Founded:	200
Home Field:	The Home Depot Cente
Investor-Operator:	Antonio Cue
General Manager:	Jose Domene
Head Coach:	Robin Frase
Assistant Coaches: Co	arlos Llamosa, Nick Theslo

#### **CREW VS. CHIVAS USA SERIES HISTORY**

AFIZI	יטווו עו	OIL I			
MLS Regular Season					
Year	Overall	H	Α		
2005	1-1-0	0-1-0	1-0-0		
2006	0-1-1	0-0-1	0-1-0		
2007	0-1-1	0-0-1	0-1-0		
2008	1-1-0	1-0-0	0-1-0		
2009	1-1-0	1-0-0	0-1-0		
2010	1-1-0	1-0-0	0-1-0		
Totals	4-6-2	3-1-2	1-5-0		

MLS Pla	yoffs		
Year	Overall	Н	- 1
Never	Met		

U.S. Op	en Cup			
Year	Overall	Н	Α	N
Marian	Adal			

All-Time Regular Season Results (CLB Listed First)			
Date	Result	Score	Site
9/3/05	W	3-0	Α
10/1/04	L	0-1	Н
6/18/06	L	0-2	Α
6/24/06	T	1-1	H
5/12/07	T	1-1	Н
7/14/07	L	2-1	Α
4/12/08	W	4-3	H
5/31/08	L	0-2	Α
4/5/09	L	1-2	Α
6/14/09	W	2-1	H
5/15/10	W	1-0	H
7/31/10	L	1-3	Α

All-Time P	ayoff Results		
(CLB Listed	First)		
Date	Result	Score	Site
N.L A 4	- 4		

All-Time U.	S. Open Cup I	Results	
(CLB Listed			
Date	Result	Score	Sit
Name Ad	nt.		

All-Competitions Composite			
Overall	H	Α	N
4-6-2	3-1-2	1-5-0	0-0-0

#### 2011 CREW VS. CHIVAS USA

DATE	SITE	TIME (ET)	TV
Saturday, April 9	The Home Depot Center	10:30 p.m.	ONN
Saturday, May 28	Crew Stadium	7:30 p.m.	ONN

### **CREW VS. CHIVAS USA ALL-TIME STATISTICS**

	Crew			Chivas USA				
Category	- 1	2	OT	Total	1	2	OT	Total
Goals	7	8	0	15	10	8	0	18
Shots	67	80	0	147	75	72	0	147
Shots on Goal	33	32	0	65	29	31	0	60
Fouls	60	72	0	132	94	102	0	196
Offsides	19	19	0	38	13	10	0	23
Corner Kicks	36	40	0	76	27	26	0	53

Goals Scor	ed in 15-Min	ute Intervals						
	1-15	16-30	31-45	46-60	61-75	76-90	OT	Total
CLB	1	3	3	1	3	4	0	15
01.07	_				_	_		10

ALL-IIME K	EGULAK-SEASUN SEKIES	LEADEK2
	Crew	Chivas USA
Goals	4, Guillermo Barros Schelotto	3, Ante Razov
Assists	4, Guillermo Barros Schelotto	2, Francisco Mendoza
Shots	17, Guillermo Barros Schelotto	19, Ante Razov
Shots on Goal	11, Guillermo Barros Schelotto	6, Kljestan/Marsch
Fouls Committed	10, Danny O'Rourke	16, Francisco Mendoza
Fouls Suffered	19, Alejandro Moreno	13, Jesse Marsch

Goalkeeping		
Wins	2, William Hesmer	2, Brad Guzan
Losses	4, William Hesmer	2, Zach Thornton
Shutouts	1, Hesmer/Walker	1, 3 players tied
Saves	18, William Hesmer	17, Brad Guzan
Goals Allowed	12, William Hesmer	6, Brad Guzan

### **ALL-TIME REGULAR-SEASON SERIES**

Game Highs		
	Crew	Chivas USA
Goals	2, 3 players tied	1, 17 players tied
Assists	2, Guillermo B. Schelotto (4/12/08)	1, 15 players tied
Shots	7, Guillermo B. Schelotto (6/14/09)	6, Ante Razov (5/12/07)
Shots on Goal	5, Cornell Glen (9/3/05)	3, Garcia/Braun
Fouls Committed	5, Danny Szetela (9/3/05)	6, Esteban Arias (10/1/05)
Fouls Suffered	6, Martino/Schelotto	5, Palencia/Espinoza
Goalkeeping		
Saves	6, Noah Palmer (6/18/06)	7, Brad Guzan (5/12/07)
Goals Allowed	3, William Hesmer (twice)	4, Brad Guzan (4/12/08)

### 2011 MAJOR LEAGUE SOCCER

# **COLORADO RAPIDS**







## **QUICK FACTS**

Media Relations:	
Jason Gilham	(303) 727-3508
Press Box Phone:	(303) 727-3555
Founded:	Charter Member (1996)
Home Field:	Dick's Sporting Goods Park
Investor-Operator:	Stan Kroenke/
Kroenke Sports Ente	erprises
Managing Director:	Jeff Plush
VP, Finance:	Charlie Wright
Technical Director:	Paul Bravo
Head Coach:	Gary Smith
Assistant Coach:	Steve Guppy,
	David Kramer

### **CREW VS. COLORADO** SERIES HISTORY

MIS Regu	lar Season	OKI		
Year	Overall	н	Α	(SO)
1996	0-3	0-2	0-1	0-1
1997	1-3	1-1	0-2	1-1
1998	0-2	0-1	0-1	0-0
1999	2-0	1-0	1-0	0-0
2000	0-1-1	0-1-0	0-0-1	_
2001	0-0-1	0-0-1	0-0-0	_
2002	0-1-1	0-0-1	0-1-0	
2003	1-1-0	1-0-0	0-1-0	
2004	0-1-2	0-1-0	0-0-2	
2005	1-1-0	1-0-0	0-1-0	
2006	1-1-0	1-0-0	0-1-0	
2007	0-0-2	0-0-1	0-0-1	
2008	2-0-0	1-0-0	1-0-0	
2009	1-0-1	0-0-1	1-0-0	
2010	1-1-0	1-0-0	0-1-0	
Totals	10-15-8	7-6-4	3-9-4	1-2

## **2011 CREW VS. RAPIDS**

DATE	SITE
Sunday, June 26	Crew Stadium
Friday, Aug. 5	Dick's Sporting Goods Park

MLD Fluy	0112			
Year	Overall	Н	Α	(\$0
2010	1-1-0	1-0-0	0-1-0	
U.S. Ope	n Cup			M

All	-Ti	me	Reg	jular	Season	Result	s
C	RI	iet.	ad i	ire+1			

		(CLD LISIER IIISI)						
Date	Result	Score	Site					
5/19/96	L	2-4	H					
6/19/96	L	2-3 (SO)	H					
7/7/96	L	1-2	Α					
3/29/97	W	2-1 (SO)	H					
4/5/97	L	0-2	Α					
5/17/97	L	1-2 (SO)	Α					
6/15/97	L	0-2	H					
9/16/98	L	2-4	H					
9/19/98	L	1-2	Α					
7/4/99	W	3-0	Α					
9/4/99	W	2-1	H					
4/22/00	L	2-3	H					
6/17/00	T	0-0 (OT)	Α					
5/26/01	T	3-3 (OT)	H					
7/20/02	T	1-1 (2OT)	H					
8/10/02	L	1-2	Α					
5/10/03	W	2-0	H					
8/16/03	L	1-2 (OT)	Α					
6/26/04	L	1-2	H					
7/24/04	T	0-0	Α					
10/16/04	T	1-1	Α					
4/23/05	L	0-2	Α					
6/11/05	W	1-0	H					
4/8/06	L	1-3	Α					
5/13/06	W	1-0	H					
7/4/07	T	0-0	Α					
9/2/07	T	1-1	H					
6/28/08	W	2-1	H					
7/27/08	W	2-0	Α					
4/11/09	T	1-1	Α					
8/1/09	W	1-0	Н					
6/5/10	L	0-1	Α					
8/21/10	W	3-1	H					

TIME (ET)	TV
8 p.m.	ONN
9:30 p.m.	FSC

All-Time Playe (CLB Listed Fir			
Date	Result	Score	Site
10/28/10	L	0-1	Α
11/6/10	W	2-1	Н

All-Time U.S. Open Cup Results
(CLB Listed First)
Date Result Score
Never Met

All-Competitions Composite

Overall H A N

11-16-8 8-6-4 3-10-4 0-0-0

Note: Crew home matches were played at Ohio Stadium from 1996-98.

CDFW WC	COLOBADO	DADIDC ALL	-TIME STATISTICS
CREW VS.	COLORADO	KAPIDS ALL	- HIME STATISTICS

	Crew			Colorado				
Category	1	2	OT	Total	1	2	OT	Total
Goals	18	22	0	40	16	28	- 1	45
Shots	194	231	5	430	243	233	- 11	487
Shots on Goal	76	87	2	165	85	97	3	185
Fouls	239	223	5	467	255	257	2	514
Offsides	55	58	0	113	44	45	2	91
Corner Kicks	66	76	- 5	1/7	87	96	3	186

### Goals Scored in 15-Minute Intervals

	1-15	16-30	31-45	46-60	61-75	76-90	OT	Total
CLB	6	4	8	4	9	9	0	40
COL	2	3	11	13	.5	10	1	4.5

## ALL-TIME REGULAR-SEASON SERIES LEADERS

	Crew	Colorado
Goals	6, Stern John	5, Marcelo Balboa
Assists	4, Brian McBride	9, Chris Henderson
Shots	43, Robert Warzycha	34, Marcelo Balboa
Shots on Goal	17, Brian McBride	13, Chris Henderson
Fouls Committed	30, Brian Maisonneuve	25, Chris Henderson
Fouls Suffered	38, Brian McBride	26, Pablo Mastroeni

### Goalkeeping

Outkeeping		
Wins	4, William Hesmer	4, Marcus Hahnemann
Losses	4, Jon Busch	3, Bouna Coundoul
Shutouts	3, Busch/Hesmer	2, Joe Cannon
Saves	39, Jon Busch	23, Joe Cannon
Goals Allowed	11, Jon Busch	6, Coundoul/Kramer

## ALL-TIME REGULAR-SEASON SERIES GAME HIGHS

### Crew Colora

	Crew	Colorado
Goals	2, 3 players tied	2, Bartlett/DiGiamarino
Assists	2, Paz/McBride	3, Terry Cooke (4/8/06)
Shots	8, Brian McBride (3/29/97)	8, Paul Bravo (9/16/98)
Shots on Goal	5, Robert Warzycha (6/17/00)	4, 5 players tied
Fouls Committed	9, Brian Maisonneuve (5/10/03)	6, Harris/Ihemelu
Fouls Suffered	8 Guillermo Barros Schelatto (9/2/07)	7 Alberto Delgado (10/16/0)

### Goalkeeping

Saves	8, Sommer/Presthus	7, David Kramer (5/26/01)
Goals Allowed	4. Oshonivi/Sommer	3. 3 player tied

## PLAYOFFS

			Crew		Colorado	)		
Category	1	2	OT	Total	1	2	OT	Total
Goals	1	1	0	2	1	1	0	2
Shots	9	13	5	27	18	11	1	30
Shots on Goal	4	4	1	9	6	2	1	9
Fouls	9	12	0	21	12	13	4	29
Offsides	7	3	1	- 11	2	0	0	2
Corner Kicks	6	3	0	9	5	9	0	14

## Goals Scored in 15-Minute Intervals

	1-15	16-30	31-45	46-60	61-75	76-90	OT	Total
CLB	0	1	0	0	1	0	0	2
COL	0	1	0	0	0	1	0	2

### ALL-TIME POSTSEASON SERIES GAME HIGHS

	Crew	Colorado
Points	2, Gaven/Rogers	2, Mastroeni/Casey
Goals	1, Gaven/Rogers	1, Mastroeni/Casey
Assists	1, Schelotto/Ekpo	1, Casey/Cummings
Shots	5, Robbie Rogers (11/6/10)	4, Larentowicz/Cummings
Shots on Goal	3, Robbie Rogers (11/6/10)	2, Larentowicz/Casey
Fouls Committed	2, Six players tied	3, five players tied
Fouls Suffered	4, eddie Gaven (10/28/10)	4, Smith/Cummings

### Goalkeepin

alkeeping		
aves	6, Andy Gruenebaum (11/6/10)	4, Matt Pickens (11/6/10
oals Allowed	1, Andy Gruenebaum (twice)	2, Matt Pickens (11/6/10

# FC DALLAS

9200 World Cup Way, Suite 202 Frisco, TX 75034 Phone: (469) 365-0000 Fax: (469) 365-0099







Daniel Hernandez

### **QUICK FACTS**

Media Relations:	
Leigh Anne Gulle	ett(469) 365-0054
Jason Minnick	(469) 365-0068
Press Box Phone:	(214) 705-8738
Founded:	Charter Member (1996)
Home Field:	Pizza Hut Park
	Hunt Sports Group
HSG Chairman:	Clark K. Hunt
HSG President:	John Wagner
HSG Vice President:	Dan Hunt
President and CEO:	Doug Quinn
Technical Director:	John Ellinger
Head Coach:	Schellas Hyndman
Assistant Coaches: .	John Ellinger,
N	Marco Ferruzzi, Drew Keeshan

# **CREW VS. DALLAS**

	S HIS	ORY		
MLS Kegu Year	lar Season Overall	н	Α	(SO)
1996	1-2	0-1	1-1	1-1
1997	1-2	1-1	0-1	0-0
1998	0-2	0-1	0-1	0-0
1999	1-1	1-0	0-1	0-0
2000	1-2-1	1-0-1	0-2-0	_
2001	2-1-1	1-0-1	1-1-0	_
2002	0-1-1	0-0-1	0-1-0	
2003	2-0-1	1-0-1	1-0-0	
2004	1-0-2	1-0-1	0-0-1	
2005	1-1-0	1-0-0	0-1-0	
2006	2-0-0	1-0-0	1-0-0	
2007	0-2-0	0-1-0	0-1-0	
2008	2-0-0	1-0-0	1-0-0	
2009	1-1-0	1-0-0	0-1-0	
2010	0-0-2	0-0-1	0-0-1	
Totals	15-15-8	10-4-6	5-11-2	1-1

MLS Plo	yoffs			
Year	Overall	н	Α	(SO)
Never	Met			

U.S. Oper	1 Cup			
Year	Overall	H	Α	N
2005	0-1-0	0-1-0	0-0-0	0-0-0
Totals	0-1-0	0-1-0	0-0-0	0-0-0

## All-Time Regular Season Results

(CTR Fisted Like	it)		
Date	Result	Score	Site
5/5/96	L	0-1 (SO)	Α
7/31/96	L	1-2	Н
8/14/96	W	3-2 (SO)	Α
4/13/97	W	2-1	Н
7/13/97	L	1-2	Н
9/6/97	L	0-3	Α
3/29/98	L	1-2	Α
7/25/98	L	1-2	Н
4/24/99	L	0-2	Α
7/24/99	W	4-1	Н
4/29/00	L	1-2	Α
5/20/00	W	2-1	Н
6/7/00	L	2-3	Α
6/10/00	T	1-1	Н
5/12/01	L	0-4	Α
6/23/01	W	2-1	Α
7/7/01	T	2-2 (OT)	Н
8/15/01	W	3-0	Н
5/25/02	T	1-1 (2OT)	Н
6/29/02	L	0-1 (2OT)	Α
7/5/03	T	0-0 (2OT)	H

2011 CF ate	REW V		SITE	TIME (ET)		TV	
riday, Apri	11		Crew Stadium	7:30 p.m.		FSC	
Saturday, Ju	y 2		Pizza Hut Park	9 p.m.		ONN	
3/23/03	W	2-1	Α	All-Time Playof	Results		
/13/03	W	3-2	H	(CLB Listed First			
/1/04	T	0-0	H	Date	Result	Score	Site
7/10/04	T	0-0	Α	Never Met			
7/28/04	W	2-1	H				
3/20/05	W	1-0	H	All-Time U.S. O	en Cup R	esults	
0/5/05	L	1-2	Α	(CLB Listed First			
5/3/06	W	2-1	Α	Date	Result	Score	Site
/30/06	W	3-1	H	8/03/05	L	3-1 (OT)	H*
3/11/07	L	2-3	Α	* Jesse Ower			
0/6/07	L	1-3	H	3		(/	
3/16/08	W	2-1	H	All-Competition	s Composi	ite	
3/30/08	W	2-1	Α	Overall	Н	Α	N
/20/09	L	1-2	Α	15-16-8	10-5-6	5-11-2	0-0-0
3/15/09	W	2-0	H				
1/10/10	T	2-2	Α	Notes: Crew	home m	atches we	ere played at O
3/28/10	Т	0-0	Н		1996-9	98; The D	allas franchise v

TV
FSC
ONN

Date	Result	Score	Site
Never Met			
All-Time U.S.	Open Cup Re	esults	
(CLB Listed Fin			
Date	Result	Score	Site
0 /02 /05	L	3-1 (OT)	H*
0/03/03			

CKEW 42.	PALL	A) AL	T-IIIAI	EDIAL	131163			
		Crew				Dallas		
Category	- 1	2	OT	Total	1	2	OT	Total
Goals	25	27	0	52	17	35	1	53
Shots	233	274	3	510	230	309	7	546
Shots on Goal	98	112	0	210	95	128	3	226
Fouls	253	253	4	510	305	303	8	616
Offsides	44	45	1	90	50	44	2	96
Corner Kicks	101	107	2	210	77	117	1	195
Goals Scored in 15	Goals Scored in 15-Minute Intervals							
	1-15	16-30	31-45	46-60	61-75	76-90	OT	Total
CLB	5	10	10	3	13	11	0	52
DAL	6	4	7	8	7	20	1	53

# **ALL-TIME REGULAR-SEASON SERIES LEADERS**

	Crew	Dallas
Goals	7, Brian McBride	7, Jason Kreis
Assists	6, Schelotto/Cunningham	9, Jason Kreis
Shots	51, Brian McBride	69, Jason Kreis
Shots on Goal	25, Brian McBride	29, Jason Kreis
Fouls Committed	38, Brian Maisonneuve	35, Kreis/Pareja
Fouls Suffered	36, Kyle Martino	35, Oscar Parejo
Goalkeeping		
Wins	3, Busch/Hesmer	5, Dodd/Jorda
Losses	2, 5 players tied	4, Jordan/Sala
Shutouts	2, 3 players tied	3, Matt Jordan
Saves	32, Tom Presthus	43, Matt Jordan
Goals Allowed	10, William Hesmer	18, Matt Jordan

ALL-TIME REG	<b>JULAR-SEASON SERIES</b>	S GAME HIGHS
	Crew	Dallas
Goals	2, 3 players tied	2, Elliott/Thompson
Assists	2, 8 players tied	2, 4 players tied
Shots	9, McBride/Buddle	8, Kenny Cooper (8/16/08
Shots on Goal	4, 3 players tied	4, 4 players tied
Fouls Committed	5, 6 players tied	6, Graziani/Denilson
Fouls Suffered	7, 4 players tied	8, Brian Haynes (8/14/96)
Goalkeeping		
Saves	8, Tom Presthus (6/29/02)	9, Matt Jordan (4/24/99)
Goals Allowed	4, Tom Presthus (5/12/01)	4, Matt Jordan (7/24/99)

WORK HARD. PLAY HARDER.



# LOS ANGELES **GALAXY**

The Home Depot Center 18400 Avalon Blvd., Suite 200 Carson, CA 90746 Phone: (310) 630-2200 Fax: (310) 630-2250







QUICK FACTS

Media Relations:	
Patrick Donnelly	(310) 630-2214
Justin Pearson	(310) 630-2216
Jaime Cardenas	(310) 630-2215
Press Box Phone:	(310) 630-2288
Founded:Ch	
Home Field: Th	e Home Depot Center
Investor-Operator:	AEG
President, Business Operation	ns: Tom Payne
GM & Head Coach:	Bruce Arena
Associate Head Coach:	Dave Sarachan
Asst. Coach & Res. Team Hee	ad Coach:Curt Onalfo
Assistant Coaches:	Gregg Berhalter,
	lan Feuer

fear	Overall	н	Α	(SO)
1996	2-1	1-0	1-1	1-0
1997	2-1	1-0	1-1	0-0
1998	1-1	0-1	1-0	0-0
1999	2-0	1-0	1-0	2-0
2000	0-1-1	0-0-1	0-1-0	_
2001	1-0-1	0-0-1	1-0-0	_
2002	1-1-0	1-0-0	0-1-0	
2003	0-2-1	0-0-1	0-2-0	
2004	1-1-1	1-0-0	0-1-1	
2005	1-0-1	1-0-0	0-0-1	
2006	1-0-1	0-0-1	1-0-0	
2007	1-1-0	0-1-0	1-0-0	
2008	1-0-1	1-0-0	0-0-1	
2009	1-0-1	1-0-0	0-0-1	
2010	0-2-0	0-1-0	0-1-0	
Totals	15-11-8	8-3-4	7-8-4	3-0

Year	Overall	H	Α	(SO)
Never A	1et			

U.S. Open	Cup			
Year	Overall	H	Α	N
1999	1-0-0	0-0-0	1-0-0	0-0-0
2002	1-0-0	1-0-0	0-0-0	0-0-0
2007	0-1-0	0-1-0	0-0-0	0-0-0
Totals	2-1-0	1-1-0	1-0-0	0-0-0

## 2010 CREW VS. GALAXY

<b>DATE</b> Wednesday, July 20 Saturday, Sept. 24	SITE The Home Depot Center Crew Stadium
All-Time Regular Season Results	

(CLB Listed First)						
Date	Result	Score	Site			
5/26/96	L	2-3	Α			
8/4/96	W	2-1 (SO)	Α			
8/28/96	W	2-0	H			
5/25/97	L	0-1	Α			
8/2/97	W	2-1	Α			
8/30/97	W	2-0	H			
5/17/98	L	2-4	H			
8/29/98	W	3-0	Α			
4/8/99	W	2-1 (SO)	Α			
5/29/99	W	2-1 (SO)	H			
4/8/00	T	2-2	H			
7/4/00	L	0-1	Α			
6/2/01	T	1-1 (OT)	H			
7/4/01	W	2-0	Α			
7/27/02	L	1-2	Α			
8/14/02	W	3-2	H			
4/5/03	T	1-1 (2OT)	H			
7/30/03	L	1-2	Α			
8/9/03	L	1-3	Α			
4/24/04	L	0-2	Α			
8/14/04	T	0-0	Α			
9/4/04	W	3-1	H			
4/02/05	W	3-0	H			
5/25/05	T	0-0	Α			
4/22/06	W	1-0	Α			
7/22/06	T	1-1	H			
6/23/07	W	3-2	Α			
9/30/07	L	1-2	H			
6/21/08	T	3-3	Α			
10/4/08	W	1-0	H			
5/17/09	T	1-1	Α			
9/26/09	W	2-0	Н			
5/29/10	L	0-2	H			
9/11/10	L	1-3	Α			

# TIME (ET) TV 10:30 p.m. ONN 7:30 p.m. ONN

All-Time Playo (CLB Listed Fir Date Never Met		Score	Site
All-Time U.S. (CLB Listed Fir		Results	
Date	Result	Score	Site
8/11/99	W	3-1	A*
10/24/02	W	1-0	H
4/24/07	L	0-1	H
* Titan Stad	lium - Full	erton, CA	

All-Competitions Composite				
Overall	H	Α	N	
17-12-8	9-4-4	8-8-4	0-0-0	

Note: Crew home matches were played at Ohio Stadium from 1996-98.

### **CREW VS. LOS ANGELES ALL-TIME STATISTICS**

		CI	ew		LC	os Angei	es	
Category	1	2	OT	Total	1	2	OT	Total
Goals	19	29	0	48	14	29	0	43
Shots	193	219	4	416	205	246	4	455
Shots on Goal	90	89	- 1	180	78	99	2	179
Fouls	243	226	6	475	254	248	8	510
Offsides	48	55	0	103	45	36	0	81
Corner Kicks	0.4	Ω1	3	178	0.4	0.5	0	171

1-15 16-30 7 5 8 3 31-45 **OT** 0 0 46-60 Total 48 43

 ALL-TIME REGULAR-SEASON SERIES LEADERS

 Goals
 Crew
 Los Angeles
 7, Carlos Ruiz

 Assists
 5, Brion McBride
 7, Cobi Jones
 5, Cobi Jones

 Shots
 27, Brian McBride
 33, Cobi Jones

 Shots on Goal
 13, Edson Buddle
 14, Carlos Ruiz

 Fouls Committed
 34, Mike Clark
 23, Peter Vagenas

 Fouls Suffered
 30, Kyle Martino
 55, Cobi Jones

## Goalkeeping

7, Kevin Hartman 7, Kevin Hartman 5, Kevin Hartman 71, Kevin Hartman 22, Kevin Hartman 4, Jon Busch 3, Busch/Hesmer 3, Jon Busch 39, Jon Busch 12, William Hesmer Wins Losses Shutouts Saves Goals Allowed

### **ALL-TIME REGULAR-SEASON SERIES GAME HIGHS**

(rew
3, Ross Paule (9/4/04)
2, 5 players tied
7, Stern John (4/8/99)
4, Alex Pineda Chacon (8/9/03)
7, Mike Clark (4/8/00)
7, Cunningham/Martino Los Angeles
3, Martin Machon (5/17/98)
2, 3 players tied
8, Luis Hernandez (7/4/00)
5, Eduardo Hurtado (5/26/96)
7, Jose Vasquez (8/28/96)
7, Cobi Jones (8/30/97) Goals Assists Shots Shots on Goal Fouls Committed Fouls Suffered

### Goalkeeping

9, Tom Presthus (7/4/01) 4, Mark Dougherty (5/17/98) 8, Kevin Hartman (7/30/03) 3, 6 players tied Saves Goals Allowed

# **PORTLAND TIMBERS**

PGE Park 1844 SW Morrison Portland, OR 97205 Phone: (503) 553-5400 Fax: (503) 553-5405







### **OUICK FACTS**

QUICK FACIS	
Media Relations:	
Chris Metz	(503) 553-5433
Mark Kostic	(503) 553-5415
Rob Mores	(503) 553-5529
Press Box Phone:	TBD
Home Field:	PGE Park
Founded:	2010
Owner/President:	Merritt Paulson
COO:	Mike Golub
GM and Technical Dir	Gavin Wllkinson
Head Coach:	John Spencer
	Amos Magee,
	Trevor James, Adam Smith

## **2011 CREW VS. TIMBERS**

DATE	SITE	۱
Saturday, May 21	PGE	F
Saturday, July 23	Crew	,

TIME (ET) 11 p.m. 7:30 p.m.

# **CREW VS. PORTLAND**

LS Regular Season are Overall H A ever Met  LS Playoffs ar Overall H A ever Met  S. Open Cup ar Overall H A ever Met  L-Time Regular Season Results LB Listed First) te Result Score Site ever Met	
ever Met  LS Playoffs ar Overall H A  ever Met  S. Open Cup ar Overall H A  ever Met  I-Time Regular Season Results  LB Listed First) tre Result Score Sit	
LS Playoffs ar Overall H A ever Met  S. Open Cup ar Overall H A ever Met  I-Time Regular Season Results LE Listed First ) tte Result Score Sit	
ar Overall H A ever Met S. Open Cup ar Overall H A ever Met I-Time Regular Season Results IB Listed First) tre Result Score Sit	
ever Met  S. Open Cup ar Overall H A ever Met I-Time Regular Season Results LE Listed First) tte Result Score Sil	
S. Open Cup ar Overall H A ever Met I-Time Regular Season Results IB Listed First) te Result Score Sit	
ar Overall H A ever Met  I-Time Regular Season Results  LB Listed First) tte Result Score Sit	
ever Met I-Time Regular Season Results LB Listed First) tte Result Score Sit	
l-Time Regular Season Results LB Listed First) Ite Result Score Sit	N
LB Listed First) Ite Result Score Sit	
ite Result Score Sit	
ever Met	е
I-Time Playoff Results	
LB Listed First)	
ite Result Score Sit	е
ever Met	
I-Time U.S. Open Cup Results	
LB Listed First)	
ite Result Score Si	

All-Competitions Composite Overall H A Never Met

## 2011 MAJOR LEAGUE SOCCER

# **REAL SALT LAKE**

9256 S. State Street/One Rio Tinto Way Sandy, UT 84070 Phone: (801) 727-2701 Fax: (801) 727-1459







## QUICK FACTS

40.0	
Media Relations:	
	(801) 727-2717
John Koluder	(801) 727-2716
Press Box Phone:	(801) 727-2777
Founded:	2005
Home Field:	Rio Tinto Stadium
Investor-Operator:	SCP Worldwide
Chairman:	
President:	Bill Manning
Sr. VP & General Manage	r:Garth Lagerway
Head Coach:	Jason Kreis
Assistant Coaches:	Jeff Cassar,
	Miles Joseph, C.J. Brown

### **CREW VS. REAL SALT LAKE** SERIES HISTORY

MLS Regular Season						
Year	Overall	н	Α	N		
2005	2-0-0	1-0-0	1-0-0	0-0-0		
2006	1-1-0	0-1-0	1-0-0	0-0-0		
2007	1-0-1	1-0-0	0-0-1	0-0-0		
2008	1-1-0	1-0-0	0-1-0	0-0-0		
2009	1-1-0	1-0-0	0-1-0			
2010	1-1-0	1-0-0	0-1-0			
Totals	7-4-1	5-1-0	2-3-1	0-0-0		

# MLS Playoffs Year Overall H A N 2009 0-2-0 0-1-0 0-1-0 0-0-0

U.S. Oper	ı Cup			
Year	Overall	H	Α	N
2008	1-0-0	1-0-0	0-0-0	0-0-0

# All-Time Regular Season Results

(CLB Listed Fi	rst)		
Date	Result	Score	Site
5/21/05	W	2-0	Н
9/24/05	W	2-1	Α
5/6/06	W	1-0	Α
8/16/06	L	1-2	Н
4/14/07	T	0-0	Α
7/7/07	W	2-0	Н
7/12/08	L	0-2	Α
8/23/08	W	3-0	Н
4/2/09	L	1-4	Α
7/18/09	W	3-1	Н
4/24/10	W	1-0	H
8/14/10	L	0-2	L

# All-Time Playoff Results (CLB Listed First) Date Result Score 10/31/09 L 0-1 11/5/09 L 2-3 Site

All-Time U.S. Open Cup Results				
Date	Result	Score	Sit	
5/27/08	W	2-0	H	

# All-Competitions Composite Overall H A N 8-6-1 6-3-0 2-3-1 0-0-0

### 2011 CREW VS. REAL SALT LAKE

DATE	SITE	TIME (ET)	TV
Wednesday, June 8	Crew Stadium	7:30 p.m.	ONN
Saturday, July 30	Rio Tinto Stadium	9:30 p.m.	ONN

### **CREW VS. RSL ALL-TIME STATISTICS**

	Crew				Real Salt I	Lake	
1	2	OT	Total	1	2	OT	Total
11	5	0	16	4	8	0	12
68	64	0	132	78	97	0	175
31	25	0	56	27	36	0	63
70	61	0	131	78	72	0	150
14	11	0	25	18	10	0	28
38	23	0	61	19	39	0	58
	31 70 14	1 2 11 5 68 64 31 25 70 61 14 11	1 2 0T 11 5 0 68 64 0 31 25 0 70 61 0 14 11 0	1         2         OT         Total           11         5         0         16           68         64         0         132           31         25         0         56           70         61         0         131           14         11         0         25	1         2         OT         Total         1           11         5         0         16         4           68         64         0         132         78           31         25         0         56         27           70         61         0         131         78           14         11         0         25         18	$\begin{array}{cccccccccccccccccccccccccccccccccccc$	1         2         0T         Total         1         2         0T           11         5         0         16         4         8         0           68         64         0         132         78         97         0           31         25         0         56         27         36         0           70         61         0         131         78         72         0           14         11         0         25         18         10         0

Goals Scored in 15-Minute Intervals									
	1-15	16-30	31-45	46-60	61-75	76-90	OT	Total	
CLB	3	4	4	2	1	2	0	16	
RSL	3	1	0	1	3	4	0	12	

### **ALL-TIME REGULAR-SEASON SERIES LEADERS**

	Crew	Real Salt Lake
Goals	4, Jason Garey	4, Robbie Findley
Assists	2, 3 players tied	2, Clint Mathis
Shots	13, Eddie Gaven	17, Andy Williams
Shots on Goal	7, Jason Garey	6, Jeff Cunningham
Fouls Committed	16, Danny O'Rourke	12, Olave/Williams
Fouls Suffered	19, Guillermo Barros Schelotto	17, Andy Williams

Goalkeeping		
Wins	4. William Hesmer	3. Nick Rimando
Losses	3. William Hesmer	4. Nick Rimando
Shutouts	3. William Hesmer	3. Nick Rimando
Saves	20, William Hesmer	25, Nick Rimando
Goals Allowed	9, William Hesmer	10, Nick Rimando

S
e
indley (4/2/09)
this (4/2/09)
ningham(8/16/06)
s tied
irtial Kipre (7/7/07)
'illiams (twice)
nando (7/7/07)
nando (twice)

## **PLAYOFFS**

			Crew	Re	al Salt Lake			
Category	1	2	OT	Total	1	2	OT	Total
Goals	2	0	0	2	2	2	0	4
Shots	10	16	0	26	9	10	0	19
Shots on Goal	6	6	0	12	4	3	0	7
Fouls	11	10	0	21	16	18	0	34
Offsides	0	2	0	2	4	4	0	8
Corner Kicks	3	5	0	8	2	3	0	5

Goals Scored in 15-Minute Intervals									
	1-15	16-30	31-45	46-60	61-75	76-90	OT	Total	
CLB	0	1	1	0	0	0	0	2	
RSL	0	0	1	1	1	1	0	4	

### All-Time Postseason Series Game Highs

	Crew	Real Salt Lake
Points	4, Guillermo Barros Schelotto (11/5/09)	<ol> <li>Robbie Findley (11/5/09)</li> </ol>
Goals	2, Guillermo Barros Schelotto (11/5/09)	1, 3 players tied
Assists	1, Emmanuel Ekpo (11/5/09)	1. 4 players tied
Shots	4, Guillermo Barros Schelotto (11/5/09)	3, Andy Williams (11/5/09
Shots on Goal	3, Guillermo Barros Schelotto (11/5/09)	2, Andy Williams (11/5/09
Fouls Committed	3, Lenhart/O'Rourke	4, Morales/Olave
Fouls Suffered	5. Aleiandro Moreno (11/5/09)3. Olave	



# **SAN JOSE EARTHQUAKES**

451 El Camino Real, Suite 220 Santa Clara, CA 95050 Phone: (408) 556-7700 Fax: (408) 260-6802







## QUICK FACTS

Media Relations:	
Jed Mettee	(408) 556-7723
Frank Stranzl	(408) 556-7774
Press Box Phone:	(408) 554-5107
Founded:	Charter Member (1996);
	Rejoined in 2008
Home Field:	Buck Shaw Stadium
Investor-Operator:	Lew Wolff
President:	David Kaval
General Manager of Socci	er Operations:John Doyle
Head Coach:	Frank Yallop
Assistant Coach:	lan Russell,
	Jason Batty, Mark Watson

# **CREW VS. SAN JOSE**

SEKII	F2 HI21	OKY		
MLS Regu	lar Season			
Year	Overall	Н	Α	(SO)
1996	1-2	1-1	0-1	0-1
1997	2-1	1-0	1-1	1-1
1998	1-1	1-0	0-1	0-1
1999	2-0	1-0	1-0	1-0
2000	3-1-0	2-0-0	1-1-0	
2001	1-0-1	1-0-0	0-0-1	
2002	2-2-0	2-0-0	0-2-0	
2003	1-2-0	1-0-0	0-2-0	
2004	2-0-0	1-0-0	1-0-0	
2005	0-2-0	0-1-0	0-1-0	
2008	1-1-0	0-1-0	1-0-0	
2009	2-0-0	1-0-0	1-0-0	
2010	0-0-2	0-0-1	0-0-1	
Totals	18-12-3	12-3-1	6-9-2	2-3-0

MLS Play	offs			
Year	Overall	H	Α	(SO)
2001	0-2-0	0-1-0	0-1-0	
2002	2-0-0	1-0-0	1-0-0	
Totals	2-2-0	1-1-0	1-1-0	

### 2011 CREW VS. SAN JOSE

DATE	SITE
Saturday, May 14	Buck Shaw Stadium
Saturday, July 16	Crew Stadium

	All-Time Requ	 
I TOTOL ITIOI	Never Met	

U.S. Open Cup Year Overall

(CLB Listed Fire	st)		
Date	Result	Score	Site
6/1/96	L	2-3 (SO)	Α
7/20/96	L	3-4	H
8/18/96	W	2-0	H
4/19/97	W	2-1 (SO)	H
5/3/97	W	3-1	Α
8/9/97	L	1-2 (SO)	Α
5/30/98	W	4-1	H
7/3/98	L	1-2 (SO)	Α
5/9/99	W	2-1	Α
6/30/99	W	4-3 (SO)	H
3/25/00	W	2-1 (OT)	H
7/1/00	W	2-1	H
8/2/00	W	2-1	Α
9/1/00	L	0-3	Α
7/21/01	W	2-1	H
8/11/01	T	2-2 (OT)	Α
5/4/02	L	2-3	Α
5/18/02	W	2-0	H
6/15/02	W	2-1	H
9/7/02	L	3-4 (OT)	Α
5/17/03	L	3-4	Α
6/7/03	W	1-0	H
6/21/03	L	1-2	Α
5/29/04	W	1-0	H
9/8/04	W	1-0	Α
7/9/05	L	1-2	H
8/6/05	L	1-2	Α
5/10/08	W	3-2	Α
6/7/08	L	0-2	H
5/27/09	W	2-1	H
8/8/09	W	3-0	Α
6/2/10	T	2-2	Α
10/2/10	T	0.0	

TIME (ET)	TV
10:30 p.m.	ONN
7:30 n m	ONN

All-T	ime F	lay	off	Res	ul
(CIR	Lieto	d Ein		١	

Date	Result	Score	Site
9/22/01	L	1-3	H
9/26/01	L	0-3	Α
9/25/02	W	2-1	A
9/28/02	W	2-1	H

(CLB Listed Fire	st)		
Date	Result	Score	Site
Never Met			

## All-Competitions Composite

Overall	H i	Α	N
20-14-1	13-4-0	7-10-1	0-0-0

**Notes:** Crew home matches were played at Ohio Stadium from 1996-98; The San Jose franchise was known as the Clash from 1996-99; Team moved to Houston after the 2005 season; Returned as expansion team in 2008 with history/records intact.

### **CREW VS. SAN JOSE ALL-TIME STATISTICS**

Category	1	2	OT	Total	1	2	OT	Total
Goals	21	38	1	60	23	25	1	49
Shots	195	218	5	418	210	216	- 1	427
Shots on Goal	76	107	2	185	84	104	0	188
Fouls	228	251	3	482	262	220	5	487
Offsides	36	50	0	86	43	40	0	83
Corner Kicks	102	87	- 1	190	111	92	1	204

Goals Scored in 15-Minute Intervals

	1-15	16-30	31-45	46-60	61-75	76-90	OT	Total
CLB	3	8	10	9	11	18	1	60
SJ	8	7	8	9	5	11	1	49

## **ALL-TIME REGULAR-SEASON SERIES LEADERS**

Crew
10, Jeff Cunningham
6, Jeff Cunningham
49, Jeff Cunningham
21, Brian McBride
30, Mike Clark Sun Jose
7, Ronald Cerritos
6, Monny Lagos
27, Ronald Cerritos
16, Ronald Cerritos
26, John Doyle
45, Richard Mulrooney Goals Goals Assists Shots Shots on Goal Fouls Committed Fouls Suffered 44, Brian McBride

Goalkeeping

6, Mark Dougherty 2, 4 players tied 3, Jon Busch 25, Busch/Presthus 9, Tom Presthus 4, Cannon/Onstad 11, Joe Cannon 2, Joe Cannon 69, Joe Cannon 34, Joe Cannon Saves Goals Allowed

### **ALL-TIME REGULAR-SEASON SERIES GAME HIGHS**

San Jose San Jose 2, 3 players tied 2, 7 players tied 7, Ronald Cerritos (6/30/99) 5, Ronald Cerritos (6/30/99) 5, 11 players tied 7, Brian Mullen (7/9/05) Crew
3, Stern John (5/30/98)
2, Cunningham/Moisonneuve
8, Stern John (5/30/98)
4, 4 players fied
6, Brian McBride (9/7/02)
6, 3 players fied Assists
Shots
Shots on Goal
Fouls Committed
Fouls Suffered

Goalkeeping

11, Joe Cannon (9/1/00) 4, Andy Kirk (5/30/98) 9, Tom Presthus (7/21/01) 4, 3 players tied Saves Goals Allowed

### **PLAYOFFS**

		crew			E(	irinquake	5	
Category	1	2	OT	Total	1	2	OT	Total
Goals	18	29	1	48	17	20	1	38
Goals	1	4	0	5	4	4	0	8
Shots	16	31	0	47	20	24	0	44
Shots on Goal	7	16	0	23	12	16	0	28
Fouls	32	36	0	68	37	27	0	64
Offsides	9	8	0	17	13	4	0	17
Corner Kicks	9	17	0	26	8	12	0	20

	1-15	16-30	31-45	46-60	61-75	76-90	OT	Total
CLB	0	0	1	2	0	2	0	5
SJ	2	0	2	2	1	1	0	8

## **ALL-TIME POSTSEASON SERIES GAME HIGHS**

Earthquakes
4, Landon Donovan (9/22/01)
2, Landon Donovan (9/22/01)
2, Agogo/Barrett
3, 4 players fied
3, Landon Donovan (twice)
4, 4 players fied
8, Landon Donovan (9/26/01) Crew
3, Buddle/Garcia
1, 5 players tied
2, Jeff Cunningham (twice) Points Goals Assists Shots 4, 3 players tied
3, 3 players tied
5, Mike Lapper (9/26/01)
5, Cunningham/Oughton Shots on Goal Fouls Committed Fouls Suffered

Goalkeeping

8, Jon Busch (9/25/02) 3, Tom Presthus (twice) 7, Joe Cannon (9/28/02) 2, Joe Cannon (twice) Saves Goals Allowed



# SEATTLE **SOUNDERS FC**

Virginia Mason Athletic Center 12 Seahawks Way Renton, WA 98056 Phone: (425) 203-8000 Fax: (425) 203-8040







## QUICK FACTS

Media Relations:	
Frank McDonald	(425) 203-8310
Suzanne Lavender	(425) 203-8024
Michael Ferris	
Jeff Garza	
Press Box Phone:(206)	
Founded:	
Home Field:	Qwest Field
Investor-Operator:	loe Roth.
Adrian Hanauer, Paul A	
Chief Executive Officer:	
Chief Operating Officer:	
Technical Director:	
Head Coach:	
Assistant Coach:	
Ezra Hendrid	

# CREW VS. SEATTLE

			_	
SERI	ES HIST	ORY		
	ular Season	• • • • • • • • • • • • • • • • • • • •		
Year	Overall	н	Α	(SO)
2009	0-1-1	0-1-0	0-0-1	
2010	0-1-1	0-1-0	0-0-1	
Totals	0-2-2	0-2-0	0-0-2	
MLS Play	offs			
Year	Overall	Н	Α	(SO)
Never I	Met			
U.S. Ope	n Cup			
Year	Overall	Н	Α	N
2010	0-1-0	0-0-0	0-1-0	

All-Time Regular Season Results (CLB Listed First)				
Date	Result	Score	Site	
5/30/09	T	1-1	Α	
10/3/09	L	0-1	Н	

Date	Result	Score	Site
5/30/09	T	1-1	Α
10/3/09	L	0-1	H
5/1/10	T	1-1	Α
9/18/10	L	0-4	Н
All-Time Pla (CLB Listed F	irst)		
Date	Result	Score	Site

(CLB Listed First)					
Date	Result	Score	Sit		
10/5/10	L	1-2	Α		

All-Competitions Composite						
Overall	H	Α	N			
0-3-2	0-2-0	0-1-2	0-0-0			

2011	CREW	VC	CEATI	ПЕ
2011	CIVEAA	4 J.	JEMII	

ZUII CREW V3	. JEAIILE		
DATE	SITE	TIME (ET)	TV
Saturday, May 14	Buck Shaw Stadium	10:30 p.m.	ONN
Saturday, July 16	Crew Stadium	7:30 p.m.	ONN

### **CREW VS. SEATTLE ALL-TIME STATISTICS**

		Crew				Seattle		
Category	1	2	OT	Total	1	2	OT	Total
Goals	2	0	0	2	5	2	0	7
Shots	20	28	0	48	24	25	0	49
Shots on Goal	6	10	0	16	12	3	0	15
Fouls	27	30	0	57	29	23	0	52
Offsides	3	4	0	7	8	4	0	12
Corner Kicks	7	11	0	18	10	14	0	24

Goals Scored in 15-Minute Intervals								
	1-15	16-30	31-45	46-60	61-75	76-90	OT	Total
CLB	1	0	1	0	0	0	0	2
SFA	2	0	3	1	1	0	0	7

## All-Time Regular-Season Series Leaders

	Crew	Seattle
Goals	1, Lenhart/Moreno	3, Blaise Nkufo
Assists	1, 4 players tied	2, Freddie Ljungberg
Shots	10, Guillermo Barros Schelotto	18, Fredy Montero
Shots on Goal	5, Eddie Gaven	4, Blaise Nkufo
Fouls Committed	8, Danny O'Rourke	10, Jhon Kennedy Hurtado
Fouls Suffered	12, Eddie Gaven	11, Freddie Ljungberg
Goalkeeping		
Wins	0	2, Kasey Keller

Losses	2, William Hesmer	0
Shutouts	0	2, Kasey Keller
Saves	7, William Hesmer	13, Kasey Kelle
Goals Allowed	6, William Hesmer	2, Kasey Keller

## **ALL-TIME REGULAR-SEASON SERIES GAME HIGHS**

	Crew	Seattle
Goals	1, Lenhart/Moreno	3, Blaise Nkufo (9/18/10)
Assists	1, 4 players tied	1, 4 players tied
Shots	6, Eddie Gaven (9/18/10)	6, Fredy Montero (twice)
Shots on Goal	4, Eddie Gaven (9/18/10)	4, Blaise Nkufo (9/18/10)
Fouls Committed	4, Ekpo/Zayner	4, Jhon Kennedy Hurtado (10/3/0
Fouls Suffered	5, Eddie Gaven (9/18/10)	5, Freddie Ljungberg (5/30/09)
Goalkeeping		
Saves	4, William Hesmer (9/18/10)	5, Kasey Keller (9/18/10)
Goals Allowed	4, William Hesmer (9/18/10)	1, Kasey Keller (twice)

## 2011 MAJOR LEAGUE SOCCER

# **VANCOUVER WHITECAPS**

550-375 Water Street Vancouver, BC V6B 5C6 Phone: (604) 669-9283 Fax: (604) 684-5173







## **QUICK FACTS**

Media Relations:	
Nathan Vanstone	(604) 629-2251
Press Box Phone:	TBD
Home Field:	BC Place Stadium
Founded:	2010
CEO:	Paul Barber
President:	Bob Lenarduzzi
COO:	Rachel Lewis
Head Coach:	Teitur Thordarson
Assistant Coaches:	Colin Miller,
	Dennis Hamlett

Saturday, April 30	Crew Stadiu
Wednesday, July 6	Empire Stad
rreamosaay, sory o	Empire orde

## 7:30 p.m. 10:00 p.m. TV ONN ONN

CREW '	VS. VA	NCOU	VER	}
<b>SERIES</b>	HISTO	RY		
MLS Regular				
Year (		н	Α	
Never Met				
MLS Playoffs				
Year (		H	Α	
Never Met				
U.S. Open Cu	р			
Year (	Overall	H	Α	N
Never Met				
All-Time Reg (CLB Listed F		Results		
Date	Result	Score	Si	te
Never Met				
All-Time Play				
(CLB Listed F				
Date	Result	Score	S	ite
Never Met				
All-Time U.S.		Results		
(CLB Listed F				
Date	Result	Score	S	ite
Never Met				

All-Competitions Composite
Overall H A
Never Met








You are the controller.







# MEDIA INFORMATION

### **COLUMBUS CREW**

Columbus Crew Stadium One Black & Gold Blvd. Columbus, OH 43211 Press Box Phone: 447-4289 Press Box Fax: 447-4112

Senior Director of Communications and Community Relations Direct: (614) 447-4190 Cell: (614) 989-3500 DStephany@TheCrew.com

### MARCO ROSA

cations Manager Direct: (614) 447-4176 Cell: (919) 349-0491 MRosa@TheCrew.com

### **CREDENTIALS**

CREDENTIALS

Requests for credentials can be mailed, faxed or emailed to Dave Stephany (Mail: Columbus Crew, One
Black & Gold Blvd., Columbus, OH 43211; Fax: (614)
447-4109; or e-mail: D5tephany@The-Crew.com).
Requests should be made at least 48 hours prior to
the day of the game. Credentials may be picked up
during the week at the Crew's administrative offices at
Crew Stadium, or prior to the game at Media Will Call,
which is located at Gate 8 in the northwest corner of
the stadium. All credentials are intended for working
media only and are not transferable. media only and are not transferable.

Media are asked to enter Crew Stadium from the north, off Hudson and Silver Drive. From there, they will be permitted to park free of charge by showing their valid credential or giving their name to the parking attendant (when picking up a single-game credential at Gate 8).

### PRESS BOX AND ACCESS

The main press box is located on the upper concourse near Crew Stadium's northeast corner. Broadcast booths are located on the stadium's west side at midfield of the upper concourse.

### WIRELESS INTERNET ACCESS **AND PHONE LINES**

The press box is equiped with win as well as multiple phone lines.

### **LIVE TELEVISION TRUCKS**

Any television crews wishing to do live shots from Crew Stadium should park behind the north end of the stadium and enter the facility through Gate 8 in the northwest corner, just south of the locker rooms. No TV crew is permitted to park in any of Crew Stadium's paved parking lots without a parking pass. Violators will be towed.

### **FOOD AND BEVERAGES**

Food and beverages are provided specifically for working media in the main press box prior to the game. To ensure that food remains available for working media, friends and families are not welcome to eat

### **POST-GAME PROCEDURE**

After the completion of the game, both coaches will typically be brought into the media room (next to the home locker room) for postgame comments. The opposing coach will be available first, followed by Crew head coach Robert Warzycha. The locker rooms are open to the media 15 minutes after the completion of the game by order of MLS Commissioner Don Garber. Any other interview requirest should be made through Any other interview requests should be made through the Crew communications department.

### **PHOTOGRAPHERS**

Photographers must wear a photocredential at all times. In accordance with FIFA regulations (world soccer's governing body), photographers are permitted to shoot only behind the field boards in either the north or south ends at field level. Photographers can also shoot from the upper concourse of Crew Stadium. As a courtest of nas photographers can be also courtest of nas photographers can be also. courtesy to fans, photographers are asked to kneel or

sit on the benches provided when shooting. Only team and legitimate media photographers are permitted to shoot Columbus Crew games. Freelance photographers will not be issued credentials unless granted special approval by the Crew Communications department. Copyrights on all photos will be the property of the Columbus Crew and Major League Soccer.

Training typically takes place at 11 a.m. at the Crew Training Center at Obetz, but practice time and loca-tion is always tentative and subject to change. Please confirm with the Crew Communications department prior to the training session you wish to attend.

(708) 496-6891

All interviews with coaches or players should be set up through the Crew Communications department.

# PRESS BOX CONTACTS

### **MAJOR LEAGUE SOCCER**

Dan Courtemanche.	(212) 450-1225
Will Kuhns	
Marisabel Munoz	(212) 450-1262
Sean Dennison	(212) 450-1233
Lauren Brophy	(212) 450-1227
Rick Lawes	
Gabe Gabor	(917) 364-2755
Susan Marschall	(212) 450-1292
Irene Gutierrez	(212) 450-1222

	(212) 450-1292
	(212) 450-1222
EASTERN CONFERENCE	
CHICAGO FIRE	
Brendan Hannan	(708) 496-6725

COLUMBUS CREW		
Dave Stephany	(614)	447-4190
Marco Rosa	(614)	447-4176
Press Box	(614)	447-4289

TTESS DOX	(014) 447-4207
D.C. UNITED	
Kyle Sheldon	(202) 587-5450
	(202) 587-5429
	(202) 547-0927
	(202) 047 0727

HOUSTON DYNAMO	
Lester Gretsch	(713) 276-7522
Jonathan Yardley	
Press Box	

NEW ENGLAND REVOLUTION	
Lizz Summers	(508) 549-0496
Alex Kantor	
Missy Wade	
Press Box	

NEW LOKK KED ROTT?	
Jurgen Mainka	(973) 268-7247
Ernesto Motta	
Robert Sierra	
Brian Tsao	
Michael Antonaccio	
Press Box	

TBD
(610) 497-6287
(610) 497-8186
(610) 497-8187
TBD
10121 207 2405

31 OKTINO KC	
Rob Thomson	. (913) 387-3405
Dave Borchardt	
Kurt Austin	
Kyle Rogers	
Press Box	
	. ( )

### **CREW MEDIA INFORMATION**

### TORONTO FC (416) 815-5400, x 5375 (416) 815-5400, x 5399 ......(416) 263-5863 Press Box.. **WESTERN CONFERENCE** CHIVAS USA Eduard Cauich . David Lindholm .(310) 630-4554 .(310) 630-4552 .(310) 630-2288 COLORADO RAPIDS (303) 727-3508 (303) 727-3555 Jason Gilham . Press Box ...... Leigh Anne Gullett. Jason Minnick...... (469) 365-0068 (214) 705-8738 LOS ANGELES GALAXY Patrick Donnelly Justin Pearson.... Jaime Cardenas (310) 630-2214 (310) 630-2214 (310) 630-2215 (310) 630-2288 Press Box... PORTLAND TIMBERS .(503) 553-5433 .(503) 553-5415 .(503) 553-5529 .(503) 553-5503 Chris Metz.. Marc Kostic. Rob Morse Press Box.. REAL SALT LAKE (801) 924-8583 (801) 924-8584 (801) 727-2777 Trey Fitz-Gerald. John Koluder.... Press Box.... SAN JOSE EARTHQUAKES Jed Mettee.... Frank Stranzl.. (408) 00556-7774 SEATTLE SOUNDERS FC Frank MacDonald... Suzanne Lavender . Press Box..... ......(425) 203-8310 .....(425) 203-8024 ..(206) 381-7236, 7237 VANCOUVER WHITECAPS FC Nathan Vanstone . Press Box..... (604) 629-2251

# THE CREW ON THE ROAD

## **EASTERN CONFERENCE**

COLUMBUS CREW Hyatt on Capitol Square 75 E. State Street Columbus, OH 43215 (614) 228-1234

### CHICAGO FIRE

P.C. UNITED

Renaissance M Street Hotel
1143 New Hampshire Ave., NW
Washington, DC 20037
(202) 775-0800

### **HOUSTON DYNAMO**

Hyatt Regency Houston 1200 Louisiana Street Houston, TX 77002 (713) 654-1234

### NEW ENGLAND REVOLUTION

Renaissance Hotel at Patriot Place 28 Patriot Place Foxborough, MA 02035 (508) 543-5500

### NEW YORK RED BULLS

W Hotel Hoboken 225 River Street Hoboken, NJ 07030 (201) 253-2400

PHILADELPHIA UNION
Hyatt Regency at Penn's Landing
201 South Columbus Blvd. Philadelphia, PA 19106 (215) 928-1234

### KANSAS CITY WIZARDS

Hyatt Regency Crown Center 2345 McGee Street Kansas City, MO 64108 (816) 421-1234

TORONTO FC
Renaissance Toronto Hotel
1 Blue Jays Way
Toronto, ON M5V 1J4
(416) 341-7100

## **WESTERN CONFERENCE**

CHIVAS USA
Torrance Marriott South Bay
3635 Fashion Way
Torrance, CA 90503
(310) 316-3636

### COLORADO RAPIDS

Denver Marriott City Center 1701 California Street Denver, CO 80202 (800) 228-9290

### FC DALLAS

Embassy Suites 7600 John Q. Hammons Dr. Frisco, TX 75034 (972) 712-7200

LOS ANGELES GALAXY
Torrance Marriott South Bay
3635 Fashion Way
Torrance, CA 90503
(310) 316-3636

### PORTLAND TIMBERS

The Nines 525 SW Morrison Portland, OR 97204 (877) 229-9995/(503) 222-9996

## REAL SALT LAKE

Sheraton Salt Lake City 150 W 500 South Salt Lake City, UT 84101 (801) 401-2000

### San Jose Earthquakes

The Fairmont San Jose 170 S. Market Street San Jose, CA 95113 (408) 998-1900

## SEATTLE SOUNDERS FC

Hyatt at Olive 8 1635 8th Avenue Seattle, WA 98101 (206) 695-1234

VANCOUVER WHITECAPS FC TBD



# **LOCAL MEDIA CONTACTS**

PRINT	OFFICE
The Columbus dispatch	461-8522
34 S. Third St., Columbus, OH 43215	
Ray Stein, Sports Editor; Shawn Mitchell, Beat Writer	
associated press	885-2727
1103 Schrock Rd., Columbus, OH 43229	
Rusty Miller, Sports Editor THE DAILY REPORTER	228 6307
580 S. High St., Columbus, OH 43215	220-0377
Cindy Ludlow, Editor	
suburban news PUBLICATIONS	
5257 Sinclair Rd., Columbus, OH 43229	
Joe Meyer, Editor; John Hulkenberg, Sports Editor	(740) 000 (000
THIS WEEK NEWSPAPERS	(/40) 888-6000
Ben Cason, Editor; Lee Cochran, Sports Editor	
BUSINESS FIRST	
303 W. Nationwide Blvd., Columbus, OH 43215	
Dominic Cappa, Editor; Jeff Bell, Beat Writer	
THE other paper	847-3800
5255 Sinclair Rd., Columbus, OH 43229 Eric Lyttle, Editor	
THE LANTERN (Ohio State student newspaper),	292-5721
242 W. 18 Ave., Rm. 271, Columbus, OH 43210	
COLUMBUS POST	224-6723
770 E Main St., Columbus, OH 43205	
Ray Thornton, Director of Operations	204 2102
Call & Post	224-8123
Christina Dunlap, Managing Editor	
COLUMBUS MONTHLY	
5255 Sinclair Rd., PO Box 29913, Columbus, OH 43229	
Ray Paprocki, Editor	
C—THE COLUMBUS MAGAZINE	
476 S. Front St., Columbus, OH 43215 Jason Ohlson, Editor	
COLUMBUS ALIVE	221-2449
34 S. Third St., Columbus, OH 43215	221-2447
Brian Lindamood, Managing Editor; Chris DeVille, "Crew Cuts"	
COLUMBUS CEO	
5222 Sinclair Rd., Columbus, OH 43229	
Julanne Hochbach, Managing Editor SBN COLUMBUS	227 4460
300 B E. Main St., Ste. 254, Columbus, OH 43209	25/-4407
Kelly Tomkeis, Editor	
FRONTERAS DE LA NOTICIA (Spanish)	461-5000
34 S. Third St., Columbus, OH 43215	
Anahi Vinazza-Moore, Editorial Coordinator	001.004/
TheCrew.com	291-8846
Cruig Meiz, Bedi Willel	
TELEVISION	OFFICE
OHIO NEWS NETWORK (ONN)	200.2400
770 Twin Rivers Dr., Columbus, OH 43216	
Beau Bishop	
WBNS, Ch. 10 (CBS)	
770 Twin Rivers Dr., Columbus, OH 43216	
Paul Spohn, Sports Director; Dom Tiberi, Dan Fronzcak	2/2 5555
WCMH, Ch. 4 (NBC)	203-3333
Jerod Smalley, Sports Director; Matt Barnes	
WSYX, Ch. 6 (ABC) / WTTE, CH. 28 (FOX)	481-6641
1261 Dublin Rd., Columbus, OH 43216	
Clay Hall, Sports Director	
WCPX, TV 48 Azteca America	759-9279
611 East Weber Road, Columbus, OH 43211 Luis Orozco, Station Manager	
WOSU-TV 34	292,0478
2400 Olentangy River Rd., Columbus, OH 42310	272-70/0
WWHO, The CW	
1160 Dublin Road, Suite 500, Columbus, OH 43215	
Lance Carwile, Program Director	110.717.0000
FOX SPORTS NET	
Kent Walsh, Program Director	

# CREW MEDIA INFORMATION

RADIO	OFFICE
WTVN (610 AM), English Broadcast Partner	
2323 W. 5th Ave., Suite 200, Columbus, OH 43204	
Matt McCoy, Sports Director; Larry Larson	
WVKO (La Mega 103.1 FM), Spanish Broadcast Partner	
74 S. 4th St., Columbus, OH 43215	
WAZU (107.1 FM)	227-9696
Two Nationwide Blvd., 10th Floor, Columbus, OH 43215	
The Fan (WBNS 1460 AM / 97.1 FM)	
605 S. Front St., Suite 300, Columbus, OH 43215	
The Brew @ 105.7 (WBWR)	
2323 W. 5th Ave., Suite 200, Columbus, OH 43204 WCKX (107.5 FM), 350 E. 1st Ave., Columbus, OH 43201	4071444
WCOL (92.3 FM)	
WCVO (104.9 FM)	055 0171
La Que Buena (WDLR 1550-AM)	216-7768
845 East Broad Street, Columbus, OH 43205	
WHOK (95.5 FM)	227-9696
Two Nationwide Blvd., 10th Floor, Columbus, OH 43215	
WJYD (106.3 FM), 1500 W. 3rd Ave., Columbus, OH 43212	
WJZA (103.5 FM)	
4401 Carriage Hill Ln., Columbus, OH 43220	
WODB (104.3 FM)	451-2191
4401 Carriage Hill Ln., Columbus, OH 43220	
WLVQ (96.3 FM)	227-9696
Two Nationwide Blvd., 10th Floor, Columbus, OH 43215	
WLZT [93.3 FM]	487-3531
2323 W. 5th Ave., Suite 200, Columbus, OH 43204	401 7000
WMNI (920 AM), 1458 Dublin Rd., Columbus, OH 43215	481-/800
WNCI (97.9 FM)	487-3531
2323 W. 3th Ave., Suite 200, Columbus, OH 43204 WVMX (107.9 FM),	451 2101
4401 Carriage Hill Ln., Columbus, OH 43220 WRFD (880 AM)	885 0880
8101 NL High St. Columbus, OH 43235	
WRKZ (99.7 FM)	481-7800
1458 Dublin Rd., Columbus, OH 43215	
WRXS (106.7 FM)	486-6101
2323 W. 5th Ave., Suite 200, Columbus, OH 43204	
WSNY (94.7 FM),	451-2191
4401 Carriage Hill Ln., Columbus, OH 43220	
WTDA (103.9 FM)	481-7800
1458 Dublin Rd., Columbus, OH 43215	
Mark "The Shark" Howell	
WVKO (1580 AM, Spanish), 513 E. Rich St., Columbus, OH 43215	
WWCD (101.1 FM), 503 S. Front St., Columbus, OH 43215	
WXMG (98.9 FM), 1500 W. 3rd Ave., Columbus, OH 43212	
WYTS (1230 AM)	487-2559
2323 W. 5th Ave., Suite 200, Columbus, OH 43204	

PLEASE NOTE: All telephone and FAX numbers are within the 614 area code unless otherwise listed.

CREW

# **2011 COLUMBUS CREW SCHEDULE**

Date	Day	Opponent	Time (ET)	TV
3/19	Sat.	D.C. United*	7:30 p.m.	ONN
3/26	Sat.	NEW YORK RED BULLS*	4 p.m.	ONN
4/1	Fri.	FC DALLAS	7:30 p.m.	FSC
4/9	Sat.	Chivas USA	10:30 p.m.	ONN
4/16	Sat.	SPORTING KANSAS CITY*	7:30 p.m.	ONN
4/23	Sat.	Toronto FC*	4 p.m.	ONN
4/30	Sat.	VANCOUVER WHITECAPS FC	7:30 p.m.	ONN
5/7	Sat.	SEATTLE SOUNDERS FC	7:30 p.m.	ONN
5/14	Sat.	San Jose Earthquakes	10:30 p.m.	ONN
5/21	Sat.	Portland Timbers	11 p.m.	ONN
5/28	Sat.	CHIVAS USA	7:30 p.m.	ONN
6/4	Sat.	New York Red Bulls*	7:30 p.m.	ONN
6/8	Wed.	REAL SALT LAKE	7:30 p.m.	ONN
6/12	Sun.	CHICAGO FIRE*	4 p.m.	ONN
6/18	Sat.	Houston Dynamo*	8:30 p.m.	ONN
6/26	Sun.	COLORADO RAPIDS	8 p.m.	ONN
7/2	Sat.	FC Dallas	9 p.m.	ONN
7/6	Wed.	Vancouver Whitecaps FC	10 p.m.	ONN
7/16	Sat.	SAN JOSE EARTHQUAKES	7:30 p.m.	ONN
7/20	Wed.	LA Galaxy	10:30 p.m.	ONN
7/23	Sat.	PORTLAND TIMBERS	8 p.m.	ONN
7/30	Sat.	Real Salt Lake	9 p.m.	ONN
8/5	Fri.	Colorado Rapids	9:30 p.m.	FSC
8/13	Sat.	NEW ENGLAND REVOLUTION*	7:30 p.m.	ONN
8/20	Sat.	PHILADELPHIA UNION*	7:30 p.m.	ONN
8/27	Sat.	Seattle Sounders FC	4 p.m.	ONN
9/10	Sat.	TORONTO FC*	7:30 p.m.	ONN
9/14	Wed.	HOUSTON DYNAMO*	7:30 p.m.	ONN
9/17	Sat.	Philadelphia Union*	7:30 p.m.	ONN
9/24	Sat.	LA GALAXY	7:30 p.m.	ONN
9/28	Wed.	Sporting Kansas City*	8:30 p.m.	ONN
10/2	Sun.	D.C. UNITED*	4 p.m.	ONN
10/15	Sat.	New England Revolution*	7:30 p.m.	ONN
10/22	Sat.	Chicago Fire*	8:30 p.m.	ONN

HOME GAMES IN BOLD CAPS

\* Eastern Conference Opponent
Eastern Times listed; Schedule is Subject to Change

# **2011 CREW TICKET PRICES**



Advance	Day of Game	
\$45	\$48	
\$29	\$32	
\$26	\$29	
\$24	\$27	



adidassoccer.com

Official athletic sponsor & licensed product supplier to Major League Soccer