



Amway

GLOBAL

2009 EARTHQUAKES MEDIA GUIDE



2009 SAN JOSE EARTHQUAKES SEASON SCHEDULE

Date	Opponent	Time	TV	Radio
Saturday, March 21 Saturday, March 28	NEW ENGLAND REVOLUTION HOUSTON DYNAMO	7:30 p.m. 7:30 p.m.	CSNCAL CSNCAL	KDOW KDOW
Sunday, April 5 Saturday, April 11 Saturday, April 18 Saturday, April 25	at Kansas City Wizards CHICAGO FIRE LOS ANGELES GALAXY # at Seattle Sounders FC	12 p.m. 1 p.m. 7:30 p.m. 7:30 p.m.	CSNCAL TELE/CSNCAL CSNCAL CSNCAL	KDOW KDOW KDOW
Saturday, May 2 Friday, May 8 Saturday, May 23 Wednesday, May 27 Saturday, May 30	chivas usa at New York Red Bulls at Houston Dynamo at Columbus Crew REAL SALT LAKE	7:30 p.m. 4:30 p.m. 5:30 p.m. 4:30 p.m. 7:30 p.m.	CSN+ TBD CSN+ TBD CSN+	KDOW KDOW KDOW KDOW
Sunday, June 7 Saturday, June 13 Saturday, June 20	at FC Dallas at Seattle Sounders FC LOS ANGELES GALAXY#	12 p.m. 7:30 p.m. 1 p.m.	TELE CSNCAL ESPN2/Deportes	KDOW KDOW KDOW
Saturday, July 4 Saturday, July 11 Saturday, July 18 Saturday, July 25	at Real Salt Lake TORONTO FC at Chicago Fire D.C. United	6 p.m. 7:30 p.m. 5:30 p.m. 7:30 p.m.	TBD CSNCAL CSN+ FSC	KDOW KDOW KDOW
Sunday, Aug. 2 Saturday, Aug. 8 Saturday, Aug. 22 Saturday, Aug. 29	SEATTLE SOUNDERS FC COLUMBUS CREW KANSAS CITY WIZARDS at New England Revolution	12 p.m. 7:30 p.m. 7:30 p.m. 4:30 p.m.	TELE/CSNCAL CSNCAL CSNBA TBD	KDOW KDOW KDOW
Friday, Sept. 18 Wednesday, Sept. 23 Sunday, Sept. 27	colorado Rapids at Colorado Rapids at D.C. United	8 p.m. 6:30 p.m. 12 p.m.	ESPN2/Deportes TBD TELE	KDOW KDOW KDOW
Saturday, Oct. 3 Wednesday, Oct. 7 Saturday, Oct. 10 Saturday, Oct. 17 Saturday, Oct. 24	NEW YORK RED BULLS FC DALLAS at Toronto FC at Chivas USA at Los Angeles Galaxy	8 p.m. 7 p.m. 12:30 p.m. 7:30 p.m. 7:30 p.m.	FSC ESPN2/Deportes FSC TBD TBD	KDOW KDOW KDOW KDOW KDOW

All times Pacific. All times and dates are subject to change. All home games in bold.

CSNBA = Comcast SportsNet Bay Area; CSNCAL = Comcast SportsNet California; CSN+ = Comcast SportsNet Plus; FSC = Fox Soccer Channel; TELE = Telefutura;

Played at Oakland Alameda County Coliseum

TABLE OF CONTENTS

2009 SAN JOSE EARTHQUAKES MEDIA GUIDE

Quick Facts	• • • • • • • • • • • • • • • • • • •
Earthquakes Front Office Directory	3
Amway Global	4
Lew Wolff. Executive Staff.	5
Coaching Staff	
Team Staff	12
Community Outreach	13
THE TEAM	
THE TEAM	
2009 Roster	
Player Bios	
2000 IN DEVIEW	
2008 IN REVIEW	
Season Notes	56
Records & Milestones	
Final Statistics	
Award Winners	
Game-by-Game	61
Game Recaps	62
OHAKEC HICTORY	
QUAKES HISTORY	
CIUD HIStory	90
Key Dates/Transactions	106
All-Time Win-Loss Records	
All-Time Coaches Records/Career Leaders	
All-Time Club Records	117
All-Time Individual Statistics	
All-Time Penalty Kick Summary Year-By-Year History	12b
Playoffs History	148
Lamar Hunt U.S. Open Cup History	156
International Competitions Exhibition/Reserve League History	16U 162
Exhibition/reserve League Firstory	102
MAJOR LEAGUE SOCCER	
	•••••
MLS/SUM Directory	164
2009 MLS Schedule	
MLS Team Media Contact Directory	
OPPONENTS	
Western Conference Opponents	
Eastern Conference Opponents	181
GENERAL	
Earthquakes Ticket Information	192
Media Information	193
San Jose Media Outlets	194
Tottenham Hotspur	
Notes	
ACKNOWLEDGEMENTS	
•••••	
San Jose Earthquakes Communications DeptJed Mettee, Flor de Maria PhotographyGet	
Design & Layout	Justin Muskivitch.

GENERAL

EARTHQUAKES QUICK FACTS

Main Dhana Numban	400 FEC 7700
Main Phone Number:	
Ticket Office Number:	877-QUAKE-01
Fax Number:	408-260-6802
Website:	sjearthquakes.com
2008 Record:	8-13-9 (33 pts.)
2008 Playoffs:	Did Not Qualify
All-Time MLS Record:	
Stadiums:Buck Shaw and Oakla	nd Alameda County Coliseum
Capacity:Buck Shaw (10,500), Oakland Alame	da County Coliseum (47,416)
Field Dimensions:	72x115
Playing Surface:	Grass
Team Colors:	
Conference:	Western
Visiting Team Hotel:	Fairmont San Jose
Phone:	
Ticket Prices (Buck Shaw):	\$60, \$40, \$35, \$22, \$20
Ticket Prices (Oakland Alameda County Coliseum):	.\$70, \$60, \$45, \$40, \$30, \$20
Local Television:	Comcast SportsNet
Local Radio:	KDOW 1220



EARTHQUAKES FRONT OFFICE



451 El Camino Real, Suite 220 • Santa Clara, CA 95050 Tel: 408.556.7700 • **Fax:** 408.260.6802 • www.sjearthquakes.com

EXECUTIVE STAFF

Owner	
President	
Executive Vice President, Business Operations	David Alioto
General Counsel	
Executive Assistant	Michelle Luxton


SOCCER OPERATIONS

General Manager of Soccer Operations	John Doyle
Head Coach	Frank Yallop
Assistant Coach	lan Russell
Technical Advisor	Ronnie Ekelund
Goalkeeper Coach	Jason Batty
Head Athletic Trainer Equipment Manager Assistant Equipment Manager	Bruce Morgan
Equipment Manager	Jose Vega
Assistant Equipment Manager	Brian Fazzino
Team Administrator	Joe Dincecco

FRONT OFFICE STAFF

Ticket Sales Representative	
Director of Stadium Operations	J. Ramon Estevez
Sr. Manager, Ticket Operations	Richard Fedesco
Ticket Sales Representative	Ted Firestone
Ticket Sales Representative	Jordan Gaffnev
Senior Accountant	Patty Green
Front Office Assistant	
Ticket Sales Manager	
Ticket Sales Representative	
Promotions Assistant	Evonne Laskev
Senior Director of Broadcasting and Communications	Jed Mettee
Group Sales Coordinator	Megan Minnick
Director of Stadium Operations	
Ticket Sales Representative	
Communications Manager	
Director of Finance	
Sr. Manager, Corporate Partnerships	Jared Shawlee
Corporate Partnerships	Sean Moler
Marketing Coordinator	
Senior Director of In-Stadium Entertainment	
Ticket Operations Assistant	
Ticket Operations Manager	Scott Wallace
Ticket Sales Representative	Neil Wenderoth
Ticket Sales Representative	Adam Zielske
•	

AMWAY GLOBAL



The San Jose Earthquakes and Amway Global announced a three-year partnership agreement on January 27 that will include Amway Global's name on the front of the Earthquakes jerseys beginning in 2009. The partnership also features a number of in-stadium, community and grassroots components that will provide greater visibility for both the Earthquakes and Amway Global.

Community Program

A major part of the partnership is focused on community initiatives in the Bay Area. Amway Global is now the official sponsor of the Kicks for Kids program that focuses on fitness and healthy lifestyles, as well as bringing underprivileged children to Earthquakes games. Through the program, Earthquakes players will visit 15 schools or community centers in the Bay Area to discuss the importance of being active and living a healthy lifestyle. At each event, the player will also distribute tickets and replica jersey shirts to 150 children per school.

Amway Global and the Earthquakes also will sponsor the Hispanic Youth Soccer Scholarship Program. This program will pay the expenses for one year of soccer for a deserving youth player in the Bay Area.

About Amway

Amway Global offers the opportunity for people to have a business of their own based on retailing products and sharing the opportunity with others who will do the same. Amway Global supports Independent Business Owners (IBOs) with a proven compensation plan, portfolios of quality products in health, beauty, and other consumer categories, plus the merchandising materials, training, and education they need to be successful. IBOs also are supported by communities of those who have already built successful Amway Global businesses.

Based in Ada, Mich., Amway Global is the North American affiliate of Amway Corp., a worldwide leader in direct selling, with more than three million IBOs in over 80 countries and territories around the world.

Ownership & Management

Amway Corp. was founded by the DeVos and Van Andel families, who are among North America's leading entrepreneurs with numerous business ventures in direct selling, sports entertainment, real estate, lodging and hospitality, and other business sectors. Amway Corp. is led by Steve Van Andel, Chairman, and Doug DeVos, President.

Amway Global's management team includes Steve Lieberman, Managing Director; Sandy Spielmaker, Vice President of Sales; Jori Hartwig, Vice President of Marketing; David Bartlett, Director of Finance/CFO; Greg Lang, Director of IT/CIO; and Jim Hunking, General Manager of Amway Global Canada Corp.

Exclusive Product Brands

Best known for Health and Beauty, Amway Global features exclusive brands like:

- NURTILITE®, the world's leading brand of vitamin, mineral and dietary supplements, based on 2007 sales.
- Artistry® skin care and cosmetics, one of the world's top five largest-selling prestige brands of facial skin care and colour cosmetics (based on a study by Euromonitor International).
- Ribbon Gift & Incentive Program, a collection of 21 gift cards and albums organized by themes targeting a variety of age and interest groups.
- XS[™] Energy Drinks, with all of the "energy," and none of the sugar.

OWNERSHIP GROUP



Lew Wolff Investor-Operator



Lew Wolff is co-owner of the San Jose Earthquakes after exercising his exclusive option to bring the team back to the Bay Area on July 18, 2007. Wolff's entry into MLS came after a trip to the 2006 World Cup in Germany with his colleague, current Earthquakes President, Michael Crowley.

Wolff oversaw one of the top expansion seasons in MLS history last season in San Jose. He made four-million dollars of renovations to Buck Shaw Stadium at Santa Clara University, helping create one of the best and most intimate atmospheres in MLS. The newly improved Buck Shaw Stadium has a top quality grass game field and a turf practice field, a new state-of-the-art scoreboard and video screen. The upgraded facility also has a new Earthquakes locker room, new bleacher structure and brand new lighting system.

For over two years prior to the team's return, Wolff was instrumental in laying the groundwork for the return of the Earthquakes as an expansion franchise with its records, colors, and trophies intact. He has worked tirelessly over the last few years to find a stadium solution that will work for the team, its fans, and the community. Wolff is responsible for heading a proposal to build a state-of-the-art soccer stadium in San Jose with no public funding.

In October of 2008, Wolff was a key piece in the establishment of a strategic partnership with the English Premier League's Tottenham Hotspur Football Club. With the objective of creating a long-term bond between the two clubs, the partnership will primarily focus on both soccer and commercial development by exchanging and implementing the best practices from both organizations. The two clubs will also collaborate on community and charitable endeavors.

In September, the Silicon Valley Leadership Group presented Wolff with its prestigious "Community Cornerstone Award." The award is given to "a Silicon Valley leader who has displayed a lifetime of impeccable ethics, business achievement and community engagement."

Besides co-owning the Earthquakes, Wolff has been the co-owner and managing partner for the Oakland A's baseball team since 2005. Wolff is the founder of Wolff Urban Development and co-founder of Maritz-Wolff, entities that are involved in the development, acquisition and management of a wide range of commercial, office, parking and hotel properties in a number of California cities including San Jose, Los Angeles, Pasadena and Burbank to name a few.

Wolff's ownership interests in representative hotels and resorts include properties such as The Carlyle in New York City; Four Season Hotels in Nevis, West Indies, Houston, Austin, Carlsbad; The Ritz-Carlton in St. Louis; Fairmont Hotels in San Jose, San Francisco, Santa Monica and New Orleans; Rosewood managed hotels including The Mansion in Dallas, Little Dix Bay, Virgin Gorda, Inn of the Avasazi, Sante Fe plus other brands such as Hilton and Marriott. In addition, Maritz Wolff has a 50 percent interest in the Dallas-based Rosewood Management Company, which owns and operates luxury hotels throughout the world.

Wolff began his career in real estate economics and appraisal in his hometown of St. Louis, Mo. before relocating to Los Angeles. In addition to his real estate analysis work, he also served as the president of the 20th Century Fox Realty & Development Company where he managed Fox's worldwide real estate activities.

Wolff is a former minority owner of the St. Louis Blues, the Golden State Warriors and the San Jose Missions, a now-defunct minor league baseball team. He owns a bachelor's degree in business administration from the University of Wisconsin in Madison, a master's degree in business administration from Washington University in St. Louis and is also a member of the American Institute of Real Estate Appraisers (MAI).

Wolff resides in the Westwood section of Los Angeles with his wife, Jeane. The Wolff's have three children and three grandchildren.

EXECUTIVE STAFF



Mike Crowley
President



Entering his second season as President of the Earthquakes, Mike Crowley will continue to oversee all aspects of the business. He emphasizes the importance of building a team with local community ownership and has been actively involved in securing a soccer specific stadium for the Earthquakes.

Under Crowley's leadership, the Quakes had a very successful 2008 season, as the team posted the third highest average attendance in Quakes history and the highest number of season tickets sold in the league. With Crowley at the helm, Earthquakes also saw an increase in sponsorship as the Quakes signed a multimillion dollar sponsorship deal with Amway Global. Crowley oversaw the four-million dollar renovations made to Buck Shaw Stadium at Santa Clara University and greatly influenced the establishing of a strategic partnership with the English Premier League's Tottenham Hotspur Football Club.

On the team side, he played an important role in the hiring of General Manager of Soccer Operations John Doyle and head coach Frank Yallop.

Crowley also serves as president of the Oakland Athletics. The 2008 season marks Michael Crowley's eleventh year with the Athletics' organization and his tenth as president after being named to the position on September 28, 1998. His tenure is the second longest among those who have served in the same capacity since 1968. A limited partner in the Athletics ownership group, Crowley is responsible for the overall day-to-day functioning of the Athletics' organization both on the business and baseball sides of the operation, working directly with Managing Partner Lew Wolff.

After spending three years in the San Jose office of Price Waterhouse and nine years with I.C.I./Fuller O'Brien Paints, Crowley joined the Athletics organization in July 1997 as vice president and chief financial officer. Considered a key figure in the A's resurgence as one of baseball's premier franchises, Crowley has been committed to fielding a championship caliber team with homegrown talent. He works closely with General

Manager Billy Beane on key player decisions and issues relating to the baseball operations overall objectives and philosophies.

In 1999, Crowley and his wife, Kathy, played a key role in implementing the Oakland A's Breast Cancer Awareness Day, which has raised close to \$875,000 for cancer-related causes over the last eight years. Crowley currently serves on the Bay Area Board of Trustees of the Knowledge is Power Program (KIPP), which aims to create a respected, influential and nationwide family of schools that are successful in helping educationally underserved students develop the knowledge, skills and character to succeed in college and in the competitive world beyond. He also served on the board of top business executives and community leaders which attempted to land the 2012 Summer Olympic Games in the Bay Area.

A native Californian, Crowley graduated from the University of Notre Dame in 1985 with a degree in business administration with an emphasis in accounting. He earned his MBA from Duke's Fuqua School of Business in 1992. In November of 2002, Crowley was named one of Street & Smith's Sports Business Journal's 40 Under 40", honoring the nation's top sport executives under the age of 40. Crowley resides in Cupertino with his wife Kathy and their three children.



David Alioto
Executive Vice-President



Executive Vice President of the San Jose Earthquakes David Alioto enters his third year with the team looking to build on the tremendous success of 2008. Alioto was the first employee hired in 2006 after owner Lew Wolff purchased the option to bring a team back to San Jose and he has been involved in every major decision in the expansion club's history since the team's return.

Alioto oversees all aspects of the newly created Major League Soccer franchise including venue development, hiring of all staff, budget management and P&L responsibility. He is also responsible for executing the financial, operational and organizational plan. In addition, Alioto oversees all aspects of sales development including corporate sales, ticket sales and new revenue opportunities. He is in charge of advertising and branding of the Earthquakes franchise including launch of the team name, logos and colors and website.

In 2008 under Alioto's guidance, the Quakes enjoyed great success on the business-side of the team operations. He oversaw the third-best attendance in Quakes history, while the Quakes also had the highest number of season ticket holders in team history. Under Alioto the club saw a significant increase in sponsorship, finishing 2008 with over 28 partners. His vision played a key role in the team's first jersey sponsorship agreement, as the Earthquakes signed a multi-million dollar, three-year deal with Amway Global for the sponsorship of the Quakes jersey.

While focusing mainly on the business side of the operations, Alioto was also instrumental in bringing General Manager of Soccer Operations John Doyle and head coach Frank Yallop to the Earthquakes.

Alioto's efforts were also fundamental to the successful four-million dollar renovation of Buck Shaw Stadium at Santa Clara University. In October of 2008, Alioto helped establish a strategic partnership with the English Premier League's Tottenham Hotspur Football Club. He not only focuses on MLS but has also played a major role promoting three successful international events at the Oakland-Alameda County Coliseum in the past three years. The Mexican National Team has played two matches in Oakland, while the Mexican Olympic team played the Australian Olympic team in Oakland on March 2, 2008. All three games sold over 45,000 tickets with two of the matches selling out the capacity of 47,416 seats. He also helped bring the SuperLiga game between Chivas and Atlante soccer game to Buck Shaw Stadium on July 19, 2008, which was also a sell-out.

Alioto joined the Earthquakes organization after serving 15 years with the Oakland Athletics as the Vice President of Sales and Marketing. There, he oversaw all areas of the A's marketing efforts including advertising, ticket sales, corporate sales, promotions, luxury suites, customer service, spring training sales and operations. He played an instrumental role in developing the team's nationally acclaimed "Baseball: A's Style" advertising campaign prior to the 2000 season. Over his tenure, attendance grew from 1.1 million to 2 million plus.

A native of Salinas, Alioto is a graduate of the University of San Francisco, where he earned a Bachelor of Arts degree. He resides in Walnut Creek with his wife Debby and two soccer-playing sons, Justin and Conner.

EXECUTIVE STAFF



John Doyle General Manager of Soccer Operations



After a successful first year with the team, John Doyle enters his second season with the club as General Manager of Soccer Operations. In his role, Doyle is responsible for all aspects of the club's soccer operations, including the coaching staff, the first team and the club's player development programs.

In his first season with the club, Doyle put together one of the top coaching staffs in the league by hiring head coach Frank Yallop, assistant coach lan Russell, goalkeeper coach Jason Batty and technical advisor Ronnie Ekelund. Along with Yallop, Doyle put together the team's roster from scratch starting with the 2007 MLS Expansion Draft. He also acquired long-time MLS standouts, Joe Cannon and Nick Garcia in trades prior to the season.

After a slow start in 2008, Doyle showed his resourcefulness by overhauling the team's attack during the international transfer window in July, signing English midfielder Darren Huckerby and former AS Roma midfielder Francisco Lima and trading for midfielder Arturo Alvarez and forward Scott Sealy. Those moves jumpstarted the Quakes attack and helped them put together a nine-game unbeaten streak from July 12-Sept. 27, the longest unbeaten streak in the league in 2008 and the second longest ever by an expansion team. The team finished the year with more wins (8), points (33) and goals scored (32) than any expansion team this decade. Defensively, the team allowed only 38 goals, the fourth lowest total in the league.

Doyle has been a part of the San Jose MLS team every season since its inception, working in a number of capacities. He and Michael Emenalo were signed as the first players in club history on Dec. 7, 1995 when the team was known as the San Jose Clash. The Fremont, Calif. native played five illustrious seasons as the captain of the Clash/Earthquakes and until 2003 held the team records for games played (132) and minutes played (11,385). A two-time MLS All-Star (1996, 1997), Doyle scored 11 goals and dished out 15 assists in his career. He was the 1996 MLS Defender of the Year and named to the League's Best XI that year.

Following his retirement at the end of the 2000 season, Doyle served as the television analyst from 2001-03, alongside current play-by-play voice John Shrader. He

was then hired on Jan. 22, 2004 as the assistant coach for Dominic Kinnear. With Doyle as the assistant coach, the Quakes made two consecutive playoff appearances and in 2005 won the Suporter's Shield. The 2005 team became just the second team in league history to record over 60 points. In 2005, he was the inaugural member of the San Jose Earthquakes Hall of Fame.

Doyle has also spent the past 10 years as the Director of Coaching for Mustang Soccer, where he is responsible for the training and development of coaches who oversee over 5,000 children from the Danville, Alamo, Walnut Creek and San Ramon areas. Doyle helped develop the Under-15 and Under-16 Red Bull National League, which gives elite youth soccer players the opportunity to compete against the best clubs in their region and across the country.

In 2003, Doyle was appointed the Technical Director of U.S. Super Y League where his duties included the implementation of the ODP program and all Youth National team selections for boys and girls Under-14 to Under-19. He was elected to the U.S. Soccer Board of Directors in 2001 and was named to the U.S. Soccer Technical Committee the following year. He holds an "A" coaching license from the U.S. Soccer Federation.

The former University of San Francisco All-American enjoyed one of the most decorated playing careers in United States soccer history. Doyle first began training with U.S. national team in 1987 and was a member of the squad until 1994. He played in the 1988 Seoul Olympics and the 1990 World Cup in Italy, as well as the 1991 CONCACAF Gold Cup. Doyle made 53 appearances for the U.S., scoring three goals and registering two assists.

At the club level, Doyle helped the San Francisco Bay Blackhawks win the 1991 APSL Championship. After playing in Sweden and Germany, Doyle returned to the U.S. to play and was named the 1995 APSL Defender of the Year while with the Atlanta Ruckus.

Doyle grew up in nearby Fremont, Calif. and starred at Washington High School. Doyle currently resides in Pleasanton with his wife Kaarin and their two children Jay and Kate.

COACHING STAFF



Frank Yallop
Head Coach



Frank Yallop enters the second year of his second stint as the head coach of the San Jose Earthquakes in 2009. He also coached the Quakes from 2001-03 before serving as the head coach of the Canadian men's national team from 2004-06 and the Los Angeles Galaxy from 2006-07.

Under Yallop's guidance the Quakes made a very successful return to MLS in 2008 as the top expansion team of the last decade. The Quakes had more wins (8) and points (33) scored more goals (32) and allowed fewer goals (38) than any expansion team since 1998. The team also posted a nine-game unbeaten streak from July 12-Sept. 27, which was the longest unbeaten streak in the league in 2008 and the second longest ever by an expansion team. Yallop was a finalist for MLS Coach of the Year for his efforts. At the conclusion of the season, he was invited to coach MLS' Generation adidas team for a week of games in London.

The former Ipswich Town player and Canadian National team coach played an instrumental part in acquiring all of the players on the current roster, including 2008 MLS Newcomer of the Year Darren Huckerby and long-time Quake Ramiro Corrales, among others.

During his previous three seasons as head coach of the Earthquakes, Yallop won two MLS Cup Championships while posting a 41-25-18 record, which was the best mark in MLS during that stretch. Yallop was also named MLS Coach of the Year in 2001 after taking over a team that posted a league-worst 7-17-8 record in 2000 and leading them to the MLS Cup Championship in 2001. The former Canadian international defender is still the club's all-time leader in wins in club history (49). Yallop also coached the MLS All-Stars to a 3-2 win over the United States National Team in 2002.

Under Yallop during that stretch the Quakes broke numerous club records, including fewest goals allowed in a season (29) and most consecutive wins at home (12). Many players flourished under Yallop's tutelage, as the Quakes had 13 players named to the All-Star team in Yallop's three seasons and had five members selected

to the MLS Best XI team. Seven Earthquakes players also earned their first call-up to the senior men's national team for training camps during Yallop's first three seasons in San Jose.

Yallop began his coaching career in 1999 with the U.S. Project 40 team. He was an assistant coach to Tim Hankinson for the Tampa Bay Mutiny in 1999 and then he went to work with D.C. United in 2000 as the top assistant to then head coach Thomas Rongen.

Before he began his coaching career, Yallop spent almost 20 years playing in England and the United States as a tough defender. He signed his first professional contract at the age of 16 with Ipswich Town FC in England and in 1992 helped the team win the English First Division. He was twice named the team's most valuable player and Yallop scored game-winning goals in back-to-back games in 1993 to lead Ipswich to Premiership victories over Tottenham Hotspur and legendary side Manchester United.

He also played in MLS as a top defender for the Tampa Bay Mutiny from 1996 to 1998, where he earned the Mutiny's Defender of the Year award in 1997 and 1998. In 1996 Yallop helped the Mutiny to a league-best regular season record of 20-12 and in 1998 he scored the only goal of his MLS career.

Yallop made five appearances for English Youth National Teams and later played 52 times for the Canadian National Team, due to a 1989 change in FIFA rules allowing players to represent different countries providing they had not signed a professional contract during the time of their first appearance. With the exception of suspended time, Yallop was selected by Canada to play in every international match he was available for from his debut until November 1997.

Yallop has a United States Soccer Federation "A" coaching license and a FA Preliminary Badge.

He and his wife, Karen, have two sons, Jack and Samuel.

COACHING STAFF



Ian Russell Assistant Coach



lan Russell returns to the Earthquakes for his second season as one of the top young assistant coaches in Major League Soccer. He will continue to work closely with Yallop in the preparation of daily training sessions, while also helping to coordinate the Quakes international and collegiate scouting efforts.

During his first year with the club, Russell helped the team make a very successful return to MLS which included the team posting the best record for any expansion team since 1998 with eight wins, 33 points and 32 goals scored. The Quakes also posted a nine-game unbeaten streak from July 12-Sept. 27, which was the longest unbeaten streak in the league in 2008 and the second longest ever by an expansion team.

In the offseason, Russell successfully completed the U.S. Soccer Federation "A" coaching license course.

A native of Seattle, Wash., Russell spent six seasons playing for the San Jose Earthquakes and seven total years in MLS. After being drafted in 2000, Russell appeared in 131 games for the Quakes, good for fifth in team history. A lightning-quick midfielder, he scored five goals and notched 20 assists, helping the Quakes win two MLS Cups in 2001 and 2003. He is ninth all-time in Quakes history in assists and is tied for first in club history in playoff appearances with 14. His best season with San Jose came in 2001 when he scored three goals and notched nine assists, while starting all 26 regular season games and all six playoffs games.

Russell also played three games in 2007 with the Los Angeles Galaxy under Frank Yallop.

Prior to joining the Earthquakes, Russell played for the Seattle Sounders of the USL First Division in 1998 and in 1999, winning the offensive MVP in 1999. Russell attended the University of Washington on a soccer scholarship and was a three-time (1995-97) All-Mountain Pacific Sports Federation first team selection.

Russell trained with Stockport County FC, England, when the team was still in the First Division. He also

spent time playing for Lech Poznan of the Polish First Division.

Russell began coaching while playing for the Seattle Sounders and has continued coaching in the Bay Area, including running camps and directing training sessions for numerous youth teams in the South Bay.



Ronnie Ekelund
Technical Advisor



Ronnie Ekelund returns to the San Jose Earthquakes in 2009 for his second season as a technical advisor. The Glostrup, Denmark native will continue to play an integral role in the team's daily training sessions. His knowledge from a nearly 20-year career playing in top leagues around the world makes him a valuable asset to Frank Yallop's technical staff.

Ekelund spent four seasons as a player with the Earthquakes from 2001-04, helping San Jose capture two MLS Cup Championships with his sublime passing skills and leadership. He finished his MLS career with 11 goals and 16 assists in 91 games.

In 2001, he overcame a knee injury to play in 16 games in center midfield for the Quakes, as the team earned its first playoff berth since 1996. He then played in all six games to help San Jose capture its first championship. The following season, he scored six goals and registered eight assists and was named to the MLS Best XI team. His free kick goal against Columbus that season remains one of the top goals in team history.

In 2003, Ekelund scored a goal and recorded three assists, helping the Quakes post a team record 51 points on the way to the team's second MLS Cup title. Ekelund scored a goal in the 2003 MLS Cup Championship against the Fire.

Ekelund left the Quakes after the 2004 season and played one year with the California Cougars of the Major Indoor Soccer League. He was named an MISL All-Star for the 2005-06 season.

Prior to arriving in MLS, Ekelund enjoyed a long career in European soccer. He played for Brondby (Denmark), Barcelona (Spain), Southampton (England), Manchester City (England), Coventry City (England) and Odense (Denmark). Overall, he appeared in 135 games and scored 22 goals during his time in Europe after turning pro at age 15 with Brondby. Ekelund also played for Denmark at the 1992 Olympics in Barcelona.

He resides in Los Gatos with his wife Claire and daughters, Claudia and Ariana.



Jason Batty Goalkeeper Coach



Jason Batty returns for his second season as the goal-keeper coach for the San Jose Earthquakes. The native of New Zealand came to the Earthquakes in 2008 after a number of years coaching youth and collegiate goalkeepers. He not only works day-to-day with the club's goal-keepers, but also plays a key role in opponent scouting.

Under Batty's tutelage in 2008, Joe Cannon had another outstanding season. Cannon ended the year as one of six players in MLS to play every minute of every game, recording a career-high 2,700 minutes. He led the league in saves with 124, ranked fifth in the league in goals against average with a 1.27 mark and finished fourth in

shutouts with nine, one behind the league leaders.

Prior to coming to the Quakes, Batty was the Director of Goalkeeping for Texas Premier SC, while serving as a coach for a number of soccer academies and camps. He previously served as an assistant coach and the goal-keeper coach for Dartmouth College.

As a player, he played professionally for 14 seasons in England, Singapore, New Zealand and the United States. He earned 55 caps for New Zealand's national team.

He and his wife, Jess, welcomed their first child, Ava, in 2008



Bruce Morgan Head Athletic Trainer



Bruce Morgan returns for his 14th season in MLS and his 12th as the San Jose Earthquakes head athletic trainer. Having spent the first ten seasons in San Jose (with the Clash/Earthquakes), Morgan is the only person who has been a part of every game (preseason, exhibition, regular season and postseason) in team history.

Morgan started his MLS career with the San Jose Clash in 1996 and was a fixture on the team until 2005 when the Earthquakes were relocated to Houston. Morgan joined the Houston Dynamo during the Earthquakes relocation to Houston in December 2005. He has been a part of four MLS Cup-winning teams, two with San Jose in 2001 and 2003 and two more with Houston in 2006 and 2007.

He returned to San Jose in 2008 to rejoin his former club. At the conclusion of the last season, Morgan assisted the training staff at the US National Training Camp held in Colorado in November.

A native of Northern California, Morgan earned his undergraduate degree from California State University Sacramento and his master's degree at the Univer-

sity of Arizona. As a member of the league's medical advisory panel (1996-2002), he assisted in the development of the policies and procedures manual which guides the practice of teams' medical staffs.

Prior to joining San Jose's staff in 1996, Morgan supervised a hospital-based out-reach athletic training program, served as a consultant to numerous youth athletic organizations in that capacity, including the North and Central Coast Sections of the California Interscholastic Federation and the California Youth Soccer Association (CYSA).

An avid reader, he has authored or co-authored articles appearing in a variety of publications, including the American Journal of Orthopedics, the Journal of Arthroscopy and the American Journal of Sports Medicine.

When not attending to the medical needs of the team, Morgan enjoys traveling and spent three weeks in the 2008 offseason traveling to Vietnam. He is also passionate about running, a passion which dates back over thirty years to his days spent as a member of his high school's cross country team.



Jose Vega Equipment Manager



Brian Fazzino
Assistant
Equipment Manager

After six years with the Los Angeles Galaxy, Jose Vega joined the San Jose Earthquakes in May of 2008 as the team's equipment manager.

During his stint with the Galaxy, Vega worked numerous international matches at the Home Depot Center while also accompanying the Galaxy on its 2007 tour of Australia and New Zealand. He has worked at two MLS Cups during his time in the league.

Fazzino enters his second year with the Quakes as the assistant equipment manager. He joined the Quakes in February of 2008.

He previously worked for adidas for a number of years, while also spending time with a baseball academy. A native of Palo Alto, he attended San Jose State University.

He resides in Saratoga with his wife and three children.

COMMUNITY OUTREACH

The San Jose Earthquakes are committed to serving the Northern California community both on the field and off. The team's foundation, the San Jose Earthquakes Community Fund, a registered 501(c)3, was created in 2008. The team's main focus with their community endeavors is to raise awareness among local youth about healthy lifestyles and the importance of staying active. The Earthquakes also have community programs that focus specifically on serving the local Hispanic community. For the most up to date information on community programs offered by the Earthquakes please visit sjearthquakes.com.

Earthquakes Health and Fitness Program

The San Jose Earthquakes are launching a new school program that teaches students the importance of staying active and being fit. Participating schools will receive two school visits from an Earthquakes player. At the first visit, the player will introduce a five-week program designed to keep children active. The children will participate in a series of activities designed by the Earthquakes training staff for five weeks. At the end of the program, the player will return to the school to congratulate the children and sign autographs. For more information, contact the Earthquakes community relations department at 408-556-7700.

School Assembly


The San Jose Earthquakes provide free school visits to elementary, middle and high schools around the Bay Area. An Earthquakes player will speak about the importance of education and healthy living and perform a skills demonstration.

Earthquakes Kicks for Kids Program

The Kicks for Kids program gives businesses, corporations and individuals the opportunity to provide San Jose Earthquakes tickets to non-profit organizations that serve at-risk and underprivileged children and families throughout the Bay Area. The Kicks for Kids program gives children the chance to experience the excitement of Major League Soccer, and demonstrates the importance of teamwork, determination and sportsmanship. In 2008, the Earthquakes and its partners brought close to 3,000 at-risk and underprivileged youngsters to the stadium for soccer matches. Kicks for Kids sponsors receive a variety of valuable advertising benefits including recognition in the official match program and in-stadium exposure.

Amway Global Kicks for Kids Program

The Amway Global Kicks for Kids program kicks off in 2009 as a joint initiative between the Earthquakes and Amway Global. Prior to every home match, an Earthquakes player will visit a local school and talk about the importance of being active. The player will donate 150 tickets and 150 jersey replica t-shirts to the children for the following match. The children then attend the match in the Amway Global Kicks for Kids section.



U.S. Soccer Humanitarian Award

Every season, Major League Soccer acknowledges the philanthropic endeavors of an Earthquake's player in conjunction with the League's continuing commitment to the San Jose community. Selected at the conclusion of the 2008 campaign in recognition for their involvement in the soccer community throughout the Bay Area was Earthquakes goalkeeper Joe Cannon.

Autograph Alley

Following every home game this season, Earthquakes players will be available to fans in what has become known as "Autograph Alley". Located outside the Earthquakes locker room alongside Leavey Center, which is adjacent to Buck Shaw Stadium, fans will have the ability to meet and greet their hometown heroes, take pictures and ask for autographs.

Donation Requests

The San Jose Earthquakes have made merchandise available to registered 501(c)3 organizations for use at fundraisers and auctions. For consideration, please email Flor Rivera at frivera@sjearthquakes.com. Please note that all donation requests must be submitted in writing, either electronic or hard copy at least four (4) weeks prior to the date of your event.

Active Bodies Active Minds

The MLS W.O.R.K.S. Active Bodies Active Minds Summer Reading and Fitness program partners MLS W.O.R.K.S (Major League Soccer's community outreach initiative) with the creators of the award-winning, best selling Summer Bridge Activities (SBA) workbook series (published by Carson-Dellosa Publishing) and the Center for Summer Learning at Johns Hopkins University to educate children, parents, and teachers about the importance of physical and mental fitness during the summer months. Active Bodies Active Minds is a soccer-centered community outreach initiative that provides an online summer fitness and reading program to motivate and reward children for summer reading and exercise. For more information on this program, please visit http://www.summerbridgeactivities.com/mlsoverview.htm.




Official Beer of Major League Soccer


Budweiser



2009 EARTHQUAKES ROSTER







OPPONENTS

ALPHABETICAL ROSTER

••••	• • • • • • • • • • • • • • •	• • • • •	• • • • •	• • • • •	• • • • • • • •	• • • • • • • • • • • • • • • • • • • •	• • • • • • • • • • • • • • • • • • • •	• • • • • •
No.	Player Name	Pos.	Ht.	Wt.	Birthdate	Hometown	College	Status
10	Arturo Alvarez	M/F	5-9	170	06-28-85	Houston, Texas		
25	Quincy Amarikwa	F	5-9	180	10-29-87	Bakersfield, Calif.	UC Davis	
9	Pablo Campos	F	6-3	200	11-29-83	Sao Paulo, Brazil	Fresno Pacific	GC
1	Joe Cannon	GK	6-2	200	01-01-75	Los Altos Hills, Calif.	Santa Clara	
5	Ryan Cochrane	D	6-1	180	08-08-83	Portland, Ore.	Santa Clara	
	Bobby Convey	M	5-9	150	05-27-83	Philadelphia, Pa.		
12	Ramiro Corrales	M	6-0	180	03-12-77	Salinas, Calif.		
20	John Cunliffe	F	5-11	160	08-08-84	Bolton, England	Fort Lewis	INTL
2	Eric Denton	D	5-9	160	02-08-78	Manteca, Calif.	Santa Clara	
3	Nick Garcia	D	5-10	175	04-09-79	Plano, Texas	Indiana	
11	Ned Grabavoy	M	5-7	150	07-01-83	New Lenox, III.	Indiana	
22	Kelly Gray	D/M	6-2	185	04-07-81	San Jose, Calif.	Portland	
21	Jason Hernandez	D	5-11	170	08-26-83	Englewood, N.J.	Seton Hall	
6	Darren Huckerby	M	5-11	170	04-23-76	Nottingham, England		INTL
19	Ryan Johnson	F	6-1	180	11-26-84	Boston, Mass.	Oregon State	
8	Alfonso Motagalvan	M	5-10	175	2-11-87	Gilroy, CA	UCSB	DEV
18	Jamil Roberts	D	6-0	180	03-04-86	Fremont, Calif.	Santa Clara	DEV
15	Shea Salinas	M	5-10	150	06-24-86	Grapevine, Texas	Furman	
32	Davide Somma	F	6-1	180	03-26-85	Sarasota, Fla.	Tyler Junior College	
17	Cam Weaver	F	6-4	195	06-10-83	Kent, Wash.	Seattle	
24	Andrew Weber	GK	6-2	190	09-09-83	Phoenix, Ariz.	New Mexico	

NUMERICAL ROSTER AND PRONUNCIATION GUIDE

No.	Player	Pos.	Pronunciation	Place of Birth	Last Club
1	Joe Cannon	GK		Sun Valley, Idaho	Los Angeles Galaxy
2	Eric Denton	D		Falls Church, Va.	Colorado Rapids
3	Nick Garcia	D		Plano, Texas	Kansas City Wizards
5	Ryan Cochrane	D		Portland, Ore.	Houston Dynamo
6	Darren Huckerby	M		Nottingham, England	Norwich City (England)
8	Alfonso Motagalvan	M	Moe-ta-gal-van	Santa Rosa, CA	UCSB
9	Pablo Campos	F		Rio de Janeiro, Brazil	GAIS Göteborg (Sweden)
10	Arturo Alvarez	M/F		Houston, Texas	FC Dallas
11	Ned Grabavoy	M		Joliet, III.	Columbus Crew
12	Ramiro Corrales	M		Los Angeles, Calif.	S.K. Brann (Norway)
15	Shea Salinas	M		Lubbock, Texas	Furman
17	Cam Weaver	F		Kent, Wash.	FK Haugesund (Norway)
18	Jamil Roberts	D		San Jose, Calif.	Santa Clara
19	Ryan Johnson	F		Kingston, Jamaica	Osters IF (Sweden)
20	John Cunliffe	F		Bolton, England	Chivas USA
21	Jason Hernandez	D		New York City, N.Y.	Chivas USA
22	Kelly Gray	D/M		Palo Alto, Calif.	Colorado Rapids
24	Andrew Weber	GK		Austin, Texas	Montreal Impact (USL)
25	Quincy Amarikwa	F	AMAR-ik-WA	Bakersfield, Calif.	UC Davis
32	Davide Somma	F	David SO-ma	Johannesburg, South Africa	Olbia Calcio (Italy)
	Bobby Convey	M		Philadelphia, Pa.	Reading F.C. (England)

Head Coach: Frank Yallop Assistant Coach: Ian Russell Goalkeeper Coach: Jason Batty Technical Advisor: Ronnie Ekelund Head Athletic Trainer: Bruce Morgan Equipment Manager: Jose Vega Team Administrator: Joe Dinoecco Key:

GA: Generation adidas GC: Green Card Holder INTL: International Player DEV: Developmental Player



Midfielder/Forward

Height: 5-9 Weight: 170 lbs.

Born: June 28, 1985 in Houston, Texas

Hometown: Houston, Texas Last Club: FC Dallas (MLS)

College: None Citizenship: USA

How Acquired: Acquired by Earthquakes in trade on July 28, 2008 from FC Dallas in exchange for allocation money and a first round pick in the 2009 MLS

SuperDraft.

Outlook: After helping transform the Quakes attack late in the season in 2008, Alvarez figures to be a key component to San Jose's offense in 2009. He scored in his debut with the Quakes against the Los Angeles Galaxy on Aug. 3 and did not look back. His combined six goals and six assists were both career highs for the creative left-footer. Able to play up top or anywhere in the midfield, Alvarez also provides some versatility for San Jose. In his second tour of duty with San Jose, Alvarez continues to improve and 2009 could be another big step forward for the Houston product.

2008 MLS: Played in 28 games on the season with both SJ and DAL ... Started 10 of 16 games with DAL and scored three goals and notched three assists ... Netted a goal and notched an assist on 4/6 at HOU (w/DAL) ... Netched assist on 4/20 at CHV (w/DAL) ... Scored goal on 6/6 at NE (w/DAL) ... Recorded assist on 7/27 vs. LA (w/DAL) ... Played all 12 games for the Earthquakes after arriving from FC Dallas and ended the season with three goals and three assists for the Quakes ... Scored first SJ goal of the season on 8/3 vs. LA ... Started and played 63 minutes on 8/16 vs. NE ... Netted second goal for SJ on 8/30 vs. KC ... Scored his third goal of the season for SJ on 9/6 vs. D.C. United ... Recorded assist on 9/13 vs. HOU ... Notched assist on 9/27 vs.

RSL ... Recorded assist on 10/18 at KC ... **Exhibition:** DNP – 7/15 vs. Honduras Olympic Team, 9/2 vs. Seattle Sounders or 10/2 vs. CD FAS.

2007 MLS: Played in 34 of the 37 games in all competitions ... Scored eight goals in all competitions, tying him with Abe Thompson and Juan Toja for second on the team ... Set new regular season career highs in games played, games started, and minutes ... Converted winning penalty kick in USOC victory over Atlanta Silverbacks (USL-D1) on 7/9 to help DAL advance to guarterfinals ... Scored first-ever SuperLiga goal in the 56th minute in a tie vs. Chivas de Guadalajara on 7/24 ... Finished with three SuperLiga goals, leading the team and finishing second in the tournament ... Scored game-winning goal in U.S. Open Cup quarterfinals versus Charleston Battery on 8/7 ... Also scored in U.S. Open Cup Final vs. New England on 10/3 ... On 10/6 vs. CLB, scored a critical goal to give DAL a come-frombehind victory and clinch a playoff berth.

2006 MLS: Appeared in 19 of DAL's 32 regular season games, tallying three goals and one assist ... Scored the team's first (vs. CHI on 4/1) and last goals (vs. LA on 10/14) of the regular season ... Scored the gamewinning goal against HOU on 9/2 ... Also scored the game-winner against partner club Tigres on 7/19.

REGULAR SEASON STATISTICS

Year	Team	GP	GS	MIN	G	Α	SHT	SOG	FC	FS	OF	CK	С	Е
2003	San Jose	15	5	655	1	1	6	2	17	11	0	0	2	0
2004	San Jose	11	2	274	1	0	7	4	14	5	0	0	3	0
2005	FC Dallas	24	15	1285	2	4	31	14	33	13	6	38	2	0
2006	FC Dallas	19	6	578	3	1	17	11	14	6	2	10	2	0
2007	FC Dallas	27	21	1898	3	3	61	30	35	34	5	44	2	0
2008	FC Dallas	16	10	931	3	3	22	11	8	9	7	4	2	0
2008	San Jose	12	11	864	3	3	18	10	9	15	6	8	0	0
2008	Season	28	21	1795	6	6	40	21	17	24	13	12	2	0
Career	r	124	70	6585	16	15	162	82	130	93	26	104	13	0

Year	Team	GP	GS	MIN	G	Α	SHT	SOG	FC	FS	OF	CK	С	Е
2007	FC Dallas	2	2	137	0	0	2	0	2	1	1	0	0	1
Career		2	2	137	0	0	2	0	2	1	1	0	0	1

10 ARTURO ALVAREZ

2005 MLS: Played in 25 and started 15 matches ... Made Dallas debut on 4/30 vs. LA ... Scored his first goal with FC Dallas on 7/2 vs. SJ.

2004 MLS: Appeared in 11 matches with San Jose, making two starts ... Scored the game-winning goal on 4/17 at NE as second-half sub.

2003 MLS: Started five of 15 games in rookie season with San Jose ... Made MLS debut on 4/19 vs. KC ... Made first start on 6/14 at DAL, scoring first MLS goal and notching first MLS assist.

International: 2008: Participated in U.S. U-23 camps in preparation for Olympic qualifying ... 2007: Took part in U.S. U-23 camp in December, playing two friendlies against the Chinese U-23 national team in China ... 2006: Took part in a U.S. U-23 camp in February 2006 and played in two games in Japan ... 2005: Represented the U.S. U-20 in preparation games for the FIFA World Youth Championships ... Was named to the U.S. U-20 20-player roster that was to compete in the FIFA World Youth Championship in the United Arab Emirates, however a groin injury prevented him from

playing and he was replaced on the roster at the last hour by Freddy Adu ... 2004: Played in 11 matches for U-20 U.S. National Team scoring one goal and registering three assists ... 2003: Notched his first goal with the U-20s when he scored the game-winner against Norway in the Madeira International Tournament in Spain in March ... 2002: Was the leading scorer for U-18 team with seven goals and one assist ... Also a regular on the U-17 and U-18 teams.

High School/Club: Attended and led St. Thomas High School to the state finals as a sophomore, before transferring to Mayde Creek High School, where he played his junior and senior years ... Led Bear Creek United to Regional Finals in 2002 ... Was on the Regional III ODP team.

Personal: Grew up in Houston ... At 16, tried out with Bordeaux of the France First Division, but turned down offers in order to sign a Project-40 offer from Major League Soccer ... Listens to all music, but considers house music such as DJ Tieso as his most listened to ... Is a fan of the TV show *Entourage* ... Both parents are originally from El Salvador.







Forward Height: 6-3 Weight: 200 lbs.

Born: Nov. 29, 1983 in Rio de Janeiro, Brazil

Hometown: Sao Paulo. Brazil Last Club: GAIS Göteborg (Sweden)

College: Fresno Pacific

Citizenship: Brazil (Green Card Holder)

How Acquired: Acquired by Earthquakes through a weighted lottery on Feb. 9,

2009.

Outlook: Campos returns to the United States after his stint with Swedish Allsvenskan's GAIS Göteborg and figures to add some scoring and flair to the Quakes in 2009. He scored 32 goals in 25 games for the Fresno Fuego and hopes to continue his scoring exploits with San Jose. A target forward, he also possesses a good touch and excellent field vision and should be a important part of the Quakes' attack this season.

Professional Experience: 2008: Played in eight matches with GAIS Göteborg in the Swedish Allsvenskan, the premier league in Sweden ... Played for the Fresno Fuego of the USL Premier Development League and scored 14 goals before moving on to Sweden ... Had four multi-goal games, including two hattricks, one against the Bakersfield Brigade and another versus the Los Angeles Legends ... 2007: Led the PDL in scoring with 18 goals and helped lead the Fuego to the national semifinals ... Named league MVP.

College: 2007: Scored 17 goals and tallied nine assists for Fresno Pacific University in 21 matches played ... 2007 NSCAA adidas NAIA Men's All-American ... 2005-2006: Played for Oklahoma Baptist University.

Youth: Played three years for Guarani (Sao Paulo) from 1997-2000 ... Played two years for Botafogo (Rio de Janeiro) from 2000-02.

Personal: Born in Sao Paulo. Brazil ... Likes to watch movies and browse the internet in his spare time ... Enjoys traveling ... Favorite player is Romario.

1 JOE CANNON



Goalkeeper Height: 6-2 Weight: 200 lbs.

Born: Jan. 1, 1975 in Sun Valley, Idaho Hometown: Los Altos Hills, Calif. Last Club: Los Angeles Galaxy (MLS)

College: Santa Clara Citizenship: United States

How Acquired: Acquired by Earthquakes from the Los Angeles Galaxy in ex-

change for allocation money on Jan. 10, 2008.

Outlook: Cannon continued to show that he is one of the top goalkeepers in the league in 2008, playing every minute of every game and leading the league in saves. An athletic keeper, Cannon possesses great reflexes and reactions to frustrate opposing forwards. The Quakes defense starts with the former Santa Clara University star. With a knack for stopping one-on-one opportunities, he will again be counted on for a number of spectacular saves in 2009.

2008 MLS: Finished his 2008 return to San Jose as the league leader in saves with 124 and had nine shutouts on the season ... One of six players in league to play every minute of every game ... Earned his second U.S. Soccer Foundation Humanitarian of the Year award for the Earthquakes ... Played 90 minutes 10/25 against Toronto FC to record his 131st career game as a member of the Earthquakes tying him for sixth all-time with lan Russell ... Finished year with 11,961 minutes played, good for fourth all-time in Quakes history ... His 131 career starts at the end of 2008 are also fourth all-time in San Jose history ... Made first appearance


of season on 4/3 at LA, playing 90 minutes vs. former team ... Played 90 minutes vs. CHI on 4/12, making season high six saves ... Earned first shutout on 4/19 at COL and received yellow card ... Recorded a season-high of seven saves ... Eclipsed 10,000 minutes played in Earthquakes history on 5/31 at RSL, stopped penalty kick ... Recorded third shutout of season on 6/7 at CLB ... Picked up fourth shutout in tie with RSL on 6/18 ... Posted shutout at CHI in 0-0 tie on 6/28 ... Saved penalty kick, recorded sixth shutout on 7/19 at TOR ... Had six saves on 8/3 vs. LA ... Posted seventh shutout on 8/16 vs. NE ... Registered second straight shutout on 8/23 at CHV ... Tied his 2008 season high, recording seven saves on 9/27 vs. RSL ... Received yellow card on 10/18 at KC and made season-high 10 saves ... Recorded his ninth shutout of the season on 10/25 vs. TFC.

2007 MLS: Finished the season fourth all-time in MLS history in saves (902) and shutouts (56) and fifth in wins (84) and saves percentage (73.6) ... Made his Galaxy debut in the 0-0 draw at HOU on 4/8, making four saves

REGULAR SEASON STATISTICS

Year	Team	GP	GS	MIN	SOG	sv	SHO	GA	GAA	PK	PKA	W	L	T
1999	San Jose	24	24	2160	131	96	4	32	1.33	2	6	14	10	0
2000	San Jose	26	26	2420	181	137	7	40	1.49	3	3	6	13	7
2001	San Jose	25	25	2306	134	101	7	28	1.09	3	4	13	6	6
2002	San Jose	26	26	2375	136	100	8	29	1.10	4	5	13	10	3
2003	Colorado	1	0	45	0	0	0	0	0.00	0	0	0	0	0
2004	Colorado	30	30	2700	187	150	10	32	1.07	5	7	10	9	11
2005	Colorado	27	27	2399	139	100	8	32	1.20	6	6	10	12	4
2006	Colorado	28	28	2440	146	99	7	42	1.55	3	4	9	11	7
2007	Los Angeles	29	29	2610	171	119	5	46	1.59	4	5	9	13	7
2008	San Jose	30	30	2700	166	124	9	38	1.27	3	5	8	13	9
Career		246	245	22155	1391	1026	65	319	1.30	33	45	92	97	54

Year	Team	GP	GS	MIN	SOG	SV	SHO	GA	GAA	PK	PKA	W	L	T
2001	San Jose	6	6	550	22	18	3	3	0.49	1	1	5	1	0
2002	San Jose	2	2	180	15	10	0	4	2.00	0	0	0	2	0
2003	Colorado	2	2	180	10	6	0	3	1.00	0	0	1	1	0
2005	Colorado	3	3	300	20	16	1	4	1.20	0	1	0	1	2
2006	Colorado	3	3	300	13	6	0	7	2.10	0	0	1	2	0
Career	•	18	18	1690	90	94	5	23	1.22	1	2	7	8	3



to earn the shutout ... Earned his first win in a Galaxy uniform on 4/28, making five saves vs. CHV ... Made five saves and collected his second clean sheet vs. DC on 6/2 ... Again tied a season-high, making five saves, including one on a Ned Grabavoy first half penalty kick vs. CLB on 6/23 ... Earned his third clean sheet of the season vs. CHI on 7/4 ... Made the 200th appearance of his MLS career, making five saves to earn his 55th career shutout on 8/5 at TFC ... Tied a career-high with 10 saves at NY on 8/18 ... Missed his first league game of the year vs. RSL on 9/1, sitting out with a groin injury ... SuperLiga: Earned his first clean sheet during SuperLiga in the 2-0 win against D.C. United on 8/15 ... Registered six saves, as well as one save during the penalty kick shoot out, in the SuperLiga Final loss to Pachuca.

2006 MLS: Helped lead the Rapids back to the Western Conference Championship and was a finalist for MLS Goalkeeper of the Year ... Started all 28 games that he appeared in and was named to the MLS All-Star team that defeated English Premier League champions Chelsea FC ... Collected the win in the All-Star Game, improving his record in All-Star games to 3-0-0.

2005 MLS: Played in and started 27 games for Colorado, playing 2,399 minutes and collecting a 10-12-4 record with eight shutouts ... Helped Rapids reach Western Conference Championship game.

2004 MLS: Was named MLS Goalkeeper of the Year and was a finalist for the Honda Most Valuable Player, as he finished the year with a 10-9-11 record and a 1.07 GAA ... Tallied a team record and career-high 10

shutouts and played all 90 minutes in all 30 of the Rapids regular season games.

JOE CANNON

2003 MLS: Returned to MLS, signing with the Colorado Rapids in August ... Spent eight months with RC Lens of France's Ligue 1 ... Played 45 minutes in the regular season for the Rapids and then started the entirety of both post season games against the Kansas City Wizards in the Western Conference Semifinals.

2002 MLS: Played 26 games for the Earthquakes, compiling 13-10-3 record and a 1.10 GAA en route to winning his first MLS Goalkeeper of the Year award ... Selected to MLS All-Star Game for second time and earned win in the game ... Extended shutout streak to 443 minutes vs. KC before a goal was scored in the 52nd minute on 4/13 at KC ... Set then club record for shutouts in a single season (8) after shutting out Chicago at Spartan Stadium on 7/24 ... Playoffs: Made three saves on 9/25 vs. CLB ... Made seven saves on 9/28 at CLB ... Champions Cup: Played vs. Olimpia on 3/13 at Orange Bowl ... Played vs. Olimpia on 3/13 at Sheldon Stadium ... Played on 4/17 at Pachuca ... Exhibition: Entered at halftime on 7/14 at Minnesota Thunder.

2001 MLS: Played in 25 games, logging 2,306 minutes ... Set the club record for GAA with 1.09 ... Tied former club record with seven shutouts ... Was named to the MLS All-Star team for the first time and was a finalist for MLS Goalkeeper of the Year for the first time ... Playoffs: Posted a 5-1 record with a 0.49 GAA to lead San Jose to its first MLS Cup title.

2000 MLS: Continued progress toward becoming one of league's elite ... In 26 appearances, had 1.49 GAA (fourth-best in the league) with a 6-13-7 record ... Set San Jose single-season records for saves (137) and catches/punches (106), shattering both records that he set in 1999 (95 and 76, respectively) ... Also set a then club record for shutouts (7) and starts by a goalkeeper (26) ... Two-time MLS Player of the Week ... Named team's Defensive Player of the Year.

1999 MLS: Bay Area product assumed starting goal-keeper position for San Jose in June and played all 90 minutes in each of his team's final 18 games, finishing with a career-high 14 wins and a 1.33 GAA ... Did not yield a goal in final 325 minutes.

Other Professional Experience: Played for RC Lens in 2003 in France ... Trained with FC Metz of the French First Division in January, 2002 ... Was Most Valuable Player for 1998 San Diego Flash team that won A-League's Pacific Division championship ... Nicknamed "The Wall" by his teammates as he compiled 21-7 record and 0.80 goals-against average with 12

1 JOE CANNON

shutouts, second most in league ... Also finished second in victories, saves (141), shots faced (273) and third in goals-against average ... Made all-league second team.

International: Has appeared in two games for the U.S. Men's National Team and has yet to concede a goal in two halves of play ... Made his National Team debut on 6/8/2003 against New Zealand in Richmond, Va., replacing Marcus Hahnemann at halftime of a 2-1 U.S. win ... Returned to the National Team on 3/19/2005, making his first career start against Honduras in Albuquerque, N.M. before being replaced by Kevin Hartman ... Has been a part of a number of National Team camps since his last cap, but has not made an appearance.

College: Was an All-American as a 1997 senior at Santa Clara and was a two-time All-Far West and three-time All-West Coast Conference selection ... Played at Santa Clara from 1995-97 ... Played at UC Santa Barbara as a freshman in 1993.

Personal: Son of Barbara and Joe ... Has four brothers and two nephews, Jace and Elias ... Enjoys playing golf and beach volleyball in spare time ... Speaks Spanish ... Earned Earthquakes Humanitarian of the Year

award in 2000 and 2008 ... Works with autistic children at the Independent Peer Socialization Training Program (IPSTP) in Santa Clara ... On the board of directors for IPSTP ... Took part in the Oakland Ballet's "Celebrity Nutcracker" in December 1999, 2000, and 2001 ... Started playing soccer in Mountain View-Los Altos soccer club and went on to star at St. Francis High School in Mountain View ... Played on Mountain View Los Altos Shooting Stars club team that won the national championship in 1993 under head coach Alberto Montoya ... Majored in political science at Santa Clara ... Was co-Grand Marshall at San Jose Holiday Parade on December 2, 2001 ... Twin brother Jon played minor league baseball in the San Francisco Giants organization ... Younger brother Colt is on the professional skateboarding circuit, and placed 7th at the ESPN X-Games in the Park Event in 2001 ... Younger brother Cody played on the junior national team for water polo ... Joe and twin Jon were first set of twins born in Idaho in 1975 ... Runs private goalkeeping sessions for youth players around Bay Area ... Was a competitive ski racer along with brother Jon when growing up, both were ranked skiers in the J5 ... Olympic gold medalist Picabo Street was on their ski team ... Founder of Cannon Soccer Bay Area Soccer Training and Camps ... Favorite TV Shows are 24 and Lost.





Defender Height: 6-1 Weight: 180 lbs.

Born: Aug. 8, 1983 in Portland, Ore.

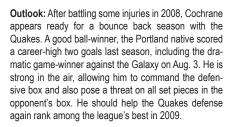
Hometown: Portland, Ore.

Last Club: Houston Dynamo (MLS) College: Santa Clara

College: Santa Clara
Citizenship: United States

How Acquired: Selected by Earthquakes in the first round of the 2007 MLS Expan-

sion Draft.



2008 MLS: Started 17 of 19 games played, recording two goals and one assist ... Made return to Quakes on 4/3 at LA, playing 90 minutes in central defense ... Played 90 minutes and picked up yellow card on 4/12 vs. CHI ... Helped Quakes earn shutout on 4/19 at COL ... Played 90 minutes and picked up yellow card on 4/27 at NY... DNP - 5/3 vs. DAL, 5/10 vs. CLB due to a concussion ... Returned to lineup on 5/17 at NE, playing 90 minutes in central defense ... Played in first professional game at Buck Shaw Stadium since college vs. HOU on 5/22 ... Received vellow card on 6/7 at CLB ... DNP - 6/28 at CHI, 7/5 at CHV and 7/12 vs. COL due to left ankle sprain ... Returned to league play, started and played 90 minutes on 7/19 at TOR ... Scored gamewinning goal on 8/3 vs. LA and received fifth yellow card ... DNP - 8/16 vs. NE due to yellow card accumulation ... Returned to lineup on 9/13 as a sub vs. HOU ... Played 100th career MLS game and recorded assist on 9/27 vs. RSL ... Started and played 90 minutes on 10/15 at HOU ... Started and played 63 minutes on 10/18 at KC ... **Exhibition:** Came in as a sub, played 45 minutes on 7/15 vs. Honduras Olympic Team ... Started and played 45 minutes vs. Seattle on 9/2 ... Started and played 79 minutes and received a yellow card vs. CD FAS on 10/7... **Open Cup:** Played first 14 minutes on 4/30 at RSL before leaving with a concussion due to a collision with Jay Ayres ... **Reserves:** Started and played 90 minutes on 10/3 at DAL and picked up yellow card ... Played 90 minutes and scored his second goal of the season on 10/25 vs. TFC.

2007 MLS: Started a career high 25 games and scored one goal ... Helped Dynamo set MLS record with only 23 goals allowed in regular season ... Team posted 13 shutouts ... Started season opener vs. LA, playing 76 minutes ... Started 13 straight games from 4/21-7/5 ... Netted only goal of the season at LA on 9/16 in a 3-1 win ... Playoffs: Played every minute of all four playoff games to help Dynamo win second straight MLS Cup ... Notched assist in series-clinching 4-1 win vs. DAL on 11/2 ... Open Cup: Started and played 33 minutes on 7/10 at Charleston Battery ... SuperLiga: Started and played 90 minutes on 7/29 in 1-1 tie vs. Morelia ... Played 90 minutes in 1-0 win vs. DC on 8/1.

REGULAR SEASON STATISTICS

Year	Team	GP	GS	MIN	G	Α	SHT	SOG	FC	FS	OF	CK	С	Е
2004	San Jose	18	18	1459	0	1	3	3	25	10	1	0	3	1
2005	San Jose	14	6	776	0	0	2	0	9	2	0	0	3	0
2006	Houston	27	24	2172	1	0	3	2	28	9	1	0	4	0
2007	Houston	25	25	2059	1	0	6	1	55	13	0	0	6	1
2008	San Jose	19	17	1535	2	1	3	2	27	7	2	0	5	0
Career		103	90	8001	4	2	17	8	144	41	4	0	21	2

Year	Team	GP	GS	MIN	G	Α	SHT	SOG	FC	FS	OF	CK	С	Е
2004	San Jose	2	2	180	0	0	0	0	3	1	0	0	0	0
2005	San Jose	0	0	0	0	0	0	0	0	0	0	0	0	0
2006	Houston	3	1	148	0	0	0	0	3	1	0	0	1	0
2007	Houston	4	4	390	0	1	2	1	4	0	0	0	1	0
Career	r	9	7	718	0	1	2	1	10	2	0	0	2	0

5 RYAN COCHRANE

2006 MLS: Played in 27 games, starting 24 ... Scored lone goal in 1-1 tie 5/27 against NE ... Accumulated four yellow cards — 4/15 at DC, 6/24 at LA, 8/12 vs. DAL, 10/7 at RSL ... Playoffs: Appeared in three matches to help Dynamo win MLS Cup ... Received a yellow card 11/12 in MLS Cup win over NE.


2005 MLS: Made six starts and appeared in 14 games in his second professional season for the Earthquakes ... Entered as a sub in 72nd minute on 4/2 vs. NE in season debut ... Received yellow card on 4/9 vs. CHV in first start of season ... DNP - 7/9 at CLB due to left hip pointer ... Started 7/20 at COL, played 89 minutes ... DNP - 7/23 vs. MET, 8/6 vs. CLB, 8/13 vs. COL, 8/20 at RSL due to right ankle sprain.

2004 MLS: Made 18 appearances (18 starts) in rookie season with San Jose ... Missed first three games of the season due to a torn meniscus in left knee ... Made MLS debut and first career start on 5/15 at DAL, played 90 minutes ... Played 69 minutes on 7/17 vs. COL ... Notched first assist of career and first career MLS point on 10/2 at COL ... Playoffs: Played 90 minutes on 10/24 vs. KC and 10/30 at KC ... Exhibition: Played 90 minutes on 5/12 vs. Sporting Lisbon in official Earthquakes debut ... Started and played entire game 6/5 vs. Canada ... Open Cup: Started on 7/14 at Portland and played 70 minutes ... Played 120 minutes 8/4 at Minnesota ... Played 76 minutes on 8/24 at KC.

International: Started all five matches for the 2003 U-20 National Team at the FIFA World Youth Championships in United Arab Emirates ... Helped U.S. to first group win ever and highest World Youth Championships finish (5th) since 1992 ... Tied for second on U-20 National Team with 20 international appearances ... Tied for most appearances with 42 ... Started three matches in U-20 CONCACAF Qualifying Tournament ... Scored first international goal vs. Qatar on May 18, 2003 ... Led U-18 team with 18 starts in 2001 ... Only player to play in all 19 matches for U-18 team in 2000 ... Started training with the U-16 national team.

College: Played three seasons for Santa Clara and was named All-American twice (2002 and 2003) ... Semifinalist for the M.A.C. Hermann Trophy as a junior in 2003 ... Helped SCU reach 2003 College Cup ... Three-time All-WCC selection ... Twice named NSCAA All-Far West First Team ... Named Soccer America Freshman All-American in 2001.

High School/Club: Led LaSalle (Portland, Ore.) to four league championships, three state finals appearances and two Oregon State High School Championships ... Earned first team all-league honors during all four years of high school ... Earned second team All-



State honors during his freshman campaign and first team honors in each of his final three years at LaSalle ... League player of the year during his sophomore, junior and senior seasons ... Earned three consecutive adidas High School All-America honors ... Named Parade All-America recipient and ... Named Gatorade's Player of the Year for Oregon in 2001 ... Played for the West Villa Soccer Club, and was a member of seven state championship teams.

Personal: Recently engaged to fiancee Ashley Clay ... Returned to school at Santa Clara in 2005 to finish degree ... A 2001 graduate of LaSalle High School in Milwaukie, Ore ... LaSalle High School Student Ambassador ... Parents are Brian and Cheryl Cochrane ... Has one sister, Melissa, and one brother, Samuel ... Featured in San Jose magazine in February 2005 ... Fan of Portland Trailblazers and Oakland A's ... Lists favorite music as "everything," but singled out Jack Johnson and Garth Brooks ... Favorite soccer memory is finishing fifth in the World Championships with USA U-20s ... Favorite athlete growing up was Michael Jordan, "because he is a great role model on and off the court." ... If not playing soccer, he would be a professional golfer.



Midfielder Height: 5-9 Weight: 150 lbs.

Born: May 27, 1983 in Philadelphia, Pa.

Hometown: Philadelphia, Pa. **Last Club:** Reading F.C. (England)

College: None Citizenship: USA

How Acquired: Signed by Earthquakes on Feb. 10, 2009.



Outlook: Convey comes to San Jose in the prime of an outstanding career after a four and a half year stint in England with Reading F.C. He was a key part of Reading's promotion to the Premier League for the first time in club history and hopes to play a big role in the Quakes rise in MLS. A left-footer who can play on the left wing or in center midfield, Convey joins a talented Quakes midfield. At just 25 years old, Convey brings over eight years of professional soccer experience to San Jose.

Professional Experience: 2004-2009: Signed with Reading F.C. prior to the 2004-05 campaign ... Played in 110 total games, starting 84 of them and recorded eight goals ... Made 98 league appearances, seven FA Cup appearances and five League Cup appearances ... 2008-09: Appeared in six league games and two League Cup matches 2007-08: Made 20 appearances with 12 starts in league games ... Scored one goal in the League Cup ... 2006-07: Made nine appearances in Premier League and played in three FA Cup matches ... Knee injury in training forced him to miss majority of season ... 2005-06: Had a standout second season with Reading in 2005-06, making 45 appearances and scoring seven goals ... Scored first goal against Millwall on 70-yard run ... Integral part of the 2005-06 Reading squad that won the Football League Championship to earn promotion to the Premiership for the first time in team history ... Team earned 106 points that season to set a league record, while scoring 99 goals and allowing just 32 ... 2004-05: Played 18 league games, two



FA Cup matches and two League Cup matches in first season in England.

2004 MLS: Played in 10 matches for D.C. United before signing with Reading F.C. in the summer ... Recorded three assists in his limited time with the club ... 5/1 tallied his first assist of the season against San Jose ... Notched assists in back-to-back games on 6/26 and 7/3 against DAL and MET.

REGULAR SEASON STATISTICS

Year	Team	GP	GS	MIN	G	Α	SHT	SOG	FC	FS	OF	CK	С	Е
2000	D.C. United	22	18	1614	0	2	38	20	30	20	8	16	5	0
2001	D.C. United	12	11	992	1	7	22	11	24	26	5	1	4	0
2002	D.C. United	26	25	2248	5	3	39	25	35	26	8	22	3	1
2003	D.C. United	19	16	1576	2	1	27	11	34	33	6	14	4	1
2004	D.C. United	10	10	823	0	3	16	4	15	18	6	23	2	0
Caree	r	89	80	7253	8	16	142	71	138	123	33	76	18	2

Year	Team	GP	GS	MIN	G	Α	SHT	SOG	FC	FS	OF	CK	С	Е
2003	D.C. United	2	2	180	0	0	1	0	3	5	1	1	0	0
Caree	r	2	2	180	0	0	1	0	3	5	1	1	0	0

BOBBY CONVEY

2003 MLS: Played in 19 matches for D.C. United ... Scored two goals and had one assist during the season ... Scored both of his goals on 5/31 against DAL in a losing effort ... Notched assist on 10/25 against KC ... Playoffs: Appeared in both playoff matches against Chicago Fire.

2002 MLS: Played in 26 matches for United, scoring five goals and recording three assists ... Scored his first goal of the season on 6/29 vs. LA ... Tallied four more goals vs. CLB on 7/13, SJ on 8/31, vs. MET on 9/14 and vs. DAL on 9/19 ... Also had an assist vs. MET on 9/14 ... Had other assists against KC on 4/20 and 5/12 versus CLB.

2001 MLS: Played in 12 matches and scored one goal, and registered seven assists ... Scored his only goal of the season in the opener on 4/7 against KC, which was the first of his career ... Had a three-assist match against NE on 5/9 ... Notched two assists on 9/1 against TB.

2000 MLS: Youngest player at the time ever signed by Major League Soccer ... Played 22 games, starting 18 for D.C. United ... First career game was 3/25 against LA ... First career start was against CLB on 5/3 ... Tallied first career point with an assist on a cross to Raul Diaz Arce on 7/4 versus COL ... Had two assists against Newcastle United in a friendly.

International: Has made 46 appearances for the United States, scoring one goal and notching five assists ... 2008: Appeared in one match ... 2007: Started in the USA's 2-0 win against Mexico in February, but missed both the 2007 CONCACAF Gold Cup and 2007 Copa America due to injury ... Returned to the team in the summer and made appearances against Sweden and Brazil ... 2006: Made eight appearances in total for the team in 2006 ... Was a member of the 2006 FIFA World Cup squad, where he appeared in all three group games for the United States ... 2005: His near-post cross to Brian McBride set up the USA's lone goal in the 1-0 qualifying win against T&T on Aug. 17 in Hartford ... Played in seven 2006 World Cup qualifying games, notching two assists to help the U.S. advance to Germany ... Made consecutive qualifying starts against Guatemala in Guatemala City and Costa Rica four days later ... 2004: Appeared in just over half of the matches, making nine appearances and seven starts ... Playing in his first two World Cup qualifiers, he earned his first points by delivering an outstanding ball to Brian Ching for the game-winning goal in the 2-0 win against El Salvador on Sept. 4 ... Played in five matches in a row, beginning with a start against on Holland on Feb. 18 ... Got his first-ever World Cup qualifying start in the 3-2 win in Grenada on June 20 ... 2003: Had his busiest year ever as a player, tying for the most appearances of any player for the MNT while captaining the U.S. Under-20 side to a quarterfinal finish in the World Youth Championship in the United Arab Emirates ... Logged serious minutes for the MNT, his 15 appearances in 16 matches tied with Landon Donovan for team best ... Netted his first goal for the senior team in timely fashion, finishing off a lightning quick counterattack by tucking a curling, left-footed strike just inside the near post to give the United States a 3-2 win against Costa Rica and third place in the Gold Cup ... Saw action in the first 13 games before sitting out the Gold Cup quarterfinal against Cuba ... 2002: His third cap for the MNT came in a 4-0 win over Honduras on March 2, 2002 ... 2001: Earned his second cap, and his first start, while holding his own in a 2-1 loss to Brazil on March 3 ... Named ESPN The Magazine's "Next 2001 Athlete" for soccer ... Named one of World Soccer Magazine's "Top 100 Rising Stars" in the world in 2000 ... U-23s: Was a part of the Under-23 squad that narrowly missed out on qualifying for the 2004 Olympics ... U-20s: Was widely hailed as the U-20 MVP in the team's run to a fifth place finish at the 2003 World Youth Championship in the UAE ... Was named by FIFA to the all-tournament team ... Captained the U-20s to a berth in the 2003 World Youth Championship at the qualifying tournament in November 2002 in Charleston, S.C. ... Represented the U.S. as a starter and youngest member of the U-20 MNT that advanced to the second round of the 2001 FIFA WYC in Argentina ... Scored three goals, including two in the opener, at the CONCACAF qualifying tournament in 2001 ... U-17s: Youngest player on the team at the 1999 FIFA U-17 World Championship ... Appeared in 45 matches for the U-17s in 1999, starting 43 and collecting 19 goals ... First Appearance: October 25, 2000, vs. Mexico ... First Goal: July 26, 2003, vs. Costa Rica.

High School/Club: Played on the varsity team at Penn Charter (Pa.) High School as an eighth grader and as a freshman ... 1999 Parade Magazine All-American ... 1998 Philadelphia High School Player of the Year as a freshman ... 1998 NSCAA Youth All-American ... Scored 12 goals as a freshman ... All-League, All-Southeastern Penn., All-East and All-State in 1998.

Personal: Makes offseason home with wife, Sloane, in Charleston, South Carolina ... Played basketball and ran track in high school ... was a three-year honor roll student at Penn Charter High School ... His older sister, Kelly, was first women's soccer player at Penn State to be named a NSCAA All-American in 1998 ... Was named *ESPN The Magazine's* "Next 2001 Athlete" ... Likes to sing.



Midfielder Height: 6-0 Weight: 180 lbs.

Born: Mar. 12, 1977 in Los Angeles, Calif.

Hometown: Salinas, Calif. Last Club: SK Brann (Norway)

College: None

Citizenship: United States

How Acquired: Acquired by Earthquakes from the Houston Dynamo in exchange

for allocation money on Feb. 14, 2008.

Outlook: Corrales made a triumphant return to the Quakes after three seasons in Norway. Taking over in central midfield, he served as the team's engine both offensively and defensively. A smart passer and good ball-winner, the North Salinas High School product will once again be counted on to jumpstart the team's offense, while slowing down the opponent's attack.

2008 MLS: Returned to MLS after three seasons in Norway ... Started and played 14 minutes 8/23 against Chivas USA to record his 126th start and 11,266 minutes as a member of the Quakes ... Now sixth all-time in club history in minutes and starts ... Started 22 games, scoring two goals and notching two assists ... Sat out eight games with MCL sprain late in season ... Made first MLS appearance since 10/21/04 on 4/3 at LA, playing 90 minutes in center midfield ... Played 90 minutes on 4/27 at NY and received yellow card ... Scored

first goal of the season on 5/10 vs. CLB ... Eclipsed 10,000 minutes played in Earthquakes history on 5/17 at NE, also picked up yellow card ... Scored second goal of season on 6/7 at CLB ... Received yellow card on 6/28 at CHI ... Recorded his first assist on 7/12 vs. COL ... Had another assist on 8/16 vs. NE ... Started and played 14 minutes at CHV on 8/23 before leaving game with left knee MCL sprain ... DNP - 8/30 vs. KC, 9/6 vs. DC, 9/13 vs. HOU, 9/27 vs. RSL, 10/2 at DAL, 10/11 vs. CHV, 10/15 at HOU, 10/18 at KC due to left knee MCL sprain ... Returned to lineup on 10/25 vs. TFC and played 90 minutes ... Exhibition: Played 45 minutes against Honduras Olympic Team on 7/15 ... Open Cup: Started and played 45 minutes on 4/30 at RSL ... Reserves: Entered as a second half sub on 10/21 at CHV.

2005-2007: Played three seasons in Norway, appearing

REGULAR SEASON STATISTICS

Year	Team	GP	GS	MIN	G	A	SHT	SOG	FC	FS	OF	CK	С	Е
1996	San Jose	11	5	461	1	1	4	3	9	5	0	0	1	0
1997	San Jose	14	11	1033	0	0	10	4	21	13	0	2	2	0
1998	Miami	1	1	90	0	0	1	1	1	0	0	0	0	0
1998	MetroStars	3	2	211	0	1	1	1	3	0	0	0	0	0
1998	Season	4	3	301	0	1	2	2	4	0	0	0	0	0
1999	MetroStars	31	31	2659	0	2	20	5	28	31	1	2	4	1
2000	MetroStars	22	15	1460	0	2	7	2	24	27	3	3	5	1
2001	San Jose	14	11	1058	1	1	17	10	32	17	0	3	5	1
2002	San Jose	28	26	2354	3	9	38	16	59	34	2	20	6	0
2003	San Jose	25	24	2080	1	2	39	14	45	26	0	1	6	2
2004	San Jose	29	28	2475	3	1	42	12	35	35	1	4	4	1
2008	San Jose	22	22	1895	2	2	29	7	29	27	1	31	5	0
Caree	r	200	176	15776	11	21	208	75	286	215	8	66	38	6

Year	Team	GP	GS	MIN	G	Α	SHT	SOG	FC	FS	OF	CK	С	Е
1996	San Jose	1	1	61	0	0	2	0	0	1	0	0	0	0
1998	MetroStars	1	0	14	0	0	0	0	1	1	0	0	0	0
2000	MetroStars	0	0	0	0	0	0	0	0	0	0	0	0	0
2001	San Jose	6	1	224	0	1	4	2	2	3	1	0	1	0
2002	San Jose	2	2	180	0	0	3	2	2	3	0	5	1	0
2003	San Jose	1	1	72	0	0	1	0	0	3	0	0	0	0
2004	San Jose	2	2	179	0	0	2	1	4	2	1	0	0	0
Career	r	13	7	730	0	1	12	5	9	13	2	5	2	0

12 RAMIRO CORRALES



in 57 games and scoring three goals with Ham-Kam and S.K. Brann ... Signed with Norwegian club Hamarkameratene (Ham-Kam) in 2005 ... Played most of the 2005 season at left back for Ham-Kam ... Named team MVP of Ham-Kam in 2006 by local newspaper and the team's supporter's club ... Moved to S.K. Brann in 2007 and helped team win its first league title in 44 years.

2004 MLS: Netted three goals and registered one assist in 29 games to help Quakes earn playoff berth ... Played 90 minutes 4/3 at DC ... Received red card in 73rd minute vs. CHI on 4/10 ... Came on as a sub in 22nd minute on 4/24 at COL ... Returned to starting lineup at left back on 5/1 vs. DC ... Scored first goal of season on 7/7 vs. DAL ... Notched an assist on 7/17 vs. COL ... Scored a goal on 8/21 vs. DAL ... Scored goal on 10/16 at DAL, goal put Quakes into MLS Cup Playoffs ... Exhibition: Played 90 minutes vs. Sporting on 5/12 ... Started and played 71 minutes on 6/5 vs. Canada ... Open Cup: Started and played 70 minutes 7/14 at Portland, scored goal in 55th minute ... Played 109 minutes, was ejected for second yellow card on 8/4 at Minnesota Thunder ... Playoffs: Started and played 90 minutes on 10/24 vs. KC ... Started on 10/30 at KC ... Champions Cup: Played 90 minutes 3/17 at LDA ... Played 90 minutes 3/24 vs. LDA.

2003 MLS: Scored one goal and had two assists in 25 games (24 starts) ... Scored game-winning goal on 8/24 vs. DC ... Notched two assists on 9/20 at KC ... Playoffs: Strained right hamstring on 11/1 at LA,

subbed out in 72nd minute ... DNP – right hamstring strain on 11/9 vs. LA, 11/14 vs. KC, 11/23 vs. CHI in MLS Cup ... **Champions Cup:** Played 90 minutes 3/16 at CSD Municipal ... Played 90 minutes 3/26 vs. CSD Municipal ... **Open Cup:** Played 90 minutes at Seattle on 8/5 ... **Exhibition:** Played 90 minutes on 9/1 at Vancouver and 10/14 vs. Chivas.

2002 MLS: Corrales enjoyed a very productive season in 2002, leading the Quakes in assists with nine and striking for three goals ... Appeared in every regular season game, racking up 2,354 minutes ... Named the MLS Player of the Week on 8/26 for his career-high four point performance (one goal, two assists) vs. DAL on 8/21 ... Corrales recorded two game-winning goals on 5/4 vs. CLB and on 6/29 vs. KC ... Playoffs: Started and played 90 minutes on 9/25 vs. CLB and 9/28 at CLB ... Champions Cup: Entered as substitute vs. Olimpia on 3/13 at Orange Bowl and on 3/16 at Sheldon Stadium ... Played 90 minutes on 4/17 at Pachuca ... Registered a goal vs. Pachuca on 4/24 ... Open Cup: Recorded an assist on 7/17 at SEA ... Played full 101 minutes on 8/7 vs. LA ... Exhibition: Entered as a sub at halftime on 7/14 at Minnesota Thunder ... Wore captain's armband on 9/18 vs. Club America.

2001 MLS: Returned to San Jose and played in 14 games, starting 11 ... Scored one goal and registered one assist in 1,058 minutes ... Made first start of season and scored first goal on 7/4 vs. MIA ... Registered an assist on 8/8 at NE ... Playoffs: Played in all six matches in playoffs to help team to MLS Cup ... Started in place of injured Manny Lagos at left midfield and played all 96 minutes in MLS Cup Final on 10/21 vs. LA at Crew Stadium.

2000 MLS: Split the season between the MetroStars and the U.S. Olympic Team to play in qualifiers (May) and the Olympics in Sydney, Australia (September) ... Started 15 of the 22 MLS games he played ... Recorded two assists in 1.460 minutes.

1999 MLS: Started a career-high 31 games mostly on the left side of the defense ... Notched two assists on the season on 5/15 vs. MIA and 9/18 at DC ... Spent part of his off-season training with the U.S. U-23 National Team.

1998 MLS: Drafted by the Miami Fusion in the eighth round of the 1998 MLS Expansion Draft ... Appeared in three games for the MetroStars in 1998 after joining the team on June 5 ... Registered his only assist of the season on 6/13 ... Named to Soccer America's Team of the Week for June 14 ... Trained with the full U.S. National Team prior to the 1998 World Cup in France.

1997 MLS: Started 11 of 14 games for San Jose,

RAMIRO CORRALES

but did not register a point ... Showed his versatility, playing several different positions, including central midfield.

1996 MLS: Notched one goal and one assist as a member of San Jose in starting five of 11 games ... Made MLS debut on 4/28 as a substitute at LA ... Notched first career assist at DAL on 6/8 ... Netted first career goal on a free kick vs. TB on 9/18 ... Scored goal against Quan Xing on tour of China in 3-0 win.

International: Made two appearances for the senior national team in 2008, starting and playing left back on 1/19 vs. Sweden at The Home Depot Center and 2/7 vs. Mexico in Houston ... Previously made three appearances on 10/16/96 against Peru, 1/29/97 and 2/1/97 against China ... Logged most minutes for U-23 National Team in 1998 and scored two goals ... Started all four matches for Olympic Team in qualifying in Hershey, PA in April of 2000 ... Appeared in two matches at 2000 Sydney Olympics, where he helped U.S. reach the semifinals ... Played for the U-20 National Team at the 1997 World Youth Championships in Malaysia (U-23) ... Was a mainstay at left back for the U-20s, appearing in all 11 games in 2000 and tallying two assists ... Appeared in 15 overall U-20 games in 1997.

Personal: Did not play college soccer, instead opting to become a professional and enter the 1996 MLS Draft ... Trained with famed Belgian team Anderlecht in 1997 ... Attended North Salinas High School ... One of the best card players on the team ... Family is from Culiacan, Sinaloa in Mexico ... Two sisters (Maribel and Graciela) ... Started playing soccer when he was six ... Lived in Mexico from age 7-15 ... Favorite Mexican team is Club America, was able to play against them September 18, 2002 in an international friendly and was designated captain in that game by Frank Yallop ... Diego Maradona was his favorite soccer player when he was growing up ... Enjoys playing volleyball ... Youngest player to appear in an MLS game during the 1996 season.



20 JOHN CUNLIFFE



Forward Height: 5-11 Weight: 160 lbs.

Born: Aug. 8, 1984 in Bolton, England

Hometown: Bolton, England Last Club: Chivas USA (MLS) College: Fort Lewis College Citizenship: England

How Acquired: Acquired by Earthquakes from Chivas USA in exchange for M

Chris Pozniak on March 28, 2008.

Outlook: Cunliffe is a crafty left-footer with a nose for the goal. In just four starts in 2008, he netted two goals for the expansion Quakes. While playing mainly as a forward, he also spent time at left back and center midfield in exhibitions and the reserve division. His versatility could make him a key member of Frank Yallop's squad in 2009.

2008 MLS: Appeared in 12 games with four starts and recorded two goals ... Made Quakes debut on 4/3 at LA, entering as a sub in the 69th minute ... Scored first goal of the season on 5/31 at RSL ... Made first start and played 76 minutes on 6/7 at CLB ... Received a yellow card on 6/14 vs. LA ... Scored second goal of season at DC on 6/22 ... Exhibition: Started and played 67 minutes, assisted Jovan Kirovski's goal on 7/15 vs. Honduras Olympic Team ... Played 90 minutes at center midfield and left back on 9/2 vs. Seattle ... Started and played 90 minutes vs. CD FAS on 10/7 ... Open Cup: Played 90 minutes at forward on 4/30 at RSL ... Reserves: Appeared in 11 matches for the reserve side ... Played 90 minutes at forward at LA on 4/4 ... Played 90 minutes on 4/20 at COL ... Played 90 minutes on 5/4 vs. DAL, 5/23 vs. HOU, at RSL on 6/1 and 7/12 vs. COL ... Entered as a sub at halftime vs. LA on 8/3. ... Started and played 90 minutes vs. RSL on 9/28, vs. CHV on 10/12, at HOU on 10/15, vs. CHV on 10/21.

2007 MLS: Recorded 494 minutes in rookie season for Chivas USA ... Started five of the 15 games he appeared in ... Scored three goals and recorded one assist ... Notched assist in MLS debut on Apr. 7 vs. Toronto, setting up Sacha Kljestan ... Scored first career

goal on July 29 vs. KC ... Netted a pair of goals at RSL on Oct. 6 ... **Playoffs:** Logged 49 minutes and started one of two postseason games vs. KC.

College: Made 86 appearances in four seasons with Fort Lewis College in Durango, Colo. ... Holds the Skyhawks' all-time records of 75 goals and 62 assists ... Named an All-American three times ... Played for Boulder Rapids Reserves of the PDL during college ... 2006: Had three hat tricks in three games ... Scored two goals a game five times ... Scored 29 goals for the season ... 2005: Notched 20 goals and 22 assists ... 2004: Scored four goals in a 11-0 shutout win over CCUM ... Scored 14 goals on the season ... 2003: Recorded 12 goals and seven assists.


High School/Club: Trained in youth ranks of Manchester United and Blackburn Rovers.

Personal: Parents are Stephen and Penelope ... Longtime Manchester United fan ... Has an older sister, Francesca, and an older brother, Joshua ... Majored in psychology at Fort Lewis College.

REGULAR SEASON STATISTICS

Year	Team	GP	GS	MIN	G	Α	SHT	SOG	FC	FS	OF	CK	С	Е
2007	Chivas USA	15	5	494	3	1	16	8	8	5	7	5	0	0
2008	San Jose	12	4	389	2	0	10	3	10	8	2	0	1	0
Career		27	9	883	5	1	26	11	18	13	9	5	1	0

Year	Team	GP	GS	MIN	G	Α	SHT	SOG	FC	FS	OF	CK	С	Е
2007	Chivas USA	2	0	49	0	0	2	0	1	0	1	0	0	0
Career	r	13	7	730	0	1	12	5	9	13	2	5	2	0



2 ERIC DENTON



Defender Height: 5-9 Weight: 160 lbs.

Born: Feb. 8, 1978 in Falls Church, Va.

Hometown: Manteca, Calif. Last Club: Colorado Rapids (MLS)

College: Santa Clara Citizenship: USA

How Acquired: Signed by Earthquakes on April 2, 2008.



Outlook: Denton made an impressive return to MLS in 2008 after sitting out the entire 2007 season. He became a fixture at left back from one of the league's top defenses and he looks to build on that success this season. Possessing a nice touch on the ball, Denton is able to play out of the back and help start the team's attack from the back.

2008 MLS: Started 26 games at left back for San Jose, logging in 2209 minutes for the season ... First year back in MLS since 2006 when he played for Colorado Rapids ... Received yellow card on 5/17 at NE ... Received yellow card on 6/2 at DC ... Received yellow card on 6/28 at CHI ... Recorded first assist of the season on 8/3 vs. LA

CHI ... Recorded first assist of the season on 8/3 vs. LA ... Received a yellow card on 8/16 vs. NE ... Notched second assist of the season on 9/6 vs. DC ... Exhibition: Played 45 minutes as a sub on 7/12 vs. Honduras Olympic Team ... Entered as a sub in the 79th minute vs. CD FAS on 10/7 ... Open Cup: Started and played 90 minutes on 4/30 at RSL ... Reserves: Played 90 minutes at left back on 4/4 at LA ... Tied game with goal in 88th minute on 4/20 at COL.

draft, but was released prior to the season.

2006 MLS: Started and played 22 matches for the Rapids ... Notched two assists ... Recorded assist at LA on 5/20 ... Notched assist on 6/21 vs. CHV ... Helped Colorado earn a playoff berth and reach the Western Conference Championship Game.

2005 MLS: Made Rapids debut on 4/9 vs. Dallas ... Recorded five assists and one goal on the season ... Netted his first goal as a Rapid on 7/23 vs. Chicago ... Played every minute of every game in playoffs to help Rapids reach Western Conference Championship.

2004 MLS: Made 18 appearances for the Crew ... Notched two assists on the season ... First assist came on 5/24 at CHI ... Recorded assist on Jeff Cunningham's game-winner on 5/29 vs. SJ.

2003 MLS: After starting 25 matches in Columbus in 2003, Denton was named the Crew ADT Defender of the year ... Scored two goals and had one assist in 26 appearances.

2002 MLS: Denton joined the Columbus Crew, where

2007 MLS: Picked up by New York Red Bulls in waiver

REGULAR SEASON STATISTICS

Year	Team	GP	GS	MIN	G	Α	SHT	SOG	FC	FS	OF	CK	С	Е
2000	D.C. United	16	12	1114	0	1	3	1	7	10	1	7	2	0
2001	D.C. United	11	9	773	1	2	5	4	9	6	0	6	1	0
2001	Tampa Bay	13	12	1111	0	2	5	2	11	12	0	5	4	0
2001	Season	24	21	1884	1	4	10	6	20	18	0	11	5	0
2002	Columbus	23	22	1875	1	4	8	4	27	22	0	18	1	0
2003	Columbus	26	25	2336	2	1	10	7	31	25	0	2	7	0
2004	Columbus	18	16	1310	0	2	4	2	17	10	3	0	4	0
2005	Colorado	31	30	2963	1	5	23	4	41	27	5	42	5	0
2006	Colorado	22	22	1890	0	2	10	1	22	13	3	7	2	1
2008	San Jose	26	26	2209	0	2	3	1	23	13	2	0	5	0
Career		186	174	15311	5	21	71	26	188	138	14	87	31	1

Year	Team	GP	GS	MIN	G	Α	SHT	SOG	FC	FS	OF	CK	С	Е
2002	Columbus	5	5	470	0	0	2	1	6	4	1	0	1	0
2005	Colorado	3	3	300	0	0	1	0	3	1	0	7	1	0
Caree	r	8	8	770	0	0	3	1	9	5	1	7	2	0

he started 22 matches and appeared in 23 ... Playoffs: Started and played every minute of all five matches ... Open Cup: Started three out of four matches in the 2002 U.S. Open Cup, where he helped lead the Crew to an Open Cup title.

2001 MLS: After a three-way trade, Denton became part of the Tampa Bay Mutiny, where he played in all 13 games after arriving in Tampa Bay ... Scored first career goal vs. SJ on 4/12 ... Also notched two assists for D.C. United prior to trade ... Recorded two assists for the Mutiny.

2000 MLS: In his first major league season Denton made 16 appearances, starting 12 of these matches for D.C. United ... Notched one assist.

International: Made two appearances for the United States U-23 Olympic squad during the qualifying stages.

College: Denton played four years at Santa Clara

University, appearing in all 83 matches, where he led the Broncos to the championship game of the 1999 NCAA College Cup ... Named third-team NSCAA All-American in his junior year, and a first-team NSCAA All-American after his senior season.

High School/Club: Attended East Union High School in Manteca, Calif. ... Also lettered in football, basketball, and baseball ... Scored 17 goals and added 18 assists in his one year as a junior ... Named All-Valley Oak League ... Played seven years with the Stockton Cougars club team, totaling 305 goals and 412 assists over that span ... Helped lead the Cougars to the State Cup Championship in 1991.

Personal: Was the Colorado Rapids spokesperson for the "Make Sun Safety Your Goal" community program to fight skin cancer ... Awarded the Rapids' 2005 "Black & Blue Player of the Year Award", presented annually to the player who most exemplifies the true spirit of the franchise and gives his all on the field every game.



NICK GARCIA



Defender Height: 5-10 Weight: 175 lbs.

Born: Apr. 9, 1979 in Plano, Texas

Hometown: Plano. Texas

Last Club: Kansas City Wizards (MLS)

College: Indiana Citizenship: USA

How Acquired: Acquired by Earthquakes from the Kansas City Wizards in exchange for the first overall draft pick in the 2008 MLS SuperDraft on Jan. 15, 2008.

Outlook: One of the league's most experienced defenders, Garcia enjoyed a strong first season in San Jose in 2008, helping the team post the fourth-best goals against average in the league despite being an expansion side. Entering his 10th season in the league, he continues to be one of the most consistent defenders in the league. Head coach Frank Yallop will rely on Garica's leadership and experience to organize the backline in 2009, as the Quakes aim for the playoffs in their second season back in MLS.

2008 MLS: Started 24 games ... Debuted with Quakes on 4/3 at LA, playing 90 minutes in central defense ... Helped team pick up first shutout on 4/19 at COL and received yellow card ... Played 90 minutes on 4/27 at NY, cleared two balls off the goal line, and received yellow card ... DNP - 5/17 at NE due to groin strain ... Returned to starting lineup on 5/22 vs. HOU ... Notched first assist of the season on 5/31 at RSL ... DNP - 6/7 at CLB. 6/14 vs. LA. 6/18 at RSL and 6/22 at DC due to right MCL sprain ... Returned to starting lineup, played 90 minutes on 6/28 at CHI ... DNP - 7/19 at TOR due to

vellow card accumulation ... Had an assist and received yellow card on 8/16 vs. NE ... Received yellow card on 9/27 vs. RSL ... Picked up yellow card on 10/18 at KC.

2007 MLS: Started and played in 27 matches, logging 2,240 minutes ... Missed just three games on the season ... DNP - 5/26 at NE due to abdominal strain ... Also missed matches on 4/14 vs. DC and 8/29 at RSL ... Played full 90 minutes 19 times during the season ... Helped Wizards to 11-12-7 record and a playoff berth ... Notched only assist of season, setting up Yura Movsisyan's game-winner on 7/29 vs. Chivas USA ... Played in 200th game of his career on 4/28 at Toronto. a 1-0 KC win ... Playoffs: Played full 90 minutes in all three postseason matches, helping the Wizards to the Western Conference Championship ... Helped team post back-to-back shutouts against CHV on 10/27 and 11/3 in first round series.

2006 MLS: Ended the 2006 season tallying 2,519 minutes on the field and starting 29 games ... Scored one goal for the Wizards and recorded three shots on goal ...

REGULAR SEASON STATISTICS

Year	Team	GP	GS	MIN	G	Α	SHT	SOG	FC	FS	OF	CK	С	Е
2000	Kansas City	32	32	2916	0	0	1	0	33	47	0	0	3	0
2001	Kansas City	24	24	2142	0	0	1	0	23	27	0	0	5	2
2002	Kansas City	27	27	2499	0	2	2	0	23	37	0	2	5	1
2003	Kansas City	29	29	2689	0	0	7	2	35	32	1	0	5	1
2004	Kansas City	26	26	2295	0	1	4	1	31	18	2	0	6	0
2005	Kansas City	30	30	2678	0	0	7	3	28	34	0	1	3	0
2006	Kansas City	29	29	2519	1	0	4	3	29	31	0	0	6	1
2007	Kansas City	27	27	2420	0	1	2	1	32	24	0	0	4	0
2008	San Jose	24	24	2151	0	2	0	0	27	16	0	0	8	0
Career	r	248	248	22309	1	6	28	10	261	266	3	3	45	5

Year	Team	GP	GS	MIN	G	Α	SHT	SOG	FC	FS	OF	CK	С	Е
2000	Kansas City	7	7	659	0	0	0	0	6	11	0	0	3	0
2001	Kansas City	3	3	270	0	0	0	0	4	2	0	0	0	0
2002	Kansas City	3	3	279	0	1	1	0	8	7	0	0	1	0
2003	Kansas City	3	3	297	0	0	0	0	3	5	0	0	0	0
2004	Kansas City	4	4	360	0	0	0	0	5	4	0	0	0	0
2007	Kansas City	3	3	270	0	0	0	0	6	2	0	0	2	0
Career	r	23	23	2135	0	1	1	0	32	31	0	0	6	0



Anchored a defense that posted its third shutout of the season at CLB on 6/10 ... Scored his first career goal in his 181st career match vs. DC on 6/28 ... Started 10th straight game, playing the full 90 vs. LA on 7/1.

2005 MLS: Started and appeared in 30 matches for Wizards ... Missed his only two games of the season, at NE on 8/6 and at CHI on 8/10, while serving a two-game suspension for a foul that took place at CLB on 7/23 ... Returned and appeared in the last 10 matches of the season ... Ended the 2005 season with 168 career appearances in a Wizards uniform, moving into third place in franchise history in games played (168), games started (168) and minutes played (15,219).

2004 MLS: Missed his first ever game due to injury vs. COL on 5/1 with inflammation in his right foot... Registered his first assist of the season vs. DAL 7/3 ... After playing most of the season at either right back to left back, Garcia moved into a central defense role in mid-september and helped the team to three consecutive 1-0 shutouts vs. SJ on 9/18, vs. CHI in USOC Final on 9/22 and vs. COL on 9/25 ... Playoffs: Played every minute in the Wizards' four postseason matches, including the MLS Cup Final vs. DC on 11/14.

2003 MLS: Appeared in 29 matches for the Wizards, starting all 29 contests and logging 2,689 minutes ... Missed just one game in 2003 at COL on 7/4 due to a red card suspension... Started vs. SJ on 8/8 to

mark his 100th career MLS start, becoming the 100th player in MLS history to reach that mark and also the youngest to start 100 games ... **Playoffs:** Started and played every minute of the Wizards three postseason matches.

2002 MLS: Appeared in 27 of the Wizards 28 regular season matches ... Registered his first career MLS point, assisting on Chris Klein's goal at MET on 5/25.

2001 MLS: Appeared in 24 of 27 games, starting and playing every minute in all 24 games at both center back and right back ... The three matches he missed were due to suspensions ... Playoffs: Played every minute of all three playoff matches against Miami.

2000 MLS: Made his MLS debut, starting as a central defender vs. CHI on 3/25 ... Was a key part of a defensive unit that had a then MLS record 681-minute scoreless streak from 4/19 to 5/27 ... Helped the Wizards tie a league record with their 12th shutout of the season on 6/24 ... Finished the season by playing every minute of every game (2,916 minutes), setting the MLS rookie record and tying teammate Peter Vermes for third in minutes played in 2000 ... Playoffs: Played every minute of the Wizards seven postseason matches, including their win against the Chicago Fire to win MLS Cup 2000 ... Helped anchor a Wizards back line that allowed just four goals in seven matches, including five shutouts.

3 NICK GARCIA

International: Trained with the U.S. national team during first camp of 2005 in preparation for first World Cup Qualifying match ... Played the full 90 minutes in a friendly against Denmark on 1/18/04, his sixth career cap (as of March 1, 2005) ... Invited to the U.S. National Team's first training camp of 2003 ... Made his first career appearance with the National Team on 1/18/03, coming on as a sub against Canada ... Was invited back to U.S. training camp for a pair of friendly matches against Argentina and Jamaica in February 2003 ... Made his first start for the U.S. against Jamaica 2/12/03 ... Was first called up for National Team duty shortly after the MLS Cup 2000 but did not appear in a match ... U-20: Twenty career caps and 46 appearances for the U.S. U-20 National Team ... Scored one goal and had one assist in 1999 ... Scored six goals in 11 international appearances in 1998, including four during the CONCACAF U-20 qualifying tournament in Trinidad ... Scored a pair of goals against Canada and another two against Trinidad & Tobago ... Made his U-20 debut on May 17, 1998 against Mexico ... Appeared in two international matches with the U-18 team in 1997 ... Member of 1997 U.S. U-17 World Championship team that competed in Ecuador ... Member of U-20 World Championship team in Nigeria in 1999.

College: Played three seasons for Indiana Hoosiers, helping them win back-to-back NCAA titles in 1998 and 1999 ... Most Outstanding Defender of 1998 and 1999 College Cups ... Named Soccer America's Collegiate MVP and NSCAA First Team All-American in 1999 ... Twice named Missouri Athletic Club Player of the Year Finalist and Hermann Trophy Finalist (1998, 1999) ... Three-time All-Big Ten First Team selection NSCAA Second Team All-American in 1998 ... National Freshman of the Year and Big Ten Freshman of the Year in 1997

Personal: Celebrated birth of first child, son, Cruz Garcia, with wife MeLinda in January of 2008 ... Favorite player is Dutchman Clarence Seedorf ... Enjoys fishing, playing cards, cooking, reading books and going on vacation ... Majored in legal studies at Indiana ... Was a member of five consecutive championship teams, winning two high school state championships in 1996 and 1997, back-to-back NCAA titles with Indiana in 1998 and 1999, and then helping the Wizards to the 2000 MLS Cup championship ... Was 1997 Gatorade National High School Player of the Year ... Played for Dallas Texans club ... Has been involved with Leukemia and Lymphoma Society, CASA and Big Brothers/ Big Sisters ... Can play the saxophone.





Midfielder Height: 5-7 Weight: 150 lbs.

Born: July 1, 1983 in Joliet, III. Hometown: New Lenox, III. Last Club: Columbus Crew (MLS)

College: Indiana Citizenship: USA

How Acquired: Selected by Earthquakes in the third round of the 2007 MLS

Expansion Draft.



Outlook: Grabavoy got off to a hot start in 2008 from his role in the central midfield. He piled up four assists in the first two months of the season. Slowed by a sports hernia injury in the middle of the season, he still managed to appear in 24 games with 21 starts. A good passer and possession player, Grabavoy provides Yallop with another solid option in central midfield for the Quakes. He needs just six appearances to reach the century mark for games played in MLS.

2008 MLS: Started 21 of 24 games played ... Recording four assists to tie for second on the team in that category ... Played 85 minutes in Quakes debut on 4/3 at LA, paired with Ramiro Corrales in central midfield ... Notched first assist of year on 4/19 at COL, setting up Kei Kamara's goal ... Assisted Ryan Johnson's 89th minute goal on 5/10 vs. CLB ... Started at forward on 5/17 at NE ... Recorded assist on Kei Kamara's goal on 5/22 vs. HOU ... Set career-season high of four assists on 5/31 at RSL ... Picked up yellow card on 6/18 at RSL ... DNP - 8/3 vs. LA due to sports hernia surgery ... Made first appearance since 7/12 on 8/23 at CHV ... Started and played 67 minutes on 8/30 vs. KC ... Started and played 58 minutes vs. DC on 9/6 ... Started and played 90 minutes vs. HOU on 9/13 ... Started and played 90 minutes on 10/2 at DAL ... Exhibition: Scored goal, started and played 90 minutes on 7/15 vs. Honduras Olympic Team ... Played 20 minutes as a sub 2007 MLS: Played in a career-high 26 games, starting 24 ... Netted career-high three goals and dished out three assists ... Started and played 90 minutes in first three games of the season ... Scored Crew's first goal of the season on 4/19 vs. NE in a 2-2 tie ... Recorded only goal for Crew in a 1-1 tie vs. CHV on 5/12 ... Notched two assists in 3-3 tie at NE on 6/16 ... Scored third goal of season on 6/23 at LA.

2006 MLS: Appeared in 17 games (10 with the Crew), starting five (three with the Crew) ... Notched one assist 10/7 at Chicago ... Missed four games following sports hernia surgery ... Acquired by Crew from Galaxy on 5/12 ... Made a memorable Crew debut by scoring the game-winning goal vs. Colorado at Crew Stadium on 5/13 ... Reserves: Appeared in six games, all starts, and notched one assist.


2005 MLS: Appeared in 12 games for the Galaxy's first team, nine of them starts, and picked up three assists ... Reserves: Saw time in six games, scoring one goal and dishing out three assists ... Playoffs: Started all

REGULAR SEASON STATISTICS

Year	Team	GP	GS	MIN	G	Α	SHT	SOG	FC	FS	OF	CK	С	Е
2004	Los Angeles	15	11	928	1	3	7	7	15	14	1	19	2	0
2005	Los Angeles	12	9	656	0	3	8	0	8	18	0	9	0	0
2006	Los Angeles	7	2	350	0	0	7	2	7	5	0	0	0	0
2006	Columbus	10	3	388	1	1	7	3	9	6	2	2	1	0
2006	Season	17	5	738	1	1	14	5	16	11	2	2	1	0
2007	Columbus	26	24	2093	3	3	37	17	22	34	2	11	2	0
2008	Earthquakes	24	21	1709	0	4	14	2	21	18	0	8	2	0
Caree	,	94	70	6124	5	14	80	31	82	95	5	49	7	0

PLAYOFFS STATISTICS

Year	Team	GP	GS	MIN	G	Α	SHT	SOG	FC	FS	OF	CK	С	Е
2005	Los Angeles	4	4	298	1	0	6	3	3	6	0	0	0	0
Career		4	4	298	1	0	6	3	3	6	0	0	0	0



four games for Galaxy to help them win the MLS Cup Championship ... Scored a goal in SJ on 10/29 that gave L.A. a berth to the Western Conference Final.

2004 MLS: Appeared in 15 matches for the Galaxy, making 11 starts, in his rookie campaign ... Scored lone goal of his rookie season on a free kick vs. Colorado on 7/10 ... Earned his first career point and assist at SJ on 5/22 ... His two other assists were game winners: in stoppage time vs. CHI on 6/12 and vs. S.J. on 7/4 ... Originally selected by L.A. in the second round (No. 14 overall) of the 2004 MLS SuperDraft.

International: Represented the U.S. national team at virtually every youth national team level ... 2003: Played in four matches, starting three, for the U.S. U-20 National Team at the 2003 FIFA World Youth Championship ... 2002: Appeared in four matches with the U-20s ... 2001: Was the leading scorer on the U-18s in 2001 with seven goals games ... 1997: A member of the first class of players in U.S. Soccer's U-14 boys national team program.

College: Finished his three-year career at Indiana with 57 points, on 18 goals and 21 assists, in 54 appearances (42 starts) ... Co-captained the Hoosiers squad to 2003 NCAA championship at Crew Stadium ... Gave up his final year of eligibility at Indiana to sign with the MLS Project-40 program in 2004 ... Twice named All-American by NSCAA/adidas ... two-time All-Big Ten First Team selection ... Named to College Cup all-tournament team ... MAC Hermann Trophy Semifinalist as a junior.

High School/Club: Named 2000 Gatorade National High School Player of the Year ... Selected as the 2000 NSCAA/adidas National High School Player of the Year ... Led Lincoln-Way Central High School to two-straight Illinois state championship games ... Played for the Chicago Magic.

Personal: Married wife Monica in December, 2008 ... Son of Ned and Lynn Grabavoy Has two sisters, Natalie and Tiffany, and one brother, Nick ... Enjoys music, sports and hanging out with friends ... Plays the guitar ... Hits the links in his spare time.



Defender/Midfielder

Height: 6-2 Weight: 185 lbs.

Born: April 7, 1981 in Palo Alto, Calif. **Hometown:** San Jose, Calif.

Last Club: Colorado Rapids (MLS)

College: Portland Citizenship: USA

How Acquired: Acquired by Earthquakes from the Colorado Rapids, along with Jovan Kirovski in exchange for GK Preston Burpo and a fourth round draft pick in

the 2009 MLS SuperDraft on May 21, 2008.

Outlook: Gray returned to his hometown for the second time in 2008 and showed his versatility, playing in central midfield and central defense. The former Leigh High School star will push for a spot in the lineup in 2009. An excellent distributor from the back with the ability to shoot from long range, he can help start the attack either from the back or midfield. Gray provides head coach Frank Yallop with a strong option on the backline or in midfield.

2008 MLS: Made seven starts out of 13 appearances with San Jose ... Made two appearances with Colorado prior to coming to San Jose ... Made 18-man roster for match vs. HOU on 5/22 ... Made first Quakes appearance since 2005 on 5/31 at RSL ... Made first start on 6/7 at CLB and started seven games for San Jose from 6/7-7/12 ... Played central defense on 6/18 at RSL and received yellow card ... Received a yellow card on 7/5 at CHV ... Made first appearance since 7/19 on 8/23 at CHV, entering in 14th minute for injured Ramiro Cor-

rales ... Entered as a sub in the 81st minute against DC on 9/6 ... DNP- 9/27 vs. RSL due to right groin strain ... Entered as a sub in the 80th minute on 10/15 at HOU ... Exhibition: Played 90 minutes on 9/2 vs. Seattle ... Started and played 90 minutes vs. CD FAS on 10/7 ... Reserves: Played in midfield for 90 minutes on 5/23 vs. HOU and 6/1 at RSL ... Scored goal on 8/3 vs. LA ... Played 90 minutes on 10/3 at DAL ... Played 90 minutes vs. CHV on 10/12 ... Played 90 minutes and earned yellow card on 10/21 at CHV.

2007 MLS: Started season with Houston Dynamo ... Made nine appearances with Dynamo, notched one assist ... Recorded assist on June 7 vs. COL ... Traded to Galaxy on July 3 ... Made Galaxy debut, playing all 90 minutes in central midfield vs. CHI on 7/4 ... Eclipsed the 10,000 career minutes played mark vs. DC on 8/9 ... Injured his right calf during training before the game against NE on 8/12 ... Missed more than a month before returning to light training in mid-September ... Returned

REGULAR SEASON STATISTICS

Year	Team	GP	GS	MIN	G	Α	SHT	SOG	FC	FS	OF	CK	С	Е
2002	Chicago	25	20	1780	2	5	18	7	17	16	1	0	1	0
2003	Chicago	28	20	1910	2	1	25	10	24	14	1	0	3	0
2004	Chicago	25	23	2112	1	0	20	6	8	13	2	0	2	0
2005	Chicago	6	5	508	1	0	6	2	10	4	1	0	2	0
2005	San Jose	20	20	1773	1	2	10	2	8	5	1	0	1	0
2005	Season	26	25	2281	2	2	16	4	18	9	2	0	3	0
2006	Houston	18	8	868	0	0	4	0	5	1	0	1	1	0
2007	Houston	9	8	732	0	1	10	4	4	4	1	0	0	0
2007	Los Angeles	6	5	463	0	0	4	0	5	1	0	1	1	0
2007	Season	15	13	1195	0	1	14	4	9	5	1	1	1	0
2008	Colorado	2	1	100	0	0	0	0	2	0	0	0	1	0
2008	San Jose	13	7	742	0	0	13	3	18	7	0	0	4	0
2008	Season	15	8	842	0	0	13	3	20	7	0	0	5	0
Caree	r	152	117	10988	7	9	110	34	107	66	8	1	17	0

PLAYOFFS STATISTICS

Year	Team	GP	GS	MIN	G	Α	SHT	SOG	FC	FS	OF	CK	С	Е
2002	Chicago	2	2	168	0	1	4	1	5	1	0	0	0	0
2003	Chicago	2	0	74	0	1	1	0	1	1	0	0	0	0
2005	San Jose	2	2	164	0	0	2	1	3	0	0	0	1	0
2006	Houston	1	0	18	0	0	0	0	0	0	0	0	0	0
Career	•	7	4	424	0	2	7	2	9	2	0	0	1	0



to the lineup playing the final 26 minutes off the bench vs. HOU on 9/16 ... Made his first start since 8/9, playing the full 90 minutes in central midfield at RSL on 9/19.

2006 MLS: Started eight of 18 games for Houston ... Helped team capture MLS Cup Championship ... Open Cup: Yellow card on 8/2 against the Carolina Dynamo (PDL) in the 4th round of the Lamar Hunt U.S. Open Cup ... Reserves: Played in and started 10 games for 900 minutes.

2005 MLS: Joined the Earthquakes in trade on June 13 and proceeded to play and start in all 20 games he was available for Quakes ... Team lost only one match following Gray's arrival (15-1-4 record) ... Scored one goal and registered two assists ... Appeared in six of Chicago's 13 games in the 2005 season ... Traded to the Earthquakes on 6/13 ... Made Earthquakes debut on 6/18 vs. RSL, scored his first goal ... Notched first assist on 7/2 at DAL ... Played in 100th MLS game 9/21 vs. Chicago, registered assist ... Playoffs: Started on 10/23 at LA and 10/29 vs. LA.

2004 MLS: Started career-high 23 games for Chicago, scoring one goal ... Champions Cup: Made two appearances, playing 90 minutes 3/17 at San Jose Jabloteh and on 4/21 vs. Saprissa ... Open Cup: Started and played in all four of Fire's Open Cup matches ... Helped Fire to fourth Open Cup final appearance ... Started on 9/22 at Kansas City in Open Cup Final.

2003 MLS: Played in 28 of 30 matches, starting 20

for Chicago ... Scored two goals and registered one assist ... Registered game-winning assist 9/13 at LA ... Playoffs: Made two appearances... Entered at halftime 11/23 vs. SJ in MLS Cup Final ... **Open Cup:** Appeared in all four Fire games, starting three as Fire won Open Cup title.

2002 MLS: Started 20 of 25 games in rookie season for Chicago ... Scored two goals and registered five assists ... Made first MLS appearance 3/23 @ CLB as second half substitute ... Scored first MLS goal, a game-winner, on 4/20 at New York ... Playoffs: Started two matches vs. NE in quarterfinals ... Registered game-winning assist 9/29 vs. NE ... Champions Cup: Played in three matches ... Made Fire debut 3/13 at CSD Municipal... Open Cup: Played 90 minutes on 7/17 at Milwaukee.

International: Member of U.S. U-23 player pool for 2004 CONCACAF Olympic Qualifying Tournament ... U-23 captain in January 2003 for Madeira International Tournament ... Made 51 appearances for U.S. U-20 National Team ... Second on U-20s in scoring with 12 goals ... Started three games for U-20 team at 2001 FIFA World Youth Championships ... Scored first youth international goal 2/18/00 vs. Bermuda.

College: Played three seasons at Portland and led team to third round of NCAA tournament as a junior ... Three-time All-West Coast Conference selection and named All-American in 2001 ... Appeared in over 50 matches for Pilots.

High School/Club: Four-year starter at Leigh High School in San Jose ... Two-time first team all-league selection at Leigh ... Leigh team MVP as junior and senior ... Won league championship with Leigh in 1999 ... Played club soccer for Los Gatos Metro ... Member of Cal North State team from 1997-1999 ... Los Gatos Metro, coached by David Gold and Paul Bravo.

Personal: Married to former Cal soccer player Kassie Gray (Doubrava) ... Attended Clash/Earthquakes games while growing up in San Jose ... Involved in production company, Dreamreels ... Favorite athlete growing up was Roberto Baggio, "because he was the backbone of Italian soccer" ... Plays guitar with brother in spare time ... Favorite foreign soccer club is Manchester United ... Owns a clothing company called Adesso Clothing, based in San Jose, Calif.



Defender Height: 5-11 Weight: 170 lbs.

Born: Aug. 26, 1983 in New York, N.Y.

Hometown: Englewood, N.J. Last Club: Chivas USA (MLS)

College: Seton Hall Citizenship: USA

How Acquired: Selected by Earthquakes in the eighth round of the 2007 MLS

Expansion Draft.

Outlook: Hernandez looks to build on a career year this season. Despite spending most of the season at center back, he also showed the ability to play on the left and right side of the defense. A strong ball winner, the Seton Hall product also has great speed that helps neutralize the top forwards in the league. After starting 28 games in 2008, Hernandez will be expected to be a key part of the defense once again this year.

2008 MLS: Had career season in 2008 ... Earned Earthquakes Defensive Player of the Year award and notched first career assist ... Started a career-high 28 games, appearing at both center, right and left back ... Played 90 minutes in debut on 4/3 at LA ... Played 90 minutes to help team record shutout on 4/19 at COL ... Played 90 minutes on 4/27 at NY and picked up yellow card ... Received second yellow card on 5/22 vs. HOU ... Received red card on 6/18 at RSL ... DNP - 6/22 at DC due to red card suspension ... Received yellow card on 7/19 at TOR ... Picked up yellow card on 8/23 at CHV ... Notched first career assist at DAL on 10/2 ... Exhibition: Came in as a sub, played 45 minutes on 7/15 vs. Honduras Olympic Team ... DNP - 9/2 vs. Seattle Sounders and 10/7 vs. CD FAS.

2007 MLS: Appeared in 21 games and made nine starts for Chivas USA, the Western Conference's top team during the regular season ... Played full 90 minutes in eight matches ... Key component of league's second-

best defense, as Chivas USA allowed just 28 goals ... Started and played full 90 minutes in three straight games, 6/30 vs. NE, 7/4 at DAL and 7/7 at NE ... Playoffs: Started and played 90 minutes at KC in game one of Eastern Conference Semifinals on 10/27.

2006 MLS: Started 24 of 29 regular-season games played for Chivas USA, logging 2,243 minutes ... Playoffs: Started two postseason games for Chivas USA, logging 180 minutes against HOU in conference semifinals.

2005 MLS: Played and started three regular-season games for the MetroStars in his rookie season ... Made MLS debut on 10/5 at CHI, starting and playing 88 minutes ... Playoffs: Started and played 90 minutes in both games against NE in Eastern Conference Semifinals.

College: 2004: Played 18 games for Seton Hall ... Second season being named Tri-Captain ... Named to All-BIG EAST Second Team ... 2003: Started all 19 games for the Pirates ... Had two assists for the season ... Named to the adidas/NSCAA Mid-Atlantic Region All-America Third Team ... 2002: Helped SHU attain a 1.30 goals against average with six shutouts ... Recorded one assist ... 2001: Started nine of the 21 games he played in, notching one assist ... Only freshman to appear in each of the Pirates' matches.

REGULAR SEASON STATISTICS

Year	Team	GP	GS	MIN	G	Α	SHT	SOG	FC	FS	OF	CK	С	Е
2005	MetroStars	3	3	268	0	0	0	0	3	2	0	0	1	0
2006	Chivas USA	29	24	2243	0	0	3	2	20	10	0	0	4	0
2007	Chivas USA	21	9	930	0	0	0	0	8	6	0	0	3	0
2008	San Jose	28	28	2451	0	1	5	1	29	25	0	0	6	1
Caree	r	81	64	5892	0	1	8	3	60	43	0	0	14	1


PLAYOFFS STATISTICS

Year	Team	GP	GS	MIN	G	Α	SHT	SOG	FC	FS	OF	CK	С	Е
2005	MetroStars	2	2	180	0	0	0	0	3	0	0	0	0	0
2006	Chivas USA	2	2	180	0	0	0	0	2	2	0	0	0	0
2007	Chivas USA	1	1	90	0	0	0	0	0	0	0	0	0	0
Career		5	5	450	0	0	0	0	5	2	0	0	0	0

21 JASON HERNANDEZ

High School/Club: Hernandez was a four-year letterwinner at Paramus Catholic ... Earned All-State and All-Bergen County honors as a senior and set school records for career goals, assists and points.

Personal: Can't play an instrument, but a pretty good "Rock Band" player ... Has younger brother, Daniel ... Speaks Spanish ... Likes going to the beach ... Started playing soccer at age 11 ... Enjoys traveling and watching movies.





Born: April 23, 1976 in Nottingham, England

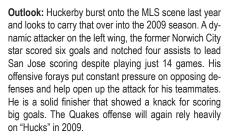
Hometown: Nottingham, England Last Club: Norwich City (England)

College: None Citizenship: England

How Acquired: Acquired by Earthquakes from Toronto FC in exchange for alloca-

DARREN HUCKERBY

tion money and an international player slot on July 14, 2008.



2008 MLS: Finished his debut year with San Jose with 2008 MLS Newcomer of the Year honors and earned the team's Most Valuable Player and Budweiser Golden Boot awards ... Named MLS Player of the Month in September after scoring three goals and notching one assist in just three games ... Made his MLS debut on 7/19 at TOR, started and played 64 minutes at midfield ... Started all 14 games with SJ ... Scored a team-high six goals and notched four assists on the season ... Scored first goal in MLS on 7/27 vs. NY ... Scored for second straight game on 8/3 vs. LA, while also notching an assist ... Had two assists on 8/16 vs. NE ... Scored game-winning goal on 8/30 vs. KC ... Scored fourth goal of the season and had an assist on 9/6 vs. DC ... Scored two goals vs. RSL on 9/27 ... Received a yellow card at DAL on 10/2 ... Exhibition: DNP - 9/2 vs. Seattle Sounders, 10/7 vs. CD FAS.

Other Professional Experience: A standout for Norwich City Canaries from 2003-08, playing over 200 matches and scoring 48 goals ... two-time Norwich City player of the year and was named to Norwich City's all-time Best XI ... 2007-08: Started 26 of 34 games for Norwich City ... Scored five goals ... 2006-07: Made 44 appearances, four for FA Cup for Norwich ... Scored 14 goals and named club's player of the year ... 2005-06: Made 39 league starts, four as a sub for Canaries ... Scored eight goals ... Started two games and scored

one goal in FA Cup ... 2004-05; Started all but one of 37 league games ... Scored six goals and named club's player of the year ... 2003-04: Started all 36 league games and helped Norwich win Division One to earn promotion to Premier League for first time since 1995 ... Scored 13 goals for Norwich ... Made one appearance and scored goal in UEFA Cup for Manchester City before transferring to Norwich ... 2002-03: Made 11 league appearances for Nottingham Forest after being loaned by Manchester City ... Scored five goals for Nottingham ... Made 16 appearances with Manchester City ... Scored one goal ... 2001-02: Made 40 league appearances for Manchester City ... Scored a careerhigh of 20 goals ... 2000-01: Started 11 of 13 games for Manchester City in all competitions ... 1999-2001: Made 57 appearances for Leeds United, including six UEFA Cup matches ... Scored six goals in all competitions ... 1996-1999: Played four seasons with Coventry City ... Made 105 appearances ... Scored 34 goals ... 1996-97: Made six starts for Millwall ... Scored three goals ... 1995-96: Made one appearance for Newcastle United in league play and one in the FA Cup ... 1993-96: Played parts of three seasons with Lincoln City.

International: Made one appearance with the England

Personal: Married to Lyndsey ... Has two sons, Thomas and Ben

Year	Team	GP	GS	MIN	G	Α	SHT	SOG	FC	FS	OF	CK	С	Е
2008	San Jose	14	14	1211	6	4	31	14	14	16	22	44	1	0
Career		14	14	1211	6	4	31	14	14	16	22	44	1	0





Forward Height: 6-1 Weight: 180 lbs.

Born: Nov. 26, 1984 in Kingston, Jamaica

Hometown: Boston, Mass. Last Club: Osters IF (Sweden) College: Oregon State Citizenship: USA

How Acquired: Acquired by Earthquakes from Chicago Fire in exchange for a

conditional draft pick on April 3, 2008.

Outlook: Johnson comes into the 2009 season looking to build on his five-goal campaign in 2008. He began last year as a left defender and left midfielder, but found a home on the forward line and finished as the team's second leading scorer. Possessing a tireless work ethic and a nose for the goal, Johnson should be a key cog in the Quakes' attack this season.

2008 MLS: Had a career year in 2008, started 13 of 28 games he appeared in, and scored five goals and notched one assist ... Made first appearance with Quakes on 4/3 at LA, entering as a sub in the 85th minute ... Scored first career goal on 5/10 vs. CLB ... Received yellow card on 5/17 at NE ... Made first start of 2008 and recorded six shots on 5/22 vs. HOU ... Scored second goal of season on 6/7 at CLB ... Received yellow card on 6/14 vs. LA ... Scored goal on 7/12 vs. COL ... Entered as a sub in the 82nd minute on 8/3 vs. LA ... Entered as a sub in the 63rd minute and scored his fourth goal of the season on 8/16 vs. NE ... Notched assist on Darren Huckerby's game-winner on 8/30 vs. KC ... Entered as a sub in the 61st minute vs. RSL on 9/27 ... Entered as a sub in the 57th minute and scored a goal on 10/2 vs. DAL ... DNP - 10/11 vs. CHV due to left hamstring strain ... Entered as a sub in the 30th minute on 10/15 at HOU ... Played 90 minutes on 10/18 at KC ... Played 90 minutes on 10/25 vs. TFC ... Exhibition: Played 70 minutes on 9/2 vs. Seattle ... Open Cup: Played 90 minutes on 4/30 at RSL ... Reserves: Notched assist in 90 minutes of play on 4/4 at LA ... Scored goal, played 90 minutes on 4/20 at COL ... Played 90 minutes on 8/3 vs. LA. ... Started and played 55 minutes and scored two goals vs. RSL on 9/28.

2007: Played for Osters IF in Sweden ... Made 11 appearances for the club.

2006 MLS: Split the season between Chicago and Real Salt Lake, playing in 10 games and earning one start ... Played three games for Chicago and seven for RSL.

College: Finished career with Oregon State's career (30) and single season (13) assist records ... Third on all-time scoring chart with 66 points ... 2005: All-Pac-10 First Team ... Started all 19 appearances ... Led team with six goals and nine assists ... 2004: All-Pac-10 First Team ... Played 19 games ... Scored five goals and notched three assists ... 2003: All-Pac-10 Second Team ... Played 20 games ... Led team with 13 assists ... 2002: All-Pac-10 Honorable Mention ... Played 18 games ... Registered four goals and five assists.

International: Made senior international debut on 4/11/06 for Jamaica, starting and playing 71 minutes in 1-1 draw against the United States in Cary, N.C. ... Earned a spot on the Jamaican Olympic Team's traveling squad during summer 2003.

High School/Club: Played in 2005 for the PDL's Boulder Rapids Reserves, scoring a team-best 12 goals and 27 points in just nine games ... Won league, state and regional titles as a member of the South Shore United Blazers out of Braintree, Mass. ... Was the Boston Globe Player of the Year during his senior season at Melrose (MA) HS in 2002.

Personal: Resides in San Jose with wife Donna and daughter Kiana ... Nickname is RJ ... Loves to play basketball ... Majored in merchandise management in college ... Favorite music genres are hip-hop and reggae ... Favorite athlete is professional basketball player LeBron James.

Year	Team	GP	GS	MIN	G	Α	SHT	SOG	FC	FS	OF	CK	С	Е
2006	Salt Lake	7	1	154	0	0	1	1	3	5	0	0	0	0
2006	Chicago	3	0	46	0	0	3	2	1	0	0	0	0	0
2006	Season	10	1	200	0	0	4	3	4	5	0	0	0	0
2008	San Jose	28	13	1535	5	1	29	19	31	24	12	0	2	0
Career	r	38	14	1735	5	1	33	22	35	29	12	0	2	0





Defender Height: 6-0 Weight: 180 lbs.

Born: March 4. 1986 in San Jose. Calif.

Hometown: Fremont, Calif. College: Santa Clara Citizenship: USA

How Acquired: Acquired by Earthquakes from FC Dallas

in exchange for a third round pick in the 2009 MLS Supplemental Draft on April 2,

2008.

Outlook: Roberts was one of the top performers for the Quakes in the Reserve Division in 2008. He scored two goals with the reserves and also notched one against the Seattle Sounders in an exhibition match. Very strong in the air and a good tackler, Roberts should provide good depth at both the center back and right back positions in 2009.

2008 MLS: Originally drafted by FC Dallas in fourth round of 2008 MLS SuperDraft ... Played the last 16 minutes on 6/14 vs. LA in MLS debut becoming first Quakes player ever to play against his brother in a game. His brother, Troy, played for the Galaxy ... Exhibition: Played as a sub for 45 minutes on 7/15 vs. Honduras Olympic Team ... Played 90 minutes and scored goal on 9/2 vs. Seattle ... Started and played 90 minutes vs. CD FAS on 10/7 ... Reserves: Played 90 minutes in central defense on 4/4 at LA ... Played 70 minutes at central defense on 4/20 at COL ... Played 90 minutes on 5/4 vs. DAL ... Scored one goal on 5/23 vs. HOU ... Started and played 90 minutes on 6/1 at RSL and 7/12 vs. COL ... Played 90 minutes vs. LA on 8/3. ... Started and played 90 minutes on 9/28 vs. RSL ... Notched a goal on 10/3 at DAL ... Played 90 minutes vs. CHV on 10/12... Played 90 minutes on 10/15 at HOU ... Played 90 minutes on 10/21 at CHV.

International: Played 90 minutes for the U.S. U-18 Men's National Team in wins over Brazil, Serbia and Montenegro and host Northern Ireland to win the win the elite group of the 2005 Milk Cup.

College: Roberts played in 80 games for Santa Clara University, scoring five goals and recording seven assists in his college career ... Played mostly as a central defender ... 2007: Named WCC Defensive Player of the Year, All-WCC First Team, NSCAA All-Far West Region First Team and College Soccer News All-American Third Team ... WCC Player of the Week Sept. 3, 2007

... Career-high three goals and seven assists ... 2006: Named All-Far West Third Team and All-WCC Honorable Mention ... TDS Team of the Week, Sept. 11 and Oct. 23, 2006 ... Scored one goal and had one assist ... 2005: Scored one goal and recorded one assist ... 2004: Appeared in 20 matches and started 18 on backline ... Key component in a defense that ranked 10th in the country with 0.70 goals against average.

High School/Club: Played high school soccer for Washington High School in Fremont, Calif. for Johnny Kinnear, brother of Houston head coach Dominic Kinnear ... Helped lead team to three NCS appearances and a 32-2-2 record in league play ... Played club soccer for Fremont Lazio U-18 Premier team ... Led Fremont to league title ... Named one of top-100 recruits and top-100 players in the country.

Personal: Has one son, Jayden, with Kelly Macleod ... Parents are William and Margaret Grimes ... Older brother Troy is a member of the Los Angeles Galaxy, playing center back, and younger sister, Afiya, is a junior at the University of San Francisco and also plays center back for the Dons ... Actively volunteers along with his mom, with the Kidango Program, a nonprofit children's agency that serves families throughout the Bay Area ... Coordinated a book drive for St. Elizabeth's preschool and day home ... Enjoys playing pool, baseball and basketball ... In his free time prefers to spend time with Jayden ... Favorite show is *Snoop Dogg's Fatherhood* ... Will listen to any music except for country ... Is currently the trainer and coach for Fury 98, a soccer club in Fremont.

Year	Team	GP	GS	MIN	G	Α	SHT	SOG	FC	FS	OF	CK	С	Е
2008	San Jose	1	0	16	0	0	0	0	0	0	0	0	0	0
Career	r	1	0	16	0	0	0	0	0	0	0	0	0	0





Midfielder Height: 5-10 Weight: 150 lbs.

Born: June 24, 1986 in Lubbock, Texas

Hometown: Grapevine, Texas

College: Furman Citizenship: USA

How Acquired: Selected by Earthquakes in the second

round (15th overall) in the 2008 MLS SuperDraft.



Outlook: Salinas is looking to have a breakout 2009 campaign after showing flashes of brilliance in his rookie season. Possessing great speed and an ability to beat defenders one-on-one, the former Furman star can play on either flank and on the forward line. After an up-and-down start to the season, Salinas came on strong at the end of 2008 and hopes to carry that momentum into this season.

2008 MLS: Played in 23 games and started two ... Finished the season with two goals, scoring in the final two matches of the season ... Became only third rookie since 2001 to start season opener for San Jose, playing 57 minutes at forward on 4/3 at LA ... Started at right midfield on 5/31 at RSL ... Played as a sub for 39 minutes on 6/14 vs. LA ... Played as a sub for 34 minutes on 6/22 at DC ... Played final nine minutes on 8/30 vs. KC ... Entered as a sub in the 70th min on 9/27 vs. RSL ... Entered as a sub in the 71st minute vs. DAL on 10/2 ... Came on as a sub on 10/11 vs. CHV ... Entered as a sub in the 56th minute on 10/15 at HOU ... Scored first career goal on 10/18 at KC ... Scored second consecutive goal on 10/25 vs. TOR ... Exhibition: Scored first goal as member of the Earthquakes on 7/15 vs. Honduras Olympic Team, started and played 67 minutes ... Played 88 minutes on 9/2 vs. Seattle ... Started and played 90 minutes and notched an assist vs. CD FAS on 10/7 ... Open Cup: Started and played 90 minutes on 4/30 at RSL ... Reserves: Started and played 45 minutes on 4/20 at COL ... Played 45 minutes on 5/4 vs. DAL ... Entered as a sub in the 64th minute on 6/1 at RSL ... Started and played 90 minutes on 7/12 vs. COL ... Played 90 minutes on 8/3 vs. LA. ... Played 90 minutes and recorded a goal on 9/28 vs. RSL ... Played 90 minutes on 10/3 at DAL ... Played 90 minutes on 10/12 vs. CHV ... Played 90 minutes and recorded an assist on 10/15 at HOU ... Notched assist on 10/21 at CHV.


sity, scoring 14 goals and recording 21 assists in his college career ... Also played for the Carolina Dynamo of the PDL and was a USL PDL All-Conference Selection and Team MVP in 2007 ... 2007: Named to the NSCAA All-American Third Team and NSCAA All-South Region First Team and All-Southern Conference First Team ... NSCAA Scholar All-American First Team ... Career-high five goals and nine assists ... 2006: Named All-Southern Conference First Team ... NSCAA All-South Region Third Team ... Three goals and seven assists ... 2005: Scored four goals and notched four assists in 18 games ... 2004: Netted two goals and picked up one assist in 18 games.

High School/Club: Played club soccer for five years with the Dallas Texans, Club Dallas (Pumas) for three years and Solar for his last year ... Played four years at Grapevine high school under Heath Bullard and was named District MVP his senior year ... Also ran track and cross country in high school and was the District Champion in the mile and in the 5k.

Personal: Engaged to Julie Swinson ... Learning Spanish ... Younger brother, Kobi, is a diver at University of Wilmington ... Enjoys running and ran a 4:28 mile in high school ... Is a certified lifeguard and was the manager of a Water Park, Bedford Splash, at only 18 years old ... Lived on a cattle farm with his family in Texas, where he helped raise cattle for auction ... Enjoys having movie nights with fellow Quakes Jason Hernandez and Davide Somma ... Is currently training for his National S.A.Q. (Speed Agility Quickness) Specialists License and runs the speed training for FC Fremont.

College: Salinas played 77 games for Furman Univer-

Year	Team	GP	GS	MIN	G	Α	SHT	SOG	FC	FS	OF	CK	С	Е
2008	San Jose	23	2	544	2	0	12	6	8	10	2	1	1	0
Career		23	2	544	2	0	12	6	8	10	2	1	1	0





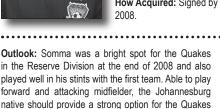
Forward Height: 6-1 Weight: 180 lbs.

Born: March 26, 1985 in Johannesburg, South Africa

Hometown: Sarasota, Fla. Last Club: Olbia Calcio (Italy) College: Tyler Junior College

Citizenship: South Africa (Green Card Holder)

How Acquired: Signed by Earthquakes to developmental contract on Sept. 4,



2008 MLS: Made his Earthquakes debut as a sub in the 78th minute vs. RSL on 9/27 ... Entered as a sub on 10/11 vs. CHV ... Made first road appearance on 10/18 at KC, playing 27 minutes ... Played for the Generation adidas team on a tour in London in December, scoring two goals against the West Ham reserves ... Exhibition: Played 90 minutes and received a yellow card on 10/7 vs. CD FAS... Reserves: Started and played 64 minutes and notched a goal on 9/28 vs. RSL ... Played 90 minutes on 10/3 at DAL ... Played 90 minutes on 10/15 at HOU, scored a goal and notched an assist ... Played 90 minutes on 10/21 at CHV.

in 2009. He scored two goals in five matches in the reserves and then had a successful stint in London with the Generation adidas team in the offseason to

prepare him for a strong 2009 campaign.

Other Professional Experience: Has spent time with Logrones in Spain and three Italian clubs in his career ... Started his career with Logrones in Spain and spent six months with the team in Spanish second division ... Started his career with Perugia in 2004, before signing with FC Pro Vasto in 2005, where he scored six goals ... Played most recently for Olbia Calcio, scoring two goals.

High School/Club: Played four seasons for Riverview High School in Sarasota, Fla. ... Helped Riverview win district title as a senior ... Played club soccer for Sarasota Storm, Braden River and St. Petersburg Raiders.



College: Spent one year at Tyler Junior College in Tyler, Texas ... Scored 13 goals and was team's top scorer.

Personal: Speaks three languages, Italian, English and Zulu ... Has one sister, Angela ... Mother's brother was a professional soccer player in Italy ... Parents are Italian and moved to South Africa from Italy for work ... Born in South Africa, but moved to Florida at age 12.

Year	Team	GP	GS	MIN	G	Α	SHT	SOG	FC	FS	OF	CK	С	Е
2008	San Jose	3	0	47	0	0	2	0	4	1	0	0	0	0
Career		3	0	47	0	0	2	0	4	1	0	0	0	0

17 CAM WEAVER



Forward Height: 6-4 Weight: 195 lbs.

Born: June 10, 1983 in Kent, Wash.

Hometown: Kent, Wash.

Last Club: FK Haugesund (Norway)

College: Seattle University

Citizenship: USA How Acquired: Signed by Earthquakes on Feb. 5, 2009.

Outlook: Cam Weaver comes back to the U.S. after two successful years in Norway with FK Haugesund and will add some size to the Quakes frontline in 2009. He scored 11 goals in all competitions last year, nine of which came in league play. The 2006 United Soccer League Rookie of the Year should fill the role of target forward for the Quakes this season.

Professional Experience: 2008: Made 51 total appearances with the club and netted 21 goals ... Helped the team place seventh in the Norwegian second division in 2008 when he notched nine goals in just 25 appearances ... 2007: Signed for Norwegian club, FK Haugesund, of the Norwegian Adecoligaen, the first division league in Norway ... Helped the team to reach the 2007 Norwegian Cup Final before losing 2-0 to Lillestrom ... 2006: Signed with the Seattle Sounders of the USL First Division ... Became the league's co-leading scorer in his rookie campaign, scoring 18 goals in 27 appearances ... Named USL Rookie of the Year.

College: 2004-2005: Attended Seattle University ... Led the Redhawks to an unbeaten season at 22-0-1 to clinch the Division II National Championship in 2004 ... Scored 17 goals in two seasons ... Named first-team All-Great Northwest Athletic Conference in 2005 as team's leading scorer with nine goals and five assists ... 2002-2003: Played two years with Skagit Valley College.

High School/Club: Played his high school career at Kentwood High School in Kent, Washington...Was a first-team All SPSL (League) Selection...Played his club soccer for FC Blackhawks in Tacoma, Washington.

Personal: Grew up in Kent, Washington ... Parents are Bill and Julie Weaver ... Has one sister, Melissa ... One of his favorite things to do when off the field is to go fly fishing ... Enjoys listening to a variety of music ... Favorite athlete growing up was former Seattle Supersonics guard Gary Payton ... Fan of Swedish striker Zlatan Ibrihimovic, who plays for the Italian club Internazionale.



Goalkeeper Height: 6-2 Weight: 180 lbs.

Born: September 9, 1983 in Austin, Texas

Hometown: Phoenix, Ariz.

Last Club: Montreal Impact (USL-1)

College: New Mexico Citizenship: USA

How Acquired: Signed by Earthquakes on Feb. 11, 2009.



Outlook: Weber brings a good track record of success to the Quakes in goal. After a very impressive college career at New Mexico, he performed well when called upon with the USL's Montreal Impact. He provides the Quakes with a solid second option between the pipes in 2009.

Professional Experience 2006-2008: Played in 29 regular season matches for the Montreal Impact of the United Soccer League First Division ... Made one CONCACAF Champions League appearance in 2008 ... Posted a 12-4-8 record in 24 games in 2006 and 2007 and recorded 10 shutouts ... Had a 0.72 goals against average over those two seasons ... Recorded seven shutouts ... 2005 MLS: Was signed as a developmental player by D.C. United and was a member of the reserve squad, but did not make any appearances for the senior team.

College: Four year starter in goal for the New Mexico Lobos ... Holds UNM's career records for games played (83), minutes played (7,681), goalie wins (50), saves (350), and shutouts (25) ... Three time All-MPSF performer and two-time all-region player ... Posted a career 0.96 goals against average in six games in the NCAA Tournament ... 2004: Played all but 67 minutes of the season ... Led the Lobos to a 17-1-2 season ... Had lowest goals-against-average in school history at 0.55 ... Had nine shutouts, six of which were consecutive over a scoreless streak of 466:53 ... Allowed just 11 goals in 20 matches ... First Team All-MPSF ... Second Team All-Far West Region ... Led team to NCAA Tournament Sweet 16 ... 2003: Became first goalkeeper in school history to score a goal when his punt deflected off of a UC Irvine defender ... All-MPSF Second Team ... Five shutouts ... 2002: MPSF Goalkeeper of the Year ... NSCAA Midwest Region Third Team ... MPSF All-Tournament Team ... Set a school record in wins with 18 ... Had six shutouts ... 2001: As a freshman, started all 21 matches ... Had five shutouts, three of which were in postseason play.

High School/Club: Started three of his four years at McGlintock High School ... Class 5A Goalkeeper of

the Year in Arizona as a senior in 2000 ... Team MVP during his senior year ... Was an all-state selection, as well as a first-team all-region selection ... Played club soccer for the Tempe Pros Club ... Finished national runner-up in 2000 ... Played for FC Classic Bandidos while in college in 2002 and 2003 ... Helped Bandidos win West Regional in 2002.

Personal: Parents are Donald and Barbara Weber ... Has a twin brother, Elliot, as well as another brother, Matt, and sister Kim ... Majored in marketing at New Mexico ... Enjoys going to concerts ... Has a dog named Harley ... Likes to listen to alternative rock and hip hop ... Has donated soccer gear to Grassroots Soccer ... Coaches soccer camps.

2009 DRAFT PICK



Quincy Amarikwa #25

Forward Height: 5-9 Weight: 180 lbs.

Born: October 29, 1987 in Bakersfield, Calif.

Hometown: Bakersfield, Calif.

College: UC Davis Citizenship: USA

How Acquired: Selected by the Earthquakes in the third round (32nd overall) in the

2009 MLS SuperDraft.

Aggies, appearing in 77 games over four seasons and recording 31 goals and seven assists ... 2008: Scored 15 goals to lead his team to the second round of the NCAA Tournament for the first time in school history ... Finished as the conference leader in goals scored (15) and was second in points (31) ... Earned second-team All-America and first-team All-Far West Region accolades from the NSCAA and Big West Offensive Player of the Year honors following the best offensive season of his career ... Finished his career in the top five in both goals and points in UC Davis history ... Earned a spot on the TopDrawerSoccer.com Teams of the season, which is their equivalent of an All-America team ... Was Soccer America MVP Second Team ... 2007: Was named All-Big West Second Team after scoring five goals (tied for second most on team and fifth most in the conference) to help team to an NCAA Tournament berth ... Played in 17 games, starting 16 of them ... Led team with 44 shots (17 on goal) ... Tied for team lead with two game-winning goals ... Notched two assists and finished with 12 points ... Scored the Aggies' lone goal in their first ever NCAA Division I tournament game at California on 11/23 ... 2006: Played in all 18 games, starting all but one ... Led the team in goals (9), points (19), total shots (43), and shots on goal (19) ... Scored a team-high three game-winning goals, which included the lone goals in 1-0 victories over Sacramento State and UC Riverside ... One of only two Aggies (along with Paul Marcoux) to score two goals in one game, against Cal State Fullerton on 9/15 ... Scored final goal of the season against UC Riverside on 10/25 off of an assist by Chris Leer ... Lone assist set up Paul Marcoux's game-winner against Cal Poly on 10/7 ... 2005: Appeared in 19 games, started in six of them ... Registered seven points (two goals and three assists)

which was second most on the team ... Both goals were scored on 11/5 against UC Irvine ... Tied game in 59th minute on an assist by Nicholas Lind, then scored the game-winner less than three minutes later ... First assist of the year was on an Arrua goal versus Notre Dame de Namur on 9/7 ... Assisted on Lind's game-winner in overtime against Dayton on 9/11 ... Drew foul that led to Juan Hernandez' game-winning penalty kick

College: Had an outstanding career for the UC Davis

in overtime against UC Riverside on 10/8 ... Led team with 36 shots, and 14 of those were on frame.

High School/Club: Played for Liberty High School ... Was a two-sport standout, excelling in both soccer and track and field ... Earned back-to-back Yosemite League MVP honors in soccer ... Led county in scoring to capture Offensive Player of the Year honors ... Led team to SEYL title as a junior ... Competed in pole vault for the track and field team ... Set school record of 14-3 in pole vault ... Played for Bakersfield Alliance as a youth player.

Personal: Majored in biological sciences ... Parents are Charles & Veronica Amarikwa ... Hobbies include magic.

2008 IN REVIEW







INTRODUCTION 2

2009 ROSTER 20

2008 IN REVIEW

QUAKES HISTORY

SINFO

OPPONENTS

ENERAL

2008 SEASON NOTES

Best Expansion Team

The San Jose Earthquakes concluded the 2008 season with a 2-0 win over Toronto FC to cap the best season by an expansion team this decade. Including the San Jose Earthquakes, four expansion teams have entered the league since 2005. In 2005, Chivas USA and Real Salt Lake earned four and five wins, respectively, while Chivas picked up 18 points and RSL 20 points. In 2007, Toronto FC had six wins and 25 points for the entire season. The Earthquakes finished the year with the most wins (8) and points (33) for an expansion team this decade. They also scored more goals (32) and allowed fewer goals (38) than any of the four expansion teams this decade.

Huckerby Newcomer of the Year

After an outstanding first season with the San Jose Earthquakes, Major League Soccer announced that Quakes midfielder Darren Huckerby was named the 2008 MLS Newcomer of the Year. Huckerby joined the Earthquakes July 14 when the team acquired his rights from Toronto FC. The former Norwich City star immediately made an impact on the field scoring in his first two home matches. He scored six goals and notched four assists in 14 games with the Quakes and won the team's Most Valuable Player award. He also won the team's Budweiser Golden Boot award with his six goals. The native of Nottingham scored game-winning goals against the Kansas City Wizards on Aug. 30 and D.C. United on Sept. 6. After a strong month of September he was named Major League Soccer Player of the Month, scoring three goals and notching one assist in the month. In Huckerby's first eight matches with the team, the Quakes posted a 4-0-4 record, part of the Quakes league-high nine-game unbeaten streak.

Unbeaten in Nine

The Earthquakes posted the league's longest unbeaten streak this season and the second longest unbeaten run ever by an expansion team. The Chicago Fire had an 11-game unbeaten run as an expansion team in 1998. The streak was the third-longest unbeaten streak in team history. The team posted a 14-game unbeaten run from July 20-Oct. 15, 2005 and a 12-game unbeaten run from April 28-July 4, 2001.

Attendance Update

The San Jose Earthquakes posted one of their best years ever for attendance in 2008. The Quakes averaged 13,713 on the season in 2008. That total is the third-highest average attendance in team history. In 1996, the team averaged 17,232, and in 1999, the team averaged 14,959.

O'Brien Named Player of the Week

Quakes midfielder Ronnie O'Brien had a big night against the Revolution on Aug. 16. He scored two goals for San Jose and helped set up Ryan Johnson's second-half goal. He became the first Quakes player to score two goals in a game this season. For his efforts, he was named the MLS Player of the Week. He was the first Quakes player to earn the honor in 2008. He had not scored since April 19 when he netted the game-winner for the Quakes against Colorado. August 16 marked the first time in his MLS career that he scored two goals in a game.

Cannon Among the All-Time Leaders

Earthquakes goalkeeper Joe Cannon is among the all-time league leaders in Major League Soccer history in a number of goalkeeping categories. He ended the year third all-time in MLS in appearances (246), third in minutes (22,155), third all-time in saves (1026), second all-time in shutouts (65), fifth all-time in wins (92) and tied for seventh all-time in goals against average (1.30). For San Jose goalkeepers, Cannon is first in club history in appearances (131), first in minutes played (11,961), first in saves (558), first in wins (54), first in shutouts (35) and second in goals against average (1.26) and saves percentage (74.6). He also holds the team's all-time record for saves in a game with 12 on July 8, 2000 at Colorado.

Number 1000

Goalkeeper Joe Cannon became the fourth goalkeeper in MLS history to record 1,000 saves on Sept. 27. He made seven saves against Real Salt Lake. He now has 1,026 in his career.

Milestones

Ryan Cochrane played the 100th game in his MLS career against Real Salt Lake Sept. 27 ... Ramiro Corrales played his 200th career game in MLS versus Toronto FC Oct. 25 ... Jason Hernandez broke his career high for starts in a season with 28 by starting against Kansas City on October 18th. He had 24 in 2006 with Chivas USA.

2008 RECORDS & MILESTONES

All-Time Goals

Ryan Johnson records first MLS goal (May 10). Shea Salinas records first MLS goal (Oct. 18). Darren Huckerby records first MLS goal (July 27).

All-Time Assists

Jason Hernandez records first MLS assist (Oct. 2). Ryan Johnson records first MLS assist (Aug. 30). Francisco Lima records first MLS assist (Aug. 16). Darren Huckerby records first MLS assist (Aug. 3).

All-Time Appearances

Joe Cannon (131) moves into tie for sixth place on Quakes all-time games played list with lan Russell. Ramiro Corrales (143) moves into third place on Quakes all-time games played list.

Ryan Cochrane appears in 100th MLS game (Sept.27).

Ramiro Corrales appears in 200th MLS game (Oct. 25).

Joe Cannon moves into fourth place all-time in games started (131) and minutes played (11,961) in Quakes club history.

Ramiro Corrales moves into sixth place all-time in games started (127) and minutes played (11,356) in Quakes club history.

All-Time Shutouts

GK Joe Cannon breaks club record with 28th career shutout for Quakes on May 3. Cannon finished the year with 35 career shutouts for Quakes.

All-Time Saves

GK Joe Cannon becomes the fourth goalkeeper in MLS history to record 1,000 saves on Sept. 27. He made seven saves against Real Salt Lake. He now has 1,026 in his career.

2008 Earthquakes League Leaders

Joe Cannon led the league in saves (124) ranked fifth in the league in goals against average (1.27) and finished fourth in shutouts (9), one behind the league leaders.

Joe Cannon tied for first in league in games played (30), minutes played (2700), games played in goal (30), and games started in goal (30).

Misc.

The Earthquakes posted the league's longest unbeaten streak (9 games) and the second longest ever by an expansion team (July 12- Sept. 19)

The Earthquakes defense finished fourth in league in goals allowed (38) and third in league in goals allowed on the road (19).

The Earthquakes finished the year with the most wins (8) and points (33) for an expansion team this decade.

All-Time Attendance

The Quakes posted the third highest average attendance in team history (13,713).

FINAL 2008 REGULAR SEASON INDIVIDUAL STATS

UNF	POS	PLAYER	GP	GS	MIN G	Α	SHT	SOG		FS	OFF	CK	С	Ε
17	F	Arturo Alvarez (TOT)	28	21	1795 6	6	40	21	17	24	13	12	2	0
17	F	Arturo Alvarez (SJ)	12	11	864 3	3	18	10	9	15	6	8	0	0
6	M	Darren Huckerby	14	14	1211 6	4	31	14	14	16	22	44	1	0
33	F	Scott Sealy (TOT)	27	24	2021 5	3	45	23	19	34	35	0	0	0
33	F	Scott Sealy (SJ)	14	14	1168 3	3	26	14	13	22	16	0	0	0
19	F-M	Ryan Johnson (28	13	1535 5	1	29	19	31	24	12	0	2	0
7	M	Ronnie O'Brien	28	28	2286 4	6	62	25	38	33	1	60	4	0
12	M-D	Ramiro Corrales	22	22	1895 2	2	29	7	29	27	1	31	5	0
5	D	Ryan Cochrane	19	17	1535 2	1	3	2	27	7	2	0	5	0
20	F	John Cunliffe	12	4	389 2	0	10	3	10	8	2	0	1	0
16	F	*Kei Kamara	12	11	997 2	0	28	12	25	30	5	0	2	0
15	M	Shea Salinas	23	2	544 2	0	12	6	8	10	2	1	1	0
23	M-D	*Ivan Guerrero	14	13	1014 1	0	8	4	3	11	1	1	0	0
11	M	Ned Grabavoy	24	21	1709 0	4	14	2	21	18	0	8	2	0
2	D	Eric Denton	26	26	2209 0	2	3	1	23	13	2	0	5	0
3	D	Nick Garcia	24	24	2151 0	2	0	0	27	16	0	0	8	0
10	M	Francisco Lima	14	13	1183 0	2	8	2	10	18	0	1	2	0
4	D-F	James Riley	24	23	2055 0	2	7	4	24	15	1	0	6	2
21	D	Jason Hernandez	28	28	2451 0	1	5	1	29	25	0	0	6	1
1	GK	Joe Cannon	30	30	2700 0	0	0	0	0	1	0	0	2	0
9	F	Gavin Glinton	6	4	287 0	0	6	3	4	3	3	0	0	0
22	D	Kelly Gray (TOT)	15	8	842 0	0	13	3	20	7	0	0	5	0
22	D	Kelly Gray (SJ)	13	7	742 0	0	13	3	18	7	0	0	4	0
10	F	Peguero Jean Philippe	3	1	122 0	0	2	0	0	2	0	0	0	0
77	M	Jovan Kirovski (TOT)	9	1	154 0	0	1	0	7	0	2	0	1	0
77	M	Jovan Kirovski (SJ)	9	1	154 0	0	1	0	7	0	2	0	1	0
18	D	Jamil Roberts	1	0	16 0	0	0	0	0	0	0	0	0	0
8	F	Adam Smarte	3	1	104 0	0	0	0	4	3	0	0	1	0
32	F.	Davide Somma	3	0	47 0	0	2	0	4	1	0	0	0	0
6	M	*Joe Vide	5	2	274 0	0	0	0	4	2	0	0	0	0
16	F	Mikel Arce	0	0	0 0	0	0	0	0	0	0	0	0	0
23	F	Michael Ghebru	0	0	0 0	0	0	0	0	0	0	0	0	0
24	GK	Michael Gustavson	0	0	0 0	0	0	0	0	0	0	0	0	0
14	M	Matt Hatzke	0	0	0 0	0	0	0	0	0	0_	0	0	0
		TEAM TOTALS	30	30	2700 32	33	317	132	382	353	78	154	58	4
		OPPONENT TOTALS	30	30	2700 38	36	370	166	353	382	91	157	48	3

GAME-WINNING GOALS: Ronnie O'Brien 2, Darren Huckerby 2, Ryan Cochrane 2, Ryan Johnson 1, Ivan Guerrero 1
GAME-WINNING ASSISTS: Ronnie O'Brien 2, Francisco Lima 2, Scott Sealy 1, James Riley 1, Ryan Johnson 1, Eric Denton 1,
Ramiro Corrales 1

PENALTY KICK GOALS/ATTEMPTS: Shea Salinas 1-1

INDIVIDUAL GOALKEEPING

UNF	GOALKEEPER	GP	GS	MIN	SHTS	SV	GA	GAA	PG	PA	W	L	Т	SO
1	GK Joe Cannon	30	30	2700	166	124	38	1.27	3	5	8	13	9	9
	TEAM TOTALS	30	30	2700	166	124	38	1.27	3	5	8	13	9	9
	OPPONENT TOTALS	30	30	2700	132	94	32	1.07	1	1	13	8	9	12



2008 RESERVE LEAGUE RESULTS (4-5-3, 15 POINTS)

Date April 4	Opponent at Los Angeles	Score 2-1 W	Record 1-0-0	Goalscorers Ricketts, Smarte	Site The Home Depart Center Comes Calif
	at Colorado	2-1 VV 1-1 T	1-0-0	,	The Home Depot Center, Carson, Calif.
April 20				Denton	Dick's Sporting Goods Park, Commerce City, Colo.
May 4	FC Dallas	0-2 L	1-1-1		Stanton Field; Santa Clara, Calif.
May 23	Houston	1-3 L	1-2-1	Roberts	Stanton Field; Santa Clara, Calif.
June 1	at Real Salt Lake	0-4 L	1-3-1		Quinn's Junction; Park City, Utah
July 12	Colorado	1-3 L	1-4-1	Hatzke	Stanton Field; Santa Clara, Calif.
Aug. 3	Los Angeles	1-0 W	2-4-1	Gray	Stanton Field; Santa Clara, Calif.
Sept. 28	Real Salt Lake	5-0 W	3-4-1	Johnson (2), Salinas,	Stanton Field; Santa Clara, Calif.
				Somma, Arce	
Oct. 3	at FC Dallas	2-2 T	3-4-2	Ghebru, Roberts	Pizza Hut Park; Frisco, Texas
Oct. 12	Chivas USA	1-3 L	3-5-2	Arce	Stanton Field; Santa Clara, Calif.
Oct. 15	at Houston	2-2 T	3-5-3	Glinton, Somma	Robertson Stadium; Houston, Texas
Oct. 21	at Chivas USA	2-1 W	4-5-3	Glinton, Ghebru	The Home Depot Center; Carson, Calif.

2008 RESERVE DIVISION

2008	RESERVE	LEA	\GU	JE S	TΑ	TIS	TIC	CS	POS DEF	PLAYER Brandon Owens	GP	GS	MIN 66	G	A 0	C	E
POS	PLAYER	GP	GS	MIN	^	^	С	E	FWD	Adrian Melville	1	Ô	30	0	0	Ô	Ö
FWD	Mikel Arce	6	2	260	G 2	A 0	0	0	MID	Huey Miguel Sousa	1	1	22	0	0	Ô	Ö
M/D	Javier Ayala-Hill	2	0	40	0	0	0	0	FWD	Yuri Morales	3	1	138	Ō	Ō	Ō	Ō
DEF	Jay Ayres	8	8	717	0	0	1	0	MID	Mike Munoz	1	0	10	0	0	0	0
GK	Dan Benton	3	3	270	0	0	0	0	MID	Ronnie O'Brien	1	1	12	0	0	0	0
GK	Preston Burpo	3	3	270	0	0	0	0	FWD	Michael Ricketts	1	1	75	1	0	0	1
M/D	Scott Campbell	2	0	76	0	0	1	0	DEF	James Riley	4	4	318	0	0	0	0
DEF	Ryan Cochrane	2	2	180	Ö	0	i	0	DEF	Jamil Roberts	12	11	1029	2	0	2	0
MID	Ramiro Corrales	_	0	45	Õ	0	Ö	Ô	F/M	Shea Salinas	10	9	746	1	3	0	0
FWD	John Cunliffe	11	10	945	Ö	Ö	Ö	0	FWD	Adam Smarte	9	8	729	1	0	1	0
DEF	Greg Curry	5	3	255	Õ	Õ	1	Õ	DEF	Adam Sloustcher	5	4	361	0	0	0	0
DEF	Eric Denton	2	2	180	1	0	0	0	MID	Erasno Solo Rano	1	1	45	0	0	0	0
DEF	Brian Farber	1	1	22	0	0	0	Ō	MID	Guillermo Solorzano		0	20	0	0	0	0
MID	Luciano Fusco	3	1	134	Ō	Ō	Ō	Ō	FWD	Davide Somma	5	5	424	2	3	0	0
MID	Michael Ghebru	5	5	395	2	2	1	0	DEF	Hugo Miguel Sousa	2	1	107	0	0	0	0
FWD	Gavin Glinton	5	3	330	2	1	2	0	F/M	Shaun Tsakiris	1	0	45	0	0	0	0
MID	Ned Grabavoy	3	3	197	0	1	2	0	MID	Joe Vide	4	4	360	0	1	1	0
GK	Mike Graczyk	3	3	270	0	0	0	0	TFAM	TOTALS	12	12	1080	18	14	18	1
MID	Kelly Gray	7	6	585	1	0	1	0	,	1011/120					• •		•
GK	Michael Gustavson	-	3	270	0	0	0	0	CAME	-WINNING GOAL	c . _^	dam	Cmar	to 1	K۵	llv	
MID	Matt Hatzke	10	7	588	1	1	0	0							, rve	пу	
M/D	Ryan Johnson	5	5	375	2	1	1	0		I, Ryan Johnson 1							
FWD	Mike Kelly	1	0	13	0	0	0	0		-WINNING ASSIS		Rya	n Johr	ison	1, 1	Javio	de
MID	Jovan Kirovski	7	6	463	0	1	2	0		a 1, Shea Salinas							
MID	Amir Lowery	4	4	321	0	0	1	0	PENA	LTY KICK GOALS	S/AT	TEM	PTS: I	Mich	nael		
FWD	Julian Nash	2	1	135	0	0	0	0	Ricket	ts 1/1							

SAN JOSE EARTHQUAKES RESERVES INDIVIDUAL GOALKEEPING

POS	GOALKEEPER	GP	GS	MIN	GA	GAA	PG	PA	W	L	Т	SO
GK	Mike Graczyk	3	3	270	4	1.33	0	0	1	0	2	1
GK	Michael Gustavson	3	3	270	4	1.33	0	0	2	1	0	1
GK	Preston Burpo	3	3	270	4	1.33	1	1	1	1	1	0
GK	Dan Benton	3	3	270	10	3.33	0	0	0	3	0	0
TEA	M TOTALS	12	12	1080	22	1.83	1	2	4	5	3	2

2008 AWARD WINNERS



The San Jose Earthquakes 2008 award winners, Jason Hernandez (21), Darren Huckerby (6) and Joe Cannon (1) pose with Quakes owner Lew Wolff (far left) and the Quakes General Manager of Soccer Operations John Doyle (far right).

National Awards

MLS Newcomer of the Year: Darren Huckerby

Local Awards

Most Valuable Player Darren Huckerby

Budweiser Golden Boot

Darren Huckerby

US Soccer Foundation Humanitarian of the YearJoe Cannon

Defensive Player of the Year

Jason Hernandez

FINAL 2008 MLS STANDINGS

				01	LIVALL						11011	L				1107	(D	
Columbus Chicago New England Kansas City New York D.C. United Toronto FC	GP 30 30 30 30 30 30 30	W 17 13 12 11 10 11 9	L 7 10 11 10 11 15 13	T 6 7 7 9 9 4 8	PTS 57 46 43 42 39 37 35	GF 50 44 40 37 42 43 34	GA 36 33 43 39 48 51 43	GD 14 11 -3 -2 -6 -8	W 11 7 6 9 9 6	L 2 5 5 2 3 4 2	T 2 3 4 4 3 2 7	GF 30 23 24 22 30 32 17	GA 15 17 20 15 20 19 12	W 6 6 6 2 1 2 3	L 5 5 6 8 11 11	T 4 4 3 5 6 2 1	GF 20 21 16 15 12 11	GA 21 16 23 24 28 32 31
Houston Chivas USA Real Salt Lake Colorado FC Dallas Los Angeles San Jose	GP 30 30 30 30 30 30 30 30	W 13 12 10 11 8 8	L 5 11 10 14 10 13	T 12 7 10 5 12 9	/ERALL PTS 51 43 40 38 36 33 33	GF 45 40 40 44 45 55 32	GA 32 41 39 45 41 62 -	GD 13 -1 1 -1 4 7 -6	W 10 7 8 7 5 6 6	L 1 4 1 5 4 5	HON T 4 4 6 3 6 5 4	GF 30 21 24 22 23 35 22	GA 14 15 10 14 19 27	W 3 5 2 4 3 2 2	L 4 7 9 6 9	ROA T 8 3 4 2 6 4 5	GF 15 19 16 22 22 20 10	GA 18 26 29 31 22 35 19

Overall 2008 Record: 10-15-9 Regular Season Record: 8-13-9 Home: 6-5-4 Away: 2-8-5

Exhibition: 2-1; U.S. Open Cup Play-in: 0-1

Date	Opponent	Score	Result	Attend.	W-L-T	Pts.
April 3	at Los Angeles Galaxy	0-2	L	27,000	0-1-0	0
April 12	CHICAGO FIRE	0-1	L	20,038	0-2-0	0
April 19	at Colorado Rapids	2-0	W	14,919	1-2-0	3
April 27	at New York Red Bulls	0-2	L	9,053	1-3-0	3
April 30	at Real Salt Lake #	0-4	L	N/A		
r						
May 3	FC DALLAS	0-0	T	10,515	1-3-1	4
May 10	COLUMBUS CREW	2-3	L	9,318	1-4-1	4
May 17	at New England Revolution	0-2	L	13,004	1-5-1	4
May 22	HOUSTON DYNAMO	2-1	W	10,046	2-5-1	7
May 31	at Real Salt Lake	1-3	L	15,977	2-6-1	7
,				,		
June 7	at Columbus Crew	2-0	W	11,704	3-6-1	10
June 14	LOS ANGELES GALAXY *	0-3	L	39,872	3-7-1	10
June 18	at Real Salt Lake	0-0	Т	10,333	3-7-2	11
June 22	at D.C. United	1-3	L	17,922	3-8-2	11
June 28	at Chicago Fire	0-0	Т	15,276	3-8-3	12
	ŭ			•		
July 5	at Chivas USA	0-1	L	13,561	3-9-3	12
July 12	COLORADO RAPIDS	1-1	T	9,107	3-9-4	13
July 15	HONDURAS OLYMPIC TEAM &	4-0	W	2,200		
July 19	at Toronto FC	0-0	Т	20,264	3-9-5	14
July 27	NEW YORK RED BULLS	1-1	T	9.046	3-9-6	15
•						
August 3	LOS ANGELES GALAXY *	3-2	W	26,071	4-9-6	18
August 16	NEW ENGLAND REVOLUTION	4-0	W	9,859	5-9-6	21
August 23	at Chivas USA	0-0	T	12,209	5-9-7	22
August 30	KANSAS CITY WIZARDS	2-1	W	10,089	6-9-7	25
September 2	SEATTLE SOUNDERS &	1-2	L	N/A		
September 6	D.C. United	2-1	W	10,121	7-9-7	28
September 13	HOUSTON DYNAMO	1-1	T	10,526	7-9-8	29
September 27	REAL SALT LAKE	2-3	L	10,059	7-10-8	29
			_			
October 2	at FC Dallas	1-1	T	7,173	7-10-9	30
October 7	CD FAS &	2-1	W	5,495		
October 11	CHIVAS USA	0-1	L	10,502	7-11-9	30
October 15	at Houston Dynamo	1-2	L	12,237	7-12-9	30
October 18	at Kansas City Wizards	2-3	L	9,841	7-13-9	30
October 25	TORONTO FC	2-0	W	10,526	8-13-9	33

[&]amp; Exhibition

[#] U.S. Open Cup Play-in

^{*} Played at Oakland-Alameda County Coliseum



Thurs., April 3, 2008 7:30 p.m. PT

The Home Depot Center; Carson, Calif.

0:2



(0-1-0, 0 points)

Attendance: 27,000 (so)

(1-0-0, 3 points)

he San Jose Earthquakes fell 2-0 to their rival Los Angeles Galaxy in their first game in two years. Los Angeles' David Beckham and Landon Donovan netted the two goals of the game. The Quakes nearly got off to a dream start in the opening three minutes as Ryan Cochrane headed a ball past former college teammate Steve Cronin. However, the goal was disallowed as the referee called the play offside. Earthquakes goalkeeper Joe Cannon made a tough stop minutes later on a blast from Ely Allen on the left side of the box. Allen got past James Riley and fired a shot to the near post, but Cannon came off his line and deflected the shot with his chest. The Galaxy took the lead in the ninth minute after a turnover by the Quakes defense. Landon Donovan intercepted a back pass and found David Beckham with a through ball. Beckham then slotted the ball past Cannon, as he came out to challenge at the top of the box. The Quakes came close again in the 22nd minute as Corrales swung a corner kick into the box that was cleared away to the top of the box, Ivan Guerrero corralled the ball and hit a shot that was saved by Cronin. The Galaxy netted a second goal with just under 10 minutes to play before halftime. Donovan latched onto a long ball out of the back

Lineups

and then chipped a shot over Cannon into the empty net. Cannon kept San Jose in the game with a key save midway through the second half. Donovan made a long run from midfield and found Alan Gordon on the right wing. Gordon took a touch a fired a low shot, but Cannon made a foot save to keep the deficit at 2-0.

Quotes

San Jose Earthquakes head coach Frank Yallop, on the result: "Obviously it would have been great to score that goal to set the tone for the game. In the first half, we were very cautious and we let them play. We looked a little nervous. LA actually played pretty well first half. I have to commend the guys for their spirit that they didn't just roll over and die. It just shows where we are at. We aren't a bad team, but we still have a way to go."

Scoring Summary

David Beckham (Donovan), 9th Landon Donovan (Beckham, Gordon), 37th

Los Angeles Galaxy
Steve Cronin GK
Chris Klein DEF
Greg Vanney DEF
Sean Franklin DEF
Mike Randolph DEF
Michael Gavin, 86th ◀
David Beckham MID

Alvaro Pines MID

Alan Gordon FWD

Brandon McDonald MID Ely Allen MID

Landon Donovan FWD

San .	Jose Earthquakes
GK	Joe Cannon
DEF	Jason Hernandez
DEF	Ryan Cochrane
DEF	Nick Garcia (c)
DEF	James Riley
MID	Ronnie O'Brien
MID	Ramiro Corrales

MID Ned Grabavoy

▶ Ryan Johnson, 85th
MID Ivan Guerrero

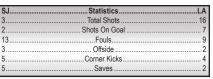
► John Cunliffe, 69th FWD Kei Kamara FWD Shea Salinas


► Gavin Glinton, 57th

Misconduct Summary

Kei Kamara (caution) 77th

Mike Randolph (caution) 7th







Sat., April 12, 2008 1:30 p.m. PT

Oakland-Alameda County Coliseum; Oakland, Calif.



(0-2-0, 0 points)

Attendance: 20.038

(2-0-1, 7 points)

he San Jose Earthquakes opened their home schedule with a 1-0 loss to the Chicago Fire at Oakland-Alameda County Coliseum. Chicago forward Chad Barrett scored the only goal of the game. San Jose quickly found their rhythm with Ronnie O'Brien finding plenty of space on the right wing to launch his trademark crosses and Kei Kamara able to create opportunities upfront as well. Kamara's centering feed to Gavin Glinton was shot straight at Jon Busch in the 14th minute. Kamara found Glinton in the box again four minutes later, but his rasping shot was touched over the bar by Busch. But with the Earthquakes seemingly in control, a midfield turnover by Kamara saw the Fire break quickly in the 19th minute. The ball fell to Blanco, and his through ball found Tomasz Frankowski in the clear. Frankowski's shot was saved by Cannon, but Barrett was guickest to the rebound and he slotted the ball underneath the Quakes 'keeper, giving the Fire a 1-0 lead. The last chance of the half fell to San Jose in the 43rd minute, with the combination of Kamara and Glinton freeing up Ned Grabavoy for a shot, but his effort went just wide. In the second half, Yallop brought on Shea Salinas, Ryan Johnson and John Cunliffe in a desperate

attempt to find an equalizer, and the move almost paid off late in the game, as Ramiro Corrales hit the crossbar with an attempted cross in stoppage time. And just a minute later, a Kamara header hit the post, and Salinas' follow-up was skied over the bar from point-blank range.

Quotes

San Jose Earthquakes head coach Frank Yallop, on the team's play: "We increased the number of good chances today from last week and that was encouraging. The energy was great, the commitment to play well was there, and we are a new team that is building and learning. We did enough to get something out of that match not only a draw, but in the chances we had we should have scored at least two goals, but it wasn't meant to be."


Scoring Summary

San .	Jose Earthquakes	Lineups	Chicago	Fire
GK	Joe Cannon		Jon Busch	GK
DEF	Ryan Cochrane		Dasan Robinson	DEF
DEF	Jason Hernandez		Bakary Soumare	DEF
	John Cunliffe, 79th		Wilman Conde	DEF
DEF	Nick Garcia (c)		Daniel Woolard, 79th ◀	
DEF	James Riley		Gonzalo Segares	DEF
MID	Ronnie O'Brien		Stephen King	MID
MID	Ramiro Corrales		Cuauhtemoc Blanco	MID
MID	Ned Grabavoy		Justin Mapp	MID
	Ryan Johnson, 79th		Tomasz Frankowski	MID
MID	Ivan Guerrero		John Thorrington, 73rd ◀	
	Shea Salinas, 59th		Logan Pause	FWD
FWD	Kei Kamara		Chad Barrett	FWD
FWD	Gavin Glinton		Calen Carr, 61st ◀	

Misconduct Summary

Ryan Cochrane (Caution), 65th Bakary Soumare (Caution), 55th James Riley, (Caution), 94th+

SJ	Statistics	CHI
19	Total Shots	9
8	Shots On Goal	7
9	Fouls	6
3	Offside	0
7	Corner Kicks	0
6	Saves	8





(1-2-0, 3 points)

Sat., April 19, 2008 6:30 p.m. PT

Dick's Sporting Goods Park; Commerce City, Colo.

Attendance: 14.919



(2-2-0, 6 points)

■ he San Jose Earthquakes earned their first win of the 2008 season with a 2-0 victory over the Colorado Rapids at Dick's Sporting Goods Park. Ronnie O'Brien and Kei Kamara scored a goal a piece to give head coach Frank Yallop his first win since returning to the Quakes this season and goalkeeper Joe Cannon his first shutout of the season. After a slow start that almost saw the Rapids score in the opening minute, the Earthquakes applied heavy pressure throughout the first half, especially in the final 15 minutes of the half. Glinton appeared to score the first goal of the season for San Jose in the 40th minute. He got behind the defense with a chip by Grabavoy. As Glinton finished into the empty net, the referee waved off the goal, signaling a hand ball on Glinton on the deflection. The pressure paid off in the 43rd minute as O'Brien finally broke through for San Jose. Colorado native James Riley found O'Brien on the right side of the box. He unleashed a right-footed blast that Coundoul blocked, but the rebound fell back to O'Brien. and he finished with the left foot past Coundoul for a 1-0 Quakes advantage. Just over 15 minutes into the second half, Kamara stretched the Quakes lead to 2-0 with a goal

Lineups

Bouna Coundoul

Herculez Gomez, 46th ◀

Rafael Gomes, 46th <

Tom McManus, 69th ◀

on a breakaway. Kamara burst past Facundo Erpen and slotted a shot past Coundoul. The goal came in the 61st minute. Quakes goalkeeper Joe Cannon preserved the shutout with an incredible stop in the 68th minute on a shot by Nick LaBrocca.

Quotes

San Jose Earthquakes goalkeeper Joe Cannon, on first shutout: "The defense played well tonight and it is always nice to get a clean sheet. In the first two games, we let in goals too early in the game that put us on the back foot. Tonight we started stronger and got a nice win."

Scoring Summary Ronnie O'Brien (Rilev), 43rd

Kei Kamara (Grabavoy), 61st San Jose Earthquakes

GK Joe Cannon DFF Jason Hernandez

DEF Ryan Cochrane DEF Nick Garcia (c) DEF James Riley


Ronnie O'Brien ► Shea Salinas, 62nd MID Ned Grabavoy

MID Ramiro Corrales Ryan Johnson, 84th MID Ivan Guerrero

FWD Gavin Glinton Joe Vide, 56th FWD Kei Kamara

Misconduct Summary Nick Garcia (Caution), 42nd

Joe Cannon (Ca	ution), 73rd	
SJ	Statistics	COL
10	Total Shots	13
6	Shots On Goal	4
11	Fouls	8
2	Offside	3
3	Corner Kicks	2



Sun., April 27, 2008 12 p.m. PT Giants Stadium; East Rutherford, N.J.



0:2

RedBull S

(1-3-0, 3 points)

Attendance: 9,053

(2-1-1, 7 points)

he San Jose Earthquakes fell 2-0 to the New York Red Bulls at Giants Stadium. Mike Magee scored a penalty kick with 11 minutes to go and Jozy Altidore netted a second in stoppage time to give the Red Bulls the win. Ivan Guerrero had the first chance for the Quakes in the opening 15 minutes. Kei Kamara received a throw-in from Ronnie O'Brien on the left wing and Kamara then slipped a pass behind the defense for Guerrero. He appeared to have an opening inside the box, but Chris Leitch recovered to knock the ball away from Guerrero to end the threat. In the 38th minute, Nick Garcia provided the save of the half with a goal line clearance of a Claudio Reyna shot to keep the game scoreless. Reyna got a pass from John Wolyniec inside the box and hit a shot to the far post. Quakes goalkeeper Joe Cannon got a hand on the shot to slow it down and Garcia snuck in to clear the ball away just before it crossed the line. The Red Bulls took the lead in the 79th minute from the penalty spot with a goal from Mike Magee, Wolvniec found Jozy Altidore with a through ball and Altidore broke in with Ryan Cochrane defending. Cochrane fouled Altidore right at the edge of the box and the referee pointed to the spot. Magee then blasted a shot past Cannon. Altidore netted a goal in the final seconds of the match off a pass from Wolyniec to complete the scoring. Wolyniec received the ball in the box and laid it off to Altidore, who tapped a shot off the post and in for his second goal of the year.

Quotes

San Jose Earthquakes head coach Frank Yallop, on game: "It was a bit of an off game for us. We didn't create as much as we would have liked going forward. However, we did have some success stopping them and the game seemed to be a bit of a stalemate. I thought we could have come out of the game with a tie, but a couple of plays at the end and that was the game."

Scoring Summary

Mike Magee (Penalty Kick), 79th Jozy Altidore (Wolyniec), 95th+

San	Jose Earthquakes	Lineups	New York Red	Bulls
GK	Joe Cannon		Jon Conway	GK
DEF	Jason Hernandez		Chris Leitch	DEF
DEF	Ryan Cochrane		Jeff Parke	DEF
DEF	Nick Garcia (c)		Kevin Goldthwaite	DEF
DEF	James Riley		Carlos Mendes, 75th ◀	
MID	Ronnie O'Brien		Luke Sassano	MID
MID	Ned Grabavoy		Claudio Reyna	MID
	Peguero Jean Philipp	e, 67th	Seth Stammler	MID
MID	Ramiro Corrales		Sinisa Ubiparipovic	MID
MID	Ivan Guerrero		Mike Magee, 46th ◀	
	Shea Salinas, 81st		Dave van den Bergh	MID
FW	Gavin Glinton		Danleigh Borman, 72nd	
	▶ Joe Vide, 46th		Jozy Altidore	FWD
FW) Kei Kamara		John Wolyniec	FWD

Misconduct Summary

Jason Hernandez (Caution), 35th Ramiro Corrales (Caution), 61st Nick Garcia (Caution), 87th

	Statistics	NY
5		19
2	Shots On Goal	8
17	Fouls	13
0	Offside	1
6	Corner Kicks	11
4	Saves	2





Sat., May 3, 2008 7 p.m. PT Buck Shaw Stadium; Santa Clara, Calif.



(2-1-3, 9 points)

Attendance: 10.515

the night in the 86th minute, when Shea Salinas nodded down a Guerrero cross to Kamara, but the resulting shot was deflected just wide keeping the night scoreless.

Quotes

San Jose head coach Frank Yallop, on game: "Take out not scoring and it was a terrific performance by us. We did everything right but score, and I do not want the guys to start getting anxious because that will come. It was a great performance by us and I think that if we perform like that we are going to win a lot of games."

■ he San Jose Earthquakes made their debut at Buck Shaw Stadium with a 0-0 tie against FC Dallas, performing in front of a sellout crowd of 10,515 and San Jose goalkeeper, Joe Cannon, delivering his second shutout of the season. Kei Kamara had a clear look at the goal after just eight minutes when Ned Grabavoy found him on the right side of the box, but the San Jose forward didn't strike the ball cleanly, allowing Dario Sala to make a comfortable save. Ronnie O'Brien had a similar opportunity 10 minutes later after being put through by Ramiro Corrales, but the Irishman dragged his shot wide of the far post. The second half began much like the first, with San Jose doing most of the attacking. A deft chip from James Riley put Kamara clean through on goal in the 50th minute, but the Quakes' forward opted for power over placement, and his shot went well wide of goal. As San Jose pushed forward, opportunities began to appear for Dallas on the counterattack. A two-on-one break presented itself in the 62nd minute, with Arturo Alvarez spearheading the attack. But after doing well to free himself inside the box, the former Quakes midfielder hit his shot high. The Quakes had the last best chance of

Scoring Summary

Ramiro Corrales (Caution), 15th

140116				
San J	lose Earthquakes	Lineups	FC I	Dallas
GK	Joe Cannon		Dario Sala	GK
DEF	James Riley		Drew Moor	DEF
DEF	Nick Garcia (c)		Duilio Davino	DEF
DEF	Jason Hernandez		Blake Wagner	DEF
DEF	Eric Denton		Anthony Wallace	DEF
MID	Ronnie O'Brien		Pablo Ricchetti	MID
	Shea Salinas, 75th		Andre Rocha	MID
MID	Ramiro Corrales		Dax McCarty, 69th ◀	
MID	Ned Grabavoy		Marcelo Saragosa	MID
MID	Ivan Guerrero		Juan Toja	MID
	Ryan Johnson, 87th		Aaron Pitchkolan, 89th <	
FWD	Gavin Glinton		Arturo Alvarez	FWD
	Peguero Jean Philippe	, 55th	Kenny Cooper	FWD
FWD	Kei Kamara		Abe Thompson, 83rd ◀	
Misco	onduct Summary			

SJ	Statistics	FCD
9	Total Shots	8
1	Shots On Goal	3
10	Fouls	12
0	Offside	8
9	Corner Kicks	3
3	Saves	1

Pablo Ricchetti (Caution), 71st





Sat., May 10, 2008 7 p.m. PT Buck Shaw Stadium; Santa Clara, Calif.



(1-4-1, 4 points)

Attendance: 9.318

(6-1-0, 18 points)

he San Jose Earthquakes fell 3-2 to the Columbus Crew at Buck Shaw Stadium. Ramiro Corrales scored the first goal of the game and Ryan Johnson netted a second for the Quakes with one minute left in the game, but Robbie Rogers scored twice and substitute Brad Evans added a third to put Columbus in the driver's seat. The Quakes had a glorious chance to break on top first in the 28th minute, when Eric Denton's pass gave Ivan Guerrero a clear look at goal, but the Honduran failed to put enough bend on the ball, and his shot went inches wide of the far post. The home side's persistence paid off just three minutes before halftime. when Denton's attempted cross was knocked over the end line. Ronnie O'Brien swung in the resulting corner. and Corrales' diving header gave William Hesmer no chance in the Crew goal, putting the home team up 1-0. Cannon was forced into two sprawling saves just seconds apart in the 71st minute, one at the feet of Hendrickson, and a second from an Evans header. It proved to be the briefest of respites. Emmanuel Ekpo's pass from midfield released Rogers on a clear breakaway on the left, and he coolly slotted home the equalizer between Cannon's legs. Ten minutes later, Rogers added his second on a pass from Alejandro Moreno, this time rounding Cannon to score into an empty net. The remarkable sequence was completed by Evans, who with the Quakes' backline exposed, was put through by Guillermo Barros Schelotto and hit his shot into the roof of the net. The Quakes weren't done yet, as Johnson nodded home Ned Grabavoy's corner with just three minutes remaining, but it wasn't enough, as San Jose remained winless at home, while Columbus continued their hot start.

Quotes

San Jose Earthquakes midfielder Ronnie O'Brien, on team: "To be honest, we are doing fairly well overall. but we just have not gotten the results. With a bit of luck and a couple of bounces we could be looking at some different results. We need to stay focused throughout the whole game and the results will come."

Scoring Summary

Ramiro Corrales (O'Brien), 42nd Ryan Johnson (Grabavoy), 88th

Robbie Rogers (Ekpo, Carroll), 73rd Robbie Rogers (Moreno), 81st Brad Evans (Schelotto), 83rd

Ezra Hendrickson DEF

Andy Iro, 93rd+ ◀

Brad Evans, 31st ◀

Emmanuel Ekpo, 69th <

San Jose Earthquakes Lineups			
GK	Joe Cannon		
DEF	James Riley		
DEF	Nick Garcia (c)		
DEF	Jason Hernandez		
DEF	Eric Denton		

MID Ronnie O'Brien ▶ Gavin Glinton, 82nd MID Ramiro Corrales MID Ned Grabavoy


MID Ivan Guerrero

FWD Kei Kamara

Ryan Johnson, 66th FWD Pequero Jean Philippe Shea Salinas, 64th

Misconduct Summary James Riley (caution), 8th

SJ	Statistics	CLB
19	Total Shots	14
7	Shots On Goal	9
8	Fouls	8
0	Offside	2
7	Corner Kicks	18
5	Saves	5





Sat., May 17, 2008 4:30 p.m. PT

Gillette Stadium; Foxborough, Mass.



(1-5-1, 4 points)

Attendance: 13,004

(5-3-1, 16 points)

■ he San Jose Earthquakes dropped a 2-0 decision to the New England Revolution at Gillette Stadium. Two first-half goals by the Revolution put the Quakes in a deep hole, and despite a solid second half, San Jose could not get back into the game. The Revolution jumped on the board first with a goal from a set piece in the sixth minute. Steve Ralston curled a free kick into the box for Shalrie Joseph. Joseph flicked the ball past one defender right into the path of Kheli Dube. Dube then one-timed the ball past Quakes goalkeeper Joe Cannon for a 1-0 lead. The deficit increased to two goals midway through the first half following an own goal from the Quakes James Riley as he attempted to head the ball back to Cannon, but sent his header over the Quakes 'keeper and into the empty net. The goal came in the 23rd minute. Frank Yallop brought on Ryan Johnson and Shea Salinas in the second half to help spark the Quakes attack. Johnson created the Quakes first clear opportunity of the second half with a run right at the heart of the Revs defense in the 59th minute. He burst past a defender and then slid a pass to Kei Kamara who unloaded a low shot, but was blocked by the defense. Cannon kept the deficit at two with a big save on Sainey Nyassi in the 69th minute. Nyassi hit a shot from distance that forced him to make a diving save. The rebound fell to Kenny Mansally, but his close-range effort went over the bar. The Quakes generated some late attacks, but could not get on the board against the Revolution defense.

Quotes

San Jose Earthquakes head coach Frank Yallop, on game: "You don't want to start off a goal down away from home like that. Both goals that they scored were preventable and we were not able to get back into the game. We changed the system a bit and we played better in the second half, but we were not as dangerous as we needed to be."

Scoring Summary

Kheli Dube (Joseph, Ralston), 6th Own Goal (Riley), 23rd

Jay Heaps (Caution), 36th

San Jose Earthquakes	Lineups	New England Revol	ution
GK Joe Cannon		Matt Reis	GK
DEF James Riley		Chris Albright	DEF
Shea Salinas, 57th		Michael Parkhurst	DEF
DEF Ryan Cochrane		Jay Heaps	DEF
DEF Jason Hernandez		Wells Thompson	DEF
DEF Eric Denton		Sainey Nyassi, 62nd ◀	
MID Ronnie O'Brien		Shalrie Joseph	MID
Ryan Johnson, 46th		Steve Ralston	MID
MID Ramiro Corrales		Jeff Larentowicz	MID
MID Joe Vide		Mauricio Castro	MID
MID Ivan Guerrero		Khano Smith, 77th	
John Cunliffe, 82nd		Kenny Mansally	FWD
FWD Ned Grabavoy		Adam Cristman, 87th	
FWD Kei Kamara		Kheli Dube	FWD

Misconduct Summary Eric Denton (Caution), 55th Ramiro Corrales (Caution), 81st Jeff Larentowicz (Caution), 72nd Ryan Johnson (Caution), 93rd+

SJ	Statistics	NE
4	Total Shots	11
1	Shots On Goal	5
16	Fouls	6
2	Offside	3
3	Corner Kicks	4
4	Saves	1





Thurs., May 22, 2008 7:30 p.m. PT

Buck Shaw Stadium; Santa Clara, Calif.

2:1



(2-5-1, 7 points)

Attendance: 10,046

(2-3-4, 10 points)

he San Jose Earthquakes defeated the two-time defending MLS Cup Champion Houston Dynamo 2-1 at Buck Shaw Stadium. The win was the Earthquakes the first win at home of the 2008 season. Forward Kei Kamara and midfielder Ivan Guerrero scored the Earthquakes' two goals while Houston forward Brian Ching scored the Dynamo's only goal. Houston defender Bobby Boswell gifted the Quakes an opportunity in the 25th minute, stumbling over the ball and allowing Johnson to steal. The San Jose forward attempted to curl the ball high around Pat Onstad from 20 yards, but the Dynamo 'keeper touched the effort over the bar. The Quakes scored first midway through the second half. A deflected cross from Ronnie O'Brien was flicked over his head by Ned Grabavoy, finding Kamara deep in the box. His quick shot on the turn not only beat Patrick lanni, but Onstad as well, giving the Quakes a 1-0 lead. In the 81st minute, on the counter, Guerrero played Johnson through on the right side of the box, and while Onstad did well to parry his blast. Guerrero was on hand to slot home the rebound, doubling San Jose's lead. The goal proved invaluable as Ching volleyed home a cross from

Lineups

substitute Brad Davis in the 88th minute. And nerves were put further on edge when the Hawaiian's deflected header from a Patrick lanni cross went narrowly wide two minutes into stoppage time. But San Jose was able to see out the remainder of the match, much to the delight of the home crowd.

Quotes

San Jose Earthquakes head coach Frank Yallop, on calling Buck Shaw Stadium home: "It feels like home, I felt comfortable tonight and I think the players did too. They looked comfortable in the locker room, in the warm up and in the kick off. We have been here, but it took a while to get to this point. We looked like we belonged out there."

Scoring Summary

Kei Kamara (Grabavoy), 67th Ivan Guerrero, 81st

San Jose Earthquakes

GK Joe Cannon

DEF Jason Hernandez

DEF Ryan Cochrane

DEF Nick Garcia (c)

DEF Eric Denton

MID Ronnie O'Brien

▶ Shea Salinas, 78th

MID Ramiro Corrales

MID Ned Grabavoy

MID Ivan Guerrero

FWD Rvan Johnson

FWD Kei Kamara

Jovan Kirovski, 80th

Misconduct Summary

Nick Garcia (caution), 35th Ryan Cochrane (Caution), 40th •

Houston Dynamo

Pat Onstad GK

Brian Ching (Davis), 88th

Richard Mulrooney DEF
Bobby Boswell DEF
Eddie Robinson DEF
Patrick lanni, 64th

Wade Barrett (c) DEF
Brian Mullan MID
Ricardo Clark MID

Dwayne De Rosario MID Stuart Holden MID Brad Davis, 75th ◀

Franco Caraccio FWD Kyle Brown, 55th ◀ Brian Ching FWD

SJ	Statistics	HOU
13	Total Shots	11
7	Shots On Goal	4
9	Fouls	8
4	Offside	3
9	Corner Kicks	4
3	Saves	4





Sat., May 31, 2008 6 p.m. PT

Rice-Eccles Stadium; Salt Lake City, Utah





(2-6-1, 7 points) Attendance: 15,997

■ he San Jose Earthquakes fell to Real Salt Lake 3-1 at Rice-Eccles Stadium for the first time in club history. A goal from second-half substitute John Cunliffe wasn't enough as RSL piled on goals from Robbie Findley, Javier Morales and Dema Kovalenko in the second half. San Jose goalkeeper Joe Cannon stepped up early to keep the Quakes in the match. In just the second minute Ned Grabavoy was whistled for handling the ball inside the penalty area. Morales lined up for the penalty kick and sent a weak shot to Cannon's right, and the San Jose goalkeeper fell easily onto the ball for the save. On the other side of the intermission the San Jose defense started to break down. In the 48th minute Findley streaked down the sideline and cut in toward goal. With only Cannon to beat, Findley ripped a low, scalding shot from five yards outside of the box that beat the San Jose goalkeeper at the near post. Cannon couldn't keep Morales out in the 60th minute. A devastating diagonal ball from Findley into the penalty area provided Morales the opportunity to slip a rolling shot under the charging Cannon, doubling the size of the

hole for San Jose. In the 72nd minute Nick Garcia was shown a yellow card for pulling down Williams inside the penalty area. This time, the resulting penalty was fired by Dema Kovalenko, who beat Cannon going the opposite direction and stretching the RSL lead to 3-0. Second half substitutute, Cunliffe, made sure the visitors wouldn't be shutout with his goal in the 84th minute. He was the recipient of a snazzy backheel from Grabavoy and fired a shot that beat Nick Rimando.

Quotes

San Jose Earthquakes defender Nick Garcia, on game: "We fell asleep. In the first half we were fortunate for Joe Cannon to come up big on that penalty kick, but the second half was just a luckless effort and we were punished for it. The steady slippery slope began from that point on and we were punished. They were the better team tonight."

Scoring Summary

John Cunliffe (Grabavoy, Garcia), 84th Robbie Findley (Morales), 48th Javier Morales (Findley), 60th Dema Kovalenko (Penalty Kick), 73rd

San Jose Earthquakes

GK Joe Cannon DEF Jason Hernandez

DEF Ryan Cochrane DFF Nick Garcia (c)

DEF Eric Denton MID Shea Salinas

James Rilev, 59th MID Ramiro Corrales MID Joe Vide

► Kelly Gray, 71st MID Ned Grabavoy FWD Jovan Kirovski

John Cunliffe, 74th FWD Ryan Johnson

Misconduct Summary

Ramiro Corrales (Caution), 48th+ Jason Hernandez (Caution), 62nd Nick Garcia (Caution), 72nd


Lineups

Real Salt Lake Nick Rimando GK Tony Beltran DEF Nat Borchers DEF Jamison Olave DEF Chris Wingert DEF Andy Williams MID Dema Kovalenko MID Javier Morales MID Matias Cordoba, 79th Kyle Beckerman MID

Kenny Deuchar FWD Tino Nunez, 85th ◀ Fabian Espindola FWD Robbie Findley, 46th

Kenny Deuchar (Caution), 81st

SJ	Statistics	RSL
7	Total Shots	15
2	Shots On Goal	10
15	Fouls	7
1	Offside	1
5	Corner Kicks	4
7	Saves	1





Sat., June 7, 2008 4:30 p.m. PT Columbus Crew Stadium; Columbus, Ohio



(3-6-1, 10 points)

Attendance: 11,704

(6-4-1, 19 points)

he San Jose Earthquakes shut out the Columbus Crew 2-0 at Crew Stadium. Ryan Johnson and Ramiro Corrales scored goals for the Quakes, both on passes from Ronnie O'Brien. The Earthquakes scored first in the 10th minute on a header from Johnson. O'Brien retrieved a poor clearance on the right wing and drove a perfect cross to the back post. Johnson leapt and drove a header to the near post past a diving Will Hesmer for a 1-0 Quakes lead. O'Brien helped the Quakes stretch their lead to 2-0 with a nicely placed free kick. The Irish-born midfielder curled a cross to the penalty spot for Corrales. who nodded a header into the corner for his second goal of the year. Alejandro Moreno appeared to pull one back for the home team midway through the second half, but the goal was disallowed. Moreno dove for a cross in the goalmouth and redirected the ball past Cannon with his forearm. The linesman immediately raised his flag to disallow the goal. Cannon made one final save in stoppage time to preserve the shutout. Robbie Rogers half-volleyed a shot from inside the box, but Cannon held his ground to block Rogers' blast to preserve the 2-0 lead

and his third shutout of the season.

Quotes

San Jose Earthquakes forward Ryan Johnson, on goal: "I know that when Ronnie (O'Brien) gets the ball on the right wing, he likes to whip it in early so I had to be ready. I just jumped and tried to get my head on it and I was able to put it in."

Scoring Summary

Ryan Johnson (O'Brien), 10th Ramiro Corrales (O'Brien), 60th


San Jose Earthquakes	Lineups Co	olumbus Crew
GK Joe Cannon	Wil	Hesmer GK
DEF James Riley	Franki	e Hejduk DEF
DEF Jason Hernandez	Chad	Marshall DEF
DEF Ryan Cochrane	Andy Iro	, 27th ◀
DEF Eric Denton	Ezra Her	drickson DEF
MID Ronnie O'Brien	Ryan Junge	, 44th ◀
MID Kelly Gray	Je	d Zayner DEF
MID Ned Grabavoy	Emman	uel Ekpo MID
MID Ramiro Corrales	Eddie Gaven	, 73rd ◀
FWD John Cunliffe	Bria	n Carroll MID
Jovan Kirovski, 76t	h Bra	ad Evans MID
FWD Ryan Johnson	Robbi	e Rogers MID
	Guillermo Barros S	Schelotto FWD
	Alejandro	Moreno FWD

Misconduct Summary

James Riley (Caution), 33rd Ryan Cochrane (Caution), 65th Kelly Gray (Caution), 69th Eric Denton (Caution), 82nd James Riley (Ejection, 2nd Caution), 85th

Alejandro Moreno (Caution), 67th Robbie Rogers (Caution), 76th Brad Evans (Ejection), 79th

SJ	Statistics	CLB
7	Total Shots	16
2	Shots On Goal	4
21	Fouls	10
1	Offside	1
5	Corner Kicks	12
4	Saves	0



(3-7-1, 10 points)

Sat., June 14, 2008 7 p.m. PT

Oakland-Alameda County Coliseum; Oakland, Calif.







(6-4-2, 20 points)

■ he San Jose Earthquakes fell 3-0 to the Los Angeles Galaxy in front of a crowd of 39,872 fans at Oakland-Alameda County Coliseum. Edson Buddle netted three goals for his second hat trick of the season. Buddle opened the scoring in the sixth minute, as David Beckham served up a cross to Josh Tudela in front of the goal. Tudela headed the ball down to Edson Buddle at the top of the box and Buddle slammed a volley past a diving Joe Cannon inside the left post for a 1-0 lead. San Jose struggled to find an equalizer. San Jose's best chance in the first half came in the 24th minute, when Ryan Johnson's diving header was saved by goalkeeper Steve Cronin. John Cunliffe's shot in the 41st minute sailed wide of the left post. The second goal came on a Buddle header in the 63rd minute. Five minutes later. another Buddle header made it 2-0. In the 60th minute, Kelly Gray stole the ball and fired a shot from 25 yards out, but it sailed wide right. San Jose tried to answer in the 65th minute, as a through ball sprung Shea Salinas up the middle of the field, but his shot sailed wide right. In the 68th minute, it was the Galaxy again working the

left side with good results. Ante Jazic played the ball to an overlapping Mike Randolph down the wing. Randolph's cross found Buddle, again about 10 yards in front of goal, and his leaping header finished his hat trick.

Quotes

San Jose Earthquakes head coach Frank Yallop, on the team's performance: "I think the first half it seemed we didn't settle down very well. We had a good talk at halftime and I felt we were getting back into the game early in the second half but the second goal kind of killed the game off for us."

Scoring Summary

Edson Buddle (Tudela, Beckham), 6th Edson Buddle (Jazic, Allen), 63rd Edson Buddle (Randolph, Jazic), 68th

San Jose Earthquakes

GK Joe Cannon DEF Adam Smarte

> Joe Vide, 56th Jason Hernandez

DEF Ryan Cochrane Jamil Roberts, 74th

DEF Eric Denton

MID Ronnie O'Brien MID Kelly Gray

MID Ned Grabavoy Ramiro Corrales

FWD John Cunliffe ► Shea Salinas, 51st

FWD Ryan Johnson

Misconduct Summary

John Cunliffe (Caution), 39th Adam Smarte (Caution), 45th Ryan Johnson (Caution), 63rd


Lineups

Los Angeles Galaxy Steve Cronin GK Chris Klein DEF Sean Franklin DEF Abel Xavier DEF Mike Randolph DEF David Beckham MID Troy Roberts, 88th ◀ Alvaro Pires MID

Josh Tudela MID Ante Jazic MID Ely Allen FWD Edson Buddle FWD

Ely Allen (Caution), 59th Alvaro Pires (Caution), 62nd

SJ	Statistics	LA
10	Total Shots	11
1	Shots On Goal	5
22	Fouls	18
3	Offside	3
4	Corner Kicks	4
2	Saves	1







(3-7-2, 11 points)

Wed., June 18, 2008 6 p.m. PT Rice Eccles Stadium; Salt Lake City, Utah



(4-5-4, 16 points)

Attendance: 10.333

shot from Cunliffe. Ronnie O'Brien flew down the right

extensive road trip on a positive note by holding Real Salt Lake to a 0-0 at Rice-Eccles Stadium. Playing the entire second half a man down after Jason Hernandez was sent off, the Earthquakes absorbed a series of attacks from Salt Lake and settled for the point away from home. In the 17th minute John Cunliffe got on the end of a corner kick that was nodded down, and sent his chance sailing over the crossbar. Kelly Gray stepped in front of Kyle Beckerman in the 21st minute to impede the RSL midfielder of getting a good shot off inside the San Jose penalty area. Beckerman's shot got past Gray, but bounced weakly to goalkeeper Joe Cannon. Nearly five minutes later defender Hernandez tried to slow a streaking Robbie Findley by giving a tug on the RSL striker's shirt. Referee Jasen Anno whistled the foul and showed Hernandez a yellow card. Then not 20 minutes later, Hernandez clattered into Findley with a hard tackle and was shown his second yellow, thus dismissed from the match, reducing the Quakes to 10 men just before the intermission. On the other side of the break the Quakes created the first scoring chance on a

10-man San Jose Earthquakes opened their

sideline before sending a delicate chip into the penalty area. Cunliffe brought the pass down with a touch but then cranked a shot well over the crossbar. The Salt Lake crowd was sent into a frenzy in the 71st minute when it appeared that Beckerman touched in corner kick from close range. However, after the referee consulted with his assistant it was determined that Beckerman was offside and the clean sheet for San Jose was still intact

Quotes

San Jose head coach Frank Yallop, on the play of midfielder Ronnie O'Brien: "He was our man of the match. He was really good on both sides of the ball. Ronnie is back to his best and we are excited to have him. He is doing really well."

Scoring Summary

San Jose Earthquakes	Lineups	Real Salt	Lake
GK Joe Cannon		Nick Rimando	GK
DEF James Riley		Tony Beltran	DEF
DEF Jason Hernandez		Nat Borchers	DEF
DEF Kelly Gray		Jamison Olave	DEF
DEF Eric Denton		Chris Wingert	DEF
MID Ronnie O'Brien		Matias Cordoba	MID
MID Ramiro Corrales		Kenny Cutler, 67th ◀	
MID Ned Grabavoy		Dema Kovalenko	MID
MID Ivan Guerrero		Javier Morales	MID
Ryan Cochrane, 51s	st	Kyle Beckerman	MID
FWD John Cunliffe		Robbie Findley	FWD
Adam Smarte, 61st		Kenny Deuchar	FWD
FWD Ryan Johnson		Tino Nunez, 57th ◀	

Misconduct Summary

Jason Hernandez (Caution), 25th Nick Rimando (Caution), 83rd Jason Hernandez (Ejection, Second Caution), 44th Ned Grabavoy (Caution), 78th Kelly Gray (Caution), 81st

SJ	Statistics	RSL
7	Total Shots	24
1	Shots On Goal	4
20	Fouls	16
0	Offside	2
2	Corner Kicks	7
4	Saves	1





Sun., June 22, 2008 12 p.m. PT RFK Stadium; Washington, D.C.



Attendance: 17,992

■ he San Jose Earthquakes could not contain the suddenly resurgent attack of D.C. United, falling 3-1 in their return to RFK Stadium. John Cunliffe scored the lone goal for San Jose, Clyde Simms, Gonzalo Martinez and Luciano Emilio all scored for D.C. Ivan Guerrero had the Quakes best chance in the 29th minute, driving deep into the left side of United's penalty area before unleashing a left-footed shot that Zach Wells got his right hand to, directing it off the inside of the goal post just under the crossbar before bounding away. Joe Cannon could do nothing to save a Clyde Simms' shot from 27 yards out that deflected off two defenders inside the penalty area and trickled slowly into the open net to give United the lead in the 50th minute. The Quakes responded immediately as Cunliffe pounced on a poorly handled ball by Wells to equalize a minute later. Gonzalo Martinez was menacing the entire match from his left back position the entire match and his work paid dividends, scoring a brilliant goal to surge United ahead for good just four minutes later. Riley was sent off by referee Alex Prus in the 83rd minute for a rash tackle on McTavish, who reached a loose ball first in the midfield.

The result damage was felt five minutes later when Emilio turned Guerrero in the penalty area and his left-footed shot from 12 yards out hit Kelly Gray before sliding past Cannon inside the near post to close the scoring.

Quotes

San Jose midfielder Ronnie O'Brien, on the team's performance: "In the first half we played really well. We created a lot of chances. For the most part we were happy at halftime. We came out a little flat in the second half, were unlucky with a deflection and I don't think we were helped by the calls we got."

Scoring Summary John Cunliffe, 51st

Clyde Simms (Cordeiro), 50th Gonzalo Martinez (Gallardo), 55th Luciano Emilio (Gallardo), 88th

San Jose Earthquakes GK Joe Cannon DEF James Riley DEF Ryan Cochrane DEF Kelly Gray

DFF Eric Denton MID Ronnie O'Brien MID Ramiro Corrales

MID Ned Grabavoy Adam Smarte, 71st MID Ivan Guerrero FWD John Cunliffe

► Shea Salinas, 56th FWD Ryan Johnson

Misconduct Summary

James Riley (Ejection), 83rd Eric Denton (Caution), 91st+

D.C. United Lineups

Zach Wells GK Bryan Namoff DEF Devon McTavish DEF Gonzalo Peralta DEF Gonzalo Martinez DEF Fred MID Domenic Mediate, 60th ◀ Marcelo Gallardo MID Clyde Simms MID Marc Burch MID Ryan Cordeiro, 46th Luciano Emilio FWD

Rod Dyachenko, 80th < Gonzalo Martinez (Caution), 75th

Jaime Moreno FWD

	Statistics	DC
11	Total Shots	13
5	Shots On Goal	6
13	Fouls	6
4	Offside	3
4	Corner Kicks	3
3	Saves	3





Sat., June 28, 2008 5:30 p.m. PT
Toyota Park; Bridgeview, III.

n - **n**

0:0



(3-8-3, 12 points) Attendance: 15.276

(6-5-2, 20 points)

he San Jose Earthquakes earned a 0-0 tie on the road against the Chicago Fire at Toyota Park. The Quakes hit the post late in the match and Joe Cannon made two brilliant second-half saves to preserve the shutout. Forward Ryan Johnson had one of the Earthquakes two first-half shots on a header in the fifth minute. The second header was by Kei Kamara in the 17th minute that went wide left. In the 52nd minute, Kamara was dragged to the ground by Fire defender Bakary Soumare after a misaimed header by Fire defender Brandon Prideaux set Kamara up just atop the penalty area. Ramiro Corrales took the free kick but it glanced off the crossbar and out. The Fire went close when a header by Gonzalo Segares from a free kick by Cuauhtemoc Blanco in the 60th minute went above the crossbar. The Fire had a corner kick in the 71st minute. and the ball eventually popped out to Mapp on the left wing. His shot was punched up and over the goal by Cannon, one of his four saves on the night. In the 86th minute, the Earthquakes had their best chance to score. when Salinas found himself open on the right side wide of the box and fired a shot that glanced off the far post and back out to Kamara at the top of the box. Kamara dribbled for a clear shot but his attempt went wide left. Ivan Guerrero had a clear run at Busch in the 88th minute but Fire defender Soumare made a slide tackle from Guerrero's right at the last moment that stopped the scoring attempt.

Quotes

San Jose Earthquakes head coach Frank Yallop, on the team's performance: "To come here and play like we did, it's terrific. I think we deserved at least a point, if not the win. For the guys, they've worked so hard and actually played really well and not scored. And that's been our story this year."


Scoring Summary None

Misconduct Summary
Ramiro Corrales (Caution), 29th

Kelly Gray (Caution), 33th Eric Denton (Caution), 59th

San J	Jose Earthquakes	Lineups	Chicago
GK	Joe Cannon		Jon Busch
DEF	Jason Hernandez		Brandon Prideaux
	Shea Salinas, 82nd		Wilman Conde
DEF	Kelly Gray		Bakary Soumare
DEF	Nick Garcia (c)		Gonzalo Segares
DEF	Eric Denton		John Thorrington
MID	Ronnie O'Brien		Diego Gutierrez
MID	Ned Grabavoy		Calen Carr, 84th ◀
	▶ John Cunliffe, 62nd		Cuauhtemoc Blanco
MID	Ramiro Corrales		Justin Mapp
MID	Ivan Guerrero		Andy Herron I
FWD	Kei Kamara		Chad Barrett, 16th ◀
FWD	Ryan Johnson		Tomasz Frankowski I
	•		Chris Rolfe, 65th ◀

SJ	Statistics	CHI
8	Total Shots	8
1	Shots On Goal	
12	Fouls	19
0	Offside	6
1	Corner Kicks	5
4	Saves	1





Sat., July 5, 2008 7:30 p.m. PT

The Home Depot Center; Carson, Calif.

0:1



(3-9-3, 12 points) Attendance: 13,561

(6-6-5, 23 points)

■ he San Jose Earthquakes lost to Chivas USA 1-0 at The Home Depot Center. Ante Razov scored the lone goal in the 88th minute. Kelly Gray flattened Razov a few yards outside of the penalty area in the 10th minute and set up Chivas USA's first set piece of the match. Razov and Sacha Kljestan stood over the dead ball but Razov ultimately took the shot and sent it straight at Cannon. San Jose nearly broke through completely against the run of play. In the 37th minute, a loose ball popped out to Ramiro Corrales, who settled and fired a shot on goal from some 35 yards out. The ball caromed off the right post and fell to Kei Kamara, but his rebound attempt went well wide of the net. Chivas USA's Bobby Burling rattled a header off the crossbar from eight yards out in the 41st minute. Kljestan placed a corner kick in front of the goal and Burling nearly converted the set piece. One minute later, Razov caught Cannon off balance from 16 yards out but Cannon recovered in time and stopped Razov's slow-rolling shot on the goal line. John Cunliffe nearly haunted his former side. Cunliffe, a second-half substitute, fired a shot just wide of the right post in the 82nd minute. With the game scoreless in the

Lineups

88th minute, Ante Razov sent a 27-yard free kick over the wall and past the despairing dive of Joe Cannon, inside the right-hand post and into the back of the net for the game-winner.

Quotes

San Jose Earthquakes defender Jason Hernandez, on the match as a whole: "I didn't think we came out as aggressively as we usually do and it took us a little while to get into it and find a way to establish ourselves. I thought in the second half we were a lot stronger. It's a road game; you try to do your best to attack and keep a clean sheet, and for the most part we were keeping the zero on the board. We just got a little unlucky at the end, Ante hits a pretty good dead ball – he's been doing it for years. You give him a chance and he'll punish you, and that's what he did to us."

Scoring Summary

San Jose Earthquakes

GK Joe Cannon DEF James Riley

► Shea Salinas, 89th
DEF Jason Hernandez

DEF Nick Garcia (c)
DEF Eric Denton

MID Ronnie O'Brien MID Kelly Gray

MID Ramiro Corrales

Ned Grabavoy, 87th

MID Ivan Guerrero

▶ John Cunliffe, 58th
FWD Kei Kamara

FWD Kei Kamara FWD Ryan Johnson

Misconduct Summary

Kelly Gray (Caution), 9th Ronnie O'Brien (Caution), 86th Ante Razov, 88th

Chivas USA
Brad Guzan GK
Bobby Burling DEF
Carey Talley DEF
Claudio Suarez DEF
Jesse Marsch DEF
Sacha Kljestan MID
Paulo Nagamura MID
Francisco Mendoza MID
Justin Braun, 66th
Atiba Harris MID

Ante Razov FWD Jonathan Bornstein FWD

Atiba Harris (Caution), 50th

SJ	Statistics	CHV
13	Total Shots	13
4	Shots On GoalFouls	6
12	Fouls	11
4	()ffside	2
1	Corner Kicks	10
5	Corner KicksSaves	4









(3-9-4, 13 points)

Attendance: 9.107

(6-8-2, 20 points)

■ he San Jose Earthquakes earned a 1-1 tie against the Colorado Rapids at Buck Shaw Stadium. Ryan Johnson scored in the 62nd minute and Conor Casey tied the game for the Rapids seven minutes later. In the first half the game crackled to life with the teams exchanging opportunities but neither team scored. Colorado began the second half showing a bit more fluidity in attack. Colorado's Tom McManus just missed finding Gomez with a cross in the 52nd minute. Clark tracked down the loose ball and put in a tantalizing cross. only for the Quakes Eric Denton to provide a vital clearing header. The Earthquakes answered in the 62nd minute when a free kick from Ramiro Corrales toward the goal allowed Johnson to make a diving header to the back of the net. Colorado equalized in the 70th minute. Given space on the right wing, Terry Cooke swung in a cross, and despite Conor Casey appearing to climb over the back of a Quakes' defender, he nodded home the delivery to level the score at one. Colorado threatened again in the 80th minute, when substitute Omar Cummings went on a mazy run, but his shot was deflected out by defender Nick Garcia. Casey nearly grabbed a stoppage-time

winner for the Rapids, but his redirect of Colin Clark's cross was saved by Cannon, and the game ended in a stalemate.

Quotes

San Jose Earthquakes head coach Frank Yallop, on the team's performance: "I thought we played better in the second half than in the first half. It's frustrating because I thought our guys worked hard enough. I'm not sure if we should have won or not, but we were certainly in a position to win."

Scoring Summary

Ryan Johnson (Corrales), 62nd

Conor Casey (Cooke), 69th

San Jo	ose Earthquakes	Lineups Colorado Ra	apids
GK .	Joe Cannon	Bouna Coundoul	GK
DEF .	James Riley	Ugo Ihemelu	DEF
DEF 1	Nick Garcia (c)	Pablo Mastroeni	DEF
DEF .	Jason Hernandez	Facundo Erpen	DEF
DEF B	Eric Denton	Terry Cooke	MID
MID F	Ronnie O'Brien	Medhi Ballouchy	MID
MID I	Kelly Gray	Christian Gomez	MID
	Ned Grabavoy, 57th	John DiRaimondo, 69th ◀	
MID F	Ramiro Corrales	Nick LaBrocca	MID
MID I	Ivan Guerrero	Colin Clark	MID
1	▶ John Cunliffe, 56th	Conor Casey	FWD
FWD I	Kei Kamara	Jose Burciaga, Jr., 94th+	MID
	Shea Salinas, 81st	Tom McManus	FWD
FWD F	Ryan Johnson	Omar Cummings, 57th ◀	

Misconduct Summary Ronnie O'Brien (Caution), 53rd Nick Garcia (Caution), 71st

Pablo Mastroeni (Caution), 66th Omar Cummings (Caution), 78th Kei Kamara (Caution), 74th John DiRaimondo (Caution), 88th

SJ	Statistics	COL
8	Total Shots	8
5	Shots On Goal	4
13	Fouls	11
1	Offside	8
2	Corner Kicks	1
3	Saves	4





Sat., July 19, 2008 12:30 p.m. PT

BMO Field; Toronto, Ontario

0:0



(3-9-5, 14 points) Attendance: 20,264

(6-6-4, 22 points)

■ he San Jose Earthquakes earned a gritty road draw 0-0 against Toronto FC at BMO Field. San Jose newcomers Francisco Lima, Scott Sealy and Darren Huckerby all made their debuts in the starting XI after signing with the club earlier in the week. Also in the lineup was defender Ryan Cochrane, making his first league appearance since June 22 due to an ankle injury. The Earthquakes' best early chance came on a direct free kick in the 18th minute. Huckerby's initial kick was blocked by a sliding Abdus Ibrahim, who was booked for moving too early and delaying the restart. San Jose then tried a bit of trickery as Ronnie O'Brien lined up to take the kick, but then jogged aside as Lima struck the ball. Lima's shot, his first as an Earthquake, went high over the net. In the 34th minute, Marvell Wynne tried an angled shot from the right side. Earthquakes goalkeeper Joe Cannon knocked Wynne's ball away and the effort left Cannon flat on his stomach. The rebound went directly to Amado Guevara, but the forward's chance at the wide-open left side of the net sailed over the crossbar. In the 68th minute. TFC was awarded a penalty kick after Ibrahim was fouled in the penalty area by San Jose defender James Riley.

Set piece specialist Amado Guevara took the shot for TFC, but Cannon guessed right and blocked the shot on the left side of the net.

Quotes

San Jose Midfielder Darren Huckerby, on how his first game felt: "Tough, it was tough. Three days training in two months so it's very hard to get into the game, but like I say the first one's out of the way now. I'm looking forward to getting back and start playing a few home games and we'll see how it goes."

Scoring Summary None

San Jose Earthquakes Lineups Toronto FC Joe Cannon Greg Sutton Marvell Wynne DEF DEF James Riley DEF Ryan Cochrane Marco Velez DEF DEF Jason Hernandez Tyrone Marshall DEF DEF Eric Denton Jim Brennan DEF MID Ronnie O'Brien Rohan Rickets MID MID Francisco Lima Carl Robinson MID ► Kelly Gray, 63rd Tyler Rosenlund MID MID Ramiro Corrales Jeff Cunningham, 70th ◀ MID Darren Huckerby Laurent Robert MID ▶ Kei Kamara, 64th Amado Guevara FWD FWD Scott Sealy Abdus Ibrahim FWD John Cunliffe, 94th

FWD Ryan Johnson

Misconduct Summary

Jason Hernandez (Caution), 26th Abdus Ibrahim (Caution), 18th

Statistics	TOR
Total Shots	11
Shots On Goal	4
Fouls	8
Offside	2
Corner Kicks	5
Saves	2
	Total Shots





Sun., July 27, 2008 12 p.m. PT

Buck Shaw Stadium; Santa Clara, Calif.

1:1



(3-9-6, 15 points)

Attendance: 9,046

(5-6-7, 22 points)

n a game both teams needed to win, the San Jose Earthquakes and New York Red Bulls had to settle for a 1-1 draw at Buck Shaw Stadium. The Red Bulls were gifted an early own goal, but one of the Earthquakes' new signings, Darren Huckerby, equalized nine minutes later. Just four minutes into the game the Red Bulls scored, with a lot of help from the Earthquakes. Dave van den Bergh's long cross from left midfield looked relatively harmless as San Jose defender Eric Denton played it on the bounce inside the penalty area, but Denton's header back to Joe Cannon floated over the goalkeeper's head and into the net. The Earthquakes got that goal back in the 13th minute. A Ronnie O'Brien throw-in found Sealy in the box with his back to the goal. Sealy turned and shot left footed from 10 yards out. Jon Conway made the initial save, but Darren Huckerby pounced on the rebound, scoring his first MLS goal to tie the game at 1-1. San Jose had most of the chances the rest of the way, but neither team could break through for the deciding goal.

Lineups

Quotes

Earthquakes midfielder Darren Huckerby, on his goal: "I have been watching Scott (Sealy), he tends to turn and shoot pretty early so I knew he was going to shoot, but I didn't know if the goalkeeper was going to drop it or not. He dropped it and I don't tend to score many tap-ins, but it counts the same as a long shot, so I'm pretty pleased with it."

Scoring Summary Darren Huckerby, 13th

San Jose Earthquakes GK Joe Cannon DEF Jason Hernandez

DEF Jason Hernandez DEF Ryan Cochrane DEF Nick Garcia (c) DEF Eric Denton

► Ivan Guerrero, 46th MID Ronnie O'Brien ► Shea Salinas, 76th

MID Ramiro Corrales
MID Francisco Lima

Jovan Kirovski, 85th

MID Darren Huckerby FWD Ryan Johnson FWD Scott Sealy

Misconduct Summary


Ryan Cochrane (Caution)

Ryan Cochrane (Caution), 58th

Own Goal (Denton), 4th

New York Red Bulls
Jon Conway
GK
Hunter Freeman DEF
Andrew Boyens
DEF
John Wolyniec, 46th ◀
Jeff Parke
Kevin Goldttwaite
DEF
Seth Stammler
Mike Magee, 46th ◀
Dave van den Bergh
Carlos Mendes
Juan Pietravallo
Jorge Rojas
MID
Juan Pablo Angel FWD

Kevin Goldthwaite (Caution), 56th Carlos Mendes (Caution), 84th







Sun., Aug. 3, 2008 12 p.m. PT

Oakland-Alameda County Coliseum; Oakland, Calif.



(4-9-6, 18 points)

Attendance: 26,071

(6-8-5, 23 points)

he San Jose Earthquakes earned a 3-2 victory over the LA Galaxy at Oakland-Alameda County Coliseum. The Quakes opened a two-goal lead in the first half, as Arturo Alvarez and Darren Huckerby scored. But before the half was out, Landon Donovan pulled a goal back for the Galaxy, then late in the second half, Edson Buddle netted a score for LA that seemed to secure the point, until Cochrane's late heroics. A trade the week before the game for Arturo Alvarez paid off almost immediately, as he opened the scoring in the eighth minute. From the left wing, Darren Huckerby centered a pass to Scott Sealy at the top of the penalty area. Sealy's one-touch pass found Alvarez racing up the middle, and he bent a left-footed shot past Galaxy goalkeeper Steve Cronin cleanly inside the right post. San Jose doubled its lead in the 40th minute when Eric Denton knocked the ball forward for Huckerby. LA defender Chris Klein slipped, allowing Huckerby to come in alone on goal from the left wing. From a tough angle, Huckerby's shot slid past Cronin to the far post for a 2-0 Earthquakes advantage. LA then battled back, getting a goal back almost immediately. In the 42nd minute, a David Beckham free kick from 35 yards out found Donovan for a header from six yards out. Earthquakes goalkeeper Joe Cannon made the save, pushing the ball off the crossbar, but San Jose couldn't clear the rebound. The ball got back out to Beckham on the right wing, and he sent another cross to the net. This time, Donovan's header from the top of the six cleanly beat Cannon inside the left post for his league-leading 13th goal of the year. The Galaxy got the equalizer with 15 minutes to go. after Edson Buddle got the ball about 30 yards from goal. Buddle danced through the San Jose defense, taking advantage of a collision between defenders Nick Garcia and Ryan Cochrane to score from 20 yards out. But in the end, it was San Jose coming out on top. In the waning moments, a Corrales cross from the right wing was knocked away by Cronin, and Huckerby pounced on the loose ball. Huckerby's shot from 15 yards out shot was saved, but the rebound fell to Cochrane, who put it away to give San Jose the win.

Quotes

Earthquakes defender Ryan Cochrane, on scoring the game-winning goal: "I really don't know what happened. The ball was just loose and I was hanging around the area. I almost gave up on it, but I thought I would stay down there and hopefully something would come up."

Scoring Summary

Arturo Alvarez (Sealy, Huckerby), 8th Landon Donovan (Beckham, Gordon), 42nd Darren Huckerby (Denton), 40th Edson Buddle (Gordon), 76th Rvan Cochrane, 89th

Misconduct Summary Ryan Cochrane (Caution), 46th

Landon Donovan (Caution), 73rd

SJ	Statistics	LA
16	Total Shots	14
9	Shots On Goal	7
9	Fouls	11
4	Offside	2
8	Corner Kicks	2
5	Saves	6





Sat., Aug. 16, 2008 7 p.m. PT Buck Shaw Stadium; Santa Clara, Calif.



(5-9-6, 21 points)

Attendance: 9.859

(10-6-3, 33 points)

he San Jose Earthquakes upset the first-place New England Revolution with a 4-0 victory at Buck Shaw Stadium. Ronnie O'Brien notched two goals and had an assist to lead the way. Ryan Johnson and Scott Sealy also scored goals. The Earthquakes opened the scoring in the 11th minute, when Francisco Lima, at the top of the arc, found Ronnie O'Brien coming into the penalty area down the right side. From a tough angle, O'Brien hit what looked like a soft volley to the far post that fell just inside the woodwork for a 1-0 San Jose lead. Looking for more attack, New England began the second half by bringing in Taylor Twellman, still recovering from a hip injury, to replace Castro, with Khano Smith dropping into midfield. They almost found the equalizing goal a few minutes later when Sainey Nyassi stole a poor San Jose back pass, forcing Cannon to come out to the penalty spot to stop his point-blank shot. San Jose then put the game away with goals just a few minutes apart. In the 71st minute, Sealy, at the top of the penalty area, slipped a backheel through to Johnson, who had come on for Arturo Alvarez. Johnson's blast easily beat substitute 'keeper Doug Warren from 10 yards out. In the 76th minute, it was Sealy's turn, taking a Darren Huckerby pass completely unmarked and beating Warren cleanly from the top of the box to make the score 3-0 San Jose. The Earthquakes got another goal in the 87th minute, when O'Brien cut in from the right wing and hooked in a left-footed shot from 25 yards out into the upper left corner of the goal.

Quotes

San Jose Earthquakes head coach Frank Yallop, rating the performance: "I think it is our best performance of the year. We had a sticky situation in the first 20 minutes of the second half when we couldn't get it together but that is a good team we are playing. To beat them at home is a great result for us, mentally as well."

Scoring Summary

Ronnie O'Brien (Lima, Corrales), 11th Ryan Johnson (Sealy, O'Brien), 71th Scott Sealy (Huckerby, Garcia), 76th Ronnie O'Brien (Huckerby), 87th


San Jose Earthquakes	Lineups	New England Revol	ution
GK Joe Cannon		Matt Reis	GK
DEF Jason Riley		Doug Warren, 55th ◀	
DEF Nick Garcia (c)		Chris Albright	DEF
DEF Jason Hernandez		Jay Heaps	DEF
DEF Eric Denton		Chris Tierney	DEF
MID Ronnie O'Brien		Sainey Nyassi	MID
MID Ramiro Corrales		Wells Thompson, 70th ◀	
MID Francisco Lima		Jeff Larentowicz	MID
MID Darren Huckerby		Pat Phelan	MID
FWD Arturo Alvarez		Steve Ralston	MID
Ryan Johnson, 63rd		Mauricio Castro	MID
FWD Scott Sealy		Taylor Twellman, 46th ◀	

Misconduct Summary

Eric Denton (Caution), 35th Nick Garcia (Caution), 39th Ronnie O'Brien (Caution), 78th

MID MID Adam Cristman FWD Khano Smith FWD Chris Tierney (Caution), 16th Khano Smith(Caution), 70th

SJ	Statistics	NE
14	Total Shots	11
9	Shots On Goal	6
8	Fouls	11
5	Offside	2
4	Corner Kicks	6
6	Saves	5





Sat., Aug. 23, 2008 7:30 p.m. PT

The Home Depot Center; Carson, Calif.





(6-9-6, 24 points)

Attendance: 12.209

(5-9-7, 22 points)

he received the ball. Three minutes later Chivas USA just missed the go-ahead goal. Harris hit a low shot inside the penalty area the forced Cannon to make a diving save. Francisco Mendoza controlled the rebounding ball and laid it off for Eskandarian who hit a shot that went just wide right of the goal. Earthquakes winger Ronnie O'Brien nearly scored five minutes from time. But Zach Thornton made a superb diving save on the shot to

Quotes

preserve the shutout for Chivas.

Earthquakes midfielder Ronnie O'Brien, on if the team could've won the game at the end: "We had a couple of chances, but all in all I think for us a draw was a fair result. I think the way we played, we got a draw out of fighting. We didn't get a draw out of playing extremely well. We hung in there, did what we had to do, so we could've stolen it but a point's decent for us."

■ he San Jose Earthquakes extended their unbeaten streak to six games with a 0-0 draw against Chivas USA at The Home Depot Center. Joe Cannon earned his eighth shutout of the year. Chivas USA had its first scoring opportunity on the half-hour mark. Ante Razov was taken down just outside of the Earthquakes penalty area, setting up a 20-yard free kick. Razov took the ensuing kick, bending the ball over the wall out of the reach of goalkeeper Joe Cannon but just wide right of the goal. Chivas USA challenged Cannon again moments before the end of the first half. Razov, Atiba Harris and Kljestan strung together a quick series of passes near the top of the goal area before Kljestan hit a low shot that Cannon was able to smother. Chivas USA continued putting pressure on the Earthquakes as the second half opened. In the 52nd minute, Kljestan fed Razov a through ball at the edge of the penalty area. Razov's shot, however, was not well-struck and he sent the ball out of play. In the 73rd minute Chivas USA had a goal disallowed for offside. Alecko Eskandarian took a pass inside the penalty area and shot past Cannon; however, Eskandarian was in an offside position when

Scoring Summary

Hone		
San Jose Earthquakes	Lineups Chivas	
GK Joe Cannon	Zach Thornton	GK
DEF James Riley	Jonathan Bornstein	DEF
DEF Nick Garcia (c)	Shavar Thomas	DEF
DEF Jason Hernandez	Jim Curtin	DEF
DEF Eric Denton	Francisco Mendoza	DEF
MID Ronnie O'Brien	Kraig Chiles	MID
MID Ramiro Corrales	Alecko Eskandarian, 59th ◀	
Kelly Gray, 14th	Sacha Kljestan	MID
MID Francisco Lima	Paulo Nagamura	MID
MID Darren Huckerby	Jorge Flores	MID
FWD Arturo Alvarez	Daniel Paladini, 86th ◀	
Ryan Johnson, 59th	Atiba Harris	FWD
FWD Scott Sealy	Ante Razov	FWD
Ned Grabavoy, 84th		

Misconduct Summary

James Riley (Caution), 37th Jason Hernandez (Caution), 57th Ronnie O'Brien (Caution), 91st+

Shavar Thomas (Caution), 53rd

SJ	Statistics	CHV
14	Total Shots	11
5	Shots On GoalFouls.	3
12	Fouls	19
2	Offside	6
8	Corner Kicks	1
	Saves	3





Sat., Aug. 30, 2008 7 p.m. PT Buck Shaw Stadium; Santa Clara, Calif.



(6-9-7, 25 points)

Attendance: 10.089

(6-8-8, 26 points)

he San Jose Earthquakes earned a 2-1 victory over the Kansas City Wizards at Buck Shaw Stadium. Arturo Alvarez opened the scoring with a header in the 43rd minute and Darren Huckerby gave the Quakes the win with a goal in the 83rd minute. With both teams in desperate need of points, the pace was frenetic from the outset. The game was just 20 seconds old when Huckerby found Scott Sealy in the box, but Wizards' goalkeeper Kevin Hartman charged off his line to stuff Sealy's goalbound effort. San Jose's Ned Grabayov collected the rebound but his shot was deflected over the bar by a Wizards defender. The Quakes continued to create the better chances and nearly broke on top in the 41st minute when Grabayov fed Alvarez on the left side of the box. The Quake forward's cross was palmed away by Hartman and then fell straight to O'Brien, but with the goal begging the Irishman opted for placement over power, allowing Hartman to recover and touch his shot over the bar. It proved a brief respite however, and two minutes later the Quakes were ahead. James Rilev found O'Brien on the right wing, and rather than use his favored right foot, the San Jose winger cut inside and lofted a left-footed cross that Alvarez nodded home from six yards out. Kansas City was much more dangerous to start the second half. Alvarez nearly doubled San Jose's advantage when his volley sailed just wide of Hartman's near post, but Kansas City was soon back on the attack and scored a deserved equalizer in the 64th minute when Davy Arnaud one-timed Harrington's cross past Cannon from eight yards away. The home side continued to pile on the pressure, and they finally achieved a breakthrough in the 83rd minute. Francisco Lima's chip was nodded across goal by Johnson, and Huckerby was guickest to react, heading home the winner from point blank range.

Quotes

Earthquakes forward Ryan Johnson, on making an impact off the bench: "I know that every game I have to be ready whether I am starting or not. I want to bring a lot of energy and prove to the coach that I deserve the playing time. I was able to help tonight, but I have to do that every time so I can keep getting opportunities."

Scoring Summary


Arturo Alvarez (O'Brien, Rilev), 43rd Darren Huckerby (Johnson, Lima), 83rd Davy Arnaud (Harrington), 63rd

San J	lose Earthquakes	Lineups	Kansas City Wiz	zards
GK	Joe Cannon		Kevin Hartman	GK
DEF	James Riley		Jack Jewsbury	DEF
DEF	Nick Garcia (c)		Aaron Hohlbein	DEF
DEF	Jason Hernandez		Roger Espinoza, 86th <	
DEF	Eric Denton		Jimmy Conrad	DEF
MID	Ronnie O'Brien		Matt Marquess	DEF
MID	Ned Grabavoy		Michael Harrington	MID
	Ryan Johnson, 67th		Chance Myers, 90th ◀	
MID	Francisco Lima		Kerry Zavagnin	MID
MID	Darren Huckerby		Kurt Morsink	MID
FWD	Arturo Alvarez		Carlos Marinelli, 46th	
	Shea Salinas, 81st		Claudio Lopez	MID
FWD	Scott Sealy		Davy Arnaud	FWD
	Jovan Kirovski, 90th		Josh Wolff	FWD

Misconduct Summary

Francisco Lima (Caution), 46th Kurt Morsink (Caution), 26th

	Statistics	
13	Total Shots	10
6	Shots On Goal	4
12	Fouls	11
2	Offside	4
8	Corner Kicks	4
	Saves	4





Sat., Sept. 6, 2008 7 p.m. PT Buck Shaw Stadium; Santa Clara, Calif.

2:1



(7-9-7, 28 points) Attendance: 10,12°

(10-11-2, 32 points)

■ he San Jose Earthquakes earned a 2-1 victory over D.C. United at Buck Shaw Stadium. Arturo Alvarez and Darren Huckerby scored for the second straight game to lead the Quakes. Santino Quaranta scored the lone goal for D.C. United. In the 11th minute, Ronnie O'Brien split two United defenders to break in alone from the right side, but his shot from 15 yards out was saved by Louis Crayton. The Earthquakes managed to keep the rebound in play, but then Arturo Alvarez's blast from 20 yards went wide left. Earthquakes coach Frank Yallop saw his side break through after 18 minutes. Huckerby stole the ball from Gonzalo Martinez in midfield and broke in from the left side. His centering pass found a wide open Alvarez, who easily beat Crayton from 12 yards out to put the Earthquakes in the lead. The second half started like the first half ended, with San Jose threatening to score. In the 50th minute, an O'Brien free kick fed Francisco Lima at the top of the box, but his shot missed wide left from 20 yards out. In the 51st minute, it was Sealy with a free kick from the left top corner of the penalty area, but his attempt was just inches over the crossbar. Huckerby finally put San Jose up 2-0 in the 62nd minute. Eric Denton started the play by finding Sealy down the left side. Sealy centered it for Huckerby, whose shot from 15 yards beat Crayton inside the left post. When D.C. pulled Marcelo Gallardo in the 75th minute, it looked like the Quakes could easily ride out the final minutes, but United pulled a goal back on fine individual effort by Quaranta just seconds later. Taking a pass from Rod Dyachenko, Quaranta dribbled around a pair San Jose defenders at the top of the box and beat Joe Cannon from 18 yards out with a left-footed blast.

Quotes

Earthquakes midfielder Darren Huckerby, on game:

"We are just enjoying the game right now. The team has been putting in the work during the week and getting rewarded on Saturdays. Every game we are growing and getting results, so we just have to keep playing this way and working hard."

Scoring Summary


Arturo Alvarez (Huckerby), 18th Darren Huckerby (Sealy, Denton), 62nd Santino Quaranta (Dyachenko), 76th

San .	Jose Earthquakes	Lineups	D.C. U	nited
GK	Joe Cannon		Louis Crayton	GK
DEF	James Riley		Gonzalo Martinez	DEF
DEF	Nick Garcia (c)		March Burch	DEF
DEF	Jason Hernandez		Devon McTavish	DEF
DEF	Eric Denton		Mike Zaher	DEF
MID	Ronnie O'Brien		Ryan Cordeiro, 64th	
MID	Ned Grabavoy		Santino Quaranta	MID
	Ryan Johnson, 58th		Rod Dyachenko	MID
MID	Francisco Lima		Clyde Simms	MID
MID	Darren Huckerby		Ivan Guerrero	MID
FWD	Arturo Alvarez		Francis Doe	FWD
	Jovan Kirovski, 68th	Cr	raig Thompson, 39th	
FWD	Scott Sealy		Marcelo Gallardo	FWD
	Kelly Grav. 81st		Pat Carroll 75th ◀	

Misconduct Summary

Craig Thompson (Caution), 65th

SJ	Statistics	DC
		7
4	Shots On Goal	3
14	FoulsOffside	14
5	Offside	4
1	Corner Kicks	5
2	Saves	2







1:1



(7-9-8, 29 points) Attendance: 10.526

(10-5-9, 39 points)

■he San Jose Earthquakes tied the Houston Dynamo 1-1 at Buck Shaw Stadium. Ronnie O'Brien scored for the Earthquakes and Brian Ching tied the game for Houston. With the tie the Earthquakes extended their unbeaten streak to nine games. Houston broke out of the gate quickly, and nearly went on top after just five minutes when Brad Davis' cross was shot just wide by Mullan. Houston's domination ended abruptly in the 16th minute, when an attempted back-pass by Robinson went straight to Quakes' winger Darren Huckerby. But Dynamo keeper Pat Onstad produced a fabulous double-save, first denying Huckerby and then touching Scott Sealy's follow-up attempt wide. The Dynamo picked up where they left off to start the second half, with Mullan's cross back-heeled towards goal by Nate Jaqua, but Cannon held his ground and saved with his feet. But just four minutes later, the Quakes found themselves in the lead thanks to O'Brien. The Irishman collected a ball from Arturo Alvarez and rather than cross, hit a rocket that snuck just inside the far post.

Houston nearly equalized straight away, with Kamara's header from a Jaqua knockdown going just wide. That was to be Jaqua's last contribution, as he made way for Ching. But it was San Jose who were next to threaten, as Huckerby's cross in the 65th minute was headed by substitute Ryan Johnson right into the chest of Houston defender Wade Barrett who was standing on the goal line. The Quakes would end up ruing that miss, as six minutes later Ching headed home Mullan's cross after defender James Riley had mistimed his leap.

Quotes

Earthquakes midfielder Ronnie O'Brien, on game: "It was a tough game tonight. I think that it was a pretty fair result; we had some chances, they had some chances. We can't be too upset with the result. The other results in the league went our way tonight, so it wasn't too bad for us to drop some points at home against a good team."

Scoring Summary Ronnie O'Brien (Alvarez), 50th

San Jose Earthquakes Houston Dynamo Lineups GK Joe Cannon Pat Onstad GK DEF James Riley Wade Barrett (c) DEF DEF Nick Garcia (c) Eddie Robinson DEF Bobby Boswell DEF Ryan Cochrane, 81st DEF Jason Hernandez Richard Mulrooney DEF DEF Eric Denton Brad Davis MID MID Ronnie O'Brien Stuart Holden MID Shea Salinas, 72nd Ricardo Clark MID MID Ned Grabavov Brian Mullan MID MID Francisco Lima Dwayne De Rosario, 80th MID Darren Huckerby Kei Kamara FWD Patrick lanni, 87th FWD Arturo Alvarez Ryan Johnson, 61st Nate Jaqua FWD

Misconduct Summary
James Riley (Caution), 69th

FWD Scott Sealy

69th Kei Kamara (Caution), 15th Richard Mulrooney (Caution), 31st Eddie Robinson (Caution), 62nd Brian Mullan (Caution), 80th Eddie Robinson (Ejection, Second Caution), 85th Pat Onstad (Caution), 93rd+

Brian Ching, 64th

Brian Ching (Mullan), 71st

SJ	Statistics	HOU
	Total Shots	
4	Shots On GoalFouls	3
12	Fouls	19
	Offside	
3	Corner Kicks	9
2	Saves	2





(7-10-8, 29 points)

Sat., Sept. 27, 2008 7 p.m. PT Buck Shaw Stadium; Santa Clara, Calif.



Attendance: 10,059

■ he San Jose Earthquakes lost to Real Salt Lake 3-2 at Buck Shaw Stadium. Darren Huckerby scored two goals for the Quakes. Yura Movsisvan had two goals and Javier Morales added another one to give RSL the victory. The loss snapped San Jose's ninegame unbeaten streak. Real got off to a dream start in the third minute, when Morales picked out Movsisyan with a ball over the top, and after faking Nick Garcia to the ground, the Armenian coolly slotted home past Quakes' keeper Joe Cannon for a 1-0 lead. But San Jose got back in the game in the 23rd minute, when a long pass from Ryan Cochrane sprung Huckerby in the clear, and he responded with a composed finish of his own to level matters. San Jose picked up where they left off to start the second half. Huckerby began the sequence with a run down the left wing, and when the ball fell to Alvarez, he responded with a cheeky backheel to Huckerby that saw the Englishman rifle home from 20 yards. The lead lasted all of two minutes however, as yet another long ball over the top to Movsisyan sprung him on another breakaway, and he lofted his shot over the advancing Cannon, making the score 2-2. Morales then notched the game-winner in the 59th minute by bending a 25-yard free kick past Cannon and into the upper right hand corner. San Jose nearly equalized in the 78th minute when Huckerby's corner kick found Jason Hernandez at the far post, but RSL 'keeper Nick Rimando was able to parry his header wide.

Quotes

San Jose Earthquakes head coach Frank Yallop, on the run to the playoffs: "We have been playing very well and getting results against good teams. A tie would have been fine with us, but they get three points up on us, which is difficult. We have a tough game coming up in Dallas and if we can go to their place and get a result then everything is wide open again."

Scoring Summary

Darren Huckerby (Cochrane), 23rd Darren Huckerby (Alvarez), 47th

Yura Movsisyan (Morales), 3rd Yuri Movsisyan (Beckerman), 49th Javier Morales, 59th

Chris Wingert DEF

Nat Borchers DEF

Ian Joy DEF

Jamison Olave DEF

Robbie Russell MID

Kyle Beckerman MID

Javier Morales MID

Will Johnson MID

Clint Mathis FWD

Yura Movsisyan FWD

San Jose Earthquakes GK Joe Cannon

Lineups Real Salt Lake Nick Rimando GK

DEF Nick Garcia (c)

DEF Ryan Cochrane DFF Jason Hernandez

DEF Eric Denton MID Ronnie O'Brien

► Shea Salinas, 70th MID Ned Grabavoy Ryan Johnson, 61st

MID Francisco Lima

MID Darren Huckerby FWD Arturo Alvarez

FWD Scott Sealy Davide Somma, 78th

Misconduct Summary

Nick Garcia (Caution), 57th

Jamison Olave (Caution), 32nd Nat Borchers (Caution), 37th Robbie Findley (Caution), 89th

Andy Williams, 76th ◀

Robbie Findley, 69th ◀

Kenny Deuchar, 82nd ◀

SJ	Statistics	RSL
10	Total Shots	18
5	Shots On Goal	10
11	Fouls	18
5	Offside	2
4	Corner Kicks	3
7	Saves	3



Thurs., Oct. 2, 2008 5:30 p.m. PT

(7-10-9, 30 points)

Pizza Hut Park; Frisco, Texas





(8-9-10, 34 points)

Attendance: 7,173

■he San Jose Earthquakes tied FC Dallas 1-1 in a key game in the playoff race at Pizza Hut Park. Ryan Johnson scored in the 58th minute to put the Earthquakes up 1-0. Kenny Cooper tied the game through a penalty kick on the 89th minute. The Earthquakes nearly jumped ahead in the 34th minute. Alvarez spotted Darren Huckerby making a great run down the center of the FCD half and slotted a quick ball to him. Huckerby had a one-on-one opportunity with FCD goalkeeper Dario Sala, but the Hoops 'keeper was able to get a hand on the ball and deflect the shot wide. Just before halftime, San Jose dodged a huge bullet. After midfielder Ronnie O'Brien coughed up the ball in the visiting third, Jeff Cunningham spotted Cooper making a run inside the box. Cooper was all set to get a shot off when Earthquakes defender Nick Garcia executed a perfect slide tackle at the last possible moment to deflect the FCD striker's effort. The Quakes took the lead early in the second half. San Jose defender Jason Hernandez got possession near the 18-yard box and then hit a long Sealy. Johnson ran on to collect the ball just outside of the FCD box. With Hoops goalkeeper Dario Sala rushing to stop his progress, Johnson stroked a left-footed shot just inside Sala's right leg to give the visitors a 1-0 edge. It was his fifth goal of the year. With FC Dallas pressing in vain for the tying goal in the last minutes of the game, Avila sent a cross from the right flank that caught one of Lima's hands, and despite heavy protestations from the Earthquakes, referee Okujala awarded the penalty. Cooper stepped up and converted.

Quotes

San Jose Earthquakes forward Ryan Johnson, on his goal: "I'm a little bit lucky. It was my first touch, but I just tried to anticipate the ball that came through and I timed it well, so I got my one chance. I normally only get one chance anyway, so I pulled away. Sometimes you don't always get that goal."

Scoring Summary Rvan Johnson (Hernandez), 58th Kenny Cooper (Penalty Kick), 89th


ball that bounced near midfield. That was where FCD center back Duilio Davino was marking Scott Sealy but Davino let the ball scoot through as it bounced over

San J	lose Earthquakes	Lineups	FC I	Dallas
GK	Joe Cannon		Dario Sala	GK
DEF	James Riley		Adrian Serioux	DEF
DEF	Nick Garcia (c)		Dominic Oduro, 69th	
DEF	Jason Hernandez		Duilio Davino	DEF
DEF	Eric Denton		Drew Moor	DEF
MID	Ronnie O'Brien		Blake Wagner	DEF
	Ryan Johnson, 57th		Andre Rocha	MID
MID	Ned Grabavoy		Bruno Guarda	MID
MID	Francisco Lima		Eric Avila, 62nd ◀	
MID	Darren Huckerby		Pablo Richetti	MID
FWD	Arturo Alvarez		Marcelo Saragosa	MID
	Shea Salinas, 71st		Victor Sikora, 82nd ◀	
FWD	Scott Sealy		Kenny Cooper	FWD
	Jovan Kirovski, 89th		Jeff Cunningham	FWD

SJ	Statistics	FCD
11	Total Shots	14
4	Shots On Goal	£
16	Fouls	12
4	Offside	4
5	Corner Kicks	7
3	Saves	3

Misconduct Summary

Ned Grabavoy (Caution), 61st Darren Huckerby (Caution), 74th



MID

MID



(7-11-9, 30 points)

Sat., Oct. 11, 2008 7 p.m. PT Buck Shaw Stadium; Santa Clara, Calif.



Attendance: 10.502

■ he San Jose Earthquakes fell to Chivas USA 1-0 at Buck Shaw Stadium in front of a standing room only sellout of 10,502 fans. Justin Braun scored for Chivas USA in the seventh minute to give the Southern California team the victory. Chivas were first out of the blocks, with Alecko Eskandarian's simple ball over the top springing Braun on a clear breakaway in the seventh minute. The Quakes' frantic appeals for offside were ignored, and Braun rifled his shot past Joe Cannon, just inside the far post. San Jose eventually got their passing game on track, although Chivas were pressing them every step of the way. A quick combination in the 32nd minute involving Eric Denton and Alvarez nearly put Huckerby through on goal, but a well-timed challenge from Francisco Mendoza broke up the play. San Jose continued to have most of the possession to begin the second half. Scott Sealy appeared to have a clear look at goal in the 47th minute, but Claudio Suarez was on hand for a vital block. Francisco Lima had a similar shot from inside the box just a minute later, but this time it

was Alex Zotinca with a goal-line clearance. O'Brien nearly equalized in the 77th minute when his mazy run

from the right wing saw him cut into the box, but his shot curled just wide. Yallop's last throw of the dice was to bring on Davide Somma for Ned Grabavoy, and with just two minutes remaining the South African won a free kick just outside the box. But Alvarez's pile driver flew wide, and Chivas held on for the victory.

Quotes

San Jose Earthquakes midfielder Darren Huckerby, on game: "It was a frustrating game tonight. They had one chance all game and they took it well. We didn't play as well as we could, but we were the attacking team all night. We just couldn't get the goal tonight."

Scoring Summary

San Jose Earthquakes Lineups Chivas USA GK Joe Cannon Dan Kennedy GK DEF James Riley DEF Nick Garcia (c)

Alex Zotinca DEF Bobby Burling DEF DEF Jason Hernandez Claudio Suarez DEF DEF Eric Denton Francisco Mendoza DEF Jovan Kirovski, 64th Jonathan Bornstein MID Ronnie O'Brien Atiba Harris MID MID Ned Grabavoy Jesse Marsch MID Davide Somma, 82nd Sasha Victorine MID Francisco Lima Justin Braun FWD MID Darren Huckerby Alecko Eskandarian FWD


Misconduct Summary Jovan Kirovski (Caution), 78th

► Shea Salinas, 69th

FWD Arturo Alvarez FWD Scott Sealy

Atiba Harris (Caution), 70th Francisco Lima (Caution), 81st Alecko Eskandarian (Caution), 80th Dan Kennedy (Caution), 91st+

Statistics Shots On Goal Fouls. Offside ... Corner Kicks... .. Saves ..





Wed., Oct. 15, 2008 5:30 p.m. PT

Robertson Stadium; Houston, Texas

1 : 2



(7-12-9, 30 points)

Attendance: 12,327

(12-5-11, 47 points)

he San Jose Earthquakes fell to the Houston Dynamo 2-1 at Robertson Stadium. Stuart Holden scored in the sixth minute to put the Dynamo up 1-0. Scott Sealy tied the game for the Earthquakes in the 68th minute and Stuart Holden scored again in stoppage time to give Houston the victory. San Jose held a oneman advantage for 79 minutes of the match. Houston forward Kei Kamara was ejected in the 11th minute for elbowing Earthquakes defender and captain Nick Garcia in the throat while jockeving for position during a throw-in. Houston jumped out to an early lead in the sixth minute on Holden's first goal of the evening. Dynamo midfielder Geoff Cameron crossed the ball in from the left side of the San Jose defense for Kamara, whose sliding shot ricocheted off the post. Earthquakes goalkeeper Joe Cannon was forced to react to Kamara's attempt, leaving an open net for Holden's rebound goal. San Jose pulled even in the 68th minute with a goal from forward Scott Sealy. A slow Eddie Robinson backpass toward his own goal was nearly picked off by Johnson for an open run at goal, forcing Onstad to come out to the top of the box to muffle the threat with a sliding tackle. The resulting

Lineups

loose ball fell to Sealy, who quickly put a low shot into the empty goal. Midfielder Shea Salinas almost put the Earthquakes ahead in the 72nd minute with a rocket shot from 10 yards out. Salinas' shot was aimed just under the crossbar at the near post, forcing Onstad to make a leaping save. Houston's winning goal came in the third minute of stoppage time in the second half. This time it was substitute Brian Mullan who sent the cross in for forward Nate Jaqua, with Jaqua's shot deflecting off the post and across the open face of the goal to Holden, who put it in for the game's final score.

Quotes

San Jose Earthquakes head coach Frank Yallop, on the team's effort: "I think the guys battled their hardest tonight. We had a good effort in a difficult place to come and play, although we had an extra guy for 80 minutes. I think the Dynamo did a great job of packing it in and making it difficult for us. We had enough chances, I think, in the second half to at least get another goal. I think a draw would have proven fair, but we didn't get the win, so that's disappointing."

Scoring Summary Scott Sealy, 68th

San Jaco Farthausk

San Jose Earthquakes GK Joe Cannon

DEF Jason Hernandez ▶ Kelly Gray, 80th

DEF Ryan Cochrane DEF Nick Garcia (c) DEF Eric Denton

Ryan Johnson, 30th
MID Ronnie O'Brien

Shop Solings, 56th

➤ Shea Salinas, 56th MID James Riley

MID Parren Huckert

MID Darren Huckerby FWD Arturo Alvarez

Misconduct Summary

FWD Scott Sealy

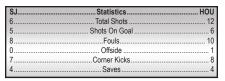
Stuart Holden, 6th Stuart Holden, 93rd+


Houston Dynamo
Pat Onstad GK
Richard Mulrooney DEF
Bobby Boswell DEF
Eddie Robinson DEF
Wade Barrett (c) DEF
Geoff Cameron MID
Brian Mullan, 74th ◀
Ricardo Clark
Stuart Holden MID
Corey Ashe MID
Brad Davis, 80th ◀
Kei Kämara FWD

Kei Kamara (Ejection), 11th Eddie Robinson (Caution), 61st

Nate Jaqua, 73rd ◀

Brian Ching FWD





2008 IN REVIEW



(7-13-9, 30 points)

Attendance: 9,841

5 p.m. PT

(10-10-9, 39 points)

he San Jose Earthquakes fell 3-2 to the Kansas City Wizards at Community America Ballpark. Scott Sealy and Shea Salinas scored for the Earthquakes. However, Herculez Gomez scored in stoppage time to give the Wizards the victory. With the loss the Earthquakes were eliminated from playoff contention. At the start of the game, San Jose goalkeeper Joe Cannon was tested quickly and came up big in the fourth minute. Claudio Lopez pounced on a misplay by the Earthquakes defense and charged toward the goal, but Cannon came off his line to stop a rampaging Lopez. Lopez got the goal he was denied earlier by Cannon, in the 18th minute. Thompson connected with Lopez on a give-and-go, flighting a cross into the 6-yard box. Lopez volleyed the pass, extending his right leg to loop the ball past Cannon into the corner of the net. The Earthquakes bounced back quicker than an aftershock as Sealy and midfielder Arturo Alvarez combined for a goal. Alvarez crossed the ball from the right touchline, finding Sealy in front of goal, and his header was his second goal on the season with his new team. Sealy was playing against his former team, acquired by the Earthquakes on July 11. The Wizards put together a textbook goal seven minutes later. Defender Jack Jewsbury played the ball in and

Lineups

Lopez flicked the ball with his left heel. Arnaud was led perfectly and he pushed the ball past Cannon into the far corner for his sixth goal of the season. The Wizards failed to clear the ball in the 71st, and it cost them. K.C. goalkeeper Kevin Hartman was unable to collect a cross and went to the ground. Wizards defender Jimmy Conrad failed to clear the ball, and the Quakes took advantage. Salinas hammered a shot dead center on goal, the ball flew high inside the top netting and the Earthquakes had pulled level. Then Lopez took a last-gasp corner with the three minutes of stoppage time nearly gone. His dipping cross was met by a running Gomez who bulged the net with a left-footed touch past Cannon to give the Wizards the 3-2 win.

Quotes

San Jose Earthquakes head coach Frank Yallop, on San Jose's chances to score: "If we would have broken a little bit better and slipped people in, we would have scored. But we didn't and they had chances, obviously, too. Looking at it from our side of it, we had chances to score more goals. It's heartbreaking for us to turn full circle from what we did five weeks ago."

Scoring Summary

Scott Sealy (Alvarez), 20th Shea Salinas, 71st

Claudio Lopez (Thompson), 18th Davy Arnaud (Lopez, Jewsbury), 27th Herculez Gomez (Lopez), 93rd+

San Jose Earthquakes

GK Joe Cannon DEF Jason Hernandez DEF Ryan Cochrane

Davide Somma, 63rd DEF Nick Garcia (c)

DEF Eric Denton MID Arturo Alvarez Shea Salinas, 63rd

MID James Riley MID Francisco Lima

MID Darren Huckerby FWD Ryan Johnson

FWD Scott Sealy ► Kelly Gray, 86th

Misconduct Summary


Nick Garcia (Caution), 26th Joe Cannon (Caution), 59th

Jonathan Leathers DEF Jimmy Conrad DEF Tyson Wahl DEF Roger Espinoza, 77th Michael Harrington DEF Herculez Gomez MID Davy Arnaud MID

Jack Jewsbury MID Kevin Souter MID Claudio Lopez FWD Abe Thompson FWD Ivan Trujillo, 46th

Michael Harrington (Caution), 39th Davy Arnaud (Caution), 72nd

SJ	Statistics	KC
7	Total Shots	23
6	Shots On Goal	13
19	Fouls	13
5	Offside	4
5	Corner Kicks	5
10	Saves	4







(8-13-9, 33 points)



Attendance: 10,526 (9-13-8, 35 points)

he San Jose Earthquakes finished the season with a 2-0 win over Toronto FC at Buck Shaw Stadium. Ryan Cochrane scored for the Earthquakes in the 49th minute and Shea Salinas scored for the second straight game, netting a penalty kick to close out the game. A Ramiro Corrales shot from just outside the box was tipped over the bar by the Toronto goalkeeper in the 12th minute, and Greg Sutton had to be at his best again seven minutes later, batting away a Ned Grabavoy blast. The Canadian international then completed a trifecta of saves in the 29th minute, parrying away a fierce drive by Johnson. With the Quakes pouring forward, opportunities existed for TFC to nail San Jose on the break, but suspect passing out of midfield repeatedly stymied their efforts. Shortly after the break, the Quakes finally found a way past Sutton, with Cochrane nodding home Ronnie O'Brien's corner kick from the right wing for his second goal of the season. Toronto showed a renewed sense of urgency, with a Rohan Ricketts cross nearly connecting with a TFC attacker. But it was San Jose which continued to create the better chances. O'Brien sprung Johnson on a breakaway in the 56th minute, but the Jamaican shot wide of the TFC goal. O'Brien nearly scored himself three minutes later, but his pile driver was palmed away by Sutton. The flurry was finished up in the 62nd minute, when substitute Alvarez saw his shot on the turn carom off the crossbar. San Jose finally put the game away in stoppage time. Another twisting run down the left wing by Salinas saw him upended in the box by Toronto defender Kevin Harmse. The rookie then rifled home the ensuing spot kick for his second goal in as many games, leaving the Quakes fans with one last reason to celebrate.

Quotes

San Jose midfielder Darren Huckerby, on his first season in MLS: "It was a great first season. We excelled from the position we were in and almost reached the playoffs. We had a bad stretch of three or four games that hurt us. It is a shame that we didn't reach the playoffs, but I think we had a good run."

Scoring Summary Ryan Cochrane (O'Brien), 49th Shea Salinas (Penalty Kick), 91st+

San Jose Earthquakes Lineups Toronto FC GK Joe Cannon Greg Sutton GK DEF Ryan Cochrane Hunter Freeman DEF DEF Nick Garcia (c) Kevin Harmse DEF DEF Eric Denton Tyrone Marshall DEF DEF James Riley Jim Brennan DEF MID Ronnie O'Brien Johan Smith MID MID Ramiro Corrales Jarrod Smith, 46th MID Ned Grabavoy Amado Guevara MID Francisco Lima, 46th Carl Robinson MID MID Darren Huckerby Rohan Ricketts MID Chad Barrett FWD ▶ Shea Salinas 67th FWD Ryan Johnson Danny Dichio FWD FWD Scott Sealy Carlos Ruiz, 47th ◀

Misconduct Summary


James Riley (Caution), 74th Shea Salinas (Caution), 80th

Arturo Alvarez, 54th

Tyrone Marshall (Caution), 80th Amado Guevara (Caution), 84th

Abdus Ibrahim, 81st ◀◀

SJ	Statistics	TOR
17	Total Shots	4
10	Shots On Goal	2
8	Fouls	7
3	Offside	3
7	Corner Kicks	4
2	Saves	8



Wed., April 30, 2008 Rice-Eccles Stadium; Salt Lake City, Utah

Attendance: n/a

Tues., July 15, 2008

Buck Shaw Stadium; Santa Clara, Calif.

Attendance: 2,200

4-0 loss to Real Salt Lake, in a driving Utah snowstorm, was enough to send the San Jose Earthquakes out of the 2008 Lamar Hunt U.S. Open Cup. Kyle Beckerman scored a pair of goals and Yura Movsisyan added a third as RSL had a 3-0 lead by halftime. Andy Williams rounded out the scoring with a late goal. The Quakes were under pressure early as RSL pushed forward from the opening whistle. San Jose continued to absorb the attacks from the home side, but a moment of concern came in the ninth minute. Ryan Cochrane and Jay Ayers collided in mid-air going up for a header. Both defenders fell instantly to the turf. After nearly five minutes on the ground both Cochrane and Ayers were helped up and walked off the field and to the Earthquakes locker room under their own power. Quakes manager Frank Yallop was forced into the two substitutions, bringing James Riley and Jason Hernandez. It wasn't until the 21st minute that Salt Lake beat Burpo. A corner kick taken by Williams found Matias Mantilla. The Argentinean dove to direct a weak header toward goal. The ball wasn't going to make it, so Beckerman rushed on and tapped the first goal of the game over a fallen Burpo. Twelve minutes later Beckerman skipped a turf-burning shot inside the near post for a 2-0 advantage. Within in the same minute RSL charged back down the field and Movsisyan slammed in a cross from Matias Cordoba, and RSL led 3-0. In the 65th minute, San Jose's Ned Grabavoy nodded a header just inches wide of the post. Shortly thereafter, play was stopped so that the white MLS game ball could be switched out for an orange ball as snow began blowing around Rice-Eccles Stadium. Andy Williams put a cap on the game as he poked RSL's fourth goal under a fallen Burpo in the 90th minute.

Scoring Summary

Kyle Beckerman 1 (Mantilla), 21st Kyle Beckerman 2 (Williams), 33rd Yura Movsisyan 1 (Cordoba), 33rd Andy Williams 1 (Nunez), 90th

San	Jose Earthquakes	Lineups	Real Salt Lake	
GK	Preston Burpo		Chris Seitz GK	
DEF	Adam Smarte		Tony Beltran DEF	
DEF	Jay Ayres		Matias Mantilla DEF	
	▶ Jason Hernandez, 15	th	Jamison Olave DEF	
DEF	Ryan Cochrane		Chris Wingert DEF	
	James Riley, 15th		Dustin Kirby, 64th ◀	
DEF	Eric Denton		Andy Williams MID	
MID	Shea Salinas		Matias Cordoba MID	
MID	Ramiro Corrales		Javier Morales, 58th ◀	
	Ivan Guerrero, 46th		Kenny Cutler MID	
MID	Joe Vide		Kyle Beckerman MID	
MID	Ryan Johnson		Dema Kovalenko, 46th ◀	
FWD	John Cunliffe		Yura Movsisyan FWD	
FWD	Jean-Phillippe Peguero		Tino Nunez, 75th ◀	
	► Ned Grabavoy, 83rd		Robbie Findley FWD	

Cautions/Ejections Eric Denton (Caution), 43rd Jean-Phillippe Peguero (Caution), 62nd

SJ	Statistics	RSL
5	Total Shots	17
4	Shots On Goal	10
10	Fouls	13
3	Offside	5
3	Corner Kicks	7
6	Saves	4

he San Jose Earthquakes showed little sign of their season-long offensive struggles beating the Honduras Olympic Team 4-0 in a friendly at Buck Shaw Stadium. Ned Grabavoy and Shea Salinas scored first-half goals for the Quakes, then Jovan Kirovski and Kei Kamara scored after the break as the Earthquakes eased to the win. San Jose took the lead in the 16th minute. A shot from the right wing by John Cunliffe was blocked by the defense, but the rebound fell to Grabavoy, who drilled it inside the right post from 25 yards out. In the 28th minute, a 30-yard blast from Salinas made in 2-0, San Jose, as he also beat Honduran goalkeeper Kevin Hernandez cleanly inside the right post. Like Grabavoy, it was Salinas' first goal of the year. The Earthquakes extended their lead in the 56th minute as Kirovski's looping header off a Matt Hatzke corner kick made it 3-0. It was yet another first goal of the season for a Quakes' player. In the 68th minute, after Honduras goalkeeper Kevin Hernandez saved a Kamara blast, Kirovski chased down the rebound near the end line and centered it for another shot by Kamara, who buried this chance from six yards out to make it 4-0.

Scoring Summary Ned Grabavoy (Cunliffe), 15th Shea Salinas (Kirovski), 28th Jovan Kirovski (Hatzke), 54th

Kei Kamara (Kirovski), 68th

GK DEF DEF DEF MID MID MID FWD	➤ Adam Smarte, 67th Ramiro Corrales ➤ Amir Lowery, 46th Matt Hatzke Jovan Kirovski Ned Grabavoy	Lineups 6th	Erick Norales Oscar Andres Morales Rigoberto Padilla Jose Guity, 67th Eder Delgado Ramon Nunez Mario Martinez, 62nd Marvin Sanchez Jorge Claros, 46th Carlos Pavon Jefferson Bernardez	DEF DEF DEF MID MID MID
FWD	Ned Grabavoy		Jefferson Bernardez	
FWD	John Cunliffe ► Kei Kamara, 67th		Luis Rodas, 46th ◀	

Cautions/Ejections Amir Lowery (Caution), 56th Jay Ayres (Caution), 64th

David Alvarez (Caution), 84th

SJ	Statistics	HON
12	Total Shots	13
7	Shots On Goal	4
18	Fouls	8
1	Offside	5
8	Corner Kicks	5
4	Saves	3

Tues., Sept. 2, 2008

Buck Shaw Stadium; Santa Clara, Calif.





Attendance: n/a

Tues., Oct. 7, 2008





Attendance: 5 495

he San Jose Earthquakes fell 2-1 to the Seattle Sounders at Buck Shaw Stadium in a friendly match. Jamil Roberts scored the lone goal for the Earthquakes. The Quakes went close again in the 16th minute, but Ryan Cochrane's header from a Jovan Kirovski corner kick was cleared off the line by the Sounders' Josh Gardner. San Jose was back on the attack, with Adam Smarte shooting just wide of goal in the 38th minute after Kelly Gray's long pass had found him in space. The Quakes finally broke through two minutes later on a Roberts header. Another long ball over the top saw goalkeeper Chris Eylander hesitate to come off his line, forcing Danny Jackson to concede a corner kick. San Jose took full advantage, as Roberts headed home Kirovski's pinpoint delivery at the near post. The second half began and it didn't take the Sounders long to draw level. In the 51st minute, former Quakes forward Roger Levesque's flick-on found Kenji Treschuk wide open in the box, and the Sounders' midfielder made no mistake, side-footing home from six yards. The Quakes nearly reclaimed the lead in the 61st minute when Shea Salinas' deft pass put Mikel Arce in alone on goal, but his shot shaved the outside of the post. Late in the game, San Jose hoped for some late heroics from their players, but it was Hugo Alcaraz-Cuellar who delivered the vital goal, firing home in the 85th minute from Sebastien Le Toux's centering feed.

n a night when the San Jose Earthquakes were intent on using their depth, their reserves delivered, defeating Club Deportivo FAS of El Salvador 2-1 at Buck Shaw Stadium. Mikel Arce and Jovan Kirovski scored in the first half, while Alejandro de la Cruz countered in the second half for the visitors. Amid some confusion, the Quakes went ahead against the run of play in the 25th minute. Davide Somma picked out Arce in the box, who backheeled the ball past FAS 'keeper Jose Gonzalez. The play was initially judged to have been offside, but after consulting with his assistant, referee Edvin Jurisevic allowed the goal, and San Jose was ahead 1-0. The home side didn't have to wait much longer to add to their tally. Shea Salinas broke free down the right wing in the 42nd minute, and his inch-perfect cross was nodded home by Kirovski to make the score 2-0. Yallop brought on Michael Ghebru in place of Matt Hatzke to start the second half, and the German made his presence felt in the 49th minute, winning a penalty after a mistimed challenge from a FAS defender. Ghebru spurned the resulting spot kick however, smashing his attempt off the crossbar. The hour mark saw a flurry of substitutions with Michael Gustavson replacing Graczyk in the San Jose goal, while FAS brought on Hector Avalos, Carlos Aparicio and Jose Solis. The fresh legs saw FAS control possession, with most of the play going through the feisty de la Cruz, while San Jose were looking dangerous on the break. Yet it was the visitors who finally made a breakthrough in the 77th minute. Aparicio's free kick from the left wing found de la Cruz wide open in the box, and his glancing header left Gustavson with no chance

Scoring Summary Kenji Treschuk (Levesque), 50th Jamil Roberts (Kirovski), 40th

Hugo Alcaraz-Cuellar (LeToux, Levesque), 85th

		Ü	,	
San J	Jose Earthquakes	Lineups	Seattle Soun	ders
GK	Michael Gustavson		Chris Eylander	GK
DEF	Jamil Roberts		Zach Scott	DEF
DEF	Ryan Cochrane		Adam West, 46th ◀	
	Gavin Glinton, 46th		Danny Jackson	DEF
DEF	Jay Ayres	Micha	el Rodriguez, 56th	
	Ryan Johnson		Taylor Graham	DEF
	Ned Grabavoy, 70th	Joh	n Fishbauger, 76th	
MID	Adam Smarte		Kevin Sakuda	DEF
	Ronnie Ekelund, 74th		Noah Merl, 66th ◀	J
MID	Kelly Gray		Youssof Kante	MID
	John Cunliffe	Hugo Al	carez-Cuellar, 46th	
	Shea Salinas	riugo / u	Leighton O'Brien	MID
IVIID	▶ Ian Russell, 88th		Kevin Forrest, 67th ◀	IVIID
FWD	Jovan Kirovski		Kenji Treschuk	MID
	Mikel Arce	Nike	olas Besagno, 56th	IVIID
IVVD	WIREIAICE	INIK	Roger Levesque	MID
			Josh Gardner	
			Sehastien Le Toux	

Cautions/Eiections Ryan Johnson (Caution), 50th

SJ	Statistics	SEA
12	Total Shots	13
2	Shots On Goal	5
11	Fouls	11
4	Offside	3
8	Corner Kicks	7
3	Saves	1

Scoring Summary Mikel Arce, 25th Alejandro de la Cruz Bentos (Aparicio), 77th Jovan Kirovski (Salinas), 42nd

,	San J	lose Earthquakes	Lineups	CE	FAS
	GK	Mike Graczyk	Jose Manuel G	onzalez	GK
		Michael Gustavson, 63	nd Juan Carlos N	/loscoso	DEF
	DEF	Ryan Cochrane	William F	igueroa	DEF
		► Eric Denton, 79th	Jose Miguel G	anadino	DEF
	DEF	Jay Ayres		ny Valle	DEF
		John Cunliffe		e Flores	MID
	DEF	Jamil Roberts	Carlos Aparicio,	64th ◀	
	MID	Kelly Gray		Alvarez	MID
	MID	Matt Hatzke	William Maldonado,	78th ◀	
1		Michael Ghebru, 46th	Paulo Cesar Ro		MID
	MID	Jovan Kirovski	Hector Avalos.	64th ◀	
1	MID	Shea Salinas	Vicente	Melgar	MID
	FWD	Mikel Arce	Jose Ramon Solis.	67th ◀	
1	FWD	Davide Somma	Oswaldo N	1endoza	FWD
			Hernan Figueroa,	82nd ◀	
1			Alejandro de la Cruz	Bentos	FWD
1	Cauti	ons/Ejections	,		

Ryan Cochrane (Caution), 40th Alejandro de la Cruz Bentos (Caution), 28th Jovan Kirovski (Caution), 51st Davide Somma (Caution), 59th

SJ	Statistics	FAS
11	Total Shots	20
5	Shots On Goal	9
19	Fouls	9
6	Offside	2
1	Corner Kicks	6
8	Saves	3



Same idea, but on your walls.

Showing your team spirit at home is easy with Team Colors from Glidden[®] Paints.



Fick your favorite MLS team and your paint will be custom reised from over 1,000 official Team Colors.

For ideas and inquisation, visit menu, most colorful factors.



ka pandapanaral



QUAKES HISTORY



OPPONENTS

The Beginning (1994-1996)

The San Jose organization was established in 1994, when San Jose became a charter member of Major League Soccer on June 15. San Jose joined Boston, Columbus, Los Angeles, New York/New Jersey and Washington, D.C. as the first teams in MLS. Between November, 1994 and June 1995, Tampa Bay, Denver, Kansas City and Dallas were added as clubs and the San Jose team was assigned to the Western Conference.

The club began to take shape on August 1, 1995 when a Bay Area soccer icon, Peter Bridgwater, was named the President and general manager of the team. Bridgwater previously served as the owner and general manager of the North American Soccer League version of the San Jose Earthquakes, and was one of the founders of the Western Soccer Alliance in the mid-1980s. Bridgwater was also the Venue Executive Director for the San Francisco venue of World Cup 1994.

The San Jose MLS club began its history nicknamed the "Clash," a moniker it kept for four seasons before changing the name of the organization to "Earthquakes" prior to the 2000 season, embracing the name of the former NASL franchise that had been successful in the area throughout the 1970's and 1980's.

Laurie Calloway was named the first head coach in San Jose history December 7, 1995. Soon after, Calloway announced the first two members of the San Jose club: Bay Area native and U.S. National Team veteran John Doyle and Nigerian World Cup veteran Michael Emenalo.

1996: Excitement In San Jose

Throughout the early stages of 1996, San Jose remained busy attempting to field their first squad in the organization's history. The club received a huge boost when it was allocated U.S. National Team leading scorer Eric Wynalda on January 23, just one day after he became the all-time leading goal scorer in U.S. National Team history.

The team continued to take shape, as Paul Bravo was the club's first ever draft pick February 6 in the inaugural MLS Draft. Eleven days later, San Jose was involved in the first trade in league history, sending Rhett Harty and a first-round draft choice to the MetroStars for defender Troy Dayak.

Soon after the first draft, Calloway convened the team on the south campus of San Jose State University on March 1 for the club's first-ever training camp. San Jose was once again an integral part of the launching of MLS, hosting the MLS' Inaugural Game at Spartan Stadium before a crowd of 31,683 on April 6. The thenrecord crowd did not go away disappointed as San Jose won its first game on the first goal in MLS history courtesy of Wynalda, defeating D.C. United 1-0. One month later, the club made history again, as they hosted the Los Angeles Galaxy in a match that drew 31,728 fans to Spartan Stadium, setting the record for attendance at a sporting event in the city of San Jose.

San Jose went on to finish their first season with a 15-17 record and a tough three-game exit from the playoffs by the eventual MLS runners-up Los Angeles Galaxy. It was a season that saw the club host the one millionth fan to attend an MLS game and record the first



victory for an MLS team against an international opponent. The Clash defeated UNAM Pumas of the Mexican First Division 2-1 at Spartan Stadium June 12 to earn that distinction. Doyle went on to be recognized as the first MLS Defender of the Year after a stellar season, while also earning a spot on the MLS Best XI team. Missael Espinoza, a Mexican National Team standout, earned the Clash Budweiser MVP Award in that first season.

San Jose would continue with its international success, becoming the first MLS team to make a post-season international tour. The club split two games during a 13-day trip through China in late October and early November.

One player from the original team, Ramiro Corrales, remains with San Jose today. John Doyle, the first official member of the club, now serves as the Earthquakes general manager of soccer operations.

1997: A Star Emerges

San Jose finished the 1997 season with a 12-20 record and failed to make the playoffs. The Clash played through a mid-season coaching change that occurred when Brian Quinn replaced Calloway on June 25, 1997. At the time, the 37-year old Quinn became the youngest coach in MLS history and he finished the '97 campaign with a 7-10 record.

The 1997 team was led by first-year MLS player Ronald Cerritos. Cerritos would go on to become a fan favorite in San Jose, playing with the team for six seasons and becoming the club's all-time leading goal scorer. The Salvadoran set both an MLS and San Jose record with his 11-game point streak during the season, which helped him to be named to the MLS Best XI. Notable members of the '97 club were former head coach Dominic Kinnear and U.S. National Team star Eddie Lewis, then a second-year MLS midfielder. San

Jose also made its first appearance in the Lamar Hunt U.S. Open Cup in 1997, defeating the Central Coast Roadrunners in their first match, before bowing out in the next round of the historic competition.

1998: Another Lean Season

The 1998 season was one of excitement tempered by frustration. Quinn led the team to a 13-19 record, good for 33 points in MLS. San Jose was forced to play the first three home games of the season at Stanford University after winter rains delayed the renovation on Spartan Stadium. When the club returned to Spartan, they faced the New England Revolution May 3, 1998 on a newly widened field that was 70 yards wide and 110 yards long.

Ronald Cerritos again led the team, putting in 13 goals to finish the season as the eighth leading goalscorer in the league. During the 1998 season the pieces of the eventual 2001 MLS Cup Champions began to form at Spartan Stadium. Eventual 2002 MLS all-star Wade Barrett was drafted in the first round of the 1998 College Draft, and eventual 2002 MLS Goalkeeper of the Year Joe Cannon gained his first MLS experience. Cannon was called to the club from the A-League to serve as a back up for ten days before returning to soccer's minor leagues. Defender Richard Gough enjoyed an all-star season in 1998, as he was the only member of the team selected to play in the mid-season classic. The club was forced to play through May and June without forward Eric Wynalda, who was with the United States National Team at the World Cup in France. Wynalda appeared in two matches for the U.S. during the World Cup.

1999: The Kraft Era Begins

For the first three seasons of the League's history, the San Jose club had operated as a league-owned team. That arrangement changed November 18, 1998 when the Kraft Group Sports, the investor-operator of the New England Revolution and owner of the NFL's New England Patriots, took over operations of the team.



The change in ownership brought immediate change throughout the organization.

Kraft Group Sports assumed operation of the team January 4 and named Lynne Meterparel the general manager and Renato Capobianco as director of soccer. The 1999 season also marked the final year that the club would be known as the Clash, and the team retired the nickname by setting a club record for wins in a season with 19. Unfortunately, the team's 37 points saw them come up just short of a playoff spot for the third straight season.

However, the team did place three players in the All-Star game, as Cerritos, Lewis and defender Mauricio Wright were selected. Wright knocked in the game-winning goal in the mid-season classic off a Cerritos assist in the 84th minute. The 1999 season also saw Cerritos break his own goal-scoring record with 15 and Lewis establish a new high mark for assists, registering 14.

Lothar Osiander became the third head coach of the team when he took over for Quinn on September 16 with five games remaining in the season. Assistant coach Jorge Espinoza guided the team to two wins before Osiander, the former U.S. National Team coach, was able to join the team from coaching the MLS Project-40 team for the final three matches of the year.

Despite missing the post-season, San Jose continued building for the future. The 1999 season was the first season for four key members of the 2001 MLS Cup Championship squad. Midfielder Richard Mulrooney, defender Jimmy Conrad, goalkeeper Joe Cannon and midfielder Scott Bower all debuted over the course of the year, establishing the solid foundation of the club. Mulrooney was a finalist for the MLS Rookie of the Year award.

With precocious rookies arriving, San Jose parted ways with a piece of its past, loaning striker Eric Wynalda to Leon of the Mexican First Division for the early stages of the season and then sending him to the Miami Fusion via the MetroStars June 1 as part of the "future considerations" from an early season deal.

Ronald Cerritos again led the team in scoring and finished as the third leading scorer in MLS with 15 goals and 39 points. His bicycle kick assist to Alejandro Sequeira Sept. 4 also earned him the Nickelodeon Play of the Year. He was also named the MLS Player of the Month for September when he scored four goals and notched four assists as the team battled for a playoff spot. Solid midfielder Eddie Lewis was named to the MLS Best XI, becoming the third San Jose player ever to be so honored.

2000: Earthquakes Shake San Jose Again

The 2000 season marked the return of a soccer club with the Earthquakes nickname to the Bay Area. San Jose played its first season under the Earthquakes moniker, revamping the organization under the name of the NASL soccer team that had been so popular in the area in the 1970's and early 1980's.

The 2000 edition of the Quakes was not immediately able to rekindle the glory days of the club, missing out on the playoffs for a fourth straight year and finishing the season with a 7-17-8 record in the first season that MLS games finished as ties. The season began with

much promise after the allocation of Khodadad Azizi, a forward who played in the German Bundesliga and was the 1996 Asian Player of the Year. Azizi was selected to the All-Star team along with midfielder Dario Brose, but he managed to score just three goals in 20 games.

While Azizi and several new Quakes, including 2001 MLS Cup Champions lan Russell and Jon Conway, were getting adjusted to the style of play under Osiander, San Jose was forced to part ways with one of its past stars. Eddie Lewis, the teams midfield star, was transferred to Fulham of the English First Division for a then MLS-record \$1.5 million transfer fee.

While the team struggled at times, the Earthquakes did manage to set an MLS record with 15 straight unbeaten matches at Spartan Stadium. The streak stretched from Aug. 21, 1999 – July 15, 2000. It was a mark that the club would equal just two seasons later.

With a defense led by the emerging force of goal-keeper Joe Cannon, the Quakes recorded a club record nine shutouts in 2000. Long-time Bay Area soccer legend John Doyle played his last game as a member of the club in 2000, finishing a highly-decorated career that included eight years as a member of the U.S. National Team and a spot in the 1988 Olympics and 1990 World Cup. Doyle is still amongst the Earthquakes club leaders in numerous statistical categories, including appearances, games started, minutes played and cautions

Forward Abdul Thompson Conteh was recognized as the MLS Humanitarian of the Year for his efforts to raise awareness and funds for the victims of war in his native Sierra Leone.

In a move that would foreshadow the dramatic upheaval the club would soon undergo, Lynne Meterparel stepped down as the Earthquakes General Manager on October 4 after 21 months.


2001: That Championship Season

After several years of frustration, the San Jose club was able to deliver a true season to remember for its fans in 2001, a season that ended with the club capturing its first MLS Cup Championship. It was a roller coaster ride right from the start when a new operating group was introduced in January and it accelerated with the addition of a savvy coach and the signing of the brightest American star the sport has ever seen.

The San Jose Earthquakes experienced a re-birth in 2001 when it was announced that Silicon Valley Sports & Entertainment, the business and marketing arm of the NHL's San Jose Sharks, would become the operator of the club on January 10. In addition, Spartan Stadium was named the site of the 2001 MLS All-Star game the same day, and the stage was set for the Earthquakes historic season.

Just two days later, head coach Lothar Osiander was relieved of his duties. With the days leading to the draft and pre-season training rapidly approaching, Tom Neale was hired as the Earthquakes general manager Feb. 1. Frank Yallop became the fifth head coach in Earthquakes history when he was hired Feb. 2, giving him just two days in command prior to the MLS Superdraft

Yallop wasted little time turning the Quakes into a contender, acquiring one of the league's best defend-



ers, Jeff Agoos, from D.C. United in exchange for two draft picks and Abdul Thompson Conteh. Yallop then received defender Zak Ibsen in a trade from Los Angeles for a draft pick and acquired high-scoring A-League forward Dwayne De Rosario as an allocated player.

Yallop's busy week was not over, however, as he drafted six players in the Feb. 5 SuperDraft, including Chris Carrieri with the number one pick and defender Eddie Robinson with the 20th selection. Yallop was able to solidify the Quakes midfield when he acquired Manny Lagos from Tampa Bay in exchange for two draft picks.

With a revamped Earthquakes team coming into focus, former Earthquakes player Dominic Kinnear was hired as an assistant coach Feb. 15. The coaching staff was also bolstered by the return of goalkeeper coach Tim Hanley, who had served in the same capacity from 1997-1999. Seven days after Kinnear's hiring, another important piece of the 2001 Earthquakes came together when Ramiro Corrales rejoined his original club, coming over in a trade with the MetroStars.

Perhaps the biggest announcement in Earthquakes history took place on March 29, when it was announced that then 19-year-old superstar Landon Donovan would join the club as an allocated player. Donovan, from Redlands, Calif., was well known in the soccer world, joining the Quakes from German Bundesliga club Bayer Leverkusen, with whom he signed a contract in 1999.

As the season was set to start with a sense of optimism never before experienced at Spartan Stadium, Yallop and the Quakes made two more major moves, signing Danish star in Ronnie Ekelund and bringing defender Troy Dayak back to the team.

Dayak was an original member of the club in 1996 and appeared in matches in 1997-1998 before succumbing to serious surgery on a bulging disk in his neck that took over two years to fully recover from.

The Quakes got off to a slow start in April before tearing through an undefeated stretch from late April to early July (7-0-5) to establish themselves as one of the best teams in the league.

MLS recognized the Quakes firepower, as a team

record six players were named to the MLS West All-Star team in July. A large crowd at Spartan Stadium watched the Quakes put on a mid-season show in the 6-6 game July 28. Ronald Cerritos, Joe Cannon, Troy Dayak, Manny Lagos, Jeff Agoos and Landon Donovan all represented the team, with Donovan taking home the MVP honors after thrilling the crowd with four goals.


Quakes general manager Tom Neale resigned a day before the All-Star game, but the team continued to roll along, finishing with a 13-7-6 record for the best winning percentage (.615) in club history. The team entered the final two games (both against the Los Angeles Galaxy) of the season trailing the Galaxy by two points in the Western Division standings. Tragedy struck the day the team was set to travel to Los Angeles for the first of their final two matches, as the terrorist attacks on New York City and Washington, D.C. put the country on hold. MLS canceled the remaining regular season games and the Quakes finished second in the Western Division and fifth overall in MLS, their best finish in club history. Overall, the Quakes winning percentage improved by .271 from 2000 to 2001, the third highest increase from one season to the next in league history.

The Earthquakes made this playoff appearance count, rolling over the Crew in the MLS Cup Playoff quarterfinals in two games, 3-1 and 3-0. The Quakes then faced the owners of MLS' best regular-season record, the Miami Fusion in the semifinals.

It was a hard-fought series, with Miami striking first with at 1-0 win in the first game off a goal in the 53rd minute from Preki. San Jose responded in the second game with a resounding 4-0 win at Spartan Stadium, setting the stage for one of the biggest games in Quakes history at Lockhart Stadium in Fort Lauderdale, Fla. on October 17.

The game was a tight, pressure-packed affair that headed into overtime deadlocked at zero. It remained that way until four minutes into the extra session when Richard Mulrooney curled in a corner kick from the right side. Standing on the back post in heavy traffic, Jimmy Conrad knocked the ball in the air toward the goal-mouth, where a leaping Dayak powered the ball past Miami goalkeeper Nick Rimando for a 1-0 win and the Earthquakes first-ever trip to the MLS Cup Final.

It was an incredible week to be a member of the Earthquakes as the club prepared for MLS Cup 2001 in



Columbus, Ohio against their in-state rival Los Angeles Galaxy. In his first season as head coach, Frank Yallop was recognized for turning the club around from its last place finish in 2000 to the MLS title game with the Coach of The Year Award. First year Quake Jeff Agoos was named MLS Defender of The Year and a member of the MLS Best XI while Troy Dayak won the Ace Comeback Player of the Year Award for his dramatic recovery from neck surgery. As a team, the Earthquakes were recognized with the Fair Play Award.

MLS Čup 2001 would feature a similar Earthquakes sweep. Despite falling behind 1-0 on a Luis Hernandez goal in the 21st minute, San Jose responded with a world-class strike by Donovan in the 43rd minute. The team then won the first championship in club history on a golden goal by Dwayne De Rosario six minutes into overtime. De Rosario was rewarded with the MLS Cup MVP trophy, and the Earthquakes were finally able to call themselves MLS Cup Champions.

2002: Defending the Cup

The Quakes began the 2002 campaign in an unusual position. For the first time they were among the league favorites to win the championship. The team was well positioned for another run at the title, as MLS Defender of the Year Jeff Agoos and star forward Landon Donovan were returning. The team also made a major off-season move as it sent all-time leading scorer Ronald Cerritos to the Dallas Burn for the Burn's top goal scorer Ariel Graziani on Feb. 8. On the same day, the Quakes announced that Johnny Moore would serve as the new general manager. Moore had strong roots in the history of San Jose soccer, having played for the NASL Earthquakes from 1974-1977, while also serving as assistant general manager from 1974-1976. In 1977, Moore became the first person to serve as a player and general manager at the same time, helping the Quakes rank among the leaders in NASL in attendance.

With Frank Yallop and Dominic Kinnear in charge, 2002 turned out to be another fantastic season for San Jose. The team held first place overall in MLS from April 20-Sept. 13 and posted an MLS all-time best home record of 12-1-1 at Spartan Stadium. The Quakes posted a then MLS record 12-game winning streak at Spartan and a 15-game unbeaten streak at home that tied their own home unbeaten streak. At the end of the year, the Quakes finished with the second-best record in MLS and equaled the club record for points in a season with 45.

The Quakes also participated for the first time in the CONCACAF Champions Cup, where they advanced to the quarterfinals. The team swept CD Olimpia of Honduras in the Round of 16 1-0 and 3-1, but could not get by Mexican champion Pachuca CF, who won the two-game series 3-1 on aggregate.

Individually a number of Quakes shined both internationally and in the league. Jeff Agoos and Landon Donovan represented the United States at the 2002 World Cup with Donovan starting every game and scoring two goals. The U.S. shocked the world by advancing to the quarterfinals.

At home, Wade Barrett and Ronnie Ekelund earned spots on the MLS Best XI team, while Joe Cannon was named MLS Goalkeeper of the Year. For the

second straight season, six Quakes players participated in the MLS All-Star game (Jeff Agoos, Wade Barrett, Joe Cannon, Landon Donovan, Ariel Graziani, Richard Mulrooney). Frank Yallop earned the honor of coaching the MLS All-Stars in the game and his squad defeated the U.S. National Team 3-2. In 2002, Cannon set a club record with eight shutouts, while Graziani also broke a record by scoring six game-winning goals on his way to leading the team with 14 goals and five assists.

The playoffs were not as fruitful for the Quakes, however, as they were swept by the Columbus Crew, losing two games by 2-1 scores. Landon Donovan led the playoff charge with a goal and an assist, but his efforts were not enough as the Quakes were unable to defend their title.

2003: Return to Glory

After losing in the first round of the 2002 MLS Cup Playoffs, the Earthquakes went through a tumultuous off-season prior to 2003. Eight players left the team through trade or free agency, and the club re-loaded by bringing in nine new faces through the draft and shrewd trades. Starters Joe Cannon, Jimmy Conrad, Wade Barrett and Ariel Graziani would not be back for 2003.

The Quakes acquired Stanford All-American Todd Dunivant, 17-year-old Arturo Alvarez, Pac-10 Player of the Year Roger Levesque, forward Jamil Walker and goalkeeper Josh Saunders in the MLS SuperDraft. The team picked up Los Angeles Galaxy midfielder Brian Mullan in a trade, while also acquiring Craig Waibel (Waiver Draft) and Brian Ching (Supplemental Draft). After an injury to goalkeeper Jon Conway in preseason, Yallop and Kinnear signed Canadian National Team veteran Pat Onstad to man the net.

Yallop's squad had two setbacks prior to kicking off the regular season. First, CSD Municipal of Guatemala eliminated the Quakes from the CONCACAF Champions Cup in the round of 16 5-4 on aggregate. Second, projected starting forward Dwayne De Rosario, who had missed the preseason with a broken foot, suffered a torn lateral collateral ligament in his right knee and was expected to be out for the year.

Despite the difficulties suffered in preseason, the Quakes surprised the League by bursting out of the gate with a 4-0-2 record in their first six games to claim the top spot in the Western Conference. The team, however, continued to deal with adversity as a number of players went down with injuries while Landon Donovan, Richard Mulrooney, Pat Onstad and Arturo Alvarez all missed time due to national team commitments.

Overall in 2003, the Quakes lost over 100 man games to injuries and national team call-ups, but they battled through and held the top spot in the Western Conference for every week but one. Contributions came from every player on the roster. Rookies Todd Dunivant and Jamil Walker each notched eight points, setting the single-season rookie scoring record, while Arturo Alvarez scored a goal in his first career start. Brian Mullan and Brian Ching put together career years with each netting six goals, while Craig Waibel, another former Galaxy player, put up career highs in games played and minutes played.

With strong efforts from everyone, San Jose captured its first-ever regular season Western Conference Championship with 51 points, a new club record. Pat Onstad and Landon Donovan were named to the Best XI team and Onstad was also recognized as the MLS Goalkeeper of the Year. The Canadian international rewrote the San Jose record book for goalkeepers, setting the club record for shutouts (9), wins (14), catch/punches (117), games played in goal (27) and goals against average (1.04). He also found himself among the league leaders in most goalkeeping categories, placing first in catch/punches (117), first in shutouts (9), second in goals against (1.04) and second in wins (14).

Donovan and Dwayne De Rosario also had two defining moments in 2003 as they notched the first two hat tricks in club history. Donovan got things started by netting the first Quakes hat trick on Sept. 20 against Kansas City and then De Rosario followed the next week with a hat trick of his own against the Dallas Burn. De Rosario scored his first goal of that game 11 seconds in, setting the record for the fastest goal in MLS history.

In the MLS Cup Playoffs, the Quakes started slowly with a 2-0 loss to the Los Angeles Galaxy in the first game of a two-game aggregate goal series and then they fell behind 2-0 in game just 13 minutes into game two. Facing a 4-0 aggregate goals deficit, Yallop's squad responded with the tenacity and desire shown all season, as they netted four unanswered goals in regulation, capped by Chris Ronér's 90th minute header. Rodrigo Faria, who arrived in a late season trade, scored the overtime winner setting off a celebration at Spartan Stadium. The 5-2 comeback win has since been called the "greatest game in MLS history."

The Quakes continued their run to the championship, coming back just six days after the miracle against the Galaxy to record another memorable victory in the Western Conference Championship. Against the Kansas City Wizards, the Quakes twice recovered from one-goal deficits in the second half to tie the game and send it to overtime to the delight of 16,108 fans at





Spartan Stadium. With only three minutes remaining in the overtime period, Landon Donovan sent the crowd into delirium with the game-winning goal off a pass from Ronnie Ekelund, giving San Jose its first-ever Western Conference Championship.

After coming from behind in their previous two playoff matches, the Quakes struck first in the MLS Cup against the Chicago Fire at The Home Depot Center. Ronnie Ekelund blasted a free kick past Fire goalkeeper Zach Thornton in the fifth minute, tying the MLS Cup record for the fastest goal in Cup history. Donovan stretched the lead to two goals by finishing off a Jamil Walker through ball in the 38th minute and the Quakes headed into halftime with a two-goal cushion. Onstad was outstanding in the first half with seven saves to hold Chicago scoreless.

The first 15 minutes following intermission saw back-and-forth action as three goals were scored during that interval and a penalty kick was called. DaMarcus Beasley scored for Chicago in the 49th minute, but Richard Mulrooney responded a minute later with a goal to stretch the lead back to two goals at 3-1. An own goal by Chris Ronér made it a 3-2 game and three minutes later Fire forward Damani Ralph was fouled in the penalty box to earn a penalty kick. Ante Razov stepped up to take the penalty and drove it to the lower left corner, but Onstad was there to make a momentum changing save. Donovan put the finishing touches on the Quakes second championship win in three seasons with a goal in the 71st minute from a Dwayne De Rosario cross. The Quakes four goals set and MLS Cup record, while the six combined goals were also a record.

The Earthquakes proved once again that they were the top team in MLS. From 2001-2003, San Jose has been the top team in MLS with two MLS Cup Championships and the best regular season record of 41-25-18.

2004: Kinnear Takes Charge

Despite coming off their second championship in three seasons, changes at the top were the big story heading into the 2004 season. In December 2003, head coach Frank Yallop stepped down from the Quakes to take over the Canadian National Team. In his place, the Quakes elevated assistant coach Dominic Kinnear to the top job and he brought in long-time San Jose player John Doyle to serve as his assistant coach. In late January 2004, changes continued as general manager Johnny Moore stepped down and was replaced by former U.S. World Cup star Alexi Lalas, who was named President and General Manager on January 27, 2004.

A successful draft by Kinnear and Doyle saw the team acquire local Santa Clara products defender Ryan Cochrane and goalkeeper Steve Cronin in the first round. The team also picked up midfielder Tighe Dombrowski from the University of Wisconsin-Milwaukee in the fifth round. Those draft picks served to bolster a team that brought back over 90 percent of the 2003 team. Manny Lagos, who was traded to Columbus for a third round pick, was the only starter not retained.

The 2004 season again saw the Quakes lose over 100 man games to injury and national team call-ups, and coupled with nine one-goal losses, San Jose finished 9-10-11 and fourth in the Western Conference. San Jose then faced Kansas City in the Western Conference Semifinals in a two-game series. After winning the first game 2-0 at home on goals by Dwayne De Rosario and Craig Waibel, Kansas City turned the tables in game two to beat the Quakes 3-0 and end their season.

While San Jose did not make it back to MLS Cup, the team accomplished a number of notable feats. It set club records by recording four straight shutouts from Aug. 14–Sept. 4, while also recording a club record 459-minute shutout streak. Kinnear's squad also broke the MLS record by going extending their unbeaten streak when scoring first at home to 46 games.

Individually, the Quakes had a number of outstanding performances and milestones. For the first time in club history, the Earthquakes had five players voted in as starters for the Sierra Mist MLS All-Star Game as Jeff Agoos, Brian Ching, Landon Donovan, Richard Mulrooney and Pat Onstad all earned spots on the West squad. Ching scored in the game on assists from Mulrooney and Donovan, but the West fell 3-2.

Ching had a breakout year after recovering from a torn Achilles in 2003, as he scored a league-leading 12 goals and notched four assists to earn MLS Comeback Player of the Year honors and a spot on the RadioShack Best XI team. In another historic moment, Mulrooney set the club record for assists against the Los Angeles Galaxy on May 22 and finished the year with 44 assists. Mulrooney finished 2004 as the all-time leader in six categories, including games played (163), minutes played (14,204) and fouls suffered (354), among others.

The off-season saw more change as the Quakes lost star forward Landon Donovan, who decided to return to Germany to play for Bayer Leverkusen, which had exercised the option to retain Donovan after his four years in MLS.



2005: The Supporter's Shield

Coming off a disappointing 2004 season, head coach Dominic Kinnear helped return the Quakes to their winning ways in 2005, despite losing a number of long-time standout members of the club before the start of the season. Bringing in 18 new players, including returnees to the team, Ronald Cerritos and Wade Barrett, Kinnear led the Quakes to the greatest regular season in team history with an 18-4-10 record and 64 points clinching the club's first Supporter's Shield, despite losing over 100 man games to injury. Newcomers Ricardo Clark, Kelly Gray, Danny Califf, Mark Chung, Brad Davis and Alejandro Moreno all played big parts in the Quakes 2005 success.

The team set the MLS record for the fewest losses in league history with four and became the second team in MLS history to surpass 60 points in a season. San Jose also set club records in the following categories: winning streak (6 games), road winning streak (6 games), shutouts (12), most road shutouts (4), most road wins (9), unbeaten streak (14 games) and most consecutive shutouts at home (5). Kinnear's squad became the first team in MLS history to finish the regular season unbeaten at home (9-0-7), while stretching their all-time unbeaten streak at home to 18 games, another MLS record. San Jose posted a +22 goal difference, the best in team history with 53 goals scored and 31 allowed.

Despite the great regular season success, the Quakes were eliminated for the second straight season in the Western Conference Semifinals. After losing 3-1 on the road to the Los Angeles Galaxy in the first leg of the series, the Quakes could not comeback and fell 4-2 overall on aggregate.

Dwayne De Rosario had the best season of his five-year MLS career in 2005 to lead the Quakes. Moving from forward to attacking midfielder, the Canadian international recorded career-highs in goals (9) and assists (9) and finished runner-up in the Honda MLS MVP race. He also earned his second straight Sierra

Mist MLS Goal of the Year award for his spectacular free kick on Oct.15 against the Los Angeles Galaxy.

Also having standout seasons for the Quakes were goalkeeper Pat Onstad and defender Danny Califf, who were both named to the RadioShack MLS Best XI team. Onstad was also named the MLS Goalkeeper of the Year for a season in which he led the league in wins (18), shutouts (12), goals against average (0.97) and save percentage (77.2). It was the second Goalkeeper of the Year award for the 37-year-old Canadian, who also moved into first place in team history with his 27th career shutout on Oct. 1 against New England. Califf helped stabilize the defense after coming over in a trade with the Galaxy, appearing in 20 games and scoring two goals. Along with Eddie Robinson, Califf helped form the most formidable central defense tandem in MLS.

Cerritos, the all-time leading goal scorer in team history, made a strong return to San Jose in 2005, after spending three seasons away from the team. Cerritos finished the year with six goals and eight assists to push its all-time totals to 61 goals and 47 assists, both team records. Cerritos notched his record-breaking 46th assist on August 6 against the Columbus Crew.

2005 also saw two original members of the team honored on the field at Spartan Stadium. The team inducted John Doyle as the inaugural member of the San Jose Earthquakes Hall of Fame, while Troy Dayak was honored in a post-game ceremony after announcing his retirement. Doyle's number was unveiled in Spartan Stadium along with a Hall of Fame banner at halftime of the team's Aug. 27 game against the Los Angeles Galaxy. Doyle was the first signing in the team's history on Dec. 7, 1995 and had a standout career with San Jose. The team captain during every year of his tenure, Doyle appeared in 132 games during his five seasons in San Jose and scored 11 goals and notched 15 assists. He was named the 1996 MLS Defender of the Year and made the MLS Best XI that year as well. The Fremont, Calif. native also earned a spot in the MLS All-Star Game in 1996 and 1997. Since his retirement following the 2000 season, Doyle spent three years as the color commentator on Quakes broadcasts before serving as the assistant coach in 2004 and 2005.

Dayak announced his retirement from the Earthquakes after spending eight seasons with the team and overcoming two potential career-ending injuries. Dayak played for San Jose from 1996-1998 and then returned to the team in 2001 after overcoming a severe neck injury that required surgery and torn knee ligaments. The former Livermore High School standout was a major factor in the Quakes 2001 MLS Cup Championship victory as he missed only one game in 2001 and was named the MLS Comeback Player of the Year, while also earning a spot on the MLS All-Star team. His overtime header against the Miami Fusion in the MLS Cup Playoff Semifinals sent San Jose to their first MLS Cup. Despite being hampered by injuries following that season, "The Beast" still helped San Jose win their second MLS Cup in 2003, while being one of MLS' elite teams in 2002, 2004 and 2005. He was honored on the Spartan Stadium field in a post-game ceremony on October 8, where he was presented a commemorative Earthquakes belt buckle.

On December 15, 2005, after the greatest regu-

lar season in team history with an 18-4-10 record and 64 points clinching the club's first Supporter's Shield, the Earthquakes were placed on hiatus by the League, with their players and coaching staff moving to Houston where they now play as the Houston Dynamo.

2006: The Rebirth Begins

On May 24, Lew Wolff, principal owner of the Oakland Athletics, purchased an exclusive option to acquire an MLS team and bring professional soccer back to the Bay Area. David Alioto was named the Executive Vice President of the San Jose Earthquakes.

2007: The Earthquakes Return

On July 18, Lew Wolff activated an option for the rights to the San Jose Earthquakes and Major League Soccer granted them a new expansion team. The club started to take shape on Oct. 3, when John Doyle was named General Manager of Soccer Operations. On the same day, the Earthquakes unveiled their new uniforms and team logo. On Oct. 26 the Earthquakes announced Buck Shaw Stadium in Santa Clara as their temporary venue for the 2008, 2009 and 2010 seasons with some games being played at McAfee Coliseum in Oakland.

One of the biggest announcements for the new expansion team came on Nov. 5 when the Earthquakes named Frank Yallop their head coach. With Yallop aboard the Earthquakes selected ten players in the MLS Expansion Draft, including former Earthquakes defender Ryan Cochrane of the Houston Dynamo. Also selected were Clarence Goodson (FC Dallas), Ned Grabavoy (Columbus Crew), James Riley (New England Revolution), Joseph Vide (New York Red Bulls), Ivan Guerrero (Chicago Fire), Brian Carroll (D.C. United), Jason Hernandez (Chivas USA), Gavin Glinton (LA Galaxy), Chris Pozniak (Toronto FC). A few days later the Earthquakes acquired forward Kei Kamara from the Columbus Crew and goalkeeper Preston Burpo from Chivas USA. The Earthquakes then traded defender Brian Carroll to the Crew for Kamara and traded the club's fourth-round pick in the .2008 MLS Super Draft to



Chivas USA in exchange for Burpo.

On Nov. 29, the Earthquakes brought another familiar face to the club by naming Ian Russell the assistant coach.

Toward the end of the year, the Earthquakes had open tryouts in seven cities across Northern California looking for local talent. The tryout tour began on Nov. 3 and finished on Sunday, Dec. 2 with over 600 players trying out. The tour visited Sacramento, Santa Rosa, San Francisco, Salinas, Oakland, Walnut Creek and Hayward. There were 33 players selected from the tryout tour that participated in the Earthquakes invitation-only combine. These players competed with other players from United Soccer League and from other top colleges in the country for a spot on the Quakes reserve division team.

2008: Best Expansion Team of the Decade

The San Jose Earthquakes started 2008 with a flurry of activity. On Jan. 10, they acquired goalkeeper Joe Cannon from the Los Angeles Galaxy. Soon after the team acquired defender Nick Garcia from the Kansas City Wizards in exchange for the No. 1 overall pick in the 2008 MLS SuperDraft and then selected Shea Salinas with the 15th overall pick in the MLS SuperDraft.

The Quakes reported for preseason at the beginning of February and officially made their on-field return to the Bay Area on February 13, in a 1-0 preseason loss to the old version of themselves, the Houston Dynamo, at PAL Stadium in San Jose. Another familiar face returned to San Jose soon after, as the Earthquakes acquired midfielder Ramiro Corrales from the Houston Dynamo in exchange for allocation money.

On Feb. 26, the Earthquakes named former Quakes midfielder Ronnie Ekelund the technical advisor. A day later, the team acquired midfielder Ronnie O'Brien from Toronto FC in exchange for a first round draft pick in the 2009 MLS SuperDraft and allocation money.

The Quakes kept on building the team and on March 13, Jason Batty was named the goalkeeper coach. At the end of the month, the team signed Shea Salinas and acquired forward John Cunliffe. Prior to the opener against the Los Angeles Galaxy on April 3, the Earthquakes signed Eric Denton, Jay Ayres, Matt Hatzke, Adam Smarte, Jamil Roberts and Ryan Johnson.

The team opened their home schedule in front of over 20,000 fans at the Oakland-Alameda County Coliseum against the Chicago Fire on April 12. The Quakes won their first match on April 19 with a 2-0 road victory over the Colorado Rapids. Another milestone came on May 3 when the team opened its new home on the campus of Santa Clara University, Buck Shaw Stadium. The Quakes played to a 0-0 draw in front of a sold-out crowd of 10,515.

While the Quakes were back on the field, the team was not able to find its rhythm until midseason. To bolster the attack, John Doyle and Frank Yallop signed English forward Darren Huckerby, MLS veteran forward Scott Sealy, former AS Roma midfielder Francisco Lima and former Earthquakes player midfielder/forward Arturo Alvarez. The new signings paid off and the team posted a nine-game unbeaten streak from July 12-Sept.

27, the longest unbeaten streak in the league in 2008 and the second longest ever by an expansion team. That run got the Quakes back into the thick of the playoff race, but they were not able to get climb all the way back up the standings and were eliminated from the playoff chase on the penultimate weekend of the season.

During the 2008 season, the team earned a number of memorable victories, including a 2-1 victory over the Houston Dynamo on May 22 at Buck Shaw Stadium, a last-minute 3-2 win over the Los Angeles Galaxy at Oakland Alameda County Coliseum, a 4-0 win over the New England Revolution and a 2-0 road win over the eventual MLS Cup Champion Columbus Crew. The Quakes capped the season with a 2-0 win over Toronto FC on Oct. 25. The team also set a single-game attendance record on June 14 against the Los Angeles Galaxy, as 39,728 fans packed into Oakland-Alameda County Coliseum.

The Quakes saw standout performances from a number of players, including goalkeeper Joe Cannon and midfielder Darren Huckerby. Cannon led the league in saves and posted nine shutouts on the year and was also named the team's U.S. Soccer Foundation Humanitarian of the Year. Huckerby scored six goals and notched four assists in just 14 games to be named the MLS player of the month for September, MLS Newcomer of they Year and the Earthquakes Most Valuable Player. Jason Hernandez earned the team's Defensive Player of the Year award for his excellent play on the backline.

The Earthquakes made a very successful return to MLS as the top expansion team of the last decade. Under the guidance of head coach Frank Yallop, the Quakes had more wins (8), points (33) and goals (32) and allowed fewer goals (38) than any expansion team since 1998.

HISTORY OF THE EARTHQUAKES NAME

When the San Jose Major League Soccer club decided to change its name and look in 1999, it went into the past to do so. Reaching back to a previously successful soccer team in the area, the Clash became the Earthquakes. The previous incarnation of the Earthquakes played in the North American Soccer League from 1974-1984, and then in the Western Soccer Alliance from 1985-88. Those Earthquakes teams called Spartan Stadium home. The name Earthquakes originally came from a newspaper contest in the San Jose Mercury News, in which fans were encouraged to send in suggestions for the name of the soon-to-be formed San Jose franchise. The name Earthquakes was chosen by the team's management. Following are the results of those teams:

NORTH AMERICAN SOCCER LEAGUE

Year 1974 1975 1976 1977 1978 1979 1980 1981 1982	Record 12-8 8-14 14-10 14-12 8-22 8-22 9-23 11-21 13-19	Finish 2nd Western Division (4 teams) 4th Western Division (5 teams) 1st Western Division (5 teams) 3rd Western Division (5 teams) 4th Western Division (4 teams) 5th Western Division (6 teams)

Note: Team was known as Golden Bay Earthquakes in 1983 and 1984.

WESTERN SOCCER ALLIANCE

Year	Record	Finish
1985	4-1-2	1st (7 teams)
1986	3-4-7	6th (7 teams)
1987	5-5-1	3rd (6 teams)
1988	7-5	3rd (6 teams)







KEY DATES

June 15, 1994: San Jose becomes a charter member of Major League Soccer, along with Boston, Columbus (Ohio), Los Angeles, New Jersey, New York and Washington D.C. The New Jersey and New York entries later were merged. In November 1994, Chicago and Tampa were added to the league.

June 6, 1995: The 10-team alignment for MLS' first season is completed, as Denver and Kansas City are added to the league and Dallas replaces Chicago. San Jose is assigned to the Western Conference, along with Dallas, Denver, Kansas City and Los Angeles.

August 25, 1995: Veteran Bay Area soccer promoter Peter Bridgwater, former owner and general manager of the NASL San Jose Earthquakes and Executive Director for the San Francisco venue of World Cup 1994, is named President and General Manager of the San Jose club.

October 17, 1995: The San Jose team is nicknamed the "Clash," and the team's logos and uniforms are unveiled.

December 7, 1995: Laurie Calloway is named head coach of the Clash. Francisco Matturano Ruiz is named assistant coach. U.S. World Cup veteran John Doyle and Nigerian World Cup veteran Michael Emenalo are introduced as the Clash's first players.

1996

January 23, 1996: U.S. National Team star Eric Wynalda, the United States'all-time leading scorer in international play, is allocated to the Clash by MLS.

February 2, 1996: Named Dave Gold goalkeeper coach; Named Bruce Morgan trainer.

February 5, 1996: Acquired D Ben Iroha as MLS allocated player.

February 6, 1996: Paul Bravo is the Clash's first selection in the inaugural Major League Soccer Draft. The Clash select a total of 16 players in the two-day draft.

February 24, 1996: The Clash completes the first trade in MLS history, getting Troy Dayak from the MetroStars in exchange for Rhett Harty and the Clash's first-round selection in the MLS College Draft.

March 1, 1996: The Clash opens its first training camp on the South Campus at San Jose State University.

March 4, 1996: Acquired D Ramiro Corrales from Columbus Crew in exchange for second-round selection in

MLS supplemental draft. Selected M Roberto Gonzales and D James Woolridge in supplemental draft. Selected

F Derick Brownell and M Eddie Lewis in MLS College Draft.

March 25, 1996: Placed F Carlos Farias, M Roberto Gonzales, and D James Woolridge on waivers.

April 2, 1996: Acquired M Jorge Rodas as discovery player.

April 6, 1996:The Clash defeats D.C.United, 1-0,in the MLS Inaugural Game at Spartan Stadium before a crowd of 31,683, the largest ever to attend a sporting event in San Jose.

April 16, 1996: Placed F Jeff Betts, F Gabe Garcia, M Kevin Grimes and F Derick Brownell on waivers.

May 4, 1996: Acquired F Missael Espinoza as MLS allocated player.

May 7, 1996: Placed F Victor Mella on waivers.

May 12, 1996: The Clash breaks its San Jose attendance record, with crowd of 31,728 for a game against Los Angeles.

June 12, 1996: The Clash becomes the first MLS team to defeat an international opponent, downing UNAM Pumas of the Mexican First Division, 2-1, at Spartan Stadium.

June 28, 1996: Placed M Henry Gutierrez on waivers.

July 2, 1996: Acquired D Tayt lanni off waivers.

October 2, 1996: Placed D Rick Iversen on waivers.

October 20, 1996: Placed F Ryshiem Henderson on waivers.

October 26, 1996: The Clash becomes the first MLS team to take an international tour, leaving for a 13-day trip through the People's Republic of China during which the club splits a pair of games.

November 6, 1996: Acquired F Mac Crozier from Columbus in exchange for M Altimont Butler.

1997

January 7, 1997: Acquired M Dominic Kinnear and second round pick from Colorado in exchange for F Paul Bravo and D Rafael Amaya.

January 20, 1997: Acquired M Shawn Medved and second round pick from D.C. United in exchange for second round pick.

February 1, 1997: Selected Alberto Montoya in MLS College Draft.

February 2, 1997: Acquired D Lawrence Lozzano and second round pick from Dallas in exchange for first and second round picks. Selected D Curt Onalfo and F Esmundo Rodriguez in MLS Supplemental Draft. Selected D Jason Annicchero and F Chris McDonald in MLS College Draft.

February 6, 1997: Acquired F Christopher Sullivan as MLS allocated player.

March 21, 1997: Acquired Ronald Cerritos as MLS allocated player.

March 26, 1997: Placed F Mac Crozier on waivers.

March 28, 1997: Placed F Esmundo Rodriguez on waivers.

April 5, 1997: Acquired Daniel Guzman as MLS allocated player. Acquired M Istvan Urbanyi as discovery player.

April 10, 1997: Placed M Paul Holocher on waivers.

May 15, 1997: Acquired D Arnold Cruz and first round pick from DC United in exchange for D Ben Iroha.

May 18, 1997: Placed D Tayt lanni on waivers.

June 25, 1997: Brian Quinn is named head coach of the Clash, replacing Laurie Calloway.

July 7, 1997: Placed GK Tom Liner on waivers.

July 8, 1997: Signed GK David Kramer.

July 17, 1997: Acquired Zico as MLS allocated player.

August 7, 1997: Acquired Esmundo Rodriguez as MLS Project-40 player.

November 6, 1997: Lost M/D Ramiro Corrales to Miami Fusion in expansion draft.

November 13, 1997: Acquired third-round pick in 1998 MLS College Draft from Miami in exchange for F Christopher Sullivan. Placed M Istvan Urbanyi, D Curt Onalfo, and GK Dave Salzwedel on waivers.

1998

January 15, 1998: Acquired M Victor Mella as MLS allocated player.

January 26, 1998: Acquired GK Andy Kirk as MLS Project-40 player.

January 29, 1998: Acquired M Martin Vasquez from Tampa Bay in exchange for M Dominic Kinnear.

January 31-February 1, 1998: Selected D Ben Parry, M Wade Barrett and D Caleb Porter in MLS College Draft. Acquired Braeden Cloutier from MetroStars in exchange for second round pick. Acquired D Tim Weaver, GK Kevin Rueda, F Eddie Soto and M Alberto Montoya in MLS Supplemental Draft.

February 9, 1998: Acquired D Richard Gough as MLS allocated player.

February 16, 1998: Placed F Eddie Soto on waivers.

March 27, 1998: Acquired M Vicente Figueroa as MLS discovery player.

April 8, 1998: Acquired M Juan Pablo Rodriguez as MLS allocated player.

April 22, 1998: Acquired M Brian Sebapole as MLS discovery player. Placed M Alberto Montoya on waivers. May 3, 1998: The Clash plays its first game on a newly widened field at Spartan Stadium. The club was forced to play its first three home games of the season at Stanford Stadium after winter rains delayed construction at Spartan Stadium.

May 27, 1998: Acquired F Francisco Uribe as MLS allocated player.

June 25, 1998: Placed Ben Parry on waivers.

August 7, 1998: Acquired M Harut Karapetyan from Los Angeles in exchange for F Lawrence Lozzano.

October 30, 1998: Placed F Brian Sebapole, M Harut Karapetyan, M Shawn Medved, M Martin Vasquez, D Troy Dayak, F Oscar Draguicevich, D Vicente Figuero and D Tim Martin on waivers. Sold F Francisco Uribe to Mexican League.

November 2, 1998: Selected D Joey Martinez in MLS Waiver Draft.

November 18, 1998: MLS, which had operated the Clash as a league-owned team since the league's inception, announces an agreement to sell investor-operator rights to Kraft Group Sports, investor-operator of the New England Revolution and owner of the NFL 's New England Patriots.

December 17, 1998: Signed Head Coach Brian Quinn to new one-year contract.

1999

January 4, 1999: Kraft Group Sports assumes operation of the Clash. Lynne Meterparel is named owners' representative and Renato Capobianco is named Director of Soccer.

January 14, 1999: Loaned F Eric Wynalda to Leon of the Mexican First Division.

January 20, 1999: Acquired F Raul Diaz Arce from New England and M Marcelo Vega from MetroStars in exchange for a future allocation and future considerations.

January 26, 1999: Acquired GK Joe Cannon as MLS allocated player.

January 27, 1999: Acquired a second-round selection in 2000 MLS College Draft from Tampa Bay in exchange for GK Andy Kirk.

January 28, 1999: Acquired a first-round selection in 1999 MLS Supplemental Draft and a second-round selection in 1999 MLS College Draft from D.C. United in exchange for financial considerations and agreement to yield third-round selection in 2000 MLS College Draft to MetroStars, as part of three-way trade in which D.C. acquired D Diego Sonora from MetroStars in exchange for two draft selections.

February 2, 1999: Acquired M Scott Bower as MLS Project-40 player.

February 7, 1999: Selected M Richard Mulrooney, F Wojtek Krakowiak, D Jamie Clark and D Todd Duncan in MLS College Draft; Selected D Adam Frye, M Maxi Viera, M Carlos Farias, and F Anthony Farace in MLS

KEY DATES

Supplemental Draft.

February 12, 1999: Acquired D Jimmy Conrad as MLS discovery player.

February 17, 1999: Lynne Meterparel is named General Manager.

March 2, 1999: Released M Marcelo Vega; Announced D Richard Gough would leave club to play in England.

March 17, 1999: Acquired M Dario Brose as MLS allocated player.

March 18, 1999: Acquired D Mauricio Wright as MLS allocated player.

April 1, 1999: Placed F Anthony Farace and M Carlos Farias on waivers.

April 5, 1999: Selected M Leighton O'Brien in MLS Waiver Draft.

June 1, 1999: Announced F Eric Wynalda had been sent to Miami Fusion, via MetroStars, to complete Jan. 20 trade.

June 18, 1999: Acquired M Mauricio Solis as MLS allocated player.

June 29, 1999: Acquired M Ryan Tinsley from Chicago Fire, in exchange for conditional pick in 2000 MLS College Draft and possible third-round selection in 2000 MLS Supplemental Draft.

June 30, 1999: Placed M Maxi Viera and M Caleb Porter on waivers.

July 4, 1999: The largest crowd ever to see a Clash game (73,123) packs Stanford Stadium for a doubleheader. The U.S. beat Brazil in a Women's World Cup semifinal, then the Clash defeated D.C. United, 2-1, in a shootout. **July 19, 1999:** Acquired F Alejandro Sequeira and future considerations from Tampa Bay Mutiny, in exchange for F Raul Diaz Arce.

August 13, 1999: Acquired M Jair from New England Revolution in exchange for M Jeff Baicher.

August 19, 1999: Acquired Tampa Bay Mutiny's first-round selection in 2000 MLS Supplemental Draft to complete July 19 trade.

August 26, 1999: Acquired GK David Winner as MLS pool player.

September 16, 1999: Announced that Lothar Osiander would replace Brian Quinn as head coach, and that assistant coach Jorge Espinoza would serve as interim head coach until Osiander completes duties with MLS Pro-40 team in A-League playoffs.

October 27, 1999: The San Jose club is renamed the Earthquakes, taking on the name of San Jose's North American Soccer League franchise from the 1970s and 1980s. The new logo and colors are also unveiled.

November 23, 1999: Re-signed F Ronald Cerritos.

November 24, 1999: Selected D Gabe Eastman in MLS Waiver Draft.

December 6, 1999: Re-signed D Mauricio Wright.

2000

February 2, 2000: Acquired a second-round draft choice for the 2000 MLS SuperDraft from Colorado in exchange for GK David Kramer.

February 3, 2000: Signed M Wojtek Krakowiak.

February 6, 2000: Selected GK Jon Conway, M Justin Evans, D Andrew Hemmerich, M Travis Mulraine, F Adrian Narine, D Joseph Rausa and F Ian Russell in MLS SuperDraft; Acquired a second-round pick in the 2000 Draft and a second-round pick in the 2001 Draft from D.C. United in exchange for a second-round pick in the 2000 Draft.

February 8, 2000: Acquired F Abdul Thompson Conteh as an MLS discovery player.

February 22, 2000: Placed D Andrew Hemmerich, M Leighton O'Brien and D Joseph Ragusa on waivers.

March 3, 2000: Placed D Adam Frye on waivers.

March 8, 2000: Acquired F Khodadad Azizi as MLS allocated player.

March 14, 2000: Placed F Adrian Narine on waivers.

March 15, 2000: Announced that M Eddie Lewis had been transferred to Fulham of the English First Division; Acquired a first-round pick in the 2002 MLS SuperDraft, two second-round selections in 2001 and future considerations from Chicago in exchange for an allocation to Chicago.

May 3, 2000: Acquired M/F Harut Karapetyan from Kansas City in exchange for a third-round pick in the 2001 MLS Super Draft.

May 30, 2000: Acquired D Mike Burns, D Dan Calichman, and a first-round pick in the 2001 MLS SuperDraft from New England in exchange for D Mauricio Wright.

June 1, 2000: Placed D Gabe Eastman on waivers.

June 7, 2000: Acquired a third-round pick in the 2001 MLS SuperDraft from Dallas in exchange for F Esmundo Rodriguez.

June 29, 2000: Placed M Justin Evans on waivers.

August 7, 2000: Acquired F Giovanni Savarese for the remainder of the 2000 season.

October 4, 2000: General Manager Lynne Meterparel announces her resignation from the club, effective following MLS Cup 2000.

2001

January 10, 2001: Silicon Valley Sports & Entertainment, the business and marketing arm of the NHL's San Jose Sharks, becomes operator of the Earthquakes, with an option to become investor-operator. MLS announces that San Jose will host the 2001 MLS All-Star Game on July 28, 2001.

January 12, 2001: Lothar Osiander is relieved of duties as head coach.

February 1, 2001: Tom Neale is named General Manager.

February 2, 2001: Frank Yallop is named head coach, replacing Lothar Osiander. D John Doyle announces retirement.

February 4, 2001: Acquired D Jeff Agoos from DC United in exchange for two first round draft picks and F Abdul Thompson Conteh. Acquired F Dwayne DeRosario as MLS allocated player. Acquired D Zak Ibsen from Los Angeles Galaxy in exchange for 16th overall pick in 2001 MLS Super Draft.

February 5, 2001: Selected F Chris Carrieri (1st), D Eddie Robinson (20th), D Craig Waibel (31st), F Fabio Eidelwein (37th), F Corey Woolfolk (49th), Jorge Martinez (61st) in 2001 MLS Super Draft. M Manny Lagos acquired from Tampa Bay Mutiny in exchange for the 14th and 34th overall picks in 2001 MLS Super Draft.

February 8, 2001: Placed D Dan Calichman on waivers.

February 15, 2001: Named Dominic Kinnear assistant coach.

February 16, 2001: Placed F Fabio Eidelwein on waivers.

February 22, 2001: Selected GK Paul Grafer in MLS Special Draft; Acquired D Ramiro Corrales from MetroStars in exchange for GK Paul Grafer.

March 8, 2001: Chris Chamides is named Senior Director of Soccer.

March 13, 2001: Acquired conditional draft picks from Kansas City in exchange for D Mike Burns. Placed M Travis Mulraine on waivers.

March 27, 2001: Placed M Jorge Martinez on waivers.

March 29, 2001: Acquired F Landon Donovan as MLS allocated player. Placed F Corey Woolfolk on waivers.

April 3, 2001: Signed M/D Ramiro Corrales to multi-year contract.

April 4, 2001: Placed D Jamie Clark on waivers.

April 5, 2001: Signed D Troy Dayak as discovery player. Placed D Craig Waibel on waivers.

April 10, 2001: Signed M Ronnie Ekelund as discovery player.

April 11, 2001: Peter Bridgwater named consultant for Earthquakes.

June 13, 2001: Acquired F Junior Agogo from Colorado in exchange for F Chris Carrieri. Placed F Wojtek Krakowiak on waivers.

July 23, 2001: Tom Neale steps down as General Manager.

July 24, 2001: A club-record six players named to West All-Star team.

July 28, 2001: Spartan Stadium hosts 6th annual MLS All-Star Game. The West All-Stars tied the East All-Stars 6-6, with Landon Donovan scoring four goals and earning the MVP Award.

August 19, 2001: Earthquakes qualify for MLS playoffs for first time since 1996.

September 26, 2001: Earthquakes win first-ever playoff series with 3-0 win over Columbus Crew to win series 6 points to 0.

October 21, 2001: The San Jose Earthquakes win their first ever MLS Cup Championship with 2-1 overtime win over the Los Angeles Galaxy.

November 16, 2001: Placed M Dario Brose on waivers.

2002

January 11, 2002: Selected F Devin Barclay in MLS Allocation Draft.

January 28, 2002: Placed F Junior Agogo on waivers.

January 31, 2002: Re-signed M Manny Lagos.

February 8, 2002: Johnny Moore named General Manager. Acquired F Ariel Graziani and salary cap relief from the Dallas Burn in exchange for Ronald Cerritos and a second round draft pick.

February 10, 2002: Selected F Luchi Gonzalez (6th), M Chris Ronér (33rd), D Kevin Sakuda (39th), M Erik Ozimek (49th), D Aaron Biddle (60th), and M Lars Lyssand (70th) in 2002 MLS SuperDraft.

February 21, 2002: Placed D Kevin Sakuda, M Erik Ozimek, D Aaron Biddle, and M Lars Lyssand on waivers. **March 19, 2002:** Silicon Valley Sports & Entertainment (SVS&E) and Anschutz Entertainment Group (AEG) acquired the San Jose Earthquakes. SVS&E will own and operate the defending champions in partnership with AEG. SVS&E will serve as the managing partner in the relationship, with SVS&E president Greg Jamison joining the MLS Board of Governors representing the Earthquakes.

March 22, 2002: Senior Director of Soccer Chris Chamides leaves the Earthquakes.

March 27, 2002: Signed M Chris Roner as developmental player.

July 30, 2002: Traded undisclosed amount of salary budget "room" to New England Revolution for a 2003 MLS

KEY DATES

SuperDraft pick.

November 4, 2002: Placed M Scott Bower, F Luchi Gonzalez, and D Zak Ibsen on waivers.

November 6, 2002: Selected D Craig Waibel in the MLS Waiver Draft.

December 18, 2002: Re-signed F Landon Donovan to two-year contract.

December 20, 2002: Anschutz Entertainment Group (AEG) becomes sole investor/operator of the San Jose Earthquakes.

2003

January 9, 2003: F Ariel Graziani loaned to Barcelona S.C. of Ecuador for entire 2003 season.

January 17, 2003: Selected D Todd Dunivant (6th), F Arturo Alvarez (13th), F Roger Levesque (23rd), GK Josh Saunders (36th), F Jamil Walker (39th), M Johanes Maliza (46th), and M Frank Sanfilippo in the sixth round (56th) of the MLS SuperDraft; Acquired a second round pick (13th) in the 2003 MLS SuperDraft and a conditional pick in the 2004 MLS SuperDraft from Kansas City in exchange for D Jimmy Conrad; Acquired F Brian Mullan from the Los Angeles Galaxy in exchange for a second round pick (16th) in the 2003 MLS SuperDraft.

January 29, 2003: Signed M Ronnie Ekelund to a multi-year contract.

February 11, 2003: Acquired first overall selection in 2003 Supplemental Draft and conditional draft pick from D.C. United in exchange for F Devin Barclay. Re-signed M Ian Russell and D Eddie Robinson to multi-year contracts.

February 14, 2003: Signed M Chris Ronér to senior roster contract.

February 28, 2003: Selected F Brian Ching in MLS Supplemental Draft.

March 13, 2003: Signed GK Pat Onstad as discovery player.

March 25, 2003: Signed GK Josh Saunders to multi-year contract, Signed F Jamil Walker to developmental contract.

May 30, 2003: Signed M Johanes Maliza to developmental contract.

June 24, 2003: GK Josh Saunders loaned to Portland Timbers of A-League.

August 7, 2003: Released F Roger Levesque to the Seattle Sounders of A-League.

August 19, 2003: Acquired a first round selection in the 2004 MLS SuperDraft and a third and fourth round pick in the 2005 MLS SuperDraft from Colorado in exchange for GK Joe Cannon.

August 20, 2003: Re-signed M Richard Mulrooney to a multi-year contract; Acquired F Rodrigo Faria from Chicago in exchange for a conditional draft pick in the 2004 MLS SuperDraft.

August 21, 2003: Acquired a third round pick in the 2005 MLS SuperDraft from the MetroStars in exchange for a discovery player to be named later.

September 24, 2003: Re-signed F Roger Levesque from Seattle Sounders of the A-League. Placed M Johanes Maliza on waivers.

November 23, 2003: Earthquakes win second MLS Cup Championship with 4-2 win over Chicago Fire.

December 16, 2003: Frank Yallop stepped down as head coach to become head coach of Canadian National

Team. **2004**

January 6, 2004: Dominic Kinnear is named head coach, replacing Frank Yallop.

January 7, 2004: Re-signed M Manny Lagos and GK Jon Conway to multi-year contracts and signed F Jamil Walker to the senior roster.

January 12, 2004: General Manager Johnny Moore resigned. Kate McAllister named Interim General Manager. January 13, 2004: Acquired a third round pick in the 2005 MLS SuperDraft from Columbus in exchange for M Manny Lagos.

January 16, 2004: Selected D Ryan Cochrane (5th), GK Steve Cronin (10th), M Mike Wilson (27th), M Lindon Pecorelli (30th), M Marin Pusek (40th) and M Tighe Dombrowski (50th) in the MLS SuperDraft; Acquired a sixth round pick in the 2005 MLS SuperDraft from the MetroStars in exchange for a sixth round pick in the 2004 MLS SuperDraft.

January 22, 2004: Named John Doyle assistant coach.

January 27, 2004: Alexi Lalas is named President and General Manager.

February 2, 2004: Re-signed M Ronnie Ekelund and M Brian Mullan to multi-year contracts.

February 4, 2004: Re-signed D Jeff Agoos to multi-year contract.

February 19, 2004: Placed M Mike Wilson and M Marin Pusek on waivers.

February 22, 2004: Acquired D Wes Hart from Colorado Rapids in exchange for conditional 2005 MLS Super-Draft pick.

March 15, 2004: Placed D Chris Ronér on season-ending injury list due to cartilage lesion in his right ankle.

March 24, 2004: Signed M/D Tighe Dombrowski to developmental contract.

April 8, 2004: Acquired M/F Chris Brown from the New England Revolution in exchange for a conditional MLS SuperDraft pick.

April 9, 2004: F Roger Levesque re-classified as senior developmental player. April 20, 2004: F Roger Levesque loaned to Seattle Sounders (USL First Division).

September 20, 2004: F Roger Levesque re-joins Earthquakes.

October 8, 2004: Signed F Brian Ching to a new contract.

November 9, 2004: Exercised option on head coach Dominic Kinnear and assistant coach John Dovle. AEG announces that Earthquakes will remain in San Jose for 2005 MLS season.

November 19, 2004: F Chris Brown selected in sixth round of MLS Expansion Draft by Real Salt Lake. F Jamil Walker selected in eighth round of MLS Expansion Draft by CD Chivas USA.

November 23, 2004: F Landon Donovan announces that he will return to Bayer Leverkusen beginning January 1, 2005. Leverkusen exercised option to retain Donovan's rights.

December 1, 2004: Do not exercise option on contracts for D Troy Dayak, M Ronnie Ekelund and D Chris Ronér.

December 10, 2004: Acquired fourth round draft pick in 2005 MLS SuperDraft in exchange for D Jeff Agoos.

January 12, 2005: Acquired D Chris Aloisi, F Alejandro Moreno and sixth overall pick in 2005 MLS SuperDraft from Los Angeles Galaxy in exchange for GK Steve Cronin, D Todd Dunivant and fifth overall draft pick in 2005 MLS SuperDraft.

January 14, 2005: Acquired M Ricardo Clark from MetroStars in exchange for a portion of an allocation and a vouth international slot.

January 14, 2005: Acquired M Brad Davis, the fourth overall draft pick and an allocation from FC Dallas in exchange for M Arturo Alvarez, M Richard Mulrooney and the sixth overall draft pick and the 29th overall draft pick. Selected M Danny O'Rourke (4th) in the first round of the MLS SuperDraft, D Kevin Goldthwaite (17th) in the second round of the MLS SuperDraft, M Victor Arbelaez (30th), F Orlando Ramirez (31st), M/D Craig J. (C.J.) Klass (32nd) in the third round of the MLS SuperDraft, F Antournan Jallow (41st) and D James Twellman (42nd) in the fourth round of the MLS SuperDraft. Traded 48th overall pick to D.C. United for a player to be named later. January 27, 2005: Acquired F Ronald Cerritos from D.C. United in exchange for 2005 Fourth Round MLS

SuperDraft selection (48th overall).

January 28, 2005: Signed D Craig Waibel to new contract.

February 1, 2005: Signed D Troy Dayak to a new contract.

February 4, 2005: Selected D Brett Rodriguez (6th), GK Robby Fulton (18th), D Noah Merl (29th) and M Chris Wondolowski (41st) in the 2005 MLS Supplemental Draft.

February 15, 2005: Signed M Tighe Dombrowski and F Roger Levesque to developmental contracts. Signed D Chris Aloisi to senior roster contract.

February 16, 2005: Signed D Wade Barrett to multi-year contract.

March 4, 2005: D Chris Ronér steps away from professional soccer.

March 7, 2005: Signed F Dwayne De Rosario to multi-year contract.

March 23, 2005: Acquired D Danny Califf from Los Angeles Galaxy in exchange for a portion of an allocation. Re-classified Kevin Goldthwaite as a developmental player.

March 24, 2005: Acquired 2006 Fourth Round Supplemental draft pick from Club Deportivo Chivas USA in exchange for the rights to Victor Arbelaez.

March 25, 2005: Acquired rights to F Julian Nash in exchange for a first round pick in the 2006 MLS Supplemental Draft.

March 29, 2005: Signed GK Robbie Fulton, F Julian Nash, F Orlando Ramirez, D Brett Rodriguez, and M Chris Wondolowski to developmental contracts.

April 1, 2005: Signed D James Twellman to developmental contract.

April 27, 2005: D Troy Dayak announces retirement following 2005 MLS season.

April 29, 2005: Loaned F Roger Levesque to Seattle Sounders (USL First Division) for remainder of USL First Division season.

May 20, 2005: Acquired M Mark Chung from the Colorado Rapids in exchange for a portion of an allocation. Placed D Troy Dayak on season-ending injury list.

June 13, 2005: President & General Manager Alexi Lalas leaves Earthquakes to become President & General Manager of MetroStars. Kate McAllister named Interim President & General Manager.

June 14, 2005: Acquired D Kelly Gray from Chicago Fire in exchange for a second round pick in the 2006 MLS SuperDraft. Placed D Craig Waibel on season-ending injury list.

July 15, 2005: Loaned M Tighe Dombrowski to Minnesota Thunder (USL First Division) for remainder of 2005 USL First Division season.

KEY DATES

August 1, 2005: Loaned D Kevin Goldthwaite to the Portland Timbers (USL First Division) for remainder of 2005 USL First Division season.

August 3, 2005: Placed D Wes Hart on waivers.

August 27, 2005: Former Earthquakes defender John Doyle becomes first member of San Jose Earthquakes Hall of Fame. Inducted into Hall of Fame in halftime ceremony of Earthquakes-Los Angeles Galaxy match.

September 15, 2005: Signed D Kevin Goldthwaite to senior roster. Earthquakes claim M Aaron Lanes off waivers and sign him to developmental contract.

September 16, 2005: M Tighe Dombrowski rejoins Earthquakes following loan to Minnesota Thunder.

September 20, 2005: D Kevin Goldthwaite rejoins Earthquakes following loan to Portland Timbers.

October 6, 2005: F Roger Levesque rejoins Earthquakes following loan to Seattle Sounders.

November 15, 2005: Placed F Roger Levesque and M Orlando Ramirez on waivers.

November 18, 2005: Interim President & General Manager Kate McAllister leaves club to pursue other opportunities.

December 1, 2005: Do not exercise option on contract for GK Pat Onstad.

December 5, 2005: Acquired fourth round pick in 2006 MLS SuperDraft from MetroStars in exchange for GK Jon Conway.

December 9, 2005: D Danny Califf departs club and signs with Aalborg in Denmark.

December 15, 2005: San Jose Earthquakes are relocated to Houston. The Earthquakes name, colors and competition records are retained by MLS for a future expansion team.

2006

May 24, 2006: Lew Wolff, principal owner of the Oakland Athletics (MLB), purchases an exclusive option to acquire an MLS team and bring it back to the Bay Area. David Alioto is named the Executive Vice President of the Earthquakes Soccer, LLC and Ann Rodriguez is named Director of Business Operations.

2007

July 18, 2007: Major League Soccer announces that the league will return to San Jose in 2008, as the Earth-quakes expansion team is named MLS' 14th team.

October 3, 2007: San Jose Earthquakes unveil 2008 official jersey and new team logo.

October 3, 2007: San Jose Earthquakes name John Doyle General Manager of Soccer Operations.

October 26, 2007: San Jose Earthquakes announce Buck Shaw Stadium as the team's home venue for 2008, 2009 and 2010 seasons.

November 5, 2007: San Jose Earthquakes name Frank Yallop head coach.

November 21, 2007: San Jose Earthquakes select 10 players in the MLS Expansion Draft. Ryan Cochrane (Houston Dynamo), Clarence Goodson (FC Dallas), Ned Grabavoy (Columbus Crew), James Riley (New England Revolution), Joseph Vide (New York Red Bulls), Ivan Guerrero (Chicago Fire), Brian Carroll (D.C. United), Jason Hernandez (Chivas USA), Gavin Glinton (LA Galaxy), Chris Pozniak (Toronto FC).

November 26, 2007: San Jose Earthquakes acquire forward F Kei Kamara from the Columbus Crew in exchange for M Brian Carroll. Earthquakes acquire GK Preston Burpo from Chivas USA in exchange for a fourth round pick in the 2008 MLS SuperDraft.

November 29, 2007: San Jose Earthquakes name Ian Russell assistant coach.

2008

January 10, 2008: Acquired GK Joe Cannon from the Los Angeles Galaxy in exchange for allocation money. January 15, 2008: Acquired D Nick Garcia from the Kansas City Wizards in exchange for the first overall selection of the 2008 MLS SuperDraft.

January 18, 2008: Selected Shea Salinas in the second round (15th Overall) of the 2008 MLS SuperDraft.

January 24, 2008: Selected four players in 2008 MLS Supplemental Draft including Adam Smarte (first round), Tim Bohnehkamp (second round), Greg Curry (third round) and Tim Jepson (fourth round).

February 4, 2008: Earthquakes start preseason training at The Home Depot Center in Carson, Calif.

February 7, 2008: Major League Soccer announces 2008 season schedule.

February 13, 2008: Earthquakes open preseason schedule with 1-0 loss to Houston Dynamo in a friendly at PAL Stadium.

February 14, 2008: Acquired M Ramiro Corrales from the Houston Dynamo in exchange for allocation money.

February 26, 2008: Former Earthquakes M Ronnie Ekelund named technical advisor.

February 27, 2008: Acquired M Ronnie O'Brien from Toronto FC in exchange for a first round draft pick in the 2009 MLS SuperDraft and allocation money.

March 13, 2008: Jason Batty is named goalkeeper coach.

March 17, 2008: Signed M Shea Salinas to a senior roster contract.

March 28, 2008: Acquired F John Cunliffe from Chivas USA in exchange for M Chris Pozniak

April 2, 2008: Signed D Eric Denton.

April 3, 2008: Acquired rights to M Matt Hatzke from Los Angeles Galaxy in exchange for a fourth round pick in the 2009 MLS Supplemental, D Jamil Roberts from FC Dallas in exchange for a third round pick in the 2009 MLS Supplemental Draft, D Ryan Johnson from Chicago Fire in exchange for a conditional draft pick, D Jay Ayres, M Matt Hatzke, D Jamil Roberts, F Adam Smarte to developmental contracts.

April 3, 2008: Signed D Ryan Johnson to senior roster.

April 3, 2008: Earthquakes open 2008 season with 2-0 loss to Los Angeles Galaxy.

April 9, 2008: D Greg Curry to developmental contract.

April 24, 2008: Acquired F Peguero Jean Philippe on loan from Brondby IF for the remainder of the 2008 season.

May 21, 2008: Acquire D Kelly Gray and F Jovan Kirovski from the Colorado Rapids in exchange for GK Preston Burpo and a fourth round draft pick in the 2009 MLS SuperDraft.

May 22, 2008: Signed D Amir Lowery and GK Dan Benton.

May 28, 2008: Placed F Peguero Jean Philippe on season-ending injury list and D Jay Ayres on six-week disabled list.

June 14, 2008: The Earthquakes set a non-doubleheader attendance record at home, with a crowd of 39,872 for a game against the Los Angeles Galaxy at Oakland-Alameda County Coliseum.

June 23, 2008: Waived D Greg Curry and D Adam Sloustcher.

July 14, 2008: Waived D Joe Vide.

July 14, 2008: Acquired rights to F Darren Huckerby from Toronto FC in exchange for allocation money and an international player slot. Earthquakes sign F Darren Huckerby. Acquired F Scott Sealy from Kansas City in exchange for allocation money.

July 17, 2008: Waived GK Dan Benton. July 18, 2008: Signed M Francisco Lima.

July 25, 2008: Traded F Kei Kamara to Houston Dynamo in exchange for allocation money and first round draft pick in the 2009 MLS SuperDraft.

July 28, 2008: Acquired F Arturo Alvarez in from FC Dallas in exchange for first round draft pick in the 2009 MLS SuperDraft and allocation money.

July 31, 2008: Acquired allocation money from D.C. United in exchange for M Ivan Guerrero.

August 1, 2008: Signed F Mikel Arce to a developmental contract.

August 13, 2008: Waived D/M Amir Lowery.

September 4, 2008: Signed M Michael Ghebru and F Davide Somma to developmental contracts.

October 9, 2008: Earthquakes announce strategic partnership with Tottenham Hotspur Football Club.

November 24, 2008: Traded F Jovan Kirovski to Los Angeles Galaxy in exchange for a conditional pick in the 2010 Supplemental Draft.

November 26, 2008: D James Riley selected by Seattle Sounders FC in 2008 MLS Expansion Draft.

December 1, 2008: Do not exercise option for contracts for GK Joe Cannon, F Gavin Glinton and M Ronnie O'Brien.

2009

January 15, 2009: Selected M Brad Ring in the second round (17th overall) and F Quincy Amarikwa in the third round (32nd overall) of the 2009 MLS SuperDraft.

January 21, 2009: Signed D Nick Garcia to a new multi-year contract.

January 27, 2009: Announced three-year partnership with Amway Global to have Amway Global as jersey sponsor for Earthquakes.

February 5, 2009: Signed F Cam Weaver.

February 6, 2009: Signed F Davide Somma to senior roster.

February 9, 2009: Acquired F Pablo Campos in Major League Soccer weighted lottery.

February 10, 2009: Signed M Bobby Convey using top position in allocation rankings.

February 11, 2009: Signed GK Andrew Weber.

February 13, 2009: Signed GK Joe Cannon to a new multi-year contract.

ALL-TIME RECORDS

MONTH-BY-MONTH

MLS Regular Season Record (Overall Record)

March 1996 0-0 (0-0) 1997 1-1 (1-1) 1998 0-2 (0-2) 1999 1-1 (1-1) 2000 0-1-0 (0-1-0) 2001 0-0-0 (0-0-0) 2002 1-1-0 (3-1-0)	June 1996 4-2 (5-2) 1997 2-3 (2-4) 1998 0-4 (2-4) 1999 3-2 (4-2) 2000 2-1-3 (3-1-3) 2001 3-0-1 (4-2-1) 2002 4-1-0 (4-1-0)	September 1996 2-4 (3-5) 1997 2-3 (3-3) 1998 3-3 (3-3) 1998 4-2 (4-2) 2000 1-1-0 (1-1-0) 2001 1-1-0 (3-1-0) 2002 1-2-0 (1-4-1)
2003 0-0-0 (1-1-0) 2004 0-0-0 (1-1-0) 2005 0-0-0 (0-0-0) 2008 0-0-0 (0-0-0) Totals 3-6-0 (7-8-0)	2003 2-1-2 (3-1-2) 2004 1-0-2 (1-1-2) 2005 3-0-2 (3-0-2) 2008 1-2-2 (1-2-2) Totals 25-16-12 (32-20-12)	2003 3-1-0 (4-1-0) 2004 1-3-1 (1-3-1) 2005 4-0-1 (4-0-1) 2008 1-1-1 (1-2-1) Totals 23-21-3 (28-25-4)
A must	Luke	Ostobou

May 1996 3-2 (3-3) 1997 1-4 (1-4-1) 1998 3-2 (4-2-1) 1999 1-3 (1-3) 2000 0-3-2 (0-3-2) 2001 4-0-2 (4-0-2) 2002 2-1-1 (2-1-1) 2003 2-1-1 (2-1-2) 2004 2-1-2 (3-1-2) 2005 2-2-1 (2-2-1) 2008 1-3-1 (1-3-1) Totals 21-22-2 (23-23-13)	August 1996 3-2 (3-2) 1997 3-2 (3-3) 1998 2-3 (2-3) 1999 3-1 (3-2) 2000 1-6-0 (1-7-0) 2001 2-2-1 (3-2-1) 2003 3-1-1 (3-2-1) 2004 3-1-1 (4-2-1) 2008 3-0-1 (4-1-2) 2008 3-0-1 (3-0-1) Totals 27-20-6 (30-27-7)	November 1996 0-0 (0-1) 1997 0-0 (0-0-1) 1998 0-0 (0-0) 1998 0-0 (0-0) 2000 0-0-0 (0-0-0) 2001 0-0-0 (0-0-0) 2002 0-0-0 (0-0-0) 2003 0-0-0 (3-1-0) 2004 0-0-0 (0-0-0) 2005 0-0-0 (0-0-0) 2008 0-0-0 (0-0-0) Totals 0-0-0 (3-3-1)
10tais 21-22-2 (23-23-13)	10tais 21-20-6 (30-21-1)	10tais v-0-0 (3-3-1)

ALL-TIME SHOOTOUTS

 (MLS Regular Season Games)

 Year
 Home
 Away
 Total

 1996
 2-5
 1-1
 3-6

 1997
 2-3
 1-3
 3-6

 1998
 3-3
 0-2
 3-5

 1999
 7-0
 3-3
 10-3

 Totals
 14-11
 5-9
 19-20

ALL-TIME OVERTIME GAMES (MLS Regular Season Games)

Year	Home	Away	Total
2000	0-0-5	0-1-3	0-1-8
2001	0-0-3	0-0-3	0-0-6
2002	1-0-1	0-0-2	1-0-3
2003	0-0-4	0-0-5	0-0-9
Totals	1-0-13	0-1-13	1-1-26

YEAR-BY-YEAR

MLS Regular Season Record (Overall Record)

Year	Record	Pct.	Finish	Playoffs	Overall Record
1996	15-17	.469	4th in West	Conference Semifinals	18-21
1997	12-20	.375	5th in West	_	14-22-2
1998	13-19	.406	5th in West	_	17-22-1
1999	19-13	.594	5th in West	_	20-14
2000	7-17-8	.344	4th in West	_	9-18-9
2001	13-7-6	.615	2nd in West	MLS Cup Champions	21-11-6
2002	14-11-3	.554	2nd in West	Quarterfinals	19-15-4
2003	14-7-9	.617	1st in West	MLS Cup Champions	20-11-10
2004	9-10-11	.483	4th in West	West Conference Semis	14-14-11
2005	18-4-10	.719	1st in West	West Conference Semis	19-6-12
2008	8-13-9	.417	T6th in West	_	10-15-9
Totals	142-138-56	.506			181-169-64

MLS Regular-Season Record (Overall Record) Year Home Away

Year	Home	Away	Neutral
1996	9-7 (11-8)	6-10 (7-13)	0-0 (0-0)
1997	6-10 (6-11-2)	6-10 (8-11)	0-0 (0-0)
1998	8-8 (8-10)	5-11 (9-11)	0-0 (0-1-1)
1999	13-3 (13-4)	6-10 (7-10)	0-0 (0-0)
2000	5-6-5`(6-6-5)	2-11-3 (3-12-4)	0-0-0
2001	8-2-3 (10-3-3)	5-5-3 (10-8-3)	0-0-0 (1-0-0)
2002	12-1-1 (14-3-1)	2-10-2 (5-12-2)	0-0-0 (0-0-1)
2003	7-4-4 (10-5-4)	7-3-5 (9-6-6)	0-0-0 (1-0-0)
2004	5-2-8 (8-3-8)	4-8-3 (6-11-3)	0-0-0 (0-0-0)
2005	9-0-7 (9-1-9)	9-4-3 (10-5-3)	0-0-0 (0-0-0)
2008	6-5-4 (8-6-4)	2-8-5 (2-9-5)	0-0-0 (0-0-0)
Totals	88-48-32 (101-60-36)	54-90-24 (76-108-26)	0-0-0 (2-1-2)

OPPONENTS

Α	Goldthwaite, Kevin (D)2005	R
	Gonzalez, Luchi (F)	
Agogo, Junior (F)	Gough, Richard (D) 1998	Riley, James (D)
Aloisi, Chris (D)	Grabavoy, Ned (M)	
Alvarez, Arturo (M)2003-04, 2008	Gray, Kelly (D) 2005, 2008	Robinson, Eddie (D)
	Graziani, Ariel (F)	Rodas, Jorge (M)
Amaya, Rafael (D/M)	Guerrero, Ivan (M)	Rodriguez, Esmundo (M) 1997-2000 Ronér, Chris (D) 2002-04
Azizi, Khodadad (F)2000	Gutierrez, Henry (M)	
В	Guzman, Daniel (F) 1997	Russell, Ian (M)2000-05
Baicher, Jeff (F/M) 1996-99		S
Barclay, Devin (F/M)2002	Н	Salinas, Shea (M)2008
Barrett, Wade (D/M) 1998-2002, '05	Hart, Wes (D)2004-2005	Salzwedel, Dave (G)
Bower, Scott (M/F)1999-2002	Henderson, Ryshiem (F) 1996	Savarese, Giovanni (F)
Bravo, Paul (F/M) 1996	Hernandez, Jason (D) 2008	Sealy, Scott (F)
Brose, Dario (M)	Holocher, Paul (M)	Sebapole, Brian (F) 1998
Brown, Chris (M/F) 2004	Huckerby, Darren (M)	Sequeira, Alejandro (F)
Burns, Mike (D)		Smarte, Adam (M/F)2008
Butler, Altimont (M)	I	Solis, Mauricio (M)
2440.,744	lanni, Tayt (D/M) 1996-97	Somma, Davide (F)
C	lbsen, Zak (D/M)2001-02	Sullivan, Christopher (M/F)
Calichman, Dan (D) 2000	Iroha, Ben (M/D)1996-97	Camvan, Chilotophor (1997)
Califf, Danny (D)2005		T
Cannon, Joe (G) 1999-2002, 2008	J	Tinsley, Ryan (M)1999-2000
Carrieri, Chris (F)	Jair (M)	<i>y</i> , <i>y</i> , <i>y</i> ,
Cerritos, Ronald (F/M) 1997-2001, '05	Jean Philippe, Peguero (F)2008	U
Ching, Brian (F)2003-2005	Johnson, Ryan (M/F)2008	Urbanyi, Istvan (M) 1997
Chung, Mark (M)	V	Uribe, Francisco (F)1998
Clark, Jamie (D)1999-2000	K	• •
Clark, Ricardo (M) 2005	Kamara, Kei (F)	V
Cloutier, Braeden (M) 1998-99	Karapetyan, Harut (F) 1998,2000	Vasquez, Martin (M) 1998
Cochrane, Ryan (D) 2004-2005, 2008	Kinnear, Dominic (M)	Vide, Joe (M)2008
Conrad, Jimmy (D) 1999-2002	Kirk, Andy (G)	14/
Conteh, Abdul Thompson (F) 2000	Kirovski, Jovan (F)2008	W
Conway, Jon (G)2000-05	Krakowiak, Wojtek (M)2000-01	Waibel, Craig (D)2003-05
Corrales, Ramiro (D/M) 1996-97,	Kramer, David (G)1997-99	Walker, Jamil (F)
	1	Weaver, Tim (D)
Cruz, Arnold (D)	Lagos, Manny (M)2001-03	Wondolowski, Chris (M)
Cunliffe, John (F)	Levesque, Roger (F)	Wright, Mauricio (D)
_	Lewis, Eddie (M/D)	Wynalda, Eric (F)1996-98
D	Lima, Francisco (M)	Z
Davis, Brad (M)	Liner, Tom (G)	Zico (Milton Antonio Nunes) (M) 1997
Dayak, Troy (D) 1996-98, 2001-05	Lozzano, Lawrence (F)	, , ,
Denton, Eric (D)	20224110, 2411101100 (1)	(Players who have appeared in at least one
De Rosario, Dwayne (F)2001-05	M	MLS game)
Diaz Arce, Raul (F)	Martin, Tim (D)1996-98	
Dombrowski, Tighe (M)	Martinez, Joey (D) 1999	A.
Donovan, Landon (F)	Medved, Shawn (M) 1997-98	
Doyle, John (D)	Mella, Victor (F/M) 1996,1998	27
Draguicevich, Oscar (D)	Montoya, Alberto (M) 1998	The state of the s
Dunivant, Todd (D)2003-04	Moreno, Alejandro (F)2005	
E	Mullan, Brian (M) 2003-05	
Eastman, Gabe (D)	Mulraine, Travis (M)2000	规度的变形
Edwards, Ryan (F)	Mulrooney, Richard (M) 1999-2004	
Ekelund, Ronnie (M)2001-04		
Emenalo, Michael (M/D)1996-97	N	
Espinoza, Missael (F/M)	Nash, Julian (F) 2005	M
Evans, Justin (M)	0	
	O	
F	O'Brien, Leighton (M)	Marie
Faria, Rodrigo (F)	O'Brien, Ronnie (M)	THE REAL PROPERTY.
Farias, Carlos (M)	Onalfo, Curt (D)	The state of
Figueroa, Vicente (D) 1998	Onstad, Pat (G)	
Frye, Adam (D)	O'Rourke, Danny (M)2005	1
	P	
G	Porter, Caleb (M)	103 La Sun reduction
Garcia, Nick (D)	1000	
Glinton, Gavin (F) 2008		

ALL-TIME COACHES RECORDS













Jorge Espinoza

Lothar Osiander

Frank Yallop

YEAR	COACH	W	L	Т	PCT	OT	SHO	PTS
1996	Laurie Calloway	15	17	0	.469	0-0-0	3-6	39
1997	Laurie Calloway	5	10	0	.333	0-0-0	2-4	11
	Brian Quinn	7	10	0	.412	0-0-0	1-2	19
1998	Brian Quinn	13	19	0	.406	0-0-0	3-5	33
1999	Brian Quinn	15	12	0	.556	0-0-0	10-2	25
	Jorge Espinoza	2	0	0	1.000	0-0-0	0-0	6
	Lothar Osiander	2	1	0	.667	0-0-0	0-1	6
2000	Lothar Osiander	7	17	8	.344	0-1-8	0-0	29
2001	Frank Yallop	13	7	6	.615	0-0-6	0-0	45
2002	Frank Yallop	14	11	3	.554	1-0-3	0-0	45
2003	Frank Yallop	14	7	9	.617	0-0-9	0-0	51
2004	Dominic Kinnear	9	10	11	.483	0-0-0	0-0	38
2005	Dominic Kinnear	18	4	10	.719	0-0-0	0-0	64
2008	Frank Yallop	8	13	9	.417	0-0-0	0-0	33
	TOTALS	142	138	56	.506	1-1-26	19-20	411

ALL-TIME CAREER LEADERS

GOA	GOALS						
PI.	Player	Years	Goals				
1.	Ronald Cerritos	97-01,05	61				
2.	Landon Donovan	01-04	32				
3.	Dwayne De Rosario	01-05	27				
4.	Brian Ching	03-05	25				
5.	Eric Wynalda	96-98	21				
6.	Jeff Baicher	96-99	20				
7.	Ariel Graziani	2002	14				
	Manny Lagos	01-03	14				
	Lawrence Lozzano	97-98	14				
10.	Paul Bravo	1996	13				
400							
ASSISTS							

ASSISTS					
PI.	Player	Years	Assists		
1.	Ronald Cerritos	97-01,05	47		
2.	Richard Mulrooney	99-04	44		
3.	Eddie Lewis	96-99	35		
4.	Dwayne De Rosario	01-05	31		
5.	Landon Donovan	01-04	29		
	Eric Wynalda	96-98	29		
7.	Wade Barrett	98-02,05	24		
8.	Brian Mullan	03-05	23		
9.	lan Russell	00-04	20		
10.	Manny Lagos	01-03	17		
	, ,				

APPEARANCES						
PI.	Player	Years	App.			
1.	Richard Mulrooney	99-04	App. 163			
2.	Ronald Cerritos	97-01, 05	148			
3.	Ramiro Corrales	96-97, 01-04, 08	143			
4.	Wade Barrett	98-02, 05	142			

APP	EARANCES (Continu	ied)	
PI.	Player	Years	App.
5.	John Doyle	96-00	App . 132
6.	Joe Cannon	99-02, 08	131
	lan Russell	00-05	131
8.	Troy Dayak	96-98, 01-05	122
9.	Eddie Lewis	96-99	115
10.	Dwayne De Rosario	01-05	108
	•		

IES STARTED		
Player	Years	GS
Richard Mulrooney	99-04	155
Ronald Cerritos	97-01, 05	142
Wade Barrett	98-02, 05	136
Joe Cannon	99-02, 08	131
John Doyle	96-00	129
	Player Richard Mulrooney Ronald Cerritos Wade Barrett Joe Cannon	Player Years Richard Mulrooney 99-04 Ronald Cerritos 97-01, 05 Wade Barrett 98-02, 05 Joe Cannon 99-02, 08

٥.	oom boylo	00 00	120
MIN	UTES PLAYED		
PI.	Player	Years	Min.
1.	Richard Mulrooney	99-04	14,204
2.	Ronald Cerritos	97-01, 05	12,382
3.	Wade Barrett	98-02, 05	12,218
4.	Joe Cannon	99-02, 08	11,961
5.	John Doyle	96-00	11,385
	•		
041	AE MANNINIO COALO		


GAME-WINNING GOALS				
PI.	Player	Years	GWG	
1.	Ronald Cerritos	97-01,05	15	
2.	Landon Donovan	01-04	10	
3.	Dwayne De Rosario	01-05	8	

ALL-TIME CAREER LEADERS

8.4		- 300	
GAN PI. 1. 2. 3. 4. 5.	Player Richard Mulrooney Dwayne De Rosario Ronald Cerritos Landon Donovan Wade Barrett Eddie Lewis	Years 99-04	GWA 14 12 10 9 8
FOU PI. 1. 2. 3. 4 5.	LS COMMITTED Player John Doyle Ramiro Corrales Richard Mulrooney Wade Barrett Brian Mullan	Years 96-00 96-97, 01-04, 08 99-04 98-02,05 03-05	FC 244 230 193 172 167
FOU PI. 1. 2. 3. 4. 5.	LS SUFFERED Player Richard Mulrooney Brian Mullan Jeff Baicher Eddie Lewis Landon Donovan	Years 99-04 03-05 96-99 96-99 01-04	FS 354 202 188 175 169
CAU PI. 1. 3. 5.	TIONS Player Ramiro Corrales John Doyle Jimmy Conrad Michael Emenalo Troy Dayak Richard Mulrooney	Years 96-97, 01-04, 08 96-00 99-02 96-97 96-98, 01-05 99-04	Cautions 29 24 21 21 20 20
EJE: Pl. 1. 2. 3.	PLAYER Ramiro Corrales John Doyle Manny Lagos Eddie Lewis Richard Mulrooney Eddie Robinson Craig Waibel	Years 96-97, 01-04, 08 96-99 01-03 96-99 99-03 01-05 03-04	Ejections 4 3 2 2 2 2 2 2
SHO PI. 1. 2. 3. 4. 5.	TS Player Ronald Cerritos Dwayne De Rosario Landon Donovan Ramiro Corrales Eddie Lewis Eric Wynalda	Years 97-01, 05 01-05 01-04 96-97, 01-04, 08 96-99 96-98	Shots 327 232 192 179 156 156
SHO PI. 1. 2. 3. 4. 5.	TS ON GOAL Player Ronald Cerritos Dwayne De Rosario Landon Donovan Eric Wynalda Eddie Lewis	Years 97-01,05 01-05 01-04 96-98 96-99	SOG 191 109 101 83 76

CORNER KICKS
PI. Player
1. Richard Mulrooney
2. Eric Wynalda
3. Eddie Lewis
4. Jeff Agoos
5. Jeff Baicher

OFFS PI. 1. 2. 3. 4. 5.	SIDE Player Ronald Cerritos Dwayne De Rosario Eric Wynalda Lawrence Lozzano Jeff Baicher	Years 97-01,05 01-05 96-98 97-98 96-99	Offsio 195 95 68 52 44	le
PEN/ PI. 1. 2. 4.	ALTY KICKS Player Ronald Cerritos Eric Wynalda Ronnie Ekelund Dario Brose Landon Donovan	Years 97-01,05 96-98 01-04 99-01 01-04	G-Att 7-9 5-5 5-7 2-2 2-3	
	FI-GOAL GAMES PLAYER Ronald Cerritos Landon Donovan 6 with 3	Years 97-01 01-04	Game 8 7	es
PI. 1. 2. 3.	LS PER GAME PLAYER Brian Ching Ronald Cerritos Landon Donovan Eric Wynalda Dwayne De Rosario num: 15 goals	Games 56 148 87 57 108	G 25 61 32 21 27	Avg. 0.45 0.41 0.37 0.37 0.25
PI. 1. 2. 3. 4. 5.	STS PER GAME PLAYER Eric Wynalda Landon Donovan Ronald Cerritos Eddie Lewis Dwayne De Rosario num: 15 assists	Games 57 87 148 115 108	A 29 29 47 35 31	Avg. 0.51 0.33 0.32 0.30 0.29



125 69

Years 99-04 96-98 96-99 01-04

ALL-TIME CAREER LEADERS



SHC	OTOUTS		
PI.	Player	Years	G-Att.
1.	Eddie Lewis	96-99	12-21
2.	Ronald Cerritos	97-01	11-19
3.	Eric Wynalda	96-98	10-19
4.	Jeff Baicher	96-99	7-18
5.	Jamie Clark	99-00	5-10

GOALKEEPER APPEARANCES			
PI.	Goalkeeper	Years	App.
1.	Joe Cannon	99-02, 08	App. 131
2.	Pat Onstad	03-05	84
3.	David Kramer	97-99	44
4.	Dave Salzwedel	96-97	34
5.	Tom Liner	96-97	22

GOALKEEPER GAMES STARTED			
PI.	Goalkeeper	Years	GS
1.	Joe Cannon	99-02, 08	131
2.	Pat Onstad	03-05	84
3.	David Kramer	97-99	44
4.	Dave Salzwedel	96-97	30
5.	Tom Liner	96-97	22

GOALKEEPER MINUTES PLAYED			
PI.	Goalkeeper	Years	Min.
1.	Joe Cannon	99-02, 08	11,961
2.	Pat Onstad	03-05	7,640
3.	David Kramer	97-99	3,866
4.	Dave Salzwedel	96-97	2,847
5.	Tom Liner	96-97	1,892

GO	ALKEEPER SAVES		
PI.	Goalkeeper	Years	Saves
1.		99-02, 08	558
2.	Pat Onstad	03-05	306
3.	David Kramer	97-99	162
4.	Dave Salzwedel	96-97	125
5.	Tom Liner	96-97	89

PI. 1. 2. 3.	ALS ALLOWED Goalkeeper Joe Cannon Pat Onstad David Kramer	Years 99-02, 08 03-05 97-99	GA 167 92 76
4.	Dave Salzwedel	96-97	52
5.	Tom Liner	96-97	37
GO/	ALS-AGAINST AVER	RAGE	
PI.	Goalkeeper	Years	GAA
1.	Pat Onstad	03-05	1.08

2.	Joe Cannon	99-02, 08	1.26
3.	Dave Salzwedel	96-97	1.64
4.	Tom Liner	96-97	1.76
5.	Dave Kramer	97-99	1.77
GOA Pl. 1. 2. 3. 4. 5.	LKEEPER WINS Goalkeeper Joe Cannon Pat Onstad David Kramer Dave Salzwedel Tom Liner	Years 99-02, 08 03-05 97-99 96-97 96-97	Wins 54 39 20 15

GOA	LKEEPER LOSSES		
PI.	Goalkeeper	Years	Losses
1.	Joe Cannon	99-02, 08	52
2.	David Kramer	97-99	24
3.	Pat Onstad	03-05	17
4.	Dave Salzwedel	96-97	16
5.	Tom Liner	96-97	14

SHU	ITOUTS		
PI.	Goalkeeper	Years	SHO
1.	Joe Cannon	99-02, 08	35
2.	Pat Onstad	03-05	27
3.	David Kramer	97-99	6
	Dave Salzwedel	96-97	6
5.	Jon Conway	01-04	5

	ES PERCENTAGE PLAYER	Years	svs	sog
2. 3.	Pat Onstad Joe Cannon David Kramer num: 150 saves	03-05 99-02, (97-99		74.6

INDIVIDUAL HIGHS

GAMES PLAYED

Career: 163 - Richard Mulrooney Season: 32 - 5 times, Last: Onstad (2005)

GAMES STARTED

Career: 155 – Richard Mulrooney Season: 32 – 3 times, Last: Pat Onstad (2005)

MINUTES

Career: 14,204 - Richard Mulrooney Season: 2,880 - Pat Onstad (2005)



GOALS

Career: 61 - Ronald Cerritos Season: 15 - Ronald Cerritos (1999)

3 - Landon Donovan (09/20/2003 at KC) Game: Game: 3 - Dwayne De Rosario (09/27/2003 vs. DAL)

Half. 2 - 23 times, Last: Donovan, De Rosario

(09/27/03 vs. DAL)

ASSISTS

Career: 47 - Ronald Cerritos

Season: 14 - twice, Eddie Lewis (1997, 1999) 3 - 5 times, Last - Lewis (09/19/99 at MIA) Game: Half.

3 - 2 times, Last: Ronald Cerritos (08/09/1998 vs. MET, 2d)

SHOTS

Career: 327 - Ronald Cerritos Season: 87 - Ronald Cerritos (1998)

8 - 2 times, Last - Donovan (08/14/2004 vs. KC) Game: Half: 7 - Landon Donovan (08/14/2004 vs. KC,

1st)

SHOTS ON GOAL

Career: 191 - Ronald Cerritos Season: 50 - Ronald Cerritos (1998)

Game: 5 - Ronald Cerritos (06/30/1999 at CLB) Game: 5 - Dwayne De Rosario (04/27/2002 at MÉT)

Half. 4 - 6 times

FOULS COMMITTED

244 - John Doyle Career: Season: 68 - Brian Mullan (2004), Eddie Robinson (2005)

Game: 7 – 4 times.

Last: Ryan Johnson (06/14/2008 vs. LA)

Half:

Last: Brian Mullan (04/02/2005 vs. NE)

FOULS SUFFERED

354 - Richard Mulrooney Career: Season: 102 - Alejandro Moreno (2005) Game: 9 - Brian Ching (08/21/2004 vs. DAL)

8 - 2 times, Last: Brian Ching Half. (08/21/2004 vs. DAL, 2d)

GAME-WINNING GOALS

Career: 15 - Ronald Cerritos Season: 6 - Ariel Graziani (2002)

GAME-WINNING ASSISTS

Career: 14 - Richard Mulroonev Season: 5 - Eddie Lewis (1999); Dwayne De Rosario (2005)

OFFSIDES

195 - Ronald Cerritos Career:

Season: 41 - Ronald Cerritos (1998 and 2005) 7 - Junior Agogo (08/25/2001 vs. COĹ) Game: Half: 5 - Junior Agogo (08/25/2001 vs. COL, 2d)

CORNER KICKS

Career: 456 - Richard Mulrooney Season: 129 - Richard Mulroonev (2002)

Game: 12 - Richard Mulrooney (08/26/2000 vs. LA)

Half: 11 - Richard Mulrooney (08/26/2000 vs. LA, 1st)

CAUTIONS

29 - Ramiro Corrales Career: Season: 13 - Michael Emenalo (1996)

EJECTIONS

Career: 4 – Ramiro Corrales

2 - Ramiro Corrales (2003); Eddie Robinson (2005) Season:

1 - 35 times Game:

MISC. RECORDS

FASTEST GOAL FROM START OF GAME

11 seconds (Dwayne De Rosario - 09/27/03 vs. DAL)

FASTEST CONSECUTIVE GOALS (one player)

3 minutes (Brian Ching 05/22/2004 vs. LA, 45', 48')

GOALKEEPING

GAMES PLAYED

Career: 131 - Joe Cannon Season: 32 - Pat Onstad (2005)

GAMES STARTED

Career: 131 – Joe Cannon Season: 32 – Pat Onstad (2005)

MINUTES

Career: 11961 - Joe Cannon Season: 2880- Pat Onstad (2005)

WINS

54 - Joe Cannon Career:

Season: 18 – Pat Onstad (2005)

LOSSES

Career: 52 - Joe Cannon

Season: 14 - David Kramer (1998)

28 - Pat Onstad

Season: 10 - Pat Onstad (2004 and 2005)

SHUTOUTS

Career: 35 – Joe Cannon Season: 12 - Pat Onstad (2005)

GOALS ALLOWED

Career: 167 - Joe Cannon Season: 40 - Joe Cannon (2000) 5 – 2 times; Last: Pat Onstad

(05/08/2004 vs. MET)

4 - Joe Cannon (05/13/2000 at CHI. 1st) Half:

SAVES

Career: 558 - Joe Cannon

Season: 137 - Joe Cannon (2000)

12 - Joe Cannon (07/08/2000 at COL) 9 - Joe Cannon (04/26/2000 at TB, 2d) Game: Half:

SHOTS ON GOAL FACED

Career: 748 – Joe Cannon Season: 181 – Joe Cannon (2000)

14 - Joe Cannon (04/26/00 at TB)

PENALTY-KICK GOALS ALLOWED

Career: 15– Joe Cannon

Season: 4 - Joe Cannon (2002), Pat Onstad (2005)

Game: 1, Many

PENALTY-KICK ATTEMPTS FACED

Career: 23 – Joe Cannon Season: 6 - Joe Cannon (1999)

Game: 1, Many

SHOOTOUT GOALS ALLOWED

Career: 30 – David Kramer Season: 19 - David Kramer (1998) 8 - Tom Liner (04/21/96 vs. KC)

SHOOTOUT ATTEMTPS FACED

Career: 69 – David Kramer Season: 43 - Joe Cannon (1999) Game: 16 - Tom Liner (04/21/96 vs. KC)



TEAM HIGHS

GAMES PLAYED

Season: 32 - 6 times

MINUTES

Season: 2.960 - in 2000

GOALS

Season: 55 - in 1997

Game: 6 - 08/11/1996 vs. NE 6 - 09/19/1999 vs. MIA Game: 2-Tms: 10 - 05/08/2004 vs. MET 5 - 08/11/1996 vs. NE (2d)

ASSISTS

Season: 78 - in 1997

9 - 09/19/1999 vs. MIA Game: 2-Tms: 12 - 06/03/2000 vs. COL Half: 8 - 06/03/2000 vs. COL (2d)

SHOTS

Season: 442 - in 1998

29 - 05/22/2004 vs. LA Game:

2-Tms: 42 - 09/03/1998 at TB, 08/26/2000 vs. LA

Half: 17 - 07/15/1998 at MIA (2d)

SHOTS ON GOAL

Season: 211 - in 1998

Game: 15 – 2 times, Last: 04/30/2005 at RSL 2-Tms: 21 – 4 times, Last: 04/30/2005 at RSL Half: 10 - 06/28/1997 vs. DAL (2d)

FOULS COMMITTED

Season: 528 - in 2005 Game: 30 - 04/02/2005 vs. NE 2-Tms:

51 - 04/02/2005 vs. NE 23 - 04/02/2005 vs. NE (1st) Half:

FOULS SUFFERED

Season: 590 - in 2005 Game: 27 – 09/01/1996 vs. LA

Game: 27 - 09/01/1996 vs. LA 2-Tms: 51 - 04/02/2005 vs. NE Half: 18 - 04/16/05 @ CHI (2nd)

OFFSIDES

Season: 144 - in 1997

Game: 11 - 04/26/2000 at TB 2-Tms: 17 - 07/04/1997 at COL

Half: 7 – 3 times, Last: 04/08/2000 vs. MET (2d)

CORNER KICKS

Season: 196 - in 1998

Game: 15 - 08/26/2000 vs. LA 2-Tms: 21 - 08/05/1998 at NE Half: 11 - 08/26/2000 vs. LA (1st)

CAUTIONS

Season: 59 – 3 times (1996, 1999, 2000)

Game: 6 - 04/24/1999 at LA 2-Tms: 9 - 04/24/1999 at LA

Half: 4 - 5 times

EJECTIONS

Season: 6 - in 2000 and 2004 Game: 2 - 07/28/1996 at MET

2-Tms: 3 – 3 times, Last: 08/08/2001 at NE

WINS

Season: 19 - in 1999

LOSSES

Season: 20 - in 1997

TIES

Season: 11 - in 2004

SHUTOUTS

Season: 12 - in 2005

TIMES SHUT OUT

Season: 12 (2008)

SHOOTOUT VICTORIES

Season: 10 (1999)

SHOOTOUT LOSSES

Season: 6 (1996,97)

PENALTY KICK GOALS

Season: 5 (2000)

PENALTY KICK ATTEMPTS

Season: 5 (2000)

GOALS ALLOWED

Season: 60 - in 1998

Game: 5 – 3 times, Last: 05/08/2004 vs. MET

2-Tms: 10 - 05/08/2004 vs. MET Half: 4 - 05/13/2000 at CHI (1st)

SAVES

Season: 168 - in 2000

Game: 12 - 07/08/2000 at COL 2-Tms: 18 - 07/08/2000 at COL Half: 9 - 04/26/2000 at TB (2d)

TEAM LOWS

GAMES PLAYED

Season: 26 - in 2001

MINUTES PLAYED

Season: 2400 - in 2001

GOALS

Season: 32 - in 2008 Game: 0 - 74 times 2-Tms: 0 - 27 times Half: 0 - 310 times

ASSISTS

Season: 33 - in 2008 Game: 0 - 99 times 2-Tms: 0 - 40 times Half: 0 - 358 times

SHOTS

Season: 317 - in 2008 Game: 3 - 04/24/1999 at LA

Game: 3 – 04/03/2008 at LA

2-Tms: 11 – 2 times; Last: 04/14/2001 vs. DAL

Half: 0-4 times

SHOTS ON GOAL

Season: 132 - in 2008 Game: 0 - 04/24/1999 at LA

2-Tms: 4 – 3 times; Last: 05/03/2008 vs. DAL

Half: 0 - 40 times



FOULS COMMITTED

Season: 382 - in 2008 Game: 6 - 09/09/2000 at DAL 2-Tms: 12 - 09/09/2000 at DAL Half: 0 - 08/30/2003 vs. COL (1st)

FOULS SUFFERED

Season: 353 - in 2008 Game: 5 - 09/09/2000 at DAL Game: 5 - 07/27/2002 at KC 2-Tms: 11 - 09/09/2000 at DAL

Half: 1 – 8 times

OFFSIDES

Season: 72 - in 2004

CORNER KICKS

Season: 120 - in 2001

Game: 0 – 3 times, Last: 05/15/2004 at DAL 2-Tms: 3 – 3 times, Last: 05/21/2005 at LA

CAUTIONS

Season: 37 - in 2001 Game: 0 - 47 times 2-Tms: 0 - 10 times

EJECTIONS

Season: 2 - in 1998

WINS

Season: 7 - in 2000

LOSSES

Season: 4 – in 2005

TIES

Season: 0 - 4 times

SHUTOUTS

Season: 3 - in 1997

TIMES SHUT OUT

Season: 3 (1997)

PENALTY KICKS

Season: 1 (1999 and 2008)

GOALS ALLOWED

Season: 29 - in 2001 Game: 0 - 84 times 2-Tms: 0 - 27 times Half: 0 - 322 times

SAVES

Season: 104 - in 2001 Game: 0, 5 times Half: 0 - 101 times

MISC. SINGLE GAME RECORDS

LARGEST MARGIN OF VICTORY

5 - 3 times; 08/11/96 vs. NE, 6-1; 09/19/99 vs. MIA, 6-1; 04/22/00 vs. DAL, 5-0

LARGEST MARGIN OF DEFEAT

4 - 3 times; 06/03/98 vs. DC, 0-4; 09/05/98 at KC, 1-5; 04/26/00 0-4 at TB

OPPONENTS HIGHS

GOALS

Game: 3 – 5 times, Last: Edson Buddle (06/14/2008, LA at SJ)

Half: 3 - Jose Vasquez (09/21/1997, LA at SJ,

2d)

Half: 3 - Stern John (05/30/1998, CLB vs. SJ, 2d)

ASSISTS

Game: 3 - 5 times, Last: Mauricio Cienfuegos (08/07/1999, LA at SJ)

Half: 3 - Carlos Valderrama (05/18/1996, TB vs. SJ, 1st)

SHOTS

Game: 9 – Yura Movsisyan (09/27/2008, RSL at SJ)

Half: 8 - Taylor Twellman (04/02/2005, NE at SJ, 2d)

SHOTS ON GOAL

Game: 5 - 5 times, Last: Yura Movsisyan (09/27/2008, RSL at SJ)

Half: 4 - Taylor Twellman (04/02/2005, NE at SJ, 2d)

FOULS COMMITTED

Game: 8 - 2 times, Last: Diego Serna (07/04/2001, MIA at SJ)

Half: 7 - Cle Kooiman (09/18/1996, TB at SJ, 1st)

FOULS SUFFERED

Game: 10 - 3 times, Last: Clint Dempsey (04/02/2005, NE at SJ)

Half: 8 – 2 times, Last: Clint Dempsey

(04/02/2005, NE at SJ, 2d)

OFFSIDES

Game: 5 - 5 times, Last: Jean Philippe Peguero

(10/02/2004, COL vs. SJ)

Half: 4 - 6 times

CORNER KICKS

Game: 18 – Guillermo Barros Schelotto (05/10/2008, CLB at SJ) Half: 11 – Guillermo Barros Schelotto

(05/10/2008, CLB at SJ, 2d)

CAUTIONS

Game: 2 – Eddie Robinson (09/13/2008, HOU at SJ) Half: 2 - Eddie Robinson (09/13/2008, HOU at SJ)

EJECTIONS

Game: 1 - 41 times Half: 1 - 37 times

GOALS ALLOWED

Game: 6 – 2 times, Last: Garth Lagerwey

(09/19/1999, MIA at SJ)

Half: 5 - Jim St. Andre (08/11/1996, NE at SJ, 2d)

SAVES

Game: 13 - D.J. Countess (04/30/2005, RSL vs. SJ)

Half: 7 - 4 times, Last: D.J. Countess (04/30/2005, RSL vs. SJ, 2d)

OPPONENTS TEAM HIGHS

GOALS Game:

5 - 3 times, Last: MET at SJ (05/08/2004)

Half: 4 - CHI vs. SJ (05/13/2000)

ASSISTS

Game: 8 - 2 times, Last: LA at SJ (08/07/1999)

Half: 6 - LA at SJ (08/07/1999)

SHOTS

Game: 24 – RSL at SJ (09/27/08) Half: 16 - TB vs. SJ (04/26/2000)

SHOTS ON GOAL

Game: 14 - TB vs. SJ (04/26/2000) Half: 11- TB vs. SJ (04/26/2000)

FOULS COMMITTED

Game: 27 - LA at SJ (09/01/1996) Half: 18 - CHI vs. SJ (04/16/2005)

FOULS SUFFERED

Game: 30 - NE at SJ (04/02/2005) Half: 23 - NE at SJ (04/02/2005, 1st)

OFFSIDES

Game: 11 - CHI at SJ (06/24/2000)

Half: 6 - 4 times, Last: COL vs. SJ (10/02/2004)

CORNER KICKS

Game: 18 – CLB at SJ (05/10/2008) Half: 10 - KC vs. SJ (04/10/1999, 2d)

CAUTIONS

Game: 6 - 4 times, Last: HOU at SJ (09/13/2008) Half: 5 - 2 times, Last: COL vs. SJ (03/30/2002)

EJECTIONS

Game: 2 - 3 times, Last: NE vs. SJ (08/08/2001) Half: 2 - 2 times, Last: MET vs. SJ (04/25/1998)

GOALS ALLOWED

Game: 6 - 2 times, Last: MIA at SJ (09/19/1999)

Half: 5 - NE at SJ (08/11/1996)

SAVES

Game: 13 - RSL vs. SJ (04/30/2005)

Half: 7 - 4 times, Last: RSL vs. SJ (04/30/2005, 2d)

OPPONENTS TEAM LOWS

GOALS

Game: 0 - 84 times

ASSISTS

Game: 0 - 121 times

SHOTS

Game: 4 - DC at SJ (08/07/2004) Game: 4 - TOR at SJ (10/25/2008) Half: 0 - LA vs. SJ (10/15/2005, 1st)

SHOTS ON GOAL Game: 1 - 7 times

Half: 0 - 39 times

FOULS COMMITTED

Game: 6 - 5 times, Last: DC vs. SJ (06/22/2008) Half: 1 - 6 times

FOULS SUFFERED

Game: 6 - 3 times, Last: LA vs. SJ (10/18/2003)

Half: 0 - COL at SJ (08/30/2003)

CORNER KICKS

Game: 0 – 3 times, Last: COL vs. SJ (10/02/2004)

GOALS ALLOWED
Game: 0 - 74 tim

Game: 0 - 74 times Half: 0 - 310 times

SAVES

Game: 0 - 10 times Half: 0 - 103 times

MISC. OPPONENT TEAM RECORDS

FASTEST GOAL FROM START OF GAME

2 minutes - Marcelo Balboa (05/08/96 vs. COL), Eric

Quill (07/08/99 at TB)

ALL-TIME SAN JOSE CLASH/EARTHQUAKES: (142-138-56)

UNF	POS	PLAYER	GP	GS	MIN G	3 A	SHT	SOG	FC	FS	OF	СК	С	Ε
20	F	Ronald Cerritos	148	142	12382 6	31 47	327	191	106	168	195	65	6	0
10 14	F F	Landon Donovan Dwayne De Rosario	87 108	78 73		32 29 27 31	192 232	101 109	116 137	169 154	29 95	33 21	16 11	0
25	F	Brian Ching	56	46		25 11	115	60	115	153	33	3	7	Ö
11	F.	Eric Wynalda	57	51		21 29	156	83	64	100	68	204	10	0
8 11	M F	Jeff Baicher	102 79	83 63		20 15 14 17	151 135	74 67	160 79	188 119	44 13	69 2	14 7	0
11	M	Manny Lagos Lawrence Lozzano	41	29		4 11	78	44	57	77	52	0	3	0
20	F	Ariel Graziani	28	26	2289 1	4 5	69	39	56	39	25	5	6	0
9	М	Paul Bravo	31	31		3 5	58	29	36	69	30	2	2	0
9 22	F M	Brian Mullan Ramiro Corrales	83 143	81 127		23 1 16	101 179	50 66	167 230	202 157	31 4	1 61	15 29	1 4
6	M	Ronnie Ekelund	91	84		1 16	110	46	148	89	i	16	11	1
3	Ď	John Doyle	132	129	11385 1		105	57	244	138	14	1	24	3
7 21	F M	Missael Espinoza Eddie Lewis	26 115	26 100	2310 1 8867 9	10 5 9 35	54 156	30 76	33 120	49 175	35 37	23 201	5 7	1
19	Ď	Troy Dayak	129	122	10830 9		70	31	138	75	8	0	20	1
27	M	Dario Brose	56	33	3379 9		101	40	52	59	3	50	5	0
15 16	F F	Alejandro Moreno Abdul Thompson Conteh	31 31	24 27	2167 8 2356 8		42 71	20 41	39 49	102 64	23 33	1	3 2	0
24	M	Wade Barrett	142	136	12218 6		51	22	172	111	3	1	15	1
12	M	Mark Chung	24	23	2053 6		32	16	36	39	2	33	2	0
6 7	F M	Darren Huckerby	14 131	14 91	1211 6 8146 5		31 89	14 38	14 157	16 135	22 38	44 4	1 17	0
12	D	lan Russell Jeff Agoos	84	81	7349 5		47	19	48	82	0	125	14	1
17	F	Arturo Alvarez	38	18	1893 5	5 4	31	16	40	31	6	8	5	0
19	F-M	Ryan Johnson	28	13	1535 5 1284 5		29	19	31	24	12	0	2	0
20 30	M M	Wojtek Krakowiak Richard Mulrooney	25 163	11 155	1284 5 14204 4		21 148	11 58	37 193	22 354	7 9	2 456	4 20	0 2
14	M	Braeden Cloutier	56	43	3654 4		64	27	97	42	3	0	7	1
10	M	Victor Mella	36	30	2776 4		52	19	41	70	11	64	4	0
13 7	M M	Shawn Medved Ronnie O'Brien	50 28	27 28	2650 4 2286 4		37 62	16 25	44 38	38 33	3 1	3 60	3	1
15	F	Junior Agogo	14	6	589 4		23	11	21	15	25	2	0	Ö
2	D	Eddie Robinson	70	65	5544 4		21	10	146	97	0	0	15	2
21 5	F D	Raul Diaz Arce Oscar Draguicevich	18 45	16 34	1416 4 3080 4		44 19	18 5	26 67	13 45	10 0	0 1	1 13	0 1
23	M	Mauricio Solis	30	29	2567 4		41	15	44	35	2	Ó	6	1
13	F	Jamil Walker	29	2	602 4	. 0	22	13	22	10	7	0	1	0
11	F F	Khodadad Azizi	20 14	18 14	1548 3		29	16 14	19	64 22	3 16	1	4	1
33 13	M	Scott Sealy Ricardo Clark	30	28	1168 3 2492 3	3 3	26 31	6	13 58	42	1	0	0 6	0
22	F	Alejandro Sequeira	14	12	956 3	3 2	20	10	19	17	8	0	1	0
19 11	D M	Mauricio Wright	37 18	37 16	3370 3 1408 2		19 23	9 11	66 31	61	3 5	0	11 4	0
6	M	Brad Davis Ben Iroha	33	27	2481 2		23 37	20	65	37 26	5 4	32 7	6	0
17	D	Jimmy Conrad	84	70	6716 2	2 6	30	12	131	63	Ö	0	21	1
10	М	Christopher Sullivan	24	8	1017 2		17	8	16	19	1	3	0	0
10 22	F M	Francisco Uribe Zak Ibsen	12 41	8 34	734 2 3214 2		20 15	5 7	9 53	12 23	9	0	3 7	0 1
8	M	Dominic Kinnear	28	24	1939 2		17	6	39	39	1	21	1	ò
26	D	Jamie Clark	34	27	2395 2		6	3	42	22	1	0	8	0
20 12	D F	Ryan Cochrane Harut Karapetyan	51 29	41 23	3770 2 1867 2		8 43	5 20	61 30	19 24	3 16	0 35	11 1	1
4	M	Chris Roner	27	21	1968 2		16	8	26	15	0	0	2	ŏ
23	M-F	Chris Brown	11	7	561 2		15	5	9	7	5	0	0	0
4 15	D M	Richard Gough Altimont Butler	19 14	19 4	1609 2 411 2		12 7	8 4	28 12	11 2	0	0	1	0
4	D	Danny Califf	20	20	1742 2		9	5	37	20	0	0	7	1
20	F	John Cunliffe	12	4	389 2	2 0	10	3	10	8	2	0	1	0
16 15	F	Kei Kamara	12	11	997 2 544 2		28	12	25	30	5	0	2	0
15 17	M D	Shea Salinas Todd Dunivant	23 46	2 43	544 2 3990 1		12 26	6 14	8 27	10 29	2	1 43	1 3	0
5	D	Michael Emenalo	56	54	4817 1	4	24	12	96	57	5	0	21	0
16	M	Craig Waibel	53	51	4523 1		25	11	87 64	21	0	0	9 4	2
17 23	D M	Tim Martin Jorge Rodas	83 29	81 17	7140 1 1773 1		17 58	5 25	64 41	88 33	2 4	0 15	4 7	0
15	M	Istvan Urbanyi	23	19	1555 1	3	22	9	28	25	0	17	3	1
22	M-D	Kelly Gray	33	27	2515 1		23	5	26	12	1	0	5	0
18 33	M F	Henry Gutierrez Julian Nash	7 10	4 1	360 1 233 1		6 3	3	6 6	6 4	0 1	0	1	0
11	F	Zico	7	3	257 1		4	3	2	14	3	6	0	0
11	M	Jair	3	1	60 1		1	1	0	2	0	0	0	0
13	D	Ryan Tinsley	35	29	2687 1	1	3	1	41	25	1	4	5	0

UNF	POS	PLAYER	GP	GS	MIN	G	Α	SHT	SOG	FC	FS	OF	СК	С	Е
23	D-M	Ivan Guerrero	14	13	1014	1	0	8	4	3	11	1	1	0	0
26	M	Paul Holocher	4	2	205	1	0	2	2	3_	1_	1	0	0	0
6 9	M M	Martin Vasquez Scott Bower	28 41	24 14	2076 1577	0	7 6	14 24	4 9	55 25	25 18	1	1 10	6 4	0
11	M	Ned Grabavoy	24	21	1709	0	4	14	2	21	18	0	8	2	0
1	GK	Joe Cannon	131	131	11961	Ŏ		0	0	4	19	Ŏ	Õ	5	ĭ
19	F	Brian Sebapole	12	0	238	0	3	3	2	3	6	0	0	0	0
4	M	Mike Burns	18	18	1660	0	2	13	4	14	13	1	3	5	0
6 2	D M	Arnold Cruz Eric Denton	20 26	18 26	1608 2209	0	2	15 3	5 1	13 23	22 13	0	0	3 5	1
3	D	Nick Garcia	24	24	2151	0	2	0	0	23 27	16	0	0	8	0
10	M	Francisco Lima	14	13	1183	Ŏ	2	8	2	10	18	Õ	ĭ	2	Ŏ
4	D-F	James Riley	24	23	2055	0	2	7	4	24	15	1	0	6	2
1	GK	Dave Salzwedel	34	30	2847	0	2	0	0	2	5	0	0	1	0
2 22	D F	Dan Calichman Rodrigo Faria	16 4	16 3	1442 249	0	1	5 8	2 1	23 6	11 8	0	0	4 0	0
12	b	Adam Frye	3	0	117	0	i	0	Ó	5	2	0	0	1	Ö
3	D	Kevin Goldthwaite	3	2	147	Ō	1	Ĭ.	Ĭ.	3	2	Ō	3	1	1
14	F	Daniel Guzman	3	3	219	0	1	0	0	3	4	9	0	0	0
21	D	Jason Hernandez	28	28	2451	0	1	5	1	29	25	0	0	6	1
6 10	D M	Joey Martinez Travis Mulraine	15 15	13 7	995 622	0	1	1 5	0 1	20 22	6 10	0 1	0	2	0 1
21	F	Giovanni Savarese	4	4	303	Ö	i	11	4	2	4	5	Ö	Ō	Ó
17	D	Chris Aloisi	6	5	495	Ō	0	3	1	9	8	0	Ō	2	0
4	D	Rafael Amaya	7	0	97	0	0	1	0	1	2	0	2	0	0
13 15	F F	Devin Barclay	12	2	321 89	0	0	2	1 0	2	10 6	3	0	0	0
0	GK	Chris Carrieri Jon Conway	5 18	17	o9 1551	0	0	0	0	1	0	0	0	0	0
21	M	Tighe Dombrowski	4	0	44	Ŏ	Õ	Ŏ	Õ	Ö	Ŏ	Õ	Õ	Ŏ	Ŏ
5	D	Gabe Eastman	2	1	135	0	0	0	0	0	1	0	0	0	0
19	F	Ryan Edwards	1	0	8	0	0	0	0	0	0	0	0	0	0
7 22	M-F M	Justin Evans Carlos Farias	13 2	9 1	860 72	0	0	5 0	0	18 2	11 1	0	0	1	0
23	D	Vicente Figueroa	20	10	1005	0	0	15	2	20	14	2	2	4	1
9	F	Gavin Glinton	6	4	287	Ŏ	Õ	6	3	4	3	3	0	Ö	Ö
15	FWD	Luchi Gonzalez	8_	0	47	0	0	0	0	0_	3	0	0	0	0
22 18	М	Wes Hart	25	14	1358	0	0	1 3	0 1	25	10	1	0	3	0
4	F D	Ryshiem Henderson Tavt lanni	3 7	0 4	78 332	0	0	0	0	5 2	2 1	0	0	0	0
10	F	Pequero Jean Philippe	3	ĭ	122	Ö	Ö	2	Ö	Ō	2	Ö	Ö	Ö	Ö
1	GK	Andy Kirk	9	8	755	0	0	0	0	0	1	0	0	0	0
77	F	Jovan Kirovski	9	1,	154	0	0	1	0	7	0	2	0	1	0
1 15	GK F	David Kramer Roger Levesque	44 4	44 0	3866 55	0	0	1	1 0	1	5 1	0	0	0	0
1	GK	Tom Liner	22	22	1892	0	0	0	0	0	2	0	0	0	0
10	M	Alberto Montoya	1	1	59	Ŏ	Ō	Ö	Ō	Ĭ	3	Ō	Ō	Ō	0
4	M	Leighton O'Brien	4	0	62	0	0	0	0	1	0	0	0	0	0
20 18	D	Curt Onalfo	6 84	3 84	179 7640	0	0	0	0 1	5 1	1 13	0	0	1	0
27	GK M	Pat Onstad Danny O'Rourke	13	12	1050	0	0	4	2	35	16	0	0	3	0
5	M	Caleb Porter	4	1	72	Ŏ	Õ	Ö	0	6	2	Ŏ	Õ	2	ĭ
18	D	Jamil Roberts	1	0	16	0	0	0	0	0	0	0	0	0	0
14	М	Esmundo Rodriguez	10	1	263	0	0	1	0	13	4	5	3	2	0
8 32	F	Adam Smarte Davide Somma	3	1	104 47	0	0	0	0	4	3 1	0	0	1	0
6	M	Joe Vide	5	2	274	0	0	0	0	4	2	0	0	0	0
16	D	Tim Weaver	13	13	1170	0	0	2	2	18	13	1	0	3	0
29	M	Chris Wondolowski	2	0	5	0	0	0	0	1	0	0	0	1	0
		Own-goals received Team totals	336	336	30507	8 8	623	4230	1984	5181	4920	1083	1780	581	43
		Opponent totals	336	336	30507		554	4200	1904	5084		960	1770	627	41
		••													

INDIVIDUAL GOALKEEPING

UNF 18 1 0 1 1 1	POS GK GK GK GK GK GK	GOALKEEPER Pat Onstad Joe Cannon Jon Conway Dave Salzwedel Tom Liner David Kramer Andy Kirk	GP 84 131 18 34 22 44	GS 84 131 17 30 22 44 8	7640 11961 1551 2847 1892 3866 755	SHTS 406 748 101 198 137 255 56	306 558 71 125 89 162 34	GA 92 167 26 52 37 76 21	GAA 1.08 1.26 1.51 1.64 1.76 1.77 2.50	PG 7 15 2 3 2 4	PA 9 23 2 5 3 6 1	W 39 54 4 15 7 20 3	L 17 52 10 16 14 24	T 28 25 3 0 0 0 0 0 0 0 0 0 0 0 0 0 0 0 0 0 0	\$0 27 35 5 6 4 6 2
1	GK	Team totals Opponent totals	336 336	336 336	30507 30507	1901 1984	1345	471 499	1.39 1.47	34 25	49 32	142 138	138 142	56 56	84 74

QUAKES HISTORY

PENALTY KICK SUMMARY

Penalties For (32 total)	DATE 04/05/97	SHOOTER Peter Hattrup	KEEPER REDave Salzwede	E S MN IS 30
DATE SHOOTER 05/18/96 Paul Bravo	KEEPER RES MN Mark Dougherty G 65	04/12/97 05/09/97	Mauricio Cienfuegos Roberto Donadoni	Dave Salzwede Dave Salzwede	I WL 69
07/28/96 Eric Wynalda	Tony Meola G 39	05/22/97	Jaime Moreno Mauricio Cienfuegos	Tom Liner David Kramer	G 87 G 80
09/15/96 Eric Wynalda	David Kramer G 86	08/17/97 09/28/97	Paul Bravo	David Kramer	S 34
03/29/97 Eric Wynalda 04/26/97 Jeff Baicher	Mike Ammann G 65 Jeff Causey WL 81	04/25/98	Giovanni Savarese	David Kramer	G 66
05/22/97 Eric Wynalda	Mark Simpson G 77	06/03/98	Jaime Moreno	Andy Kirk	G 41
,		06/27/98	Mauricio Cienfuegos	David Kramer	S 64
03/28/98 Eric Wynalda	Marcus Hahnemann G 74	08/09/98	Diego Sonora	David Kramer	G 39
05/16/98 Ronald Cerritos	Jeff Cassar G 34				
07/25/98 Ronald Cerritos	Mike Ammann S 21	04/24/99	Mauricio Cienfuegos	Joe Cannon	S 75
		05/27/99	Wolde Harris	David Kramer	G 20
08/21/99 Ronald Cerritos	Walter Zenga G 14	07/04/99 07/31/99	Roy Lassiter Preki	Joe Cannon Joe Cannon	S 52 G 70
03/25/00 Ronald Cerritos	Mark Dougherty G 92+	08/07/99	Mauricio Cienfuegos	Joe Cannon	S 68
04/22/00 Ronald Cerritos	Matt Jordan G 10	09/01/99	Greg Vanney	Joe Cannon	G 71
04/29/00 Ronald Cerritos	Mark Simpson G 20	09/22/99	Henry Zambrano	Joe Cannon	S 44
08/02/00 Dario Brose	Mark Dougherty G 95+				
08/30/00 Dario Brose	Kevin Hartman G 89	04/26/00	Raul Diaz Arce	Joe Cannon	G 8
		06/17/00	Henry Gutierrez	Joe Cannon	G 45
05/23/01 Ronald Cerritos	Matt Jordan WR 36	07/01/00	Robert Warzycha	Joe Cannon	G 83
07/18/01 Ronald Cerritos	Mark Simpson G 56	08/26/00	Luis Hernandez	Jon Conway	G 75
08/04/01 Dwayne De Rosario		05/05/04	Laboration Transcript	1 0	0 00
08/08/01 Landon Donovan	Jeff Causey G 39	05/05/01 05/12/01	Johnny Torres Jaime Moreno	Joe Cannon Joe Cannon	S 89 G 52
OF/OC/O2 Page 5 Floating	Zaah Thamster C CO	03/12/01	Mamadou Diallo	Joe Cannon	G 71
05/26/02 Ronnie Ekelund 08/17/02 Ronnie Ekelund	Zach Thornton G 60 Nick Rimando G 17	08/08/01	Cate	Joe Cannon	G 44
09/21/02 Ronnie Ekelund	Kevin Hartman S 15	00/00/01	Odio	ooc oannon	0 11
03/21/02 Notifie Ekcluria	Neviii i iai tinan 0 13	05/04/02	Jeff Cunningham	Joe Cannon	G 43
04/26/03 Landon Donovan	Kevin Hartman G 54	05/11/02	Rodrigo Faria	Joe Cannon	G 50
07/26/03 Jeff Agoos	D.J. Countess G 90	06/01/02	Wolde Harris	Joe Cannon	S 46
		08/21/02	Jorge Rodriguez	Joe Cannon	G 43
04/03/04 Ronnie Ekelund	Nick Rimando G 19	08/24/02	Mark Chung	Jon Conway	G 93+
05/08/04 Ronnie Ekelund	Jonny Walker G 58	09/21/02	Carlos Ruiz	Joe Cannon	G 94+
07/07/04 Landon Donovan	Jeff Cassar S 95+	05/47/02	Drian MaDrida	Dat Ozatad	0 20
08/11/04 Ronnie Ekelund	Henry Ring G 76	05/17/03	Brian McBride	Pat Onstad	G 38
10/02/04 Ronnie Ekelund	Joe Cannon S 46+	05/08/04	Amado Guevara	Pat Onstad	G 64
04/02/05 Ronald Cerritos	Matt Reis G 21	06/19/04	Ante Razov	Pat Onstad	S 86
09/21/05 Dwayne De Rosario		07/10/04	Amado Guevara	Pat Onstad	G 93+
·					
10/25/08 Shea Salinas	Greg Sutton G 91+	04/23/05	Josh Wolff	Pat Onstad	S 60
		04/30/05	Jason Kreis	Pat Onstad	G 21 G 81
Penalties Against (49	total)		Wolde Harris Ramon Nunez	Pat Onstad Pat Onstad	G 58
		10/15/05	Landon Donovan	Pat Onstad	G 68
DATE SHOOTER	KEEPER RES MN	15, 16,00	_andon Donovan	. at Onotau	5 50
05/04/96 Geoff Aunger	Tom Liner G 86	04/27/08	Mike Magee	Joe Cannon	G 79
06/01/96 Brian McBride	Dave Salzwedel G 68	05/31/08	Javier Morales	Joe Cannon	S 3
07/20/96 Brian McBride 09/15/96 Eduardo Hurtado	Dave Salzwedel G 37 Tom Liner S 78	05/31/08	Dema Kovalenko	Joe Cannon	G 73
ODITION EURITO LITTER	IUIII 5 /8	07/19/08	Amado Guevara	Joe Cannon	S 69
		10/02/08	Kenny Cooper	Joe Cannon	G 89

OUR PASSION



is to support you everywhere.



NAPA AUTO PARTS



PURA CALIDAD

OPPONENTS

1996 SEASON IN REVIEW

Regular Season Record: 15-17, 35 Points Home: 10-7 Away: 5-10 Overall Record: 18-21

Date	Opponent	Score	Result	Attend.	W-L	Pts.
Apr. 6 Apr. 14 Apr. 21 Apr. 28	D.C. UNITED at Dallas KANSAS CITY at Los Angeles	1-0 0-0 (1-2) 2-2 (7-8) 1-2	W L L L	31,683 27,779 17,580 40,347	1-0 1-1 1-2 1-3	3 3 3
May 4 May 8 May 12 May 18 May 26 May 29	at New England COLORADO LOS ANGELES at Tampa Bay BAYER LEVERKUSEN (I) KANSAS CITY	2-1 3-1 1-2 2-3 3-4 2-1	W L L L W	16,334 12,972 31,728 12,047 10,389 10,299	2-3 3-3 3-4 3-5 4-5	6 9 9 9
Jun. 1 Jun. 6 Jun. 8 Jun. 12 Jun. 16 Jun. 23 Jun. 30	COLUMBUS at D.C. United at Dallas UNAM PUMAS (I) at MetroStars D.C. UNITED TAMPA BAY	2-2 (2-1) 1-3 1-4 2-1 1-0 2-1 4-0	W L W W W	16,077 5,845 25,187 11,955 18,404 14,088 19,380	5-5 5-6 5-7 6-7 7-7 8-7	13 13 13 16 16 16
Jul. 6 Jul. 17 Jul. 20 Jul. 24	NEW ENGLAND at Colorado at Columbus METROSTARS	1-1 (3-4) 2-1 4-3 0-1	L W W L	18,813 6,117 18,156 15,096	8-8 9-8 10-8 10-9	16 19 22 22
Jul. 28 Jul. 31	at MetroStars at New England	1-4 0-2	L L	21,212 12,871	10-10 10-11	22 22
Aug. 11 Aug. 15 Aug. 18 Aug. 22 Aug. 25	NEW ENGLAND at Kansas City at Columbus DALLAS COLORADO	6-1 1-4 0-2 0-0 (3-2) 1-0	W L W W	12,099 8,250 16,629 13,359 12,369	11-11 11-12 11-13 12-13 13-13	25 25 25 26 29
Sept. 1 Sept. 8 Sept. 11 Sept. 15 Sept. 18 Sept. 21 Sept. 26 Sept. 29	LOS ANGELES at Colorado DALLAS at Los Angeles TAMPA BAY KANSAS CITY LOS ANGELES # at Los Angeles #	1-1 (1-3) 3-1 2-2 (1-3) 2-4 1-1 (1-3) 0-0 (2-1) 1-0 0-2	L L L W L	26,184 8,990 10,894 14,179 13,091 18,594 17,209 27,833	13-14 14-14 14-15 14-16 14-17 15-17	29 32 32 32 32 32 35
Oct. 2 Oct. 30	at Los Angeles # at Quan Xing (I)	0-2 3-0	L W	30,231 35,000 (e)		
Nov. 5	at Beijing Guoan (I)	0-1	L	20,000 (e)		
	tional Exhibition up Playoffs ted					



STATISTICAL LEADERS

O IT THE PROPERTY OF
GoalsPaul Bravo13Eric Wynalda10Missael Espinosa10
Assists Eric Wynalda
Points Eric Wynalda
GW Goals Paul Bravo
Shots Eric Wynalda 68 Paul Bravo 58
Shots on Goal Eric Wynalda
Shootout Goals Eric Wynalda
AppearancesTim Martin32Paul Bravo31
Games Started Tim Martin
Minutes Played Tim Martin
Fouls Committed John Doyle
Fouls Committed John Doyle
John Doyle
John Doyle 59 Ben Iroha 54 Fouls Suffered Paul Bravo 69 Eric Wynalda 55

<u>GOALKEEPERS</u>
Appearances Tom Liner
Games Started Tom Liner
Saves Tom Liner
Goals-Against Average Dave Salzwedel

FINAL 1996 REGULAR SEASON INDIVIDUAL STATS

UNF 11	POS FWD	PLAYER Eric Wynalda	GP 27	GS 26	MIN 2326	G 10	A 13	PTS 33	SHT 68	SOG 38	FC 39	FS 55	OF 40	CK 107	C	E
9	MID	Paul Bravo	31	31	2654	13	5	31	58	29	36	69	30	2	2	Ŏ
7	FWD	Missael Espinoza	26	26	2310	10	5	25	54	30	33	49	35	23	5	1
3	DEF	John Doyle	30	30	2652	3	6	12	27	13	59	37	3	0	6	1
6	MID	Ben Iroha	29	24	2194	2	8	12	34	20	54	26	4	5	6	0
12	DEF	Troy Dayak	25	25	2232	2	3	/	20	8	27	16	3	0	3	0
8 23	MID MID	Jeff Baicher Jorge Rodas	30 29	28 17	2180 1773	3]	/	28 58	12 25	48 41	50 33	10 4	10 15	2	0
23 15	MID	Altimont Butler	29 14	4	411	2	0	<u>ا</u>	30 7	25	12	აა 2	4	15	/	0
21	MID	Eddie Lewis	25	13	1253	0	3	3	14	7	18	23	3	7	0	1
22	MID	Ramiro Corrales	11	5	461	1	1	3	4	Δ	9	5	ñ	ń	1	'n
	MID	Henry Gutierrez	7	4	360	i	i	3	6	3	6	6	Õ	Õ	i	Ô
5	DEF	Michael Emenalo	29	28	2534	Ò	2	2	14	8	53	32	3	Õ	13	Õ
15	MID	Victor Mella	5	5	426	Ō	2	2	8	3	5	7	Ĭ	8	0	Ō
26	MID	Paul Holocher	4	2	205	1	0	2	2	2	3	1	1	0	0	0
17	DEF	Tim Martin	32	32	2871	1	0	2	10	3	26	40	0	0	2	0
1	GK	Dave Salzwedel	14	12	1168	0	1	1	0	0	1	1	0	0	0	0
1	GK	Tom Liner	20	20	1712	0	0	0	0	0	0	2	0	0	0	0
		Oscar Draguicevich	19				0	0	4	0	37	26	0	1	5	1
			6				0	0	0	0	2	1	0	0	0	0
			/				0	0	1	0	1	2	0	2	0	0
18	FWD		n	3	U			154	420	340	[545	7 70E	∠ 127	100		4
			S													4
5 19 4 18	DEF MID DEF FWD	Oscar Draguicevich Tayt lanni Rafael Amaya Rysehiem Hendersc TOTALS OPPONENT TOTAL	19 6 7 on	17 3 0 3	1416 287 97 0	0 0 0 78 50 50	0 0 0 0 54 53	0 0 0 0 154 153	4 0 1 0 420 459	0 0 0 3 210 198	37 2 1 1 515 490	26 1 2 5 485 512	0 0 0 2 137 50	1 0 2 0 180 168	5 0 0 59 56	1 0 0 0 4 4

GAME-WINNING GOALS: Paul Bravo 4, Eric Wynalda 3, Missael Espinoza 3, Jeff Baicher 2

GAME-WINNING ASSISTS: Ben Iroha 3, Eric Wynalda 2, Michael Emenalo 2, Troy Dayak 2, Jorge Rodas 1, Victor Mella 1, Missael Espinoza 1, John Doyle 1, Jeff Baicher 1

PENALTY KICK GOALS/ATTEMPTS: Eric Wynalda 2-2, Paul Bravo 1-1

INDIVIDUAL GOALKEEPING

																SHO
UNF	GOALKEEPER	GP	MIN	SHTS	SVS	C/P	GA	GAA	PG	PA	SG	SA	W	L	SO	REC
1	Dave Salzwedel	14	1168	80	53	51	17	1.31	2	2	9	21	9	4	4	2-2
1	Tom Liner	20	1712	119	75	63	33	1.73	1	2	18	35	7	12	4	1-4
	TOTALS	34	2880	199	128	114	50	1.56	3	4	27	56	16	16	8	3-6

COACHES

SHO COACH **W** 15 RECORD Laurie Calloway .469

Home Attendance (MLS Regular Season Games Only): 275,712 (16 games) Home Average (ML'S Regular Season Games Only): 17,232

SEASON HIGHLIGHTS

12/7/95 — Laurie Calloway named first head coach of San Jose and John Doyle and Michael Emenalo (Nigeria) are allocated to San Jose as first players in club history

2/17 — San Jose makes first trade in MLS history trading Rhett Harty and a draft pick for Troy "The Beast" Dayak.

4/6 — San Jose defeats D.C. United in MLS' Inaugural Game 1-0 on a goal by Eric Wynalda before a crowd of 31,683, at the

time a record attendance for a sporting event in San Jose.
5/12 — Match between San Jose and Los Angeles Galaxy attracts record crowd of 31,728, an attendance that still stands as the largest in team history and the largest for a sporting event in San Jose.

8/11 — Set team record with six goals against New England at Spartan Stadium for 6-1 victory.

9/26 — San Jose defeats L.A., 1-0, in first-ever MLS playoff match at Spartan Stadium on a goal by Tayt lanni.

MLS ALL-STARS

D John Doyle F Paul Bravo F Eric Wynalda

SEASON END AWARDS

Local	
Defender of the Year	John Dovle
Budweiser Scoring Champion	Eric Wynalda
Honda Most Valuable Player	

N	a	ti	0	na	3

Hational	
Best XI	John Dovle
Defender of the Year	
MLS Operations Executive of the Year	
MEG oporations Excount of the roun	Otor Dilagirator

OPPONENTS

1997 SEASON IN REVIEW

Regular Season Record: 12-20, 30 Points Home: 6-9 Away: 6-11 Overall Record: 14-22-2

Date	Opponent	Score	Result	Attend.	W-L	Pts.
Mar. 22 Mar. 29	METROSTARS at Kansas City	0-0 (4-3) 2-2 (3-4)	W L	23,501 10,198	1-0 1-1	1
Apr. 5 Apr. 12 Apr. 19 Apr. 26	at Dallas LOS ANGELES at Columbus at D.C. United	1-2 4-1 1-1 (1-2) 2-2 (2-0)	L W L W	6,195 17,628 18,358 24,775	1-2 2-2 2-3 3-3	1 4 4 5
May 3 May 9 May 13 May 16 May 18 May 22	columbus at MetroStars ASTON VILLA (I) NEW ENGLAND at Los Angeles at D.C. United	1-3 1-0 1-1 1-1 (0-3) 1-1 (2-3) 1-3	L W T L L	14,295 14,724 13,522 10,532 10,333 12,214	3-4 4-4 4-5 4-6 4-7	5 8 8 8
Jun. 1 Jun. 4 Jun. 8 Jun. 15 Jun. 21 Jun. 28	D.C. UNITED at Seattle Sounders* KANSAS CITY at Kansas City at Tampa Bay DALLAS	2-3 0-0 (1-2) 2-3 3-1 1-3 3-1	L L W L W	14,071 6,601 11,629 7,431 9,462 11,941	4-8 4-9 5-9 5-10 6-10	8 8 11 11 14
Jul. 4 Jul. 6 Jul. 13 Jul. 18 Jul. 20 Jul. 25 Jul. 27	at Colorado NEW ENGLAND TAMPA BAY at Dallas at Tampa Bay COLORADO at Central Coast Roadrunners	1-3 3-2 2-2 (3-5) 1-3 1-3 1-2 % 5-2	L W L L L	36,252 11,753 12,771 7,371 8,781 11,003 7,112	6-11 7-11 7-12 7-13 7-14 7-15	14 17 17 17 17 17
Aug. 3 Aug. 9 Aug. 17 Aug. 20 Aug. 24 Aug. 29	at New England COLUMBUS at Los Angeles S.F. BAY SEALS % KANSAS CITY at MetroStars	5-1 1-1 (4-3) 3-2 1-2 2-2 (1-2) 0-3	W W U L L	22,673 11,799 22,621 4,327 13,605 14,511	8-15 9-15 10-15 10-16 10-17	20 21 24 24 24
Sept. 6 Sept. 11 Sept. 17 Sept. 21 Sept. 24 Sept. 28	METROSTARS DALLAS at Colorado LOS ANGELES at California Jaguars* COLORADO	4-0 0-1 2-1 2-3 3-1 1-3	W L W L	14,020 7,955 6,955 20,117 5,140 10,926	11-17 11-18 12-18 12-19 12-20	27 27 30 30 30
(I) Nov. 7	ATLAS	1-1	T	11,533		
(I) Interna	tional Exhibition					

(I) International Exhibition A-League/USISL Exhibition U.S. Open Cup



STATISTICAL LEADERS

• STATISTICAL LEADERS
Goals Goals Goals Goals Ronald Cerritos 12 Baicher/Lozzano 10 Assists Eddie Lewis 14 Eric Wynalda 11 Points 34 Ronald Cerritos 34 Lawrence Lozzano 30 GW Goals 2 Lawrence Lozzano 2 Shots 32 Jeff Baicher 74 Lawrence Lozzano 36 Shots on Goal 36 Jeff Baicher 36 Shotout Goals 36 Jeff Baicher 4 Shawn Medved 4 Appearances 32 Jeff Baicher 32 Shawn Medved 31 Games Started 31 Tim Martin 2,422 John Doyle 2,376 Fouls Committed 30 John Doyle 51 Michael Emenalo 43 Fouls Committed
Assists Eddie Lewis14 Eric Wynalda11
Points Ronald Cerritos
GW Goals Lawrence Lozzanno
Shots Jeff Baicher
Shots on Goal Jeff Baicher
Shootout Goals Jeff Baicher
Appearances Jeff Baicher
Games Started Tim Martin
Minutes Played Tim Martin
Fouls Committed John Doyle51 Michael Emenalo43
Fouls Suffered Lawrence Lozzano58 Jeff Baicher54

• 10.1	
Corner Kicks	
Eddie Lewis 60)
Eric Wynalda29)

GOALKEEPERS

Appearances Dave Salzwedel
Games Started Dave Salzwedel
Saves Dave Salzwedel
Goals-Against Average David Kramer

FINAL 1997 REGULAR SEASON INDIVIDUAL STATS

UNF 20 9 8 11 21 13 10 7 12 15 3 5 17 19 6 5 1	POS FWD MID MID MID MID MID DEF DEF DEF GK DEF GK MD GK MD	PLAYER Ronald Cerritos Lawrence Lozzano Jeff Baicher Eric Wynalda Eddie Lewis Shawn Medved Christopher Sullivan Dominic Kinnear Troy Dayak Istvan Urbanyi John Doyle Michael Emenalo Tim Martin Zico Amold Cruz Oscar Draguicevich Dave Salzwedel Daniel Guzman Ramiro Corrales David Kramer Ben Iroha	GP 22 29 32 14 28 21 23 27 27 28 7 20 13 14 12 4	22 23 20 9 26 15 8 24 21 19 27 26 28 3 18 10 18 3 11 12 3	MIN 1847 2096 2031 923 1591 1017 1939 1555 2376 2283 2422 257 1608 890 1679 219 1033 1021 287	G 12 10 10 5 2 4 2 2 3 3 1 2 1 0 0 0 0 0 0 0 0 0 0 0 0 0 0 0 0 0	A 10 10 2 11 14 4 6 4 2 3 1 2 1 1 1 1 0 0 0 0 0	PTS 34 30 22 21 18 12 10 8 8 5 5 4 3 3 2 1 1 1 0 0 0 0 0	SHT 40 65 74 28 35 30 17 17 18 22 21 10 7 4 15 6 0 0 10 1 3 9	SOG 21 36 36 31 4 21 15 8 6 9 9 12 4 2 3 6 0 0 0 4 1 0 0	FC 15 39 37 8 37 18 16 39 28 28 25 13 18 1 3 21 0 11 0	28 58 54 19 39 15 25 25 25 20 14 22 12 4 4 13 0	OF 34 40 19 10 17 3 1 1 2 0 0 0 0 9 0 0 0	CK 50 244 299 600 2 3 211 0 0 0 6 0 0 0 0 2 0 2 0 2 0 0 2 0 2 0 0 0 0	C 0242000133882033102000	E000011000100001000000	CP 0008400400488816008844004000
1	FWD	Daniel Guzman	3	3	219	Ö	1	1	0	0	3	4	9	0	0	0	0
24	GK	David Kramer		12	1021	•	0	0	1	1	0	0	0	0	0	0	0
6			4	3		0	0	0	3	0	11	0	0	2	0	0	0
1	GK_	Tom Liner	2	2	180	0	0	0	0	0	0	0	0	0	0	0	0
4	DEF	Curt Onalfo	6	3	179	0	0	0	0	0	5	1	0	0	1	0	4
19	MID	Tayt lanni	1	1	45	0	0	0	0	0	0	0	0	0	0	0	0
14	MID	Esmundo Rodriguez TOTALS	. 1	0	5	55	7 8	1 88	423	2 07	458	4 63	1 44	172	43	4	7 6
		OPPONENT TOTAL	S			59	73	191	418	205	463	457	115	163	54	3	, 0

GAME-WINNING GOALS: Lawrence Lozzano 3, Ronald Cerritos 2, Eric Wynalda 1, Christopher Sullivan 1, John Doyle 1, Jeff Baicher 1

GAME-WINNING ASSISTS: Lawrence Lozzano 3, Eddie Lewis 3, Eric Wynalda 2, Ronald Cerritos 2, Shawn Medved 1, Dominic Kinnear 1

PENALTY KICK GOALS/ATTEMPTS: Eric Wynalda 2-2, Jeff Baicher 0-1

INDIVIDUAL GOALKEEPING

																SHO	
UNF	GOALKEEPER	GP	MIN	SHTS	SVS	C/P	GA	GAA	PG	PA	SG	SA	W	L	SO	REC	
1	Dave Salzwedek	20	1679	118	72	54	35	1.88	1	3	17	34	7	11	2	2-4	
1	Tom Liner	2	180	19	14	8	4	2.00	1	1	3	4	0	2	0	0-1	
24	David Kramer	12	1021	68	45	50	20	1.76	1	2	5	14	5	7	1	1-1	
	TOTALS	34	2880	205	131	112	59	1.84	3	6	25	52	12	20	3	3-6	

COACHES

COACH	W	L	PCT.	PTS.	SHO RECORD
Brian Quinn	7	10	.412	19	1-2
Laurie Calloway	5	10	.333	11	2-4

Home Attendance (MLS Regular Season Games Only): 217,546 (16 games) Home Average (MLS Regular Season Games Only): 13,597

SEASON HIGHLIGHTS

4/12 — Ronald Cerritos makes MLS debut and scores goal against Los Angeles at home.

6/15-8/24 — Cerritos has 11-game point scoring streak, setting the San Jose club record and MLS record.

7/ 27 — Team made first-ever appearance in U.S. Open Cup, defeating Central Coast Roadrunners 5-2 in San Luis Obispo.

7/ 27-8/17 — Quakes have four-game winning streak that includes one U.S. Open Cup win and three MLS wins, defeating Central Coast (Open Cup), New England, Columbus and Los Angeles.

- For second straight season, San Jose had three players score 10-plus goals Ronald Cerritos (12), Lawrence Lozzano (10) and Jeff Baicher (10)

MLS ALL-STARS

D John Doyle

F Ronald Cerritos

PLAYERS OF THE WEEK

Dave Salzwedel, Eric Wynalda

SEA	SON	END	AWA	RDS

Local	
Defender of the Year	Arnold Cruz
Budweiser Scoring Champion	Ronald Cerritos
Honda Most Valuable Player	
Geneva McAlavey Award	

Na	tional	

1998 SEASON IN REVIEW

Regular Season Record: 13-19, 33 Points Home: 7-8 Away: 6-11 Overall Record: 17-22-1							
Date	Opponent	Score	Result				
Mar. 21 Mar. 28	at Los Angeles COLORADO ^	3-3 (1-3) 2-2 (3-4)	L L				

Date	Opponent	Score	Result	Attend.	W-L	Pts.
Mar. 21 Mar. 28	at Los Angeles COLORADO ^	3-3 (1-3) 2-2 (3-4)	L L	36,281 15,028	0-1 0-2	0 0
Apr. 5 Apr. 11 Apr. 18 Apr. 25 Apr. 29	DALLAS ^ CHICAGO ^ at Dallas at MetroStars at D.C. United	1-1 (2-3) 1-0 2-1 3-4 1-3	L W W L L	10,089 9,937 12,936 17,380 9,755	0-3 1-3 2-3 2-4 2-5	0 3 6 6 6
May 3 May 5 May 9 May 16 May 23 May 25 May 30	NEW ENGLAND vs. Chivas (I) (at Portland, Ore, at Colorado MIAMI at Kansas City at Central Coast Roadrunners at Columbus	3-2 2-0 1-0	L W W W W L	13,563 10,093 11,543 23,861 10,333 2,315 10,892	2-6 3-6 4-6 5-6 5-7	6 9 12 15 15
Jun. 3 Jun. 6 Jun. 11 Jun. 14 Jun. 27 Jun. 30	D.C. UNITED at Colorado at Chicago at Vancouver * LOS ANGELES at S.F. Bay Seals *	0-4 0-2 2-5 3-1 1-2 3-0	L L W L	10,191 18,473 7,598 1,200 (e) 22,694 1,492	5-8 5-9 5-10 5-11	15 15 15 15
Jul. 3 Jul. 7 Jul. 10 Jul. 15 Jul. 18 Jul. 22 Jul. 25 Jul. 29	COLUMBUS at El Paso % MORELIA (I) at Miami TAMPA BAY CHICAGO % (AT DALLAS) KANSAS CITY CHICAGO	1-1 (4-2) 2-0 2-3 2-2 (2-3) 0-1 1-1 (3-4) 1-1 (3-0) 3-0	L	10,326 3,175 14,832 8,078 10,136 3,812 10,182 12,299	6-11 6-12 6-13 7-13 8-13	16 16 16 17 20
Aug. 5 Aug. 9 Aug. 15 Aug. 22 Aug. 29	at New England METROSTARS at Chicago DALLAS COLORADO	0-3 5-1 1-2 1-1 (2-0) 1-3	L W L W L	14,163 9,102 16,610 11,706 15,101	8-14 9-14 9-15 10-15 10-16	20 23 23 24 24
Sept. 3 Sept. 5 Sept. 13 Sept. 16 Sept. 20 Sept. 27	at Tampa Bay at Kansas City at Dallas LOS ANGELES at Los Angeles KANSAS CITY	1-2 1-5 3-1 0-0 (3-4) 1-0 2-0	L W L W W	5,880 6,755 10,325 15,893 11,123 18,362	10-17 10-18 11-18 11-19 12-19 13-19	24 24 27 27 30 33

(I)	International Exhibition
* '	A-League/USISL Exhibition
%	U.S. Open Cup

TOLUCA (I)

Played at Stanford Stadium (e) Estimated

Nov. 18



0-2

15,431

STATISTICAL LEADERS

:	STATISTICAL LEADERS
• • • • • • • • • • • • • • • • • • • •	Goals Ronald Cerritos13 Eric Wynalda6
•	Assists Ronald Cerritos
	Points Ronald Cerritos
	GW Goals Ronald Cerritos
•	Shots Ronald Cerritos
•	Shots on Goal Ronald Cerritos
•	Shootout Goals Eddie Lewis
	Appearances Eddie Lewis 32 Ronald Cerritos 31 Victor Mella 31
	Games Started Eddie Lewis
	Minutes Played Eddie Lewis
•	Fouls Committed Martin Vasquez
•	Fouls Suffered Eddie Lewis
	Cautions

Martin Vasquez
 Corner Kicks Eric Wynalda

GOALKEEPERS

Appearances David KramerAndy Kirk	24 9
Games Started David Kramer Andy Kirk	
Saves David Kramer Andy Kirk	82 34
Goals-Against Avg. David Kramer Andy Kirk	1.65 2.50

FINAL 1998 REGULAR SEASON INDIVIDUAL STATS

UNF 20	POS FWD	PLAYER Ronald Cerritos	GP 31	GS 30	MIN 2702	G 13	A 12	PTS 38	SHT 87	SOG 50	FC 14	FS 38	OF 41	CK 5	C	E CP 0 13
22	FWD	Eric Wynalda	16	16	1424	6	5	17	60	31	17	26	18	68	2	0 8
15	MID	Victor Mella	31	25	2350	4	6	14	44	16	36	63	10	56	4	0 17
17	MID	Braeden Cloutier	30	25	2078	3	5	11	44	21	53	30	3	0	1	0 4
23	MID	Jeff Baicher	20	15	1099	4	3	11	20	11	33	36	11	3	3	0 13
21	MID	Eddie Lewis	32	32	2835	3	4	10	52	23	29	63	8	60	3	0 13
10	FWD	Francisco Uribe	12	8	734	2	5	9	20	5	9	12	9	0	3	0 10
23	FWD	Lawerence Lozzano		6	605	4	1	9	13	8	18	19	12	0	1	0 4
5	DEF	Oscar Draguicevich	13	7	774	4	1	9	9	5	12	7	0	0	5	0 23
6	MID	Martin Vasquez	28	24	2076	0	7	7	14	4	55	25	1	1	6	0 27
24	DEF	Wade Barrett	26	22	1921	2	2	6	12	6	31	20	0	0	2	1 8
4	DEF	Richard Gough	19	19	1609	2	1	5	12	8	28	11	0	0	1	0 4
3	DEF	John Doyle	28	27	2431	1	2	4	23	13	46	31	3	0	6	0 26
13	MID	Shawn Medved	19	12	1059	0	3	3	7	1	26	13	0	1	3	0 13
19	FWD	Brian Sebapole	12	0	238	0	3	3	3	2	3	6	0	0	0	0 0
19	DEF	Troy Dayak	11	7	607	0	1	1	2	2	11	4	0	0	0	0 0
13	MID	Vicente Figueroa	20	10	1005	0	0	0	15	2	20	14	2	2	4	1 16
16	DEF	Tim Weaver	12	12	1080	0	0	0	2	2	17	13	1	0	3	0 13
15	FWD	Harut Karapetyan	5	1	123	0	0	0	2	1	4	0	0	0	0	0 0
7	MID	Esmundo Rodriguez		0	52	0	0	0	1	0	2	0	0	0	1	0 3
1	GK	David Kramer	24	24	2125	0	0	0	0	0	1	5	0	0	0	0 0
8	DEF	Tim Martin	23	21	1847	0	0	0	0	0	13	28	0	0	0	0 0
22	GK	Andy Kirk	9	8	755	0	0	0	0	0	0	1	0	0	0	0 0
10	MID	Alberto Montoya	1	1	59	0	0	0	0	0	1	3	0	0	0	0 0
		TOTALS	_			48	61	157	442	211	479	468	119	196		2 215
		OPPONENT TOTAL	.S			60	85	205	407	188	498	455	101	181	53	7

GAME-WINNING GOALS: Ronald Cerritos 5, Braeden Cloutier 3, Lawrence Lozzano 1, Oscar Draguicevich 1 GAME-WINNING ASSISTS: Francisco Uribe 2, Ronald Cerritos 2, Jeff Baicher 2, Martin Vasquez 1, Brian Sebapole 1, Victor Mella 1, Richard Gough 1, Oscar Draguicevich 1, John Doyle 1
PENALTY KICK GOALS/ATTEMPTS: Ronald Cerritos 1-2, Eric Wynalda 1-1

INDIVIDUAL GOALKEEPING

																	OT
UNF	GOALKEEPER	GP	MIN	SHTS	SVS	C/P	GA	GAA	PG	PA	SG	SA	W	L	Т	SO	REC
1	*David Kramer	24	2125	132	82	66							10	14	0	5	3-5-0
22	*Andy Kirk	9	755	56	34	17	21	2.50	1	1	0	0	3	5	0	2	0-0-0
	TOTÁLS	33	2880	188	116	83	60	1.88	3	4	19	37	13	19	0	7	3-5-0

COACHES

OT COACH Т PCT. PTS. RECORD .406 Brian Quinn 33 3-5-0

Home Attendance (MLS Regular Season Games Only): 218,450 (16 games) Home Average (MLS Regular Games Only): 13,653

SEASON HIGHLIGHTS

5/16 — San Jose attracted a season-high crowd of 23,861 for game against Miami Fusion, a 2-0 victory. Ronald Cerritos netted both goals.

Ronald Cerritos finished ninth in MLS scoring race with 13 goals and 12 assists for 38 points. He finished eighth in MLS in

- Forward Eric Wynalda left for a month in May and June to play in the World Cup in France. Wynalda appeared in two games, starting against Germany and coming on as a sub against Yugoslavia.

— Cerritos scored a point in seven straight games from Aug. 9-Sept 13.

Goalkeeper David Kramer put together a 341-minute scoreless streak from Sept. 13-27, his longest of the season. 11/18 — MLS and Clash announce that Kraft Group Sports will take over operation of the team.

MLS ALL-STARS

D Richard Gough

Season End Awards

Local

Defender of the Year — Richard Gough Budweiser Scoring Champion — Ronald Cerritos Honda Most Valuable Player — Ronald Cerritos Geneva McAlavey Award — Wade Barrett Fit Player Award — Eddie Lewis

MLS Trainer of the Year — Bruce Morgan


OPPONENTS

1999 SEASON IN REVIEW

Regular Season Record: 19-13, 37 Points Home: 13-4 Away: 6-9 Overall Record: 20-14

• • • • • • • • • • • • • • • • • • • •						
Date	Opponent	Score	Result	Attend.	W-L	Pts.
Mar. 20 Mar. 27	CHICAGO COLORADO	1-3 2-2 (4-3)	L W	15,238 8,841		0 1
Apr. 3 Apr. 10 Apr. 17 Apr. 24 Apr. 30	LOS ANGELES at Kansas City at D.C. United at Los Angeles DALLAS	1-1 (4-2) 1-1 (2-0) 1-1 (4-2) 0-1 1-1 (3-2)	W W L W	12,017 4,815 35,167 16,700 10,071	2-1 3-1 4-1 4-2 5-2	2 3 4 4 5
May 9 May 15 May 22 May 27	columbus at Dallas DALLAS at Colorado	1-2 1-2 1-1 (3-1) 2-4	L W L	9,931 16,372 12,133 4,746	5-3 5-4 6-4 6-5	5 6 6
Jun. 3 Jun. 7 Jun. 12 Jun. 19 Jun. 26 Jun. 30	COLORADO at Seattle Sounders* TAMPA BAY at Chicago at Miami COLUMBUS	4-3 0-0 (3-1) 1-1 (1-0) 0-2 2-1 3-3 (1-2)	W L W	6,824 2,002 14,472 13,141 7,287 15,397		9 10 10 13 13
Jul. 4 Jul. 8 Jul. 23 Jul. 31	D.C. UNITED ^A at Tampa Bay at Chicago at Kansas City	1-1 (3-2) 1-2 2-2 (2-0) 2-2 (1-2)	W L W L	73,123 8,455 8,329 9,014	10-7 10-8 11-8 11-9	14 14 15 15
Aug. 7 Aug. 12 Aug. 21 Aug. 25 Aug. 28	LOS ANGELES at New England NEW ENGLAND UNAM PUMAS (I) METROSTARS	1-4 2-1 2-1 2-3 1-1 (4-3)	L W L W	15,646 13,427 10,112 10,667 9,492	11-10 12-10 13-10 14-10	15 18 21 22
Sept. 1 Sept. 4 Sept. 11 Sept. 19 Sept. 22 Sept. 26	at Los Angeles KANSAS CITY at Dallas MIAMI at MetroStars CHICAGO	1-3 2-0 0-1 6-1 2-1 2-0	L W L W W	8,662 9,296 15,584 13,067 7,215 11,124	14-11 15-11 15-12 16-12 17-12 18-12	22 25 25 28 31 34
Oct. 1 Oct. 6	at Colorado KANSAS CITY	0-0 (0-3) 1-0	W W	11,100 7,961	18-13 19-13	34 37
(I) Interna	tional Exhibition					

International Exhibition A-League/USISL Exhibition Played at Stanford Stadium



STATISTICAL LEADERS
Goals Ronald Cerritos
Assists 14 Eddie Lewis 14 Jeff Baicher 9 Ronald Cerritos 9
Points Ronald Cerritos
GW Goals 3 with 2
Shots Ronald Cerritos
Shots on Goal Ronald Cerritos
Shootout GoalsRonald Cerritos9Jamie Clark5Eddie Lewis5
Appearances Richard Mulrooney
Games Started Wade Barrett
Minutes Played Wade Barrett
Fouls Committed Wade Barrett
Fouls Suffered Eddie Lewis
Cautions Mauricio Wright 8 Jamie Clark 7

:	<u>GOALKEEPERS</u>
•	Corner Kicks Eddie Lewis
•	Jamie Clark 7

• • • • • •	Appearances Joe Cannon David Kramer	-
:	Games Started Joe Cannon	

Games Started Joe Cannon David Kramer	
Saves Joe Cannon David Kramer	

Goals-Against Average	•
Joe Cannon	1.3
David Kramer	2 1

1999 SEASON IN REVIEW

FINAL 1999 REGULAR SEASON INDIVIDUAL STATS

UNF 20 21 22 23 27 27 24 22 29 17 3 8 23 6 9 17 266 13 6 1 4 4 1 6 22 13	POS FWD MID FWD MID DEF MID DEF MID DEF MID DEF MID DEF MID DEF MID MID DEF MID MID MID MID MID MID MID MID MID MID	PLAYER * Ronald Cerritos Eddie Lewis * Jeff Baicher * Raul Diaz Arce Dario Brose Wade Barrett Alejandro Sequeira * Mauricio Wright * Braeden Cloutier John Doyle Richard Mulrooney Mauricio Solis Jamie Clark Scott Bower Jimmy Conrad * Jair Ryan Tinsley Joey Martinez Joe Cannon * Adam Frye * David Kramer Tim Weaver Carlos Farias * Caleb Porter	GP 31 29 20 18 27 31 4 27 26 27 32 12 26 17 17 3 10 15 24 3 8 1 2 4	GS 30 29 20 16 12 27 18 25 12 22 6 1 13 24 0 8 1 1 1 1	MIN 2721 12546 1602 1416 1288 2790 956 2430 1576 2150 639 925 2338 1002 1894 649 92 160 117 720 90 72 72 72 72 72 72 72 72 72 72 72 72 72	G 15 4 3 4 4 1 3 3 1 1 1 1 2 2 0 0 0 0 0 0 0 0 0 0 0 0 0 0	A 9 14 9 2 2 8 8 2 2 4 4 4 3 0 0 0 3 1 1 1 0 0 0 0 0 0 0 0 0 0 0 0	PTS 39 22 15 10 10 10 8 8 6 6 6 5 5 4 4 4 3 3 3 2 2 1 1 1 0 0 0 0 0 0 0 0 0 0 0 0 0 0 0	SHT 73 55 29 42 36 20 16 18 11 17 5 9 3 1 1 1 0 0 0 0 0 0 0 0 0 0 0 0 0 0 0 0	SOG 45 25 18 13 6 10 9 6 8 5 5 3 4 2 2 1 1 0 0 0 0 0 0 0 0 0 0 0 0 0 0 0 0	FC 23 35 42 26 12 60 19 50 41 47 27 16 36 4 16 0 10 20 0 5 0 1 2 6	FS 34 48 48 13 24 48 17 45 12 640 17 19 4 11 2 7 6 1 2 0 0 1 2 2	OF 35 9 4 10 3 1 8 2 0 2 3 2 1 1 0 0 0 0 0 0 0 0 0 0 0 0 0 0 0 0 0	071 32 028 00 00 00 00 00 00 00 00 00 00 00 00 00	C 2 4 5 1 0 5 1 8 6 1 5 2 7 1 4 0 2 2 0 1 0 0 0 2	E CP 0 7 0 121 0 3 0 0 23 0 0 33 1 25 0 19 0 0 17 0 0 8 0 0 4 0 17 0 0 8 0 0 4 0 0 0 17
	DEF	Tim Weaver	1	1	90	0	0	0	0	0	1	0	0	0	Ō	
			Δ	1		0	0	0	0	0	6	2	0	n		1 8
21	MID	Leighton O'Brien	4	Ó	62	0	Ô	Ô	Ô	Õ	1	0	0	Ô	Ō	0 0
7	MID	* Esmundo Rodriguez		Ŏ	15	Ŏ	Ŏ	Ŏ	Ŏ	Ŏ	1	Ŏ	Ŏ	Ŏ	Ŏ	ŏŏ
		Own-goals received TOTALS				1 48	67	161	371	176	500	411	82	138	59	3 239
		OPPONENT TOTAL	S			40 49	59	157	399	185	427	479	80	181	52	5 239 5

GAME-WINNING GOALS: Alejandro Sequeira 2, Ronald Cerritos 2, Dario Brose 2, Mauricio Wright 1, Mauricio Solis 1, Raul Diaz Arce 1

GAME-WINNING ASSISTS: Eddie Lewis 5, Ronald Cerritos 3, Braeden Cloutier 2, Jeff Baicher 2, Alejandro Sequeira 1, Adam Frye 1, John Doyle 1, Dario Brose 1, Scott Bower 1, Wade Barrett 1

PENALTY KICK GOALS/ATTEMPTS: Ronald Cerritos 1-1

INDIVIDUAL GOALKEEPING

																	OT
UNF	GOALKEEPER	GP	MIN	SHTS	SVS	C/P	GA	GAA	PG	PA	SG	SA	W	L	Т	SO	REC
1	Joe Cannon	24	2160	129	95	76	32	1.33	2	6	16	43	14	10	0	4	6-3-0
1	* David Kramer	8	720	55	35	19	17	2.13	1	1	6	18	5	3	0	0	4-0-0
	TOTALS	32	2880	184	130	95	49	1.53	3	7	22	61	19	13	0	4	10-3-0

COACHES

					01
W	L	Т	PCT.	PTS.	RECORD
15	12	0	.556	25	10-2-0
2	0	0	1.000	6	0-0-0
2	1	0	.667	6	0-1-0
				15 12 0 .556 2 0 0 1.000	15 12 0 .556 25 2 0 0 1.000 6

Home Attendance (MLS Regular Season Games Only): 239,950 (16 games) Home Average (MLS Regular Season Games Only): 14,959

SEASON HIGHLIGHTS

7/17 — Mauricio Wright scored the winning goal in the MLS All-Star Game in the 84th minute on assist from teammate Ronald Cerritos at Qualcomm Stadium in San Diego. Cerritos provided an insurance goal in the 89th minute to account for the 6-4 final scoreline. 9/4 — Ronald Cerritos bicycle kicks an assist to Alejandro Sequeira for the game-winning goal against Kansas City at Spartan Stadium. The play later won Nickelodeon Play of the Year in MLS.

9/19 — Team scored four goals in 16 minutes, en route to defeating Miami 6-1. Cerritos scored two goals and had an assist in the game for five points, equaling the club-record for points in a game at the time.

9/22 — Ronald Cerritos breaks his own club record for goals in a season with his 14th against the MetroStars. He finished the season with 15.

MLS ALL-STARS

F Ronald Cerritos D Mauricio Wright M Eddie Lewis

PLAYERS OF THE WEEK

Eddie Lewis

PLAYERS OF THE MONTH

Ronald Cerritos (September)

SEASON END AWARDS

Local

Defensive Player of the Year — Mauricio Wright Budweiser Scoring Champion — Ronald Cerritos Honda Most Valuable Player — Ronald Cerritos Geneva McAlavey Award — Wade Barrett

National

MLS Best XI - Eddie Lewis Nickelodeon Play of the Year — Ronald Cerritos

136

Regular Season Record: 7-17-8, 29 Points Home: 5-5-5 Overall Record: 9-18-9

2000 SEASON IN REVIEW

Overallite	coru. 5-10-5					
Date	Opponent	Score	Result	Attend.	W-L-T	Pts.
Mar. 25	at Columbus	1-2 (OT)	L	16,095	0-1-0	0
Apr. 1 Apr. 8 Apr. 15 Apr. 22 Apr. 26 Apr. 29	at Miami METROSTARS at Kansas City DALLAS at Tampa Bay D.C. UNITED	0-0 (OT) 2-0 0-2 5-0 0-4 2-2 (OT)	W L W L	6,237 20,824 7,380 8,871 5,510 13,717	1-1-1 1-2-1 2-2-1 2-3-1	1 4 7 7 8
May 6 May 13 May 17 May 20 May 27	at New England at Chicago LOS ANGELES at Kansas City at Los Angeles	1-2 1-4 0-0 (OT) 0-2 1-1 (OT)	L T L T	14,489 11,467 12,692 17,272 17,831	2-4-2 2-5-2 2-5-3 2-6-3 2-6-4	8 9 9
Jun. 3 Jun. 10 Jun. 14 Jun. 17 Jun. 21 Jun. 24 Jun. 28	COLORADO at New England at Stanislaus United % MIAMI NEW ENGLAND CHICAGO at MetroStars	4-2 0-3 5-0 3-1 2-2 (OT) 1-1 (OT) 0-0 (OT)		8,129 14,109 3,600 (e) 12,063 10,217 13,596 10,476	4-7-4 4-7-5	13 16 16 17 18 19
Jul. 1 Jul. 4 Jul. 8 Jul. 15 Jul. 18 Jul. 22 Jul. 25	at Colorado	1-2 0-0 (OT) 1-0 1-2 2-2 1-2 2-0	L T W L T L W	14,068 14,881 7,520 10,131 1,623 7,827 1,021		19 20 23 23 24 24 27
Aug. 2 Aug. 5 Aug. 9 Aug. 12 Aug. 16 Aug. 19 Aug. 26 Aug. 30	COLUMBUS at Colorado at Los Angeles % TAMPA BAY KANSAS CITY at D.C. United LOS ANGELES at Los Angeles	1-2 0-2 0-2 1-2 0-3 1-0 0-3 1-2	L L W L	7,643 14,510 4,345 9,156 7,081 14,138 15,683 11,974	5-11-8 5-12-8 5-13-8 5-14-8 6-14-8 6-15-8 6-16-8	27 27 27 27 30
Sept. 1 Sept. 9	COLUMBUS at Dallas	3-0 1-2	W L	26,853 14,833	7-16-8 7-17-8	33 33

(1)	International Exhibition
¥.,	A-League/USL Exhibition
	/ Lougue OCL Exhibition
%	U.S. Open Cup
	MLO O - DI III-
#	MLS Cup Playoffs

STATISTICAL LEADERS

Goals Abdul Thompson Conteh 8 Dario Brose5 Assists Richard Mulrooney 9 Khodadad Azizi 4 Dario Brose4 Abdul Thompson Conteh ... 19 Dario Brose 14 **GW Goals** John Doyle 2 5 with 1 Abdul Thompson Conteh ... 71 Shots on Goal Abdul Thompson Conteh ... 41 Dario Brose27 Corner Kicks
Richard Mulrooney 98
Harut Karapetyan 35 Appearances Abdul Thompson Conteh ... 31 Richard Mulrooney 29 Games Started Richard Mulrooney 29 Abdul Thompson Conteh 27 Minutes Played Richard Mulrooney 2,646 Joe Cannon 2,420 **Fouls Committed**



Cautions

Joe Cannon
 Games Started Joe Cannon
 Saves Joe Cannon 137 Jon Conway 31
 Goals-Against Average Joe Cannon

Jimmy Conrad 6 Dario Brose 5 Mike Burns 5



FINAL 2000 REGULAR SEASON INDIVIDUAL STATS

MID Mauricio Solis 18	3 1660 0 2 2 13 4 14 13 1 3 5 0 16 5 2377 0 2 2 9 2 56 24 0 0 6 1 24 5 0 0 2 2 0 0 2 6 0 0 1 0 3 5 0 0 2 2 0 0 5 3 0 0 1 0 4 1 0
---------------------------	--

2000 SEASON IN REVIEW

GAME-WINNING GOALS: John Doyle 2, Wojtek Krakowiak 1, Abdul Thompson Conteh 1, Ronald Cerritos 1, Dario Brose 1, Khodadad Azizi 1

GAME-WINNING ASSISTS: Richard Mulrooney 3, Ryan Tinsley 1, John Doyle 1, Abdul Thompson Conteh 1, Dan Calichman 1, Mike Burns 1, Dario Brose 1

PENALTY KICK GOALS/ATTEMPTS: Ronald Cerritos 3-3, Dario Brose 2-2

INDIVIDUAL GOALKEEPING

																	OT
UNF	GOALKEEPER	GP	MIN	SHTS	SVS	C/P	GA	GAA	PG	PA	SG	SA	W	L	Т	SO	REC
1	Joe Cannon	26	2420	18	137	106	40	1.49	3	3	0	0	6	13	7	7	0-1-7
0	Jon Conway	6	550	43	31	23	10	1.64	1	1	0	0	1	4	1	2	0-0-1
	TOTALS	32	2970	224	168	129	50	1.52	4	4	0	0	7	17	8	9	0-1-8

COACHES

						OT
COACH	W	L	Т	PCT.	PTS.	RECORI
Lothar Osiander	7	17	8	.344	29	0-1-8

Home Attendance (MLS Regular Season Games Only): 199,364 (16 games) Home Average (MLS Regular Season Games Only): 12,460

SEASON HIGHLIGHTS

3/25 — Earthquakes lose to the Columbus Crew 2-1 in overtime, giving up the first "golden goal" in MLS history.

4/1 — Earthquakes tie the Miami Fusion 0-0 in the first scoreless tie in MLS history.

4/22 — Earthquakes beat the Dallas Burn 5-0 to equal the club-record for largest margin of victory.

6/3 — Earthquakes scored three goals in the last four minutes of the match to beat the Colorado Rapids 4-2 at Spartan Stadium. The three goals in four minutes set a club record.

7/4 — Team extended home-unbeaten streak to 15 games, tying MLS record by tying Kansas City 0-0 at Spartan Stadium. 10/6 — Eddie Lewis breaks his own club record for assists in a season with his 14th against Kansas City in a 1-0 win in the season finale.

MLS ALL-STARS

F Khodadad Azizi M Dario Brose

PLAYERS OF THE WEEK Joe Cannon (twice)

SEASON END AWARDS

Local

Defensive Player of the Year — Joe Cannon Budweiser Scoring Champion — Abdul Thompson Conteh Honda Most Valuable Player — Richard Mulrooney Humanitarian of the Year — Joe Cannon Geneva McAlavey Award — Jimmy Conrad California Custom Award — Dario Brose

National

Humanitarian of the Year — Abdul Thompson Conteh MLS Trainer of the Year — Bruce Morgan

OPPONENTS

2001 SEASON IN REVIEW

Regular Season Record: 13-7-6, 48 Points Home: 8-2-3 Away: 7-5-3 Overall Record: 20-11-6

Date	Opponent	Score	Result	Attend.	W-L-T Pts.
Apr. 7 Apr. 14 Apr. 21 Apr. 28	at Los Angeles DALLAS at Miami at Kansas City	3-2 0-1 1-2 0-0 (OT)	W L L T	17,386 13,919 8,096 14,521	1-0-0 3 1-1-0 3 1-2-0 3 1-2-1 4
May 5 May 12 May 19 May 23 May 26 May 30	NEW ENGLAND at D.C. United METROSTARS at Dallas at Chicago COLORADO	3-2 3-2 2-0 2-0 1-1 (OT) 1-1 (OT)	W W W T T	8,137 36,528 6,879 7,505 8,322 15,217	
Jun. 2 Jun. 4 Jun. 6 Jun. 9 Jun. 16 Jun. 23 Jun. 27 Jun. 30	at Portland Timbers* at Seattle Sounders* LOS ANGELES at MetroStars KANSAS CITY at Central Coast Roadrunners	1-2 0-0 (3-4) 3-1 0-0 (OT) 2-0	L W T W	10,095 4,566 3,241 13,361 23,561 8,917 3,276	7-2-4 25
Jul. 4 Jul. 7 Jul. 11 Jul. 14 Jul. 18 Jul. 21 Jul. 24	MIAMI at Colorado at Milwaukee Rampage % TAMPA BAY D.C. UNITED at Columbus LOS ANGELES %	2-1 4-0 1-2	W	9,847 18,047 5,217 7,065 8,673 20,273 1,881	8-2-5 32 8-3-5 32 9-3-5 35 10-3-5 38 10-4-5 38
Aug. 4 Aug. 8 Aug. 11 Aug. 14 Aug. 18 Aug. 25	at Tampa Bay at New England COLUMBUS at Vancouver Whitecaps* CHICAGO COLORADO	0-2 5-1 2-2 (OT) 3-1 0-1 5-2	L W T W L W	11,064 11,822 8,119 6,372 10,877 7,312	10-5-5 38 11-5-5 41 11-5-6 42 11-6-6 42 12-6-6 45
Sept. 1 Sept. 8 Sept. 12 Sept. 16 Sept. 22 Sept. 26	KANSAS CITY at Kansas City at Los Angeles at Los Angeles at Columbus # COLUMBUS # at Miami #	3-0 0-1 CANCELLED CANCELLED 3-1 3-0	W L W	6,927 20,734 20,883 10,419	13-6-6 48 13-7-6 48
Oct. 10 Oct. 14 Oct. 17 Oct. 21	at Miami # MIAMI # at Miami # LOS ANGELES \$	4-0	L W W	9,236 16,119 11,242 21,626	
% U.S. O	gue/USL Exhibition pen Cup up Playoffs				

MLS Cup Final at Crew Stadium, Columbus, Ohio



STATISTICAL LEADERS

STATISTICAL LEADERS
Goals Ronald Cerritos11 Manny Lagos8
Assists Landon Donovan
PointsRonald Cerritos28Landon Donovan24Manny Lagos24
GW Goals Manny Lagos3 3 with 2
Shots Manny Lagos
Shots on Goal Manny Lagos
Corner Kicks Richard Mulrooney
Appearances Manny Lagos
Games Started Manny Lagos 26 Ian Russell 26 Joe Cannon 25 Troy Dayak 25
Minutes Played Manny Lagos
Fouls Committed lan Russell
Fouls Suffered Manny Lagos
Cautions lan Russell

, 1 (0111110 00110100
<u>GOALKEEPERS</u>
Appearances Joe Cannon
Appearances
Saves Joe Cannon10° Jon Conway
Goals-Against Average Jon Conway

FINAL 2001 REGULAR SEASON INDIVIDUAL STATS

UNF 20 11 10 7 14 8 15 24 22 12 19 5 9 6 17 15 1 0 2 27 20	POS FWD MID FWD MID FWD MID DEF DEF MID MID DEF DEF MID MID FWD MID MID MID MID MID MID MID MID MID MI	PLAYER Ronald Cerritos Manny Lagos Landon Donovan lan Russell Dwayne DeRosario Richard Mulrooney Junior Agogo Wade Barrett Zak Ibsen Jeff Agoos Troy Dayak Ramiro Corrales Scott Bower Ronnie Ekelund Jimmy Conrad "Chris Carrieri Joe Cannon Jon Conway Eddie Robinson Dario Brose "Woitek Krakowiak	GP 225 226 22 226 21 21 21 24 24 20 25 11 12 16 16 16 5 25 1	GS 23 26 17 26 11 20 6 23 24 20 25 11 3 16 8 0 25 1	MIN 1954 2310 1666 2216 1072 1878 589 2125 2137 1765 2236 1058 391 1421 928 89 2306 90 88 3 2	G 11 8 7 3 5 1 4 1 2 2 2 2 1 0 0 0 0 0 0 0 0	A 6 8 10 9 4 9 3 6 3 2 0 1 3 2 0 0 0 0 0 0 0	PTS 28 24 24 15 11 11 8 7 6 4 3 3 2 0 0 0 0 0 0 0 0 0 0 0 0	SHT 45 65 46 27 46 31 23 5 11 8 10 17 5 20 5 4 0 0 0 0	\$0\$ 30 39 26 12 24 13 11 2 6 5 10 1 9 2 0 0 0 0 0	FC 27 38 30 42 21 26 22 33 13 25 32 9 36 21 0 0 0 1 1 0	FS 20 64 40 43 25 41 15 17 21 22 16 17 8 16 2 0 2 0 0	OF 23 4 8 5 20 0 25 1 0 0 2 0 0 0 0 0 0 0 0 0 0 0 0 0 0 0 0	0 1 25 1 0 72 2 0 0 0 0 0 3 6 10 0 0 0 0 0 0 0 0 0 0 0 0 0 0 0 0 0	C 0 3 3 6 1 4 0 1 3 3 4 5 0 2 2 0 0 0 0 0	E010000001001000000000	CP 0 10 12 22 4 16 0 4 12 11 12 20 0 8 8 8 0 0 0 0
			1	0		0	0	0	0	0	1	0	0 1	0	0	0	0
		TOTALS OPPONENT TOTAL	S			47 29	66 33	160 91	368 302	195 139	398 411	385 380	90 77	120 130	37 63	3 ′ 4	139

2001 SEASON IN REVIEW

GAME-WINNING GOALS: Manny Lagos 3, Ronald Cerritos 2, Dwayne De Rosario 2, Landon Donovan 2, Jeff Agoos 1, Wade Barrett 1, Zak Ibsen 1, Ian Russell 1

GAME-WINNING ASSISTS: Richard Mulrooney 4, Ian Russell 4, Wade Barrett 2, Landon Donovan 2, Manny Lagos 2, Scott Bower 1, Dwayne De Rosario 1

PENALTY KIĆK GOALS/ATTEMPTS: Ronald Cerritos 1-2, Dwayne De Rosario 0-1, Landon Donovan 1-1

INDIVIDUAL GOALKEEPING

																	OT
UNF	GOALKEEPER	GP	MIN	SHTS	SVS	C/P	GA	GAA	PG	PA	SG	SA	W	L	Т	SO	REC
0	Jon Conway	1	90	5	3	3	1	1.00	0	0	0	0	0	1	0	0	0-0-0
1	Joe Cannon	25	2306	134	101	87	28	1.09	3	4	0	0	13	6	6	7	0-0-6
	TOTALS	26	2396	139	104	90	29	1.09	3	4	0	0	13	7	6	7	0-0-6

COACHES

						01
COACH	W	L	T	PCT.	PTS.	RECORD
Frank Yallop	13	7	6	.615	45	0-0-6

Home Attendance (MLS Regular Season Games Only): 125,250 (13 games) Home Average (MLS Regular Season Games Only): 9,635

SEASON HIGHLIGHTS

2/2 — Frank Yallop is named head coach, replacing Lothar Osiander.

4/28-7/4 — Quakes go on a club-record 12-game unbeaten streak, during which they compile a 7-0-5 record. During streak, team also goes unbeaten on the road for six consecutive games, one game shy of the all-time record held by D.C. United. 8/8 — Landon Donovan sets single-game Quakes record for points with six (two goals, two assists) against New England. - Earthquakes set records for fewest Goals Allowed (29), Most points in a season (45), Best Goal Differential (+18), Most Goals Per Game (1.81), Fewest Cautions (37), Lowest Goals Against (1.09)

- Earthquakes achieve third biggest turnaround in MLS history in regular season, improving from a winning percentage of .344 to .615 from 2000 to 2001, an increase of .271 percent.

- Quakes become first team in MLS history to go from last place the previous season to become MLS Cup Champions the next season.

MLS ALL-STARS

F Landon Donovan F Ronald Cerritos M Manny Lagos D Troy Dayak D Jeff Agoos GK Joe Cannon

SEASON END AWARDS

Local

Defensive Player of the Year — Jeff Agoos Budweiser Scoring Champion — Ronald Cerritos Honda Most Valuable Player — Jeff Agoos Humanitarian of the Year — Troy Dayak Geneva McAlavey Award — Jimmy Conrad California Custom Award — Richard Mulrooney

National

MLS Defender of the Year — Jeff Agoos Best XI — Jeff Agoos ACE Comeback Player of the Year — Troy Dayak MLS Coach of the Year — Frank Yallop Team Fair Play Award

OPPONENTS


2002 SEASON IN REVIEW

Regular Season Record: 14-11-3, 45 Points Home: 12-1-1 Away: 2-10-2

nonne.	12-1-1	Away	/. Z-1U-2
Overall	Reco	rd: 19	-15-4

Date	Opponent	Score	Result	Attend.	W-L-T Pts.
Mar. 13 Mar. 16 Mar. 23 Mar. 30	at CD Olimpia ^ CD OLIMPIA ^ at Dallas at Colorado	1-0 3-1 2-0 0-1	W W W L	4,318 3,300 15,214 25,010	1-0-0 3 1-1-0 3
Apr. 6 Apr. 13 Apr. 17 Apr. 20 Apr. 24 Apr. 27	PACHUCA [^]	2-1 0-2 0-3 2-0 1-0 1-1 (OT)	W W	10,104 10,636 8,000 (e) 8,188 6,213 13,339	2-2-0 6 3-2-0 9
May 4 May 11 May 18 May 26	COLUMBUS METROSTARS at Columbus at Chicago	3-2 2-1 0-2 1-1 (OT)	W W L T	6,317 8,445 15,712 13,521	4-2-1 13 5-2-1 16 5-3-1 16 5-3-2 17
Jun. 1 Jun. 8 Jun. 15 Jun. 22 Jun. 29	at New England KANSAS CITY at Columbus COLORADO KANSAS CITY	2-0 3-0 1-2 4-0 2-1	W W L W	21,539 8,043 19,085 10,431 9,008	6-3-2 20 7-3-2 23 7-4-2 23 8-4-2 26 9-4-2 29
Jul. 4 Jul. 7 Jul. 13 Jul. 14 Jul. 18 Jul. 20 Jul. 24 Jul. 27	at Los Angeles LOS ANGELES at Dallas at Minnesota Thunder* at Seattle Sounders % DALLAS CHICAGO at Kansas City	1-2 1-0 1-2 2-0 4-3 (OT) 4-0 1-0 1-2	L W L W W W	55,234 12,528 13,035 8,110 1,275 12,616 9,137 11,530	10-5-2 32 10-6-2 32 11-6-2 35 12-6-2 38
Aug. 7 Aug. 17 Aug. 21 Aug. 24 Aug. 31	D.C. LINITED	0-1 (OT) 2-2 (OT) 3-1 0-3 2-4	L W L L	6,481 11,177 9,089 12,196 14,158	
Sept. 7		4-3 (OT) 0-1 1-1 0-1 1-2 1-2	- 1	14,792 32,874 22,512 26,229 8,069 13,004	14-9-3 45 14-10-3 45 14-11-3 46
^ CONCA	ACAF Champions Cup tional Exhibition				

A-League/USL Exhibition U.S. Open Cup MLS Cup Playoffs Estimate



STATISTICAL LEADERS

OTATIOTIONE ELADERO
Goals Ariel Graziani
Assists Ramiro Corrales9 3 with 8
PointsAriel Graziani33Ronnie Ekelund20
GW Goals Ariel Graziani6 3 with 2
Shots Ariel Graziani
Shots on Goal Ariel Graziani
Corner Kicks Richard Mulrooney 129 Ramiro Corrales 20
Appearances Wade Barrett
Games Started Wade Barrett
Minutes Played Wade Barrett
Fouls Committed Ramiro Corrales
Fouls Suffered Richard Mulrooney73 Landon Donovan45
CautionsJimmy Conrad9Ramiro Corrales6Ariel Graziani6

GOALKEEPERS

Appearances Joe Cannon	63
Games Started Joe Cannon	6
Saves Joe Cannon	0
Goals-Against Average Joe Cannon	08

FINAL 2002 REGULAR SEASON INDIVIDUAL STATS

6 MID Ronnie Ekelund 27 27 2347 10 FWD Landon Donovan 20 18 1681 14 FWD Dwayne DeRosario 27 18 1637 5 DEF Ramiro Corrales 28 26 2354 11 MID Manny Lagos 26 20 1683 8 MID Richard Mulrooney 26 26 2312 24 DEF Wade Barrett 28 28 2555 17 DEF Jimmy Conrad 25 25 2248 2 M/D Eddie Robinson 19 16 1427 7 MID lan Russell 24 15 1348 19 DEF Troy Dayak 15 14 1235 22 DEF Zak Ibsen 17 10 1077 12 DEF Jeff Agoos 12 9 839 13 FWD Devin Barclay 12 2 321 1 GK Joe Cannon 26 26 26 2375 18 GK Jon Conway 3 2 181 15 FWD Luchi Gonzalez 8 0 47 4 MID Chris Roner 4 0 29 Own-goals received TOTALS	43311120000000003 45 35	8 9 4 8 6 3 3 1 2 1 1 0 0 0 0 0 0 5 5 9 4 6	16 15 10 10 8 5 5 2 1 1 0 0 0 0 0 0 0	56 38 37 22 9 13 11 14 5 4 7 2 0 0 0 0	29 16 16 5 5 6 5 6 2 1 3 1 0 0 0 0 0	41 59 19 39 24 38 36 23 10 20 4 2 2 0 0 0	26 34 30 73 10 18 16 23 8 2 13 10 9 0 3 0	34 2 1 1 0 0 0 0 5 0 0 0 0 0 0 0 0 0 0 0 0 0	3 20 1 129 0 0 0 0 0 0 0 0 0 0 0	33612495334202000 559	000001000000010000 34	11 11 23 4 8 16 36 20 12 12 16 8 0 0 0 0
---	--------------------------------	---	---	---	--	--	--	---	--	------------------------------	--------------------------	---

GAME-WINNING GOALS: Ariel Graziani 6, Landon Donovan 2, Ramiro Corrales 2, Ronnie Ekelund 1, Dwayne De Rosario 1,

Jimmy Conrad 1

GAME-WINNING ASSISTS: Dwayne De Rosario 4, Ramiro Corrales 3, Wade Barrett 3, Richard Mulrooney 2, Ronnie Ekelund 2, Landon Donovan 2, Manny Lagos 1, Ariel Graziani 1, Troy Dayak 1, Jimmy Conrad 1 PENALTY KICK GOALS/ATTEMPTS: Ronnie Ekelund 2-3

INDIVIDUAL GOALKEEPING

																	OT
UNF	GOALKEEPER	GP	MIN	SHTS	SVS	C/P	GA	GAA	PG	PA	SG	SA	W	L	Т	SO	REC
1	Joe Cannon	26	2375	136	100	99	29	1.10	4	5	0	0	13	10	3	8	1-0-3
18	Jon Conway	3	181	17	11	6	6	2.98	1	1	0	0	1	1	0	0	0-0-0
	TOTALS	29	2556	153	111	105	35	1.23	5	6	0	0	14	11	3	8	1-0-3

COACHES

RECORD COACH W Т PCT. PTS. Frank Yallop 11 0.554 45 1-0-3 14 3

Home Attendance (MLS Regular Season Games Only): 156,104 (14 games) Home Average (MLS Regular Season Games Only): 11,150

SEASON HIGHLIGHTS

- Joe Cannon set the club record for shutouts in a season with his eighth on July 24 vs. Chicago.
- Ariel Graziani set a new club record for game-winning goals in a season with six.
- The Quakes posted a 12-game home winning streak that stretched from Aug. 25, 2001- July 24, 2002 and also had a 15-game home unbeaten streak that stretched from Aug. 25, 2001-Sept. 7, 2002.

 — San Jose finished the season with a 12-1-1 home record, the best winning percentage at home in MLS history (.893).

 — The Earthquakes participated in the CONCACAF Champions Cup for the first time in club history, reaching the quarterfinals by
- defeating CD Olimpia 4-1 on aggregate. They then lost to Pachuca CF 3-1 on aggregate.

MLS ALL-STARS

Jeff Agoos Wade Barrett Joe Cannon Landon Donovan Ariel Graziani Richard Mulrooney

PLAYERS OF THE MONTH

Ariel Graziani (June)

PLAYERS OF THE WEEK

Ariel Graziani, Ramiro Corrales

SEASON END AWARDS

Local

Honda MVP - Ariel Graziani Defensive Player of the Year — Wade Barrett Humanitarian of the Year — Jimmy Conrad Geneva McAlavey Award — Wade Barrett California Custom Award — Ronnie Ekelund

National

Goalkeeper of the Year - Joe Cannon Best XI - Ronnie Ekelund, Wade Barrett

2003 SEASON IN REVIEW

Regular Season Record: 14-7-9, 51 Points Home: 7-4-4 Away: 7-3-5 Overall Record: 20-11-10

					–	
Date	Opponent	Score	Resul	t Attend.	W-L-T	Pts.
Mar. 16 Mar. 26	at CSD Municipal [^] CSD MUNICIPAL [^]	2-4 2-1	W	12,000 (e) 4,594		
Apr. 12 Apr. 19 Apr. 26	at Colorado KANSAS CITY LOS ANGELES	2-1 1-1 (OT) 1-0	W T W	20,816 17,032 9,187	1-0-0 1-0-1 2-0-1	3 4 7
May 3 May 10 May 17 May 28 May 31	at New England at Chicago COLUMBUS at Seattle Sounders* CHICAGO	2-0 0-0 (OT) 4-3 0-0 1-4	W T W T L	13,722 7,825 7,180 3,250 7,410	3-0-1 3-0-2 4-0-2 4-1-2	10 11 14 14
Jun. 7 Jun. 11 Jun. 14 Jun. 18 Jun. 21 Jun. 28	at Columbus at Chico Rooks* at Dallas at Los Angeles COLUMBUS KANSAS CITY	0-1 1-1 (4-2) 2-1 1-1 (OT) 2-1 0-0 (OT)	L W W T W T	16,481 3,000 (e) 7,601 13,867 8,058 7,817	4-2-2 5-2-2 5-2-3 6-2-3 6-2-4	14 17 18 21 22
Jul. 2 Jul. 5 Jul. 12 Jul. 19 Jul. 26	at MetroStars CHICAGO COLORADO at D.C. United DALLAS	4-4 (OT) 0-0 (OT) 0-2 2-1 3-0	T L W W	14,875 7,705 8,107 21,842 9,034	6-2-5 6-2-6 6-3-6 7-3-6 8-3-6	23 24 24 27 30
Aug. 5 Aug. 8 Aug. 13 Aug. 16 Aug. 24 Aug. 30	at Seattle Sounders % at Kansas City at Dallas at New England D.C. UNITED COLORADO	0-1 1-0 3-0 1-1 (OT) 1-0 1-2	L W W T W L	2,510 13,819 5,515 14,877 13,107 10,116	9-3-6 10-3-6 10-3-7 11-3-7 11-4-7	33 36 37 40 40
Sept. 1 Sept. 7 Sept. 13 Sept. 20 Sept. 27	at Vancouver* NEW ENGLAND at D.C. United at Kansas City DALLAS	4-3 2-1 1-2 4-1 5-2	W L W W	4,187 13,510 15,502 30,308 12,219	12-4-7 13-5-7 13-5-7 14-5-7	43 43 46 49
Oct. 5 Oct. 10 Oct. 14 Oct. 18 Oct. 25	METROSTARS at Colorado CHIVAS* at Los Angeles LOS ANGELES	0-2 0-0 (OT) 0-2 0-3 1-1 (OT)	L L L T	10,225 12,478 12,195 27,000(so) 16,282	14-6-7 14-6-8 14-7-8 14-7-9	50
Nov. 1 Nov. 9 Nov. 15 Nov. 23	at Los Angeles # LOS ANGELES # KANSAS CITY # CHICAGO \$	5-2 (OT) 3-2 (OT) 4-2	W W W	20,201 14,145 16,108 27,000(so))	
^ CONCAC	CAF Champions Cup					

U.S. Open Cup
MLS Cup Playoffs
MLS Cup at The Home Depot Center



STATISTICAL LEADERS

STATISTICAL LLADERS
Goals Landon Donovan 12 Brian Ching 6 Brian Mullan 6
Assists Brian Mullan
Points Landon Donovan
GW Goals Landon Donovan 5 Eight with 1
Shots53Landon Donovan53Brian Ching39Ramiro Corrales39
Shots on Goal Landon Donovan
Cautions Craig Waibel7 3 with 6
AppearancesTodd Dunivant30Brian Mullan30Jeff Agoos28
Games Started 30 Todd Dunivant 30 Brian Mullan 30 Jeff Agoos 28
Minutes Played Todd Dunivant
Fouls Committed Brian Mullan
Fouls Suffered Brian Mullan
Corner Kicks Richard Mulrooney 64 Jeff Agoos

GOALKEEPERS
 Appearances Pat Onstad
 Games Started Pat Onstad
 Saves Pat Onstad
 Goals-Against Average Pat Onstad

2003 SEASON IN REVIEW

UNF 10 9 25 14 11 17 13 8 12 4 6 7 7 5 26 2 1 19 15 18	POS FWD M/F FWD FWD DEF M/F MID DEF MID M/D M/F DEF FWD GK DEF FWD GK	PLAYER Landon Donovan Brian Mullan Brian Ching Dwayne De Rosario Manny Lagos Todd Dunivant Jamil Walker Richard Mulrooney Jeff Agoos Chris Ronér Ronnie Ekelund lan Russell Ramiro Corrales Arturo Alvarez Eddie Robinson Craig Waibel *Rodrigo Faria Jon Conway Troy Dayak Roger Levesque Pat Onstad	GP 22 30 15 11 27 30 19 25 28 23 22 18 25 15 13 24 4 3 9 3 27	GS 21 30 14 6 17 30 0 25 28 21 17 16 24 5 13 22 3 8 0 27	MIN 1882 2723 1235 686 1545 2778 365 2330 2593 1457 1339 2080 655 1121 1991 249 280 785 43 2510	G 12 6 6 4 3 1 4 4 0 2 2 2 1 1 0 0 0 0 0 0 0 0 0 0 0 0 0 0	A 6 9 2 3 5 5 6 0 7 2 2 2 3 5 5 2 1 1 2 1 0 0 0 0	PTS 30 21 14 11 11 8 8 8 7 7 6 6 6 5 5 5 4 4 3 3 3 2 2 1 0 0 0 0 0 0	SHT 53 38 39 20 33 19 18 24 17 16 15 14 39 6 5 9 8 0 2 0 2	SOG 30 19 17 8 12 11 13 7 4 8 5 5 5 14 2 3 4 4 1 0 0 0 1 1	FC 0 0 0 0 0 0 0 0 0 0 0 0 0 0 0 0 0 0 0	FS 30 57 31 12 22 22 17 11 29 21 26 38 38 45 17 27 47 6 0 10 0 0	OF 38 54 44 10 18 54 25 18 8 54 25 18 18 26 11 17 9 8 0 4 16	CK 6 15 13 13 8 2 5 1 0 0 0 1 10 0 0 0 0 0 0 0 0 0 0	C 4 0 1 1 0 43 0 64 46 0 6 1 1 0 0 0 0 0 0 0 0 0 0	E 4 6 0 0 3 2 1 2 6 2 5 3 6 2 2 7 0 0 2 0 0	CP 0 0 0 0 1 0 0 0 0 0 0 1 0 0 0 0 0 0 0
-	Team	poals received totals nent totals	30 30	30 30	2790 2790	1 45 35	57 39	147 109	377 367	164 155	8	476 429	420 456	77 70	167 164		3 4

GAME-WINNING GOALS: Landon Donovan 5, Jamil Walker 1, Eddie Robinson 1, Brian Mullan 1, Manny Lagos 1, Todd Dunivant 1, Ramiro Corrales 1, Brian Ching 1, Arturo Alvarez 1 GAME-WINNING ASSISTS: Richard Mulrooney 3, Ian Russell 2, Brian Mullan 2, Manny Lagos 2, Ronnie Ekelund 2, Landon Donovan 2, Brian Ching 2, Chris Roner 1, Todd Dunivant 1, Dwayne De Rosario 1 PENALTY KICK GOALS/ATTEMPTS: Landon Donovan 1-1, Jeff Agoos 1-1

FINAL 2003 REGULAR SEASON INDIVIDUAL STATS

INDIVIDUAL GOALKEEPING

															OI
UNF	GOALKEEPER	GS	GP	MIN	SHTS	SVS	C/P	GA	GAAPG	PA	W	L	Т	SO	REC
18	Pat Onstad	27	27						1.04 1						0-0-8
1	Jon Conway	3	3		18					Ó		2	1	ī	0-0-1
	TOTALS	30	30	2790	156	114	127	35	1.13 1	1	14	7	9	10	0-0-9

 $^{-1}$

COACHES

						O1
COACH	W	L	Т	PCT.	PTS.	RECORD
Frank Yallop	14	7	9	0.617	51	0-0-9

Home Attendance (MLS Regular Season Games Only): 156,989 (15 games) Home Average (MLS Regular Season Games Only): 10,466

SEASON HIGHLIGHTS

5/17 – Quakes defeat Columbus Crew to complete best start in team history (4-0-2).

9/20 - Landon Donovan records first hat trick in team history.

9/27 - Dwayne De Rosario scores fastest goal in MLS history (11 seconds) on his way to hat trick.

10/25 - Richard Mulrooney breaks club record with 133 appearances for San Jose.

11/9 - Earthquakes overcome four-goal deficit in the series and a two-goal deficit in the game in Game 2 to defeat the Los Angeles Galaxy 5-2 and win the series 5-4 on total goals.

-Earthquakes post then club-record 7-3-5 road record and set club record with seven-game road unbeaten streak from June 14 – Aug. 16. -Pat Onstad sets then club record for shutouts (9), wins (14), catch/punches (117), games played in goal (27) and goals against average (1.04). -Earthquakes set then club record with 51 points and win their first regular season Western Conference title. -Rookle Arturo Alvarez became the youngest player to appear in a game for San Jose (17 years, 295 days on April 19), start a

game, score a goal and earn an assist for San Jose (17 years, 351 days on June 14).

MLS ALL-STARS

Jeff Agoos Landon Donovan

PLAYERS OF THE MONTH

Landon Donovan (April, September)

PLAYERS OF THE WEEK

Pat Onstad, Landon Donovan, Dwayne De Rosario

SEASON END AWARDS

Defensive Player of the Year - Jeff Agoos Budweiser Scoring Champion - Landon Donovan Honda Most Valuable Player - Landon Donovan U.S. Soccer Foundation Humanitarian of the Year - Craig Waibel Geneva McAlavey Award - Brian Mullan California Custom Award - Pat Onstad

National

Goalkeeper of the Year - Pat Onstad Best XI - Landon Donovan, Pat Onstad

2004 SEASON IN REVIEW

Regular Season Record: 9-10-11, 38 Points Home: 5-2-8 Away: 4-8-3 Overall Record: 14-14-11

Date	Opponent	Score	Result	Attend.	W-L-T Pts.
Mar. 17 Mar. 24	at LD Alajuelense^ LD ALAJUELENSE^	0-3 1-0	L 1 W	0,000 (es 5,130	t)
Apr. 3 Apr. 10 Apr. 17 Apr. 24	at D.C. United CHICAGO at New England at Colorado	1-2 0-0 3-1 0-1	L T W L	24,603 8,230 16,203 8,425	1-1-1 4
May. 1 May. 8 May. 12 May. 15 May. 22 May. 29	D.C. UNITED METROSTARS SPORTING CLUB* at Dallas LOS ANGELES at Columbus	1-1 5-5 4-1 2-1 4-2 0-1	T W W W L	17,667 7,522 5,254 8,498 12,207 14,555	1-2-3 6 2-2-3 9
Jun. 5 Jun. 12 Jun. 19 Jun. 26	CANADA* METROSTARS at Chicago KANSAS CITY	1-3 3-1 1-1 1-1	L W ⊤ T	7,013 9,999 13,472 10,188	4-3-3 15 4-3-4 16 4-3-5 17
Jul. 4 Jul. 7 Jul. 10 Jul. 14 Jul. 17 Jul. 24	at Los Angeles DALLAS at MetroStars at Portland Timbers % COLORADO NEW ENGLAND	1-2 1-2 0-2 3-0 3-1 2-2	L L W W T	27,000 9,350 13,174 10,622 9,122 9,062	4-4-5 17 4-5-5 17 4-6-5 17 5-6-5 20 5-6-6 21
Aug. 4 Aug. 7 Aug. 11 Aug. 14 Aug. 21 Aug. 24 Aug. 28	at Minnesota Thunder % D.C. UNITED at Chicago at Kansas City DALLAS at Kansas City % COLORADO at New England	2-2 (5-4) 2-0 1-2 2-0 3-0 0-1 0-0	W L W W L T	5,688 19,324 11,307 11,545 10,020 2,162 12,846	
Sept. 4 Sept. 8 Sept. 11 Sept. 18 Sept. 25	COLUMBO2	1-0 0-1 1-2 0-1 0-0	W L L L T	25,266 7,137 27,000 10,873 27,030	9-9-7 34
Oct. 2 Oct. 9 Oct. 16 Oct. 24 Oct. 30	at Colorado KANSAS CITY at Dallas KANSAS CITY # at Kansas City #	1-1 0-0 2-2 2-0 0-3	T T W L	12,323 25,311 10,268 8,659 10,022	9-10-9 36 9-10-10 37 9-10-11 38
^ CONCA * Exhibition					

U.S. Open Cup MLS Cup Playoffs



STATISTICAL LEADERS

STATISTICAL LEADERS
Goals Brian Ching12 Landon Donovan6
Assists Landon Donovan
Points Brian Ching
GW Goals Brian Ching
Shots Brian Ching
Shots on Goal Brian Ching
Cautions Landon Donovan
Appearances Richard Mulrooney
Games Started Richard Mulrooney
Minutes Played Richard Mulrooney 2,700 Ramiro Corrales 2,475
Fouls Committed Brian Mullan
Fouls Suffered Richard Mulrooney89 Brian Ching73
Corner Kicks Richard Mulrooney87 Jeff Agoos79

GOALKEEPERS

Appearances Pat Onstad
Games Started Pat Onstad
Saves Pat Onstad
Goals-Against Average Jon Conway

FINAL 2004 REGULAR SEASON INDIVIDUAL STATS

UNF 25 10 9 14 6 8 5 12 23 16 11 19 20 7 1 21 17 22 18	POS FWD F/M M/F FWD MID M/D DEF M/F DEF GMID DEF DEF GMID DEF DEF GMID DEF	PLAYER Brian Ching Landon Donovan Brian Mullan Dwayne De Rosario Ronnie Ekelund Richard Mulrooney Ramiro Corrales Jeff Agoos Chris Brown Craig Waibel Arturo Alvarez Troy Dayak Ryan Cochrane lan Russell Jon Conway Tighe Dombrowski Todd Dunivant Wes Hart Pat Onstad Endos Posinson	GP 25 23 28 21 26 30 29 24 11 23 11 16 18 22 5 4 16 18 25 8	GS 21 22 28 12 24 30 28 24 7 23 2 15 18 12 5 0 13 13 25 6	MIN 1954 2018 2408 1214 2018 2700 2475 2152 561 2005 374 459 1091 450 444 158	G 12 6 3 5 4 1 3 1 2 1 1 1 0 0 0 0 0 0 0 0 0 0 0 0 0 0 0	A 4 10 8 3 3 8 1 4 1 1 0 0 0 0 0 0 0 0 0 0 0 0 0 0 0 0	PTS 28 22 14 13 11 7 6 5 3 2 2 1 1 0 0 0 0 0	SHT 51 51 41 40 32 28 42 15 15 7 8 3 13 0 7 1 0 0	SOG 26 22 20 14 12 13 12 7 5 7 4 4 3 6 0 0 0 0 0	BLK 0 0 0 0 0 0 0 0 0 0 0 0 0 0 0 0 0 0 0	FC 47 26 68 27 29 35 310 9 33 14 22 25 21 1 0 10 23 0 14	FS 73 46 69 35 31 89 35 22 7 10 5 11 10 12 0 0 11 8 3 9	OF 11 11 13 19 0 2 1 0 5 0 0 0 1 1 5 0 0 0 0 1 0 0 0	CK 2 4 1 0 0 87 4 79 0 0 0 0 0 0 0 0 0 0 0 0 0 0 0 0 0 0	C 46532443023532001302	E00100011010110000000	CP 20 26 21 14 10 17 17 13 0 10 13 23 15 8 0 0 5 5 15 0 10
22	DEF	Wes Hart	18				0	0	1	0	0			1			-	15 0
13	DEF FWD	Eddie Robinson Jamil Walker	8	6 2	458 237	0	0	0	0 4	0	0	14 11	9 2	0	0	2	0	10 0
		Own-goals received Team totals Opponent totals	30 30	30 30	2700 2700	1 41 35	45 40	127 110	373 332	158 150	2 9	460 512	499 442	72 73	177 142	52 62	-	237 275

GAME-WINNING GOALS: Ching 3, Mullan 2, Donovan 1, Corrales 1, Brown 1, Alvarez 1
GAME-WINNING ASSISTS: Donovan 3, Mulrooney 2, Mullan 2, Waibel 1, Russell 1, Ekelund 1, De Rosario 1, Corrales 1
PENALTY KICK GOALS/ATTEMPTS: Ekelund 3-4, Donovan 0-1

INDIVIDUAL GOALKEEPING

UNF	GOA	LKEEPER	GS	GP	MIN	SHTS	SVS	C/P	GA	GAA	PG	PA	W	L	Т	SO
1	GK	Jon Conway	5	5	450	18	15	24	3	0.60	0	0	2	2	1	2
18	GK	Pat Onstad	25	25	2250	132	98	101	32	1.28	2	3	7	8	10	6
		Team totals	30	30	2700	150	113	125	35	1.17	2	3	9	10	11	8
		Opponent totals	30	30	2700	158	109	106	41	1.37	3	5	10	9	11	9

COACHES

 COACH
 W
 L
 T
 PCT.
 PTS.

 Dominic Kinnear
 9
 10
 11
 0.483
 38

Home Attendance (MLS Regular Season Games Only): 195,015 (15 games) Home Average (MLS Regular Season Games Only): 13,001

MLS ALL-STARS

Jeff Agoos Brian Ching Landon Donovan Richard Mulrooney Pat Onstad

PLAYERS OF THE MONTH Pat Onstad (August)

PLAYERS OF THE WEEK Pat Onstad (2)

SEASON END AWARDS

Local

Budweiser Scoring Champion – Brian Ching
Honda Most Valuable Player – Brian Ching
U.S. Soccer Foundation Humanitarian of the Year –
Craig Waibel, Todd Dunivant
Geneva McAlavey Award – Eddie Robinson
California Custom Award – Richard Mulrooney

National

Best XI – Brian Ching Comeback Player of the Year – Brian Ching Sierra Mist Goal of the Year – Dwayne De Rosario **QUAKES HISTORY**

OPPONENTS

2005 SEASON IN REVIEW

Regular Season Record: 18-4-10, 64 Points Home: 9-0-7 Away: 9-4-3 Overall Record: 19-6-12

Date	Opponent	Score	Result	Attend.	W-L-T Pts.
Apr. 2 Apr. 9 Apr. 16 Apr. 23 Apr. 30	NEW ENGLAND CHIVAS USA at Chicago KANSAS CITY at Real Salt Lake	2-2 3-3 1-2 3-2 2-2	T T L W	8,730 11,519 12,907 8,028 16,254	0-0-1 1 0-0-2 2 0-1-2 2 1-1-2 5 1-1-3 6
May 7 May 14 May 21 May 25 May 28	at MetroStars FC DALLAS at Los Angeles at Colorado at Kansas City	1-0 0-0 1-2 1-0 0-2	W T L W L	8,274 11,067 22,207 6,579 8,526	2-1-3 9 2-1-4 10 2-2-4 10 3-2-4 13 3-3-4 13
Jun. 4 Jun. 12 Jun. 18 Jun. 25 Jun. 29	D.C. UNITED at Chivas USA REAL SALT LAKE LOS ANGELES COLORADO	0-0 1-1 3-0 3-0 1-0	T T W W	11,989 8,654 9.630 15,917 9,811	3-3-5 14 3-3-6 15 4-3-6 18 5-3-6 21 6-3-6 24
Jul. 2 Jul. 9 Jul. 15 Jul. 20 Jul. 23	at FC Dallas at Columbus at D.C. United at Colorado METROSTARS	2-2 2-1 0-3 2-1 2-1	T W L W W	8,719 12,539 13,978 6,974 10,302	6-3-7 25 7-3-7 28 7-4-7 28 8-4-7 31 9-4-7 34
Aug. 3 Aug. 6 Aug. 8 Aug. 13 Aug. 20 Aug. 24 Aug. 27	at Portland Timbers (USL) % COLUMBUS DEPORTIVO ALAVES* COLORADO at Real Salt Lake LOS ANGELES % LOS ANGELES	2-0 2-1 1-1 1-1 1-0 1-2 2-1	W T T W L W	6,607 9,465 4,522 9,103 15,127 5,134 24,112	10-4-7 37 38 10-4-8 38 11-4-8 41 12-4-8 44
Sept. 3 Sept. 10 Sept. 17 Sept. 21 Sept. 24	at FC Dallas CHIVAS USA at Chivas USA CHICAGO FC DALLAS	2-0 3-0 2-1 2-0 1-1	W W W T	8,023 22,311 10,342 9,789 17,414	13-4-8 47 14-4-8 50 15-4-8 53 16-4-8 56 16-4-9 57
Oct. 1 Oct. 8 Oct. 15 Oct. 23 Oct. 29	at New England REAL SALT LAKE at Los Angeles at Los Angeles # LOS ANGELES #	2-0 2-2 3-1 1-3 1-1	W T W L T	14,316 19,407 27,000 17,466 17,824	
* Exhibit	ion _				

* Exhibition% U.S. Open Cup# MLS Cup Playoffs



STATISTICAL LEADERS

Goals Dwayne De Rosario 8 Alejandro Moreno 7
Assists Dwayne De Rosario13 Ronald Cerritos9
GW Goals Dwayne De Rosario 5 Mark Chung4
Shots Dwayne De Rosario70 Ronald Cerritos50
Shots on Goal Dwayne De Rosario34 Ronald Cerritos29
Appearances Pat Onstad
Games Started
Pat Onstad
Pat Onstad 32 Wade Barrett 30 Minutes Played Pat Onstad 2880 Wade Barrett 2664
Pat Onstad
Pat Onstad 32 Wade Barrett 30 Minutes Played Pat Onstad 2880 Wade Barrett 2664 Fouls Committed
Pat Onstad 32 Wade Barrett 30 Minutes Played 2880 Pat Onstad 2880 Wade Barrett 2664 Fouls Committed Eddie Robinson 68 Ricardo Clark 58 Fouls Suffered

GOALKEEPERS

•	OOMERCE ENG
	Appearances Pat Onstad32
	Games Started Pat Onstad32
	Saves Pat Onstad105
	Goals-Against Average Pat Onstad0.97

FINAL 2005 REGULAR SEASON INDIVIDUAL STATS

17 4 3 1 7 4 3 1 7 3 1 7 3 1 7 3 1 7 3 1 7 3 1 7 3 1 7 3 1 7 1 7	58 102 48 39 36 37 79 42 37 9 5 20 31 4 53 1 2 2 8 2 2 0 4 16 7 0 0 5 5 19 19 19 19 19 19 19 19 19 19 19 19 19	SOG FC 320 39 20 42 167 37 29 21 11 42 66 58 11 31 4 18 2 28 37 22 2 68 1 5 1 9 0 0 2 0 0 0 1 9 0 0 1 9 0 0 1 9 0 0 1 9 0 0 1 9 0 0 1 9 0 0 1 9 1 0 1 1 1 1 1 1 1 1 2 <th>SHT 70 42 39 32 550 22 550 22 31 1 23 16 10 9 4 3 3 5 5 5 1 1 1 3 2 0 0 0 4 4 2 0 0 0 3444 3555</th> <th>A 13 4 7 7 7 5 9 6 2 8 2 2 0 2 1 1 1 0 0 0 0 0 0 0 0 0 0 0 0 0</th> <th>98767633221211110000000000025331</th> <th>MIN 2375 2167 2487 2053 990 2308 1996 2492 1408 2281 1773 1742 2664 233 2450 551 147 495 776 178 12 2880 1050 235 0</th> <th>26 24 28 23 11 28 23 28 16 25 20 20 30 1 29 7 2 6 5 6 1 0 32 21 2 2 0 0 32 23 32 32</th> <th>GP 28 31 30 24 16 30 25 30 18 26 20 30 10 29 7 3 6 6 14 7 1 32 13 13 2 0 32 32</th> <th>Dwayne De Rosario Alejandro Moreno Mark Chung (TOT) Mark Chung (SJ) Brian Ching Ronald Cerritos Brian Mullan Ricardo Clark Brad Davis Kelly Gray (TOT) Kelly Gray (TOT) Kelly Gray (SJ) Danny Califf Wade Barrett Julian Nash Eddie Robinson Troy Dayak Kevin Goldthwaite Craig Waibel Chris Aloisi Ryan Cochrane Wes Hart</th> <th>POS M/F FWD MID FWD FWD FWD M/D DEF DEF DEF DEF DEF DEF DEF DEF DEF DE</th> <th>UNF 14 15 12 12 22 29 13 11 26 24 24 33 2 19 3 16 17 5 22 23 18 27 29 1</th>	SHT 70 42 39 32 550 22 550 22 31 1 23 16 10 9 4 3 3 5 5 5 1 1 1 3 2 0 0 0 4 4 2 0 0 0 3444 3555	A 13 4 7 7 7 5 9 6 2 8 2 2 0 2 1 1 1 0 0 0 0 0 0 0 0 0 0 0 0 0	9876763322121111000000000002 5331	MIN 2375 2167 2487 2053 990 2308 1996 2492 1408 2281 1773 1742 2664 233 2450 551 147 495 776 178 12 2880 1050 235 0	26 24 28 23 11 28 23 28 16 25 20 20 30 1 29 7 2 6 5 6 1 0 32 21 2 2 0 0 32 23 32 32	GP 28 31 30 24 16 30 25 30 18 26 20 30 10 29 7 3 6 6 14 7 1 32 13 13 2 0 32 32	Dwayne De Rosario Alejandro Moreno Mark Chung (TOT) Mark Chung (SJ) Brian Ching Ronald Cerritos Brian Mullan Ricardo Clark Brad Davis Kelly Gray (TOT) Kelly Gray (TOT) Kelly Gray (SJ) Danny Califf Wade Barrett Julian Nash Eddie Robinson Troy Dayak Kevin Goldthwaite Craig Waibel Chris Aloisi Ryan Cochrane Wes Hart	POS M/F FWD MID FWD FWD FWD M/D DEF DEF DEF DEF DEF DEF DEF DEF DEF DE	UNF 14 15 12 12 22 29 13 11 26 24 24 33 2 19 3 16 17 5 22 23 18 27 29 1
--	---	---	---	---	--	--	---	--	--	---	---

GAME-WINNING GOALS: Dwayne De Rosario 5, Mark Chung 4, Alejandro Moreno 3, Ronald Cerritos 3, Brad Davis 1, Brian Ching 1, Danny Califf 1

GAMÉ-WINNIŃG ASSISTS: Dwayne De Rosario 5, Brian Mullan 3, Brad Davis 3, Brian Ching 3, Ronald Cerritos 3, Mark Chung 2, Wade Barrett 2, Julian Nash 1, Alejandro Moreno 1, Kelly Gray 1, Kevin Goldthwaite 1, Ricardo Clark 1
PENALTY KICK GOALS/ATTEMPTS: Dwayne De Rosario 1-1, Ronald Cerritos 1-1

INDIVIDUAL GOALKEEPING

UNF	POS	GOALKEEPER	GP	GS	MIN	SHTS	SV	GA	GAA	PG	PA	W	L	T	SO
18	GK	Pat Onstad	32	32	2880	136	105	31	0.97	4	5	18	4	10	12
		TEAM TOTALS	32	32	2880	136	105	31	0.97	4	5	18	4	10	12
		OPPONENT TOTALS	32	32	2880	164	112	53	1.66	2	2	4	18	10	4

Home Attendance (MLS Regular Season Games Only): 208,594 (16 games) Home Average (MLS Regular Season Games Only): 13,037

COACHES

 COACH
 W
 L
 T
 PCT.
 PTS.

 Dominic Kinnear
 18
 4
 10
 64

Home Attendance (MLS Regular Season Games Only): 195,015 (15 games) Home Average (MLS Regular Season Games Only): 13,037

MLS ALL-STARS

Brad Davis

PLAYERS OF THE MONTH

Pat Onstad (August)

PLAYERS OF THE WEEK

Pat Onstad (2)

SEASON END AWARDS

Local

Defensive Player of the Year – Pat Onstad
Budweiser Golden Boot – Dwayne De Rosario
Honda Most Valuable Player – Dwayne De Rosario
U.S. Soccer Foundation Humanitarian of the Year – Craig Waibel
Geneva McAlavey Award – Eddie Robinson
California Custom Award – Brian Mullan

National

Best XI – Pat Onstad, Danny Califf, Dwayne De Rosario Sierra Mist Goal of the Year – Dwayne De Rosario Goalkeeper of the Year: Pat Onstad Coach of the Year: Dominic Kinnear Kraft Fair Play Award: Ronald Cerritos Athletic Trainer of the Year: Bruce Morgan

ALL-TIME PLAYOFF HISTORY



ALL-TIME YEAR-BY-YEAR

Year	Record	GF	GA	Home	Away	Neutral
1996	1-2-0	1	4	1-0-0	0-2-0	0-0-0
2001	5-1-0	13	3	2-0-0	2-1-0	1-0-0
2002	0-2-0	2	4	0-1-0	0-1-0	0-0-0
2003	3-1-0	12	8	2-0-0	0-1-0	1-0-0
2004	1-1-0	2	3	1-0-0	0-1-0	0-0-0
2005	0-1-1	2	4	0-0-1	0-1-0	0-0-0
Overall	10-8-1	32	26	6-1-1	2-7-0	2-0-0
Bold indi	icates MLS	Cup C	Champio	onship Se	ason	

ALL-TIME VERSUS

	W	L	Т	GF	GA
Chicago Fire	1	0	0	4	2
Columbus Crew	2	2	0	8	5
Kansas City	2	1	0	5	5
L.A. Galaxy	3	4	1	10	13
Miami Fusion	2	1	0	5	1
Totals	10	8	1	32	26

ALL-TIME SCORING

	GP	G	Α
Landon Donovan	14	10	6
Manny Lagos	10	4	3
Dwayne De Rosario	13	3	1
Richard Mulrooney	11	1	6
Ronnie Ekelund	11	1	4
Troy Dayak	10	1	3
Brian Mullan	8	1	3
lan Russell	14	1	3
Jeff Agoos	14	1	2
Jamil Walker	5	1	2

POST-SEASON HIGHS

1996-2005

4	Landon Donovan Manny Lagos Landon Donovan	09/22/2001 10/14/2001 11/23/2003	vs. MIA	W 3-1 W 4-0 W 4-2
	Landon Donovan Landon Donovan	09/22/2001 11/23/2003		W 3-1 W 4-2
Assist	ts Richard Mulrooney	11/09/2003	vs. LA	W 5-2
Shots 9	Ricardo Clark	10/23/2005	at LA	L 1-3
	on Goal Ricardo Clark	10/23/2005	at LA	L 1-3
	Committed Ben Iroha	09/26/1996	vs. LA	W 1-0
	Suffered Landon Donovan	09/26/2001	vs. CLB	W 3-0
	r Kicks Richard Mulrooney	10/21/2001	at LA	W 2-1
Offsid 5	e Brian Ching	10/30/2004	at KC	L 0-3
Saves 8	Pat Onstad	11/23/2003	at CHI	W 4-2
	Faced Pat Onstad	11/23/2003	at CHI	W 4-2
3	Allowed Pat Onstad Pat Onstad	10/30/2004 10/23/2005		L 0-3 L 1-3

POST-SEASON TEAM HIGHS

1996-2005

Points	18	11/09/2003 vs. LA	W 5-2
Goals	5	11/09/2003 vs. LA	W 5-2
Assists	8	11/09/2003 vs. LA	W 5-2
Shots	23	11/09/2003 vs. LA	W 5-2
Shots on Goal	12	10/14/2001 vs. MIA	W 4-0
Fouls Committed	24	10/24/2004 vs. KC	W 2-0
Fouls Suffered	23	09/26/2001 vs. CLB	W 3-0
Corner Kicks	13	10/21/2001 at LA	W 2-1
Offside	9	09/26/1996 vs. LA	W 1-0
Saves	8	11/23/2003 at CHI	W 4-2
Shots Faced	10	11/23/2003 at CHI	W 4-2
Goals Allowed	3	10/30/2004 at KC	L 0-3
	3	10/23/2005 at LA	L 1-3

ALL-TIME GOALKEEPING

UNF	POS	GOALKEEPER	GP	GS	MIN	SHTS	sv	GA	GAA	PG	PA	W	L	Т	SO	REC
1	GK	Joe Cannon	8	8	730	37	28	7	0.86	1	1	5	3	0	3	2-0-0
1	GK	Dave Salzwedel	3	3	270	22	18	4	1.33	1	1	1	2	0	1	0-0-0
18	GK	Pat Onstad	8	8	753	41	26	15	1.79	0	1	4	3	1	1	1-0-0
		Team totals	19	19	1753	100	72	26	1.33	2	3	10	8	1	5	3-0-0

2nd Final 1st

Ante Razov

Eduardo Hurtado

Harut Karapetyan, 46th ◀

2 0

0 0

5

LL-TIME PLAYOFF HISTORY

Quarterfinals Game 1 September 26, 1996

Spartan Stadium, San Jose, Calif. Attendance: 17,209

1st 2nd Final San Jose 0 Los Angeles n

Quarterfinals Game 3 October 2, 1996

Los Angeles Rose Bowl, Pasadena, Calif. San Jose

Scoring Summary

Tayt lanni (Wynalda), 36th

San Jose Clash Dave Salzwedel Tim Martin John Doyle Oscar Draguicevich Michael Emenalo Tayt lanni Ben Iroha Jorge Rodas ▶Jeff Baicher, 46th Missael Espinoza ► Eddie Lewis. 70th Paul Bravo Eric Wynalda

Los Angeles Galaxy Jorge Campos

Greg Vanney Robin Fraser Dan Calichman Arash Noamouz Jorge Salcedo, 46th ◀ Curt Onalfo John Garvey, 84th ◀ Chris Armas Mauricio Cienfuegos Cobi Jones Jose Vasquez, 67th ◀ Harut Karapetyan David Kramer, 69th ◀

Dan Calichman (Caution), 38th

Jorge Salcedo (Caution), 89th

Attendance: 30,231

Scoring Summary

Eduardo Hurtado (Razov), 31st Mauricio Cienfuegos (Penalty Kick), 36th

San Jose Clash Dave Salzwedel Tim Martin John Dovle Ramiro Corrales ► Eddie Lewis 61st Michael Emenalo Tavt lanni ▶Paul Holocher, 72nd

Ben Iroha Jorge Rodas Missael Espinoza Paul Bravo Altimont Butler ▶Jeff Baicher, 72nd Lineups Los Angeles Galaxy Jorge Campos Greg Vanney Robin Fraser Dan Calichman Curt Onalfo, 41st ◀ Mark Semioli Jorge Salcedo Chris Armas Mauricio Cienfuegos Cobi Jones

Eduardo Hurtado Curt Onalfo (Caution), 30th

12

Cautions/Eiections Missael Espinosa (Caution), 25th Ben Iroha (Caution), 35th

Cautions/Ejections Eric Wynalda (Caution), 90th

SJ	Statistics	LA
12	Total Shots	12
6	Shots On GoalFouls	7
21	Fouls	15
9	Offside	1
7	Corner Kicks	6
7	Saves	5

Lineups

Offside Corner Kicks Saves .. 1st 2nd Final Quarterfinals Game 1 September 22, 2001

Crew Stadium, Columbus, Ohio

1st 2nd Final Columbus 0 1 San Jose 3 0

Quarterfinals Game 2 September 29, 1996 Rose Bowl, Pasadena, Calif. Attendance: 27.833

Scoring Summary

Robin Fraser (Unassisted), 84th Eduardo Hurtado (Campos), 90th

0 2

Los Angeles

San Jose

Attendance: 20,883 Scoring Summary

Landon Donovan (Dayak, Ekelund), 5th Robert Warzycha (Penalty Kick), 54th Manny Lagos (Agogo), 31st Landon Donovan (Agogo), 46th+

Statistics. Total Shots Shots On Goal

Fouls

San Jose Clash Lineups Dave Salzwedel Tim Martin John Dovle Oscar Draguicevich ▶ Jeff Baicher, 87th Michael Emenalo Tayt lanni Jorge Rodas ► Altimont Butler, 70th Missael Espinoza Ben Iroha

Jorge Campos Greg Vanney Robin Fraser Dan Calichman Mark Semioli Harut Karapetyan, 63rd ◀ Jorge Salcedo Chris Armas Mauricio Cienfuegos Cobi Jones Ante Razov David Kramer, 56th ◀

Eduardo Hurtado

Los Angeles Galaxy

San Jose Earthquakes Joe Cannon DEF Jimmy Conrad DEF Troy Dayak DFF Jeff Agoos DEF Wade Barrett Ian Russell ▶Ramiro Corrales, 72nd MID Richard Mulrooney MID Ronnie Ekelund MID Manny Lagos ►Zak Ibsen, 89th FWD Junior Agogo ► Ronald Cerritos, 70th

Columbus Crew Lineups Tom Presthus GK Mike Clark DEF Tenywa Bonseu DEF Mike Lapper DEF Ansil Elcock, 63rd ◀ Brian West MID John Harkes MID Edson Buddle, 76th John Wilmar Perez MID Brian Maisonneuve MID Mike Duhaney MID

Robert Warzycha, 46th

Cautions/Ejections Michael Emenalo (Caution), 1st

► Eddie Lewis. 59th Paul Bravo

Eric Wynalda

Jorge Rodas (Caution) 22nd Eric Wynalda (Caution), 28th Oscar Draguicevich (Caution), 90th Eduardo Hurtado (Caution), 29th

FWD Landon Donovan Cautions/Ejections Wade Barrett (Caution), 19th

Mike Clark (Caution), 24th

Dante Washington FWD

Jeff Cunningham FWD

SJ	Statistics	LA
12	Total Shots	21
5	Shots On Goal	8
14	Fouls	14
2	Offside	2
8	Corner Kicks	11
6	Saves	3

SJ	Statistics	CLB
6	Total Shots	17
5	Shots On Goal	6
22	Fouls	13
5	Offside	5
3	Corner Kicks	9
4	Saves	2

ALL-TIME PLAYOFF HISTORY

Quarterfinals Game 2 September 26, 2001 Spartan Stadium, San Jose, Calif. Attendance: 10,419

2nd Final San Jose 2 3 0 Columbus n

Semifinals Game 2 October 14, 2001 Spartan Stadium, San Jose, Calif. Attendance: 16,119

1st 2nd Final San Jose 3 0 Miami 0

Miami Fusion

GK

Nick Rimando

Brian Dunseth DEF

Ivan McKinley DEF

Ian Woan MID

Ian Bishop MID

Jim Rooney MID

Alex Pineda Chacon MID

Carlos Llamosa DEF

Scoring Summary

Manny Lagos (Barrett, Donovan), 9th Ronald Cerritos (Barrett, Corrales), 68th Landon Donovan (Agoos, Mulrooney), 76th

San Jose Earthquakes Columbus Crew GK Joe Cannon Tom Presthus GK Mike Clark DEF DEF Jimmy Conrad DFF Troy Dayak Tenywa Bonseu DEF DEF Jeff Agoos Mike Lapper DEF DEF Wade Barrett Daniel Torres, 72nd ◀ Ian Russell Ansil Elcock DEF ▶Ramiro Corrales, 50th Edson Buddle, 73rd Richard Mulrooney Robert Warzycha MID MID Ronnie Ekelund John Wilmar Perez MID MID Manny Lagos Brian Maisonneuve MID ►Zak Ibsen, 71st John Harkes MID FWD Junior Agogo Mike Duhaney MID ▶ Ronald Cerritos, 67th Brian West, 58th FWD Landon Donovan Jeff Cunningham FWD

Scoring Summary Landon Donovan (Lagos), 16th lan Russell (Donovan, Lagos), 57th Manny Lagos (Mulrooney, Barrett), 69th Dwayne De Rosario (Unassisted), 89th San Jose Earthquakes Lineups GK Joe Cannon Zak Ibsen

DEF DEF Troy Dayak DEF Jeff Agoos DEF Wade Barrett MID Ian Russell Richard Mulrooney MID Ronnie Ekelund ► Dario Brose, 70th MID Manny Lagos ► Ramiro Corrales, 70th FWD Ronald Cerritos

▶Dwayne De Rosario, 75th

Chris Henderson MID Greg Simmonds, 70th ◀ Diego Serna FWD Preki FWD Lazo Alavanja, 58th

Jim Rooney (Caution), 8th

Tyrone Marshall, 70th ◀

Cautions/Ejections

Robert Warzycha (Caution), 30th Mike Lapper (Caution), 61st Mike Clark (Caution), 91st+

Cautions/Ejections Zak Ibsen (Caution), 6th Zak Ibsen (Ejection), 23rd

FWD Landon Donovan

Diego Serna (Ejection), 23rd Preki (Caution), 57th Ronald Cerritos (Caution) 26th Jeff Agoos (Caution), 27th Ivan McKinley (Ejection), 74th Landon Donovan (Caution) 54th

CLB	SJ
7	21
2	12
24	15
1	4
5	5
6	2

SJ	Statistics	MIA
	Total Shots	
12	Shots On Goal	2
15	Fouls	12
4	Offside	3
5	Corner Kicks	4
2	Saves	8

Semifinals Game 1 1st 2nd Final October 10, 2001 Miami 0 1 Lockhart Stadium, Ft. Lauderdale, Fla. San Jose 0 Attendance: 9,236

Lineups

......Corner Kicks.....Saves.....

.....Statistics...Total Shots Shots On GoalFouls.....Offside

Semifinals Game 3 1st 2nd OT Final October 17, 2001 Miami 0 0 0 0 Lockhart Stadium, Ft. Lauderdale, Fla. San Jose Attendance: 11,242

Scoring Summary

San Jose Earthquakes

3

DFF

DFF

DEF

DFF

MID

MID MID

MID

Preki (Rooney, Woan), 53rd

Alex Pineda Chacon FWD

Johnny Torres, 81st ◀

Preki FWD

Miami Fusion

Scoring Summary Troy Dayak (Unassisted), 93rd

Joe Cannon	Nick Rimando	GK
Jimmy Conrad	Ivan McKinley	DEF
Troy Dayak	Carlos Llamosa	DEF
Jeff Agoos	Pablo Mastroeni	DEF
Wade Barrett	Brian Dunseth, 28th	
▶Ramiro Corrales, 78th	Chris Henderson	MID
Ian Russell	lan Bishop	MID
▶Dwayne De Rosario, 70th	Jim Rooney	MID
Richard Mulrooney	lan Woan	MID
Ronnie Ekelund	Lazo Alavanja	MID
Manny Lagos	Tyrone Marshall 73rd <	

GK	GK
DEF	DEF
DEF	DEF
DEF	DEF
	DEF
MID	MID
MID	
MID	MID
MID	MID
MID	MID

FW

n Jose Earthquakes		Lineups	Miami F	usion
	Joe Cannon		Nick Rimando	GK
F	Jimmy Conrad		Brian Dunseth	DEF
F	Troy Dayak		Carlos Llamosa	DEF
F	Jeff Agoos		Pablo Mastroeni	DEF
F	Wade Barrett		Lazo Alavanja	MID
)	lan Russell		lan Bishop	MID
	►Scott Bower, 75th		Jim Rooney	MID
)	Richard Mulrooney		Chris Henderson	MID
)	Ronnie Ekelund		Ian Woan, 46th <	
)	Manny Lagos		Alex Pineda Chacon	MID
	▶Ramiro Corrales, 56th		Johnny Torres, 78th ◀	
ď	Landon Donovan		Diego Serna	FWD
ď	Ronald Cerritos		Preki	FWD
	▶Dwayne De Rosario, 7	5th		

Cautions/Ejections

FWD Junior Agogo

FWD Landon Donovan

▶Ronald Cerritos, 68th

Richard Mulrooney (Caution), 15th Ivan McKinley (Caution) 14th Pablo Mastroeni (Caution), 23rd Landon Donovan (Caution), 19th Johnny Torres (Ejection), 88th

Cautions/Ejections

Jimmy Conrad (Caution), 26th lan Bishop (Caution), 29th Ramiro Corrales (Caution), 90th Ian Bishop (Caution, Ejection), 82nd Jim Rooney (Caution), 92nd

10
5
19
4
3
3

SJ	Statistics	MIA
12	Total Shots	8
5	Shots On Goal	5
	Fouls	
1	Offside	4
9	Corner Kicks	2
5	Saves	4

 MLS Cup Final
 1st 2nd
 OT Final

 October 21, 2001
 San Jose
 1
 0
 1
 2

 Crew Stadium, Columbus, Crew
 Los Angeles
 1
 0
 0
 1

 Attendance: 21,626

Scoring Summary

Jimmy Conrad (Caution), 28th

Zak Ibsen (Caution), 83rd

Ronnie Ekelund (Caution), 78th

Landon Donovan (Russell, Mulrooney), 43rd Luis Hernandez (Vanney, Hartman), 21st Dwayne De Rosario (Ekelund, Ibsen), 96th

San Jose Earthquakes Lineups		Los Angeles G	alaxy	
GK Joe Cannon		Kevin Hartman	GK	
DEF Jimmy Conrad		Danny Califf	DEF	
DEF Troy Dayak		Greg Vanney	DEF	
DEF Jeff Agoos		Paul Caligiuri	DEF	
DEF Wade Barrett		Adam Frye, 53rd ◀		
MID Ian Russell		Ezra Hendrickson	DEF	
►Zak Ibsen, 82nd		Simon Elliott	MID	
MID Richard Mulrooney		Mauricio Cienfuegos	MID	
MID Ronnie Ekelund		Peter Vagenas	MID	
MID Ramiro Corrales		Sasha Victorine	MID	
FWD Ronald Cerritos		Brian Mullan, 75th	FWD	
▶ Dwayne De Rosario	, 85th	Luis Hernandez	FWD	
FWD Landon Donovan		Cobi Jones	FWD	
Cautions/Ejections				

SJ	Statistics	LA
17	Total Shots	10
3	Shots On Goal	2
13	Fouls	14
3	Offside	2
13	Corner Kicks	5

Paul Caligiuri (Caution), 48th

Danny Califf (Caution), 76th





Quarterfinals Game 1 September 25, 2002 Spartan Stadium, San Jose, Calif. Attendance: 8,069

San Jose Columbus 1st 2nd Final 0 1 1 1 1 2

Scoring Summary

Landon Donovan (Graziani, Barrett), 54th Edson Buddle (Cunningham, Garcia), 38th Freddy Garcia (Cunningham, Buddle), 81st

San .	Jose Earthquakes	Lineups	
GK	Joe Cannon		
DEF	Zak Ibsen		
	▶Dwayne De Rosario,	84th	
DEF	Eddie Robinson		
DEF	Jeff Agoos		
DEF	Wade Barrett		
MID	Ian Russell		
	►Scott Bower, 85th		
MID	Ronnie Ekelund		
MID	Ramiro Corrales		
MID	Manny Lagos		
FWD	Ariel Graziani		
FWD	Landon Donovan		
Cautions/Ejections			
Rami	ro Corrales (Caution), 21	st	

Cautions/Ejections Ramiro Corrales (Caution), 21st Ian Russell (Caution), 77th Jeff Agoos (Caution), 78th

Columbus	Crew
Jon Busch	GK
Chad McCarty	DEF
Mike Clark	DEF
Brian Dunseth	DEF
Eric Denton	DEF
Edson Buddle	DEF
Brian West, 85th ◀	
Brian Maisonneuve	MID
Kyle Martino, 73rd ◀	
Edson Buddle	MID
Freddy Garcia	MID
Jeff Cunningham	FWD
Daniel Torres, 84th ◀	
Brian McBride	FWD

SJ	Statistics	CLB
13	Total Shots	9
9	Shots On Goal	6
20	Fouls	16
4	Offside	3
8	Corner Kicks	2
3	Saves	8

ALL-TIME PLAYOFF HISTORY

 Quarterfinals Game 2
 1st 2nd Final

 September 28, 2002
 Columbus
 0 2 2

 Crew Stadium, Columbus, Ohio
 San Jose
 0 1 1

 Attendance: 13,004
 1 1

Scoring Summary
Ariel Graziani (Donovan, Lagos), 58th Freddy Garcia(Cunningham, Martino), 50th
Brian McBride (Buddle), 81st

San Jose Earthquakes Lineups Columbus Crew GK Joe Cannon Jon Busch GK Chad McCarty DEF DEF Jimmy Conrad DEF Eddie Robinson Brian West, 80th DFF Jeff Agoos Mike Clark DEF DEF Wade Barrett Brian Dunseth DEF MID Manny Lagos Eric Denton DEF ►Devin Barclay, 84th Edson Buddle MID MID Ramiro Corrales Duncan Oughton MID MID Landon Donovan John Wilmar Perez, 81st ◀ MID Ian Russell Kyle Martino MID ►Ronnie Ekelund, 77th Brian Maisonneuve, 66th FWD Ariel Graziani Freddy Garcia MID FWD Dwayne De Rosario Jeff Cunningham FWD Brian McBride FWD ►Zak Ibsen, 84th

Cautions/Ejections

Eddie Robinson (Caution), 76th Mike Clark (Caution), 46th

Western Conference Semifinals Game 2 1st 2nd OT Final November 9, 2003 San Jose, Calif. Los Angeles 2 0 0 0 2 Attendance: 14,145 SJ adv. 5-4 on aggregate goals

Scoring Summary

Jeff Agoos 1 (Ekelûnd 1), 21st Carlos Ruiz 2 (Myung-Bo 2), 7th Landon Donovan 1 (Walker 1, Mulrooney 1), 35th Peter Vagenas 1 (Moreno 1), 13th Jamil Walker 1 (Mulrooney 2), 50th Chris Roner 1 (Mulrooney 3, Dayak 1), 90th

Chris Roner 1 (Mulrooney 3, Dayak 1), 90th Rodrigo Faria 1 (Donovan 1, Russell 1) 96th

San Jose Earthquakes Lineups Los Angeles Galaxy GK Pat Onstad Kevin Hartman GK DEF Jeff Agoos Danny Califf DEF DEF Tyrone Marshall DEF Troy Dayak DEF Eddie Robinson Hong Myung-Bo DEF Simon Elliott DEF DEF Craig Waibel ►Chris Roner, 89th Cobi Jones MID MID Ronnie Ekelund Arturo Torres MID Mauricio Cienfuegos, 90th ◀ MID Manny Lagos ▶lan Russell, 77th Peter Vagenas MID MID Brian Mullan Sasha Victorine MID MID Richard Mulrooney Chris Albright, 81st ◀ Alejandro Moreno FWD FWD Landon Donovan FWD Jamil Walker Carlos Ruiz FWD ► Rodrigo Faria, 75th

Cautions/Ejections

Richard Mulrooney (Caution), 27th Brian Mullan (Caution), 51st Tyrone Marshall (Caution), 14th Kevin Hartman (Caution), 36th

SJ	Statistics	LA
23	Total Shots	10
9	Shots On Goal	6
15	Fouls	16
2	Offside	3
6	Corner Kicks	2
4	Saves	4

SJ. Statistics CLB 13 Total Shots 14 5 Shots On Goal 99 10 Fouls 15 5 Offside 8 6 Corner Kicks 10 7 Saves 4

Western Conference Semifinals Game 1 1st 2nd Final November 1, 2003 Los Angeles 0 2 2 2 Home Depot Center, Carson, Calif. San Jose 0 0 0 0 Attendance: 20,201

Scoring Summary

Sasha Victorine (Unassisted), 59th Carlos Ruiz (Myung-Bo), 62nd

San Jose Earthquakes	Lineups	Los Angeles Galaxy
GK Pat Onstad		Kevin Hartman GK
DEF Chris Roner		Danny Califf DEF
DEF Troy Dayak		Hong Myung-Bo DEF
DEF Jeff Agoos		Tyrone Marshall DEF
DEF Todd Dunivant		Arturo Torres MID
MID Brian Mullan		Ricky Lewis, 92nd+ ◀
MID Ramiro Corrales		Simon Elliott MID
▶Craig Waibel, 72nd		Peter Vagenas MID
MID Richard Mulrooney		Sasha Victorine MID
MID Ian Russell		Chris Albright, 73rd ◀
FWD Landon Donovan		Cobi Jones MID
FWD Dwayne De Rosario		Carlos Ruiz FWD
▶Rodrigo Faria, 21st		Alejandro Moreno FWD
▶▶Jamil Walker, 75th		

Cautions/Ejections

Brian Mullan (Caution), 22nd Danny Califf (Caution), 32nd Craig Waibel (Caution), 77th Myung-Bo (Caution), 55th

SJ	Statistics	LA
11	Total Shots	11
4	Shots On Goal	5
17	Fouls	18
1	Offside	
3	Corner Kicks	5
3	Saves	4



L-TIME PLAYOFF HISTORY

Western Conference Championship November 15, 2003 Spartan Stadium, San Jose, Calif. Attendance: 16,108

1st 2nd OT Final San Jose 0 2 2 2 Kansas City 0

Western Conference Semifinals Game 1 1st 2nd Final October 23, 2004 San Jose Spartan Stadium, San Jose, Calif. Kansas City Attendance: 8,659

Scoring Summary

Manny Lagos 1 (Dayak 2, Donovan 2), 61st Brian Mullan 1 (Russell 2), 83rd Landon Donovan 2 (Ekelund 2), 117

Igor Simutenkov 2 (Klein 1), 57th Chris Klein 2 (Preki 1), 72nd **Scoring Summary** Dwayne De Rosario 1 (Donovan 1), 40th Craig Waibel 1 (Agoos 1), 52nd

San Jose Earthquakes Lineups Kansas City Wizards Tony Meola GK GK Pat Onstad DEF Jeff Agoos Jimmy Conrad DEF DEF Troy Dayak Nick Garcia DEF DEF Eddie Robinson Diego Gutierrez DEF DEF Craig Waibel Stephen Armstrong MID ►Dwayne De Rosario, 81st Eric Quill, 66th MID Ronnie Ekelund Chris Klein MID MID Manny Lagos Preki MID ▶ Ian Russell, 68th Carey Talley MID MID Brian Mullan Kerry Zavagnin MID MID Richard Mulrooney Wolde Harris FWD FWD Landon Donovan Davy Arnaud, 91st+ ◀ FWD Jamil Walker laor Simutenkov FWD ▶ Rodrigo Faria, 77th Josh Wolff, 71st ◀

San Jose Earthquakes GK Pat Onstad DEF Jeff Agoos DEF Ryan Cochrane DEF Todd Dunivant DEF Craig Waibel MID Ramiro Corrales	Lineups Kansas City Wiz Bo Oshoniyi Jose Burciaga, Jr. Jimmy Conrad Nick Garcia Alex Zotinca Diego Gutierrez	GK DEF DEF DEF
MID Landon Donovan	Jack Jewsbury	MID
MID Brian Mullan	Diego Walsh, 79th ◀	
MID Ian Russell ►Chris Brown, 94th+	Igor Simutenkov Khari Stephenson, 52nd ◀	MID
FWD Brian Ching	Kerry Zavagnin	MID
FWD Dwayne De Rosario	Davy Arnaud 1	FWD
►Jamil Walker, 86th	Josh Wolff I	FWD
Cautions/Ejections		

Cautions/Ejections

Troy Dayak (Caution), 73rd Rodrigo Faria (Caution), 112th Kerry Zavagnin (Caution), 100th

Jeff Agoos (Caution), 24th Igor Simutenkow (Caution), 41st Brian Mullan (Caution), 38th Alex Zotinca (Caution), 59th

SJ	Statistics	КС
21	Total Shots	13
6	Shots On Goal	4
10	Fouls	16
2	Offside	2
6	Corner Kicks	2
2	Saves	3

SJ	Statistics	KC
15	Total Shots	4
7	Shots On Goal	1
24	Fouls	14
2	Offside	3
11	Corner Kicks	5
1	Saves	5

MLS Cup 1st 2nd Final November 23, 2003 San Jose 2 2 Home Depot Center, Carson, Calif. Chicago 0 2 Attendance: 27,000 (sellout)

Scoring Summary

Ronnie Ekelund 1 (Unassisted), 5th DaMarcus Beasley 1 (Williams 1, Gray 1), 49th Landon Donovan 3 (Walker 2), 38th Own Goal (Roner), 54th Richard Mulrooney 1 (Mullan 1), 50th

Landon Donovan 4 (De Rosario 1, Mullan 2), 71st

San .	Jose Earthquakes	Lineups	Chicago	Fire
GK	Pat Onstad		Zach Thornton	GK
DEF	Jeff Agoos		Carlos Bocanegra	DEF
DEF	Troy Dayak		Jim Curtin	DEF
DEF	Eddie Robinson		Nate Jaqua, 81st ◀	
DEF	Craig Waibel		Orlando Perez	DEF
	► Chris Roner, 51st		Kelly Gray, 47th+ ◀	
MID	Ronnie Ekelund		Evan Whitfield	DEF
MID	Manny Lagos		Chris Armas	MID
	►lan Russell, 70th		DaMarcus Beasley	MID
MID	Brian Mullan		Jesse Marsch	MID
MID	Richard Mulrooney		Andy Williams	MID
FWD	Landon Donovan		Justin Mapp, 70th	
FWD	Jamil Walker		Damani Ralph	FWD
	► Dwayne De Rosario, 6	50th	Ante Razov	FWD

J.C.	

Cautions/Ejections

Craig Waibel (Caution), 15th Eddie Robinson (Caution), 54th

	Statistics	
11	Total Shots	22
	Shots On Goal	
14	Fouls	17
3	Offside	4
3	Corner Kicks	13
8	Saves	4

ALL-TIME PLAYOFF HISTORY

Western Conference Semifinals Game 2 1st 2nd Final October 30, 2004 Kansas City 1 2 3 Arrowhead Stadium, Kansas City, Mo. San Jose 0 0 0 0 Attendance: 10,022

Scoring Summary

Khari Stephenson 1 (Jewsbury 1, Arnaud 1), 26th Own Goal (Ching), 48th Jack Jewsbury 1 (Simutenkov 1, Burciaga 1), 92nd+

San Jose Earthquakes	Lineups	Kansas City Wiz	ards
GK Pat Onstad		Bo Oshoniyi	GK
DEF Jeff Agoos		Jose Burciaga, Jr.	DEF
DEF Ryan Cochrane		Jimmy Conrad	DEF
DEF Todd Dunivant		Nick Garcia	DEF
DEF Craig Waibel		Alex Zotinca	DEF
MID Ramiro Corrales		Taylor Graham, 94th+ ◀	
▶Eddie Robinson, 94	th+	Jack Jewsbury	MID
MID Landon Donovan		Khari Stephenson	MID
MID Brian Mullan		Igor Simutenkov, 69th ◀	
MID Richard Mulrooney		Kerry Zavagnin	MID
FWD Brian Ching		Diego Walsh, 86th ◀	
FWD Dwayne De Rosario		Diego Gutierrez	MID
▶lan Russell, 61st		Davy Arnaud	FWD
		Josh Wolff	FWD

Cautions/Ejections

Landon Donovan (Caution), 43rd

Jack Jewsbury (Caution), 46th+
Davy Arnaud (Caution), 56th
Diego Gutierrez (Caution), 78th

SJ	Statistics	K0
8	Total Shots	14
4	Shots On Goal	6
15	Fouls	2 ⁻
6	Offside	
4	Corner Kicks	
3	Saves	

Western Conference Semifinals Game 1 1st 2nd Final October 23, 2005 Los Angeles 2 1 3 3 Home Depot Center, Carson, Calif. San Jose 0 1 1 1 Attendance: 17,466

Scoring Summary

Ricardo Clark 1 (Unassisted), 68th Herculez Gomez 1 (Unassisted), 13th
Landon Donovan 1 (Unassisted), 39th
Landon Donovan 2 (Jones 1, Albright 1), 87th

San Jose Earthquakes	Lineups Los Angeles Galaxy
GK Pat Onstad	Kevin Hartman GK
DEF Kelly Gray	Chris Albright DEF
DEF Danny Califf	Pablo Chinchilla DEF
DEF Eddie Robinson	Ugo Ihemelu DEF
DEF Wade Barrett	Todd Dunivant DEF
MID Brian Mullan	Cobi Jones MID
MID Ricardo Clark	Ednaldo da Conceicao, 93rd+ ◀
MID Dwayne De Rosario	Marcelo Saragosa MID
▶Danny O'Rourke, 93rd+	Paulo Nagamura, 21st ◀
MID Mark Chung	Peter Vagenas MID
FWD Ronald Cerritos	Ned Grabavoy MID
►Alejandro Moreno, 67th	Landon Donovan FWD
FWD Brian Ching	Herculez Gomez FWD

Cautions/Ejections

Wade Barrett (Caution), 12th
Ricardo Clark (Caution), 26th
Eddie Robinson (Caution), 63rd

Magamura (Caution), 33rd
Todd Dunivant (Caution), 61st
Chris Albright (Caution), 71st
Herculez Gomez (Caution), 79th

SJ	Statistics	LA
	Total Shots	9
6	Shots On Goal Fouls	5
18	Fouls	21
2	Offside	2
3	Corner Kicks	5
2	Saves	5



 Western Conference Semifinals Game 2
 1st
 2 nd Final

 October 29, 2005
 San Jose
 1
 0
 1

 Spartan Stadium, San Jose, Calif.
 Los Angeles
 0
 1
 1
 Attendance: 17,824

Scoring Summary

Brian Ching 1 (Mullan 1), 42nd Ned Grabavoy (Donovan 1, Vagenas 1), 67th

San Jose Earthquakes	Lineups Los Angeles G	alaxy
GK Pat Onstad	Kevin Hartman	GK
DEF Kelly Gray	Chris Albright	DEF
▶Kevin Goldthwaite, 74t	h Ugo Ihemelu	DEF
DEF Danny Califf	Tyrone Marshall	DEF
DEF Eddie Robinson	Todd Dunivant	DEF
DEF Wade Barrett	Cobi Jones	MID
▶Ronald Cerritos, 72nd	Ednaldo da Conceicao, 78th <	
MID Brian Mullan	Paulo Nagamura	MID
MID Ricardo Clark	Peter Vagenas	MID
MID Dwayne De Rosario	Neg Grabavoy	MID
MID Mark Chung	Alan Gordon, 72nd	
FWD Brian Ching	Landon Donovan	FWD
FWD Alejandro Moreno	Herculez Gomez	FWD

Cautions/Ejections

Kelly Gray (Caution), 44th Ricardo Clark (Caution), 89th

SJ	Statistics	LA
18	Total Shots	6
7	Shots On Goal	3
15	Fouls	18
l 1	()ffside	2
6	Corner Kicks	1
2	Saves	6

Will the Next Generation PLAY SOCCER?



Yes. With your support! The U.S. Soccer Foundation provides children in urban areas the opportunity to experience the joy of the game and fulfill their dreams both on and off the field. In order to continue our efforts, we need your help.

Learn how | www. ussoccerfoundation.org





LAMAR HUNT U.S. OPEN CUP

Dating back to 1914, the Lamar Hunt U.S. Open Cup is the oldest soccer cup competition in the United States and is among the oldest in the world. Open to all affiliated amateur and professional teams in the U.S., the annual Open Cup is a 91-year-old single-elimination tournament based on similar competitions played across the world concurrent with domestic league action. In 1999, the U.S. Open Cup was renamed the Lamar Hunt U.S. Open Cup to honor the long-time soccer supporter and pioneer.

San Jose has participated in the Lamar Hunt U.S. Open Cup on eight occasions (1997, 1998, 2000-2005), and has reached the quarterfinals seven times. The team reached the semifinals for the first time in team history in 2004, but fell 1-0 to the Kansas City Wizards on the road.

LAMAR HUNT U.S. OPEN CUP YEAR-BY-YEAR

Year	Record	GF	ĞА	Home	Away	Neutral
1997	1-1	6	3	0-1	1-0	0-0
1998	1-1	3	1	0-0	1-0	0-1
2000	2-1	7	2	1-0	1-1	0-0
2001	2-1	7	1	0-1	2-0	0-0
2002	1-1	4	4	0-1	1-0	0-0
2003	0-1	0	1	0-0	0-1	0-0
2004	2-1	5	3	0-0	2-1	0-0
2005	1-1	3	2	0-1	1-0	0-0
Overall	10-8	35	17	1-4	9-3	0-1

ALL-TIME SCORING LEADER

Player Name Ronald Cerritos Ronnie Ekelund Scott Bower Dwayne De Rosario lan Russell Junior Agogo Jeff Baicher John Doyle Lawrence Lozzano Abdul Thompson-Conteh Wade Barrett Ramiro Corrales Harut Karapetyan	GP 7 8 5 10 10 3 3 5 2 7 10 3	G 4 3 3 3 2 2 2 2 1 1	A 1 2 1 1 1 1 0 0 0 2 2 2 2
Harut Karapetyan Brian Mullan	3	1	
	6	1	:

ALL-TIME HEAD-TO-HEAD

	W	L	GF	GA
Chicago Fire	0	1	1	1
Central Coast Roadrunners	2	0	11	2
Kansas City Wizards	0	1	0	1
L.A. Galaxý	0	4	2	5
El Paso Patriots	1	0	2	0
Stanislaus United Cruisers	1	0	5	0
San Francisco Bay Seals	0	1	1	2
Richmond Kickers	1	0	2	0
Milwaukee Rampage	1	0	0	0
Seattle Sounders	1	1	4	4
Portland Timbers	2	0	5	0
Minnesota Thunder	1	0	2	2
Totals	10	8	35	17



ALL-TIME LAMAR HUNT U.S. OPEN CUP BOX SCORES

Quarterfinals - August 20, 1997 1st 2nd Final Spartan Stadium San Jose Clash 0 1 1 San Jose, Calif. S.F. Bay Seals (USL) 2 2 Attendance: 4,237

Scoring Summary

Ronald Cerritos (Penalty Kick), 20th Shani Simpson (Unassisted)), 77th Shane Watkins (Unassisted), 86th

San Jose Earthquakes Lineups San Francisco Bay Seals David Kramer J.J. Wozniak Arnold Cruz Tim Weaver Tim Martin C.J. Brown John Doyle Angelo Sablo Michael Emenalo Chris Davini Shani Simpson Istvan Urbanyi Shawn Medved Robert Gallo Trova Cowell Dominic Kinnear ► Christopher Sullivan, 73rd Kenneth Folan Ramiro Corrales Kimtal Simpson, 46th ►Eddie Lewis, 66th Shane Watkins Ronald Cerritos Marquis White Lawrence Lozzano

Round of 16 - July 27, 1997 1st 2nd Final Central Coast Roadrunners (USL) 1 Mustang Stadium San Luis Obispo, Calif. San Jose Clash Attendance: 7,112

Scoring Summary

Lawrence Lozzano (Unassisted), 26th Jeremy Schultz (Tomlinson, Munoz), 2nd Zico (Penalty Kick), 44th Abel Gutierrez (Tomlinson), 74th Jeff Baicher (Zico), 75th

Lawrence Lozzano (Corrales, Cerritos), 81st Ronald Cerritos (Unassisted), 83rd

San Jose Clash David Kramer Amold Cruz Tim Martin John Doyle Troy Dayak Michael Emenalo Shawn Medved Dominic Kinnear, 67th Zico Ronald Cerritos, 76th Eddie Lewis Ramiro Corrales, 56th	Lineups	Central Coast Roadrunners Alan Beilke Ricardo Raminez Jonathan Bedrosian Mario Sanchez Jeremy Oetman Joseph Munoz Nelson Warley Jeremy Schultz Abel Gutierrez Clay Harty Craig Tomlinson
F Italillo Collaico, Colli		

Jeff Baicher

Lawrence Lozzano

AMAR HUNT U.S. OPEN CUP

Round of 16 - July 7, 1998 1st 2nd Final Socorro Student Activities Complex El Paso Patriots (USL) 0 0 0 2 El Paso. Texas San Jose Clash Attendance: 3,175

Lineups

Scoring Summary

John Doyle (Unassisted), 38th John Doyle (Mella, Wynalda), 78th

San Jose Clash El Paso Patriots David Kramer Nathan Ruseck Tim Martin Alfredo Estrada, 46th ◀ ▶Braeden Cloutier, 69th Steve Guaardino John Doyle Hector Velez Oscar Draguicevich Humberto Mier Vicente Figueroa Patrick Kabuye Wade Barrett David Stewart, 46th Martin Vasquez Freddy Juarez Ronald Cerritos Lorenzo Baeza Eddie Lewis Kirk Wilson ► Victor Mella, 59th Aldo Tovar Jeff Raicher Matthew Stewart ▶Brian Sebapole, 76th Antonio Marti Eric Wynalda

Round of 16 - July 25, 2000 Spartan Stadium San Jose, Calif.

San Jose Earthquakes 1 Richmond Kickers (USL) 0 Attendance: 1,021

Scoring Summary

Scott Bower (Karapetyan, Burns), 15th Ian Russell (Bower, Burns), 79th

Richmond Kickers San Jose Earthquakes Lineups Jon Conway Mike McGinty Jimmy Conrad Chris Brown Dan Calichman Kwaku Adu-Gyamfi, 63rd < Mike Burns Chris Fox Ryan Tinsley Scott Cannon Mauricio Solis Josh McKay Wojtek Krakowiak Rob Ukrop, 77th ▶ Ian Russell, 69th Tony Williams Dario Brose Kevin Knight ►Travis Mulraine, 77th Marco Ferruzzi Harut Karapetvan Paul Lekics Khodadad Azizi Keith Donohue Scott Bower Peter Luzak, 74th Dwayne De Rosario

Quarterfinals - July 22, 1998

1st 2nd OT Final Cotton Bowl San Jose Clash 0 1 0 Dallas, Texas n Chicago Fire 0 1 Attendance: 1,881 Chicago wins 4-3 on penalty kicks

Scoring Summary

Jeff Baicher (Medved), 66th Lubos Kubik (Unassisted), 56th

Penalty Kick Summary

Not Available

San Jose Clash Chicago Fire Lineups David Kramer Jorge Campos John Doyle Lubos Kubik C.J. Brown Oscar Draguicevich Richard Gough Andrew Lewis Vincente Figueroa Chris Armas ▶Brian Sebapole, 77th Josh Keller Shawn Medved Jesse Marsch Victor Mella Tony Kuhn, 111st ◀ Braeden Cloutier Diego Gutierrez ► Ronald Cerritos, 69th Frank Klopas Eddie Lewis Zak Ibsen, 77th Jeff Raicher Roman Kosecki ►Esmundo Rodriguez, 97th Ante Razov, 77th ◀ Eric Wynalda Josh Wolff

Quarterfinals - August 9, 2000

1st 2nd Final Titan Stadium Los Angeles Galaxy 0 2 Fullerton, Calif. San Jose Earthquakes 0 Λ Attendance: 4,345

Scoring Summary

Mauricio Cienfuegos (Vagenas), 77th Seth George (Victorine), 81st

San Jose Earthquakes Lineups Los Angeles Galaxy Joe Cannon Matt Reis Ryan Tinsley Greg Vanney ► Wojtek Krakowiak, 85th Robin Fraser Paul Caligiuri John Dovle Jimmy Conrad Danny Califf Mike Burns Jorge Salcedo Richard Mulrooney Peter Vagenas, 57th ◀ Travis Mulraine Mauricio Cienfuegos Dario Brose Simon Elliott Khodadad Azizi Cobi Jones Harut Karapetyan Seth George, 63rd ◀ ▶lan Russell, 46th Sasha Victorine Abdul Thompson Conteh Sebastien Vorbe Zak Ibsen, 71st ◀ Scott Bower, 86th

Round of 32 - June 14, 2000

1st 2nd Final Central Catholic High School Stanislaus United Cruisers (USL) 0 0 Modesto, Calif. San Jose Earthquakes

Attendance: 3,600 (est.)

Scoring Summary Harut Karapetyan (Unassisted), 26th lan Russell (Unassisted), 61st lan Russell (Unassisted), 71st Abdul Thompson Conteh (Mulrooney), 75th Abdul Thompson Conteh (Karapetyan), 88th

San Jose Earthquakes Lineups Stanislaus United Cruisers Jon Conway Able Vera Mike Burns Durt Cox Jimmy Conrad Gabe Eastman Daniel Mack Dan Calichman Jamie Clark Pat Uriz Jacob Carter Khodadad Azizi Mike Descombaz ► Abdul Thompson Conteh, 65th Travis Mulraine Jose Ramos, 74th ◀ Justin Evans Rodney Dumlao ▶ Ian Russell, 46th Nicholas Luengo Richard Mulrooney Fadi Afash Harut Karapetyan Edwardo Martinez Wojtek Krakowiak Jon Cairel, 15th ◀ ► Dario Brose, 59th

Round of 32 - June 27, 2001 1st 2nd Final Central Coast Roadrunners (PDL) 0 Doug Hitchen Stadium 0 Arroyo Grande, Calif. San Jose Earthquakes Attendance: 3.276

Scoring Summary

Dwayne De Rosario (Unassisted), 52nd Scott Bower (Agogo), 57th Scott Bower (Robinson), 68th Junior Agogo (Unassisted), 70th Ronald Cerritos (Ekelund), 85th Manny Lagos (Unassisted), 87th

San Jose Earthquakes	Lineups	Central Coast Roadrunne	ers
GK Jon Conway		Dominic Jakubek	GK
DEF Zak Ibsen		Jeremy Oetman D	EF
DEF Troy Dayak		Derek Lopez D	EF
DEF Jimmy Conrad		Nick Moseley D	EF
DEF Ramiro Corrales		Alex Avina N	۱ID
MID Scott Bower		Robbie Busick M	۱ID
MID Ian Russell		Evan Clark N	۱ID
►Manny Lagos, 64th		Tony Chowana-Bandhu M	۱ID
MID Eddie Robinson		Issac Torres FV	٧D
MID Dario Brose		Ryan Katz FV	٧D
▶Ronnie Ekelund, 57th		Jose Miranda, 37th ◀	
FWD Junior Agogo	Da	ana McGregor, 76th	
FWD Dwayne De Rosario		Danny Risch FV	٧D
Ronald Cerritos 73rd			

LAMAR HUNT U.S. OPEN CUP

Round of 16 - July 11, 2001 Milwaukee.Sports Comp. Milwaukee, Wisc. Attendance:

1st 2nd OT Final Milwaukee Rampage (USL) 0 San Jose Earthquakes ŏ Ō San Jose wins 7-6 on penalty kicks

Scoring Summary None

Scoring Summary
MIL - Soso (goal), Hayes (goal), Bernal (goal), Stockton (saved), Henning
(goal), Prince (goal), Godoy (goal), Fadeski (saved)
SJ - Corrales (saved), Donovan (goal), Lagos (goal), Agogo (goal),
Ekelund (goal), Ibsen (goal), Dayak (goal), Bower (goal)

San .	Jose Earthquakes	Lineups	Milwaukee Ram	
GK	Jon Conway		Dan Popik	ĞK
DEF	Zak Ibsen		Destin Makumbu	DEF
DEF	Eddie Robinson		Peter Henning, 91st ◀	
	▶Troy Dayak, 76th		Khary Stockton	DEF
DEF	Jimmy Conrad		Chad Prince	DEF
DEF	Wade Barrett		Steve Bernal	MID
MID	Scott Bower		Igor Soso	MID
MID	Ramiro Corrales		Jason Russell	MID
MID	Landon Donovan		Philippe Godoy	MID
MID	Ian Russell		Craig Charlton	MID
	►Manny Lagos, 62nd		Dennis Fadeski, 82nd ◀	
FWD	Junior Agogo		Digital Takawira	FWD
	Dwayne De Rosario		Ollie Ellsworth, 57th ◀	

Round of 16 - July 17, 2002

Interbay Stadium Seattle, Wash. Attendance: 1,275

1st 2nd OT Final Seattle Sounders (USL) 1 2 San Jose Earthquakes 2

Scoring Summary

Ronnie Ekelund (Corrales), 30th Dwayne De Rosario (Ekelund), 39th Ronnie Ekelund (Penalty Kick), 78th Ariel Graziani (De Rosario), 109th

Andrew Gregor (Unassisted), 11th Scott Jenkins (Gregor), 58th Brian Ching (Daligcon), 60th

San Jose Earthquakes	Lineups	Seattle Sour	nders
GK Jon Conway		Preston Burpo	GK
DEF Zak Ibsen		Scott Jenkins	DEF
►Manny Lagos, 27th		Kieran Barton	DEF
DEF Jimmy Conrad		Ryan Edwards	DEF
DEF Eddie Robinson		Zach Scott	DEF
DEF Wade Barrett		Nate Daglicon, 46th ◀	
MID Devin Barclay		Andrew Gregor	MID
MID Chris Roner		Jason Boyce	MID
MID Richard Mulrooney		Viet Nguyen	MID
►Ronnie Ekelund, 20th		Greg Foisie, 105th ◀	
MID Ramiro Corrales		Jason Farrell	MID
▶Ariel Graziani, 72nd		Chad Brown, 104th ◀	
FWD Luchi Gonzalez		Brian Ching	FWD
▶Landon Donovan, 65th	1	Darren Sawatzky	FWD
FWD Dwavne De Rosario		•	



Quarterfinals - August 7, 2002 1st 2nd OT Final Spartan Stadium San Jose Earthquakes 0 0 0 San Jose, Calif. Los Angeles Galaxy 0 0 Attendance: 6,481

Scoring Summary

Carlos Ruiz (Hendrickson), 101st

San Jose Earthquakes	Lineups	Los Angeles Ga	alaxy
GK Jon Conway		Matt Reis	GK
DEF Jimmy Conrad		Danny Califf	DEF
DEF Jeff Agoos		Alexi Lalas	DEF
DEF Wade Barrett		Ezra Hendrickson	DEF
DEF Ramiro Corrales		Tyrone Marshall	DEF
/IID Ian Russell		Simon Elliott	MID
▶Dwayne De Rosario,	, 81st	Mauricio Cienfuegos	MID
AID Richard Mulrooney		Cobi Jones	MID
/IID Ronnie Ekelund		Sasha Victorine	MID
/IID Manny Lagos		Brian Mullan, 91st <	
WD Landon Donovan		Carlos Ruiz	FWD
WD Ariel Graziani		Alejandro Moreno	FWD
		Gavin Glinton, 80th ◀	

Quarterfinals - July 24, 2001 Negoesco Stadium San Francisco, Calif. Attendance: 1,881

1st 2nd OT Final Los Angeles Galaxy 0 1 0 San Jose Earthquakes 0 Los Angeles wins 10-9 on penalty kicks

Scoring Summary Junior Agogo (Barrett), 81st Simon Elliott (Unassisted), 73rd

Penalty Kick Summary

LA - Vanney (goal), Vagenas (goal), Elliott (goal), Cienfuegos (goal), Waibel (goal), Caligiuri (goal), Jones (goal), Bardales, Jr. (goal), Califf (goal) SJ - Agoos (goal), Lagos (goal), Corrales (goal), Cerritos (goal), De Rosario (goal), Agogo (goal), Ibsen (goal), Russell (goal), Conrad (goal), Barrett (saved)

San Jose Earthquakes GK Jon Conway DEF Zak Ibsen DEF Jimmy Conrad DEF Jeff Agoos (Capt.) DEF Wade Barrett MID lan Russell MID Ramiro Corrales	Lineups Los Angeles Galaxy Kevin Hartman GK Greg Vanney DEF Craig Waibel DEF Danny Calif DEF Ezra Hendrickson DEF Maurico Cienfuegos MID Simon Elitot MID	
MID Eddie Robinson ▶ Ronald Cerritos, 91st MID Scott Bower ▶ Manny Lagos, 61st FWD Landon Donovan ▶ Dwayne De Rosario, 4 FWD Junior Agogo	Sasha Victorine MID Paul Caligiuri, 110th Adam Frye Isaias Bardales, 96th Peter Vagenas MID 6th Cobi Jones (Capt.) FWD	
FVVD Juliioi Agogo		

Round of 16 - August 5, 2003

1st 2nd Final Husky Soccer Field Seattle Sounders (USL) 1 n Seattle, Wash. San Jose Earthquakes Attendance: 2,510

Lineups

Scoring Summary

San Jose Earthquakes

Kyle Smith (Gregor), 41st

Seattle Sounders

GK	Pat Onstad		Rich Cullen	GK
DEF	Craig Waibel		Danny Jackson	DEF
	► Richard Mulrooney, 63rd		Ryan Edwards	DEF
DEF	Eddie Robinson		Zach Scott	DEF
DEF	Jeff Agoos		Scott Jenkins	DEF
DEF	Todd Dunivant		Jason Farrell	MID
MID	Brian Mullan		Andrew Gregor	MID
MID	Ramiro Corrales		Viet Nguyen	MID
MID	Ronnie Ekelund		Darren Sawatzky, 73rd ◀	
	▶Jamil Walker, 76th		Alex Bengard	MID
MID	lan Russell	Sean	Michael-Callahan, 78th ◀	
	► Chris Roner, 80th		Marco Velez	FWD
FWD	Manny Lagos		Chad Brown, 86th ◀	
	►Landon Donovan, 57th		Kyle Smith	FWD
FWD	Brian Ching		Kevin Sakuda, 63rd ◀	
	-			

LAMAR HUNT U.S. OPEN CUP

Round of 16 - July 14, 2004 PGE Park Portland, Ore. Attendance: 10,622

Portland Timbers (USL) 0 San Jose Earthquakes 3

Scoring Summary

Ronnie Ekelund (Penalty Kick), 18th Ramiro Corrales (Ching), 55th Dwayne De Rosario (Mullan), 80th

San J	lose Earthquakes	Lineups	Portland Tin	bers
GK	Jon Conway		Josh Saunders	GK
DEF	Wes Hart		Shawn Saunders	DEF
DEF	Ryan Cochrane		Gavin Wilkinson	DEF
	► Tighe Dombrowski,	70th	Lee Morrison	DEF
DEF	Craig Waibel		Hugo Alcaraz	DEF
DEF	Todd Dunivant		Alex Bengard	MID
MID	Brian Mullan		Edwin Miranda, 76th	
MID	Richard Mulrooney		Andrew Gregor	MID
MID	Ronnie Ekelund		Brian Winters	MID
MID	Ramiro Corrales		Scot Thompson, 60th ◀	
	►Jamil Walker, 71st		Jake Sagare	MID
FWD	Landon Donovan		Alan Gordon	FWD
	► Dwayne De Rosario	, 45th	Dan Antoniuk, 84th	
FWD	Brian Ching		Byron Alvarez	FWD
	Chris Brown 80th			

Quarterfinals - August 4, 2004

1st 2nd OT Final Minnesota Thunder (USL) 1 Griffin Stadium St. Paul, Minn. San Jose Earthquakes 1 n Attendance: 5,688 San Jose wins 5-4 on penalty kicks

Scoring Summary Brian Ching (Agoos), 24th

Landon Donovan (Unassisted), 63rd

Melvin Tarley (Alberts), 4th Dustin Branan (Matteo), 77th

2

Penalty Kick Summary MIN - Menyongar (goal), Alberts (miss), Matteo (goal), Branan (goal), Ferruzzi (goal) SJ- Donovan (goal), Ching (goal), Mulrooney (goal), De Rosario (goal), Dunivant (goal)

		Lineups	Minnesota Thu	ınder
GK	Jon Conway		Joe Warren	GK
DEF	Jeff Agoos		Dustin Brunt	DEF
	▶ Dwayne De Rosario, 45	th	Brent Jacquette	DEF
DEF	Craig Waibel		Dustin Branan	DEF
DEF	Todd Dunivant			DEF
DEF	Ryan Cochrane		Jeff Matteo	MID
MID	Ramiro Corrales		Kevin Friedland	MID
MID	Ronnie Ekelund		Jay Alberts	MID
	▶ Tighe Dombrowski, 90tl	1	Godfrey Tenoff	MID
MID	Richard Mulrooney		Marco Feruzzi, 76th ◀	
MID	Brian Mullan		Melvin Tarley	FWD
	▶lan Russell, 100th		David Castellanos	FWD
FWD	Landon Donovan	Jo	hnny Menyongar, 73rd	
FWD	Brian Ching		, , , , ,	

Semifinals - August 24, 2004 Blue Valley Athletic Complex Overland Park, Kan. Attendance: 2,162

1st 2nd Final Kansas City Wizards 1 San Jose Earthquakes 0

Scoring Summary

Igor Simutenkov (Penalty Kick), 45th

San J	lose Earthquakes	Lineups	Kansas City Wiz	zards
GK	Jon Conway		Bo Oshoniyi	GK
DEF	Jeff Agoos		Jose Burciaga, Jr.	DEF
DEF	Ryan Cochrane		Jimmy Conrad	DEF
	►Eddie Robinson, 76th		Nick Garcia	DEF
DEF	Todd Dunivant		Taylor Graham	DEF
DEF	Craig Waibel		Diego Gutierrez	MID
MID	Dwayne De Rosario		Igor Simutenkov	MID
MID	Ronnie Ekelund		Preki, 45th ◀	
	► Tighe Dombrowski, 56	th	Justin Detter, 80th ◀◀	
MID	Brian Mullan		Kerry Zavagnin	MID
MID	Richard Mulrooney		Alex Zotinca	MID
FWD	Brian Ching		Davy Amaud	FWD
	▶Arturo Alvarez, 7th		Josh Wolff	FWD
	► Chris Brown, 71st		Jack Jewsbury, 74th ◀	
FWD	Landon Donovan			



Fourth Round - August 3, 2005 1st 2nd Final PGE Park Portland Timbers (USL) 0 0 Portland, Ore. San Jose Earthquakes Attendance:

Scoring Summary Wade Barrett (Davis), 27th Brian Mullan (Russell), 63rd

San .	Jose Earthquakes	Lineups	Portland Tin	bers
GK	Jon Conway		Josh Saunders	GK
DEF	Kelly Gray		Edwin Miranda	DEF
DEF	Danny Califf		Scot Thompson	DEF
DEF	Eddie Robinson		Lee Morrison	DEF
DEF	Wade Barrett		Garrett Marcum	DEF
	►Kevin Goldthwaite, 4	16th	Hugo Alcaraz-Cuellar	MID
MID	lan Russell		Tom Poltl	MID
	▶ Chris Wondolowski,	80th	Scott Benedetti, 70th ◀	
MID	Danny O'Rourke		Brian Winters	MID
MID	Dwayne De Rosario		Jarrod Weis	MID
MID	Brad Davis		Dan Antoniuk	FWD
	►Mark Chung, 70th		Fadi Afash	FWD
FWD	Brian Mullan		Shaun Higgins, 68th ◀	
	►Julian Nash, 86th			

Quarterfinals - August 24, 2005 1st 2nd Final Spartan Stadium San Jose Earthquakes San Jose, Calif. Los Angeles Galaxy 2 Attendance: 5,134

Scoring Summary

FWD Alejandro Moreno

Ronald Cerritos (Mullan), 76th Herculez Gomez (Kirovski), 5th Herculez Gomez (Kirovski), 31st

	riordaidz domoż (raiovaia), d rac
San Jose Earthquakes Li	neups Los Angeles Galaxy
GK Jon Conway	Kevin Hartman GK
DEF Kelly Gray	Troy Roberts DEF
▶Kevin Goldthwaite, 71st	Tyrone Marshall DEF
DEF Eddie Robinson	Pablo Chinchilla DEF
DEF Danny Califf	Todd Dunivant DEF
DEF Wade Barrett	Ned Grabavoy MID
MID Ian Russell	Cobi Jones, 70th 🛋
▶Ronald Cerritos, 64th	Peter Vagenas MID
MID Dwayne De Rosario	Paulo Nagamura MID
MID Danny O'Rourke	Guillermo Ramirez MID
MID Brad Davis	Jovan Kirovski FWD
▶Julian Nash, 31st	Ugo Ihemelu, 67th ◀
▶►Mark Chung, 72nd	Herculez Gomez FWD
FWD Alejandro Moreno FWD Brian Mullan	Ednaldo da Conceicao, 83rd ◀

INTERNATIONAL COMPETITIONS

Since the team's inception in 1996, San Jose has played against a number of international foes, facing UNAM Pumas (Mexico), Bayer Leverkusen (Germany) and Sichuan Quan Xing (China) among others in exhibition matches both at home and on the road. The Quakes have a 5-8-5 record in exhibitions against international foes. In 2002, the Earthquakes took part in their first international competition, the 2002 CONCACAF Champions Cup. The Quakes qualified for the tournament by winning the 2001 MLS Cup and reached the quarterfinals of the competition before falling to Pachuca CF (Mexico) 3-1 on aggregate.

2005 marked the first season since 2001 that the Quakes did not participate in the Champions Cup as they competed from 2002-2004 in the prestigious tournament. In 2003, the team added another international tournament to its resume, the La Manga Cup. The La Manga Cup is played every year in La Manga in the Murcia region of Spain and has featured European powers like Rosenborg Trondheim and Dynamo Kiev.



CONCACAF CHAMPIONS CUP

2002 Record: 3-1-0; 2003 Record: 1-1-0; 2004 Record: 1-1-0; Overall Record: 5-3-0

Orange Bowl Miami, Fla. Attendance: 4.318

2002 Rd. of 16 - March 13, 2002 - Away Leg 1st 2nd Final CD Olimpia 0 San Jose Earthquakes

2002 Quarterfinals - April 17, 2002 - Away Leg Estadio Hidalgo Pachuca CF Estadio Hidalgo Pachuca, Mexico Attendance: 8.000 (est.) Scoring Summary

1st 2nd Final San Jose Earthquakes n ñ n

Scoring Summary

GK Joe Cannon DEF Jimmy Conra

DEF

DEF

DEF

MID

MID

MID

MID

San Jose Earthquakes

Jimmy Conrad

Wade Barrett

Manny Lagos

FWD Dwayne De Rosario

Ronnie Ekelund

► Ariel Graziani, 70th

▶Ramiro Corrales, 76th

▶Devin Barclay, 82nd

Richard Mulrooney

Ian Russell

Jeff Agoos (Capt.)

Troy Dayak

Richard Mulrooney (Lagos), 73rd

CD Olimpia Donis Escober GK Gerson Vasquez DEF Fabio Ulloa DEF

0

Mario Beata DEF Edwin Avila DEF Wilson Palacios MID Jose Luis Pineda MID Francis Reyes, 79th ◀ Danilo Tosello MID

Narciso Fernandez MID Wilmer Velasquez FWD Denilson Costa, 67th ◀

Diego DeRosa FWD Limberth Perez, 46th ◀

Marco Garces (Unassisted), 11th Sergio Santana (Arango), 54th Juan Arango (Chitiva), 81st Lineups

San Jose Earthquakes GK Joe Cannon DEF Zak Ibsen DEF Jimmy Conra DEF Troy Dayak DEF Wade Barret Miguel Calero GK Israel Velasquez DEF Jimmy Conrad Troy Dayak Wade Barrett Jose Juan Hernandez DEF Marco Sanchez Yacuta DEF Jamie Correa DEF Andreas Chitiva MID MID Manny Lagos ►lan Russell, 46th Daniel Martinez, 85th ◀ Ronnie Ekelund Marco Garces MID Alfonso Sosa MID MID Richard Mulrooney Ramiro Corrales Jorge Rodriguez MID FWD Dwayne De Rosario ▶Eddie Robinson, 70th Enrique Vallijo, 73rd ◀ Juan Arango FWD Ricardo Esqueda, 83rd FWD Ariel Graziani

Cautions/Ejections Jimmy Conrad (Caution), 35th Ronnie Ekelund (Ejection), 70th

▶ Devin Barclay, 70th

Alfonso Sosa (Ejection), 70th Israel Velasquez (Caution), 88th

Sergio Santana FWD

PAC

FWD Landon Donovan Cautions/Ejections

Mario Beata (Caution), 62nd

SJ	Statistics	CDO
11	Total Shots	6
3	Shots On Goal	2
10	Fouls	7
2	Offside	5
4	Corner Kicks	1
2	Saves	2

Lineups

n/a	Iotal Shots	n/a
n/a	Shots On Goal	n/a
n/a	Fouls	n/a
n/a	Offside	n/a
n/a	Corner Kicks	n/a
n/a	Saves	n/a

.Statistics.....

2002 Rd. of 16 - March 16, 2002 - Home Leg
Sheldon Florin Community Stadium San Jose Earthquakes 2
Sacramento, Calif. CD Olimpia 1st 2nd Final Attendance: 3.300

Scoring Summary Landon Donovan (Conrad), 33rd lan Russell (Donovan), 40th Jeff Agoos (Unassisted), 66th

Denilson Costa (Fuentes), 87th

Gustavo Fuentes (Caution) 27th Merlin Membreno (Caution), 43rd

San Jose Earthquakes	Lineups CD Oli	
GK Joe Cannon DEF Jimmy Conrad	Donis Escober Gerson Vasquez	ĞK DEF
DEF Troy Dayak	Fabio Ulloa	DEF
DEF Troy Dayak DEF Jeff Agoos (Capt.)	Mario Roberto Beata Reyes	DEF
DEF Wade Barrett	Edwin Avila	DEF
MID lan Russell MID Ronnie Ekelund	Wilson Palacios Merlin Membreno	MID
MID Richard Mulrooney	Diego DeRosa, 69th ◀	IVIID
MID Manny Lagos	Jose Alvarez	MID
Ramiro Corrales, 54th	Jose Luis Pineda, 61st ◀	MID
Ramiro Corrales, 54th FWD Dwayne De Rosario Devin Barclay, 79th	Danilo Tosella Wilmer Velasquez	MID
FWD Landon Donovan	Denilson Costa, 61st ◀	
▶Ariel Graziani, 71st	Gustavo Fuentes	FWD

ber uez lloa	mpia GK DEF DEF DEF	DE DE MII
vila cios eno	DEF MID MID	MIE MIE
uez t ◀	MID MID FWD	FW FW Cau Zak Edo

2002 Quarterfinals - April 24, 2002 - Home Leg Spartan Stadium San Jose Earthquakes Pachuca CF 1st 2nd Final Spartan Stadium San Jose, Calif. Attendance: 6,213 Scoring Summary Ramiro Corrales (Gonzalez), 61st

Pachuca CF Miguel Calero GK Daniel Martinez DEF Juan Hernandez DEF Sanchez Yacuta DEF Jamie Correa DEF Apolo Juarez MID Ogarces (Capt.) MID Omar Arellano MID Lorres Rodriguez MID San Jose Earthquakes Lineups GK Jon Conway
DEF Zak Ibsen
DEF Troy Dayak
DEF Jeff Agoos (Capt.)
DEF Wade Barrett Jose Juan Hernandez Marco Sanchez Yacuta Jamie Lorrea Manny Lagos
Devin Barclay, 46th
Luchi Gonzalez, 53rd Apolo Juarez
Apolo Juarez
Marco Garces (Capt.)
Omar Arellano
Jorge Rodriguez
Sergio Santana, 73rd Richard Mulrooney Eddie Robinson, 46th Juan Arango FWD Walter Silvani FWD Ramiro Corrales D Ian Russell ID Dwayne De Rosario ID Ariel Graziani

utions/Ejections k Ibsen (Caution), 39th die Robinson (Caution), 87th

Juan Arango (Caution), 14th Jose Juan Hernandez (Caution), 63rd Juan Arango (Ejection), 69th Jorge Rodriguez (Caution), 73rd Marco Sanchez Yacuta (Caution), 82nd Miguel Calero (Caution), 94th÷

SJ	Statistics	CDO
11	Total Shots	8
6	Shots On Goal	3
18	Fouls	24
1	Offside	5
2	Corner Kicks	5
2	Saves	3

SJ	Statistics	PAC
21	Total Shots	4
9	Shots On Goal	2
15	Fouls	13
3	Offside	
7	Corner Kicks	3
1	Saves	8

Cautions/Eiections Wade Barrett (Caution), 35th

Ronnie Ekelund (Caution), 52nd

INTERNATIONAL COMPETITIONS

2003 Quarterfinals - March 16, 2003 - Away Leg Estadio Mateo Flores Guatemala City, Guatemala Attendance: 12,000 (est.) 3 1

Scoring Summary Manny Lagos (Mulrooney), 61st Manny Lagos (Donovan), 72nd

Gonzalo Romero (Unassisted), 30th Gonzalo Romero (Unassisted), 37th Carlos Figueroa (Ponciano), 40th Selvyn Ponciano (Penalty Kick), 55th

San Jose Earthquakes GK Pat Onstad DEF Troy Dayak DEF Eddie Robinson DEF Jeff Agoos DEF Craig Waibel Marturo Alvarez, 63rd MID Richard Mülrooney MID Ramiro Corrales FWD Brian Mullan FWD Brian Ching	Lineups	CSD Municipal Josue Oritz CR Eddy Daniel Oritz DEF Selvyn Ponciano DEF German Ruano DEF Denis Chen MID Gonzalo Romero MID Sergio Guevara MID Julio Giron MID Claudio Albizuris MID Julio Rodas, 46th ID Juna Ose Gomez FWD Carlos Castillo, 19th Carlos Castillo, 19th Tensor Te
Cautions/Ejections Troy Dayak (Caution), 46th+ Pat Onstad (Caution), 53rd Ramiro Corrales (Caution), 73r Richard Mulrooney (Caution), Troy Dayak (Ejection), 79th Richard Mulrooney (Ejection),	rd 76th 83rd	Carlos Figueroa (Caution), 25th Carlos Figueroa (Ejection), 59th Sergio Guevara (Caution), 88th

2004 Quarterfinals - March 17, 200 Alejandro Morera Solo Stadium Alajuela, Costa Rica Attendance: (not available)	04 - Away Leg LD Alajuelense San Jose Earthquak	2	2nd 1 0	Final 3 0

Scoring Summary

Erick Scott (Unassisted), 11th Froylan Ledezma (Unassisted), 14th Luis Diego Arnaez (Penalty Kick), 62nd

San Jose Earthquakes	Lineups	LD Alajuelense
GK Pat Onstad		Ricardo Gonzalez GK Rov Myrie DEF
DEF Wes Hart DEF Craig Waibel		Roy Myrie DEF Luis Marin DEF
DEF Troy Dayak		Pablo Chinchilla DEF
DEF Ramiro Corrales		Carlos Hernandez MID
MID Brian Mullan		Steven Brvce, 75th ◀
Arturo Alvarez, 60th		Luis Diego Arnaez MID
MID Richard Mulrooney		Wilmer Lopez MID
MID Ronnie Ekelund		Pablo Gabas MID
MID Ian Russell		Pablo Izaguirre, 80th ◀
FWD Dwayne De Rosario ▶Jamil Walker, 66th		Esteban Sirias MID
FWD Landon Donovan		Froylan Ledezma FWD Erick Scott FWD
Rrian Ching 79th		Victor Nunez 66th ◀

Cautions/Ejections Ronnie Ekelund (Caution) 53rd Arturo Alvarez (Caution) 62nd

Carlos Hernandez (Caution) 33rd Luis Diego Arnaez (Caution) 89th

SJ	Statistics	CSD
13	Total Shots	15
5	Shots On Goal	7
n/a	Fouls	n/a
3	Offside	1
8	Corner Kicks	6
3	Saves	3

2003 Quarterfinals - March 26, 2003 - Home Leg 1st 2nd Final Spartan Stadium San Jose Earthquakes 2 0 San Jose, Calif. **CSD Municipal** Attendance: 4,594

Scoring Summary Landon Donovan (Mullan), 19th Brian Ching (Mullan), 35th Juan Carlos Plata (Acevedo), 76th

San J	Jose Earthquakes	Lineups	CSD Municipal
GK			Josue Ortiz GK
	Chris Roner		Eddy Daniel Ortiz DEF
DEF	Craig Waibel		Selvyn Ponciano DEF
DEF	Jeff Agoos		German Ruano DEF
DEF	Todd Dunivant		Denis Chen MID
	Arturo Alvarez, 77th		Claudio Albizuris MID
MID	Manny Lagos		Luis Bonilla, 73rd ◀
	Ronnie Ekelund		Gonzalo Romero MID
MID	Ramiro Corrales		Julio Giron MID
MID	Brian Mullan		Sergio Guevara MID
FWD	Brian Ching		Mario Acevedo FWD
	►Jamil Wălker, 83rd		Juan Carlos Plata FWD
FWD	Landon Donovan		Carlos Castillo, 90th ◀

Cautions/Ejections Ronnie Ekelund (Caution), 41st Julio Giron (Caution), 17th Gonzalo Romreo (Caution), 38th Craig Waibel (Caution), 50th

Altulo Alvalez (Caulloi	1), 0401	Denis Chen (Caution), 40th
		CSD
17	Total Shots	13
9	Shots On Goal	5
25	Fouls	24
		3
9	Corner Kicks.	4
7	Saves	4

SJ	Statistics	LDA
3	Total Shots	16
n/a	Shots On Goal	n/a
n/a	Fouls	n/a
	Offside	
3	Corner Kicks	8
1	Saves	5

2004 Quarterfinals - March 24, 2004 - Home Leg 1st 2nd Final Spartan Stadium San Jose Earthquakes LD Alajuelense 0 San Jose, Calif. Attendance: 5,130

Scoring Summary Brian Mullan (Ching), 90th

, .,		
San Jose Earthquakes	Lineups	LD Alajuelense
GK Pat Onstad		Ricardo Gonzalez GK
DEF Craig Waibel		Luis Marin DEF
DEF Jeff Agoos		Esteban Sirias DEF
DEF Troy Dayak		Pablo Chinchilla DEF
DEF Ramiro Corrales		Steven Bryce MID
MID Brian Mullan		Luis Diego Arnáez MID
MID Ronnie Ekelund		Pablo Gabas MID
MID Richard Mulrooney		Pablo Izaguirre, 78th ◀
MID Arturo Alvarez		Cristian Montero MID
FWD Dwayne De Rosario	M	ichael Rodriguez, 86th
FWD Jamil Walker		Carlos Hernandez MID
▶Brian Ching, 61st		Erick Scott FWD
3,		Alejandro Alpizar, 81st ◀
		Frovlan Ledezma FWD

Cautions/Ejections Craig Waibel (Caution) 57th Troy Dayak (Caution) 58th Luis Diego Arnaez (Caution) 58th Pablo Izaguirre (Caution) 79th

SJ	Statistics	LDA
24	Total Shots	10
12	Shots On Goal	
18	Fouls	6
4	Offside	
5	Corner Kicks	
5	Saves	1

LA MANGA CUP

2003 Record: 1-2-1; 2004 Record: 3-1-0; Overall Record: 4-3-1

Date	Opponent	Result	Earthquakes Goalscorers
February 17, 2003	Rosenborg Trondheim	0-2 L	
February 20, 2003	Rubin Kazan	1-1 T	Ronnie Ekelund (pk)
February 24, 2003	Viking Stavanger	1-3 L	Ronnie Ekelund
February 27, 2003	Lyn Oslo	3-1 W	Ramiro Corrales, Brian Mullan, Arturo Alvarez
February 25, 2004	GIF Sundsvall	3-1 W	Dwayne De Rosario, Jamil Walker, Landon Donovan
February 28, 2004	Stabaek	2-1 W	Jamil Walker, Brian Ching
March 2, 2004	Viking Stavanger	1-1 T (3-5 pks)	Dwayne De Rosario
March 5, 2004	Dynamo Kiev	1-1 T (6-5 pks)	Ramiro Corrales

EXHIBITION/RESERVE LEAGUE

International Exhibitions (5-8-5)

Date May 26, 1996 June 12, 1996 October 30, 1996 November 5, 1996 May 13, 1997 November 7, 1997 May 5, 1998 July 10, 1998 November 18, 1998 August 25, 1999 September 18, 2002	Opponent Bayer Leverkusen UNAM Pumas at Sichuan Quan Xing at Beijing Guoan Aston Villa Atlas Chivas de Guadalajara Morelia Toluca UNAM Pumas Club America Shorakin Shaphya FC	Result 3-4 L 1-2 L 3-0 W 0-1 L 1-1 T 1-1 T 1-1 T 1-1 T 1-2-3 L 2-3 L 1-1 T 4-0 W	Attend. 10,389 11,995 35,000 20,000 13,522 11,533 10,093 14,852 15,421 10,667 22,512	Goalscorers Rodas, Bravo, Iroha Bravo, Rodas Baicher, Corrales	Site Spartan Stadium; San Jose, Calif. Spartan Stadium, San Jose, Calif. Chengdu Municipal; Chengdu, China Beijing Worker Stadium; Beijing, China Spartan Stadium; San Jose, Calif. Spartan Stadium; San Jose, Calif. Civic Stadium; Portland, Ore. Spartan Stadium, San Jose, Calif. Spartan Stadium, San Jose, Calif. Spartan Stadium, San Jose, Calif. Spartan Stadium; San Jose, Calif. SOM Park; San Francisco, Calif.
February 9, 2003	Shanghai Shenhua FC	4-0 W	2,499	Alvarez, Tennyson, Walker, Waibel	Negoesco Stadium; San Francisco, Calif.
October 14, 2003	Chivas de Guadalajara	0-2 L	12,195	-	Spartan Stadium; San Jose, Calif.
May 12, 2004	Sporting Club of Portugal	4-1 W	5,254	Mullan (2), Donovan (2)	Spartan Stadium; San Jose, Calif.
June 5, 2004	Canada	1-3 L	7,013	Ching (PK)	Spartan Stadium; San Jose, Calif.
August 5, 2005	Deportivo Alaves	1-1 T	4,522	Nash	Spartan Stadium; San Jose, Calif.
July 15, 2008	Honduran Olympic Team	4-0 W	2,200	Grabavoy, Salinas, Kirovski, Kamara	Buck Shaw Stadium, Santa Clara, Calif.
October 7, 2008	CD FAS	2-1 W	5,495	Arce, Kirovski	Buck Shaw Stadium, Santa Clara, Calif.

USL Exhibitions (8-4-2)

Date	Opponent	Result	Attend.	Goalscorers	Site
June 4, 1997	at Seattle Sounders	0-1 L (2-1 SO)	6,601	-	Memorial Stadium; Seattle, Wash.
September 24, 1997	at California Jaguars	3-1 W	5,140	Baicher, Cerritos, Wynalda	Salinas Sports Complex; Salinas, Calif.
June 14, 1998	at Vancouver 86ers	3-1 W	1,200	Medved; Lozzano, Vasquez	Rotary Stadium; Vancouver, B.C.
June 30, 1998	at SF Bay Seals	3-0 W	1,492	Wynalda, Cerritos, Mella	Kezar Stadium; San Francisco, Calif.
June 7, 1999	at Seattle Sounders	1-0 W (3-1 SO)	2,002	_	Renton Stadium; Seattle, Wash.
July 18, 2000	at Bay Area Seals	2-2 T	1,623	Mulraine, Conteh	Pioneer Stadium; Hayward, Calif.
June 4, 2001	at Portland Timbers	1-2 L	4,566	Corrales (PK)	PGE Park; Portland, Ore.
June 6, 2001	at Seattle Sounders	0-0 L (4-3 PK)	3.241		Joe Albi Stadium; Spokane, Wash.
August 14, 2001	at Vancouver Whitecaps	3-1 W	6,372	Donovan (2), Agogo	Swangard Stadium; Burnaby, B.C.
July 14, 2002	at Minnesota Thunder	2-0 W	8,110	De Rosario, Gonzalez	Blaine Sports Complex; Blaine, Minn.
May 26, 2003	at Seattle Sounders	0-0 T	3,250		Seahawks Stadium; Seattle, Wash.
June 11, 2003	at Chico Rooks	1-1 W (4-2 PKS)	3,000	Mullan	Rooks Stadium; Chico, Calif.
September 1, 2003	at Vancouver Whitecaps	4-3 W	4,187	Robinson, De Rosario, Lagos (2)	Swangard Stadium; Burnaby, B.C.
September 2, 2008	Seattle Sounders	1-2 L	N/A	Roberts	Buck Shaw Stadium, Santa Clara, Calif.

RESERVE LEAGUE

The San Jose Earthquakes reserves began play in 2005 and finished tied for fifth in the reserve league that season. The Quakes finished that season with a 5-4-3 record for 18 points, six behind 2005 reserve league champion, D.C. United. Chris Wondolowski led the team with eight goals and two assists, while Julian Nash contributed four goals and six assists. The Quakes went 4-5-3 in 2008. For full 2008 Reserve Division information, go to the 2008 Season in Review section.

2005 Reserve Leag	gue Results				
Date	Opponent	Score	Record	Goalscorers	Site
April 9	Chivas USA	0-2 L	0-1-0		Spartan Stadium; San Jose, Calif.
April 17	at Chicago	1-3 L	0-2-0	Twellman	UIC Flames Field; Chicago, III.
April 24	Kansas City	0-0 T	0-2-1		Valley Christian H.S.; San Jose, Calif.
May 15	Dallas	3-1 W	1-2-1	Wondolowski, Hart, Nash	Valley Christian H.S.; San Jose, Calif.
May 29	at Kansas City	3-3 T	1-2-2	Goldthwaite, Wondolowski (2)	Arrowhead Stadium; Kansas City, Mo.
June 5	D.C. United	2-1 W	2-2-2	Nash, Wondolowski	Foothill College; Los Altos Hills, Calif.
June 19	Real Salt Lake	3-1 W	3-2-2	Ching, Wondolowski, Goldthwaite	Valley Christian H.S.; San Jose, Calif.
June 26	Los Angeles	3-0 W	4-2-2	Ching, Aloisi, Russell	Valley Christian H.S.; San Jose, Calif.
August 21	at Real Salt Lake	1-2 L	4-3-2	Nash	Trailside Park; Park City, Utah
September 4	at Dallas	3-4 L	4-4-2	Ramirez, Weatherly, Wondolowski	Pizza Hut Park; Frisco, Texas
September 18	at Chivas USA	2-1 W	5-4-2	Wondolowski, Nash	The Home Depot Center; Carson, Calif.
October 16	at Los Angeles	2-2 T	5-4-3	Wondolowski, Weatherly	The Home Depot Center; Carson, Calif.

0010	00110	it Loo7 trigoroo			Worldolowoki,	rrodulony	The Home Bopet Con	tor, ourson, ot
All-T	ime Reserve Leagu	e Statistics	Goal	s (Cont'd)		Assis	ts	
Reco	ord: 9-9-6		PI.	Player	Goals	PI.	Player	Assists
Goal	s For: 41		3.	Mikel Arce	2	1.	Julian Nash	6
Goal	s Against: 20			Brian Ching	2	2.	lan Russell 4	
Shut	outs: 4			Michael Ghebru	2	 Noah Merl 3 		3
				Gavin Glinton	2		Shea Salinas	3
Goal	s			Kevin Goldthwaite	2		Davide Somma	3
PI.	Player	Goals		Ryan Johnson	2	6.	Michael Ghebru	2
1.	Chris Wondolowski	8		Jamil Roberts	2		Chris Wondolowski	2
2.	Julian Nash	4		Will Weatherly	2			



2009 ROSTER

INTRODUCTION

MLS/SUM STAFF DIRECTORY



Tel: 212.450.1200 • Fax: 212.450.1300 • www.MLSnet.com

COMMISSIONER'S OFFICE	
Commissioner	Don Garbei
President, MLS	Mark Abbot
President, SUM	Doug Quinr
Executive Vice President, MLS	JoAnn Neale
Chief Financial Officer	Sean Prendergasi
Senior Vice President of Strategic Business Development	Nelson Rodriguez
Special Assistant to the Commissioner	
Executive Assistant to the Commissioner	
Executive Assistant to Mark Abbott	
BROADCASTING	
Executive Producer, Broadcasting/SUM	Michael Cohen
Director, Broadcasting	Larry Tiscornia
Manager, Broadcasting	Jason Saghini
Coordinator, Broadcasting	
COMMUNICATIONS AND MLS INTERNET NETWORK	
Senior Vice President, Marketing and Communications	Dan Courtemanche
Director, Communications	
Director, International Communications.	Marisabel Munoz
Manager, Sports Communications	
Manager, Corporate Communications	
Coordinator, International Communications	
Coordinator of New Media Public Relations	
Editorial Consultant, MLS Communications	
Consultant, International Communications	
Consultant, International Communications	
General Manager Baseball Advanced Media (BAM)	
	,
FINANCE & INFORMATION TECHNOLOGY	Walter Kenenka
Director, Payroll & Tax	
Accounting Manager	
Manager, Financial Analysis & Reporting	
Coordinator, Finance	
Coordinator, Accounts Payable	
Senior Accountant	
Staff Accountant	
Staff Accountant	
Director, Information Technology	John Sullivan
Coordinator, Information Technology	
GAME OPERATIONS	
Senior Director, Operations	Evan Dabby
Manager, Game Operations	Jef Thiffault
Manager, Operations	Jeremy Lisch
Coordinator, Operations	Nicole Raymond
Coordinator, Operations	
Consultant, Operations	
Consultant, Operations	
HUMAN RESOURCES & ADMINISTRATION	
Director, Human Resources & Administration	Susie Goldsmith
Coordinator, Human Resources & Administration	
Benefits Manager	
Office Administrator	
Office Administrator	Georgia Crosby

MLS/SUM STAFF DIRECTORY

INTERNATIONAL BUSINESS	
Executive Vice President of International Business & Special Events	Will Wilson
Director, International Business	
Manager, International Business	
Consultant, International Business and Operations	I hom Meredith
LEGAL	
Vice President, Business and Legal Affairs	William Z. Ordower
Legal Counsel	
Associate Legal Counsel	
Administrator, Legal	Jasmin Rivera
BUSINESS DEVELOPMENT	
Executive Vice President, SUM	
Vice President, Business Development	
Director, Online Ad Network	
Manager, Business Development	
Manager, Business Development	Steve Jolley
Manager, Business Development	
Executive Assistant, SUM	
,	Aiyəsa Liiveiya
PARTNERSHIP MARKETING	David W. Li
Vice President, Partnership Marketing	
Director, Partnership Marketing	
Director, Partnership Marketing Operations Manager, Partnership Marketing	
Coordinator, Partnership Marketing	Lina Staronoli
Account Executive, Partnership Marketing	Emily Behncke
Account Executive, Partnership Marketing	
	,
MARKETING & CONSUMER PRODUCTS Vice President of Consumer Products	Stu Crystal
Director, Marketing	
Retail Manager, Consumer Products.	
Manager, Marketing	
Manager, Community Relations	Jan Greenberg
Coordinator, Community Relations	Katie Proudman
Director, Fan Development	
Coordinator, Fan Development	
Coordinator, Fan Development	
Senior Manager, Design	
Traffic Coordinator	
Graphic Designer	
Graphic Designer	
Regional Ambassador, Fan Development	
regional Ambassador, i an Development	Dante washington
SPECIAL EVENTS	0 " 11
Vice President, Special Events	
Director, Special Events	
Manager, Special Events	
SOCCER AND PLAYER DEVELOPMENT Executive Vice President, Player Relations & Competition	Todd Durbin
Senior Director, Player Personnel	
Director, Player Programs	
Manager, Player Personnel	
Coordinator, Player Personnel.	
Assistant to Commissioner's Office for On-Field Competition	
TEAM SERVICES	
Head of Team Services	Paul Mott
Vice President, Team Services	
Senior Director, Team Services	
	,

STRUCTURE: The 15 MLS teams are divided into two conferences:

Eastern Conference - Chicago Fire, Columbus Crew, D.C. United, Kansas City Wizards, New England Revolution, New York Red Bulls, Toronto FC

Western Conference – Chivas USA, Colorado Rapids, FC Dallas, Houston Dynamo, Los Angeles Galaxy, Real Salt Lake, San Jose Earthquakes, Seattle Sounders FC

SCHEDULE: Each team plays a 30-game regular season schedule. Each MLS team will play two games against the other 14 teams (one home, one away) accounting for 28 games of the season.

Two additional games against intra-conference rivals will complete each team's 30-game schedule.

POINT SYSTEM: Teams will receive three points for a win, one point for a tie and zero points for a loss.

REFEREES: All referees in MLS are National Referees assigned by the United States Soccer Federation. The Canadian Soccer Association assigns referees for all games played in Canada.

GAME CLOCK: The official game time for all Major League Soccer games will be managed on the field by the referee. If necessary, the referee may also allot extra time (a.k.a. "stoppage time") at the end of each period (first half, second half, and if applicable, first overtime period and second overtime period during playoff matches) to allow for injuries, time-wasting or other disturbances.

The stadium clock will display the time from 0:00 to 45:00 and from 45:00 to 90:00 (plus stoppage time where applicable in each half). For statistical purposes, the minutes for goals, substitutions, yellow cards, etc., will be listed from the first minute until the 90th minute. A goal scored at 15 minutes 10 seconds will be listed as having been scored in the 16th minute. Events occurring during stoppage time will follow the international norm by being demarcated with a "+" sign and the extra minutes. For example, a goal scored three minutes into first half stoppage time will be officially identified as happening at "48+".

GAME DAY ROSTERS: Each team can nominate 18 players for a game day roster. Teams are allowed three substitutions per game.

CAUTIONS AND SUSPENSIONS: A player will be suspended for one game upon receiving his fifth yellow card – regardless of the nature of the infraction which resulted in his being awarded a yellow card. A second suspension of one game would result after the awarding of an additional three cards as would a third suspension after the awarding of card number eleven. With the "Good Behavior" incentive it is possible for a player to have a caution expunged. If a player goes three games without receiving a yellow card, after an initial warning, the player will have one yellow card expunged. A player may take advantage of the "Good Behavior" incentive only once throughout the season.

MLS CUP PLAYOFFS FORMAT

WHO QUALIFIES: Eight teams qualify for the 2009 MLS Cup

Playoffs. Playoff berths will be determined by points in the standings upon the completion of the regular season. All 15 teams will have played 30 games.

- The top two teams in each conference qualify and are seeded 1 & 2 in their respective four-team playoff conference brackets.
- The four MLS teams with the next most points, regardless of conference, receive "wildcard" berths.
 - The four wildcard teams will be seeded according to conference first.
 - If more than four teams qualify from one conference, the team finishing lower than fourth in its conference will shift over to the other conference bracket.
 - A team switching conference brackets will be seeded below all other teams in its new conference playoff bracket.

PLAYOFF FORMAT: Conference Semifinal series are conducted in a home-and-home, aggregate-goal format. The lower seeded team in the Conference Semifinal hosts the first game. The winners of those four series advance to single-game Conference Championships that will determine the MLS Cup Finalists.

The team that scores the most goals in the home-and-home series advances to the single elimination Conference Championship. If the teams are tied after 180 minutes in the Conference Semifinal series, a 30-minute extra time period (divided into two 15-minute periods) will be played followed by kicks from the penalty mark, if necessary. The team with the higher seed between the two Conference finalists will host the Conference Championship game.

In the case of ties after 90 minutes of regulation in the Eastern and Western Conference Championship games and MLS Cup, 30 minutes of extra time (divided into two 15-minute periods) would be played followed by kicks from the penalty mark, if necessary, to determine the winners.

TEAM-STANDINGS TIE-BREAKING PROCEDURES

The team awarded the highest position in the MLS standings will be the team with the greatest number of points (3 points for a win, 1 point for a tie, 0 points for a loss). In the event that two teams finish the regular season with an equal number of points, the following system will be used to break the tie:

- The highest position shall be awarded to the team with the better win/loss record in current regular season games against all other teams equal in points. (head-to-head competition)
- If the teams are still equal in the standings, the highest position shall be awarded to the team with the greater goal difference against all other teams during the regular season. (goal differential)
- If the teams are still equal in the standings, the highest position shall be awarded to the team scoring the greatest number of total goals against all other teams during the regular season. (total goals)
- If the teams are still equal in the standings, the procedures described in this section shall be applied

- only to games played on the road by each team against all other teams during the regular season. (road 1-3)
- 5) If the teams are still equal in the standings, the procedures described in this section shall be applied only to games played at home by each team against all other teams during the regular season. (home 1-3)
- 6) If the teams are still equal in the standings, the highest position shall be awarded to the team with the fewest team disciplinary points in the League Fair Play table during the regular season.
- 7) If the teams are still equal in the standings, the highest

- position in the standings shall be determined by the toss of a coin
- 8) The first tiebreaker in a three-way tie is also head-to-head, but it is determined via points-per-game versus the other two teams. If two teams are tied in points-pergame head-to-head, the next tie breaker is goal difference.

NOTE: If two clubs remain tied after another club with the same number of points advances during any step, the tie breaker reverts to step 1 of the two-club format.

2009 MLS PLAYER RULES AND REGULATIONS SUMMARY

I. MLS ROSTER COMPOSITION

A Major League Soccer team's full roster is comprised of the Senior Roster and the Developmental Roster. The full roster shall exceed no more than 24 total players: 18-20 players on the Senior Roster and no more than four (4) players on the Developmental Roster. All 24 players are eligible for selection as part of the game-day squad during the regular season and playoffs.

(A) SENIOR ROSTER

Other than at specified times during preseason or through injury situations (e.g., a player added as either a disabled list replacement or a season-ending injury replacement), an MLS team shall have no more than 20 Senior Roster players at any time. The Senior Roster is comprised of the following players, who all count against a team's salary budget:

INTERNATIONAL PLAYERS

Each team is allotted eight (8) International slots, with the exception of Toronto FC who is allotted 13 International slots, five (5) of which may be used on domestic U.S. players. All International player slots are tradable, therefore a team may have more than or less than eight (8) International players on its roster.

DOMESTIC PLAYERS*

A domestic player is either a U.S. citizen, a permanent resident (green card holder) or the holder of other special status (e.g., refugee or asylum status).

* For Toronto FC, players with the legal right to work in Canada are considered domestic players (i.e., Canadian citizen, permanent resident, part of a protected class).

(B) DEVELOPMENTAL ROSTER

MLS teams shall not have more than four (4) Developmental players on their Developmental Roster at any time (unless a player is added as a disabled list replacement or season-ending injury replacement). Developmental players can be either Domestic or International and must be 25 years of age or younger during the calendar year of competition. These players do not count against a team's salary budget. They are signed to non-guaranteed contracts, and thus can be waived at any time. Teams are permitted an unlimited number of Developmental player signings during a given season to ensure all four Developmental Roster spots are occupied at any one time.

Generation adidas players and Domestic and International underclassmen form part of a team's Developmental Roster. They are acquired by MLS teams through the SuperDraft, Lottery, Discovery or waiver system (see below) if they join the League after the SuperDraft.

For 2009, if a team has more than four (4) Generation adidas players on its Developmental Roster, then the additional Generation adidas players would be grandfathered and count against a team's 20-player Senior Roster (with no budget charge).

II. METHODS OF PLAYER ACQUISITION

MLS teams may acquire players and add them to their Senior and Developmental rosters via the following 13 mechanisms:

(A) ALLOCATIONS

The allocations will be ranked in reverse order of finish for the 2008 season, taking playoff performance into account. Seattle, as an expansion team, will have the top-ranked allocation at the beginning of 2009. The rankings will be separate and distinct from the allocation amounts and will only be relevant in the event two or more teams file a request for the same player on the same day, in the case of returning U.S. National Team players, or in other cases where the League, in its discretion taking into account all the circumstances, determines that the allocation rankings shall be applied. In such cases, priority will be granted to the team with the higher allocation ranking. Once the team uses its allocation ranking to acquire a player it will drop to the bottom of the list. The ranking itself can be traded provided part of the compensation received in return is another team's ranking. A team may move up or down in the rankings, provided that at all times each team is assigned a ranking (no team can have more than one ranking and no team can be without a ranking). The rankings will reset at the end of each MLS League Season.

A club receives allocation money for (1) poor performance during the preceding MLS regular season; (2) the transfer of a player to a club outside of MLS for value; (3) roster purposes due to expansion status; and/or (4) exceptional circumstances as approved by the Competition Committee.

Each year the MLS Competition Committee determines the allocation amount to be made available to each team. Allocation money can be traded by teams. Allocation money does not count against a team's salary budget and can be used:

 To sign players new to MLS (that is, a player who did not play in MLS during the previous season).

- To re-sign an existing MLS player, with League approval.
- In connection with the exercise of an option to purchase a player's rights or the extension of a player's contact for the second year provided the player was new to MLS in the immediately prior year.

Allocation money cannot otherwise be used to buy down the salary budget number of players already under contract to the League, nor can allocation money be used to buy down the budget number of a Designated Player.

(B) DESIGNATED PLAYER

The Designated Player Rule allows the League to sign players (under the League's single entity system) whose salary will fall outside of the team salary budget and whose cost above the salary budget charge will be the financial responsibility of the club for which they play. A Designated Player's salary budget charge will be capped at \$415,000 per annum in 2009, but his actual compensation is higher. Each team initially received one Designated Player slot, and clubs are allowed to trade Designated Player slots. However, no team can have more than two Designated Players. The Designated Player Rule is a three-year initiative that will conclude after the 2009 MLS season when its future will be reviewed.

* Landon Donovan is the only remaining pre-existing high-salaried (grandfathered Designated Player) in the League. He will continue to be grandfathered and will not count as a Designated Player in 2009.

(C) SUPERDRAFT

These are players drafted by teams at the annual MLS Super-Draft, which consists of four rounds. In order to be eligible to be drafted, players must be: invited to participate in that year's MLS Player Combine; Generation adidas-signed players; or college players who no longer have college eligibility and are nominated by MLS teams. The selection order is determined as follows: The first six selections are from teams that did not qualify for the previous playoffs beginning with the team with fewest regular season points (3 points per win, one point per tie). The remaining eight positions are ranked by fewest regular season points among the teams that were eliminated in the same round of the previous year's MLS Cup Playoffs. An expansion team receives the first selection in each round.

A player who was drafted by a particular team through the SuperDraft and did not sign with the League, is placed on that team's "College Protected List" until the second December 31 following the draft in question, after which the team loses the rights to the player.

(D) TRADES

Players, rights to sign players, SuperDraft picks, allocation money, allocation ranking, Designated Player slots and International player slots may all be acquired and exchanged in trades approved by the MLS League Office provided all of the necessary rules regarding roster and salary budget compliance are met and the trade is consummated during the valid trading period. The trade window opened on November 26, 2008 and will close at the 2009 trade deadline of September 15, 2009 (in conjunction with the Discovery claim and roster freeze deadline).

(E) DISCOVERY SIGNINGS

Each team has the opportunity to make six Discovery signings per season (expansion teams have 10 Discovery signings in their initial season). The last day for Discovery player signings is September 15, 2009 – coinciding with the roster freeze date and trade deadline. The six Discovery signings can be used to fill senior roster spots only. If multiple teams claim the same player using a Discovery, the team that filed the claim first will have first rights to the player. Discovery claims expire following each season. If the League and player are unable to reach an agreement during the season, the team that first filed the Discovery retains the right of first refusal in the event the player is later signed by the League.

(F) DEVELOPMENTAL ROSTER SIGNINGS

Teams are permitted an unlimited number of Developmental player signings during a given season to ensure all four Developmental Roster spots are occupied at any given time. International Player limits per team still apply.

(G) WAIVERS

A team may place a player on waivers at any time during the regular season at which point he is made available to all other teams. The waiver claiming period shall commence on the first business day after the League delivers notice to teams and shall expire at 5 p.m. EST on the second business day after the Waiver Period Commencement Date. The claiming period is 48 hours.

The Waiver Draft order is determined via points per game once all teams have played at least three MLS League games. If the waiver takes place prior to all teams playing in at least three League games, priority shall be granted based upon the prior year's performance, taking playoff performance first, with teams eliminated from playoff contention at the same stage separated according to their point totals through the end of the regular season, and new expansion teams shall be at the bottom of the waiver order. If there is more than one expansion team in a given year, they shall be listed in the reverse order of the SuperDraft order.

Once a team selects a player off waivers, that club is automatically moved to the bottom of the priority list for subsequent waiver selections in a given season, regardless of its pointsper-game total. Players who may be placed on the MLS waiver wire are as follows:

- (i) A player waived by an MLS team in the current season;
- (ii) A player who completed his college eligibility within the past season, who was not made available in the Super Draft:
- (iii) A player who has remaining college eligibility (and was not made available in the SuperDraft), but the League at its discretion and after taking into account exceptional circumstances determines the player may be offered an MLS contract;
- (iv) A player who has played in MLS previously where his last MLS team does not wish to exercise their right of first refusal, except in the case of returning U.S. National Team players as stated above.

(H) LOTTERY

Some players shall be assigned to MLS teams via the weighted Lottery process. Any team assigned a player through the lottery in any particular season shall not be assigned another lottery

player that season unless and until all teams have received a lottery player or have agreed to waive their option to participate in a Lottery. The players made available through lotteries include:

- Generation adidas players signed after the MLS SuperDraft;
- (ii) Draft eligible players to whom an MLS contract was offered but who failed to sign with the League prior to the Draft.

The weighted lottery takes into consideration each team's performance over its last 30 regular season games and the most recent postseason. The team with the worst record over its last 30 regular season games (dating back to previous season if necessary and taking playoff performance into account) will have the greatest probability of winning the lottery. Teams are not required to participate in a lottery. Players are assigned via the lottery system in order to prevent a player from potentially influencing his destination club with a strategic holdout.

(I) EXTREME HARDSHIP CALL-UPS

Teams may add players to their roster in cases of "extreme hardship" as follows: (1) a team has less than two available goalkeepers or (2) a team has less than 15 available players. Extreme hardship call-ups are made on a game-by-game basis

(J) SEASON-ENDING INJURY REPLACEMENTS

A team with a player lost to a season-ending injury can replace that player on its roster, while remaining responsible for the full amount of the injured player's salary. A player can be placed on the season-ending injury list once another player has been signed as a replacement (provided the team has budget space). International player limits still apply at the time a season-ending replacement is made (with the player being replaced not counting against those limits).

(K) SHORT-TERM INJURY REPLACEMENTS

A team with a player who has a short-term injury can replace that player on its roster, while remaining responsible for the full amount of the injured player's salary. A player can be placed on the short-term injured reserve list once another player has been signed as a replacement (provided the team has budget space). Note that the injured player will have to sit out a minimum of six MLS League matches before he can rejoin the team's roster. International player limits still apply at the time a short-term replacement is made (with the player being replaced not counting against those limits).

(L) RETURNING U.S. NATIONAL TEAM POOL PLAYERS

In the event a U.S. National Team pool player playing abroad returns to the U.S. and there is interest from multiple MLS teams, preference will be given first to a team prepared to use an allocation. If there is more than one team prepared to use an allocation on a particular player, the current season's allocation rankings as determined by the MLS Competition Committee would be used. In the event no team is willing to use an allocation, the player will be assigned via waivers.

(M) HOME GROWN PLAYERS

Eligible players must have resided with their parents in a team's "Home Territory" for at least one year prior to placement on a team's Home Grown Player list, subject to the Non-Home Terri-

tory exception. Pursuant to all rules regarding qualification as a Home Grown Player, these players may be added to a team's roster Senior or Developmental roster. At this time teams may add up to two players per year from their Home Grown Player list subject to MLS Competition Committee rules.

NOTE: No changes may be made to a team's active full roster during the period beginning on September 16, 2009 (day after Roster Freeze Date) through the day after MLS Cup. Nevertheless, a team may obtain players in accordance with the extreme hardship rules and procedures to replace players who are injured or otherwise legitimately unavailable after the Roster Freeze Date. Any other replacements after the Roster Freeze Date may only be made in exceptional circumstances in the League's sole and absolute discretion.

(III.) METHODS OF RELEASING PLAYERS

(A) WAIVERS

Teams may waive players based on performance at any time during the MLS season. Players on guaranteed contracts waived on or after July 1 of any year, however, will continue to have their salary budget count against the team's salary budget and the team waiving the player will not receive a replacement except under the normal player acquisition mechanisms. Players may not be waived while they are injured, unless the League reaches a settlement with the injured player for his release. In such a scenario, the settlement amount will be charged to the team's salary budget. Upon return to fitness, however, a player may be waived normally.

(B) TRANSFERS AND LOANS

An MLS player may be transferred or loaned at any time to a team outside the League (subject to that team's Federation's transfer window). The registration windows – the dates between which MLS may request the transfer certificate of an international player – are as follows:

January 21 – April 15 (Primary Window) July 15 – August 14 (Secondary Window)

(C) CONTRACT EXPIRATION

When a player's contract expires, the player does not count against the roster or budget of the team in question. A team retains the rights to the player indefinitely following the expiration of a contract only if attempts were made to re-sign the player.

(IV.) PLAYER RIGHTS

The following explains the status of player rights in specific instances:

OUT OF CONTRACT PLAYERS / OPTIONS NOT PICKED UP: a team retains the right of first refusal to the player indefinitely only if attempts were made to re-sign the player.

DRAFTED BUT NOT SIGNED: a player who was drafted by a particular team through the SuperDraft and did not sign, is placed on that team's "College Protected List" until the second December 31 immediately following the draft in question, after which the team loses the rights to sign the player.

PLAYER TRANSFERRED OUTSIDE MLS: If a team receives allocation money as a result of a player's transfer, the team does not retain a right of first refusal.

2009 MLS SCHEDULE

2003 WIL	.5 501	ILDUL		111	77
Schedule subject to change. All times	eastern.		Constant Marce 40		
WEEK 1 Thursday, March 19 New York at Seattle	Time 9 p.m.	TV ESPN2 / Deportes	Sunday, May 10 Los Angeles at Seattle WEEK 9	3 p.m.	TeleFutura
Saturday March 21		FSC/FSE	Saturday, May 16 Chicago at Toronto FC Colorado at New England	4 p.m. 7:30 p.m. 7:30 p.m.	
Columbus at Houston Chicago at FC Dallas Toronto FC at Kansas City Colorado at Chivas USA New England at San Jose	8 p.m. 8:30 p.m. 8:30 p.m. 10:30 p.m. 10:30 p.m.	FSC/FSE	Houston at New York Seattle at FC Dallas Kansas City at Real Salt Lake D.C. United at Chivas USA	7:30 p.m. 8:30 p.m. 9 p.m. 11 p.m.	FSC/FSE
Sunday, March 22 D.C. United at Los Angeles	3 p.m.	TeleFutura	Sunday, May 17 Columbus at Los Angeles	3 p.m.	TeleFutura
WEEK 2 Saturday, March 28 Toronto FC at Columbus Chicago at D.C. United New England at New York Kansas City at Colorado Houston at San Josettle Real Salt Lake at Seattle	4 p.m. 7:30 p.m. 7:30 p.m. 9:30 p.m. 10:30 p.m. 10:30 p.m.	FSC/FSE	WEEK 10 Saturday, May 23 New England at Toronto FC Real Salf Lake at D.C. United Los Angeles at FC Dallas San Jose at Houston Chivas USA at Kansas City Seattle at Colorado	TBD 7:30 p.m. 8:30 p.m. 8:30 p.m. 8:30 p.m. 9:30 p.m.	FSC / FSE
Sunday, March 29 Chivas USA at FC Dallas	3 p.m.	TeleFutura	Sunday, May 24 Chicago at New York	3 p.m.	TeleFutura
WEEK 3 Thursday, April 2 Columbus at Real Salt Lake	9 p.m.	ESPN2 / Deportes	WEEK 11 Wednesday, May 27 San Jose at Columbus	7:30 p.m.	
Saturday, April 4 Seattle at Toronto FC Houston at D.C. United	4 p.m. 7:30 p.m.	FSC/FSE	Thursday, May 28 Chicago at Chivas USA	10:30 p.m.	ESPN2 / Deportes
FC Dallas at New England Colorado at Los Angeles Sunday, April 5 New York at Chicago San Jose at Kansas City Columbus at Chivas USA	7:30 p.m. 10:30 p.m. 10:30 p.m. 3 p.m. 3 p.m. 8 p.m.	TeleFutura	Saturday, May 30 D.C. United at New England Colorado at New York Toronto FC at Houston Real Salt Lake at San Jose Columbus at Seattle Kansas City at Los Angeles	7:30 p.m. 7:30 p.m. 8:30 p.m. 10:30 p.m. 10:30 p.m. 10:30 p.m.	FSC/FSE
WEEK 4 Saturday, April 11 EC Dallas at Toronto EC	3:30 p.m.		Sunday, May 31 FC Dallas at Chicago	3 p.m.	TeleFutura
Saturday, April 11 FC Dallas at Toronto FC Chicago at San Jose D.C. United at Real Salt Lake Colorado at Columbus New York at Houston	4 p.m. 6 p.m. 7:30 p.m. 8:30 p.m.	TeleFutura FSC / FSE	WEEK 12 Thursday, June 4 New York at D.C. United	7:30 p.m.	ESPN2 / Deportes
Kansas City at Seattle Chivas USA at Los Angeles	10:30 p.m. 10:30 p.m.	ESPN2 / Deportes	Friday, June 5 Houston at Chicago	9 p.m.	
WEEK 5 Friday, April 17 New England at D.C. United Saturday, April 18	7 p.m.	ESPN2 / Deportes	Saturday, June 6 Los Angeles at Toronto FC Columbus at Kansas City Colorado at Real Salt Lake Seattle at Chivas USA	3:30 p.m. 8:30 p.m. 10 p.m. 10:30 p.m.	FSC/FSE
Saturday, April 18 Real Salf Lake at New York Kansas City at Chicago Seattle at Chivas USA Los Angeles at San Jose	7:30 p.m. 8:30 p.m. 10:30 p.m. 10:30 p.m.	FSC/FSE	Sunday, June 7 San Jose at FC Dallas New York at New England	3 p.m. 6 p.m.	TeleFutura
Sunday, April 19 Colorado at Houston Toronto FC at FC Dallas	3 p.m. 7 p.m.	TeleFutura	WEEK 13 Wednesday, June 10 Chivas USA at Houston	8:30 p.m.	ESPN2 / Deportes
WEEK 6 Wednesday, April 22 Chivas USA at Toronto FC Thursday, April 23 New York at Kansas City	7:30 p.m. 8 p.m.	ESPN2 / Deportes	Saturday, June 13 Chicago at D.C. United Houston at FC Dallas New England at Kansas City Real Salt Lake at Los Angeles San Jose at Seattle	7:30 p.m. 8:30 p.m. 8:30 p.m. 10:30 p.m. 10:30 p.m.	FSC/FSE
Saturday, April 25 Chicago at Columbus New England at Real Salt Lake	7 p.m.	FSC/FSE	Sunday, June 14 Chivas USA at Columbus	3 p.m.	TeleFutura
New England at Real Salt Lake Los Angeles at Colorado FC Dallas at Chivas USA San Jose at Seattle	9 p.m. 9:30 p.m. 10:30 p.m. 10:30 p.m.		WEEK 14 Wednesday, June 17 D.C. United at Seattle	11 p.m.	ESPN2 / Deportes
Sunday, April 26 D.C. United at New York Kansas City at Toronto FC WEEK 7	3 p.m. 5 p.m.	TeleFutura	Saturday, June 20 Los Angeles at San Jose Seattle at New York Columbus at FC Dallas	4 p.m. 7:30 p.m. 8:30 p.m. 8:30 p.m.	ESPN2 / Deportes FSC / FSE
Saturday, May 2 Columbus at Toronto FC FC Dallas at D.C. United Seattle at Chicago Real Salt Lake at Colorado New York at Los Angeles Chivas USA at San Jose	4 p.m. 7:30 p.m. 8:30 p.m. 9:30 p.m. 10:30 p.m. 10:30 p.m.	FSC/FSE	Real Salt Lake at Houston D.C. United at Colorado WEEK 15 Wednesday, June 24 New York at Toronto FC FC Dallas at Colorado	9:30 p.m. 7:30 p.m. 9:30 p.m.	
Sunday, May 3 Houston at New England	3 p.m.	TeleFutura	Saturday, June 27 New York at Columbus Toronto FC at Real Salt Lake	7:30 p.m 9:30 p.m.	FSC/FSE
WEEK 8 Wednesday, May 6 D.C. United at Kansas City Los Angeles at Real Salt Lake	8:30 p.m. 9:00 p.m.		Sunday, June 28 Colorado at Seattle Houston at Los Angeles	4 p.m. 11 p.m.	ESPN2 / Deportes
Friday, May 8 San Jose at New York	7:30 p.m.		WEEK 16 Saturday, July 4 D.C. United at Columbus Chicago at Colorado	7 p.m. 9 p.m.	ESPN2 / Deportes
Saturday, May 9 Kansas City at Columbus Toronto FC at D.C. United New England at Chicago FC Dallas at Houston Real Salt Lake at Chivas USA	7 p.m. 7:30 p.m. 8:30 p.m. 9 p.m. 10:30 p.m.	FSC / FSE ESPN2 / Deportes	New York at FC Dallas Houston at Kansas City San Jose at Real Salt Lake New England at Los Angeles	9 p.m. 9 p.m. 9 p.m. 9 p.m. 11 p.m.	FSC/FSE

2009 MLS SCHEDULE

k.s.		_	LOUD WILL	JOHL	DOLL
WEEK 17 Saturday, July 11 Houston at Seattle Kansas City at New England Columbus at Chicago Columbus at Colorado Los Angeles at Chivas USA Toronto FC at San Jose	4 p.m. 4 p.m. 8 p.m. 9:30 p.m. 10:30 p.m. 10:30 p.m.	ESPN2 / Deportes FSC / FSE	WEEK 26 Saturday, September 12 Colorado at Toronto FC Seattle at D.C. United Kansas City at New York Chicago at Real Salt Lake FC Dallas at Los Angeles	3:30 p.m. 7:30 p.m. 7:30 p.m. 9 p.m. 10:30 p.m.	FSC/FSE
WEEK 18 Saturday, July 18 Houston at Toronto FC	1 p.m.	ESPN2 / Deportes	Sunday, September 13 New England at Chivas USA Houston at Columbus	3 p.m. 5 p.m.	TeleFutura
Los Angeles at New York Real Salt Lake at Columbus Colorado at D.C. United San Jose at Chicago	6 p.m. 8 p.m. 8 p.m. 8:30 p.m.	FSC ⁷ /FSE	WEEK 27 Friday, September 18 New England at New York Colorado at San Jose	7:30 p.m. 11 p.m.	ESPN2 / Deportes
Sunday, July 19 Chivas USA at New England	6 p.m. ET		Saturday, September 19 Chivas USA at Seattle Real Salt Lake at Houston	3 p.m. 8:30 p.m.	FSC/FSE
WEEK 19 Friday, July 24 FC Dallas at Real Salt Lake	10 p.m.		FC Dallas at Kansas City Toronto FC at Los Angeles	8:30 p.m. 10:30 p.m.	
Saturday, July 25	2 n m	ESPN / Deportes	Sunday, September 20 Columbus at Chicago	3 p.m.	TeleFutura
Chicago at Seattle Toronto FC at Columbus New England at Houston Los Angeles at Kansas City New York at Colorado	3 p.m. 7:30 p.m. 8:30 p.m. 8:30 p.m. 9:30 p.m.		WEEK 28 Wednesday, September 23 San Jose at Colorado	9:30 p.m.	
D.C. United at San Jose WEEK 20	10:30 p.m.	FSC/FSE	Saturday, September 26 Los Angeles at Columbus Seattle at New England	7:30 p.m. 7:30 p.m.	
Wednesday, July 29 MLS All-Star Game (Opponent – TBD) Rio Tinto Stadium, Sandy, Utah	9:30 p.m. ESPN2 /	Deportes / TeleFutura	Real Salt Lake at FC Dallas Colorado at Kansas City Toronto FC at Chicago New York at Chivas USA	8:30 p.m. 8:30 p.m. 8:30 p.m. 10:30 p.m.	FSC/FSE
Saturday, August 1 Toronto FC at New England Real Salt Lake at Chicago	7:30 p.m. 8:30 p.m.		Sunday, September 27 San Jose at D.C. United	3 p.m.	TeleFutura
Kansas City at FC Dallas D.C. United at Houston Columbus at Colorado	8:30 p.m. 8:30 p.m. 9:30 p.m.	FSC/FSE	WEEK 29 Wednesday, September 30 New England at FC Dallas	8:30 p.m.	
Sunday, August 2 Seattle at San Jose	3 p.m.	TeleFutura	Friday, October 2 Chicago at Los Angeles	11 p.m.	ESPN2 / Deportes
WEEK 21 Thursday, August 6 Houston at FC Dallas	8 p.m.	ESPN2 / Deportes	Saturday, October 3 Seattle at Columbus Chivas USA at D.C. United	7:30 p.m. 7:30 p.m.	
Saturday, August 8 Los Angeles at New England Kansas City at D.C. United	6 p.m. 8 p.m.	FSC/FSE	New England at Colorado New York at San Jose	9 p.m. 11 p.m.	FSC/FSE
Seattle at Real Salt Lake Chivas USA at Colorado Columbus at San Jose	9 p.m. 9:30 p.m. 10:30 p.m.		Sunday, October 4 Kansas City at Houston	3 p.m.	TeleFutura
Sunday, August 9 New York at Toronto FC Chicago at Houston	3 p.m. 8:30 p.m.	TeleFutura	WEEK 30 Wednesday, October 7 FC Dallas at San Jose	10 p.m.	ESPN2 / Deportes
WEEK 22 Saturday, August 15 D.C. United at Toronto FC FC Dallas at Columbus	4 p.m. 7 p.m.		Saturday, October 10 San Jose at Toronto FC Columbus at New England Kansas City at Chivas USA	3:30 p.m. 7:30 p.m. 10:30 p.m.	FSC/FSE
Chivas USA at New York Houston at Real Salt Lake Seattle at Los Angeles	7 p.m. 7 p.m. 9 p.m. 11 p.m.	FSC/FSE	WEEK 31 Wednesday, October 14 New York at Real Salt Lake	10 p.m.	ESPN2 / Deportes
Sunday, August 16 Chicago at Kansas City	3 p.m.	TeleFutura	Saturday, October 17 Real Salt Lake at Toronto FC Chicago at New England	3:30 p.m. 6 p.m.	FSC/FSE
WEEK 23 Wednesday, August 19 Los Angeles at Chicago	9 p.m.	ESPN2 / Deportes	Chicago at New England Columbus at D.C. United Colorado at FC Dallas Seattle at Kansas City San Jose at Chivas USA	8 p.m. 8:30 p.m. 8:30 p.m. 10:30 p.m.	
Thursday, August 20 New England at Seattle	10 p.m.	ESPN2 / Deportes	Sunday, October 18 Los Angeles at Houston	3 p.m.	TeleFutura
Saturday, August 22 Los Angeles at D.C. United Kansas City at San Jose Toronto FC at Chivas USA	7:30 p.m. 10:30 p.m. 10:30 p.m.	FSC/FSE	WEEK 32 Thursday, October 22 Chivas USA at Chicago	8 p.m.	ESPN2 / Deportes
Sunday, August 23 FC Dallas at New York Colorado at Chicago Real Salt Lake at New England Seattle at Houston	3 p.m. 6 p.m. 6 p.m. 8:30 p.m.	TeleFutura	Saturday, October 24 Toronto FC at New York D.C. United at Kansas City Colorado at Real Salt Lake San Jose at Los Angeles FC Dallas at Seattle	7:30 p.m. 8:30 p.m. 9 p.m. 10:30 p.m. 10:30 p.m.	FSC/FSE
WEEK 24 Wednesday, August 26 Chivas USA at Real Salt Lake	9 p.m.		Sunday, October 25 Houston at Chivas USA New England at Columbus	3 p.m. 5 p.m.	TeleFutura
Saturday, August 29 Toronto FC at Seattle Sounders San Jose at New England D.C. United at Chicago Real Salt Lake at Kansas City Chived LISA at Lea Angelos	4 p.m. 7:30 p.m. 8:30 p.m. 8:30 p.m.	FSC / FSE	MLS CUP PLAYOFFS Conference Semifinals Game 1 Thursday, October 29 – Sunday, No	·	_ocation, TV - TBD)
Chivas USA at Los Angeles Sunday, August 30	11 p.m.	ESPN2 / Deportes	Conference Semifinals Game 2 Thursday, November 5 – Sunday, No	ovember 8 (Teams, Time,	Location, TV - TBD)
Houston at Colorado Columbus at New York	3 p.m. 6 p.m.	TeleFutura	Conference Championships Thursday, November 12 – Sunday, N	November 15 (Teams, Tin	ne, Location, TV – TBD)

FSC / FSE

 $\begin{array}{l} \textbf{MLS Cup 2009} \\ \textbf{November 21-22 (Teams, Date, Time, Location, TV-TBD)} \end{array}$

WEEK 25 Saturday, September 5 Kansas City at New England D.C. United at FC Dallas Toronto FC at Colorado

7:30 p.m. 8 p.m. 10 p.m.

2009 MLS PR DIRECTORS **CLUB DEPORTIVO CHIVAS USA** CHICAGO FIRE TOYOTA PARK Press Box Main Office (708) 496-6887 (708) 594-7200 (708) 496-6725 The Home Depot Center Press Box Main Office OFC: Lauren Brophy Keegan Pierce OFC: kpierce@cdchivasusa.com Eduard Cauich ecauich@cdchivasusa.com lbrophy@chicago-fire.com OFC: (310) 630-4554 COLUMBUS CREW Crew Stadium Press Box Main Office (614) 447-4289 (614) 447-2739 (614) 447-4190 David Lindholm OFC: (310) 630-4552 dlindholm@cdchivasusa.com OFC: Dave Stephany COLORADO RAPIDS Dick's Sporting Goods Park Press Box Main Office DStephany@TheCrew.com OFC: Jason Smith (614) 447-4176 JSmith@thecrew.com Jason Gilham D.C. UNITED RFK Stadium Press Box Main Office Jgilham@dsgpark.com FC DALLAS Pizza Hut Park Press Box Doug Hicks DHicks@dcunited.com Boris Flores OFC: (214) 705-8738 (214) 705-6700 (214) 705-6754 Main Office OFC: (202) 587-5452 Tony Nicholson OFC: BFlores@dcunited.com Kyle Sheldon tnicholson@fcdallas.net OFC: OFC: (202) 587-5450 Casey Bowman (214) 705-8739 ksheldon@dcunited.com OFC: HOUSTON DYNAMO Cristina Cruz (202) 587-5440 (713) 743-0562; (713) 743-0564 (713) 276-7500 OFC: (713) 276-7535 ccruz@dcunited.com Robertson Stadium Press Box Main Office Main Office Rocky Harris rharris@houstondynamo.com Lester Gretsch Igretsch@houstondynamo.com Jonathan Yardley jyardley@houstondynamo.com KANSAS CITY WIZARDS CommunityAmerica Ballpark Press Box Main Office (913) 568-2213 (913) 387-3400 (913) 387-3405 OFC: (713) 276-7522 OFC: Rob Thomson RThomson@kcwizards.com OFC: (713) 276-7520 Dave Borchardt dborchardt@kcwizards.com OFC: (913) 387-3423 Kyle Rogers krogers@kcwizards.com OFC: (913) 387-3443 LOS ANGELES GALAXY The Home Depot Center Press Box (310) 630-2288 (310) 630-2200 (310) 630-2214 Main Office NEW ENGLAND REVOLUTION Gillette Stadium Press Box Main Office Patrick Donnelly PDonnelly@lagalaxy.com OFC: (508) 384-1960 (508) 543-8200 (508) 549-0496 OFC: Justin Pearson (310) 630-2216 OFC: Lizz Summers JPearson@lagalaxy.com OFC: lizzs@revolutionsoccer.net Jaime Cardenas (310) 630-2215 Jeff Lemieux OFC: (508) 549-0185 jcardenas@lagalaxy.com jlemieux@revolutionsoccer.net REAL SALT LAKE Rio Tinto Stadium Press Box Main Office Trey Fitz-Gerald tfitz@realsaltlake.com RED BULL NEW YORK Giants Stadium Press Box Main Office (201) 842-5551 (201) 583-7000 (201) 583-7038 OFC: Andrew McGowan OFC: Andrew.mcgowan@newyorkredbulls.com Ernesto Motta John Koluder OFC: (801) 727-2716 OFC: (201) 583-7030 JKoluder@realsaltlake.com Elliot Fall emotta@newyorkredbulls.com Robert Sierra OFC: (801) 727-2718 OFC: (201) 583-7026 efall@realsaltlake.com rsierra@newyorkredbulls.com Brian Tsao OFC: (201) 583-7016 SAN JOSE EARTHQUAKES (510) 563-2294 (408) 554-5107 (408) 556-7700 (408) 556-7723 Oakland-Alameda County Coliseum Press Box Buck Shaw Stadium Press Box btsao@newyorkredbulls.com OFC: Mike Antonaccio (201) 583-7057 Main Office michael.antonaccio@newyorkredbulls.com Jed Mettee OFC: TORONTO FC BMO Field Press Box Main Office jmettee@sjearthquakes.com (416) 263-5863 (416) 815-5400 OFC: (416) 815-5400 x5399 OFC: Flor Rivera (408) 556-7705 frivera@sjearthquakes.com Michelle Lissel SEATTLE SOUNDERS FC Frank MacDonald FrankM@soundersFC.com mlissel@torontofc.ca OFC: (425) 203-8310 PHILADELPHIA PR (2010) Steve Aaron (Neiman Group) Saaron@neimangroup.com OFC: (717) 232-5554 Zac Kaplan OFC: (425) 203-8304

GETTYIMAGES OFC: (646) 613-3658 Michael.klein@gettyimages.com

ELIAS SPORTS BUREAU
Main Office OFC: (212) 869-153C
Chris Slowik OFC: (212) 798-0722
Slowik@esb.com (Contact Chris Slowik via phone for ERTSS (212) 869-1530 (212) 798-0723 problems, if Chris is not available call main office using number above.)

O: 212-450-1262

MLS / SUM COMMUNICATIONS

Will Kuhns O: (212) 450-1206 Stephen Rodriguez O: (212) 450-1227 Will.Kuhns@mlsnet.com Stephen.Rodriguez@mlsnet.com Dan Courtemanche

Ben Spencer O: (212) 450-1222 Ben.Spencer@mlsnet.com Sean Dennison O: (212) 450-1223

Marisabel.Munoz@mlsnet.com Sean.Dennison@mlsnet.com

Rick Lawes Rick.Lawes@mlsnet.com

zack@soundersfc.com Suzanne Lavender

Josh.weill@mlb.com Dante Carnevale

Dante.carnevale@mlb.com Rich Zuckerman

Rich.Zuckerman@mlb.com

MLSnet.com Rance Piatt Rance Piatt@mlb.com

Josh Weill

suzannel@seahawks.com

Susan Marschall O: (212) 450-1292 Susan.Marschall@mlsnet.com

Kristel Valencia O: (212) 450-1415 Kristel.Valencia@mlsnet.com Gabe Gabor Gabe.Gabor@mlsnet.com

OFC:

OFC:

OFC:

OFC:

OFC:

(425) 203-8024

(212) 485-6119

(212) 485-6112

(212) 485-8415

(212) 485-3460

O: (212) 450-1225

Dan.Courtemanche@mlsnet.com

OPPONENTS





2009 ROSTER

2008 IN REVIEW

QUAKES HISTORY

MLS INFO

OPPONENTS































































































OPPONENTS



18400 Avalon Blvd., Suite 500 • Carson, CA 90746

Tel: 310.630.4550 • Fax: 310.630.4551 • www.cdchivasusa.com

Co-Owner	Jorge Vergara
President/Co-Owner	Antonio Cue
President & CEO	Shaun Hunter
Director of Soccer	Dennis te Kloese
Head Coach	Preki Radosavljevic
Assistant Coaches	Mike Matkovich
Leo Perco	vich, Kevin Esparza
Conference	
2008 Record	12-11-7
2008 PlayoffsCo	nference Semifinals
2008 Home Record	7-4-4
2008 Road Record	5-7-3

P.R. Contacts: Keegan Pierce Edward Cauich David Lindholm	310.630.4554
Stadium The Surface Press Box Phone Opened MLS Capacity Field Dimensions	Grass 310.630.2288 June 1, 2003

SJ vs. CHV All-Time R	
Regular Season	2-2-3
Home	1-1-1
Away	1-1-2
Plavoffs	0-0-0
U.S. Open Cup	0-0-0
All-Time Scoring	SJ 9, CHV 7

All-Time Result	ts
	CHV3-3 T
09.10.05vs.	
	CHV1-2 W CHV0-1 L
	CHV0-0 T CHV0-1 L
05.02.09vs.	CHV 7:30 p.m. PT CHV 7:30 p.m. PT

San	Jose E	artnqua	Chivas USA					
1	2	OT	Tot.	1	2	OT	Tot.	
2	7	0	9	2	5	0	7	
43	55	0	98	33	44	0	77	
16	23	0	39	13	14	0	27	
49	48	0	97	65	67	0	132	
13	9	0	22	7	15	0	22	
21	25	0	46	16	15	0	31	
	1 2 43 16 49 13	1 2 2 7 43 55 16 23 49 48 13 9	1 2 OT 2 7 0 43 55 0 16 23 0 49 48 0 13 9 0	2 7 0 9 43 55 0 98 16 23 0 39 49 48 0 97 13 9 0 22	1 2 OT Tot. 1 2 7 0 9 2 43 55 0 98 33 16 23 0 39 13 49 48 0 97 65 13 9 0 22 7	1 2 OT Tot. 1 2 2 7 0 9 2 5 43 55 0 98 33 44 16 23 0 39 13 14 49 48 0 97 65 67 13 9 0 22 7 15	1 2 OT Tot. 1 2 OT 2 7 0 9 2 5 0 43 55 0 98 33 44 0 16 23 0 39 13 14 0 49 48 0 97 65 67 0 13 9 0 22 7 15 0	

Remarks:

All-Time Regular-Season	Series L	andere.		
Goals	2		1	7 players tied
Assists	4	Dwayne De Rosario	1	5 players tied
Shots	12		9	Ante Razov
Shots on Goal	6	Brian Ching	4	Ante Razov
Fouls Committed	9	Ricardo Clark	12	Douglas Sequeira
Fouls Suffered	15	Alejandro Moreno	11	Francisco Mendoza
Wins	2	Pat Onstad	1	Guzan/Kennedy
Losses	2	Joe Cannon	1	Garcia/Guzan
Shutouts	1	Cannon/Onstad	1	3 players tied
Saves	13	Joe Cannon	19	Brad Guzan
Goals Allowed	5	Pat Onstad	7	Brad Guzan
All-Time Regular-Season	Series G	ame Highs:		
Goals	1	9 players tied	1	7 players tied

Goals	1	9 players tied	1	7 players tied
Assists	2	Davis/De Rosario	1	5 players tied
Shots	5	Brian Ching (4/9/05)	5	Ante Razov (7/5/08)
Shots on Goal	3	3 players tied	3	Razov/Braun
Fouls Committed	6	Brian Ching (4/9/05)	5	Ramirez/Torres
Fouls Suffered	6	Dwayne De Rosario (9/17/05)	5	Hector Cuadros (4/9/05
Saves	5	Joe Cannon (twice)	7	Brad Guzan (6/12/05
Goals Allowed	3	Pat Onstad (4/9/05)	3	Brad Guzan (4/9/05)


#	POS	PLAYER	GP	GS	MIN	G	Α	SHT	SOG	FC	FS	OFF	CK	С	Ε	CP
11	MID	Ned Grabavoy	8	3	334	1	0	7	3	5	5	0	0	0	0	0
17	FWD	Arturo Alvarez	10	7	583	0	3	19	9	3	10	0	11	1	0	0
2	MID	Eric Denton	10	10	855	0	2	7	1	10	8	1	14	1	0	5
3	DEF	Nick Garcia	9	9	800	0	1	1	0	6	8	0	0	0	0	0

#	POS	GOALKEEPER	GP	GS	MIN	SHTS	SV	GA	GAA	PG	PA	W	L	Т	so	ОТ
1	GK	Joe Cannon	12	12	1080	60	43	17	1.42	1	1	3	5	4	1	0-0-0

6000 Victory Way • Commerce City, CO 80022

Tel: 303.727.3500 • Fax: 303.727.7526 • www.coloradorapids.com

DD Contactor



P.R. Contacts.	
Jason Gilham	303 727 3508
oddori Oililairi	.000.121.0000

StadiumDid	k's Sporting Goods Park
Surface	Grass
Press Box Phone	303.727.3555
Opened	2007
MLS Capacity	18,086
Field Dimensions	75 yds. by 120 yds.



SJ vs. COL All-Time Results Regular Season 20-16-6 Home 10-7-4 Away 10-9-2 Shootout (1996-99) 1-2 Overtime (2000-03) 0-0-2 Playoffs 0-0-0 U.S. Open Cup 0-0-0 All-Time Scoring SJ 64, COL 58

	Sar	Jose E	arthqua	Colorado Rapids				
Category	1	2	OT	Tot.	1	2	OT	Tot.
Goals	27	37	0	64	27	31	0	58
Shots	248	289	3	540	241	251	0	492
Shots on Goal	116	132	1	249	128	107	0	235
Fouls	306	313	2	621	312	340	3	655
Offsides	78	66	0	144	74	86	0	160
Corner Kicks	109	118	4	231	84	84	0	168

All-Time R	Regular-Season	Series	Leaders:
------------	----------------	--------	----------

Goals	- /	Ronald Cernios
Assists	7	Barrett/Donovan
Shots	35	Ronald Cerritos
Shots on Goal	18	Ronald Cerritos
Fouls Committed	38	Ramiro Corrales
Fouls Suffered	53	Richard Mulrooney
Wins	7	Joe Cannon
Losses	6	Cannon/Kramer
Shutouts	5	Joe Cannon
Saves	71	Joe Cannon
Goals Allowed	20	David Kramer

All-Time Regular-Season Series Game Highs:

Assists	2	8 players tied	
Shots	6	4 players tied	
Shots on Goal	4	3 players tied	
Fouls Committed	5	7 players tied	
Fouls Suffered	6	Mulrooney/Donovan	
Saves	12	Joe Cannon (7/8/00)	
Goals Allowed	4	David Kramer (5/27/99)	

2 4 players tied

2 5 players tied 2 8 players tied 7 Henderson/Bray

7 Marcus Hahnemann 4 Joe Cannon 3 Scott Garlick 43 Marcus Hahnemann 14 Marcus Hahnemann

10 Paul Bravo9 Paul Bravo46 Chris Henderson28 Paul Bravo41 Chris Henderson34 Paul Bravo

~	o playoro tioa
7	Henderson/Bravo
4	Agogo/Dely Valdes
7	Matt Okoh (6/3/00)
7	Alain Nkong (5/25/05)
9	Joe Cannon (8/28/04)
5	Scott Garlick (8/25/01)

#	POS	PLAYER	GP	GS	MIN	G	Α	SHT S	SOG	FC	FS	OFF	CK	С	Е	CP
11	MID	Ned Grabavoy	8	6	561	2	2	5	3	3	9	2	5	0	0	0
19	F/M	Ryan Johnson	4	1	121	1	0	3	2	2	2	0	0	0	0	0
12	MID	Ramiro Corrales	26	20	1925	0	2	28	9	41	35	2	1	3	0	12
22	M/D	Kelly Gray	14	13	1153	0	2	6	- 1	10	12	0	0	0	0	0
5	DEF	Ryan Cochrane	9	9	737	0	1	0	0	13	3	1	0	2	0	0

															_		
	#	POS	GOALKEEPER	GP	GS	MIN	SHTS	SV	GA	GAA	PG	PA	W	L	T	SO	OT
- [1	GK	Joe Cannon	18	18	1626	104	80	22	1.22	0	0	8	8	2	5	0-0-1

All-Time Results

05.08.96. 07.17.96. 08.25.96. 09.08.96. 07.04.97. 07.25.97. 09.17.97. 09.28.97. 03.28.98. 05.09.98. 06.06.98. 08.29.98. 03.27.99. 06.03.99. 10.01.99.	vs. COLat COLat COLvs. COLvs. COLvs. COLvs. COLat COLat COL	2-1 1-0 3-1 1-3 1-2 2-1 1-3 2-2 (3-4) 3-2 0-2 1-3 2-2 (4-3) 2-4 4-3 0-0 (0-3)	WWWWLLWLLWLLWLWLWW
08.25.01	at COLvs. COLvs. COLat COLat COLvs. COLvs. COLvs. COLvs. COLat COL	0-3 2-1 0-2 1-2 0-0 (OT) 0-1 3-1 0-0	WLWWLWLLTLWTW
05.25.05 06.29.05 07.20.05 08.13.05 04.19.08 08.13.08 09.18.09	at COL vs. COL at COL vs. COL vs. COL vs. COL vs. COL	1-0 2-1 1-1 2-0 1-1	W W W T PT

Remarks:

& Played at Stanford



9200 World Cup Way, Suite 202 • Frisco, TX 75034 Tel: 214.705.6700 • **Fax:** 214.705.6799 • www.fcdallas.net

Investor-Operator: President/GM: Head Coach:	Michael Hitchcock Schellas Hyndman
Assistant Coaches:	John Ellinger
Marco Ferru	zzi, Drew Keeshan
Conference:	Western
2008 Record:	8-10-12
2008 Playoffs:	Did Not Qualify
2008 Home Record:	
2008 Road Record:	

P.R. Contacts: Tony Nicholson	214.705.6718
Stadium: Surface: Press Box Phone:	Grass 214.705.8738
Opened:	2004 20,500 74 yds. by 117 yds.

SJ vs. FCD All-Time I	Result	S												
Regular Season:		19-13-6												
Home:														
Away:		8-8-3												
Shootout (1996-99):		4-3												
Overtime (2000-03):														
Playoffs		0_0_0												
U.S. Open Cup		0 0 0												
All Time Seering C	164 [0-0-0												
All-Time ScoringSJ 64, FCD 41														
San Jose Earthquakes FC Dallas														
Category	1	2	ΟŢ	Tot.	1	2	ΟŢ	Tot.						
Goals	36	28	0	64	19		0	41						
Shots	224		0	468	222		-	464						
Shots on Goal Fouls	107 278		0	235 562	94 301			198 614						
Offsides	42	38	0	80	56			107						
Corner Kicks	90	107	0	197	114		0	215						
COITIEI NICKS	90	107	U	191	114	101	U	213						
All-Time Regular-Season S	eries L	eaders:												
Goals		Landon			6	Jason K	reis							
Assists	8	Cerritos/	Mulroor	ney	6	Jason K	reis							
Shots	36	Ronald (Cerritos			Jason K								
Shots on Goal	17					Jason K								
Fouls Committed	33	John Do	yle			Jason K								
Fouls Suffered	47	Richard	Mulroor	ney		Oscar P								
Wins	/	Pat Ons	tad			Mark Do								
Losses	5					Matt Jor								
Shutouts		Cannon				Mark Do								
Saves	49					Mark Do								
Goals Allowed	11	Cannon/	Unstad		20	Matt Jor	aan							
All-Time Regular-Season S	eries G	ame High	ns:											
Goals	3			ario (9/27	(03) 3	D. Washi	ngton (7/	18/97)						
Assists	3			(9/13/98)		Suarez/I		,						
Shots	6	Eric Wynalda (8/22/98) 6 Jason Kreis (5/15/99												
Shots on Goal	4			(4/22/00)		3 player		,						
Fouls Committed	5	6 players	s tied		7	Farrer/P	areja							

All-Time R	esul	ts		
04.14.96	at	DAL	0-0 (1-2)	L
06.08.96	at	DAL	1-4	L
08.22.96			0-0 (3-2)	W
09.11.96			2-2 (1-3)	L
04.05.97			1-2	L
06.28.97			3-1	W
07.18.97			1-3	Ļ
09.11.97		DAL	0-1	Ļ
04.05.98 &			2-2 (2-3)	L
04.18.98		DAL		W
08.22.98			1-1 (2-0)	W
09.13.98 05.01.99		DAL	3-1	W
05.01.99		DAL		٧٧
05.22.99			1-1 (3-1)	w
09.11.99			0-1	Ľ
04.22.00			5-0	w
09.09.00			1-2	ï
04.14.01			0-1	Ē
05.23.01	at	DAL	2-0	W
03.23.02	at	DAL	2-0	W
07.13.02	at	DAL	1-2	L
07.20.02			4-0	W
08.21.02			3-1	W
06.14.03			2-1	W
07.26.03			3-0	W
08.13.03			3-0	W
09.27.03 05.15.04			5-2 2-1	W
07.07.04			1-2	L
08.21.04			3-0	W
10.16.04			2-2	T
05.14.05			0-0	Τ̈́
07.02.05			2-2	Ť
09.03.05			2-0	Ŵ
09.24.05			1-1	Ť
05.03.08			0-0	Ť
10.02.08		FCD		Τ
06.07.09			12 p.m.	
10.07.09	VS.	FCD	7 p.m.	PΤ

POS PLAYER GS A SHT SOG FC FS OFF CK E CP 12 MID Ramiro Corrales 18 1551 28 6 0 18 M/D Kelly Gray 660 Λ 0 17 FWD Arturo Alvarez F/M Ryan Johnson 9 2 36 0 0 0 0 0 GK Joe Cannon 27 2475 0 0 0 0 0 DEF Nick Garcia 24 2106 20 MID Ned Grabavoy 11

9 Brian Ching (8/21/04)

10 Pat Onstad (5/15/04)

4 Tom Liner (6/8/96)

#	POS	GOALKEEPER	GP	GS	MIN	SHTS	SV	GA	GAA	PG	PA	W	L	Т	SO	OT
1	GK	Joe Cannon	28	27	2475	135	95	35	1.27	6	6	8	13	6	6	0-0-0

Remarks:

& Played at Stanford

Fouls Suffered

Goals Allowed

Saves

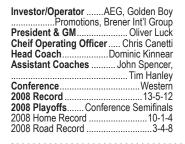
Lawrence Lozzano (8/22/96)

3 players tied

Jordan/Cassar

1415 Louisiana Street, Suite 3400 • Houston, TX 77002

Tel: 713.276.7500 • Fax: 713.276.7580 • www.houstondynamo.com



P.R. Contacts: Rocky Harris Lester Gretsch Jonathan Yardley	713.276.7522
Stadium	
Press Box Phone	713.743.0652

Field Dimensions..... 75 yds. by 115 yds.



Regular Season	1-1-1
Home	
Away	0-1-0
Shootout (1996-99)	0-0
Shootout (1996-99) Overtime (2000-03)	0-0-0
Playoffs	
U.S. Open Cup SJ 4	HOU 4
	,

SJ vs. HOU All-Time Results

	San	Jose E	arthqu	Houston Dynamo					
Category	1	2	OT	Tot.	1	2	OT	Tot	
Goals	0	4	0	4	1	3	0	4	
Shots	15	16	0	31	15	17	0	32	
Shots on Goal	7	9	0	16	5	8	0	13	
Fouls	14	15	0	29	14	23	0	37	
Offsides	2	3	0	5	4	2	0	(
Corner Kicks	9	10	0	19	11	10	0	2	

All-Time Regular-Season Series Leaders:													
Goals	1	4 players tied	2	Ching/Holden									
Assists	1	Alvarez/Grabavoy	1	Davis/Mullan									
Shots	9	Ryan Johnson	11	Stuart Holden									
Shots on Goal	5	Ryan Johnson	6	Stuart Holden									
Fouls Committed	3	3 players tied	6	Eddie Robinson									
Fouls Suffered	8	Francisco Lima	6	Brian Ching									
Wins	1	Joe Cannon	1	Pat Onstad									
Losses	1	Joe Cannon	1	Pat Onstad									
Shutouts	0		0										
Saves	9	Joe Cannon	10	Pat Onstad									
Goals Allowed	4	Joe Cannon	4	Pat Onstad									

All-Time Regular-Season Series Game Highs:

Goals Assists Shots Shots on Goal	1 6	4 players tied Grabavoy/Alvarez Ryan Johnson (5/22/08) Ryan Johnson (5/22/08)
Fouls Committed Fouls Suffered Saves Goals Allowed	3 6 4	Scott Sealy (9/13/08) Francisco Lima (9/13/08) Joe Cannon (10/15/08) Joe Cannon (10/15/08)

#	POS	PLAYER	GP	GS	MIN	G	Α	SHT S	OG	FC	FS	OFF	CK	С	Е	СР
17	FWD	Arturo Alvarez	12	7	646	2	2	17	7	10	8	0	8	1	0	0
11	MID	Ned Grabavoy	4	3	292	0	1	3	1	4	4	0	1	0	0	0

#	POS	GOALKEEPER	GP	GS	MIN	SHTS	SV	GA	GAA	PG	PA	W	L	Т	SO	OT
1	GK	Joe Cannon	10	10	900	45	26	17	1.70	1	1	3	4	3	2	0-0-0

All-Time Results

02.13.08 & 02.16.08 %				L T
05.22.08	vs.	HOU	2-1	W
09.13.08	vs.	HOU	1-1	Τ
10.15.08	.at	HOU	1-2	L
03.28.09	.vs.	HOU	7:30 p.m.	PT
05.23.09	at	HOU	5:30 p.m.	PΤ

Remarks:

Stuart Holden (10/15/08)
 Davis/Mullan
 Stuart Holden (10/15/08)
 Stuart Holden (10/15/08)
 Jaqua/Mullan
 Jalyaers tied
 Pat Onstad (twice)
 Pat Onstad (5/22/08)



18400 Avalon Blvd., Suite 200 • Carson, CA 90746 Tel: 310.630.2200 • **Fax:** 310.630.2250 • www.lagalaxy.com

Investor/Operator Pres. of Bus. Ops GM/Head Coach Associate Head Coa Assistant Coaches	
Conference	Western
2008 Record	8-13-9
2008 Playoffs	Did Not Qualify
2008 Home Record.	6-4-5
2008 Road Record	2-9-4

P.R. Contacts: Patrick Donnelly Justin Pearson	310.630.2214 310.630.2216
	.The Home Depot CenterGrass
Dress Day Dha	210 620 2200

StadiumThe	Home Depot Center
Surface	Grass
Press Box Phone	310.630.2288
Opened	2003
MLS Capacity	27,000
Field Dimensions	75 yds. by 120 yds.

All-Time Results

Ho	me:	r Season:			9-9-	.3										
Αw	ay:.				4-14-	-2										
Sh	ooto	ut (1996-99):			1-	4										
		ne (2000-03): .														
		s														
		en Cup														
ΔΙΙ.	.Tim	e Scoring	3.1.66	. I	AG 8	4										
~		c cooming	00 00									4		0-		
C-4.						Earth					1	.os A		es Ga		
	egory			1 25	2 29		0	Tot . 54			26		2 39	OT		Tot. 65
Goa Sho				25 35	255		7	497			232		งย 75	7		514
	ts on	Cool	_	33 10	110		3	223			108		75 35	1		244
Foul		Goal		37	316		ა 8	661			314		ວວ 17	12		244 643
	ides			5 <i>1</i> 65	65		o 1	131		•	52		57	2		111
	iues ner Ki	rke		03	100		2	206			110		97	2		209
CUII	ICI IVI	UNO	- '	04	100		_	200	'		110		31	2		203
AII-	Time	Regular-Season S	Series	s Le	aders	:										
Goa		•				d Cerri	itos				6	Car	los R	luiz		
Assi	ists			8	Ronal	d Cerri	itos				12	Mauricio Cienfuegos				
Shots 36 Dwayne De Rosar				ario			41	41 Cobi Jones								
Sho	ts on	Goal				d Cerri					21	Car	los R	luiz		
Foul	ls Cor	nmitted		32	John I	Doyle					37	Tyro	one N	/larsha	II	
Foul	ls Suf	fered		42	Richa	rd Mulr	oon	ey			77	Cob	i Jon	nes		
Win:	S			5	Pat Onstad				14							
Loss	ses			8	Joe Cannon				8	Kevin Hartman						
Shu	touts			3	Pat O	nstad					7	Kev	in Ha	artman		
Sav	es			51	Joe C	annon					116	Kev	in Ha	artman		
Goa	ls Allo	wed	:	23	Joe C	annon					31	Kev	in Ha	artman		
ΛII_	Timo	Regular-Season S	Sarias	· C·	ma Hi	ahe										
Goa		Negulai-Season (Jei ies	2		ers tie	ч				3	1/20	דבווח	/Budd	۵	
Assi				3		d Cerri		(8/17	/97)		3			ienfue		
Sho				8		ne De l				/041	7			etyan (4		
	ts on	Goal				ers tie		(,				uiz (10		
		nmitted		7		Johnso		3/14/0	(80		7			all (10		
	ls Suf			7		do Esp				()	8			nes (8/		
Savi				10		nstad (,	10			artman		
Goa	ls Allo	wed				Canno		,			4			Hartma		,
#	POS	PLAYER	GP	GS	MIN	G	Α	SHT S	OG	FC	FS	OFF	CK	С	Ε	CF
17	FWD	Arturo Alvarez	14	9	780	2	1	25	12	16	13	4	4	5	0	10
5	DEF	Ryan Cochrane	16	13	1171	2	0	4	3	26	8	2	0	4	1	3
6	FWD	Darren Huckerby	1	1	90	1	1	3	2	0	- 1	0	5	0	0	0
11	MID	Ned Grabavoy	4	4	317	1	0	6	3	2	4	0	1	0	0	C
12	MID	Ramiro Corrales	22	19	1633	0	2	25	5	28	28	0	19	3	0	6
2	MID	Eric Denton	17	15		0	2	6	3	15	14	0	13	1	0	4
22	M/D	Kelly Gray	17	14	1275	0	1	14	4	10	6	1	0	2	0	9
						A1186					_		_			_
#	POS	GOALKEEPER	GP	GS	MIN	SHTS	S۷	GA	GAA	A PG	PA	W	L	T SO		01

All-Tille Result	3	
	LAG 1-2	L
05.12.96vs. 09.01.96vs.	LAG1-1 (1-3) LAG2-4	Ł
09.01.96vs. 09.15.96at	LAG	L W
	LAG 0-2	Ĺ
09.29.96 *at 10.02.96 *at 04.12.97vs.	LAG 0-2 LAG 4-1	W
05.18.97at	LAG1-1 (2-3)	
05.18.97 at 08.17.97 at 09.21.97 vs. 03.21.98 at	LAG3-2 LAG2-3	Ŵ
09.21.97vs. 03.21.98at	LAG3-3 (1-3)	Ļ
06.27.98VS.	LVC 00/3 1/	ŀ
00.20.00at	LAG 1-0	W
04.03.99vs. 04.24.99 at	LAG1-1 (4-2) LAG0-1	W
08.07.99vs.	LAG 1-4	L
05.17.00vs.	LAG1-3 LAG0-0 (OT)	L T
05.27.00at	LAG1-1 (OT) LAG0-2	T
08.26.00vs.	LAG 0-3	Ŀ
08.30.00at 04.07.01at	LAG	W
06 09 01 vs	LAG	W
07.24.01 #vs. 10.21.01 %at	LAG	W
07.04.02at		Ĺ
07.07.02vs. 08.07.02 # vs	LAG1-0 LAG0-1 (OT)	W
08.07.02 #vs. 09.14.02at	LAG0-1	Ē
04.00.00	LAG	W
04.26.03 vs. 06.18.03 at 10.18.03 vs. 11.01.03 * at	LAG1-1 (OT) LAG1-1 (OT) LAG0-3	Ť
10 25 03 vs	LAG 1-1 (OT)	Ŧ
11.01.03 *at	LAG	L W
05 22 04 vs	LAG4-2	W
07.04.04at	LAG 1-2 LAG 1-2	L
09.11.04	LAG0-0	Ŧ
05.21.05at	LAG 1-2 LAG 3-0	W
08.24.05 #vs.	LAG1-2	L
08.27.05vs. 10.15.05 at	LAG2-1 LAG3-1	W
10.23.05 *at	LAG1-3	Ĺ
	LAG1-1 LAG0-2	Ł
06 14 08 vs	LAG	L
08.03.08 &vs. 04.18.09 &vs.	LAG 7:30 p.m.	PT
06.20.09 &vs. 10.24.09vs.	LAG 3-2 LAG 7:30 p.m. LAG 1 p.m. LAG 7:30 p.m.	PT
10.24.03	LAO 7.30 p.iii.	
Remarks:		

% MLS Cup Championship
* MLS Cup Playoffs
Lamar Hunt U.S. Open Cup

& Played at Oakland Coliseum

GK Joe Cannon

23 2080 124 85 34 1.47 5 7 7 11 5 6 0-0-1

9256 South State Street / One Rio Tinto Way • Sandy, UT 84070 Tel: 801.727.2701 • Fax: 801.727.1459 • www.realsaltlake.com

P.R. Contacts:

 Trey FitzGerald
 801.727.2717

 John Koluder
 801.727.2716

 Elliott Fall
 801.727.2718

 Stadium:
 Rio-Tinto Stadium

 Surface:
 Grass

 Press Box Phone:
 801.727.2777

 Opened:
 2008

 MLS Capacity:
 20,008

 Field Dimensions:
 75 yds. by 120 yds.



All-Time Results

Τ	2-2	RSL	at	04.30.05	
W	3-0	RSL	VS.	06.18.05	
W	1-0	RSL	at	08.20.05	
Τ	2-2	RSL	VS.	10.08.05	
L	1-3	RSL	at	05.31.08	
Τ	0-0	RSL	at	06.18.08	
L	2-3	RSL	VS.	09.27.08	
PT	7:30 p.m.	RSL	vs.	05.30.09	
PT	6 n m	RSI	at	07 04 09	

Remarks:

SJ vs. RSL All-Time Results Regular Season 2-2-3 Home 1-1-1 Away 1-1-2 Playoffs 0-0-0 U.S. Open Cup 0-0-0 All-Time Scoring SJ 11, RSL 10

San Jose Earthquakes Real Salt Lake Category OT Tot. OT Tot. Goals Shots Shots on Goal Fouls Offsides Corner Kicks

All-Time Regular-Season Series Leaders:

Goals	2	Chung/Huckerby	2	3 players tied
Assists	3	Cerritos/De Rosario	2	Javier Morales
Shots	9	Cerritos/Mullan	11	Jason Kreis
Shots on Goal	6	Brian Mullan	5	3 players tied
Fouls Committed	10	Eddie Robinson	10	Andy Williams
Fouls Suffered	12	Alejandro Moreno	15	Andy Williams
Wins	2	Pat Onstad	2	Nick Rimando
Losses	2	Joe Cannon	1	Countess/Nolly
Shutouts	2	Pat Onstad	1	Nick Rimando
Saves	18	Joe Cannon	15	D.J. Countess
Goals Allowed	6	Joe Cannon	5	D.J. Countess

All-Time Regular-Season Series Game Highs:

Goals	2	Darren Huckerby (9/27/08)
Assists	2	Ronald Cerritos (6/18/05)
Shots	5	Brian Mullan (10/8/05)
Shots on Goal	4	Brian Mullan (4/30/05)
Fouls Committed	5	4 players tied
Fouls Suffered	8	Alejandro Moreno (6/18/05)
Saves	7	Joe Cannon (twice)
Goals Allowed	3	Joe Cannon (twice)

#	POS	PLAYER	GP	GS	MIN	G	Α	SHT	SOG	FC	FS	OFF	CK	С	Е	СР
20	FWD	John Cunliffe	5	2	191	3	0	10	3	3	2	1	0	0	0	0
6	FWD	Darren Huckerby	1	1	90	2	0	3	2	0	2	2	3	0	0	0
17	FWD	Arturo Alvarez	12	10	852	1	2	25	14	8	13	5	22	0	0	0
22	M/D	Kelly Gray	9	6	610	1	0	4	1	9	4	0	1	2	0	0
5	DEF	Ryan Cochrane	10	9	848	0	1	5	0	14	2	0	0	2	0	0

Lluckerby (0/07/00)

#	POS	GOALKEEPER	GP	GS	MIN	SHTS	SV	GA	GAA	PG	PA	W	L	T	SO	OT
1	GK	Joe Cannon	10	10	900	65	47	15	1.50	3	4	4	4	2	4	0-0-0

2 Kreis/Movsisyan1 7 players tied9 Yura Movsisyan (9/27/08)

5 Yura Movsisyan (9/27/08)
 4 3 players tied
 7 Andy Williams (8/20/05)
 13 D.J. Countess (4/30/05)
 3 D.J. Countess (6/18/05)

SEATTLE SOUNDERS FC



12 Seahawks Way • Renton, WA 98056 Tel: 425.203.8000 • **Fax:** 425.203.8040 • www.soundersfc.com

Majority OwnerJoe Roth	
Owner/General Manager Adrian Hanauer	
Chief Executive Officer Tod Leiweke	
Chief Operating OfficerJohn Rizzardini	
Technical Director Chris Henderson	
Head CoachSigi Schmid	
Assistant CoachesBrian Schmetzer,	
Ezra Hendrickson, Tom Dutra	
ConferenceWestern	

Suzanne Lavender Zac Kaplan	425.203.8310 425.203.8024 425.203.8304 425.203.8021
Surface Press Box Phone Opened	Qwest Field Artificial206.381.7236/7237 200224,500TBD

All-Time Results

04.25.09at	SEA 7:30 p.m. PT
06.13.09at	SEA 7:30 p.m. PT
08.02.09vs.	SEA 12 p.m. PT

7000 S. Harlem Ave. • Bridgeview, IL 60455 Tel: 708.594.7200 • **Fax:** 708.496.6050 • www.chicago-fire.com

Investor-Operator	. Andrew Hauptman, Andell Holdings
President	
Technical Director	Frank Klopas
Head Coach	
Assistant Coaches .	
Mike Ma	
Conference	
2008 Record	
2008 Playoffs	Conference Final
2008 Home Record	
2008 Road Record	6-5-4

P.R. Contacts: Lauren Brophy	708.496.6725
Stadium Surface Press Box Phone Opened MLS Capacity Field Dimensions	Grass 708.496.6887 2006



SJ vs. CHI All-Time Results

Regular Season:	6-10-9
Home:	5-4-4
Away:	1-6-4
Shootout (1996-99):	1-0
Overtime (2000-03):	0-0-3
Playoffs	
U.S. Open Cup	0-1-0
U.S. Open CupSJ 28	, CHI 35

	Sar	San Jose Earthquakes					Chicago Fire					
Category	1	2	OT	Tot.	1	2	OT	Tot.				
Goals	6	17	0	23	16	16	0	32				
Shots	131	138	10	279	134	153	7	294				
Shots on Goal	59	69	0	128	62	67	2	131				
Fouls	193	198	9	400	164	180	9	353				
Offsides	30	37	1	68	37	30	2	69				
Corner Kicks	57	56	2	115	68	63	2	133				

All-Time Regular-Season Series Leaders:

All-Tille Negulal-Season	OCITES L	tautis.		
Goals	4	Ronald Cerritos	6	Ante Razov
Assists	3	3 players tied	6	Roman Kosecki
Shots	21	Ronald Cerritos	62	Ante Razov
Shots on Goal	12	Ronald Cerritos	31	Ante Razov
Fouls Committed	23	Richard Mulrooney	26	Chris Armas
Fouls Suffered	29	Richard Mulrooney	38	Chris Armas
Wins	3	Joe Cannon	5	Zach Thornton
Losses	4	David Kramer	4	Zach Thornton
Shutouts	4	Pat Onstad	3	Zach Thornton
Saves	37	Joe Cannon	61	Zach Thornton

11 Cannon/Kramer

All-Time Regular-Season Series Game Highs:

Goals Allowed

Goals 2 Dwayne De Rosano (9	7/21/05) 2 3 players lied
Assists 2 Eddie Lewis (7/29/98)	 J. Podbrozny (6/11/98)
Shots 5 5 players tied	7 Ralph/Razov
Shots on Goal 4 Lagos/De Rosario	4 Ante Razov (7/23/99)
Fouls Committed 7 Manny Lagos (5/26/01) 7 D. Gutierrez (7/29/98)
Fouls Suffered 7 Kei Kamara (6/28/08)	8 Armas/Beasley
Saves 8 David Kramer (twice)	9 Zach Thornton (8/18/01)
Goals Allowed 4 3 players tied	 Jorge Campos (7/29/98)

#	POS	PLAYER	GP	GS	MIN	G	Α	SHT S	OG	FC	FS	OFF	CK	С	Е	СР
2	MID	Eric Denton	16	14	1307	2	3	6	3	15	10	0	7	5	0	18
17	FWD	Arturo Alvarez	10	5	515	1	1	9	3	13	5	2	10	2	0	10
11	MID	Ned Grabavoy	10	8	669	0	3	12	4	9	2	1	4	0	0	0
22	M/D	Kelly Gray	7	6	544	0	1	3	0	3	0	0	0	2	0	0

#	POS	GOALKEEPER	GP	GS	MIN	SHTS	S۷	GA	GAA	PG	PA	W	L	T	so	ОТ
1	GK	Joe Cannon	19	19	1740	111	87	17	0.88	0	1	8	7	4	7	0-0-3

All-Time Results

06.11.9 07.22.9 07.29.9 08.15.9 03.20.9 06.19.9 07.23.9 09.26.9 05.13.0 06.24.0	98 & 98 98 98 99 99 99 90	at vs. at vs. at at vs. at	CHI CHI CHI CHI CHI CHI CHI CHI	1-1	2-2 (. 2-5 PK) . 3-0 . 1-2 . 1-3 . 0-2 [2-0) . 2-0 . 1-4 [OT]	WLLWLLT
) 1) 1						÷
	02		CHI				Ť
07.24.0	02	VS.	CHI.			. 1-0	W
	03		CHI				Ţ
	03						L
	03						Τ
)3 *						W
	04						Ţ
	04						Ţ
)4						Ļ
	05 05		CHI				W
)8 %						VV
)8						Ť
	9						ΡŤ
	09					p.m.	
						F	

Remarks:

& at Stanford
U.S. Open Cup at Dallas
* MLS Cup
0/ Dlayed at Oakland Named

% Played at Oakland Alameda County Colisseum

14 Zach Thornton

One Black & Gold Blvd. • Columbus, OH 43211 Tel: 614.447.2739 • Fax: 614.447.4109 • www.thecrew.com

	The Hunt Family
	John Wagner
President & GM	Mark McCullers
	Robert Warzycha
Assistant Coaches:	: Ricardo Iribarren,
Mike I	Lapper, Vadim Kirillov
Conference	Eastern
2008 Record	17-7-6
2008 Playoffs	.MLS Cup Champion
2008 Home Record	11-2-2
2008 Road Record	6-5-4

P.R. Contacts: Dave Stephany Jason Smith	614.447.4190 614.447.4176
Stadium	
Press Box Phone Opened	614.447.4289
MLS Capacity	20,145

SJ vs. CLB All-Time Regular Season	
Home	
Away	3-11-0
Shootout (1996-99) Overtime (2000-03)	3-2
Overtime (2000-03)	1-1-1
Plavoffs	2-2-0
U.S. Open Cup	0-0-0
U.S. Open Cup All-Time Scoring	SJ 54, CLB 58

San Jose Earthquakes					Columbus Crew				
Category	1	2	ΟŤ	Tot.	1	2	OT	Tot.	
Goals	21	24	1	46	19	33	1	53	
Shots	190	199	1	390	167	194	5	366	
Shots on Goal	76	98	0	174	65	99	2	166	
Fouls	231	202	5	438	206	217	3	426	
Offsides	38	35	0	73	32	44	0	76	
Corner Kicks	101	82	1	184	94	75	1	170	

All-Time	Regular-Season	Series	Le	aders:
Coolo	-		7	Danal

All-Time Regular-Seasor	n Series Le	eaders:		
Goals	7	Ronald Cerritos	10	Jeff Cunningham
Assists	6	Manny Lagos	6	Jeff Cunningham
Shots	27	Ronald Cerritos	49	Jeff Cunningham
Shots on Goal	16	Ronald Cerritos	21	Brian McBride
Fouls Committed	26	John Doyle	30	Mike Clark
Fouls Suffered	45	Richard Mulrooney	44	Brian McBride
Wins	4	Cannon/Onstad	6	Mark Dougherty
Losses	9	Joe Cannon	2	4 players tied
Shutouts	2	Joe Cannon	3	Jon Busch
Saves	61	Joe Cannon	25	Busch/Presthus
Goals Allowed	27	Joe Cannon	9	Tom Presthus

All-Time Regular-Season Series Game Highs:

Goals	2 3 players tied	3 Stern John (5/30/98)
Assists	2 7 players tied	2 Cunningham/Maisonneuve
Shots	7 Ronald Cerritos (6/30/99)	8 Stern John (5/30/98)
Shots on Goal	5 Ronald Cerritos (6/30/99)	4 4 players tied
Fouls Committed	5 10 players tied	6 Brian McBride (9/7/02)
Fouls Suffered	7 Brian Mullan (7/9/05)	6 3 players tied
Saves	11 Ioo Cannon (0/1/00)	9 Tom Proethus (7/21/01)

4 Andy Kirk (5/30/98)

#	POS	PLAYER	GP	GS	MIN	G	Α	SHT S	OG	FC	FS	OFF	CK	С	E	CP
12	MID	Ramiro Corrales	17	16	1462	3	0	25	9	27	10	1	6	3	0	11
17	FWD	Arturo Alvarez	8	3	330	2	0	13	7	11	3	0	5	0	0	0
19	F/M	Ryan Johnson	3	1	127	2	0	2	2	1	1	0	0	0	0	0
1	GK	Joe Cannon	23	23	2015	0	1	0	0	0	5	0	0	1	0	3
2	MID	Eric Denton	9	8	726	0	1	3	1	7	4	2	10	1	0	0

_ ;	#	POS	GOALKEEPER	GP	GS	MIN	SHTS	SV	GA	GAA	PG	PA	W	L	Т	SO	OT
	1	GK	Joe Cannon	23	23	2015	134	94	35	1.56	3	4	8	11	3	4	1-1-1
_																	

All-Time Results

06.01.96			2-2		W
07.20.96					W
08.18.96					Ļ
04.19.97 05.03.97			1-1	(1-2)	L
08.09.97			1-1	I-J	W
05.30.98			1-1		٧٧
07.03.98			1-1		w
05.09.99			 		ï
06.30.99			3-3		Ē
03.25.00	at	CLB	1-2	(OT)	L
07.01.00	at				L
08.02.00					L
09.01.00					W
07.21.01					Ļ
08.11.01 09.22.01 *			2-2		T W
09.26.01 *					W
05.04.02					W
05.18.02					Ľ
06.15.02	at				Ĺ
09.07.02	VS.		4-3	(OT)	W
09.25.02 *					L
09.28.02 *					L
05.17.03					W
06.07.03 06.21.03					W
05.29.04					٧٧
09.08.04					'n
07.09.05					W
08.06.05		CLB		2-1	W
05.10.08					L
06.07.08					W
05.27.09			4:30		PT
08.08.09	vs.	CLB	/:30	p.m.	PT

Remarks: *MLS Cup Playoffs

Goals Allowed

4 3 players tied

2400 East Capitol Street, SE • Washington, D.C. **20003** Tel: 202.587.5000 • Fax: 202.587.5400 • www.dcunited.com

P.R. Contacts:	
Doug Hicks	202.587.5448
Kyle Sheldon	202.587.5450
Boris Flores	202.587.5452
Cristina Cruz	202.587.5440

Stadium	RFK Stadium
Surface	Grass
Press Box Phone	202.547.0927
Opened	1971
MLS Capacity	46,686
Opened MLS Capacity Field Dimensions	. 72 yds. by 110 yds.



SJ vs. DC All-Time Results

Regular Season	12-10-4
Home:	7-2-4
Away:	5-8-0
Shootout (1996-99):	3-0
Overtime (2000-03):	0-0-1
Playoffs	0-0-0
U.S. Open CupSJ	37, DC 44
_	

	Sar	ı Jose E	arthqua	akes		D.C. l	Jnited	
Category	1	2	OT	Tot.	1	2	OT	Tot.
Goals	14	23	0	37	21	23	0	44
Shots	128	158	6	292	149	152	1	302
Shots on Goal	59	80	4	143	73	78	0	151
Fouls	195	201	5	401	186	186	6	378
Offsides	50	53	1	104	28	33	0	61
Corner Kicks	62	56	2	120	68	69	0	137

All-Time Regular-Season Series Leaders:

5	Cerritos/Lagos	8	Jaime Moreno
3	4 players tied	7	Marco Etcheverry
24	Ronald Cerritos	33	Jaime Moreno
17	Ronald Cerritos	18	Jaime Moreno
22	Ramiro Corrales	42	Ben Olsen
25	Richard Mulrooney	47	Jaime Moreno
5	Joe Cannon	4	Nick Rimando
3	Pat Onstad	3	Tom Presthus
3	Pat Onstad	2	Nick Rimando
27	Pat Onstad	40	Nick Rimando
12	Joe Cannon	10	Nick Rimando
	3 24 17 22 25 5 3 3 27	5 Cerritos/Lagos 3 4 players tied 24 Ronald Cerritos 17 Ronald Cerritos 22 Ramiro Corrales 25 Richard Mulrooney 5 Joe Cannon 3 Pat Onstad 3 Pat Onstad 27 Pat Onstad 12 Joe Cannon	3 4 players tied 7 24 Ronald Cerritos 33 17 Ronald Cerritos 18 22 Ramiro Corrales 42 25 Richard Mulrooney 47 5 Joe Cannon 4 3 Pat Onstad 3 3 Pat Onstad 2 27 Pat Onstad 40

All-Time Regular-Season Series Game Highs:

Goals	2 6 players tied	2	5 players tied
Assists	2 Wynalda/Cerritos	2	4 players tied
Shots	5 6 players tied	6	Diaz Arce/Wood
Shots on Goal	4 4 players tied	5	Jaime Moreno (5/22/97)
Fouls Committed	6 Ekelund/Cochrane	7	Ben Olsen (twice)
Fouls Suffered	7 3 players tied	6	4 players tied
Saves	9 Joe Cannon (7/18/01)	8	Causey/Simpson
Goals Allowed	4 Kirk/Conway	4	Mark Simpson (7/18/01)

#	POS	PLAYER	GP	GS	MIN	G	Α	SHT S	OG	FC	FS	OFF	CK	С	Е	СР
17	FWD	Arturo Alvarez	8	5	440	1	2	8	5	20	6	1	10	1	0	5
12	MID	Ramiro Corrales	18	17	1565	1	1	21	8	27	16	1	3	1	0	4
22	M/D	Kelly Gray	17	15	1280	1	1	15	3	17	8	1	0	4	0	18
6	FWD	Darren Huckerby	1	1	90	1	1	5	1	0	1	3	1	0	0	0
20	FWD	John Cunliffe	2	2	116	1	0	3	2	3	2	0	1	0	0	0
3	DEF	Nick Garcia	22	22	1944	1	0	3	1	17	21	0	0	5	1	16

#	POS	GOALKEEPER	GP	GS	MIN	SHTS	SV	GA	GAA	PG	PA	W	L	T	SO	OT
1	GK	Joe Cannon	17	17	1519	98	78	19	1.13	1	2	8	3	5	4	0-0-2

All-Time Results

			1-0	W
06.05.96.			1-3	L
06.23.96.		DC	2-1	W
04.26.97.		DC	2-2 (2-0)	W
05.22.97.			1-3	Ļ
06.01.97.			2-3	Ļ
04.29.98.			1-3	Ļ
06.03.98.		DC		L
04.17.99. 07.04.99			1-1 (4-2)	W
01.0000	o		1-1 (3-2)	T
04.29.00. 08.19.00.			2-2 (OT)	W
05.19.00.			1-0 3-2	W
03.12.01.			4-0	W
08.17.02.			2-2 (OT)	T
08.31.02.			2-2 (01)	i
07 19 03			2-4	W
08.24.03.			1-0	W
09.13.03.			1-2	ï
04.03.04.			1-2	ī
05 01 04			1-1	Ť
08.07.04.	VS.		2-0	Ŵ
06.04.05.	VS.		0-0	Ť
07.15.05.	at		0-3	Ĺ
06.22.08.	at		1-3	Ē
09.06.08.	VS.	DC	2-1	W
07.25.09.	vs.		7:30 p.m.	PΤ
09.27.09.	at		12 p.m.	PΤ
			-	

Remarks: & at Stanford Home games in Bold



8900 State Line Road • Leawood, KS 66206 Tel: 913.387.3400 • **Fax:** 913.387.3401 • www.kcwizards.com

Investor-Operator President Technical Director Head Coach Assistant Coaches:	Robb HeinemanPeter VermesCurt OnalfoKris Kelderman
Conference 2008 Record 2008 Playoffs Con 2008 Home Record 2008 Road Record	Eastern 11-10-9 ference Semifinals 9-2-4

P.R. Contacts: Rob Thompson Dave Borchardt Kyle Rogers	
Stadium: Commur Surface:	
Press Box Phone:	913.328.5691
Opened:	2003
MLS Capacity:	10,385
Field Dimensions: 70	0 vds. bv 110 vds.

SJ vs. KC All-Time Results	;
Regular Season	18-16-6
Home	. 11-4-5
Away	.7-12-1
Shootout (1996-99)	3-4
Shootout (1996-99) Overtime (2000-03)	0-0-4
Playoffs	2-1-0
U.S. Open CupSJ 57	, KC 54

All-Time Scoring SJ 57, KC 54									
	Sa	n Jose E	arthqua	akes	K	ansas Ci	ty Wiza	rds	
Category	1	2	ΟŤ	Tot.	1	2	OT	Tot.	
Goals	23	29	0	52	21	27	0	48	
Shots	232	256	10	498	239	268	7	514	
Shots on Goal	105	112	4	221	104	126	3	233	
Fouls	326	307	5	638	281	269	4	554	
Offsides	61	48	1	110	56		0	112	
Corner Kicks	100	119	3	222	107	98	1	206	
All-Time Regular-Season S	eries L	eaders:							
Goals	10	Ronald (Cerritos		10	Preki			
Assists	5	Richard	Richard Mulrooney			Preki			
Shots	47	Ronald (Cerritos		80	Preki			
Shots on Goal	25	Ronald (Cerritos		37	Preki			
Fouls Committed	34	Troy Dayak			43	Matt McKeon			
Fouls Suffered	45	Richard Mulrooney			50	Preki			
Wins	6	Joe Cannon			5	Tony Meola			
Losses	5	Joe Cannon			7	Tony Meola			
Shutouts	7	Joe Cannon			7	Tony Meola			
Saves	54	Joe Cannon			74	Tony Meola			
Goals Allowed	12	Joe Cannon			18	Tony Me	ola		
All-Time Regular-Season Series Game Highs:									
Goals	3	Landon	Donova	n (9/20/03)	3	Preki (9/	5/98)		
Assists	3	Eric Wyı	nalda (6	/15/97)	2				
Shots	8	Landon Donovan (8/14/04)			8				
Shots on Goal	4	3 players tied			4				
Fouls Committed	6	-			6				
Fouls Suffered	8	Eddie Le	ewis (10	/6/99)	7	Wright/Arnaud			
Saves	10	Joe Can				Ammann/Meola			
Goals Allowed	5	Andy Kii			4	Tony Me	ola (9/2	0/03)	

#	POS	PLAYER	GP	GS	MIN	G	Α	SHT	SOG	FC	FS	OFF	CK	С	Е	СР
12	MID	Ramiro Corrales	21	19	1699	1	3	27	11	32	28	1	10	6	3	20
20	FWD	John Cunliffe	1	0	45	1	0	2	1	0	1	3	0	0	0	0
6	FWD	Darren Huckerby	2	2	180	1	0	3	1	5	4	2	7	0	0	0
15	MID	Shea Salinas	2	0	34	1	0	1	1	0	3	0	1	0	0	0

1 GK Joe Cannon 23 23 2090 129 97 27 1.16 3 4 10 10 3 9 0-0-	Ξ	#	POS	GOALKEEPER	GP	GS	MIN	SHTS	SV	GA	GAA	PG	PA	W	L	T	so	OT
		1	GK	Joe Cannon	23	23	2090	129	97	27	1.16	3	4	10	10	3	9	0-0-2

All-Time Results

04.21.96vs.	KC2-2 (7-8)	L
05.29.96vs.	KC2-2 (7-0)	w
08.15.96at	KC1-4	Ĭ
09.21.96at	KC0-0 (2-1)	w
03.29.97at	KC2-2 (3-4)	Ľ
06.08.97vs.	KC2-2 (3-4)	ī
06.15.97at	KC3-1	w
08.24.97vs.	KC2-2 (1-2)	Ĭ
05.23.98at	KC1-0	w
08.25.98vs.	KC1-1 (3-0)	W
09.05.98at	KC1-5	ï
09.27.98vs.	KC2-0	w
04.10.99at	KC1-1 (2-0)	W
07.31.99at	KC2-2 (1-2)	ï
09.04.99vs.	KC2-2 (1-2)	w
10.06.99vs.	KC1-0	W
04.15.00at	KC0-2	ï
05.20.00at	KC0-2	ī
07.04.00vs.	KC0-0 (OT)	Ť
08.16.00vs.	KC0-0 (01)	Ĺ
04.28.01at	KC0-0 (OT)	Ť
06.23.01vs.	KC2-0	w
09.01.01vs.	KC3-0	W
09.08.01at	KC0-1	ï
04.13.02at	KC0-2	ī
06.08.02vs.	KC3-0	w
06.29.02 vs.	KC2-1	W
07.27.02at	KC1-2	ï
04.19.03vs.	KC1-1 (OT)	Ť
06.28.03vs.	KC0-0 (OT)	Ť
08.08.03at	KC1-0	w
09.20.03at	KC4-1	W
11.15.03 *vs.	KC3-2 (OT)	W
06.26.04vs.	KC1-1	Ť
08.14.04at	KC2-0	w
08.24.04 #at	KC0-1	ï
09.18.04at	KC0-1	Ĺ
10.09.04vs.	KC0-0	Ŧ
10 24 04 * vs	KC2-0	w
10.24.04 *vs. 10.30.04 *at	KC0-3	ï
04.23.05vs.	KC3-2	w
05.28.05at	KC0-1	ï
08.30.08vs.	KC2-1	W
10.18.08at	KC2-3	ï
04.05.09at	KC 12 p.m.	ΡŢ
08.22.09vs.	KC 7:30 p.m.	ΡŤ
	/ 100 p	•

Remarks: * MLS Cup Playoffs # U.S. Open Cup

One Patriot Place • Foxborough, MA 02035

Tel: 508.543.5001 • Fax: 508.384.9129 • www.revolutionsoccer.net

nvestor-Operator Robert K. Kraft, Jonathan A. Kraft
PresidentSunil Gulati
Chief Operating Officer Brian Bilello
VP of Player Personnel Michael Burns
VP of Bus. Development Craig Tornberg
Head CoachSteve Nicol
Assistant CoachesPaul Mariner
Gwynne Williams
ConferenceEastern
2008 Record12-11-7
2008 Playoffs Conference Semifinals
2008 Home Record6-5-4

2008 Road Record6-6-3

P.R. Contacts: Lizz Summers Jeff Lemieux	
Stadium Surface Press Box Phone	Artificial 508.384.1960
Opened MLS Capacity	

Field Dimensions..... 75 yds. by 106 yds.

_	
508.549.0496 508.549.0185	REI
Gillette Stadium Artificial	

All-Time Results

at	NE2-1	W
VS.	NE1-1 (3-4)	L
at	NE0-2	L
VS.	NE6-1	W
at	NE1-1 (0-3)	L
VS.	NE3-2	W
at	NE5-1	W
VS.	NE 1-3	L
at	NE 0-3	L
at	NE2-1	W
VS.	NE2-1	W
at	NE 1-2	L
at	NE0-3	Ē
VS.	NE2-2 (OT)	Т
VS.		Ĺ
VS.	NE3-2	W
at	NE 5-1	W
VS.		W
at		W
at	NE 2-0	W
at		T
VS.		W
at	NE 3-1	W
VS.	NE2-2	Т
at	NE 1-0	W
VS.	NE2-2	Т
at	NE2-0	W
at	NE 0-2	L
VS.	NE 4-0	W
vs.	NE 7:30 p.m.	PT
at	NE 4:30 p.m.	PT
	vsatvsvsvsatvsvsvsvsvs	.vs. NE

Remarks:

SJ vs. NE All-Time Results

Regular Season	16-9-4
Home:	7-4-3
Away:	9-5-1
Shootout (1996-99):	0-2
Overtime (2000-03): .	0-0-3
Playoffs	0-0-0
U.S. Open Cup	0-0-0
U.S. Open Cup All-Time Scoring	SJ 58, NE 39

San Jose Earthquakes **New England Revolution** Category 2 ΟŤ Tot. OT Tot. Goals 20 38 58 17 22 0 39 Shots 150 174 326 182 196 380 Shots on Goal 76 84 102 178 80 165 Fouls 232 215 2 449 240 217 462 Offsides 57 58 2 117 45 39 2 86 Corner Kicks 69 78 147 79 76 157

All-Time Regular-Season Series Leaders: Goals 5 Ching/Dayak

Goals	5	Ching/Dayak	5	Joe-Max Moore
Assists	5	Landon Donovan	5	Joe-Max Moore
Shots	23	Ronald Cerritos	28	Taylor Twellman
Shots on Goal	14	Ronald Cerritos	15	Taylor Twellman
Fouls Committed	31	John Doyle	22	Rusty Pierce
Fouls Suffered	28	Richard Mulrooney	22	Jose Cancela
Wins	7	Joe Cannon	2	3 players tied
Losses	4	Joe Cannon	3	3 players tied
Shutouts	2	Cannon/Onstad	1	3 players tied
Saves	58	Joe Cannon	24	Juergen Sommer
Goals Allowed	17	Joe Cannon	10	Jeff Causey

All-Time Regular-Season Series Game Highs:

Goals	2	8 players tied
Assists	2	9 players tied
Shots	6	Junior Agogo (8/8/01)
Shots on Goal	4	3 players tied
Fouls Committed	7	Ekelund/Mullan
Fouls Suffered	6	Azizi/Mulrooney
Saves	8	Salzwedel/Kramer
Goals Allowed	3	3 players tied

8	Taylor Twellman (4/2/05)
5	Mamadou Diallo (4/6/02)
6	Carlos Parra (5/6/00)
10	Clint Dempsey (4/2/05)
11	Juergen Sommer (5/5/01)

6 Jim St. Andre (8/11/96)

2 Moore/Beasley

2 3 players tied

#	POS	PLAYER	GP	GS	MIN	G	Α	SHT	SOG	FC	FS	OFF	CK	С	Е	CP
17	FWD	Arturo Alvarez	9	4	414	3	1	8	5	4	2	4	8	1	0	0
2	MID	Eric Denton	20	20	1707	2	3	7	3	18	20	3	7	3	0	4
11	MID	Ned Grabavoy	9	5	478	1	2	5	2	10	8	0	11	2	0	5
22	M/D	Kelly Gray	18	13	1212	1	1	9	3	10	8	2	0	0	0	0
5	DEF	Ryan Cochrane	7	6	558	1_	0	1	1	7	1	0	0	2	0	5

#	POS	GOALKEEPER	GP	GS	MIN	SHTS	SV	GA	GAA	PG	PA	W	L	T	SO	OT
1	GK	Joe Cannon	21	21	1900	134	100	32	1.52	3	5	10	8	3	6	0-0-1
_					_					_		_				



One Harmon Plaza, 8th Floor • Secaucus, NJ 07094 Tel: 201.583.5000 • Fax: 201.583.7055 • www.newyorkredbulls.com

Managing Director Sporting Director Head Coach Assistant Coaches	Jeff Agoos . Juan Carlos Osorio
Conference	Eastern 10-11-9 MLS Cup Finalist 9-3-3

Brian Tsao	201.583.7038 201.583.7030 201.583.7016 201.583.7026
Opened:	Artificial 201.842.5551 1976
MLS Capacity Field Dimensions	

SJ vs. NY All-Time Results Regular Season	13-7-6
Home	
Away	4-5-4
Shootout (1996-99) Overtime (2000-03)	2-0
Overtime (2000-03)	0-0-4
Playoffs	0-0-0
U.S. Open Cup	0-0-0
U.S. Open CupSJ 41,	NY 35

	Sar	San Jose Earthquakes					Red Bulls		
Category	1	2	OT	Tot.	1	2	OT	Tot.	
Goals	20	21	0	41	16	19	0	35	
Shots	165	189	5	359	173	188	5	366	
Shots on Goal	79	86	1	166	65	85	3	153	
Fouls	203	198	6	407	189	193	4	386	
Offsides	46	51	3	100	22	31	1	54	
Corner Kicks	72	67	2	141	80	86	1	167	

ΔII-Time	Regular-Season	Series	l eaders:

Goals	5	Ronald Cerritos	4	Amado Guevara
Assists	7	Richard Mulrooney		Roberto Donadoni
Shots	31	Ronald Cerritos	20	Giovanni Savarese
Shots on Goal	19	Ronald Cerritos	13	Giovanni Savarese
Fouls Committed	23	Ian Russell	16	Giovanni Savarese
Fouls Suffered	26	Richard Mulrooney	20	Tab Ramos
Wins	5	Joe Cannon	4	Tony Meola
Losses	2	3 players tied	6	Tony Meola
Shutouts	4	Joe Cannon	3	Tony Meola
Saves	49	Joe Cannon	47	Tony Meola
Coals Allowed	1/	Pat Onetad	17	Tony Meola

bacon	Sarias	Gama	Highs:

All-Time Regular-Season Serie	85 G	ame nigns:		
Goals	2	4 players tied	2	3 players tied
Assists	3	Ronald Cerritos (8/9/98)	3	R. Donadoni (7/28/96)
Shots	7	Dwayne De Rosario (4/27/02)	8	Clint Mathis (7/2/03)
Shots on Goal	5	Dwayne De Rosario (4/27/02)	5	Savarese/Mathis
Fouls Committed	6	Jamil Walker (7/10/04)	8	Steve Shak (6/28/00)
Fouls Suffered	7	Brian Ching (7/2/03)	6	Eddie Gaven (5/7/05)
Saves	9	Joe Cannon (6/28/00)	10	Tim Howard (4/27/02)
Goals Allowed	5	Pat Onstad (5/8/04)	5	Meola/Walker

#	POS	PLAYER	GP	GS	MIN	G	Α	SHT	SOG	FC	FS	OFF	CK	С	Е	CP
17	FWD	Arturo Alvarez	9	5	555	1	0	10	7	10	7	2	5	0	0	0
22	M/D	Kelly Gray	13	7	758	1	0	10	7	10	4	0	0	1	0	5
6	FWD	Darren Huckerby	1	1	90	1	0	4	1	1	0	1	0	0	0	0
12	MID	Ramiro Corrales	13	12	1024	0	1	13	3	17	21	0	6	3	1	9

#	POS	GOALKEEPER	GP	GS	MIN	SHTS	SV	GA	GAA	PG	PA	W	L	Т	so	ОТ
1	GK	Joe Cannon	18	18	1650	113	85	21	1.15	4	5	7	4	7	5	0-0-3

All-Time Results

06.16.96a	t MET	1-0	W
07.24.96vs		0-1	Ĺ
07.28.96a		1-4	Ē
03.22.97vs		0-0 (4-3)	W
05.09.97a		1-0	W
08.29.97a		0-3	ï
09.06.97vs		4-0	w
04.25.98a		3-4	ï
08.09.98vs		5-1	w
08.28.99vs		1-1 (4-3)	W
09.22.99a		2-1	W
04 08 00 vs		2-0	W
06.28.00a		0-0 (OT)	Ť
05.19.01vs	s MFT	2-0	Ŵ
06.16.01a		0-0 (OT)	Ť
04.27.02a		1-1 (OT)	Ť
05.11.02vs		2-1	W
07.02.03a		4-4 (OT)	Т
10.05.03vs		0-2	Ĺ
05.08.04vs		5-5	Ŧ
06.12.04vs		3-1	w
07.10.04a		0-2	Ë
05.07.05a		1-0	W
07.23.05vs		2-1	W
04.27.08a		0-2	Ë
07.27.08vs		1-1	Ŧ
05.08.09a		4:30 p.m.	ΡŤ
10.03.09v		8 p.m.	
		J p	•

Remarks:

170 Princes' Blvd. • Toronto, ON M6K 3C3

Tel: 416.360.4625 • Fax: 416.815.5452 • www.torontofc.ca

Investor-Operator	
Exec. VP & COO	Tom Anselmi
Director of Soccer	
Head Coach	
Assistant Coach	
Conference:	
2008 Record:	
2008 Playoffs	
2008 Home Record:	
2008 Road Record:	3-11-1

SJ vs. TOR All-Time Results

 Regular Season
 1-0-1

 Home:
 1-0-0

 Away:
 0-0-1

 Playoffs
 0-0-0

 U.S. Open Cup
 0-0-0

 All-Time Scoring
 SJ 2, TOR 0

P.R. Contacts:

Michelle Lissel 416.815.5400 x5399

Stadium	BMO Field
Surface	Artificial
Press Box Phone	416.263.5863
Opened	2007
MLS Capacity	20,148
MLS Capacity Field Dimensions	68 m. by 105 m.



All-Time Results

07.19.08at 10.25.08vs.			T
07.11.09vs	. TOR 7:30	p.m.	PT
10.10.09at	TOR 12:30	p.m.	PT

Remarks:

	San	Jose E	arthqu	akes		Toronto FC			
Category	1	2	OT	Tot.	1	2	OT	Tot.	
Goals	0	2	0	2	0	0	0	0	
Shots	10	11	0	21	9	6	0	15	
Shots on Goal	5	7	0	12	5	1	0	6	
Fouls	8	9	0	17	9	6	0	15	
Offsides	7	1	0	8	2	3	0	5	
Corner Kicks	5	4	0	9	2	7	0	9	

All-Time Regular-Season Series Leaders:

Goals	1	Cochrane/Salinas	0	
Assists	1	Ronnie O'Brien	0	
Shots	4	Ronnie O'Brien	5	Amado Guevara
Shots on Goal	2	3 players tied	2	Barrett/Guevara
Fouls Committed	3	O'Brien/Riley	2	4 players tied
Fouls Suffered	3	Ramiro Corrales	5	Amado Guevara
Wins	1	Joe Cannon	0	
Losses	0		1	Greg Sutton
Shutouts	2	Joe Cannon	1	Greg Sutton
Saves	5	Joe Cannon	10	Greg Sutton
Goals Allowed	0		2	Greg Sutton

All-Time Regular-Season Series Game Highs:

Goals

Assists	1	Ronnie O'Brien (10/25/08)	0	51 players tied
Shots	4	Ronnie O'Brien (10/25/08)	5	Amado Guevara (7/19/08)
Shots on Goal	2	O'Brien/Salinas	2	Guevara/Barrett
Fouls Committed	2	4 players tied	2	3 players tied
Fouls Suffered	2	Lima/Corrales	3	Amado Guevara (10/25/08)
Saves	3	Joe Cannon (7/19/08)	8	Greg Sutton (10/25/08)
Goals Allowed	0	4 players tied	2	Greg Sutton (10/25/08)

1 Cochrane/Salinas

#	POS	PLAYER	GP	GS	MIN	G	Α	SHT	SOG	FC	FS	OFF	CK	С	Е	СР
5	DEF	Ryan Cochrane	3	3	270	1	0	1	1	4	3	0	0	0	0	0
15	MID	Shea Salinas	1	0	23	1	0	2	2	0	- 1	0	0	1	0	0
20	FWD	John Cunliffe	2	0	6	0	1	0	0	0	0	0	0	0	0	0
11	MID	Ned Grabavoy	4	4	315	0	1	3	3	2	4	1	0	0	0	0

#	POS	GOALKEEPER	GP	GS	MIN	SHTS	SV	GA	GAA	PG	PA	W	L	T	SO	OT
1	GK	Joe Cannon	#	#	#	#	#	#	#	#	#	#	#	#	#	#-#-#

0 51 players tied

MLS IN PHILADELPHIA 2010

1105 N. Market Street, 4th Floor • Wilmington, DE 19801 Tel: 610.497.1657 • **Fax:** 302.421.2909 • www.mlsphilly2010.com

 Chief Executive Officer & Operating Partner
 Nick Sakiewicz

 Special Assistant to the CEO & Operating Partner
 Judah Levine

 Chief Financial Officer
 Dave Debusschere

P.R. Contacts:

Steve Aaron, Neiman Group.......717.232.5554, 717.554.8614 saaron@neimangroup.com

Stadium Information 2501 Seaport Drive Chester, PA 19013

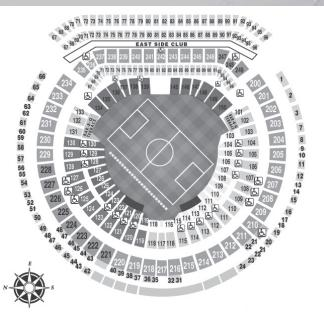
Capacity: 18,500

INTRODUCTION





2009 TICKET INFORMATION





INDIVIDUAL GAME TICKETS

Games Played at Oakland-Alameda County Coliseum (Above)

Section

Lower Field Level Sideline (119-130) Field Level Sideline (119r-130r) Lower Field Level (103-118) Field Level (101r-118r, 131r-133r) East Field Level (134-150) Plaza Sideline (221-228, 247-249) Plaza Level (200-220, 229-246)

Price \$70 \$60

\$45

\$40

\$40

\$30

\$20

G

Se Pr Ce Si Co G

Games Played at Buck Snaw Stadium	
(Below)	
Section	Price
Premier Midfield (112-118, AA)	\$60
Center Circle (103-104, 111, B-E)	\$40
Sideline (102, 105-106, 110, A, F)	\$35
Corner Flag (101, 107)	\$22
Goal View (108, 109, G, GG)	\$20



2009 TICKET INFORMATION

SEASON TICKETS

Season Ticket Holder Exclusive benefits

Savings that are off the Richter scale:

 Season Ticket Holders save up to \$10 per seat for games at Buck Shaw Stadium in Santa Clara and even more for games played at Oakland-Alameda Coliseum.

Seating locations close to the Epicenter of the action:

- · Only Season Ticket Holders will have first priority for the best locations both in Santa Clara and in Oakland.
- In addition, Season Ticket Holders will have the option to buy up to four additional seats for games in Oakland. Ticket resale that is completely Shake-Proof:
- Can't make it to every game? We offer the ability to put Season Tickets up for resale securely online.

Rumble into the playoffs:

Season Ticket Holders will have guaranteed rights to buy tickets to all Earthquakes home playoff games.

2009 Season Ticket Prices

Seating

Premier Midfield - \$850

Field View - \$595

Sideline - \$510

Corner Flag - \$340

Goal View - \$306

A very limited number of seats will be available on the playing field. These seats will start at \$2,550 for the full season.

2009 Mini Plans:

8 Game Flex Plan - \$240/seat in the Sideline

· Choose from any Earthquakes 2009 Regular Season Home Games

4 Game Plan - \$120/seat in the Sideline

• March 21, April 18, June 20, July 25.

GROUP AND TEAM PACKAGES

Enjoy the fun and excitement of Quakes soccer and qualify for incredible group savings. Group tickets are available for employee outings, client entertainment, soccer clubs, school fundraisers, religious groups and civic organizations. Or, create your own memorable event.

Exclusive Benefits:

- •Great cash savings off regular priced game tickets
- Provide a strong team building experience for your group or organization

Group Prices at Buck Shaw Stadium

Section	20+	50+
Premier Midfield	N/A	N/A
Field View	N/A	N/A
Sideline	\$30	\$25
Goal View	\$18	\$15

Group Prices at Oakland-Alameda Coliseum

Section	20+	50+
Field Level Endzone	\$25	\$25
Plaza Level	\$15	\$15

STADIUM INFORMATION



Buck Shaw Stadium

After a nearly four million-dollar renovation, Buck Shaw Stadium quickly became one of the most exciting venues for Major League Soccer in its first season in 2008. With an intimate setting and great sightlines, the fan experience at Buck Shaw ranks near the top of MLS.

The Earthquakes first game at the stadium on the campus of Santa Clara University took place before a sold-out crowd of 10,515 on May 3, 2008 against FC Dallas. The team sold over 90 percent of the tickets for the 12 games played in the regular season at Buck Shaw.

Named after former Santa Clara football coach, Lawrence T. "Buck" Shaw, Buck Shaw Stadium has served as a showcase for some of Santa Clara University's proudest athletic achievements since the facility opened in 1962. Besides serving as the home for the Bronco soccer teams, the 6,800-seat facility also housed Santa Clara baseball until 2005.

The stadium was dedicated on October 6, 1962, prior to the football game between Santa Clara and Occidental, but was first used in the Broncos' loss to UC Davis on Sept. 22, 1962. Buck Shaw Stadium earned national attention in 1996, when it played host to the NCAA Women's College Cup. The two-day attendance of 17,600 set a record for the event. In 1994, the facility served as the practice site for the Brazilian national team during the World Cup competition. The U.S. national team and the Japanese national team have also trained at Buck Shaw.



Oakland Alameda County Coliseum

Oakland Alameda County Coliseum has been the sight of a number of memorable soccer matches over the past three years since the Oakland Athletics ownership group invested in Major League Soccer. The venue hosted the sold-out match between the Mexican National Team against Ecuador with more than 47,000 fans in attendance in 2007. The following year, the Mexican Under-23 team played the Australian Under-23 team in front of another sold-out crowd.

In 2008, the Earthquakes played three matches at the Coliseum, attracting great crowds for all games. The Quakes returned to MLS against the Chicago Fire on April 12, 2008 in front of 20,038 fans. On June 14, 2008, the Earthquakes set their all-time attendance record for a non-doubleheader event against the Los Angeles Galaxy and David Beckham with 39,872 fans. The Galaxy's second appearance on August 3 drew 26,071 to the venue.

The Coliseum provides a memorable setting for any outdoor event. Recently having undergone a \$120 million renovation, the Coliseum plays host to international soccer games, concerts, conventions and other large gatherings in addition to serving as the home for the Oakland Athletics and Oakland Raiders.

Two of the A's World Championships have been won on the Coliseum's turf. The Coliseum's exceptional sight lines, fine weather and sizable staging areas have all contributed to its popularity among performers, promoters and the Bay Area public.

In October of 1995, the Coliseum began a \$120 million renovation project that added 22,000 new seats, 90 luxury suites, two private clubs and two state-of-the-art scoreboards.

The first crowd filled the Oakland-Alameda County Coliseum on Sept. 8, 1966, when the AFL's Oakland Raiders played the Kansas City Chiefs. The adjacent arena celebrated its grand opening on Nov. 9, 1966, when the Oakland Seals met the San Diego Gulls in hockey. In the ensuing 40-plus years, the facility has hosted every conceivable event in the entertainment history. Audiences numbering nearly 100 million have made the Coliseum and Arena the premier entertainment facilities in Northern California.

MEDIA INFORMATION

Earthquakes Season Credentials

Members of the media planning to cover the Earthquakes on an on-going basis are encouraged to apply for season credentials and season parking passes.

Two types of credentials will be issued:

- 1. Media: admits bearer to press box and locker room
- 2. Field/Photo: admits photographers and camera crews to field and press box

Please be realistic and specific when applying for credentials. Applications will be accepted online at sjearthquakes.com. For questions or additional information, please contact:

Jed Mettee, Director of Broadcasting and Communications, or Flor de Maria Rivera, Communications Manager, at:

San Jose Earthquakes 451 El Camino Real, Suite 220 Santa Clara, CA 95050 Office: 408-556-7700 Fax: 408-260-6802

Individual Game Credentials

Members of the media may apply for credentials on an individual-game basis. Applications, from sports editors or sports directors only, should be made on company letterhead to Flor Rivera or Jed Mettee at the same address and/or fax number as above. Requests can also be made via email to either frivera@sjearthquakes.com or jmettee@sjearthquakes.com. Individual game credential requests will be accepted only until 48 hours before kickoff. Note: The Earthquakes will maintain a working press box, with access limited to working journalists only.

Postgame Interviews

Following Earthquakes home games, players and coaches from both teams will be available for interviews in the locker room and/or the interview area outside of the locker rooms after a 10-minute cooling off period. Members of the media seeking autographs, posing for pictures with players or otherwise conducting themselves in an unprofessional manner will be subject to credential revocation.

Training Sessions

The Earthquakes generally train once a day at Buck Shaw Stadium in Santa Clara, California. Members of the media should confirm schedules with the Media Relations Department before attending any practice.

Directions to Buck Shaw Stadium

From I-880

- Take Exit 2/The Alameda for CA-82 North
- Merge onto CA-82/The Alameda, continue to follow CA-82 going North.
- The street then turns into El Camino Real, follow until you hit the stadium on the left hand side at the address 500 El Camino Real.

Directions to Oakland Alameda County Coliseum

From I-880

- Take I-880 North/South towards Oakland
- Take exit 37 for 66th Ave-Zhone Way toward Oakland Alameda County Coliseum
- Take a right towards Oakland Alameda Country Coliseum

SAN JOSE MEDIA OUTLETS

Daily Newspapers

Daily Newspapers		
San Jose Mercury News		
Bud Geracie (Acting Sports Editor), Elliott Almond (Soccer Writer)	Ann Killion Mark Pu	rdy (Columnists)
750 Ridder Park Dr., San Jose, 95190		
Alameda Newspaper Group (Now a part of Contra Costa Times)	pii. (400) 320 0004	10x. (+00) 020 02++
(Oakland Tribune, Hayward Daily Review, Tri-Valley Herald, Frem	nont Argus Alameda T	imes-Star)
Tom Barnidge (Sports Editor), Dave Newhouse,	iont/ligas,/liamoda i	imos otar)
Monte Poole, Carl Steward, Art Spander (Columnists).		
4770 Willow Road, Pleasanton, 94588	nh· (925) 416-4847	fav: (925) 416-4874
Contra Costa Times	pii. (020) +10 +0+1	iax. (020) +10 +01+
Cam Inman, Gary Peterson (Columnists)		
PO Box 5088, Walnut Creek, 94596	nh· (925) 977 ₋ 8591	fav: (925) 930-6150
Gilroy Dispatch	pii. (020) 077 0001	iax. (020) 000 0100
Josh Koehn (Sports Editor)		
6400 Monterey Road, Gilroy, 95020	nh: (408) 842-6400	fav: (408) 842-2206
Monterey Herald	pii. (+00) 0+2-0+00	lax. (400) 042-2200
John Devine (writer), Dave Kellogg (Sports Editor)		
8 Upper Ragsdale, Monterey, 93940	nh· (831) 646-4333	fav: (831) 372-8401
Salinas Californian	pii. (001) 040-4000	lax. (001) 012-0401
Joey Delgado (Sports Editor), Embele Awipi (Guest Columnist)		
123 West Alisal Street, Salinas, 93906	nh· (831) 754-4225	fav: (831) 75/L/1293
San Francisco Chronicle	pii. (001) 104-4220	iax. (031) 134-4233
Glenn Schwarz (Sports Editor), Larry Yant (Sports Editor), Tom Fi	itzaerald (Soccer Write	ar) Bruca Jankins
(Sports Columnist), Gwen Knapp, Scott Ostler, Ray Ratto (columnist)		i), Druce octivities
901 Mission Street, San Francisco, 94103		fav: (/15) 5/13-375/
San Francisco Examiner	pii. (413) 111-1201	iax. (413) 343-3734
Steve Drumwright (Sports Editor), Matt Elliser (Staff Writer)		
450 Mission Street, San Francisco, 94105		nh· (415) 359-2638
Santa Cruz Sentinel		pii. (+13) 333-2000
Ryan Phillips (Sports Editor)		
1800 Green Hills Rd Suite 210, Scotts Valley, 95066	nh· (831) 423-4242	fax: (831) 429-9620
Sacramento Bee	pii. (001) 420 4242	IUX. (001) 420 0020
Debbie Arrington (Soccer Writer), Bill Bradley (Sports Editor)		
2100 Q St., Sacramento, CA 95852	nh: (916) 326-551	4 fax: (916) 326-5503
Morgan Hill Times	ріі. (010) 020 001	1 lax. (0 10) 020 0000
Scott Adams (Sports Editor)		
30 East 3rd Street, Morgan Hill, 95037	nh: (408) 779-4106	fax: (408) 774-3886
oo East ord Ottoot, Morgan Film, 30007	pii. (400) 770 4100	iax. (400) 114 0000
Spanish-Language Publications		
opunion Language i abnoations		
Alianza Metropolitan News (Spanish)		
Rossana Drumont (Publisher)		
1090 Lincoln Ave Ste #8, San Jose, 95125	nh: (408) 272-9394	fax: (408) 272-9395
Area Chica (Spanish)	pii. (400) 212 0004	Idx. (400) 212 3000
Jesus Ibanez (Publisher),		
1333 Hopkins Dr., San Jose, 95122	nh· (408) 258-9293	fav: (408) 272-8859
El Mensajero	pii. (400) 200-0200	lax. (400) 212-0000
Maria Mejia (Editor)		
2760 Mission St., San Francisco, 94110	nh: (415) 206-7230	fav: (415) 206-7238
El Observador	pii. (+10) 200-7200	lax. (+15) 200-1250
Rosario Vital (Editor)		
99 N. First St., Ste. 100, San Jose, 95113	nh· (408) 038_1700	fav: (408) 038-1705
La Oferta Review	pii. (400) 330-1700	ian. (400) 300-1700
Frank Andrade (Publisher), David Galvez (Sports Writer)		
1376 N. Fourth St., San Jose, 95112	nh: (408) 436-7850	fav: (408) 436-7861
1010 N. 1 Outti Ot., Out 10030, 30 HZ	pii. (+00) +00-1000	ian. (400) 400-1001

SAN JOSE MEDIA OUTLETS

Soccer Publications

KNTV-11 (NBC-3)

KDTV-14 (Univision)

Raj Mathai (Sports Director)

Edgardo Quijano (Sports Director)

Soccer Publications		
Soccer America Paul Kennedy (Managing Editor), Ridge Mahoney (Senior Editor), Mik Bryan Alvarez (Assistant Editor)	•	,
1144 65th Street, Suite F, Oakland, 94608ph	n: (510) 420-3640	tax: (510) 420-3655
Wire Services		
Associated Press/San Francisco Greg Beacham (Sports Editor) 303 2nd Street Suite 680 N., San Francisco, 94107ph Bay Cities News Service Amy Strain (News Editor)	. ,	, ,
1390 Market Street Suite 324, San Francisco, 94102ph	n: (415) 552-8900	tax: (415) 552-8912
Radio		
KNBR-680&1050		
Lee Hammer (Program Director) 55 Hawthorne St., San Francisco, 94111ph KCBS-740	n: (415) 995-6800	fax: (415) 995-6867
Hal Ramey (Sports Director) 865 Battery St., San Francisco, 94111ph KGO-810	n: (415) 765-4062	fax: (415) 765-4080
Joe Starkey (Sports Director) 900 Front St., San Francisco, 94111ph KLIV-1590	n: (415) 954-8142	fax: (415) 954-8686
George Sampson, Bud Kelly, Derek Villa, Sean Lisle P.O. Box 995, San Jose, 95108ph KZSF-1370 (Spanish)	n: (408) 575-1600	fax: (408) 995-0823
Carlos Cesar Rivera (Soccer Talk Show Host), Alex Pasos, (Soccer Ta 3031 Tisch Way, Suite 3 San Jose, 95128		ph: (408) 247-0100
Alex Gutman, Andres Cantor 79 Water St., San Francisco, 94133ph	n: (415) 441-9800	fax: (415) 441-6603
Television		
KTVU-2 (FOX) Mark Ibanez (Sports Director)		
2 Jack London Square, Oakland, 94607ph KRON-4	n: (510) 834-1212	fax: (510) 272-9957
Gary Radnich (Sports Director) 1001 Van Ness Ave., San Francisco, 94109ph KPIX-5 (CBS)	n: (415) 561-8981	fax: (415) 561-8136
Dennis O'Donnell (Sports Director) 855 Battery St., San Francisco, 94111ph KGO-7 (ABC)	n: (415) 765-8806	fax: (415) 765-8973
Larry Beil (Sports Director) 900 Front St., San Francisco, 94111ph	n: (415) 954-7935	fax: (415) 956-7241

2450 N. First St., San Jose, 95131ph: (408) 432-6221 fax: (408) 286-1530

50 Fremont St., 41st Floor, San Francisco, 94105.....ph: (415) 538-8000 fax: (415) 538-8002

SAN JOSE MEDIA OUTLETS

KICU-36 2102 Commerce Dr., San Jose, 95131	ph: (408) 953-3636	fax: (408) 953-3630
KSTS-48 (Telemundo)		
Ramon Diaz (Sports Director)		
2450 N. First St., San Jose, 95131	ph: (408) 944-4800	fax: (408) 434-1046
KSMS-67 (Univision)		
Fidel Soto (Sports Director)		
67 Garden Ct., Monterey, 93940		ph: (831) 373-6767
KUVS-19 (Univision)		
Enrique Gonzalez (Sports Director)		
1710 Arden Way, Sacramento, CA 95815		ph: (916)927-1900
FOX Sports Bay Area		
77 Geary St., 6th Floor, San Francisco, 94111	ph: (415) 296-8900	fax: (415) 296-9198

National

ESPN.com Jeff Carlisle

SI.com

Jonah Freedman



Comcast SportsNet California, the home of leading Northern California sports coverage, is the regional sports network for Oakland Athletics baseball; Sacramento Kings and Monarchs basketball; San Jose Earthquakes soccer; University of California, Berkeley basketball and football; West Coast Conference basketball; CIF high school basketball and football; and other sports-related content, including The Gary Radnich Show, Raiders Report, Raiders Press Conference Live, SportsRise and SportsNight.

Comcast SportsNet operates 10 sports networks that covermore than 2,400 live sporting events annually and deliver comprehensive sportsnews and analysis to nearly 40 million cable and satellite homes. ComcastSportsNet's networks are: Comcast SportsNet Bay



Area, Comcast SportsNet Chicago, Comcast SportsNet Mid-Atlantic, Comcast SportsNet New England, ComcastSportsNet Northwest, Comcast SportsNet Philadelphia, Comcast SportsNet California,SportsNet New York,The Mtn. – MountainWest Sports Network, and CSS. These networksprovide live game coverage of numerous professional teams as well as college, minorleague and other sports. For more information see ComcastSportsNet.com.



John Shrader Play-By-Play Announcer



John Shrader has been the voice of the Earthquakes (Clash) either on radio or television since 1996 and has worked in Bay Area broadcasting for over 25 years, including 14 years at all-sports station KNBR 680 AM. Along with his broadcasting work, he currently teaches journalism and media at San Jose State University, San Francisco State University and San Jose City College.

He has broadcast numerous events for Fox Sports Net, and spent time at two San Jose TV stations, KNTV and KICU. For nearly a decade Shrader was the voice of San Jose State athletics.

Shrader broadcast the 2002 & 2003 MLS All-Star Games and the 2002 & 2003 MLS Cup Finals on the radio.

A native of Neligh, Nebraska, John is a graduate of the University of Nebraska in Lincoln and he also owns a masters degree in mass communications from San Jose State. He and his wife, Tina, have two children: Ben and Allison. They reside in San Jose.

GENERAL

QUAKES ON THE AIR



Troy Dayak Color Analyst



Troy Dayak enters his second year handling color analyst duties for the San Jose Earthquakes after debuting on Comcast SportsNet broadcasts in 2008. His previous broadcasting work includes working as an analyst on Earthquakes radio broadcasts in 2005, as well as serving as an analyst for HDNet on MLS games.

Dayak spent parts of eight seasons as a player for the Earthquakes, starting his career with his hometown team in 1996. During that time, he established himself as one of the top defenders in the league and a fan favorite. Despite being setback by a number of career-threatening injuries, Dayak persevered to help lead the Earthquakes to MLS Cup titles in 2001 and 2003. He was also named MLS Comeback Player of the Year in 2001 and earned a spot on the all-star team that year.

Known as the "Beast", he made 129 appearances for San Jose in his career and remains in the top 10 in team history in appearances, starts and minutes played. He scored nine goals and recorded seven assists for the Quakes. He also scored one of the biggest goals in team history, netting the overtime game-winner against the Miami Fusion in 2001 to send the Quakes to their first-ever MLS Cup Final.

Dayak also spent time with the San Francisco Bay Blackhawks (APSL) and the San Francisco Bay Seals (A-League), while playing indoor soccer for the Cleveland Crunch and San Jose Grizzlies.

After his playing career, he was the first head coach for the California Cougars indoor soccer team in Stockton. Along with broadcasting, he serves as the Director of Coaching for Livermore Youth Soccer, while also providing training services around Northern California. In addition to coaching, Dayak owns and operates Dayak's Den Soccer Shop, which has locations in Tracy, Merced and shops on the way in Fremont and Livermore.



As the only 24-Hour Business News Format station in the San Francisco Bay Area, 1220 KDOW offers a dynamic body of content that is both timely and relevant to today's uncertain economic conditions. With expert financial advice from programmers like Ray Lucia, Moe Ansari and Phil Grande, along with hourly business updates from Bloomberg and CNBC News, KDOW is a salient choice for the most intelligent and reliable financial news information heard on the radio today. Listeners from all over the

Bay Area tune into KDOW to find answers related to retirement, wealth preservation, small business development, and the ever-changing stock market. All this makes KDOW your number one place for all local, national and international business news.

TOTTENHAM HOTSPUR

The San Jose Earthquakes and the English Premier League's Tottenham Hotspur Football Club announced the establishment of a strategic partnership on October 9, 2009. Representatives of the Earthquakes and Tottenham Hotspur announced the partnership at a press conference at the Fairmont Hotel in San Jose.

With the objective of creating a long-term bond between the two clubs, the partnership primarily focuses on both soccer and commercial development by exchanging and implementing the best practices from both organizations. The two clubs will also collaborate on community and charitable endeavors.

"The Earthquakes and Major League Soccer are delighted and excited with the creation of this great professional soccer relationship," said Earthquakes owner Lew Wolff at the press conference. "We believe our coming together with the historic Tottenham Hotspur Football Club unites the premier soccer league in England with the premier soccer league in the U.S."

This partnership will serve to develop the Tottenham Hotspur brand in the United States, while expanding the Earthquakes brand overseas. Tottenham Hotspur fans across the U.S. will now have the opportunity to be more engaged and connected with the Club, as both the senior and youth teams plan on visiting the country in the near future. The Earthquakes also have the option to play a match in England against Spurs.

Paul Barber, Tottenham Hotspur Executive Director, highlighted the commercial benefits for the Tottenham Hotspur, "This agreement with San Jose Earth-



quakes will provide us with an excellent opportunity to access a key region in a global market. As a Club we are continually looking for innovative ways to evolve and our partnership with the Earthquakes will enable us to market the Tottenham Hotspur to a wider audience. We already have a fan base within the state of California and the opportunity to grow the brand in the U.S is very appealing."

The Earthquakes kicked off the partnership with a

visit to London in December of 2008 to visit Tottenham Hotspur headquarters and training facilities. John Doyle, Frank Yallop, Ian Russell and Jason Batty met with members of Spurs technical staff during the visit and took in a match at White Hart Lane.



San Jose Earthquakes History

June 15, 1994: San Jose becomes a member of Major League Soccer.

1995: San Jose adopts nickname "Clash" for club. April 6, 1996: The Clash host MLS' Inaugural Game, a 1-0 win vs. D.C.

2000: The team name changed from San Jose Clash to San Jose Earthquakes

2001: The Earthquakes win first MLS Cup Championship under Frank Yallop.

2003: The Earthquakes win second MLS Cup Championship under Frank Yallop.

December 15, 2005: The Earthquakes are relocated to Houston where the team now plays as the Houston Dynamo.

July 18, 2007: Major League Soccer announces that the league will return to San Jose in 2008, as the Earthquakes expansion team is named MLS' 14th team.

Key Facts

Owner	Lew Wolff
President	Mike Crowley
Executive Vice President	David Alioto
General Manager of Soccer Operations	John Doyle
Head Coach	Frank Yallop
Home VenuesBuck	Shaw Stadium,
Oakland-Alameda Co	ounty Coliseum

Tottenham Hotspur Football Club History

1882 - Club formed by boys from Hotspur cricket club and from the local grammar school. The name of 'Hotspur FC' was adopted.

1951 - Football League Champions for the first time. 1963 - Winners of the European Cup-Winners' Cup. The first British club to win a major European competi-

tion. 1972 - Winners of the UEFA Cup.

2008 - Winners of the League Cup for the fourth time League Champions - 1950-51, 1960-61

FA Cup Winners - 1901, 1921, 1961, 1962, 1967, 1981, 1982, 1991

League Cup Winners - 1971, 1973, 1999, 2008 European CWC Winners - 1963 UEFA Cup Winners - 1972, 1984

Key Facts

,	
Chairman	Daniel Levy
Head Coach	Harry Redknapp
Executive Director	Paul Barber
Home Venue	White Hart Lane

NOTES:

