# 1971 DENVER BRONCOS

Press · Radio · Television Guide

# 1971 Schedule

#### **Pre-Season**

| Saturday, August 14 —<br>WASHINGTON at DENVER                 | 8:00 p.m. (MDT) |
|---|-----------------|
| Saturday, August 21 —<br>Atlanta at Memphis, Tenn.            |                 |
| Saturday, August 28 —<br>San Francisco at Spokane, Washington |                 |
| Saturday, September 4 —<br>MINNESOTA at DENVER                | 8:00 p.m. (MDT) |
| Sunday, September 12<br>Chicago at Chicago                    | 1:05 p.m. (CDT) |

#### **Regular Season**

| HOME | GAMES |
|------|-------|
| c    | C     |

| Sunday, September 19 —<br>Miami     | 2:00 p.m. (MDT)  |
|-------------------------------------|------------------|
| Sunday, October 3 —                 | 2.00 p.m. (MDT)  |
| Kansas City                         | 2:00 p.m. (MDT)  |
| Sunday, October 17 —                |                  |
| San Diego                           |                  |
| Sunday, November 7 —                | /AuxAn Stream    |
| Detroit                             | 2:00 p.m. (MST)  |
| Sunday, November 14 —<br>Cincinnati | 2.00 (MCT)       |
| Sunday, December 5                  |                  |
| Chicago                             | 2:00 p.m. (MST)  |
| Sunday, December 19 —               | Lice plant (mory |
| Oakland                             | 2:00 p.m. (MST)  |
|                                     |                  |

#### AWAY GAMES

| Sunday, September 26 —                     |      |       |  |
|--|------|-------|--|
| Green Bay (in Milwaukee) 1:00              | p.m. | (CDT) |  |
| Sunday, October 10 —<br>Oakland 1:00       |      |       |  |
| Sunday, October 24 —                       | p.m. | (FUI) |  |
| Cleveland 1:00                             | p.m. | (EDT) |  |
| Sunday, October 31 —                       |      | -     |  |
| Philadelphia 1:00<br>Sunday, November 21 — | p.m. | (ESI) |  |
| Kansas City 1:00                           | p.m. | (CST) |  |
| Sunday, November 28 —                      |      | 1.000 |  |
| Pittsburgh 1:00<br>Sunday, December 12 —   | p.m. | (EST) |  |
| Rea Diana                                  |      | (DOT) |  |
|  | p.m. | (PST) |  |
| This Press Guide has been produced         |      |       |  |

This Press Guide has been produced in cooperation with



FOOD COMPANIES, INC. COLORADO'S INDEPENDENT DAIRY . . . SINCE 1880

General Offices Denver, Colorado 80204 623-0111

# Table of Contents

|  | ront Cove |
|--|-----------|
| Bronco Staff Personnel                   |           |
| Memo To The Press                        |           |
| Club Directory                           |           |
| Gerald Phipps-Chairman of the Board      |           |
| Allan Phipps-President                   |           |
| Lou Saban-General Manager and Head Coach |           |
| Assistant Coaches                        | 9-1       |
| Others                                   |           |
| The 1971 Season                          |           |
| Bronco Trades                            |           |
| A Position By Position Analysis          |           |
| Player Profiles                          |           |
| 1971 Draft Selections                    |           |
| Offensive Depth Chart                    |           |
| Defensive Depth Chart                    |           |
| Veteran Roster                           |           |
| Rookie Roster                            | 4         |
| The 1970 Season                          |           |
| 1970 In Review                           |           |
| One-Game Superlatives                    | 4         |
| 1970 Statistics                          |           |
| 1970 Game Results                        | 5         |
| The Opposition                           |           |
| Opponent Information                     |           |
| Bronco Historical Section                |           |
| The Record Book                          |           |
| All-Time Roster                          |           |
| Historical Highlights                    |           |
| Other Items                              |           |
| NFL Schedule                             |           |
| Radio Network                            |           |
| Press Outlets                            |           |

# Memo to The Press

Greetings to our friends of the media who will be covering National Football League games in 1971. We trust that you will find most of the data pertinent to the 1971 Denver Broncos in this brochure. Should you require any additional material, please contact Bob Peck or Dick Maxwell for prompt service.

A special welcome to those of you making your first trip to Mile High Stadium in 1971. Our facility is comfortable, but not spacious. Because of rather limited space we must restrict access to accredited members of the media cov-



BOB PECK Director of Public Relations



DICK MAXWELL Assistant Director of Public Relations

ering the game. Admittance is only by credentials issued by the Denver Broncos and through the press gate at Mile High Stadium. Photogs may work from either sideline but will not be allowed to shoot or pass in front of either player bench.

All the usual press box statistical services will be provided, including capsule form dressing room quotes following the game. Either of your hosts will be happy to help you arrange for transportation to and from the stadium, and any reasonable special requests should be made as far in advance of the game as possible.

# A Quick Glance

There's a definite note of optimism in the Denver Bronco camp this year, as everyone from Head Coach and General Manager Lou Saban to returning taxi-squad members of last season, feels the Broncos are ready to make a serious challenge in the tough Western Division of the American Football Conference.

This is not to say there are not the usual "if's" involved. For instance: IF Don Horn, the newly acquired quarterback from Green Bay can make the team go; IF several key players (Billy Thompson, Sam Brunelli, Booker Edgerson, to name a few) recover from corrective surgery to full speed; IF one or more drafted rookies can become instant players; and IF the injury bug can bypass the Bronco camp in 1971.

Granted, these are "if's" that concern all head coaches. But, perhaps for the first time, there appears to be some depth at most positions this season, and Saban and his charges are ready and rarin' to go.

Offensively, Horn is obviously a key figure. If he can establish himself as the leader and throw the ball as well as his credentials would indicate, look for a vastly improved offense. If Horn can come through, much of the pressure would be taken off Floyd Little, a true super star who led the AFC in rushing last season. Also, consistency at quarterback would also alleviate some of the pressure from a harassed corps of receivers who, collectively, did not have a good year in 1970.

Defensively, the team appears pretty well set, although there will be some interesting battles taking place pre-season at the linebacker and cornerback slots.

The defensive line, anchored by all-pro end Richard Jackson and co-captain Dave Costa, should make its mark as one of the finest in all of football. This group dropped enemy guarterbacks 50 times in 1970 for a club record.


#### COACH SABAN SAYS:

"This is the year we've got to start moving in the direction of a winning season, something Denver Bronco fans have never enjoyed. We were very close last year, but evidently we weren't quite tough enough to maintain our fast start. This year we feel that we have enough quality players, granting some are rookies, to make up some of the ground we need to become a winner.

"Defensively, we hope to be improved, although we were happy with the overall play of this unit which set 15 new Bronco records. It's no secret that the offense must be a lot better and we think our new people will make a big difference. Don Horn, of course, is the man we're looking to to lead us out of the woods. Marv Montgomery, a 255-pound offensive tackle whom we drafted number one, will get lots of early work as will John Kohler, a 260-pounder whom we drafted third a year ago but didn't report to camp.

"We hope that these men, along with Dwight Harrison, a wide receiver with blazing speed and great jumping ability, will give us the boost we need. Our running game, led by Floyd Little, Bobby Anderson, Willis Crenshaw and Clem Turner, is our strong suit, and probably will continue to be.

"Rich Jackson, Dave Costa, Paul Smith and Pete Duranko up front form as good a defensive line as there is, so we will be tough and aggressive again, defensively. Overall, we hope this is the year a winner comes to Denver."



# Bronco Directory

#### BOARD OF DIRECTORS

| Chairman of the Board | GERALD H. PHIPPS        |
|-----------------------|-------------------------|
| President             | ALLAN R. PHIPPS         |
| Secretary             | RICHARD S. KITCHEN, SR. |
| Board Member          | LOU SABAN               |
| Board Member          | JAMES H. BURRIS         |

#### ADMINISTRATIVE STAFF

| LOU SABAN                             |
|---------------------------------------|
| BOB PECK                              |
| FRED GEHRKE                           |
| EARL HARTMAN                          |
| DON SANDEFUR                          |
| CARROLL HARDY                         |
| DICK MAXWELL                          |
| ALLEN HURST                           |
| LARRY ELLIOTT                         |
| GORDON KOCH                           |
| RONNIE BILL                           |
| DAVE KENDALL                          |
| DRRAINE DIELEMAN,<br>EN, CATHY HOWELL |
| ARD, EMMA BOBO,<br>SHELLEY THOMPSON   |
|                                       |

#### COACHING STAFF

| Head Coach LOU SABAN (Baldwin Wallace,                  | 1948) |
|---|-------|
| Offensive Line CoachJERRY SMITH, (Wisconsin,            | 1951) |
| Offensive Backfield Coach HUNTER ENIS (TCU,             | 1959) |
| Defensive Line Coach STAN JONES (Maryland,              | 1954) |
| Defensive Secondary CoachJOE COLLIER<br>(Northwestern,  | 1954) |
| Special Teams, Tight End Coach WHITEY DOVELL (Maryland, | 1951) |

#### MISCELLANEOUS

| Stadium               | Denver Mile High Stadium (50,500)                                    |
|-----------------------|--|
| Stadium Ticket Office | e AddressWest 19th Ave. and Eliot St.                                |
| Bronco Administrativ  | e Offices 5700 Logan St., Denver 80216                               |
| Telephone             | Administrative Office—623-8778<br>Ticket Office and Stadium—433-7466 |
| Team Colors           | Burnt Orange, Academy Blue and White                                 |

#### TRAINING CAMP

Site.....Bronco Field, 300 E. 57th Ave., Denver, Colo. 80216 Reporting Dates.....July 26 (Rookies), July 30th (Vets)

- 5 -

Gerald H. Phipps Chairman of the Board



Gerry Phipps has been an integral part of the Denver sports scene for nearly 25 years — a time which saw the metropolitan area attain major league status and nationwide recognition.

In 1947, he became part of the organization that brought the Denver Bears here as members of the old Western League. The Bears, during the years which immediately followed that move, set minor league baseball attendance records which stood unchallenged for many years.

In 1961, one year after big league professional football had arrived in the form of the Denver Broncos of the American Football League, Phipps became a major owner and assumed duties as board chairman.

Four years later, he and his brother, Allan, became virtually the sole owners of the club.

Phipps, 56, is a member of the Denver Country Club, the Denver Athletic Club, Denver Club, Cherry Hills Country Club and the Williams Club of New York.

He was born March 4, 1915, in Denver to Lawrence C. and Margaret Rogers Phipps and received his bachelor's degree from Williams College in 1936.

He was employed by the Denver & Rio Grande Western Railroad from then until he entered the Navy as an Ensign in May, 1942.

Following his separation from the service in 1945, he was employed by a general contracting firm in Denver until 1952, when he formed his present company. In 1958, he was elected vice-president and treasurer of California Electric Power Co. and when that company merged with Southern California Edison Company late in 1963, he was named a director of the latter. He is a past president of the Associated Building Contractors of Colorado, Inc., and a director of The First National Bank Corporation, Western Federal Savings and Loan Association, and the Denver and Rio Grande Western Railroad. He also is a trustee of Colorado College.

Phipps was married in New York City on Sept. 24, 1937, to the former Janet Alice Smith. They have three daughters.

Allan R. Phipps

President



Allan R. Phipps manages to mesh a long-standing interest in sports with various other widespread community participations.

At Williams College, where he received his bachelor's degree, he was a member of the tennis and swimming teams. As president of Empire Sports, Inc., he has been in the forefront of professional sports activities.

Phipps, 58, is also a partner in the law firm of Hughes & Dorsey; active in key non-candidate roles in the Republican party, including a stint as chairman of the GOP State Finance Committee, and serves on the governing boards of numerous organizations.

His posts include those of trustee of the University of Denver, the Denver Museum of Natural History, the Denver Symphony Society and Graland Country Day School.

Phipps was Alumni Trustee of Williams College and is a member of the Board of Trustees of the Winter Park Recreational Association and of the Board of Managers of St. Luke's Hospital in Denver.

In addition to his bachelor's degree from Williams in 1934, he received a degree in Jurisprudence from Oxford University in 1936 and a law degree from the University of Denver in 1937.

Phipps is a member of Phi Beta Kappa. He served in World War II as a Lieutenant Commander, U. S. Naval Reserve, in the Pacific Theater.

He is a director of Cherry Creek National Bank, South Denver National Bank, Belcaro Realty Investment Company, International Realty Company, Highlander Hotel Corporation, and Van Schaack Corporation.

Phipps was admitted to the Colorado bar in 1938 and joined Hughes & Dorsey in 1946.

He is married to the former Clara Mitchell Van Schaack, and has two sons and a daughter.

#### Lou Saban Head Coach General Manager

Twenty-five years ago Lou Saban began a professional football career which few can copy. It has included two years as an all-league linebacker with the Cleveland entry in the All America Conference and, as a head coach, two American Football League Championships.



In his fifth year as General Manager and Head Coach, Lou hopes this will be the year

that his Broncos turn the corner toward a consistent winning formula.

With the addition of quarterback Don Horn and kicker Jim Turner, there is optimism in the Denver camp that this will be the year that has long been awaited. Saban's rebuilding program started in 1967 and has made steady gains along the way.

"We've stressed youth, and have had to pay the price for growing pains," Saban commented. "We're very happy with our recent draft. I think we helped ourselves in the areas we needed help the most."

At Buffalo, Saban transformed an also-ran into a winner. When the Bills finished last in the AFL's Eastern Division in 1961, Lou was elevated from Director of Player Personnel to Head Coach. Saban produced a winning team his first year. The next season, 1963, the Bills moved up to second place in their division. In 1964 and 1965, the Saban coached Bills won both their divisional title and the over-all AFL Championship.

The 49-year-old Bronco GM-Head Coach began his professional coaching career in 1960, when the AFL came into being. He directed the Boston Patriots in 1960 and for the first five games of the 1961 season. After winning the AFL title for the second straight time at Buffalo in 1965, Saban decided to return to the college coaching ranks at Maryland. However, Bronco owners Gerald and Allan Phipps persuaded Lou to return to the AFL in the dual capacities of General Manager and Head Coach a year later. His won-lost record for eight plus seasons is 60-66-2.

An all Big Ten player at Indiana, Lou's collegiate coaching stops were at Case Institute of Technology, Washington, Northwestern and Western Illinois. The U.S. Army took him from college as a senior. He was commissioned a First Lieutenant and completed language school. He was then assigned to the China-Burma-India theater of operations as a student of the Chinese language (Mandarin dialect). Following his discharge, he signed with the Cleveland Browns in the newly formed All-America Conference.

It was the start of one of sports' most successful sagas. During the four years Saban played for the Browns, they won four league championships. Lou captained the Browns each season. Twice, in 1948 and 1949, he was an All-League linebacker selection.

Lou and his wife, Lorraine, who were married in 1947, have four children . . . Tom, Barbara, Patricia and Christine.

#### Joe Collier

Defensive Backfield Coach



Joe Collier, 39, was named defensive backfield coach in January of 1969. He came to Denver from the Buffalo Bills where he served as head coach for two-plus seasons.

Joe was born in Rock Island, III., and was graduated from Rock Island High. He attended Northwestern University and lettered three years at offensive end. In 1953, he captained the Wildcats and was named to the All-Big Ten team. Post season he played in the Senior Bowl and East-West Shrine Game.

He was drafted by the New York Giants, but elected to by-pass pro ball. Joe served in the Army from 1954-56 prior to joining the coaching staff at Western Illinois as a graduate assistant in 1957.

A year later he became a full-time member of the staff, serving under Head Coach Lou Saban. He moved with Saban to the Boston Patriots in 1960 and on to the Buffalo Bills two years later. Joe was named Buffalo head coach in 1966 when Saban shifted to the college field.

Collier and his wife, Shirley, have three children — Julie, 13, Lisa, 12, and Joel, 7.

#### Stan Jones

Defensive Line Coach

Stan Jones, 39, one of the leading linemen in the National Football League for 13 years, serves as defensive line coach for Denver Head Coach and General Manager Lou Saban.

Born in Altoona, Pa., Jones lettered for three years at the University of Maryland, gaining All-America honors as a guard in 1953. He was also named Lineman of the Year in the nation.

After receiving his degree in Physical Education in 1954, Jones began a long and illustrious career with the Chicago Bears. He was with Chicago for 12 years, then ended his playing days with the Washington Redskins in 1966.

As an offensive guard with the Bears, Jones was All-NFL in 1955 and 1956, and again in 1959 and 1960. He was a member of the West team in the Pro Bowl seven times.

Jones demonstrated his versatility in 1963 by moving from offense to defense. He played fulltime at defensive tackle for the next four years.

Stan and his wife, Darlis, have been married for 15 years. They have a girl, Sherrie, 15 and boys, Kevin, 13, Tony, 13.



**Hunter Enis** 

Offensive Backfield Coach

A quarterback with the Denver Broncos during part of the 1962 season, Hunter Enis, 34, is the youngest member of Lou Saban's coaching staff.

A native of Fort Worth, Texas, Enis entered Texas Christian University after graduating from Polytechnic High School at Fort Worth in 1955. He went on to star at quarterback for the Horn Frogs, guiding them to the Southwest Conference Championship in 1958.

After receiving his B.A. degree in math and geology in 1959, Enis signed with the old Chicago Cardinals. Released after five games, Hunter returned to TCU as an assistant coach and to work on his Master's degree.

He signed on with the Dallas Texans of the American Football League in 1960, and moved on to the San Diego Chargers in 1961. He coached and studied at TCU in the off-season.

In 1962, Hunter was traded to the Broncos and played in seven league games before being dealt to the Oakland Raiders.

He completed work on his Master's degree during the off-season and decided to retire and accepted a full-time job at TCU.

A veteran of six years of Air Force reserve training, Enis is married. He and his wife, Gloria, have a daughter, Jill, 7, and a boy, James Hunter, 4.

#### Jerry Smith

Offensive Line Coach

Jerry Smith assumes the role of the newest member of the Bronco coaching staff, but the 40-year-old Dayton, Ohio native is not a stranger to the professional coaching ranks.

Smith spent the last two seasons on the coaching staff of the New Orleans Saints, and this fall starts his 12th year as a pro teacher. Smith broke into the pro coaching ranks in 1960 with the Boston Patriots as defensive line and linebacker coach. In 1961, Jerry's Boston line was first against the run in the league. In 1962, Smith moved with Lou Saban from Boston to Buffalo as line and linebacker coach. He remained with the Bills until he joined the Saints in 1968.

Smith was an All-Big Ten tackle at Wisconsin and played in the East-West Shrine game. Smith was drafted and played guard for the San Francisco 49ers in 1952 and 1953 seasons, before entering the military service. In 1956 he returned to pro football with the 49ers and the Green Bay Packers. His initial coaching job was at the University of Dayton in 1959 as line coach.

Jerry and his wife, Shirley, have four children, Diane, 10, Jeffrey, 9, Brian, 8, and Meghan, 6.

#### William "Whitey" Dovell

Special Teams, Tight End

#### Coach

Whitney Dovell, 44, joined the Denver Broncos after 15 years at the University of Maryland as an assistant coach.

Born in Newark, N.J., Dovell in-

born in Newark, N.S., boven in for Uncle Sam's benefit during terrupted his high school education for Uncle Sam's benefit during World War II, enlisting in the Seabees in 1944. He saw action in the Pacific Theater and received his honorable discharge in 1946.

After completing his high school education at Central High in Newark in 1947, Dovell entered Maryland and played varsity football under the late Jim Tatum. Whitey was an offensive guard. He participated in three bowl games, playing in the Gator Bowl twice and in the Sugar Bowl once.

After receiving his degree in Physical Education in 1951, Dovell stayed on at Maryland as freshman coach the following three years. He had the only undefeated frosh team in school's history. He moved up to the varsity in 1955 and in 12 seasons coached the offensive line, receivers, defensive line and linebackers.

During his 15 years at Maryland, Whitey saw 22 of his players go on to play professiona! ball, including four offensive linemen off one team.

Dovell and his wife, Claire, have three children — Audrey 13, Patricia 11, and Lisa, 9.

#### Fred Gehrke

Director of Player Personnel

Fred Gehrke, 53, a former football star at the University of Utah and with the Cleveland Rams and Los Angeles Rams, was named to the post of player personnel director of the Broncos in January, 1965.

Gehrke, a native of Salt Lake City, Utah, was an all-professional halfback with the world champion Cleveland Rams in 1945. Later, as a member of the Los Angeles Rams, he served as a player-coach in 1948 and 1949 and then concluded his active playing career in 1950.

He started his pro career with the Rams in 1940 and then played with the Los Angeles Bulldogs in the war-time Pacific Coast League from 1941 through 1944. During that time he also worked in the Engineering Design Division of the Northrup Aircraft Co. a technical artist, he is responsible for the helmet design presently worn by th Los Angeles Rams. Previously he was an outstanding scholar-athlete at Utah in 1937, 1938 and 1939. Also, he held the record in the javelin and was the conference diving champion for 3 years.

Gehrke remained close to the game after his retirement and did color commentary with Tom Harmon on radio and television football broadcasts for 13 years. Gehrke has five children — four daughters and a son. Fred and his wife, Jean, live in Arvada.







#### **Carroll Hardy**

Director of Scouting



Carroll Hardy, 38, assumed the duties of Director of Scouting in June of 1970. He is responsible for assessing the talent of hundreds of college

athletes that become eligible for the pros each year, and deciding which of them can play football professionally.

Hardy has long been considered one of the greatest athletes produced by Colorado since winning a modern record of 10 letters at the University of Colorado (four each in football and baseball and two in track.)

After his graduation from the U, of Colorado in 1955 with a degree in education, Carroll signed a baseball contract with the Cleveland Indians and was drafted in the third round by football's San Francisco 49ers, and played that year as a wide receiver and a running back.

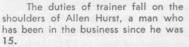
The '56 and '57 seasons were spent in the Army, but he returned to Cleveland in 1958 and was used as an outfielder until 1960 when he was traded to the Red Sox. In 1961 Carroll became the only man ever to pinch hit for Ted Williams.

The year 1963 found Hardy with the expansion Houston Colt 45's, where he remained until 1965 when he was traded to Minnesota. During the fall of '65 he became associated with the Broncos as a scout.

In 1969 Carroll became assistant ticket manager for the Broncos and held the position until being named to his new post. Hardy and his wife, the former Janice Mitchell, were married in 1956 and have three children—Jay, 14; Jill, 13 and Lisa, 10. They reside in Boulder.

#### Allen Hurst

Trainer



Hurst, 30, was born in Houston,

Texas, and took up training in his freshman year in high school. After his graduation in 1959, he accepted a four-year scholarship to train at Texas Christian University.

During his stint as student trainer at TCU, he commuted to Houston where he was on the staff of the Oilers. While with the Oilers training staff, Houston played in the AFL Championship Games of 1960, 1961, and 1962.

He was graduated from TCU in 1963 with a degree in physical education and a minor in biology. He then joined the Broncos and has been in the post of head trainer since.

Allen and his wife, the former Patsy Jean Schuler, were married in 1963 and live in Lakewood.

Hurst is assisted by Dave Kendall, 28, former trainer at University of Pacific.

#### Larry Elliott

Equipment Manager



Responsible for handling the large amount of equipment needed by a professional football team is Larry Elliott, 34, a native of Seneca, Kansas.

Larry began his career in athletics at the age of 13 when his parents moved the family to Colorado. At St. Mary's High School in Colorado Springs, he won a total of 10 varsity letters in football, basketball and baseball. A number of scholarship offers in both football and baseball followed his graduation in 1955, but Larry opted for the Air Force.

During his four years in the service at such spots as Hawaii, Guam, The Philippines, Japan and Tripoli, athletics were not forgotten While stationed at Tripoli's Wheelus Air Force Base he won All-European honors as a third baseman.


Following his discharge from the service, Elliott worked as an assistant manager of a finance company, bookkeeper and as assistant athletic equipment manager for the Air Force Academy. He was recommended for the Bronco position in 1965 by Air Force Academy equipment manager Artus Smith; a position he has held sinee.

Elliott and his wife, Margaret, who reside in Lakewood, were married in 1959 and have five children—Timothy 11, Troy 9, Thomas 7, Terry 4, and Tammie, 2.

He is assisted by Ronnie Bill.

# 1971 BRONCO TRADES

- 1. Alden Roche, DE, to Green Bay for Don Horn, QB, and switch in first round draft positions.
- 2. Bobby Howfield, K, to New York Jets for Jim Turner, K.
- 3. Pete Liske, QB, to Philadelphia for draft choice.
- 4. John Huard, LB, to New Orleans for draft choice.
- 5. Al Denson, WR, to Minnesota for John Charles, S and 4th draft choice.
- 6. John Charles, S, to Houston for Leroy Mitchell, CB.
- 7. Draft choice to New Orleans for Steve Ramsey, QB.
- 8. Carl Cunningham, LB, to Detroit for Roger Shoals, T.
- 9. Bob Young, G, to Houston for Olen Underwood, LB.
- 10. Draft choice (1973) to Washington for Walter Roberts, WR.



# A Position by Position Analysis

#### GENERAL

A lot of people feel the Denver Broncos might be ready to make a run at the leaders in 1971, the fifth year in Lou Saban's rebuilding program in the Mile High City. In fact, there are several NFL teams who would attest to the fact the Broncos were more than competitive last year, although the 5-8-1 record was a disappointment after a 4-1 early start.

Last season Denver's biggest loss was by 16 points, and the Broncos held late leads over Oakland and San Francisco before letting the two divisional winners off the hook in the waning moments of the two games. And, of course, there was the early season win over the then-defending World Champion Kansas City team . . . only the second success over the Chiefs in the long series.

The Broncos are dedicated at making a legitimate run at a winning season in 1971, something that has eluded Denver teams the past eleven years, and players and coaches alike feel that if they get away from the starting gate anything like they did last season, they won't fold in the stretch again.

#### THE OFFENSE

This unit has undergone a major revision, and although no one wants to heap pressure on a quarterback who has yet to don a Bronco uniform, it's no secret that the impact newly acquired DON HORN might have on the Bronco offense will pretty well set the tone for 1971. Offensive tack'e ROGER SHOALS, obtained in a trade with Detroit, and rookie tackles MARV MONTGOMERY (6-6, 255) and JOHN KOHLER, (6-6, 260) could add a new look to the forward wall. If that unit can improve, fans might see FLOYD LITTLE and BOBBY ANDERSON in the same backfield on occasion, a move which would certainly add another dimension to the attack. Whatever the combination, consistency is the password for this season and improvement is expected barring serious injury.

#### QUARTERBACKS

There's no question but what DON HORN is a key figure in the plans. He comes from Green Bay and was that club's first draft choice in 1967. He has the credentials and the arm, played behind Bart Starr and holds Green Bay's single game passing record. AL PASTRANA, who went all the way from the cab squad to the starting job last season, will battle Horn, as will STEVE RAMSEY, acquired from New Orleans, free agent candidate GARY BEBAN, 13th round draftee CRAIG BLACKFORD, and free agent MIKE CONNER. Coach Lou Saban hopes one will emerge as THE Denver quarterback after Pastrana, STEVE TENSI, and PETE LISKE all had shots at the number one job last season.

#### RUNNING BACKS

FLOYD LITTLE. That's enough right there to convince anyone Denver's running game is in good shape. Floyd, although playing behind an offensive line riddled with injuries, and playing the final two games of the season with a broken bone in his back, appeared in all 14 games in 1971 and won his first conference rushing title with 901 yards. The steady improvement of last year's top draft choice, BOBBY AN-DERSON, gives the Broncos as good a one-two punch as there is in football. Veteran WILLIS CRENSHAW is a supert blocker although he didn't have a great year running the ball, and CLEM TURNER came into his own when injuries slowed Crenshaw for three games. Add to this quartet durable FRAN LYNCH who can play both running back spots and you have the group that finished fifth in the AFC rushing department in '70. LAWRENCE JAMES of Norfolk State, the only running back drafted by Denver, could press the veterans.

#### RECEIVERS

On the surface, this looms as possible problem area as Denver will be counting on four veterans who survived so-so seasons last year and some rookies. Veteran Al Denson is gone (traded to Vikings), but wide receivers MIKE HAFF-NER, BILLY VAN HEUSEN, JOHN EMBREE and JERRY HEND-REN return. WALTER "The Flea" ROBERTS, obtained in a June trade from Washington, will also have a shot at the wide receiver job. Haffner and Van Heusen were slowed somewhat last season due to knee surgery, but appear ready to regain their 1969 form. Hendren didn't catch a ball last year as a rookie, but has the talent to blossom into a top performer this year. Embree, the fastest of the lot, showed considerable promise in '69, but had an off-season in 1970. The rookies include number two choice DWIGHT HARRISON, a high-jumping speed merchant who was the Lone Star Conference "Receiver of the Decade." FLOYD FRANKS, who was Archie Manning's top receiver at Mississippi, could be a find, as might speedy CARLIS HARRIS from Idaho State. Tight end returnees feature JIM WHALEN, BILLY MASTERS and JOHN MOSIER. Whalen was the starter last season, but will have to go all out to hold off the expected challenge from Masters.

#### **OFFENSIVE LINE**

Not one of the long suits for the Broncos in 1970, this unit received much of the off-season attention. Tackle Roger Shoals at 6-4, 260, and a nine year veteran from Detroit, should be of immediate help, and combined with veteran MIKE CURRENT (6-4), and rookies MARV MONTGOMERY (6-6), JOHN KOHLER (6-6) and TOM BEARD (6-6), could give Denver a new look up front. Veterans are Current, tackle SAM BRUNELLI (who will be trying to come off a knee injury), guards GEORGE GOEDDEKE and MIKE SCHNITKER, and center LARRY KAMINSKI. Second year man STEVE ALEXAKOS will be pressing at guard, and free agent GEORGE GAISER is coming back from knee surgery and could be a factor. Apparently this unit has gone from being undermanned to fairly deep at all spots, and although much of the talent is young, the offensive line could turn out to be a solid, and certainly good-sized, unit.

#### DEFENSE

Undoubtedly the strongest part of the Bronco squad in 1970, as the defensive unit was third in all of pro football against the rush, and third in the AFC in total defense. Led by All-Pro defensive end RICHARD JACKSON, the Broncos set 15 club records, including nailing enemy quarterbacks 50 times, second only to the Rams in both leagues. Injuries in the defensive backfield, especially at cornerback, hurt in the late going, but all hands appear ready to go in 1971.

#### DEFENSIVE LINE

This unit should rate with any in professional football. RICH JACKSON, a unanimous all-pro selection at end, along with captain DAVE COSTA and PAUL SMITH at tackles, and PETE DURANKO at the other end and backup man JERRY INMAN, are all established, solid, performers. Returning squadman WALT BARNES, along with draft choices LYLE ALZADO (no. 4), ROGER ROITSCH (no. 11) and STEVE THOMPSON (no. 16), will vie for spots on the squad. If this unit can avoid injury, it might become known as the best in the business.

#### LINEBACKERS

Adequate is the word that probably best sums up the situation. Veteran FRED FORSBERG moved into the middle last year and performed so well that three-year starter John Huard was traded. DAVE WASHINGTON, 6-5, 227, should be a standout in his sophomore season. Seven-year veteran OLEN UNDERWOOD, a starter for Houston last season, might have the inside track on the other outside spot vacated when Carl Cunningham was dealt to Detroit. Underwood will have to battle returnees BILL BUTLER, CHIP MYRTLE, BILL Mc-KOY, and KEN CRITER. Free agent BOB GEDDES also looks like a solid contender while the draftees are DOUG ADAMS and JOHN HANDY.

#### DEFENSIVE BACKS

Just when it appeared this phase of the game was in the best shape in Bronco history, injuries felled three cornerbacks last season and the scramble was on. Third-year pro BILL THOMPSON will be one of the best in the business if he bounces back from knee surgery. He'll probably team with veteran LEROY MITCHELL, acquired in a trade with Houston, to give Denver a premier pair of corners. Last year's rookie RANDY MONTGOMERY was a comer with great speed but sat out the season with ankle surgery. The medics also put the knife to veteran BOOKER EDGERSON and DRAKE GARRETT who are questionable. Veteran CORNELL GORDON will be back at corner and will battle with fine rookie prospects CLEOPHUS JOHNSON and HAROLD PHIL-LIPS. Veteran PAUL MARTHA retired thus leaving another vet GEORGE SAIMES the top candidate at free safety, but he will receive competition from several rookies. Veteran CHARLES GREER and converted corner BOB WADE look to be the leaders at the strong safety. Barring injuries, this could be one of Denver's strong suits in 1971.

#### PUNTING

Veteran BILL VAN HEUSEN will be the Bronco punter until someone can take the job away from him. Although several knee operations over the years have hampered Bill some, he still averaged 42.9 yards on 87 punts last season. BOBBY ANDERSON also punts, and they will be challenged by draftee JACK SIMCSAK (no. 17) and free agent JIM POCIAK.

#### PLACEKICKING

A trade has brought veteran kicker JIM TURNER into the Bronco fold, and Turner is expected to add consistency to the Denver attack. Turner ranks number 13 among all-time scorers in the NFL. He will battle draftee Jack Simcsak and free agent Jim Pociak for the job. DAVE WASHINGTON, linebacker, is leading candidate to handle kickoff duties.

# **Player Profiles**

#### ALEXAKOS, STEVE

6-2, 260, Guard, 2nd Year, San Jose State Born 12/15/46, Walnut Creek, Calif.

#### Joined Broncos, Free Agent, 1970

Was leading rookie guard prospect when neck injury put him out of action prior to start of 1970 season. Came back strong, and played in eight games last season. Started one game at offensive tackle due to other injuries, but should contend for guard slot this year. Has exceptional strength and quickness. Led all offensive linemen in spring camp by bench pressing his weight  $111\sqrt{2}$  times and paced linemen in five additional strength tests.

#### ANDERSON, BOBBY

#### 6-0, 216, 2nd Year, Colorado Born 10/11/47, Boulder, Colo. Joined Broncos: Draft Choice #1, 1970

One of team's most exciting players and a fan favorite, Bobby had outstanding rookie season in 1970, evidenced by the fact he was team's second leading rusher though he didn't start. Played behind AFC's leader Floyd Little. A versatile player, Bobby also caught nine passes, returned 21 kickoffs (team leader), and completed four of seven passes. Was team's fourth leading scorer. Second first round draft choice ever signed by Broncos. Twice won All-Big Eight first team honors while at Colorado. Named first team All-America in most polls senior year. Named MVP of 1969 Liberty Bowl when he set CU record of 354 yards rushing on 35 carries in team's win over Alabama. Holds 18 CU grid records. MVP in 1970 Hula Bowl Game (played quarterback). Active member of Fellowship of Christian Athletes. In pre-pro career, played on only one losing team in sports of football, basketball and baseball. Could team with Little in backfield this season which would add new dimension to Bronco attack.

#### PROFESSIONAL RECORD

|                     | Year<br>1970        | No.<br>83       | RUSHING<br>Yds.<br>368    | Avg.<br>4.4          | TD<br>4        |         |
|---------------------|---------------------|-----------------|---------------------------|----------------------|----------------|---------|
|                     | <b>Year</b><br>1970 | P.<br>No.<br>9  | ASS RECEIV<br>Yds.<br>140 | <b>Avg.</b><br>15.6  | TD<br>0        |         |
| <b>Year</b><br>1970 | Att.                | Comp.           | PASSING<br>Int.<br>0      | Yds.<br>59           | Pct.           | TD<br>0 |
|                     | <b>Year</b><br>1970 | KI<br>No.<br>21 | CKOFF RET<br>Yds.<br>520  | URNS<br>Avg.<br>24.8 | <b>TD</b><br>0 |         |
|                     | Year<br>1970        | TD<br>4         | SCORING<br>PAT<br>0       | FG<br>0              | Total<br>24    |         |

#### BARNES, WALTER

#### 6-2, 255, Defensive End, 6th Year, Nebraska

Born 1/9/44, Chicago, III.

#### Joined Bronocs: Trade with Kansas City, 1969

Saw action in five Bronco games in 1970, and has been used on both offense and defense. Is ardent weight lifter and handball handball player during off-season. Was credited with two tackles last year in limited duty.

#### BEBAN, GARY

6-1, 195, Quarterback, 4th Year, UCLA Born: 8/5/46, Redwood City, Calif.

#### Joined Broncos: Free Agent, 1971

Was signed as free agent after being released by Washington after '70 season. Was Heisman Trophy winner as UCLA quarterback in 1967. Also won Maxwell Trophy and was named Player of the Year by Touchdown Clubs of Washington, D.C., Columbus, Ohio, and Miami. Originally drafted by Rams but was traded to Redskins for number one draft choice. Has excellent speed and size. Was tried as running back at Washington.

#### BRUNELLI, SAM

#### 6-2, 265, Tackle, 6th Year, U. of Northern Colorado

Born: 2/13/43, Fort Morgan, Colo.

#### Joined Broncos: Free Agent, 1966

A starter at left offensive tackle the past three seasons. Status somewhat in doubt following knee surgery prior to last game of '70 season. Asked for tryout before start of camp in '66, and was activated for the last game of that season after stint on cab squad. A weight lifting addict . . . bench pressed his weight 11 times in off-season camp. Three year letterman at Northern Colorado where he was named Lineman of Year as a senior. Has mathematics and PE major in college. Taught for one year at Greeley West High before joining Broncos. Married (Judy).

#### BUCKMAN, TOM

#### 6-4, 225, Tight End, 2nd Year, Texas A&M

#### Born: 3/7/47, Fort Worth, Texas Joined Broncos: Free Agent, 1969

Spent one season with Denver in 1969 but was released last year. Resigned as a free agent for this season and will be a tight end candidate. Started Denver's 1969 final game at that spot and caught four passes for 48 yards and a TD. Was civil engineering major at Texas A&M and captained the '68 Aggie squad. Married (Ellen).

#### BUTLER, BILL

#### 6-3, 225, Linebacker, 2nd Year, San Fernando State

Born 8/4/47, Reseda, Calif.

#### Joined Broncos: Free Agent, 1970

A fine linebacking prospect who saw action in all 14 games last season, primarily as a member of the special teams. Has good speed and size . . . Attended Pierce J. C. before going to San Fernando State where he was coached by former All-Pro and L. A. Ram, Leon McLaughlin.

#### COSTA, DAVE

#### 6-1, 255, Defensive Tackle, 9th Year, Utah

Born 10/27/41, Yonkers, N.Y.

#### Joined Broncos: Trade with Buffalo, 1967

One of the fine defensive linemen in football . . . has been a standout since coming to Denver for the 1967 season by his inspirational play. Leader of the front four which set club mark by dropping enemy quarterbacks 50 times last season second best in the NFL. Was credited with 66 tackles and two fumble recoveries. Personally dropped the quarterback 11 times. Was elected defensive captain in '67 and has held job since. Also is Bronco player representative. Former high school quarterback. A seventh round draft choice by Oakland, he was three-year regular at defensive tackle for the Raiders in 63-64-65. Went to Buffalo in trade for '66 season, and was acquired by Saban before '67 campaign. Was runner-up for Rookie of the Year honors in '63, and was one of two rookies selected to play in the 1963 AFL All-Star game. Attended Northeastern J.C. in Sterling, Colo. before transferring to Utah. Played in East-West game, Hula Bowl and Coaches All-America game in 1962. Physical Education major. Married (Lorena) . . Two children (Kenneth and Douglas) . . . Makes home in Denver.

#### CRENSHAW, WILLIS

#### 6-1, 230, Running Back, 8th Year, Kansas State Born 7/16/41, St. Louis, Missouri

#### Joined Broncos: Trade with St. Louis, 1970

Compiled 200 yards on 69 carries last season, but scored five touchdowns to pace all rushers in that category . . . also caught 18 passes . . . A good blocking back . . . Obtained in 1970 off-season by the Broncos in a trade with St. Louis for Denver's No. 3 collegiate draft choice in '71 . . . Was the Cards' No. 3 rusher in '69 with 55 carries for 172 yards and three touchdowns . . . Led the Cards in rushing the year before with 203 carries for 813 yards and six TDs . . . Originally drafted by St. Louis in ninth round in '64 . . . He and his wife Julie have one child.

PROFESSIONAL RECORD

|   | PROFE   | SSIONAL                          | RECORD  |   |     |                             |
|---|---|----------------------------------|---|---|-----|-----------------------------|
| RUSHING   |   |                                  | PASS RE   | CEIVIN                                      | G   |                             |
| Year-Team No. Yds.<br>1964-St. Louis 20<br>1965-St. Louis 127 437<br>1965-St. Louis 127 437<br>1966-St. Louis 44 360<br>1967-St. Louis 203 813<br>1969-St. Louis 55 172<br>1970-Denver 69 200 | Avg.<br>5.0<br>3.4<br>3.8<br>3.4<br>4.0<br>3.1<br>2.9 | TD<br>1<br>0<br>0<br>6<br>3<br>5 | Year-Team         No.           1964-St. Louis         8           1965-St. Louis         23           1966-St. Louis         6           1967-St. Louis         6           1968-St. Louis         23           1970-Denver         18 | Yds.<br>58<br>232<br>46<br>30<br>232<br>105 |     | TD<br>0<br>1<br>0<br>0<br>1 |
|   |   | _                                | TOTALS  | 703   | 7.6 | 3                           |
| TOTALS 652 2428   | 3.7   | 15                               |   |   |     |                             |
|   | К   | ICKOFF RE                        | TURNS   |   |     |                             |
| Year-Team<br>1964-St. Louis<br>1965-St. Louis<br>1967-St. Louis<br>1968-St. Louis   | . 2   | Yds.<br>340<br>23<br>14<br>104   | Avg.<br>26.2<br>11.5<br>7.0<br>17.3   | 0<br>0<br>0<br>0                            |     |                             |
| TOTALS  | 23  | 481                              | 20.9  | 0   |     |                             |
| IOIALS  |   | SCORIN                           |   |   |     |                             |
| Year-Team   | TD  | PAT                              |   | Total                                       |     |                             |
| 1964-St. Louis<br>1965-St. Louis<br>1966-St. Louis<br>1966-St. Louis<br>1967-St. Louis  | 1<br>1<br>0   | 0000                             | 00000   | 6<br>6<br>0<br>0                            |     |                             |
| 1968-St. Louis<br>1969-St. Louis<br>1970-Denver   | 7   | 000                              | 0000  | 42<br>18<br>36                              |     |                             |
| TOTALS  | 18  | 0                                | 0   | 108   |     |                             |

#### CRITER, KEN

#### 5-11, 223, Linebacker, 3rd Year, Wisconsin Born 2/17/47, Fond du Lac, Wisconsin

Joined Broncos: Free Agent, 1969

Played in all 14 games last season, primarily as special team member. Should give others a battle at middle linebacker, but can play any of the LB positions. Trademark is aggressive play. Was second leading tackler on punt and kickoff squads as a rookie in 1969. Was all-conference twice and All-America once as a linebacker at Wisconsin. Set Big Ten record for most tackles in one season. Received degree in landscape architecture from Wisconsin. Married (Kim).

|                      |               | SIONAL RE        |                      |        |
|----------------------|---------------|------------------|----------------------|--------|
| Year<br>1969<br>1970 | No.<br>3<br>2 | Yds.<br>31<br>20 | Avg.<br>10.3<br>10.0 | 0<br>0 |
| TOTALS               |               | 51               | 10.2                 | 0      |

#### CURRENT, MIKE

6-4, 274, Offensive Tackle, 5th Year, Ohio State Born 9/17/45, Lima, Ohio

Joined Broncos: Draft Choice (From Miami) #3a, 1967

A steadily improving player who started all 14 games for Denver last year. Has been starter for three seasons. Fine pass blocker. Impressive in training camp as a rookie in '67, but faltered and wound up with Dolphins for brief period. Rejoined Broncos as taxi squad player later that season. Starter for Ohio State as junior and senior . . . Also handled Buckeye punting. Played in Coaches All-Star game. Marketing major . . . makes off-season home in Denver. Married (Ginger).

#### DURANKO, PETE

#### 6-2, 256, Defensive End, 5th Year, Notre Dame Born 12/15/43, Johnstown, Pa. Joined Broncos: 1966 Future Draft Choice #2, 1967

The "other" defensive end from All-Pro Rich Jackson, Duranko might claim all-star honors himself after fine 1970 season. Started every game at right defensive end for two seasons. Credited with 45 tackles in '70, while dropping the quarterback six times and credited with harassing the passer 19 times. One of nation's top collegiate players in 1966, Duranko opened his rookie pro season as middle linebacker. Later shifted to end and came on strongly at close of season. Named to AP, UPI and Coaches All-America team in college. Participated in North-South Shrine game and was selected as MVP after making tackles all over the field and intercepting a pass and returning 24 yards for score. Played in College All-Star game. Economics major. Lives in Denver during off-season. Married (Janet).

#### EDGERSON, BOOKER

#### 5-10, 185, Cornerback, 10th Year, Western Illinois Born 7/5/39, Rock Island, Ill. Joined Broncos: 1970 Trade with Buffalo

A question mark for the coming season due to a knee injury which sidelined the veteran Edgerson in the sixth game of 1970. His experience could help Broncos if he can bounce back following surgery. Had a glittering career with Buffalo, but was used mostly in relief last year until injury. One of finest athletes ever produced by Western Illinois.

|                      | PRO | FESSIONAL REC             | ORD         |    |
|----------------------|-----|---------------------------|-------------|----|
| Year                 | No. | Yds.                      | Avg.        | TD |
| 1962-Buffalo         | 6   | 111                       | 18.5        | 0  |
| 1963-Buffalo         | 1   | 8                         | 8.0         | 0  |
| 1964-Buffalo         | - 4 | 130                       | 32.5        | 0  |
| 1965-Buffalo         | 5   | 55                        | 11.0        | 0  |
| 1966-Buffalo         |     |                           |             | -  |
| 1967-Buffalo         | 2   | 25                        | 12.5        | 0  |
| 1968-Buffalo         | 4   | 100                       | 25.0        | 2  |
| 1969-Buffalo         | 1   | 0                         | 0.0         | 0  |
|                      |     |                           | -           |    |
| TOTAL                | 23  | 429                       | 18.0        | 2  |
| Year<br>1967-Buffalo | No. | PUNT RETURNS<br>Yds.<br>2 | Avg.<br>2.0 | TD |

#### EMBREE, JOHN

#### 6-4, 194, Wide Receiver, 3rd Year, Compton JC Born 7/13/44, St. Louis, Mo. Joined Broncos: Free Agent, 1969

Had a disappointing season in 1970 after fine rookie year. Has the speed and ability to bounce back for a big season and is key man in plans. Played in seven games last year, catching five passes for 50 yards. Has best speed of receivers and fine jumping ability. Was sent into action as rookie when rash of knee injuries decimated receivers corps. Responded by grabbing 29 for 469 yards and 5 TD's to be third leading receiver. Played for Wheeling Ironmen in Continental League before coming to Denver. Married (Linda).

|                      |                | ASS RECEIVING       |                      |             |
|----------------------|----------------|---------------------|----------------------|-------------|
| Year<br>1969<br>1970 | No.<br>29<br>5 | Yds.<br>469<br>50   | Avg.<br>16.2<br>10.0 | 5<br>0      |
| TOTALS               | 34             | 519                 | 15.3                 | 5           |
| <b>Year</b><br>1969  | <b>TD</b><br>5 | SCORING<br>PAT<br>0 | FG<br>0              | Total<br>30 |
|                      |                |                     |                      |             |

#### FORSBERG, FRED

#### 6-1, 240, Linebacker, 3rd Year, Washington Born 7/4/44, Tacoma, Wash. Joined Broncos: Free Agent, 1968

A solid performer who moved into the middle slot after a pre-season injury sidelined veteran John Huard. Started every game in 1970, and was credited with 99 tackles. Played so well that Denver traded Huard to New Orleans. Won a starting outside LB job in 1969 pre-season, but then missed entire year with knee injury. Was originally a 14th round choice of Denver in '66. Was cut late in camp and went to Canada where he was a regular for two years with the Calgary Stampeders. Gradute of Washington where he was AP's all coast tackle as a senior. Also named Washington's Lineman of the Year. Counted upon to be a leader of fine defensive group this year. Married (Kaye Anne).

|      |                     |       | PROF | ESSIO | NAL RECO     | RD             |      |             |    |
|------|---------------------|-------|------|-------|--------------|----------------|------|-------------|----|
| Year | INTERCEPTION No. Yo | 1.0.7 |      | TD    | Year<br>1968 | KICKOFF<br>No. | Yds. | Avg.<br>8.0 | TD |
| 1968 | Decession 1         | 0     | 0.0  | 0     | 1700         |                |      |             |    |

#### GOEDDEKE, GEORGE

6-3, 250, Guard, 5th Year, Notre Dame Born 7/29/45, Detroit, Mich. Joined Broncos: Draft Choice #36, 1967

A gifted athlete, George could establish himself as one of the premier guards in the business. Started every game for Denver in 1970. Named to AFL All-Star team in 1969. Shifted to guard by the Broncos when he reported in 1967, following an excellent career as a center at Notre Dame. Became a starter as a rookie. Teammate of Pete Duranko at Notre Dame where he was UPI second team All-American. Played in College All-Star game. Marketing major . . . Married (Geneva).

#### GORDON, CORNELL

#### 6-0, 187, Cornerback, 7th Year, North Carolina A&T Born 1/6/41, Norfolk, Va.

Joined Broncos: Trade with New York Jets, 1970

Acquired in a late pre-season trade last year, Gordon provided valuable experience at corner. Started all 14 games

- 22 -

during regular season. Was a future draft choice by Jets in 1963, and was a starter on Jets Super Bowl team. Intercepted three passes and recovered a fumble in 1970. Good speed and rugged tackler. Was first team CIAA selected in 1963 from North Carolina A&T where he played quarterback and defensive halfback. Makes home in Chesapeake, Va. Married (Alfreda).

#### GREER, CHARLES

#### 6-0, 205, Safety, 4th Year, Colorado Born 4/4/46, Atlanta, Ga.

#### Joined Broncos: Draft Choice #13, 1968

Could be one of the league's fine strong safeties. Started at that spot in every game of 1969 and 1970 after spending rookie season at corner. Great jumping ability . . . Paced team' in recovered fumbles last season with three . . . also intercepted four passes and got to the quarterback once. Was a standout defensive back and kick return man at Colorado . . . also played one season of varsity basketball. Runs the 40-yard dash in 4.7 seconds. Makes off-season home in Denver . . . Married (Betty Jo).

|  |                                   | PROFE                       | 5510     | NAL RECO                           |                            |                          |              |    |
|--|-----------------------------------|-----------------------------|----------|------------------------------------|----------------------------|--------------------------|--------------|----|
| INTERC           Year         No.           1968         4           1969         2           1970         4 | EPTION:<br>Yds.<br>18<br>13<br>20 | S Avg.<br>4.5<br>6.5<br>5.0 | TD 0 0 0 | <b>Year</b><br>1968                | KICKOFF<br>No.<br>2        |                          | Avg.<br>20.5 | TD |
| TOTALS 10  | 51                                | 5.1                         | 0        |                                    |                            |                          |              |    |
| Yea<br>1968<br>1969<br>1970  |                                   | P<br>No.<br>9<br>1<br>14    | UNT      | RETURNS<br>Yds.<br>53<br>36<br>123 | Avg.<br>5.9<br>36.0<br>8.8 | <b>TD</b><br>0<br>0<br>0 |              |    |
| TC   | TAIS                              | 24                          |          | 212                                | 8.4                        | 0                        |              |    |

#### HAFFNER, MIKE

#### 6-2, 200, Wide Receiver, 4th Year, UCLA

Born 7/7/42, Waterloo, Iowa

#### Joined Broncos: Free Agent, 1968

A starter for half of the 1970 season, Mike caught a dozen passes for 196 yards and one TD, but like most Bronco receivers, had a frustrating season. Hopefully is fully recovered from knee surgery which sidelined him midway through '69 season. Despite missing five games of '69 season, he made 35 catches for 563 yards and five TD's, including one of greatest of all Bronco catches . . . a diving fingertip effort for a touchdown and 21-19 win over Jets. Former UCLA single wing tailback and T quarterback. Holds for place kicks and has seen action at wide receiver, tight end and running back. Was AFL Offensive Player of the Week for big game vs. Bengals in 1968. Played in the Continental League in 1967. Married (Paulette). Lives in Denver in off-season.

|              |                              |                       | SIONAL R                  |                              |               |    |
|--------------|------------------------------|-----------------------|---------------------------|------------------------------|---------------|----|
|              | Year<br>1968<br>1969<br>1970 | No.<br>12<br>35<br>12 | Yds.<br>232<br>563<br>196 | Avg.<br>19.3<br>16.1<br>16.3 | 1<br>5<br>1   |    |
|              | TOTAL                        | s 59                  | 991                       | 16.8                         | 7             |    |
|              | Year<br>1968                 | No.<br>2              | RUSHING<br>Yds.<br>2      | Avg.<br>1.0                  | TD<br>0       |    |
| Year<br>1968 | Att.                         | Comp.                 | PASSING<br>Int.<br>0      | Yds.<br>18                   | Pct.<br>1.000 | TD |

#### HENDREN, JERRY

#### 6-2, 180, Wide Receiver, 2nd Year, Idaho Born 11/4/46, Spokane, Wash. Joined Broncos: Draft Choice #4, 1970

A young receiver who could figure very highly in Bronco plans for 1971 . . . Came to Broncos as number four draft choice a year ago with glittering collegiate record, but did not catch a pass as rookie. Started every game from sophomore year in high school through senior season at Idaho (63 straight games) . . . Led all major college players in receiving as senior when he caught 95 for 1,452 yards and 12 TD's. Played in Senior Bowl for Saban and set game record for longest TD reception (77 yards). Collegiate career totalled 254 catches for 3,986 yards and 31 touchdowns. Does not have blazing speed but has good quickness off line of scrimmage and great hands. Will have good shot at starting job in "soph" season. Was used some as kickoff return man as rookie.

#### HORN, DON

#### 6-2, 195, Quarterback, 5th Year, San Diego State Born 3/9/45, Gardena, Calif.

#### Joined Broncos: Trade with Green Bay, 1971

There's no secret that much of any Bronco success in 1971 rides on the right arm of this young man. A number one draft choice of Green Bay in 1967, Horn comes to Denver with fine credentials and a strong arm. Spent four years playing behind Bart Starr, and should be ready to strike out on his own. Holds Green Bay single game passing record with 22 completions in 31 attempts for 410 yards and five TD's in win over St. Louis. Won 3 of 4 games he started in 1969. Spent all but final game of 1968 in military service . . . Ran from shotgun and pro-set as collegian and led San Diego State to number one small college rating. Little All-American . . . Extremely quick delivery. If he earns starting job as anticipated, he'll be nineteenth starting QB in Bronco history. Broncos gave up defensive end Alden Roche in trade for Horn.

| PROFESSIONAL RECORD   |                         |                      |                                   |                                      |                   |  |  |  |  |  |
|---|-------------------------|----------------------|-----------------------------------|--------------------------------------|-------------------|--|--|--|--|--|
| Year Att.<br>1967-Gr. Bay 24<br>1968-Gr. Bay 16<br>1969-Gr. Bay 168<br>1970-Cr. Bay 168 | Comp.<br>12<br>10<br>89 | Int.<br>0<br>0<br>11 | Yds.<br>171<br>187<br>1505<br>434 | Pct.<br>50.0<br>62.5<br>53.0<br>36.8 | 1<br>2<br>11<br>2 |  |  |  |  |  |
| 1970-Gr. Bay 76<br>TOTALS   | 28<br>139               | 10<br>21             | 2297                              | 48.9                                 | 16                |  |  |  |  |  |

#### INMAN, JERRY

#### 6-2, 260, Defensive Tackle, 6th Year, Oregon Born 2/14/40, Manhattan, Kansas Joined Broncos: 1965 Future Choice #6, 1966

A proven veteran who was a starter for the most of three seasons until last year. Was fifth man in five-man front Broncos showed for first time in big win over Kansas City. Didn't take up football until three years after high school graduation. Attended Boise Junior College for two years, then went on to the University of Oregon. A Little All-American choice at Boise in 1962, and All-Coast second team selection in '65. Physical Education major and weight lifting expert. Married (Barbara). Resides in Denver in off-season.

6-3, 255, Defensive End, 6th Year, Southern U. Born 7/22/41, New Orleans, Louisiana

Joined Broncos: Trade with Oakland, 1967

Won host of honors in 1970 and has proven that he can be counted upon as annual All-Pro candidate . . . was chosen as recipient of Outstanding Pro Award by Colorado Sports Hall of Fame . . . Named to virtually every All-Pro team in 1970, and becomes first Bronco to make the All-NFL first team . . . Played in Pro Bowl with teammate Floyd Little . . . Had 84 tackles in 1970, also tackled quarterback 10 times while was credited with harassing opposing QB 42 times, high on the team by a wide margin . . . In 1968 and 1969 won first team All-AFL honors and was named to the All-Star Game . . . Was second in defensive points in '69 (277, John Huard had 334) . . . Led the team in harassing the passer (25 times) and was second in tackling the passer (11) and unassisted tackles (69) . . . in 1968 led the Bronco linemen in tackles with 91 and tackled the guarterback 10 times . . . After Denver upset New York at Shea Stadium, Jets' coach Weeb Ewbank said: "I thought No. 87 (Jackson) wasn't blocked all day" . . . Boston guarterback Mike Taliafero said to Jackson: "Isn't anyone ever going to block you?" . . . A part-time performer with the Oakland Raiders at linebacker as a rookie in 1966 . . . Came to the Broncos as part of a trade that sent Jerry Sturm and Lionel Taylor to the Raiders . . . Shifted to a defensive end post by Saban and his staff, and became a Bronco starter at right defensive end in 1967 . . . Deputy sheriff in Baton Rouge. La., in the off season . . . He and his wife Jewell Anne have a daughter, Gina Marie, 3.

#### JAQUESS, PETE

#### 5-11, 185, Safety, 8th Year, Eastern New Mexico

#### Born 12/25/40, Lambco, Texas

#### Joined Broncos: Free Agent, 1967

Versatile veteran who can play either safety spot or at corner. Joined Broncos in 1967 after release by the Miami Dolphins ... Experience is long suit. Played for Houston in 1964 and 1965. Played in AFL All-Star game following '64 campaign. Has been used primarily in relief. Married (Berta).

|  |                              | I                      | PROF                        | ESSIO              | NAL REC                      | ORD                            |                        |                             |                     |
|--|------------------------------|------------------------|-----------------------------|--------------------|------------------------------|--------------------------------|------------------------|-----------------------------|---------------------|
| INT  | ERCEPTI                      | ONS                    |                             |                    |                              | KICKOFF                        | RETURN                 |                             |                     |
| Year<br>1964 (Hous.)<br>1966 (Miami)<br>1968 | 8 1                          | rds.<br>41<br>27<br>64 | Avg.<br>17.6<br>9.0<br>12.6 | 1<br>1<br>0        | Year<br>1965<br>1966<br>1968 | No.<br>(Hous.) 13<br>(Miami) 5 | Yds.<br>280<br>77<br>0 | Avg.<br>21.5<br>15.4<br>0.0 | <b>TD</b><br>0<br>0 |
| TOTALS                                       | 16 2                         | 232                    | 14.5                        | 0                  | TC                           | TALS                           | 357                    | 13.5                        | 0                   |
|  |                              |                        |                             | PUNT I             | RETURNS                      |                                |                        |                             |                     |
|  | Year<br>1965<br>1968<br>1970 | (Hous                  | ston)                       | No.<br>4<br>2<br>4 | Yds.<br>17<br>5<br>13        | Avg.<br>4.3<br>2.5<br>3.3      | 0<br>0<br>0            |                             |                     |
|  |                              | TOTA                   | LS                          | 10                 | 35                           | 3.5                            | 0                      |                             |                     |

#### KAMINSKI, LARRY

#### 6-2, 240, Center, 6th Year, Purdue

Born 1/6/45, Cleveland, Ohio

#### Joined Broncos: Free Agent, 1966

The man to beat for the starting center job for the fourth straight season. All Big-Ten center at Purdue, selected to play in AFL All-Star game in 1967. Had best season as a pro in 1970 . . . Will be challenged by two drafted offensive centers. Started every game last season . . . suffered broken bone in his leg in finale but finished game. Had off-season shoulder surgery, but looks fully recovered. Starting center in Blue-Gray game following senior season. Industrial Management major. Works in public relations in Denver during off-season. Married (Mitzi).

#### LITTLE, FLOYD

#### 5-10, 198, Running Back, 5th Year, Syracuse Born 7/4/42, Waterbury, Conn. Joined Broncos: Draft Choice #1, 1967

Space won't permit complete summary of what Floyd Little has meant to Denver Bronco football. The first number one draft choice ever signed by Denver, he has done it all . . . rushing, catching the ball . . . returning punts and kickoffs. For the first time since becoming a Bronco, Floyd evaded serious injury in '70 and played in all 14 games . . . although last two games were with a broken bone in his back. Result was his first rushing title as he led all AFC ball carriers with 901 yards. Played in Pro Bowl with Richard Jackson. Holds numerous Bronco records, most notable being most rushing plays in career (642 in four seasons), most rushing yards in career (2,595), best average gain per rush in one season (4.99 in '69) and most yards gained in single game (166 at Cincinnati, 10/19/69) . . . His 166 yards vs. the Bengals was the top one game performance by a back in all of pro ball that season. Was the leading rusher in the AFL in '69 until sidelined with knee injury. Finished fifth in the league that year with 146 carries and 729 yards and 6 TD's even though he missed six full games. In '68, he was only player in the AFL to rank in the top ten in three major departments ... rushing, kickoff returns and punt returns. If Bronco quarterback situation improves as expected, offensive line stays healthy and Bobby Anderson continues to improve to point he can join Floyd as running back tandem, Little could be in for finest season. College football's first bona fide three-time All-America since Doak Walker ... Followed in the footsteps of Jim Brown and the late Ernie Davis as Syracuse's left halfback, and shattered most of the records established by the two former Orange greats ... In three seasons at Syracuse, Floyd moved the ball almost 5,000 yards via the various modes of attack. He rushed for 2,704 yards, returned punts for 845 yards, brought back kickoffs 797 yards and passed for 19 yards—for a grand total of 4,947 yards . . . Little scored in 22 of the 30 regular season games he played in at Syracuse. His top effort was five TDs in a game (Kansas) as a sophomore. His multiple scoring feats also included two fourtouchdown games and four three-TD games . . . The bandylegged back rushed for 100 or more yards 13 times during his college career . . . As a senior, he led the Orangemen to a Gator Bowl berth . . . Floyd teamed with Boston Patriots star Jim Nance in the Orange backfield as a soph in 1964, and the twosome sparked Syracuse to a spot in the Sugar Bowl . . . Floyd ran the 100 in 9.7 in both high school (Hillhouse High in New Haven) and prep school (Bordentown, N. J. Military Academy) . . . Rushed for 216 yards from scrimmage in the Gator Bowl game . . . The first No. 1 choice ever signed by the Broncos . . . Played in both the Coaches Assn. All-America game in Atlanta and the College All-Star game in Chicago . . . Married (Joyce) . . . History and public relations major . . . Now lives in Denver . . . Toured Viet Nam early in '70 with a pro football entourage co-sponsored by the USO and NFL. Has taken over Denver trucking business with Billy Thompson.

|        |                    | PROFE            | SSIONAL | RECORD       |                    |              |    |
|--------|--------------------|------------------|---------|--------------|--------------------|--------------|----|
| Year   | RUSHING<br>No. Yd  |                  | TD      | Year         | No. Yds.           | Avg.         | TD |
| 1967   | .130 38<br>.158 58 |                  | 3       | 1967         |                    | 1.6          | I  |
| 1968   | .146 72            |                  | 6       | 1969         |                    | 11.5         | 1  |
| 1970   | .209 90            | 1 4.3            | 3       | 1970         | 17 161             | 9.5          | 0  |
| TOTALS | .643 259           | 5 4.0            | 13      | TOTALS       |                    | 11.6         | 2  |
| PU     | NT RETUR           | NS               |         |              | KOFF RETURN        |              | 1  |
| Year   | No. Yd             |                  | TD      | Year<br>1967 | No. Yds.<br>35 942 | Avg.<br>26.9 | TD |
| 1967   | . 16 27            |                  | 1       | 1968         |                    | 25.0         | 0  |
| 1969   | . 6 7              | 0 11.7           | Ó       | 1969         |                    | 27.0         | 0  |
| 1970   | . 22 18            | 7 8.5            | 0       | 1970         | 6 126              | 21.0         | _  |
| TOTALS | . 68 78            | 8 11.6           | 2       | TOTALS       | 70 1798            | 25.7         | 0  |
|        |                    |                  | PASSIN  |              |                    |              |    |
| Year   | Att.               | Comp.            | Int.    | Yds.         | Pct.               | TD           |    |
| 1969   | 2 2                | 0                | õ       | õ            | .000               | Ő            |    |
| 1170   | -                  | -                | -       |              |                    | -            |    |
| TOTALS | 4                  | 0                | 0       | 0            | .000               | 0            |    |
|        |                    |                  | SCORIN  |              |                    |              |    |
|        | Year<br>967        | TD               | PA      |              | Total              |              |    |
|        | 968                | 2<br>5<br>7<br>3 | 0       | 00           | 30                 |              |    |
| 1      | 969                | 7                | 0       | 0            | 42                 |              |    |
| 1      | 970                | 3                | 0       | 0            | 18                 |              |    |
|        | TOTALS             |                  | 0       | 0            | 102                |              |    |
|        |                    |                  |         |              |                    |              |    |

#### LYNCH, FRAN

#### 6-1, 215, Running Back, 5th Year, Hofstra Born 12/3/45, Bridgeport, Conn.

#### Joined Broncos: Draft Choice #5a, 1967

A valuable member of the running back corps, Fran was used mostly in relief last season, but saw action in all 14 games. Rushed for 81 yards in 20 carries . . . also caught 7 passes for 69 yards. Was team's second leading rusher in 1969 with 407 yards and 2 touchdowns in 96 attempts. Had team's longest run from scrimmage in '69 with a 54-yarder at Cincinnati. Rushed for 221 yards on 66 carries during '68 campaign. Played in only six games as a rookie in '67, then entered military service. Had outstanding career at Hofstra in 1965 and 1966. Set school single game rushing mark of 189 yards against Otterbein College . . . scored four times in that game. Named to All-Middle Atlantic Conference team. Management major. Married (Elizabeth). Lives in Denver area (Arvada) during off-season. Has been member of Arvada High School Committee on Drug Abuse. One of the leaders on Bronco special teams.

|                              |                      |                          | PROF                      | ESSION      | AL REC                       | ORD                 |                        |                            |      |
|------------------------------|----------------------|--------------------------|---------------------------|-------------|------------------------------|---------------------|------------------------|----------------------------|------|
|                              | RUSHI                | NG                       |                           |             |                              | PASS REC            |                        |                            |      |
| Year<br>1968<br>1969<br>1970 | No.<br>66<br>        | Yds.<br>221<br>407<br>81 | Avg.<br>3.3<br>4.2<br>4.1 | 4<br>2<br>1 | Year<br>1968<br>1969<br>1970 | No.<br>4<br>9<br>   | Yds.<br>52<br>86<br>69 | Avg.<br>13.0<br>9.6<br>9.9 | 0000 |
| TOT                          | ALS 182              | 709                      | 3.9                       | 7           | TO                           | TALS 20             | 207                    | 10.3                       | 0    |
| 7                            |                      |                          | К                         | CKOFF       | RETURN                       | S                   |                        |                            |      |
|                              | Year<br>1969<br>1970 |                          | No.<br>1<br>1             |             | Yds.<br>0<br>1               | Avg.<br>0.0<br>1.0  | 0<br>0                 |                            |      |
|                              |                      |                          |                           |             | -                            |                     | 0                      |                            |      |
|                              | TO                   | TALS                     | 2                         |             | 1                            | 0.5                 | Ų.                     |                            |      |
|                              |                      |                          |                           | SCOF        | ING                          |                     |                        |                            |      |
|                              | Year<br>1968<br>1969 |                          | TD<br>4<br>2              |             | 0<br>0                       | <b>FG</b><br>0<br>0 | Total<br>24<br>12      |                            |      |
|                              | TOT                  | ALS                      | 6                         |             | 0                            | 0                   | 36                     |                            |      |

- 27 --

#### MASTERS, BILLY

#### 6-5, 240, Tight End, 5th Year, LSU Born 3/15/44, Grayson, La.

#### Joined Broncos: Trade with Buffalo, 1970

Biggest receiver on team who should challenge for starting job as tight end. Played in relief last year, and although he caught only nine passes, two were for touchdowns. Came to Denver shortly before start of '70 season for draft choice. Was starting tight end for Buffalo in 1969. Played flanker, tight end and halfback in three varsity seasons at LSU. Played in North-South and Senior Bowl games following senior season. Married (Georgia Ann).

|  | PROF                      | ESSIONAL RE<br>RECEIVING        | CORD                                |                               |
|--|---------------------------|---------------------------------|-------------------------------------|-------------------------------|
| Year<br>1967-Bills<br>1968-Bills<br>1969-Bills<br>1970 | No.<br>20<br>8<br>33<br>9 | Yds.<br>274<br>101<br>387<br>83 | Avg.<br>13.7<br>12.6<br>11.7<br>9.2 | <b>TD</b><br>2<br>0<br>1<br>2 |
| TOTALS   |                           | 845                             | 12.1                                | 5                             |
| Year<br>1969-Bills                                     | No.                       | RUSHING<br>Yds.<br>3            | Avg.<br>0.0                         | D<br>D                        |

#### McKOY, BILL

#### 6-3, 235, Linebacker, 2nd Year, Purdue Born 7/17/48, Winston-Salem, N.C. Joined Broncos: Draft Choice #5, 1970

Should be a contender at an outside linebacker position. Was making bid for starting job as rookie when slowed by injuries. Has size and quickness to be solid performer. Was active for only two games in rookie season. Was defensive end at Purdue.

#### MITCHELL, LEROY

#### 6-1, 190, Cornerback, 4th Year, Texas Southern Born 9/22/44, Wharton, Texas

#### Joined Broncos: Trade with Houston, 1971

Came to Broncos in off-season trade that sent veteran Al Denson to Vikings for John Charles. Charles was then dealt to Houston for Mitchell. Expected to team with Bill Thompson to give Broncos one of best cornerback pairs in football. An aggressive player with good speed and size. Was Boston's 11th round draft choice in '67 and was starter with Pats before going to Houston. Named Boston's MVP in '68, then suffered broken neck on second day of training camp in '69. Fully recovered, he started every game for Oilers last season. Originally signed as flanker but impressed Patriots coaches on defense he won starting corner job as rookie.

|            | PROFE | SSIONAL R   | ECORD |    |
|------------|-------|-------------|-------|----|
|            | 1     | NTERCEPTION | IS    |    |
| Years      | No    | Yds.        | Avg.  | TD |
| 1967-68-70 | 12    | 85          | 7.0   | 0  |

#### MYRTLE, CHIP

#### 6-2, 225, Linebacker, 5th Year, Maryland Born 2/6/45, Hyattsville, Maryland

#### Joined Broncos: Free Agent, 1967

Will battle veterans Olen Underwood and Bill McKoy for outside linebacking spot. Played in all 14 games in 1970, and started two games for injured Dave Washington. Was a starter for most of '69 season after splitting his time between linebacker and tight end in 1968. Former collegiate end at Maryland under Lou Saban. Single.

#### PROFESSIONAL RECORD

|              | INTERCEPT            | IONS |             |         |                  | PASS REC             | EIVING         |              |         |  |
|--------------|----------------------|------|-------------|---------|------------------|----------------------|----------------|--------------|---------|--|
| Year<br>1967 | No.                  | Yds. | Avg.<br>1.0 | TD<br>0 | Year<br>1968     | No. 1                | Yds.<br>18     | Avg.<br>18.0 | TD<br>0 |  |
|              |                      |      | KI          | CKOF    | RETURNS          |                      |                |              |         |  |
|              | Year<br>1967<br>1970 |      | No.         |         | Yds.<br>27<br>11 | Avg.<br>27.0<br>11.0 | <b>TD</b><br>0 |              |         |  |
|              |                      |      | -           |         |                  |                      | -              |              |         |  |
|              | 101                  | ALS  |             |         | 38               | 38.0                 | 0              |              |         |  |

#### PASTRANA, AL

#### 6-1, 193, Quarterback, 3rd Year, Maryland

Born 11/20/44, Annapolis, Md.

#### Joined Broncos: Draft Choice #11, 1969

Went all the way from taxi squad status to the starting QB job last season. Didn't have great percentage of completions, but played in late season games when offensive line was injury riddled. Finished the season as the starting QB and will be in the thick of the battle as the season opens. His 58-yard scoring pass vs. Houston was longest for Broncos last year. Activated late in rookie season as wide receiver. As college senior, completed 81 of 172 for 1,053 yards and six TD's. As a soph at Maryland, played under Lou Saban . . . threw 17 TD passes that year for Atlantic Coast Conference record. All-America lacrosse player.

|              |              |             | SSIONAL    | RECORD       |              |                |
|--------------|--------------|-------------|------------|--------------|--------------|----------------|
|              | Year<br>1969 | No.         | Yds.<br>15 | Avg.<br>15.0 | TD           |                |
|              |              |             | PASSIN     | G            |              |                |
| Year<br>1970 | Att.<br>75   | Comp.<br>29 | Int.<br>9  | Yds.<br>420  | Pct.<br>.387 | <b>TD</b><br>1 |

#### RAMSEY, STEVE

#### 6-2, 207, Quarterback, 2nd Year, North Texas State

#### Born 4/22/47, Dallas, Texas Joined Broncos: Trade with New Orleans, 1971

A young quarterback with considerable promise . . . joined Denver in a trade with the Saints for a draft choice. Was New Orleans' pick in the 5th round of 1970 draft. Spent all but final game of rookie season on taxi squad and was activated for final game of season. Good size, strong arm and quick release are long suits. Twice named to All-Missouri Valley Conference teams. Held NCAA career records with 491 completions, 7,076 yards and 69 TD passes. Can throw any type pass. Also punts with 40-plus average. Sets up quickly and can throw on the run. A business major. Married.

|                   | PROFE | SSIONA | L REC | ORD  |      |    |
|-------------------|-------|--------|-------|------|------|----|
|                   |       | PASSIN | IG    |      |      |    |
| Year              | Att.  | Comp.  | Int.  | Yds. | Pct. | TD |
| 1970 (N. Orleans) | 2     | 0      | 0     | 0    | .000 | 0  |

#### ROBERTS, WALTER

#### 5-9 163, Wide Receiver, 7th Year, San Jose State

Born 2/15/43, Texarkana, Texas

#### Joined Broncos: Trade with Washington, 1971

A starter for Redskins in 1970 . . . came to Denver in offseason trade for draft choice. Originally signed by Cleveland in '64 . . . Played 3 years for Browns before going to New Orleans in expansion draft. Traded to Lions and then to Washington where he played the last two years. Caught 27 passes last year for 15.2 average. Nicknamed The Flea . . . Caugh longest TD pass of year in '67, a 96-yarder from Bill Kilmer. Established San Jose State records in rushing, receiving, kickoff and punt returns. Will be tried as wide receiver and kick return specialist.

#### PROFESSIONAL RECORD

|                  |                  | PROFE | :3310      | NAL REG       | URD  |         |      |      |  |
|------------------|------------------|-------|------------|---------------|------|---------|------|------|--|
| PASS             | RECEIVI          | NG    |            |               | PUNT | RETURNS |      |      |  |
| Year No.         | Yds.             | Avg.  | TD         | Year          | No.  | Yards   | Long | TD   |  |
| 1964-Browns 1    | 24               | 24.0  | 1          | 1964          | 10   | 132     | 40   | 0    |  |
| 1965-Browns 16   |                  | 80    | 4          | 1965          |      | 162     | 51   | 0    |  |
| 1966-Browns 1    | 19               | 19    | Ö          | 1966          |      | 42      | 30   | 0000 |  |
| 1967-Saints17    | 384              | 96    | 3          | 1967          |      | 50      | 11   | 0    |  |
| 1968-Didn't play | 004              | 10    | ~          |               |      |         |      | -    |  |
| 1969-Wash 4      | 66               | 22    | 0          | 1969          | 12   | 32      | 25   | 0    |  |
| 1970-Wash        | 411              | 66    | 1          | 1970          | 10   | 28      | 10   | õ    |  |
| 1970-Wash        | 411              | 00    |            | 1770          |      | 20      |      | _    |  |
| TOTALS 66        | 1218             | 96    | 9          | TOT           | ALS  | 446     | 51   | 0    |  |
|                  |                  | K     | CKOF       | F RETURN      | s    |         |      |      |  |
| Year             |                  | No    |            | Yards         | Long | TD      |      |      |  |
| 1964             |                  | 0.4   |            | 661           | 60   | 0       | 2    |      |  |
| 1965             |                  | 3.0   |            | 493           | 88   | Ő.      |      |      |  |
| 1966             |                  | 00    |            | 454           | 57   | ő       |      |      |  |
| 1.0.1.0          |                  |       |            | 737           | 91   | 1       |      |      |  |
| 1968             |                  |       | int in the |               |      |         |      |      |  |
|                  |                  |       | ia no      | t play<br>402 | 42   | 0       |      |      |  |
| 1969             |                  |       |            | 402           |      | 0       |      |      |  |
| 1970             | ****(****))***** | 0     |            | 0             | 0    | 0       |      |      |  |
|                  |                  | 100   |            | 07.17         |      | -       |      |      |  |
|                  | TOTALS           | 108   |            | 2747          | 91   | 1       |      |      |  |

#### SAIMES, GEORGE

#### 5-11, 188, Safety, 9th Year, Michigan State Born 9/1/41, Canton, Ohio Joined Broncos: Free Agent, 1970

A veteran player whose experience is invaluable. Originally drafted by Kansas City in '63 but draft rights traded to Buffalo. Played for Bills in championship games of 1964-65-66. Four time participant in AFL All-Star game. Obtained release from Buffalo in '69 and signed with Broncos last year as free agent. A consensus All-America selection at Michigan State. Has 22 career interceptions.

PROFESSIONAL RECORD

|              | INTERCER | TIONS |    |
|--------------|----------|-------|----|
| Year         | No.      | Yards | TD |
| 1963-Buffalo | 4        | 29    | 0  |
| 1964         | 6        | 56    | 0  |
| 1965         | 4        | 24    | 0  |
| 1966         | 1        | 32    | 0  |
| 1967         | 2        | 14    | 0  |
| 1968         | 2        | 36    | 0  |
| 1969         | 3        | 47    | 0  |
| 1970         | 0        | 0     | 0  |

#### SCHNITKER, MIKE

#### 6-3, 245, Guard, 3rd Year, Colorado Born 12/30/46, Atcheson County, Mo. Joined Broncos: Draft Choice 4a, 1969

Moved into starting lineup late in 1970, and could become a fixture at that spot. Has had series of minor ailments that have held him back. Good speed and size. Bronco staff expressed confidence in him by trading veteran Bob Young to Houston in off-season. Height will help Bronco pass protection. Could become one of fine players if he stays healthy.

#### SHOALS, ROGER

#### 6-4, 260, Tackle, 9th Year, Maryland Born 12/13/38, Baltimore, Md. Joined Broncos: Trade with Detroit, 1971

A skilled veteran who is being counted upon to bolster the Bronco front line. Started every game for Lions in 1970 and was regular at Detroit since they obtained him in trade with Cleveland in 1965. Fine pass blocker with good offensive charge. Will battle veteran Sam Brunelli and rookies Marv Montgomery and John Kohler for starting job. Came out of Maryland with recognition as top Terp lineman in both junior and senior seasons. Atlantic Coast Conference heavyweight wrestling champ.

#### SMITH, PAUL

#### 6-3, 255, Defensive Tackle, 4th Year, New Mexico Born 8/13/45, Roswell, N.M.

#### Joined Broncos: Draft Choice #9, 1968

Really came into his own in 1970. Great quickness for a man of his size. Tied Dave Costa for number of quarterback sackings, with 11. Credited with 72 tackles in 1970... and harassed the QB 30 times to rank only behind Rich Jackson. Broke into starting lineup late in 1969 season... Led Broncos in blocked kicks that year with two... One of team's most pleasant surprises in '68... Began pro career as linebacker but was shifted back to collegiate defensive line position. First soph at New Mexico to earn lineman of the year award. Made All-WAC team as soph. Three year letterman at Roswell, N.M. High School ... single.

#### THOMPSON, BILL

#### 6-1, 201, Cornerback, 3rd Year, Maryland St. Born 10/10/47, Greenville, S.C.

#### Joined Broncos: Draft Choice #3, 1969

A key man in the Bronco defense for 1971, with much depending upon how he bounces back from knee surgery. After a brilliant rookie season, Bill injured knee in ninth game last year. Despite missing five games, led Broncos in punt returns with 23 for 233 yards and a 10.1 average. An aggressive player who should team with newly acquired Leroy Mitchell to give Broncos super pair of cornerbacks. As a rookie in 1969, led the AFL in both punt and kickoff returns . . . the only player in the history of the league to do so. Named to several rookie of the year teams in '69. Started every game in college for three years. Named to All-Conference (CIAA) and All-America (NAIA) teams for two seasons. Played one game as collegiate running back and rushed for 109 yards and one TD. Single.

|                     |           |             | PROFE        | SSIONAL | RECORD               |         |                    |                      |        |
|---------------------|-----------|-------------|--------------|---------|----------------------|---------|--------------------|----------------------|--------|
|                     |           | TURNS       |              |         |                      | ICKOFF  | RETURN             | 15                   |        |
| <b>Year</b><br>1969 | No.<br>25 | Yds.<br>288 | Avg.<br>11.5 | 0<br>O  | Year<br>1969<br>1970 | No.<br> | Yds.<br>513<br>188 | Avg.<br>28.5<br>20.9 | 0<br>0 |
|                     |           |             |              |         | TOTALS               | 27      | 701                | 25.9                 | 0      |
| 19.0                | INTERCI   |             | s            |         |                      |         |                    |                      |        |
| Year<br>1969        | No. 3     | Yds.<br>92  | Avg.<br>30.7 | TD      |                      | SCOR    | ING                |                      |        |
| 1970                | 2         | 65          | 32.5         | 0       | Year                 | TD      | PAT                | FG To                | tals   |
| TO                  | TALC -    | 157         | 31.4         | -       | 1969                 |         | 0                  | 0                    | 6      |
| 10                  | TALS 5    | 15/         | 01.4         |         |                      |         |                    |                      |        |

#### TURNER, CLEM

#### 6-1, 236, Running Back, 3rd Year, Cincinnati

Born 5/28/45, Cincinnati

#### Joined Broncos: Free Agent, 1970

Big, hard runner with better than average speed. Could contend for a starting assignment. Started several games for Denver in '70. A third round draft choice by Cincinnati in '68, but played in Canada. Released by Bengals prior to start of '70 season and signed by Broncos.

|                |           |       | PROF                | ESSION.     | AL RECORD                  |                 |                  |                    |        |
|----------------|-----------|-------|---------------------|-------------|----------------------------|-----------------|------------------|--------------------|--------|
|                | KICKOFF   | RETUR | NS                  |             |                            | RUSH            | ING              |                    |        |
| 1969-Cinc      | No.<br>27 | 15    | Avg.<br>5.0<br>31.0 | 0<br>0      | Year<br>1969-Cincy<br>1970 | No.<br>23<br>29 |                  | Avg.<br>4.1<br>3.7 | 0<br>2 |
| TOTAL          | s         | 46    | 11.5                | 0           | TOTALS                     | 52              | 211              | 4.0                | 2      |
|                | SCO       | RING  |                     |             | P                          | ASS REG         | CEIVIN           | G                  |        |
| Year 1<br>1970 | TD P      | 0 AT  | <b>FG</b><br>0      | Total<br>12 | Year<br>1969-Cincy<br>1970 |                 | Yds.<br>14<br>23 | Avg.<br>2.8<br>2.9 | 0<br>0 |
|                |           |       |                     |             | TOTALS                     | 13              | 37               | 2.9                | 0      |

#### TURNER, JIM

#### 6-2, 205, Kicker, 8th Year, Utah State Born 3/28/41, Crockett, Calif. Joined Broncos: Trade with N.Y. Jets, 1971

Came to Denver in an even-up trade for kicker Bobby Howfield. Broncos feel Turner's consistency will more than offset the loss of Howfield's booming kickoffs and long distance field goals. Turner is third leading active scorer in AFC with 697 career points . . . Became first pure kicker in AFL history to go over 500 points . . . Scored 145 points in 1968 which was fifth highest season total in pro football history. Hasn't missed a PAT since 1967 season, and has a current string of 122 going . . . Known more for consistency in field goal kicking than distance, still has two 50-yard field goals to his credit. Has connected on over 60 percent of career field goal attempts. Led Jets in scoring all six years with the team, and is New York career scoring leader. Shares AFL field goal record of six in a game set against Buffalo in 1968. Has seen action as guarterback. Was QB and kicker for Utah State and quarterbacked his team in the '62 Gotham Bowl. Also played in the 1960 Sun Bowl. Married (Mary Kay). In the brokerage business in California in off-season.

#### PROFESSIONAL RECORD

| SCORING |  |  |
|---------|--|--|
| PAT     | FG   | PTS  |
| 33-33   |  | 72   |
| 31-31   | 20-34  | 91   |
| 34-35   | 18-35  | 88   |
| 36-39   | 17-32  | 87   |
| 43-43   | 34-46  | 145  |
| 33-33   | 32-47  | 129  |
| 28-28   | 19-35  | 85   |
| 238-242 | 153-256  | 697  |
|         | PAT<br>33-33<br>31-31<br>34-35<br>36-39<br>43-43<br>33-33<br>28-28 | PAT         FG           33-33         13-27           31-31         20-34           34-35         18-35           36-39         17-32           43-43         34-46           33-33         32-47           28-28         19-35 |

#### UNDERWOOD, OLEN

#### 6-1, 220, Linebacker, 7th Year, Texas-Austin Born 5/25/42

#### Joined Broncos: Trade, 1971

Obtained in '71 off-season from Houston for Bob Young . . . Expected to contend for starting outside linebacker post, with experience perhaps giving him the edge. Could be key man since trade sent veteran Carl Cunningham to Detroit. One of the steadiest and most dependable linebackers in the game. Makes very few mistakes. Was starter for three seasons for the Oilers after being cut by the New York Giants. A tough hitter and solid competitor. Originally signed by the Giants and was a starter there in '65. Intercepted three passes during career with Oilers. Was a standout at Texas during college days. Married and has two children. PROFESSIONAL RECORD INTERCEPTIONS No. Yds. Avg. TD

| Year   | No. | Yds. | Avg. | TD | LG |
|--------|-----|------|------|----|----|
| 1965   |     | 0    | 0.0  | 0  | 0  |
| 1966   | 0   | 0    | 0.0  | 0  | 0  |
| 1967   | 1   | 8    | 8.0  | 0  | 8  |
| 1968   |     | 0    | 0.0  | 0  | 0  |
| 1969   | 1   | 2    | 2.0  | 0  | 2  |
| TOTALS | 3   | 10   | 3.3  | 0  | 8  |
| IOIALS | W   | 10   | 0.0  | ~  |    |

#### VAN HEUSEN, BILL

#### 6-1, 200, Wide Receiver, 4th Year, Maryland Born 8/27/46, Mamaroneck, N.Y. Joined Broncos: Free Agent, 1968

Fine athlete who can not only play all of the receiver positions, but has been regular Bronco punter since joining club in '68. Ranks fifth among active AFC career punters with 43yard average on 200 punts. Knee surgery in 1969 limited play to five games, and might have been slowed a little in '70, but should regain top form this year. Caught 16 passes last year, including game-winning TD pass vs. Steelers and 58-yard scoring catch vs. Houston. Started several games as wide receiver last season and will be contender there again in '71. Near scratch golfer . . . won Brian Piccolo Cancer Fund Tournament at Lake Geneva. Was announcer at Denver radio station during off-season.

|                              | PROFES               | SIONAL RE            | CORD                 |                              |
|------------------------------|----------------------|----------------------|----------------------|------------------------------|
|                              |                      | RUSHING              |                      |                              |
| Year<br>1968                 | No.                  | Yds.<br>6            | Avg.<br>6.0          | TD                           |
|                              | PA                   | SS RECEIVIN          | IG                   |                              |
| 1968<br>1969<br>1970         | 19<br>3<br>16        | 353<br>64<br>382     | 18.6<br>21.3<br>23.9 | 3<br>0<br>2                  |
|                              |                      |                      |                      |                              |
| TOTALS                       |                      | 799                  | 21.0                 | 5                            |
|                              |                      | PUNTING              |                      |                              |
| Year<br>1968<br>1969<br>1970 | No<br>88<br>25<br>87 | 38<br>10             | 21                   | Avg.<br>43.8<br>40.8<br>42.9 |
| TOTA                         | LS 200               | 86                   | 06                   | 43.0                         |
|                              |                      | SCORING              |                      |                              |
| Year<br>1968<br>1970         | <b>TD</b><br>3<br>2  | <b>PAT</b><br>0<br>0 | <b>FG</b><br>0<br>0  | Total<br>18<br>12            |
| and the second second        | -                    |                      |                      |                              |
| TOTALS                       | 5                    | 0                    | 0                    | 30                           |
|                              |                      | PASSING              |                      |                              |
| 1970                         | 0-1                  | 0                    | 0.0                  | 0                            |

#### WADE, BOB

#### 6-2, 205, Cornerback, 5th Year, Morgan State Born 12/9/44, Baltimore, Md. Joined Broncos: Free Agent, 1970

Came to Denver late in '70 season when rash of injuries felled three Denver cornerbacks. Played with Pittsburgh and Washington after drafted in '67 by Colts. Will be tried at either cornerback or strong safety. Started late season games last year and performed well. Three year standout at Morgan State. Teaches physical education in Baltimore high school system in off-season. Married (Carolyn).

#### WASHINGTON, DAVE

#### 6-5, 220, Linebacker, 2nd Year, Alcorn A&M Born 9/12/48, Tuscaloosa, Ala. Joined Broncos: Draft Choice #9, 1970

The most pleasant surprise of the 1970 rookies . . . Only rookie to crack starting lineup. Has great size and speed the business with experience. Had standout '70 season, recovering two fumbles and tackling quarterback seven times. Nailed Steeler's Terry Bradshaw for safety. Will handle Bronco kickoff duties this season.

#### WHALEN, JIM

#### 6-2, 210, Tight End, 7th Year, Boston College Born 5/20/43, Cambridge, Mass.

#### Joined Broncos: Trade with Boston, 1970

A battle tested veteran who made many key catches last season, including three for touchdowns. Came to Denver in off-season trade in 1970 and won starting job. Led all tight ends in the AFL in receiving in 1968 when he caught 47 for 718 yards and seven touchdowns . . . Also led his team in receiving that year and won consensus all-league honors. Has degree in Business Administration from Boston College. Lives in Boston during off-season.

|  | PROFES                                  | SIONAL REG                                     | CORD   |                                    |
|--|---|--|--|------------------------------------|
|  | PA                                      | SS RECEIVIN                                    | G  |                                    |
| Year-Team<br>965-Boston<br>966-Boston<br>967-Boston<br>968-Boston<br>969-Boston<br>970 | No.<br>22<br>29<br>39<br>47<br>16<br>36 | Yds.<br>381<br>502<br>651<br>718<br>235<br>503 | Avg.<br>17.3<br>17.3<br>16.7<br>15.3<br>14.7<br>14.0 | TD<br>0<br>4<br>5<br>7<br>1<br>3   |
| TOTALS   |   | 2990   | 15.7   | 20                                 |
|  |   | SCORING  |  |                                    |
| Year-Team<br>1966-Boston<br>1967-Boston<br>1968-Boston<br>1969-Boston<br>1970          | TD<br>4<br>5<br>7<br>1<br>3             | PAT<br>0<br>0<br>0<br>0                        | FG<br>0<br>0<br>0<br>0                               | Total<br>24<br>30<br>42<br>6<br>18 |
| TOTALS   | 20                                      | 0  | 0  | 120                                |

#### WILLIAMS, WANDY

#### 6-1, 205, Running Back, 3rd Year, Hofstra

#### Born 1/3/46, West Hempstead, N.Y.

#### Joined Broncos: Draft Choice #6a, 1969

An all-purpose player who has seen action for two years as running back, wide receiver and kick return man. Spent most of '70 season on taxi squad. Might be a leading candidate for '70 Bronco team as wide receiver. Has 4.5 speed in the forty. Married (Barbara).

|              | PROFESS   | SIONAL RE   | CORD         |            |
|--------------|-----------|-------------|--------------|------------|
|              |           | RUSHING     |              |            |
| Year<br>1969 | No.<br>10 | Yds.<br>18  | Avg.<br>1.8  | TD         |
|              | PAS       | S RECEIVING | 3            |            |
| Year<br>1969 | No.<br>5  | Yds.<br>56  | Avg.<br>11.2 | TD         |
|              | KICK      | OFF RETURN  | IS           |            |
| Year<br>1969 | No.<br>23 | Yds.<br>574 | Avg.<br>25.0 | TD         |
|              |           | SCORING     |              |            |
| Year<br>1969 | TD        | PAT         | FG           | Total<br>6 |

#### FAN REACTION GREAT TO BRONCO FOOTBALL

Head Coach and General Manager Lou Saban has his team on the right track as far as fans are concerned in the Mile High City. Since taking over the GM and head coaching duties in December of 1966, season ticket sales have been on a steady and dramatic increase.

| 1967-24.650 | 1969-31,936 |
|-------------|-------------|
| 1968-27,348 | 1970-43,580 |
| 1971-       | 47.500      |

# Round Player

# Position College

| 1  | Marv Montgomery              | OT    | Southern Californi |
|----|------------------------------|-------|--------------------|
| 2  | Dwight Harrison              | WR    | Texas A&I          |
| 3  | To St. Louis for Willis Crer | nshaw |                    |
| 4a | Lyle Alzado                  | DE    | Yankton College    |
| 4b | Cleophus Johnson             | CB    | Alcorn A&M         |
| 5  | To Buffalo for Billy Master  | s     |                    |
| 6  | Harold Phillips              | CB    | Michigan State     |
| 7  | Doug Adams                   | LB    | Ohio State         |
| 8  | Tom Beard                    | С     | Michigan State     |
| 9  | John Handy                   | LB    | Purdue             |
| 10 | Carlis Harris                | WR    | Idaho State        |
| 11 | Roger Roitsch                | DT    | Rice               |
| 12 | Floyd Franks                 | WR    | Mississippi        |
| 13 | Craig Blackford              | QB    | Evansville         |
| 14 | Tommy Lyons                  | С     | Georgia            |
| 15 | Lawrence James               | RB    | Norfolk State      |
| 16 | Steve Thompson               | DT    | Minnesota          |
| 17 | Jack Simcsak                 | P-K   | Virginia Tech      |
|    |                              |       |                    |

#### **1ST ROUND**

MARV MONTGOMERY, OT, 6-6, 255, Southern California . . . Hometown: Pacoima, Calif. Twice named to Pacific-8 first team Was named first team sporting News All-America, first AP All-Coast (69-70). Attended Los Angeles Valley College for two years before transferring to USC. Was starting tackle for Saban's North squad in the Senior Bowl. As a junior college trackman, clocked :14.3 in the 120 high hurdles and high jumped 6-6. Married, and has a boy, age three, and a girl, age 2. Wife's name Christine. Said Lou Saban: "We think Marv is the finest offensive tackle prospect in the nation this year. We liked his work in the Senior Bowl and feel very fortunate to have him." Montgomery: "Being a first round draft choice is the highest honor a college player can receive. It's then, and only then, that one knows he's one of the best, and that all the hard work has paid off." DOB: Feb. 8, 1948.

#### 2ND ROUND

**DWIGHT HARRISON**, Wide Receiver,  $6-1\frac{1}{2}$ , 178, 22, Texas A&I . . . Hometown: Beaumont, Texas. Named to the Kodak (Coaches) All-America team, 1st team all Lone Star Conference, named "flanker of the decade" in the Lone Star Conference. Great runner and jumper. Did 40 yards in :04.5, and the 100-yard dash in :09.5. Has high jumped 6-8 and had a 24-10 long jump. Single, Harrison is top receiver in receptions, yardage and TD passes caught to ever play in the Lone Star Conference. Regular season career totaled 133 receptions for 2,388 yards and 27 TDs. Caught 8 TD passes in six NAIA playoff games, and three straight times caught 2 TD passes in NAIA title game. Saban, "We need some help at wide receiver, and feel that Harrison has the ability to

step right in and be a starter. He has the quickness to play against the bump-and run which teams in our division use." DOB: October 12, 1948.

#### **3RD ROUND**

No choice, traded to St. Louis in 1970 for RB Willis Crenshaw.

#### 4TH ROUND

a. (from Boston) LYLE ALZADO, DE, 6-3, 252, Yankton College . . . Hometown: Woodmere, N.Y. Twice named to first team All-Tri-State Conference team. Selected as MVP in the Copper Bowl. Played linebacker and offensive back for two years at Yankton College but moved to defensive end in junior season. Single, grew up in Long Island and is acquaintance of Bronco running back Wandy Williams. Golden Gloves heavyweight boxer. One time won 27 straight in New York. Later won heavyweight crown in Omaha ('69). Highly rated because of speed for 250-pounder. Did 4.75 forty in gear. Last name pronounced Al-ZAY-do. Lifts weights and bench presses over 400 lbs. Led his team to number 6th national ranking among small colleges. DOB: April 3, 1949.

b. **CLEOPHUS JOHNSON**, CB, 6-21/2, 215, Alcorn A&M. Hometown . . Birmingham, Ala. Started three seasons as defensive back for Alcorn. Made virtually every All-America team for small colleges. Associated Press, UPI, All-South, NAIA, Pittsburgh Courier. Majoring in Health and Physical Education. Will receive degree in May. Teammate in 1969 of Dave Washington, Bronco linebacker. Has a :04.35 time in forty to be fastest Bronco draftee. Ran a :09.4 hundred on Alcorn track team. Married and has one child. Nickname is Cleetis. DOB: May 27, 1947.

#### **5TH ROUND**

No choice, traded to Buffalo for Billy Masters in 1970.

#### **6TH ROUND**

HAROLD PHILLIPS, CB, 5-111/2, 192, Michigan State . . . Hometown: Detroit, Mich. Earned three varsity letters as defensive back. Missed two games on senior season with chipped bone in ankle. Intercepted four passes in 1970. Has good quickness and strength. Has :04.5 time in the 40, but according to Phillips, "I can do a little better than that, as I was slightly injured the day I was timed. Married (wife's name Gloria), and has one son (David, 2). Social Science Major at Michigan State. Has younger brother who is college tennis star at Eastern Michigan. DOB: May 19, 1949.

#### 7TH ROUND

**DOUG ADAMS**, LB, 6-0, 223, Ohio State . . . Hometown: Xenia, Ohio. Three-year letterman for Ohio State team that lost two games in three years. Played mostly at middle LB, but started few games as OLB. Called defensive signals for last two seasons. Started every game of junior and senior seasons. As senior, had 46 solo tackles, 44 assists, intercepted one pass, broke up nine, and recovered two fumbles. A biology major, expects to graduate in June. Recently married. Said Saban, "Doug is a hitter, and is a smart ball player. He's played in fine competition, and we think he can help us." DOB: Nov. 3, 1949.

#### **8TH ROUND**

**TOM BEARD**, C, 6-6, 260, Michigan State . . . Hometown: Battle Creek, Mich. Second team All-Big Ten selection. Played in Blue-Gray game and in the Senior Bowl for Lou Saban. Biggest player drafted by Broncos in '71. Three varsity letters at Michigan State. Married, majoring in Physical Education. Made All-State and All-America as high school player in Findlay, Ohio. Saban, "Tom has great size for his position. He's an excellent snapper on kicks, and could provide us with depth at this position, although he still needs lots of work." DOB: June 10, 1948.

#### 9TH ROUND

JOHN HANDY, LB, 6-21/2, 230, Purdue . . . Hometown: Lockport, III. Has fine quickness and mobility. After spending sophomore season as running back, was moved to defensive end as junior and last year lettered as linebacker. Hampered by injuries in frosh and soph seesons, but fully recovered. Played behind Bill McKoy, Bronco linebacker, in '69, and will start out rookie season behind McKoy again. Made 19 solo and 21 assisted tackles as senior. Played in North-South game in Miami. Married. Was All-America prep back at Lockport Central High. Physical Education major. DOB: Jan. 7, 1949.

#### **10TH ROUND**

**CARLIS HARRIS**, Wide Receiver, 5-9, 170, Idaho State . . . Hometown: Pittsburgh, Calif. Finest kick returner in Biy Sky Conference history. Returned 22 kickoffs for 1,160 yards and 3 TDs as junior, including returns of 97 and 96 yards. As senior, returned 12 for 346 yards (played 6 games). Transferred to Idaho State from Mt. Diablo J.C. in Calif. P.E. major. As senior, returned 11 punts for 251 yards, and a 22.8 avg., including one return of 79 yards for TD. Caught 22 passes for 351 yards and six touchdowns. Honorable Mention All-Big Sky, although played in only six games. DOB: Dec. 24, 1948.

#### 11TH ROUND

**ROGER ROITSCH**, DT, 6-21/2, 243, Rice . . . Hometown: LeGrange, Texas. Started every game for Rice for three years. Played offensive guard and defensive tackle. Captain of the '70 Rice squad. Played in North-South Shrine game in Miami. All-Southwest Conference junior and senior seasons. SWC sportswriters selected him "defensive lineman of the year." DOB: Feb. 4, 1949.

#### 12TH ROUND

FLOYD FRANKS, Wide Receiver, 6-0, 190, Mississippi . . . Hometown: Biloxi, Miss. Holds most pass catching records at Ole Miss. Started every game for three seasons. Named to All-South Pro. Longest catch was 65 yards vs. LSU. Runs forty in :04.5. Honorable Mention AP All-America and 2nd team All-SEC as senior. Caught 81 balls for 1,039 yards in last two seasons for 12.8 average. Majored in business. Has also played safety. Married. DOB: Feb. 21, 1949.

\_ 36 ---

\_\_ 37 \_\_

#### 13TH ROUND

CRAIG BLACKFORD, QB, 6-31/2, 220, Evansville University Hometown: Tell City, Ind. Started every game for Evansville for three years and is a three-time all conference quarterback in the Indiana Intercollegiate Conference. Top game in 1970 vs. Ball State when he completed 39 of 65 for 350 yards and two TDs. Season stats for senior year were 144 completions in 261 attempts for 1,503 yards and 12 TDs. MVP in his conference as senior. DOB: Nov. 11, 1948.

#### 14TH ROUND

TOMMY LYONS, 6-2, 228, C, Georgia . . . Hometown: Atlanta, Ga. Three-year starter at Georgia, played offensive and defensive end in high school and college frosh. Made All-America on Football News and Sporting Extra, Honorable Mention with AP. Was high school All-America player at Georgia Military Academy. Lyons, "Center's a great position because I like to block and you have to be mean to play in the offensive line." DOB: Aug. 7, 1948.

#### 15TH ROUND

LAWRENCE JAMES, RB, 6-21/2, 215, Norfolk State . . . Hometown: Gainesville, Fla. Earned four varsity letters at Norfolk State as running back. Averaged 110 yards per game last half of senior season in spite of team's 3-6 record. Best game was 141 yards rushing and 3 TDs vs. Hampton Institute. Has run the forty in 4.65 in shorts and 4.8 in full gear. DOB: Nov. 25, 1948.

#### 16TH ROUND

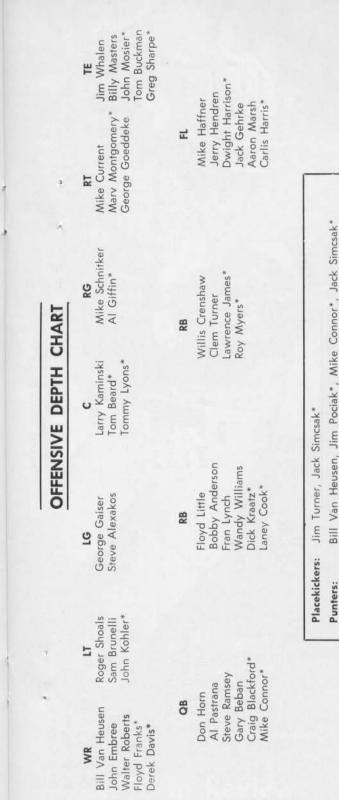
STEVE THOMPSON, DT, 6-3, 245, Minnesota . . . Hometown: St. Louis Park, Minn. Earned two varsity letters for Gophers. Was outstanding high school wrestler as well as footballer. Played in North-South Shrine game in Miami last December. Health and PE Major. Expects to graduate in June. Had a knee injury as junior. As a soph, made 79 tackles and recovered five fumbles. DOB: July 8, 1948.

#### 17TH ROUND

JACK SIMCSAK, Kicker-Punter, 6-1, 185, Virginia Tech . . . Hometown: Highland Park, N.J. Made 59 of 64 PATs in career at Virginia Tech and connected on 21 of 48 field goals. Longest FG was 55-yarder vs. Kentucky during junior season. That kick is VPI record. Conventional style kicker, is third leading scorer in school's history. In 1969, punted 66 times for 41.2 average. Was all-state high school quarterback at Highland Park, N.J. DOB: Feb. 11, 1948. -0-

#### 1970 BRONCOS SET NEW NFL RECORD

Last season the Denver Broncos eased into a new National Football League record in one of the oldest categories on the books. Denver returned 63 opponent punts in 1970 for 556 yards. The Cleveland Browns held the NFL record for most punt returns in one season with 61 returns in the 1954 season. The 1950 Chicago Bears returned 60, and the 1969 Los Angeles Rams returned 58 for the previous highs. The 556 yards gained on the 63 returns last year by the Broncos topped all 26 teams in professional football, but was considerably short of the NFL record of 781 set by the 1948 Chicago Bears.



- 39 -

Punters:

Walter Barnes Rich Jackson 3

# LLB

Olen Underwood John Handy\* Chip Myrtle

\_ 40 --

# LCB

Cleophus Johnson\* Booker Edgerson Cornell Gordon Leroy Mitchell Drake Garrett

# 5

DEFENSIVE DEPTH CHART

Steve Thompson\* Jerry Inman Paul Smith

MLB

Doug Adams\* Fred Forsberg Bob Geddes\* Ken Criter

# WS

George Saimes

Charlie Greer Pete Jaquess Bob Wade SS

Lloyd Parker\*

RT

Roger Roitsch\* Dave Costa

# RE

Pete Duranko Marty Amsler Lyle Alzado\*

# RLB

Dave Washington Dan Kecman\* Bill McKoy Bill Butler

# RCB

Randy Montgomery\* Harold Phillips\* Billy Thompson Willie Dearion\*



# 1970 in Review

# 1970 SEASON IN REVIEW

The 1970 Denver Bronco football team offered its followers the full spectrum of emotion as the team swept to victory in the first three games, led the league for nearly half of the season, registered its second-ever victory over the Kansas City Chiefs, the then-defending World Champions, then saw it all slip away as the Broncos could muster only a win and a tie in the last eight games.

But while the October thoughts of a championship in the Mile High City quietly changed to a mood of frustration, Head Coach and General Manager Lou Saban was steering his charges into the position of a challenger, hopefully for the 1971 campaign. And even though the 1970 record of 5-8-1 was identical to that posted the previous season, closer examination of that record lends a note of optimism to the future.

First of all, the defense was superlative, especially before a knee injury to cornerman Bill Thompson triggered a rash of similar injuries to the secondary. There were 15 new club records for defensive prowess, including the fewest total points allowed, fewest total yards, first downs, touchdown passes, rushing yards, and the fact the Bronco front four spear-headed an attack which dropped opponent quarterbacks 50 times.

After downing Buffalo and Pittsburgh, the Broncos scored what probably stands as their biggest win to date by overwhelming the Kansas City Chiefs, 26-13 in a game which saw Lenny Dawson manage only 33 net yards passing.

Floyd Little, one of the game's genuine superstars, won his first conference rushing title with 901 yards, but had to play the final two games with a hairline fracture of a small bone in his back. That's noteworthy, because it was the first season in his career that Little had appeared in every regular season game (he also appeared in every pre-season game). Much of Floyd's success can be attributed to Bobby Anderson, the Bronco's first draft choice a year ago, and who played in relief of Little. So successful was this tandem that Bobby finished as the team's second leading rusher, and the Broncos as the fifth best in the league in that category.

Defensively, Richard Jackson was named to virtually every all-pro team after a spectacular campaign from his defensive end position. Jackson, along with co-captain Dave Costa, rapidly improving Paul Smith and Pete Duranko, led the defensive charge that limited opponents to less than 100 rushing yards ten times in the fourteen league games. The best effort was an 18-yard yield to Pittsburgh in the home opener.

Although no one likes to measure success in negative terms, it is significant that Denver's worst defeat in 1971 was by 16 points, a far cry from the "old days" in Bronco grid annals. And, aside from the big win over Kansas City, it must be noted that Denver held late game leads over San Francisco and Oakland . . . both divisional winners . . . before letting the two off the hook in the late going.

Perhaps the most impressive aspect of the season was the way Bronco fans responded to the improved brand of football by the Denver squad. The total for seven home games of 355,739 was a new record by nearly 30-thousand. The average home crowd of 50,820 was several hundred more than capacity, and the single game mark of 51,001 came against Cleveland on the last day of a 5-8-1 season.

### **1970 One-Game Superlatives**

#### **TEAM** (Offense)

MOST POINTS SCORED: 31 vs. New Orleans at New Orleans, 11/22 MOST FIRST DOWNS: 25 vs. New Orleans at New Orleans, 11/22 MOST YARDS TOTAL OFFENSE: 452 vs. New Orleans at New Orleans, 11/22

MOST YARDS RUSHING: 190 vs. San Diego at San Diego, 11/8 MOST RUSHING PLAYS: 39 vs. San Diego at San Diego, 11/8 MOST PASSES ATTEMPTED: 39 vs. Oakland at Denver, 11/15 MOST PASSES COMPLETED: 19 vs. Atlanta at Denver, 10/18 MOST YARDS PASSING (Net): 312 vs. New Orleans at New Orleans,

MOST FIELD GOALS: 4 vs. Kansas City at Denver, 10/4

#### TEAM (Defense)

LOWEST OPPONENTS' SCORE: 6 vs. New Orleans at New Orleans, 11/22

LOWEST OPPONENTS' FIRST DOWNS: 8 vs. Buffalo at Buffalo, 9/20, and at Kansas City, 12/6

LOWEST TOTAL YARDS GAINED BY OPPONENT: 121 vs. Kansas City at Denver, 10/4

LOWEST YARD RUSHING BY OPONENT: 18 vs. Pittsburgh at Denver, 9/27

LOWEST YARDS PASSING BY OPPONENT: 18 vs. Kansas City at Kansas City, 12/6

MOST TIMES OPPONENT THROWN FOR LOSS ATTEMPTING TO PASS: 7 vs. Kansas City at Denver, 10/4; vs. Atlanta at Denver, 10/18 MOST PASSES INTERCEPTED: 4 vs. Atlanta at Denver, 10/18

#### INDIVIDUAL

- MOST POINTS SCORED: 12, Bobby Howfield vs. Kansas City at Denver, 10/4
- MOST YARDS TOTAL OFFENSE: 262, Pete Liske vs. New Orleans at New Orleans, 11/22
- MOST YARDS RUSHING: 140, Floyd Little vs. San Francisco at San Francisco, 10/25
- MOST RUSHING PLAYS: 24, Floyd Little vs. Pittsburgh at Denver,

MOST YARDS PASSING: 262, Pete Liske vs. New Orleans at New

MOST PASSING ATTEMPTS: 33, Pete Liske vs. Atlanta at Denver, 10/18

MOST PASSES COMPLETED: 19, Pete Liske vs. Atlanta at Denver, 10/18

MOST PASSES HAD INTERCEPTED: 5, Al Pastrana vs. Kansas City at Kansas City, 12/6

MOST PASS RECEPTIONS: 7, Al Denson vs. Atlanta at Denver, 10/18, and Fran Lynch at Oakland, 10/11

LONGEST RUSHING PLAY: 80, Floyd Little vs. San Francisco at San Francisco, 10/25

LONGEST PUNT RETURN: 45, Billy Thompson vs. Buffalo at Buffalo,

LONGEST KICKOFF RETURN: 39, Bobby Anderson vs. Kansas City at Denver, 10/4

LONGEST PUNT: 64, Bill Van Heusen vs. Kansas City at Denver, 10/4

\*\*LONGEST FIELD GOAL: 53, Bobby Howfield vs. San Diego at Denver, 12/13

MOST PASSES INTERCEPTED: 3, Paul Martha vs. Atlanta at Denver, 10/18

LONGEST INTERCEPTION RETURN: 50, Paul Martha vs. Atlanta at Denver, 10/18

\*LONGEST NON-SCORING PASS: 74, Pete Liske to Bill Van Heusen vs. New Orleans at New Orleans, 11/22 \*Club Record

\*\*Ties Club Record

Review of 1970 Continued on Page 47

| cal Roster       |        |          |                 |               |          |                            | Rie            |              |                        |                      |            |                    |               |                  |               |                |                         |                |              |                  |                 |                |               |   |         |                 |                    |                                |               |               |             |                  |            |                |                   |                               |                    |                                  | M.º         |                   |             |                               |             |                    |                 | *Dunotes           | Rookie         | STerve          |
|------------------|--------|----------|-----------------|---------------|----------|----------------------------|----------------|--------------|------------------------|----------------------|------------|--------------------|---------------|------------------|---------------|----------------|-------------------------|----------------|--------------|------------------|-----------------|----------------|---------------|---|---------|-----------------|--------------------|--------------------------------|---------------|---------------|-------------|------------------|------------|----------------|-------------------|-------------------------------|--------------------|----------------------------------|-------------|-------------------|-------------|-------------------------------|-------------|--------------------|-----------------|--------------------|----------------|-----------------|
| Tentative Numeri | Ramsev | Anderson | Hurn            | Turner, J.    | Beban    | Greer                      | Montgomery,    | Garrett      | Edgerson               | Saimes               | Gordon     | James <sup>a</sup> | Crenshaw      | Hurner, C.       | Wade          | Gehrke         | Mitchell<br>Van Heilean | Jaquess        | Little       | Roberts          | Underwood       | Forsberg       | Criter        |   | Murtle  | Duranko         | Lyons <sup>a</sup> | McKoy                          | Beard         | Handy*        | Costa       | Schnitker        | Giffin®    | Goeddeke       | Alexakos<br>Smith | Brunelli                      | Barnes             | Current<br>Shoals                | Montgomery, | Alzado"<br>Caiser | Kohler      | Franks <sup>a</sup><br>Maders | Harrison®   | Whaten<br>Haffner  | Mosier          | Hendren<br>Jackson | Buckman        | Lindez          |
| Tent             | 10     | II       | 12              | 12            |          | 20                         |                |              |                        |                      |            |                    |               |                  |               |                |                         |                | 44           | 47               | 20              | 52             | 53            |   | 54      | 22              | 215                | 288                            | 200           | 19            | 22          | 31               | 68         | 19             | 20                | 72                            | 73                 | 14                               | 16          | 77                | 19          | 80                            | 82          | 22                 | 85              | 86                 | 88             | 20              |
| -                | How    | Acquired | FA-71           | TA- /1        | 10, 10   | IV- 02                     | FA-'66         | FA-'69       | TD.167                 | TR.'70               | FA-'69     | D3a-'67            | FD2.'66       | TR-'70           | FA-'69        | FA-'68         | FA-'68                  | D4b-'68        | FA-'71       | D3b-'67          | TR-70           | D13-'68        | FA-'68        | 1 | D4-70   | TR-71           | 9990               | EA-'67                         | FA-'66        | 1910          | D5a-'67     | TR-70            | 02-30      | TR-71          | FA-'67            | LL-AL                         | 10.71              | FA-770                           | D4a-'69     | TR.71             | 03-70       | FA-70                         | TR-71       | TR-71<br>FA.'68    | FA. 70          | 06-70              | TR-70          | DDA- 03         |
| 2-197            | Birth  | Date     | 95/01/21        | 76/07/01      | 10/11/01 | 8/5/46                     | 2/13/43        | 3/7/47       | 8/4/4/                 | 7/16/01              | 2/17/47    | 9/17/45            | 12/15/43      | 7/5/39           | 7/13/44       | 7/4/44         | 5/9/45                  | 3/19/46        | 1/14/46      | 7/29/45.         | 1/6/41          | 4/4/46         | 7/7/42        | 7 | 11/4/46 | 3/9/45          | 2/14/40            | 12/25/40                       | 1/6/45        | 7/4/42        | 12/3/45     | 3/15/44          | 7/17/48    | 9/22/44        | 2/6/45            | 4122/44                       | 9/15/13            | 14/1/2                           | 12/30/46    | 12/13/38          | 8/13/45     | 5/28/45                       | 3/28/41     | 5/25/42<br>8/27/46 | 12/9/44         | 9/12/48            | 5/20/43        | 04/2/1          |
| ROSTER           |        | Age      | 24              | 20            | 10       | 25                         | 28             | 24           | 24                     | 20                   | 24         | 26                 | 27            | 32               | 27            | 27             | 26                      | 25             | 25           | 26               | 30              | 25             | 29            |   | 25      | 26              | 31                 | 30                             | 26            | 29            | 26          | 67               | 23         | 26             | 26                | 20                            | 47                 | 30                               | 24          | 32                | 56          | 26                            | 30          | 29                 | 25              | 23                 | 28             | 67              |
|                  | PRO    | Yrs.     | 2               | * *           | 4 4      | 0 4                        | 9              | 2            | 2 0                    | na                   | 0 m        | 5                  | 2             | 10               | 3             | 3              | 2                       | 4              | 4            | 5                | 7               | 4              | 4             |   | 0       | 1 10            | 6                  | ф 00                           | , c           | - 10          | <b>د</b> م  | e u              | 5          | 4              | <b>.</b>          | 20                            | 7                  | - 01                             | . 673       | on •              | 4           | m m                           | 00          | 1                  | - 4             | 2.00               | 1.0            | 0               |
| <b>TERAN</b>     | Games  | 02, ui   | 00 ;            | 13            | 14       | . 0                        | 13             | 0            | 14                     | 12                   | 14         | 14                 | 14            | 9                | 1             | 14             | 0                       | 1              | 0            | 14               | 14              | 14             | П             |   | 10      | L               | H                  | 14                             | 14            | 14            | 14          | 14               | 2          | 14             | 14                | n                             | T T                | t 00                             | 14          | 14                | 14          | 11                            | 14          | 10                 | t. er           | 13                 | 14             |                 |
| VEI              |        |          |                 |               |          |                            |                |              | 44                     |                      |            |                    |               |                  |               |                |                         |                |              |                  |                 |                |               |   |         |                 |                    |                                |               |               |             |                  |            |                |                   |                               |                    |                                  |             |                   |             |                               |             |                    |                 |                    |                |                 |
| TENTATIVE        |        |          | San Jose St.    | Evansville    | Cotorado | NEDTASKA<br>IICI A         | Northern Colo. |              | San Fernando Valley St | Utan<br>Krosse State | Wisconsin  | Ohio State         | Notre Dame    | Western Illinois | Compton, J.C. | Washington     | SMU                     | Michigan State | Utah         | Notre Dame       | N. Carolina A&T | Colorado       | UCLA          |   | Idaha   | San Diego State | Oregon             | Southern<br>Eactarn New Mevico |               | Syracuse      | Hofstra     | Lastern Kentucky | Purdue     | Texas Southern | Maryland          | Maryland<br>North Towar Stata | NUILIT LEXAS State | Michipan State                   | Colorado    | Maryland          | New Mexico  | Maryland State<br>Cincinnati  | Utah State  | Texas              | Morean State    | Alcorn A&M         | Boston College | Hoistra         |
| 0                |        | Weight   | 260             | 255           | 210      | 195                        | 265            | 225          | 225                    | 007                  | 866<br>007 | 274                | 256           | 185              | 194           | 240            | 255                     | 183            | 180          | 250              | 187             | 205            | 200           |   | 100     | 195             | 260                | 255                            | 201           | 198           | 215         | 240              | 235        | 190            | 225               | 193                           | 102                | 188                              | 245         | 260               | 255         | 201                           | 205         | 220                | 206             | 220                | 210            | cnz             |
| BRON             |        | Height   | 6-2             | 6.5           | 9-0      | 7-0                        | 6-2            | 6.4          | 64                     | 1-0                  | 113        | 6.4                | 6-2           | 5-10             | 6-4           | 6-1            | 6-4                     | 5-9            | 6-1          | 6-3              | 0-9             | 0-9            | 1 5 6-2       | 1 | 6.3     | 6-2             | 6-2                | 6-3                            | 6.3           | 5-10          | 6-1         | 6-1              | 6.3        | 6-1            | 6.2               | 6-1<br>5-9                    | 7.0                | 5-11                             | 63          | 6-4               | 63          | 19                            | 6-2         | 61                 | 1-0<br>T-0      | 6.5                | 6.2            | 1-0             |
| ER               |        | Pos.     | 5               | DE            | RB       | H B                        | T              | TE           | 9 1                    | Id                   | a a        | 1                  | DE            | CB               | WR            | LB             | T                       | DB             | WR           | 9                | CB              | S              | -NR           | 1 | ant     | 08              | 10                 | 30                             | 2             | RB            | RB          | S-WR             | IR         | CB             | LB                | 88                            | an                 | MM                               | 0           | 10                | IC          | 88                            | ×           | LB<br>WD K         | U-UM            | 3 9                | 11             | RE              |
| DENVER           |        | Name     | Alexakos, Steve | Amsler, Marty |          | Barnes, Wall<br>Rohan Carv | Brunelli, Sam  | Buckman, Tom | Butler, Bill           | Costa, Dave          | Criter Ken | Current. Mike      | Duranke. Pete | Edgerson, Booker | Embree, John  | Forsberg, Fred | Gaiser, George          | Garrett, Drake | Gehrke, Jack | Goeddeke, George | Gordon, Cornell | Greer, Charlie | Haffner, Mike |   |         | Horn, Don       |                    | Jackson, Rich                  | Mamimuli Lanu | Little. Floyd | Lynch, Fran | Marsh, Aaron     | McKny Rill |                | Myrtle, C         | Pastrana                      | Kamsey,            | Roberts, Walter<br>Saimee Conrop | Schnitke    |                   | Smith, Paul | Thompson, Bill<br>Turner Clem | Turner, Jim | Underwood, Olen    | Van neusen, put | Washington, Dave   | Whalen, Jim    | Williams, Wandy |
|                  |        | No.      | 68              |               | ===      | 15                         | 72             | 88           | 15                     | 63                   | 33         | 74                 | 55            | 24               | 89            | 52             | 78                      | 23             | 40           | 67               | 28              | 20             | 84            |   | 00      | EI              | 62                 | 87                             | 101           | 44            | 22          | 10               | 10         | 41             | 54                | 12                            | OT                 | 14                               | E           | 75                | 70          | 35                            | 15          | 50                 | 70              | 56                 | 83             | 53              |

- 44-

|                                | Birthplace<br>Portsmouth, Ohio   | Brooklyn, N.Y.                  | Evansville, Ind. | Oelweing, Iowa | Sonora, Texas                 | Gladewater, Fla. | Kosciusko, Miss.               | Seatue, wasn.  | Gainesville, Fla,<br>Inliatt Ind | Martinez, Calif.  | Beaumont, Texas     | Gainesville, Fla.  | Birmingham, Ala.  | McKeesport, Pa.   | Boston, Mass. | Detroit, Micn.<br>Atlanta, Ga. | Torrance. Calif. | Houston, Texas | Wichita Falls, Texas | Austin, Texas<br>Jacksonville, N.C.       | Detroit, Mich.   | Chicago, III.     | LaGrange, lexas<br>Naw Brunswick N I  | Hamilton, Ontario, Canada | Dougeving, wisconsin |
|--------------------------------|----------------------------------|---------------------------------|------------------|----------------|-------------------------------|------------------|--------------------------------|----------------|----------------------------------|-------------------|---------------------|--------------------|-------------------|-------------------|---------------|--------------------------------|------------------|----------------|----------------------|---|------------------|-------------------|---------------------------------------|---------------------------|----------------------|
| 1971                           | Birthdate<br>11/3/49             | 4/3/49                          | 11/11/48         | 3/2/48         | 4/25/47                       | 5/9/45           | 2/21/49                        | 4/22/40        | 10/12/4/                         | 12/24/48          | 10/12/48            | 11/25/48           | 5/27/47           | 6/10/48           | 3/27/47       | 5/3U/49<br>8/7/48              | 2/8/48           | 8/12/47        | 3/1/48               | 3/2/47<br>2/28/49                         | 5/19/49          | 3/31/49           | 2/4/49                                | 10/17/48                  | orioit               |
| ROSTER-                        | How Acquired Birth<br>D7-71 11/3 | D4a-'71                         | D13-71           | FA-71          | FA-71<br>FA-71                | FA-71            | D12-71                         | 14-11          | FA-71<br>N9-71                   | 010-71            | D2-71               | D15-'71            | D46-71            | FA'71             | D3-70         | DI4-71                         | 12,-10           | 07-70          | 0290                 | FA-71<br>FA-71                            | D6-71            | FA-71             | 17110                                 | FA-71                     | T1-010               |
| <b>BRONCO TENTATIVE ROOKIE</b> | Residence<br>Xenia, Ohio         | Woodmere, N.Y.                  | Tell City, Ind.  | Margatem, Fia. | Sonora, Texas<br>Dallat Texas | Dallas. Texas    | Biloxi, Miss.                  | Deallie, Wahl. | Gainesville, Fla.                | Pittsburg, Calif. | Beaumont, Texas     | Gainesville, Fla.  | Birmingham, Ala.  | West Mitflin, Pa. | Boston, Mass. | Atlanta, Ga.                   | Pacoima, Calif.  | Seattle, Wash. | Lawrence, Kansas     | Marble Fails, Texas<br>lacksomville. N.C. | Detroit, Mich.   | Forest Park, III. | Letitange, lexas<br>Highland Park N-1 | Palo Alto, Calif.         |                      |
| RONCO TENT                     | College<br>Ohio State            | Yankton College                 | Evansville       | North Dakota   | Baylor<br>Ravior              | Prairie View A&M | Mississippi                    | 0.0LA          | Auburn                           | Idaho St.         | Texas A&I           | Norfolk St.        | Alcorn A&M        | Maryland          | South Dakota  | Georgia                        | So. California   | Weber St.      | Kansas               | Favetteville St.                          | Michigan St.     | DePauw            | Virginia Tech                         | Colorado St.              | MININ                |
| ER BF                          | Weig't<br>223                    | 252                             | 220              | 212            | 205                           | 180              | 190                            | 047            | 242                              | 170               | 178                 | 215                | 215               | 230               | 2027          | 228                            | 255              | 182            | 220                  | 218                                       | 192              | 205               | 185                                   | 225                       | 243                  |
| DENV                           | Height Weig's                    | 6.3<br>6.5                      | 6-31/2           | 6.4            | 6-3                           | 5-11             | 6-0                            | 2.0            | 6-211                            | 5.9               | 6-11/2              | 6-21/2             | 6-21/2            | 6-2               | 000           | 6-2                            | 6-6              | 5-11           | 63                   | 6-2                                       | 5-111/2          | 6-1               | 0-21/2<br>6-1                         | 49                        | 3                    |
|                                | Pos.<br>LB                       | 出 <sup>。</sup>                  | QB               | 08-P           | WR-RB<br>WR                   | EB               | WR                             | 9              | 9 8                              | WR                | WR                  | RB                 | 8                 | 9                 | up an         | D-WK                           | 10               | CB             | 11                   | 28  | 89               | X                 | K-P                                   | HE                        | 5                    |
|                                | Vo. Name<br>55 Adams, Doug       | 77 Alzado, Lyle<br>60 Reard Tom | 9 00 1           | Connor, Mike   | Cook, Laney<br>Davis, Derek   | d                | 80 Franks, Floyd<br>Caddae Roh | 5 0            | 61 Handy, John                   | 1                 | 82 Harrison, Dwight | 30 James, Lawrence | Johnson, Cleophus | X                 | 23            | 57 Lyons, Tommy                | M                | Montgomery,    | 2                    | Myers, Koy<br>Parker, Llovd               | Phillips, Harold | Pociak, Jim       | Konsen, Koger<br>Simesak, Jack        | Sharpe, Greg              | and modeline         |
|                                | - W                              | 17                              |                  |                |                               |                  | -                              | TL             |                                  |                   | -                   |                    |                   |                   |               | -                              |                  |                | ~                    |   |                  |                   |                                       |                           |                      |

### DENVER BRONCOS ALL-TIME SCORES

#### (Games Won in Caps) 1961 1960 Attend. Attend. 22 At BUFFALO 10 16,636 21,597 13 At BOSTON 10 At Boston At New York 45 14,479 At BUFFALO 15,229 17 27 21 35 14,381 28 24 At New York 28 20.462 At Oakland 33 8,361 31 OAKLAND 14 18,372 19 12 Dallas 19 14,500 Los Angeles 23 19,141 19 OAKLAND 12,683 27 24 11,129 24 31 BOSTON 12,508 13,002 NEW YORK 10 27 14 Dallas 32,584 At San Diego 37 14,489 0 45 25 Houston 11,564 34 21,000 14 Houston 55 At Dallas 19 7,859 16 San Diego 10 At Houston 20 20,778 23 7,645 Buffalo At Houston Buffalo New York 38 7,785 10 38 45 27,874 30 5,861 14 27 28 9,303 Boston At Dallas At Los Angeles 41 33 9,928 24 49 8,000 21 At Oakland 48 Won 4, Lost 9, Tied 1 7,000 10 Won 3, Lost 11 1963 1962 Attend. Attend. 21,115 7 Kansas City 50 30 SAN DIEGO 28.000 21 20 23,047 30,577 14 At Houston At BUFFALO 20 23 10 18,636 21,038 14 BOSTON 41 16 At Boston At NEW YORK SAN DIEGO 19,137 17,213 40 34 10 32 33 24,896 22,452 24 Houston OAKLAND 7 44 At Boston 40 25,418 AT OAKLAND 6 7,000 21 23 At New York 35 22,553 35 20 HOUSTON 10 34,496 Buffalo 30 19,424 Buffalo At SAN DIEGO 28 At Buffalo 38 45 26,051 27 30,989 17 20 20,827 New York 14.247 14 Boston Ó 29 33 28,187 Oakland 26 14,763 Dallas New York At Houston 10 24 23,523 3 17,433 At Kansas City 52 15,776 30,650 46 45 35 34 31 At Oakland 17 10 At Dallas 17 Won 7, Lost 7 58 31,312 19,137 20 At San Diego Won 2, Lost 11, Tied 1 1965 1964 Attend. Attend. 27,022 At San Diego 34 45,665 31 6 At New York 30 30,656 26,782 34,988 Buffalo At BOSTON 30 25,141 22,155 15 13 At Buffalo 30 27 17 Houston 38 NEW YORK 17,851 13 39 16 Boston 31,001 16,885 Kansas City 31 KANSAS CITY 27 23 32,492 17 14 At San Diego 42 23,242 28 HOUSTON At Buffalo 31 45,046 At Oakland 40 16,825 13 At Kansas City At New York 45 55,572 49 15,053 10 39 35 33,073 San Diego San Diego NEW YORK 31 19,670 21 20 At HOUSTON 31 21 28,126 11,309 24,979 20 16 Oakland At Oakland 28 30,369 20 At Boston 24 19.023 20 15,958 13 20 Oakland 27,207 Boston At Kansas City 30 14,431 20 28 10 Buffalo 14,421 45 15,839 35 34 At Houston 15 Won 4, Lost 10 Won 2, Lost 11, Tied 1 1967 1966 Attend. Attend. 26 BOSTON 21 35,488 30,156 7 At Houston 45 25,423 29,381 35,565 21,798 0 At Oakland 51 10 Boston 24 25,160 At Miami 35 21 New York 1.6 28,770 New York 38 24 HOUSTON 27,203 40 38 10 At Kansas City 33,929 23,393 6 At Houston 10 37 35,188 17 Buffalo At Miami 24 16 33 34,465 Kanses City 56 26,196 21 San Diego 10 At Kansas City Oakland 52 44,002 At San Diego 24 25,819 9 17 17 21 29,043 17 At BOSTON 10 18,154 20 30,392 18 Houston Oakland 17 26,703 3 At BUFFALO 20 30,891 21 SAN DIEGO 17 24,860 20 At San Diego 24 34.586 20 17 MIAMI At Oakland 7 33,306 At NEW YORK 24 61,615 33 10 28 31,660 Kansas City 38 Won 3, Lost 11 24 40,583 21 At Buffalo 38 Won 4, Lost 10 1969 1968 Attend. Attend. 43,482 BOSTON 25,049 35 10 At Cincinnati 24 NEW YORK 19 50,583 21 At Kansas City 34 45,821 41 40,302 At Buffalo 37,024 28 17 Boston 20 Kansas City 26 50,564 13 10 CINCINNATI 7 62,052 24 14 Oakland At NEW YORK 13 21 At CINCINNATI 27,920 23 30 24 At San Diego 55 24 At Houston 44,115 21 MIAMI 14 SAN DIEGO 0 45.511 At BOSTON 18,304 13 14 35 54,416 41 10 At Oakland 43 50,002 Oakland 20 45,002 36,075 20 Houston At San Diego 38 At Houston 17 45 34,664 BUFFALO 35,201 24 32 34 At Kansas City 31 48,773 17 23 San Diego 47 35,312 At Miami 27 25,332 24 33 47,754 27 At Oakland GINCINNATI 16 42,198 27 Kansas City 30 38,463 Won 5, Lost 8, Tied 1 Won 5, Lost 9

- 46 --

- 47 -

#### RECEIVING

# Bronco 1970 Statistics

#### TEAM STATISTICS

|                        |                  |            |            | De           | nver        | Oppo  | nents       |
|------------------------|------------------|------------|------------|--------------|-------------|-------|-------------|
| FIRST DOWNS            | 5                |            |            | 2            | 17          |       | 199         |
| Rushing                |                  |            |            |              | 87          |       | 67          |
| Passing                |                  |            |            |              | 12          |       | 118         |
|                        |                  |            |            |              | 18          |       | 14          |
| NET TOTAL C            | FFENSE           |            |            |              |             | :     | 3705        |
|                        | ys               |            |            |              | 83          |       | 838         |
|                        | in per Pla       |            |            |              | 4.3         |       | 4.4         |
| Avg. Gai               | in per Ga        |            |            |              |             |       | 64.6        |
| NET RUSHING            |                  |            |            |              | 02          | 1     | 1351        |
| Rushing                | Plays            |            |            |              | 36          |       | 409         |
| Avg. Gai               | in per Rus       | h          | ******     | 128          | 4.1         |       | 3.3<br>96.5 |
|                        | n per Gar        |            |            |              |             |       |             |
| NET PASSING            | 10               |            |            | 20<br>403/1  |             | 379   | 2354        |
|                        | / Complet<br>wns |            |            |              | 11          | 5/ 11 | 20          |
|                        | rcepted          |            |            |              | 28          |       | 16          |
| Tackled /              | Yards Lost       | +          |            | 44/3         |             | 50    | 456         |
| Avg. Gai               | n per Pas        | s Play     |            |              | 5.0         |       | 6.2         |
| Avg. Gai               | n per Cor        | npletion   | in a state |              | 2.9         |       | 14.7        |
|                        | n per Gar        |            |            |              |             |       | 68.1        |
| PUNTS/AVERA            | GE               |            |            | 87 / 42      | 2.9         | 89/   | 44.9        |
| Had Bloc               | ked              |            |            |              | 0           |       | 0           |
| PUNT RTEURN            | S/YARDS          |            |            | 63/5         | 56          | 56    | /416        |
|                        | Return           |            |            |              | 8.8         |       | 7.4         |
| KICKOFF RETU           |                  |            |            |              |             |       | 544         |
| Avg. per               | Return           |            |            | 22           | 2.7         |       | 22.7        |
| INTERCEPTION           | IS BY/YA         | RDS        |            | 16/2         | 20          | 28    | /213        |
| PENALTIES/YA           | RDS              |            |            | 94/8         | 87          | 82/   | 802         |
| FUMBLES/NUM            | ABER LOS         | Т          |            | 23/          |             | 3     | 5/16        |
| TOTAL POINT            |                  |            |            |              | 53          |       | 264         |
| TOUCHDOWN              |                  |            |            |              | 28          |       | 28          |
|                        |                  |            |            |              | 17          |       | 7           |
|                        |                  |            |            |              | 11          |       | 20          |
| Others (s              | ee individ       | duals)     |            |              | 0           |       | 1           |
| POINTS AFTER           | TOUCH            | DOWNS      |            |              | 27          |       | 27          |
| FIELD GOALS            |                  |            |            |              | 32          | 23    | 3/36        |
|                        |                  | R          | USHING     |              |             |       |             |
| Player                 | At               | ŧ.         | Yards      | Avg.         | LG          |       | TDs         |
| Little                 |                  | 29         | 901        | 4.3          | t80         |       | 3           |
| Anderson               |                  |            | 368        | 4.4          | t27         |       | 4           |
| Crenshaw               |                  | 59         | 200        | 2.9          | 25          |       | 5           |
| Turner                 |                  | 29         | 106        | 3.7          | 12          |       | 2           |
| Pastrana               |                  |            | 89         | 6.4          | 14          |       | 1           |
| Lynch                  |                  |            | 81<br>42   | 4.1          | 19<br>14    |       | 1           |
| Liske<br>Tensi         |                  | 7 4        | 14         | 3.5          | 14          |       | ò           |
| Haffner                |                  | 1          | 1          | 1.0          | 1           |       | 0           |
|                        |                  |            |            |              |             | _     |             |
| DENVER                 |                  |            | 1802       | 4.1          | t80         |       | 17          |
| OPPS                   |                  | )9         | 1351       | 3.3          | t65         |       | 7           |
|                        |                  | P          | PASSING    |              |             |       |             |
| Player                 | Att.             | Comp.      | Pct.       | Yards        | Tkld.       | TDs   | Int.        |
| Liske                  |                  | 112        | .471       | 1340         | 28/228      | 7     | 11          |
| Tensi                  |                  | 38         | .475       | 539          | 6/35        | 3     | 8           |
| Pastrana               |                  | 29         | .387       | 420<br>59    | 8/60<br>1/5 | 1     | 9           |
| Anderson<br>Van Heusen |                  | 4          | .000       | 0            | 0/0         | 0     | 0           |
| Van Heusen<br>Little   |                  | 0          | .000       | ő            | 1/5         | 0     | 0           |
|                        | A STATE          |            | 100000     |              | 44/333      | 11    | 28          |
|                        |                  |            | .454       |              |             |       |             |
| DENVER                 |                  | 183<br>191 | .504       | 2358<br>2810 | 50/456      | 20    | 16          |

| Player     | No.             | Yards     | Avg. | LG  | TDs |
|------------|-----------------|-----------|------|-----|-----|
| Denson     | 47              | 646       | 13.7 | 42  | 2   |
| Whalen     |                 | 503       | 14.0 | 34  | 3   |
| Crenshaw   |                 | 105       | 5.8  | 35  | 1   |
| Little     |                 | 161       | 9.5  | 39  | 0   |
| Van Heusen |                 | 382       | 23.9 | 74  | 2   |
| Haffner    |                 | 196       | 16.3 | †28 | 1   |
| Anderson   |                 | 140       | 15.6 | 37  | 0   |
| Masters    |                 | 83        | 9.2  | 18  | 2   |
| Turner     |                 | 23        | 2.9  | 11  | 0   |
| Lynch      |                 | 69        | 9.9  | 36  | 0   |
| Embree     | server losse lo | 50        | 12.5 | 20  | 0   |
| DENVER     | 183             | 2358      | 12.9 | 74  | 11  |
| OPPS       |                 | 2810      | 14.7 | t63 | 20  |
|            | IN              | TERCEPTIO | NS   |     |     |
| Player     | No.             | Yards     | Avg. | LG  | TDs |

| Player   | No. | Yards | Avg. | LG | TDS |
|----------|-----|-------|------|----|-----|
| Martha   | 6   | 99    | 16.5 | 50 | 0   |
| Greer    | 4   | 20    | 5.0  | 15 | 0   |
| Gordon   | 3   | 26    | 8.7  | 24 | 0   |
| Thompson | 2   | 65    | 32.5 | 33 | 0   |
| Wade     | 1   | 10    | 10.0 | 10 | 0   |
| DENVER   | 16  | 220   | 13.8 | 50 | 0   |
| OPPS     | 28  | 213   | 7.6  | 26 | 0   |
| UFFG     |     |       |      |    |     |

|          | Р   | UNT RE | TURNS |      |     |     |
|----------|-----|--------|-------|------|-----|-----|
| Player   | No. | FC     | Yards | Avg. | LG  | TDs |
| Thompson | 23  | 1      | 233   | 10.1 | 45  | 0   |
| Greer    |     | 4      | 123   | 8.8  | 38  | 0   |
| Little   |     | 3      | 187   | 8.5  | 2.4 | 0   |
| Jaquess  |     | 5      | 13    | 3.3  | 7   | 0   |
|          |     | 13     | 556   | 8.8  | 45  | 0   |
| OPPONENT |     | 16     | 416   | 7.4  | 60  | C   |

|            | KICK | OFF RETUR | NS   |    |     |
|------------|------|-----------|------|----|-----|
| Player     | No.  | Yards     | Avg. | LG | TDs |
| Anderson   |      | 520       | 24.8 | 39 | 0   |
| Thompson   | 9    | 188       | 20.9 | 29 | 0   |
| Hendren    |      | 197       | 24.6 | 30 | 0   |
| Little     |      | 126       | 21.0 | 28 | 0   |
| Criter     |      | 20        | 10.0 | 10 | 0   |
| Turner     |      | 31        | 31.0 | 31 | 0   |
| Washington |      | 20        | 20.0 | 20 | 0   |
| Myrtle     |      | 1         | 1.0  | 1  | 0   |
| Lynch      | 0    | 11        |      | 11 | 0   |
| DENVER     | 49   | 1114      | 22.7 | 39 | 0   |
| OPPONENT.  |      | 544       | 22.7 | 51 | 0   |

|          | PL  | JNTING |      |    |
|----------|-----|--------|------|----|
| Player   | No. | Yards  | Avg. | LG |
|          |     | 3732   | 42.9 | 64 |
| DENVER.  |     | 3732   | 42.9 | 64 |
| OPPONENT |     | 3998   | 44.9 | 68 |

|                     | FIE  | LD C | OAL   | SUCO | CESS    |       |         |
|---------------------|------|------|-------|------|---------|-------|---------|
| Distance            | 1-19 |      | 20-29 | 30   | 0-39    | 40-49 | Over 50 |
| Howfield            | 2/3  |      | 3/6   | 5    | 17      | 6/9   | 2/5     |
|                     |      | S    | CORIN | NG   |         |       |         |
| Player              | TD   | R    | Р     | 0    | EPM/A   | FGM/  | A Pts.  |
| Howfield.           |      |      |       | _    | 27/28   | 18/   | 32 81   |
| Crenshaw            |      | 5    | 1     | 0    | ~ / ~ ~ |       | 36      |
| Anderson            | 4    | 4    | 0     | 0    |         |       | 24      |
| Little              |      | 3    | 0     | 0    |         |       | 18      |
| Whalen              | 3    | 0    | 3     | 0    |         |       | 18      |
| Denson              |      | 0    |       | 0    |         |       | 12      |
| Masters             | . 2  | 0    | 2     | 0    |         |       | 12      |
| Turner              | 2    | 2    | 0     | 0    |         |       | 12      |
| Van Heusen          | 2    | 0    | 2     | 0    |         |       | 12      |
| Haffner             |      | 0    | 1     | 0    |         |       | 6       |
| Liske               | 1    | 1    | 0     | 0    |         |       | 6       |
| Lynch               | 1    | 1    | 0     | 0    |         |       | 6       |
| Pastrana            | 1    | 1    | 0     | 0    |         |       | 6       |
| Washington (Safety) |      |      |       |      |         |       | 2       |
| Team Safety         |      |      |       |      |         |       | 2       |
| DENVER              |      | 27   | 11    | 0    | 27/28   | 18/3  | 2 253   |
| OPPONENT.           |      | 7    | 20    | 1    | 27/28   | 23/3  |         |

# 1970 TEAM RECORD


#### Pre-Season (3-2)

| Denver                   |  | Opponent                   |
|--------------------------|--|----------------------------|
| 26<br>7<br>7<br>30<br>16 | St. Louis<br>Baltimore<br>San Francisco<br>Chicago<br>Boston | 16<br>24<br>23<br>17<br>14 |
| 86                       |  | 94                         |

#### Regular Season (5-8-1)

|                  | Opponent   | Attendance  |
|------------------|--|---|
| at Buffalo       | 10   | 34,882  |
| Pittsburgh       |  | 50,705  |
| Kansas City      | 13   | 50,705  |
| at Oakland       | 35   | 54,436  |
| Atlanta          | 10   | 50,705  |
| at San Francisco | 19   | 39,515  |
| Washington       | 19   | 50,705  |
| at San Diego     | 24   | 48,327  |
|                  | 24   | 50,959  |
|                  | 6  | 66.837  |
|                  | 31   | 35,733  |
|                  | 16   | 50,454  |
| San Diego        | 17   | 50,959  |
| Cleveland        | 27   | 51,001  |
|                  | 264  |   |
| Pariode          |  | ndance  |
|                  | Pittsburgh<br>Kansas City<br>at Oakland<br>Atlanta<br>at San Francisco<br>Washington | at Buffalo 10<br>Pittsburgh 13<br>Kansas City 13<br>at Oakland 35<br>Atlanta 10<br>at San Francisco 19<br>Washington 19<br>at San Diego 24<br>Oakland 24<br>at New Orleans 6<br>at Houston 31<br>at Kansas City 16<br>San Diego 17<br>Cleveland 27<br>264 |

| Score by rei             | lous |          |                       | Attendance                                       |
|--------------------------|------|----------|-----------------------|--|
| Denver 44<br>Opponent 74 |      | 45<br>57 | 104 — 253<br>40 — 264 | Home: 355,739<br>Away: 330,184<br>Total: 685,923 |



### MIAMI DOLPHINS

Sept. 19-2 P.M.-Mile High Stadium

#### The Administration

Managing General Partner-Joseph Robbie

Head Coach and V.P.---Don Shula

Public Relations— Charlie Callahan Home Ph.: (305) 274-0563

Offices—330 Biscayne Blvd. Miami, Fla. 33132 (305) 379-1851

Home Field—Orange Bowl (75,385)

#### The Series

(Miami leads, 3-2) 1966—Miami 24-7 (Miami) Denver 17-7 (Denver) 1967—Miami 35-21 (M) 1968—Denver 21-14 (D) 1969—Miami 27-21 (M)

#### 1970 Leaders

Scorer: Yepremian—31-31 PATs, 22 FGs for 97 points Rusher: Osanke—193 for 874, 4.5 avg., 6 TDs Passer: Griese—142 of 245 for 58%, 2,019 yds., 12 TDs Receiver: Kiick—42 for 497 yds., 11.8 avg., A TDs

OPP.

#### 1970 Results (10-4)

#### MIAMI

14-at Boston 27 20-OAKLAND 20-at New York Jets 6 0-CLEVELAND 21-NEW ORLEANS 10 34—BALTIMORE 17 37—BOSTON 20 16-NEW YORK JETS .....10 45—BUFFALO 7

Sept. 19—at Denver Sept. 26—at Buffalo Oct. 3—NEW YORK JETS Oct. 10—at Cincinnati Oct. 17—NEW ENGLAND Oct. 24—at New York Jets Oct. 31—at Los Angeles Nov. 7—BUFFALO Nov. 14—PITTSBURGH Nov. 21—at Baltimore Nov. 29—CHICAGO Dec. 5—at New England Dec. 11—BALTIMORE Dec. 19—GREEN BAY

1971 Schedule

# **GREEN BAY PACKERS**

#### -Sept. 26-1 P.M.-Milwaukee County Stadium

#### The Administration

President—Domenic Olejniczak General Manager—Dan Devine Head Coach—Dan Devine Public Relations— Charles S. Lane Home Ph.—(414) 435-3332

Offices—1265 Lombardi Ave. Green Bay, Wis. 54305 (414) 342-2717

Home Field—Milwaukee County Stadium (48,000) The Series (First Meeting)

#### 1970 Leaders

Scorer: T. Williams—54 pts. on 6 TDR, 3 TDP Rusher: T. Williams—129 for 536 yds., 4.2 avg., 4 TDs Passer: Starr—148 att., 92 com., 1161 yds., 62.2%, 9 TDs Receiver: Dale—45 for 879 and 6 TDs

#### 1970 Results (8-6)

P/

# 1971 Schedule

| ACKERS             | OPP. |                            |
|--------------------|------|----------------------------|
| 17—Chicago         |      | Sept. 19-NEW YORK GIANTS   |
| 14—San Francisco   | 7    | Sept. 26-DENVER (Mil.)     |
| 7—at Minnesota     | 19   | Oct. 3—CINCINNATI          |
| 28-at Detroit      |      | Oct. 10-at Detroit         |
| 21—at Los Angeles  | 34   | Oct. 17-MINNESOTA          |
| 28-Atlanta         |      | Oct. 24—at Los Angeles     |
| 38-at Pittsburgh   | 34   | Nov. 1—DETROIT (Mil.)      |
| 6-at Baltimore     |      | Nov. 7—at Chicago          |
| 7—Minnesota        | 9    | Nov. 14—at Minnesota       |
| 10-Detroit         | 16   | Nov. 22-at Atlanta         |
| 20-New York Giants | . 10 | Nov. 28-NEW ORLEANS (Mil.) |
| 7-at Cleveland     | 20   | Dec. 5-at St. Louis        |
| 21-at Chicago      |      | Dec. 12-CHICAGO            |
| 45—St. Louis       |      | Dec. 19—at Miami           |
|                    |      |                            |

## **KANSAS CITY CHIEFS**

Oct. 3-2 P.M.-Mile High Stadium Nov. 21-1 P.M.-K.C. Municipal Stadium

#### The Administration

President-Lamar Hunt

General Manager-Jack W. Steadman

Head Coach-Hank Stram

Publicity Director-**Bill Hamilton** Home Ph.: (816) 444-0177

Offices-5605 E. 63rd Trafficway Kansas City, Mo. 64130 Phone: (816) 924-9300 Home Field-Municipal Stadium (49.002)

#### 1970 Leaders

Scorer: Stenerud-116 pts. 26 PATs, 30 FGs

Rusher: Podolak-168 att., 749 yds., 4.5 avg.

Passer: Dawson-141 of 262 for 1876, 53.8%. 13TDs

Receiver: Taylor-34 for 618 yds., 18.2 avg., 3 TDs

#### 1970 Results (7 - 5 - 2)

#### **KANSAS CITY** OPP. 10-at Minnesota 27 44-at Baltimore 24 13-at Denver 26 23—BOSTON 10 19 27-at Cincinnati 16-DALLAS 27 17-OAKLAND 17 24—HOUSTON 9 31-at Pittsburgh .14 6-ST. LOUIS 6 26-SAN DIEGO 14 0 16—DENVER 20 6-at Oakland

#### The Series

#### (Chiefs lead, 20-2)

1960-Texans, 17-14 (Denver) Texans, 34-7 (Dallas) 1961-Texans, 19-12 (Denver) Texans, 49-21 (Dallas) 1962-Texans, 24-3 (Denver) Texans, 17-10 (Dallas) 1963-Chiefs, 59-7 (D) Chiefs, 52-21 (KC) 1964-Broncos, 33-27 (D) Chiefs, 49-39 (KC) 1965-Chiefs, 31-23 (D) Chiefs, 45-35 (KC) 1966-Chiefs, 37-10 (KC) Chiefs, 56-10 (D) 1967-Chiefs, 52-9 (KC) Chiefs, 38-24 (D) 1968-Chiefs, 34-2 (KC) Chiefs, 30-7 (D) 1969-Chiefs, 26-13 (D) Chiefs, 31-17 (KC) 1970-Broncos, 26-13 (D) Chiefs, 16-0 (KC)

#### 1971 Schedule

Sept. 19-at San Diego Sept. 26-at Houston Oct. 3-at Denver Oct. 10-SAN DIEGO Oct. 18—PITTSBURGH Oct. 24—WASHINGTON Oct. 31-at Oakland Nov. 7-at New York Jets Nov. 14-CLEVELAND Nov. 21-DENVER Nov. 25-at Detroit Dec. 6-at San Francisco Dec. 12-OAKLAND Dec. 19-BUFFALO

#### Last Year's Games

Broncos 26, K.C. 13

#### Oct. 4, 1970

#### Denver

| K.C.:         | 0                     | 3     | 10  | 0—13   |
|---------------|-----------------------|-------|-----|--------|
| D:            |                       | 7     | 0   | 9—26   |
| D—How         | field, 12             | 2, FG | i.  |        |
| D—Crer<br>(Ho | nshaw, 1<br>owfield l |       |     |        |
| K.C.—S        | tenerud,              | 55,   | FG. |        |
| D—Mas<br>(H   | ters, 2,<br>owfield   |       |     | Liske. |
|               |                       |       |     |        |

K.C.-Stenerud, 11, FG.

- K.C.-Hayes, 1, run. (Stenerud kick)
- D-Howfield, 12, FG.
- D-Howfield, 47, FG.
- D-Howfield, 28, FG.

| D                 | ec. (         | 5, 19 | 970 |      |
|-------------------|---------------|-------|-----|------|
|                   | K             | .C.   |     |      |
| D:                | . 0           | 0     | 0   | 0-0  |
| K.C.:             | 10            | 0     | 3   | 3-16 |
| K.C.—Pod<br>(Sten | olak,<br>erud | 100.0 |     |      |
| K.C.—Ster         | nerud         | 35,   | FG. |      |
| K.CSter           | nerud         | , 14, | FG. |      |
| K.CSte            | nerud         | , 34, | FG. |      |
|                   |               |       |     |      |

K.C. 16, Broncos O

- 0

### OAKLAND RAIDERS

Oct. 10-1 P.M.-Oakland-Alameda County Stadium

#### -Dec. 19-2 P.M.-Mile High Stadium -

#### The Administration

Managing General Partner-

Head Coach-John Madden

Offices-7811 Oakport St.

Public Relations-Tom Grimes

Home Ph.: (415) 522-0429

(415) 562-5900

1970 Leaders

Scorer: Blanda-36 PATs and 16

Rusher: Dixon-197 for 861, 4.4

Passer: Lamonica-179 of 356

Receiver: Biletnikoff-45 for 768

for 2516 yds. 50.3%, 22 TDs.

FGs for 84 pts.

avg. 1 TD.

and 7 TDs.

Home Field-Oakland-Alameda

Oakland, Calif. 94621

County Coliseum (53,825)

Al Davis

#### The Series

#### (Oakland leads, 17-4-1)

|   | 1960—Broncos, 31-14 (D)<br>Raiders, 48-10 (O) |
|---|---|
|   | 1961—Raiders, 33-19 (0)<br>Broncos, 27-24 (D) |
|   | 1962—Broncos, 44-7 (D)<br>Broncos, 23-6 (O)   |
|   | 1963—Raiders, 26-10 (D)<br>Raiders, 35-31 (O) |
|   | 1964—Raiders, 40-7 (0)<br>Tie, 20-20 (D)      |
|   | 1965—Raiders, 28-20 (D)<br>Raiders, 24-13 (O) |
|   | 1966—Raiders, 17-3 (D)<br>Raiders, 28-10 (O)  |
|   | 1967—Raiders, 51-0 (0)<br>Raiders, 21-17 (D)  |
|   | 1968—Raiders, 43-7 (D)<br>Raiders, 33-27 (O)  |
|   | 1969—Raiders, 24-14 (D)<br>Raiders, 41-10 (O) |
| 1 | 1970—Raiders, 35-23 (0)<br>Raiders, 24-19 (D) |
|   |   |

#### 1970 Results (8-4-2)

| OAKLAND             | OPP. |
|---------------------|------|
| 21—at Cincinnati    | 31   |
| 27—at San Diego     |      |
| 13—at Miami         |      |
| 35—DENVER           | 23   |
| 34—WASHINGTON       |      |
| 31—PITTSBURGH       | 14   |
| 17—at Kansas City   |      |
| 23—CLEVELAND        |      |
| 24-at Denver        | 19   |
| 20—SAN DIEGO        | 17   |
| 14—at Detroit       | 20   |
| 14-at New York Jets |      |
| 20-KANSAS CITY      | 6    |
| 7-SAN FRANCISCO     |      |
|                     |      |

1971 ScheduleSept.19—at New EnglandSept.26—at San DiegoOct.4—at ClevelandOct.10—DENVEROct.17—PHILADELPHIAOct.24—CINCINNATIOct.31—KANSAS CITYNov.7—at New OrleansNov.14—HOUSTONNov.21—SAN DIEGONov.28—BALTIMOREDec.5—at AtlantaDec.12—at Kansas CityDec.19—at Denver

#### Last Year's Games

#### Oakland 35, Denver 23 Oct. 11, 1970 Oakland 7 6 0-23 0: 7 14 0 14-35 D-Howfield, 23, FG. O-Chester, 24, pass from Lamonica. (Blanda kick) D-Little, 54, run. (Howfield kick) D-Haffner, 28, pass from Liske. (Howfield kick) O-Wells, 32, pass from Lamonica. (Blanda kick) 0-Wells, 60, pass from Lamonica. (Blanda kick) D-Howfield, 47, FG. D-Howfield, 34, FG. O-Wells, 20, pass from Lamon-

- ica. (Blanda kick) O—Smith, 5, run. (Blanda kick)
- 5

#### Oakland 24, Denver 19

#### Nov. 15, 1970

#### Denver

O—Wells, 36, pass from Lamonica. (Blanda kick)

D-Howfield, 47, FG.

- 0-Blanda, 32, FG.
- D-Howfield, 44, FG.
- O—Dixon, 46, pass from Lamonica. (Blanda kick)
- D—Whalen, 10, pass from Liske. (Howfield kick)
- D-Liske, 1, run. (Howfield kick)
- O—Biletnikoff, 20, pass from Blanda. (Blanda kick)

# SAN DIEGO CHARGERS

Oct. 17-2 P.M.-Mile High Stadium

-Dec. 12-1 P.M.-San Diego Stadium

#### The Administration

President-Eugene V. Klein

General Manager-Harland Svare

Head Coach-Sid Gillman

Public Relations—Jerry Wynn Home Ph.: (714) 286-2338

Offices—9449 Friars Road San Diego, Calif. 92120 (714) 280-2111

Home Field—San Diego Stadium (50,000)

#### 1970 Leaders

Scorer: Garrison— 12 TDs for 72 pts.

Rusher: Queen— 77 att., 261 yds., 3.4 avg., 1 TD.

Passer: Hadl— 162 of 327 for 2388 yds., 49.5%, 22 TDs.

Receiver: Garrison— 44 for 1006 and 12 TDs.

#### 1970 Results (5-6-3)

OPP. SAN DIEGO 14—BALTIMORE 16 27 27-OAKLAND 37 10-at Los Angeles 22 20-GREEN BAY 20-at Chicago .. 7 31 31—HOUSTON 10 27-at Cleveland 21 24-DENVER 16-at Boston 14 17-at Oakland 20 26 14-at Kansas City 17 14-CINCINNATI 17-at Denver . 17 31—KANSAS CITY 13

#### The Series

#### (San Diego leads, 16-5-1)

1960-Chargers, 23-19 (D) Chargers, 41-33 (LA) 1961-Chargers, 37-0 (SD) Chargers, 19-16 (D) 1962-Broncos, 30-21 (D) Broncos, 23-20 (SD) 1963-Broncos, 40-34 (D) Chargers, 58-20 (SD) 1964-Chargers, 42-14 (SD) Chargers, 31-20 (D) 1965-Chargers, 34-31 (SD) Chargers, 35-21 (D) 1966-Chargers, 24-17 (SD) Broncos, 20-17 (D) 1967-Chargers, 33-21 (D) Chargers, 24-20 (SD) 1968-Chargers, 55-24 (SD) Chargers, 47-23 (D) 1969-Broncos, 13-0 (D) Chargers, 45-24 (SD) 1970-Chargers, 24-21 (SD) Tie, 17-17 (D)

#### 1971 Schedule

| Sept. | 19—KANSAS CITY       |
|-------|----------------------|
| Sept. | 26—OAKLAND           |
| Oct.  | 3-at Pittsburgh      |
| Oct.  | 10-at Kansas City    |
| Oct.  | 17—at Denver         |
| Oct.  | 23—BUFFALO           |
| Oct.  | 31-NEW YORK JETS     |
| Nov.  | 7-at New York Giants |
| Nov.  | 15-ST. LOUIS         |
| Nov.  | 21-at Oakland        |
| Nov.  | 28—at Cincinnati     |
| Dec.  | 5-MINNESOTA          |
| Dec.  | 12—DENVER            |
| Dec.  | 19—at Houston        |

#### Last Year's Games

San Diego 24, Denver 21

#### Nov. 8, 1970

#### San Diego

| D:    | 0 | 7  | 7 | 7-21 |
|-------|---|----|---|------|
| S.D.: | 3 | 14 | 0 | 7—24 |

- SD-Mercer, 38, FG.
- D-Masters, 2, pass from Tensi. (Howfield kick)
- SD-Garrison, 31, pass from Hadl. (Mercer kick)
- SD-Frazier, 5, pass from Hadl. (Mercer kick)
- D-Crenshaw, 3, run. (Howfield kick)
- SD-Garrison, 40, pass from Hadl. (Mercer kick)
- D-Anderson, 2, run. (Howfield kick)

| S.D.: |                  | 7    | 10    | 0  | 0-17  |
|-------|------------------|------|-------|----|-------|
| D:    |                  | 0    | 0     | 3  | 14—17 |
| SD-   | -Garris<br>Hadl. | 100  |       |    |       |
| SD-   | -Merce           | r, 4 | 12, F | G. |       |

Broncos 17, San Diego 17

Dec. 13, 1970

Denver

- SD-Frazier, fumble rec. in end zone. (Mercer kick)
- D-Howfield, 53, FG.
- D-Turner, 1, run. (Howfield kick)
- D-Crenshaw, 1, run. (Howfield kick)

#### Pronunciations

| Alzado   | Al-ZAY-do        |
|----------|------------------|
| Criter   | CRY-tur          |
| Gaiser   | GUY-zur          |
| Goeddeke | GET-a-key        |
| Jaquess  | JAY-quiz         |
| Kohler   | COE-lur          |
| Kraatz   | rhymes with LOTS |
| Pociak   | POSE-ee-ak       |
| Roitsch  | ROYCH            |
| Simcsak  | SIM-sack         |
|          |                  |

#### **BRONCO ROAD HOMES**

| Site           | Hotel                   | Phone             |
|----------------|-------------------------|-------------------|
| Memphis        | Albert Pick             | (901) 525-2511    |
| Spokane, Wash. | Davenport Hotel         | (509) 624-2121    |
| Chicago        | Executive House         | (312) 346-7100    |
| Milwaukee      | Holiday Inn Central     | (414) 344-7600    |
| Oakland.       | Edgewater Hyatt Hou     | se (415) 562-6100 |
| Cleveland      | Marriott Inn            | (216) 241-6375    |
| Philadelphia   | Philadelphia Marriott . | (215) 667-0200    |
| Kansas City    | Hilton Inn              | (816) 421-1800    |
| Pittsburgh     | Pittsburgh Hilton       | (412) 391-4600    |
| San Diego      | Stardust Motor Hotel    | (714) 298-0511    |

# **CLEVELAND BROWNS**

#### -Oct. 24-1 P.M.-Cleveland Municipal Stadium-

#### The Administration

**The Series** 

(Cleveland leads, 1-0) 1970-Cleveland, 27-13 (D)

General Manager-Harold Sauerbrei

President-Arthur Modell

Head Coach\_\_\_Nick Skorich

Public Relations-Nate Wallack Home Ph.: (216) 464-1685

Offices-Tower B, Municipal Stadium (79,282)

Phone: (216) 696-5555

#### 1970 Leaders

Scorer: Cockroft-34 of 35 PATs and 12 FGs for 70 pts. Rusher: Kelly-206 att. for 656 3.2 avg. 6 TDs. Passer: Nelsen-159 of 313 for 50.8%, 2156 yds. 16 TDs. Receiver: Scott-40 for 351 yds. 8.8 avg. 4 TDs.

| 1970 Results        |      |       | 1971 Schedule     |
|---------------------|------|-------|-------------------|
| (7-7)<br>CLEVELAND  | OPP. | Sept. | 19—HOUSTON        |
| 31-NEW YORK JETS    | 21   | Sept. | 26-at Baltimore   |
| 31-at San Francisco |      | Oct.  | 4—OAKLAND         |
| 15—PITTSBURGH       | 7    | Oct.  | 10—PITTSBURGH     |
| 30-CINCINNATI       |      | Oct.  | 17-at Cincinnati  |
| 24—DETROIT          | 41   | Oct.  | 24—DENVER         |
| 28—at Miami         | 0    | Oct.  | 31—ATLANTA        |
| 10-SAN DIEGO        | 27   | Nov.  | 7-at Pittsburgh   |
| 20-at Oakland       | 23   | Nov.  | 14-at Kansas City |
| 10-at Cincinnati    | 14   | Nov.  | 21—NEW ENGLAND    |
| 28—HOUSTON          | 14   |       |                   |
| 9-at Pittsburgh     |      | Nov.  | 28—at Houston     |
| 21-at Houston       | 10   | Dec.  | 5-CINCINNATI      |
| 2-DALLAS            | 6    | Dec.  | 12-at New Orleans |
| 27-at Denver        | 13   | Dec.  | 19—at Washington  |

#### Last Year's Game

#### Cleveland 27, Broncos 13

Dec. 20, 1970

#### Denver

| Cleveland 0                      | 10 | 17 | 0-27 |
|----------------------------------|----|----|------|
| Denver 3                         | 3  | 0  | 7—13 |
| D-Howfield, 48, FG.              |    |    |      |
| C-Cockroft, 32, FG.              |    |    |      |
| C-Scott, 2, run. (Cockroft kick) |    |    |      |
| D—Howfield, 30, FG.              |    |    |      |
| 0 0 1 0 04 50                    |    |    |      |

C-Cockroft, 34, FG.

- C-H. Jones, 43, pass from Nelsen. (Cockrpft kick)
- C-Scott, 23, pass from Nelsen. (Cockroft kick)
- D-Crenshaw, 1, run. (Howfield kick)

# PHILADELPHIA EAGLES

Oct. 31-1 P.M.-Veterans Stadium

#### The Administration

**The Series** (First Meeting)

President-Leonard H. Tose General Manager-Pete Retzlaff Head Coach-Jerry Williams

Public Relations-James Gallagher Home Phone (215) 279-7989

Offices-Veterans Stadium Philadelphia, Pa. 19248 (215) HO 3-2500

Home Field-Veterans Stadium (65,000)

#### 1970 Leaders

Scorer: Moseley-25 of 28 PATs and 14 FGs for 67 pts. Rusher: Pinder-166 atts. for 657 yds., 3.9 avg., and 2 TDs. Passer: Snead-181 of 335, 54%, 2,323 yds., 15 TDs. Receiver: Bouggess-50 for 401 yds., 8.0 avg., 2 TDs.

#### 1970 Results (3-10-1)

1971 Schedule

3-SAN FRANCISCO

24-NEW YORK GIANTS

7-at Washington

19-at New York Giants

| PHILADELPHIA          | OPP. |       |                  |
|-----------------------|------|-------|------------------|
| 7—DALLAS              |      | Sept. | 19—at Cincinnati |
| 16—at Chicago         | 20   | Sept. | 26—DALLAS        |
| 21—WASHINGTON         |      | Oct.  | 3-SAN FRANCIS    |
| 23-at New York Giants |      | Oct.  | 10-MINNESOTA     |
| 20—ST. LOUIS          |      | Oct.  | 17—at Oakland    |
| 17—at Green Bay (M)   | 30   | Oct.  | 24-NEW YORK G    |
| 17—at Dallas          |      | Oct.  | 31—DENVER        |
| 24—MIAMI              |      | Nov.  | 7—at Washingto   |
| 13—ATLANTA            | 13   | Nov.  | 14-at Dallas     |
| 23-NEW YORK GIANTS    | 20   | Nov.  | 21-at St. Louis  |
| 14—at St. Louis       |      | Nov.  | 28-WASHINGTON    |
| 10-at Baltimore       |      | Dec.  | 5-at Detroit     |
| 6—at Washington       |      | Dec.  | 12-ST. LOUIS     |
| 30—PITTSBURGH         |      | Dec.  | 19—at New York   |
|                       |      |       |                  |

# DETROIT LIONS

Nov. 7-2 P.M.-Mile High Stadium

#### The Administration

President-William Clay Ford General Manager-Russ Thomas Head Coach-Joe Schmidt Public Relations-Lyall Smith Home Phone: (313) 646-1345 Offices-1401 Michigan Ave. Detroit, Mich. 48216

Home Field-Tiger Stadium (54.000)

Phone: (313) W05-6644

The Series (First Meeting)

#### 1970 Leaders

Scorer: Mann-101 pts., 41 PATs, 20 FGs. Rusher: Farr-166 att., 717 yds., 4.3 avg. Passer: Landry-83 for 136 for 1072 yds., 61%, 9 TDs. Receiver: Sanders-40 for 544, 13.6 avg., 6 TDs.

OPP.

# **1970 Results**

1971 Schedule

| 10-4 | ) |
|------|---|
|      |   |

DETROIT

0-at Dallas

| 40-at Green Bay     | 0  | Sept. | 20 |
|---------------------|----|-------|----|
| 38—CINCINNATI       | 3  | Sept. | 26 |
| 28—CHICAGO          |    | Oct.  | 3  |
| 10-at Washington    |    | Oct.  | 10 |
| 41-at Cleveland     |    | Oct.  | 17 |
| 16—at Chicago       |    | Oct.  | 24 |
| 17-MINNESOTA        |    | Nov.  | 1  |
| 17-at New Orleans . |    | Nov.  | 7  |
| 20-at Minnesota     |    | Nov.  | 14 |
| 28-SAN FRANCISCO .  | 7  | Nov.  | 21 |
| 28—OAKLAND          | 14 | Nov.  | 25 |
| 16-ST. LOUIS        | 3  | Dec.  | 5  |
| 28—at Los Angeles   |    | Dec.  | 11 |
| 20—GREEN BAY        | 0  | Dec.  | 19 |
|                     |    |       |    |

-MINNESOTA -at New England ATLANTA GREEN BAY -at Houston -CHICAGO -at Green Bay (Mil.) -at Denver -LOS ANGELES -at Chicago -KANSAS CITY -PHILADELPHIA -at Minnesota

-at San Francisco

# **CINCINNATI BENGALS**

Nov. 14-2 P.M.-Mile High Stadium

#### The Administration

President-John Sawyer

General Manager-Paul Brown

Head Coach-Paul Brown

Public Relations—Al Heim Home Ph.: (513) 752-9116

Offices—200 Riverfront Stadium Cincinnati, Ohio 45202 (513) 621-3550

Home Field—Riverfront Stadium (56,200) The Series

(Denver leads, 3-1)

1968—Cincinnati, 24-10 (C) Broncos, 10-7 (D)

1970—Broncos, 30-23 (C) Broncos, 27-16 (D)

#### 1970 Leaders

Scorer: Muhlmann—108 pts. 33 PATs and 25 FGs. Rusher: Phillips—163 atts. 648 yds. 4.0 avg. 4 TDs. Passer: Carter—143 of 278; 51.4%; 1647 yds. 9 TDs. Receiver: Myers—32 for 542 yds. and 16.9 avg. 1 TD.

#### 1970 Results (8-6)

OPP.

#### CINCINNATI

31-OAKLAND 21 3-at Detroit 38 13—HOUSTON 20 27-at Cleveland 30 0-at Washington 20 10-at Pittsburgh 21 43-at Buffalo 14 14—CLEVELAND 10 26-NEW ORLEANS 6 30-at Houston 20 

| Sept. | 19—PHILADELPHIA     |
|-------|---------------------|
| Sept. | 26-at Pittsburgh    |
| Oct.  | 3—at Green Bay      |
| Oct.  | 10-MIAMI            |
| Oct.  | 17—CLEVELAND        |
| Oct.  | 24-at Oakland       |
| Oct.  | 31—at Houston       |
| Nov.  | 7—ATLANTA           |
| Nov.  | 14-at Denver        |
| Nov.  | 21—HOUSTON          |
| Nov.  | 28—SAN DIEGO        |
| Dec.  | 5-at Cleveland      |
| Dec.  | 12—PITTSBURGH       |
| Dec.  | 19-at New York Jets |

1971 Schedule

# PITTSBURGH STEELERS

#### -Nov. 28-1 P.M.-Three Rivers Stadium

**The Series** 

(Denver leads, 1-0)

1970-Denver 16-13 (D)

1971 Schedule

Sept. 19-at Chicago

#### The Administration

President—Arthur J. Rooney Head Coach—Chuck Noll Public Relations—Ed Kiely Publicity—Joe Gordon

Offices—300 Stadium Circle Pittsburgh, Pa. 15212 Phone: (412) 323-1200

Home Field—Three Rivers Stadium (50,000)

1970 Leaders

Scorer: Fuqua—54 pts.; 7 TDs (r) 2 TDs (p). Rusher: Fuqua—138 att. for 691 yds. 5.0 avg. 7 TDs. Passer: Bradshaw—83 for 218; 38.1%; 1460 yds. 6 TDs. Receiver: Shanklin—30 for 691 yds. 4 TDs.

#### 1970 Results (5-9) PITTSBURGH

7—HOUSTON

23-BUFFALO

13-at Denver

7-at Houston

14-at Oakland

21-CINCINNATI

14-KANSAS CITY

7-at Cincinnati

28-CLEVELAND

12-GREEN BAY

16-at Atlanta

21-NEW YORK JETS

7-at Cleveland

Sept. 26-CINCINNATI OPP. Oct. 3-SAN DIEGO 19 Oct. 10-at Cleveland 16 Oct. 18-at Kansas City 15 Oct. 24-HOUSTON 10 Oct. 31-at Baltimore 3 Nov. 7-CLEVELAND 31 Nov. 14-at Miami 10 Nov. 21-NEW YORK GIANTS 17 Nov. 28-DENVER 31 Dec 5-at Houston 34 Dec. 12-at Cincinnati 9 Dec. 19-LOS ANGELES 20 27

#### Last Year's Game

Broncos 16, Pittsburgh 13

#### Sept. 27, 1970

Denver

| Pittsburgh 0                  | 10    | 3 | 0-13 |
|-------------------------------|-------|---|------|
| Denver                        | 0     | 9 | 0—16 |
| D-Crenshaw, 1, run. (Howfield | kick) |   |      |
| P—Hoak, 4, run. (Mingo kick)  |       |   |      |

P-Mingo, 9, FG.

P-Mingo, 13, FG.

D—Safety, Bradshaw tackled in end zone by Washington. D—Van Heusen, 38, pass from Tensi. (Howfield kick)

# **CHICAGO BEARS**

Dec. 5-2 P.M.-Mile High Stadium -

#### The Administration

The Series (First Meeting)

Chairman of the Board-George S. Halas

President and Gen'l Manager-George S. Halas, Jr.

Head Coach—Jim Dooley

Public Relations-Dan T. Desmond

Offices—173 W. Madison St. Chicago, III. 60602

Home Field—Soldier Field (57,000)

#### 1970 Leaders


Scorer: Percival—28/28 PATs and 20 FGs for 88 pts. Rusher: Montgomery—62 for 229 yds., 3.7 avg. and 0 TDs. Passer: Concannon—194 of 385, 50.4% and 2,130 yds. Receiver: Gordon—71 for 1,026 yds. and 13 TDs.

#### 1970 Results (6-8)

| EARS              | OPP |
|-------------------|-----|
| 24-at New York    | 16  |
| 20—PHILADELPHIA   |     |
| 14—at Detroit     |     |
| 0-MINNESOTA       |     |
| 7—SAN DIEGO       |     |
| 10-DETROIT        |     |
| 23-at Atlanta     |     |
| 16-SAN FRANCISCO  |     |
| 19—at Green Bay   |     |
| 31—BUFFALO        |     |
| 20-at Baltimore   |     |
| 13—at Minnesota   |     |
| 35—GREEN BAY      |     |
| 24-at New Orleans |     |

Sept. 19—PITTSBURGH Sept. 26—at Minnesota Oct. 3—at Los Angeles Oct. 10—NEW ORLEANS Oct. 17—at San Francisco Oct. 24—at Detroit Oct. 31—DALLAS Nov. 7—GREEN BAY Nov. 14—WASHINGTON Nov. 21—DETROIT Nov. 29—at Miami Dec. 5—at Denver Dec. 12—at Green Bay Dec. 19—MINNESOTA

1971 Schedule



# The Record Book

#### INDIVIDUAL LEADERS - CAREER

#### TOTAL OFFENSE

| Payer         Yr.         Playe         Yr.dis         Arg.<br>Stree Tenil           Frank Tripucka<br>Stree Tenil         4         1283         7651         5.92           Mickery Housener<br>John McCommick         5         547         2874         5.02           John McCommick         5         547         2874         5.07           Player         Yr.s.         Play         Yardi         Avg.           Don Stone         4         327         1273         3.89           Wendell Hayes         3         310         1142         3.29           Charlie Mitchell         4         327         1273         3.89           Wendell Hayes         3         310         1142         3.29           Charle Mitchell         4         1277         662         85         7662         51         518           Steve Tenil         4         810         348         5253         39         430           John McComick         2         545         7657         50         12.66           John McComick         2         545         7657         50         12.66           John McComick         2         545         7650         12.6  |  | TOT            | AL OFFENS                   | 5E                      |             |       |  |  |
|--|--|----------------|-----------------------------|-------------------------|-------------|-------|--|--|
| Frank Tripucka         4         1283         7651         5.762           Mickey Slaughter         4         656         3884         5.92           Mickey Slaughter         4         656         3884         5.92           Mickey Slaughter         4         656         3884         5.92           RUSHING         Plays         Yards         Avg.           Floyd Little         4         643         2595         4.04           Don Stone         4         3310         1192         3.49           Wendell Hayse         2         265         1037         3.49           Charlie Mitchell         4         1277         662         85         7662         51         518           Steve Tensi         4         810         348         45         5233         38         .430           Mickey Slaughter         4         810         348         45         523         38         .430           John McCormick         2         207         37         2014         160         .513           Jacky Lee         1277         543         6875         50         12.66           John McCormick         7  | Player   | Yrs.           | Play                        | × Y                     | ards        | Avg.  |  |  |
| Site or Tensi         4         1989         5.085         5.72           John McCormick         5         547         2974         5.097           RUSHING           Player         Yr.         Plays         Yards         Avg.           Don Stone         4         327         1273         3.89           Other Colspan="2">Colspan="2"     Colspan="2"     Colspan="2"     Colspan="2"  | CONTRACTOR AND                         |                |                             |                         |             |       |  |  |
| Mickey Slaughter         4         656         3884         5.92           John McCornick         5         547         2774         5.02           Player         Yrs.         Plays         Yards         Avg.           Floyd Little         4         643         2595         4.04           Don Stone         4         327         1273         3.89           Wendell Hayes         3         310         1192         3.34           Charlie Mitchell         4         207         1423         3.24           Billy Joe         Yrs.         Ar.         Comp.         Int.         Yds.         70           Paser Tensi         4         100         348         45         5223         38         430           Jacky Lee         2         345         177         23         2171         7         383           Jacky Lee         2         345         177         23         2371         17         383           Jacky Lee         2         345         177         23         2314         16         353           Jacky Lee         7         Ne.         Ys.         Ne         Ys.         Ne <t< td=""><td>Steve Tensi</td><td>4</td><td>88</td><td>9 5</td><td>085</td><td>5.72</td></t<>  | Steve Tensi  | 4              | 88                          | 9 5                     | 085         | 5.72  |  |  |
| John McCormick         5         547         2774         9.00           RUSHING           Player         Yrs.         Plays         Yards         Avg.           Eloyd Little         4         643         2595         4.04           Don Stone         4         327         1192         3.397           Charlie Mitchell         4         327         1192         3.397           Uwnolei Hayes         3         310         1192         3.397           Eilly Joe         2         265         1067         3.999           Frank Tripucka         4         1277         662         85         7662         51         .513           John McCormick         2         307         310         116         .513         120         .522           Jacky Lee         Dass         Storme         Dass         Pate         Storme         Store           Player         Yrs.         Ne.         Yds.         TD         Avg.           Lionel Taylor         7         250         4132         32         16.5         17.03           Bob Scarpitto         7         250         4132         200         45.2         16   | Mickey Slaughter   | 4              |                             |                         |             |       |  |  |
| Player         Yrs.         Plays         Yards         Avg.           Floyd Little         4         643         2595         4.04           Don Stone         4         327         1273         3.89           Wendell Hayes         3         310         1192         3.84           Eilly Joe         2         265         1057         3.29           Payer         Yr.         At.         Comp.         Int.         Yds.         TD           Frank Tripucka         4         1277         636         7662         51         513           Steve Tensi         4         810         348         45         523         38         -530           Mickey Slaughter         4         810         77         23         2314         16         -533           Jacky Lee         2         345         177         23         231         16         -553           Jacky Lee         7         543         6875         50         12.66         17.03           Best average gain per atmempt-7.85-0-D Breaux, 1963         26         17.03         6875         50         12.66           Ald Bar         813         7         9.   | John McCormick   | 5              | 54                          | 7 2                     | 774         | 5.07  |  |  |
| Find         Image: Addition of the state of the st                                     |  |                | RUSHING                     |                         |             |       |  |  |
| Find         Image: Addition of the second of the seco                                     | Player   | Yrs.           | Play                        | Y Y                     | ards        | Avg.  |  |  |
| Don Stone         4         327         1273         3.84           Charlie Mitchell         4         349         1142         3.27           Billy Joe         PASSING   |  |                |                             |                         | 595         |       |  |  |
| Charlie Mitchell         4         349         1142         3.27           Billy Joe         2         265         1057         3.99           PASSING           Player         Yrs.         Att.         Cemp.         Int.         Yds.         TD           Steve Tensi         4         107         362         25         7662         51         518           Mickey Slaughter         4         513         201         3017         22         512           John AcCornick         5         537         207         33         214         16         513           Best interception avoidance (100 or more passe)        043         201         Arg.         513           Best average gain per dempt//s 543         6875         50         12.66         Al Danson         7         250         4132         32         16.33           Bob Scarpitio         7         154         2602         26         17.00         200         43.0           Bob Scarpitio         3         200         43.0         44         43.0         10.0         10.0         10.0         10.0         10.0         10.0         10.0         10.0         10.0  |  |                |                             |                         |             |       |  |  |
| Billy Joe         2         265         1057         3.99           PASSING           Player         Yrs.         Att.         Comp.         Int.         Yds.         TD         Pct.           Frank Tripucka         4         1277         662         85         7662         51         518           Steve Tensi         4         803         291         37         3617         22         5223           John McCormick         5         537         207         33         2791         17         3853           Best interception avoidance (100 or more passe)         -043—Don Breaux, 1963         513         505         12.66           Best verage gain per completion         7         543         6875         50         12.66           Al Denson         7         543         6875         50         12.66           Al Denson         7         543         6875         50         12.66           Gene Prebole         3         100         1419         4         14.19           Jon stone         4         84         813         7         9.68           Player         Yrs.         Ne.         Yds.         Avg.   |  |                |                             |                         |             |       |  |  |
| PASSING           Player         Yr.         Ar.         Camp.         Int.         Yd.s.         TP         Fr.           Steve Tensi         4         100         348         45         5253         38         430           Mickey Slaughter         4         583         201         33         2791         17         385           John AcCornick         5         537         200         33         2791         17         385           Jesky Lee         2         345         177         23         2314         16         513           Best average gain per dompletion—17.09—Martin Briscoe, 1963         170         22         16.53         170         260         4132         20         16.53           Best average gain per dompletion—17.09—Martin Briscoe, 1963         160         17.00         164         2602         26         17.00           Gene Prebole         3         100         1419         4         14.19           Don Stone         4         84         813         7         9.68           Jim Fraser         3         200         45.2         10.0         102         10.2           Jon Stone         7 <td></td> <td>4 2</td> <td></td> <td></td> <td></td> <td>3.99</td>   |  | 4 2            |                             |                         |             | 3.99  |  |  |
| Player         Yrs.         Att.         Comp.         Int.         Yds.         TD         Pt.           Frank Tripucka         4         1277         662         85         7662         51         518           Steve Tensi         4         810         348         455         523         38         430           Mickey Slaughter         4         583         291         37         3617         22         522           John McCommick         5         537         207         33         2314         16         513           Best interception avoidance (100 or more passus)043         Don Breaux, 1963         Best interception avoidance         100         Avg.           Lionel Taylor         7         543         6875         50         12.66           Al Denson         7         250         4132         32         16.30           Bob Scarpitto         7         154         2002         26         17.00           Gene Probola         3         100         1419         4         14.19           Jim Fraser         3         200         45.2         805         542         12.6           Bob Scarpitto         3 <t< td=""><td>biny Joe</td><td>-</td><td>10</td><td>· ·</td><td></td><td></td></t<>   | biny Joe   | -              | 10                          | · ·                     |             |       |  |  |
| Frank Tripucka         4         1277         662         85         7662         51         518           Steve Tensi         4         100         348         45         5233         38         430           Mickey Slaughter         4         583         291         33         2771         13         225         522           John McCormick         2         334         107         23         2771         17         2652           Best interception avoidance (100 or more passes)  |  |                |                             |                         | -           |       |  |  |
| Steve Tensi         4         810         348         45         5253         38         430           Mickey Slaughter         4         583         291         37         3617         22         523           Jacky Lee         2         345         177         23         2314         16         513           Best interception avoidance (100 or more passes)—.043         Don Breaux, 1963         Best average gain per attempt—7.9.5—Don Breaux, 1963         Best average gain per attempt—7.9.5—Don Breaux, 1963           Best average gain per attempt—7.9.5—Don Breaux, 1963         Best average gain per attempt—7.9.5         Don Breaux, 1963           Best average gain per attempt—7.9.5—Don Breaux, 1963         Best average gain per attempt—7.9.5         Don Breaux, 1963           Best average gain per attempt —7.9.5—0 Breaux, 1963         Best average gain per attempt —7.9.5         Don Stone         12.66           Al Denson         7         543         6475         50         12.66           Al Denson         7         154         2602         26         17.00           Gene Probols         3         100         1419         4         44.84           Bill Van Heusen         3         200         45.2         806           Goase Gonsoulin         7   |  |                |                             |                         |             |       |  |  |
| Mickey Slaughter         4         583         291         37         3617         22         5522           John McCormick         5         537         207         33         2314         16         .513           Best interception aveidance (100 or more passe)—.043         Don Breaux, 1963         Best average gain per completion—17.09—Marilin Briscoe, 1968         Pass         Pass         RECEIVING           Player         Yr.         Ne.         Yds.         TD         Avg.           Lionel Taylor         7         250         4132         32         16.53           Bob Scarpitro         7         250         4132         32         16.53           Bob Scarpitro         7         250         4132         32         16.53           Bob Scarpitro         3         100         1419         4         14.19           Don Stone         4         84         813         7         9.68           Player         Yrs.         Ne.         Yds.         Avg.           Jim Fraser         3         200         43.0         3         200         43.0           Unit State         3         10         176         17.6         3         200  |  |                |                             |                         |             |       |  |  |
| John McCormick         5         537         207         33         2791         17         385           Jacky Lee         2         345         177         23         2314         16         513           Best interception avoidance (100 or more passes) — 043 — 000 Breaux, 1963         Best average gain per attempt—7.85 — Don Breaux, 1963         Best average gain per completion - 17.09         Marine Briscoe, 1968           Player Yrs. No. Yds. TD Avg.           Lionel Taylor         7         543         6875         50         12.66           Bob Scarpitto         7         154         2602         26         17.00           Gene Prebols         3         100         1419         4         14.19           Dan Stone         4         84         813         7         9.68           PUNTING (100 or more punts)           PLayer         Yrs.         Ne.         Avg.           Jim Fraser         3         200         43.0         3.0           Jane Fraser         Yrs.         Ne.         Yds.         Avg.           Jim Fraser         3         200         43.0         3.0           Jim Fraser         Ne.         Yds.  |  |                |                             |                         |             |       |  |  |
| Jacky Lee 2 2 345 177 23 23 2314 16 3.513<br>Best interception avoidance [100 or more passes]042Don Breaux, 1963<br>Best average gain per attempt-7.85Don Breaux, 1963<br>Best average gain per completion17.09Mark Briscoe, 1968<br>Player Yrs. No. Yds. TD Avg.<br>Lionel Taylor 7 543 6875 50 12.66<br>Al Denson 7 250 4132 32 16.53<br>Bob Scarpitto 7 250 4132 32 16.53<br>Bob Scarpitto 3 100 1419 4 14.19<br>Don Stone 4 84 813 7 9.68<br>PUNTING (100 or more punts)<br>Player Yrs. No. Avg.<br>Jim Fraser 3 202 45.2<br>Bob Scarpitto 3 2448 44.4<br>Bill Van Heusen 3 200 43.0<br>PASS INTERCEPTIONS<br>Player Yrs. No. Yds. Avg.<br>Jim Fraser 2 10 102 10.2<br>PUNT RETURNS<br>Player Yrs. No. Yds. Avg.<br>Goose Gonsoulin 7 43 542 12.6<br>Willie Brown 4 15 195 13.0<br>Jim McMillin 3 10 176 17.6<br>Goldie Sellers 2 10 102 10.2<br>PUNT RETURNS<br>Player Yrs. No. Yds. Avg.<br>Goose Gonsoulin 7 43 542 10.6<br>Willie Brown 4 15 195 13.0<br>Jim McMillin 3 10 176 17.6<br>Goldie Sellers 2 10 102 10.2<br>EVENT RETURNS<br>Player Yrs. No. Yds. Avg.<br>Floyd Little 4 68 788 11.59<br>Bill Thompson 2 23 23 263 10.43<br>Odell Barry 2 33 357 10.26<br>Charlie Mitchell 5 24 21 0.46<br>Charles Greer 3 24 212 8.83<br>Odell Barry 2 77 701 26.00<br>Abner Haynes 2 43 1130 26.28<br>Floyd Little 4 70 1798 25.68<br>Odell Barry 2 74 1856 25.08<br>Charle Mingo 5 11 117-123 72-118 300<br>Abner Haynes 2 74 1856 25.08<br>Odell Barry 2 74 1856 25.08<br>Odell Barry 2 74 1856 25.08   | John McCormick   | 5 537          |                             |                         | 1 17        | .385  |  |  |
| Best average gain per completion—17.0v—Martin Briscoe, 1908           PASS RECEIVING           Player         Yrs.         No.         Yds.         TD         Avg.           Lionel Taylor         7         543         6875         50         12.65           AD penson         7         250         4132         32         16.53           Bob Scarpitro         7         154         2602         26         17.00           Gene Prebola         3         202         45.2         805         Scarpitro         7         9.68           PUNTING (100 or more punts)           PLayer         Yrs.         Ne.         Avg.           Jim Fraser         3         200         43.0         43.0           PASS INTERCEPTIONS           Player         Yrs.         No.         Yds.         Avg.           Goase Gonsoulin         7         43         542         12.60           Willie Brown         4         15         195         13.0           Jim McMillin         3         10         176         17.6         Golde Sellers         2         10         102         10.2         10.2  | Jacky Lee  | 2 345          | 177                         | 23 231                  |             |       |  |  |
| Best average gain per completion—17.0v—Martin Briscoe, 1908           PASS RECEIVING           Player         Yrs.         No.         Yds.         TD         Avg.           Lionel Taylor         7         543         6875         50         12.65           AD penson         7         250         4132         32         16.53           Bob Scarpitro         7         154         2602         26         17.00           Gene Prebola         3         202         45.2         805         Scarpitro         7         9.68           PUNTING (100 or more punts)           PLayer         Yrs.         Ne.         Avg.           Jim Fraser         3         200         43.0         43.0           PASS INTERCEPTIONS           Player         Yrs.         No.         Yds.         Avg.           Goase Gonsoulin         7         43         542         12.60           Willie Brown         4         15         195         13.0           Jim McMillin         3         10         176         17.6         Golde Sellers         2         10         102         10.2         10.2  | Best interception av   | er attempt 7.1 | r more passe<br>35—Don Brea | s)—.043—Don<br>ux. 1963 | Breaux, 190 | 53    |  |  |
| Player         Yrs.         No.         Yds.         TD         Avg.           Lionel Taylor         7         543         6875         50         12.66           Al Denson         7         250         4132         32         16.53           Bob Scarpito         7         154         26002         26         17.00           Gene Prebole         3         100         1419         4         14.19           Don Stone         4         84         813         7         9.66           PUNTING (100 or more punts)           Player         Yrs.         Ne.         Avg.           Jim Fraser         3         200         43.0           Player         Yrs.         Ne.         Yds.         Avg.           Jim McMillin         3         10         176         17.6           Goose Gonsoulin         Yrs.         Ne.         Yds.         Avg.           Willie Brown         4         15         195         13.0           Jim McMillin         3         10         126         17.6           Goots Gensoulin         Yis.         Ne.         Yds.         Avg.           Bill T  | Best average gain p  | er completion- | -17.09-Mar                  | lin Briscoe, 19         | 68          |       |  |  |
| Lionel Taylor         7         543         6875         50         12.66           Al Denson         7         250         4132         32         16.53           Bob Scarpito         7         154         2602         26         17.00           Gene Prebols         3         100         1419         4         14.19           Don Stone         4         84         813         7         9.68           PUNTING (100 or more punts)           Player         Yrs.         Ne.         Avg.           Jim Fraser         3         200         43.0           Bill Van Heusen           3         200           PLAYER           Yrs.         Ne.         Yds.         Avg.           Goose Gensoulin         7         43         542         12.6           Willie Brown         4         15         195         13.0           Jim McMillin         3         10         172         10.2           Jun 10         102         10.2           Bill Thompson         2         2         23         263         11.43 <th cols<="" td=""><td></td><td>PAS</td><td>S RECEIVIN</td><td>IG</td><td></td><td></td></th>   | <td></td> <td>PAS</td> <td>S RECEIVIN</td> <td>IG</td> <td></td> <td></td> |                | PAS                         | S RECEIVIN              | IG          |       |  |  |
| Lionel Taylor<br>Al Denson<br>Provide the second | Player   | Yrs.           | No.                         | Yds.                    | TD          | Avg.  |  |  |
| Bob Scarpitto<br>Gene Prebols         7         154<br>3         2602<br>100         26<br>1419         17.00<br>4         17.00<br>1419         7         9.68           PUNTING (100 or more punts)         Punting (100 or more punts)         No.         Avg.<br>45.2           Player         Yrs.         No.         Avg.<br>45.2           Jim Fraser<br>Bob Scarpitto<br>Bob Scarpitto         3         202         45.2           Bill Van Heusen         3         200         43.0           PLAYER Yrs. No.         Yds.         Avg.<br>43.0           PLayer         Yrs.         No.         Yds.         Avg.<br>43.0           PLAYER Yrs.         No.         Yds.         Avg.<br>43.0           PLONT RETURNS           PUNT RETURNS           Player         Yrs.         No.         Yds.         Avg.<br>10.2           Floyd Little<br>Goldie Sellers         2         23         263         11.43           DUNT RETURNS           Player         Yrs.         No.         Yds.         Avg.<br>10.85           Add S21         10.05           Add S21         10.05           Add S21         10.05 <th <="" colspan="2" td=""><td>Lionel Taylor</td><td>7</td><td></td><td></td><td></td><td></td></th>   | <td>Lionel Taylor</td> <td>7</td> <td></td> <td></td> <td></td> <td></td>  |                | Lionel Taylor               | 7                       |             |       |  |  |
| Gene Prébols         3         100         1419         4         14.19           Don Stone         4         84         813         7         9.68           PUNTING (100 or more punts)           Player         Yrs.         No.         Avg.           Jim Fraser         3         202         45.2           Bob Scarpitto         3         200         43.0           PASS INTERCEPTIONS           PASS INTERCEPTIONS           Player         Yrs.         No.         Yds.         Avg.           Goose Gonsoulin         7         43         542         12.6           Willie Brown         4         15         195         13.0           JIm McMillin         3         10         176         17.6           Goldie Sellers         2         10         102         10.2           Player         Yrs.         No.         Yds.         Avg.           Bill Thompson         2         48         521         10.85           Al Frazier         2         23         263         11.43           Goose Groese Groese Groese Groese Groese Groese Groese Groese <t< td=""><td></td><td>7</td><td></td><td></td><td></td><td></td></t<>   |  | 7              |                             |                         |             |       |  |  |
| Don Stone         4         84         813         7         9.68           PUNTING (100 or more punts)           Player         Yrs.         Ne.         Avg.           Jim Fraser         3         202         45.2           Bob Scarpitro         3         200         43.0           Player         Yrs.         Ne.         Yds.         Avg.           Goose Gonsoulin         7         43         542         12.6           Wille Brown         4         15         195         13.0           Jim McMillin         3         10         176         17.6           Goldie Sellers         2         10         102         10.2           Player         Yrs.         No.         Yds.         Avg.           Bill Thompson         2         48         521         10.85           Al Frazier         2         23         263         11.43           Odell Barry         2         2         3         357         10.82           Charles Greer         3         24         251         10.46           Charles Greer         3         24         212         833           Bill Thompson   | Bob Scarpitto  | 7              |                             |                         |             |       |  |  |
| PUNTING (100 or more punts)           Player         Yrs.         Ne.         Avg.           Jim Fraser         3         202         45.2           Bob Scarplito         3         200         43.0           Bill Van Heusen         3         200         43.0           PASS INTERCEPTIONS           Player         Yrs.         Ne.         Yds.         Avg.           Goose Gonsoulin         7         43         542         12.6           Willie Brown         15         195         13.0           Jim McMillin         3         10         176         17.6           Goose Gonsoulin         7         43         542         10.2           Dim McMillin         3         10         176         17.6           Goldie Sellers         2         10         102         10.2           Bill Thompson         2         48         521         10.85           Alf Frazier         2         23         3557         10.82           Odell Barry         2         23         3557         10.22           Bill Thompson         2         27         701         26.00           Ab   |  |                |                             |                         | 7           |       |  |  |
| Player         Yrs.         No.         Avg.           Jim Fraser         3         202         45.2           Bob Scarpitto         3         200         43.0           PASS INTERCEPTIONS           PASS INTERCEPTIONS           Player         Yrs.         No.         Yds.         Avg.           Goose Gonsoulin         7         43         542         12.6           Willie Brown         4         15         195         13.0           Jim McMillin         3         10         176         17.6           Goote Sellers         2         10         102         10.2           PUNT RETURNS           Player         Yrs.         No.         Yds.         Avg.           Bill Thompson         2         48         521         10.85           Al Frazier         2         23         3557         10.82           Odell Barry         2         23         24         212         8.83           Bill Thompson         2         27         701         26.028           Charles Greer         Yrs.         No.         Yds.         Avg.           Bill Thompson   |  |                |                             |                         |             |       |  |  |
| Jim Fraser<br>Bob Scarpitto         3<br>3<br>3<br>200         202<br>44.4<br>44.4<br>43.0           Player         Yrs.         No.         Yds.         Avg.           Goose Gonsoulin         7<br>4<br>3<br>10         43<br>15<br>195<br>13.0         542<br>12.6         12.6           Willie Brown         4<br>15<br>10         10<br>102         10.2         10.2           Player         Yrs.         No.         Yds.         Avg.           Goose Gonsoulin         7<br>4<br>3         43<br>10         176<br>17.6         13.0           Jim McMillin<br>Goldie Sellers         2<br>2         10         102         10.2           Player         Yrs.         No.         Yds.         Avg.           Floyd Little         A         521         10.85           Al Frazier         2         23<br>3         357         10.82           Charles Greer         3         24         212         8.83           Odell Barry         2         43         1130         26.28           Floyd Little         4         70         1798         25.68           Odell Barry         2         43         1130         26.28           Floyd Little         4         70         1798         25.68           Odell Bar   |  | PUNTING        |                             | and the state of the    |             |       |  |  |
| Bob Scarpitto<br>Bill Van Heusen         3<br>3         248<br>200         44.4<br>43.0           PASS INTERCEPTIONS         PASS INTERCEPTIONS           Player         Yrs.         No.         Yds.         Avg.           Goose Gonsoulin         7         43         542         12.6           Willie Brown         4         15         195         13.0           Jim McMillin         3         10         176         17.6           Goldie Sellers         2         10         102         10.2           Player         Yrs.         No.         Yds.         Avg.           Floyd Little         4         68         788         11.59           Bill Thompson         2         48         521         10.85           Al Frazier         2         233         357         10.82           Odell Barry         2         33         244         212         883           Odell Barry         2         2         3         1300         26.02           Bill Thompson         2         2         7         701         26.00           Auger         Yrs.         No.         Yds.         Avg.           Bill Thompson         <  |  |                |                             |                         |             |       |  |  |
| Bill Van Heusen         3         200         43.0           Player         Yrs.         No.         Yds.         Avg.           Goose Gonsoulin         7         43         542         12.6           Willie Brown         4         15         195         13.0           Jim McMillin         3         10         176         17.6           Goldie Sellers         2         10         102         10.2           PUNT RETURNS           Player         Yrs.         No.         Yds.         Avg.           Floyd Little         4         68         788         11.59           Bill Thompson         2         48         521         10.85           Al Frazier         2         23         263         11.43           Odell Barry         2         33         357         10.82           Charlie Mitchell         5         24         251         10.46           Charles Greer         3         2.4         212         8.83           KICKOFF RETURNS           Player         Yrs.         No.         Yds.         Avg.           Bill Thompson  |  |                |                             |                         |             | 45.2  |  |  |
| PASS INTERCEPTIONS           Player         Yrs.         No.         Yds.         Avg.           Goose Gonsoulin         7         43         542         12.6           Willie Brown         4         15         195         13.0           Jim McMillin         3         10         176         17.6           Gooldie Sellera         2         10         102         10.2           PUNT RETURNS         PUNT RETURNS         Punt         Avg.           Floyd Little         6         788         11.59           Bill Thompson         2         48         521         10.85           Al Frazier         2         23         263         11.43           Odell Barry         2         33         357         10.82           Charlie Mitchell         5         24         251         10.46           Charles Greer         3         24         212         8.83           Bill Thompson         2         27         701         26.00           Abort Haynes         2         47         1150         26.28           Floyd Little         4         70         1798         25.68           Odell Barry<  |  |                |                             |                         |             | 44.4  |  |  |
| Player         Yrs.         No.         Yds.         Avg.           Goose Gonsoulin         7         43         542         12.6           Willie Brown         4         15         195         13.0           Jim McMillin         3         10         176         17.6           Goldie Sellers         2         10         102         10.2           Punt Returns         Punt         Yrs.         No.         Yds.         Avg.           Floyd Little         4         68         788         11.59           Bill Thompson         2         48         521         10.85           Al Frazier         2         23         263         11.43           Odell Barry         2         33         357         10.82           Charlie Mitchell         5         24         251         10.46           Charlie Mitchell         5         24         212         833           Bill Thompson         2         27         701         26.00           Abner Haynes         2         43         1130         26.28           Godell Barry         2         74         1856         25.08           Odell Barry   | bill van neusen  |                | 5                           | 200                     |             | 40.0  |  |  |
| Goose Gonsoulin<br>Willie Brown<br>Jim McMillin<br>Goldie Sellers         7         43         542         12.6           Willie Brown<br>Jim McMillin<br>Goldie Sellers         10         176         17.6           Goldie Sellers         2         10         102         10.2           PUNT RETURNS           Player         Yrs.         No.         Yds.         Avg.           Floyd Little         4         68         788         11.59           Bill Thompson         2         48         521         10.85           Al Frazier         2         33         357         10.82           Charlie Mitchell         5         24         251         10.46           Charles Greer         3         24         212         8.83           KICKOFF RETURNS           Player         Yrs.         No.         Yds.         Avg.           Bill Thompson         2         27         701         26.00           Abmer Haynes         2         43         1130         226.28           Odell Barry         2         74         1856         25.08           Odell Barry         2         74         1856         25.08      <  |  |                |                             |                         |             |       |  |  |
| Willie Brown<br>Jim McMillin         4         15         195         13.0           Jim McMillin         3         10         176         17.6           Goldie Sellers         2         10         102         10.2           PUNT RETURNS         Punt         Yrs.         No.         Yds.         Avg.           Floyd Little         4         68         788         11.59           Bill Thompson         2         48         521         10.85           Al Frazier         2         23         263         11.43           Odell Barry         2         33         357         10.82           Charles Greer         3         24         251         10.46           Charles Greer         3         24         212         833           Bill Thompson         2         27         701         26.00           Abner Haynes         2         43         1130         26.28           Floyd Little         4         70         1778         25.68           Odell Barry         2         74         1856         25.08           Odell Barry         2         74         1856         25.08           Odel  | Player   |                |                             |                         | 2011        |       |  |  |
| Jim McMillin         3         10         176         17.6           Goldie Sellers         2         10         102         10.2           PUNT RETURNS         PUNT RETURNS         Player         Yrs.         No.         Yds.         Avg.           Floyd Little         4         68         788         11.59           Bill Thompson         2         48         521         10.85           Al Frazier         2         23         263         11.43           Odell Barry         2         33         357         10.82           Charlie Mitchell         5         24         221         8.83           KICKOFF RETURNS         Me.         Yds.         Avg.           Bill Thompson         2         27         701         26.00           Abner Haynes         2         43         1130         26.28           Floyd Little         4         70         1798         25.68           Odell Barry         2         74         1856         25.08           Bill Thompson         2         74         1856         25.08           Odell Barry         2         74         1856         25.08  |  |                |                             |                         |             |       |  |  |
| Goldie Sellers         2         10         102         10.2           PUNT RETURNS           Player         Yrs.         No.         Yds.         Avg.           Floyd Little         4         68         788         11.59           Bill Thompson         2         48         521         10.85           Al Frazier         2         23         263         11.43           Odell Barry         2         33         357         10.82           Charlie Mitchell         5         24         251         10.46           Charles Greer         3         24         212         8.83           KICKOFF RETURNS           Player         Yrs.         No.         Yds.         Avg.           Bill Thompson         2         27         701         26.00           Abmer Haynes         2         43         1130         26.28           Floyd Little         4         70         1798         25.68           Odell Barry         2         74         1856         25.08           Green Mingo         5         11         117-123         72-118         399 <th colspane<="" t<="" td=""><td></td><td></td><td></td><td></td><td></td><td></td></th>  | <td></td> <td></td> <td></td> <td></td> <td></td> <td></td>                |                |                             |                         |             |       |  |  |
| Player         Yrs.         No.         Yds.         Avg.           Floyd Little         4         68         788         11.59           Bill Thompson         2         48         521         10.85           Al Frazier         2         23         263         11.43           Odell Barry         2         33         357         10.82           Charlie Mitchell         5         24         221         8.83           KICKOFF RETURNS         KICKOFF RETURNS         Avg.         Bill Thompson         2         27         701         26.08           Abner Haynes         2         43         1130         26.28         26.28           Floyd Little         4         70         1798         25.68           Odell Barry         2         74         1856         25.08           SCORING         SCORING         Scories         Scories           Player         Yrs.         TD         PAT         FG         Total           Gene Mingo         5         11         117-123         72-118         399           Lionel Taylor         7         50         0         0         300           Al Denson   |  | 2              |                             |                         |             |       |  |  |
| Player         Yrs.         No.         Yds.         Avg.           Floyd Little         4         68         788         11.59           Bill Thompson         2         48         521         10.85           Al Frazier         2         23         263         11.43           Odell Barry         2         33         357         10.82           Charlie Mitchell         5         24         221         8.83           KICKOFF RETURNS         KICKOFF RETURNS         Avg.         Bill Thompson         2         27         701         26.08           Abner Haynes         2         43         1130         26.28         26.28           Floyd Little         4         70         1798         25.68           Odell Barry         2         74         1856         25.08           SCORING         SCORING         Scories         Scories           Player         Yrs.         TD         PAT         FG         Total           Gene Mingo         5         11         117-123         72-118         399           Lionel Taylor         7         50         0         0         300           Al Denson   |  |                |                             |                         |             |       |  |  |
| Floyd Little         4         68         788         11.59           Bill Thompson         2         48         521         10.85           Al Frazier         2         23         263         11.43           Odell Barry         2         33         357         10.82           Charlie Mitchell         5         24         251         10.46           Charles Greer         3         24         212         8.83           KICKOFF RETURNS           Player         Yrs.         No.         Yds.         Avg.           Bill Thompson         2         27         701         26.00           Abner Haynes         2         43         1130         26.02           Floyd Little         4         70         1798         25.68           Odell Barry         2         74         1856         25.08           SCORING           Player         Yrs.         TD         PAT         FG         Total           Gene Mingo         5         11         117-123         72-118         399           Lionel Taylor         7         50         0         0         300   |  |                |                             |                         |             |       |  |  |
| Bill Thompson         2         48         521         10.85           AI Frazier         2         23         263         11.43           Odell Barry         2         33         357         10.82           Charlie Mitchell         5         24         251         10.46           Charles Greer         3         24         212         8.83           KICKOFF RETURNS           Player         Yrs.         No.         Yds.         Avg.           Bill Thompson         2         27         701         26.00           Abner Haynes         2         43         1130         26.28           Floyd Little         4         70         1798         25.68           Odell Barry         2         74         1856         25.08           SCORING           Player         Yrs.         TD         PAT         FG         Total           Gene Mingo         5         11         117-123         72-118         399           Lionel Taylor         7         50         0         0         300           Al Denson         7         32         0         0         192  | A SAME STATISTICS AND                  |                |                             |                         |             |       |  |  |
| Charles Greer         3         24         212         8.83           KICKOFF RETURNS           Player         Yrs.         No.         Yds.         Avg.           Bill Thompson         2         27         701         26.00           Abner Haynes         2         43         1130         26.28           Floyd Little         4         70         1798         25.68           Odell Barry         2         74         1856         25.08           SCORING           Player         Yrs.         TD         PAT         FG         Total           Gene Mingo         5         11         117-123         72-118         399           Lionel Taylor         7         50         0         0         300           Al Denson         7         32         0         192           Bob Scarpito         5         25         1 (pass)         0         152   |  |                |                             |                         |             |       |  |  |
| Charles Greer         3         24         212         8.83           KICKOFF RETURNS           Player         Yrs.         No.         Yds.         Avg.           Bill Thompson         2         27         701         26.00           Abner Haynes         2         43         1130         26.28           Floyd Little         4         70         1798         25.68           Odell Barry         2         74         1856         25.08           SCORING           Player         Yrs.         TD         PAT         FG         Total           Gene Mingo         5         11         117-123         72-118         399           Lionel Taylor         7         50         0         0         300           Al Denson         7         32         0         192           Bob Scarpito         5         25         1 (pass)         0         152   |  | 2              |                             |                         |             |       |  |  |
| Charles Greer         3         24         212         8.83           KICKOFF RETURNS           Player         Yrs.         No.         Yds.         Avg.           Bill Thompson         2         27         701         26.00           Abner Haynes         2         43         1130         26.28           Floyd Little         4         70         1798         25.68           Odell Barry         2         74         1856         25.08           SCORING           Player         Yrs.         TD         PAT         FG         Total           Gene Mingo         5         11         117-123         72-118         399           Lionel Taylor         7         50         0         0         300           Al Denson         7         32         0         192           Bob Scarpito         5         25         1 (pass)         0         152   |  | 2              |                             |                         |             |       |  |  |
| KICKOFF RETURNS           Player         Yrs.         No.         Yds.         Avg.           Bill Thompson         2         27         701         26.00           Abner Haynes         2         43         1130         26.28           Floyd Little         4         70         1798         25.68           Odell Barry         2         74         1856         25.08           SCORING           Player         Yrs.         TD         PAT         FG         Total           Gene Mingo         5         11         117-123         72-118         399           Lionel Taylor         7         50         0         0         300           Al Denson         7         32         0         0         192           Bob Scarpitro         5         25         1         (pass)         0         152  |  | 5              |                             |                         |             | 8.83  |  |  |
| Player         Yrs.         No.         Yds.         Avg.           Bill Thompson         2         27         701         26.00           Abner Haynes         2         43         1130         26.28           Floyd Little         4         70         1798         25.68           Odell Barry         2         74         1856         25.08           SCORING           Player         Yrs.         TD         PAT         FG         Total           Gene Mingo         5         11         117-123         72-118         399           Lionel Taylor         7         50         0         0         300           Al Denson         7         32         0         0         192           Bob Scarpitro         5         25         i (pass)         0         152  | charles Greek  | 5              | 2.4                         | -                       |             | 0.00  |  |  |
| Bill Thompson         2         27         701         26.00           Abner Haynes         2         43         1130         26.28           Floyd Little         4         70         1798         25.68           Odell Barry         2         74         1856         25.08           SCORING           Player         Yrs.         TD         PAT         FG         Total           Gene Mingo         5         11         117-123         72-118         399           Lionel Taylor         7         50         0         0         300           Al Denson         7         32         0         0         192           Bob Scarpitto         5         25         1         (pass)         0         152  |  |                | OFF RETU                    | RNS                     |             |       |  |  |
| Abner Haynes         2         43         1130         20.28           Floyd Little         4         70         1798         25.68           Odell Barry         2         74         1856         25.08           SCORING           Player         Yrs.         TD         PAT         FG         Total           Gene Mingo         5         11         117-123         72-118         399           Lionel Taylor         7         50         0         0         300           Al Denson         7         32         0         0         192           Bob Scarpitto         5         25         i (pass)         0         152   |  |                | No.                         |                         |             |       |  |  |
| Abner Haynes         2         43         1130         20.28           Floyd Little         4         70         1798         25.68           Odell Barry         2         74         1856         25.08           SCORING           Player         Yrs.         TD         PAT         FG         Total           Gene Mingo         5         11         117-123         72-118         399           Lionel Taylor         7         50         0         0         300           Al Denson         7         32         0         0         192           Bob Scarpitto         5         25         i (pass)         0         152   | Bill Thompson  | 2              |                             |                         |             |       |  |  |
| Odell Barry         2         74         1856         25.08           SCORING           Player         Yrs.         TD         PAT         FG         Total           Gene Mingo         5         11         117-123         72-118         399           Lionel Taylor         7         50         0         0         300           Al Denson         7         32         0         0         192           Bob Scarpitro         5         25         1         (pass)         0         152   | Abner Haynes   | 2              |                             |                         |             | 26.28 |  |  |
| SCORING           Player         Yrs.         TD         PAT         FG         Total           Gene Mingo         5         11         117-123         72-118         399           Lionel Taylor         7         50         0         0         300           Al Denson         7         32         0         192           Bob Scarpitto         5         25         1 (pass)         0         152   | Odell Barry  |                |                             |                         |             | 25.08 |  |  |
| Player         Yrs.         TD         PAT         FG         Total           Gene Mingo         5         11         117-123         72-118         399           Lionel Taylor         7         50         0         0         300           Al Denson         7         32         0         0         192           Bob Scarpitto         5         25         1 (pass)         0         152   |  |                | SCORING                     |                         |             |       |  |  |
| Gene Mingo         5         11         117-123         72-118         399           Lionel Taylor         7         50         0         0         300           Al Denson         7         32         0         0         192           Bob Scarpitto         5         25         1         (pass)         0         152   | Player   | Y              |                             | PAT                     | EG          | Total |  |  |
|  |  |                |                             |                         |             |       |  |  |
|  | Lionel Taylor  | 57             |                             |                         |             |       |  |  |
|  |  | 7              | 32                          | 0                       | 0           | 192   |  |  |
| Gary Kroner 3 0 57-58 29-56 144  | Bob Scarpitto  | 5              | 25                          | ) (pass)                |             | 152   |  |  |
|  | Gary Kroner  | 3              | 0                           | 57-58                   | 29-56       | 144   |  |  |

#### BRONCO INDIVIDUAL LEADERS - SINGLE SEASON

|   | то              | TAL OF         | FENSE       |                |              |         |               |
|---|-----------------|----------------|-------------|----------------|--------------|---------|---------------|
| Player  | Yea             | r              | Plays       |                | Yards        |         | Avg.          |
| Frank Tripucka                                  | 1960            |                | 515         |                | 3038         |         | 5.90          |
| Frank Tripucka                                  | 1962            |                | 442         |                | 2901         |         | 6.56          |
| Steve Tensi<br>Marlin Briscoe                   | 1967            |                | 349         |                | 1919<br>1897 |         | 5.50 7.16     |
| Jacky Lee                                       | 1964            |                | 308         |                | 1886         |         | 6.12          |
| Best average gain p                             | er play (125 d  | or more        | plays)-     | -7.53—Do       | n Breaux     | , 196   | 3             |
|   |                 | RUSHI          | NG          |                |              |         |               |
| Player  | Yea             | r              | Plays       |                | Yards        |         | Avg.          |
| Cookie Gilchrist                                | 1965            |                | 252         |                | 954          |         | 3.79          |
| Floyd Little<br>Floyd Little                    | 1970            |                | 209         |                | 901<br>729   |         | 4.30          |
| Billy Joe                                       | 1963            |                | 154         |                | 642          |         | 4.17          |
| Charlie Mitchell<br>Floyd Little                | 1964            |                | 174         |                | 590<br>584   |         | 3.39          |
| noja cino                                       |                 |                |             |                |              |         |               |
| Player  | Year            | PASSII<br>Att. | NG<br>Comp. | Int.           | Yds.         | TD      | Pct.          |
|   | 1960            | 478            | 248         | 34             | 3038         | 24      | .519          |
| Frank Tripucka<br>Frank Tripucka<br>Steve Tensi | 1962            | 440            | 240         | 22             | 2902         | 17      | .545          |
| Steve Tensi                                     | 1969            | 286            | 131         | 12             | 1990<br>1915 | 14      | .458          |
| Steve Tensi<br>Frank Tripucka                   | 1967<br>1961    | 325<br>344     | 131<br>167  | 17<br>21       | 1690         | 10      | .485          |
| Best interception av                            | oidance (50 o   | r more         | passes)-    | 042-Jo         | hn McCo      | ormick. | , 1963;       |
| Best average gain p<br>Highest average gai      | er attempt-/    | .85-D          | on Breau    | x, 1903.       |              |         |               |
| inglical arologo gai                            |                 |                | EIVING      |                |              |         |               |
| Player  | Year            | No.            | EIVING      | Yds.           | TD           |         | Avg.          |
| Lionel Taylor                                   | 1961            | 100            | 1           | 1178           | 4            |         | 11.78         |
| Lionel Taylor                                   | 1960            | 92             |             | 1235           | 12           |         | 13.42         |
| Lionel Taylor<br>Lionel Taylor                  | 1965<br>1963    | 85<br>78       |             | 1131<br>1104   | 10           |         | 13.31         |
| Lionel Taylor                                   | 1962            | 77             |             | 908            | 4            |         | 11.79         |
| Best average gain pe                            |                 |                | ore recept  | tions)—        |              |         |               |
| 21.10—во  | b Scarpitto, 19 | 103            |             |                |              |         |               |
|   |                 | PUNTI          | NG          |                |              |         |               |
| Player  |                 | Year<br>1963   |             | No.<br>78      |              |         | Avg.<br>46.09 |
| Jim Fraser<br>Bob Scarpitto                     |                 | 1966           |             | 76             |              |         | 45.79         |
| Bob Scarpitto                                   |                 | 1967           |             | 105            |              |         | 44.88         |
| Jim Fraser<br>Jim Fraser                        |                 | 1964           |             | 70<br>54       |              |         | 44.61         |
| Sim Huser                                       |                 |                |             |                |              |         |               |
| Player  | Year            | INT RE         | No.         | v              | ds.          |         | Avg.          |
| Floyd Little                                    | 1967            |                | 16          |                | 70           |         | 16.87         |
| Al Frazier                                      | 1961            |                | 18          | 2              | 31           |         | 12.83         |
| Odell Barry<br>Bill Thompson                    | 1964<br>1969    |                | 12 25       |                | 47<br>88     |         | 12.25         |
| on monpron                                      |                 |                | ETURNS      |                |              |         |               |
| Player  | Year            | NOFF R         | No.         |                | ds.          |         | Avg.          |
| Bill Thompson                                   | 1969            |                | 18          |                | 13           |         | 28.50         |
| Goldie Sellers                                  | 1966            |                | 19          | 5              | 40           |         | 28.42         |
| Al Frazier                                      | 1961<br>1967    |                | 18<br>35    |                | 04<br>42     |         | 28.00 26.94   |
| Floyd Little<br>Abner Haynes                    | 1965            |                | 34          |                | 01           |         | 26.50         |
|   | PASS            | INTER          | CEPTION     | NS             |              |         |               |
| Player  | Year            |                | No.         |                | ds.          |         | Avg.          |
| Goose Gonsoulin                                 | 1960            |                | 11          |                | 98           |         | 8.91          |
| Willie Brown                                    | 1964            |                | 9           |                | 40           |         | 15.56         |
| Goose Gonsoulin<br>Goose Gonsoulin              | 1964<br>1962    |                | 777         |                | 25<br>88     |         | 17.86 12.57   |
| Goldie Sellers                                  | 1967            |                | 7           |                | 78           |         | 11.14         |
|   |                 | SCOR           | NG          |                |              |         |               |
| Player  | Yea             | r              | TD          | PAT            | F            | G       | Total         |
| Gene Mingo                                      | 196             |                | 4           | 32-34          | 27           |         | 137           |
| Gene Mingo                                      | 196<br>196      |                | 6           | 33-36          |              | -28     | 123           |
| Gene Mingo<br>Bobby Howfield                    | 190             |                | 0           | 35-35<br>27-28 | 18           | -29     | 83<br>81      |
| Bobby Howfield<br>Lionel Taylor                 | 196             | 9              | 0           | 36-37          | 13           | -29     | 75            |
| Lionel Taylor                                   | 196             | 0              | 12          | 0              | 11           | 0       | 72            |

#### INDIVIDUAL RECORDS - SINGLE GAME

#### TOTAL OFFENSE

Most rushing and passing plays— 56—Mickey Slaughter, at Houston, 12/20/64 56—Frank Tripucka, at Buffalo, 9/15/62 Most yards gained-

447—Frank Tripucka, at Buffalo, 9/15/62 376—Frank Tripucka, vs. San Diego, 9/7/62

Best average gain per play [10 or more plays]— 11.68—Jacky Lee, at Kansas Ciry, 11/1/64 11.45—George Shaw, vs. Boston, 11/3/68 11.44—Steve Tensi, at Boston, 11/3/68

#### RUSHING

Most times carried ball— 32—Cookie Gilchrist, at Boston, 9/24/65 30—Floyd Little, at Boston, 11/3/68 Most yards gained-

166—Floyd Little, at Cincinnati, 10/19/69
 147—Floyd Little, at Boston, 11/3/68
 Best average gain per rush (8 or more rushes)—

11.00—Dave Rolle, vs. Oakland, 10/2/60 10.38—Billy Joe, at Boston, 10/18/63

Longest scoring run-

82—Gene Mingo, vs. Oakland, 10/5/62 80—Floyd Little at San Francisco, 10/25/70 68—Billy Joe, at Boston, 10/18/63 63—Bob Scarpitto, at San Diego, 10/30/66

Longest non-scoring run-68—Henry Bell, vs. Los Angeles, 10/16/60 51—Billy Joe, vs. New York, 11/15/64

#### FORWARD PASSING

Most passes attempted-56—Frank Tripucka, at Buffalo, 9/15/62 53—Mickey Slaughter, at Houston, 12/20/64 Most passes completed-34—Mickey Slaughter, at Houston, 12/20/64 30—Frank Tripucka, vs. Houston, 11/6/60 Most passes had intercepted— Sas na intercepted—
 George Herring, at Houston, 11/26/61
 Mickey Slaughter, Frank Tripucka (twice each), Pete Liske, at Buffalo, 9/28/69
 Al Pastrana at Kansas City, 12/6/70 5-Al Pastrana at Kansas City, 12/07/0 Most yards passing-447-Frank Tripucka, at Buffalo, 9/15/62 376-Frank Tripucka, vs. Bouston, 11/6/60 Best completion percentage-(10 or more passes)-.765-Pete Liske, vs. Cincinnati, 12/14/69 .733-Frank Tripucka, vs. Dallas, 10/8/61 .731-Steve Tensi, at San Diego, 11/23/69 Most touchdown passes-Most touchdown passes— 5—Frank Tripucka, vs. Buffalo, 10/28/62 4—Marlin Briscoe, vs. Buffalo, 11/24/68 4—Don Breaux, vs. Buffalo, 11/3/63 4—Frank Tripucka, vs. Boston, 10/23/60 Most consecutive games with TD pass— 9—Frank Tripucka, 1962 (span of 10 games, missed one game) 8—Steve Tensi, 1967 8—Frank Tripucka, 1960-61 Most consecutive completione— Most consecutive completions-11—Steve Tensi, at San Diego, 11/23/69 10—Frank Tripucka, vs. Dallas, 10/8/61 9—Frank Tripucka, at New York, 9/30/62 Longest scoring pass— 97—George Shaw—Jerry Tarr, at Boston, 9/21/62 96—Frank Tripucka—Al Frazier, at Buffalo, 9/15/62 90—John McCormick—Bob Scarpitto, vs. Houston, 10/17/65 Yu—John McLormick—bob Scarpino, vs. Housion, 10/17/22
 Longest non-scoring pass— 74—Pete Liske—Billy Van Heusen, at New Orleans, 11/22/70 71—Pete Liske—Frank Quayle, vs. Cincinnati, 12/14/69 67—Frank Tripucka—Bob Scarpino, at Oakland, 10/14/62 66—Jacky Lee—Wendell Hayes, at Oakland, 12/5/65

#### PASS RECEIVING

Most pass receptions— 13—Lionel Taylor, vs. Oakland, 11/29/64 12—Lionel Taylor, at Boston, 9/21/62

Most yards gained-

199—Lionel Taylor, vs. Buffalo, 11/27/60 172—Lionel Taylor, vs. Buffalo, 9/19/65 171—Lionel Taylor, at Los Angeles, 12/10/60

Most touchdown receptions-

3-Bob Scarpitto, at Buffalo, 12/18/66 3-Lionel Taylor, vs. Buffalo, 11/27/60

#### PUNTING

Most punts-12—Bob Scarpitto, at Oakland, 9/10/67 12—Billy Van Heusen, vs. Cincinnati, 10/6/68 Longest punt-75—Jim Fraser, at Oakland, 10/14/62 75—Jim Fraser, vs. Boston, 11/11/62 73—Bob Scarpitto, vs. Boston, 9/3/67 72—Bob Scarpitto, vs. San Diego, 10/22/67

#### PUNT RETURNS

Most punt returns-6—Floyd Little, at Kansas City, 12/6/70 6—Bill Thompson at San Diego, 11/8/70 6—Floyd Little, at Boston, 11/3/68 6—Al Frazier, vs. Buffalo, 11/19/61 Most yards, punt returns— 102—Floyd Little, at New York, 12/3/67 91—Bill Thompson, vs. Kansas City, 10/5/69 90—Floyd Little, at Houston, 11/17/68 Longest scoring punt return— 76—Gene Mingo, at Boston, 9/9/60 72—Floyd Little, at New York, 12/3/67 67—Floyd Little, at Houston, 11/17/68 Longest non-scoring punt return— 55—Al Frazier, vs. Boston, 12/3/61 54—Charlie Mitchell, at Buffalo, 9/20/64

#### KICKOFF RETURNS

Most kickoff returns 7—Odell Barry, at Kansas City, 11/1/64 5—Fifteen players Most yards, kickoff returns-Most yards, kickoff returns-165-Floyd Little, at Miami, 9/17/67 161-Odell Barry, vs. Boston, 10/4/64 161-Al Frazier, vs. Kansas City, 9/7/63 Longest scoring kickoff return— 100—Goldie Sellers, vs. Houston, 10/2/66 100—Nemiah Wilson, at Kansas City, 10/8/66

Longest non-scoring kickoff return— 89—Floyd Little, vs. Oakland, 11/10/68 77—Lew Scott, vs. Kansas City, 10/23/66

#### FUMBLE RETURNS

Longest scoring fumble returns— 69—Bud McFadin, vs. New York, 11/22/62 48—Ed Cooke, at Kansas City, 11/1/64

#### PASS INTERCEPTIONS

Most passes intercepted-4-Willie Brown, vs. New York, 11/15/64 4-Goose Gonsoulin, at Buffalo, 9/18/60 4—Goose Gonsoulin, at Buttalo, 9/18/60
 Most yards, interceptions returned— 91—Willie Brown, vs. New York, 11/15/64 70—Nemiah Wilson, vs. Kansas City, 12/17/67 70—Leroy Moore, at Boston, 11/20/64
 Longest scoring interception return— 70—Nemiah Wilson, vs. Kansas City, 12/17/67 65—Nemiah Wilson, vs. San Diego, 11/7/65 Longest non-scoring interception return— 70—Leroy Moore, at Boston, 11/20/64 65—Buddy Alliston, at Buffalo, 9/18/60

#### SCORING

Most touchdowns scored-Most field goals attempted-7—Gene Mingo, vs. San Diego, 10/6/63 Most field goals made— -Gene Mingo, vs. San Diego, 10/6/63 5-Gene Mingo, vs. San Diego, 12/13/70 53-Bobby Howfield, vs. San Diego, 12/13/70 53-Gene Mingo, vs. San Diego, 9/7/62 52-Gene Mingo, vs. Oakland, 11/28/63 51-Bobby Howfield, vs. Cincinnati, 12/14/69 Most points scored 21—Gene Mingo, at Los Angeles, 12/10/60 20—Bob Scarpitto, at Buffalo, 12/18/66 20—Gene Mingo, vs. San Diego, 10/6/63

Best percentage kicking conversions— 1.000—Gene Mingo, 1963 (35 of 35) 1.000—Gary Kroner, 1965 (32 of 32) 1.000—Bobby Howfield, 1968 (30 of 30) 1.000—Gary Kroner, 1966 (20 of 20) Best field goal percentage-.692-Gene Mingo, 1962 (27 of 39)

#### TEAM RECORDS - SINGLE GAME

#### SCORING

Most points scored— 50—Vs. San Diego, 10/6/63 45—Vs. New York, 11/22/62 Largest margin of victory— 37—Vs. Oakland, 10/5/62 (44-7) 28—Vs. Boston, 9/14/69 (35-7) 25—Vs. New Orleans, 11/22/70 (31-6) 22— at New York, 9/30/62 (32-10) Most points, one half-33—Vs. San Diego, 10/6/63 32—Vs. New York, 11/22/62 Most points, one quarter-26—At New York, 12/3/67 24—Vs. San Diego, 10/6/63 24—Vs. Buffalo, 11/27/60

#### TOTAL OFFENSE

Most total plays-84-Vs. Boston, 12/3/61

Most yards, total offense-505—Vs. San Diego, 9/7/62 492—Vs. Houston, 11/6/60

Highest average gain per play-8.56-Vs. San Diego, 9/7/62

#### **RUSHING OFFENSE**

Most rushes-49-At Boston, 9/24/65 47-At Boston, 11/3/68

Most yards rushing— 272—At Cincinnati, 10/19/69 238—At Boston, 11/3/68 220—At Boston, 9/24/65

Best average gain per rush-6.68-Vs. Dallas, 10/30/60

#### FORWARD PASSING OFFENSE

Most passes attempted-56-At Buffalo, 9/15/62 56-At Boston, 9/21/62 Most passes completed-35-At Houston, 12/20/64 31-Vs. Houston, 11/6/60 Most passes had intercepted— 8—At Houston, 12/2/62 6—Vs. Buffalo, 11/19/61 6—At Houston, 11/26/61 Most yards passing-Most yards passing— 428—At Buffalo, 9/15/62 384—Vs. San Diego, 9/7/62 Best completion percentage (10 or more passes)— 765—Vs. Cincinnati, 12/14/69 (13 of 17) 722—At San Diego, 11/23/69 (26 of 36) Most touchdown passes-5---Vs. Buffalo, 10/28/62 4---Vs. Buffalo, 11/24/68 4---Vs. Boston, 10/23/60 4---Vs. Buffalo, 11/3/63 Most times Denver passers thrown for losses-11—Vs. Buffalo, 12/13/64 11—Vs. Oakland, 11/5/67 8—Vs. Boston, 10/4/64 Most yards lost attempting to pass-95-Vs. Oakland, 11/5/67 84-Vs. Buffalo, 12/13/64

#### FIRST DOWNS

Most first downs-28—Vs. San Diego, 9/7/62 27—At Kansas City, 12/8/63 Most first downs rushing-16-At Boston, 9/24/65 Most first downs passing-23-At Houston, 12/20/64 Most first downs penalties-6-Vs. Houston, 9/27/64

Most punts-12-Vs. Cincinnati, 10/6/68 Best punting average-(4 or more) 53.75-Vs. San Diego, 10/22/67

PUNT RETURNS Most yards, punt returns-126-At New York, 12/3/67

KICKOFF RETURNS Most yards, kickoff returns-295-Vs. Boston, 10/4/64 289-Vs. Kansas City, 9/7/63

FUMBLES

Most fumbles-6—At Boston, 11/6/66 6—Vs. Kansas City, 10/10/65 6—Vs. Los Angeles, 10/16/60 6—At Boston, 9/21/62

Most fumbles lost-5-At Boston, 11/6/66 PENALTIES

Most penalties, number-12-At Oakland, 11/9/69 Most vards penalized-130—Vs. New York, 11/22/62 123—At Oakland, 11/9/69 121—At New York, 12/3/67 Fewest yards penalized-0—Vs. Kansas City, 12/17/67 0—At Boston, 9/21/62 0—Vs. Buffalo, 11/27/60

POOREST OFFENSE RECORDS Fewest yards, total offense--5-At Oakland, 9/10/67 26-At Houston, 9/3/66

Fewest yards, rushing offense-20-At Dallas, 12/10/61

Fewest yards, passing offense--53-At Oakland, 9/10/67 -7-At Houston, 9/3/66 Fewest first downs-

0—At Houston, 9/3/66 3—At Oakland, 9/10/67

#### TEAM RECORDS — SINGLE GAME DEFENSE

TOTAL DEFENSE Fewest plays allowed-40-Vs. San Diego, 10/6/63 Fewest yards allowed-70-Vs. San Diego, 11/2/69 110-At Boston, 11/6/66 Lowest yield per play— 1.25—Vs. San Diego, 11/2/69 2.16—Vs. Kansas City, 10/4/70 RUSHING DEFENSE Fewest rushes allowed-11—At New York, 12/3/67 16—Vs. San Diego, 10/6/63 16—At New York, 9/30/62 Fewest yards allowed— 0—At Kansas City, 12/19/65 18—Vs. Pittsburgh, 9/27/70 Lowest yield per rush-0.00—At Kansas City, 12/19/65 0.64—Vs. Pittsburgh, 9/27/70 1.47—Vs. Cincinnati, 12/14/69 FORWARD PASSING DEFENSE Fewest attempts by opponents— 14—At Kansas City, 11/27/69 14—At Houston, 11/20/60 Fewest completions by opponents-5- Vs. Dallas, 10/8/61 6-Two teams Fewest yards passing allowed-Fewest yards passing allowed— 18—At Kansas City, 12/6/70 33—Vs. Kansas City, 10/4/70 Lowest percentage of opponents' passes completed— .286—Vs. Buffalo, 12/13/64 (6 of 21) .289—Vs. New York, 11/15/64 (11 of 38) Most opponents' passes intercepted 6—Vs. Boston, 9/3/67 6—At Houston, 11/14/65 6—Vs. New York, 11/15/64 6-At Buffalo, 9/18/60

Most yards interceptions returned— 133—At Buffalo, 9/18/60 117—Vs. Oakland, 10/5/62 Most times opponent passers thrown for losses— 10—At Cincinnati, 10/19/69 9—Vs. Buffalo, 11/19/61 Most yards lost by opponents attempting to pass— 95—Vs. New York, 11/15/64 76—Vs. Kansas City, 10/4/70

#### FIRST DOWNS

Fewest first downs allowed— 6—Vs. Oakland, 11/20/66 8—At Buffalo, 9/20/70 8—At Kansas City, 12/6/70

#### FUMBLES

Most opponents fumbles— 7--Vs. Buffalo, 12/13/64 6-At Boston, 11/6/66 Most opponents fumbles recovered by Denver— 5--At Boston, 11/6/66 5--Vs. Buffalo, 12/13/64 5---Vs. Buffalo, 12/13/64 5---At Oakland, 10/14/62

#### PENALTIES

Most yards opponents penalized— 140—At Houston, 10/26/69 124—Vs. New York, 9/21/69 Fewest Yards opponents penalized— 5—At Houston, 9/3/66 5—Vs. Boston, 11/1/62 6—Vs. San Diego, 12/1/68

#### SCORING

Fewest points allowed-0—Vs. San Diego, 11/2/69 6—At Oakland, 10/14/62 6—At New Orleans, 11/22/70

#### **OPPONENTS TEAM RECORDS**

#### SCORING

Most points scored-59—Kansas City, 9/7/63 58—At San Diego, 12/22/63

#### TOTAL OFFENSE

Most total plays-85-At Oakland, 12/17/60 Most yards, total offense-634-At Oakland, 10/25/64 Best average gain per play-10.30-San Diego, 10/6/63

#### **RUSHING OFFENSE**

Most rushes-50-Dallas, 10/8/61 Most yards rushing-380—Kansas City, 10/23/66 272—At San Diego, 10/18/64 271—At Dallas, 11/13/60 Best average gain per rush-9.27-Kansas City, 10/23/66

#### FORWARD PASSING OFFENSE

ARD PASSING OFFENSE Most passes attempted— 62—At New York, 12/3/67 56—Houston, 10/17/65 S2—Buffalo, 9/19/65 Most passes completed— 25—At Oakland, 10/25/64 24—Houston, 11/16/69 Most passes had intercepted— 6—Boston, 9/3/67 6-Boston, 9/3/67 6-At Houston, 11/14/65 6-New York, 11/15/64 6-At Buffalo, 9/18/60 Most yards passing— 427—At Oakland, 10/25/64 399—New York, 9/24/67 Best completion percentage-.739-At Kansas City, 9/22/68 731-At San Diego, 10/30/66 Most touchdown passes— 6—At Kansas City, 11/1/64 5—Nine teams

#### FIRST DOWNS

Most first downs-29-At Oakland, 10/25/64 29-At Oakland, 12/17/60

Most first downs rushing— 16—Houston, 11/12/67 15—At San Diego, 11/23/69

Most first downs passing-21—San Diego, 12/1/68 19—Three teams

Most first downs penalties-6-Miami, 12/4/66 6-At Oakland, 11/9/69

#### PUNT RETURNS

Most yards punt returns-143—At Oakland, 9/10/67 142—At New York, 9/24/61

**KICKOFF RETURNS** 

Most yards kickoff returns-238-At Kansas City, 10/8/66

#### FUMBLES

Most fumbles— 7—Buffalo, 12/13/64 6—At Boston, 11/6/66 Most fumbles lost-5-At Boston, 11/6/66 5-At Oakland, 10/14/62 5-Buffalo, 12/13/64

#### **OPPONENTS INDIVIDUAL — SINGLE GAME**

#### TOTAL OFFENSE

Most total plays-60—Joe Namath, at New York, 12/3/67 54—George Blanda, Houston, 10/17/65 53—Jack Kemp, Buffalo, 9/19/65 Most yards gained-

448—Len Dawson, at Kansas City, 11/1/64 419—Cotton Davidson, at Oakland, 10/25/64

Best average gain per play (10 or more plays)— 21.62—Jacky Lee, at Houston, 11/20/60 18.53—Len Dawson, Kansas City, 9/7/63

#### **RUSHING OFFENSE**

Most rushes-27-Abner Haynes, Dallas, 10/30/60 Most yards rushing-

183—Paul Lowe, at San Diego, 12/22/63 169—Mike Garrett, Kansas City, 12/17/67 Best average gain per rush (8 or more rushes)-

12.50—Abner Haynes, at Miami, 9/17/67 11.58—Ed Podolak, at Kansas City, 12/6/70 11.00—Dick Post, at San Diego, 10/20/68

Longest scoring run— 69—Curtis McClinton, at Dallas, 12/9/62 66—Paul Lowe, at San Diego, 12/22/63

Longest non-scoring run-76-Willmer Fowler, Buffalo, 11/27/60 62-Wayne Crow, at Oakland, 10/1/61

#### FORWARD PASSING OFFENSE

Most passes attempted-60-Joe Namath, at New York, 12/3/67 54-George Blanda, Houston, 10/17/65

Most passes completed-24—Joe Namath, at New York, 12/3/67 24—George Blanda, Houston, 10/21/62

Most passes had intercepted-6—George Blanda, at Houston, 11/14/65 6—Babe Parilli, Boston, 9/3/67

Most yards passing— 435—Len Dawson, at Kansas City, 11/1/64 427—Cotton Davidson, at Oakland, 10/25/64

Best completion percentage (10 or more passes)-.800—Len Dawson, Kansas City, 9/7/63 .731—John Hadl, at San Diego, 10/30/66

Most touchdown passes-6—Len Dawson, at Kansas City, 11/1/64 5—Five players Longest scoring pass play— 92—Len Dawson—Tom Brooker, Dallas, 11/18/62 92—Jacky Lee—Bill Groman, at Houston, 11/20/60 Longest non-scoring pass play— 77—Tom Flores—Art Powell, Oakland, 11/29/64 76—Warren Rabb—Cookie Gilchrist, Buffalo, 10/28/62

#### PASS RECEIVING

Most pass receptions— 12—Art Powell, New York, 10/22/61 11—Charlie Hennigan, Houston, 9/27/64

Most yards, pass receptions— 213—Curtis McClinton, at Kansas City, 12/19/65 211—Lance Alworth, at San Diego, 9/11/65

Most touchdown receptions— 4—Lance Alworth, San Diego, 12/1/68 3—Eight players

#### PUNTING

Longest punt-98—Steve O'Neal, New York, 9/21/69 87—Bob Scarpitto, Boston, 9/29/68

#### PUNT RETURNS

Most yards, punt returns— 143—Rodger Bird, at Oakland, 9/10/67 137—Dick Christy, at New York, 9/24/61

Longest scoring punt return— 82—Bobby Jancik, at Houston, 12/20/64 71—Willie Mitchell, at Kansas City, 12/19/65

Longest non-scoring punt return— 64—Emmitt Thomas, at Kansas City, 10/8/66 63—Dick Christy, New York, 10/22/61

#### KICKOFF RETURNS

Longest scoring kickoff return— 106—Noland Smith, Kansas City, 12/17/67 99—Dave Grayson, Kansas City, 9/7/63

Longest non-scoring kickoff return— 80—Dave Grayson, Kansas City, 10/11/64 64—Willie West, New York, 11/15/64

#### PASS INTERCEPTIONS

Most passes intercepted-- Marteplea - Charley Warner, Buffalo, 9/19/65 3-Bobby Ply, at Dallas, 12/9/62 3-Jim Norton, at Houston, 12/2/62 - Johnnie Robinson, at Kansas City, 12/6/70

Most yards interceptions returned— 99—Bobby Hunt, at Kansas City, 12/8/63 87—Ron Hall, Boston, 9/18/66

Longest scoring interception return-68—Gus Otto, Oakland, 11/21/65 60—Jim Kearney, Kansas City 10/5/69

#### SCORING

Most touchdowns-

4—Lance Alworth, San Diego, 12/1/68 4—Bert Coan, Kansas City, 10/23/66 4—Frank Jackson, at Dallas, 12/10/61

Most field goals-6—Gino Cappelletti, Boston, 10/4/64 4—Four games

Longest field goal-

55—Jan Stenerud, Kansas City, 10/5/69 54—Jan Stenerud, Kansas City, 10/5/69 54—George Fleming, at Oakland, 10/1/61

Most points scored— 24—Lance Alworth, San Diego, 12/1/68 24—Bert Coan, Kansas City, 10/23/66 24—Frank Jackson, at Dallas, 12/10/61

#### BOTH TEAMS - GAME

#### SCORING

Most points scored— 91—New York 46, Denver 45, 11/22/62 88—At Kansas City 49, Denver 39, 11/1/64

#### TOTAL OFFENSE

Most total plays-150-Denver 76, Buffalo 74, 11/27/60 Most yards gained-

1057—Denver 476, at San Diego 581, 10/20/68 939—Denver 492, Houston 447, 11/6/60 867—Denver 347, at Kansas City 520, 11/1/64 867—Denver 233, at Oakland 634, 10/25/64

#### **RUSHING OFFENSE**

Most rushes-80—Denver 47, Kansas City 33, 10/10/65 80—Denver 46, at New York 34, 9/23/60 80—Denver 31, Buffalo 49, 11/27/60 Most yards gained-408—Denver 28, Kansas City 380, 10/23/66 395—Denver 196, Buffalo 199, 10/28/62 392—Denver 181, at San Diego 211, 10/20/68

#### FORWARD PASSING OFFENSE

Most yards passing— 708—Denver 321, at San Diego 387, 10/20/68 652—Denver 269, at Kansas City 383, 11/1/64 Most passes attempted-97—Denver 53, at Houston 44, 12/2/62 94—Denver 42, Buffalo 52, 9/19/65 Most passes completed— 53—Denver 35, at Houston 18, 12/20/64 50—Denver 26, Houston 24, 10/21/62 Most passes had intercepted— 13—Denver 8, at Houston 5, 12/2/62 9—Denver 3, at Houston 6, 11/14/65 9—Denver 6, at Houston 3, 11/26/61 Most touchdown passes-B—Denver 3, San Diego 5, 12/1/68 8—Denver 3, San Diego 5, 10/20/68 8—Denver 3, San Stry 6, 11/1/64 8—Denver 3, San Diego 5, 10/6/63 8—Denver 3, New York 5, 11/22/62

#### FUMBLES

Most fumbles→ 12—Denver 6, at Boston 6, 11/6/66 12—Denver 5, Buffalo 7, 12/13/64 Most fumbles lost-10—Denver 5, at Boston 5, 11/6/66 7—Three games

#### PENALTIES

Most yards penalized— 201—Denver 90, Oakland 111, 11/29/64 198—Denver 123, at Oakland 75, 11/9/69 Fewest yards penalized— 25—Denver 5, Dallas 20, 10/30/60 26—Denver 10, at Houston 16, 10/1/67

#### FIRST DOWNS

Most first downs-50—Denver 23, at San Diego 27, 11/23/69 50—Denver 27, at Kansas City 23, 12/8/63 50—Denver 26, Houston 24, 11/6/60 Fewest first downs-

15—Denver 7. Kansas City 8, 12/6/70 16—Denver 10, Oakland 6, 11/20/66 20—Denver 7, Buffalo 13, 12/13/64

#### DEFENSIVE RECORDS

Fewest points scored-13—Denver 13, San Diego 0, 11/2/69 16—Denver 0, Kansas City 16, 12/6/70 16—Denver 6, at Houston 10, 10/1/67 17—Denver 10, Cincinnati 7, 10/6/68

Fewest yards, total offense— 262—Denver 102, Oakland 160, 11/20/66 335—Denver 118, at Miami 217, 10/16/66

Fewest yards, rushing offense-

- 91—Denver 39, at Houston 52, 12/2/62 100—Denver 82, Pittsburgh 18, 9/27/70 104—Denver 44, at Houston 60, 11/26/61

Fewest yards, passing offense-88—Denver 70, Kansas City 18, 12/6/70 110—Denver 6, New York 104, 11/15/64 125—Denver 31, Oakland 94, 11/20/66 125—Denver 49, at Houston 76, 10/1/67

# All-Time Roster 1960-70

| /  |      | -                                       |
|--|------|---|
| PLAYER   | POS. | 5                                       |
| ADAMSON, Kenneth M.  | G    | N                                       |
| ALEXAKOS Stove   | Ğ    | S                                       |
| ALEXAKOS, Steve  | RB   | 5                                       |
| ALFLEN, Ted  |      | S                                       |
| ALLEN, Elihu (Buddy)<br>ALLEN, Donald R.                                 | HB   | U                                       |
| ALLEN, Donald R.   | FB   | T                                       |
| ALLISTON, Vaughn S. (Buddy)  | LB   | N                                       |
| AMES, David R.   | HB   | R                                       |
| ANDERSON, Robert   | HB   | C                                       |
| ANDRUS LOU   | LB   | B                                       |
| ATVINE BILL  | DB   | A                                       |
| ATKINS, Billy<br>ATKINSON, Frank   | DE   | ŝ                                       |
| ATKINSON, Frank  |      | 0                                       |
| BACHMAN, Jay   | C    | CN                                      |
| BARNES, Ernie  | G    | n                                       |
| BARNES, Walter   | DE   | N                                       |
| BARRY, Odell<br>BARTON, James  | HB   | F                                       |
| BARTON, James  | C    | ٨                                       |
| BASS, Norman   | DB   | U                                       |
| REED Tom   | OE   | Ĥ                                       |
| BEER, Tom<br>BEHRMAN, Dave   | č    | ٨                                       |
| DEHKMAN, Dave  | HB   | N                                       |
| BELL, Henry  |      |   |
| BERNARDI, Frank  | HB   | C                                       |
| BERNET, Lee  | OT   | V                                       |
| BRADY, Phil<br>BRAMLETT, John  | S    | B                                       |
| BRAMLETT, John   | LB   | N                                       |
| BREAUX, Don  | QB   | N                                       |
| BREITENSTEIN, Bob  | OT   | Ť                                       |
| RRISCOE Marlin   | QB   | ċ                                       |
| BRISCOE, Marlin<br>BRODNAX, John W. (Red)                                | FB   |   |
| BRODINAX, John W. (ked)  |      | L                                       |
| BROWN, Hardy<br>BROWN, Willie  | LB   | T                                       |
| BROWN, Willie  | DB   | G                                       |
| BRUNELLI, Sam  | G    | C                                       |
| BUCKMAN, Tom   | TE   | Т                                       |
| BUKATY, Fred   | FB   | K                                       |
| BURNETT, Bobby   | RB   | A                                       |
| BURDELL Coorde   | S    | P                                       |
| BURRELL, George<br>BUSSELL, Gerry<br>BUTLER, Bill<br>CARMICHAEL Albert P | DB   |   |
| BUSSELL, Gerry   |      | G                                       |
| BUILER, BIII   | LB   | S                                       |
|  | HB   | S                                       |
| CARMICHAEL, Paul   | HB   | E                                       |
| CAROTHERS, Don   | OE   | B                                       |
| CARPENTER, Kenneth L.  | E    | 0                                       |
| CASEY, Tim   | LB   | 000                                     |
| CARPENTER, Kenneth L.<br>CASEY, Tim<br>CASH, John E.<br>CASSESE, Tom     | E    | A                                       |
| CASSESE, Tom<br>CAVNESS, Grady   | DB   | C                                       |
| CAUDIEEE Condu   | CB   | Ť                                       |
| CAVINESS, Grady  | OP   |   |
| CHOBOIAN, Max  | QB   | S                                       |
| CICHOWSKI, Tom   | OT   | ٨                                       |
| COFFEY, Don  | E    | ٨                                       |
| COOKE, Ed  | E    | ٨                                       |
| COSTA, Dave  | DT   | U                                       |
| COX, Larry   | DT   | A                                       |
| CRABTREE, Eric   | FL   | P                                       |
| CRANE Gary   | LB   |   |
| CRANE, Gary<br>CRENSHAW, Willis  | FB   | ĸ                                       |
| CRENSHAW, Willis   | LB   | V                                       |
| CRITER, KEN  |      | Ś                                       |
| CUMMINGS, Ed   | LB   | 0                                       |
| CUNNINGHAM, Carl   | LB   | H                                       |
| CURRENT, Mike  | OT   | C                                       |
| DANENHAUER, Eldon V.   | Т    |   |
| DANENHAUER, William A.   | E    | K                                       |
| DAVIS, Dick  | RB   | n                                       |
| DAVIS, Jack T.   | T    | A                                       |
| DAVIS, Marvin  | DT   | V                                       |
| DAY, Albert E.   | T    | A<br>V<br>E<br>F                        |
| DENSON, AI   | FL   | ć                                       |
| DENJUD Jahr  | G    | -                                       |
| DENVIR, John<br>DICKEY, Wallace  |      | C S S F                                 |
| DICKEY, Wallace  | OT   | 2                                       |
| DICKINSON, Richard L. (Bo)   | FB   | 3                                       |
| DIXON, Hewritt   | HB-E |   |
| DiVITO, Joe  | QB   | B                                       |
| DOYLE, Richard A. (Skip)   | HB   | 0                                       |
| DUNCAN, Rick   | K    | ε                                       |
| DURANKO, Pete  | DE   | ħ                                       |
| EDGERSON, Booker   | CB   |   |
| ELEPID lim   | LB   | ć                                       |
| ELFRID, Jim<br>EMBREE, John  | WR   | 200                                     |
| ENUS Coorde Livetor  |      | T                                       |
| ENIS, George Hunter  | QB   |   |
| EPPERSON, John P.  | E    | 1                                       |
| ERLANDSON, Thomas D.   | LB   | 1                                       |
| ERCANDSON, Inomas D.<br>ERWIN, Terry<br>EVANS, Jay Dale<br>FANNING, Stan | HB   | E                                       |
| EVANS, Jay Dale  | HB   | k                                       |
| FANNING, Stan  | E    | 1                                       |
| FARR, Miller   | DB   |   |
| FARR, Miller<br>FLETCHER, Billy Ray                                      | OE   | )                                       |
| FORD, Garrett  | FB   | 1                                       |
|  | LB   |   |
| FORSBERG, Fred   | OE   | Y                                       |
| FRANCI, Jason  |      | -                                       |
| FRANCI, Jason<br>FRASER, James G.<br>FRAZIER, AI                         | LB   | )                                       |
| FRAZIER, AI  | HB   | ~~~~~~~~~~~~~~~~~~~~~~~~~~~~~~~~~~~~~~~ |
| GAISER, George   | OT   | S                                       |
|  |      | 76                                      |

| ster 1960                                | )-70               |
|--|--------------------|
| SCHOOL<br>Notre Dame                     | YEARS              |
| San Jose State                           | 1970               |
| Springfield College<br>Utah State        | 1969               |
| Texas                                    | 1960               |
| Mississippi                              | 1960               |
| Richmond<br>Colorado                     | 1961               |
| Brigham Young                            | 1967               |
| Auburn<br>Stanford                       | 1964               |
| Cincinnati                               | 1968-70            |
| North Carolina College<br>Nebraska       | 1963-64            |
| Findlay                                  | 1964-65            |
| Marshall<br>University of Pacific        | 1961-62            |
| Houston                                  | 1967-69            |
| Michigan State<br>None                   | 1967               |
| Colorado                                 | 1960               |
| Wisconsin<br>Brighten Young              | 1965-66<br>1969    |
| Brigham Young<br>Memphis State           | 1965-66            |
| McNeese State                            | 1963<br>1965-67    |
| Tulsa<br>Omaha                           | 1968               |
| Louisiana State                          | 1960               |
| Grambling                                | 1960<br>1963-66    |
| Colorado State College                   | 1966-70            |
| Texas A&M<br>Kansas                      | 1969               |
| Arkansas                                 | 1969               |
| Pennsylvania<br>Georgia Tech             | 1969               |
| San Fernando Valley                      | 1970               |
| Southern California                      | 1960-61            |
| El Camino JC<br>Bradley                  | 1960               |
| Oregon State                             | 1960               |
| Oregon<br>Allen                          | 1961-62            |
| C. W. Post                               | 1967               |
| Texas at El Paso<br>San Fernando State   | 1966               |
| Maryland                                 | 1967-68            |
| Memphis State<br>Maryland                | 1963<br>1964-65    |
| Utah                                     | 1967-70            |
| Abilene Christian<br>Pittsburgh          | 1966-68            |
| Arkansas State                           | 1969               |
| Kansas State<br>Wisconsin                | 1970               |
| Stanford                                 | 1965               |
| Houston<br>Ohio State                    | 1967-70<br>1967-70 |
| Kansas State Teachers                    | 1960-65            |
| Kansas State Teachers<br>Nebraska        | 1960<br>1970       |
| Arizona                                  | 1960               |
| Wichita State                            | 1966<br>1960       |
| Eastern Michigan<br>Florida A&M          | 1964-70            |
| Colorado                                 | 1962               |
| S.W. Texas State<br>Southern Mississippi | 1968-69            |
| Florida A&M                              | 1963-65            |
| Boston College<br>Ohio State             | 1968<br>1960       |
| Eastern Montana                          | 1967               |
| Notre Dame<br>Western Illinois           | 1967-70            |
| Colorado State U.<br>Compton JC          | 1961               |
| Compton JC<br>Texas Christian            | 1969-70            |
| Texas Christian<br>Adams State           | 1960               |
| Washington State<br>Boston College       | 1962-65<br>1968    |
| Kansas                                   | 1961               |
| Idaho                                    | 1964<br>1965       |
| Wichita<br>Memphis State                 | 1966               |
| West Virginia                            | 1968               |
| Washington<br>Santa Barbara              | 1968-70<br>1966    |
| Wisconsin                                | 1962-64            |
| Florida A&M<br>SMU                       | 1961-63            |
|  |                    |

| PLAYER  |
|---|
| GAITERS, Bob<br>GARRETT, Drake<br>GAVIN, Charles E.<br>GILCHRIST, Cookie<br>GLACKEN, Scotty<br>GLASS, Glenn<br>GOEDDEKE, George<br>GONSOULIN, Austin (Goose)<br>GONZAGA, John   |
| GARRETT, Drake  |
| GAVIN, Charles E.   |
| GILCHRIST, Cookie   |
| GLACKEN Scotty  |
| GLASS Glass   |
| COEDDEKE C  |
| GOEDDEKE, George  |
| GONSOULIN, Austin (Goose)   |
| GONZAGA, John<br>GORDON, Cornell  |
| GORDON, Cornell   |
| GREER, Charles<br>GREER, James D.   |
| GREER James D   |
| GRIFFIN John  |
| GROMANI BILL  |
| CUECHAN, BIII   |
| GRIFFIN, John<br>GRIFFIN, John<br>GROMAN, Bill<br>GUESMAN, Dick<br>GULSETH, Donald<br>GUY, Melwood N. (Buzz)<br>HAFFNER, Mike   |
| GULSETH, Donald   |
| GUY, Melwood N. (Buzz)  |
| HAFFNER, Mike   |
| HATLEY, Johnny Ray<br>HAUSER, Arthur A.<br>HAYES, Wendell<br>HAYNES, Abner  |
| HAUSER Arthur A   |
| HAVES Wondall   |
| HAVNES ALTER  |
| HATNES, Abner   |
| HENDREN, Jerry  |
| HENDREN, Jerry<br>HENSON, Gary<br>HERRING, George W.  |
| HERRING, George W.  |
| HICKEY, Bo  |
| HIGHSMITH, Walter   |
|   |
| HOUMANI Ins   |
| HILL, Jack<br>HOHMAN, Jon<br>HOLLOMON, Gus<br>HOLZ, Gordon<br>HOPKINS, Jerry<br>HOWFIELD, Bobby   |
| HOLLOMON, Gus   |
| HOLZ, Gordon  |
| HOPKINS, Jerry  |
| HOWFIELD, Bobby<br>HUARD, John<br>HUDSON, Robert  |
| HUAPD John  |
| HUDSON Debert   |
| HUDSON, KODER   |
| HUMPHREYS, Bob  |
| INMAN, Jerry  |
| JACKSON, Richard  |
| JACKUNAS, Frank   |
| JACKSON, Richard<br>JACKUNAS, Frank<br>JACOBS, Ray  |
| JANERETTE, Charlie<br>JANIK, Tom  |
| IANUV Tom   |
| JANIK, Tom<br>JAQUESS, Pete   |
| JAQUESS, Pete   |
| JESSUP, William<br>JETER, Eugene  |
| JETER, Eugene   |
| IOE WILLIAM (DILLA)   |
| JONES, Henry<br>JONES, Jimmy<br>JORDAN, Larry   |
| JONES, Jimmy  |
| IOPDAN Large  |
| JOYCE, Donald G.  |
|   |
| KAMINSKI, Larry   |
| KEATING, BIII   |
| KELLOGG, Mike   |
| KING, Donald W.   |
| KELLOGG, Mike<br>KING, Donald W.<br>KONOVSKY, Robert E.<br>KRONER, Gard   |
| KRONER, Gary<br>KUBALA, Ray<br>KUCHTA, Frank W.   |
| KUBALA Pay  |
| KUCHTA Erank M  |
| LAMP Des  |
| LAMB, Ron   |
| LAMBERT, Gordon   |
| LAMBERTI Patev C Ir   |
| LaROSE, Dan   |
| LARPENTER, Carl James   |
| LASSITER, Isaac T   |
| LECLAIR Jim   |
| LASSITER, Isaac T.<br>LECLAIR, Jim<br>LECLERC, Roger<br>LEE, Jacky  |
| LEE, Jacky  |
| LEETZOWN N  |
| LEETZOW, Max<br>LEENTZ, Jack  |
| LENTZ, Jack   |
| LESTER, Darrell   |
| LESTER, Darrell<br>LEWIS, Herman  |
| LINDSEV LUL   |
| LISKE, Pete<br>LITTLE, Floyd<br>LUKE, Tommy   |
| LITTLE Floyd  |
| LUKE Tommu  |
| LYNCH, Fran   |
| HANCIN Fran   |
| MANGUM, Ernest G. (Pete)  |
| MARSHALL, Charles E.  |
| MARIHA, Paul  |
| MASTERS, Billy  |
| MATSON, Pat   |
| MATSOS, Archie  |
| MATTOX, Jack  |
| MATUSTAK Man  |
| McCARTHY Brenden  |
| McCORALCK Ista  |
| McCORMICK, John   |
| MCCULLOUGH, Robert V.   |
| MCDANIEL, Ed Wahoo  |
| LYNCH, Fran'<br>MANSHALL, Charles E.<br>MARSHALL, Charles E.<br>MARTHA, Paul<br>MASTERS, Billy<br>MATSOS, Archie<br>MATTOS, Jack<br>MATTOS, Jack<br>MATTOS, Jack<br>MATTOS, Jack<br>MATTOS, Jack<br>MATTOS, Jack<br>MATTOS, Jack<br>MATOS, Ja |
| McGEEVER, John<br>McKOY, Bill   |
| McKOY, Bill   |
|   |

#### (Continued)

POS.

| SCHOOL                               | YEARS           |
|--------------------------------------|-----------------|
| New Mexico State                     | 1963            |
| Michigan State                       | 1968-70         |
| Tennessee State                      | 1960-63         |
| None                                 | 1965, 1967      |
| Duke                                 | 1966-67         |
| Tennessee                            | 1966            |
| votre Dame                           | 1967-70         |
| Baylor                               | 1960-66         |
| None                                 | 1966            |
| North Carolina A&                    |                 |
| Colorado                             | 1968-70         |
| Elizabeth, N.C. Sta                  | ate 1960        |
| Elizabeth, N.C. Sta<br>Memphis State | 1964-66         |
| Heidelberg                           | 1963            |
| West Virginia                        | 1964            |
| North Dakota                         | 1966            |
| Duke                                 | 1961-62         |
| UCLA                                 | 1968-70         |
| Sul Ross State                       | 1960            |
| Xavier                               | 1961            |
| Humboldt State                       | 1965-67         |
| North Texas State                    | 1965-66         |
| Idaho                                | 1970            |
| Colorado                             | 1964            |
| Southern Mississip                   | pi 1960-61      |
| Maryland                             | 1967            |
| Florida A&M                          | 1968-69         |
| Utah State                           | 1961            |
| Wisconsin                            | 1965-66         |
| Houston                              | 1968-69         |
| Minnesota                            | 1960-63         |
| Texas A&M                            | 1963-66         |
| None                                 | 1968-70         |
| Maine                                | 1967-69         |
| Clemson                              | 1960-61         |
| Wichita State                        | 1967-68         |
| Oregon                               | 1966-70         |
| Southern                             | 1967-70         |
| Detroit                              | 1063            |
| Howard Payne                         | 1963-66         |
| Penn State                           | 1964-65         |
| Texas A&I                            | 1963-64         |
| Eastern New Mexic                    | 1967-70         |
| Southern California                  |                 |
| Arkansas AM&N                        | 1965-67         |
| Villanova                            | 1963-64         |
| Grambling                            | 1969            |
| Wisconsin                            | 1968            |
| Youngstown                           | 1962-64         |
| Tulane                               | 1962            |
| Purdue                               | 1966-70         |
| Michigan                             | 1966-67         |
| Santa Clara                          | 1966-67         |
| Kentucky                             | 1960            |
| Wisconsin                            | 1961            |
| Wisconsin                            | 1965-67         |
| Towar ARM                            | 1964-67         |
| Texas A&M<br>Notre Dame              | 1960            |
| South Carolina                       | 1968            |
| Tennessee (Martin)                   | 1968-69         |
| Richmond                             | 1961            |
| Missouri                             | 1966            |
| Texas                                | 1960-61         |
| St Augustine                         | 1962-64         |
| St. Augustine<br>C. W. Post          | 1967-68         |
| Trinity (Conn.)                      | 1967            |
| Cincinnati                           | 1964-65         |
| Idaho                                | 1965-66         |
| Holy Cross                           | 1967-68         |
| McNeese State                        | 1965-66         |
| Virginia Union                       | 1968            |
| Wyoming                              | 1968            |
| Penn State                           | 1969-70         |
| Syracuse                             | 1967-70         |
| Mississippi                          | 1968            |
| Hofstra                              | 1967-70         |
| Mississippi                          | 1960            |
| Oregon State                         | 1962            |
| Pittsburgh                           | 1970            |
| LSU                                  | 1970            |
|                                      | 1966-67         |
| Oregon<br>Michigan State             | 1966            |
| Michigan State                       |                 |
| Fresno State                         | 1961-62         |
| Tulsa<br>Boston College              | 1964            |
| Boston College                       | 1968-69         |
| Massachusetts                        | 1963, 65-66, 68 |
| Colorado                             | 1962-65         |
| Oklahoma                             | 1961-63         |
| Texas                                | 1960-63         |
| Auburn                               | 1962-65         |
| Purdue                               | 1970            |
|                                      |                 |

#### (Continued)

1967 1967 1962 1960-66 1967-70

1965 1969-70 1965

1967 1968-70

1960-63 1970

1961-66 1967

|   | (Cont      | inued)                             |                 |
|---|------------|------------------------------------|-----------------|
| PLAYER  | POS.       | SCHOOL                             | YEARS           |
| McMILLIN, James R.  | HB         | Colorado State U. 1960-62,         |                 |
| McNAMARA, Robert  | HB         | Minnesota                          | 1960-61         |
| MINGO, Eugene   | HB         | None                               | 1960-64         |
| MINTER, Tommy Earl<br>MIRICH, Rex   | HB         | Baylor                             | 1962 1967-69    |
| MIRICH, Rex   | DE<br>S-WR | Northern Arizona<br>Morgan State   | 1970            |
| MITCHELL, Alvin   | HB         | Washington                         | 1963-67         |
| MITCHELL, Charlie<br>MOORE, Alex<br>MOORE, Leroy<br>MOTEN, Bobby<br>MYRTLE, Chip<br>NERV Page | HB         | Norfolk State                      | 1968            |
| MOORE Leroy   | E.         | Fort Valley (Ga.) State            | 1964-65         |
| MOTEN, Bobby  | OE         | Bishop College                     | 1968            |
| MYRTLE, Chip  | LB         | Maryland                           | 1967-70         |
| INERT, KON  | E          | Wisconsin                          | 1963            |
| NICHOLS, Lee (Mike)   | C          | Arkansas A&M                       | 1960-61         |
| NOCERA, John  | LB         | lowa                               | 1963            |
| NOMINA, Tom<br>NUGENT, Phillip H.   | G<br>HB    | Miami (Ohio)                       | 1963-65         |
| OBERC Tom   | DB         | Tulane<br>Portland State           | 1968-69         |
| OBERG, Tom<br>OLSON, Harold   | T          | Clemson                            | 1963-64         |
| OLSZEWSKI, John   | FB         | California                         | 1962            |
| PARK, Ernie   | G          | McMurry                            | 1967            |
| PARKER, Charlie   | G          | Southern Mississippi               | 1965            |
| PASTRANA, AI  | QB         | Maryland                           | 1969-70         |
| PERKINS, James W.   | T          | Colorado                           | 1962-64         |
| PETERS, Anton<br>PIVEC, Dave<br>PLY, Bobby  | T          | Florida                            | 1963            |
| PIVEC, Dave   | TE         | Notre Dame                         | 1969            |
| PLY, BODDY  | DB<br>E    | Baylor                             | 1961-63         |
| PREBOLA, Eugene   | LB         | Boston U.<br>Auburn                | 1964            |
| PRICE, James  | DB         | Cincinnati                         | 1967            |
| PRISBY, Errol<br>PYEATT, John J.  | HB         | None                               | 1960            |
| QUAYLE, Frank   | RB         | Virginia                           | 1969            |
| REED, Leo T.  | T          | Colorado State U.                  | 1961            |
| DICUADDCOM Role   | DB         | UCLA                               | 1966            |
| RICHTER, Frank<br>ROCHE, Alden<br>ROEHNELT, William E.<br>ROLLE, David S.<br>ROMUE, Albert    | LB         | Georgia                            | 1967-69         |
| ROCHE, Alden  | DE         | Southern Illinois                  | 1970            |
| ROEHNELT, William E.  | LB         | Bradley                            | 1961-62         |
| ROLLE, David S.   | FB         | Oklahoma                           | 1960-61         |
|   | HB<br>QB   | Florence State<br>Rice             | 1966            |
| ROTE, Tobin<br>ROWLAND, Justin D.   | HB         | Texas Christian                    | 1962            |
| RYCHLEC, Tom  | E          | American International             | 1963            |
| SAIMES, George  | S          | Michigan State                     | 1970            |
| SBRANTI, Ron  | LB         | Utah State                         | 1966            |
| SCARPITTO, Robert   | FL         | Notre Dame                         | 1962-67         |
| SCHNITKER, Mike   | G          | Colorado                           | 1969-70         |
| SCOTT, Lew<br>SEARS, James H.<br>SELLERS, Goldie  | DB         | Oregon State                       | 1966            |
| SEARS, James H.   | HB         | Southern California                | 1960-61 1966-67 |
| SELLERS, Goldie   | DB         | Grambling<br>University of Pacific | 1964            |
| SHACKELFORD, DON  | G<br>QB    | Oregon                             | 1962            |
| SHAW, George H.<br>SIMMONS, Leon  | LB         | Grambling                          | 1963            |
| SIMPSON Jack M  | LB         | Mississippi                        | 1961            |
| SIMPSON, Jack M.<br>SKLOPAN, John   | HB         | Southern Mississippi               | 1963            |
| SLAUGHTER, Milton (Mickey)  | QB         | Louisiana Tech                     | 1963-66         |
| SMILEY, Tom   | RB         | Lamar Tech                         | 1969            |
| SMILEY, Tom<br>SMITH, Daniel Eugene   | HB         | Northeast Oklahoma                 | 1961 1967       |
| SMITH, Don  | G          | Florida A&M                        | 1960            |
| SMITH, Don<br>SMITH, Harold<br>SMITH, Hugh B.   | TE         | UCLA<br>Kansas                     | 1962            |
| SMITH, Hugh B.  | S          | Utah State                         | 1969            |
| SMITH, James<br>SMITH, Paul<br>SMITH, Willie  | DE         | New Mexico                         | 1968-70         |
| SMITH Willia  | G          | Western Michigan                   | 1960            |
| SNORTON, Matt   | E          | Michigan State                     | 1964            |
| SORRELL, Henry  | LB         | Chattanooga                        | 1967            |
| SORRELL, Henry<br>STALCUP, Jerry N.   | LB         | Wisconsin                          | 1961-62         |
| STARLING, Bruce   | HB         | Florida                            | 1963            |
| STINNETTE, James E.   | FB-LB      | Oregon State                       | 1961-62         |
| STOKES, Jesse   | DB         | Corpus Christi                     | 1968            |
| STOKES, Jesse<br>STONE, Don E.<br>STRANSKY, Robert J.   | FB         | Arkansas                           | 1960            |
| STRANSKY, KODERT J.   | HB         | Colorado<br>Memphis State          | 1960            |
| STRICKLAND, David<br>STURM, Jerry G.  | C-T-G      | Illinois                           | 1961-66         |
| SUMMERS, Jim  | DB         | Michigan State                     | 1967            |
| SWEENEY, Neal   | OE         |                                    | 1967            |
| SYKES, Gene   | DB         |                                    | 1967            |
| TARASOVIC, George   | DE         | LSU                                | 1967            |
| TARR, Jerry L.  | E          | Oregon                             | 1962            |
| TAYLOR, Lionel T.   | E          |                                    | 1960-66         |
| TENSI, Steve  | QB         | Florida State                      | 1967-70         |
| THOMPSON PIL  | LB         | Toledo<br>Marvland State           | 1965            |
| THIBERT, JIM<br>THOMPSON, BIII<br>THOMPSON, Jim   | CB         | Southern Illinois                  | 1969-70         |
| TOBEY Dave  | LB         | Oregon                             | 1965            |
| TOBEY, Dave<br>TRAYNHAM, Jerry  | HB         | Southern California                | 1961            |
| TRIPUCKA, Frank   | QB         | Notre Dame                         | 1960-63         |
| TURNER, Clem  | RB         | Cincinnati                         | 1970            |
| TURNER, Clem<br>TYSON, Richard  | G          | Tulsa                              | 1967            |
| VAN HEUSEN, Bill  | OE         | Maryland                           | 1968-70         |
| VAUGHAN, Bob  | G          | Mississippi                        | 1968            |
| WADE, Bob   | CB         | Morgan State                       | 1970            |
| WALKER, Clarence  | HB         | Southern Illinois                  | 1963            |
|   |            |                                    |                 |

|                       | (Conti | inued)         |         |
|-----------------------|--------|----------------|---------|
| PLAYER                | POS.   | SCHOOL         | YEARS   |
| WASHINGTON, Dave      | LB     | Alcorn A&M     | 1970    |
| WASHINGTON, Dave      | OE     | USC            | 1968    |
| WEGERT, Theodore A.   | FB     | None           | 1961    |
| WEST, Willie          | HB     | Oregon         | 1964    |
| WETTSTEIN, Max        | OE     | Florida State  | 1966    |
| WHALEN, Jim           | TE     | Boston College | 1970    |
| WHITE, Andre          | OE     | Florida A&M    | 1967    |
| WILLIAMS, Harold      | HB     | Miami (Ohio)   | 1961    |
| WILLIAMS, Wandy       | RB     | Hofstra        | 1969-70 |
| WILSON, Nemiah        | DB     | Grambling      | 1965-67 |
| WOOD, Malcolm Richard | QB     | Auburn         | 1962    |
| WRIGHT, James Earl    | HB     | Memphis State  | 1964    |
| WRIGHT, Lonnie        | DB     | Colorado State | 1966-67 |
| YELVERTON, William G. | E      | Mississippi    | 1960    |
| YOUNG, Joseph A.      |        | Arizona        | 1960-61 |
| YOUNG, Robert         | G      | Howard Payne   | 1966-70 |
| ZEMAN, E. Robert      | HB     | Wisconsin      | 1962-63 |

10

| DENVER                   | BRONCOS                                     |
|--------------------------|---|
| 1971 HALF-T              | IME SCHEDULE                                |
| JESS GERARDI, Dire       | ctor of Entertainment                       |
| August 14 Washington     | Pueblo Pride City Band                      |
| September 4 Minnesota    | Casper Troopers Drum and<br>Bugie Corps     |
| September 19 Miami       | Argonne Rebels Drum and<br>Bugle Corps      |
| October 3 Kansas City    | Rapid City High School Band                 |
| October 17 San Diego     | Aurora Central High School Ban              |
| November 7 Detroit       | Southwestern Oklahoma State<br>College Band |
| November 14 Cincinnati   | Trinidad High School Band                   |
| December 5 Chicago Bears | Pueblo Central High School Ban              |
| December 19 Oakland      | USAF Academy Band and Corps                 |

#### ATTENDANCE SUMMARY

#### ATTENDANCE BY SEASON

| Year           | Home         | Road      | Total     |
|----------------|--------------|-----------|-----------|
| 1960           | 91,333       | 115,994   | 207,327   |
| 1961           | 74,508       | 122,315   | 196,823   |
| 1962           | 178,485      | 146,442   | 324,927   |
| 1963           | 132,218      | 165,995   | 298,213   |
| 1964           | 118,259      | 166,744   | 285,003   |
| 1965           | 219,786      | 215,992   | 435,778   |
| 1966           | 192,198      | 203,799   | 395,997   |
| 1967           | 231,801      | 247,696   | 479,497   |
| 1968           | 281,374      | 278,008   | 559,382   |
| 1969           | 326,851      | 276,755   | 603,606   |
| 1970           | *355,739     | *330,184  | *685,923  |
| TOTA           | LS 2,202,552 | 2,269,924 | 4,472,476 |
| *Bronco all-ti | me records   |           |           |

#### HISTORICAL HIGHLIGHTS, DENVER BRONCOS

#### 1959

- August 14—First American Football League organizational meeting held in Chicago. Denver, with Bob Howsam as its principal owner, named as a charter member along with New York, Dallas, Los Angeles, Minneapolis and Houston.
- November 22—First player selection draft held through 32 rounds. Denver's first pick is Roger LeClerc, center, Trinity.
- November 30—Joe Foss named American Football League commissioner.
- December 1—Dean Griffing named general manager of the Broncos. December 2—Second player selection draft of 20 rounds held.

#### 1960

January 1—Frank Filchock named first head coach of the Broncos. January 30—Denver placed in AFL's western division with Dallas,

Oakland and Los Angeles.

- Spring—Frank Tripucka and Chuck Gavin, with Canadian experience, and NFL veteran, Bud McFadin, coming out of retirement, join squad. Also joining squad is unknown Gene Mingo, without college experience, who later proves to be one of the game's great placekickers.
- June 9—AFL signs five-year television contract with the American Broadcasting Company.

July—First Bronco training camp opens at Colorado School of Mines.

- July 29—First intra-squad game played at Colorado School of Mines.
- September 9—After losing all five pre-season games, the Broncos become the first AFL victor when they defeat the Patriots in Boston in history's first AFL game, 13-10. Attendance—21,597.
- September 23—Lionel Taylor, a cut of the Chicago Bears, plays first game for Broncos in New York. He is destined to become one of the league's greatest pass receivers.
- October 2—Broncos play first home game in Bears Stadium, defeat Oakland, 31-14, before crowd of 18,372.
- November 27—Broncos, down 38-7 late in the third quarter, stage historic 31-point rally to tie Buffalo, 38-38.
- December—Offensive End Lionel Taylor, Defensive Tackle Bud McFadin and Safety Goose Gonsoulin all named to first official all-AFL team.

#### 1961

- May 26—Bob and Lee Howsam, original principal owners of the Broncos, sell their stock to a new syndicate headed by Cal Kunz and Gerry Phipps.
- June 1—Cal Kunz named president and operating head of Empire Sports.
- December—Lionel Taylor sets professional record with 100 pass receptions for season. Taylor and Bud McFadin named to all-AFL team.
- December-Frank Filchock released as Broncos head coach.

#### 1962

- February 1-Jack Faulkner hired as Broncos head coach.
- July 1—Dean Griffing released as Broncos general manager. Faulkner named to dual post as head coach and general manager.
- July—Public burning ceremonies of Broncos' notorious vertically striped socks at Broncos' intra-squad game.
- August 24—Broncos defeat Dallas Texans, 27-24, in Fort Worth in first overtime game played by the Broncos. It was also Denver's first win over the Texans.
- September 7—Broncos open regular season with 31-21 win over defending western division champion San Diego before turnaway crowd at D.U. stadium.
- October 21—Broncos defeat Houston, 20-10, before 34,496 at Bears Stadium. Season record upped to 6-1 with win.

#### (Continued)

December—Jack Faulkner named coach of the year in the AFL. Gene Mingo set professional field goal record of 27 in a season. Eldon Danenhauer, Lionel Taylor, Goose Gonsoulin and Bob Zeman named to the official all-AFL team.

#### 1963

- July 18—Bronco rookies defeat Houston rookies, 17-14, before 6500 in Colorado Springs in first pro rookie game ever played.
- August—Charlie Mitchell, Tom Janik and Tom Nomina, all future Broncos, play in College All-Star game in Chicago.

September 16-Frank Tripucka retires.

- October 13—John McCormick injured in Houston game. Will not play again until the 1965 season.
- Season—Fourteen rookies play regularly as Broncos start a youth rebuilding program. Tops among the rookies are Mickey Slaughter, Billy Joe, Charlie Mitchell, Willie Brown and Hewritt Dixon.
- December—Billy Joe named AFL rookie of the year. Goose Gonsoulin only Bronco to make the all-AFL team. Lionel Taylor wins fourth straight pass receiving title.

#### 1964

- January—Broncos and Jets complete historic nine-player trade, largest ever made in the AFL. Broncos send Gene Prebola, Wahoo Mc-Daniel, Gordy Holz and Bob Zeman to Jets for Dick Guesman, Ed Cooke, Charlie Janerette, Jim Price and Sid Fournet.
- January 29—AFL signs five-year television contract with the National Broadcasting Company for a record \$36,000,000.
- August—Matt Snorton and Ray Kubala, Bronco signees, play in College All-Star game.
- August 14—Broncos obtain quarterback Jacky Lee from Houston in unique "lend-lease" trade for Bud McFadin, No. 1 draft choice and cash.
- September 12—Jets and Broncos open the regular season in New York's Shea Stadium before a then record crowd of 53,190 (45,665 paid).
- October 4- Jack Faulkner released as head coach.
- October 5-Mac Speedie accepts appointment as interim head coach.
- October 11—Broncos win first game under Mac Speedie by defeating Kansas City, 33-27.
- December 12-Mac Speedie named head coach.
- December—Jim Fraser wins third straight punting title. Willie Brown named to all-AFL team. Broncos sign high draft choices Bob Breitenstein (Tulsa) and Gerry Bussell (Georgia Tech), both No. 1 picks of NFL teams.

#### 1965

- January 16—AFL meeting in Houston. Cal Kunz gives first public indication that all may not be well with Bronco franchise in Denver.
- January 27—Broncos obtain Abner Haynes, all-time AFL rushing leader, in trade with Kansas City for Jim Fraser.
- February 11—Fight to retain control of franchise breaks into public focus. Gerald and Allan Phipps are pitted against "Voting Trust" made up of six principal Empire Sports stockholders and headed by Cal Kunz.
- February 15—Gerald and Allan Phipps purchase 52 percent of the stock of Empire Sports, thus giving them virtually 100 percent ownership and saving the Bronco franchise for Denver.
- February 16—Fabulous season ticket drive begins with sale of 143 season tickets, a Denver record at that time.
- February 24—Cookie Gilchrist, gridiron great, obtained from Buffalo in a trade for Billy Joe.

#### HISTORICAL HIGHLIGHTS, DENVER BRONCOS

#### (Continued)

- March 5-Record sale of 941 season tickets in one day.
- April 1—Season ticket drive goal of 20,000 sales reached. Figure to reach 22,000 by May 1.
- May 17—Allan Phipps named president of Empire Sports, Inc. Gerry Phipps re-named Chairman of the Board. Richard S. Kitchen, Sr., and Robert T. Person named to the board of directors.
- May 29—Jim Burris, Bears general manager, named executive vicepresident of Empire Sports, Inc., a position carrying with it the duties normally associated with those of a football general manager.
- August 20—Jim Burris added to the board of directors of Empire Sports, Inc.
- October 3—Broncos defeat New York, 16-13, before a then overflow crowd of 34,988.
- December 12—Lionel Taylor makes the 500th catch of his career in game against Boston to become the first AFL player to top this figure.
- December 12—Broncos conclude home season with total attendance of 219,786, an average of 31,398 per game. Both the total and average attendance were American Football League western division records. Six of seven home crowds topped the 30,000 mark.
- December—Tackle Eldon Danenhauer, Split End Lionel Taylor and Fullback Cookie Gilchrist named to the all-AFL team, thus giving the Broncos more all-star players on their offensive unit than any other AFL team. John Bramlett named second in rookie of the year voting in at least two polls. Lionel Taylor wins fifth pass receiving crown and Abner Haynes wins league kickoff return championship.

#### 1966

- February 1— Record early-season ticket sale passes 15,000 for the 1966 season.
- March—Governor Love signs into law legislative act creating a metropolitan stadium district. Voters of a four-county metropolitan region will vote on building a multi-million dollar all-purpose metropolitan stadium before March, 1967. One of provisions of the bill is that major potential tenants of the stadium, including the Denver Bears and Denver Broncos, must sign a 10-year lease before the stadium bill goes to a public vote. Bronco owners Gerry and Allan Phipps will agree to this stipulation, thus assuring the permanency of the Bronco franchise in Denver with the passage of the stadium bill by the voters.
- June 8—Merger of American and National Leagues announced. Season ticket sales surge forward as enthusiastic fans crowd box office.
- July 9—Fred Forsberg and Pat Matson play in Coaches' All-America game in Atlanta.
- September 19—Ray Malavasi named Head Coach of the Broncos, replacing Mac Speedie, who resigned the previous day.
- October 2—Broncos defeat Houston 40-38 on a 46-yard field goal by Gary Kroner in last 27 seconds of game for first victory of 1966 season.
- November 6—Broncos stage upset victory (17-10) over Eastern Dision leader Boston in last 11 seconds with spectacular 65-yard scoring pass from quarterback Max Choboian to Al Denson.
- December—John Bramlett, Goose Gonsoulin, Bob Scarpitto and Jerry Sturm chosen to play in AFL All-Star contest in January.
- December 19—Lou Saban signs a 10-year contract as General Manager and Head Coach of the Denver Broncos.

#### 1967

- January—Broncos acquire defensive tackle Dave Costa from Buffalo for a draft choice.
- February—Gerald Phipps named Chairman of American Football League Executive Committee.

#### HISTORICAL HIGHLIGHTS, DENVER BRONCOS

#### (Continued)

- March 1—Broncos move to new suburban executive offices with adjacent practice field and locker room facilities for both pre-season and regular season training.
- March 7—Metropolitan Denver voters turn down stadium bond issue, but Bronco fans immediately organize for fund raising drive to improve Bears Stadium and keep Broncos in Denver.
- May 17—Floyd Little, Denver's No. 1 draft choice, signs with Broncos. Little becomes the first No. 1 choice to sign with Denver in the history of club.
- May 24—Cincinnati awarded 10th American Football League franchise. Will begin play in 1968.
- July 8—Bronco rookies Floyd Little, Tom Beer, Frank Richter, Mike Current and Tom Francisco play in Coaches' All-American Game in Atlanta. Denver has more participants in the game than any of the 26 teams in AFL and NFL.
- August 4—Floyd Little, Pete Duranko, Tom Beer and George Goeddeke play in Chicago All-Star game vs. Green Bay Packers.
- August 5—Broncos defeat Detroit Lions 13-7 in pre-season game at DU for AFL's first win over the NFL.
- August 15—Quarterback Steve Tensi acquired from San Diego for first round draft choices in both 1968 and 1969.
- September 3—Bronco season ticket figure winds up at a (then) record 24,650.
- September 24—Denver establishes a Bears Stadium one-game attendance record as 35,565 watch the Jets prevail over the Broncos 38-24.
- December—Broncos win two of final four games, defeating both Buffalo and New York on the road.
- December—Broncos close out season by establishing a new home attendance record of 231,801, an average of 33,114 per game.
- December—Floyd Little paces AFL in punt returning with a 16.9 average. Bob Scarpitto repeats as punt leader with a 44.9 norm. Flanker AI Denson selected AII-League in player balloting.

#### 1968

- January—Flanker Al Denson, defensive tackle Dave Costa, center Larry Kaminski and cornerback Nemiah Wilson participate in AFL allstar game. Lou Saban and staff coach the West stars.
- February—Civic drive to raise \$1.8 million ends successfully and City of Denver receives stadium as a gift after purchase of the facility from Empire Sports, Inc. by non-profit group. Construction begins on 16,000 seat upper deck that will raise capacity to 50,000 for 1968 season.
- September 21—Broncos move into new administrative building at 5700 Logan Street.
- September 28—Broncos set all-time season ticket sale with a 27,348 figure.
- September—Denver will open 1969 home season in 50,000-seat Bears Stadium.
- October 13—Broncos defeat eventual World Champion New York Jets 21-13 in Shea Stadium before 62,052 fans.
- November 10—Denver sets all-time one-game home attendance record by playing before capacity crowd of 50,002 against the Oakland Raiders.
- December 14—Bears Stadium is officially re-named Denver Mile High Stadium.

#### 1969

- January 19—Dave Costa, Rich Jackson and Floyd Little participate in AFL All-Star Game in Jacksonville, Florida.
- April 1-Lou Saban elected to Board of Directors of Empire Sports, Inc.
- May 10—Announcement by Commissioner Rozelle that Baltimore, Cleveland and Pittsburgh of the National Football League will join the American Conference of the National Football League in 1970.

#### HISTORICAL HIGHLIGHTS, DENVER BRONCOS

#### (Continued)

- May 13—Broncos set all-time season ticket sale with figure of 27,413, which is 65 more than the 1968 season sale. Figure is expected to hit 30,000 before regular season opens.
- Sept. 21—Denver Broncos win over 1969 World Champion New York Jets (21-19).
- Sept. 21—Denver sets all-time one-game home attendance record by playing before capacity crowd of 50,583 against the New York Jets.
- Oct. 19—Little rushes for 166 yards against Cincinnati at Cincinnati ... Top single game rushing effort by running back in either league.
- Nov. 2—Denver shuts out the San Diego Chargers at Denver Mile High Stadium (13-0) . . . First shutout for Broncos in 10-year history in AFL.
- December—Floyd Little and Rich Jackson named to first team All-League.
- December—Bill Thompson (rookie) tops AFL list in punt and kickoff returns . . . First player in 10-year history of AFL to ever hold both titles.

#### 1970

- January—Lou Saban head coach of the North team in Senior Bowl at Mobile, Alabama. Game ended in 37-37 tie.
- Jan. 17—Lou Saban head coach of victorious West team in All-Star game at Houston, Texas. (West 26, East 3.)
- Jan. 17—Rich Jackson, Dave Costa, Floyd Little, Mike Current and George Goeddeke play in All-Star game on West team.
- May 7—Bobby Anderson, #1 draft choice in common draft held January 27, signs contract with Denver Broncos.
- June 15—Val Pinchbeck, Jr., Director of Public Relations for the Denver Broncos the last three years, appointed Assistant to the President of the American Football Conference in New York.
- July—Season ticket sales continue to set a record. Approximately 41,000 were sold by first week in July. This is over 9,000 more than the 1969 season ticket sales which were 31,936.
- September-Season ticket sale hits record number of 43,584.
- Sept. 27—Broncos open home season before record Mile High Stadium crowd of 50,705 with 16-13 win over Steelers.
- Oct. 4—Broncos win over defending World Champion Kansas City Chiefs, 26-13, to boost record to 3-0.
- Nov. 15—Addition of north stand bleacher section enables new Mile High Stadium record of 50,959 to see Broncos lose narrow decision to Oakland, 24-19, in final two minutes of play.
- Nov. 22—Largest crowd ever to see Broncos in action on hand in New Orleans. Denver wins, 31-6, before 66,837.
- Dec. 20—Record crowd of 51,001 for final game of season as Cleveland Browns stop Denver, 27-13.
- Dec. 20—Floyd Little gains 44 yards to win American Conference rushing title with 901 yards. It was first rushing crown and first season Little played in all 14 games.

#### 1971

- January—Richard Jackson named to official National Football League all-star team.
- January—Richard Jackson and Floyd Little make starting lineups for American Conference in first AFC-NFC Pro Bowl game.
- Jan. 25—Veteran quarterback Steve Tensi announces retirement from professional football.
- Jan. 28—Broncos get quarterback Don Horn from Green Bay in exchange for defensive end Alden Roche and an exchange of first round draft positions.
- March 26—Veterans report to Bronco training camp for first offseason camp.
- April 1-Rookies and free agents report for four-day early camp.
- April 19—Marv Montgomery, Denver's number one draft choice, signs his 1971 contract.
- May 12-Broncos stop sale of season tickets at record 47,500.

#### NATIONAL FOOTBALL LEAGUE 1971 REGULAR SEASON SCHEDULE

(All times Local, Daylight or Standard)

#### SUNDAY, SEPTEMBER 19 (First Week)

| 1. | Dallas at Buffalo              | 7.  | N.Y. Jets at Baltimore 4:00     |
|----|--------------------------------|-----|---------------------------------|
| 2. | Houston at Cleveland1:00       | 8.  | Oakland at New England 1:00     |
| 3. | Kansas City at San Diego 1:00  | 9.  | Philadelphia at Cincinnati 1:00 |
| 4. | Los Angeles at N. Orleans 1:00 | 10. | Pittsburgh at Chicago 1:00      |
| 5. | Miami at Denver 2:00           |     | San Francisco at Atlanta 1:00   |
| 6. | N.Y. Giants at Green Bay 1:00  |     | Washington at St. Louis 1:00    |
|    |                                |     |                                 |

#### MONDAY, SEPTEMBER 20

13. Minnesota at Detroit

#### SUNDAY, SEPTEMBER 26 (Second Week)

8:00 (EST)

9:00

| 14. | Atlanta at Los Angeles 1:00     | 20.   | Detroit at New England 1:00     |
|-----|---------------------------------|-------|---------------------------------|
| 15. | Chicago at Minnesota            | 21.   | Kansas City at Houston 1:00     |
| 16. | Cincinnati at Pittsburgh 1:00   | 22.   | Miami at Buffalo 1:00           |
| 17. | Cleveland at Baltimore          | 23.   | Oakland at San Diego 1:00       |
| 18. | Dallas at Philadelphia          | 24.   | S. Francisco at N. Orleans 1:00 |
| 19. | Denver vs. G. Bay (Mil'ke) 1:00 | 25.   | Washington at N.Y. Giants 1:00  |
|     | MONDAY, SE                      | PTEMB | ER 27                           |

26. New York Jets at St. Louis 8:00

#### SUNDAY, OCTOBER 3 (Third Week)

|     | SUNDAY, OCTOBER               | 3 (1 | (hird Week)                     |
|-----|-------------------------------|------|---------------------------------|
| 27. | Atlanta at Detroit 1:00       | 33.  | New Orleans at Houston 1:00     |
| 28. | Baltimore at New England 1:00 | 34.  | N.Y. Giants at St. Louis 3:00   |
| 29. | Buffalo at Minnesota 1:00     | 35.  | New York Jets at Miami          |
| 30. | Chicago at Los Angeles 1:00   | 36.  | San Diego at Pittsburgh 1:00    |
| 31. | Cincinnati at Green Bay 1:00  | 37.  | S. Francisco at Phila'phia 1:00 |
| 32. | Kansas City at Denver2:00     | 38.  | Washington at Dallas            |
|     |                               |      |                                 |

#### MONDAY, OCTOBER 4

39. Oakland at Cleveland

#### SUNDAY, OCTOBER 10 (Fourth Week)

| 40. | Baltimore at Buffalo1:00        | 46. | Minnesota at Philadelphia 1:00 |
|-----|---------------------------------|-----|--------------------------------|
| 41. | Denver at Oakland 1:00          | 47. | New Orleans at Chicago 1:00    |
| 42. | Green Bay at Detroit 1:00       | 48. | N.Y. Jets at New England 1:00  |
| 43. | Houston at Washington 1:00      | 49. | Pittsburgh at Cleveland 1:00   |
| 44. | L. Angeles at S. Francisco 1:00 | 50. | St. Louis at Atlanta           |

45. Miami at Cincinnati 1:00 51. San Diego at Kansas City 1:00

#### MONDAY, OCTOBER 11

52. New York Giants at Dallas 8:00

#### SUNDAY, OCTOBER 17 (Fifth Week)

| 53. | Baltimore at N.Y. Giants 1:00 | 59. | Los Angeles at Atlanta 1:00  |
|-----|-------------------------------|-----|------------------------------|
| 54. | Buffalo at New York Jets 1:00 | 60. | Minnesota at Green Bay       |
| 55. | Chicago at S. Francisco 1:00  | 61. | New England at Miami1:00     |
| 56. | Cleveland at Cincinnati       | 62. | Philadelphia at Oakland 1:00 |
| 57. | Dallas at New Orleans 1:00    | 63. | St. Louis at Washington      |
| 58  | Detroit at Houston 1:00       | 64  | San Diego at Denver 2.00     |

#### MONDAY, OCTOBER 18

65. Pittsburgh at Kansas City 8:00

#### SATURDAY, OCTOBER 23 (Sixth Week)

#### SUNDAY, OCTOBER 24

| 6 | 7. | Chicago at Detroit 1:00       | 73. | New England at Dallas 1:00      |
|---|----|-------------------------------|-----|---------------------------------|
| 6 | 8. | Cincinnati at Oakland 1:00    | 74. | New Orleans at Atlanta 1:00     |
| 6 | 9. | Denver at Cleveland 1:00      | 75. | N.Y. Giants at Philad'phia 1:00 |
| 7 | 0. | Green Bay at Los Angeles 1:00 | 76. | San Francisco at St. Louis 1:00 |
| 7 | 1. | Houston at Pittsburgh1:00     | 77. | Washington at Kan. City 3:00    |
| 7 | 2. | Miami at New York Jets 1:00   |     |                                 |

#### MONDAY, OCTOBER 25

78. Baltimore at Minnesota

- 85 -

8:00

| 79.                      | SUNDAY, OCTOBER  |              |  |       |
|--------------------------|--|--------------|--|-------|
|                          | Atlanta at Cleveland 1:00                                    |              |  |       |
| 80.                      |  | 86.          | N. England at S. Francisco   | 1:00  |
| 81.                      | Dallas at Chicago  |              |  | 1:00  |
| 82.                      | Denver at Philadelphia1:00                                   | 88.          | N.Y. Jets at San Diego   | 1:00  |
| 83.                      |  |              |  |       |
| 84.                      | Miami at Los Angeles 1:00                                    | 90.          | St. Louis at Buffalo   | 1:00  |
|                          | MONDAY, N  | OVEM         | BER 1  |       |
| 91.                      | Detroit vs. Green Bay at Milwau                              |              |  | .8:00 |
|                          |  |              | tinhah Wanta   |       |
| 02                       | SUNDAY, NOVEMBE  |              |  | 1.00  |
| 92.                      | Atlanta at Cincinnati  | 98.          | Houston at New England   |       |
| 93.                      | Buffalo at Miami   | 99.          |  |       |
| 94.                      |  |              |  |       |
| 95.                      |  | 101.         | Philadelphia at Washi'ton  |       |
| 96.                      | Detroit at Denver 2:00<br>Green Bay at Chicago 1:00          | 102.         | San Diego at N.Y. Giants   |       |
| 97.                      | Green Bay at Chicago 1:00                                    | 103.         | S. Francisco at Minn'sota  | 3:00  |
|                          | MONDAY, N  |              |  |       |
| 04.                      | Los Angeles at Baltimore                                     |              |  | 9:00  |
|                          | SUNDAY, NOVEMBE  | R 14         | (Ninth Week)   |       |
| 05.                      | Balitmore at N.Y. Jets 1:00                                  | 111.         | Los Angeles at Detroit   | 1:00  |
| 06.                      | Buffalo at New England                                       | 112.         | N. Orleans at S. Francisco.  | 1:00  |
| 07.                      | Cincinnati at Denver 2:00                                    | 113.         | N.Y. Giants at Atlanta   |       |
| 08.                      | Cleveland at Kansas City 3:00<br>Green Bay at Minnesota 1:00 | 114          | Philadelphia at Dallas   |       |
| 09.                      | Green Bay at Minnesota 1:00                                  | 115.         | Pittsburgh at Miami  | 1:00  |
| 10.                      | Houston at Oakland 1:00                                      | 116.         | Washington at Chicago  |       |
|                          |  |              |  | 1.00  |
| 17.                      |  |              | 3ER 15   | 0.00  |
| +/+                      | St. Louis at San Diego                                       | ******       |  | 0:00  |
|                          | SUNDAY, NOVEMBE  |              | <ul> <li>Provide the second state of the s</li></ul> | 1     |
| 18.                      | Dallas at Washington 1:00                                    |              | New England at Cleveland   |       |
| 19.                      | Denver at Kansas City1:00                                    | 125.         | N.Y. Giants at Pittsburgh  |       |
| 20.                      | Detroit at Chicago 1:00                                      | 126.         |  |       |
| 21.                      | Houston at Cincinnati 1:00                                   | 127.         | Philadelphia at St. Louis  | 1:00  |
| 22.                      | Miami at Baltimore 2:00                                      | 128.         | San Diego at Oakland   | 1:00  |
| 23.                      | Minnesota at N. Orleans 1:00                                 | 129.         | S. Francisco at L. Angeles   | 1:00  |
|                          | MONDAY, NO   | OVEME        | 3ER 22   |       |
| 30.                      | Green Bay at Atlanta   |              |  | 9:00  |
|                          | THURSDAY, NOVEMBE  | R 25         | (Eleventh Week)  |       |
| ~                        | (Thanks  | giving       | )  | -     |
| 31.                      | Kansas City at Detroit 12:00                                 | 132.         | Los Angeles at Dallas  | 2:30  |
|                          | SUNDAY, NO   |              |  |       |
| 33.                      | Atlanta at Minnesota 1:00                                    |              |  |       |
| 34.                      | Baltimore at Oakland 1:00                                    | 139.         |  |       |
| 35.                      | Gieverand at Houston   | 140.         | San Diego at Cincinnati  | 1:00  |
| 36.                      | Denver at Pittsburgh   | 141.         | San Francisco at N.Y. Jets   |       |
| 37.                      | New England at Buffalo 1:00                                  | 142.         | Wash'ton at Philadelphia   | 1:00  |
|                          | MONDAY, NO   | OVEME        | SER 29   |       |
| 43.                      | Chicago at Miami   |              |  | 9:00  |
|                          | SATURDAY, DECEMB   | ER 4 (1      | welfth Week)   |       |
| 44.                      | New York Jets at Dallas                                      |              |  | 3:00  |
|                          | SUNDAY D   | ECEMP        | ED 5   |       |
|                          | SUNDAY, D  |              |  | 1.00  |
| AF                       | Buffalo at Baltimore 2:00                                    | 151.         | N. Orleans at Los Angeles  |       |
| 45.                      | Chicago at Denver 2:00                                       | 152.         | N.Y. Giants at Washington  |       |
| 46.                      | Lunginnati at Claveland 1:00                                 | 153.         |  |       |
| 46.<br>47.               | Cincinnati at Cleveland 1:00                                 |              | Philadelphia at Detroit  | 1.00  |
| 46.<br>47.<br>48.        | Green Bay at St. Louis 3:00                                  | 154.         |  |       |
| 46.<br>47.<br>48.<br>49. | Green Bay at St. Louis                                       | 154.<br>155. |  |       |
| 46.<br>47.<br>48.<br>49. | Green Bay at St. Louis 3:00                                  |              |  |       |
| 46.<br>47.<br>48.        | Green Bay at St. Louis                                       | 155.         | Pittsburgh at Houston  |       |

| 157. | Baltimore at Miami |  |  | 12 noon |
|------|--------------------|--|--|---------|
|      |                    |  |  |         |

#### SUNDAY, DECEMBER 12

SATURDAY, DECEMBER 11 (Thirteenth Week)

| 159. | Atlanta at San Francisco 1:00 | 164.  | Houston at Buffalo       | 1:00 |
|------|-------------------------------|-------|--------------------------|------|
| 160. | Chicago at Green Bay1:00      | 165.  | N. England at N.Y. Jets  | 1:00 |
| 161. | Cleveland at New Orleans 1:00 | 166.  | Oakland at Kansas City   | 3:00 |
| 162. | Dallas at N.Y. Giants 1:00    | 167.  | Pittsburgh at Cincinnati | 1:00 |
| 163. | Denver at San Diego 1:00      | 168.  | St. Louis at Phildelphia | 1:00 |
|      | MONDAY, D                     | ECEMB | ER 13                    |      |

169. Washington at Los Angeres 6:00

#### SATURDAY, DECEMBER 18 (Fourteenth Week)

170. St. Louis at Dallas .... 3:00

#### SUNDAY, DECEMBER 19

| 171. | Atlanta at New Orleans 1:00  | 177. | L. Angeles at Pittsburgh 1:00   |
|------|------------------------------|------|---------------------------------|
| 172. | Buffalo at Kansas City 1:00  | 178. | Minnesota at Chicago 1:00       |
| 173. | Cincinnati at N.Y. Jets1:00  | 179. | New England at Baltimore 2:00   |
| 174. | Cleveland at Washington 1:00 | 180. | Oakland at Denver 2:00          |
| 175. | Detroit at S. Francisco      | 181. | Philad'phia at N.Y. Giants 1:00 |
| 176. | Green Bay at Miami           | 182. | San Diego at Houston            |

#### NFL POST-SEASON GAMES

Weekend of December 26-AFC & NFC Divisional Playoffs Sunday, January 2—AFC Championship Game NFC Championship Game

Sunday, January 16-Super Bowl VI at New Orleans Sunday, January 23-AFC-NFC Pro Bowl

#### DENVER BRONCO RADIO NETWORK

Originating Station, KOA, Denver

Bob Martin, Larry Zimmer, Bob Rubin

| STATION and MARKET  |   |
|---|---|
| Colorado<br>KGIW—Alamosa<br>KBOL—Boulder<br>KNAB—Burlington<br>KVOR—Colorado Springs<br>KVFC—Cortez<br>KIUP—Durango<br>KFTM—Ft. Morgan<br>KCOL—Ft. Collins<br>KEXO—Grand Junction | Utah<br>KLO—Ogden<br>KMOR—Salt Lake City<br>KBRE—Cedar City<br>Montana<br>KBMN—Bozeman<br>KGHL—Billings<br>KMON—Great Falls<br>KBOW—Butte |
| KGUC—Gunnison<br>KBZZ—La Junta<br>KLMO—Longmont<br>KPUB—Pueblo<br>KWSR—Rifle<br>KVRH—Salida<br>KGEK—Sterling<br>KYOU—Greeley<br>KCRT—Trinidad                                     | Idaho<br>KBAR—Burley<br>KSKI—Hailey<br>Wyoming<br>KVOC—Casper<br>KFBC—Cheyenne<br>KWIV—Douglas<br>KSGT—Jackson                            |
| Nebraska<br>KNEB—Scottsbluff<br>KSID—Sidney<br>KCOW—Alliance<br>New Mexico<br>KENN—Farmington<br>KYVA—Gallup  | KOWB—Laramie<br>KASL—Newcastle<br>KPOW—Powell<br>KRAL—Rawlins<br>KVOW—Riverton<br>KGOS—Torrington<br>KWOR—Worland                         |

# Bronco Press Outlets

The Denver Broncos receive wide coverage from the news media in Denver and throughout the Rocky Mountain area. The outlets and individuals with whom the Broncos work most closely are listed below.

#### NEWSPAPERS, WIRE SERVICES

| Name            | Outlet              | Mailing<br>Address | Telephone |   |
|-----------------|---------------------|--------------------|-----------|---|
| Bick Lucas      | Denver Post         | Box 1709           | 297-1296  |   |
| Dick Connor     | Denver Post         | Box 1709           | 297-1296  |   |
| Jim Graham      | Denver Post         | Box 1709           | 297-1296  |   |
| Bob Bowie       | Denver Post         | Box 1709           | 297-1296  |   |
| Chet Nelson     | Rocky Mountain News | Box 719            | 892-5000  |   |
| Leonard Cahn    | Rocky Mountain News | Box 719            | 892-5000  |   |
| Bob Collins     | Rocky Mountain News | Box 719            | 892-5000  |   |
| Sports Editor   | Associated Press    | 650 15th St.       | 825-6353  | 1 |
| Bob Scott       | AP News Pictures    | 650 15th St.       | 825-6353  |   |
| Paul Harral     | United Press Int.   | 430 16th St.       | 255-1427  |   |
| Joe Marquette   | UPI News Pictures   | 400 W. Colfax Ave. |           |   |
| Howard Baxter   | Boulder Camera      | Boulder            | 442-1202  |   |
| Morris Fraser   | Gazette-Telegraph   | Colorado Springs   | 632-4641  |   |
| Gordon Crandell | Colo. Spgs. Sun     | Colorado Springs   | 633-3881  |   |
| Paul Moloney    | Daily Tribune       | Greeley            | 352-0211  |   |
| Bill McClatchey | Chieftain           | Pueblo             | 544-3520  |   |
| Ed Orazem       | Star-Journal        | Pueblo             | 544-3520  |   |
| Don Miles       | Journal-Advocate    | Sterling           | 522-1990  |   |
| Fred Kessenich  | Transcript          | Golden             | 279-5541  |   |
| Cliff Parker    | Sentinel            | Grand Junction     | 242-5050  |   |

#### RADIO, TELEVISION

| Bob Martin<br>Larry Zimmer<br>Bob Rubin | KOA-TV, Radio<br>KOA-TV, Radio<br>KOA-TV, Radio | 1044 Lincoln St.<br>1044 Lincoln St.                   | 244-4141<br>244-4141             |  |
|---|---|--|----------------------------------|--|
| Starr Yelland<br>John Connors           | KLZ-TV, Radio<br>KLZ-TV, Radio                  | 1044 Lincoln St.<br>123 Speer Blvd.<br>123 Speer Blvd. | 244-4141<br>292-3456<br>292-3456 |  |
| Lynn Sanner<br>Fred Leo<br>Mike Wolfe   | KBTV, KBTR Radio<br>KWGN-TV<br>KHOW             | 1089 Bannock St.<br>550 Lincoln St.<br>Petroleum       | 266-3601<br>222-9525             |  |
| Charley Vais                            | KOSI-KIMN                                       | Club Bldg.<br>14240 Montview                           | 266-2611                         |  |
| Ken Bell<br>Cliff Dodge                 | KBOL<br>KVOR                                    | Blvd., Aurora<br>Boulder<br>Colorado Springs           | 343-1430<br>444-1490<br>632-3536 |  |
|   |   |  |                                  |  |

This press, radio and TV guide was prepared for your information and convenience by the Public Relations staff of the Denver Broncos. The mailing address is 5700 Logan St., Denver, 80216. It is hoped this book will supply most of your basic information needs. However, if you desire more information, publicity materials or pictures, please contact Bob Peck, his assistant, Dick Maxwell, or secretary Lorraine Dieleman at any time.

Area Code, All Phones - 303

BRONCO OFFICE PHONE - 623-8778


Bob Peck's Home Phone - 986-0772

Dick Maxwell's Home Phone - 756-8523

SINCE 1880 COLORADO'S INDEPENDENT

### DAIRY





**UALITY CHEKI** 

General Office: 1200 - 13th St. • Denver, Colo. 80217 • 623-0111 Colorado Springs 633-3821

