


broncos





1974

PRE-SEASON SCHEDULE

Date		Opponent	Time	
Aug.	3	NEW YORK JETS	8 p.m.	
Aug.	10	MINNESOTA VIKINGS	8 p.m.	
Aug.	18	at San Francisco	1 p.m.	
Aug.	24	at Green Bay	8 p.m.	
Aug.	31	New England (at Spokane, Wash.)	6 p.m.	
Sept.	8	ATLANTA FALCONS	7:30 p.m.	

CHAMPIONSHIP SCHEDULE

Date		Opponent	Starting Time		
Sept.	15	LOS ANGELES	2 p.m.		
Sept.	22	PITTSBURGH	2 p.m.		
Sept.	30	at Washington (Mon.)	9 p.m.		
Oct.	6	at Kansas City	3 p.m.		
Oct.	13	NEW ORLEANS	2 p.m.		
Oct.	20	SAN DIEGO	2 p.m.		
Oct.	27	at Cleveland	1 p.m.		
Nov.	3	OAKLAND	2 p.m.		
Nov.	10	at Baltimore	2 p.m.		
Nov.	18	KANSAS CITY (Mon.)	7 p.m.		
Nov.	24	at Oakland	1 p.m.		
Nov.	28	at Detroit (Thanksgiving)	12:30 p.m.		
Dec.	8	HOUSTON	2 p.m.		
Dec.	15	at San Diego	1 p.m.		

Home Games Capitalized, All Times Local

Table of Contents

1974 Denver Broncos Schedule Inside Front C	over
Bronco Staff Personnel	
Club Directory	4
Gerald Phipps — Chairman of the Board	5
Allan Phipps — President	6
John Ralston — General Manager and Head Coach	7
Assistant Coaches	8-11
Others	1-13
The 1974 Season	
A Quick Glance	2
John Ralston Ouotes	3
A Position-By-Position Analysis	14-16
Player Profiles	17-42
1974 Draft Selections	43-44
Depth Chart	45
Veteran Roster	46-47
Rookie Roster	48
All-Time Draft List	
The 1973 Season	
1973 Game Results	54
1973 Statistics	
The Opposition	
Opponent Information	57-67
Bronco Historical Section	
All-Time Results	52-53
All-Time Pre-Season Results	53
The Record Book	69-78
All-Time Roster	79-82
Historical Highlights	82-09
Other Items	
Attendance By Season	
Bronco Road Homes	
Halftime Entertainment	. 89
NFL Schedule	90-91
Press Outlets	. 92

A Quick Glance

With the NFL's most loyal and optimistic fans rewarded with the long-awaited winning season, the Denver Broncos launch on phase two of their goal-setting program in 1974 with their sights set on a playoff berth, presumably meaning a championship of the AFC West along the way.

And for the first time in the 14-year history of the Denver franchise, most followers of Bronco football fortunes feel that the players needed to achieve champion-ship ambitions are already in uniform.

The change in the Denver fortunes since the arrival of positive thinking John Ralston in 1972 have been dramatic. First came the turn-around in attitude capped by Denver winning its final two games of Ralston's rookie season . . . a first in Denver. Then, with the ranks of the doubters dwindling, the Broncos fashioned their first winning season last year by posting a 7-5-2 mark which included seven straight weeks without a loss. The 1973 campaign was capped with a "play-off" appearance in Oakland in the last week of the season, with the winner taking all the marbles, and the Broncos winding up four points shy of the Raiders.

Now, when Ralston . . . the AFC Coach of the Year in '73 . . . claims his squad is ready to accept its responsibility as a bona fide contender, it only puts added pressure on the Bronco ticket office where a waiting list for season tickets passed the 17-thousand mark last March.

Although Ralston is constantly interested in upgrading his squad personnel, the coming season appears to be one where the job is to get the right people in the right positions and the right combinations on the field, rather than the familiar search for better players which had been the usual approach in the past.

The defense has solidified a great deal over the past two years, and simply starting over in camp with the same people who survived a shaky start in '73 only to improve weekly into a strong finish, should provide a much improved unit. The switch to more zone coverage is still not complete, but the inspired play of all-pro Paul Smith, the addition of linebackers Ray May and Bill Laskey, the ease in which veteran Bill Thompson made the change to strong safety, and the emergence of rookies Barney Chavous and Calvin Jones into 14-game starters, lends lots of optimism to this side of the line of scrimmage.

Offensively, the unit led by Charley Johnson returns, and this group spearheaded an attack that scored 41 touchdowns, led the AFC in pass offense, and was third in total offense. More depth appears in the offensive line, and a bevy of fine running back prospects are ready to challenge starters Floyd Little and Joe Dawkins.

One of the biggest battles of pre-season play may develop over the backup quarterback job between veteran Steve Ramsey and second-year pro John Hufnagel who spent 1973 on the inactive list but was impressive in practice sessions.

Coach Ralston Says:

"There's no question as to our goal for 1974. Our squad is determined to be a playoff team and we think we have the personnel to attain that goal. Although we are always interested in upgrading our squad, there's no question in our minds that we have the people on the 1974 squad to go all the way.

"We don't expect any wholesale personnel changes, but fans might see some shuffling of positions as our main job as coaches will be to find the right combinations, particularly on defense, that will make the Denver Broncos a championship squad.

"Although we came up five points short of making the playoffs last season, it was a good year for us and we think we now have the broad base needed so we can continue to build and to improve. Our seven-game unbeaten string in the middle of the 1973 season was just the tonic we needed to get us around the corner in the attitude department, and we now feel we have a talented, dedicated and confident team.

"We can't ask the offense to be much better, although we will have some interesting battles for jobs. Second year guard Paul Howard impressed us a great deal during his rookie season, and veteran George Goeddeke will be back after missing almost two full seasons to give us some real competition in that offensive line. The 41 touchdowns scored last season (38 by the offense, three by the defense . . . and a safety by the special teams) doesn't need a great deal of improvement. But, as everyone knows, a team never stays the same. It either improves or slips backward, and we'll be seeking ways to get even more points on the board.

"Defensively, we feel that just starting over in camp will make us much improved. We had several new people join us as the season progressed, and we experimented with several combinations. Actually we were a good defensive unit down the stretch, and we feel we can be formidable with the same people just by doing all of our experimenting in the pre-season so that when we start playing for keeps, we'll have it all together.

"There's no question that we matured as a team in 1973, and that our squad knows what is needed to be a championship team. The attitude is outstanding and there are several new players we feel can make a contribution. In other words, all the ingredients are there for a championship season, something the loyal fans of Denver so richly deserve and something our players are dedicated to providing."

Bronco Directory

BOARD OF DIRECTORS

Chairman of the Board Gerald H. Phipps
President
Vice PresidentsJohn Ralston, James H. Burris
Secretary Richard S. Kitchen, Sr.

ADMINISTRATIVE STAFF

General ManagerJohn Ralston
Assistant General Manager and Director of Player Personnel Fred Gehrke
Director of Public RelationsBob Peck
Corporate Treasurer
Ticket Manager
Director of Scouting
Assistant Director of Public RelationsDick Maxwell
Trainer Allen Hurst
Equipment ManagerLarry Elliott
Assistant Trainer Dave Kendall
Assistant Equipment Manager Ronnie Bill
Accountant
Assistant Ticket Manager Bob Burris
Administrative AssistantJoanne Parker
Secretaries Lorraine Dieleman, Becky Kleist,
Yolanda Saltus, Oneta Brame
Ticket Office Staff Emma Bobo, Betty Combs
ScoutsMac Speedie, Bernie Reed, Jack Hennemier, Bill
Daddio, Hugh Davidson, Ken Heizer, and Hank Johnson
Team Physician Dr. John Leidholt

COACHING STAFF

Head Coach John Ralston (California,	1951)
Defensive Coordinator Joe Collier (Northwestern,	
Defensive Line Richard "Doc" Urich (Miami (O.),	
Defensive BacksBob Gambold (Washington State,	1951)
Linebackers and Special	
Teams Myrel Moore (Cal-Davis,	1958)
Offensive Coordinator and Offensive	
Backfield Max Coley (San Jose State,	1950)
Offensive Line Jerry Frei (Wisconsin,	
Wide Receiver Kay Dalton (Colorado State,	1954)

MISCELLANEOUS

Stadium Denver Mile High Stadium (51,706)
Stadium Ticket Office Address . West 19th Ave. and Eliot St.
Bronco Administrative Offices
5700 Logan St., Denver 80216
Telephone Administrative Office — 623-8778
Ticket Office and Stadium — 433-7466
Team Colors Burnt Orange, Academy Blue and White
Pre-Season Camp

Gerald H. Phipps

Chairman of the Board



With nearly 28 years of participation in the Denver sports scene, Gerald H. Phipps has seen the Rocky Mountain area receive major league sports status.

In 1947, he became part of the organization that brought the Denver Bears here as members of the old Western League. The Bears, during the years that immediately followed that move, set minor league baseball attendance records that stood unchallenged for many years.

In 1961, one year after big league professional football had arrived in the form of the Denver Broncos of the American Football League, Phipps became a major owner and assumed duties as board chairman.

Four years later, he and his brother, Allan, became virtually the sole owners of the club.

Phipps, 59, is a member of the Denver Country Club, the Denver Athletic Club, Denver Club, Cherry Hills Country Club, Rolling Hills Country Club, Broadmoor Golf Club of Colorado Springs, and the Williams Club of New York.

He was born March 4, 1915, in Denver to Lawrence C. and Margaret Rogers Phipps and received his bachelor's degree from Williams College in 1936.

He was employed by the Denver & Rio Grande Western Railroad from then until he entered the Navy as an Ensign in May, 1942.

Following his separation from the service in 1945, he was employed by a general contracting firm in Denver until 1952, when he formed his present company, Gerald H. Phipps, Inc. In 1958, he was elected vice-president and treasurer of California Electric Power Co. and when that company merged with Southern California Edison Company late in 1963, he was named a director of the latter. He is a past president of the Associated Building Contractors of Colorado, Inc., a director and member of the Executive Committee of The First National Bank of Denver and a director of The First National Bancorporation, Western Federal Savings and Loan Association, Rio Grande Industries, and the Denver & Rio Grande Western Railroad. He is also a trustee of Colorado College. Mr. Phipps is also on the Board of Directors of the Denver Chamber of Commerce.

Phipps was married in New York City on September 24, 1937, to the former Janet Alice Smith. They have three daughters, and eight grandchildren.

Allan R. Phipps

President



Allan R. Phipps, President of the Broncos, has been an active member of the Denver sports and cultural community for a number of years.

At Williams College, where he received his bachelor's degree, he was a member of the tennis and swimming teams.

Phipps, 61, is also a partner in the law firm of Hughes & Dorsey; active in key non-candidate roles in the Republican party, including a stint as chairman of the GOP State Finance Committee, and serves on the governing boards of numerous organizations.

His posts include those of President of the Denver Museum of Natural History and Trustee of the University of Denver, of the Denver Museum of Natural History, of the Denver Symphony Society and of the Graland Country Day School.

Phipps was Alumni Trustee of Williams College and is a member of the Board of Trustees of the Winter Park Recreational Association and of the Board of Managers of St. Luke's Hospital in Denver.

In addition to his bachelor's degree from Williams in 1934, he received a degree in Jurisprudence from Oxford University in 1936 and a law degree from the University of Denver in 1937.

Phipps is a member of Phi Beta Kappa. He served in World War II as a Lieutenant Commander, U. S. Naval Reserve, in the Pacific Theater.

He is a director of Cherry Creek National Bank, South Denver National Bank, Belcaro Realty Investment Company, Highlander Hotel Corporation, and Van Schaack Corporation.

Phipps was admitted to the Colorado bar in 1938 and joined Hughes & Dorsey in 1946.

He is married to the former Clara Mitchell Van Schaack, and has two sons, a daughter, and two grandchildren.

John Ralston

General Manager-Head Coach

It took John Ralston just two years to turn the Denver Broncos into a winner—a feat never before accomplished in the club's 14-year history. The Broncos ended the 1973 campaign with a 7-5-2 mark and tied with Kansas City for second place in the tough Western Division of the AFC.



Ralston, himself, gained some well-deserved honors after the 1973 season, his second in the NFL. Ralston was named American Football Conference Coach-of-the-Year by UPI, AP, the Kansas City 101 Committee and by the Pro Football Writers of America.

There have been steady advances for the Broncos since Ralston joined the team as head coach and general manager in January of 1972. Denver climbed from the division cellar in John's first season and finished with a 5-9 record.

Then after starting with a 1-3 mark in 1973, the Broncos were defeated just twice in the final ten games of the NFL season. In fact, the Denver franchise faced a play-off berth if the Broncos would have been on top of the Oakland Raiders in the final game of the season. However, Oakland edged the Broncos, 21-17, to win the division title and a playoff berth.

Ralston's next goal is evident — a playoff berth for the

John joined the Broncos from Stanford after two Rose Bowl victories over impressive Big Ten competition. He began his Stanford stint on January 18, 1963. In nine seasons at the helm, he captured two Pacific Eight titles, while compiling an impressive 54-36-3 record. He reeled off eight straight winning campaigns, but winning was nothing unusual for him.

Before the Stanford job, Ralston was head coach at Utah State, where he held a 31-11-1 mark on four years. The Aggies were co-champions of the Skyline Conference in two of those years and the team played in the Sun and Gotham Bowls.

Ralston was also the head coach of the West team in the 1965, 1966 and 1969 Shrine games. But his outside activities did not stop there. He has coached at the Hula Bowl, served on the Peace Corps' 21-man Athletic Committee. officiated at several clinics, and fills his off-season calendar with countless speaking engagements.

After first gaining coaching experience as a student assistant in spring practice at California in 1951, Ralston served as an assistant at Mount Diablo High School in Concord, Calif. from 1951 through 1952. John then was appointed head coach at San Lorenzo High School in 1953 and remained there for two years. In 1956 he returned to Cal and served through 1958 as an assistant coach in various areas.

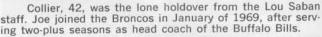
Born in Oakland, Calif., April 26, 1927, Ralston attended elementary and high schools in Norway, Mich. He served two and one-half years with the U.S. Marine Corps during and after World War II, before entering the University of California at Berkeley, where he graduated in 1951. Ralston was a linebacker on two of Cal's Rose Bowl teams.

He and his wife, Patty, were married in 1951, and they are the parents of three children — twin daughters, Terry and Sherry, and a son, Larry.

Joe Collier

Defensive Coordinator

In his first move in putting together an assistant coaching staff, John Ralston hired Joe Collier as the Broncos' defensive coordinator.



Born in Rock Island, III., Collier was graduated from Rock Island High. He attended Northwestern University and lettered three years as an end. In 1953, he captained the Wildcats and was named all-Big Ten. He played in the post-season Senior Bowl and East-West Shrine games.

Joe was drafted by the New York Giants but elected to bypass pro football as a player. He served in the Army from 1954-56 prior to joining the coaching staff at Western Illinois as a graduate assistant in 1957.

A year later he became a full-time member of the staff, serving under Lou Saban. He moved with Saban to Boston in 1960 and on to Buffalo two years later. Joe was named head coach of the Bills in 1966.

He and his wife, Shirley, have three children; Julie, 16; Lisa, 14; and Joel, 10.

Max Coley

Offensive Coordinator

The record speaks for itself as far as Max Coley's presence is concerned on the Bronco staff. After joining Denver as offensive coordinator in 1972, his area showed marked progress.

In his first year, Coley's offensive unit upped the TD production from 18 (in 1971) to 38 in 1972 and to 41 in 1973.

Max came from the Pittsburgh Steelers where he was offensive backfield coach for three years. Coley also handles the offensive backfield for Denver.

Max, 46, is a native of Tulsa, Okla., and he split his college career between Northeastern Oklahoma A&M and San Jose State, where he graduated from in 1950.

After coaching stints in the California high school system, and at his alma mater, Coley spent ten years as offensive backfield coach at the University of Oregon before joining the Steelers in 1969.

At Oregon, Max helped develop one of the nation's most productive college offensive units, and during his tenure with the Ducks, they averaged better than 300 yards and three TDs per game.

Coley and his wife, Ann, have four children: Max Lynn, Rick, Debra Ann and Melinda Jane.



Bob Gambold

Defensive Backfield Coach

Bob Gambold, 44, a Ralston aide at Stanford for nine years, is Denver's defensive backfield coach.

Gambold served as defensive coordinator and linebacker coach at Stanford, after completing a two-year stint with Tommy Prothro at Oregon State. Bob also has had coaching assignments at Washington State for five years and at Everett (Wash.) Junior College.

A native of Longview, Wash., Gambold is a 1951 graduate of Washington State, where he was a standout quarterback and a varsity basketball player. Following graduation, he served his alma mater as freshman football coach and basketball coach.

Gambold then served two years as a quarterback in the pros with Philadelphia in '53 and Chicago's Cardinals in '54.

Gambold has four children: Valerie, 22; Robin, 21; Barry, 17; and Victoria, 16. Bob and his wife, Shirley, live in west Denver.



Richard 'Doc' Urich

Defensive Line Coach

Guiding the Broncos' defensive line is Richard "Doc" Urich. He joined the Broncos in 1972.



Urich, 45, coached the defensive line in 1971 for the Buffalo Bills, after spending 1969 and 1970 as head football coach at Northern Illinois University. He also is the former head coach at the University of Buffalo.

A 1951 graduate of Miami (O.) University where he was a standout end, Doc counted such grid names as Paul Dietzel, Carmen Cozza, Ara Parseghian and Bo Schembechler among his teammates, and was coached by Sid Gillman and Woody Hayes.

Following graduation, Urich launched his coaching career at Massillon (Ohio) High School before returning to his alma mater. He then joined Parseghian's staff at Northwestern for eight years before the entire staff made the transition to Notre Dame in 1964.

Urich and his wife, Pat, have two children: Cynthia, 22, and Danny, 19.

Jerry Frei

Offensive Line Coach

After serving five years as head coach at Oregon, Jerry Frei joined the Denver staff as offensive line coach in 1972.

A 1948 graduate of Wisconsin, Jerry joined the Ore-

gon staff and spent 12 years under Len Casanova before being named head coach in 1967. His Duck teams made steady improvements and in 1970 Oregon took second place in the Pacific Eight Conference. He was named UPI "Coach of the Week" twice during 1970 after beating Southern California and Air Force.

After college graduation, Frei, 50, moved to coaching at the high school level in Oregon. In 1952 he entered the college ranks as line coach at Willamette University until 1955 when he joined the Oregon staff.

At Wisconsin, Jerry lettered three years as a lineman, where he played beside such greats as Pat Harder, Dave Schreiner and Elroy Hirsch.

Jerry and his wife, Marion, have five children: David, 26; Judy, 23; Terry, 19; Susan, 15; and Nancy, 12.

Kay Dalton

Wide Receiver Coach

Kay Dalton, who had spent 1973 as a special assistant in the Broncos' scout-

ing department, is the team's new wide receiver coach.

Dalton, 42, who had served with the offensive football staff at the University of Colorado, joined the Bronco staff in August of 1973.

Dalton's coaching experience, in addition to his two seasons at Colorado, include head coaching jobs at Trinidad J.C., and Western State at the collegiate level, and with the Montreal Alouettes in the Canadian Football League.

A native of Moab, Utah, Dalton is a 1954 graduate of Colorado State and was offensive coordinator for the British Columbia Lions from 1969-70, prior to joining the CU staff

Kay and his wife, Phyllis, live in Boulder with their three children, Mary Lou, 15; Sharon Kay, 13; and Keith, 11.



Myrel Moore

Linebacker and Special Teams Coach

Myrel Moore, former assistant at the University of California at Berkeley, will coach the Broncos' special teams again in 1973, and will add duties as linebacker coach.



Moore, 39, was a member of Ray Willsey's staff at California since 1964. He served Willsey as offensive and defensive coordinator, at different times during his California stay.

He went to Cal-Berkeley from Santa Ana Junior College where he served as head coach in 1963. He was at Santa Ana J.C. since 1959 as an assistant coach.

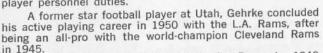
The youngest member of the Broncos coaching staff is a former All-Conference end and Small-College All-American at Cal-Davis, where he graduated in 1958. He played for the Washington Redskins as a defensive back in 1958.

Myrel and his wife, Jackie, have two children: Michelle Rene, 14, and Michale Damon, 10.

Fred Gehrke

Assistant General Manager Player Personnel Director

Fred Gehrke, 56, a workhorse for the Bronco organization since January of 1965, has added the title of assistant general manager to his player personnel duties.



He started his pro career with the Rams in 1940 and then played with the Los Angeles Bulldogs in the wartime Pacific Coast League from 1941 through 1944.

During that time he also worked in the Engineering Design Division of the Northrup Aircraft Co. A technical artist, he is responsible for the helmet design presently worn by the Los Angeles Rams. He received the first Dan Reeves award from the Hall of Fame in 1972 for his helmet design idea. Previously he was an outstanding scholarathlete at Utah in 1937, 1938 and 1939. Also, he held the record in the javelin and was the conference diving champion for 3 years.

Gehrke remained close to the game after his retirement and did color commentary with Tom Harmon on radio and television football broadcasts for 13 years. Gehrke has five children - four daughters and a son. Fred and his wife, Jean, live in Arvada.





Carroll Hardy

Director of Scouting

Carroll Hardy, 41, assumed the duties of Director of Scouting in June of 1970. He is responsible for assessing the talent of hundreds of college athletes that become eligible for the pros each year,

and deciding which of them can play football professionally. Hardy has long been considered one of the greatest athletes produced by Colorado since winning a modern record of 10 letters at the University of Colorado (four each in football and baseball and two in track.)

After his graduation from the U. of Colorado in 1955 with a degree in education, Carroll signed a baseball contract with the Cleveland Indians and was drafted in the third round by football's San Francisco 49ers, and played that year as a wide receiver and a running back.

The '56 and '57 seasons were spent in the Army, but he returned to Cleveland in 1958 and was used as an outfielder until 1960 when he was traded to the Red Sox. In 1961 Carroll became the only man ever to pinch hit for Ted Williams.

The year 1963 found Hardy with the expansion Houston Colt 45's, where he remained until 1965 when he was traded to Minnesota. During the fall of '65 he became associated with the Broncos as a scout.

In 1969 Carroll became assistant ticket manager for the Broncos and held the position until being named to his new post. Hardy and his wife, Janice, were married in 1956 and have three children - Jay, 17; Jill, 16; and Lisa, 13. They reside in Boulder.

Allen Hurst

Trainer

The duties of trainer fall on the shoulders of Allen Hurst, a man who has been in the business since he was 15.

Hurst, 33, was born in Houston, Texas, and took up training in his freshman year

in high school. After his graduation in 1959, he accepted a four-year scholarship to train at Texas Christian University.

During his stint as student trainer at TCU, he commuted to Houston where he was on the staff of the Oilers. While with the Oilers training staff, Houston played in the AFL Championship Games of 1960, 1961, and 1962.

He was graduated from TCU in 1963 with a degree in

physical education and a minor in biology. He then joined the Broncos and has been in the post of head trainer since.

Allen and his wife, Patsy, were married in 1963 and live in Lakewood. They are parents of sons Gregory, 3, and Justin, 2.

Hurst is assisted by Dave Kendall, 31, former trainer at the University of Pacific.



Larry Elliott

Equipment Manager

Responsible for handling the large amount of equipment needed by a professional football team is Larry Elliott, 37.

Larry began his career in athletics at the age of 13 when



his parents moved the family to Colorado. At St. Mary's High School in Colorado Springs, he won a total of 10 varsity letters in football, basketball and baseball. A number of scholarship offers in both football and baseball followed his graduation in 1955, but Larry opted for the Air Force.

During his four years in the service at such spots as Hawaii, Guam, The Philippines, Japan and Tripoli, athletics were not forgotten. While stationed at Tripoli's Wheelus Air Force Base he won All-European honors as a third baseman.

Following his discharge from the service, Elliott worked as an assistant manager of a finance company, bookkeeper and as assistant athletic equipment manager for the Air Force Academy. He was recommended for the Bronco position in 1965 by Air Force Academy equipment manager Artus Smith; a position he has held since.

Elliott and his wife, Margaret, who reside in Lakewood, were married in 1959 and have five children-Timothy, 14; Troy, 12; Thomas, 8; Terry, 7; and Tammie, 5.

He is helped by Ronnie Bill, 35, assistant to Elliott since 1969.

Did you know ... **Bronco Season Tickets**

1960 —	2,675	1967 — 24,650
1961 —		1968 — 27,348
1962 —	5,042	1969 — 31,936
1963 —	7,624	1970 — 43,580
1964		1971 — 47,500
1965 —	22,905	1972 — 48,000
1966 —	18,898	1973 — 48,000
	1974 —	49,000

Position-By. Position

THE OFFENSE

The true mark of a good offense can best be measured in touchdowns produced, and in this regard the Bronco forecast for 1974 is very bright.

After a TD production of just 18 in 1971, John Ralston came upon the Denver scene and helped bring a grand change which saw the team cross the goal line 38 times in 1972 and 41 in 1973, the latter for a club mark. The record of 41 represented a balanced attack as 16 of the touchdowns came via rushing, 22 by the pass and three by returns.

QUARTERBACKS

It was not by accident that the Broncos offense improved with the acquisition in 1972 of CHARLEY JOHNSON, a veteran of 13 NFL campaigns. Johnson has had postseason knee surgery, but is expected to be full go again by the summer. Johnson was named UPI's all-AFC first team quarterback after completing 184 of 346 passes good for 2,465 yards. A stiff battle is expected to develop for the back-up spot. Vet STEVE RAMSEY and second-year pro JOHN HUFNAGEL will undoubtedly see most of the preseason action at QB. Ramsey is entering his fifth season, and was the back-up to Johnson all of 1973. When Charley was hurt during the Jets' game, Steve came in and promptly threw a 76-yd. TD toss to Haven Moses to ice the game. Hufnagel was inactive the entire 1973 season, but was impressive during trial times in the '73 pre-season. DONALD GRAY from Cal State at Northridge is a free agent.

RUNNING BACKS

Possibly the most fortified position on the Bronco team, as the incomparable FLOYD LITTLE combines with fullback JOE DAWKINS to give Denver a most explosive rushing game. Together in 1973, these two provided an overall yardage mark of 2,437 (combining rushing and receiving). Little is pro football's 11th all-time rusher, and the last two seasons has scored 13 TDs each year, the team record. Ready, willing and very able are the back-up personnel OTIS ARMSTRONG, Denver's Number One choice in 1973, and BOBBY ANDERSON, also a previous Number One. When one adds reliable FRAN LYNCH plus impressive OLIVER ROSS, a second year runner, it's easy to see why Denver is in great shape for running backs. STEVE BU-CHANAN (11th round) was the sole rusher drafted, but rookie fullback JON KEYWORTH was obtained in a trade with Washington.

WIDE RECEIVERS - TIGHT ENDS

Two of the four Broncos who participated in the Pro Bowl come from this group. Tight end RILEY ODOMS, in only his second season, led the Broncos in receptions with 43 catches good for 629 yards and seven touchdowns. Riley was also a consensus selection to the all-AFC team and made several all-pro squads. The other participant was HAVEN MOSES, the top deep threat as a wide receiver. MOSES caught 28 passes, eight for touchdowns. JERRY SIMMONS, the other starting wide receiver, averaged 19.2 yards per catch in his finest season last year. He continued to be one of the game's fine blockers and thus held off the strong

challenge of vet GENE WASHINGTON for a starting role. Washington came to Denver from Minnesota and caught 10 aerials, three for scores. Perhaps the best all-around athlete on the squad is BILL VAN HEUSEN. Also, the third ranked punter in the NFL last season, Billy saw spot duty as a wide receiver, catching eight including a 62-yard TD against Houston. BILLY MASTERS yielded his tight end starting role to Odoms, but still saw considerable action, and remains an excellent blocker. Promising young veterans JEFF BAKER and MARV FRAZIER hope to crack the active list this year, while BOYD BROWN (17) is the lone tight end draft choice, while JOHN WINESBERRY (6) was the wide receiver selected. Free agents include TOMMY STRAHAN, ART MILLER and CEPHUS WEATHERSPOON.

OFFENSIVE LINE

Probably the most underrated, and definitely the most under publicized unit on the Bronco team. This line allowed enemy players to get to Bronco signal-callers just 27 times, ranking only behind Miami and Cincinnati in that department. MIKE CURRENT, who has now started 84 straight games at right tackle, is the senior member of the starting group. He teamed with MARV MONTGOMERY, a first round choice in 1971 at tackle, while LARRON JACKSON and TOMMY LYONS held down the guard spots with veteran BOBBY MAPLES at center. When a broken leg sidelined Montgomery, Jackson moved to left tackle, and was replaced at guard by MIKE SCHNITKER, and the Bronco offense hardly missed a beat. Montgomery had a bone graft performed on his leg in May, and it is hoped he'll be ready for the regular season. Second year guard PAUL HOWARD plus versatile GEORGE GOEDDEKE will challenge along the line for starting duty. TOM HUMPHREY and MIKE ASKEA, both young performers, provide backup help, while drafted linemen include impressive CLAUDIE MINOR (3) and DAR-RELL AUSTIN (16). Long-time Bronco center LARRY KA-MINSKI retired after 1973. Free agents are LeFRANCIS ARNOLD, a guard, and R. W. HICKS, a center.

THE DEFENSE

The forecast for an improved defense is strong in Broncoland for 1974. With the mid-season addition of Ray May at one linebacker spot in 1973 plus good back-to-back drafts, John Ralston feels the Denver defense is a training camp away from being one of the better units around the NFL. The Broncos in 1973 embarked on more zone defense and admittedly it took several weeks for the transition.

DEFENSIVE LINE

Pro bowler PAUL SMITH and LYLE ALZADO anchor an improving and young defensive line. The Broncos slipped a bit in the number of sacks recorded (36), but this still was fifth in the AFC. Smith was again selected by his teammates as the top defensive star on the team, while recording 11 sacks, 106 tackles and 40 QB harrassments. Smith and PETE DURANKO hold down the tackle posts, while second year pro BARNEY CHAVOUS combines with Alzado at the ends. Chavous improved week-by-week and is being counted upon for years to come. Good young prospects provide the back-up help, as ED SMITH, JOHN GRANT and newcomer CARL WAFER (2) are set for 1974, as is veteran JERRY INMAN. All in all, this group should get better and better each week, and the maturing of the young people present will help considerably.

LINEBACKERS

Undoubtedly, this unit underwent the most change and still showed improvement from season's beginning to end. Unfortunately, injuries played a large part in the shuffling of personnel, but the biggest events in 1973 were the trades which brought two starters to Denver in BILL LASKEY and RAY MAY. Both former Baltimore Colts, Laskey was the first acquisition, and promptly moved into a starting job on the strong side. Bill was injured in late November, and second year man TOM JACKSON played well in relief. It is expected a strong battle will develop during the summer for the spot. May was a fixture on the weak side after he came from the Colts. TOM GRAHAM, beginning his third season, performed well in the middle, and will get added help from RANDY GRADISHAR, Denver's top choice of 1974. MIKE SIMONE, CHIP MYRTLE, JIM O'MALLEY, and KEN CRITER are all veterans and give Denver good depth for the first time in many years. LARRY CAMERON (12) was the other drafted linebacker, while SCOTT SPRATFORD, ED CLIFFORD and RALPH COLEMAN are free agents.

DEFENSIVE BACKS

A top quality unit makes up this category, as Denver will try to improve an already good record of 1973 which saw only 16 touchdown passes thrown against the Broncos. BILL THOMPSON moved from cornerback to strong safety last season and performed so well many believe he is of allpro caliber now. CHARLES GREER moved from strong to weak safety, and saw action along with veterans MAURICE TYLER and JOHN PITTS. Thompson is the cream of the group, as 1973 saw the six-year pro intercept three passes one for a TD, and recover a fumble against Oakland returning it 80 yards for six points. At cornerback, CALVIN JONES, at 5-7, 170, performed very well for a rookie 15th round draft choice. Jones displayed his fine jumping ability in defending successfully against taller foes. On the other side, LEROY MITCHELL will receive a stiff challenge from former Pittsburgh Steeler JOHN ROWSER. Rowser was obtained in a trade for two 1974 draft choices. Thompson and Jones were the only two players of this group to start all 14 games, so this unit obviously was slowed by the continual shuffle of personnel in 1973. Draft choices OZELL COLLIER (4), CHARLIE JOHNSON (10) and RICH MARKS (14) will get a good look in camp, along with free agents JIM TOM-LIN, CB, JAMES RAY, S, and RON WYATT, S.

PLACEKICKING

JIM TURNER went over 100 points for the first time as a Bronco in 1973, collecting 106 points. That gives Jim 993 career points, which makes him the seventh leading scorer in the history of pro football. As a field goal kicker, Turner rates with the very best of all time. He made 22 of 33 last season, not missing from within the 30-yard line. He also owns the longest active string of successful PATs with his mark of 211 and counting. The NFL record is 234. Turner also handles the kickoffs.

PUNTING

BILL VAN HEUSEN just seems to get better and better with each season. A veteran of seven knee operations, Bill had his best season in 1973 as a pro, averaging 45.1 yards to finish with the third best mark in the NFL. Van Heusen unloaded punts of 72 and 78 yards last season for career highs. Bill also doubles as a wide receiver, where he caught eight balls last year for 149 yards. LARRY STEELE and PETE BERKSON are free agent candidates.

Player Profiles

LYLE ALZADO Defensive End Birthdate—April 3, 1949 Birthplace—Brooklyn, N.Y. Residence—Denver, Colo. How Acquired—Draft #4a, 1971 College—Yankton Height—6-3 Weight—265 Year with Broncos—4th

PRO: Was second to Paul Smith in defensive linemen categories in 1973. Has improved his rush defense the last couple years. Compiled 9 QB sacks and 31 harassments plus 82 tackles in 1973. Had successful shoulder surgery in off-season. Should make good run for all-star status in 1974. Became starter in 1971 when veteran Pete Duranko was lost for year in pre-season. One of quickest down linemen with 4.75 time in 40.

COLLEGE: First player drafted in NFL from Yankton College. Led his team to 6th national ranking among small colleges and was MVP in Copper Bowl. A two-time All Tri-State Conference player after moving to defensive end from line-backer. Played in College All-Star game. Has degree in special education with interest in teaching handicapped children. Finished schooling in off-season . . . Former Golden Gloves regional heavyweight champion (Omaha), and once had 27 straight wins as amateur boxer. Pronounced AL-ZAY-do. Has bench pressed 500 pounds and dead lifted 595.

BOB ANDERSON Running Back Birthdate—Oct. 11, 1947
Birthplace—Boulder, Colo.
Residence—Denver, Colo.
How Acquired—Draft #1, 1970
College—Colorado
Height—6-0
Weight—212
Year with Broncos—5th

PRO: Lost starting job to Joe Dawkins in 1973, but is expected to give Dawkins strong challenge this Fall. Only carried the ball 19 times, but did tie club mark for passes caught in a single game when he grabbed 13 versus Chicago. Was headed to best rushing year when he was felled after nine games in 1972. Ended season with 319 yards and a fine 4.4 per attempt average. Was the second first round choice ever signed by Broncos. Top rushing game was 106 yards in 1971 in win over San Diego. Had successful knee surgery in off-season. Has successful boys camp in summer and was involved in YMCA and Boys' Club. Does PR work for local bank. Active member of Fellowship of Christian Athletes.

COLLEGE: Shifted from quarterback to halfback as senior and was a near unanimous All-America selection. Held 18 CU varsity records, including rushing for 354 yards in Liberty Bowl win over Alabama. Played quarterback in 1970 Hula Bowl and was named game's MVP.

		RUSHING		
Year 1970 1971 1972 1973	No. 83 139 72 19	Yds. 368 533 319 61	Avg. 4.4 3.8 4.4 3.2	1D 4 3 1
Totals	313	1281	4.1	9

			RECEIVING	G			
	Year 1970 1971 1972 1973	No. 9 37 23 15	Yds. 140 353 216 153		Avg. 15.6 9.5 9.3 10.2	0 1 1 0	
	Total	ls84	862		10.3	2	
			PASSING				
Year 1970 1971 1972 1973	Att. 7 3 3 3	Comp. 4 1 1 2	Int. 0 0 0	Yds. 59 48 14 47		Pct. .571 .333 .333 .666	10 0 1
Tota	ls15	3	0	168		.533	1
		KI	CKOFF RET	URNS			
	Year 1970 1971 1972	No. 21 8 1	Yds. 520 187 13		Avg. 24.8 23.4 13.0	0 0	
	Tot	tals30	920		24.0	0	
			SCORING				
	Year 1970 1971 1972 1973	4 4 2 1	PAT 0 0 0		FG 0 0 0 0 0 0	7etal 24 24 12 6	
	Totals	11	0		0	66	

OTIS ARMSTRONG Running Back

Birthdate—Nov. 15, 1950
Birthplace—Chicago, III.
Residence—Denver, Colo.
How Acquired—Draft 1, 1973
College—Purdue
Height—5-10½
Weight—196
Year with Broncos—2nd

PRO: Saw limited action in 1973 as Floyd Little's back-up, but did forecast his future with superb effort in Pittsburgh game where he carried four times for 30 yards. He scored his first touchdown as a pro versus Chicago on a 36-yard pass.

COLLEGE: Holder of every Purdue rushing record and most Big Ten marks. As a senior, carried ball 243 times for 1,361 yards and nine TDs. Career rushing total of 3,315 yards vs. major college opponents more than any active NCAA player. Finished 6th on NCAA all-time rushing list. Broke Big Ten 3-year rushing mark by Michigan's Billy Taylor and 4-year record by Wisconsin's Alan Ameche. Was first Big Ten player since 1945 to win league's total offense title without throwing a pass. Consensus All-American (AP, UPI, Coaches, Sporting News, NEA). Majored in Physical Education. Averaged 123.7 yards per game rushing in 1972. Winner of Swede Nelson Award and the Chicago Tribune Silver Football Award. A top game in 1972 was 233 yards vs. Northwestern. In final game of season, carried 32 times for 276 yards in mud vs. Indiana. Selected for both Coaches' All-America and College All-Star games.

PROFESSIONAL RECORD

		RUSHING		
Year	No.	Yds.	Ave.	TD
1973	26	90	3.5	0
		RECEIVING		
Year	No.	Yds.	Ave.	TD
1973	2	43	21.5	-1
	KI	CKOFF RETUR		
Year	No.	Yds.	Ave.	TD
1973	20	472	23.6	0
		SCORING		
Year	TD	PAT	FG	Total
1973	1	0	0	6

MIKE ASKEA Tackle Birthdate—Jan. 7, 1951
Birthplace—Visalia, Calif.
Residence—Denver, Colo.
How Acquired—Draft 7a, 1973
College—Stanford
Height—6-4
Weight—260
Year with Broncos—2nd

PRO: Saw action in four games for Broncos in 1973. Used mainly as relief at tackle. Will get good shot to make active roster as back-up in 1974.

COLLEGE: Two-year starter at Stanford at offensive tackle. Played at tight end in junior college.

JEFF BAKER Wide Receiver Birthdate—Aug. 29, 1947
Birthplace—San Diego, Calif.
Residence—San Diego, Calif.
How Acquired—Free Agent, 1973
College—San Diego State
Height—6-0
Weight—182
Year with Broncos—1st

PRO: Spent entire 1973 season on inactive list. Has good hands and movement. Compared by Bronco coach John Ralston to former Denver player, Rod Sherman.

COLLEGE: Attended U.S. International before going to San Diego State.

BARNEY CHAVOUS

Defensive End

Birthdate—Mar. 22, 1951
Birthplace—Aiken, S.C.
Residence—Denver, Colo.
How Acquired—Draft 2, 1973
College—South Carolina State
Height—6-3
Weight—252
Year with Broncos—2nd

PRO: Barney had a good rookie season in 1973 improving week-by-week. He won post-season honors on the Pro Football Weekly All-Rookie team and was voted rookie of the year by the Pittsburgh Courier. Started every game, one of two rookies to do so. Needs work on his pass rush, but is expected to continue to improve. Compiled four QB sacks and 48 tackles as rookie.

COLLEGE: 1972 Little All-America Team (AP & Coaches). All-American by Football News, Kodak, Pittsburgh Courier, Courier Lineman of the Year, Football News All-American. Participated in North-South Shrine Bowl, Senior Bowl, and Coaches' All-America games. Three year starter at SCSC. Same school as Deacon Jones.

RALPH COLEMAN

Linebacker

Birthdate—Aug. 31, 1950
Birthplace—Spartanburg, S.C.
Residence—Spartanburg, S.C.
How Acquired—Free Agent, 1973
College—North Carolina A&T
Height—6-4
Weight—216
Year with Broncos—1st
Pro Year—2nd

PRO: Played in one game for Dallas Cowboys in 1972. Selected by Dallas in 8th round of 1972 draft.

KEN CRITER Linebacker

Birthdate—Feb. 17, 1947
Birthplace—Fond du Lac, Wis.
Residence—Denver, Colo.
How Acquired—Free Agent, 1969
College—Wisconsin
Height—5-11
Weight—223
Year with Broncos—6th

PRO: Led special teams in 1973. Had late season fan club, "Criters Critters." Trademark is aggressiveness and hustle. Always one of leading tacklers on punt and kickoff teams. Can play any of the linebacking spots. Primarily a blocker on kickoff return team, he returned four vs. Philadelphia in 1971.

COLLEGE: Was All-Big Ten twice and All-America once as linebacker at Wisconsin. Set Big Ten record for most tackles in one season. Holds degree in landscape architecture from Wisconsin.

PROFESSIONAL RECORD KICKOFF RETURNS						
Year 1969 1970 1971	No. 3 2 5	Yds. 31 20 81	Avg. 10.3 10.0 16.2	0 0 0		
TOTALS	10	132	13.2	0		
Year 1973	No.	PUNT RETURNS Yds.	Ave.	TD		

MIKE CURRENT Offensive Tackle

Birthdate—Sept. 17, 1945
Birthplace—Lima, Ohio
Residence—Denver, Colo.
How Acquired—
Draft #3a, 1967
College—Ohio State
Height—6-4
Weight—274
Year with Broncos—8th

PRO: Helped pace offensive line which truly had a great year in 1973. Bronco quarterbacks were sacked but 27 times last season, third in the NFL. Still has many years ahead at age 29. Has started 84 consecutive games for Denver at right tackle. Good pass blocker. As rookie in '67, he faltered and wound up with Miami for brief period before rejoining Broncos as taxi squad member. Has own radio show.

COLLEGE: A two-year starter for Ohio State where he also handled punting duties. Played in Coaches' All-Star Game following senior season. Has degree in marketing from OSU. Member of Fellowship of Christian Athletes.

JOE DAWKINS Running Back

Birthdate—Jan. 27, 1948
Birthplace—Los Angeles, Calif.
Residence—Los Angeles. Calif.
How Acquired—Trade
with Houston, 1971
College—Wisconsin
Height—6-2
Weight—223
Year with Broncos—4th
Pro Year—5th

PRO: His 4.4 rushing average indicates the type of year he had in 1973. Had 100-yard rushing effort versus Jets. Had 72-yard TD run versus Chiefs in K.C. Received opportunity to start when Bob Anderson was hurt after ninth game of '72 season. Joined Broncos after start of '71 season in deal which sent Dickie Post to Oilers. Was Houston's leading

rusher as a rookie in 1970. Top game that year was 143 yards vs. Cleveland. Older brother is Don McCall, who was a running back for San Diego. Single.

COLLEGE: Played two years at Wisconsin where he rushed for 816 yards on 188 carries for a 4.3 average.

PROFESSIONAL RECORD

		RUSHING		
1971 (Hous.) 1972 (Den.)	No. 124 42 56 160	Yds. 517 135 243 706	Avg. 4.2 3.2 4.4 4.4	2 2 2 2 2
Totals	382	1321	3.5	8
		RECEIVING		
Year 1970 (Hous.) 1971 1972 1973	No. 15 9 18 30	Yds. 94 53 242 329	Avg. 6.3 5.9 13.4 11.0	0 0 0 0
Totals	.72	718	10.0	0
		SCORING		
1970 (Hous.) 1971 1972 1973	TD 2 2 2 2 2 2 2	PAT 0 0 0 0 0	FG 0 0 0 0 0 0 0 0 0 0 0 0 0 0 0 0 0 0 0	Total 12 12 12 12 12 12 12 48
Totals			.0	40
		KICKOFF RETURNS		
Year 1971 (Denver) 1972 1973	No. 2 15 10	Yds. 34 357 222	Avg. 17.0 23.8 22.2	0 0 0
Totals	. 27	613	22.7	0

TOM DOMRES Defensive Tackle

Birthdate—Oct. 19, 1946
Birthplace—Briggsville, Wis.
Residence—Briggsville, Wis.
How Acquired—Trade
with Houston, 1971
College—Wisconsin
Height—6-3
Weight—260
Year with Broncos—4th
Pro Year—6th

PRO: Suffered knee injury which required surgery at start of 1973 season. Is fully recovered. Played in 11 games for Broncos in 1972 at defensive tackle. Came to Denver from Houston with Joe Dawkins after start of '71 season. Started for two years with the Oilers after being a 10th round draft pick in '68.

COLLEGE: Was All-Big Ten defensive tackle.

PETE DURANKO Defensive End

Birthdate—Dec. 15, 1943
Birthplace—Johnstown, Pa.
Residence—Denver, Colo.
How Acquired—Draft #2,
1967 (1966 Future)
College—Notre Dame
Height—6-2
Weight—250
Year with Broncos—7th

PRO: Steady player. Started in all regular season games last year. Can play both defensive tackle and end. Was credited with 58 tackles and 5 QB sackings in 1973. Missed entire

1971 season after knee injury suffered during pre-season. Tough vs. the rush. Recovered fumble for winning TD in pre-season win over Vikings, the game in which he was injured in 1971. Started pro career as linebacker but switched to defensive end late in rookie year.

COLLEGE: Was AP, UPI and Coaches All-America selection as defensive end at Notre Dame. Participated in North-South Game and was named MVP after making tackles all over field and scoring on a 24-yard interception. Played in College All-Star game. An economics major at Notre Dame.

MARV FRAZIER Wide Receiver

Birthdate—May 20, 1951
Birthplace—Philadelphia, Pa.
Residence—Philadelphia, Pa.
How Acquired—Free Agent, 1973
College—Cheyney (Pa.) St.
Height—6-0
Weight—180
Year with Broncos—1st

PRO: Marv suffered knee injury in 1973 pre-season camp and was operated on. Has excellent speed and is expected to see plenty of action during pre-season, '74.

COLLEGE: Coached by former Bronco great, Billy Joe.

GEORGE GOEDDEKE Center—Guard—

Center—Guard Tackle Birthdate—July 29, 1945
Birthplace—Detroit, Mich.
Residence—Arvada, Colo.
How Acquired—
Draft #3b, 1967
College—Notre Dame
Height—6-3
Weight—253
Year with Broncos—7th

PRO: Still recuperating from 1972 knee injuries during 1973. Will help if George can make comeback after two years off. Can play any of offensive line positions. Suffered that knee injury in second game of 1972 (San Diego) and missed remainder of season. Was starting guard for four years until injuries felled center Larry Kaminski in 1971 when Goeddeke became starting center for last 11 games. A gifted athlete, was named to AFL All-Star team in 1969.

COLLEGE: At Notre Dame he was UPI second team All-American. Played in College All-Star Game as a center. A marketing major at Notre Dame.

TOM GRAHAM Linebacker

Birthdate—April 15, 1950
Birthplace—Los Angeles, Calif.
Residence—Denver, Colo.
How Acquired—Draft #4, 1972
College—Oregon
Height—6-2
Weight—235
Year with Broncos—3rd

PRO: Started every game in 1973 for Denver. Could be tried at outside linebacker. As a rookie, became starting middle linebacker in sixth game of season versus Oakland (Denver won, 30-23). Very aggressive player. Selected in fourth round with choice gained from Minnesota for Al Denson. Intercepted two passes in 1972.

COLLEGE: Received honorable mention All-American at Oregon where he was coached by Bronco aide Jerry Frei. Played on same teams as Bobby Moore, wide receiver with St.

Louis. Recorded 20 tackles in college debut vs. Utah. Sociology major. Interested in off-season work with juvenile rehabilitation.

PROFESSIONAL RECORD

| INTERCEPTIONS | Year | No. | Yes. | TD | 1972 | 2 | 10 | 0

JOHN GRANT Defensive End

Birthdate—June 28, 1950
Birthplace—Boise,Idaho
Residence—Denver, Colo.
How Acquired—Draft 7b, 1973
College—Southern California
Height—6-3
Weight—235
Year with Broncos—2nd

PRO: Played in 13 of Denver's 14 regular season games in 1973. Can play either defensive end or defensive tackle. Also valuable member of Bronco special teams. Low handicap golfer.

COLLEGE: UPI All-Coast, Football News All-American (2nd Team), Football Writers All-America, AP All-Coast, AP 2nd Team All-American. A three-year starter for USC . . . played some offensive tackle as sophomore. Started at defensive end last two years. Was teammate of Bronco Marv Montgomery. Majored in Business Administration.

CHARLES GREER Safety

Birthdate—April 4, 1946 Birthplace—Atlanta, Ga. Residence—Denver, Colo. How Acquired— Draft #13, 1968 College—Colorado Height—6-0 Weight—205 Year with Broncos—7th

PRO: Missed four games in 1973 due to injuries, but came back to play well at new position, weak safety. Had 55 tackles in 1973, second high of defensive backs. Steady player who does not get proper recognition for contribution to team. Had 2 interceptions in 1972. Also returned punt for 65 yards and TD vs. San Diego in next to final game of 1972. Outstanding athlete with exceptional jumping ability. Started every game in '69, '70 and '72, but thigh injury caused him to miss one game in 1971.

COLLEGE: Was standout defensive back and kick return man at Colorado. Also played one season of varsity basketball.

PROFESSIONAL RECORD KICKOFF RETURNS INTERCEPTIONS Yds. Avg. TD 41 20.5 0 TD Year Year No. Yds. Avg. No. 4.5 6.5 5.0 18 0 1968 1968 ō 1969 20 32 00 4 1970 10.7 1971 0 1972 2 18 9.0 9.0 0 1973 102 6.4 0 Totals .. .16

Year 1968 1969 1970 1971 1972 1973	No. 9 1 14 11 3 3	PUNT RETURNS Yds. 53 36 123 46 66	Avg. 5.9 36.0 8.8 4.2 22.0 3.7	TD 0 0 0 0 1 0 0
Totals	41	335	8.2	1

-23 -

LONNIE HEPBURN

Cornerback

Birthdate—May 12, 1949
Birthplace—Miami, Fla.
Residence—Houston, Tex.
How Acquired—Free Agent, 1973
College—Texas Southern
Height—5-11
Weight—180
Pro Year—3rd
Year with Broncos—2nd

PRO: Signed as free agent by Broncos late in 1973 season and was never activated. Originally selected by Miami in 13th round of 1971 NFL draft. Released by Dolphins and signed by Baltimore where he played in three games in 1971 and 14 games in 1972. He has intercepted one pass for 14 yards (1972). Can also play special teams.

COLLEGE: Won four letters as defensive back in college. Also lettered three times in track. Comes from same school as Bronco cornerback, Leroy Mitchell.

PAUL HOWARD

Guard

Birthdate—Sept. 12, 1950 Birthplace—San Jose, Calif. Residence—Redding, Calif. How Acquired—Draft 3a, 1973 College—Brigham Young Height—6-3 Weight—260 Year with Broncos—2nd

PRO: Paul saw limited action at guard during rookie season, but distinguished himself as a star of the future. Played on special teams, and is expected to see more action in offensive line this Fall. Played in all 14 regular season games in 1973.

COLLEGE: First Team All-WAC Selection, and played in the East-West Shrine Game and the Senior Bowl. Played defensive end as soph and junior at 235 pounds. Went on weight-lifting program and boosted weight to 260. Moved to offensive guard for senior season. A weight lifting fan, he set four Utah State records at recent meet when he had 395-pound bench press, 500 squat, 575 dead lift and overall total of 1470. Selected for both Coaches' All-America and College All-Star games.

JOHN HUFNAGEL Quarterback

Birthdate—Sept. 13, 1951
Birthplace—McKees Rocks, Pa.
Residence—Denver, Colo.
How Acquired—Draft 14, 1973
College—Penn State
Height—6-1
Weight—194
Year with Broncos—1st

PRO: Spent entire 1973 season on inactive list. Did play well in pre-season action, throwing a 54-yard touchdown pass versus St. Louis on his first pro pass. John is expected to give Steve Ramsey a good test as back-up to Charley Johnson.

COLLEGE: Set 9 Penn State records for game, season and career total offense. In senior season had 318 plays for 2,201 yards, and was responsible for 21 touchdowns. His total offense average of 200.1 yards per game ranked him fifth in final NCAA statistics. Played in Hula Bowl. First team AP All-American and Walter Camp All-American. Led team to 26 wins in 28 starts since taking over starting job in middle of 1970 season. Was named ECAC Player of the Year. Penn State co-captain as senior.

TOM HUMPHREY Center

Birthdate—Mar. 24, 1950
Birthplace—Commanche, Tex.
Residence—Dallas, Tex.
How Acquired—Free Agent, 1973
College—Abilene Christian
Height—6-6
Weight—260
Year with Broncos—1st

PRO: Signed late in 1973 season as free agent, after Tom was released from Cleveland. Was selected in 10th round by Browns. Can play tackle or center, and is snapper on special teams.

JERRY INMAN Defensive Tackle Birthdate—Feb. 14, 1940
Birthplace—Manhattan, Kan.
Residence—Denver, Colo.
How Acquired—Draft #6,
1966 (1965 Future)
College—Oregon
Height—6-2
Weight—256
Year with Broncos—8th

PRO: Was active for eight games in 1973, mostly as back-up lineman. Missed entire 1972 season with knee injury sustained in pre-season practice session. A proven veteran who has played mostly in relief after being a three year starter.

COLLEGE: Didn't take up football until three years after high school graduation. Attended Boise Jr. College for two years before entering Oregon. Was Little All-American choice at Boise and an All-Coast tackle at Oregon. Is weight lifting expert. Holds Physical Education degree.

LARRON JACKSON Guard

Birthdate—Aug. 26, 1949
Birthplace—St. Louis, Mo.
Residence—Denver, Colo.
How Acquired—Trade
with Houston, 1971
College—Missouri
Height—6-3
Weight—270
Year with Broncos—4th

PRO: Played in all but one of 1973 games. Moved from left guard to left tackle spot and started final four games there after Marv Montgomery was hurt in Pittsburgh game. Will move back to guard spot this Fall. Had off-season knee operation. Staff feels that Jackson, along with Montgomery, gives Denver great line play on left side. Good quickness for size. Moved into starting line-up for Broncos after third game of 1971 season when left guard George Goeddeke moved to the center post to fill for injured Larry Kaminski. Obtained from Houston Oilers along with Oilers' 5th round choice in 1972 for Cleophus Johnson. Works for CPA firm in Denver during off-season.

COLLEGE: Two-time Big Eight Conference selection at Missouri as offensive tackle. Second team NEA and UPI All-American.

RECEIVING								
Year	No.	Yds.	Ave.	TD				
1973	1	-2	-2.0	0				

TOM JACKSON

Linebacker

Birthdate—April 4, 1951 Birthplace—Cleveland, Ohio Residence—Denver, Colo. How Acquired—Draft 4, 1973 College—Louisville Height—5-11 Weight—220 Year with Broncos—2nd

PRO: Participated in eight games for Denver last season while starting the opening game and the final three contests at outside linebacker. Compiled 27 tackles during rookie season. Hard-hitter. On the special teams, too. Expected to give starter Bill Laskey stiff test this Fall.

COLLEGE: The most publicized linebacker in the history of U. of Louisville (includes Doug Buffone, John Neidert). All-Missouri Valley selection three straight years (selected by coaches), and named to Walter Camp All-America team. Credited with 268 tackles in three years. Top individual game came as junior when he had 19 solo tackles and 11 assists against North Texas State. As a freshman, had 102-and 101-yard interception returns for TDs. Played in American Bowl (Tampa) and Blue-Gray Game.

CHARLEY JOHNSON Ouarterback

Birthdate—Nov. 22, 1938
Birthplace—Big Spring, Tex.
Residence—Houston, Tex.
How Acquired—
Trade with Houston, 1972
College—New Mexico State
Height—6-1
Weight—200
Year with Broncos—3rd

Pro Year-14th

PRO: Johnson went over 20,000 yards career passing in the Houston game when he hit Bill Van Heusen on a 62-yard pass play. After 1973 season, Johnson was chosen by his teammates as the Top Offensive player, and also made the All-AFC team picked by UPI and Pro Football Weekly. Coming off successful knee operation in off-season. What a difference Charley Johnson made with the Bronco offense in two seasons. The team, for instance, went from only 18 TDs in 1971 to 38 (mostly under Charley's guidance) in 1972 to 41 in 1973. Biggest game in 1972 had to be against Oakland on the West Coast when Charley completed 20 of 28 passes for 361 yards and two TDs in Broncos 30-23 victory. Took over part way through preceding week's game vs. Minnesota to start Denver comeback against Vikings which fell just short of win. Set Bronco single season percentage mark of .555 in 1973. Obtained from Oilers for 3rd round draft choice. Joined the Oilers in 1970 in a trade which sent quarterback Pete Beathard and cornerback Miller Farr to St. Louis for Johnson and cornerback Bob Atkins. Showed tremendous courage when he played most of '70 season with a broken left collar bone. Holder of virtually all St. Louis passing records. Started only three games in '71 for Oilers but completed 46 of 94 passes, got 592 yards and three TDs. Once threw six TD passes in game against Cleveland in '65. Was drafted in the 10th round as a future by the Cardinals in '60.

COLLEGE: New Mexico State where he led team to two Sun Bowl titles. Outstanding golfer. Native of Big Spring, Texas. Has Ph.D. degree in Chemical Engineering and works as engineer-salesman for Crawford Enterprises in Houston.

PROFESSIONAL RECORD

			PASSIN	G			
Year	Att.	Comp.	Yards	Pct.	TD	Int.	LG
1961	13	5	51	.385	0	2	16
1962	308	150	2440	.487	16	20	86
1963	423	222	3280	.525	28	24	78
1964	420	223	3045	.531	21	24	78
1965	322	155	2439	.481	18	15	78
1966	205	103	1334	.502	10	11	691
1967	29	12	162	.414	1	3	361
1968	67	29	330	.433	. 1	1	301
1969	260	131	1847	.504	13	13	841
1970	281	144	1652	.512	7	12	63:
1971 (Dr	1.) 94	46	592	.489	3	7	70
1972	238	132	1783	.555	14	14	40
1973	346	184	2465	.532	20	17	62
Totals	3006	1536	21420	.511	152	160	86

CALVIN JONES Cornerback

Birthdate—Jan. 26, 1974
Birthplace—San Francisco, Calif.
Residence—Seattle, Wash.
How Acquired—Draft 15, 1973
College—Washington
Height—5-7
Weight—169
Year with Broncos—2nd

PRO: One of just two rookies to start in all 14 regular season games for Denver in 1973. The other was Barney Chavous. Calvin paced the team in interceptions with four for 69 yards in returns. Named to Pro Football Weekly All-Rookie team after 1973. Was voted co-winner of state Pro Athlete of the Year in Washington. Makes up for lack of height with excellent jumping ability.

COLLEGE: First team AP All-America, All-PAC 8 (AP-UPI). Played in East-West Shrine Game in the Hula Bowl. Has fine speed, having been clocked at 4.5, and great acceleration. Was first team All-PAC 8 as both junior and senior. Led the team in punt returns as soph with 17.5 average. Had one run back last season for 78-yard touchdown. Started every game for Huskies since taking over in spring practice his freshman year.

PROFESSIONAL RECORD

Year	No.	Yds.	Ave.	TD
1973	4	69	17.3	0

BILL LASKEY Linebacker

Birthplace—Ann Arbor, Mich.
Residence—Milan, Mich.
How Acquired—
Trade with Baltimore, 1973
College—Michigan
Height—6-3
Weight—230
Pro Year—9th
Year with Broncos—2nd

Birthdate-Feb. 10, 1974

PRO: Joined Broncos from Baltimore Colts in a trade for a draft choice. Played in 11 games for Denver before being injured with a thigh in second Kansas City game of year. Coaching staff feels Bill was just adjusting to Denver system, and hopes he will pick up where he left off. Compiled 53 tackles for Denver in 1973. Intercepted 2 passes in 1973. Colts acquired Bill from Oakland on July 7 along with second round draft choice for Tom Maxwell and a pair of middle round picks . . . played a lot in regular season game against Cleveland when Mike Curtis fractured thumb . . . used on special teams . . . was also used with four-line-backer defense . . . starter for Oakland in 1970 . . . inter-

cepted three passes in '69. His father (Derwood) played at Michigan . . . brother-in-law of Rick Volk. Has car dealership in Milan, Mich.

COLLEGE: All-Big 10 defensive end three-year letterman . . . played in 1965 Rose Bowl . . . majored in history.

FLOYD LITTLE Running Back

Birthdate—July 4, 1942
Birthplace—New Haven, Conn.
Residence—Denver, Colo.
How Aquired—
Draft Choice #1, 1967
College—Syracuse
Height—5-10
Weight—196
Year with Broncos—8th

PRO: All Floyd did in 1973 was to compile another 979 vards to his credit, tie his own season TD club record of 13, and catch 41 passes, second high on the team. Despite a knee injury sustained in 1972 which required post season surgery, Floyd added 859 yards rushing to his career plus another 366 in the reception dept., but the main accomplishment of Little in 1972 was setting a new TD season mark for Denver with 13. It broke Lionel Taylor's long-standing more of 12. First in 1671. ing mark of 12. Floyd in 1971 lead the NFL in rushing with 1,133 yards and captured his second straight AFC rushing crown. Voted the outstanding back in professional football by the Pro Football Writers' Association that year. Participated in the Pro Bowl in 1971, 1972 and 1973. The first number one draft choice ever signed by the Broncos (1967). He has done it all for Denver . . . rushing, receiving, returning punts and kickoffs. Has now played in 56 consecutive games after being plagued with injuries during his first five seasons. Holds numerous Bronco records, most notable being most rushing plays in career (1399 in 7 seasons), most rushing yards in career (5566), best average gain per rush in one season (4.9 in '69), most rushing yards in one season (1,133, in '71), and most rushing yards in one game (166 vs. Cincinnati, Oct. 19, 1969). Was leading rusher in the AFL in '69 until sidelined with knee injury. Finished fifth in the league that year although he missed six full games. In '68, he was only player in the AFL to rank in the top ten in three major departments . . . rushing, punt and kickoff returns. Floyd Little Day was held Oct. 29, 1972, at Mile High Stadium. Toured Vietnam early in 1970 with pro football group. Participant in NFL Drug Abuse program. Member of 1,000-yard Club. Works closely with several Denver youth groups. Opened custom-tailoring store in Denver with Raiders' Nemiah Wilson. Attending U. of Denver law school. Won the annual YMCA Brian Piccolo award in national competition in 1973. Given Byron White award for 1974 by NFL Players Association.

COLLEGE: College football's first bona fide three-time All-America since Doak Walker . . . Followed in the footsteps of Jim Brown and the late Ernie Davis as Syracuse's left half-back, and shattered most of the records established by the two former Orange greats . . . In three seasons at Syracuse, Floyd moved the ball amost 5,000 yards via the various modes of attack. He rushed for 2,704 yards, returned punts for 845 yards, brought back kickoffs 797 yards and passed for 19 yards—for a grand total of 4,947 yards . . . Little scored in 22 of the 30 regular season games he played in at Syracuse. His top effort was five TDs in a game (Kansas) as a sophomore. His multiple scoring feats also included two four-touchdown games and four three-TD games . . . The bandy-legged back rushed for 100 or more yards 13 times during his college career . . . As a senior, he led the Orangemen to a Gator Bowl berth . . . Floyd teamed with Boston Patriots star Jim Nance in the Orange backfield as a soph in

1964, and the twosome sparked Syracuse to a spot in the Sugar Bowl . . . Floyd ran the 100 in 9.7 in both high school (Hillhouse High in New Haven) and prep school (Bordentown, N.J. Military Academy) . . . Rushed for 216 yards from scrimmage in the Gator Bowl game . . . Played in both the Coaches Assn. All-America game in Atlanta and the College All-Star game in Chicago. History and public relations major.

PROFESSIONAL RECORD

	RUSH	ING				PASS RE	CEIVING		
Year	No.	Yds.	Avg.	TD	Year	No.	Yds.	Avg.	TD
1968 1969 1970	130 158 146 209 284 216	381 584 729 901 1133 859	2.9 3.7 4.9 4.3 4.0 4.0	1 3 6 3 6 9	1968 1969 1970 1971	7 19 19 17 26 28	11 331 218 161 255 366	1.6 17.4 11.5 9.5 9.8 13.1	011004
1973	256	979	3.8	12	1973	41	423	10.3	1
Totals	1399	5566	4.0	40		157	1965	11.2	7
	PUNT RI	TURNS				KICKOFF	RETURN	5	
1968	No. 16 24 6 22 8 1	Yds. 270 261 70 187 64 7	Avg. 16.9 10.9 11.7 8.5 8.0 7.0	TD 1 0 0 0 0 0	1968 1969 1970 1971	No	Yds. 942 649 81 126 199 48	Avg. 26.9 25.0 27.0 21.0 28.3 16.0	000000
Totals	77	859	11.2	2	Total	als80	2045	25.0	0
				PASSI	ING				
Year	Att		Comp.	Int.	Yds.	1	Pct.	TD	
1969 1970 1971 1972	2 2 1 2		0 0 0 2	0 0 0	0 0 0 43		000 000 000 000	0 0 0	
Total	s 7		2	0	43		286	1	
				SCOR	ING				
	Year		TD	PAT		FG	Total		
	1967 1968 1969 1970 1971 1972 1973		2 5 7 3 6 13 13	000000000000000000000000000000000000000		000000000000000000000000000000000000000	12 30 42 18 36 78 78		
	Tot	als	49	0		0	294		

FRAN LYNCH Running Back

Birthdate—Dec. 13, 1945
Birthplace—Bridgeport, Mass.
Residence—Arvada, Colo.
How Acquired—
Draft Choice #5a, 1967
College—Hofstra
Height—6-1
Weight—205
Year with Broncos—8th

PRO: Valuable member of special teams in 1973 before receiving a knee injury in San Diego game, November 11th. He is fully recovered and is expected back as special teams leader in 1974. Fran served as the relief man for Floyd Little in 1972. He appeared in 14 games and was the Broncos' fourth leading rusher, gaining 164 yards on 34 attempts with a 4.8 average. Started final game of 1971 season against Raiders and had good first half before pulling hamstring. As a rookie played in only six games, then entered military service.

COLLEGE: At Hofstra in 1965-66 he set school rushing record of 189 yards against Otterbein College. He scored four times in that game. Named to All-Middle Atlantic Conference team. Management major in college.

			PROFE	SSIO	NAL REC	ORD			
	RUSH	ING		PASS RECEIVING					
Year	No.	Yds.	Avg.	TD	Year	No.	Yds.	Avg.	TD
1963	66	221	3.3	4	1968	4	52	13.0	0
1969	96	407	4.2	2	1969	9	86	9.6	0
1970	20	81	4.1	1	1970	7	69	9.9	0
1971	26	162	6.2	0	1971	2	42	21.0	1
1972	34	164	4.8	2	1972	7	75	10.7	0
	-	-	-	-		-	-	_	-
To	tals242	1035	4.2	9	T	otals29	324	11.2	- 1

	1000			Totals	
		KICKOFF	RETURN	IS	
Year 1969 1970 1971 1973	No. 1 1 0	ì	7ds. 0 1 19	Avg. 0.0 1.0 0.0 14.0	0 0 0 0
Tot	rals 3	-	34	11.3	0
		sco	RING		
Year 1968 1969 1971 1972	TD 4 2 1 2	0 0 0 0	FG 0 0 0	\$ 0 0 1	Total 24 12 8 12
Totals	9	0	0	1	56

TOM LYONS Guard

Birthdate—Aug. 7, 1948
Birthplace—Atlanta, Ga.
Residence—Denver, Colo.
How Acquired—Draft
Choice #14, 1971
College—Georgia
Height—6-2
Weight—230
Year with Broncos—4th

PRO: Started at right guard in all 14 league games in 1973. Although not the largest offensive guard around, Tom does a fine job for the Broncos. Started 11 games at right guard in 1972 for Denver in spite of knee surgery before third pre-season game. Good quickness and great techniques. Played 11 games in rookie season. Was guest conductor with Denver Symphony in 1973 off-season.

COLLEGE: Three year starter at center at Georgia. Made All-America teams for Football News and Sporting Extra. Honorable mention AP. Taking graduate courses in off-season preparing for medical school. High School All-American at Georgia Military Academy.

BOBBY MAPLES Center

Birthdate—Dec. 28, 1942 Birthplace—Mt. Vernon, Tex. Residence—Houston, Tex. How Acquired—

Trade with Pittsburgh, 1972
College—Baylor
Height—6-3
Weight—250
Year with Broncos—3rd
Pro Year—10th

PRO: Won starting job at center from Larry Kaminski in 1973. Obtained from Steelers for 6th draft choice in 1972. Claimed on waivers by Steelers shortly before start of 1971 season. Was Houston's 4th choice in 1965 AFC draft. Switched from linebacker to center in 1966. Started every Houston game for next five seasons. Played in 1967 AFL title game and 1968 All-Star game. Exceptionally strong snapper on punts and field goals. 2nd team All-AFL in 1967. Works in public relations for Allied Chemical. Brother Jim played for Baylor and the Baltimore Colts.

COLLEGE: All-Southwest Conference quarterback as a freshman. Switched to linebacker as a sophomore. SWC Sportsmanship Award in 1964. Named to All-Baylor team of the '60s. Majored in Physical Education.

BILLY MASTERS Tight End

Birthdate—March 15, 1944
Birthplace—Grayson, La.
Residence—Denver, Colo.
How Acquired—
Trade with Buffalo, 1970
College—LSU
Height—6-5
Weight—240
Year with Broncos—5th
Pro Year—8th

PRO: Saw limited action in 1973 performing behind all-pro Riley Odoms. Bill did catch five passes for 65 yards. Had ankle, knee and shoulder operations in off-season. Started all games for Broncos and alternated plays with Riley Odoms in John Ralston's "messenger" system in 1972. Ended '72 season with 25 catches for 393 yards and three TDs (third leading receiver). Moved into starting position as tight end for Broncos in fourth game of 1971 season and ended year as Denver's second leading receiver behind Bobby Anderson. Came to Denver from Buffalo for draft choice in 1970. Was starter for Bills in 1969 and caught 33 passes.

COLLEGE: Played flanker, tight end and halfback in three varsity seasons at LSU. Played in North-South and Senior Bowl games.

PROFESSIONAL RECORD RECEIVING Year 1967-Bills Yds. TD 274 20 1968 8 12.6 0 1969 33 387 1970-Denver 83 27 14.1 1972 25 1973 127 13.3 9 Totals 1685 RUSHING Yds. TD No. Year Ave. 1969-Bills 1971-Denver 71 10.1 —5 —9 1973 -9 0 0 12 50 4.2 Totals SCORING FG Year TD Pts. PATS 1967 2 0 12 0 12 1970 0 0 1971 00 00 18 1972 3 9 Totals

RAY MAY Linebacker Birthdate—June 4, 1945
Birthplace—Los Angeles, Calif.
Residence—Morrison, Colo.
How Acquired—
Trade with Baltimore, 1973
College—Southern Cal
Height—6-1
Weight—230
Pro Year—8th
Year with Broncos—2nd

PRO: Came to Broncos for two draft choices in third week of regular season, 1973. Quickly became a starter, and instituted the "hand-holding" exercise the defense uses each game. Had been a starter at Baltimore since he was traded there from Pittsburgh on Memorial Day, 1970. Can play middle linebacker plus weak side linebacker. Was credited with 70 tackles for Denver, which is second among linebackers in 1973. Ray, a bachelor, has been showered with National praise for his adoption of five teenagers and for the creation

of a boys' ranch in Kansas for underprivileged boys. He has now moved his foster child efforts to a Colorado ranch. He received the Big Brother of Maryland Award from Gov. Marvin Mandel and was named Humanitarian of the Year by the NFL Players Association for his work with children . . . took over starting job in Baltimore from Bob Grant in late 1970 against Chicago Bears and made 13 tackles . . . was Pittsburgh's regular middle linebacker in '68 and '69. COLLEGE: Played in 1967 Rose Bowl for Southern Cal against Purdue to conclude excellent collegiate career.

LEROY MITCHELL Cornerback Birthdate—Sept. 22, 1944
Birthplace—Wharton, Tex.
Residence—Denver, Colo.
How Acquired—
Trade with Houston, 1971
College—Texas Southern
Height—6-1
Weight—190
Year with Broncos—4th

PRO: Played and started in 12 of 14 regular season games in 1973. The two he missed were due to injuries. Had 40-yard interception return for TD against Jets in 1973. Paced Bronco defenders in interceptions in 1972 with three. Had outstanding year with Broncos in 1971 after being traded to Denver from Houston for John Charles, a defensive back, who was obtained by Denver from Vikings for Al Denson. Was Boston's 11th round draft choice in 1967 and was starter with Pats before going to Houston. Named Boston's MVP in 1968, then suffered broken neck on second day of training camp in 1969. Originally signed as flanker but impressed Pats' coaches so much he won starting corner job as a rookie. Exceptional tackler.

Pro Year-7th

COLLEGE: Played in same backfield at Texas Southern that included pro players Roy Hopkins and John Douglas.

PROFESSIONAL RECORD INTERCEPTIONS

Year 1967-68-70 1971-Denver 1972 1973	No. 12 2 3 2	Yds. 85 0 27 43	Avg. 7.0 0.0 9.0 21.5	0 0 0 1
Totals	.19	155	8.2	1
		PUNT RETURNS		
Year 1971-Denver 1973	No.	Yds. 0 0	Avg. 0.0 0.0	0 0
Totals	. 2	0	0.0	0

MARV MONTGOMERY Offensive Tackle

Birthdate—Feb. 8, 1948
Birthplace—Torrance, Calif.
Residence—Pacoima, Calif.
How Acquired—
Draft #1, 1971
College—Southern Cal
Height—6-6
Weight—255
Year with Broncos—4th

PRO: Was close to achieving all-star status in 1973 and then was felled by a broken leg in Pittsburgh game. Had bone graft in late May in hopes of speeding healing process of break. Marv's second year in the NFL saw the former Southern Cal great become a starter and begin showing why he was the Broncos' top pick in 1971. Improved with each

game, and displayed great potential. Saw limited action in 1971 at tackle. Marv played in 12 games for Broncos as a rookie, mostly on special teams.

COLLEGE: Twice named Pacific-8 first team. Was named first team Sporting News All-American. Attended Los Angeles Valley College for two years before transferring to USC. Played in Senior Bowl.

RANDY MONTGOMERY

Cornerback

Birthdate—Aug. 12, 1947
Birthplace—Houston, Tex.
Residence—Denver, Colo.
How Acquired—
Draft Choice #7, 1970
College—Weber State
Height—5-11
Weight—182
Year with Broncos—5th

PRO: Played in nine games for Denver in 1973. Started in Denver's first nine games of 1972. Ran back kickoff 94 yards for TD in San Diego. Activated for three games in 1971 season and ran back kickoffs. Has outstanding speed. Injured (ankle) as rookie, and did not play.

COLLEGE: Went to Weber as sophomore from Everett (Wash.) Junior College. In two seasons played wide receiver as junior and cornerback as senior. Held Weber record for 100-yard dash (9.3). Made Who's Who in American College and Universities. Art major in college and does modernistic athletic paintings. Did Broncos' Press Guide Cover in 1972 and has had art shows in Denver.

PROFESSIONAL RECORD

	k	CICKOFF RE	TURNS		
Year	No.	Yds.	Ave	5000	TD
1971	4	80	20.		0
1972 1973	29	756 22	26. 22.		0
Totals	34	858	25.	2	1
10,010		INTERCEPT	IONS		
Year		No.	Yds.	TD	
1972		1	20	0	

HAVEN MOSES Wide Receiver

Birthdate—July 27, 1946
Birthplace—Los Angeles, Calif.
Residence—Denver, Colo.
How Acquired—
Trade with Buffalo, 1972
College—San Diego State
Height—6-3
Weight—208
Year with Broncos—3rd
Pro Year—7th

PRO: Really came into his own in 1973 for Broncos. Caught 28 passes, eight of which went for TDs. He tallied three times in the Houston game, tying a club mark. Caught two TDs in Broncos 14-10 win over Kansas City. Named to Pro Bowl in 1973. Joined Broncos in trade for Dwight Harrison. Worked his way into starting line-up and was NFL's top pass catcher in December with 5 TD receptions in 1972. Played in eight games for Denver in 1972. Passed the 2500-yard mark in receptions in '71. Has good speed, body control and has good size for receiver. Was Bills' No. 1 draft pick in '68.

COLLEGE: Was unanimous Little All-America choice in '67 at San Diego State. Also named to Time and SNE All-America teams. Participated in Shrine, East-West, Coaches' All-America and College All-Star games and the Senior Bowl.

PROFESSIONAL RECORD

V	N-	RUSHING	Ava	TD
		100.	Service Control	0
	2	25		1
19/3	-			-
Totals	8	21	2.6	1
Year 1968 Buffalo 1969-Buffalo 1970 Buffalo 1971-Buffalo	No. 42 39 39 23	RECEIVING Yds. 633 752 726 470	Avg. 15.0 19.2 18.6 20.4	TD 2 5 2 2 2
		284 518	15. 8 18.5	6 8
Totals	189	3383	17.9	25
	Year 1968 Buffalo 1969-Buffalo 1970 Buffalo 1971-Buffalo 1972-Buffalo Denver	1968-Buffalo 5 1973	Year No. Yds. 1968-Buffalo 5 —4 1973 3 25 Totals 8 21 RECEIVING Year No. 42 1968-Buffalo 39 752 1970-Buffalo 39 752 1971-Buffalo 23 470 1972-Buffalo- 23 470 1972-Buffalo- 284 518 1973 28 518	Year No. Yds. Avg. 1968-Buffalo 5 -4 -0.8 1973 3 25 8.3 Totals 8 21 2.6 RECEIVING Yds. Avg. 1968-Buffalo 42 633 15.0 1969-Buffalo 39 752 19.2 1970-Buffalo 23 470 20.4 1971-Buffalo 28 15.8 1973 28 518 18.5 1900-100-100 17.9 17.9

CHIP MYRTLE Linebacker

Birthdate—Feb. 6, 1945
Birthplace—Hyattsville, Md.
Residence—Denver, Colo.
How Acquired—Free Agent, 1967
College—Maryland
Height—6-2
Weight—225
Year with Broncos—7th

PRO: Suffered knee injury in pre-season and was placed on reserve for remainder of 1973 regular season. Is fully recovered. In 1972 started in each of Denver's regular season games being credited with 31 tackles and 17 assists. Intercepted 3 passes and returned them 64 yards in 1971. Was a starter for much of the '69 season after splitting time between linebacker and tight end in 1968.

COLLEGE: Started as an end at Maryland under Coach Lou Saban.

JIM O'MALLEY

Birthdate—July 24, 1951
Birthplace—Youngstown, Ohio
Residence—Youngstown, Ohio
How Acquired—Draft #12, 1973
College—Notre Dame
Height—6-1
Weight—230
Year with Broncos—2nd

PRO: Played in 12 games with Broncos last season. Staff feels Jim has fine potential at linebacker. Recorded eight tackles in rookie season.

COLLEGE: A 2-year starter at a middle linebacker post for Notre Dame. Was credited with 72 tackles as a junior and 122 for senior season. Had one interception in 1972. Has 4.75 speed.

RILEY ODOMS Tight End

Birthdate—March 1, 1950
Birthplace—Luling, Texas
Residence—Stafford, Texas
How Acquired—Draft #1, 1972
College—Houston
Height—6-4
Weight—230
Year with Broncos—3rd

PRO: Had outstanding year in 1973, leading team in receptions with 43. Made Pro Bowl team and was chosen all-pro by NEA. Several organizations selected Riley as top AFC tight end. Riley's rookie year with the Broncos resulted 121 receptions for 320 yards and one touchdown, not bad considering he alternated with Billy Masters who caught 25 aerials. Had ankle operation during 1973 off-season.

COLLEGE: All-America tight end at Houston. Played in Senior Bowl and Astro-Blue Bonnet game. Played freshman basketball.

		nonic.	PROFE	SSIONA	L REC	ORD	NG		
Year 1972 1973	RECEPT No. 21 21	Yds. 320 629	Avg. 15.2 14.6	TD 1 7	Year 1972 1973	TD 1	PATs 0	FG 0 0	Pts. 6
Totals	64	949	14.8	8		Totals 8	0	0	48
	Year 1972 1973		No. 5	RUSHIN Yds 72 53		Avg. 14.4 10.6	TD 0 0		
	To	otals	10	125		12.5	0		

JOHN PITTS Safety

Birthdate—Feb. 28, 1945
Birthplace—Birmingham, Ala.
Residence—Phoenix, Ariz.
How Acquired—
Trade with Buffalo, 1973
College—Arizona State
Height—6-5
Weight—213
Pro Year—8th
Year with Broncos—2nd

PRO: Traded in 1973 to Denver from Buffalo for linebacker Fred Forsberg. Was active for seven games in 1973, and is expected to see more action in 1974. Played both free and strong safety in 1972 season . . . Had been starting at safety for five years and spent '67 season as seldom used wide receiver . . . Was Bills No. 1 draft pick in '67.

COLLEGE: Played both defensive back and wide receiver for Sun Devils . . . Named to All-Western Athletic Conference team in '65 and '66 . . . Attended Santa Ana J.C. for two years . . . Participated in Coaches All-America game . . . Also played basketball and was on school's track team. Completing work on Master of Science degree in Public Administration at A.S.U.

PROFESSIONAL RECORD

		11	NTERCEPTION	5	
Year 1968 1969 1970)	No. 2 2 1	Yds. 21 40 11	Ave. 10.5 20.0 11.0	TD 0
1971	Bills	1	12	10.0	0
	Totals	8	94	11.7	0

STEVE RAMSEY Quarterback

Birthdate—April 22, 1947
Birthplace—Dallas, Tex.
Residence—Dallas, Tex.
How Acquired—Trade
with New Orleans, 1971
College—North Texas State
Height—6-2
Weight—210
Year with Broncos—4th
Pro Year—5th

PRO: Coming off ankle surgery in 1974 off-season. Appeared in five games in 1973, throwing critical touchdown passes in Jet's win and final Oakland contest. Began 1972 season as Denver's starting quarterback but lost job in Minnesota game to Charley Johnson. Started final five games of 1971 season for Denver after Don Horn suffered separated shoulder. Had only attempted two passes in procareer before coming to Denver from Saints. Broncos gave up 4th round choice in exchange. Was Saints' fifth round

selection in 1970 draft. Activated from taxi squad for final Saints' game in '70.

COLLEGE: Twice named All-Missouri Valley Conference at North Texas State. Held NCAA career records with 491 completions, 7,076 yards and 69 TDs. Punted for 40-yard plus average at N. Texas. Has degree in Business Administration.

PROFESSIONAL RECORD

		PASSIN	IG			
fear 1970-New Orleans 1971-Denver 1972 1973	Att. 2 178 137 27	Comp. 0 84 65 10	Int. 0 13 9 2	Yds. 0 1120 1050 194	Pct. .000 .472 .474 .370	5 3 2
Totals	344	159	24	2364	.462	10
		RUSHIN	IG			
Year 1971 1972	No. 3 5	Yds 6 15		Avg. 2.0 3.0	TD 0 2	
Totals	8	21		2.6	2	
		SCORIN	1G			
Year 1972	TD 2	PATS		FG 0	Pts. 12	

OLIVER ROSS Running Back Birthdate—Sept. 18, 1949
Birthplace—Gainesville, Fla.
Residence—Gainesville, Fla.
How Acquired—Draft 16a, 1973
College—Alabama A&M
Height—6-0
Weight—210
Year with Broncos—2nd

PRO: Saw limited action in backfield in 1973 rookie season, but played quite well. Rushed for 21 yards in five attempts. Has all the tools to be a great one.

COLLEGE: A starter for Alabama A&M all four years. Was team's leading scorer, pass receiver and rusher as a freshman. Considered to be good outside runner and better-than-average receiver. Physical Education major.

PROFESSIONAL RECORD

		RUSHING		
Year	No.	Yds.	Ave.	TD
1973	5	21	4.2	0

JOHN ROWSER Cornerback Birthdate—May 24, 1944
Birthplace—Gallion, Ala.
Residence—Detroit, Mich.
How Acquired—Trade
with Pittsburgh, 1974
College—Michigan
Height—6-1
Weight—190
Pro Year—8th
Year with Broncos—1st

PRO: Obtained from Pittsburgh during 1974 draft for a sixth and ninth round selection. Is expected to battle for starting berth at cornerback. Intercepted six passes for 131 yards and one TD (a 71-yarder) in 1973. Led Steelers in interceptions in 1971 with 70-yard TD return against the Giants the longest in the AFC that season . . Missed seven games in 1970 with dislocated shoulder . . . Is equally effective in man-to-man or zone coverage . . . Had been a regular since coming from Green Bay in trade for TE John Hilton in 1970 . . . Played behind Jeter and Adderley . . . Had been Packers' third draft choice in 1967 and played in Super Bowl that season.

COLLEGE: Three year letterman on offense and defense . . . 2nd team All Big 10 in final season . . . Won letter in track for long jump . . . Physical Education major.

PROFESSIONAL RECORD

	1141	FUCEL LIQUAS		
Year	No.	Yds.	LG	TD
1970	3	27	12	0
1971	4	94	70t	1
1972	4	30	23	0
1973 Pittsb	rgh 6	131	71	1
	-	_	-	
Totals	17	282	711	2

MIKE SCHNITKER

Guard

Birthdate: Dec. 30, 1946
Birthplace—Atcheson, Md.
Residence—Denver, Colo.
How Acquired—
Draft #4a, 1969
College—Colorado
Height—6-3
Weight—245
Year with Broncos—6th

PRO: Started final four games of 1973 season at left guard when Larron Jackson moved from that spot to left tackle to replace injured Marv Montgomery. Had shoulder surgery in off-season. Started at right guard in 1970-71, but was hampered by ankle injury in 1971. Caught one pass for 11-yard loss in 1971 vs. Eagles.

COLLEGE: Drafted as defensive player from Colorado.

JERRY SIMMONS Wide Receiver Birthdate—Nov. 14, 1942
Birthplace—Nichols, Fla.
Residence—Atlanta, Ga.
How Acquired—Claimed
from San Francisco, 1971
College—Bethune-Cookman
Height—6-1
Weight—190
Year with Broncos—4th
Pro Year—10th

PRO: Had his best season as a Bronco catching 13 for 19.2 average. Was just coming into his own as receiver when he fractured collarbone against Rams in 1972. Known as fine blocker. Caught 17 passes for 235 yards and two TDs last season. Played in all 14 regular season games for Denver and ended as Broncos fourth leading receiver with 25 catches for 403 yards in 1971. Signed as free agent by Pittsburgh in 1965. Selected from Steelers by New Orleans in NFL expansion draft in 1967. Sold by Saints to Atlanta in September 1967. Sold on waivers to Chicago from Atlanta in 1969, and signed as free agent by San Francisco in 1971. Did not play in 1970. Works for hotel chain in off-season in management.

COLLEGE: Received bachelor degree in education from Bethune-Cookman in 1965.

			1 4011		AVE KECOKD				
	PUNT RE	TURNS			KIC	KOFF	RETURN	IS	
Year	No.	Yds.	Avg.	TD	Year	No.	Yds.	Avg.	TD
	(Pitts.) 2 (N.OA11.)3	0	0.0	0	1966 (Pitt.) .		28 196 38	28.0	00
	Totals 5	0	0.0	0	1967 (N.OA: Totals	-	262	20.2	-

Year 1965 (Pitts.) 1966 (Pitts.) 1967 (N.OAtl.) 1968 (Atl.) 1969 (AtlChi.) 1971 (Denver) 1972	No. 2 6 23 28 14 25 17 13	PASS RECEIVING Yds. 16 68 312 479 182 403 235 249	Avg. 8 0 11.3 13.6 17.1 13.0 16.1 13.8 19.2	TD 0 1 2 0 0 1 2 1
Totals	128	1944	15.2	7
Year 1966 (Pitts 1967 (N.O 1971 (Den 1972 1973	Atl.	SCORING TD 1 2 1 2 1 7		Pts. 6 12 6 12 6 12 6 42

MIKE SIMONE Linebacker

Birthdate—May 20, 1950
Birthplace—Ravenna, Ohio
Residence—Denver, Colo.
How Acquired—Free Agent, 1972
College—Stanford
Height—6-0
Weight—210
Year with Broncos—3rd

PRO: Started in three games in 1973 as weak side linebacker. Had 26 tackles in 1973. Returned one punt for 5 yards in 1972. One of two rookie free agents who made club in 1972. Played on special teams. Is instructor at Denver Stretching School in off-season.

COLLEGE: Played under John Ralston at Stanford. Coached also by Bronco aide Bob Gambold, former Stanford coach. Attended Golden West J.C.

PROFESSIONAL RECORD

Year 1972 1973	No.	Yds. 6 3	Avg. -6.0 3.0	0 0
		-3	-3.0	0

ED SMITH Defensive End

Birthdate—Oct. 23, 1950
Birthplace—Nassau, Bahamas
Residence—Nassau, Bahamas
How Acquired—Draft 13a, 1973
College—Colorado College
Height—6-5
Weight—241
Year with Broncos—2nd

PRO: Spent most of rookie season on inactive list, but did see action in five regular season games. Has added about 10 pounds, and would still like to add another 10. Played on special teams. Has fine quickness.

COLLEGE: Three-year starter at Colorado College. Worked on weights during off-season to go to 241.

PAUL SMITH Defensive Tackle Birthdate—Aug. 13, 1945 Birthplace—Ada, Okla. Residence—Denver, Colo. How Acquired— Draft Choice #9, 1968 College—New Mexico Height—6-3 Weight—256 Year with Broncos—7th PRO: "The finest defensive tackle in pro football today," says John Ralston. Paul led the linemen in sacks with 11, in tackles with 106, and in QB harassments with 40. Made Pro Bowl again in 1973. Voted Top Defensive Player by teammates and was finalist for Colorado Springs QB Club award in 1974. Had off-season shoulder and finger surgery. The 1972 season saw Paul begin to get the recognition he deserves as one of pro football's finest defensive linemen. Played in Pro Bowl game for first time following 1972 season. Was finalist for Colorado Springs QB Club Achievement Award (1973). Second on defense in tackles (47) to Tom Graham and second in assists (43) to Lyle Alzado in 1972. Also credited with 11 QB sackings and 41 harassments. Broke into starting lineup in 1969 season. Began pro career as linebacker.

COLLEGE: Played defensive line positions at New Mexico. First sophomore at New Mexico to earn lineman of the year award.

BILL THOMPSON

Safety

Birthdate—Oct. 10, 1946
Birthplace—Greenville, S.C.
Residence—Denver, Colo.
How Acquired—
Draft Choice #3, 1969
College—Maryland State
Height—6-1
Weight—201
Year with Broncos—6th

PRO: Made switch from cornerback to strong safety in grand fashion in 1973. Had exceptional year compiling touchdown returns on an 80-yard fumble recovery versus Oakland and a 59-yard interception versus Houston. Recorded 78 tackles, fourth on the entire defense. Also was one of the league's top punt returners with a 12.2 average. Many feel Bill is ready to join the elite of the defensive back corps around the NFL. Had strong season after suffering knee injury during first portion of 1972 season which did not require surgery. Returned punt 59 yards against Patriots in final game of 1972. Came back strong after knee injury in 1970. Graded out at 95% proficiency for possible tackles in 1971. As a rookie, led the AFL in punt returns and kickoff returns, the only player in the history of the league to do so. Named to several all-rookie teams in 1969.

COLLEGE: Started every game for three years at Maryland State. Named All-Conference (CIAA) and All-American (NAIA) teams for two seasons. Played one game as collegiate running back and rushed for 109 yards and one TD.

			PROFE	33101	IML KEC	OKD			
	PUNT R	ETURNS				KICKOFF	RETURN	15	
Yea 196 197 197	9	Yds. 288 229 274 84	Avg. 11.5 10.0 9.4 28.0	TD 0 0 0	Year 1969 1970 1971 1973	No. 18	Yds. 513 188 105 25	Avg. 28.5 20.9 21.0 25.0	0000
197	3 30 Totals 170	366 1241	12.2	0	Т	otals33	831	25.2	0

	INT	ERCE	PTIONS				SCORI	NG		
Year 1969 1970		No. 3 2 5	Yds. 92 65 83	Avg. 30.7 32.5 16.6	TD 1 0 0	Year 1969 1973	1 2	0 0	FG	Totals 6 12
1972		3	96	4.0 37.0	0	Totals	3	0	0	18
	atale	1.4	340	24.3	2					

JIM TURNER Kicker

Birthdate—March 28, 1941
Birthplace—Martinez, Calif.
Residence—Denver, Colo.
How Acquired—
Trade with Jets, 1971
College—Utah State
Height—6-2
Weight—205
Year with Broncos—4th
Pro Year—11th

PRO: Recorded his first 100-point season as a Denver Bronco in 1973 scoring 106 points, giving him 993 career points, seventh on the all-time list. Owns longest active string of successful PATs with 211 and counting. The NFL record is 234. Jim booted 97 points in 1972 to boost his career total to 887, passing Don Hutson and Bobby Walston along the way from 10th to 8th. Perhaps the most consistent kicker in the game, Jim has connected 220 times in 356 field goal attempts for a 61.8 completion percentage. Joined Broncos in trade with N.Y. Jets for kicker Bobby Howfield. Moved into Top Ten All-Time Scoring list with extra point against Cincinnati, Nov. 14, 1971. Became first pure kicker in AFL history to go over 500 points. Scored 145 points in 1968 which was fifth highest season total in pro football history. Led Jets in scoring all six years with the team, and is New York career scoring leader. Shares AFL field goal record of six in a game set against Buffalo in 1968.

COLLEGE: Was quarterback for John Ralston at Utah State, and quarterbacked his team in 1962 Gotham Bowl. Also played in 1960 Sun Bowl. Received Bachelor of Science degree from Utah State in 1963, and attended graduate school at California State College.

PROFESSIONAL RECORD

Year TD	SCORING PAT	FG	PTS
1964-Jets 0 1965-Jets 0 1966-Jets 0 1967-Jets 0 1968-Jets 0 1969-Jets 0 1970-Jets 0 1971-Denver 0 1972 0	33-33 31-31 34-35 36-39 43-43 33-33 28-28 18-18 37-37 40-40	13-27 20-34 18-35 17-32 34-46 32-47 19-35 25-38 20-29 22-33	72 91 88 87 145 129 85 93 97 106
Totals 0	333-337	220-356	993

MAURICE TYLER Safety

Birthdate—July 19, 1950 Birthplace—Karnack, Tex. Residence—Baltimore, Md. How Acquired— Waivers from Buffalo, 197

Waivers from Buffalo, 1973
College—Morgan State
Height—6-0
Weight—188
Pro Year—3rd
Year with Broncos—2nd

PRO: Started two games for Denver in 1973, and saw action in all 14 regular season contests. Compiled 23 tackles on the season. Awarded on waivers from Buffalo, where he played both safety positions as a rookie starter in 1972. Named AFC Defensive Player of the Week after performance against New England, Nov. 19, 1972. Underwent successful knee surgery after 1972 season.

COLLEGE Played both defensive end and safety in college . . . Attended Baltimore Community College for two years

before entering Morgan State . . . Also played lacrosse and basketball . . . Named to Pittsburgh Courier All-America squad in '71. Interested in career in commercial art.

PROFESSIONAL RECORD

		ALEKCEI IIOIT		
Year	No.	Yds.	Ave.	TD
1972 Bills	4	61	15.3	0

BILL VAN HEUSEN

Wide Receiver Punter Birthdate—Aug. 27, 1946
Birthplace—New Rochelle, N.Y.
Residence—Denver, Colo.
How Acquired—Free Agent, 1968
College—Maryland
Height—6-1
Weight—200
Year with Broncos—7th

PRO: Had his best season punting for a remarkable 45.1 average booming kicks 78 and 72 yards for career highs. Missed punting championship by a fraction of a point. Expected to see more action at wide receiver where he holds the club career mark for best average gain per reception—19.94. Ranks 5th among active NFL punters. Billy has been the Bronco punter since his rookie season. An exceptional athlete, he has been an effective wide receiver, but endured his 7th knee operation during the off-season of 1971. Coholder of Bronco record for longest non-scoring pass play, a 74-yard effort vs. New Orleans in 1970. Came back from surgery to average 41.8 yards on 76 punts in 1971.

COLLEGE: Earned 3 varsity letters at Maryland as halfback, quarterback, flanker and defensive back. Knee surgery every spring in college prevented him from playing with Terp golf team. Graduated with degree in marketing, with minor in public relations. Near scratch golfer, won Brian Piccolo Cancer Fund Tournament at Lake Geneva in 1971 and 1974 OB Club title.

	PROFES	SIONAL	RECORD			
		RUSHING				
Year	No.	Yds.		lvg.	- 1	D
1968	1	10		5.0		0
1971 1972	3	76		5.3		1
1973	4	34	8	3.5		0
Totals	9	126	14	1.0		1
	PA	SS RECEIV	VING			
1968	19	353		B.6		3
1969	3	64		1.3		0
1970	16	382		0.0		ő
1972	4	59	1.	4.8		0
1973	8	149	11	8.6		1
Totals	51	1017	11	7.9		6
		PUNTIN	G			
Year	No		Yds.		Avg.	
1968	88		3853		43.8	
1969	25		1021 3832		40.8	
1970 1971	87 76		3176		41.8	
1972	60		2408		40.1	
1973	69		3114		45.1	
Tota	ls 405		7,404		42.9	
		SCORIN	G			
Year	TD	PAT	F	G	1	Total
1968	3	0		0		18
1970	3 2 1	0		0		12
1972 1973	1	0		0		6
	_		-			-
Totals	7	0		0		42
		41				

PASSING									
Year	Att.	Comp.	Int.	Yds.	Pct.	TD			
1970	1	0	0	0	.000	0			
1971	1	0	0	0	.000	0			
Totals	3	0	0	0	.000	0			

GENE WASHINGTON Wide Receiver

Birthdate—Nov. 23, 1944
Birthplace—LaPorte, Tex.
Residence—Edina, Minn.
How Acquired—Trade
with Minnesota, 1973
College—Michigan State
Height—6-3
Weight—205
Pro Year—8th
Year with Broncos—2nd

PRO: Joined Broncos in late pre-season 1973 from Minnesota. The Broncos gave up Rod Sherman and draft choice for Gene. Caught 10 passes for 150 yards and 3 TDs in 1973. Coaching staff feels Gene will give good effort for starting berth during upcoming pre-season. Had surgery after 1971 and 1972 seasons for repair of an old hurdler's foot injury.

COLLEGE: Won three Big Ten hurdles championships and one NCAA hurdles title in addition to making All-America as an end. Won six letters in college.

PROFESSIONAL RECORD

		RECEIVIN	G		
Year	Rec.	Yds.	Avg.	LG	TD
1967 1968 1969 1970 1971 1972 (Vikings) 1973 (Den.)	13 46 39 44 12 18	384 756 821 702 165 259	29.5 16.3 21.1 15.9 13.8 14.4 15.0	85 61 83 49 51 39 28	2 6 9 4 0 2 3
Totals	182	3237	17.8	85	26

Did you know . . .

The Broncos Quarterback Club meets twice weekly during the season—Friday noon at Taylor's Supper Club and Thursday evening at the Plainview Inn.

Charles Goldberg is the 1974 QB Club President.

The club's activities during the off-season include two very successful events. The first, held in May, is the Broncos' QB Club golf tournament, while the other event is a Family Night in June at Elitch's Amusement Park.

1974 Draft Choices

1st ROUND

RANDY GRADISHAR, LB, 6-3, 233, Ohio State . . Three year starter for Ohio State, and named to every All-America collegiate team following senior season. Played on winning Rose Bowl team senior year and in the Hula Bowl following senior season. Called "the finest linebacker we've ever had" by Ohio State coach Woody Hayes, Was injured in 1973 Rose Bowl game and was operated on for cartilage, but played every game as a senior and participated in every practice. RANDY GRADISHAR: "I'm really happy about being drafted by Denver. I always played the wide side of the field in the Ohio State defense, but played in the middle in a standard pro 4-3 defense in the Hula Bowl. I felt more comfortable in that defense in the middle, but I'm sure I could also play the outside." Played in Lubbock Coaches All-Star Game and Chicago All-Star Game.

2nd ROUND

CARL WAFER, DT, $6\cdot3\frac{1}{2}$, 250, Tennessee State . . . A two-year starter at Tennessee State where he played both defensive tackle positions as well as middle guard. Has outstanding quickness and is excellent pass rusher. Played in shadow of Ed Jones and didn't get same publicity as Jones, linebacker Waymond Bryant, and receiver John Holland . . . all high draft choices. Considered by Tennessee State coaches to be most underrated player on team. Had 17 solo tackles as senior, as well as two fumble recoveries and three blocked punts.

3rd ROUND

CLAUDIE MINOR, OT, 6-4, 282, San Diego State . . . Started every game his senior season at San Diego State. Transferred to San Diego State from Mount San Antonio J. C. where he was an All-South Coast selection. Reputed to be one of the finest pass protection blockers to come out of S. D. State. Played defense in junior college and made easy transition to offense in high-powered Aztec attack. Would like to play at about 275 pounds. Played in Lubbock Coaches All-Star Game.

4th ROUND

OZELL COLLIER, CB, 5-9, 175, Colorado . . . Two-year letterman at the University of Colorado. Has exceptional speed, having been clocked at 4.4 at 40 yards, 6.2 at 60, and 9.4 at 100 and 21.1 at 220. Was a junior college All-America selection at Arizona Western J. C. Played as a defensive back in high school and junior college, but switched to wide receiver his first year at CU. Reverted to defense as a senior and finished the season as a starter after missing some early games with minor injuries. Was state 220 champion as a high schooler in Arkansas. Played in Lubbock Coaches All-Star Game.

6th ROUND

JOHN WINESBERRY, WR, 6-1, 190, Stanford . . . Threeyear starter for Stanford, although he injured a knee and was operated on for ligament damage after 3rd game of senior season. Has 4.6 speed in the 40 and has a 9.7 clocking in the 100. Went to Stanford, hailed as "one of the greatest high school athletes ever to come out of the state of Oklahoma," but struggled with a variety of injuries during collegiate career. Gained 599 yards as a running back in 1972. Caught 37 passes for 543 yards and 4 TDs as a sophomore flanker. Caught 8 passes against Michigan in Stanford's 13-12 Rose Bowl win.

10th ROUND

CHARLIE JOHNSON, CB, 6-1, 196, Southern . . . Four-year starter at corner for Southern, being named to All-Southwest Athletic Conference team the past three years. Led team in interceptions as a senior, returning five for 207 yards. Runs 40 in 4.6.

11th ROUND

STEVE BUCHANAN, RB, $6\cdot2^{1}/_{2}$, 215, Holy Cross . . . In eight games as a senior, rushed for more than 800 yards. Also played linebacker as a sophomore before switching to full-back. Finished as Holy Cross' second leading career rusher. Reported to have 4.8 time in 40. Suffered shoulder separation in senior year in third game. Came back to play last five. Injury didn't require surgery.

12th ROUND

LARRY CAMERON, LB, $5 \cdot 11^{1}/_{2}$, 220, Alcorn A&M . . . Four-year letterman who started every game. Was named "Rookie Of The Year" in the Southwest Athletic Conference as a freshman. Was first team All-SWAC as soph, junior and senior and named the league's MVP as a senior. Intercepted 14 passes in career, and scored 8 safeties by dropping quarterback in end zone.

14th ROUND

RICH MARKS, S, 6-1, 199, Northern Illinois . . . A three-year varsity starter for Northern Illinois at safety. Recruited for NIU by Doc Urich, present Bronco defensive line coach. Had 13 career interceptions to lead his squad in that department. Played on knee with cartilage damage senior season which held him down. Was operated on to repair cartilage damage after the season and is rehabilitating. Has 4.8 speed.

16th ROUND

DARRELL AUSTIN, C-OT, 6-4, 250, South Carolina . . . Started every game for three years at South Carolina. As a sophomore, played as an offensive tackle. Moved to defensive tackle for junior season, then started the senior year at offensive tackle before being moved to center. Considered as either a center or offensive tackle by the Broncos. Played in East-West Shrine Game following 1973 season.

17th ROUND

BOYD BROWN, TE, 6-4, 216, Alcorn A&M . . . A three-year letterman tight end at Alcorn . . . played in three games as a freshman and started every game for the past three seasons. Second team All-SWAC selection as a senior. Considered to be an excellent blocker.

Depth Chart

(Tentative)

OFFENSE

Wide Receiver—JERRY SIMMONS, GENE WASHING-TON, John Winesberry*, Tommy Strahan, Cephus Weatherspoon

Left Tackle—MARV MONTGOMERY, MIKE ASKEA Left Guard—LARRON JACKSON, MIKE SCHNITKER, Darrell Austin*

Center—BOBBY MAPLES, GEORGE GOEDDEKE, Tom Humphrey, R. W. Hicks

Right Guard—TOMMY LYONS, PAUL HOWARD, Le-Francis Arnold

Right Tackle—MIKE CURRENT, Claudie Minor*
Tight End—RILEY ODOMS, BILLY MASTERS, Boyd
Brown*

Wide Receiver—HAVEN MOSES, Jeff Baker, Marv Frazier

Running Back—FLOYD LITTLE, OTIS ARMSTRONG, FRAN LYNCH, Steve Buchanan*

Running Back—JOE DAWKINS, BOB ANDERSON, OLIVER ROSS, Jon Keyworth

Quarterback—CHARLEY JOHNSON, STEVE RAM-SEY, John Hufnagel, Don Gray

DEFENSE

Left End—BARNEY CHAVOUS, ED SMITH Left Tackle—PAUL SMITH, Carl Wafer*, TOM DOMRES

Right Tackle—PETE DURANKO, JERRY INMAN Right End—LYLE ALZADO, JOHN GRANT

Left Cornerback—LEROY MITCHELL, JOHN ROW-SER, LONNIE HEPBURN, Charlie Johnson*, Jim Tomlin

Right Cornerback—CALVIN JONES, RANDY MONT-GOMERY, Ozell Collier*

Left Linebacker—BILL LASKEY, TOM JACKSON, RALPH COLEMAN

Middle Linebacker—TOM GRAHAM, JIM O'MAL-LEY, Randy Gradishar*, KEN CRITER, Scott Spratford, Ed Clifford

Right Linebacker—RAY MAY, MIKE SIMONE, CHIP MYRTLE, Larry Cameron*

Strong Safety—BILL THOMPSON, JOHN PITTS, Rich Marks*, Ron Wyatt

Weak Safety—CHARLES GREER, MAURICE TYLER, James Ray

Kicking Specialist—JIM TURNER

Punter—Bill VAN HEUSEN, Larry Steele, Pete Berkson

(Veterans in CAPS; *Indicates Draft Choice)

DENVER BRONCOS VETERAN ROSTER — 1974

Numerical Roste Name Ramsey, QB Anderson, RB Anderson, QB Hurnagel, QB Lurner, X Treer, S Tre	Jones, DB Ress, RB Ress, RB Rowling, RB Mitchell, CB Mitchell, CB Mitchell, CB Little, RB Laskey, LB Pitts, S Pitts, S Simone, LB	orter, 18 Wyrle, 18 Wyrle, 18 Wran, 18 Jackson, 18	iraham, LB loward, G yons, G nman, DT	chniker, G Malley, LB neddeke, G Jackson, G Smith, DT	Current, T E. Smith, DE Domres, DT Alzado, DE M. Montgomery,	haveus, DE immons, WR fasters, TE daker, WR Vashington, WR	Idoms, TE	
	12222444446				2455781 000048			
Games in 733 in	12112 23121	w m w	¥ 2 1 1 2 6	22112	00 4 21	41.044	14 14 14	72777
Residence Denver, Colo. Denver, Colo. Denver, Colo. Denver, Colo. Denver, Colo. Denver, Colo. San Diego, Calif. Denver, Colo. Spartanburg, S.C. Denver, Colo. Denver, Colo		Dallas, Tex. Lakewood, Colo. Denver, Colo. Denver, Colo.	Houston, Tex. Seattle, Wash. Milan, Mich. Denver, Colo. Arvada, Colo.	Denver, Colo. Houston, Tex. Denver, Colo. Denver, Colo. Denver, Colo.	Pacoima, Calif. Denver, Colo. Denver, Colo. Denver, Colo. Youngstown, Ohio	Corpus Christi, Tex. Tempe. Ariz. Dallas, Tex. Gainsville, Fla. Detroit, Mich.		
College Yenkton, S.D. Colorado Purdue Stanford San Diego, St. So. Carolina St. No. Carolina A&T Wisconsin Ohio State Wisconsin	Wisconsin Notre Dame Cheyney St. Notre Dame Oregon So. Celifornia Colorado Texas Southern Brigham Young Penn St.	Abilene Christian Oregon Missouri Louisvillo	New Mexico St. Washington Michigan Syracuse Hofstra	Georgia Baylor LSU So. Callfornia Texas Southern	So. California Weber State San Diego St. Maryfand Notze Dame	Houston Arizona St. North Texas St. Alabama A&M Michigan	Colorado Bethune-Cookman Stanford Colorado College New Mexico	Maryland St. Utah St. Morgan St. Maryland Michigan St.
Birthplace Brooklyn, N.Y. Boulder, Colo. Chicago, III. Visalia, Calif. San Diego, Calif. Alkan, S.C. Spartanburg, S.C. Fon du Lac., Wis. Lima, Ohio. Los Angeles, Calif.	Briggsville, Wis. Johnstown, Pa. Philadelphia, Pa. Detroit, Min. Los Angeles, Calif. Boise, Idaho Atlanta, Ga. Miami, Fia. San Jose, Calif. McKees Rocks, Pa.	Comanche, Tex. Manhattan, Kan. St. Louis, Mo. Cleveland, Ohio	Big Springs, Tex. San Francisco, Calif. Ann Arbor, Mich. New Haven, Conn. Bridgeport, Mass.	Atlanta, Ga. Mt. Vernon, Tex. Grayson, La. Los Angeles, Calif. Wharton, Tex.	Torrance, Calif. Houston, Tex. Los Angeles, Calif. Hyattsville, Md. Youngstown, Ohio	Corpus Christi, Tex. Birmingham, Ala. Dallas, Tex. Gainsville, Fia. Gallion, Ala.	Atcheson, Md. Nichols, Fla. Ravenna, Ohio Nassau, Bahamas Roswell, N.M.	Greenville, S.C. Martinez, Calif. Karnack, Tex. New Rochelle, N.Y. LaPorte, Tex.
Birthdate 4/3/49 10/11/47 11/15/50 17/51 8/29/47 3/22/51 8/31/50 9/11/47 9/17/47 1/27/48	10/9/46 12/15/43 5/20/51 7/29/45 4/15/50 6/28/50 4/4/46 5/12/46 9/12/50 9/13/51	3/24/50 2/14/40 8/26/49 4/4/51	11/22/38 1/26/51 2/10/43 7/4/42 12/13/45	8/7/48 12/28/42 3/15/44 6/4/45 9/22/44				
4 4 4 4 8 8 8 8 8 8 8 8 8 8 8 8 8 8 8 8	rr-om arma-	-1740	42000	10 88 7	#10.000	w 00 to 6/00	123305	9Hc/8
Weight 252 258 256 198 252 256 276 276 276 276 276 276 276 276 276 27	255 235 235 235 235 235 235 235 235 235	256 276 270 220	200 169 230 205 205	230 240 230 230 190	255 208 225 230 230	230 218 210 210 190	245 190 210 241 256	201 205 200 200 205
#68# 550 554 554 554 554 554 554 554 554 554	63 65 65 65 65 65 65 65 65 65 65 65 65 65	8.62 6.33 5.111	6-1 5-7 5-10 5-10	6-2 6-3 6-1 6-1 6-1	6-6 5-11 6-2 6-2 6-1	445283 65253	2000 8 8 8 8 8 8	6-1 6-1 6-1 6-1 6-1
81668 X9889 \$	日本戦の日 日の第四日	25099 \	88992	のと世界の	LB WR LB	世の問題の	DE B ME	P WR WR
me Aizado, Lyle Anderson, Bobby Arskrong, Otis Askea, Mike Baker, Jeff Chavous, Barney Coleman, Ralph Criter, Ken Current, Mike Dawkins, Joe		Humphrey, Tom Inman, Jerry Jackson, Larron Jackson, Tom	Johnson, Charley Jones, Calvin Laskey, Bill Little, Floyd Lynch, Fran	Lyons, Tommy Maples, Bothy Masters, Billy May, Ray Mitchell, Leroy	Montgomery, Mary Montgomery, Randy Moses, Haven Myrtle, Chip O'Malley, Jim	Odóms, Riley Pitts, John Ramsey, Steve Ross, Oliver Rowser, John	Schnitker, Mike Simnons, Jerry Simone, Mike Smith, Ed Smith, Paul	Thompson, Bill Turner, Jim Tyler, Maurice Van Heusen, Billy Washington, Gene
N		578	218842	198884		88998 47—	282255	23 23 23 23 24 23 23 24 23 23 24 24 25 25 25 25 26 26 26 26 26 26 26 26 26 26 26 26 26
-40								

◇素器日間器ではBの一番◇器の間間ははは世界にある。 DENVER BRONCOS 11/24/52 11/16/51 12/11/48 5/24/52 11/12/52 11/12/52 11/4/51 12/15/50 6/17/52 11/4/51 11/4/51 11/4/51 11/4/51 11/4/51 11/4/51 11/4/51 11/4/51 11/4/51 11/5/50 6/17/52 11/5/50 6/17/52 11/5/50 6/17/52 11/5/50

All-Time Draft Choices

1960 FIRST SELECTIONS

		TAOO LIVOI	SELECTIONS		
Hame Harry Ball Charley Britt Dave Canary Paul Candro Bill Carrico Larry Cundiff Bernard Darre Roger Davis Lonnie Dennis John Dingens Maurice Doke Mike Dowdle Wayne Hawkins Gary Huber Dave Hudson Claude King Don Klochak	Pos. T QB E HB G C T T G G FB T C E HB FB	College dosron Georgia Cincinnati Boston U. N. Texas St. niich. State Tulane Syracuse Brig. Young Detroit Texas Texas COP Miami (O.) Florida Houston N. Carolina	Name Roge: LeClerc Dean Look Bill Mathis Ken McNeece James Monroe Ray Norton Robert Rosbaugi Mel Semenko Lebron Sneilds Jack Spikes Howard Turley Jim Walden Willie West John Williener Bob Yates Ken Young Bob Zimpter	Pos. C BB HG GB HB E T FB E GB HB G T E G	College Trinity Mich. State Clemson San Jose St. Arkansas San Jose St. Miami (Fla.) Colorado Tennessee TCU Louisville Wyoming Oregon Oregon Oyracuse Valparaiso Bowling Gr.
		1000 OFOOND	CELECTIONE		

Gary Huber Dave Hudson Claude King Don Klochak	C E HB FB	Miami (O.) Florida Houston N. Carolina	Bob Ken	Willener Yates Young Zimpter	G T E T-G	Oregon Syracuse Valparaiso Bowling Gr.	
	1	960 SECOND	SELI	ECTIONS			
Name Mel Branch Ronnie Cain Jack Campbell Iom Chapman LaVelle Coleman Jim Colvin Teddy Foret Bobby Green Jack Hanlon G. Hershberger	Pos. T-G E E HB T-G HB HB T-G	College LSU Kentucky Toledo Detroit West Mich. Houston Auburn Florida Penn. Wichita	Bob Vic . Billy Geor Tom Sam Olin John	e Horner Hudson Jones Luplow ge Phelps Roberts Stenger Treadway n Wilkins net Wilson	Pos. HB E HB T-G HB T-G QB T-G	College VMI Lamar Tech Indiana Arkansas Cornell C. Ia. Georgia Tech Denver Iowa So. California Georgia Tech	
		1961 DRAFT	CH	OICES			
Round Name 1 Bob Gaiters 2 Jerry Hill 3 Chas. Strange 4 Roland McDo	HB HB C	College N. Mex. St. Wyoming LSU Nebraska	16 17 18 19	nd Jim Larkin Chuck Weiss Chick Graning John Hobbs	Pos. FB HB G	College Hillsdale Colorado Georgia Tech Maryland St.	
4a (From NY) Sonny Davis Charles Cowi Dale Evans Pat Patchen CHOICE TRA	HB E	Baylor NM H'Ids U. Kansas State Florida OAKLAND	20 21 22 23	Buck McLeod Jim Morgan Tom Hackler Tom Jewell	T HB E T	Baylor Iowa St. Tech Tenn. Tech Idaho St.	
9 Phil Nugent 10 Chas, Sturge	QB	Tulane Kentucky	24 25	E. A. Simms Pete Samms	E	N. Mex. St. Central Okla.	

26

27 28

Augustana H. Payne

Wash. St.

Muskingum

Texas A&I

Ğ

Donald Olson

Sam Smith

Wayne Lee

Dave Mills

Archie Cobb

Florence St.

Colo. St. Col.

HB NE Mo. St. Tech

Nebraska

Nebraska

HB

HB

G

John Simko

Jerry Miller

Ron Greene Bill Cooper

Willie Crafts

No.

Chas. Sturgeon

		1962 DRAFT	CH	OICES		
Name Merlin Olsen Jerry Hillebrand Charles Holmes John Furman	Pos. T E FB QB	College Utah St. Colorado Maryland St. Texas Western	No. 18 19 20 21	Name Pete Schenk CHOICE TO OA Mike Martin Jim Perkins	KLAN E T	Washington St. Colorado
CHOICE TO SA CHOICE TO SA John McGeever Elbert Harris Larry Jepson Gale Weidner Mike Kline CHOICE TO NE	N HB HB C BG	EGO Auburn S.E. Louisiana Furman Colorado Oregon St.	22 23 24 25 26 27 28 29	Don Kasso Ken Tureaud Neil Thomas Dave Edwards Jim Roberts A. Von Sonn Paul Holmes Lynn Hoyem	HB G ETCTO	Oregon St. Michigan Hillsdale Auburn Mississippi UCLA Georgia Long Beach St.
Bob Cegelski Sonny Gibbs Bill Louden	C QB G	Montana St. TCU Benedict Coll.	30 31 32	Walter Mince Bill Williamson Vester Flanagan	HB T	Arizona Bakersfield JC Humboldt St.

16 Gary Ballman 17 Jerry Tarr	HB E	Mich. St. Oregon	33 Duane Allen E Mt. S.A. Coll. 34 S. Stonebraker E Detroit
		1963 DRAFT	CHOICES
No. Name 1 K. Alexander 2a(NY) Ray Poage 2b Tom Nomina 3 Tommy Janik 4 Lou Slaby 5 Ray Mansfield 6 Anton Peters 7a (San Diego) M. Slaughter 7b Paul Flatley 8a (Buf.) H. Dixon 8b John Griffin	Pos. HB FB T HB LB C T QB FB HB	College UCLA Texas Miami (O.) Texas A&I Pittsburgh Washington Florida Louisiana Tech Northwestern Florida A&M Memphis St.	No. Name Pos. College 14 CHOICE TO SAN DIEGO 15 W. Freeman E North Texas 16 Dave Crossan 17 Bob Paremore HB Florida A&M 18 Charles Mitchell HB Washington 19 Frank Baker FB Toledo 20 Dan Grimm 21 Ross Nolan E NE Louisiana 22 Dave Mathiesen 23 Billy Mooty HB Arkansas

1963 DRAFT CHOICES—Continued

10a 10b(11 12	Name Mary Fleming Lonnie Sanders Hous) Pat Richter Billy Joe John Gamble James Maples	Pes. E HB E FB E C	College Utah Michigan St. Wisconsin Villanova U. of Pacific Baylor	25 26 27 28	Name C. B. Simons Forest Farmer Monte Day Jonn Sellers Bill Reddell Kern Carson	LB LB T T HB	College Star ford Purdue Fres.to St. Bakersfield JO Occidental San Diego St.
-------------------------	---	--------------------------------------	--	----------------------	---	--------------------------	--

1964 DRAFT CHOICES

1 Bob Brown 2 CHOICE TO HOUSTON 3 Mary Woodson DB Indiana 3a Matt Snorton DE-E Michigan St. 4 CHOICE TO BUFFALO 5 CHOICE TO HOUSTON 6 Don Shackleford T Pacific 6a Al Denson FL Florida A&M 7 Ray Kubala C-T Texas A&M 7 Ray Kubala C-T Texas A&M 7 Ray Flight Shackleford B W. Texas St. 8 W. Hilgenberg G-LB Iowa 9 John Mims T Rice 10 CHOICE TO KANSAS CITY 2 Mickey Bitsko LB Dayton 14 Bob Hayes 15 Chuck Logan 15 Chuck Logan 16 Chuck Logan 16 Chuck Logan 17 J. McNaughton 18 George Mira 19 J. McNaughton 19 John Kansi 19 Jim Jones 10 CHOICE TO KANSAS 10 Characteristics 10 CHOICE TO KANSAS CITY 20 Characteristics 21 Characteristics 22 Characteristics 23 Ken Brusvan 24 Mickey Bitsko LB Dayton 25 Jim Jones 26 Wisconsin 26 Choracteristics 26 Wisconsin		2501 -	
12 Raul Krause DB Iowa	1 2 3 3 4 5 6 6 6 7 7 7 8 9 10 11	Bob Brown T Nebraska CHOICE TO HOUSTON Mary Woodson DB Indiana Matt Snorton DE-E Michigan St. CHOICE TO BUFFALO CHOICE TO HOUSTON Don Shackleford T Pacific Al Denson FL Florida A&M Jerry Richardson LB W, Texas St. W, Hilgenberg G-LB lowa John Mims T Rice CHOICE TO KANSAS CITY CHOICE TO BUFFALO	13 Charley Parker 14 Bob Hayes 15 Chuck Logan 16 Bob Cherry 17 J. McNaughton 18 George Mira 19 Odell Barry 10 Dick Herzing 11 Dick Herzing 12 Gary Lewis 13 Ken Brusvan 14 Mickey Bitsko 15 Elon Mississippi

1965 DRAFT CHOICES

No.	CHOICE TO NEV	N Y	College ORK	No.	Name Tom Vaughan Tom Myers	Pos. HB QB	College Iowa St. Northwestern	
2	Dick Butkus	LB	Illinois	12	Mike Strofalino		Villanova	
3	Glen Ressler		Penn St.			G	Ohio U.	
4	Geo. Donnelly	DB	Illinois		John Frick Jeff Jordan		Tulsa	
5	Bob Breitenstein		Tulsa	15	Brian Schweda	T	Kansas	
	Max Leetzow	DT	Idaho	16	CHOICE TO BC	STON		
6	Tom Wilhelm	1	Syracuse	17	Larry Dupree	HB	Florida	
7	Jim Garcia	DE	Purdue	18	R. Oelschlager		Kansas	
8	John Holman	G	Wisconsin	19	Terry Merchner		Albion	
9	Gary Bussell	DB	Georgia Tech	20	terry Merchiner	0	71101011	

1966 DRAFT CHOICES

						12000	- 11
No.	Name	Pos.	College Purdue	No.	Name Larry Cox		College Abilene CC
1	Jerry Shay			11	James Burns	G	Northwestern
2	Freeman White Bob Hadrick	E	Nebraska Purdue	12	CHOICE TO N	EW Y	ORK
3			Texas A&I	13	Eric Crabtree	DB	Pittsburgh
4	Randy Johnson	DB	Mississippi	14	Fred Forsberg	DT	Washington
5	Billy Clay		Minnesota	15	Mike Ringer	DB	Oklahoma
6	James Fulgham	Ġ	Bowling Green	16	Frank Rogers	K	Colorado
7	Jerry Jone	G	Bowling Oreen	17	Gary Eickman	DE	Illinois
7a	(Buf)		p. 1	18	Tom Talaga	T	Notre Dame
	Scotty Glacken		Duke			DE	Miami
8	Goldie Sellers	DB	Grambling	19	Tom Coughlin	T	Montana St.
0	Pon Shranti	LB	Utah St.	20	Cliff Hysell		Montana St.

1967 DRAFT CHOICES

2 3a 3b 4	Name Floyd Little Thomas Beer Mike Current Geo, Goeddeke C. Cunningham Fran Lynch	HB TE T C DE FB	College Syracuse Houston Ohio St. Notre Dame Houston Hofstra	11 12 13 14	James Summers Paul Krause Lou Andrus CHOICE TO MI Dennis Furjanic Tom Francisco	DB QB DE IAMI DE HB	College Michigan St. Dubuque Brigham Young Houston Virginia Tech Florida A&M
5b 6 7	John Huard Neal Sweeney Frank Richter Tom Cassese	LB E G E	Maine Tulsa Georgia C.W. Post	15 16 17	Donald Smith Jack Lentz W. Valley, Jr.	QB T	Holy Cross Oregon St.

1968 DRAFT CHOICES

No. Name	os.	College	No.	Name CHOICE TO MI		College
1 CHOICE TO SAN	DII	GO	7	CHOICE TO OA		ID.
2 Curley Culp 3a Garrett Ford	RB	Arizona St. West Virginia	8	Steve Holloway	DB	Weber St.
	100		9	Paul Smith	LB	New Mexico
3b(KC) Robert Vaughan	T	Mississippi	10	Bob Langford CHOICE TO OA		Middle Tenn.
4a CHOICE TO BUF	FAL()			T	Mississippi
4b(Miami) Gordon Lambert		Tenn. Martin	13	Robert Hendrix Charles Greer	DB RB	Colorado
4c(KC)			14	Marlin Briscoe	LB	
Drake Garett	DB	Michigan St.	0.55	Jeff Kuhman		Vermont William & Mary
4d(Cincy)			16	Adin Brown		William & Mary
Gus Hollomon		Houston O THRU CINCINN	17 ATI	Steve Grady	RB	So. California

1969 DRAFT CHOICES

No. Name Pos. College 1 CHOICE TO SAN DIEGO 2 Grady Cavness DB Texas-El Paso 3 Bill Thompson DB Maryland St. 4a Mike Schnitker LB Colorado (From Boston thru K.C.) 4b Edward Hayes DB Morgan St.	No. Name Pos. College 8 CHOICE TO BUFFALO 9 Henry Jones RB Grambling 10 Jim Smith DB Utah St. 11 Alan Pastrana QB Maryland 12 Wes Plummer DB Arizona St. 13 John Sias SE Georgia Tec
--	--

1969 DRAFT CHOICES-Continued

			-				-	C-H
No.	Name	Pos.	College		No.	Name		Cellege
	Frank Quayle	RB	Virginia		14	Gary Crane Errol Kahoun		Arkansas St. Miami (O.)
6b	Buf) Wandy Williams Mike Coleman Al Giftin	RB	Hofstra Tampa Auburn			Billy Woods Buster O'Brien	DB	No. Texas St. Richmond
	Contract Contract		1070	DDAFT	FI	JOICES		

13/0 5/11/11	1970	DRAFT	CHO	ICES
--------------	------	-------	-----	------

No. 1 2 3 4 5 6 7 8 9	Name Bob Anderson Alden Roche John Kohler Jerry Hendren Bill McKoy John Mosler R. Montgomery (KC) L. Porter D. Washington	RB DE T WR LB TE CB	Colorado Southern South Dakota Idaho Pirdue Kansas Weber St. Southern Alcorn A&M	11 12 13 14 15 16	Name M. Fullerton Cleve Bryant Greg Jones Jim McKoy Jeff Slipp Maher Barakat Bob Stewart Frank Kalfoss	DT DB RB CB	College Tuskegee Inst. Ohio Universit Wisconsin St. Parsons Colleg Brigham Youn So. Dakota Tec Northern Ariz. Montana St.
4 5 6 7 8	Jerry Hendren Bill McKoy John Mosler R. Montgomery (KC) L. Porter	LB TE CB RB	Prirdue Kansas Weber St. Southern	14 15 16 17	Jeff Slipp Maher Barakat Bob Stewart Frank Kalfoss	LB K	Brigham Your So. Dakota Te Northern Aria

1971 DRAFT CHOICES

	23/2 2000	55.30			- 44	
4a 4b 5	Name Pos. College M. Montgomery OT So. California Dwight Harrison WR Texas A&I CHOICE TO ST. LOUIS Lyle Alzado DE Yankton Col. C. Johnson CB Alcorn A&M CHOICE TO BUFFALO Harold Phillips C Michigan St. Doug Adams CB Ohio St. Tom Beard LB Michigan St.	11 12 13 14 15	John Handy Carlis Harris Roger Roitsch Floyd Franks Craig Blackford	LB WR DT WR QB C RB DT	College Purdue idaho St. Rice Mississippi Evansville Georgia Norfolk St. Minnesota Virginia Tech	

1972 DRAFT CHOICES

4	Name Pos. College Riley Odoms TE Houston CHOICE TO SAN DIEGO Bill Phillips LB Arkansas St. CHOICE TO NEW ORLEANS (Minn.) Tom Graham LB Oregon CHOICE TO BUFFALO (Phila.) Jim Krieg WR Washington CHOICE TO HOUSTON CHOICE TO MIAMI	9 10 11 12 13 14 15 16 17	Name Ronnie Estay Floyd Priester Richard Wilkins Larry Brunson R. McDougall Bob Warner Jerome Kundich Skip Parmenter Tom Bougus Lou Harris	LB DB DE WR DB RB G DT RB	College LSU Boston U. Maryland St. Colorado Weber St. Bloomsburg St. UTEP Massachusetts Boston College Southern Cal.	

1973 DRAFT CHOICES

No.	Name	Pos.	College	No.	Name	Pos.	College Utah State
2 3a 3b 4 5 7a 7b 9	Otis Armstrong Barney Chavous Paul Howard John Wood Tom Jackson Charles McTorry Mike Askea John Grant Lyle Blackwood Al Marshall	RB DE OG DT LB DB OT DE DB WR	Purdue S. Carolina St. Brigham Young LSU Louisville Tennessee St. Stanford So. California Texas Christian Boise State	12 13a 13b 14 15 16a 16b	Elton Brown Jim O'Malley Ed Smith Ed White John Hufnagel Calvin Jones Oliver Ross Ken Muhlbeier Kenneth Morgan	DT LB DE RB QB DB RB C TE	Notre Dame Colorado Col. Tulsa Penn State Washington Alabama A&M Idaho State Elon College

1974 DRAFT CHOICES

No. Name 1 Randy Gradishar 2 Carl Wafer 3 Claudie Minor 4 Ozell Collier 6a John Winesberry 6b TO PITTSBURGH 9 TO PITTSBURGH 10 Charlie Johnson	DT T CB WR (Rowser)		No. Name 11 Steve Buchanan 12 Larry Cameron 13 John Clerkley 14 Rich Marks 15 Piel Pennington 16 Darrell Austin 17 Boyd Brown	Pos. RB LB DT DS QB T TE	College Holy Cross Alcorn A&M Fort Valley St No. Illinois U. of Mass. So. Carolina Alcorn A&M
--	---------------------------------	--	---	---	--

Did vou know . . .

DIO Y	ou know		
Year 1960 1961 1962 1963 1964 1965 1966 1967 1968 1969 1970 1971 1972	ATTENDANCE Home 91,333 74,508 178,485 132,218 118,259 219,786 192,198 231,801 281,374 326,851 355,739 358,400 *361,414 356,327	Road 115,994 122,315 146,442 165,995 166,744 215,992 203,799 247,696 278,008 276,755 330,184 377,642 412,073 351,334	Total 207,327 196,823 324,927 298,213 285,003 435,778 395,97 479,497 559,382 603,606 685,923 726,042 *773,487 707,661
*Propen all	OTALS 3,278,693	3,410,973	6,689,666

All-Time Scores	Al	1-Time	Scores
-----------------	----	--------	--------

		100	1- Cime	-			
			(Games Won	in CA	(PS)		
10	1960 At BOSTON At BUFFALO At New York OAKLAND Los Angeles BOSTON Dallas Houston At Dallas At Houston Buffalo New York At Los Angeles At Oakland Won 4, Lost 9	1.0	Attend.		1961	10	Attend.
13	At BOSTON	10	21,59/	22	At BUFFALO	10	14 470
27	At BUFFALO	20	20 462	20	At Nous Vark	25	14,479
31	OAKLAND	14	18.372	19	At BUFFALO At Boston At New York At Oakland Dallas OAKLAND NEW YORK At San Diego Houston San Diego Buffalo At Houston Boston At Dallas Won 3 Lo	33	8.361
19	Los Angeles	23	19.141	12	Dallas	19	14.500
31	BOSTON	24	12.683	27	OAKLAND	24	11,129
14	Dallas	17	13,002	27	NEW YORK	10	12,508
25	Houston	45	14,489	0	At San Diego	37	32,584
7	At Dallas	34	21,000	14	Houston	55	11,564
10	At Houston	20	20,778	16	San Diego	19	7,859
38	Buffalo	38	7,785	10	Buttalo	23	7,645
27	New York	30	5,861	14	At Houston	45	0.202
33	At Los Angeles	41	7,920	24	A+ Dallas	40	8 000
10	Won 4, Lost 9	Tied	1,000	21	Won 3, Lo	st 11	0,000
	10/0		Assemal				
30	1962 SAN DIEGO At BUFFALO At BOSTON At NEW YORK OAKLAND AT OAKLAND HOUSTON BUffalo AT SAN DIEGO Boston Dallas New York	21	28,000	7	Kansas City At Houston BOSTON SAN DIEGO Houston At Boston At New York Buffalo At Buffalo New York Oakland At Kansas City At Oakland At San Diego Won 2, Lost 1	59	21,115
23	At BUFFALO	20	30,577	14	At Houston	20	23,047
16	At Boston	41	21,038	14	BOSTON	10	18,636
32	At NEW YORK	10	17,213	50	SAN DIEGO	34	19,137
44	OAKLAND	7	22,452	24	Houston	33	24,890
23	AT OAKLAND	10	24.406	35	At New York	25	22,410
38	Ruffalo	45	26.051	28	Buffalo	30	19.424
23	At SAN DIFGO	20	20,827	17	At Buffalo	27	30.989
29	Boston	33	28,187	9	New York	14	14.247
3	Dallas	24	23,523	10	Oakland	26	14,763
45	New York	46	15,776	21 31	At Kansas City	52	17,433
17	New York At Houston At Dallas	34	30,650	31	At Oakland	35	15,223
10	At Dallas	17	19,137	20	At San Diego	1 7:00	31,312
	At Dallas Won 7, Lo 1964 At New York At Buffalo Houston Boston KANSAS CITY At San Diego At Oakland At Kansas City San Diego NEW YORK At Boston Oakland Buffalo At Houston Won 2, Lost 11	151 /			vvon 2, Lost I	, ried	Assert
2	1964	20	Affend.	21	A+ San Diaga	24	Attend.
6	At New York	30	25 1 41	15	Ruffalo	30	30 654
13	At Buttalo	30	22 155	27	A+ BOSTON	10	26.782
10	Boston	39	17.851	16	NEW YORK	13	34.983
33	KANSAS CITY	27	16.885	23	Kansas City	31	31,001
14	At San Diego	42	23,242	28	HOUSTON	17	32,492
7	At Oakland	40	16,825	13	At Buffalo	31	45,046
39	At Kansas City	49	15,053	10	At New York	45	55,572
20	San Diego	31	19,670	21	San Diego	35	33,073
20	NEW YORK	16	11,309	31	AT HOUSTON	21	28,126
7	At Boston	12	24,979	20	Oakland At Oakland	28	10,009
20	Oakland D. ff-1-	20	13,938	20	Reston	24	27 207
19	At Houston	34	15 830	35	At Kansas City	45	14 421
13	Won 2. Lost 1	I. Tied	1		Won 4, Lo	ost 10	1.00000
	1966		Attend		1967	,	Attend.
7	At Houston	45	30.156	26	BOSTON	21	35,488 25,423 29,381 35,565 21,798
10	Boston	24	25,160	0	At Oakland	51	25,423
7	New York	16	28,770	21	At Miami	35	29,381
40	HOUSTON	38	27,203	24	New York	38	35,565
10	At Kansas City	37	33,929	6	At Houston	10	21,798
7	At Miami	24	23,393	16	Buttalo	17	35,188
10	Kansas City			0.1	Can Diama		24 465
17		24	20,190	21	San Diego	33	34,465
17	At San Diego	24	25,819 18 154	21 9	San Diego At Kansas City Oakland	33 52 21	34,465 44,002 29,043
2	At BOSTON Oakland	24 10 17	25,819 18,154 26,703	21 9 17 18	San Diego At Kansas City Oakland Houston	33 52 21 20	34,465 44,002 29,043 30,392
3 20	At BOSTON Oakland SAN DIEGO	24 10 17	25,819 18,154 26,703 24,860	21 9 17 18 21	BOSTON At Oakland At Miami New York At Houston Buffalo San Diego At Kansas City Oakland Houston At BUFFALO	33 52 21 20 20	34,465 44,002 29,043 30,392 30,891
3 20 17	At BOSTON Oakland SAN DIEGO MIAMI	24 10 17 17	25,196 25,819 18,154 26,703 24,860 33,306	21 9 17 18 21 20	San Diego At Kansas City Oakland Houston At BUFFALO At San Diego	33 52 21 20 20 24	34,465 44,002 29,043 30,392 30,891 34,586
3 20 17 10	At BOSTON Oakland SAN DIEGO MIAMI At Oakland	24 10 17 17 7 28	25,819 18,154 26,703 24,860 33,306 31,765	21 9 17 18 21 20 33	San Diego At Kansas City Oakland Houston At BUFFALO At San Diego At NEW YORK	33 52 21 20 20 24 24	34,465 44,002 29,043 30,392 30,891 34,586 61,615
3 20 17 10 21	At BOSTON Oakland SAN DIEGO MIAMI At Oakland At Buffalo	24 10 17 17 7 28 38	25,196 25,819 18,154 26,703 24,860 33,306 31,765 40,583	21 9 17 18 21 20 33 24	San Diego At Kansas City Oakland Houston At BUFFALO At San Diego At NEW YORK Kansas City	33 52 21 20 20 24 24 24 38	34,465 44,002 29,043 30,392 30,891 34,586 61,615 31,660
3 20 17 10 21	At BOSTON Oakland SAN DIEGO MIAMI At Oakland At Buffalo Won 4, Lo	24 10 17 17 7 28 38 st 10	25,196 25,819 18,154 26,703 24,860 33,306 31,765 40,583	21 9 17 18 21 20 33 24	San Diego At Kansas City Oakland Houston At BUFFALO At San Diego At NEW YORK Kansas City Won 3, L	24 24 24 38 ost 11	34,586 61,615 31,660
3 20 17 10 21	At BOSTON Oakland SAN DIEGO MIAMI At Oakland At Buffalo Won 4, Lo	24 10 17 17 7 28 38 st 10	25,819 18,154 26,703 24,860 33,306 31,765 40,583 Attend.	21 9 17 18 21 20 33 24	San Diego At Kansas City Oakland Houston At BUFFALO At San Diego At NEW YORK Kansas City Won 3, L 1966	24 24 24 38 ost 11	34,586 61,615 31,660
3 20 17 10 21	At BOSTON Oakland SAN DIEGO MIAMI At Oakland At Buffalo Won 4, Lo 1968 At Cincinnati	24 10 17 17 7 28 38 st 10	25,196 25,819 18,154 26,703 24,860 33,306 31,765 40,583 Attend. 25,049	21 9 17 18 21 20 33 24	San Diego At Kansas City Oakland Houston At BUFFALO At San Diego At NEW YORK Kansas City Won 3, L 1966 BOSTON NEW YORK	24 24 24 38 ost 11	34,586 61,615 31,660
3 20 17 10 21	Won 4, Lo 1968 At Cincinnati At Kansas City	24 10 17 17 7 28 38 st 10	25,196 25,819 18,154 26,703 24,860 33,306 31,765 40,583 Attend. 25,049 45,821 37,024	21 9 17 18 21 20 33 24 26 21	San Diego At Kansas City Oakland Houston At BUFFALO At San Diego At NEW YORK Kansas City Won 3, L 196' BOSTON NEW YORK	24 24 24 38 ost 11	34,586 61,615 31,660
17	CINCINNATI	7	37,024	20	San Diego At Kansas City Oakland Houston At BUFFALO At San Diego At NEW YORK Kansas City Won 3, L 196' BOSTON NEW YORK At Buffalo Kansas City Kansas City Kansas City Kansas City Kansas City Kansas City	24 24 24 38 ost 11	34,586 61,615 31,660
10	CINCINNATI	7	41,257	21 9 17 18 21 20 33 24 26 21 28 13 14	San Diego At Kansas City Oakland Houston At BUFFALO At San Diego At NEW YORK Kansas City Won 3, L 196' BOSTON NEW YORK At Buffalo Kansas City Oakland	24 24 24 38 ost 11	30,891 34,586 61,615 31,660 Attend. 35,488 50,583 40,302 50,564 49,511
10 21 24	Boston	7	41,257 62,052 42,953	13 14 30	Kansas City Oakland At CINCINNATI	20 24 24 38 ost 11 9 21 19 41 26 24 23	30,891 34,586 61,615 31,660 Attend. 35,488 50,583 40,302 50,564 49,511
10 21 24 21	CINCINNATI At NEW YORK At San Diego MIAMI	7 13 55 14	37,024 41,257 62,052 42,953 44,115	13 14 30 21	Kansas City Oakland At CINCINNATI At Houston	20 24 24 38 ost 11 9 21 19 41 26 24 23 24	30,891 34,586 61,615 31,660 Attend. 35,488 50,583 40,302 50,564 49,511 27,920 45,348
17 10 21 24 21 35	CINCINNATI At NEW YORK At San Diego MIAMI At BOSTON	7 13 55 14 14	37,024 41,257 62,052 42,953 44,115	13 14 30 21 13	Kansas City Oakland At CINCINNATI At Houston SAN DIEGO	20 24 24 38 ost 11 9 21 19 41 26 24 23 24 0	34,586 61,615 31,660 Attend. 35,488 50,583 40,302 50,564 49,511 27,920 45,348 45,511
17 10 21 24 21 35 7	CINCINNATI At NEW YORK At San Diego MIAMI At BOSTON Oakland	7 13 55 14 14 43	37,024 41,257 62,052 42,953 44,115 18,304 50,002	13 14 30 21 13	Kansas City Oakland At CINCINNATI At Houston SAN DIEGO At Oakland	20 24 38 ost 11 9 21 19 41 26 24 23 24 0 41	30,891 34,586 61,615 31,660 Attend. 35,488 50,583 40,302 50,564 49,511 27,920 45,348 45,348 45,341 45,416
10 21 24 21 35 7	Boston CINCINNATI At NEW YORK At San Diego MIAMI At BOSTON Oakland At Houston	7 13 55 14 14 43 38	37,024 41,257 62,052 42,953 44,115 18,304 50,002	13 14 30 21 13 10 20	At Buttallo Kansas City Oakland At CINCINNATI At Houston SAN DIEGO At Oakland Houston	20 24 28 38 ost 11 9 21 19 41 26 24 23 24 0 41 20	30,891 34,586 61,615 31,660 Attend. 35,488 50,583 40,302 50,564 49,511 27,920 45,348 45,348 45,341 45,002
17 10 21 24 21 35 7 17 34	Boston CINCINNATI At NEW YORK At San Diego MIAMI At BOSTON Oakland At Houston BUFFALO	7 13 55 14 14 43 38 32	37,024 41,257 62,052 42,953 44,115 18,304 50,002	13 14 30 21 13 10 20 24	Kansas City Oakland At CINCINNATI At Houston SAN DIEGO At Oakland Houston At San Diego	20 24 38 ost 11 9 21 19 41 26 24 23 24 0 41 20 45	30,891 34,586 61,615 31,660 Attend. 35,488 50,583 40,302 50,564 49,511 27,920 45,348 45,348 45,341 45,002
17 10 21 24 21 35 7 17 34 23	Boston CINCINNATI At NEW YORK At San Diego MIAMI At BOSTON Oakland At Houston BUFFALO San Diego	7 13 55 14 14 43 38 32 47	37,024 41,257 62,052 42,953 44,115 18,304 50,002	13 14 30 21 13 10 20 24 17	Kansas City Oakland At CINCINNATI At Houston SAN DIEGO At Oakland Houston At San Diego At Kansas City	20 24 38 ost 11 9 21 19 41 26 24 23 24 0 41 20 45 31	30,891 34,586 61,615 31,660 Attend. 35,488 50,583 40,302 50,564 49,511 27,920 45,348 45,348 45,341 45,002
17 10 21 24 21 35 7 17 34 23 27	Boston CINCINNATI At NEW YORK At San Diego MIAMI At BOSTON Oakland At Houston BUFFALO San Diego At Oakland	7 13 55 14 14 43 38 32 47 33	37,024 41,257 62,052 42,953 44,115 18,304 50,002 36,075 35,201 35,312 47,754	13 14 30 21 13 10 20 24 17 24	AT BUTTAID Kansas City Oakland At CINCINNATI At Houston SAN DIEGO At Oakland Houston At San Diego At Kansas City At Miami	20 24 38 0st 11 9 21 19 41 26 24 23 24 23 24 20 41 20 45 31 27	30,891 34,586 61,615 31,660 Attend. 35,488 50,583 40,302 50,564 49,511 27,920 45,348 45,511 54,416 44,644 48,732 25,332
17 10 21 24 21 35 7 17 34 23	Boston CINCINNATI At NEW YORK At San Diego MIAMI At BOSTON Oakland At Houston BUFFALO San Diego At Oakland Kansas City	7 13 55 14 14 43 38 32 47 33 30	37,024 41,257 62,052 42,953 44,115 18,304 50,002	13 14 30 21 13 10 20 24 17	Kansas City Oakland At CINCINNATI At Houston SAN DIEGO At Oakland Houston At San Diego At Kansas City At Miami CINCINNATI	20 24 38 ost 11 9 21 19 41 26 24 23 24 0 41 20 45 31 27 16	30,891 34,586 61,615 31,660 Attend. 35,488 30,583 40,302 50,564 49,511 27,920 45,348 45,511 54,416 45,002 34,664 48,773 25,332 42,178
17 10 21 24 21 35 7 17 34 23 27	Boston CINCINNATI At NEW YORK At San Diego MIAMI At BOSTON Oakland At Houston BUFFALO San Diego At Oakland Kansas City Won 5, Li	20 7 13 55 14 14 43 38 32 47 33 30 ost 9	37,024 41,257 62,052 42,953 44,115 18,304 50,002 36,075 35,201 35,312 47,754 38,463	13 14 30 21 13 10 20 24 17 24	Kansas City Oakland At CINCINNATI At Houston SAN DIEGO At Oakland Houston At San Diego At Kansas City At Miami	24 24 23 38 0st 11 9 21 19 41 26 24 23 24 0 41 20 45 31 27 16 8, Tied	30,891 34,586 61,615 31,660 Attend. 35,488 50,583 40,302 50,564 49,511 27,920 45,348 45,511 54,416 48,773 25,332 42,198
17 10 21 24 21 35 7 17 34 23 27	Boston CINCINNATI At NEW YORK At San Diego MIAMI At BOSTON Oakland At Houston BUFFALO San Diego At Oakland Kansas City	20 7 13 55 14 14 43 38 32 47 33 30 ost 9	37,024 41,257 62,052 42,953 44,115 18,304 50,002 36,075 35,201 35,312 47,754	13 14 30 21 13 10 20 24 17 24 27	Kansas City Oakland At CINCINNATI At Houston SAN DIEGO At Oakland Houston At San Diego At Kansas City At Miami CINCINNATI Won 5, Lost 1970 Oakland	24 24 23 38 0st 11 9 21 19 41 26 24 23 24 0 41 20 45 31 27 16 8, Tied	30,891 34,586 61,615 31,660 Attend. 35,488 50,583 40,302 50,564 49,511 27,920 45,348 45,511 54,416 45,002 34,664 48,773 25,332 42,198
17 10 21 24 21 35 7 17 34 23 27 7	Boston CINCINNATI At NEW YORK At San Diego MIAMI At BOSTON Oakland At Houston BUFFALO San Diego At Oakland Kansas City Won 5, L 1970 at BUFFALO	20 7 13 55 14 14 43 38 32 47 33 30 ost 9	37,024 41,257 62,052 42,953 44,115 18,304 50,002 35,201 35,312 47,754 38,463 Attend. 34,882 50,705	13 14 30 21 13 10 20 24 17 24 27	AT DUTAIO Kansas City Oakland At CINCINNATI At Houston SAN DIEGO At Oakland Houston At San Diego At Kansas City At Miami CINCINNATI Won 5, Lost 1970 Oakland At NEW ORLEA	24 24 24 33 ost 11 19 21 19 41 26 24 23 24 0 41 20 45 31 27 16 8, Tied	30,891 34,586 61,615 31,660 Attend. 35,488 50,583 40,302 50,564 49,511 27,920 34,664 48,773 25,332 42,198 11 Attend 50,959 66,833
17 10 21 24 21 35 7 17 34 23 27 7	Boston CINCINNATI At NEW YORK At San Diego MIAMI At BOSTON Oakland At Houston BUFFALO San Diego At Oakland Kansas City Won 5, L 1970 at BUFFALO	20 7 13 55 14 14 43 38 32 47 33 30 0st 9	37,024 41,257 62,052 42,953 44,115 18,304 50,002 36,075 35,201 35,312 47,754 38,463 Attend. 34,882 50,705 50,705	13 14 30 21 13 10 20 24 17 24 27	AT SUTIATION Kansas City Oakland At CINCINNATI At Houston SAN DIEGO At Oakland Houston At San Diego At Kansas City At Miami CINCINNATI Won 5, Lost 1970 Oakland At NEW ORLEA At Houston	24 24 24 23 30 30 41 19 41 24 23 24 0 41 20 45 31 16 8, Tied	30,891 34,586 61,615 31,660 Attend. 35,488 50,583 40,302 50,564 49,511 27,920 45,348 45,511 54,416 45,002 34,664 48,773 25,332 42,198
17 10 21 24 21 35 7 17 34 23 27 7 25 16 26 23	Boston CINCINNATI At NEW YORK At San Diego MIAMI At BOSTON Oakland At Houston BUFFALO San Diego At Oakland Kansas City Won 5, Le 1970 at BUFFALO PITTSBURGH KANSAS CITY At Oakland	20 7 13 55 14 14 43 38 32 47 33 30 ost 9	37,024 41,257 62,052 42,953 44,115 18,304 50,002 36,075 35,201 35,312 47,754 38,463 Attend. 34,882 50,705 50,705 54,436	28 13 14 30 21 13 10 20 24 17 24 27	AT DUTAIO Kansas City Oakland At CINCINNATI At Houston SAN DIEGO At Oakland Houston At San Diego At Kansas City At Miami CINCINNATI Won 5, Lost 1970 Oakland At NEW ORLEA At Houston At Kansas City At Miami CINCINNATI AT NEW ORLEA AT HOUSTON AT KANSAS CITY	24 24 24 38 38 ost 11 9 21 19 41 26 24 23 24 23 24 27 16 8, Tied	30,891 34,586 61,615 31,660 Attend. 35,488 50,583 40,302 50,564 49,511 27,920 34,664 45,511 54,416 45,002 34,664 48,773 25,332 41,198 11 Attend. 50,956 66,837 35,733 50,455
17 10 21 24 21 35 7 17 34 23 27 7 25 16 26 23 24	Boston CINCINNATI At NEW YORK At San Diego MIAMI At BOSTON Oakland At Houston BUFFALO San Diego At Oakland Kansas City Won 5, Le 1970 at BUFFALO PITTSBURGH KANSAS CITY At Oakland ATLANTA	20 7 13 55 14 14 43 38 32 47 33 30 ost 9	37,024 41,257 62,052 42,953 44,115 18,304 50,002 36,075 35,201 35,312 47,754 38,463 Attend. 34,882 50,705 54,436 50,705 54,436	13 14 30 21 13 10 20 24 17 24 27 19 31 21 21 21 21 21 21 21 21 21 21 21 21 21	AT SUTIAIO Kansas City Oakland At CINCINNATI At Houston SAN DIEGO At Oakland Houston At San Diego At Kansas City At Miami CINCINNATI Won 5, Lost 1970 Oakland At NEW ORLEA At Houston At Kansas City San Diego	24 24 24 38 ost 11 9 21 19 41 26 24 23 24 0 41 20 45 31 27 16 8, Tied	30,891 34,586 61,615 31,660 Attend. 35,488 50,583 40,302 45,511 27,920 45,348 44,511 50,955 64,833 34,644 45,511 50,955 66,833 50,955 66,833 50,955
17 10 21 24 21 35 7 17 34 23 27 7	Boston CINCINNATI At NEW YORK At San Diego MIAMI At BOSTON Oakland At Houston BUFFALO San Diego At Oakland Kansas City Won 5, L 1970 at BUFFALO PITTSBURGH KANSAS CITY At Oakland ATLANTA At San Francisco	20 7 13 55 14 14 43 38 32 47 33 30 ost 9	37,024 41,257 62,052 42,953 44,115 18,304 50,002 36,075 35,201 35,312 47,754 38,463 Attend. 34,882 50,705 54,436 50,705 54,436	28 13 14 30 21 13 10 20 24 17 24 27	Kansas City Oakland At CINCINNATI At Houston SAN DIEGO At Oakland Houston At San Diego At Kansas City At Miami CINCINNATI Won 5, Lost Union 1970 Oakland At NEW ORLEA At Houston At Kansas City San Diego Oleveland	24 24 24 38 38 ost 11 9 21 19 41 26 24 23 24 0 41 20 45 31 27 16 8, Tied	30,891 34,586 61,615 31,660 Attend. 35,488 50,583 40,302 50,564 49,511 27,920 45,348 45,511 54,416 45,002 34,664 48,773 25,332 42,198 11 Attend. 50,959 66,837 35,743 50,959 66,837 50,959 66,837 50,959 66,837 50,959 66,837 50,959 67,9
17 10 21 24 21 35 7 17 34 23 27 7 25 16 26 23 24	Boston CINCINNATI At NEW YORK At San Diego MIAMI At BOSTON Oakland At Houston BUFFALO San Diego At Oakland Kansas City Won 5, Le 1970 at BUFFALO PITTSBURGH KANSAS CITY At Oakland ATLANTA At San Francisco Washington	20 7 13 55 14 14 43 38 32 47 33 30 ost 9	37,024 41,257 62,052 42,953 44,115 18,304 50,002 36,075 35,201 35,312 47,754 38,463 Attend. 34,882 50,705 50,705 54,436	13 14 30 21 13 10 20 24 17 24 27 19 31 21 21 21 21 21 21 21 21 21 21 21 21 21	AT SUTIAIO Kansas City Oakland At CINCINNATI At Houston SAN DIEGO At Oakland Houston At San Diego At Kansas City At Miami CINCINNATI Won 5, Lost 1970 Oakland At NEW ORLEA At Houston At Kansas City San Diego	24 24 24 38 38 ost 11 9 21 19 41 26 24 23 24 0 41 20 45 31 27 16 8, Tied	30,891 34,586 61,615 31,660 Attend. 35,488 50,583 40,302 50,564 49,511 27,920 45,348 45,511 54,416 45,002 34,664 48,773 25,332 42,198 11 Attend. 50,959 66,837 35,743 50,959 66,837 50,959 66,837 50,959 66,837 50,959 66,837 50,959 67,9

10 13 3 16 20 27 16 20	Miami At G. Bay (Mil.) Kansas City Oakland SAN DIEGO At CLEVELAND At Philadelphia Detroit	10 34 16 27 16 0 17 24	Attend. 51,200 47,957 51,200 51,200 51,200 75,674 65,358 51,200	10 10 22 6 17 13	Cincinnati At Kansas City At PITTSBURGH CHICAGO At San Diego At Oakland Won 4, Lost 9	24 28 10 3 45 21 , Tied	Attend. 51,200 49,945 39,710 51,200 44,347 54,651
30 14 24 110 20 30 20 17 16 20 21 38 45	HOUSTON at San Diego Kansas City at Cincinnati Minnesota at OAKLAND Cleveland at N.Y. Giants at LOS ANGELES Oakland at Atlanta at Kansas City SAN DIEGO NEW ENGLAND Won 5, Lo	17 37 45 21 23 23 27 29 10 37 23 24 13 21 st 9	Attend. 51,656 49,048 51,656 55,812 51,656 53,551 51,656 62,689 65,398 51,656 58,850 66,725 51,478 51,656	28 34 14 48 23 40 17 730 23 14 10 42 17	1973 CINCINNATI San Francisco Chicago at Kansas City at HOUSTON OAKLAND at N.Y. JETS at ST. LOUIS SAN DIEGO at PITTSBURGH KANSAS CITY Dallas at SAN DIEGO at Oakland Won 7, Lost 5	10 36 33 16 20 23 28 17 19 13 10 22 28 21 , Tiec	Attend. 49,059 50,966 51,159 71,414 32,801 51,270 55,108 46,567 51,034 48,580 51,331 51,508 44,954 51,910

All-Time Dro	e-Season Results
1960	1967
6 Boston 43 (Providence, R.I.)	2 Miami 19 (Akron)
14 Buffalo 31 (Rochester)	13 DETROIT 7
	14 MINNESOTA 9
3 at Houston 42	21 OAKLAND 17 (N. Platte, Neb.)
0 Dallas 48 (Little Rock)	Won 3, Lost 1
30 at Los Angeles 36 Won 0, Lost 5	Wolf of East 2
	1968
1961	15 CINCINNATI 13
13 at Dallas 31 (Midland, Tex.)	16 Minnesota 39
48 OAKLAND 21 (Spokane)	6 San Francisco 22
27 at Dallas 29 (Ft. Worth)	6 SAN DIEGO 3 (San Antonio)
10 Houston 42 (Mobile)	7 Oakland 23 (Portland)
12 at Oakland 49	Won 2, Lost 3
Won 1, Lost 4	1969
1962	6 at Minnesota 26
17 Houston 33 (Atlanta)	22 New Orleans 28
24 at San Diego 31	19 SAN FRANCISCO 15
27 at DALLAS 24	19 SAN FRANCISCO 15
41 at OAKLAND 12 (Stockton, Cali	f.) 10 Boston 26 (Jacksonvine)
Won 2, Lost 2	11 at Cincinnati 13 Won 1, Lost 4
	The state of the s
1963	1970
27 HOUSTON 10	26 ST. LOUIS 16
19 at Oakland 35	7 Baltimore 24
31 SAN DIEGO 25	7 S. Francisco 23 (Eugene, Oreg.)
16 at Kansas City 30	30 CHICAGO 17
14 Buffalo 21 (Winston-Salem)	16 BOSTON 14 (Salt Lake City)
Won 2, Lost 3	Won 3, Lost 2
1964	1971
20 at San Diego 34	13 Washington 17
7 Oakland 20	10 Atlanta 27 (Memphis)
32 at HOUSTON 20	17 San Francisco 33 (Spokane)
10 Kansas City 14 (Ft. Worth)	14 MINNESOTA 7
28 BOSTON 17	17 at Chicago 33
Won 2, Lost 3	Won 1, Lost 4
1965	1972
24 Kansas City 30	0 at Washington 41
27 OAKLAND 17 (Salt Lake City)	13 at St. Louis 17
6 San Diego 21	27 at SAN FRANCISCO 24
3 Houston 25 (San Antonio)	49 NEW ENGLAND 24
20 Oakland 30 (Sacramento)	13 Baltimore 20
Won 1, Lost 4	Won 2, Lost 3
1966	1973
30 Kansas City 32	10 at Washington 14
3 at Buffalo 25	38 ST. LOUIS 17
28 MIAMI 16 (Memphis)	7 at San Francisco 43
21 Oakland 52	16 BUFFALO 14
Won 1, Lost 3	10 Baltimore 17
	Won 2, Lost 3
	F0

1973 Official Statistics

BRE SELOON	10 01
PRE-SEASON (2-3)

	LIVE	SEASOIA	(2-3)	
	Result	s and Atte	endance	
	8 ST. LOUIS 7 at San Francisco 6 BUFFALO	14 17 43 14 17	L W L W L	38,923 39,088 59,097 42,336 41,860
	REGULA	R SEASO	N (7-5-2)	
		s and Atte		
2 3 1 4 2 4 1 3 2 1	4 San Francisco Chicago at Kansas City 8 at HOUSTON OAKLAND Oat New York Jets at ST. LOUIS OSAN DIEGO at PITTSBURGH	10 36 33 16 20 23 28 17 19	W L L W T W T W	49,059 50,966 51,159 71,414 32,801 51,270 55,108 46,567 51,034 48,580
14	DALLAS 2 at SAN DIEGO	10 22 28 21	W L W L	51,331 51,508 44,954 51,910

TEAM STATISTICS

	Broncos	Opponent
TOTAL FIRST DOWNS	253	239
By rushing	111	97
By Passing	127	121
By Penalty Third-Down Efficiency	15	21
	79/203	77/203
TOTAL NET YARDS	4473	4235
Total Offensive Plays	893	872
Avg. Gain per Play	5.0	4.9 302.5
Avg. Gain per Game	319.5	
NET YARDS RUSHING	1954	1795 455
Total Rushing Plays	487 4.0	4.0
Avg. Gain per Rush Avg. Gain Rushing per Game	139.6	128.2
NET YARDS PASSING	2519	2440
Lost Attempting to Pass	27/187	36/326
Gross Yards Passing	2706	2766
Attempts/Completions	378/196	417/202
Percent Completed	51.9	48.4
Had Intercepted	20	14
Avg. Net Passing per Game	179.9	174.3
PUNTS/AVERAGE	69/45.1	69/43.3
PUNT RETURNS/AVERAGE	40/10.1	31/8.3
KICKOFF RETURNS/AVERAGE	36/22.0	61/20.4
MISC. RETURNS/YARDS	4/25	6/57
INTERCEPTIONS/AVG. RET.	14/15.7	20/16.6
PENALTIES/YARDS	83/745	84/837
FUMBLES/BALL LOST	21/9	26/16
TOTAL POINTS	354	296
Avg. Points per Game	25.2	21.1
Touchdowns	41	31
By Rushing	16	14
By Passing	22	15
By Returns	3	2
Field Goals	22	26
Conversions	40	30
54	-	

SCORE	BY	QU	ART	ERS
-------	----	----	-----	-----

Total

BRONCOS Opponents	79 57	98	72	69	296
The value of	RI	USHING			
	Att.	Yds.	Avg.	LG	TD
Little	256	979	3.8	47	12
Dawkins	160	706	4.4	72	2
Armstrong	0.0	90	3.5	24	0
Anderson	19	61	3.2	11	1
Odoms	5	53	10.6	21	0
Ross	-	21	4.2	8	0
Van Heusen		34	8.5	32	0
Moses	3	25	8.3	8	1
Johnson	-	-2	0.0	0	0
Simmons	4	-4	-4.0	-4	0
Masters	4	—9	9.0	9	
BRONCOS TOTAL	487	1954	4.0	72	16
Opp. Total	AFE	1795	4.0	30	14

FIELD GOALS 20-29 30-39 40-49 1-19 1-5 3-9 Turner 8-10 0-2 6-7 6-8 8-8 Opp. Total

Opp. Total

	RE	CEIVING			
	No.	Yds.	Avg.	LG	TD
Odoms	43	629	14.6	47	7
1441-	41	423	10.3	50	1
	20	329	11.0	42	0
Moses	28	518	18.5	76	8
Anderson	15	153	10.2	29	0
Simmons	13	249	19.2	53	1
Washington	10	150	15.0	28	3
Van Heusen	8	149	18.6	62	1
111	5	65	13.0	28	0
	0	43	21.5	36	1
Armstrong	4	-2	-2	_	_
BRONCOS TOTAL	196	2706	13.8	76	22
Opp. Total	202	2766	13.7	80	15

	PI	JNTING			
Van Heusen	No. 69	Yds. 3114	Avg. 45.1	LG 78	Blk.
BRONCOS TOTAL Opp. Total	69 69	3114 2988	45.1 43.3	78 68	0

	INTER	RCEPTIO	NS		
Jones Thompson Mitchell Laskey Forsberg May Greer	No. 4 3 2 2 1 1 1 1	Yds. 69 96 43 3 7 1	Avg. 17.3 32.0 21.5 1.5 7.0 1.0	31 59 40 3 7 1	0 1 1 0 0 0
BRONCOS TOTAL Opp. Total	14 20	220 331	15.7 16.6	59 80	2

KICKOFF RETURNS

	No.	Yds.	Avg.	LG	TD
Thompson	1	25	25.0	25	0
Armstrong	20	472	23.6	50	0
Tyler	1	23	23.0	23	0
Dawkins	10	222	22.2	31	0
R. Montgomery	1	22	22.0	22	0
Lynch	1	14	14.0	14	0
Forsberg	1	12	12.0	12	0
Simone	1	3	3.0	3	0
BRONCOS TOTAL	36	793	22.0	50	0
Opp. Total	61	1244	20.4	82	1

PUNT RETURNS

	No.	FC	Yds.	Avg.	LG	TD
Thompson	30	6	366	12.2	53	0
Tyler	4	0	20	5.0	6	0
Greer	3	3	11	3.7	11	0
Little	1	0	7	7.0	7	0
Mitchell	1	0	0	0.0	0	0
Criter	1	0	0	0.0	0	0
BRONCOS TOTAL	40	9	404	10.1	53	0
Opp. Total	31	12	257	8.3	44	0

SCORING

Turner	TDR	TDP	TDRt	FG 22	PAT 40	TP 106
Little		1				78
Moses Odoms		7				54 42
Washington Thompson		3	2			18 12
Dawkins			_			12
Anderson Armstrong	1	1				6 6
Simmons		1				6
Van Heusen Mitchell		1	1			6
BRONCOS TOTAL	16	22	3	22	40	354**
Opp. Total	14	15	2	26	30	296*

Jim Turner (—); (34, 28); (—); (49, 51); (32, 12); (47, 52, 43, 37, 35); (21, 47, 19, 33); (45, 44, 42, 12); (39, 39); (32, 52, 11, 46); (50); (29); (40, 25, 35, 15, 29); (50).

*Includes safety vs. Dallas

**Includes safety by Criter at San Diego

PASSING

	Att.	Cmp.	Yds.	Pct.	Avg. Att.		Pct.			Pct.	Lost Att.	Rat- ing
Johnson	346	184	2465	53.2	7.12	20	5.78	62	17	4.91	26/177	75.3
Ramsey	27	10	194	37.0	7.18	2	7.40	76	2	7.40	0/0	56.7
Anderson	. 3	2	47	66.6	15.7	0	0.00	0	0	0.00	0/0	150.0
Van Heusen	. 1	0	0	0.0	0.0	0	0.00	0	0	0.00	1/10	0.0
Turner	1	0	0	0.0	0.0	0	0.00	0	1	1.000	0/0	0.0

BRONCOS TOT. 378 196 2706 51.9 7.16 22 5.82 76 20 5.29 27/187 Opp. Total 417 202 2766 48.4 6.63 16 3.83 80 14 3.35 36/326

The Opposition

LOS ANGELES RAMS

Sept. 15-2 P.M.-Mile High Stadium

The Administration

President-Carroll Rosenbloom

Head Coach-Chuck Knox

Public Relations—Jerry Wilcox

Home Ph.: (714) 962-3912

Offices—10271 West Pico Blvd. Los Angeles, Calif. 90064

Phone: (213) 277-4700

Home Field-

Memorial Coliseum (92,000)

The Series

(Broncos Lead, 1-0)

1972-Broncos, 16-16 (LA)



1973 Leaders

Scorer: Ray-130 pts., 40 PATs, 30 FGs.

Rusher: McCutcheon-210 att. for 1097 yds., 2 TDs, 5.2 avg.

Passer: Hadl-135 of 258, 2008 yds., 22 TDs, 11 Int.

Receiver: Jackson-40 for 874 yds., 13 TDs.

1973 Results (12-2)

1974 Schedule

	Annual Santana Santana	
23 Kansas Ci	ty 13	Sept. 15—at Denver
31 *Atlanta	0	Sept. 22—NEW ORLEANS
40 San Franc	cisco 20	Sept. 29—at New England
31 Houston	26	Oct. 6—DETROIT
37 *Dallas	31	Oct. 13-vs. Gr. Bay (Mil.)
24 *Green Ba	ay 7	Oct. 20—SAN FRANCISCO
9 Minnesota	10	Oct. 27—at New York Jets
13 Atlanta	15	Nov. 4—at San Fran. (Mon.)
29 *New Orle	eans 7	Nov. 10—ATLANTA
31 *San Fran	ncisco 13	Nov. 17—at New Orleans
24 New Orlea	ans 13	Nov. 24—MINNESOTA
26 Chicago	0	Dec. 1—at Atlanta
40 *New Yor	k Giants 6	Dec. 9-WASHINGTON (Mon.)
30 *Cleveland	17	Dec. 15—BUFFALO
388	178	

*Home Games

PITTSBURGH STEELERS

Sept. 22-2 P.M.-Mile High Stadium

The Administration

President—Arthur J. Rooney Head Coach—Chuck Noll

Publicity—Joe Gordon Home Ph.: (412) 488-0465

Offices—300 Stadium Circle
Pittsburgh, Pa. 15212

Phone: (412) 323-1200

Home Field—Three Rivers
Stadium (50,000)

1072 Posults (10-4)

347

The Series

(Broncos Lead, 3-0)

1970-Broncos, 16-13 (D)

1971—Broncos, 22-10 (P)

1973-Broncos, 23-13 (P)



1974 Schedule

1973 Leaders

Scorer: Gerela-29 of 43 FGs and 36 of 37 PATs for 123 points.

Rusher: Harris—188 att. for 698 yds., 3.7 avg., 3 TDs.

Passer: Bradshaw-89 of 180 for 1183 yds., 49.4%, 10 TDs, 15 Int.

Receiver: Shanklin-30 for 711 yds. and 10 TDs.

19/3 Kesuits (10-4)	• • • • • • • • • • • • • • • • • • • •
24 *Detroit 10	Sept. 15—BALTIMORE
33 *Cleveland 6	Sept. 22—at Denver
36 Houston 7	Sept. 29—OAKLAND
38 *San Diego 21	Oct. 6—at Houston
7 Cincinnati 19	Oct. 13—at Kansas City
26 *New York Jets	THE OF THE PARTY AND
20 *Cincinnati 13	A CO ATLANTA (Man)
21 *Washington 16	a DIVI ADEL DIVIA
17 Oakland 9	
13 *Denver 23	
16 Cleveland 21	Man /Man /
26 Miami 30	- 4 HOUSTON
33 *Houston	a the Foolenski
37 San Francisco 14	a sta componenti (Cat)
100000000000000000000000000000000000000	

WASHINGTON REDSKINS

Sept. 30-9 P.M.-RFK Stadium

The Administration

President—Edward Bennett Williams

G.M.-Head Coach-George Allen

Publicity-Joe Blair

Home Ph.: (301) 589-6773

Offices—13832 Redskin Drive Post Office Box 17247 Dulles Int'l Airport Washington, D.C. 20041 Ph.: (703) 471-9100

Home Field—RFK Stadium (54,381)

The Series

(Washington Leads, 1-0)

1970-Redskins, 19-3 (D)



1973 Leaders

Scorer: Knight-22 of 42 FGs and 37-37 PATs for 103 pts.

Rusher: Brown—273 att. for 860 yds., 3.2 avg., 8 TDs.

Passer: Kilmer—122 of 227, 1656 yds., 53.7%, 14 TDs and 9 Ints.

Receiver: C. Taylor-59 for 801 yds., 13.6 avg., 7 TDs.

1973 Results (10-4)

38 *San Diego 27 St. Louis 28 Philadelphia 14 *Dallas 21 New York Giants 3 31 *St. Louis 13 3 New Orleans 19 16 Pittsburgh 33 *San Francisco 22 *Baltimore 14 20 Detroit 27 *New York Giants 27 7 Dallas 38 *Philadelphia 20 198 325

1974 Schedule

Sept.	15—at New York Giants
Sept.	22—ST. LOUIS
Sept.	30—DENVER (Monday)
Oct.	6—at Cincinnati
Oct.	13—MIAMI
Oct.	20-NEW YORK GIANTS
Oct.	27—at St. Louis
Nov.	3—at Green Bay
Nov.	10-at Philade!phia
Nov.	17—DALLAS
Nov.	24—PHILADELPHIA
Nov.	28—at Dallas (Thanks.)
Dec.	9—at Los Angeles (Mon.
Dec.	15—CHICAGO

KANSAS CITY CHIEFS

Oct. 6-3 P.M.-Arrowhead Stadium Nov. 18—7 P.M.—Mile High Stadium

The Administration

President-Lamar Hunt

General Manager-Jack W. Steadman

Head Coach-Hank Stram

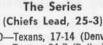
Publicity Director-

Bob Sprenger

Home Ph .- (816) 942-8199

Offices-5605 E. 63rd Trafficway Kansas City, Mo. 64130 Phone: (816) 924-9300

Home Field-Arrowhead Stadium (78.000)



1960-Texans, 17-14 (Denver) Texans, 34-7 (Dallas)

1961-Texans, 19-12 (Denver) Texans, 49-21 (Dallas)

1962-Texans, 24-3 (Denver) Texans, 17-10 (Dalias)

1963-Chiefs, 59-7 (D)

Chiefs, 52-21 (KC) 1964-Broncos, 33-27 (D)

Chiefs, 49-39 (KC)

1965-Chiefs, 31-23 (D) Chiefs, 45-35 (KC)

1966-Chiefs, 37-10 (KC)

Chiefs, 56-10 (D)

1967-Chiefs, 52-9 (KC) Chiefs, 38-24 (D)

1968-Chiefs, 34-2 (KC) Chiefs, 30-7 (D)

1969-Chiefs, 26-13 (D) Chiefs, 31-17 (KC)

1970-Broncos, 26-13 (D) Chiefs, 16-0 (KC)

1971-Chiefs, 16-3 (D)

Chiefs, 28-10 (KC) 1972-Chiefs, 45-24 (D)

Chiefs, 24-21 (KC)

1973-Chiefs, 16-4 (KC) Broncos, 14-10 (D)

1973 Leaders

Scorer: Stenerud—21 of 23 PATS and 24 of 38 FGs for 93 pts. Rusher: Podolak-211 carriers for 721 yds., 3.4 avg., and 3 TDs. Passer: Livingston-75 of 145, 916 yds., 51.7%, 6 TDs and 7 Int Receiver: Podolak-55 for 445 yds., 8.1 avg., and 0 TDs.

1073 Posulte (7-5-2)

231

	9/3 Kesulis (/-3	-41		177 4 Schicasic
13	*Los Angeles	23	Sept.	15-NEW YORK JETS
	New England		Sept.	22—at Oakland
	*Oakland		Sept.	29—at Houston
	*Denver		Oct.	6—DENVER
	Green Bay		Oct.	13—PITTSBURGH
	Cincinnati		Oct.	20-at Miami
14	Buffalo	23	Oct.	27—at San Diego
	San Diego		Nov.	3-NEW YORK GIANTS
19	*Chicago	. 7	Nov.	10—SAN DIEGO
	*Houston		Nov.	18-at Denver (Monday
	Denver		Nov.	24—at Cincinnati
	*Cleveland		Dec.	1—at St. Louis
	Oakland		Dec.	8—OAKLAND
	*San Diego		Dec.	14—MINNESOTA (Sat.)
-		-		

1974 Schedule

t. 15-NEW YORK JETS t. 22-at Oakland nt. 29-at Houston 6-DENVER 13-PITTSBURGH 20-at Miami 27-at San Diego v. 3—NEW YORK GIANTS v. 10—SAN DIEGO v. 18-at Denver (Monday) v. 24-at Cincinnati 1-at St. Louis 8-OAKLAND

NEW ORLEANS SAINTS

Oct. 13-2 P.M.-Mile High Stadium

The Administration

President-John W. Mecom, Jr.

Head Coach-John North

Publicity Director-Larry Liddell Home Ph.: (504) 888-3116

Offices-944 St. Charles Ave. New Orleans, La. 70130 Phone (504) 524-1421

Home Field-Tulane Stadium (80,997)

The Series (Broncos Lead, 1-0)

1970-Broncos, 31-6 (New O.)



1973 Leaders

Scorer: McClard-13 of 24 FGs, 9 of 9 PATs for 48 pts.

Rusher: Phillips-198 for 663 vds., 3.3 avg., 0 TDs.

Passer: Manning-140 of 267, 1642 yds., 52.4%, 10 TDs, 12 Int.

Receiver: Beasley-31 for 280, 9.0 avg., 1 TD.

1973 Results (5-9)

7	*Atlanta	. 62
3	Dallas	40
10	Baltimore	. 14
21	*Chicago	16
20	*Detroit	13
0	San Francisco	40
19	*Washington	3
13	*Buffalo	0
7	Los Angeles	. 29
	San Diego	
13	*Los Angeles	. 24
10	Green Bay	30
16	*San Francisco	10
10	Atlanta	14
-		010

163

1974 Schedule

	2.5	
*Atlanta	62	Sept. 15—SAN FRANCISCO
Dallas	40	Sept. 22—at Los Angeles
Baltimore	14	Sept. 29—ATLANTA
*Chicago	16	Oct. 6—at Chicago
*Detroit	13	Oct. 13—at Denver
San Francisco	40	Oct. 20—at Atlanta
*Washington	3	Oct. 27—PHILADELPHIA
*Buffalo	0	Nov. 3—at Detroit
Los Angeles	29	Nov. 10—MIAMI
San Diego	17	Nov. 17—LOS ANGELES
*Los Angeles	24	Nov. 25—PITTSBURGH (Mon.)
Green Bay	30	Dec. 1—at Minnesota
*San Francisco	10	Dec. 8—ST. LOUIS
Atlanta	14	Dec. 15—at San Francisco
	212	

SAN DIEGO CHARGERS

Oct. 20—2 P.M.—Mile High Stadium Dec. 15—1 P.M.—San Diego Stadium

The Administration

President—Eugene V. Klein Head Coach—Tommy Prothro Public Relations—Jerry Wynn Home Ph.: (714) 286-2338 Offices—9449 Friars Road San Diego, Calif. 92120 (714) 280-2111 Home Field—San Diego Stadium (53,222)



1973 Leaders

Scorer: Wersching — 26 of 13 PATs and 11 of 25 FGs for 46 pts.

Rusher: Edwards—133 carries for 609 yds., 4.6 avg. and 1 TD. Passer: Fouts—87 of 194 for 1126 yds., 44.8%, 6 TDs and 13 Int.

Receiver: LeVias — 30 for 536 yds., 17.9 avg., 3 TDs.

The Series

(Chargers Lead, 18-9-1)

1960—Chargers, 23-19 (D) Chargers, 41-33 (LA)

1961—Chargers, 37-0 (SD) Chargers, 19-16 (D)

1962—Broncos, 30-21 (D) Broncos, 23-20 (SD)

1963—Broncos, 40-34 (D) Chargers, 58-20 (SD)

1964—Chargers, 42-14 (SD)

Chargers, 31-20 (D) 1965—Chargers, 34-31 (SD)

Chargers, 35-21 (D)

1966—Chargers, 24-17 (SD) Broncos, 20-17 (D)

1967—Chargers, 33-21 (D) Chargers, 24-20 (SD)

1968—Chargers, 55-24 (SD) Chargers, 47-23 (D)

1969—Broncos, 13-0 (D) Chargers, 45-24 (SD)

1970—Chargers, 24-21 (SD) Tie, 17-17 (D)

1971—Broncos, 20-16 (D) Chargers, 45-17 (S.D.)

1972—Chargers, 37-14 (SD) Broncos, 38-13 (D)

1973—Broncos, 30-19 (D) Broncos, 42-28 (SD)

1973 Results (2-11-1)

0	Washington	38
34	*Buffalo	7
13	*Cincinnati	20
21	Pittsburgh	38
17	Oakland	27
0	*Atlanta	41
	Cleveland	
0	*Kansas City	19
19	Denver	30
17	*New Orleans	14
3	*Oakland	31
14	New England	30
28	*Denver	42
6	Kansas City	33

188

1974 Schedule

1774 Selledoie
15—at Houston
22—at Cincinnati
29—MIAMI
6—PHILADELPHIA
13—at Oakland
20—at Denver
27—KANSAS CITY
3—CLEVELAND
10-at Kansas City
17—OAKLAND
24—at Green Bay
1—at New York Jets
8—CHICAGO
15—DENVER

CLEVELAND BROWNS

Oct. 27-1 P.M.-Cleveland Stadium

The Administration

President-Arthur Modell

General Manager— Harold Sanerbrei

Head Coach-Nick Skorich

Public Relations—Nate Wallack Home Ph.: (216) 464-1685

Offices—Municipal Stadium Cleveland, Ohio 44114 Phone: (216) 696-5555

Home Field—Municipal Stadium (79,282)

The Series

(Browns Lead, 2-1)

1970-Browns, 27-13 (D)

1971-Broncos, 27-0 (C)

1972-Browns, 27-20 (D)



1973 Leaders

Scorer. Cockroft-24 of 24 PATs and 22 of 31 FGs for 90 pts.

Rusher: Brown-161 carries for 537 yds., 3.3 avg., and 0 TDs.

Passer: Phipps-148 of 299 for 1719, 49.5%, 9 TDs, 20 Int.

Receiver: Pitts-31 catches for 317 yds., 10.2 avg., 4 TDs.

1973 Results (7-5-2)

1974 Schedule

24	*Baltimore	14	Sept.	15—at Cincinnati
6	Pittsburgh	33	Sept.	22—HOUSTON
12	*New York Giants	10	Sept.	29—at St. Louis
17	Cincinnati	10	Oct.	6—OAKLAND
9	*Miami	17	Oct.	13—CINCINNATI
	*Houston		Oct.	20—at Pittsburgh
16	*San Diego	16	Oct.	27—DENVER
3	Minnesota	26	Nov.	3—at San Diego
23	Houston	13	Nov.	10—at New England
7	Oakland	3	Nov.	17—PITTSBURGH
21	*Pittsburgh	16	Nov.	24—BUFFALO
20	Kansas City	20	Dec.	1—SAN FRANCISCO
17	*Cincinnati	34	Dec.	7-at Dallas (Saturday)
17	Los Angeles	30	Dec.	15-at Houston

386

255

OAKLAND RAIDERS

Nov. 3-2 P.M.-Mile High Stadium Nov. 24—1 P.M.—Oakland-Alameda Co. Stadium

The Administration

Managing General Partner-Al Davis Head Coach-John Madden Public Relations-Tom Grimes Home Ph.: (415) 522-0429

Offices-7811 Oakport St. Oakland, Calif. 94621 (415) 562-5900 Home Field-Oakland-Alameda County Coliseum (54,041)



The Series (Oakland Leads, 21-5-2)

1960-Broncos, 31-14 (D) Raiders, 48-10 (0)

-Raiders, 33-19 (0) Broncos, 27-24 (D)

1962-Broncos, 44-7 (D) Broncos, 23-6 (0)

1963-Raiders, 26-10 (D) Raiders, 35-31 (0)

1964-Raiders, 40-7 (0) Tie, 20-20 (D)

1965-Raiders, 28-20 (D) Raiders, 24-13 (0)

1966-Raiders, 17-3 (D) Raiders, 28-10 (0)

1967-Raiders, 51-0 (0) Raiders, 21-17 (D)

-Raiders, 43-7 (D)

Raiders, 33-27 (0) -Raiders, 24-14 (D) 1969-

Raiders, 41-10 (0)

1970-Raiders, 35-23 (0) Raiders, 24-19 (D)

1971-Raiders, 27-16 (D) Raiders, 21-13 (0)

1972-Broncos, 30-23 (0) Raiders, 37-20 (D)

1974 Schedule

1973-Tie, 23-23 (D) Raiders, 21-17 (0)

1973 Leaders

Scorer: Blanda-31 of 31 PATs and 23 of 33 FGs for 100 pts. Rusher: Hubbard-193 att. for 903 yds., 4.7 avg., 6 TDs. Passer. Stabler-163 of 260, 1997 yds., 62.7%, 14 TDs, 10 Int. Receiver: Biletnikoff-48 catches for 660 yds., 13.8 avg., 4 TDs.

1973 Results (9-4-1)

	i >> o Kesons (>-	1-1/	1774 Schedule
16	Minnesota	24	Sept. 16-at Buffalo (Monday)
12	*Miami	7	Sept. 22—KANSAS CITY
3	Kansas City	16	Sept. 29-at Pittsburgh
17	St. Louis	10	Oct. 6-at Cleveland
27	*San Diego	17	Oct. 13—SAN DIEGO
23	Denver	23	Oct. 20-CINCINNATI
34	Baltimore	21	Oct. 27-at San Francisco
42	*New York Giants	0	Nov. 3-at Denver
9	*Pittsburgh	17	Nov. 10—DETROIT
3	*Cleveland	7	Nov. 17-at San Diego
31	San Diego	3	Nov. 24—DENVER
17	Houston	6	Dec. 1-NEW ENGLAND
37	*Kansas City	7	Dec. 8-at Kansas City
21	*Denver	17	Dec. 14—DALLAS (Saturday)
292		175	

BALTIMORE COLTS

Nov. 10-2 P.M.-Memorial Stadium

The Administration

President-Robert Irsay

General Manager-Joe Thomas

Head Coach-

Howard Schnellenberger

Publicity-Ernie Accorsi

Home Ph.: (301) 666-0077

Offices-Executive Plaza III

Hunt Valley, Md. 21031 Phone: (301) 667-4400

Home Field-Memorial Stadium (60,000)

The Series

(First Meeting)



1973 Leaders

Scorer: Hunt-22 of 24 PATs, and 16 of 28 FGs for 70 pts.

Rusher: L. Mitchell-253 att. for 963 yds., 3.8 avg., 2 TDs.

Passer: Domres-93 of 191 for 1153 yds., 48.7%, 9 TDs, 13 Int.

Receiver: Doughty-26 for 584 yds., 22.5 avg., 4 TDS.

1973 Results (4-10)

14 Cleveland

14 *New Orleans 16 New England 13 Buffalo 29 Detroit 27

10 *New York Jets 34

21 *Oakland 27 *Houston 44 0 Miami

14 Washington

17 New York Jets

18 *New England

17 *Buffalo

16 *Miami

226

1974 Schedule

Nov. 3—CINCINNATI

Sept. 15-at Pittsburgh Sept. 22-GREEN BAY

Sept. 29-at Philadelphia Oct. 6-at New England

Oct. 13-BUFFALO

Oct. 20-at New York Jets

Oct. 27-at Miami

Nov. 10-DENVER

Nov. 17-at Atlanta

Nov. 24-NEW ENGLAND

Dec. 1-at Buffalo

Dec. 8-MIAMI

Dec. 15-NEW YORK JETS

20

DETROIT LIONS

Nov. 28-12:30 P.M.-Tiger Stadium

The Administration

President—William Clay Ford General Manager—Russ Thomas

Head Coach—Don McCafferty

Public Relations—Lyall Smith Home Ph.: (313) 646-1345

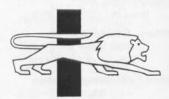
Offices—1401 Michigan Ave. Detroit, Mich. 48216 Ph.: (313) 965-6644

Home Field—Tiger Stadium (54,418)

The Series

(Lions Lead, 1-0)

1971-Lions, 24-20 (D)



1973 Leaders

Scorer: Mann—14 of 14 PATs and 13 of 19 FGs for 53 pts.

Rusher: Taylor—176 att., 719 yds., 4.1 avg. and 5 TDs.

Passer: Munson—95 for 185 for 1129 yds., 51.4%, 9 TDs.

Receiver: Sanders-28 for 433, 15.4 avg., 2 TDs.

1973 Results (6-7-1)

1974 Schedule

		,		
10	Pittsburgh	. 24	Sept.	15—at Chicago
13	Green Bay	. 13	Sept.	22—MINNESOTA
31	*Atlanta	. 6	Sept.	29—vs. Green Bay (Mil.)
9	*Minnesota	23	Oct.	6—at Los Angeles
13	New Orleans	. 20	Oct.	14—S. FRANCISCO (Mon.)
27	*Baltimore	. 29	Oct.	20—at Minnesota
34	*Green Bay	. 0	Oct.	27—GREEN BAY
30	*San Francisco	. 20	Nov.	3—NEW ORLEANS
7	Minnesota	. 28	Nov.	10—at Oakland
30	Chicago	. 7	Nov.	17—NEW YORK GIANTS
0	*Washington	. 20	Nov.	24—CHICAGO
20	St. Louis	16	Nov.	28—DENVER (Thanks.)
40	*Chicago	. 7	Dec.	8—at Cincinnati
7	Miami	34	Dec.	15—at Philade!phia
271		247		

HOUSTON OILERS

Dec. 8-2 P.M.-Mile High Stadium

The Administration

President-K. S. "Bud" Adams

General Manager—Sid Gillman

Head Coach-Sid Gillman

Public Relations-Dan Downs

Publicity-Jim McLemore

Home Ph.: (713) 748-2782

Offices-6910 Fannin

Houston, Tex. 77025

Phone: (713) 748-2780

Home Field—Astrodome (50,000)



The Series

(Oilers Lead, 15-6-1)

1960-Oilers, 45-25 (D) Oilers, 20-10 (H)

1961—Oilers, 55-14 (D)

Oilers, 45-14 (H)

1962—Broncos, 20-10 (D) Oilers, 34-17 (H)

1963—Oilers, 20-14 (H)

Oilers, 33-24 (D) 1964—Oilers, 38-17 (D)

Oilers, 34-15 (H)

1965—Broncos, 28-17 (D) Broncos, 31-21 (H)

1966—Oilers, 45-7 (H) Broncos, 40-38 (D)

1967—Oilers, 10-6 (H)

Oilers, 20-18 (D) 1968—Oilers, 38-17 (H)

1969—Oilers, 24-21 (H)

Tie, 20-20 (D)

1970—Oilers, 31-21 (H) 1972—Broncos, 30-17 (D)

1973—Broncos, 48-20 (H)

1973 Leaders

Scorer: Butler-21-21 PATS, 15-24 FGs for 66 pts.

Rusher: Willis—171 carries for 579 yds., 3.4 avg., 4 TDs.

Passer: Pastorini-154 of 190, 1482 yds., 53.1%, 5 TDs, 17 Int.

Receiver: Willis-57 catches for 371 yards and 1 TD.

1973 Results (1-13)

1974 Schedule

14	New York Giants	34	Sept.	15—SAN DIEGO
10	Cincinnati	24	Sept.	22—at Cleveland
7	*Pittsburgh	36	Sept.	29—KANSAS CITY
26	*Los Angeles	31	Oct.	6—PITTSBURGH
20	*Denver	48	Oct.	13—at Minnesota
13	Cleveland	42	Oct.	20—ST. LOUIS
14	Chicago	35	Oct.	27—at Cincinnati
31	Baltimore	27	Nov.	3—at New York Jets
13	*Cleveland	23	Nov.	10-at Buffalo
14	Kansas City	38	Nov.	17—CINCINNATI
0	*New England	32	Nov.	24—DALLAS
6	*Oakland	17	Dec.	1—at Pittsburgh
7	Pittsburgh	33	Dec.	8—at Denver
24	*Cincinnati	27	Dec.	15—CLEVELAND
199		447		

Did you know . . .

TOP INDIVIDUAL HONORS OF 1973

Pro Bowl	Pro
Floyd Little, Haven Moses,	John
Paul Smith and Riley Odoms	
Ford F. Hardware Assessed	

Earl F. Hartman Awards:

Charley Johnson: Top Offensive Player Paul Smith: Top Defensive Player

Pro Football Weekly

John Ralston: AFC Coach of the Year Charley Johnson: AFC Quarterback Riley Odoms: AFC Tight End Paul Smith: AFC Defensive Tackle Second Team All-Pro Barney Chavous: Rookie Team

Calvin Jones: Rookie Team Colorado Sports Hall of Fame

Paul Smith: Colorado's Top Pro Athlete

Associated Press

John Ralston: AFC Coach of the Year Calvin Jones: Co-Winner State's Riley Odoms: AFC Tight End

Football Writers Association

in Ralston: AFC Coach of the Year

United Press International

John Ralston: AFC Coach of the Year Riley Odoms: AFC Tight End Charley Johnson: AFC Quarterback

NEA

Riley Odoms: All-NFL Tight End Charley Johnson: Third Down Award (MVP)

Kansas City 101 Club

John Ralston: AFC Coach of the Year

Washington Hall of Fame

Pro Athlete of the Year

BRONCO ROAD HOMES

Aug.	18—at	S. F.	—Ricky's	Hyatt	House (Palo Alto) (415) 327-8000
	04		D 11		

Aug. 24—at Green Bay—Howard Johnson Mtr. Lodge (414) 336-0611

Aug. 31-N.E. at Spokane-Ridpath Motor Hotel

Sept. 30-at Washington-Crystal City Marriott (703) 521-5500

6-at K. C.-Crown Center Hotel (816) 474-4400

Oct. 27-at Cleveland-Cleveland Marriott (216) 252-5333

Nov. 10-at Baltimore-Baltimore Hilton (301) 752-1100

Nov. 24-at Oakland-Edgewater Hyatt House (415) 562-6100

Nov. 28—at Detroit—Hotel Poutchastrian (313) 965-0200

Dec. 15-at San Diego-Islandia Hyatt (714) 224-3541

The Record Book

INDIVIDUAL LEADERS — CAREER

TOTAL OFFENSE

Player	Yrs.	Plays	Yards	Avg.
Frank Tripucka Floyd Little Steve Tensi	4 7 4	1283 1407 889 656	7651 5609 5085 3884	5.96 3.99 5.72 5.92
Mickey Slaughter	4	030	3004	3.72

RUSHING

Player	Yrs.	Plays	Yards	Avg.
Floyd Little	7	1398	5566	3.98
Don Stone	4	327	1273	3.89
Bobby Anderson	4	313	1281	4.09
Wendell Hayes	3	310	1192	3.84
Charlie Mitchell	4	349	1142	3.27

PASSING

Player	Yrs.	Att.	Comp.	Int.	Yds.	TD	Pct.
Frank Tripucka	4	1277	662	85	7662	51	.518
Steve Tensi	4	810	348	45	5253	38	.430
Charley Johnson	2	583	316	31	4248	34	.541
Mickey Slaughter	4	583	291	37	3617	22	.522
John McCormick	5	537	207	33	2791	17	.385
Jacky Lee	2	345	177	23	2314	16	.513
Best interception	avoidance	(100 or I	more passe	s)043	-Don Bre	aux, 196	3

Best average gain per attempt—7.85—Don Breaux, 1963 Best average gain per completion—17.09—Marlin Briscoe, 1968 Best completion average—.541—Charley Johnson, 1972-1973

PASS RECEIVING

Player	Yrs.	No.	Yds.	TD	Avg.
Lionel Taylor	7	543	6875	50	12.66
Al Denson	7	250	4132	32	16.53
Floyd Little	7	157	1765	7	11.24
Bob Scarpitto	7	154	2602	26	17.00
Gene Prebola	3	100	1419	4	14.19
Bobby Anderson	4	84	862	2	10.26
Don Stone	4	84	813	7	9.68

PUNTING (100 or more punts)

Player	Yrs.	No.	Avg.
Jim Fraser Bob Scarpitto	3 3	202 248	45.2 44.4
Bill Van Heusen	6	405	43.0

PASS INTERCEPTIONS

Yrs.	No.	Yds.	Avg.
7	43	542	12.6
6	16	102	6.4
4	15	195	13.0
5	14	340	24.3
3	10		17.6
2	10	102	10.2
		Yrs. No. 7 43 6 16 4 15 5 14	7 43 542 6 16 102 4 15 195 5 14 340

PUNT RETURNS

Player	Yrs.	No.	Yds.	Avg.
Al Frazier	2	23	263	11.43
Bill Thompson	5	110	1241	11.28
Floyd Little	7	77	859	11.16
Odell Barry	2	33	357	10.82
Charlie Mitchell	5	24	251	10.46
Charles Green	6	41	335	8.17

KICKOFF RETURNS

Player	Yrs.	No.	Yds.	Avg.
Abner Haves	2	43	1130	26.28
Floyd Little	7	80	2045	25.56
Odell Barry	2	74	1856	25.08

SCORING

Player	Yrs.	TD	PAT	FG	Total
Gene Mingo Lionel Taylor	5 7	11 50	117-123	72-118	399 300
Jim Turner	10	0	95-95	67-100	296
Floyd Little	7	49	0	0	294
Al Denson	7	32	0	0	192
Bob Scarpitto	5	25	1 (pass)	0	152

BRONCO INDIVIDUAL LEADERS — SINGLE SEASON

	TOTAL	OFFENSE		
Player	Year	Plays	Yards	Avg.
Frank Tripucka	1960	515	3038	5.90
Frank Tripucka	1962	442	2901	6.56
Charley Johnson	1973	353	2463	7.49
Steve Tensi	1967	349	1919	5.50
Marlin Briscoe	1968	265	1897	7.16
Jackie Lee	1964	308	1886	6.12
Best average gain per	play (125 or m	ore plays)-7.5	3-Don Breaux,	1963

RUSHING							
Player	Year	Plays	Yards	Avg.			
Floyd Little	1971	284	1133	3.99			
Floyd Little	1973	256	979	3.82			
Cookie Gilchrist	1965	252	954	3.79			
Floyd Little	1970	209	901	4.30			
Floyd Little	1972	216	859	3.98			
Floyd Little	1969	146	729	4.99			
Billy Joe	1963	154	642	4.17			

PASSING							
Player	Year	Att.	Comp.	Int.	Yds.	TD	Pct.
Frank Tripucka	1960	478	248	34	3038	24	.519
Frank Tripucka	1962	440	240	22	2902	17	.545
Charley Johnson	1973	346	184	17	2465	20	.532
Steve Tensi	1969	286	131	12	1990	14	.458
Steve Tensi	1967	325	131	17	1915	16	.403
Charley Johnson	1972	238	132	14	1783	14	.555
Best interception	avoidance (50 o	r more	passes)-	.042-	John McC	ormick.	1963

Best average gain per attempt—8.00—Steve Tensi, 1970. Highest average gain per completion—17.09—Marlin Briscoe, 1968.

LW22 KECELAHAO	PASS	RECE	VING
----------------	------	------	------

Steve Tensi, 1969; and Pete Liske, 1970.

Player	Year	No.	Yds.	TD	Avg.
Lionel Taylor	1961	100	1178	4	11.78
Lionel Taylor	1960	92	1235	12	13.42
Lionel Taylor	1965	85	1131	6	13.31
Lionel Taylor	1963	78	1104	10	14.15
Lionel Taylor	1962	77	908	4	11.79
Best average gain	n per reception	(20 or more	receptions)-		
21	10-Bob Scarp	itto, 1963.			

	PUNTING		
Player	Year	No.	Avg.
Jim Fraser Bob Scarpitto Bill Van Heusen Bob Scarpitto Jim Fraser	1963 1966 1973 1967 1964	78 76 69 105 70	46.09 45.79 45.13 44.88 44.61

PUNT RETURNS

Player	Year	No.	Yds.	Avg.
Floyd Little Al Frazier	1967 1961	16 18	270 231	16.87 12.83
Odell Barry Bill Thompson	1964 1973	12 30	147 366	12.25
Bill Thompson	1969	25	288	11.52

KICKOFF RETURNS

Player	Year	No.	Yds.	Avg.
Bill Thompson	1969	18	513	28.50
Goldie Sellers	1966	19	540	28.42
Al Frazier	1961	18	504	28.00
Floyd Little	1967	35	942	26.94
Abner Haynes	1965	34	901	26.50

PASS INTERCEPTIONS

Player	Year	No.	Yds.	Avg.
Goose Gonsoulin	1960	11	98	8.91
Willie Brown	1964	9	140	15.56
Goose Gonsoulin	1964	7	125	17.86
Goose Gonsoulin	1962	7	88	12.57
Goldie Sellers	1967	7	78	11.14

SCORING

Player	Year	TD	PAT	FG	Total
Gene Mingo	1962	4	32-34	27-39	137
Gene Mingo	1960	6	33-36	18-28	123
Jim Turner	1973	0	40-40	22-33	106
Jim Turner	1972	0	37-38	20-29	97
Jim Turner	1971	0	18-18	25-38	93
Gene Mingo	1963	0	35-35	16-29	83
Bobby Howfield	1970	0	27-28	18-32	81

INDIVIDUAL RECORDS - SINGLE GAME

TOTAL OFFENSE

Most rushing and passing plays— 56—Mickey Slaughter, at Houston, 12/20/64 56—Frank Tripucka, at Buffalo, 9/15/62

447—Frank Tripucka, at Buffalo, 9/15/62 376—Frank Tripucka, vs. San Diego, 9/7/62

Best average gain per play (10 or more plays)-

12.82—Charley Johnson, vs. N. England 12/17/72 12.45—Charley Johnson, vs. Oakland, 10/22/72 11.68—Jacky Lee, at Kansas City, 11/1/64

RUSHING

Most times carried ball-

32—Cookie Gilchrist, at Boston, 9/24/65 30—Floyd Little, at Boston, 11/3/68 30—Joe Dawkins, at New York Jets, 10/28/73

Most yards gained— 166—Floyd Little, at Cincinnati, 10/19/69 147—Floyd Little, at Boston, 11/3/68

Best average gain per rush (8 or more rushes)— 11.00—Dave Rolle, vs. Oakland, 10/2/60 10.38—Billy Joe, at Boston, 10/18/63

Longest scoring run— 82—Gene Mingo, vs. Oakland, 10/5/62 80—Floyd Little at San Francisco, 10/25/70 72—Joe Dawkins, at Kansas City, 10/7/73

Longest non-scoring run— 68—Henry Bell, vs. Los Angeles, 10/16/60 63—Jim Krieg, vs. San Diego, 12/10/72

FORWARD PASSING

Most passes attempted— 56—Frank Tripucka, at Buffalo, 9/15/62 53—Mickey Slaughter, at Houston, 12/20/64

Most passes completed-34—Mickey Slaughter, at Houston, 12/20/64 30—Frank Tripucka, vs. Houston, 11/6/60

Most passes had intercepted-

6—Don Horn, at Green Bay, 9/26/71
6—George Herring, at Houston, 11/26/61
5—Mickey Slaughter, Frank Tripucka (twice each), Pete Liske at Buffalo, 9/28/69

5—Al Pastrana, at Kansas City, 12/6/70 5—Charley Johnson, vs. San Francisco, 9/23/73

Most yards passing—

447—Frank Tripucka, at Buffalo, 9/15/62

376—Frank Tripucka, vs. San Diego, 9/7/62

375—Frank Tripucka, vs. Houston, 11/6/60

Best completion percentage—[10 or more passes]—

.765—Charley Johnson, at Oakland, 10/22/72

.765—Pete Liske, vs. Cincinnati, 12/14/69

.733—Frank Tripucka, vs. Dallas, 10/8/61

Most touchdown passes— 5—Frank Tripucka, vs. Buffalo, 10/28/62

Charley Johnson, at Houston, 10/14/73
 Marlin Brisce, vs. Buffalo, 11/24/68
 Charley Johnson, 8. Buffalo, 11/24/68
 Frank Tripucka, vs. Boston, 10/23/60

Most consecutive games with TD pass— 9—Frank Tripucka, 1962 (span of 10 games, missed one game)

8—Charley Johnson, 1973 (last 8 games) 8—Steve Tensi, 1967 8—Frank Tripucka, 1960-61

Most consecutive completions—
11—Steve Tensi, at San Diego, 11/23/69
10—Frank Tripucka, vs. Dallas, 10/8/61
9—Frank Tripucka, at New York, 9/30/62

Longest scoring pass—
97—George Shaw—Jerry Tarr, at Boston, 9/21/62
96—Frank Tripucka—AI Frazier, at Buffalo, 9/15/62
90—John McCormick—Bob Scarpitto, vs. Houston, 10/17/65

Longest non-scoring pass-74-Don Horn-Floyd Little, vs. Oakland, 10/10/71

74—Pete Liske—Billy Van Heusen, at New Orleans, 11/22/70 71—Pete Liske—Frank Quayle, vs. Cincinnati, 12/14/69

PASS RECEIVING

Most pass receptions-

13—Bobby Anderson, vs. Chicago, 9/30/73 13—Lionel Taylor, vs. Oakland, 11/29/64 12—Lionel Taylor, at Boston, 9/21/62

Most yards gained-

199—Lionel Taylor, vs. Buffalo, 11/27/60 172—Lionel Taylor, vs. Buffalo, 9/19/65 171—Lionel Taylor, at Los Angeles, 12/10/60

Most touchdown receptions-

3—Haven Moses, at Houston, 10/14/73 3—Bob Scarpitto, at Buffalo, 12/18/66

3-Lionel Taylor, vs. Buffalo, 11/27/60

PUNTING Most Punts-Best punting average (4 or more punts)—53.75—Bob Scarpitto, at Oakland, 9/10/67 12—Billy Van Heusen, vs. Cincinnati, 10/6/68 53.75—Bob Scarpitto, vs. San Diego, 10/22/67 Longest punt-78—Bill Van Heusen, vs. Dallas, 12/2/73 75—Jim Fraser, at Oakland, 10/14/62 75—Jim Fraser, vs. Boston, 11/11/62 73—Bob Scarpitto, vs. Boston, 9/3/67 72—Bob Scarpitto, vs. San Diego, 10/22/67 **PUNT RETURNS** Most punt returns-Most point returns— — Floyd Little, at Kansas City, 12/6/70 6—Floyd Little, at San Diego, 11/8/70 6—Floyd Little, at Boston, 11/3/68 6—Al Frazier, vs. Buffalo, 11/19/61 Most yards, punt returns— 102—Floyd Little, at New York, 12/3/67 91—Bill Thompson, vs. Kansas City, 10/5/69 90—Floyd Little, at Houston, 11/17/68 Longest scoring pun return— 76—Gene Mingo, at Boston, 9/9/60 72—Floyd Little, at New York, 12/3/67 67—Floyd Little, at Houston, 11/17/68 Longest non-scoring punt return— 55—Al Frazier, vs. Boston, 12/3/61 54—Charlie Mitchell, at Buffalo, 9/20/64 KICKOFF RETURNS Most kickoff returns— 7—Odell Barry, at Kansas City, 11/1/64 6—Randy Montgomery, at San Diego, 9/24/72 Most yards, kickoff returns-Mest yards, kickoff returns— 201—Randy Montgomery, at San Diego, 9/24/72 185—Floyd Little, at Miami, 9/17/67 161—Odell Barry, vs. Boston, 10/4/64 161—Al Frazier, vs. Kansas City, 9/7/63 Lengest scoring kickoff return— 100—Goldie Sellers, vs. Houston, 10/2/66 100—Nemiah Wilson, at Kansas City, 10/8/66 Longest non-scoring kickoff return— 89—Floyd Little, vs. Oakland, 11/10/68 88—Randy Montgomery, at Oakland, 10/22/72 77—Lew Scott, vs. Kansas City, 10/23/66 **FUMBLE RETURNS** Longest scoring fumble returns— 80—Bill Thompson, vs. Oakland, 10/22/73 69—Bud McFadin, vs. New York, 11/22/62 PASS INTERCEPTIONS Most passes intercepted-4—Willie Brown, vs. New York, 11/15/64 4—Goose Gonsoulin, at Buffalo, 9/18/60 Most yards, interceptions returned— 91—Willie Brown, vs. New York, 11/15/64 70—Nemiah Wilson, vs. Kansas City, 12/17/67 70—Leroy Moore, at Boston, 11/20/64 Longest scoring interception return— 70—Nemiah Wilson, vs. Kansas City, 12/17/67 65—Nemiah Wilson, vs. San Diego, 11/7/65 Longest non-scoring interception return— 70—Leroy Moore, at Boston, 11/20/64 65—Buddy Alliston, at Buffalo, 9/18/60 SCORING Most touchdowns scored-3—Floyd Little, vs. Cincinnati, 9/16/73 3—Haven Moses, at Houston, 10/14/73 3—Floyd Little, vs. Minnesota, 10/15/72 3—Bob Scarpitto, at Buffalo, 12/18/66 3—Don Stone, at San Diego, 11/4/62 3—Lionel Taylor, vs. Buffalo, 11/27/60 Most kicking conversions attempted— 6—Jim Turner, at Houston, 10/14/73 (made all six) 6—Jim Turner, vs. New England, 12/17/72 (made all six) 5—Bobby Howfield, vs. Boston, 9/14/69 (made all five) 5—Bobby Howfield, at Boston, 11/3/68 (made all five) 5—Gary Kroner, at Kansas City, 12/19/65 (made all five) 5—Gene Mingo, four times (made all 5 four times) 5—Jim Turner, vs. San Diego, 12/10/72 Most field goals attempted— 7—Gene Mingo, vs. San Diego, 10/6/63 3-Floyd Little, vs. Cincinnati, 9/16/73 -Gene Mingo, vs. San Diego, 10/6/63 Most field goals made-

Most points scored-21—Gene Mingo, at Los Angeles, 12/10/60 20—Bob Scarpitto, at Buffalo, 12/18/66 20—Gene Mingo, vs. San Diego, 10/6/63 20—Gene Mingo, vs. San Diego, 10/6/6:

Best percentage kicking conversions—
1.000—Jim Turner, 1973 (40 of 40)
1.000—Jim Turner, 1972 (37 of 37)
1.000—Gene Mingo, 1963 (35 of 35)
1.300—Gary Kroner, 1965 (32 of 32)
1.000—Bobby Howfield, 1968 (30 of 30)
1.000—Gary Kroner, 1966 (20 of 20)
1.000—Jim Turner, 1971 (18 of 18)

Best field goal percentage—
.692—Gene Mingo, 1962 (27 of 39) TEAM RECORDS — SINGLE GAME SCORING Most points scored— 50 Vs. San Diego, 10/6/63 48—at Houston, 10/14/73 45—Vs. New England, 12/17/72 45—Vs. New York, 11/22/62 Largest margin of victory—
37—Vs. Oakland, 10/5/62 (44-7)
28—at Houston, 10/14/73
28—Vs. Boston, 9/14/69 (35-7)
27—at Cleveland, 10/24/71 (27-0) Most points, one half— 33—Vs. San Diego, 10/6/63 32—Vs. New York, 11/22/62 Most points, one quarter— 26—At New York, 12/3/67 24—Vs. San Diego, 10/6/63 24—Vs. Buffalo, 11/27/60 TOTAL OFFENSE Most total plays— 84—Vs. Boston, 12/3/61 Most yards, total offense— 505—Vs. San Diego, 9/7/62 492—Vs. Houston, 11/6/60 Highest average gain per play— 8.56—Vs. San Diego, 9/7/62 RUSHING OFFENSE Most rushesnes— 57—At Cleveland, 10/24/71 55—Vs. San Diego, 10/17/71 50—at New York Jets, 10/28/73 Most yards rushing— 280—At Cleveland, 10/24/71 272—At Cincinnati, 10/19/69 239—Vs. Houston, 9/17/72 Best average gain per rush— 6.68—Vs. Dallas, 10/30/60 FORWARD PASSING OFFENSE Most passes attempted— 56—At Buffalo, 9/15/62 56—At Boston, 9/21/62 Most passes completed— 35-At Houston, 12/20/64 31-Vs. Houston, 11/6/60 Most passes had intercepted—

8—At Houston, 12/2/62

6—At San Diego, 9/24/72

6—Vs. Buffalo, 11/19/61

6—At Houston, 11/26/61 6-At Green Bay (Milwaukee), 9/26/71 6—At Green Bay (Milwaukee), 9/26/71

Most yards passing—
428—At Buffalo, 9/15/62
396—At Oakland, 10/22/72
384—Vs. San Diego, 9/7/62

Best completion percentage [10 or more passes]—
.765—Vs. Cincinnati, 12/14/69 [13 of 17]
.724—At Oakland, 10/22/72 [21 of 29]
.722—At San Diego, 11/23/69 [26 of 36] Most touchdown passes—
5—Vs. Buffalo, 10/28/62
4—at Houston, 10/14/73
4—Vs. Buffalo, 11/24/68
4—Vs. Boston, 10/23/60
4—Vs. Buffalo, 11/3/63 Mest times Denver passers thrown for losses-11—Vs. Buffalo, 12/13/64 11—Vs. Oakland, 11/5/67 Most yards lost attempting to pass— 95—Vs. Oakland, 11/5/67 84—Vs. Buffalo, 12/13/64 FIRST DOWNS Most first downs— 28—Vs. San Diego, 9/7/62 27—At Kansas City, 12/8/63

53—Bobby Howfield, vs. San Diego, 12/13/70 53—Gene Mingo, vs. San Diego, 9/7/62 52—Gene Mingo, vs. Oakland, 11/28/62 51—Bobby Howfield, vs. Cincinnati, 12/14/69

Gene Mingo, vs. San Diego, 10/6/63

Longest field goal-

Most first downs rushing— 16—At Boston, 9/24/65 Most first downs passing— 23—At Houston, 12/20/64 Mest first downs penalties— 6—Vs. Houston, 9/27/64

PUNTING

Most punts-12-Vs. Cincinnati, 10/6/68 Best punting average—(4 or more) 53.75—Vs. San Diego, 10/22/67

PUNT RETURNS

Most yards, punt returns— 126—At New York, 12/3/67

KICKOFF RETURNS

Most yards, kickoff returns— 295—Vs. Boston, 10/4/64 289—Vs. Kansas City, 9/7/63

FUMBLES

Most fumbles-6—At Boston, 11/6/66 6—Vs. Kansas City, 10/10/65 6—Vs. Los Angeles, 10/16/60 6—At Boston, 9/21/62 Most fumbles lost-5-Vs. Chicago, 9/30/73

PENALTIES

Most penalties, number-14-At New York Jets, 10/28/73 Most yards penalized— 130—Vs. New York, 11/22/62 123—At New York Jets, 10/28/73 123—At Oakland, 11/9/69 123—At Oakland, 11/7/67
Fewest yards penalized—
0—Vs. Kansas City, 12/17/67
0—At Boston, 9/21/62
0—Vs. Buffalo, 11/27/60

POOREST OFFENSE RECORDS

Fewest yards, total offense— —5—At Oakland, 9/10/67 26—At Houston, 9/3/66 Fewest yards, rushing offense— 13—At Oakland, 10/22/72 Fewest yards, passing offense— 53—At Oakland, 9/10/67 —7—At Houston, 9/3/66 Fewest first downs-0—At Houston, 9/3/66 3—At Oakland, 9/10/67

TEAM RECORDS — SINGLE GAME DEFENSE

TOTAL DEFENSE

Fewest plays allowed— 40—Vs. San Diego, 10/6/63 Fewest yards allowed-60—At Cleveland, 10/24/71 66—Vs. Chicago, 12/5/71 70—Vs. San Diego, 11/2/69 Lowest yield per play— 1.12—Vs. Chicago, 12/5/71 1.25—Vs. San Diego, 11/2/69

RUSHING DEFENSE

Fewest rushes allowed-11—At New York, 12/3/67 14—At New York Jets, 10/28/73 Fewest yards allowed-0—At Kansas City, 12/19/65 18—Vs. Pittsburgh, 9/27/70 Lowest yield per rush— 0.00—At Kansas City, 12/19/65 0.64—Vs. Pittsburgh, 9/27/70 1.47—Vs. Cincinatt, 12/14/69

FORWARD PASSING DEFENSE

Fewest attempts by opponents— 14—At Kansas City, 11/27/69 14—At Houston, 11/20/60 14—At Houston, 11/20/60
Fewest completions by opponents—
5—Vs. Dallas, 10/8/61
5—At Green Bay, 9/26/71
Fewest yards passing allowed—
—7—Vs. Chicago, 12/5/71
18—At Kansas City, 12/6/70
33—Vs. Kansas City, 10/4/70
Lewest percentage of opponents' passes completed—
226—Vs. Chicago, 12/5/71 (7 of 31)
.259—At Cleveland, 10/24/71 (7 of 27) Most opponents' passes intercepted— 6—Vs. Boston, 9/3/67 6—At Houston, 11/14/65 6—Vs. New York, 11/15/64 6-At Buffalo, 9/18/60

Most yards interceptions returned-133—At Buffalo, 9/18/60 117—Vs. Oakland, 10/5/62

Most times opponent passers thrown for losses— 10—At Cincinnati, 10/19/69 9—Vs. Buffalo, 11/19/61 9—Vs. Chicago, 12/5/71

Most yards lost by opponents attempting to pass-95—Vs. New York, 11/15/64 76—Vs. Kansas City, 10/4/70

FIRST DOWNS

Fewest first downs allowed— 6—At Cleveland, 10/24/71 6—Vs. Oakland, 11/20/66 8—At Buffalo, 9/20/70 8—At Kansas City, 12/6/70

FUMBLES

Mest epponents' fumbles—
7—Vs. Buffalo, 12/13/64
6—At Boston, 11/6/66
Mest epponents' fumbles recovered by Denver—
5—At Boston, 11/6/66
5—Vs. Buffalo, 12/13/64
5—At Oakland, 10/14/62

PENALTIES

Most yards opponents penalized—
140—At Houston, 10/26/69
132—Vs. Chicago, 9/30/73
Fewest yards opponents penalized—
0—At Oakland, 12/19/71
5—At Houston, 9/3/66
5—Vs. Boston, 11/11/62

SCORING

Fewest points allowed— 0—At Cleveland, 10/24/71 0—Vs. San Diego, 11/2/69 3—Vs. Chicago, 12/5/71

OPPONENTS TEAM RECORDS — SINGLE GAME

SCORING

Most points scored-59-Kansas City, 9/7/63 58-At San Diego, 12/22/63

TOTAL OFFENSE

Most total plays— 85—At Oakland, 12/17/60 Most yards, total offense-634-At Oakland, 10/25/64 Best average gain per play— 10.30—San Diego, 10/6/63

RUSHING OFFENSE

Most rushes— 52—Chicago, 9/30/73 50—Dallas, 10/8/61

Most yards rushing— 380—Kansas City, 10/23/66 272—At San Diego, 10/18/64 271—At Dallas, 11/13/60

Best average gain per rush— 9.27—Kansas City, 10/23/66

FORWARD PASSING OFFENSE

Most passes attempted—
62—At New York, 12/3/67
56—Houston, 10/17/65
52—Buffalo, 9/19/65

Most passes completed—
25—At New York, 12/3/67
25—At Oakland, 10/25/64
24—Houston, 10/21/62
24—Vs. Houston, 11/16/69

Most passes had intercepted—
6—Boston, 9/3/67
6—At Houston, 11/14/65
6—New York, 11/15/64
6—At Buffalo, 9/18/60

Most yards passing— Most passes attempted-

Most yards passing— 427—At Oakland, 10/25/64 399—New York, 9/24/67

Best completion percentage-

.813-At Atlanta, 11/26/72 .778-At Houston, 10/14/73

Most touchdown passes— 6—At Kansas City, 11/1/64

5-Nine teams

FIRST DOWNS

Most first downs—
29—At Oakland, 10/25/64
29—At Oakland, 12/17/60
Most first downs rushing—
16—Houston, 11/12/67
15—At San Diego, 11/23/69

Most first downs passing— 21—San Diego, 12/1/68 19—Three teams

Most first downs penalties-6-Miami, 12/4/66 6-At Oakland, 11/9/69

PUNT RETURNS

Most yards punt returns-143—At Oakland, 9/10'67 142—At New York, 9/24/61

KICKOFF RETURNS

Most kickoff returns-

9—At Houston, 10/14/73 9—At San Diego, 12/9/73

Most yards kickoff returns— 238—At Kansas City, 10/8/66

FUMBLES

Most fumbles— 7—Buffalo, 12/13/64 6—At Boston, 11/6/66

Most fumbles lost-

5—At Boston, 11/6/66 5—At Oakland, 10/14/62 5—Buffalo, 12/13/64

OPPONENTS INDIVIDUAL—SINGLE GAME—SINGLE PLAY TOTAL OFFENSE

Most total plays-

60—Joe Namath, at New York, 12/3/67 54—George Blanda, Houston, 10/17/65 53—Jack Kemp, Buffalo, 9/19/65

Most yards gained-

Most yards gained—

448—Len Dawson, at Kansas City, 11/1/64
419—Cotton Davidson, at Oakland, 10/25/64

Best average gain per play (10 or more plays)—

1.62—Jacky Lee, at Houston, 11/20/60

18.53—Len Dawson, Kansas City, 9/7/63

RUSHING OFFENSE

Most rushes-

27-Abner Haynes, Dallas, 10/30/60

26-Four players

Most yards rushing-

Most yards rushing—

183—Paul Lowe, at San Diego, 12/22/63
169—Mike Garrett, Kansas City, 12/17/67
Best average gain per rush (8 or more rushes)—
12.50—Abner Haynes, at Miami, 9/17/67
11.58—Ed Podolak, at Kansas City, 12/6/70
11.00—Dick Post, at San Diego, 10/20/68

Longest scoring run— 69—Curtis McClinton, at Dallas, 12/9/62 66—Paul Lowe, at San Diego, 12/22/63

Longest non-scoring run-76—Willmer Fowler, Buffalo, 11/27/60 62—Wayne Crowe, at Oakland, 10/1/61

FORWARD PASSING OFFENSE

Most passes attempted-

60—Joe Namath, at New York, 12/3/67 54—George Blanda, Houston, 10/17/65

Most passes completed-

24—Joe Namath, at New York, 12/3/67 24—George Blanda, Houston, 10/21/62

Most passes had intercepted-

6—George Blanda, at Houston, 11/14/65 6—Babe Parilli, Boston, 9/3/67

Most yards passing—
435—Len Dawson, at Kanses City, 11/1/64
427—Cotton Davidson, at Oakland, 10/25/64
Best completion percentage (10 or more passes)—
813—Bob Berry, Atlanta, 11/26/72

Most touchdown passes— 6—Len Dawson, at Kansas City, 11/1/64 5—Five players

PASS RECEIVING

Most pass receptions-

12—Ed Podolak, at Kansas City, 10/7/73 12—Art Powell, New York, 10/22/61

Longest scoring pass play— 92—Len Dawson—Tom Brooker, Dallas, 11/18/62 92—Jacky Lee—Bill Groman, at Houston, 11/20/60

Longest non-scoring pass play— 77—Tom Flores—Art Powell, Oakland, 11/29/64 76—Warren Rabb—Cookie Gilchrist, Buffalo, 10/28/62

Most yards, pass receptions— 213—Curtis McClinton, at Kansas City, 12/19/65 211—Lance Alworth, at San Diego, 9/11/65

Most touchdown receptions-

4—Lance Alworth, San Diego, 12/1/68 3—Eight players

PUNTING

Longest punt— 98—Steve O'Neal, New York, 9/21/69 87—Bob Scarpitto, Boston, 9/29/68

PUNT RETURNS

Most yards, punt returns-

143—Rodger Bird, at Oakland, 9/10/67 137—Dick Christy, at New York, 9/24/61

Longest scoring punt return— 82—Bobby Jancik, at Houston, 12/20/64 71—Willie Mitchell, at Kansas City, 12/19/65

Longest non-scoring punt return-

64—Emmitt Thomas, at Kansas City, 10/8/66 63—Dick Christy, New York, 10/22/61

KICKOFF RETURNS

Most yards, kickoff returns-

164—Dave Grayson, Kansas City, 10/11/64 152—Leslie Duncan, San Diego, 11/27/66

Longest scoring kickoff return— 106—Noland Smith, Kansas City, 12/17/67 99—Dave Grayson, Kansas City, 9/7/63

Longest non-scoring kickoff return-

80—Dave Grayson, Kansas City, 10/11/64 70—Ron Smith, at San Diego, 12/9/73

PASS INTERCEPTIONS

Most passes intercepted-

ses intercepted—
3—Joe Beauchamp, at San Diego, 9/24/72
3—Ken Ellis, at Green Bay, 9/26/71
3—Charley Warner, Buffalo, 9/19/65
3—Bobby Ply, at Dallas, 12/9/62
3—Jim Norton, at Houston, 12/2/62
3—Johnnie Robinson, at Kansas City, 12/6/70

Most yards interceptions returned-

99—Bobby Hunt, at Kansas City, 12/8/63 95—Joe Beauchamp, at San Diego, 9/24/72 87—Ron Hall, Boston, 9/18/66

Longest scoring interception return-

80—Coy Bacon, San Diego, 11/11/73 68—Aaron Brown, Kansas City, 10/3/71 68—Gus Otto, Oakland, 11/21/65

SCORING

Most touchdowns-

4—Lance Alworth, San Diego, 12/1/68 4—Bert Coan, Kansas City, 10/23/66 4—Frank Jackson, at Dallas, 12/10/61

Most field goals-

6—Gino Cappelletti, Boston, 10/4/64 5—Bruce Gossett, San Francisco, 9/23/73

Longest field goal— 57—Don Cockroft, Cleveland, 10/29/72 55—Jan Stenerud, Kansas City, 10/5/69 54—Jan Stenerud, Kansas City, 10/5/69 54-George Fleming, at Oakland, 10/1/61

Most points scored-

24—Lance Alworth, San Diego, 12/1/68 24—Bert Coan, Kansas City, 10/23/66 24—Frank Jackson, at Dallas, 12/10/61

BOTH TEAMS — GAME

SCORING

Most points scored-

91—New York 46, Denver 45, 11/22/62 88—At Kansas City 49, Denver 39, 11/1/64

TOTAL OFFENSE

Most total plays— 150—Denver 76, Buffalo 74, 11/27/60

Most yards gained— 1057—Denver 476, at San Diego 581, 10/20/68	All-Time	R	oster 1960	-73
939—Denver 492, Houston 447, 11/6/60 867—Denver 347, at Kansas City 520, 11/1/64	PLAYER	POS.	SCHOOL	YE
867—Denver 233, at Oakland 634, 10/25/64	ADAMSON, Kenneth M.	G	Notre Dame	1960
	ALEXAKOS, Steve	G	San Jose State	197
HING OFFENSE	ALFLEN, Ted	RB	Springfield College	1969
Most rushes—	ALLEN, Elihu (Buddy) ALLEN, Donald R.	HB FB	Utah State Texas	196
80—Denver 43, Detroit 37, 11/7/71	ALLISTON, Vaughn S. (Buddy)		Mississippi	196
80—Denver 47, Kansas City 33, 10/10/65	ALZADO, Lyle	DE	Yankton College	1971
80—Denver 46, at New York 23, 9/23/60 80—Denver 31, Buffalo 49, 11/27/60	AMES, David R.	HB	Richmond	196
Most yards gained—	ANDERSON, Robert	HB	Colorado	1970
431—Denver 203, Detroit 228, 11/7/71	ANDRUS, Lou	LB	Brigham Young	196
408—Denver 28, Kansas City 380, 10/23/66	ARMSTRONG, Otis	RB T	Purdue Stanford	197
395-Denver 196, Buffalo 199, 10/28/62	ASKEA, Mike ATKINS, Billy	DB	Auburn	196
392—Denver 181, at San Diego 211, 10/20/68	ATKINSON, Frank	DE	Stanford	196
	BACHMAN, Jay	C	Cincinnati	196
WARD PASSING OFFENSE	BARNES, Ernie	G	North Carolina College	196
Most yards passing—	BARNES, Walter	DE HB	Nebraska	196
708-Denver 321, at San Diego 387, 10/20/68	BARRY, Odell BARTON, James	C	Findlay Marshall	196
652-Denver 269, at Kansas City 383, 11/1/64	BASS, Norman	DB	University of Pacific	196
Most passes attempted—	BEER, Tom	OE	Houston	196
97-Denver 53, at Houston 44, 12/2/62	BEHRMAN, Dave	C	Michigan State	196
94—Denver 42, Buffalo 52, 9/19/65	BELL, Henry	HB	None	196
Most passes completed—	BERNARDI, Frank	HB	Colorado	196
53—Denver 35, at Houston 18, 12/20/64	BERNET, Lee BOWDELL, Gordon	WR	Wisconsin Michigan State	190
50—Denver 26, Houston 24, 10/21/62	BOWDELL, Gordon BRADY, Phil	S	Brigham Young	196
Most passes had intercepted—	BRAMLETT, John	LB	Memphis State	196
9—Denver 3, Green Bay 6, 9/26/71	BREAUX, Don	QB	McNeese State	196
13—Denver 8, at Houston 5, 12/2/62 9—Denver 3, at Houston 6, 11/14/65	BREITENSTEIN, Bob	OT	Tulsa	196
9—Denver 6, at Houston 3, 11/14/65	BRISCOE, Marlin	QB FB	Omaha State	196
Most touchdown passes—	BRODNAX, John W. (Red) BROWN, Hardy	LB	Louisiana State Tulsa	196
8—Denver 3. San Diego 5, 12/1/68	BROWN, Millie	DB	Grambling	196
8—Denver 3, San Diego 5, 12/1/68 8—Denver 3, San Diego 5, 10/20/68	BRUNELLI, Sam	G	Colorado State College	196
8—Denver 2, at Kansas City 6, 11/1/64	BUCKMAN, Tom	TE	Texas A&M	196
8—Denver 3, San Diego 5, 10/6/63	BUKATY, Fred	FB	Kansas	196
8—Denver 3, New York 5, 11/22/62	BURNETT, Bobby	RB S	Arkansas	196
	BURRELL, George BUSSELL, Gerry	DB	Pennsylvania Georgia Tech	196
BLES	BUSSELL, Gerry BUTLER, Bill	LB	San Fernando Valley	197
Most fumbles—	BYRD, George (Butch)	DB	Boston	197
12-Denver 6, at Boston 6, 11/6/66	CAMPBELL, Carter	DE	Weber State	197
12—Denver 5, Buffalo 7, 12/13/64	CARMICHAEL, Albert R.	HB	Southern California	196
Most fumbles lost—	CARMICHAEL, Paul	HB OE	El Camino JC	196
10-Denver 5, at Boston 5, 11/6/66	CAROTHERS, Don	E	Bradley	196
7—Three games	CARPENTER, Kenneth L. CASEY, Tim	LB	Oregon State Oregon	196
LIVIES.	CASH, John E.	E	Allen	196
ALTIES	CASSESE, Tom	DB	C. W. Post	196
Most yards penalized—	CAVNESS, Grady	CB	Texas at El Paso	196
201—Denver 90, Oakland 111, 11/29/64	CHAVOUS, Barney	DE	South Carolina State	197
200—Denver 100, Chicago 100, 12/5/71	CHOBOIAN, Max	QB OT	San Fernando State	196
Fewest yards penalized—	CICHOWSKI, Tom	E	Maryland Memphis State	196
25—Denver 5, Dallas 20, 10/30/60	COFFEY, Don COOKE, Ed	Ē	Maryland	196
26—Denver 10, at Houston 16, 10/1/67	COSTA, Dave	DT	Utah	196
nevare	COTTRELL, Bill	G	Delaware Valley	197
DOWNS	COX, Larry	DT	Abilene Christian	196
Most first downs—	CRABTREE, Eric	FL	Pittsburgh	196
50-Denver 23, at San Diego 27, 11/23/69	CRANE, Gary CRENSHAW, Willis	LB FB	Arkansas State	196
50—Denver 27, at Kansas City 23, 12/8/63	CRENSHAW, WIIIIS	LB	Kansas State Wisconsin	196
50—Denver 26, Houston 24, 11/6/60	CRITER, Ken CUMMINGS, Ed	LB	Stanford	196
Fewest first downs—	CUNNINGHAM, Carl	LB	Houston	196
15—Denver 7, Kansas City 8, 12/6/70 16—Denver 10, Oakland 6, 11/20/66	CURRENT, Mike	OT	Ohio State	196
20—Denver 7, Buffalo 13, 12/13/64	DANENHAUER, Eldon V.	T	Kansas State Teachers	196
20—Denver 7, buildig 13, 12/13/04	DANENHAUER, William A.	E	Kansas State Teachers	196
NEW PERSONNE	DAVIS, Dick	RB	Nebraska	197
NSIVE RECORDS	DAVIS, Jack T.	DT	Arizona	196
Fewest points scored—	DAVIS, Marvin DAWKINS, Joe	RB	Wichita State Wisconsin	197
9—Denver 6, Chicago 3, 12/5/71	DAY Albert F	T	Eastern Michigan	196
13—Denver 13, San Diego 0, 11/2/69 16—Denver 0, Kansas City 16, 12/6/70	DENSON, AI	FL	Florida A&M	196
16—Denver 6, at Houston 10, 10/1/67	DENVIR, John	G	Colorado	196
17—Denver 10, Cincinnati 7, 10/6/68	DENSON, AI DENVIR, John DICKEY, Wallace DICKINSON, Richard L. (Bo)	OT	S.W. Texas State	196
Fewest yards, total offense—	DICKINSON, Richard L. (Bo)	FB HB-E	Southern Mississippi	196
262—Denver 102, Oakland 160, 11/20/66	DIXON, Hewritt	QB	Florida A&M Boston College	196
290—Denver 224, Chicago 66, 12/5/71	DIVITO, Joe DOMRES, Tom DOYLE, Richard A. (Skip)	DT	Wisconsin	197
Fewest yards, rushing offense—	DOYLE, Richard A. (Skip)	НВ	Ohio State	196
91—Denver 39, at Houston 52, 12/2/62	DUNCAN, Rick	K	Eastern Montana	196
91—Denver 39, at Houston 52, 12/2/62 100—Denver 82, Pittsburgh 18, 9/27/70	DURANKO, Pete	DE	Notre Dame	196
104—Denver 44, at Houston 60, 11/26/61	EDGERSON, Booker	CB	Western Illinois	197
Fewest yards, passing offense—	ELFRID, Jim	LB WR	Colorado State U.	196 196
47—Denver 54, Chicago 7, 12/5/71	EMBREE, John ENIS, George Hunter	QB	Compton JC Texas Christian	196
88—Denver 70, Kansas City 18, 12/6/70	EPPERSON, John P.	E	Adams State	196
110—Denver 6, New York 104, 11/15/64 125—Denver 31, Oakland 94, 11/20/66	ERLANDSON, Thomas D.	LB	Washington State	196
	ERNST, Mike	QB	Cal-Fullerton	197

	(conti	nued)			(conti	nued)	
PLAYER	POS.	SCHOOL	YEARS	PLAYER	POS.	SCHOOL YEAR	RS
ERWIN, Terry	HB	Boston College	1968	LECLERC, Roger	C	Trinity (Conn.) 1967	
EVANS, Jay Dale	HB	Kansas	1961	LEE, Jacky	QB	Cincinnati 1964-6	
FANNING, Stan	E	Idahe	1964	LEETZOW, Max	DE DB	Idaho 1965-6 Holy Cross 1967-6	
FARR, Miller FLETCHER, Billy Ray	DB OE	Wichita Memphis State	1965 1966	LENTZ, Jack LESTER, Darrell	FB	McNeese State 1965-6	66
FORD, Garrett	FB	West Virginia	1968	LEWIS. Herman	DE	Virginia Union 1968	
FORSBERG, Fred	LB	Washington	1968-73	LINDSEY, Hub	HB	Wyoming 1968	
FRANCI, Jason	OE	Santa Barbara	1966	LISKE, Pete	QB HB	Penn State 1969-7 Syracuse 1967-7	
FRASER, James G. FRAZIER, AI	LB HB	Wisconsin Florida A&M	1962-64 1961-63	LITTLE, Floyd LUKE, Tommy	LB	Syracuse 1967-7 Mississippi 1968	13:
GAISER, George	OT	SMU	1968	LYNCH, Fran	HB	Hofstra 1967-7	73
GAITERS, Bob	HB	New Mexico State	1963	LYONS, Tom	G	Georgia 1971-7	73
GARRETT, Drake	DB	Michigan State	1968-70	MANGUM, Ernest G (Pete)	LB	Mississippi 1960	
GAVIN, Charles E. GEDDES, Bob	E LB	Tennesse State UCLA	1960-63 1972	MAPLES, Bobby MARSHALL, Charles E.	HB	Baylor 1972-7 Oregon State 1962	3
GEHRKE, Jack	WR	Utah	1971	MARTHA, Paul	S	Pittsburgh 1970	
GILCHRIST, Cookie	FB	None	1965-67	MASTERS, Billy	TE	LSU 1970-7	73
GLACKEN, Scotty	QB	Duke	1966-67	MATSON, Pat	G	Oregon 1966-6	57
GLASS, Glenn	. DB G	Tennessee	1966 1967-72	MATSOS, Archie MATTOX, Jack	LB T	Michigan State 1966 Fresno State 1961-6	60
GOEDDEKE, George GONSOULIN, Austin (Goose)	DB	Notre Dame Baylor	1960-66	MATUSZAK, Marv	LB	Tulsa 1964	22
GONZAGA, John	G	None	1966	MAY, Ray	LB	Southern California 1973	
GORDEN, Cornell	CB	North Carolina A&T	1970-72	McCarthy, Brendan	FB	Boston College 1968-6	
GRAHAM, Tom	LB DE	Oregon	1972-73 1973	McCORMICK, John McCULLOUGH, Robert V.	QB G	Massachusetts 1963, 65-66, 6 Colorado 1962-6	18
GRANT, John GREER, Charles	DB	Southern California Colorado	1968-73	McDANIEL, Ed Wahoo	LB	Oklahoma 1961-6	43
GREER, James D.	E	Elizabeth, N.C. State	1960	McFADIN, Lewis B. (Bud)	T	Texas 1960-6	
GRIFFIN, John	HB	Memphis State	1964-66	McGEEVER John	HB	Auburn 1962-6	55
GROMAN, Bill	HB-E	Heidelberg	1963	McKOY, Bill McMILLIN, James R.	LB HB	Purdue 1970-7	72
GUESMAN, Dick GULSETH, Donald	LB	West Virginia North Dakota	1964 1966	McNAMARA, Robert	HB	Colorado State U. 1960-62, 1964-6 Minnesota 1960-6	
GUY, Melwood N. (Buzz)	G	Duke	1961-62	MINGO, Eugene	HB	None 1960-6	
HACKBART, Dale	S	Wisconsin	1973	MINTER, Tommy Earl	HB	Baylor 1962	
HAFFNER, Mike	OE	UCLA	1968-70	MIRICH, Rex	S-WR	Northern Arizona 1967-6	59
HARRISON, Dwight	WR WR	Toledo Texas A&I	1972 1971-72	MITCHELL, Alvin MITCHELL, Charlie	HB	Morgan State 1970 Washington 1963-6	17
HATLEY, Johnny Ray	T	Sul Ross State	1960	MITCHELL, Leroy	CB	Texas Southern 1971-7	73
HAUSER, Arthur A.	T	Xavier	1961	MONTGOMERY, Marv	T	Southern California 1971-7	73
HAYES, Wendell	HB	Humboldt State	1965-67	MONTGOMERY, Randy	CB HB	Weber State 1971-7	3
HAYNES, Abner	HB WR	North Texas State	1965-66 1970	MOORE, Alex MOORE, Leroy	E	Norfolk State 1968 Fort Valley (Ga.) State 1964-6	
HENDREN, Jerry HENSON, Gary	E	Idaho Colorado	1964	MOSES, Haven	WR	San Diego State 1972-7	
HERRING, George W.	QB	Southern Mississippi	1960-61	MOSIER, John	TE	Kansas 1971	
HICKEY, Bo	FB	Maryland	1967	MOTEN, Bobby	OE	Bishop College 1968	
HIGHSMITH, Walter	C	Florida A&M	1968-69	MYRTLE, Chip	LB E	Maryland 1971-7	12
HILL, Jack HOFFMAN, John	HB DE	Utah State Hawaii	1961 1972	NERY, Ron NICHOLS, Lee (Mike)	č	Wisconsin 1963 Arkansas A&M 1960-6	61
HOHMAN, Jon	G	Wisconsin	1965-66		LB	lowa 1963	11:
HOLLOMON, Gus	DB	Houston	1968-69	NOCERA, John NOMINA, Tom NUGENT, Philip H. OBERG, Tom ODOMS, Riley OLSON, Harold OLSZEWSKI, John	G HB	Miami (Ohio) 1963-6	55
HOLZ, Gordon	T	Minnesota	1960-63	NUGENT, Philip H.	DB	Tulane 1961	
HOPKINS, Jerry	LB QB	Texas A&M San Diego State	1963-66 1971-72	ODOMS Piley	TE	Portland State 1968-6 Houston 1972-7	
HORN, Don HOWARD, Paul	G	Brigham Young	1973	OLSON, Harold	T	Clemson 1963-6	
HOWFIELD, Bobby	K	None	1968-70	OLSZEWSKI, John	FB	California 1962	
HUARD, John	LB	Maine	1967-69	O MALLET, Jilli	LB G	Notre Dame 1973	
HUDSON, Robert	LB	Clemson	1960-61 1967-68	PARK, Ernie PARKER, Charlie	G	McMurry 1967 Southern Mississippi 1965	
HUMPHREYS, Bob INMAN, Jerry	DT	Wichita State Oregon	1966-73	PARISH, Don	LB	Stanford 1972	
JACKSON, Larron	G	Missouri	1971-73	PASTRANA, AI	QB	Maryland 1969-7	70
JACKSON, Richard	DE	Southern	1967-72	PERKINS, James W.	DB T	Colorado 1962-6	
JACKSON, Tom JACKUNAS, Frank	LB	Louisville	1973 1963	PETE, Dennis	T	San Francisco State 1972	
JACKUNAS, Frank JACOBS, Ray	C	Detroit Howard Payne	1963-66	PETERS, Anton PITTS, John	S	Florida 1963 Arizona State 1973	
JANERETTE, Charlie	Ť	Penn State	1964-65	PIVEC, Dave	TE	Notre Dame 1969	
JANIK, Tom	HB	Texas A&I	1963-64	PLY, Bobby	DB	Baylor 1967	
JAQUESS, Pete	DB	Eastern New Mexico	1967-70 1960	POST, Dickie PREBOLA, Eugene	RB E	Houston 1971	
JESSUP, William JETER, Eugene	LB	Southern California Arkansas AM&N	1965-67	PREECE, Steve	S	Boston U. 1961-6 Oregon State 1972	13
JOE, William (Billy)	FB	Villanova	1963-64	PRICE James	LB	Auburn 1964	
JOHNSON, Charley	QB	New Mexico State	1972-73	PRISBY, Errol PYEATT, John J. QUAYLE, Frank RAMSEY, Steve	DB	Cincinnati 1967	
JONES, Calvin	CB	Washington	1973 1 969	PYEATT, John J.	HB RB	None 1960	
JONES, Henry	RB OE	Grambling	1968	RAMSEY Steve	QB	Virginia 1969 North Texas State 1971-7	12
JONES, Jimmy JORDAN, Larry	E-LB	Wisconsin Youngstown	1962-64	REED, Leo T.	T	Colorado State U. 1961	2
JOYCE, Donald G.	E	Tulane	1962	RICHARDSON, Bob	DB	UCLA 1966	
KAMINSKI, Larry	C	Purdue	1966-73	RICHTER, Frank	LB DE	Georgia 1967-6	9
KEATING, Bill KELLOGG, Mike	DT	Michigan	1966-67 1966-67	ROCHE, Alden ROEHNELT, William E.	LB	Southern Illinois 1970 Bradley 1961-6	0
KING Donald W	FB E	Santa Clara Kentucky	1960	ROLLE, David S.	FB	Oklahoma 1960-6	
KING, Donald W. KONOVSKY, Robert E.	E	Wisconsin	1961	ROMINE, Albert	HB	Florence State 1960	77
KRIEG, Jim	WR	Washington	1972	ROSS, Oliver	RB QB	Alabama A&M 1973	
KRONER, Gary	K	Wisconsin	1965-67	ROTE, Tobin ROWLAND, Justin D.	HB	Rice 1966 Texas Christian 1962	
KUBALA, Ray KUCHTA, Frank W.	C	Texas A&M Notre Dame	1964-67 1960	RYCHLEC, Tom	E	Texas Christian 1962 American International 1963	
LAMB, Ron	FB	South Carolina	1968	SAIMES, George	S	Michigan State 1970-7	2
LAMBERT, Gordon	LB	Tennessee (Martin)	1968-69	RYCHLEC, Tom SAIMES, George SBRANTI, Ron SCARPITTO, Robert	LB	Utah State 1966	
LAMBERTI, Patsy C., Jr.	LB	Richmond	1961	SCARPITTO, Robert	FL G	Notre Dame 1962-6	
LaROSE, Dan	DE G	Missouri	1966	SCHNITKER, Mike	DB	Colorado 1969-7 Oregon State 1966	3
LARPENTER, Carl James LASKEY, Bill	LB	Texas Michigan	1960-61 1973	SCOTT, Lew SEARS, James H.	HB	Southern California 1960-6	
LASSITER, Isaac T.	E	St. Augustine	1962-64	SELLERS, Goldie	DB	Grambling 1966-6	
LECLAIR, Jim	QB	C. W. Post	1967-68	SHACKELFORD, Don	G	University of Pacific 1964	
					-		

80 _81_

(continued)

(continued)			
PLAYER	POS.	SCHOOL	YEARS
			1972
SHARP, Rick	QB	Washington	1962
SHAW, George H.		Oregon	
SHERMAN, Rod	WR	Southern Cal.	1972
SHOALS, Roger T.	T	Maryland	1071 72
	WR	Bethune-Cookman	1971 1971-73 1963 1972-73 1961
SIMMONS, Leon	LB	Grambling	1903
SIMONE, Mike	LB	Stanford	19/2-/3
SIMPSON, Jack M.	LB	Mississippi	1961
SKLOPAN, John	HB	Southern Mississippi	1963 1963-66
SLAUGHTER, Milton (Mickey)	QB	Louisiana Tech	1963-66
SMILEY, Tom SMITH, Daniel Eugene	RB		1969
SMITH, Daniel Eugene	HB	Northeast Oklahoma	1961
SMITH, Don	G	Florida A&M	1967
SMITH, Ed SMITH, Harold	DE	Colorado College	1973
SMITH, Harold	T	UCLA	1960
SMITH, Hugh B.	E	Kansas	1962
SMITH, James	S	Utah State	1969
SMITH, Paul	DE	New Mexico	1968-73
SMITH, Willie	G	Western Michigan	1960
SNICOTONI Matt	E	Michigan State	1964
SORRELL Henry	LB	Chattanooga	1967
STAICUP Jerry N	LB	Wisconsin	1961-62
SORRELL, Henry STALCUP, Jerry N. STARLING, Bruce STINNETTE, James E.	HB	Florida	1963
STININETTE James F	FB-LB	Oregon State	1961-62
STOKES Losse	DB	Corpus Christi	1968
STOKES, Jesse STONE, Don E. STRANSKY, Robert J. STRICKLAND, David	FB	Arkansas	1961-64
STDANSKY Pohart I	HB	Colorado	1960
STRICKLAND David	T-G	Memphis State	1960
STRICKLAND, David	C-T-G		1961-66
STURM, Jerry G. SUMMERS, Jim SWEENEY, Neal	DB	Illinois	1967
SUMMERS, JIM	OE	Michigan State	1967
SWEENET, INEAL	DB	Tulsa	1967
SYKES, Gene	DE	LSU	1967
TARASOVIC, George TARR, Jerry L. TAYLOR, Lionel T. TENSI, Steve THIBERT, Jim THOMPSON, Bill THOMPSON, Jim TOBEY, Dave	DE	LSU	1962
TARR, Jerry L.	6	Oregon	1040 44
TAYLOR, Lionel T.	OB	New Mexico Highlands	1960-66
TENSI, Steve THIBERT, Jim	QB	Florida State	1967-70 1965
THIBERT, Jim	LB	Toledo Maryland State Southern Illinois Oregon Southern California Notre Dame Cincinnati Utah State Morgan State Tulsa	1905
THOMPSON, Bill THOMPSON, Jim	CB	Maryland State	1969-73
THOMPSON, Jim	DT	Southern Illinois	1965
	LB	Oregon	1968
TRAYNHAM, Jerry	HB	Southern California	1961
TOBEY, Dave TRAYNHAM, Jerry TRIPUCKA, Frank	QB	Notre Dame	1960-63
TURNER, Clem TURNER, Jim	KR	Cincinnati	1970-72
TURNER, Jim	K	Utah State	1971-73
TYLER, Maurice	S	Morgan State	1973
TYSON, Richard	G	Tulsa	1967
UNDERWOOD, Olen	LB	Texas	1971
UNDERWOOD, Olen VAN HEUSEN, Bill	WR-P	Maryland	1967 1971 1968-73
VAUGHAN, Bob	G	Mississippi	1968
VOSS, Lloyd	OT	Nebraska	1972
WADE, Bob	СВ	Morgan State	1970
WALKER, Clarence	HB	Southern Illinois	1963
WASHINGTON, Dave	LB	Alcorn A&M	1971
WASHINGTON, Dave	OE	USC	1968
WASHINGTON, Gene	1A/P	Michigan State	1973
WEGERT, Theodore A.	WR FB	None	1961
	CB		1972
		Orenes elale	1964
WEST, Willie	HB		1966
	OE	Florida State	
WHALEN, Jim	TE	Boston College	1970-71
WHITE, Andre	OE		1967
WILLIAMS, Harold WILLIAMS, Wandy	HB	Miami (Ohio)	1901
WILLIAMS, Wandy	RB		1969-70
WILSON, Nemiah	DB		1965-67
WOOD, Malcolm Richard WRIGHT, James Earl WRIGHT, Lonnie	QB	Auburn	1962
WRIGHT, James Earl	HB	Memphis State	1964
WRIGHT, Lonnie	DB	Colorado State	1966-67
YELVERTON, William G.	E	Mississippi	1960
YOUNG, Joseph A.	E	Arizona	1960-61
YOUNG, Joseph A. YOUNG, Robert ZEMAN, E. Robert	G	Howard Payne	1966-70
ZEMAN, E. Robert	HB	Wisconsin	1962-63
ZEMAN, E. Robert	HB	Wisconsin	1962-63

HISTORICAL HIGHLIGHTS, DENVER BRONCOS

1959

August 14 — First American Football League organizational meeting held in Chicago. Denver, with Bob Howsam as its principal owner, named as a charter member along with New York, Dallas, Los Angeles, Minneapolis and Houston

November 22 — First player selection draft held through 32 rounds. Denver's first pick is Roger LeClerc, center, Trinity.

November 30 — Joe Foss named American Football League Commissioner.

December 1 — Dean Griffing named general manager of the Broncos. December 2 — Second player selection draft of 20 rounds held.

HISTORICAL HIGHLIGHTS, DENVER BRONCOS

(Continued)

1960

January 1 — Frank Filchock named first head coach of the Broncos.

January 30 — Denver placed in AFL's western division with Dallas,

Oakland and Los Angeles.

Spring — Frank Tripucka and Chuck Gavin, with Canadian experience, and NFL veteran, Bud McFadin, coming out of retirement, join squad. Also joining squad is unknown Gene Mingo, without college experience, who later proves to be one of the game's great placekickers.

Iune 9 — AFL signs five-year television contract with the American Broadcasting Company.

July — First Bronco training camp opens at Colorado School of Mines. July 29 — First intra-squad game played at Colorado School of Mines.

July 29 — First Intra-squad game played at Colorado School of Mines.
September 9 — After Iosing all five pre-season games, the Broncos become the first AFL victor when they defeat the Patriots in Boston in history's first AFL game, 13-10. Attendance—21,597.

September 23 — Lionel Taylor, a cut of the Chicago Bears, plays first game for Broncos in New York. He is destined to become one of the league's greatest pass receivers.

October 2 — Broncos play first home game in Bears Stadium, defeat Oakland, 31-24, before crowd of 18,372.

November 27 — Broncos, down 38-7 late in the third quarter, stage historic 31-point rally to tie Buffalo, 38-38.

December — Offensive End Lionel Taylor, Defensive Tackle Bud Mc-Fadin and Safety Goose Gonsoulin all named to first official all-AFL team.

1961

May 26 — Bob and Lee Howsam, original principal owners of the Broncos, sell their stock to a new syndicate headed by Cal Kunz and Gerry Phipps.

June 1 — Cal Kunz named president and operating head of Empire Sports.

December—Lionel Taylor sets professional record with 100 pass receptions for season. Taylor and Bud McFadin named to all-AFL team. December — Frank Filchock released as Broncos head coach.

1962

February 1 - Jack Faulkner hired as Broncos head coach.

July 1 — Dean Griffing released as Broncos general manager. Faulkner named to dual post as head coach and general manager.

July — Public burning ceremonies of Broncos' notorious vertically striped socks at Broncos' intra-squad game.

August 24 — Broncos defeat Dallas Texans, 27-24, in Fort Worth in first overtime game played by the Broncos. It was also Denver's first win over the Texans.

September 7 — Broncos open regular season with 31-21 win over defending western division champion San Diego before turnaway crowd at D.U. stadium.

October 21 — Broncos defeat Houston, 20-10, before 34,496 at Bears Stadium. Season record upped to 6-1 with win.

December — Jack Faulkner named coach of the year in AFL. Gene Mingo set professional field goal record of 27 in a season. Eldon Danenhauer, Lionel Taylor, Goose Gonsoulin and Bob Zeman named to the official all-AFL team.

1963

July 18 — Bronco rookies defeat Houston rookies, 17-14, before 6500 in Colorado Springs in first pro rookie game ever played.

August — Charlie Mitchell, Tom Janik and Tom Nomina, all future Broncos, play in College All-Star game in Chicago.

September 16 — Frank Tripucka retires.

October 13 — John McCormick injured in Houston game. Will not play again until the 1965 season.

Season — Fourteen rookies play regularly as Broncos start a youth rebuilding program. Tops among the rookies are Mickey Slaughter, Billy Joe, Charlie Mitchell, Willie Brown and Hewritt Dixon.

December — Billy Joe named AFL rookie of the year. Goose Gonsoulin only Bronco to make the all-AFL team. Lionel Taylor wins fourth straight pass receiving title.

HISTORICAL HIGHLIGHTS, DENVER BRONCOS

(Continued)

January - Broncos and Jets complete historic nine-player trade, largest ever made in the AFL. Broncos send Gene Prebola, Wahoo McDaniel, Gordy Holz and Bob Zeman to Jets for Dick Guesman, Ed Cooke, Charlie Janerette, Jim Price and Sid Fournet.

January 29 - AFL signs five-year television contract with the National

Broadcasting Company for a record \$36,000,000.

August - Matt Snorton and Ray Kubala, Bronco signees, play in College All-Star game.

August 14 - Broncos obtained quarterback Jacky Lee from Houston in unique "lend-lease" trade for Bud McFadin, No. 1 draft choice

September 12 - Jets and Broncos open the regular season in New York's Shea Stadium before a then record crowd of 53,190 (45,665 paid).

October 4 - Jack Faulkner released as head coach.

October 5 - Mac Speedie accepts appointment as interim head coach. October 11 - Broncos win first game under Mac Speedie by defeat-

ing Kansas City, 33-27.

December 12 - Mac Speedie named head coach.

December — Jim Fraser wins third straight punting title. Willie Brown named to all-AFL team. Broncos sign high draft choices Bob Breitenstein (Tulsa) and Gerry Bussell (Georgia Tech), both No. 1 picks of NFL teams.

January 16 - AFL meeting in Houston. Cal Kunz gives first public indication that all may not be well with Bronco franchise in Denver.

January 27 - Broncos obtain Abner Haynes, all-time AFL rushing

leader, in trade with Kansas City for Jim Fraser.

February 11 - Fight to retain control of franchise breaks into public focus. Gerald and Alan Phipps are pitted against "Voting Trust" made up of six principal Empire Sports stockholders and headed by Cal Kunz.

February 15 - Gerald and Allan Phipps purchase 52 percent of the stock of Empire Sports, thus giving them virtually 100 percent ownership and saving the Bronco franchise for Denver.

February 16 — Fabulous season ticket drive begins with sale of 143

season tickets, a Denver record at that time.

February 24 — Cookie Gilchrist, gridiron great, obtained from Buffalo in a trade for Billy Joe.

March 5 — Record sale of 941 season tickets in one day.

April 1 - Season ticket drive goal of 20,000 sales reached. Figure to reach 22,000 by May 1.

May 17 - Allan Phipps named president of Empire Sports, Inc. Gerry Phipps re-named Chairman of the Board. Richard S. Kitchen, Sr., and Robert T. Person named to the board of directors.

May 29 - Jim Burris, Bears general manager, named executive vicepresident of Empire Sports, Inc., a position carrying with it the duties normally associated with those of a football general manager.

August 20 - Jim Burris added to the board of directors of Empire Sports, Inc.

October 3 - Broncos defeat New York, 16-13, before a then overflow crowd of 34,988.

December 12 - Lionel Taylor makes the 500th catch of his career in game against Boston to become the first AFL player to top this

December 12 - Broncos conclude home season with total attendance of 219,786, an average of 31,398 per game. Both the total and average attendance were American Football League western division records. Six of seven home crowds topped the 30,000 mark.

December - Tackle Eldon Danenhauer, Split End Lionel Taylor and Fullback Cookie Gilchrist named to the all-AFL team, thus giving the Broncos more all-star players on their offensive unit than any other AFL team. John Bramlett named second in rookie of the year voting in at least two polls. Lionel Taylor wins fifth pass receiving crown and Abner Haynes wins league kickoff return championship.

HISTORICAL HIGHLIGHTS, DENVER BRONCOS

(Continued)

February 1 - Record early-season ticket sale passes 15,000 for the

March - Governor Love signs into law legislative act creating a metropolitan stadium district. Voters of a four-county metropolitan region will vote on building a multi-million dollar all-purpose metropolitan stadium before March, 1967. One of provisions of the bill is that major potential tenants of the stadium, including the Denver Bears and Denver Broncos, must sign a 10-year lease before the stadium bill goes to a public vote. Bronco owners Gerry and Allan Phipps will agree to this stipulation, thus assuring the permanency of the Bronco franchise in Denver with the passage of the stadium bill by the voters.

June 8—Merger of American and National Leagues announced. Season ticket sales surge forward as enthusiastic fans crowd box office.

July 9 — Fred Forsberg and Pat Matson play in Coaches' All-America game in Atlanta.

September 19 - Ray Malavasi named Head Coach of the Broncos, replacing Mac Speedie, who resigned the previous day.

October 2 — Broncos defeat Houston 40-38 on a 46-yard field goal by Gary Kroner in last 27 seconds of game for first victory of 1966 season.

November 6 - Broncos stage upset victory (17-10) over Eastern Division leader Boston in last 11 seconds with spectacular 65-yard scoring pass from quarterback Max Choboian to Al Denson.

December — John Bramlett, Goose Gonsoulin, Bob Scarpitto and Jerry Sturm chosen to play in AFL All-Star contest in January.

December 19 - Lou Saban signs a 10-year contract as General Manager and Head Coach of the Denver Broncos.

1967

January — Broncos acquire defensive tackle Dave Costa from Buffalo for a draft choice.

February — Gerald Phipps named Chairman of American Football League Executive Committee.

March 1 — Broncos move to new suburban executive offices with adjacent practice field and locker room facilities for both pre-season and regular season training.

March 7 — Metropolitan Denver voters turn down stadium bond issue, but Bronco fans immediately organize for fund raising drive to improve Bears Stadium and keep Broncos in Denver.

May 17 - Floyd Little, Denver's No. 1 draft choice, signs with Broncos. Little becomes the first No. 1 choice to sign with Denver in the history of club.

May 24 - Cincinnati awarded 10th American Football League franchise. Will begin play in 1968.

July 8 - Bronco rookies Floyd Little, Tom Beer, Frank Richter, Mike Current and Tom Francisco play in Coaches' All-American Game in Atlanta. Denver has more participants in the game than any of the 26 teams in AFL and NFL.

August 4 — Floyd Little, Pete Duranko, Tom Beer and George Goeddeke play in Chicago All-Star game vs. Green Bay Packers.

August 5 — Broncos defeat Detroit Lions 13-7 in pre-season game at DU for AFL's first win over the NFL.

August 15 — Quarterback Steve Tensi acquired from San Diego for first round draft choices in both 1968 and 1969.

September 3 — Bronco season ticket figure winds up at a (then) record 24,650.

September 24 — Denver establishes a Bears Stadium one-game attendance record as 35,565 watch the Jets prevail over the Broncos 38-24.

December - Broncos win two of final four games, defeating both Buffalo and New York on the road.

December — Broncos close out season by establishing a new home attendance record of 231,801, an average of 33,114 per game.

December - Floyd Little paces AFL in punt returning with a 16.9 average. Bob Scarpitto repeats as punt leader with a 44.9 norm. Flanker Al Denson selected All-League in player balloting.

HISTORICAL HIGHLIGHTS, DENVER BRONCOS

(Continued)

January - Flanker Al Denson, defensive tackle Dave Costa, center Larry Kaminski and cornerback Nemiah Wilson participate in AFL All-Star game. Lou Saban and staff coach the West stars.

February — Civic drive to raise \$1.8 million ends successfully and City of Denver receives stadium as a gift after purchase of the facility from Empire Sports, Inc. by non-profit group. Construction begins on 16,000 seat upper deck that will raise capacity to 50,000 for

September 21 - Broncos move into new administrative building at 5700 Logan Street.

September 28 - Broncos set all-time season ticket sale with a 27,348

September - Denver will open 1969 home season in 50,000-seat Bears Stadium.

October 13 - Broncos defeat eventual World Champions New York Jets 21-13 in Shea Stadium before 62,052 fans.

November 10 - Denver sets all-time one-game home attendance record by playing before capacity crowd of 50,002 against the Oakland Raiders.

December 14 - Bears Stadium is officially re-named Denver Mile High Stadium.

1969

January 19 - Dave Costa, Rich Jackson and Floyd Little participate in AFL All-Star Game in Jacksonville, Florida.

April 1-Lou Saban elected to Board of Directors of Empire Sports, Inc. May 10 - Announcement by Commissioner Rozelle that Baltimore, Cleveland and Pittsburgh of the National Football League will join the American Conference of the National Football League in 1970.

May 13-Broncos set all-time season ticket sale with figure of 27,413, which is 65 more than the 1968 season sale. Figure is expected to hit 30,000 before regular season opens.

September 21 - Denver Broncos win over 1969 World Champion New York Jets (21-19).

September 21 - Denver sets all-time one-game home attendance record by playing before capacity crowd of 50,583 against the New

October 19 - Little rushes for 166 yards against Cincinnati, at Cincinnati . . . Top single game rushing effort by running back in either league.

November 2 - Denver shuts out the San Diego Chargers at Denver Mile High Stadium (13-0) . . . First shutout for Broncos in 10year history in AFL.

December - Floyd Little and Rich Jackson named to first team All

December - Bill Thompson (rookie) tops AFL list in punt and kickoff returns . . . First player in 10-year history of AFL to ever hold

1970

January - Lou Saban head coach of the North team in Senior Bowl at Mobile, Alabama, Game ended in 37-37 tie.

January 17 - Lou Saban head coach of victorious West team in All-Star game at Houston, Texas. (West 26, East 3.)

January 17 - Rich Jackson, Dave Costa, Floyd Little, Mike Current and George Goeddeke play in All-Star game on West team. May 7 — Bobby Anderson, #1 draft choice in common draft held

January 27, signs contract with Denver Broncos.

June 15 - Val Pinchbeck, Jr., Director of Public Relations for the Denver Broncos the last three years, appointed Assistant to the President of the American Football Conference in New York.

July - Season ticket sales continue to set a record. Approximately 41,000 were sold by first week in July. This is over 9,000 more than the 1969 season ticket sales which were 31,936.

September — Season ticket sale hits record number of 43,584. September 27 - Broncos open home season before record Mile High Stadium crowd of 50,705 with 16-13 win over Steelers.

HISTORICAL HIGHLIGHTS, DENVER BRONCOS

(Continued)

October 4 — Broncos win over defending World Champion Kansas City Chiefs, 26-13, to boost record to 3-0.

November 15 - Addition of north stand bleacher section enables new Mile High Stadium record of 50,959 to see Broncos lose narrow decision to Oakland, 24-19, in final two minutes of play.

November 22 - Second largest crowd ever to see Broncos in action on hand in New Orleans. Denver wins, 31-6, before 66,837.

December 20 - Record crowd of 51,001 for final game of season as Cleveland Browns stop Denver, 27-13.

December 20 - Floyd Little gains 44 yards to win American Conference rushing title with 901 yards. It was first rushing crown and first season Little played in all 14 games.

January — Richard Jackson named to official National Football League all-star team.

January - Richard Jackson and Floyd Little make starting lineups for American Conference in first AFC-NFC Pro Bowl game.

January 25 - Veteran quarterback Steve Tensi announces retirement from professional football.

January 28 - Broncos get quarterback Don Horn from Green Bay in exchange for defensive end Alden Roche and an exchange of first round draft positions.

March 26 - Veterans report to Bronco training camp for first offseason camp.

April 1 - Rookies and free agents report for four-day early camp.

April 19 - Mary Montgomery, Denver's number one draft choice, signs his 1971 contract.

May 12 - Broncos stop sale of season tickets at record 47,500.

September 19 - Broncos open season with 10-10 tie against eventual Super Bowl entry, Miami, before first of seven sell-out crowds at Mile High Stadium.

October 24 - Denver coach Lou Saban and Broncos down Cleveland 27-0, on same field Saban starred as all-star linebacker in Cleveland. It was first time Browns were shut-out since 1952. It was also to be Saban's last victory as Bronco coach. Attendance was 75,674, largest crowd to date to view Denver.

November 17 - Lou Sabin resigns as head coach of Broncos, a position he had held for five years. Offensive line coach Jerry Smith is named interim head coach. Saban, in December, resigns as General Manager to return to Buffalo Bills as head coach.

December 19 - Floyd Little compiles 79 yards against Raiders in Oakland to finish as pro football's top runner with 1,133 yards. Little also becomes first Bronco to rush for more than 1,000 yards in a season.

1972

January 5 - John Ralston, successful head coach at Stanford, is announced as Denver's new head coach. He later adds the title of General Manager.

February 28 - Broncos' Number One draft pick, Riley Odoms, TE, from Houston, inks multi-year contract.

March 16 - For the first time in the history of Denver professional football, there will be no public sale of season tickets, it is reported. Season ticket holders renewed 46,500 of the 47,500 available season tickets, and further exercised their option for 8,000 additional tickets, thus assuring Denver of its third straight year of sell-outs.

March 16 - Cal Poly at Pomona is reported to be the pre-season training site for the Broncos. Camp is to open July 19.

April 5 - Long-time Rocky Mountain Empire Sports employee Earl Hartman dies of cancer. Hartman is Treasurer of Empire Sports and Business Manager of the Broncos at the time of his death.

HISTORICAL HIGHLIGHTS, DENVER BRONCOS

(Continued)

- July 19—Broncos open summer camp at Cal Poly at Pomona (Calif.) as rookies report for physicals.
- August 16—Charley Johnson, NFL veteran quarterback, becomes a Bronco as Ralston trades third round choice to Houston. Johnson will become Denver's most accurate passer (.555) in the upcoming season.
- August 27—John Ralston gets first victory in pro ranks as Broncos come from behind to down San Francisco, 27-24, in pre-season action. Win came at right time as Denver had trained the previous week at Ralston's former place of employment, Stanford, in Palo Alto, Calif.
- October 22—Denver, 1-4 going into Raider game on West Coast, surprises Oakland with a 30-23 win, the first victory over the Raiders in a decade. Johnson completes 20 of 28 passes for 361 yards and two TDs.
- October 29—Floyd Little is given his "day" at Mile High Stadium before a sell-out crowd. In pre-game ceremonies, Little receives numerous gifts including a boat. However, Broncos are unable to whip Cleveland as Browns win, 27-20. Floyd's day was in nor of his winning NFL rushing championship in 1971.
- November 12—The L.A. Coliseum is the setting for the Broncos' 16-10 win over the Rams. A strong defense shut off the LA running game was the fourth largest crowd (65,398) ever to watch Broncos is on hand.
- December 3 Broncos lose 24-21 decision to Chiefs before 66,725, third largest crowd to view Denver.
- December 10—San Diego is on short end of 38-13 score played at Mile High Stadium with the temperature at kickoff reportedly nine degrees. This is the coldest kickoff ever for a Denver team.
- December 17—Denver whips New England, 45-21, to end season with 5-9 mark, good enough to escape the fourth spot in the AFC West. This victory also is first time Denver ends seasons with two consecutive wins, setting the stage for 1973.

1973

- January 30—Otis Armstrong, all-star running back from Purdue, is Denver's first round selection in annual draft. Armstrong carries several Big Ten rushing records with him.
- March 3—Season ticket holders renew 47,800 of 48,000 season tickets to assure Denver again of having no public sale of season ducats. Season ticket holders asked for additional 11,000 tickets—if they become available.
- March 23—Otis Armstrong, Denver's top choice in recent draft, signs with Broncos. He thus becomes the third number one choice of the Broncos to be in backfield. The others are Floyd Little and Bob Anderson.
- July 17—With very few off-season trades under his belt, John Ralston returns his team to Pomona, Calif., to open pre-season camp.
- September 16—Floyd Little scores three touchdowns as Denver downs Cincinnati to start the 1973 season—the year the Broncos become winners. The final tally of the Mile High Stadium encounter is 28-10.
- October 14—After suffering three losses in the first four games, Denver needs a victory badly this afternoon in Houston. After the Oilers jump to a 20-10 edge in the first half, the Broncos offense gets going and Denver prevails, 48-20. Charley Johnson also becomes the 18th quarterback in pro football history to go over 20,000 yards lifetime as he connects for 214 yards plus three TDs to Haven Moses.
- October 22—With "Orange Monday" banners waving, the Broncos perhaps play the most important game to date in the club's history against Oakland on national television. Denver comes back to knot the contest, 23-23, on a 35-yard field goal by Jim Turner. This tie is described by many as the game the Broncos "turned the corner."

HISTORICAL HIGHLIGHTS, DENVER BRONCOS

(Continued)

- November 25—Denver defeats Kansas City, 14-10, on two Charley Johnson to Haven Moses passes to take over first place in the AFC West with three games to go. The win moved the Broncos to 6-3-2—the six victories the second best mark ever for a Denver team to date.
- December 9 Denver 42, San Diego 28! The Broncos are winners at last, as Denver clinches the team's seventh victory of the season, assuring the club of a winning year. Jim Turner contributed 16 points in San Diego.
- December 16—A tie or loss would do no good in this afternoon's game in Oakland. A win would give the Broncos the Western Division title in the AFC, but the Broncos lose 21-17.

1974

January—Four Broncos, Floyd Little, Haven Moses, Riley Odoms and Paul Smith, are invited to play in the Pro Bowl, giving Denver good representation.

In addition, John Ralston is named AFC Coach of the Year for guiding Denver to its first winning season ever. Odoms, incidentally, is named All-Pro by NEA.

Additional honors go to Charley Johnson on offense and Paul Smith on defense for being the team's most valuable players as voted by their teammates. These two men are the 1973 winners of the Earl Hartman Memorial awards.

- January 29-30—The Broncos draft with defense in mind as three of the team's first four choices are defenders paced by Ohio State linebacker Randy Gradishar. Gradishar later signs a multi-year contract.
- March 1—The Broncos announce a six-game pre-season schedule, the most games ever slated for the pre-season by Denver.
- March—Only 165 of the 48,000 season tickets sold are not renewed for 1974. Denver then sells an additional 1,000, bringing the total number of season tickets sold to 49,000.
- April 18—The Denver Chamber of Commerce releases survey compiled by Dr. Charles P. Rahe at the University of Colorado. The report entitled, "Economic Impact of the Denver Broncos Football Organization on the Metropolitan Economy", points out that, in 1973, over \$6 million of new money was brought into the metro area by the Broncos.

Did you know ...

HALF-TIME SCHEDULE (Tentative) - 1974

DR. JESS GERARD!—Director of Entertainment

- Aug. 3—New York Jets . . . Queen City Rugby Club
- Aug. 10—Minnesota United States Army
- Sept. 8—Atlanta The Eldoradoans
- Sept. 16—Los Angeles The Casper Troopers
- Sept. 22—Pittsburgh Boulder High School Band
- Oct. 13-New Orleans . . AF Academy Drum & Bugle
- Oct. 20-San Diego Colorado St. U. Band
- Nov. 3-Oakland U. of North, Colorado Band
- Nov. 18—Kansas City Longmont HS Band Punt, Pass & Kick Competition
- Dec. 8-Houston Palmer High School Band

NA	TIONAL F	OOTBALL	LEAGUE
1974	REGULAR	SEASON	SCHEDULE

	(All Times	Lo	cal)	
	SUNDAY, SEPTEMBE			
1	Baltimore at Pittsburgh 1:00	7.	Minnesota at Green Bay	1:00
2	Dallas at Atlanta 4:00	8.	N.Y. Jets at Kan. City	3:00
3.	Baltimore at Pittsburgh 1:00 Dallas at Atlanta 4:00 Cleveland at Cincinnati 1:00	9.	Philadelphia at St. Louis	1:00
4.	Detroit at Chicago 1:00 Los Angeles at Denver 2:00	10.	San Diego at Houston	1:00
5	Los Angeles at Denver 2:00	11.	S. Fran. at N. Orleans	1:00
6	Miami at New England 1:00	12.	Wash, at N.Y. Giants	1:00
0.				
10	MONDAY, SEP	IEN		9:00
13.	Oakland at Buffalo			9:00
	SUNDAY, SEPTEMBER	22	(Second Week)	
14.	Green Bay at Baltimore 2:00	20.	N. Orleans at L. Angeles	1:00
15.	Houston at Cleveland 1:00	21.	New York Jets at Chicago	1:00
16.	Kansas City at Oakland 1:00	22.	Pittsburgh at Denver	2:00
17.	Miami at Buffalo 1:00	23.	St. Louis at Washington.	1:00
18.	Minnesota at Detroit 1:00	24.	San Diego at Cincinnati	1:00
19.	Green Bay at Baltimore 2:00 Houston at Cleveland 1:00 Kansas City at Oakland 1:00 Miami at Buffalo 1:00 Minnesota at Detroit 1:00 New Eng. at N.Y. Giants 1:00	25.	San Francisco at Atlanta	1:00
	MONDAY, SEP	TEM	IRER 23	
26	Dallas at Philadelphia		IDEN 23	9.00
20.		~ ~		3.00
- Water	SUNDAY, SEPTEMBER			
27.	Atlanta at New Orleans 1:00	33.	Kansas City at Houston	1:00
28.	Baltimore at Philadelphia 1:00	34.	Los Angeles at New Eng.	1:00
29.	Chicago at Minnesota 1:00	35.	Miami at San Diego	1:00
30.	Cincinnati at S. Fran. 1:00	36.	N.Y. Giants at Dallas	1:00
31.	Baltimore at Philadelphia 1:00 Chicago at Minnesota 1:00 Cincinnati at S. Fran. 1:00 Cleveland at St. Louis 1:00	37.	New York Jets at Buffalo	1:00
32.	Detroit vs. Green Bay	38.	Oakland at Pittsburgh	4:00
	Detroit vs. Green Bay at Milwaukee			
			IBER 30	
39.	Denver at Washington			9:00
	SUNDAY, OCTOBER	6	(Fourth Week)	
40	Atlanta at N.Y. Giants 1:00	10	New Orleans at Chicago	1-00
40.	Baltimore at N. England 1:00	40.	Oakland at Claveland	1.00
41.	Puffalo et Creen Pey 1:00	47.	Dhiladalphia at S Diago	1.00
42.	Denues at Kanasa City 2:00	40.	Ditteburgh at Houston	1:00
43.	Detroit at Las Angeles 1:00	FO.	Ct Louis at C Francisco	1:00
44.	Buffalo at Green Bay 1:00 Denver at Kansas City 3:00 Detroit at Los Angeles 1:00 Minnesota at Dallas 3:00	50. E1	Washington at Cincinnati	1.00
45.				1.00
		CTO	BER 7	0.00
52.	New York Jets at Miami			9:00
	SUNDAY, OCTOBER	13	(Fifth Week)	
53.	Buffalo at Baltimore 2:00	59.	Miami at Washington	1:00
54.	Chicago at Atlanta 1:00	60.	New England at N.Y. Jets	1:00
55.	Cincinnati at Cleveland 1:00	61.	New Orleans at Denver	2:00
EC	Dallac at St Louis 1:00	62	N V Giante at Phila	1-00
57.	Houston at Minnesota 1:00	63	Pittshurgh at Kan City	1.00
58.	Los Angeles vs. Green Bay	64.	San Diego at Oakland	1:00
	at Milwaukee 3:00			
	MONDAY, OC	TOF	REP 14	
65	San Francisco at Detroit		ER 14	9:00
00.		20		
	SUNDAY, OCTOBER	20	(Sixth Week)	1.00
66.	Baltimore at N.Y. Jets 1:00	12.	New Orleans at Atlanta	1:00
67.			N.Y. Giants at Wash.	
	Cleveland at Pittsburgh 1:00		Philadelphia at Dallas	
	Detroit at Minnesota 1:00		St. Louis at Houston	
	Kansas City at Miami 4:00	/6.	San Diego at Denver	2:00
71.	New England at Buffalo 1:00		S. Fran. at Los Angeles	1:00
	MONDAY, OC	TOE	BER 21	
78.	Green Bay at Chicago			8:00
		77	Cauanth Wash	
70	SUNDAY, OCTOBER 2	25	Kansas City at S. Diego	1.00
	Baltimore at Miami 1:00 Chicago at Buffalo 1:00		Los Angeles at N.Y. Jets	
01	Delles et N.V. Ciente 1:00			
	Dallas at N.Y. Giants 1:00		N. Eng. at Minnesota	
	Denver at Cleveland 1:00		Oakland at S. Francisco	
	Green Bay at Detroit 1:00 Houston at Cincinnati 1:00		Phila, at N. Orleans Washington at St. Louis	
04.	nouston at omenmati1.00	50.	washington at St. Louis	2.00

	MONDAY OCTOR	ED 00	
01	MONDAY, OCTOB Atlanta at Pittsburgh	ER 28	9:00
31.		CET LAL MARILA	3.00
02	SUNDAY, NOVEMBER 3		1.00
		New Orleans at Detroit	
		N.Y. Giants at Kan. City	
		Oakland at Denver	
		Phila. at Pittsburgh	
		St. Louis at Dallas Wash, at Green Bay	
97.			1.00
	MONDAY, NOVEM	BER 4	
104.	. Los Angeles at San Francisco		6:00
	SUNDAY, NOVEMBER 10	(Ninth Week)	
105		Miami at New Orleans	
106.		N.Y. Jets at N.Y. Giants	
		Pittsburgh at Cincinnati	
		San Diego at Kan. City	14201121120
		San Francisco at Dallas	
		Wash, at Philadelphia	1:00
110.	. Houston at Buffalo1:00		
	MONDAY, NOVEME	BER 11	
117.	. Minnesota at St. Louis		8:00
	SUNDAY, NOVEMBER 17	(Tenth Week)	
118.	. Baltimore at Atlanta 1:00 124.	N.Y. Giants at Detroit	1:00
119.	. Buffalo at Miami 1:00 125.	N.Y. Jets at New Eng.	1:00
120.	. Cincinnati at Houston 1:00 126. . Dallas at Washington 4:00 127. . Green Bay at Minnesota 1:00 128. . L.A. at N. Orleans 1:00 129.	Oakland at San Diego	1:00
121.	Dallas at Washington 4:00 127.	Pittsburgh at Cleveland	1:00
122.	Green Bay at Minnesota 1:00 128.	St. Louis at Phila.	1:00
123.	. L.A. at N. Orleans 1:00 129.	S. Francisco at Chicago	1:00
	MONDAY, NOVEME		
130.	. Kansas City at Denver		7:00
	SUNDAY, NOVEMBER 24 (Fleventh Week)	
131		Miami at New York Jets	1.00
		Minnesota at L. Angeles	
		N. England at Baltimore	
		Phila. at Washington	
		St. Louis at N.Y. Giants	
		San Diego at Green Bay	
	MONDAY, NOVEMB	A STATE OF THE PARTY OF THE PAR	
143	Pittsburgh at New Orleans		8:00
144	THURSDAY, NOVEMBER 28 Denver at Detroit 12:30 145.	Washington at Dallas	2.45
144.		250	2.43
140	SUNDAY, DECEME		1.00
		New Eng. at Oakland	
	Green Bay at Phila. 1:00 152.		
		N.Y. Giants at Chicago	
150		San Diego at N.Y. Jets San Fran. at Cleveland	
150.			1:00
150	MONDAY, DECEMB		0.00
156.	Cincinnati at Miami		9:00
	SATURDAY, DECEMBER 7 (1	Thirteenth Week)	
157.	Atlanta at Minnesota 12:00 158.	Cleveland at Dallas	3:00
	SUNDAY, DECEME	BER 8	
159.		Miami at Baltimore	2:00
		Oakland at Kansas City	
161.	Detroit at Cincinnati 1:00 166.	Phila. at N.Y. Giants	
162.		Pittsburgh at New Eng.	
163.	Houston at Denver 2:00 168.	St. Louis at N. Orleans	1:00
	MONDAY, DECEME	BER 9	
169.	Washington at Los Angeles		6:00
	SATURDAY, DECEMBER 14 (Fourteenth Week)	
170.	Cincinnati at Pittsburgh		1:00
171.	Minnesota at Kan. City 2:45 172.	Dallas at Oakland	6:00
escare.	SUNDAY, DECEMB	ER 15	
		Green Bay at Atlanta	1:00
			1:00
	Cleveland at Houston 1:00 180.	N. Orleans at S. Fran.	
		N.Y. Giants at St. Louis	
177.	Detroit at Philadelphia 1:00 182.	N.Y. Jets at Baltimore	2:00

Bronco Press Outlets

The Denver Broncos receive wide coverage from the news media in Denver and throughout the Rocky Mountain area. The outlets and individuals with whom the Broncos work most closely are listed below.

NEWSPAPERS, WIRE SERVICES

		Mailing	
Name	Outlet	Address	Telephone
Bick Lucas	Denver Post	Box 1709	297-1296
Dick Connor	Denver Post	Box 1709	297-1296
Jim Graham	Denver Post	Box 1709	297-1296
Bob Bowie	Denver Post	Box 1709	297-1296
Bob Collins	Rocky Mountain News	Box 719	892-5000
Chet Nelson	Rocky Mountain News	Box 719	892-5000
Leonard Cahn	Rocky Mountain News	Box 719	892-5000
John Mossman	Associated Press	650 15th St.	825-0123
Bob Scott	AP News Pictures	650 15th St.	825-0123
Tracy Ringolsby	United Press Int.	480 16th St.	255-1427
Joe Marquette	UPI News Pictures	400 W. Colfax Ave.	
Dan Creedon	Boulder Camera	Bouler	422-1202
Bob Becker	Gazette-Telegraph	Colorado Springs	632-4641
Gordon Crandell	Colo. Spgs. Sun	Colorado Springs	633-3881
Steve Bauer	Daily Tribune	Greeley	352-0211
Bill McClatchey	Chieftain	Pueblo	544-3520
Jack Hildner	Star-Journal	Pueblo	544-3520
Don Miles	Journal-Advocate	Sterling	522-1990
Fred Kessenich	Transcript	Golden	279-5541
Ed Otte	Sentinel	Grand Junction	242-5050
J. Pfeiffenberger	Reporter-Herald	Loveland	667-4340
Dennis Taylor	Times-Call	Longmont	776-2244

RADIO, TELEVISION

	RADIO,	LETERIZION	
Bob Martin	KOA Radio	1044 Lincoln St.	244-4141
Larry Zimmer	KOA Radio	1044 Lincoln St.	244-4141
Starr Yelland	KMGH-TV	123 Speer Blvd.	292-3456
Don Cole	KLZ Radio	123 Speer Blvd.	292-3456
Lynn Sanner	KBTV	1089 Bannock St.	266-3601
Rick Lampert	KWGN-TV	550 Lincoln St.	222-9525
Jim Wilkerson	KOA-TV	1044 Lincoln St.	244-4141
Lynn Sanner	KHOW	Petroleum	
20		Club Bldg.	266-2611
Charley Vais	KOSI-KIMN	14240 Montview	
		Blvd., Aurora	343-1430
Ken Bell	KBOL	Boulder	444-1490
Bob McWilliams	KGMC	701 W. Hampden	761-1150
Mike Haffner	KDEN	1601 W. Jewell	935-3525

This press, radio and TV guide was prepared for your information and convenience by the Public Relations staff of the Denver Broncos. The mailing address is 5700 Logan St., Denver, 80216. It is hoped this book will supply most of your basic information needs. However, if you desire more information, publicity materials or pictures, please contact Bob Peck, assistant Dick Maxwell, or secretary Lorraine Dieleman at any time.

Area Code, All Phones — 303

BRONCO OFFICE PHONE — 623-8778

Bob Peck's Home Phone — 986-0772

Dick Maxwell's Home Phone — 751-5631

Gallthe Gyott expect



Sinton's

Since 1880...COLORADO'S INDEPENDENT DAIRY

General office

5100 Cook St., Denver, Colorado 80216 • 623-0111 Colorado Springs • 633-3821

All
the goodness
you expect

Finlon's
DAIRY PRODUCTS
They're
Quality Chekd

GROWING WITH COLORADO SINCE 1880