# 1976 DENVER BRONCOS

Press \* Radio \* TV Guide



## PRE-SEASON SCHEDULE

Da	ate	Opponent	Time
July	24	Detroit Lions at Canton, Ohio (Hall of Fame Game)	1:30 p.m.
July	31	CHICAGO BEARS	8 p.m.
Aug.	8	at San Francisco 49ers	1 p.m.
Aug.	14	at Dallas Cowboys	8 p.m.
Aug.	21	SEATTLE SEAHAWKS	8 p.m.
Aug.	28	at St. Louis Cardinals	7 p.m.
Sept.	5	MINNESOTA VIKINGS	1:30 p.m.

### CHAMPIONSHIP SCHEDULE

Da	ate	Opponent	Time
Sept.	12	At Cincinnati Bengals	1 p.m.
Sept.	19	NEW YORK JETS	2 p.m.
Sept.	26	CLEVELAND BROWNS	2 p.m.
Oct.	3	SAN DIEGO CHARGERS	2 p.m.
Oct.	10	at Houston Oilers	1 p.m.
Oct.	17	OAKLAND RAIDERS	2 p.m.
Oct.	24	at Kansas City Chiefs	1 p.m.
Oct.	31	at Oakland Raiders	1 p.m.
Nov.	7	TAMPA BAY BUCCANEERS	2 p.m.
Nov.	14	at San Diego Chargers	1 p.m.
Nov.	21	NEW YORK GIANTS	2 p.m.
Nov.	28	at New England Patriots	1 p.m.
Dec.	5	KANSAS CITY CHIEFS	2 p.m.
Dec.	12	at Chicago Bears	1 p.m.
		Home Games Capitalized	

All Times Local

## **Table of Contents**

1976 Denver Broncos Schedule ..... Inside Front Cover

#### **Bronco Staff Personnel**

Club Directory	4
Gerald Phipps — Chairman of the Board	
Allan Phipps President	6
John Ralston — General Manager and Head Coach	7
Staff	8-14

#### The 1976 Season

Starting

A Quick Glance	1, 2, 3, 3, 3, 3	2
John Ralston Says	11.145	3
A Position-By-Position Analysis		15-17
Player Profiles		18-44
1976 Draft Selections		
Depth Chart	-	49
Veteran Roster		50-51
Rookie Roster		52

#### The 1975 Season

1975	Individual Honors	14
1975	Game Results	53
1975	Statistics	8-55

The Oppos	ition	
Opponent	Information	 .56-6

#### **Bronco Historical Section**

All-Time Draft Choices	67.70
All-Time Scores	70-71
All-Time Pre-Season Results	72
The Record Book	73-84
All-Time Roster	
Historical Highlights	89.97

Other Items

	44
Bronco Season Tickets	44
Attendance By Season	71
Bronco Road Homes	
1976 NFL Regular Season Schedule	7.99
Halftime Entertainment	
Press Outlets	

-1-

## A Quick Glance

A "new" Denver Broncos football team will be out to make Colorado's Centennial Year a championship season. A year of frustration in 1975 saw the Broncos dip back under the .500 mark for the first time since 1972 on a blocked field goal at Miami with three seconds left in the season.

The "new look" will come about through the retirements of running back Floyd Little and quarterback Charley Johnson. Little, the National Football League's seventh all-time leading rusher, retired after nine seasons with the Broncos and 6,323 hard-earned yards. Johnson, who engineered Denver's only two winning years ('73 and '74), also hung up his jersey after last season.

On the plus side of the ledger will be the return of the legions of wounded from last year's injury-riddled squad. The most notable returnee is Otis Armstrong, who missed ten games with a leg injury after leading the NFL in rushing the previous year with 1,407 yards. All-in-all, 19 starters missed one or more games in 1975, a figure that even the most severe critics will admit inflicted more influence on the win-loss record than any other single factor.

Steve Ramsey, a six-year veteran from North Texas State, is the heir-apparent to the quarterback spot, and brings excellent credentials with him. A starter in seven games last year, Steve was a 55 per cent completion passer, and has performed brilliantly at times for Denver in the past five years.

Offensively, Denver slipped to 28 touchdowns last season, but the constant juggling of the offensive lineup was as responsible as anything, as three broken legs and a knee surgery in the offensive line alone made keeping the depth charts current a difficult assignment. The return of Armstrong, a season-long performance from Jon Keyworth in the manner in which he finished 1975, and the addition of veteran Jim Kiick to the ranks puts Denver in good shape for backs. Drafted rookies Lonnie Perrin and Jim Betterson will join with veterans Fran Lynch, Oliver Ross and Bobby Anderson for depth.

With All-Pro tight end Riley Odoms, and wide receivers Haven Moses, Bill Van Heusen, Rick Upchurch and Jack Dolbin, the quarterbacks shouldn't have any trouble finding an open target.

Defensively, the Broncos hope to pick up right from where they left off in 1975. In the final four games, Broncos opponents averaged just under 13 points per game. All-Pro tackle Paul Smith is back to top form and joins All-Pro-to-be Lyle Alzado, last year's rookie sensation Rubin Carter and veterans John Grant and Barney Chavous to give returning coach Stan Jones a solid nucleus.

The linebacking was easily the most improved group in last season's defensive turnaround. Middle backer Randy Gradishar was a Pro Bowl selection in his second year and teams with Joe Rizzo, Tom Jackson, Bob Swenson, Ray May and Jim O'Malley to give Denver more quality at this position than ever before.

The secondary, also hard-hit by injuries in '75, features strong safety Bill Thompson and cornerbacks Louis Wright and Calvin Jones. New acquisition Rick Volk will battle veteran John Rowser, Randy Poltl and second round draft choice Kurt Knoff for the other safety spot.

Still a basically young team, the 1976 Broncos would appear to have the blend of youth, experience and quality players that go into the making of a contending football team.

## John Ralston Says:

"We developed some problems last season that contributed to our dropping below the .500 mark for the first time since 1972. Some of them we can correct, but, obviously, there is little control we have over injuries and losing the number of players we did in 1975 was certainly a major factor.

"We approached last season feeling we were a potential playoff team, and this year we feel even more strongly that way. Last year we said the most important improvement we could make defensively would be to settle on a starting unit and let that unit play together with a minimum of chango. Then we proceeded to have only four defensive players make it through the entire season. Linebackers Randy Gradishar and Tom Jackson, plus safety Bill Thompson and tackle Lyle Alzado were our only defensive players to escape injury. While depth is still a concern, we have the front line players on hand to enable us to play championship defense if we can avoid the injuries.

"In fact, to prove a point, we had most of our defense back intact for the last month of the season, and we limited our last four opponents to less than 13 points per game. In the important third down efficiency category, we went from 19th in 1974 to sixth last year in the NFL. We continued to play the run effectively, and our pass defense allowed an average of just one touchdown per game.

"Other than the constant juggling of lineups, the biggest problem our defense had was our offense. We turned the ball over 34 times on interceptions, 14 times on fumbles, and had our quarterback sacked 47 times. That's putting a lot of pressure on the defense. For instance, we turned the ball over 13 times inside of our 30-yard-line and four times inside of the ten. No one can expect to keep an NFL opponent off the scoreboard in those situations.

"Naturally, we'll be much better just having Otis Armstrong back. He is the premier draw runner in football, and having him in the game means we won't have to throw the ball so much on third down situations, particularly in our end of the field. This will cut down on the interceptions and sacks, and his mere presence will help our defensive field position.

"Bobby Maples will be back to anchor a solid offensive line. We'll move Claudie Minor over to the right side tackle spot and put Marv Montgomery back at his left tackle slot where he was performing up to Pro Bowl standards before he broke his leg at Pittsburgh two years ago. First round draft choice Tom Glassic could be of instant help at the guard spot, and the addition of Jim Kiick to the running back corps will help take the pressure off of Otis and Jon Keyworth, a twosome as good as any in the National Football League.

"Steve Ramsey appears ready to step in as a winning NFL quarterback, and has certainly served a productive apprenticeship behind the retired Charley Johnson the past several years. He's an accurate passer with a solid background, and our receiving corps will be as good as anyone's.

"We expect the defense will be ready to pick up where it left off last season, and the offense to be explosive, built around a strong running game, and a potentially excellent pass game. It's up to the coaching staff to blend these talents into a solid game plan, and while we still plan to have the ability to score from anywhere on the field, we might be more of a percentage team, offensively, to give our defense a better situation regarding field position.

"The Denver Broncos will be definitely better in 1976. and we're looking forward to the challenge, particularly in view of the tremendous fan support we will enjoy in Denver with our expanded facility." -3 -

-2-

## Bronco Directory

### BOARD OF DIRECTORS

Chairmar of the Board Gerald H. Ph	ipps
President Allan R. Pr	nipps
Vice PresidentsJohn Ralston, James H. B	urris
SecretaryRichard S. Kitchen	, Sr.

#### ADMINISTRATIVE STAFF

General ManagerJohn Ralston Assistant General Manager and Director of Player PersonnelFred Gehrke Director of Public RelationsBob Peck
Director of Public Relations
Director of Public Relations
Corporate Treasurer
Director of ScoutingCarroll Hardy
Ticket Manager
Assistant Director of Public Relations and
Director of Promotions
Trainer Allen Hurst
Equipment Manager Larry Elliott
Assistant Trainer
Assistant Equipment ManagerRonnie Bill
Assistant Ticket Manager Betty Combs
Administrative Assistant Joanne Parker
Administrative AssistantBill Goldy
Accountant
Secretaries Lorraine Dieleman, Yolanda Saltus
Ticket Office Staff Emma Bobo, Barbara Bryan
Data Processing
Scouts Mac Speedie, Bernie Reid, Jack Hennemier Bill Daddio, Hugh Davidson, Ken Heizer and Hank Johnson
Team PhysicianDr. John Leidhol

#### COACHING STAFF

Mead CoachJohn Ralston (California,	1951)
Defensive Coordinator Joe Collier (Northwestern,	1954)
Befensive Line	1953)
Befensive Backs Bob Gambold (Washington State,	1951)
Linebackers	1958)
Offensive Coordinator and Offensive Backfield Max Coley (San Jose State,	1950)
Offensive Line Richard "Doc" Urich (Miami (O.),	1951)

Assistant Offensive Line and Director of Pro Scouting Mike Giddings (California, 1954) Wide Receivers Kay Dalton (Colorado State, 1954) Quarterbacks Charley Johnson (New Mexico State, 1961)

#### MISCELLANEOUS

Stadium Denver Mile High Stadium (63,500) Stadium Ticket Office Address West 19th Ave. and Eliot St. Bronco Administrative Offices

5700	Logan St., Denver 80216
Telephone Administrative	e Office — (303) 623-8778 Stadium — (303) 433-7466
Team Colors	Orange, Blue and White
Pre-Season Camp	July 7, Fort Collins, Colo.

\_4\_

## **Gerald H. Phipps**

Chairman of the Board



With nearly 30 years of participation in the Denver sports scene, Gerald H. Phipps has seen the Rocky Mountain area receive major league sports status.

In 1947, he became part of the organization that brought the Denver Bears here as members of the old Western League. The Bears, during the years that immediately followed that move, set minor league baseball attendance records that stood unchallenged for many years.

In 1961, one year after big league professional football had arrived in the form of the Denver Broncos of the American Football League, Phipps became a major owner and assumed duties as board chairman.

Four years later, he and his brother, Allan, became virtually the sole owners of the club.

Phipps, 61, is a member of the Denver Country Club, the Denver Athletic Club, Denver Club, Cherry Hills Country Club, Rolling Hills Country Club, Broadmoor Golf Club of Colorado Springs, and the Williams Club of New York.

He was born March 4, 1915, in Denver to Lawrence C. and Margaret Rogers Phipps and received his bachelor's degree from Williams College in 1936.

He was employed by the Denver & Rio Grande Western Railroad from then until he entered the Navy as an Ensign in May, 1942.

Following his separation from the service in 1945, he was employed by a general contracting firm in Denver until 1952, when he formed his present company, Gerald H. Phipps, Inc. In 1958, he was elected vice-president and treasurer of California Electric Power Co. and when that company merged with Southern California Edison Company late in 1963, he was named a director of the latter. He is a past president of the Associated Building Contractors of Colorado, Inc., a director and member of the Executive Committee of The First National Bank of Denver and a director of The First National Bancorporation, Rio Grande Industries, and the Denver & Rio Grande Western Railroad. He is a trustee of The Colorado College. Mr. Phipps is also on the Board of Directors of the Denver Chamber of Commerce.

Phipps was married in New York City on September 24, 1937, to the former Janet Alice Smith. They have three daughters and eight grandchildren.

-5-

## Allan R. Phipps

President



Allan R. Phipps, President of the Broncos, has been an active member of the Denver sports and cultural community for a number of years.

At Williams College, where he received his bachelor's degree, he was a member of the tennis and swimming teams.

Phipps, 63, is also a partner in the law firm of Hughes & Dorsey; active in key non-candidate roles in the Republican party, including a stint as chairman of the GOP State Finance Committee, and serves on the governing boards of numerous organizations.

His posts include those of President of the Denver Museum of Natural History and Trustee of the University of Denver, of the Denver Museum of Natural History, of the Denver Symphony Society, of the Graland Country Day School, of the George W. Clayton College, and of Men's Assistance Center.

Phipps was Alumni Trustee of Williams College and is a member of the Board of Trustees of the Winter Park Recreational Association and of the Board of Managers of St. Luke's Hospital in Denver.

In addition to his bachelor's degree from Williams in 1934, he received a degree in Jurisprudence from Oxford University in 1936 and a law degree from the University of Denver in 1937.

Phipps is a member of Phi Beta Kappa. He served in World War II as a Lieutenant Commander, U. S. Naval Reserve, in the Pacific Theater.

He is a director of Cherry Creek National Bank, South Denver National Bank, Belcaro Realty Investment Company, Van Schaack Corporation, and Grassy Creek Coal Company.

Phipps was admitted to the Colorado bar in 1938 and joined Hughes & Dorsey in 1946.

He is married to the former Clara Mitchell Van Schaack. and has two sons, a daughter, and four grandchildren. -6-

## John Ralston

General Manager-Head Coach

In 1975, John Ralston became the winningest coach in Broncos history. He wants more.

Ralston was far from satisfied with the team's 6-8 record last year, but the injuryplagued Broncos were just a blocked field goal away from the third straight .500 or better season in Denver history.



In four years as the Denver boss, John's record is 25-28-3, more wins than any Bronco coach before him. Under his guidance, the Broncos had their first two winning seasons ever, 7-5-2 in 1973 and 7-6-1 in 1974.

After the 1973 season, Ralston was named the American Football Conference Coach-of-the-Year by UPI and the Kansas City 101 Committee. And after the 1974 season, the entire Bronco coaching staff was honored by being named to coach the North squad in the annual Senior Bowl game in Mobile, Ala.

For 1976, Ralston has assigned himself duties as special teams coach, where he can truly apply his lifelong coaching philosophy that the head man is responsible for all decisions in the kicking game.

John joined the Broncos from Stanford after two Rose Bowl victories over impressive Big Ten competition. He began his Stanford stint on January 18, 1963. In nine seasons at the helm, he captured two Pacific Eight titles, while compiling an impressive 54-36-3 record. He reeled off eight straight winning campaigns, but winning was nothing unusual for him.

Before the Stanford job, Ralston was head coach at Utah State, where he held a 31-11-1 mark in four years. The Aggies were co-champions of the Skyline Conference in two of those years and the team played in the Sun and Gotham Bowls.

Ralston was also the head coach of the West team in the 1965, 1966 and 1969 Shrine games. But his outside activities did not stop there. He has coached at the Hula Bowl, served on the Peace Corps' 21-man Athletic Committee, officiated at several clinics, and fills his off-season calendar with countless speaking engagements, many in his role as a certified Dale Carnegie instructor.

Born in Oakland, Calif., April 26, 1927, Ralston attended elementary and high schools in Norway, Mich. He served two and one-half years with the U.S. Marine Corps during and after World War II, before entering the University of California at Berkeley, where he graduated in 1951. Ralston was a linebacker on two of Cal's Rose Bowl teams.

He and his wife, Patty, were married in 1951, and they are the parents of three children—twin daughters, Terry and Sherry, and a son, Larry.

## Fred Gehrke

Assistant General Manager Player Personnel Director

Fred Gehrke, 58, a workhorse for the Bronco organization since January of 1965, is the assistant general manager and director of player personnel.

A former star football player at Utah, Gehrke concluded his 11-year playing career in 1950 with the L.A. Rams, after being an all-pro with the world-champion Cleveland Rams in 1945.

During that time he also worked in the Engineering Design Division of the Northrup Aircraft Co. A technical artist, he is responsible for the helmet design presently worn by the Los Angeles Rams. He received the first Dan Reeves award from the Hall of Fame in 1972 for his helmet design idea. Previously he was an outstanding scholarathlete at Utah in 1937, 1938 and 1939.

Gehrke remained close to the game after his retirement and did color commentary with Tom Harmon on radio and television football broadcasts for 13 years. He also served as the color man on the Bronco pre-season telecasts in 1975.

Gehrke has five children — four daughters and a son. Fred and his wife, Jean, live in Arvada.

## **Carroll Hardy**

Director of Scouting

Carroll Hardy, 43, assumed the duties of Director of Scouting in June of 1970. He is responsible for assessing the talent of hundreds of college athletes that become eligible for the pros each year, and deciding which of them can play football professionally.

Hardy has long been considered one of the greatest

athletes produced by Colorado since winning a modern record of 10 letters at the University of Colorado (four each in football and baseball and two in track.)

After his graduation from the U. of Colorado in 1955 with a degree in education, Carroll signed a baseball contract with the Cleveland Indians and was drafted in the third round by football's San Francisco 49ers, and played that year as a wide receiver and a running back.

The '56 and '57 seasons were spent in the Army, but he returned to Cleveland in 1958 and was used as an outfielder until 1960 when he was traded to the Red Sox. That year, Carroll became the only man ever to pinch hit for Ted Williams.

In 1969, after serving four years as a scout for Denver, Carroll became assistant ticket manager for the Broncos and held the position until being named to his new post. Hardy and his wife, Janice, were married in 1956 and have three children— Jay, 19; Jill, 18; and Lisa, 15. They reside in Boulder.

## Joe Collier

#### Defensive Coordinator

In his first move in putting together an assistant coaching staff in 1972, John Ralston hired Joe Collier as the Broncos' defensive coordinator.


Collier, 44, was the lone holdover from the Lou Saban staff. Joe joined the Broncos in January of 1969, after serving two-plus seasons as head coach of the Buffalo Bills.

Born in Rock Island, III., Collier was graduated from Rock Island High. He attended Northwestern University and lettered three years as an end. In 1953, he captained the Wildcats and was named all-Big Ten. He played in the postseason Senior Bowl and East-West Shrine games.

Joe was drafted by the New York Giants but elected to bypass pro football as a player. He served in the Army from 1954-56 prior to joining the coaching staff at Western Illinois as a graduate assistant in 1957.

A year later he became a full-time member of the staff, serving under Lou Saban. He moved with Saban to Boston in 1960 and on to Buffalo two years later. Joe was named head coach of the Bills in 1966.

He and his wife, Shirley, have three children: Julie, 18; Lisa, 16; and Joe, 12.



Coordinator

The record speaks for itself as far as Max Coley's prosence is concerned on the Bronco staff. After he joined Denver in 1972, his area showed marked progress.

Coley's offensive unit has produced 146 TDs in his four years in Denver, including a club record 41 touchdowns in 1973, and three of the top four marks in Bronco history overall.

Max came from the Pittsburgh Steelers where he was offensive backfield coach for three years. Coley also handles the offensive backfield for Denver.

Max, 47, is a native of Tulsa, Oklahoma, and he split his college career between Northeastern Oklahoma A&M and San Jose State, where he graduated in 1950.

After coaching stints in the California high school system and at his alma mater, Coley spent ten years as offensive backfield coach at the University of Oregon before joining the Steelers in 1969.

At Oregon, Max helped develop one of the nation's most productive college offensive units, and during his tenure with the Ducks, they averaged better than 300 yards and three touchdowns per game.

Coley and his wife, Ann, have four children: Max Lynn, Rick, Debra Ann and Melinda Jane. — 9 —





## **Bob Gambold**

#### Defensive Backfield Coach

Bob Gambold, 47, a Ralston aide at Stanford for nine years, is Denver's defensive backfield coach.

Gambold served as de-

fensive coordinator and linebacker coach at Stanford, after completing a two-year stint with Tommy Prothro at Oregon State. Bob also has had coaching assignments at Washington State for five years and at Everett (Wash.) Junior College.

A native of Longview, Wash., Gambold is a 1951 graduate of Washington State, where he was a standout quarterback and a varsity basketball player. Following graduation, he stayed at WSU as freshman football coach and basketball coach.

Gambold then played two years as a quarterback in the pros with Philadelphia in 1953 and Chicago Cardinals in 1954.

Gambold and his wife, Shirley, have seven children: Valerie, 24; Robin, 23; Cheri, 20; Barry, 19; Victoria, 18; Traci, 15; and Liesi, 8.



Linebackers

Myrel Moore, former assistant at the University of California at Berkeley, will coach the linebackers in 1976.

Moore, 41, was a member of Ray Willsey's staff at California since 1964, before joining Denver in 1972. He served Willsey as offensive and defensive coordinator at different times during his California stay.

He went to Cal-Berkeley from Santa Ana Junior College where he served as head coach in 1963. He was at Santa Ana J.C. since 1959 as an assistant coach.

Moore is a former All-Conference end and Small-College All-American at Cal-Davis, where he graduated in 1958. He played for the Washington Redskins as a defensive back in 1958.

Myrel has two children: Michelle Rene and Michale Damon.





## Stan Jones

Defensive Line



One of the leading linesmen in the National Football League during his playing days, Stan Jones returns to Denver to coach the defensive line in 1976.

Jones, 44, had served on the Bronco staff under Lou Saban from 1967 to 1971, and had spent the last four years with Saban in Buffalo.

Jones was an All-American guard at the University of Maryland in 1953, and was named the nation's Lineman of the Year. He was recently honored by the Maryland Alumni Association as Man of the Year.

He spent 12 years with the Chicago Bears and one season with the Washington Redskins as a player, gaining All-Pro honors as an offensive guard in 1955-56-59-60. He was a member of the Pro Bowl team seven times. The last four years of his career he played defensive tackle.

Stan and his wife, Darlis, have a daughter, Sherrie, and two sons, Kevin and Tony.





Wide Receivers

Kay Dalton is entering his third season as coach of the Broncos wide receivers.

Dalton, 43, who had served with the offensive football staff at the University of Colorado, joined the Bronco staff in August of 1973 as a special assistant in the scouting department.

Dalton's coaching experience, in addition to his two seasons at Colorado, include head coaching jobs at Trinidad J.C. and Western State at the collegiate level, and with the Montreal Alouettes in the Canadian Football League.

A native of Moab, Utah, Dalton is a 1954 graduate of Colorado State and was offensive coordinator for the British Columbia Lions from 1969-1970, prior to joining the CU staff in 1971.

Kay and his wife, Phyllis, live in Boulder with their three children, Mary Lou, 17; Sharon, 15; and Keith, 12.

## Richard 'Doc' Urich

Offensive Line Coach

After four years as defensive line coach, Richard "Doc" Urich makes the move to the offensive line in 1976.

Urich, 47, coached the defensive line for the Buffalo Bills in 1971 after spending the previous two seasons as head football coach at Northern Illinois University. He also is the former head coach at the University of Buffalo.

A 1951 graduate of Miami (Ohio) University where he was a standout end, Doc counted such grid names as Paul Dietzel, Carmen Cozza, Ara Parseghian and Bo Schembechler among his teammates, and was coached by Sid Gillman and Woody Hayes.

Following graduation, Urich coached at Massillon (Ohio) High School before returning to his alma mater. He then joined Parseghian's staff at Northwestern for eight years before the entire staff made the transition to Notre Dame in 1964.

Urich and his wife, Pat, have two children: Cynthia, 24, and Danny, 21.

## **Mike Giddings**

Director of Pro Scouting and Assistant Coach

After serving as a special scout for the Broncos during the latter part of last season, Mike Giddings will fill the newly created position of Director of Pro Scouting in 1976.

He will also help Doc Urich with the offensive line during training camp.

Giddings served as general manager and head coach of Hawaii of the World Football League in 1974 and 1975, and his team advanced to the semifinals of the WFL championships in 1974. As general manager, Giddings raised a million dollars to keep the team in Hawaii during the waning days of the league's existence.

Giddings, 42, previously served as linebacker coach for the San Francisco 49ers from 1968-1973, during which time the 49ers won three division titles.

He began coaching at the high school level in California, his teams winning a record 28 straight games in three years. After a year as head coach at Glendale Junior College, he joined John McKay's staff at USC in 1961 as defensive coordinator. In 1966 and 1967, Giddings was head coach at Utah.

At the University of California, Mike played football and baseball, and graduated with honors as a history major. He and his wife, Donna, have three children: Vicki, 21; Jacqui, 18; and Mike, 14.

# Charley Johnson

#### Quarterbacks

The Broncos may have lost Charley Johnson, quarterback, but they gained Charley Johnson, Coach.

After 15 National Football League seasons, Johnson announced his retirement at the conclusion of the 1975



season and was promptly hired by John Ralston as a coach and scout.

Johnson, 37, will instruct the quarterbacks in training camp and help direct the Bronco offense from the press box on game days. He will also scout collegiate games during the fall.

The native of Big Spring, Texas, joined the Broncos in 1972 and guided the club to the first two winning seasons in its history, 7-5-2 in 1973 and 7-6-1 in 1974.

He ranks 13th on the all-time list in passes attempted (3,942) and passes completed (1,737), 14th in yards (24,410) and 17th in touchdown passes (170).

Johnson was originally drafted out of New Mexico State by St. Louis in 1959 and played for the Cardinals from 1961 to 1969. He then played for Houston for the next two seasons before coming to the Broncos in a trade.

Charley has his doctorate in chemical engineering, and also works as an engineer-salesman for Crawford Enterprises in Houston.

He and his wife, Barbara, have a son, Craig, and a daughter, Jill.

## Allen Hurst

Trainer

Bronco trainer Allen Hurst enters his 14th season with the club this fall, already a 20-year veteran of his profession at the age of 35.

A native of Houston, Tex., Hurst took up training as a

freshman in high school and served as student trainer while attending Texas Christian University. While at TCU, he also was on the staff of the Houston Oilers, who played in the American Football League championship games in 1960, 1961 and 1962.

Hurst was graduated from TCU in 1963 with a degree in physical education and a minor in biology, and immediately joined the Bronco staff as head trainer.

During the off-season, Allen is involved as an instructor in training clinics for high school coaches in the Denver area.

Allen and his wife, Patsy, were married in 1963 and live in Littleton. They have two sons, Gregory, 5, and Justin, 3.

Hurst is assisted by Steve Antonopulos, 27, former trainer at Fort Hays (Kansas) State College.



## Larry Elliott

#### Equipment Manager

Responsible for handling the large amount of equipment needed by a professional football team is Larry Elliott, 39.

Larry began his career in athletics at the age of 13 when

his parents moved the family to Colorado. At St. Mary's High School in Colorado Springs, he won a total of 10 varsity letters in football, basketball and baseball. A number of scholarship offers in both football and baseball followed his graduation in 1955, but Larry opted for the Air Force.

During his four years in the service at such spots as Hawaii, Guam, The Philippines, Japan and Tripoli, athletics were not forgotten. While stationed at Tripoli's Wheelus Air Force Base he won All-European honors as a third baseman.

Following his discharge from the service, Elliott worked as an assistant manager of a finance company, bookkeeper and as assistant athletic equipment manager for the Air Force Academy. He was recommended for the Bronco position in 1965 by Air Force Academy equipment manager Artus Smith; a position he has held since.

Elliott and his wife, Margaret, who reside in Lakewood, were married in 1959 and have five children — Timothy, 16; Troy, 14; Thomas, 12; Terry, 9; and Tammie, 7.


Serving as assistant equipment manager is Ronnie Bill, 37, who has been on the staff since 1969.

### Individual Honors of 1975

Riley Odoms, TE — Pro Bowl; AP (All Pro); AP (All AFC); NEA (All Pro 2nd team).

Randy Gradishar, LB --- Pro Bowl.

- Jim Turner, K Hartman Memorial Award (Top Bronco Specialist); UPI (Honorable Mention All AFC).
- Liye Alzado, DE-DT Hartman Memorial Award (Top Bronco Defender); Finalist, NFLPA Man of the Year.
- Bobby Maples, C Hartman Memorial Award (Top Bronco Offensive Player).
- Bill Thompson, S UPI (Honorable mention, All AFC).
- Rick Upchurch, WR Pro Football Writers (All-Rookie Team); Football Digest (All-Rookie Team); UPI (All-Rookie Team), NFLPA (AFC Offensive Rookie of the Year).
- Louis Wright, CB UPI (All-Rookie Team).



## **Position-By-Position**

#### THE OFFENSE

Now that Otis Armstrong is healthy again, the main order of business is finding a replacement for retired quarterback Charley Johnson. Steve Ramsey finished strongly in 1975 and leads the group of candidates on that basis. Boasting a backfield of Armstrong and Jon Keyworth, the best tight end in football and four outstanding wide receivers, the Bronco offense figures to bounce back from an off year. However, to make the resurrection a reality, the offensive line must come back from a series of injuries which sidelined three starters during 1975.

#### QUARTERBACKS

The retirement of Charley Johnson makes this an area of prime concern for the Broncos in 1976, STEVE RAMSEY seemingly has the inside track, having started six games last year and having been a spot starter from time to time over the past four seasons. If he can pick up where he left off in Miami last December (19-27, 235 yards), Ramsey is the man. If not, veteran JOHN HUFNAGEL is waiting in the wings. The former Penn State All-American started one game and played in four others in his third year with the club. Second-year man MIKE FRANCKOWIAK will also get a look this year. Franckowiak was originally drafted as a quarterback, but spent last season playing on the special teams. Draftee CRAIG PENROSE (4) led the nation in passing at San Diego State last season, and could be a factor in the Broncos plans. Free agent NORRIS WEESE from Mississippi, a World Football League veteran, rounds out the field of candidates.

#### RUNNING BACKS

A healthy OTIS ARMSTRONG teamed with JON KEY-WORTH will give the Broncos an enviable 1-2 punch. Armstrong, who missed essentially 12 games last season with injuries, hopes to come back with a season similar to his 1,407 yards rushing in 1974. All indications are that he has fully recovered from the torn hamstring muscle which provided most of his - and the Broncos' - troubles last year. If anyone benefitted from Armstrong's injuries, it was probably Keyworth, who established himself as one of the league's emerging stars. The big fullback was forced to carry most of the offensive load, and responded to the challenge by leading the club in both rushing (725 yards) and receiving (42 catches). Floyd Little's retirement will give the team special concern over the depth here. Newlyacquired JIM KIICK, re-acquired BOBBY ANDERSON and veterans OLIVER ROSS and FRAN LYNCH will provide the support, with MIKE FRANCKOWIAK also a possibility. Rookies LONNIE PERRIN (5) and JAMES BETTERSON (8) could also work their way onto the squad.

#### RECEIVERS — TIGHT ENDS

The Broncos can't go wrong here — this is probably the team's greatest strength. With tight end RILEY ODOMS, Denver has the best in the business. 1975 was his third straight Pro Bowl season, as he caught 40 passes for 544 yards and three touchdowns. Backing him up is BOYD BROWN, a 17th round draft choice in 1974 who is another promising young performer. At wide receiver, the Broncos are blessed with four outstanding pass catchers. HAVEN MOSES and BILLY VAN HEUSEN are both coming into their ninth pro seasons threatened by a pair of second-year men, RICK UPCHURCH and JACK DOLBIN. Moses had 29 catches, Van Heusen 15, Dolbin 22 and Upchurch 18, but the two youngsters are expected to make bigger contributions this year. Upchurch also led the team in kickoff and punt returns as a rookie, and in his first professional game against Kansas City he had 284 yards rushing, receiving and on kick returns.

#### **OFFENSIVE LINE**

This group was the hardest hit by injury last season, as two broken legs and a knee surgery decimated the ranks. BOBBY MAPLES, who did not miss a down in 1975, was a notable exception. He was named the Broncos MVP on offense, and will be back in his 12th pro season to anchor the line. PAUL HOWARD is secure at one guard spot, while TOMMY LYONS will battle first round draft choice TOM GLASSIC for the other. Lyons missed the last four games of 1975 with a broken leg. At the tackles, CLAUDIE MINOR has started every game for the Broncos in his two years in the league, while MARV MONTGOMERY will move back into a starting role on the other side to offset the loss of Mike Current in the expansion draft. PHIL OLSEN provides solid backup support at both center and guard, while STAN ROGERS and CARL SCHAUKOWITCH had occasional starting roles in their rookie seasons. Draftee JIM CZIRR (9a) will get a look at center.

#### THE DEFENSE

Despite having just as many injury problems as the offense, this unit jelled in 1975. Only three players started all 14 games in 1975 — Lyle Alzado, Randy Gradishar and Billy Thompson — and there were 29 lineup changes. Nonetheless, the defense held six of the Broncos' last seven opponents to 17 or fewer points, and hopes to take up where it left off for 1976. For the second year in a row, Denver defenders gave up just 14 touchdown passes, but it will be a part of the pass defense which gets a major look in summer camp. The Broncos had only 27 sacks and 16 interceptions last year, and must improve both totals to be truly respected in 1976. Only one of the first six draftees was a defensive player, safety Kurt Knoff, indicating that the club is pretty well set except for the defensive backfield. Just like the offense, healthy players can only make this group better in 1976.

#### DEFENSIVE LINE

The Broncos can choose from a number of established performers in this area. LYLE ALZADO made the transition from end to tackle smoothly and led the down linemen in tackles, ranking third on the team. He was the only player in the group to start all 14 games. Honored by his teammates as the defensive MVP, Alzado figures to be a strong candidate for post-season honors in 1976. PAUL SMITH and BARNEY CHAVOUS are set at the ends, while JOHN GRANT and RUBIN CARTER will vie for the other tackle spot. Veteran ED SMITH and rookie CHARLIE SMITH, the No. 2 draft choice in 1975, both hope to bounce back from injuries which kept them sidelined for the entire season last year. PHIL OLSEN also got in some playing time as a defensive tackle in 1975. Draftees ART GILLIAM (10) and RANDY MOORE (12) will try to find themselves spots on the roster.

A solid nucleus of good young players helps to make this a strong group for the Broncos. Middle linebacker RANDY GRADISHAR, who concluded his second season by playing in the Pro Bowl, led the club in tackles while starting all 14 games. TOM JACKSON was second in tackles, playing both strongside and weakside linebacker. He figures to start at the weakside spot, while free agent JOE RIZZO has the inside track for the strongside position. Rizzo displaced RAY MAY, who was also troubled by injuries but figures to make a run at getting his starting role back. Also in the picture is BOB SWENSON, a free agent last year who came on to get a lot of playing time. Veteran JIM O'MALLEY played in all 14 games last season, and will see considerable action again this year. Five draftees will also come to camp with hopes of making the team: JIM LISKO (9b), GREG PITTMAN (11), LARRY EVANS (14), JOHN HUDDLE-STON (16) and RANDY COZENS (17).

#### **DEFENSIVE BACKS**

The play of veteran BILLY THOMPSON and rookie LOUIS WRIGHT helped the Bronco defenders limit opponents to just 14 touchdown passes in 1975. Thompson, one of the top strong safeties in the league, and Wright, a rising superstar at cornerback, are firmly entrenched as starters while the other two spots could be up for grabs. CALVIN JONES started eight games at corner but missed six with injuries. He had started 28 straight over the previous two years. JOHN ROWSER, who moved from cornerback to free safety last year when Wright came back from an early season injury, will face a strong test from draftee KURT KNOFF (2) and new addition RICK VOLK for that spot this year. Veterans EARLIE THOMAS and RANDY POLTL signed as free agents last season and stepped right in to help plug the holes caused by injuries. Draftee DON-NIE McGRAW (13) is projected as a cornerback after a college career as an offensive running back.

#### PLACEKICKERS

Veteran kicker JIM TURNER is coming off his best year as a Bronco. Turner hit 21 of 29 field goals and scored 86 points to lead the Broncos, in the process becoming the No. 5 all-time scorer in NFL history with 1,147 points. He also kicked a pair of 53-yard field goals to tie the club record, one of the kicks coming with no time left and providing Denver with a 16-15 win over Cleveland. Veteran MIKE FRANCKOWIAK and draftees LONNIE PERRIN (5) and WIL-BUR SUMMERS (15) will all get looks as kickoff men.

#### PUNTING

Although BILLY VAN HEUSEN had an off year, he still has a 42.2 lifetime average and will be the Bronco punter until someone beats him out. Van Heusen averaged 39.8 on 63 kicks last year, including a long punt of 64 yards at Oakland. Draftee WILBUR SUMMERS (15) may give the Bronco veteran a go of it. Summers averaged 42.0 in his career at Louisville, and holds seven school records as a punter. STEVE RAMSEY and BOBBY ANDERSON are available for backup duties.

## **Player Profiles**

### BOB ADAMS Tight End

Birthdate—August 15, 1946 Birthplace—San Francisco, Calif. Residence—San Francisco, Calif. How Acquired—Free Agent, 1975 College—Pacific Height—6-2 Weight—6-2 Year with Broncos—2nd Pro Year—7th

**PRO:** Will be battling with Boyd Brown for backup job behind All-Pro Riley Odoms. Was signed by Denver as free agent late in '75 season, and played in Bronco's final two games. Signed by Steelers as free agent in '69. Was Pittsburgh starter in '71 then missed entire '72 season with injuries and was traded to New England where he played in '73 and '74. Has 60 career catches for 717 yards.

**PERSONAL:** Native of Stockton, Calif. Played at San Mateo JC before transferring to University of Pacific where he was a Dean's List honor student and football team captain.

### LYLE ALZADO Defensive Tackle

Birthdate—April 3, 1949 Birthplace—Brooklyn, N.Y. Residence—Denver, Colo. How Acquired—Draft 4a, 1971 College—Yankton Height—6-3 Weight—260 Year with Broncos—6th

**PRO:** Definitely one of the premier defensive linemen in the game. Has played both end and tackle in Denver's front four with All-Pro quality performance. Combines tremendous strength with amazing quickness (4.75) to rank as one of the league's top pass rushers. A complete player, he showed great maturity last season, leading the team in both QB sacks and harassments, the second straight year he won those honors. The only member of the injury-riddled Denver front four to play in all 14 games in '75. A starter in his rookie season, Lyle has been a fixture ever since. Object of opponents double-team blocks virtually every week, he still led the front four in tackles with 91. Returned fumble 28 yards to sew up 1975 season opening win vs. Kansas City.

**PERSONAL:** First player in the NFL ever drafted from Yankton College. Led his team to 6th national ranking among small colleges and was MVP in Copper Bowl. Two-time All Tri-State Conference player as defensive end. Played in College All-Star game. Has degree in special education with interest in teaching handicapped children. Former Golden Gloves regional (Omaha) heavyweight champion. Once had 27 straight wins as amateur boxer. Active in civic work in Denver area with Boys Club, Leukemia Foundation, and with mentally retarded and handicapped children. 1975 Colorado chairman for Special Olympics. An NFL representative in United Way campaign. One of three finalists for NFLPA Man of the Year Award in 1976. Hobby is weight lifting and music. Has bench pressed 500 pounds and dead lifted 595. Married (Sharon), no children.









Alzado

Anderson Armstrong

Brown

Birthdate—October 11, 1947 Birthplace—Boulder, Colo. Residence—Denver, Colo. How Acquired—Claimed on Waivers from Washington,

BOB ANDERSON Running Back

1975 (Draft #1, 1970, by Broncos) College—Colorado Height—6-0 Weight—212 Year with Broncos—5th Pro Year—6th

**PRO:** After two essentially inactive years, Bobby hopes to regain the form that made him the Broncos top draft pick in 1970. He missed all of the 1974 season with an ankle injury and saw very limited action for three teams (Cowboys, Patriots, Redskins) in 1975. The Broncos then reclaimed Bobby on waivers from the Redskins last spring in hopes that he has fully recovered from the injury. Is the thirdranked Denver career rusher, with a top game of 106 yards against San Diego in 1971.

**PERSONAL:** Played quarterback for two years and halfback as a senior in college and was a near-unanimous All-America selection. Held 18 CU varsity records, including rushing for 254 yards in Liberty Bowl win over Alabama. Played quarterback in 1970 Hula Bowl and was named game's MVP.

			ONAL REC	ORD		
Year	1.10	No.	Yds.		Avg.	TD
1970 1971 1972 1973	94	83 139 72 19	368 533 319 61		4.4 3.8 4.4 3.2	4 3 1
Totals		313	1281		4.1	-9
		RE	CEIVING			
Year		No.	Yds.		Avg.	TD
1970 1971 1972 1973		9 37 23 15	140 353 215 153		15.6 9.5 9.3 10.2	0 1 1 0
Totals		84	861		10.3	2
		P	ASSING			
Year	Att.	Comp.	Int.	Yds.	Pct.	TD
1970 1971 1972 1973 Totals	7 3 3 3 16	4 1 2 	0 0 0 0	59 48 14 47 168	.571 .333 .333 .666	0010
Totals	10				.500	
Vara		KICKO		5		-
Year 1970 1971 1972		No. 21 8 1	Yds. 520 187 13		Avg. 24.8 23.4 13.0	0 0 0
Totals		30	720		24.0	0
			19 —			

	SCO	DRING		
Year	TD	PAT	FG	Total
1970	4	0	0	24
1971	4	0	0	24
1972	2	0	0	12
1973	1	0	0	6
	-		-	
Totals	11	0	0	66

#### OTIS ARMSTRONG Running Back Running Back Running Back Birthplace—Chicago, III. Residence—Denver, Colo. How Acquired—Draft #1, 1973 College—Purdue Height—5-101/2 Weight—196 Year with Broncos—4th

PRO: One of the great ball carriers in the NFL, Otis is coming off a year of frustration which saw him miss ten games due to injury after leading the entire NFL in rushing in '74. That year he became only the fifth player in NFL history to average more than 100 yards per game for the season. His 1,407 yards is the Denver single season record, and his 183 vs. a rugged Houston defense ranks as a Broncos single game high. After really only one full season of play, Otis is already second among Denver career rushers, and his 5.35 average per carry in '74 also set a new Denver season record. Was averaging 9.0 per carry in second game of '75 when he went out with bruised ribs. Tried to come back following week but lasted only one play. Started game four vs. Pittsburgh and suffered severe hamstring pull which kept him out rest of the year. 1974 honors included selection as NFL's MVP by Seagram's Seven Crowns of Sports, and the league's top back by Pro Football Weekly. He was also an all-NFL selection by PFWA, AP and Pro Quarterback. An all-AFC choice by The Sporting News and UPI, Otis was a near unanimous choice for the Pro Bowl and was named Denver's offensive MVP by his teammates. Great speed and ability to change directions at full speed make him "the greatest draw runner in the game," according to John Ralston. Tremendous leg strength (thighs measure larger than George Foreman's) and acceleration. Has developed into better than average receiver. Expected to be back at full speed for 1976.

**PERSONAL:** Finished collegiate career at Purdue holding every school rushing record and most important Big Ten marks. As a senior, carried ball 243 times for 1,361 yards and nine TD's. Career rushing total of 3,315 vs. major college opponents more than any active NCAA player. Finished 6th on NCAA all-time rushing list. Broke Big Ten 3-year rushing mark by Michigan's Billy Taylor and 4-year record by Wisconsin's Alan Ameche. Was first Big Ten player since 1945 to win league's total offense title without throwing a pass. Consensus All-American (AP, UPI, Coaches, Sporting News, NEA). Majored in physical education. Averaged 123.7 yards per game rushing in '72. Winner of Swede Nelson Award and the Chicago Tribune Silver Football Award. Top game in '72 was 233 yards vs. Northwestern. In final game of season, carried 32 times for 276 yards in mud vs. Indiana. Selected for both Coaches' All-American and College All-Star games.

	PROFESS	SIONAL RECORD	)	
		RUSHING		
	No.	Yds.	Avg.	
	26 263 31	90 1407 155	3.5 5.3 5.0	
ls	320	1652	5.2	

Year

1973 1974 1975

Total

TD

090

9



Carter	Chavous	Dolbin	Ell	is
	REC	EIVING		
Year	No.	Yds.	Avg.	TD
1973	2	43	21.5	1
1974	38	405	10.7	3
1975	1	10	10.0	0
Totals	41	458	11.2	4
Totais				
	KICKOF			TD
Year	No.	Yds.	Avg.	
1973	20	472	23.6	0   00
1974	16	386	24.1	0
1975	0	0		
Totals	36	858	23.8	0
Torais	sco	DRING		
v	TD	PAT	FG	Total
Year	10			6
1973	12	0	0	72
1974	12	0	Ö	0
1975				78
Totals	13	0	0	78
070200				

## BOYD BROWN Tight End

Birthdate—May 24, 1952 Birthplace—Crosby, Miss. Residence—Crosby, Miss. How Acquired—Draft #17, 1974 College—Alcorn A&M Height—6-4 Weight—230 Year with Broncos—3rd

**PRO:** His rapid development last season enabled Bronces to deal veteran Billy Masters to Kansas City. Has excellent size and speed, and has shown considerable potential as blocker as well as receiver. Played in relief of All-Pro Riley Odoms and was on all special teams. One of the rare NFL success stories from the draft, Boyd was Denver's last pick in 1974. Should continue to develop into fine NFL performer. Missed final two games of '75 with leg fracture, but is apparently fully recovered. Caught one pass for 14 yards last season.

**PERSONAL:** A three-year tight end letterman at Alcorn A&M. Played in three games as a frosh, then started every game his last three seasons. Second team All-SWAC as a senior.

	PROFESS	IONAL RECORD		
	R	ECEIVING		
Year	No.	Yds.	Avg.	TD
1974 1975	0 1	0 14	0 14.0	0
Totals	1	14	14.0	0
	KICK	OFF RETURNS		
Year	No.	Yds.	Avg.	TD
1974 1975	3 0	56 0	18.7 0	00
Totals	3	56	18.7	0

-21 -

## BART BUETOW Offensive Tackle

Birthdate-Nov. 28, 1950 Birthplace-Minneapolis, Minn. Residence-St. Paul, Minn. How Acquired-FA, 1976 College—Minnesota Height—6-5½ Weight—260 Year with Broncos-1st Pro Year-4th

PRO: Bart played the past two seasons with the Toronto Argonauts of the Canadian Football League after stints with the Vikings and the Giants in the NFL. He has the size and experience to provide solid support behind Marv Montgomery and Claudie Minor at the tackles.

## RUBIN CARTER **Defensive Tackle**

Birthdate-Dec. 12, 1952 Birthplace—Pompano Beach, Fla. Residence—Miami, Fla. How Acquired—Draft #5b, 1975 College-Miami (Fla.) Height-6-0 Weight-256 Year with Broncos-2nd

PRO: One of the real finds of the '75 draft. Overlooked by many because of comparative lack of height. Tremendous strength and quickness, Rubin played all four "down line" positions as a rookie and played them well. Participated in all 14 games, seven of them as a starter. Credited with 74 tackles and ranked second on team in fewest missed tackles. Also got two QB sacks. Will contend for a permanent spot in the starting front four in '76.

PERSONAL: A first team All-America selection after standout collegiate career (UPI & Kodak). Played in Coaches' All-America game at Lubbock and Hula Bowl where he was selected as defensive MVP, Built along lines of Houston's Curley Culp. Has 4.9 speed in the 40. Single.

# **Defensive End**

Birthdate-March 22, 1951 Birthplace-Aiken, S.C. Residence-Denver, Colo. BARNEY CHAVOUS Residence Denter, 040, 1973 How Acquired Draft #2, 1973 College—South Carolina State Height—6-3 Weight-252 Year with Broncos-4th

PRO: Started every game since being Denver's 2nd round draft choice in '73 until injuring a knee in third game of '75. Missed 5 games but came back strong as starter on the left side. Always tough against the run, Barney developed into fine pass rusher, getting four sacks and being credited with 16 QB harassments. Topped all Denver defenders with no missed tackles in the nine games he played. He won post-season honors his rookie season on the Pro Football Weekly All-Rookie team and was voted defensive rookie of the year by the Pittsburgh Courier after '73 season.

PERSONAL: 1972 Little All-America Team (AP & Coaches), All American by Football News, Kodak, Pittsburgh Courier and Courier Lineman of the Year, Participated in North-South Shrine Bowl, Senior Bowl and Coaches' All-American Games. Three-year starter at SCSC where Deacon Jones attended. Did a lot of off-season speaking in his home area, but has made Denver his permanent home. He and wife, Odessa, have one daughter, Shedric, 6.



Franckowiak

Gradishar

Haywood

JACK DOLBIN Wide Receiver

Birthdate—Oct. 12, 1948 Birthplace—Pottsville, Pa. Residence—Denver, Colo. How Acquired—FA, 1975 College—Wake Forest Height—5-10 Weight—180 Year with Broncos-2nd

Grant

PRO: One of the real finds of '75, Dolbin will press for a starting job in '76. Had impressive rookie season averaging 19.1 yards on 22 catches and scoring 3 touchdowns as a backup. Durable with great speed (4.5 in the 40), and showed the ability to make the tough catch. Teams with Rick Upchurch to give Denver pair of fine young receivers with blazing speed. Signed last year by Denver after im-pressive season with Chicago in WFL where he caught 54 passes. Was brought to Denver's attention by his Fire coach, Steve Tensi, former Bronco QB.

PERSONAL: Graduated from National College of Chiropractic at Lombard, Ill., in off-season. A star running back at Wake Forest, Jack played one year with the Pottstown (Pa.) Firebirds. Both his father and grandfather were Penn State track captains, with his grandfather being a co-holder of world's 100-dash record as a collegian.

	PROFESS	IONAL RECORD	)	
	RI	ECEIVING		
Year	No.	Yds.	Avg.	TD
1975	22	421	19.1	3
	5	CORING		
Year	TD	PAT	FG	Pts.
1975	4*	0	0	24

Recovered one tun

## CLARENCE ELLIS Safety-Cornerback

Birthdate-Feb. 11, 1950 Birthplace-Grand Rapids, Mich. Residence-Atlanta, Ga. How Acquired-Trade with Atlanta, 1975 College—Notre Dame Height—6-0 Weight-190 Year with Broncos-1st Pro Year-4th

PRO: Clarence spent 1975 on the injured reserve list after coming to the Broncos from Atlanta. A number one draft choice by the Falcons in 1972, Ellis injured his knee in the College All-Star camp in '72, but was in Atlanta's starting lineup by the second game of that season. He started every game since then at safety. Clarence is tabbed for duty at either corner or safety. Has eight career interceptions, and has reputation as deadly tackler.

PERSONAL: "I've never had a better defensive back," Notre Dame's Ara Parseghian once said of Ellis. A sociology major, he was twice named All-America.

MIKE FRANCKOWIAK Quarterback Birthdate—March 25, 1953 Birthplace—Grand Rapids, Mich. Residence—Grand Rapids, Mich. How Acquired—Draft #3a, 1975 College—Central Michigan Height—6-3 Weight—220 Year with Broncos—2nd

**PRO:** An exceptionally gifted athlete, Mike was drafted as a quarterback, but because of his size, running ability and the fact that squad sizes were reduced in '75, he made the team as a running back. Played in all 14 games, mostly on special teams. Is also better than average kicker and punter. Attended all quarterback meetings last year, and it's at that position he will compete this year.

**PERSONAL:** Has Business Administration degree from Central Michigan. Made team as a kicker but took over as starting QB junior and senior seasons. Played in East-West Shrine game as well as Coaches All-America game in Lubbock. College Division All-America selection and Academic All-American.

	PROFESS	IONAL RECOR	D	
		RUSHING		
Year	No.	Yds.	Avg.	TD
1975	1	1	1.0	0
BRIAN	GOODMAN	Residence-	Dec. 7, 1949 Los Angeles, C Los Angeles, C d—Free Agent	alif.

Guard

Residence—Los Angeles, Ca How Acquired—Free Agent, College—UCLA Height—6-2 Weight—250 Year with Broncos—1st Pro Year—3rd

**PRO:** Played two years for Houston Oilers after originally signing as free agent with Dallas. Started every game for Oilers in '74, but sat out last season. Signed by Denver late in '75 season but was not added to active roster. A hard worker with excellent speed, quickness and strength.

**PERSONAL:** Played final two years at UCLA after being All-Metro lineman at Los Angeles Valley College. Single.

RANDY GRADISHAR Linebacker Birthdate—March 3, 1952 Birthplace—Warren, Ohio Residence—Denver, Colo. How Acquired—Draft #1, 1974 College—Ohio State Height—6-3 Weight—233 Year with Broncos—3rd

**PRO:** Denver's first round draft pick in '74, Randy became first defensive player selected by the Broncos in first round since merger of NFL and AFL. A part-time starter in rookie season (4 games), Randy took over middle spot last year and his brilliant play earned him Pro Bowl recognition. Started every game last year and led team in tackles with 177. Also intercepted three passes, highlighted by 44-yard interception return for touchdown to ice victory over Green Bay. Kept John Ralston's record intact of first round draft choices playing in Pro Bowl their second year (Riley Odoms and Otis Armstrong). Described by Ohio State's Woody Hayes simply as "the best linebacker I ever coached at Ohio

-- 24 ----



State." Randy has all the tools to be an All-Pro linebacker for years to come. Will take over the defensive leadership role.

**PERSONAL:** Three-year starter at Ohio State, and named to every All-America collegiate team following senior season. Played on three Rose Bowl teams and in the Hula Bowl following senior season. Also played in Coaches' All-America Game and the Chicago All-Star game. Married (Janet) with no children. Leader in Fellowship of Christian Athletes activities. Works for Coors Brewery in off-season.

	PROFESS	IONAL RECORD	)	
	INT	ERCEPTIONS		
Year	No.	Yds.	Avg.	TD
1975	3	77	25.7	1
		Birthplace-		
		Decidence	Donvor Colo	

JOHN GRANT Defensive Tackle Birthplace—Boise, Idaho Residence—Denver, Colo. How Acquired—Draft #7b, 1973 College—Southern California Height—6-3 Weight—240 Year with Broncos—4th

**PRO:** A starter for the past two seasons, John takes advantage of outstanding quickness to overcome lack of brute strength. Set Denver single season record in '74 with ten tipped passes, and was credited with 7 last season. Recovered key fumble in '75 opening game win over Kansas City. Plans call for him to play at tackle in '76, although he could play any spot on the front four. Serves as Denver's alternate Player Representative.

**PERSONAL:** UPI All-Coast, Football News All-American (2nd team), Football Writers All-America, AP All-Coast, AP 2nd team All-America. Three-year starter at USC. Played some offensive tackle as USC soph, but was defensive end starter last two years in college. Teammate of Broncos Marv Montgomery. Majored in Business Administration. Excellent golfer and racquetball player. Married (Mineke).



Birthdate—Sept. 6, 1948 Birthplace—Jacksonville, Fla. Residence—Gainesville, Fla. How Acquired—FA, 1975 College—Bethune-Cookman Height—5-11 Weight—215 Year with Broncos—2nd

**PRO:** A refugee from the World Football League, Alfred signed with the Broncos late in the 1975 season and saw action in just two games as a special teams performer. He was a starter for two years with Jacksonville of the WFL, ranking among the top rushers in the league.

PAUL HOWARD Guard Birthdate—Sept. 12, 1950 Birthplace—San Jose, Calif. Residence—Redcing, Calif. How Acquired—Draft #3a, 1973 College—Brigham Young Height—6-3 Weight—260 Year with Broncos—4th

**PRO:** One of the strongest men in the offensive line, Howard is solidly entrenched at the right guard spot, taking over as a starter midway through his 2nd season. Very hard worker who wants to excel, has the strength and size to be one of NFL's fine offensive linemen. Excellent pass blocker. Started all 14 games last season.

**PERSONAL:** First team All-WAC pick, and played in the East-West Shrine Game and Senior Bowl following senior season. Also selected for both the Coaches' All-America and College All-Star games. Played defensive end for two years as a collegian and moved to offense his senior year. A weight lifting fan, he set records in Utah when he had a 395-pound bench press, 500 squat, 575 dead lift and overall total of 1,470. He and wife Kathy have a 3-year-old daughter, Nicole.

### JOHN HUFNAGEL Quarterback

Birthdate—Sept. 13, 1951 Birthplace—McKees Rocks, Pa. Residence—Denver, Colo. How Acquired—Draft #14, 1973 College—Penn State Height—6-1 Weight—194 Year with Broncos—3rd

**PRO:** Now in his fourth year with Denver, John spent entire rookie season on inactive list. He saw action in four games his soph season, and five last year, including one starting role. Has fine leadership qualities and intelligence to go with strong arm. Labeled by many scouts as not having a strong enough arm, John quickly dispelled those rumors by connecting on a 56-yard scoring bomb on his first throw as a pro vs. St. Louis in 1973 pre-season. 1975 stats shouldn't be considered seriously, as John was usually thrown into the game in waning minutes when strategy called for long desperation passes. He did connect with Rick Upchurch for 80-yard TD vs. Buffalo.

**PERSONAL:** Set nine Penn State records for game, season and career total offense. In senior season had 318 plays for 2,201 total yards and was responsible for 21 touchdowns. First team AP and Walter Camp All-America selection. Named ECAC Player of the Year for '72. Penn State co-captain as senior. Married (Penny).

		PROF	SSIONAL	RECORD			
			PASSIN	G			
Year	Att.	Comp.	Yards	Pct.	TD	Int.	LG
1974 1975	10 51	6 16	70 287	.600 .314	0 1	1 8	28 80T
Totals	61	22	357	.361	1	9	80T
			RUSHIN	G			
Year		No.	Y	ds.	Ave	g.	TD
1974 1975		2 18		22 47	11.0		0
Totals		10		69	6.9	5	ō
			00				



Jones

Keyworth Kiick

Lynch

TOM JACKSON Linebacker Birthdate—April 4, 1951 Birthplace—Cleveland, Ohio Residence—Denver, Colo. How Acquired—Draft #4, 1973 College—Louisville Height—5-11 Weight—220 Year with Broncos—4th

**PRO:** A player with great speed and mobility, Tom was second only to Randy Gradishar in total tackles last season with 119. Is perhaps one of NFL's top linebackers for pass coverage, as he has speed to go downfield with backs. Amazing quickness and reactions make Tom one of best biltzing linebackers in Broncos history. Started '75 season on strong side, but was moved back to take advantage of pass coverage talents and open field tackling ability. Should have best season in '76, and will team with Gradishar, Joe Rizzo, Bob Swenson and Ray May to give Denver its strong-est linebacking ever.

**PERSONAL:** The most publicized linebacker in the history of U. of Louisville, Tom was an All-Missouri Valley selection by coaches three straight years, and was named to Walter Camp All-America team. Credited with 268 tackles in three years, top individual game came as junior when he had 19 solo tackles and 11 assists vs. North Texas State. As a freshman, had 102- and 101-yard interception returns. Played in American Bowl and Blue-Gray game following senior season.

	PROFESS	IONAL RECOR	D	
	INT	ERCEPTIONS		
Year	No.	Yds.	Avg.	TD
1974	1	39	39.0	0
1975	2	0	0.0	0
Totals	3	39	13.0	0

CORNELIUS JOHNSON Guard Birthdate—June 12, 1943 Birthplace—Richmond, Va. Residence—Richmond, Va. How Acquired—FA, 1976 College—Virginia Height—6-2 Weight—255 Pro Year—5th Year with Broncos—1st

**PRO:** Corny is a seasoned player who will be battling for a spot on the roster. A veteran of four National Football League seasons, he played for current Bronco assistant Mike Giddings for two years with Hawaii of the World Football League.

**PERSONAL:** Has his degree in history and political science from Virginia.

CALVIN JONES Cornerback Birthdate—Jan. 26, 1951 Birthplace—San Francisco, Calif. Residence—Seattle, Wash. How Acquired—Draft #15, 1973 College—Washington Height—5-7 Weight—169 Year with Broncos—4th

**PRO:** No one in the Broncos camp worries any longer about Calvin's comparative lack of size, as he's become one of the "big play" men for the Denver defense. A surprise rookie starter after being drafted in the 15th round, Jones has been a fixture at the right corner ever since, although he missed six games last season with a strained knee. In his 36 pro games, Calvin has already intercepted 10 passes to tie for fifth in the Broncos career record book. With extraordinary jumping ability, Calvin is excellent pass coverage man and is expected to team with Louis Wright to give Denver excellent pair of corners. Can also serve as return specialist. An all-rookie selection by Pro Football Weekly, Calvin was named Pro Athlete of the Year for 1973 in the state of Washington.

**PERSONAL:** First team AP All-America, All Pacific-8 (AP-UPI) and played in both East-West Shrine Game and the Hula Bowl. Has been timed in 4.5 for the 40. Started every game for the Huskies his last three seasons, and led Washington in punt returns.


## JON KEYWORTH Running Back

Birthdate—Dec. 15, 1950 Birthplace—San Diego, Calif. Residence—Denver, Colo. How Acquired—Trade with Washington, 1974 College—Colorado Height—6-3 Weight—230 Year with Broncos—3rd

**PRO:** Slowed by early season leg problems, Jon came on for fine season in '75, leading the Broncos in rushing with 725 yards. In fact, in only two seasons, Jon ranks in the 8th spot on the list of Denver career rushers, and could easily move into the top three with any kind of a season in '76. Teams with Otis Armstrong to give Denver as good a pair of running backs as there is. Gives Broncos the "big back" they were without for so many years. Has scored 13 rushing touchdowns in two seasons. Top individual game came in '74 win at Oakland when he carried 15 times for 148 yards. A versatile athlete who played eight positions on Colorado grid team, Jon is fine receiver, leading Broncos last season with 42 catches. Good power runner, Jon complements Armstrong's darting style to give Broncos formidable running threat.

**PERSONAL:** A standout at Colorado who played QB, TE, WR, LB, S as well as both running back spots. Suffered broken leg as soph and lost starting fullback job to Bo Matthews (Chargers #1 draft choice). Works for local mort-gage company and sells insurance in off-season. Wife Kerry is airline hostess and the two do a lot of traveling. Was drafted by Washington in 6th round of '74 draft, and traded to Denver. Sings and plays guitar. Also active in benefit work for Cancer Society, the Asthma Center, Multiple Sclerosis and Muscular Dystrophy.

		IONAL RECORD	)	
Year	No.	Yds.	Avg.	TD
1974 1975	81 182	374 725	4.6 4.0	10 3
Totals	263	1099	4.2	13



423

00

0

SCORING

54

10

Δ

14

JIM KIICK Running Back

Totals

Totals

1974

1975

Birthdate—August 9, 1946 Birthplace—Paterson, N.J. Residence—Miami, Fla. How Acquired—FA, 1976 College—Wyoming Height—5-11 Weight—215 Pro Year—7th Year with Broncos—1st

7.8

0

60 24

84

**PRO:** Jim made his mark as a money player for the great Miami teams in the early 70's, and the Broncos hope that he still has some of that in him. Jim left the Dolphins in 1974 with Larry Csonka and Paul Warfield to join the World Football League. After the league folded in 1975, he eventually became a free agent and was signed by the Broncos. He gained more than 1,000 yards rushing and receiving in each of his first four seasons and has a six-year career total of 3,370 yards on the ground in the National Football League. He should figure in the plans somewhere for the Broncos.

**PERSONAL:** A three-year starter at Wyoming, Jim was an All-WAC selection three times. Played in the College All-Star game in 1968.

	PROFESS	SIONAL RECOR	D	
		RUSHING		
Year	No.	Yds.	Avg.	TD
1968	165	621	3.8	4
1969	180	575	3.2	496350
1970	191	658	3.4	6
1971	162	738	4.6	3
1972	137	521	3.8	5
1973	76	257	3.4	0
		3370	3.7	27
Totals	911	3370	3.7	41
		RECEIVING		
Year	No.	Yds.	Avg.	TD
1968	44	422	9.6	0
1969	29	443	15.3	1
1970	42	497	11.8	0
1971	40	338	8.5	0
1972	21	147	7.0	1
1973	27	208	7.7	0
Tatala	203	2055	10.1	2
Totals	205	2000	1911	
		- 29		

FRAN LYNCH **Running Back** 

Birthdate-Dec. 13, 1945 Birthplace-Bridgeport, Mass. Residence—Arvada, Colo. How Acquired—Draft #5a, 1967 College—Hofstra Height—6-1 Weight-205 Year with Broncos-10th

PRO: Fran has contributed greatly to the Broncos over the past decade. The oldest original member of the Broncos, Fran had his busiest season since 1969 last year, finishing as the Broncos third leading rusher with 218 yards and four touchdowns. Always having played in the shadow of Floyd Little, the dependable Lynch has been a relief performer for most of his career, and has been the leader of the special teams. Also an excellent receiver. Fran will be battling veterans Bob Anderson, Oliver Ross and Jim Kiick. along with several promising rookies, for a backup berth.

PERSONAL: A management major from Hofstra, Lynch set a school record as a junior when he rushed for 189 yards against Otterbein, scoring four times. Named to All-Middle Atlantic Conference team. Enjoys skiing, racquetball and basketball in the off-season. Married (Beth), with two children, Kevin, 6, and Scotty, 3.

		USHING		FESSIONAL	RECOR		RECEIV	ING	
Year	No.	Yds.	Avg.	TD	Year	No.	Yds.	Avg.	TD
1968 1969 1970 1971 1972	66 96 20 26 34	221 407 81 162 164	3.3 4.2 4.1 6.2 4.8	4 2 1 0 2	1968 1969 1970 1971 1972	49727	52 86 69 42 75	13.0 9.6 9.9 21.0 10.7	0001
1974 1975	3 57	2 218	7	0	1975	6	33	5.5	1
Totals	302	1251	4.1	12	Totals	35	357	10.2	2
			1	KICKOFF RE	TURNS				
Year			No.	1	ds.		Avg.		TD
1969 1970 1971 1973			1 1 0 1		0 1 19 14		0.0 1.0 0.0 14.0		00000
Totals			3	engin <del>s</del>	34		11.3		0
				SCORIN	G				
Year		TD		PAT	FG		S		Pts.
1968 1969 1971 1972 1975		4 2 1 2 4		0 0 0 0	00000		0 0 1 0		24 12 8 12 24
Totals		13		0	0		1		80

TOM LYONS Guard

Birthdate—Aug. 7, 1948 Birthplace—Atlanta, Ga. Residence—Denver, Colo. How Acquired—Draft #14, 1971 College—Georgia Height—6-2 Weight—230 Year with Broncos—6th

PRO: An exceptionally talented player who relies on quickness and intelligence to more than make up for his comparatively small size by offensive line standards. Started 49 straight games at guard before suffering broken leg in his hometown last year against Falcons. Has great techniques and was important cog in vastly improved offensive line. Will have to hold off challenge by Broncos first round draft choice, Tom Glassic.



Montgomery

Olsen

PERSONAL: "Doctor" Lyons is about to complete medical school at the University of Colorado where he has been a full-time student for the past several years, pulling off what has to be one of the toughest "doubles" in sport. A three-year starting center at Georgia, Tom was selected to Football News and Sporting Extra All-America teams. Has appeared as guest conductor with the Denver Symphony Orchestra. Married.

## **BOBBY MAPLES** Center

Birthdate-Dec. 28, 1942 Birthplace-Mt. Vernon, Tex. Residence-Houston, Tex. How Acquired—Trade with Pittsburgh, 1972 College-Baylor Height-6-3 Weight-250 Year with Broncos-5th Pro Year-12th

PRO: Coming off of one of his finest seasons which saw him voted Denver's offensive MVP by his teammates, Bobby will anchor a solid offensive line. Perhaps the finest long snapper in the business, Maples is a vastly underrated player. Put the ball in play on every offensive play from scrimmage in '75, and made every snap on every punt, field goal and PAT. In '74, he missed one offensive play, giving him a two-year record hard to match. Came to Denver in '72, took over starting job in '73 and has become a fixture. Originally a 4th round draft choice by Houston in '65 as a linebacker before going to Steelers on waivers. Played in '67 AFL title game and in '68 all-star game.

PERSONAL: All-Southwest Conference QB as a freshman. Switched to linebacker as a sophomore. SWC Sportsmanship Award in '64. Named to All-Baylor team of the '60s, Majored in physical education. Works for Houston real estate company in the off-season. An accomplished speaker and avid golfer, Bobby had minor surgery to correct wrist problem following '75 season. Married (Sue), and has three children, Sheila, 13, Shannon, 10, and Sheree, 5.

•	RAY MAY Linebacker	Birthdate—June 4, 1945 Birthplace—Los Angeles, Calif. Residence—Morrison, Colo. How Acquired—Trade with Baltimore, 1973 College—Southern Cal Height—6-1 Weight—230 Pro Year—10th Year with Broncos—4th	

PRO: After enjoying one of his best seasons in 1974, Ray missed six games due to injuries in 1975 and now must battle his way back into his starting role. Acquired for a pair of draft choices early in the '73 season, May took over as a starter and wasn't moved out until his injury. Credited with 36 tackles and one interception in eight games in '75, after racking up 113 tackles in 1974. Started Denver's "hand-holding" defensive huddle.

**PERSONAL:** A bachelor, Ray has been showered with national awards and praise for his adoption of five teenagers and for the creation of his boys' ranch which has now been moved to Colorado. Following the 1975 season, he began "Operation Off the Street," a halfway house in Denver for teenagers with family problems, Most notable among his awards were the Big Brother of Maryland Award from Gov. Marvin Mandel, the Humanitarian of the Year Award from the NFL Players' Association, and the 1975 Bart Starr Humanitarian Award. Also serves as Broncos Player Reprerentative. Played in 1967 Rose Bowl for Southern Cal against Purdue, concluding an excellent college career.

	PROFESS	IONAL RECORD	)	
	INT	ERCEPTIONS		
Year	No.	Yds.	Avg.	TD
1974 1975	2 1	40 0	20.0 0.0	00

CLAUDIE MINOR Offensive Tackle

Birthdate—April 21, 1951 Birthplace—Pomona, Calif. Residence—San Diego, Calif. How Acquired—Draft #3, 1974 College—San Diego State Height—6-4 Weight—282 Year with Broncos—3rd

**PRO:** Claudie has started every game in his two years with the Broncos. In 1976 he will switch to right tackle, with Marv Montgomery taking over at the left side. A highlyrated pass blocker, Minor has had his cducation against the best from his first day as a Bronco, and has successfully lived up to his reputation. His greatest assets are his outstanding speed for his size, excellent footwork and strength.

**PERSONAL:** Started every game at San Diego State after transferring from Mount San Antonio JC. Reputed to be the finest pass-blocker ever at San Diego State. Played defense in junior college. Played in the Coaches' All-America game at Lubbock, Texas. During the off-season, he is employed by the San Diego Community Hospital where he teaches a body and mind control class for addicts and convalescents. He gave a three-day clinic in San Diego consisting of a day of fishing, a day of hiking and a day of football techniques. Hobbies include fishing, chess, pool and wood sculpturing for furniture.

MARV MONTGOMERY Offensive Tackle Birthdate—Feb. 8, 1948 Birthplace—Torrance, Calif. Residence—Denver, Colo. How Acquired—Draft #1, 1971 College—Southern Cal Height—6-6 Weight—255 Year with Broncos—6th

**PRO:** One of the big hopes for the 1976 Broncos is that Marv has finally come all the way back from a broken leg suffered in 1973 and a cartilage operation in 1974. The first offensive lineman chosen by the Broncos in the first round of the common draft, Marv started the last seven games in 1975 and is ticketed to be the man at left tackle in 1976. He has exceptional speed for his size, lettering as a hurdler at Southern Cal in his college days.



**PERSONAL:** Twice named to the Pacific-8 first team and was first team All-America selection by the Sporting News in 1970. Played in the Senior Bowl. Attended Los Angeles Valley College for two years before transferring to SC. Continuing his schooling toward his Certified Public Accountant status in the off-season at Denver University.

# HAVEN MOSES Wide Receiver

Birthdate—July 27, 1946 Birthplace—Los Angeles, Calif. Residence—Denver, Colo. How Acquired—Trade with Buffalo, 1972 College—San Diego State Height—6-3 Weight—200 Year with Broncos— 5th Pro Year—9th

**PRO:** Perhaps the most consistent of the Broncos strong corps of receivers, Haven is heading into his fourth full season as a starter. He caught 29 passes for 505 yards and two touchdowns in 1975, giving him 17 touchdowns with the Broncos, which ties him with Riley Odoms for fourth on the Denver career list. He also is a co-holder of the club record for the most touchdown receptions in a single game, three versus Houston in 1973. He now has 252 career catches for 4,477 yards and 29 touchdowns. He was originally the No. 1 pick of the Buffalo Bills in 1968.

**PERSONAL:** Was unanimous Little All-America choice in 1967 at San Diego State and was also named to the Time and SNE All-America teams. Participated in the Shrine, East-West, Coaches' All-America and College All Star games as well as the Senior Bowl. Was a participant this past year in the Channel 6 auction and also was voted to the Hemophilia Board of Trustees. Works for Samsonite Corporation in the off-season as a marketing specialist. Haven and his wife, Joyce, have two children, Christopher Haven, 4, and Bryan Todd, 1.

	PROFESS	IONAL RECOR	D	
Year 1968-Buffalo	No.	Yds. 4 25	Avg. 0.8 8.3	<b>D</b>
1973 1974 1975	5 3 2 0	25 16 0	8.0 0.0	00
Totals	10	37	3.7	ī
	1	RECEIVING		
Year	No.	Yds.	Âvg.	TD
1968-Buffalo 1969-Buffalo 1970-Buffalo 1971-Buffalo 1972-Buffalo Denver 1973 1974 1975	42 39 23 3 15 28 34 29	633 752 726 470 60 224 518 559 505	15.0 19.2 18.6 20.4 24.0 15.8 18.5 16.4 17.4	252215822
Totals	252	4477	17.8	29
		- 33		

RILEY ODOMS Tight End

PHIL OLSEN

Center

Birthdate—March 1, 1950 Birthplace—Luling, Texas Residence—Stafford, Texas How Acquired—Draft #1, 1972 College—Houston Height—6-4 Weight—230 Year with Broncos—5th

**PRO:** "The best in the business" is the way the Broncos feel about their big tight end. Put in his third straight appearance in the Pro Bowl last January after a season in which he caught 40 passes for 544 yards. Although he ranked second in number caught, he led the club in yards and tied with Jack Dolbin with three touchdown catches. Led the team in receiving in 1973 and 1974, and is tied with Haven Moses for fourth on the Bronco career list with 17 touchdown receptions. He also has averaged nearly ten yards per carry on 19 rushes. He also scored a touchdown on a fumble recovery in 1975.

**PERSONAL:** All-American tight end at Houston and became John Ralston's first number one draft choice in 1972. Played in the Senior Bowl and the Astro-Blue Bonnet game. Played freshman basketball.

#### PROFESSIONAL RECORD

	REG	CEPTION	S			SCC	RING		
Year	No.	Yds.	Avg.	TD	Year	TD	PATs	FG	Pts.
1972	21	320	15.2	1	1972	1	00	0	6
1973	43	629	14.6	7	1973	7	0		42 36
1974	42	639	15.2	63	1974	6	0	0	
1975	40	544	13.6	3	1975	4	0	0	24
Totals	146	3132	15.0	17	Totals	18	0	0	108
				RUS	HING				
Year			No.		Yds.		Avg.		TD
1972			5		72	1	4.4		0
1973			5		53	1	0.6		0000
1974					25		6.3		0
1975			4 5		27		5.4		0
						-			0
Totals			19		177		9.3		0

Birthdate—April 26, 1948 Birthplace—Logan, Utah Residence—Fountain Valley, Calif. How Acquired—Trade with Los Angeles, 1975 College—Utah State Height—6-4 Weight—260 Year with Broncos—2nd Pro Year—6th

**PRO:** A versatile performer, Phil proved invaluable to the injury-riddled Broncos in 1975 with his ability to play both defensive tackle and center or guard on offense. Phil, the younger brother of perennial All-Pro Merlin Olsen of the Los Angeles Rams, was a first round pick by the New England Patriots in 1970. After missing his entire rookie year with a knee injury suffered in a College All-Star camp, Phil became a free agent and eventually joined the Rams. Denver acquired him in a trade for Otto Stowe prior to the 1975 season.

PERSONAL: Phil was an All-American defensive tackle at Utah State and played in the East-West and Hula Powi games. During the off-season, he directs an anti-vandal.sin program for the Rapid Transit District in Los Angeles and



also works with Lincoln Mortgage and Loan. He and his brothers put on football clinics for young men and women in Los Angeles, Hawaii and Utah. He and his wife, Connie, collect and refinish antique furniture and clocks.

## JIM O'MALLEY Linebacker

Birthdate—July 24, 1951 Birthplace—Youngstown, Ohio Residence—Denver, Colo. How Acquired—Draft #12, 1973 College—Notre Dame Height—6-1 Weight—230 Year with Broncos—4th

PRO: Jim faces an uphill battle to recover from a knee injury suffered last season if he is to make the club. Jim had 54 tackles as a part-time starter in 1974, and, if healthy, will back up Randy Gradishar in the middle.

**PERSONAL:** A 2-year starter at a middle linebacker post for Notre Dame. Was credited with 72 tackles as a junior and 122 for senior season. Had one interception in 1972.

RANDY POLTL Safety Birthdate—March 26, 1952 Birthplace—Long Beach, Calif. Residence—Van Nuys, Calif. How Acquired—FA, 1975 College—Stanford Height—6-3 Weight—190 Pro Year—3rd Year with Broncos—2nd

**PRO:** Randy came to the Broncos early in the 1975 season and provided immediate relief for the injury-plagued secondary. As a rookie with Minnesota in 1974, Randy intercepted a pass in the NFC championship game and recovered a fumble in the Super Bowl. He figures again for the club in a supporting role.

**PERSONAL:** Started every game for three years for Stanford and was an All-Coast selection his junior and senior seasons. Graduated in architecture. Hobbies are art and music.

STEVE RAMSEY Ouarterback Birthdate—April 22, 1948 Birthplace—Dallas, Texas Residence—Dallas, Texas How Acquired—Trade with New Orleans, 1971 College—North Texas State Height—6-2 Weight—205 Year with Broncos—6th Pro Year—7th

**PRO:** Steve, a part-time starter over the past five years, is the heir-apparent to the retired Charley Johnson. An accurate passer —he owns three of the top nine single game

passing percentage marks, including the top one of .833 versus Cleveland in 1975 — Steve has started 17 games for the Broncos in his career. However, some of his most notable victories have been in relief roles, and he appears to be ready to step in and take over the Broncos' offense. In 1975, he completed 55 per cent of his passes (128-233) for 1,562 yards and nine touchdowns, giving him 24 career TD passes. Was the Saints' 5th round draft choice in 1970 but only threw two pro passes before being traded to Denver.

**PERSONAL:** Was a three-time All Missouri Valley Conference selection at North Texas State and held NCAA career records with 491 completions, 7,076 yards and 69 TDs. Has a degree in Business Administration and is a custom home builder in Dallas during the off-season. Lists fishing and deer hunting as his hobbies. He and his wife, Cheryl, have two daughters.

	PROFES	PASSING	RECORE	,		
Year	Att.	Comp.	Int.	Yds.	Pct.	TD
1970-New Orleans 1971-Denver 1972 1973 1974 1975	2 178 137 27 74 233	0 84 65 10 41 128	0 13 9 2 7 14	0 1120 1050 194 580 1562	.000 .472 .474 .370 .554 .549	0 5 3 2 5 4
Totals	641	328 RUSHING	45	4506	.512	29
Year	No.	Yds	2	Avg		TD
1971 1972 1974 1975	3 5 5 6	15 		2.0 3.0 4.0 6.3		0200
Totals	19	57 SCORING		3.0	i	2
Year	TD	P	ATs	F	G	Pts.
1972	2	C		0		12

## JOE RIZZO Linebacker

Birthdate—Dec. 17, 1950 Birthplace—Astoria, New York Residence—Denver, Colo. How Acquired—FA, 1974 College—Merchant Marine Academy Height—6-1 Weight—220 Year with Broncos—3rd

**PRO:** Joe has made himself a spot on the Broncos squad, battling his way from a free agent playing on the special teams to a starting role in 1975. He ranked sixth on the team in tackles with 71, third among the linebackers. He played in all 14 games after seeing action in 11 the previous season. Originally drafted by Buffalo in 1973, Joe failed his physical due to knee surgery. He rehabilitated while on duty with the Merchant Marine and was signed as a free agent by the Broncos in 1974.

STAN ROGERS Offensive Tackle Birthdate—March 10, 1952 Birthplace—Peckville, N.Y. Residence—Pottstown, Pa. How Acquired—Draft #5a, 1975 College—Maryland Height—6-4 Weight—260 Year with Broncos—2nd

**PRO:** Stan saw action in all 14 games last year as a rookie, playing a key role on special teams and also providing some



relief at offensive tackle late in the season when injuries thinned the ranks. He will again provide backup help at the tackles and is being counted upon to make a contribution to the special teams.

**PERSONAL:** Stan was selected to the Coaches All-ACC team at Maryland, where he lettered three years, and also was honorable mention All American. A graduate of the school of business at Maryland, Stan is employed as a salesman for Pottstown Electric Company during the off-season.

## OLIVER ROSS Running Back

Birthdate—Sept. 18, 1949 Birthplace—Gainesville, Fla. Residence—Gainesville, Fla. How Acquired—Draft #16a, 1973 College—Alabama A&M Height—6-0 Weight—210 Year with Broncos—4th

**PRO:** Oliver was a late-round find in the 1973 draft and has shown occasional flashes of brilliance during his three years as a backup running back for the Broncos. He had 42 carries for 121 yards in 1975 while playing in all 14 games.

**PERSONAL:** A four-year starter for Alamaba A&M, he led the team in scoring, receiving and rushing as a freshman. Physical Education major.

		IONAL RECORI	)	
Year	No.	Yds.	Avg.	TD
1973 1974 1975	5 3 42	21 8 121	4.2 2.4 2.9	000
Totals	50	150	3.0	0

## JOHN ROWSER Safety

Birthdate—May 24, 1944 Birthplace—Gallion, Ala. Residence—Detroit, Mich. How Acquired—Trade with Pittsburgh, 1974 College—Michigan Height—6-1 Weight—6-1 Weight—190 Year with Broncos—3rd Pro Year—9th

**PRO:** John was a starter for the Broncos at both cornerback and safety in 1975, playing in 13 games. He tied for second in tackles among the defensive backs with 59, and also intercepted one pass to give him 22 for his career. Was a regular with the Steelers from 1970 through 1973, leading the team in interceptions in 1971.

**PERSONAL:** Three-year letterman as a two-way player for Michigan, second team All-Big 10 as a senior. He also lettered in track in the long jump. Physical Education major.

- 37 --

	PROFESS	IONAL RECORD		
	INT	ERCEPTIONS		
Year	No.	Yds.	LG	TD
1970	3	27	12	0
1971	4	94	70	1
1972	4	30	23	0
1973 Pittsburgh	6	131	71	1
1974 Denver	4	56	23	0
1975	1	2	2	0
Totals	22	340	71	2

CARL SCHAUKOWITCH Guard Birthdate—Feb. 14, 1951 Birthplace—Pittsburgh, Pa. Residence—Denver, Colo. How Acquired—FA, 1975 College—Penn State Height—6-2 Weight—242 Year with Broncos—2nd

**PRO:** Carl joined the Broncos as a free agent prior to the start of the 1975 season and contributed greatly to the special teams and as a backup offensive lineman. He played in 11 games for the Broncos before being sidelined with a broken ankle for the final three games. A teammate of Bronco John Hufnagel in college at Penn State, Carl played for Philadelphia in the World Football League in 1974.

**PERSONAL:** Carl graduated with a degree in mechanical engineering from Penn State and is currently working on his first invention and developing a few new products.

CHARLIE SMITH	Birthdate—Sept. 14, 1953 Birthplace—Wilmington, N.C. Residence—Wilmington, N.C. How Acquired—Draft #2, 1975
Defensive End	College—North Carolina Central Height—6-6 Weight—258 Year with Broncos—1st

**PRO:** Charlie spent the 1975 season on the injured reserve list after being the club's No. 2 choice in the collegiate draft. If he regains his health, he will figure in the Broncos plans.

**PERSONAL:** Mutual Black Radio All-American, Kodak All-American and all NAIA after lettering four years in college. Player of the year in the MEAC. Completing his degree in physical education and recreation and also helped coach his alma mater in spring practice this past year.

ED SMITH Defensive End Birthdate—Oct. 23, 1950 Birthplace—Nassau, Bahamas Residence—Nassau, Bahamas How Acquired—Draft #13a, 1973 College—Colorado College Height—6-5 Weight—241

Year with Broncos-3rd

**PRO:** After starting a number of games for the Broncos in 1974, Ed found himself on injured reserve for the entire season in 1975 with a neck injury. If he can come back from the injury, Ed figures in the plans for the Broncos with his great speed and quickness.

**PERSONAL:** Three-year starter and Kodak All-American at Colorado College. The first Bahamian to play in the NFL, Ed had never seen football until he came to Denver from Nassau as a high school junior.

- 38 -



Thomas

Tarver

Thompson

Turner

PAUL SMITH Defensive End Birthdate—Aug. 13, 1945 Birthplace—Ada, Oklahoma Residence—Denver, Colo. How Acquired—Draft #9, 1968 College—New Mexico Height—6-3 Weight—256 Year with Broncos—9th

**PRO:** Paul makes the move this season from defensive tackle to defensive end. After missing most of 1974 with a ruptured Achilles tendon, Paul came back to play in 13 games, and had 58 tackles, four sacks and 23 harassments. An All-Pro choice in 1972 and 1973, Paul led the Broncos in tackles, sacks and harassments in '73. With his amazing quickness, Paul should continue to play a major role in the development of the Broncos defense.

**PERSONAL:** Played defensive line positions at New Mexico and was the first sophomore at New Mexico to earn lineman of the year award.

BOB SWENSON Linebacker Birthdate—July 1, 1953 Birthplace—Stockton, Calif. Residence—Emeryville, Calif. How Acquired—FA, 1975 College—California Height—6-3 Weight—215 Year with Broncos—2nd

**PRO:** The Broncos expect big things from Bob, a free agent who signed with the club in 1975 and came on to be a part-time starter before the end of the season. He is expected to be in the thick of the battle for a starting spot in 1976.

**PERSONAL:** Played defensive end in college. Has a degree in marketing from Cal. Lists his hobbies as tennis, racquet-ball and rugby.

## JOHN TARVER Running Back

Birthdate—Jan. 1, 1949 Birthplace—Bakersfield, Calif. Residence—Turnersville, N.J. How Acquired—FA, 1976 College—Colorado Height—6-3 Weight—225 Pro Year—5th Year with Broncos—1st

**PRO:** Another veteran signed as a free agent, John must shake his injury jinx to become a factor for the Broncos. A graduate of Colorado, John played three years for the New England Patriots and a year for the Eagles before coming to Denver.

EARLIE THOMAS Cornerback

Birthdate—December 11, 1945 Birthplace—Denton, Texas Residence—Fort Collins, Colo. How Acquired—F.A., 1975 College—Colorado State Height—6-1 Weight—190 Year with Broncos—2nd Pro Year—7th

**PRO:** Earlie was acquired early in the 1975 season and was put right to work when Calvin Jones was injured. Earlie saw action in ten games for the Broncos, seven of them as a starter. He finished with 26 tackles and two interceptions for 66 yards for the year. Originally drafted 11th by the Jets in 1970.

**PERSONAL:** A three-year starter at Colorado State, Earlie played in the All American Bowl. Former Golden Gloves lightweight champion in Denver. Majored in entomology at CSU, and has completed his work for his master's degree.

BILL THOMPSON Safety Birthdate—October 10, 1946 Birthplace—Greenville, S.C. Residence—Denver, Colo. How Acquired—Draft #3, 1969 College—Maryland State Height—6-1 Weight—201 Year with Broncos—8th

PRO: One would have a tough time convincing anyone connected with the Broncos that there is a finer safety in the game than Billy Thompson. In 1975, Bill led the Broncos defensive backs in tackles with 77, and also had two interceptions which he returned 97 yards. He also had a fine 12.2 yard return average on 13 punt returns for 158 yards. He is the Broncos career leader for interception return average (25.81), punt returns (149), punt return yards (1,753) and punt return average (11.76). He also is tied for the lead in interception return yards (542) and is second in interceptions (21). He was one of three Broncos defenders to start all 14 games last season. He is sixth among active AFC players in punt return average and also ranks 16th in interceptions. As a rookie in 1969, he led the AFC in punt and kickoff returns, the only player in the history of the league to do so.

**PERSONAL:** Started every game for three years at Maryland State and was named all conference (CIAA) and All-American (NAIA) twice. Played one game as a running back in college and rushed for 109 yards and one TD. Employed by Van Schaack and Co. in the off-season.

			PROF	ESSIONAL	RECOR	D			
	PUNT R	ETURNS	5			KICKOFF	RETURN	IS	
Year	No.	Yds.	Avg.	TD	Year	No.	Yds.	Avg.	TD
1969	25	288	11.5	0	1969	18	513	28.5	
1970	23	229	10.0	0	1970	9	188	20.9	0
1971	29	274	9.4	0	1971	5	105	21.0	0
1972	3	84	28.0	0	1973	1	25	25.0	0
1973	30	366	12.2	0	1974	13	325	25.9	000000
1974	26	350	13.5	0	1975	0	0	7.0	0
975	13	158	12.2	0					_
					Totals	46	1156	25.3	0
Totals	149	1749	11.9	0		500	RING		
	INTERCE	PTION	s		Year	TD		FG	Tat
fear	No.	Yds.	Avg.	TD	1969	1	0	0	6
969	3	92	30.7	1	1973	2	õ		12
970	2	65	32.5	0	1974	ĩ	ŏ	000	6
971	5	83	16.6	Ö	1975	ò	Ő	ő	60
972	1	4	4.0	Õ	1115				_
1973	3	96	37.0	Ö	Totals	4	0	0	24
974	5	105	21.0	1	roidia			~	
1975	2	97	48.5	Ó					
Totals	21	542	25.8	3					



Upchurch

Van Heusen

Wright

JIM TURNER Kicker Birthdate—March 28, 1941 Birthplace—Martinez, Calif. Residence—Denver, Colo. How Acquired—Trade with Jets, 1971 College—Utah State Height—6-2 Weight—205 Year with Broncos—6th Pro Year—13th

Volk

**PRO:** Jim moved into fifth place on the NFL's all-time scoring list with his 86 points in 1975, giving him a total of 1,147 in his career. He also became the leading Bronco scorer in history with 450 points in his five Bronco seasons. Last year he kicked a pair of 53-yard field goals, one to beat Cleveland with no time left, which tied the club record for longest field goals. Jim hit 21 of 29 field goal attempts for a percentage of .724, which ranks second only to 1968 in his career (34-46, .739). His 34 field goals in 1968 is an NFL record which still stands, and his string of 221 consecutive PATs, broken during 1974, is the second longest in the NFL record books. Jim also is one of three kickers to kick more than 250 field goals (the others are George Blanda and Fred Cox). He once kicked six field goals for the Jets in a game against Buffalo. He came to the Broncos in a trade with the Jets, whom he had led in scoring for seven straight years. Kicked three field goals in Super Bowl III, providing the margin of victory for the Jets over Baltimore.

**PERSONAL:** Played quarterback for John Ralston at Utah State and played in the Gotham Bowl in 1962. He also played in the 1960 Sun Bowl. He received his B.S. degree from Utah State in 1963, and also attended graduate school at California State College. He was one of three Broncos to be invited to and attend a White House Prayer Breakfast with President and Mrs. Ford on Feb. 15, 1976. He served as the 1976 Jefferson County Cancer Crusade Chairman.

PROFESSIONAL RECORD

		SCORING		
Year	TD	PAT	FG	PTS
1964-Jets	0	33-33	13-27	72
1965-Jets	Ō	31-31	20.34	91
1966-Jets	õ	34-35	18-35	88
1967-Jets	0	36-39	17-32	88 87
1968-Jets	Ö	43-43	34-46	145
1969-Jets	Ö	33-33	32.47	129
1970-Jets	õ	28-28	19-35	85
1971-Denver	õ	18-18	25-38	93
1972	õ	37-37	20-29	97
1973	õ	40-40	22-33	106
1974	Õ	35-39	11-21	68
1975	õ	23-28	21-29	86
	_			
Totals	0	388-404	252-406	1147
		1.4.4		

-41-

RICK UPCHURCH Wide Receiver

Birthdate—May 20, 1952 Birthplace—Toledo, Ohio Residence—Minneapolis, Minn. How Acquired—Draft #4b, 1975 College—Minnesota Height—5-10 Weight—170 Year with Broncos—2nd

**PRO:** Chosen by the National Football League Players Association as the Rookie of the Year, Rick led the Broncos in both punt returns (27 for 312 yards) and kickoff returns (40 for 1,084 yards). In his first professional game, Rick rocketed for 284 yards in offense, scoring on an end-around and also on a 90-yard pass from Charley Johnson. Against Buffalo, Rick teamed up with John Hufnagel on an 80-yard scoring play and finished the season with 18 catches for 436 yards and a team-leading 24.2 average. Named to the Pro Football Writers, Football Digest and United Press All-Rookie teams.

**PERSONAL:** Played running back in college and led Minnesota in punt and kickoff returns as a senior. A radio-television major who continued his schooling in the off-season.

	PROFESS	SIONAL RECORD	D	
		RUSHING		
Year	No.	Yds.	Avg.	TD
1975	16	97	6.1	1
	,	ECEIVING		
Year	No.	Yds.	Avg.	TD
1975	18	436	24.2	2
	PU	NT RETURNS		
Year	No.	Yds.	Avg.	TD
1975	27	312	11.6	0
	кіск	OFF RETURNS		
Year	No.	Yds.	Avg.	TD
1975	40	1084	27.1	0

BILLY	Birthdate—Aug. 27, 1946 Birthplace—New Rochelle, N.Y. Residence—Denver, Colo.
VAN HEUSEN	How Acquired—Free Agent, 1968
Wide Receiver	College—Maryland Height—6-1
Punter	Weight—195 Year with Broncos—9th

**PRO:** One of the finest athletes on the squad, Billy continued to earn his pay as both a wide receiver and a punter. As a wide receiver, he caught 15 passes for 246 yards and one big touchdown, a 10-yarder with less than two minutes left to win the opener against Kansas City, 37-33. Holds the club career mark with a 20.54 average per catch. As a punter, Billy slipped somewhat in 1975, but still holds a fine 42.2 average in his eight years as the Broncos punter. He is in the club record book for most punts in a career (543), most punts in one game (12) and the longest punt in a game (78 yards). Billy can also hold for place kicks, completed his only pass attempt in each of the past two years, and is the fourth leading career punter among active AFC players. In the miscellaneous category, he also is the team leader for most knee operations in a career with seven.

**PERSONAL:** Earned three varsity letters at Maryland as halfback, quarterback, flanker and defensive back. Graduated with degree in marketing, with minor in public relations. Near scratch golfer, won Brian Piccolo Cancer Fund Tournament at Lake Geneva in 1971 and 1974 Quarterback Club title.

	PROFESS	IONAL RECOR	D	
		RUSHING		
Year	No.	Yds.	Avg.	TD
1968	1	6	6.0	0
	1	10	10.0	0
1971 1972	3	76	25.3	1
1973	4	34	8.5	0
1974	1	-1	-1.0	0
1975	2	26	13.0	0
Totals	12	151	12.5	1

	PAS	S RECEIVING		
Year	No.	Yds.	Avg.	TD
1968	19	353	18.6	3
1969	3	64	21.3	0
1970	16	382	23.9	2
1971	1	10	10.0	0
1972	4	59	14.8	0
1973	8	149	18.6	1
1974	16	421	26.3	4
1975	15	246	16.4	1
Totals	82	1684	20.5	11

	PUNT	ING		
Year	No.	Yds.	Avg.	
1968 1969 1970 1971 1972 1973 1974	88 25 87 76 60 69 75	3853 1021 3832 3176 2408 3114 3024	43.8 40.8 42.9 41.8 40.1 45.1 40.3	
1975	63	2510	39.8	
Totals	543	22938	42.2	

		SC	ORING			
Year		TD	PAT		FG	Total
1968		3	0		0	18
1970		3 2	0			12
1972		1	0		0	6
1973		1	0000			6
1974		4	0		0	14
1975		1	0		0	0
* . I.		12	0		0	72
Totals		14	v			
		P	ASSING			
Year	Att.	Comp.	Int.	Yds.	Pct.	TD
1970	1		0	0	.000	0
1971	i	0		0	.000 .000	0000
1973	1	0	0000	0	.000	0
1974	1	1	0	41 30	1.000	0
1975	1	1	0	30	1.000	_
Totals	5	2	0	71	.400	0
Totats						
		-	-43			

## RICK VOLK Safety

Birthdate—March 15, 1945 Birthplace—Toledo, Ohio Residence—Glen Arm, Md. How Acquired—Waivers, from Baltimore, 1976 College—Michigan Height—6-3 Weight—195 Year with Broncos—1st Pro Year—10th

**PRO:** Rick will bring added experience to the Broncos as he enters his tenth season in the National Football League. He has 31 career interceptions, including four a year for four straight seasons. An All-Pro selection three times, he made nine tackles in the 1970 AFC championship game for the Colts.

**PERSONAL:** An All Big 10 selection at Michigan, where he played on a Rose Bowl championship team. Selected to the Sporting News' All American team.

LOUIS WRIGHT Cornerback

Birthdate—January 31, 1953 Birthplace—Gilmer, Texas Residence—Bakersfield, Calif. How Acquired—Draft #1, 1975 College—San Jose State Height—6-2 Weight—195 Year with Broncos—2nd

**PRO:** After overcoming an early season ankle injury which forced him to miss the first three games, Louis lived up to all that had been said about him with his performance in the final 11 games. He finished the season with 59 tackles, tied for second among the defensive backs, and also had two interceptions in his rookie season. With outstanding speed (4.4 in the 40) and leaping ability, he has all the tools and figures to be a fixture in the secondary for years to come. Named to the UPI All-Rookie team.

**PERSONAL:** Physical Education major in college at San Jose State. Played in the Senior Bowl and the East-West Shrine game. Was NEA second team All-American and AP and UPI All-Coast. Participated in track at SJS, credited with a 9.7 100, 21.8 in the 220, 47.6 in the 440 and a 25-7 long jump mark.

Bid you kno	w
Bronco Sea	son Tickets
1960 — 2,675	1968 — 27,348
1961 — 5,775	1969 — 31,936
1962 — 5,042	1970 — 43,580
1963 — 7,624	1971 — 47,500
1964 — 8,002	1972 — 48,000
1965 — 22,905	1973 — 48,000
1966 — 18,898	1974 — 49,000
1967 — 24,650	1975 — 49,000 1976 — 62,215

-44-

#### (1)

**TOM GLASSIC,** G, 6-3<sup>1</sup>/<sub>2</sub>, 254, Virginia . . . Hometown: Warren, N.J. . . . DOB: April 17, 1954 . . . College Major: English . . . Four-year starter for Virginia . . . All Atlantic Coast Conference in 1974 and 1975 . . . Played in the Senior Bowl . . . Only the second offensive lineman taken by the Broncos in the first round of the common draft, the other being Marv Montgomery in 1971 . . . The scouting report on Glassic credits him with excellent technique and quickness as an outstanding pass protector and pulling guard . . . Clocked in 5.0 in the 40 . . . Dean's List student in college . . . A three-year letterman in both football and baseball in high school . . .

#### (2)

KURT KNOFF, DB, 6-2<sup>1</sup>/<sub>2</sub>, 188, Kansas... Hometown: East Grand Forks, Minn....DOB: April 6, 1954...College Major: Business Administration...A three-time All Big Eight selection, Kurt was a four-year starter for the Jayhawks...Despite missing the final three games of his senior season, he was named to the Sporting News All-America team and third team All-America by Associated Press...Selected for the Hula Bowl and the Japan Bowl in Tokyo...210 career tackles, including 63 in 1975, and seven interceptions...Also played baseball for the Jayhawks until last spring...As a sophomore, hit .325 and led the team in six offensive categories...Graduated from KU with a 3.5 GPA ... Was the high school athlete of the year in Minnesota as a senior and an all-state selection in both football and baseball ...

#### (4)

**CRAIG PENROSE,** QB, 6-2<sup>1</sup>/<sub>2</sub>, 208, San Diego State... Hometown: Woodland, Calif...DOB: Aug. 25, 1953... College Major: Sociology...After starting his college career at Colorado, transferred to San Diego State and was a twoyear regular...NCAA passing champion in 1975 with 2,660 yards and 15 TDs, and second in total offense... First team All America by Sporting News and Time Magazine...First team All-Coast by United Press International, second team All-Coast by Associated Press, honorable mention All America AP and UPI...Played in East-West Shrine Game, Blue-Grey Game, MVP of Senior Bowl...Played for current Bronco assistant coach Kay Dalton at Colorado...



Glassic

Penrose — 45 —

Knoff

Perrin

#### (5)

LONNIE PERRIN, RB, 6-1, 222, Illinois ... Hometown: Washington, D.C.... DOB: Feb. 3, 1952... College Major: Independent Planned Studies (Sociology) . . . Second team All Big 10 and honorable mention All America by Associated Press ... Rushed 171 times for 907 yards and six touchdowns, four in the final game of the season . . . Played in East-West Shrine Game ... In 1972 game with Indiana, rushed for 142 yards, passed for 94 and picked up 35 yards on receptions for 271 yards and was named to the AP National Backfield of the Week . . . Also kicked a 52-yard field goal that year to tie the school record . . . Could possibly be used as a kickoff man for the Broncos . . . Clocked in 4.6 in the 40...Illinois Coach Bob Blackman calls Lonnie "truly one of the most outstanding natural athletes I have ever coached." . . .

#### (8)

JAMES BETTERSON, RB, 5-11, 198, North Carolina ... Hometown: High Point, N.C. . . . DOB: Aug. 20, 1954 . . . College Major: Recreation Administration . . . Rushed for 1,903 yards in three years on 387 carries for 4.9 average . . . Rushed for 1,082 yards and was named to the All Atlantic Coast Conference team as a junior . . . Rushed for 106 yards against Ohio State and 103 versus Virginia as a senior before suffering a bruised thigh which kept him out of five games . . . Played in the American Bowl and the North-South Game ... Broncos had him rated as a third-round choice ... Clocked in 4.65 in the 40 ... Nickname is "Boom Boom" . . .

#### (9a)

JIM CZIRR, C, 6-3, 241, Michigan . . . Hometown: St. Joseph's, Mich..., DOB: Feb. 3, 1954 ... College Major: Business Administration ... All Big Ten center for Michigan's Orange Bowl team in 1975 ... Was recruited heavily by the Air Force Academy as a high school senior and had hoped to be drafted by the Broncos . . . Younger brother, George, who is deaf, was a walk-on player for Western Michigan who started as a defensive tackle and won a scholarship ... Pronounced 'SEAR' ...









Betterson

Czirr

-46-

Lisko

Gilliam

#### (9b)

JIM LISKO, LB, 6-2, 227, Arkansas State ... Hometown: Slovak, Ark. . . . DOB: Dec. 8, 1952 . . . College Major: Education . . . All Southland Conference as a defensive end, played in the American Bowl as an outside linebacker ... Blocked six punts as a senior ... Went to school as an offensive back, played linebacker for a year and in the defensive line for the previous two seasons ... Three sport star at Hazen High School, all district football for two years, hurdling champion in track, Golden Glove state heavyweight boxing champ for three years ... He and his wife Lanan have a four-year-old daughter . . .

#### (10)

ART GILLIAM, DE, 6-31/2, 231, Grambling ... Hometown: Shreveport, La... DOB: May 6, 1954... College Major: Education . . . Three-year starter as offensive guard, but Coach Eddie Robinson of Grambling claims that Gilliam's best chance in the NFL is as a defender . . . Started every game as a sophomore and junior at guard, and fifth game into his senior season started playing in the defensive line ... First team All-Conference selection and named to Pittsburgh Courier All-America team . . .

#### (11)

GREG PITTMAN, LB, 6-13/4, 225, Iowa State . . . Hometown: San Antonio, Fla.... DOB: Aug. 12, 1954... Was attending Tampa University when that school dropped football ... Starting linebacker for two years at Tampa and started every game for the Cyclones last fall ... Has exceptional speed for his size (4.7 in 40) and has bench pressed just under 400 pounds ... Younger brother is a senior running back at Carson-Newman . . .

#### (12)

RANDY MOORE, DT, 6-2, 241, Arizona State ... Hometown: Johnstown, Pa.... DOB: April 5, 1954... College Major: Elementary Education . . . First team All-Western Athletic Conference (Coaches, UPI), honorable mention All-American (AP) ... Had 104 unassisted tackles and 62 assists in his career including 39 and 23 as a senior . . . Chosen for the Coaches All-American Game ... From hometown of former Bronco defensive tackle Pete Duranko, a family friend of Moore's ...



Pittman

McGraw Moore

**Evans** 

-47-

#### (13)

**DONNIE McGRAW,** CB, 5-9<sup>1</sup>/<sub>2</sub>, 176, Houston... Hometown: Dallas, Tex... DOB: Feb. 24, 1953... College Major: Hotel and Restaurant Management... Started for three years as a fullback for the Cougars, but is projected as a corner for the Broncos... Rushed for 456 yards as a junior and 367 as a senior... In nation's top five rushers in 1974 with ^34 yards in five games until injured... His 91-yard touchdown run against Rice is a school record... Has run 9.4 in the 100 and 21.3 in the 220 in track competition... Distant cousin of Cleveland Browns star Greg Pruitt... Nickname is "Ouick Draw"...

#### (14)

LARRY EVANS, LB, 6-2, 217, Mississippi College... Hometown: Biloxi, Miss... DOB: July 11, 1953... All Gulf South Conference middle linebacker... Four-year starter for the Choctaws... Named most valuable defensive player for his team in 1973... Had 113 unassisted tackles, 41 assists, and 10 sacks in 1975, including 25 unassisted tackles and 8 assists versus Delta State...

#### (15)

WILBUR SUMMERS, KS, 6-4, 220, Louisville ... Hometown: Miami, Fla... DOB: Aug. 6, 1954... College Major: Recreation ... Holder of 14 school records for the Cardinals, including most field goals in a game (3 two times), longest field goal (52 yards), most field goals and PATs in a career, and highest punting average in a game, season and career ... Married with no children ...

#### (16)

**JOHN HUDDLESTON,** LB, 6-2<sup>1</sup>/<sub>2</sub>, 231, Utah... Hometown: Los Gatos, Calif....DOB: April 10, 1954...College Major: History...All-Western Athletic Conference choice as a junior and senior ... Selected for Coaches All-America Game...Played fullback as a freshman and started all three varsity seasons at linebacker...Father, Clarence (Hud) Huddleston played football and basketball at USC....

#### (17)

**RANDY COZENS,** LB, 6-4, 235, Pittsburgh.... Hometown: Phoenix, Ariz.... DOB: April 11, 1953... College Major: Art... Played one year of varsity football for the Panthers after transferring from Mesa Junior College in Phoenix... Clocked in 4.9 for the 40... Youngest of five children... Played football and wrestled in high school... Married...





Cozens

Summers

Huddleston

-48-

## Bepth Chart

(Tentative --- Veterans and Draft Choices)

#### OFFENSE

Wide Receiver — HAVEN MOSES, RICK UPCHURCH Left Tackle — MARV MONTGOMERY, BART BUETOW Left Guard — TOMMY LYONS, CARL SCHAUKOWITCH, Tom Glassic

Center - BOBBY MAPLES, PHIL OLSEN, Jim Czirr

Right Guard - PAUL HOWARD, BRIAN GOODMAN, COR-NELIUS JOHNSON

Right Tackle --- CLAUDIE MINOR, STAN ROGERS

Tight End - RILEY ODOMS, BOYD BROWN, BOB ADAMS

Wide Receiver - BILLY VAN HEUSEN, JACK DOLBIN

- Running Back OTIS ARMSTRONG, OLIVER ROSS, FRAN LYNCH, James Betterson
- Running Back JON KEYWORTH, JIM KIICK, BOBBY AN-DERSON, ALFRED HAYWOOD, JOHN TARVER, Lonnie Perrin
- Quarterback STEVE RAMSEY, JOHN HUFNAGEL, MIKE FRANCKOWIAK, Craig Penrose

#### DEFENSE

Left End - BARNEY CHAVOUS, Charlie Smith

Left Tackle - JOHN GRANT, RUBIN CARTER

Right Tackle --- LYLE ALZADO, Randy Moore

Right End - PAUL SMITH, ED SMITH, Art Gilliam

- Left Linebacker JOE RIZZO, BOB SWENSON, RAY MAY, Gregg Pittman, Randy Cozens
- Middle Linebacker --- RANDY GRADISHAR, JIM O'MALLEY, John Huddleston

Right Linebacker - TOM JACKSON, Larry Evans, Jim Lisko

Left Cornerback — LOUIS WRIGHT, CLARENCE ELLIS, Donnie McGraw

Right Cornerback --- CALVIN JONES, EARLIE THOMAS

Strong Safety - BILLY THOMPSON, RANDY POLTL

- Weak Safety --- JOHN ROWSER, RANDY POLTL, RICK VOLK, Kurt Knoff
- Kicking Specialist JIM TURNER, MIKE FRANCKOWIAK, Lonnie Perrin

Punter ---- BILLY VAN HEUSEN, Wilbur Summers

		4	
1			
		=	
п	п		
а			
п	=		
And and added on	-		
2			
	8		
2		a	
	-		
I			0
	_	4	
8			
	-		
	=		
2	2	4	
E		=	
		C	
8		5	
	-		
L.			
R.			
1			
B			
	-		
		-	
R.			
×			
ю		5	
S	9	•	
5	)	1	
2	2	1	
2	2	1	
-		-	
C		1	
0		1	
0			
P		1 00	
C		1	
P		2	
P			
P			III III IIIIIIIIIIIIIIIIIIIIIIIIIIIIII
P			III III IIIIIIIIIIIIIIIIIIIIIIIIIIIIII
P			IT IN THE IS IN THE IS
P			III III IIIIIIIIIIIIIIIIIIIIIIIIIIIIII
P			IL DO DO DO DO DO
P			IL DE DE DE DE DE DE
P			HI DOLD IN COLOR
P			1
P			1
P			1
P			1
P			1
P			1
P			1
P			1
P			1
P			1
P			
P			
P			
P			
P	D VC VC XX XI		
P			
P			
P			
P			
COLLEN NEVEL			
P		VEN UNOID	
COLLEN NEVEL		VEN UNOID	
COLOR REVIEW			
COLOR REVIEW			
COLOR REVIEW			

sme	Pos.	Height	Weight	NFL Exp.	Birthdate	Birthplace	College	Residence
lams, Bob	TE	6-2	225	00	8/15/45	San Francisco, Calif.	Pacific	San Francisco, Calif.
Izado, Lyle	DE	6.3	252	9	4/ 3/49	Brooklyn, N.Y.	Yankton, S.D.	Denver, Colo.
Inderson, Bob	RB	6-0	208	9	10/11/47	Boulder, Colo.	Colorado	Denver, Colo.
trmstrong, Otis	RB	2.10	196	3	11/15/50	Chicago, III.	Purdue	Denver, Colo.
Brown, Boyd	TE	64	216	3	5/24/52	Crosby, Miss.	Alcorn A&M	Crostly, Miss
Buetow, Bart	10	6-51/2	260	17	10/28/50	Minneapolis, Minn.	Minnesota	St. Paul, Minn.
arter, Rubin	DI	6-0	256	2	12/12/52	Ponpano Beach, Fla.	Miami	Ft. Lauderdale, Fla.
Chavous, Barney	DE	6-3	252	4	3/22/51	Aiken, S.C.	So. Carolina St.	Denver, Colo.
Jolbin, Jack	WR	5.10	180	2	10/12/48	Pottsville, Pa.	Wake Forest	Lombard, III.
Ellis, Clarence	S-08	6.0	190	4	2/11/50	Grand Rapids, Mich.	Notre Dame	Atlanta, Ga.
ranckowiak, Mike	RB	6.3	220	2	3/25/53	Grand Rapids, Mich.	Central Michigan	Grand Rapids, Mich.
Goodman, Brian	9	6.2	250	3	12/ 7/49	Los Angeles, Calif.	UCLA	Los Angeles, Calif.
Sradishar, Randy	LB	6.3	233	3	3/ 3/52	Warren, Ohio	Ohio St.	Denver, Colo.
Grant, John	DE	6.3	235	4	6/28/50	Boise, Idaho	So. California	Denver, Colo.
Haywood, Alfred	RB	11-5	215	2	9/6/48	Jacksonville, Fla.	Bethune-Cookman	Gainesville, Fla.
foward, Paul	9	6-3	260	4	9/12/50	San Jose, Calif.	Brigham Young	Redding, Calif.
Hufnagel, John	08	6-1	194	3	9/13/51	McKees Rocks, Pa.	Penn St.	Denver, Colo.
ackson, Tom	EB	511	220	4	4/ 4/51	Cleveland, Ohio	Louisville	Denver, Colo.
Iones, Calvin	CB	5.7	169	4	1/26/51	San Francisco, Calif.	Washington	Seattle, Wash.
Keyworth, Jon	RB	6.3	230	m	12/15/50	San Diego, Calif.	Colorado	Denver, Colo.
Kiick, Jim	RB	5-11	215	7	8/9/46	Lincoln Park, N.J.	Wyoming	Miami, Fla.
Lynch, Fran	RB	6-1	205	10	12/13/45	Bridgeport, Mass.	Hofstra	Arvada, Colo.
yons, Tom	9	6-2	230	9	8/ 7/48	Atlanta, Ga.	Georgia	Denver, Colo.
	-	1						

Notes, Rob         C         S         ZO         NA         Wanne, Tei, Towne, Calif, S         Byter         Byter <th>14 88 14 14</th> <th>13</th> <th>114</th> <th>14</th> <th>10</th>	14 88 14 14	13	114	14	10
Möpes, Föde Mos, Rey Mos,	iii.	Denver, Colo. Corpus Christi, Tex. Fountain Valley, Calif. Van Nuys, Calif. Dallas, Tex.	Glencove, N.Y. Pottstown, Pa. Gainsville, Fla. Detroit, Mich. Denver, Colo.	amas 	Denver, Colo. Denver, Colo. Holland, Ohio Denver, Colo. Gien Arm, Md. Bakersfield, Callf.
Maples, Bob May, Ray Minor, Claudie May, Ray         C         6.3         250         12         12/28/45           May, Ray Minor, Claudie Montgomery, Marv         T         6.4         230         9         4/21/51           Montgomery, Marv         T         6.4         230         9         7/21/45           Montgomery, Marv         T         6.4         230         9         7/21/45           Mosses, Haven         WR         6.2         230         4         7/24/51           O'Malley, Jim         LB         6.4         230         5         2/3/56           Otsens, Ritley         TE         6.4         230         5         2/2/45           Otsen, Phili         C/DT         6.4         230         5         2/2/45           Otsen, Phili         C/DT         6.4         230         5         2/2/45           Poilti, Rad         B         6.1         230         5         2/2/45           Regers, State         B         6.1         230         5         2/2/45           Regers, State         B         6.1         230         2         2/2/45           Regers, State         B         6.1         230         2	Baylor So. California San Diago St. So. California San Diego St.	Notre Dame Houston Utah State Stanford North Texas, St.	Mer. Mar. Acad. Maryland Alabama A&M Michigan Penn St.	Calorado College New Maxico California Calorado Colorado St.	Maryrand St. Utab St. Minnesota Maryland Michigan San Jose St.
Maples, Bob Way, Ray Minor, Claudie Montgomery, Marv         C         6-3         250         12           Montgomery, Marv         T         6-6         235         6           Montgomery, Marv         T         6-6         235         6           Montgomery, Marv         T         6-6         235         6           Montgomery, Marv         T         6-6         236         9           Montgomery, Marv         WR         6-2         208         9           Montgomery, Marv         WR         6-2         208         9           Montgomery, Marv         WR         6-1         230         6           Other, Riley         C/DT         6-4         230         6           Other, Riley         C/DT         6-4         230         7           Pattery, Steve         0         6-1         230         7           Roser, John         CR         6-1         230         7           Roser, John         CR         6-1         230         7           Schaukowitch, Card         G         6-1         230         7           Schaukowitch, Card         G         6-1         230         7	Mt. Vernon, Tex. Los Angeles, Calif. Pomona, Calif. Torrance, Calif. Los Angeles, Calif.	Youngstown, Ohio Corpus Christi, Tex. Logan, Utah Long Beach, Calif. Dallas, Tex.	Astoria, N.Y. Peckville, Pa. Galinsville, Fla. Galiton, Ala. McKees Rocks, Pa.	Nassau, Bahamas Roswell, N.M. Stockton, Calif. Bakersfield, Calif. Denton, Tex.	Greenville, S.C. Martinez, Calif. Toledo, Ohio New Rochelle, N.Y. Toledo, Ohio Gilmer, Tex.
Maples, Bob         C         6-3         250           May, Ray         T         6-4         230           Minor, Claudie         T         6-6         255           Montgomery, Marv         T         6-6         255           Monses, Haven         WR         6-2         230           Montgomery, Marv         TE         6-6         255           Monses, Haven         WR         6-2         230           Offwalley, Jim         LB         6-1         230           Olsen, Rhiev         QB         6-3         230           Olsen, Rhiev         QB         6-3         230           Politik, Paul         C/DT         6-4         230           Regers, Stant         LB         6-1         230           Resser, John         GB         6-3         237           Resser, John         GB         6-3         226           Resser, John         GB         6-3         227           Schaukowitch, Carl         G         6-3         227           Smith, Faul         DT         6-6         5-3         226           Smith, Faul         DT         6-3         227	12/28/42 6/ 4/45 4/21/51 2/ 8/48 7/27/46	7/24/51 3/ 1/50 4/26/48 3/26/52 4/22/48	12/17/50 3/10/52 9/18/49 4/24/44 2/14/51	10/23/50 8/13/45 7/ 1/53 1/1/49 12/11/45	10/10/46 3/28/41 5/20/52 8/22/46 3/15/45 1/31/53
Maples, Bob     C     63       May, Ray     LB     61       Montgomery, Marv     T     66       Montgomery, Marv     WR     62       Mosses, Haven     WR     63       Mosses, Haven     WR     65       Mosses, Haven     WR     65       Mosses, Haven     WR     65       Mosses, Haven     UB     64       Otoms, Riley     C/DT     64       Olsen, Philip     C/DT     64       Olsen, Philip     C/DT     64       Olsen, Philip     C/DT     64       Potti, Randy     QB     62       Rizzo, Joe     LB     61       Regers, State     CB     62       Smith, Ed     DF     65       Smith, Paul     DT     65       Tarver, John     FB     63       Turner, Jinn     K     65       Volk, Rick     S     61       Volk, Rick     CB     61       Volk, Rick     65     61  <	12 9 6 9	4 to to to to	3 4 10 2	9 9 9 9 4 M	80 m 61 65 65 65 65 65 65 65 65 65 65 65 65 65
Maples, Bob     C       May, Ray     LB       Minor, Claudie     T       Montgomery, Marv     WR       Moses, Haven     WR       O'Malley, Jim     LB       Ofsen, Phil     C/DT       Polisin, Riley     C/DT       Polsin, Phil     C/DT       Polsin, Steve     QB       Rizzo, Joe     LB       Simith, Ed     DE       Smith, Ed     DE       Smith, Ed     DE       Smith, Paul     DE       Tarver, John     CB       Tarver, John     RB       Tarver, John     CB       Volk, Rick     CB       Volk, Rick     CB       Volk, Rick     CB	250 230 280 255 208	230 230 260 190 210	220 256 210 190 237	241 256 220 227 190	200 205 1770 200 195 195
Maples, Bob May, Ray Minor, Claudie Montgomery, Marv Moses, Haven W Moses, Haven Otoms, Riley Otoms, Riley Otoms, Riley Otoms, Riley Otoms, Riley Otoms, Riley Otoms, Riley Otoms, Riley Rizzo, Joan Rizzo, Joan R	63 64 66 65 67	61 64 63 63 63	61 64 61 62 62	65 63 61 61	61 62 5-10 6-1 6-1
ESSES ODOFF FEFFOR NUMPE HESSES	WR + + IB C	LB TE C/DT S QB	6 CB # 1 EB	36988	S WR WR/P CB CB
71         25           78         25           78         25           75         25           75         33           75         53           75         53           75         53           75         53           75         53           75         54           75         53           75         54           75         54           75         54           75         54           75         54           75         54           75         54           75         54           75         54           75         54           75         54           75         54           75         54           75         54	Maples, Bob May, Ray Minor, Claudie Montgomery, Marv Moses, Haven	0'Malley, Jim Odoms, Riley Olsen, Phil Pottl, Randy Ramsey, Steve	Rizzo, Joe Rogers, Stan Ross, Oliver Rowser, John Schaukowitch, Carl	Smith, Ed Smith, Paul Swenson, Bob Tarver, John Thomas, Earlie	Thompson, Bill Turner, Jim Upchurch, Rich Van Heusen, Bill Volk, Rick Wright, Louis
	56 71 78 25 25	56 58 58 21 21 10	53 53 54 57 53	75 70 51 48	36 15 80 42 20

## 1976 Rookie Roster

					How	
Name	Pos.	Ht.	Wt.	Birthdate	Acq'd	College
Adams, Charlie	LB	6.4	230	10/23/53	FA/76	SMU
Baska, Richard (1)	MLB	6-3	225	2/19/52	FA/76	UCLA
Beaman, Bruce	CB/S	5-10	173	2/16/55	FA/76	Illinois
Benson, Kevin	LB	6.0	219	5/03/54	FA/76	Maryland
Betterson, James	RB	5-11	198	8/20/54	D8	North Carolina
Boothe, Richard	FB	6-3	222	5/17/54	FA/76	Northwestern
Bright, James (1)	DB	6-1	205	6/10/52	FA/76	UCLA
Burns, Samuel	SE/RB	6-2	185	1/28/53	FA/76	California
Cope, Jim (1)	LB	6-2	230	6/23/53	FA/76	Ohio State
Corey, Jay (1)	OT	6.5	260	4/06/50	FA/76	Santa Clara
Cox, Michael	G	6.2	250	3/31/54	FA/76	Humboldt St.
Cozens, Randy	DE	6-4	235	4/11/53	D17	Pittsburgh
Czirr, Jim	C	6-3	241	2/03/54	D9a	Michigan
Davis, Alvin (1)	G	6-3	245	12/02/51	FA/76	Boise St.
Doak, Mark (1)	OT/OG	6.4	263	7/03/51	FA/76	Nebraska
Dunafon, Mike	WR	6.0	211	4/06/54	FA/76	No. Colorado
Ellwood, Rick	WR	6-3	195	12/21/52	FA/76	San Diego St.
Evans, Larry	LB	6-2	217	7/11/53	D14	Mississippi Col.
Foley, Steve (1)	DB	6-2	188	11/11/53	D8/75	Tulane
Gilliam, Art	DE	6-4	231	5/06/54	D10	Grambling
Glassic, Tom	OG	6.4	254	4/17/54	D1	Virginia
Goodman, Harvey (	1) OG	6-4	260	9/16/52	FA/76	Colorado
Harris, Tommy	DB	6.2	190	6/22/54	FA/76	Arkansas
Haynes, George	DB	6-2	185	8/20/51	FA/76	Tulsa
Huddleston, John	LB	6.3	231	4/10/54	D16	Utah
Kelly, Vernie	DB	5-11	190	6/25/53	FA/76	Pacific
Knoff, Kurt	S	6.3	188	4/06/54	D2	Kansas
LaBoy, Clifford	DE	6.4	240	8/01/53	FA/76	Hawaii
Lee, Marion	WR	6-3	185	12/19/53	FA/76	L. Beach City Col.
Lisko, Jim	LB	6.2	225	12/08/52	D9b	Arkansas St.
Magee, James	LB	6-2	216	1/12/53	FA/76	Villanova
Manor, Brison (1)	OE	6-4	248	8/10/52	FA/76	Arkansas
McCarney, Dan (1)	OG	6-2	250	7/28/53	FA/76	Iowa
McGraw, Donnie	CB	5.10	176	2/25/53	D13	Houston
Moore, Randy	DT	6.2	241	4/05/54	D12	Arizona St.
Otto, Mike	LB	6-3	220	6/06/54	FA/76	Mesa J. C.
Pane, Chris	FS	5-11	180	5/19/53	FA/76	Chico St.
Penrose, Craig	QB	6-3	222	7/25/53	D4	San Diego St.
Perrin, Lonnie	RB	6-1	222		D5	Illinois
Pittman, Greg	LB	6.2	225	7/12/54	D11	Iowa St.
Rich, Randy	DB	5-10	181	12/28/53	FA/76	New Mexico
Sadler, Bill	RB	5-11	212	9/16/49	FA/76	Texas Christian
Schultz, John	WR	5-10	182	6/10/53	FA/76	Maryland
Seymour, Mark	TE	6-3	218		FA/76	Wyoming
Smith, Willie	DB	5-11	186		FA/76	Morris Brown
Stencel, Alex	S	6-2	210		FA/76	Arizona St.
Summers, Wilbur	KS	6-4	220	8/06/54	D15	Louisville
Weese, Norris (1)	QB	6-1	195		FA/76	Mississippi
Wingard, Walter	RB	5-10	190	11/10/52	FA/76	Dayton

# 1975 Official Statistics

#### PRE-SEASON (3-3) Results and Attendance

		iteoute und internation
L	20	BALTIMORE 23
L	21	at New Orleans 24
W	27	HOUSTON 21
W	13	at Chicago 0
L	10	at San Francisco 44
		ST. LOUIS 17

#### 1975 REGULAR SEASON (6-8)

#### **Results and Attendance**

W	37	KANSAS CITY 33
W	23	GREEN BAY 13
L	14	at Buffalo 38
L	9	at Pittsburgh 20
W	16	CLEVELAND 15
L	13	at Kansas City 26
L	17	OAKLAND 42
L	16	CINCINNATI 17
W	27	at San Diego 17
L	21	at Atlanta 35
W	13	SAN DIEGO 10 (OT)
L	10	at Oakland 17
W	25	PHILADELPHIA 10
L	13	at Miami 1443,064

#### TEAM STATISTICS Broncos

Opponents

	Broncos	opponents
TOTAL FIRST DOWNS	268	247
By Rushing	109	121
By Passing	137	104
By Penalty	22	22
Third-Down Efficiency	84/212	76/209
TOTAL NET YARDS	4534	4006
Total Offensive Plays	964	901
Avg. Gain per Play	4.7	4.4
Avg. Gain per Game	323.9	286.1
NET YARDS RUSHING	1993	1974
Total Rushing Plays	490	526
Avg. Gain per Rush	4.1	3.8
Avg. Gain Rushing per Game	142.4	141.0
NET YARDS PASSING	2541	2032
Lost Attempting to Pass	47/359	27/213
Gross Yards Passing	2900	2245
Attempts/Completions	427/210	348/181
Percent Completed	49.2	52.5
Had Intercepted	34	. 16
Avg. Net Passing per Game.	181.5	145.1
PUNTS/AVERAGE	63/39.8	76/42.1
PUNT RETURNS/AVERAGE	41/11.5	39/13.7
KICKOFF RETURNS/AVERAGE .	59/24.5	57/22.3
MISC. RETURNS/YARDS	4/68	1/6
INTERCEPTIONS/AVG. RET	16/18.3	34/13.1
PENALTIES/YARDS	92/785	88/779
FUMBLES/BALL LOST	28/14	37/16
TOTAL POINTS	254	307
Avg. Points per Game	18.1	21.9
Touchdowns	28	35
By Rushing	9	19
By Passing	15	14
By Returns	4	2
Field Goals	21/29	21/28
Conversions	23/28	34/35

- 52-

- 53 -

	1	2	3	4	01	Tota
BRONCOS	36	86	41	88	3	254
Opponents	54	81	88	84	0	307
	1	1.1.5	111	-		
		RUSH				
V	Att.		ds.	Avg.	LG	TD
Keyworth	182 125		725	4.0	34	3
Little	57		445 218	3.6 3.8	19 20	23
Armstrong	31		155	5.0	33	0
Ross	42		121	2.9	21	0
Upchurch	16		97	6.1	15	1
Dolbin	5		72	14.4	25	0
Hufnagel	8		47 38	5.9 6.3	13 17	0
Odoms	5		27	5.4	12	0
Van Heusen	2		26	13.0	24	Ő
Johnson	10		21	2.1	13	0
Franckowiak	1		1	1.0	1	0
BRONCOS TOTAL .	490		993	4.1	34	9
Opp. Total	526	19	974	3.8	65	19
	FIE	LD G	0416			
	1-1			30-39	40-49	50+
	-		70			
lurner	. 1-	1	7-9	8-10	3-6	2.3
Opponents Total	. 2.	2 ECEIV No. 42	8-9 ING Yds. 314	7.5	5 1	2-3 1-4 G TD .9 1
Keyworth Ddoms Moses Little Dolbin Jpchurch Jpchurch An Heusen Ross Lynch Brown Armstrong BRONCOS TOTAL	R	2 ECEIV No. 42 40 29 29 22 18 15 7 6 1 1 1 210	8-9 Yds. 314 544 505 308 421 436 246 69 33 14 10 2900	4-6 Avg 7.5 13.6 17.4 16.4 9.9 5.5 14.0 10.0 13.8	1-3	I-4           G         TD           99         1           13         3           2667         2           21         3           307         2           21         3           3007         2           28         1           00         0           9         1           4         0           00         0           007         15
Opponents Total         Keyworth         Odoms         Moses         ittle         Dolbin         Jpchurch         Kass         Jynch         Brown         Armstrong         BRONCOS TOTAL	R	2 ECEIV No. 42 40 29 22 18 15 7 6 1 1	8-9 Yds. 314 544 505 308 421 4366 69 33 14 10	4-6 Avg 7.5 13.6 19.1 24.2 16.4 9.5 5.5 14.0 10.0	1-3	<b>G TD</b> 9 1 13 3 16T 2 11 3 10T 2 18 1 100 0 9 1 4 0 0 0
Opponents Total         Ceyworth         Odoms         Moses         ittle         Dolbin         Jpchurch         Arn Heusen         Ross         Synch         Brown         Armstrong         BRONCOS TOTAL	R	2 ECEIV No. 42 40 29 29 22 18 15 7 6 1 1 210 181 ERCEP	8-9 <b>Yds</b> 314 544 505 308 421 436 246 69 314 10 2900 2245 <b>TIONS</b>	4-6 <b>Avg</b> 7.5 13.6 19.1 24.2 16.4 9.5 5.5 14.0 10.0 13.8 12.4	1-3	I-4           G         TD           99         1           13         3           2667         2           21         3           307         2           21         3           3007         2           28         1           00         0           9         1           4         0           00         0           007         15
Armstrong ARONCOS TOTAL ARONCOS TOTAL	R	2 ECEIV No. 42 40 29 29 22 18 15 7 6 1 1 210 181 ERCEP No.	8-9 <b>Yds</b> 314 544 505 308 421 436 69 33 14 10 2900 2245 <b>TIONS</b> <b>Yds</b> .	4-6 Avg 7.5 13.6 17.4 10.6 19.1 24.2 16.4 9.9 5.5 14.0 10.0 13.8 12.4 Avg	1-3 - L L 	I-4           G         TD           9         1           13         3           33         2           66T         2           11         3           300T         2           28         1           300T         2           9         1           4         0           00         0           00T         15           39         14           G         TD
Aceyworth	R	2 ECEIV No. 42 40 29 29 22 18 15 7 6 1 1 210 181 ERCEP No. 3	8-9 <b>Yds</b> 314 544 505 308 421 436 246 69 33 33 421 436 2900 2245 <b>TIONS</b> <b>Yds</b> . 77	4-6 <b>Avg</b> 7.5 13.6 17.4 10.6 19.1 24.2 16.4 9.5 5.5 14.0 10.0 13.8 12.4 <b>Avg</b> 25.7	1-3	I-4           G         TD           9         1           33         3           33         2           66T         2           11         3           300T         2           28         1           000T         2           99         14           000000         000000           0000000         15           99         14           0000000         000000           000000000         14           000000000000000000000000000000000000
Armstrong BRONCOS TOTAL	R	2 ECEIV No. 42 40 29 29 22 18 15 7 6 1 1 210 181 ERCEP No. 3 2	8-9 <b>Yds</b> 314 544 505 308 421 436 69 33 14 10 2900 2245 <b>TIONS</b> <b>Yds</b> . 77 97	4-6 Avg 7.5 13.6 17.4 10.1 124.2 16.4 9.9 5.5 14.0 10.0 13.8 12.4 <b>Avg</b> 25.7 48.5	1-3 - L - L 	1-4           G         TD           9         1           33         2           66         2           11         3           3007         2           28         1           0007         15           99         14           G         TD           4         1           99         0
Armstrong BRONCOS TOTAL Bradishar hompson Caradishar hompson homas	R	2 ECEIV No. 42 40 29 29 22 18 15 7 6 1 1 210 181 ERCEP No. 3 2	8-9 Yds. 314 544 505 308 421 436 246 69 33 14 10 2900 2245 TIONS Yds. 77 97 66	4-6 Avg 7.5 13.6 17.4 19.1 24.2 16.4 9.5 5.5 14.0 10.6 13.8 12.4 Avg 25.7 48.5 33.0	1-3 	I-4           G         TD           19         1           13         3           2667         2           21         3           307         2           28         1           09         1           400         0           007         15           99         14           G         TD           4         1           90         0           6         0
Aradishar Aradishar homeson Aradishar homeson homeso	R	2 ECEIV No. 42 40 29 29 22 18 15 7 6 1 1 210 181 ERCEP No. 3 2 2 2 2 2 2 2 2 2 2 2 3 2 2 2 2 2 2 2 2 2 2 2 2 2	8-9 <b>Yds</b> 314 544 505 308 421 436 69 33 14 10 2900 2245 <b>TIONS</b> <b>Yds</b> . 77 97	4-6 Avg 7.5 13.6 19.1 24.2 16.4 9.5 5.5 14.0 10.6 13.8 12.4 Avg 25.7 48.5 33.0	1-3 	1-4           G         TD           9         1           33         2           66         2           11         3           3007         2           28         1           0007         15           99         14           G         TD           4         1           99         0
Aradishar Aradishar Aradishar Arong Statistics Aradishar Arong Statistics Arong Arong Statistics Arong Arong Aron	R	2 ECEIV No. 42 40 29 22 18 15 7 6 1 1 210 181 ERCEP No. 3 2 2 2 1 8 15 7 6 1 1 2 1 2 1 2 1 2 2 2 2 2 2 2 2 2 2 2 2 2	8-9 <b>Yds</b> 314 544 505 308 421 436 69 33 421 436 69 33 10 2900 2245 <b>TIONS</b> <b>Yds</b> <b>77</b> 97 66 90 38	4-6 Avg 7.5 13.6 17.4 10.6 19.1 24.2 16.4 9.9 5.5 14.0 10.0 13.8 12.4 Avg 25.7 48.5 33.0 4.5 0.0 38.0	1-3	I-4           G         TD           9         1           33         32           366T         2           21         3           300T         2           28         1           300T         2           300T         2           300T         14           00         0           00T         15           39         14           G         TD           4         0           00T         15           39         14           G         0           00         0           00         0           00         0           00         0           00         0
Aradishar hompson homp	R	2 ECEIV No. 42 40 29 29 22 18 15 7 6 1 1 210 181 ERCEP No. 3 2 2 2 1 1 1 1 1 1 1 1 1 1 1 1 1	8-9 <b>Yds.</b> 314 544 505 308 421 436 69 33 14 10 2900 2245 <b>TIONS</b> <b>Yds.</b> 77 97 66 9 0 38 4	4-6 Avg 7.5 13.6 17.4 10.0 19.1 24.2 16.4 9.9 5.5 13.8 12.4 <b>Avg</b> 25.7 48.5 33.0 4.5 0.0 38.0 4.0	1-3	I-4           G         TD           9         1           33         2           66T         2           100         0           9         1           4         0           00T         15           9         14           G         TD           4         1           9         0           00T         15           9         14           0         0           00         0           00         0           00         0           00         0           00         0           00         0           00         0           00         0           00         0           00         0           00         0           00         0           00         0           00         0
Armstrong BRONCOS TOTAL Dign. Total	R	2 ECEIV No. 42 40 29 22 18 15 7 6 1 1 210 181 ERCEP No. 3 2 2 2 1 1 1 1 1 1 1 1 1 1 1 1 1	8-9 <b>Yds.</b> 314 544 505 308 421 436 246 69 333 14 10 2900 2245 <b>TIONS</b> <b>Yds.</b> 77 97 666 9 0 38 4 2	4-6 Avg 7.5 13.6 19.1 24.2 16.4 9.5 5.5 14.0 10.0 13.8 12.4 Avg 25.7 33.0 4.5 33.0 4.5 0.0 33.0 4.5 0.0 20 20 20 20 20 20 20 20 20 2	1-3 	I-4           G         TD           19         1           13         3           2667         2           201         3           202         1           3007         2           203         1           09         1           40         0           007         15           99         14           G         TD           49         0           06         0           90         0           00         0           00         0           00         0
Armstrong BRONCOS TOTAL Armstrong BRONCOS TOTAL Opp. Total	R	2 ECEIV No. 42 40 29 29 22 18 15 7 6 1 1 210 181 ERCEP No. 3 2 2 2 1 1 1 1 1 1 1 1 1 1 1 1 1	8-9 <b>Yds.</b> 314 544 505 308 421 436 69 33 14 10 2900 2245 <b>TIONS</b> <b>Yds.</b> 77 97 66 9 0 38 4	4-6 Avg 7.5 13.6 17.4 10.0 19.1 24.2 16.4 9.9 5.5 13.8 12.4 <b>Avg</b> 25.7 48.5 33.0 4.5 0.0 38.0 4.0	1-3 	I-4           G         TD           9         1           33         2           66T         2           100         0           9         1           4         0           00T         15           9         14           G         TD           4         1           9         0           00T         15           9         14           0         0           00         0           00         0           00         0           00         0           00         0           00         0           00         0           00         0           00         0           00         0           00         0           00         0           00         0           00         0
Armstrong BRONCOS TOTAL Armstrong BRONCOS TOTAL Opp. Total Compson Chompson Chomas Vright Cackson D'Malley Swenson Rowser Agay State Compson Chomas Chompson Chomas Chompson Chomas Chompson Chomas Chompson Chomas Chompson Chomas Chompson Chomas Chompson Chomas Chompson Chomas Chompson Chomas Chompson Chompson Chomas Chompson C	R	2 ECEIV No. 42 40 29 22 18 15 7 6 1 1 210 181 ERCEP No. 3 2 2 2 1 1 1 1 1 1 1 1 1 1 1 1 1	8-9 <b>Yds.</b> 314 544 505 308 421 436 246 69 333 14 10 2900 2245 <b>TIONS</b> <b>Yds.</b> 77 97 66 9 0 388 4 2 0	4-6 Avg 7.5 13.6 17.4 16.4 9.9 5.5 14.0 10.6 19.1 24.2 16.4 9.9 5.5 14.0 10.6 13.8 12.4 <b>Avg</b> 25.7 33.0 4.5 33.0 4.5 0.6 38.0 0.0 0.0 0.0 0.0 0.0 0.0 0.0	1-3 	I-4           G         TD           9         1           13         3           2667         2           21         3           32         2           11         3           267         2           21         3           33         2           21         3           33         2           21         3           307         2           9         1           300         0           00         0           00         0           00         0           00         0           00         0           00         0           00         0           00         0           00         0           00         0           00         0           00         0           00         0           00         0           00         0

#### PUNTING

	No.	Yds.	Avg.	LG	Blkd.
Van Heusen	63	2510	39.8	64	0
BRONCOS TOTAL	63	2510	39.8	64	0
Opp. Total	76	3200	42.1	60	0

KICKO	OFF R	ETURNS			
	No.	Yds.	Avg.	LG	TD
Upchurch	40	1084	27.1	58	0
Little	16	307	19.2	32	0
Ross	1	20	20.0	20	0
Severson	1	20	20.0	20	0
Maples	1	15	15.0	15	0
BRONCOS TOTAL	59	1446	24.5	58	0
Opp. Total	57	1273	22.3	39	0

PL	INT R	ETUR	NS			
	No.	FC	Yds.	Avg.	LB	TD
Upchurch	27	4	312	11.6	51	0
Thompson	13	1	158	12.2	24	0
Lynch	1	0	0	0.0	0	0
BRONCOS TOTAL	41	5	470	11.5	51	0
Opp. Total	39	4	534	13.7	64	0

SC	ORI	NG				
1	TDR	TDP	TDRt	FG	PAT	TP
Turner				21	23	86
Keyworth	3	1	6			24
Dolbin		3	1			24
Little	2	2				24
Lynch	3	1				24
Odoms		3	1			24
Upchurch	1	2				18
Moses		2				12
Van Heusen		1				6
Gradishar			1			6
Smith			1			6
BRONCOS TOTAL	9	15	4	21	23	254
Opp. Total	19	14	2	21	34	307
Turner: (23); (35, 39 (41); (22, 53); (38); (3 (40, 18); (47, 29); (39	22, 4	46); (	52, 32			

				P	ASSIN	IG						
	Att.	Comp	. Yds.	Pct.	Avg./ Att.		Pct TD		Pct. Int.		Lost Att.	Rating
Ramsey	233	128	1562	54.9	6.70	9	3.8	14	6.0	66T	23/187	63.4
Johnson	142	65	1021	45.8	7.19	5	3.5	12	8.5	90T	10/79	45.4
Hufnagel	51	16	287	31.4	5.62	1	2.0	8	15.7	80	13/84	18.8
Van Heusen	1	1	30	100.0	30.00	0	0.0	0	0.0	30	0/0	119.0
BRONC TOT	427	210	2900	49.2	6.79	15	3.5	34	8.0	90T	47/359	*
Opp. Total	348	181	2245	52.5	6.45	14	4.0	16	4.6	69	27/213	
*Upchu	rch 1	/9										

- 55 -

## **CINCINNATI BENGALS**

Sept. 12-1 P.M.-Riverfront Stadium

The Administration	
President—John Sawyer	
General Manager—Paul Brown	1968-
Head Coach—Bill Johnson	1969-
Public Relations—Al Heim Home Ph.: (513) 752-9116	1971-
Offices—200 Riverfront Stadium	1972-
Cincinnati, Ohio 45202 (513) 621-3550	1973-

Home Field—Riverfront Stadium (56,200)

	The Series (Series Tied, 4-4)	
68—	-Bengals, 24-10 (C) Broncos, 10-7 (D)	
69—	-Broncos, 30-23 (C) Broncos, 27-16 (D)	
71—	-Bengals, 25-10 (D)	
72—	-Bengals, 21-10 (C)	
73—	-Broncos, 28-10 (D)	

BELLENIS

1975-Bengals, 17-16 (D)

#### 1975 Leaders

Scorer: Green-40 PATs and 10 FGs for 70 pts.

Rusher: Clark-167 carries for 594 yds., 3.6 avg., and 4 TDs.

Passer: Anderson—228 of 377 for 3169 yds., 60.5%, 21 TDs, 11 Int.

Receiver: Curtis-47 catches for 934 yds., 19.9 avg., 7 TDs.

#### 1975 Results (11-3) 1976 Schedule Sept. 12-DENVER New Orleans ...... 0 21 Sept. 19-at Baltimore Sept. 26-GREEN BAY 27 \*New England ...... 10 Oct. 3-at Cleveland Oct. 10-TAMPA BAY 21 Oct. 17-at Pittsburgh Denver 16 17 Oct. 24-at Houston Oct. 31-CLEVELAND 23 Nov. 8-LOS ANGELES 23 Nov. 14-HOUSTON 31 Philadelphia ..... 0 Nov. 21-at Kansas City 14 Nov. 28-PITTSBURGH Dec. 6-at Oakland 246 340 Dec. 12-at New York Jets \*-Home Games

## NEW YORK JETS

Sept. 19-2 P.M.-Mile High Stadium

#### The Administration

President-Philip H. Iselin

General Manager-Al Ward

Head Coach-Lou Holtz

Public Relations—Frank Ramos Home Ph.: (212) 831-8919

Offices—595 Madison Ave. New York, N.Y. 10022 (212) 421-6600

Home Field—Shea Stadium (60,000)



(Jets Lead, 9-8-1) 1960-Jets, 28-24 (NY) Jets, 30-27 (D) 1961-ets. 35-28 (NY) Broncos, 27-10 (D) 1962-Broncos, 32-10 (NY) Jets, 46-27 (D) 1963-Tie, 35-35 (NY) Jets, 14-9 (D) 1964-Jets, 30-6 (NY) Broncos, 20-16 (D) 1965-Broncos, 16-13 (D) Jets, 45-10 (NY) 1966-Jets, 16-7 (D) 1967-Jets, 38-24 (D) Broncos, 33-24 (NY) 1968-Broncos, 21-13 (NY) 1969-Broncos, 21-19 (D) 1973-Broncos, 40-28 (NY)

1076 Cabadula

The Series

#### 1975 Leaders

Scorer: Leahy—27 of 30 PATs, 13 of 21 FGs for 66 pts.
 Rusher: Riggins—238 carries for 1005 yds., 4.2 avg., 8 TDs.
 Passer: Namath—157 of 326, 2286 yds., 48.2%, 15 TDs<sup>\*</sup> 28 Int.
 Receiver: Caster—47 catches for 820 yds., 17.4 avg., 4 TDs.

1975 Results (3-11)

1975 Results (3	-11)		1976 Schedule
14 Buffalo	42	Sept.	12-at Cleveland
30 Kansas City	24	Sept.	19-at Denver
36 *New England	7	Sept.	26—at Miami
21 Minnesota	29	1.	
0 *Miami	43	Oct.	3—at San Francisco
28 *Baltimore	45	Oct.	10—BUFFALO
23 *Buffalo	24	Oct.	18-at New England
7 Miami	27	Oct.	24—BALTIMORE
19 Baltimore	52	Oct.	31-at Buffalo
6 *St. Louis	37		
7 *Pittsburgh	20	Nov.	7—MIAMI
39 New England		Nov.	14—TAMPA BAY
16 San Diego	24	Nov.	21-NEW ENGLAND
21 *Dallas	31	Nov.	28-at Baltimore
258	433	Dec.	5-WASHINGTON
*—Home Games		Dec.	12-CINCINNATI

- 56 -

- 57 -

## **CLEVELAND BROWNS**

Sept. 26-2 P.M.-Mile High Stadium

#### The Administration

President-Arthur Modell

General Manager-Harold Sanerbrei

Head Coach—Forrest Gregg

Public Relations—Nate Wallack Home Ph.: (216) 464-1685

Offices—Municipal Stadium Cleveland, Ohio 44114 Phone: (216) 696-5555

Home Field—Municipal Stadium (79,282)

### The Series

(Browns Lead, 3-2) 1970—Browns, 27-13 (D) 1971—Broncos, 27-0 (C) 1972—Browns, 27-20 (D) 1974—Browns, 23-21 (C) 1975—Broncos, 16-15 (D)



#### 1975 Leaders

Scorer: Cockroft—17 of 23 FGs, 21 of 24 PATs for 72 pts. Rusher: Pruitt—217 carries for 1067 yds., 4.9 avg., 8 TDs. Passer: Phipps—162 of 313, 1749 yds., 51.8%, 4 TDs. 19 Int.

Receiver: Rucker-60 catches for 770 yds., 12.8 avg., 3 TDs.

#### 1975 Results (3-11)

17	Cincinnati	24
10	*Minnesota	42
6	*Pittsburgh	42
10	*Houston	40
15	Denver	16
7	*Washington	23
7	Baltimore	21
10	Detroit	21
17	Oakland	38
35	Cincinnati	23
17	*New Orleans	16
17	Pittsburgh	31
40	*Kansas City	14
10	Houston	21
218		372
	Home Games	

#### 1976 Schedule

Sept.	12—NEW YORK JETS
Sept.	19-at Pittsburgh
Sept.	26-at Denver
Oct.	3-CINCINNATI
Oct.	10—PITTSBURGH
Oct.	17—at Atlanta
Oct.	24—SAN DIEGO
Oct.	31-at Cincinnati
Nov.	7—at Houston
Nov.	14—PHILADELPHIA
Nov.	21—at Tampa Bay
Nov.	28-MIAMI
Dec.	5—HOUSTON
Dec.	12-at Kansas City

## SAN DIEGO CHARGERS

Oct. 3—2 P.M.—Mile High Stadium Nov. 14—1 P.M.—San Diego Stadium

#### The Administration

President—Eugene V. Klein Head Coach—Tommy Prothro Public Relations—Jerry Wynn Home Ph.: (714) 286-2338 Offices—9449 Friars Road San Diego, Calif. 92120 (714) 280-2111 Home Field—San Diego Stadium (53,222)



#### 1975 Leaders

Scorer: Wersching—12 FGs and 20 PATs for 56 pts.
Rusher: Young—138 carries for 577 yds., 4.2 avg., and 5 TDs.
Passer: Fouts—106 of 195 for 1396 yds., 54.4%, 2 TDs, 10 Int.

Receiver: Curran—45 for 619, 13.8 avg., 0 TDs.

#### 1975 Results (2-12)

0	*Pittsburgh	37
17	Houston	33
0	*Oakland	6
10	*Los Angeles (OT)	13
	*Kansas City	
0	Oakland	25
	N. Y. Giants	
19	*New England	33
17	*Denver	27
13	Minnesota	28
10	Denver (OT)	13
28	Kansas City	20
	*N. Y. Jets	
17	Cincinnati	47
189		345
*	Home Games	

#### The Series (Chargers Lead, 19-12-1)

(0	largers Leau, 19-12-1)
	-Chargers, 23-19 (D) Chargers 41-33 (LA)
1961-	-Chargers, 37-0 (SD) Chargers 19-16 (D)
	-Broncos, 30-21 (D) Broncos, 23-20 (SD)
1963-	-Broncos, 40-34 (D) Chargers, 58-20 (SD)
1964	-Chargers, 42-14 (SD) Chargers, 31-20 (D)
1965-	-Chargers, 34-31 (SD) Chargers, 35-21 (D)
1966-	-Chargers, 24-17 (SD) Broncos, 20-17 (D)
1967–	-Chargers, 33-21 (D) Chargers, 24-20 (SD)
1968-	-Chargers, 55-24 (SD) Chargers, 47-23 (D)
1969-	-Broncos, 13-0 (D) Chargers, 45-24 (SD)
1970-	-Chargers, 24-21 (SD) Tie, 17-17 (D)
1971-	-Broncos, 20-16 (D) Chargers, 45-17 (SD)
1972-	-Chargers, 37-14 (SD) Broncos, 38-13 (D)
1973-	-Broncos, 30-19 (D) Broncos, 42-28 (SD)
1974-	-Broncos, 27-7 (D) Chargers, 17-0 (SD)
1975-	-Broncos, 27-17 (SD) Broncos, 13-10 (D)

#### 1976 Schedule

Sept.	12—at KansasCity
Sept.	19—at Tampa Bay
Sept.	26-ST. LOUIS
Oct.	3-at Denver
Oct.	10—OAKLAND
Oct.	17—HOUSTON
Oct.	24-at Cleveland
Oct.	31-at Pittsburgh
Nov.	7—BALTIMORE
Nov.	14—DENVER
Nov.	21-at Buffalo
Nov.	28—KANSAS CITY
Dec.	5-SAN FRANCISCO
Dec.	12-at Oakland

- 59 -

## HOUSTON OILERS

Oct. 10—1 P.M.—Astrodome

#### The Administration President-K. S. "Bud" Adams

General Manager-O. A. Phillips

Head Coach-O. A. Phillips

Public Relations-Jim McLemore

Publicity-Jack Cherry

Offices-6910 Fannin Houston, Tex. 77025 Phone: (713) 797-9111

Home Field-Astrodome (50,000)



The Series (Oilers Lead, 15-7-1) 1960-Oilers, 45-25 (D) Oilers, 20-10 (H) 1961-Oilers, 55-14 (D) Oilers, 45-14 (H) 1962-Broncos, 20-10 (D) Oilers, 34-17 (H) 1963-Oilers, 20-14 (H) Oilers, 33-24 (D) 1964-Oilers, 38-17 (D) Oilers, 34-15 (H) 1965-Broncos, 28-17 (D) Broncos, 31-21 (H) 1966-Oilers, 45-7 (H) Broncos, 40-38 (D) 1967-Oilers, 10-6 (H) Oilers, 20-18 (D) 1968-Oilers, 38-17 (H) 1969-Oilers, 24-21 (H) Tie, 20-20 (D) 1970-Oilers, 31-21 (H) 1972-Broncos, 30-17 (D) 1973-Broncos, 48-20 (H) 1974-Broncos, 37-14 (D)

#### 1975 Leaders

Scorer: Butler-18 of 30 FGs, 31 of 34 PATs for 85 pts. Rusher: Coleman-175 carries for 790 yds., 4.5 avg. and 5 TDs. Passer: Pastorini-163 of 342 for 2053 yds., 47.7%, 14 TDs. and 16 Int.

Receiver: Burrough-53 for 1063 yds., 20.1 avg., and 8 TDs.

#### 1975 Results (10-4)

1976 Schedule

-	no noouno (ao .)	abre concutio
7	New England 10	Sept. 12—TAMPA BAY
33	*San Diego 17	Sept. 19-at Buffalo
19	*Cincinnati 21	Sept. 26-OAKLAND
40	Cleveland	Oct. 3-at New Orleans
13	*Washington 10	Oct. 10-DENVER
24	*Detroit	Oct. 17-at San Diego
17	Kansas City 13	Oct. 24—CINCINNATI
17	Pittsburgh	Nov. 1-at Baltimore
20	*Miami 19	Nov. 7-CLEVELAND
9	*Pittsburgh	Nov. 14-at Cincinnati
19	Cincinnati	Nov. 21-at Pittsburgh
27	San Francisco 13	Nov. 28-ATLANTA
27	Oakland	Dec. 5-at Cleveland
21	*Cleveland 10	Dec. 11-PITTSBURGH
293	226	
*	Home Games	

## OAKLAND RAIDERS Oct. 17-2 P.M.-Mile High Stadium

Oct. 31-6 P.M.-Oakland-Alameda Co. Stadium

#### The Series (Oakland Leads 24-6-2) 1960-Broncos, 31-14 (D) Raiders, 48-10 (0) 1961-Raiders, 33-19 (0) Broncos, 27-24 (D) 1962-Broncos, 44-7 (D) Broncos, 23-6 (0) 1963-Raiders, 26-10 (D) Raiders, 35-31 (0) 1964-Raiders, 40-7 (0) Tie, 20-20 (D) 1965-Raiders, 28-20 (D) Raiders, 24-13 (0) 1966-Raiders, 17-3 (D) Raiders, 28-10 (0) 1967-Raiders, 51-0 (0) Raiders, 21-17 (D) 1968-Raiders, 43-7 (D) Raiders, 33-27 (0) 1969-Raiders, 24-14 (D) Raiders, 41-10 (0) 1970-Raiders, 35-23 (0) Raiders, 24-19 (D) 1971-Raiders, 27-16 (D) Raiders, 21-13 (0) 1972-Broncos, 30-23 (0) Raiders, 37-20 (D)

#### The Administration

Managing General Partner-Al Davis Head Coach-John Madden Public Relations-Tom Grimes Home Ph.: (415) 522-0429 Offices-7811 Oakport St. Oakland, Calif. 94621 (415) 562-5900 Home Field-Oakland-Alameda County Coliseum (54,041)



1973-Tie, 23-23 (D) Raiders, 21-17 (0) 1974-Raiders, 28-17 (D) Broncos, 20-17 (D) 1975-Raiders, 42-17 (D) Raiders, 17-10 (0)

#### 1975 Leaders

Scorer: Banaszak-16 TDs, 96 pts. Rusher: Banaszak-187 carries for 672 yds., 3.6 avg. and 16 TDs. Passer: Stabler-171 of 293, 2296 yds., 58.4%, 16 TDs and 24 Int.

Receiver: Branch-51 for 893 yds., 17.5 avg. and 9 TDs.

1075 Deculto (11 2)

1975 Results (11	-3)
31 Miami	21
31 Baltimore	20
6 San Diego	
10 Kansas City	42
10 Cincinnati	14
25 *San Diego	0
42 Denver	17
48 *New Orleans	10
38 *Cleveland	
26 Washington (OT)	23
37 *Atlanta (OT)	34
17 *Denver	10
	27
28 *Kansas City	20
375	255
AFC PLAYOFF	
*Oakland 31, Cincinnati AFC CHAMPIONSHIP	
Pittsburgh 16, Oakland *—Home Games	10

#### 1976 Schedule

12—PITTSBURGH
20-at Kansas City
26-at Houston
3-at New England
10—at San Diego
17—at Denver
24—GREEN BAY
31—DENVER
7—at Chicago
14-KANSAS CITY
21—at Philadelphia
28-TAMPA BAY
6-CINCINNATI
12-SAN DIEGO

- 60 -

-61-

## **KANSAS CITY CHIEFS**

Oct. 24-1 P.M.-Arrowhead Stadium Dec. 5-2 P.M.-Mile High Stadium

#### The Administration

President-Lamar Hunt

General Manager-Jack W. Steadman

Head Coach-Paul Wiggin

Publicity Director-**Bob** Sprenger Home Ph. (816) 942-8199

Offices-5605 E. 63rd Trafficway Kansas City, Mo. 64130 Phone: (816) 924-9300

Home Field-Arrowhead Stadium (78,000)



-----

The Series (Chiefs Lead, 27-5) 1960-Texans, 17-14 (Denver) Texans, 34-7 (Dallas) 1961-Texans, 19-12 (Denver) Texans, 49-21 (Dallas) 1962—Texans, 24-3 (Denver) Texans, 17-10 (Dallas) 1963—Chiefs, 59-7 (D) Chiefs, 52-21 (KC) 1964-Broncos, 33-27 (D) Chiefs, 49-39 (KC) 1965-Chiefs, 31-23 (D) Chiefs, 45-35 (KC) 1966-Chiefs, 37-10 (KC) Chiefs, 56-10 (D) 1967-Chiefs, 52-9 (KC) Chiefs, 38-24 (D) 1968-Chiefs, 34-2 (KC) Chiefs, 30-7 (D) 1969-Chiefs, 26-13 (D) Chiefs, 31-17 (KC) 1970-Broncos, 26-13 (D) Chiefs, 16-0 (KC) 1971-Chiefs, 16-3 (D) Chiefs, 28-10 (KC) 1972-Chiefs, 45-24 (D) Chiefs, 24-21 (KC) 1973-Chiefs, 16-4 (KC) Broncos, 14-10 (D) 1974-Broncos, 17-14 (KC) Chiefs, 42-34 (D) 1975-Broncos, 37-33 (D) Chiefs, 26-13 (KC)

#### 1975 Leaders

Scorer: Stenerud-30 of 31 PATs and 22 of 32 FGs for 96 points. Rusher: Green-167 carries for 611 yards, 3.7 avg., and 5 TDs. Passer: Livingston-88 of 176, 1245 yds., 50.0%, 8 TDs and 6 Int. Receiver: Podolak-37 for 332 yards, 9.0 avg. and 2 TDs.

1975 Results (5-9	)		1976 Schedule
33 Denver	. 37	Sept.	12-SAN DIEGO
24 *New York Jets	. 30		20—OAKLAND
3 *San Francisco	. 20	120.000	
42 *Oakland	. 10	Sept.	26—NEW ORLEANS
12 San Diego		Oct.	3-at Buffalo
26 *Denver		Oct.	10-at Washington
13 *Houston		Oct.	17—at Miami
34 Dallas	31	Uct.	
3 Pittsburgh	28	Oct.	24—DENVER
24 *Detroit	. 21	Oct.	31—at Tampa
14 Baltimore	28	Nov.	7—PITTSBURGH
20 *San Diego	28		
14 Cleveland		Nov.	14—at Oakland
20 Oakland		Nov.	21—CINCINNATI
	20	Nov.	28-at San Diego
282	341	Dec.	5-at Denver
*—Home Games		Dec.	12—CLEVELAND

## TAMPA BAY BUCCANEERS

Nov. 7-2 P.M.-Mile High Stadium

#### The Administration

President-Hugh F. Culverhouse

Vice President/Operations-Ron Wolf

Vice President/Head Coach-John McKay

Public Relations-Dick Maxwell Home Ph.: (813) 885-4415

Offices: 1 Buccaneer Place Tampa, Fla. 33607 (813) 870-2700

Home Field: Tampa Stadium (71,000)

### The Series (First Meeting)



#### 1975 Results

Tampa Bay is a new NFL team beginning play in 1976.

#### 1976 Schedule

- Sept. 12-at Houston
- Sept. 19-SAN DIEGO
- Sept. 26-BUFFALO
- 3-at Baltimore Oct.
- Oct. 10-at Cincinnati
- Oct. 17-SEATTLE
- Oct. 24-MIAMI
- Oct. 31-KANSAS CITY
- Nov. 7-at Denver
- Nov. 14-at New York Jets
- Nov. 21-CLEVELAND
- Nov. 28-at Oakland
- Dec. 5-at Pittsburgh
- Dec. 12-NEW ENGLAND

## NEW YORK GIANTS

Nov. 21-2 P.M.-Mile High Stadium

#### The Administration

President-Wellington T. Mara


Director of Operations-Andy Robustelli

Head Coach—Bill Arnsparger

Public Relations—Ed Croke Home Ph.: (914) 631-1631

Offices—10 Columbus Circle New York, N.Y. 10019

Home Field—Yankee Stadium (76,500)



The Series

### 1975 Leaders

Scorer: Hunt—24 of 29 PATs, 6 of 11 FGs for 42 pts. Rusher: Dawkins—129 carries for 438 yds., 3.4 avg., 2 TDs. Passer: Morton—186 of 363, 2359 yds., 51.2%, 11 TDs, 16 Int. Receiver: Gillette—43 catches for 600 yds., 14.0 avg., 2 TDs.

#### 1975 Results (5-9)

23	Philadelphia	14
13	Washington	49
14	St. Louis	26
7	*Dallas	13
	Buffalo	
13	*St. Louis	20
35	*San Diego	24
13	*Washington	21
10	*Philadelphia	13
14	Green Bay	40
3	Dallas	14
0	*Baltimore	21
	*New Orleans	
26	San Francisco	23
216 *}	Home Games	306

#### 1976 Schedule

Sept.	12-at Washington
Sept.	19-at Philadelphia
Sept.	26-at Los Angeles
Oct.	3-at St. Louis
Oct.	10—DALLAS
Oct.	17—at Minnesota
Oct.	24—PITTSBURGH
Oct.	31—PHILADELPHIA
Nov.	7-at Dallas
Nov.	14—WASHINGTON
Nov.	21-at Denver
Nov.	28—SEATTLE
Dec.	5-DETROIT
Dec.	12-ST. LOUIS

## NEW ENGLAND PATRIOTS

Nov. 28-1 P.M.-Schaefer Stadium

#### The Administration

President-William Sullivan, Jr.

General Manager and Head Coach—Chuck Fairbanks

Public Relations-Pat Horne

Offices—Schaefer Stadium Foxboro, Mass. 02035 Phone: (617) 543-7911

Home Field—Schaefer Stadium (61,043)



#### 1960—Broncos, 13-10 (B) Broncos, 31-24 (D) 1961—Patriots, 45-17 (B) Patriots, 28-24 (D) 1962—Patriots, 41-16 (B) Patriots, 33-29 (D) 1963—Broncos, 14-10 (D) Patriots, 40-21 (B) 1964—Patriots, 59-10 (D) Patriots, 12-7 (B) 1965—Broncos, 27-10 (B) Patriots, 28-20 (D) 1966—Patriots, 24-10 (D) Broncos, 17-10 (B) 1967—Broncos, 26-21 (D)

The Series

(New England Leads 10-9)

1968—Patriots, 20-17 (D) Broncos, 35-14 (B) 1969—Broncos, 35-7 (D)

1972-Broncos, 45-21 (D)

#### 1975 Leaders

Scorer: Smith—33 of 33 PATs, 9 of 17 FGs for 60 pts. Rusher: Cunningham—169 carries for 666 yds., 3.9 avg., 6 TDs.

Passer: Grogan—139 of 274, 1976 yds., 50.7%, 11 TDs, 18 Int.

Receiver: Vataha-46 catches for 720 yds., 16.7 avg., 6 TDs.

#### 1975 Results (3-11)

2

1976 Schedule

1:	sis nesuns (s			1370 Schedule
0	*Houston	7	Sept.	12—BALTIMORE
14	*Miami	22	Sept.	19-MIAMI
7	New York Jets	36	Sept.	26-at Pittsburgh
10	Cincinnati	27		
21	*Baltimore	10	Oct.	3—OAKLAND
	*San Francisco		Oct.	10-at Detroit
17	*St. Louis	24	Oct.	18-NEW YORK JETS
33	San Diego	19	Oct.	24-at Buffalo
31	*Dallas	34	Oct.	31—at Miami
31	Buffalo	45		7 0005541.0
7	Miami	20	Nov.	7—BUFFALO
	*New York Jets		Nov.	14-at Baltimore
14	*Buffalo	34	Nov.	21-at New York Jets
21	Baltimore	34	Nov.	28—DENVER
58		358	Dec.	5-NEW ORLEANS
	Home Games		Dec.	12—at Tampa Bay

## CHICAGO BEARS

Dec. 12-2 P.M.-Soldier Field

The Series

(Series Tied, 1-1)

Bears

1971-Broncos, 6-3 (D)

1973-Bears, 33-14 (D)

#### The Administration

Chairman of the Board-George S. Halas

President-George S. Halas, Jr.

General Manager-Jim Finks

Head Coach-Jack Pardee

Public Relations—Ted Haracz Home Ph.: (312) 991-3829

Offices—55 E. Jackson (Suite 1200) Chicago, III. 60604 Ph.: (312) 663-5100

Home Field—Soldier Field (57,000)



Scorer: Thomas—18 PATs, 23 FGs for 57 pts. Rusher: Payton—196 carries for 679 yds., 3.5 avg., 7 TDs. Passer: Huff—114 of 205, 1083 yds., 55.6%, 3 TDs, 9 Int. Receiver: Rather—39 catches for 685 yds., 17.6 avg., 2 TDs.

19	975 Results (4-10	))		1976 Schedule
7	*Baltimore	35	Sept.	12—DETROIT
15	*Phiľadelphia	13	Sept.	19-at San Francisco
3	Minnesota	28	Sept.	26—ATLANTA
7	Detroit		Oct.	3—WASHINGTON
3	Pittsburgh	34	Oct.	10-at Minnesota
9	*Minnesota	13	Oct.	17—at Los Angeles
13	*Miami	46	Oct.	24-at Dallas
27	*Green Bay	14	Oct.	31-MINNESOTA
3	San Francisco	31	Nov.	7—OAKLAND
10	Los Angeles	38	Nov.	14—GREEN BAY
7	Green Bay	28	Nov.	21-at Detroit
25	*Detroit	21	Nov.	28-at Green Bay
20	*St. Louis	34	Dec.	5-at Seattle
34	New Orleans	20	Dec.	12—DENVER
191		379		

\*-Home Games

1

All-Time Braft Choices

1			-	1	1.2.12	
	1	960 FIRST	SEI	LECTIONS		
Name	Pos.	College		ame	Pos.	College
Harry Ball	T	Boston		ger LeClerc	C	Trinity
Charley Britt	QB	Georgia		ean Look 11 Mathis	QB HB	Mich State
Dave Canary Paul Candro	E HB	Cincinnati Boston U.		n McNeece	T-G	Clemson San Jose St.
Bill Carrico	G	N. Texas St.		mes Monroe	QB	Arkansas
Larry Cundiff	C	Mich. State		y Norton	HB	San Jose St.
Bernard Darre	T	Tulane		bert Rosbaugh	HB	Miami (Fla.)
Roger Davis	T	Syracuse		el Semenko	E	Colorado
Lonnie Dennis	G T-G	Brig. Young		bron Shields ck Spikes	FB	Tennessee TCU
John Dingens Maurice Doke	G	Detroit Texas		ward Turley	E	Louisville
Mike Dowdle	FB	Texas		m Walden	QB	Wyoming
Wayne Hawkins	T	COP		illie West	HB	Oregon
Gary Huber	C	Miami (O.)		hn Willener	G	Oregon
Dave Hudson	E	Florida	Bo	ob Yates en Young	E	Syracuse
Claude King Don Klochak	HB FB	Houston N. Carolina		b Zimpter	T-G	Valparaiso Bowling Gr.
Don Klounak	10	re, caronna		no Emprei		bourning or.
	19	60 SECONE	) SI	ELECTIONS		
Name	Pos.	College		ame	Pos.	College
Mel Branch	T-G	LSU		m Horner	HB	VMI
Ronnie Cain	E	Kentucky		b Hudson	E	Lamar Tech
Jack Campbell	E	Toledo Detroit		c Jones Ily Luplow	HB T-G	Indiana Arkansas
Tom Chapman LaVelle Coleman	HB	West Mich.	G	eorge Phelps	HB	Cornell C. Ia.
Jim Colvin	T-G	Houston	To	m Roberts	T-G	Georgia Tech
Teddy Foret	T-G	Auburn	Sa	m Stenger	C	Denver
Bobby Green	HB	Florida		lin Treadway	Q3	lowa
Jack Hanlon	HB	Penn.		hn Wilkins nmet Wilson	T-G	So. California
G. Hershberger	T-G	Wichita	En	nmer wilson	T-G	Georgia Tech
		1961 DRAF	TO	HOICES		
No. Name	Pos.	College	No.	Name	Pos.	College
1 Bob Gaiters	HB	N. Mex. St.	16	Jim Larkin	Ť	Hillsdale
2 Jerry Hill	HB	Wyoming	17	Chuck Weiss	FB	Colorado
3 Chas. Strange	C	LSU	18	Chick Graning	HB	Georgia Tech
4 Roland McDole	T	Nebraska	19	John Hobbs	G	Maryland St.
4a (From NY)	E	Baylor	20	Buck McLeod	Т	Baylor
5 Charles Cowan	Ē	NM H'lds. U.	21	Jim Morgan	HB	Iowa St. Tech
6 Dale Evans	HB	Kansas State	22	Tom Hackler	E	Tenn, Tech
7 Pat Patchen	E	Florida	23	Tom Jewell	Т	Idaho St.
8 CHOICE TRADE	D TO O		~			
9 Phil Nugent	QB	Tulane	24 25	E. A. Simms	E	N. Mex. St.
10 Chas. Sturgeon 11 John Simko	HB	Kentucky	26	Pete Samms Sam Smith	HB	Central Okla. Florence St.
11 John Simko 12 Jerry Miller	Ē	Augustana H. Payne	27	Donald Olson	HB	Nebraska
13 Ron Greene	Ğ	Wash. St.	28	Wayne Lee	G	Colo. St. Col.
14 Bill Cooper	FB	Muskingum	29	Archie Cobb	T	Nebraska
15 Willie Crafts	G	Texas A&I	30	Dave Mills	HB	NE Mo. St. Tech
		1062 0045	-	HOICER		
		1962 DRAF				
No. Name 1 Merlin Olsen	Pos. T	College Utah St.	No. 18	Name Pete Schenk	Pos.	College Washington St.
2 Jerry Hillebrand		Colorado	19	CHOICE TO OAK		washington or.
3 Charles Holmes		Maryland St.	20	Mike Martin	E	Washington St.
4. John Furman	QB	Texas Western	21	Jim Perkins	T	Colorado
5 CHOICE TO SA	N DIEGO		22	Don Kasso	HB	Oregon St.
6 CHOICE TO SA			23 24	Ken Tureaud Neil Thomas	HBG	Michigan
7 John McGeever 8 Elbert Harris	HB	Auburn S.E. Louisiana	25	Dave Edwards	E	Hillsdale Auburn
9 Larry Jepson	C	Furman	26	Jim Roberts	Ť	Mississippi
10 Gale Weidner	QB	Colorado	27	A. Von Sonn	C	UCLA
11 Mike Kline	G	Oregon St.	28	Paul Holmes	Т	Georgia
12 CHOICE TO NE			29	Lynn Hoyem	C	Long Beach St.
13 Bob Cegelski	C	Montana St.	30 31	Walter Mince	HB	Arizona Balandiald IC
14 Sonny Gibbs	QB G	TCU Benedict Coll.	32	Bill Williamson Vester Flanagan	Ť	Bakersfield JC Humboldt St.
15 Bill Louden 16 Gary Ballman	HB	Mich. St.	33	Duane Allen	É	Mt. S.A. Coll.
17 Jerry Tarr	E	Oregon	34	S. Stonebraker	Ē	Detroit
			-			
		1963 DR/		CHOICES		C.II
No. Name	Pos. HB	College UCLA	No.	Name CHOICE TO SAN	Pos.	College
1 K. Alexander 2a (NY) Ray Poage		Texas	15	W. Freeman	E	North Texas
2b Tom Nomina	T	Miami (O.)	16	Dave Crossan	Ğ	Maryland
3 Tommy Janik	HB	Texas A&I	17	Bob Paremore	HB	Florida A&M
4 Lou Slaby	LB	Pittsburgh	18	Charles Mitchell	HB	Washington
5 Ray Mansfield	Ç	Washington		Frank Baker	FB	Toledo
6 Anton Peters	Т	Florida	190	(Dallas) Bruce Starling	HB	Florida
7a (San Diego) M. Slaughter	QB	Louisiana Tech	20	Bruce Starling Dan Grimm	G	Colorado
7b Paul Flatley	E	Northwestern	21	Ross Nolan	E	NE Louisiana
8a (Buf.) H. Dixon		Florida A&M	22	Dave Mathiesen	QB	Washington St.
8b John Griffin	HB	Memphis St.	23	Billy Mooty	HB	Arkansas

- 67 --

#### 1963 DRAFT CHOICES - Continued College No. Name Pos. No. Name Pos. C. B. Simons Mary Fleming Utah 24 LB Stanford 0 10a Lonnie Sanders HB Michigan St. 25 Forest Farmer LB Purdue Fresno St. 10b (Hous.) Pat Richter F Wisconsin 26 Monte Day Bakersfield JC FB 11 Billy Joe Villanova 27 John Sellers т John Gamble Bill Reddell U. of Pacific 28 HB Occidental 12 E James Maples č 29 San Diego St. Baylor Kern Carson HB 13 **1964 DRAFT CHOICES** College College No. Name No. Name Pos. Pos. Charley Parker So. Mississippi Bob Brown Nebraska 13 CHOICE TO HOUSTON HB Florida A&M 2 Bob Haves 14 3 Mary Woodson DB Indiana 15 Chuck Logan E Northwestern Bob Cherry Matt Snorton DE-E Michigan St. Wittenburg 3a 16 CHOICE TO BUFFALO J. McNaughton Utah St. 4 CHOICE TO HOUSTON 18 George Mira QB Miami Don Shackleford Pacific 19 Odell Barry FL Findlay 6 FL Florida A&M CHOICE TO KANSAS CITY 68 Al Denson 20 C-T Drake Ray Kubala Texas A&M 21 Dick Herzing Jerry Richardson LB W. Hilgenberg G-LB HB Arizona St. 78 W. Texas St. 22 Gary Lewis 23 Ken Brusvan Oregon St. lowa Q Davton John Mims Rice 24 Mickey Bitsko LB CHOICE TO KANSAS CITY 25 Wisconsin 10 E Jim Jones CHOICE TO BUFFALO 26 Bob Berry QB Oregon Paul Krause DB lowa 12 **1965 DRAFT CHOICES** Pos. College College No. Name No. Pos. Name CHOICE TO NEW YORK Tom Vaughan HB Iowa St. Illinois Dick Butkus LB 12 Tom Myers QB Northwestern Glen Ressier C 13 Mike Strofalino Villanova Penn St. LB Geo. Donnelly DB Illinois 14 John Frick Ohio U. **Bob Breitenstein** Tulsa 15 Jeff Jordan DB Tulsa 5 Max Leetzow DT Idaho 16 Brian Schweda Kansas T Tom Wilhelm CHOICE TO BOSTON Syracuse 17 6 DE Florida Jim Garcia Purdue 18 Larry Dupree R. Oelschlager HR John Holman G Wisconsin 19 Kansas 8 HB Terry Metchner Gary Bussell DB Georgia Tech Albion 20 G 10 Gene Jeter LB Arkansas AM&N **1966 DRAFT CHOICES** College Name Name College No. Pos. No. Pos. Jerry Shay Larry Cox Abilene CC 10 Purdue Freeman White Nebraska James Burns G Northwestern Bob Hadrick CHOICE TO NEW YORK Purdue 12 Texas A&I Eric Crabtree Randy Johnson QB DB Pittsburgh 5 Billy Clay DB Mississippi 14 Fred Forsberg DT Washington James Fulgham Minnesota 15 Mike Ringer DB 6 т Oklahoma Jerry Jone G Bowling Green 16 Frank Rogers K Colorado 7a (Buf.) 17 Gary Eickman DE Illinois Scotty Glacken OB Duke 18 Tom Talaga Notre Dame Grambling 8 Goldie Sellers DB 19 DE Tom Coughlin Miami 9 LB Cliff Hysell Ron Sbranti Utah St. 20 T Montana St. **1967 DRAFT CHOICES** College No. Name Name No Pos. College Pos. Floyd Little James Summers HB 0 Syracuse DB Michigan St. Thomas Beer Paul Krause TE Houston 10 OB Dubuque 3a Mike Current Ohio State Lou Andrus DE Brigham Young 36 Geo. Goeddeke Notre Dame CHOICE TO MIAMI C. Cunningham DF Houston Dennis Furjanic 13 DE Houston 5a Fran Lynch FR Hofstra 14 Tom Francisco HB Virginia Tech 5b John Huard LB Maine 15 Donald Smith G Florida A&M 6 Neal Sweeney E Tulsa 16 Jack Lentz QB Holy Cross Frank Richter G Georgia C. W. Post W. Valley, Jr. Oregon St. т Tom Cassese 8 F **1968 DRAFT CHOICES** No. Name Pos. College No. Name College Pos. CHOICE TO SAN DIEGO CHOICE TO MIAMI 6 Arizona St. Curley Culp CHOICE TO OAKLAND DE Garrett Ford RB West Virginia Steve Holloway 3a 8 DB Weber St. (K.C.) 9 Paul Smith New Mexico 3b LB Robert Vaughan Mississippi 10 Bob Langford Middle Tenn. CHOICE TO BUFFALO CHOICE TO OAKLAND 44 4h (Miami) 12 Robert Hendrix Mississippi T Gordon Lambert LB Tenn. Martin Charles Greer DB 13 Colorado (K.C.) Marlin Briscoe 4c 14 RR Omaha Drake Garrett DB Michigan St. Jeff Kuhman LB Vermont (Cincy) 4d Adin Brown William & Mary 16 LB DB Houston Gus Hollomon 17 Steve Grady RB So. California CHOICE TO BUFFALO THRU CINCINNATI 5 **1969 DRAFT CHOICES** No. Name Pos. College No. Name Pos. College CHOICE TO SAN DIEGO 4a Mike Schnitker LB Colorado 2 Grady Cavness Texas-El Paso DB (From Boston thru K.C.) DB Maryland St. 3 Bill Thompson 4b Edward Hayes DB Morgan St.

#### 1969 DRAFT CHOICES - Continued

lo.	Name	Pos.	College	No.	Name	Pos.	College
5	Frank Quayle	RB	Virginia	11	Alan Pastrana	QB	Maryland
6a	(Buf)		1	12	Wes Plummer	DB	Arizona St.
	Wandy Williams	RB	Hofstra	13	John Sias	SE	Georgia Tech
6b	Mike Coleman	RB	Tampa	14	Gary Crane	LB	Arkansas St.
7	Al Giffin	TE	Auburn	15	Errol Kahoun	G	Miami (O.)
8	CHOICE TO BUFF	ALO		16	Billy Woods	DB	No. Texas St.
9	Henry Jones	RB	Grambling	17	Buster O'Brien	QB	Richmond
õ	Jim Smith	DB	Utah St.				

#### **1970 DRAFT CHOICES**

No.	Name	Pos.	Colleg
1	Bob Anderson	RB	Colorad
2	Alden Roche	DE	Southe
3	John Kohler	T	South I
4	Jerry Hendren	WR	Idaho
5	Bill McKoy	LB	Purdue
6	John Mosier	TE	Kansas
7	R. Montgomery	CB	Weber
8	(KC) L. Porter	RB	Southe
9	D. Washington	LB.	Alcorn

N

No.

2

3

4a

4b

5

67

8

No.

2

3a 3b

4

5 7a

7b

10

8	NO.	Name
do	10	M. Fullerton
m	11	Cleve Bryant
Dakota	12	Greg Jones
	13	Jim McKoy
	14	Jeff Slipp
	15	Maher Barakat
St.	16	Bob Stewart
m	17	Frank Kalfoss

Pos. College Tuskegee Inst. Ohio University DT DB RB Wisconsin St. Parsons College CB LB Brigham Young So. Dakota Tech K QB Northern Ariz. Montana St.

#### **1971 DRAFT CHOICES**

A&M

Name	Pos.	College	No.	Name	Pos.	College
M. Montgomery	OT	So. California	9	John Handy	LB	Purdue
Dwight Harrison	WR	Texas A&I	10	Carlis Harris	WR	Idaho St.
CHOICE TO S. LO	DUIS		11	Roger Roitsch	DT	Rice
Lyle Alzado	DE	Yankton Col.	12	Floyd Franks	WR	Mississippi
C. Johnson	CB	Alcorn A&M	13	Craig Blackford	QB	Evansville
CHOICE TO BUFF	ALO		14	Tommy Lyons	C	Georgia
Howard Phillips	C	Michigan St.	15	Lawrence James	RB	Norfolk St.
Doug Adams	CB	Ohio St.	16	Steve Thompson	DT	Minnesota
Tom Beard	LB	Michigan St.	17	Jack Simcsak	P-K	Virginia Tech.

#### **1972 DRAFT CHOICES**

No.	Name	Pos.	College	No.	Name	Pos.	College
1.	Riley Odoms	TE	Houston	8	Ronnie Estay	LB	LSU
2	CHOICE TO SAN	DIEGO	)	9	Floyd Priester	DB	Boston U.
3	Bill Phillips		Arkansas St.	10	Richard Wilkins	DE	Maryland St.
4	CHOICE TO NEW	ORLE	ANS	11	Larry Brunson	WR	Colorado
4	(Minn.)	0.2507-252		12	R. McDougall	DB	Weber St.
-	Tom Graham	LB	Oregon	13	Bob Warner	RB	Bloomsburg St.
5	CHOICE TO BUFF	ALO	1. T. C. P. M. T. C.	14	Jerome Kundich	G	UTEP
5	(Phila.) Jim Krieg		Washington	15	Skip Parmenter	DT	Massachusetts
6	CHOICE TO HOUS			16	Tom Bougus	RB	Boston College
7	CHOICE TO MIAM			17	Lou Harris	RB	Southern Cal.

#### **1973 DRAFT CHOICES**

			19/0 0101		JIIOIOLO		
	Name	Pos.	College	No.	Name	Pos.	College
	Otis Armstrong	RB	Purdue	11	Elton Brown	DT	Utah State
	Barney Chavous	DE	S. Carolina St.	12	Jim O'Malley	LB	Notre Dame
ŝ	Paul Howard	OG	Brigham Young	13a	Ed Smith	DE	Colorado Col.
5	John Wood	DT	LSU	13b	Ed White	RB	Tulsa
1	Tom Jackson	LB	Louisville	14	John Hufnagel	QB	Penn State
	Charles McTorry	DB	Tennessee St.	15	Calvin Jones	DB	Washington
i	Mike Askea	OT	Stanford	16a	Oliver Ross	RB	Alabama A&M
5	John Grant	DE	So. California	16b	Ken Muhlbeier	C	Idaho State
1	Lyle Blackwood	DB	Texas Christian	17	Kenneth Morgan	TE	Elon College
	Al Marshall	WR	Boise State				

#### **1974 DRAFT CHOICES**

No.	Name	Pos.	College	No.		Pos.	College
1	Randy Gradishar	LB	Ohio State	11	Steve Buchanan	RB	Holy Cross
2	Carl Wafer	DT	Tenn. State	12	Larry Cameron	LB	Alcorn A&M
3	Claudie Minor	T	San Diego St.	13	John Clerkley	DT	Fort Valley St.
	Ozell Collier		Colorado	14	Rich Marks	DS	No. Illinois
	John Winesberry	WR	Stanford	15	Piel Pennington	QB	U. of Mass.
	TO PITTSBURGH			16	Darrell Austin	Т	So. Carolina
	TO PITTSBURGH			17	Boyd Brown	TE	Alcorn A&M
	Charlie Johnson		Southern		Construction of the second		

#### **1975 DRAFT CHOICES**

No.	Name	Pos.	College	No.	Name	Pos.	College
1	Louis Wright	CB	San Jose St.	9	Roussell Williams	DB	Arizona
2	Charlie Smith	DE	N. Carolina Cer	01.1	(K.C.)		
3	(N.Y.G.) Mike				Hank Englehardt	C	Pacific
	Franckowiak	QB-KS	Central Mich.	10	Steve Haggerty	WR	NevLas Vegas
3	Drew Mahalic	LB	Notre Dame	12	Harry Walters	LB	Maryland
4	(KC) Steve Tayl	or DB	Georgia	13	Eric Penick	RB	Notre Dame
4	Rich			14	Jerry Arnold	G	Oklahoma
	Upchurch WI	R-Spec.	Minnesota	15	Ken Shelton	TE	Virginia
5a	Stan Rogers	T	Maryland	16	Bubba Bridges	DT	Colorado
5b	Rubin Carter	DT	Miami	17	Lester		
8	Steve Foley	S-QB	Tulane		Sherman Ret.	Spec.	Albany St.

- 68 ---

- 69 -

# **1976 DRAFT CHOICES**

No.	Name	Pos.	College	No.	Name	Pos.	College
1	Tom Glassic	G	Virginia	10	Art Gilliam	DE	Grambling
2	Kurt Knoff	S	Kansas	11	Greg Pittman	LB	lowa St.
4	Craig Penrose	QB	San Diego St.	12	Randy Moore	DT	Arizona St.
5	Lonnie Perrin	RB	Illinois	13	Donnie McGraw	CB	Houston
8	James Betterson	RB	North Carolina	14	Larry Evans	LB	Mississippi Col.
9a	Jim Czirr	C	Michigan	15	Wilbur Summers	KS	Louisville
9b	(St. Louis)		1000 1000 1000	16	John Huddleston	LB	Utah
	Jim Lisko	LB	Arkansas St.	17	Randy Cozens	LB	Pittsburgh

# All-Time Scores (Games Won in CAPS)

			loames	11011	in c	Mr3)		
	1960	Francis	Attend.			1	961	Attend.
13	At BOSTON	10	21,597		22	At BUFFALO	10	16 636
27	At BUFFALO	21	15,229		17	At Boston	45	14,479 14,381 8,361
24	At New York	28	20,462		28	At New York		14 381
31	OAKLAND	14	18,372		19	At Oakland	33	0.261
		23	19,141		12	Dellas	10	14,500
19	Los Angeles	23	19,141			Dallas	19	14,500
31	BOSTON	24	12,683		27	OAKLAND	24	11,129
14	Dallas	17 45	13,002		27	NEW YORK	10	12,508
25	Houston	45	14,489		0	At San Diego	37	32,584
7	At Dallas	34	21,000		14	Houston	55	11,564
10	At Houston	20	20,778		16	San Diedo	19	7,859
38	Buffalo	38	7,785		10	Buffalo	23	7 645
27	New York	30	5,861		14	At Houston	45	27,874
33	ALL ADDIN	41	9,928		24	Partico	28	9,303
	At Los Angeles	41	7,720			Boston		9,303
10	At Oakland	48	7,000		21	At Dallas	49	8,000
	Won 4, Lost 9		1				Lost 11	
	1962		Attend.			1	963	Attend.
30	SAN DIEGO	21	28,000		7	Kansas City	59	21,115 23,047
23	At BUFFALO	20	30,577		14	At Houston	20	23 047
16	At Boston	41	21,038		14	BOSTON	10	19 636
			17 012		50	SAN DIEGO		18,636 19,137
32	At NEW YORK	10	17,213				34	19,137
44	OAKLAND	7	22,452		24	Houston	33	24,896
23	At OAKLAND	6	7,000		21	At Boston	40	25,418
20	HOUSTON	10	34,496		35	At New York	35	22,553
38	Buffalo	45	26,051		28	Buffalo	30	19,424
23	At SAN DIEGO	20	20,827		17	At Buffalo	27	30,989
29	Boston	33	28,187		9	New York	14	14.247
3	Dallas	24	23,523		10	Oakland	26	14,247 14,763
		46	15,776		21	At Kansas City	52	17 433
45	New York	40	20,450		31	At Oakland	35	15 000
17	At Houston	34	30,650			At Oakland	33	17,433 15,223 31,312
10			19,137		20	At San Diego	28	31,312
	Won 7, Lo	ost 7				At San Diego Won 2, Los	t 11, lied	11
	1964		Attend.			19	965	Attend.
6	At New York	30	45,665		31	At San Diego	34	27,022
13	At Buffalo	30	25,141		15	Buffalo	30	30,656
		38	22,155		27	At BOSTON	10	26,782
17	Houston							24,000
10	Boston	39	17,851		16	NEW YORK	13	34,988
33	KANSAS CITY	27	16,885		23	Kansas City	31	31,001
14	At San Diego	42	23,242		28	HOUSTON	17	32,492
7	At Oakland	40	16,825		13	At Buffalo	31	45,046
39	At Vancas City	49	15,053		10	At New York	45	45,046 55,572
20	San Diego	31	19,670		21	San Diego	35	33 073
20	NEW YORK	16	11 300		31	At HOUSTON	21	28 126
		12	11,309 24,979 15,958		20	Oakland	28	30 340
7	At Boston	20	16 059		13	At Oakland	24	10 022
20	Oakland	20	15,958				24	19,023
19	Buffalo	30	14,431		20	Boston	28	27,207
15	At Houston	34	15,839		35	At Kansas City	45	28,126 30,369 19,023 27,207 14,421
	Won 2, Lost 11	, Tied	1			Won 4,	Lost 10	
	1044		Attend.			19	67	Attend.
7	At Houston	45	30,156		26	BOSTON	21	35 488
10	Boston	24	25,160		0	At Oakland	51	25,423
		16			21	At Mlami	35	20 381
7	New York		28,770				38	25,423 29,381 35,565 21,798 35,188
40	HOUSTON	38	27,203		24	New York		01,700
10	At Kansas City	37	33,929		6	At Houston	10	21,798
7	At Miami	24	23,393		16	Buffalo	17	35,188
10	Kansas City	56	26,196 25,819		21	San Diego	33	34,400
17	At San Diego	24	25.819		9	At Kansas City	52	44,002
17	At BOSTON	10	18,154		17	Oakland	21	29,043
3	Oakland	17	26,703		18	Houston	20	30,392
	CANI DIFCO	17	24,860		21	At BUFFALO	20	30,891
20	SAN DIEGO	17	22,000		20	At San Diego	24	34,586
17	MIAMI		33,306 31,765		20			41 415
10	At Oakland	28	31,705		33	At NEW YORK	24	61,615
21	At Buffalo	38	40,583		24	Kansas City	38	31,660
	Won 4, Los	t 10				Won 3,	Lost 11	
	1968		Attend.			19	68	Attend.
10	At Cincinnati	24	25,049		7	Oakland	43	50,002
2		34			17		38	
	At Kansas City		45,821			At Houston		36,075
17	Boston	20	37,024		34	BUFFALO	32	35,201
10	CINCINNATI	7	41,257		23	San Diego	47	35,312
21	At NEW YORK	13	62.052		27	At Oakland	33	35,201 35,312 47,754
24	At San Diego	55	42,953		7	Kansas City	30	38,463
21	MIAMI	14	44,115			Won 5,	Lost 9	
35	At BOSTON	14	42,953 44,115 18,304					
	and the second state of the							
				70				

# ALL-TIME SCORES-Continued

	A	LL-11	ME SCUI	123-1	continuea		
	1969		Attend.		1970		Attend.
26	BOSTON	21	35,488	25	at BUFFALO	10	34,882
21	NEW YORK	19	50,583	16	PITTSBURGH	13	50,705
		41		26	KANSAS CITY	13	50,705
28	At Buffalo		40,302			35	54,436
13	Kansas City	26	50,564	23	At Oakland		50,705
14	Oakland	24	49,511	24	ATLANTA	10	
30	At CINCINNATI	23	27,920	14	At San Francisco	19	39,515
21	At Houston	24	45,348	3	Washington	19	50,705
13	SAN DIEGO	0	45,511	21	At San Diego	24	48,327
10	At Oakland	41	54,416	19	Oakland	24	50,959
20	Houston	20	45,002	31	At NEW ORLEANS	56	66,837
24	At San Diego	45	34,664	21	At Houston	31	35,733
17	At Kansas City	31	48,773	0	At Kansas City	16	50,454
24	At Miami	27	25,332	17	San Diego	17	50,959
27	CINCINNATI	16	42,198	13	Cleveland	27	51,001
~	Won 5, Lost 8				Won 5, Lost 8,	Tied	1
	1971		Attend.		1972		Attend.
10	Miami	10	51,200	30	HOUSTON	17	51,656
13	At G. Bay (Mil.)	34	47,957	14	at San Diego	37	49,048
3	Kansas City	16	51,200	24	Kansas City	45	51,656
16	Oakland	27	51,200	10	at Cincinnati	21	55,812
20	SAN DIEGO	16	51,200	20	Minnesota	23	51,656
27	At CLEVELAND	0	51,200 75,674	30	at OAKLAND	23	53,551
16	At Philadelphia	17	65,358	20	Cleveland	27	51,656
20	Detroit	24	51,200	17		29	62.689
10	Cincinnati	24	51,200	16	at N.Y. Giants at LOS ANGELES	10	65,398
10	At Kansas City	28	49,945	20	Oakland	37	51,656
22	At PITTSBURGH	10	39,710	20	at Atlanta	23	58,850
6	CHICAGO	3	51,200	21	at Kansas City	24	66,725
		45	44,347	38	SAN DIEGO	13	51,478
17	At San Diego	21	54,651	45	NEW ENGLAND	21	51,656
13	At Oakland			45	Won 5, Los		51,000
	Won 4, Lost 9	, fied			WOI J, L03		
	1973		Attend.		1974		Attend.
28	CINCINNATI	10	49,059	10	Los Angeles	17	51,121
34	San Francisco	36	50,966	35	Pittsburgh	35	51,068
14		33	51,159	3	at Washington	30	54,395
14	Chicago	16	71,414	17	at KANSAS CITY	14	67,298
48	at Kansas City	20	32,801	33	NEW ORLEANS	17	50,881
	at HOUSTON	23	51,001	27	SAN DIEGO	7	50,928
23	OAKLAND	28	51,270 55,108	21	at Cleveland	23	
40	at N.Y. JETS	17	55,108	17		28	60,478 45,946
17	at ST. LOUIS	19	46,567		Oakland	6	33,244
30	SAN DIEGO		51,034	17	at BALTIMORE		50,244
23	at PITTSBURGH	13	48,580	34	Kansas City	42	50,236
14	KANSAS CITY	10	51,331	20	at OAKLAND	17	51,224
10	Dallas	22	51,508	31	at DETROIT	27	51,157
42	at SAN DIEGO	28	44,954	37	HOUSTON	14	47.142
17	at Oakland	21	51,910	0	at San Diego	17	36,571
	Won 7, Lost 5	, Hed	2		Won 7, Lost 6,	lied	1
	1077		Attend		1975		Attend.
07	1975	22	Attend.	07		17	
37	KANSAS CITY	33	51,858	27	at SAN DIEGO	17	26,048
23	GREEN BAY	13	51,621	21	at Atlanta	35	28,686
14	at Buffalo	38	79,864	13	SAN DIEGO (OT)	10	46,802
9	at Pittsburgh	20	49,164	10	at Oakland	17	51,075
16	CLEVELAND	15	52,590	25	PHILADELPHIA	10	37,080
13	at Kansas City	26	70,043	13	at Miami	14	43,064
17	Oakland	42	52,505		Won 6, Los	st 8	
16	Cincinnati	17	49,919				

Die yo	u know		
	ATTENDANC	E BY SEASON	
YEAR	HOME	Road	Total
1960 1961 1961 1962 1963 1964 1965 1966 1967 1968 1969 1970 1970 1971 1972 1973 1974	91,333 74,508 178,485 132,218 118,259 219,786 192,198 231,801 281,374 326,851 355-739 358,400 *341,414 356,327 347,322	115,994 122,315 146,442 165,995 166,744 215,992 203,799 247,696 278,008 276,755 330,184 377,642 *412,073 351,334 354,367	207,327 196,823 324,927 298,213 285,003 435,777 395,979 479,497 559,382 603,604 685,922 736,042 *773,483 707,661 701,685
1975 Totals	342,375	347,944	690,319

# All-Time Pre-Season Results

1960 6 Boston 43 (Providence, R.1.) 14 Buffalo 31 (Rochester) 3 at Houston 42 O Dallas 48 (Little Rock) 30 at Los Angeles 36 Won 0, Lost 5 13 at Dallas 31 (Midland, Tex.) 48 OAKLAND 21 (Spokane) 27 at Dallas 29 (Ft. Worth) 10 Houston 42 (Mobile) 12 at Oakland 49 Won 1, Lost 4 1962 17 Houston 33 (Atlanta) 24 at San Diego 31 27 at DALLAS 24 41 at OAKLAND 12 (Stockton, Calif.) Won 2, Lost 2 1963 27 HOUSTON 10 19 at Oakland 35 31 SAN DIEGO 25 16 at Kansas City 30 14 Buffalo 21 (Winston-Salem) Won 2, Lost 3 1964 20 at San Diego 34 7 Oakland 20 32 at HOUSTON 20 10 Kansas City 14 (Ft. Worth) 28 BOSTON 17 Won 2, Lost 3 1965 24 Kansas City 30 27 OAKLAND 17 (Salt Lake City) 6 San Diego 21 3 Houston 25 (San Antonio) 20 Oakland 30 (Sacramento) Won 1, Lost 4 1966 30 Kansas City 32 3 at Buffalo 25 28 MIAMI 16 (Memphis) 21 Oakland 52 Won 1, Lost 3 1967 2 Miami 19 (Akron) 13 DETROIT 7 14 MINNESOTA 9 21 OAKLAND 17 (N. Platte, Neb.) Won 3, Lost 1 1968 15 CINCINNATI 13 16 Minnesota 39 6 San Francisco 22 SAN DIEGO 3 (San Antonio) Oakland 23 (Portland) 67

Won 2, Lost 3

1969 6 at Minnesota 26 22 New Orleans 28 19 SAN FRANCISCO 15 10 Boston 26 (Jacksonville) 11 at Cincinnati 13 Won 1, Lost 4 1970 26 ST. LOUIS 16 7 Baltimore 24 7 S. Francisco 23 (Eugene, Ore.) 30 CHICAGO 17 (Salt Jaka City) 16 BOSTON 14 (Salt Lake City) Won 3, Lost 2 1971 13 Washington 17 10 Atlanta 27 (Memphis) 17 San Francisco 33 (Spokane) 14 MINNESOTA 7 17 at Chicago 33 Won 1, Lost 4 1972 0 at Washington 41 13 at St. Louis 17 27 at SAN FRANCISCO 24 49 NEW ENGLAND 24 13 Baltimore 20 Won 2, Lost 3 1973 10 at Washington 14 38 ST. LOUIS 17 7 at San Francisco 43 16 BUFFALO 14 10 Baltimore 17 Won 2, Lost 3 1974 19 New York Jets 41 27 MINNESOTA 21 10 at SAN FRANCISCO 3 31 at GREEN BAY 21 27 NEW ENGLAND 21 (at Spokane) 14 Atlanta 20 Won 4, Lost 2 1975 20 BALTIMORE 23 21 at New Orleans 24 27 HOUSTON 21 13 at Chicago O 10 at San Francisco 44 21 ST. LOUIS 17

# BRONCO ROAD HOMES

July	24 at Canton Ohio Holiday Inn
July	24—at Canton, Ohio—Holiday Inn (216) 494-2770
Aug.	8—at San Francisco—Ricky's Hyatt House (Palo Alto) — (415) 493-8000
Aug.	14-at Dallas-Marriott (214) 748-8551
Aug.	28-at St. Louis-Stouffer's (314) 241-9500
Sept.	12-at Cincinnati-Stouffer's (513) 721-8600
Oct.	10-at Houston-Marriott (713) 747-6200
Oct.	24-at Kansas City-Crown Center
	(816) 474-4400
Oct.	31-at Oakland-Edgewater Hyatt House
	(415) 562-6100
Nov.	14-at San Diego-PSA Islandia
	(714) 224-3541
Nov.	28—at New England—Newton Marriott
	(617) 969-1000
Dec.	12-at Chicago-Executive House
	(312) 346-7100

# The Record Book

# INDIVIDUAL LEADERS - CAREER

IN	DIVIDUA	L LEADER	s — c	AREER	
	1	TOTAL OFFEN	ISE		
Player Frank Tripucka Charley Johnson Floyd Little Steve Tensi Steve Ramsey	Yr 4 4 9 4 5	120 99 16	83 94	Yards 7651 7255 6366 5085 4363	Avg. 5.96 7.30 3.86 5.72 6.53
		RUSHING			
Player Floyd Little Otis Armstrong Don Stone Bobby Anderson Wendell Hayes Charlie Mitchell Jon Keyworth	Yr 9 3 4 4 3 3 4 2	16 33 31 31 31 31 31 31 31 31 31 31 31 31		Yards 6323 1652 1273 1281 1192 1142 1099	Avg. 3.83 5.16 3.89 4.09 3.84 3.27 4.18
		PASSING			
Player Frank Tripucka Steve Fensi Charley Johnson Steve Ramsey Mickey Slaughter John McCormick Best interception a Best average gain Best average gain	4 12 4 8 4 9 5 6 4 5 5 5 9 per attempt— per completion	-7.85—Don Bre n—17.09—Ma	rlin Brisco	3 be, 1968	TD Pct. 51 .518 38 .430 52 .533 24 .505 22 .522 17 .385 ux, 1963
	F	ASS RECEIVI	NG		
Player Lionel Taylor Al Denson Floyd Little Riley Odoms Bob Scarpito Haven Moses Gene Prebola	Yrs. 7 9 4 6 4 3	No. 543 250 215 146 145 106 100	Yds. 6875 4132 2417 2132 2439 1806 1419	17 50 32 9 17 24 17 4	
	PUNTING	G (100 or m	nore pur	nts)	
<b>Player</b> Jim Fraser Bob Scarpitto Bill Van Heusen		Yrs. 3 3 8		No. 202 248 543	Avg. 45.2 44.4 42.2
	PA	SS INTERCEP	TIONS		
Player Goose Gonsoulin Bill Thompson Charles Greer Willie Brown Calvin Jones Jim McMillin Goldie Sellers	Yrs. 7 7 7 4 3 3 2	No. 43 21 17 15 10 10		Yds. 542 542 125 195 88 176 102	Avg. 12.6 25.8 7.4 13.0 8.8 17.6 10.2
		PUNT RETUR	NS		
Player Bill Thompson Rick Upchurch Al Frazier Floyd Little Odell Barry Charlie Mitchell Charles Greer	<b>Yrs.</b> 7 1 2 9 2 5 <b>7</b>	No. 149 27 23 81 33 24 45		Yds. 1753 312 263 893 357 251 425	Avg. 11.76 11.56 11.43 11.02 10.82 10.46 9.44
	H	CICKOFF RETU	JRNS		
Player Rick Upchurch Abner Hayes Bill Thompson Odell Barry Floyd Little	Yrs. 1 2 7 2 9	No. 40 43 46 74 104		Yds. 1084 1130 1156 1856 2523	Avg. 27.10 26.28 25.13 25.08 24.26

- 73 -

## BRONCO INDIVIDUAL LEADERS - SINGLE SEASON

		SCORI	140				
Player Jim Turner	Yrs.	TD		PAT		G	Total
Gene Mingo	5 5	11		3-162 7-123		150	450
Floyd Little	9	54		0		0	324
Lionel Taylor	7	50		0		0	300
Al Denson Bob Scarpitto	7	32 25		0 1 (pas:		0	192
bob Starpino				i (pas	21	0	152
Diama	TC Year	DTAL O			v. 1		
Player Frank Tripucka	1960		Plays 515		Yards 3038		Avg. 5.90
Frank Tripucka	1962		442		2901		6.56
Charley Johnson	1973		353		2463		7.49
Charley Johnson Steve Tensi	1974		248 349		1963		7.93
Marlin Briscoe	1968		265		1919 1897		5.50
Jackie Lee	1964		308		1886		6.12
Best average gain	per play (125 c	or more p	olays)-7	.93—Ch	arley Jo	hnson,	1974
		RUSHI	NG				
Player Otis Armstrong	Year 197		Plays 263		Yards 1407		Avg. 5.35
Floyd Little	197		284		1133		3.99
Floyd Little	1973	3	256		979		3.82
Cookie Gilchrist	1965		252		954		3.79
Floyd Little Floyd Little	1970		209 216		901 859		4.30
Floyd Little	1969	9	146		729		4.99
Ion Keyworth	1975		182		725		3.98
Joe Dawkins Billy Joe	1973		160 154		706 642		4.41
		PASSI	NG				
Player	Year	Att.	Comp.	Int.	Yds.	TD	Pct.
rank Tripucka	1960	478	248	34	3038	24	.519
Frank Tripucka	1962 1973	440	240	22	2902	17	.545
Charley Johnson Steve Tensi	1969	346 286	184	17	2465	20 14	.532
	1974	244	136	9	1969	13	.556
Steve Tensi	1967	325	136 131	17	1915	16	.403
Steve Tensi Charley Johnson	1967 1972	325 238	136 131 132	17 14	1915 1783	16 14	.556 .403 .555
Steve Tensi Charley Johnson	1967 1972 voidance (50 o	325 238	136 131 132 passes)—	17 14 .042—Jo	1915 1783 ohn McC	16 14 ormick,	.403
Steve Tensi Charley Johnson Best interception a Best average gain j	1967 1972 voidance (50 o Steve per attempt—8.	325 238 r more p Tensi, 19 00—Stev	136 131 132 269; and 769; and 769; and	17 14 .042—Jo Pete Lis 1970.	1915 1783 ohn McC ke, 1970	16 14 formick,	.403
Charley Johnson Steve Tensi Charley Johnson Best interception a Best average gain 1 Highest average ga	1967 1972 voidance (50 o Steve per attempt—8. in per completi	325 238 r more p Tensi, 19 00—Stev ion—17.0	136 131 132 0asses)— 269; and 769; and 769; Marl	17 14 .042—Jo Pete Lis 1970.	1915 1783 ohn McC ke, 1970	16 14 formick,	.403
Steve Tensi Charley Johnson Best interception a Best average gain j	1967 1972 voidance (50 o Steve per attempt—8. in per completi	325 238 r more p Tensi, 19 00—Stev	136 131 132 269; and 269; and 269; Marl 29 Marl EIVING	17 14 .042—Jo Pete Lis 1970.	1915 1783 ohn McC ke, 1970	16 14 formick,	.403 .555 1963;
Steve Tensi Charley Johnson Best interception a Best average gain j dighest average ga Mayer Lionel Taylor	1967 1972 voidance (50 o Steve per attempt—8. in per completi PA Year 1961	325 238 r more p Tensi, 19 00—Stev ion—17.0 SS RECI No. 100	136 131 132 269; and 269; and 269; and 29 Marl EIVING Y	17 14 .042—Jo Pete Lis 1970. in Brisco <b>'ds.</b> 178	1915 1783 ohn McC ke, 1970 oe, 1968 <b>TD</b> 4	16 14 formick,	.403 .555 1963; Avg. 11.78
iteve Tensi Charley Johnson Best interception a lest average gain p lighest average ga Player Lionel Taylor Lionel Taylor	1967 1972 voidance (50 o Steve per attempt—8. in per completi PA Year 1961 1960	325 238 r more p Tensi, 19 00—Stev ion—17.0 SS RECI No. 100 92	136 131 132 069; and re Tensi, 09—Marl EIVING Y 1	17 14 .042—Ja Pete Lis 1970. in Brisco <b>'ds.</b> 178 235	1915 1783 ohn McC ke, 1970 oe, 1968 <b>TD</b> 4 12	16 14 formick,	.403 .555 1963; 1963; 11.78 13.42
Steve Tensi Charley Johnson Best interception a Best average gain ; dighest average ga Hayer Lionel Taylor Lionel Taylor Lionel Taylor	1967 1972 voidance (50 o Steve per attempt—8. in per completi PA Year 1961	325 238 r more p Tensi, 19 00—Stev ion—17.0 SS RECI No. 100	136 131 132 269; and re Tensi, 09—Marl EIVING Y 1 1 1	17 14 .042—Jo Pete Lis 1970. in Brisco <b>'ds.</b> 178	1915 1783 ohn McC ke, 1970 oe, 1968 <b>TD</b> 4 12 6	16 14 formick,	.403 .555 1963; 1963; 11.78 13.42 13.31
Steve Tensi Charley Johnson Best interception a Best average gain ; Highest average ga Player Lionel Taylor Lionel Taylor Lionel Taylor Lionel Taylor Lionel Taylor	1967 1972 voidance (50 o Steve per attempt—8. in per completi PA Year 1961 1965 1965 1963 1963	325 238 r more p Tensi, 19 00—Stev ion—17.0 SS RECI No. 100 92 85 78 77	136 131 132 069; and re Tensi, 09—Marl EIVING 1 1 1	17 14 .042—Ja Pete Lis 1970. in Brisco <b>'ds.</b> 178 235 131 104 908	1915 1783 ohn McC ke, 1970 oe, 1968 <b>TD</b> 4 12	16 14 formick,	.403 .555 1963; 1963; 11.78 13.42
Steve Tensi Charley Johnson Best interception a Best average gain ; Highest average ga Player Lionel Taylor Lionel Taylor Lionel Taylor Lionel Taylor Lionel Taylor Best average gain	1967 1972 voidance (50 o Steve per attempt—8. in per completi PA Year 1961 1965 1965 1963 1963	325 238 r more p Tensi, 19 00—Stev ion—17.0 SS RECI No. 100 92 85 78 77 20 or mo	136 131 132 069; and re Tensi, 09—Marl EIVING 1 1 1	17 14 .042—Ja Pete Lis 1970. in Brisco <b>'ds.</b> 178 235 131 104 908	1915 1783 ohn McC ke, 1970 oe, 1968 <b>TD</b> 4 12 6 10	16 14 formick,	.403 .555 1963; 1963; 11.78 13.42 13.31 14.15
Steve Tensi Charley Johnson Sest interception a Sest average gain ; dighest average ga Player Lionel Taylor Lionel Taylor Lionel Taylor Lionel Taylor Lionel Taylor Sest average gain	1967 1972 voidance (50 o Steve per attempt—8, in per complete PA Year 1961 1960 1965 1963 1962 per reception (2	325 238 r more p Tensi, 19 00—Stev ion—17.0 SS RECI No. 100 92 85 78 77 20 or mo	136 131 132 269; and re Tensi, 09—Marl EIVING Y 1 1 1 1	17 14 .042—Ja Pete Lis 1970. in Brisco <b>'ds.</b> 178 235 131 104 908	1915 1783 ohn McC ke, 1970 oe, 1968 <b>TD</b> 4 12 6 10	16 14 formick,	.403 .555 1963; 1963; 11.78 13.42 13.31 14.15
Steve Tensi Charley Johnson Best interception a Best average gain ; flighest average gain flayer Lionel Taylor Lionel Taylor Lionel Taylor Lionel Taylor Lionel Taylor Best average gain 21.10 Player	1967 1972 voidance (50 o Steve per attempt—8, in per complete PA Year 1961 1960 1965 1963 1962 per reception (2	325 325 325 325 325 325 325 325 325 325	136 131 132 269; and re Tensi, 09—Marl EIVING Y 1 1 1 1	17 14 .042—Ja Pete Lis 1970. in Brisco 7ds. 178 235 131 104 908 tions]—	1915 1783 ohn McC ke, 1970 De, 1968 TD 4 12 6 10 4	16 14 formick,	.403 .555 1963; 11.78 13.42 13.31 14.15 11.79 <b>Avg.</b>
Steve Tensi Charley Johnson Best interception a Best average gain ; dighest average gain Lionel Taylor Lionel Taylor Lionel Taylor Lionel Taylor Best average gain 21.10 Player Im Fraser	1967 1972 voidance (50 o Steve per attempt—8, in per complete PA Year 1961 1960 1965 1963 1962 per reception (2	325 238 r more j 1900—Stevion—17.0 SS RECI No. 100 92 85 85 78 77 20 or moro, 1963. PUNTII Year 1963	136 131 132 269; and re Tensi, 09—Marl EIVING Y 1 1 1 1	17 14 .042—Jc Pete Lis 1970. in Brisco 'ds. 178 235 131 104 908 tions]—	1915 1783 ohn McC ke, 1970 obe, 1968 <b>TD</b> 4 10 4 10 4	16 14 formick,	.403 .555 1963; 1963; 11.78 13.42 13.31 14.15 11.79 <b>Avg.</b> 46.09
iteve Tensi Charley Johnson Best interception a Best interception a Best average gain ; dighest average gain ionel Taylor ionel Taylor ionel Taylor ionel Taylor ionel Taylor Best average gain 21.10 Player im Fraser iob Scarpitto	1967 1972 voidance (50 o Steve per attempt—8, in per complete PA Year 1961 1960 1965 1963 1962 per reception (2	325 325 325 325 325 325 325 325 325 325	136 131 132 269; and re Tensi, 09—Marl EIVING Y 1 1 1 1	17 14 .042—Ja Pete Lis 1970. in Brisco 7ds. 178 235 131 104 908 tions]—	1915 1783 ohn McC ke, 1970 obe, 1968 <b>TD</b> 4 10 4 10 4	16 14 formick,	.403 .555 1963; 11.78 13.42 13.31 14.15 11.79 <b>Avg.</b> 46.09 45.79
iteve Tensi Charley Johnson Sest interception a Sest interception a Sest average gain ; lighest average gain ; ionel Taylor ; ionel Taylor ; ione ; ; ione ; ; ione ; ; ione ; ione ; ; ione ; ione ; ione ; ione ; ione ; ione ; ; ione ; ione ; ; io	1967 1972 voidance (50 o Steve per attempt—8, in per complete PA Year 1961 1960 1965 1963 1962 per reception (2	325 238 r more p Tensi, 19 00—Stev ion—17.0 SS RECI No. 100 95 85 77 20 or mo o, 1963. PUNTII Year 1966 1973 1966	136 131 132 269; and re Tensi, 09—Marl EIVING Y 1 1 1 1	17 14 .042—J4 Pete Lis 1970. in Brisco 7ds. 178 235 131 104 908 tions]— Ne 76 69 105	1915 1783 ohn McC ke, 1970 oe, 1968 <b>TD</b> 4 12 6 10 4	16 14 formick,	.403 .555 1963; 1963; 11.78 13.42 13.31 14.15 11.79 <b>Avg.</b> 46.09 45.13 44.88
iteve Tensi Charley Johnson Jest interception a Jest average gain j lighest average gain lighest average gain ionel Taylor ionel Taylor ionel Taylor ionel Taylor ionel Taylor Sest average gain 21.10 layer im Fraser ob Scarpitto iob Scarpitto	1967 1972 voidance (50 o Steve per attempt—8, in per complete PA Year 1961 1960 1965 1963 1962 per reception (2	325 325 325 325 325 325 325 325 325 325	136 131 132 269; and re Tensi, 09—Marl EIVING Y 1 1 1 1	17 14 .042—Jt Pete Lis 1970. in Brisco ds. 178 235 131 104 908 tions]—	1915 1783 ohn McC ke, 1970 oe, 1968 <b>TD</b> 4 12 6 10 4	16 14 formick,	.403 .555 1963; 11.78 13.42 13.31 14.15 11.79 <b>Avg.</b> 46.09 45.79 45.13
Steve Tensi Charley Johnson Sest interception a Sest interception a Sest average gain p lighest average gain Lionel Taylor Lionel Taylor Lionel Taylor Lionel Taylor Sest average gain 21.10 Player Jim Fraser Jil Van Heusen Sob Scarpitto Jil Van Heusen Sob Scarpitto Jim Fraser	1967 1972 voidance (50 o Steve per attempt—3. in per completi PA Year 1961 1960 1965 1963 1962 per reception (2 0—Bob Scarpitt	325 325 325 325 325 325 325 325 325 325	136 131 132 24569; and 2669; and 266	17 14 .042—J4 Pete Lis 1970. in Brisco 7ds. 178 235 131 104 908 tions]— Ne 76 69 105	1915 1783 ohn McC ke, 1970 oe, 1968 <b>TD</b> 4 12 6 10 4	16 14 formick,	.403 .555 1963; 1963; 11.78 13.42 13.31 14.15 11.79 <b>Avg.</b> 46.09 45.13 44.88
Steve Tensi Charley Johnson Sest interception a Sest interception a Sest average gain ; dighest average gain ; dighest average gain Lionel Taylor Lionel Taylor Lionel Taylor Lionel Taylor Sest average gain 21.10 Player Jim Fraser Job Scarpitto Sob Scarpitto Jim Fraser Jim Fraser	1967 1972 voidance (50 o Steve per attempt—8: in per completi PA Year 1961 1963 1963 1963 1963 1963 1963 1963	325 238 r more p Tensi, 19 00—Stev ion—17.0 SS RECL No. 100 92 85 77 20 or mo 0, 1963. 1964 1973 1964 1973 1964 1973	136 131 132 269; and ce Tensi, 29—Marl EIVING Y 1 1 1 1 1 1 1 1 1 1 1 1 1 1 1 1 1 1	17 14 .042—Jd Pete Lis 1970. in Brisco rds. 178 235 131 104 908 tions]— Ne 78 76 876 69 105 70	1915 1783 shn McC ke, 1970 be, 1968 TD 4 12 6 10 4	16 14 formick,	403 .555 1963; 11.78 13.42 14.15 11.79 44.09 45.73 44.88 44.61
iteve Tensi Charley Johnson Sest interception a lest average gain ; lighest average gain lighest average gain lionel Taylor ionel Taylor ionel Taylor ionel Taylor ionel Taylor Sest average gain 21.10 Player im Fraser lob Scarpitto ill Van Heusen lob Scarpitto im Fraser lob Scarpitto im Fraser	1967 1972 voidance (50 o Steve per attempt—8: in per completi PA Year 1960 1963 1963 1963 1963 1963 1963 1963 1963	325 325 326 more fremsi, 15 00—5tev ion—17.0 SS RECI No. 100 92 85 78 77 20 or mo o, 1963. PUNTII Year 1963 1967 1967 1967 1967 1967	136 131 132 24569; and 2669; and 266	17 14 .042—Jd Pete Lis 1970. in Brisco rds. 178 235 131 104 908 bions)— Ne 78 76 69 1055 70 70 70 70 70 70 70 70 70 70 70 70 70	1915 1783 shn McC ke, 1970 be, 1968 TD 4 12 6 10 4 12 6 10 4	16 14 formick,	403 .555 1963; 11.78 13.42 13.41 14.15 11.79 <b>Avg.</b> 46.09 45.79 45.13 44.88 44.61
Steve Tensi Charley Johnson Sest interception a Sest interception a Sest interception a Sest average gain ; dighest average gain ionel Taylor ionel Taylor ionel Taylor ionel Taylor ionel Taylor ionel Taylor ionel Taylor ionel Taylor Sest average gain 21.10 Player Im Fraser Sob Scarpitto Sill Van Heusen Sob Scarpitto Im Fraser Sob Scarpitto Im Fraser Sody Little Sill Thompson N Frazier	1967 1972 voidance (50 o Steve per attempt—8. in per completi PA Year 1960 1965 1965 1963 1962 per reception (2 D—Bob Scarpitt Year 1967 1974	325 328 r more p Tensi, 19 00—Stev ion—17.( 55 RECI No. 100 92 20 or mo o, 1963. PUNTII Year 1963 1964 1973 1964 JNT REI	136 131 132 132 132 132 132 Passes)- Possion teresting t	17 14 .042—Jd. Pete Lis 1970. in Brisco ds. 178 235 131 104 908 tions}— <b>Ne</b> 78 76 69 1055 70 70 70 70 70 70 70	1915 1783 0hn McCke, 1970 0e, 1968 <b>TD</b> 4 12 6 10 4 10 4	16 14 formick,	403 .555 1963; 11.78 13.42 13.41 14.15 11.79 <b>Avg.</b> 46.09 45.79 45.73 44.88 44.61 <b>Avg.</b> 16.87 13.46
iteve Tensi Charley Johnson Sest interception a Sest interception a Sest interception a Sest average gain p lighest average gain ionel Taylor ionel Taylor ionel Taylor Sest average gain 21.10 Player im Fraser Sob Scarpitto Scarpitto III Van Heusen Sob Scarpitto Im Fraser Sob Scarpitto Im Fraser Sob Scarpitto Im Fraser	1967 1972 voidance (50 o Steve in per completi 1961 1963 1963 1963 1963 1963 1963 1965 1963 1965 1965 1965 1967 1967 1967 1974 1961	325 325 326 327 328 328 328 329 320 329 320 329 320 320 320 320 320 320 320 320 320 320	136 131 132 269; and 269; and 269; and 269; and 269; and 1 1 1 1 1 1 1 1 1 1 1 1 1 1 1 1 1 1 1	17 14 .042—Ju Pete Lis 1970. in Brisco ds. 178 235 131 104 908 tions}— Ne 78 76 69 9105 70 105 70 105 70	1915 1783 shn McCke, 1970 be, 1968 TD 4 12 6 10 4 4 2 6 10 4 4 70 50 50 31 47	16 14 formick,	403 .555 1963; 11.78 <b>Avg.</b> 43.42 13.41 11.79 <b>Avg.</b> 45.79 45.13 44.88 44.61 16.87 13.46
iteve Tensi Charley Johnson Sest interception a Sest interception a Sest interception a Sest average gain ; dighest average gain ; ionel Taylor ionel Taylor ionel Taylor ionel Taylor ionel Taylor ionel Taylor ionel Taylor ionel Taylor Sest average gain 21.10 Nayer im Fraser iob Scarpitto im Fraser iob Scarpitto im Fraser Sold Little Sill Thompson VI Frazier Sdell Barry ill Thompson	1967 1972 voidance (50 o Steve per attempt—8. in per completi PA Year 1960 1965 1965 1963 1962 per reception (2 D—Bob Scarpitt Year 1967 1974	325 238 r more p Tensi, 19 00—Stev ion—17.0 SS RECI No. 100 92 92 92 85 77 20 or mo 0, 1963. 1964 1973 1964 1973 1964 JNT REI	136 131 132 132 132 132 132 Passes)- Possion teresting t	17 14 .042—Jd. Pete Lis 1970. in Brisco rds. 178 235 131 104 908 vions)— <b>Ne</b> 76 69 105 70 70 <b>Y</b> 2 3 3 2 2 3 3 3 3 2 3 3 3 3 3 3 3 3 3	1915 1783 0hn McCke, 1970 0e, 1968 <b>TD</b> 4 12 6 10 4 10 4	16 14 formick,	403 .555 1963; 11.78 13.42 13.42 13.41 14.15 11.79 <b>Avg.</b> 46.09 45.79 45.13 44.88 44.61 <b>Avg.</b> 16.87 13.46
iteve Tensi Charley Johnson Sest interception a Sest interception a Sest interception a Sest average gain ; dighest average gain ; ionel Taylor ionel Taylor ionel Taylor ionel Taylor ionel Taylor ionel Taylor ionel Taylor ionel Taylor Sest average gain 21.10 Nayer im Fraser iob Scarpitto im Fraser iob Scarpitto im Fraser Sold Little Sill Thompson VI Frazier Sdell Barry ill Thompson	1967 1972 voidance (50 o Steve per attempt—8, in per completi PA Year 1960 1965 1962 per reception (2 0—Bob Scarpitt Year 1967 1974 1964 1973 1975	325 325 328 r more press, 15 00—Stevion—17.0 SS RECI No. 100 92 85 78 77 20 or more 0, 1963. 1963 1963 1964 1973 1964 1973 1964 1973 1967 1964 1973 1967 1964 NNT REI	136 131 132 269; and re Tensi, 99—Marl EIVING Y 1 1 1 1 1 1 1 1 1 1 1 1 1 1 1 1 26 16. 16 26 18 12 20	17 14 .042—Jd. Pete Lis 1970. in Brisco rds. 178 235 131 104 908 vions)— <b>Ne</b> 76 69 105 70 70 <b>Y</b> 2 3 3 2 2 3 3 3 3 2 3 3 3 3 3 3 3 3 3	1915 1783 5hn McCke, 1970 be, 1968 <b>TD</b> 4 12 6 10 4 10 4 2 6 10 4 70 50 31 47 66	16 14 formick,	403 .555 1963; 11.78 13.42 13.42 13.41 14.15 11.79 <b>Avg</b> 46.09 44.60 44.61 44.88 44.61 16.87 13.46 12.83 12.25
Steve Tensi Charley Johnson Sest interception a Sest interception a Sest average gain p dighest average gain line Taylor Jonel Taylor Jonel Taylor Jonel Taylor Jonel Taylor Jonel Taylor Jonel Taylor Jonel Taylor Jonel Taylor Jonel Taylor Sest average gain 21.10 Nayer Jim Fraser Job Scarpitto Jill Yan Heusen Job Scarpitto Jill Thompson Al Frazier Odell Barry Jill Thompson Jill Thompson	1967 1972 voidance (50 o Steve per attempt—8. in per completi 1960 1965 1963 1963 1963 1963 1965 0—Bob Scarpitt Vear 1967 1964 1974 1964 1973 1975 KICI Year	325 328 r more p Tensi, 19 00—Stev ion—17.0 SS RECI No. 100 92 92 85 77 20 or mo 0, 1963. PUNTII Year 1966 1973 1964 JNT REI N KOFF RI	136 131 132 269; and re Tensi, 99—Marl EIVING Y 1 1 1 1 1 1 1 1 1 1 1 1 1 1 1 1 1 1	17 14 .042—J4 Pete Lis 1970. in Brisco ds. 178 235 131 104 908 tions)— Ne 78 76 69 105 70 70 70 70 70 70 105 70	1915 1783 5hn McCke, 1970 be, 1968 <b>TD</b> 4 12 6 10 4 10 4 2 6 10 4 70 50 31 47 66	16 14 formick,	403 .555 1963; 11.78 13.42 13.42 13.41 14.15 11.79 <b>Avg</b> 46.09 45.79 45.13 14.88 44.61 <b>Avg</b> 16.87 13.46 2.83 12.25
iteve Tensi Charley Johnson Best interception a best interception a lest average gain ; lighest average gain lighest average gain ionel Taylor ionel Taylor ionel Taylor ionel Taylor ionel Taylor ionel Taylor dest average gain 21.10 Player im Fraser iob Scarpitto im Fraser iob Scarpitto im Fraser iob Scarpitto im Fraser iody Little Sill Thompson ill Thompson	1967 1972 voidance (50 o Steve per attempt—8. in per completi PA Year 1960 1965 1965 1963 1962 per reception (2 0—80b Scarpitt Year 1967 1964 1964 1965 1965 1965 1965 1965 1965 1965 1974 1961 1964 1973 1975 KICI Year	325 328 r more r Tensi, 15 00—Stev ion—17.( SS RECI No. 100 92 85 77 20 or mo o, 1963. PUNTII Year 1963 1964 1973 1964 JNT REI N KOFF RI	136 131 132 269; and fe Tensi, 9—Marl EIVING Y 1 1 1 1 1 1 1 1 1 1 1 1 1 1 1 1 1 1	17 14 .042—J4 Pete Lis 1970. in Brisco ds. 178 235 131 104 908 tions}— Ne 78 76 69 1055 70 70 70 70 70 70 70 70 70 70 70 70 70	1915 1783 0hn McCke, 1970 0e, 1968 <b>TD</b> 4 12 6 10 4 10 4 10 4	16 14 formick,	403 .555 1963; 11.78 13.42 13.31 14.15 11.79 <b>Avg.</b> 46.09 45.13 44.88 44.61 <b>Avg.</b> 12.83 12.25 12.20 12.15 <b>Avg.</b>
Steve Tensi Charley Johnson Sest interception a Sest interception a Sest average gain p lighest average gain lighest average gain ionel Taylor ionel Taylor ionel Taylor ionel Taylor Sest average gain 21.10 Player lim Fraser Sob Scarpitto Sill Van Heusen Sob Scarpitto lim Fraser Player loyd Little Sill Thompson Al Frazier Delell Barry Sill Thompson Sill Thompson Soldel Sellers	1967 1972 voidance (50 o Steve per attempt—8. in per completi 1961 1963 1963 1963 1963 1963 1963 1963	325 328 r more p Tensi, 19 00—Stev ion—17.0 SS RECI No. 100 98 77 20 or moo o, 1963. 1963 1964 197 1964 JNT REI N KOFF RI	136 131 132 269; and fer Tensi, 99—Marl EIVING Y 1 1 1 1 1 1 1 1 1 1 1 1 1 1 1 1 1 1	17 14 .042—Jd Pete Lis 1970. in Brisco rds. 178 235 131 104 908 76 69 908 76 69 1055 70 70 70 70 70 70 70 70 70 70 70 70 70	1915 1783 shn McCke, 1970 be, 1968 TD 4 10 4 10 4 10 4 10 4 50 31 47 66 58 ds. 13 40	16 14 formick,	403 .555 1963; 11.78 <b>Avg.</b> 13.42 13.31 14.15 11.79 <b>Avg.</b> 46.09 45.13 11.79 <b>Avg.</b> 44.88 44.61 <b>Avg.</b> 13.46 12.85 12.20 12.15 <b>Avg.</b> 28.50
Steve Tensi Charley Johnson Best interception a Best interception a Best average gain ; Highest average gain Lionel Taylor Lionel Taylor Lionel Taylor Lionel Taylor Cionel Taylor Cionel Taylor Cionel Taylor Best average gain 21.10 Player Best average gain 21.10 Player Star Composition Sold Scarpitto Bill Yon Heusen Sold Scarpitto Bill Thompson N Frazier Odell Barry Sill Thompson Soldie Sellers Sill Thompson Soldie Sellers A Frazier	1967 1972 voidance (50 o Steve per attempt—8. in per completi 1960 1965 1963 1963 1963 1963 1964 1965 1965 1967 1974 1967 1974 1961 1964 1973 1975 KICI Year 1969 1966	325 328 r more r Tensi, 19 00—Stev ion—17.0 SS RECI No. 100 92 85 77 20 or mo o, 1963. PUNTII Year 1966 1973 1966 1973 1964 JNT REI N KOFF RI N	136 131 132 269; and re Tensi, 99—Marl EIVING Y 1 1 1 1 1 1 1 1 1 1 1 1 1 1 1 1 1 1	17 14 .042—Jd. Pete Lis 1970. in Brisco rds. 178 235 131 104 908 tions)— Ne 76 69 1055 70 70 Yi 2 2 3 3 2 5 5 5 5 5 5 5	1915 1783 0hn McCke, 1970 0e, 1968 <b>TD</b> 4 12 6 10 4 10 4 10 4 10 4 50 31 4 70 50 31 47 66 558 40 004	16 14 formick,	403 .555 1963; 11.78 13.42 13.41 14.15 11.79 <b>Avg.</b> 46.09 45.13 14.15 11.79 <b>Avg.</b> 12.83 12.25 12.20 12.15 <b>Avg.</b> 12.28,00
Steve Tensi Charley Johnson Sest interception a Sest interception a Sest average gain p lighest average gain lighest average gain ionel Taylor ionel Taylor ionel Taylor ionel Taylor Sest average gain 21.10 Player lim Fraser Sob Scarpitto Sill Van Heusen Sob Scarpitto lim Fraser Player loyd Little Sill Thompson Al Frazier Delell Barry Sill Thompson Sill Thompson Soldel Sellers	1967 1972 voidance (50 o Steve per attempt—8. in per completi 1961 1963 1963 1963 1963 1963 1963 1963	325 328 r more r Tensi, 19 00—Stev ion—17.0 SS RECI No. 100 92 85 77 20 or mo 0, 1963. 1964 1973 1964 JNT REI N KOFF RI N	136 131 132 269; and fer Tensi, 99—Marl EIVING Y 1 1 1 1 1 1 1 1 1 1 1 1 1 1 1 1 1 1	17 14 .042—Jd. Pete Lis 1970. in Brisco rds. 178 235 131 104 908 tions}— <b>Ne</b> 708 708 708 709 1055 700 70 70 70 70 70 70 70 70 70 70 70 70	1915 1783 0hn McCke, 1970 0e, 1968 <b>TD</b> 4 12 6 10 4 10 4 10 4 10 4 50 31 4 70 50 31 47 66 558 40 004	16 14 formick,	403 .555 1963; 11.78 <b>Avg.</b> 13.42 13.31 14.15 11.79 <b>Avg.</b> 46.09 45.79 45.13 11.79 <b>Avg.</b> 16.87 16.87 12.25 12.20 12.15 <b>Avg.</b> 28.42

# PASS INTERCEPTIONS

Player	Year	No.	Yds.		Avg.
Goose Gonsoulin	1960	11	98		8.91
Willie Brown	1964	9	140		15.56
Goose Gonsoulin	1964	7 125			17.86
Goose Gonsoulin	1962	7	88		12.57
Goldie Sellers	1967	7	78		11.14
		SCORING			
Player	Yea	r TD	PAT	FG	Total
Gene Mingo	196		32-34	27-39	137
Gene Mingo	196	0 6	33-36	18-28	123
Jim Turner	197	3 0	40-40	22-33	106
Jim Turner	197	2 0	37-38	20-29	97
Jim Turner	197	1 0	18-18	25-38	93
Jim Turner	197	5 0	23-28	21-29	86
Gene Mingo	196	3 0	35-35	16-29	83
Bobby Howfield	197	5 0 3 0 0 0	27-28	18-32	83 81
		participation and			

#### Best percentage kicking conversions-

1.000-Jim Turner, 1973 (40 of 40)
1.000-Jim Turner, 1972 (37 of 37)
1.000-Gene Mingo, 1963 (35 of 35)
1.000-Gary Kroner, 1965 (32 of 32)
1.000-Bobby Howfield, 1968 (30 of 30)
1.000-Gary Kroner, 1966 (20 of 20)
1.000-Jim Turner, 1971 (18 of 18)
1.000-Jack Hill, 1961 (16 of 16)

Best field goal percentage-.724—Jim Turner, 1975 (21 of 29)

# INDIVIDUAL RECORDS - SINGLE GAME

### TOTAL OFFENSE

Most rushing and passing plays— 56—Mickey Slaughter, at Houston, 12/20/64 56—Frank Tripucka, at Buffalo, 9/15/62 Most yards gained-447—Frank Tripucka, at Buffalo, 9/15/62 445—Charley Johnson, vs. K.C., 11/24/74 Best average gain per play (10 or more plays)—
 1358—Charley Johnson, vs. Kansas City, 9/21/75
 12.82—Charley Johnson, vs. N. England 12/17/72
 12.45—Charley Johnson, vs. Oakland, 10/22/72 RUSHING Most times carried ball— 32—Cookie Gilchrist, at Boston, 9/24/65 31—Otis Armstrong, vs. Houston, 12/8/74

Most yards gained— 183—Otis Armstrong, vs. Houston, 12/8/74 166—Floyd Little, at Cincinnati, 10/19/69

Best average gain per rush (8 or more rushes)— 11.00—Dave Rolle, vs. Oakland, 10/2/60 10.38—Billy Joe, at Boston, 10/18/63

Longest scoring run-82-Gene Mingo, vs. Oakland, 10/5/62 80-Floyd Little at San Francisco, 10/25/70 72-Joe Dawkins, at Kansas City, 10/7/73

Longest non-scoring run-68—Henry Bell, vs. Los Angeles, 10/16/60 63—Jim Krieg, vs. San Diego, 12/10/72

#### FORWARD PASSING

Most passes attempted— 56—Frank Tripucka, at Buffalo, 9/15/62 53—Mickey Slaughter, at Houston, 12/20/64
Most passes completed— 34—Mickey Slaughter, at Houston, 12/20/64 30—Frank Tripucka, vs. Houston, 11/6/60
Most passes had intercepted— 6—Don Horn, at Green Bay, 9/26/71 6—George Herring, at Houston, 11/26/61 5—Mickey Slaughter, Frank Tripucka (twice each), Pete Liske at Buffalo, 9/28/69 5—Al Pastrana, at Kansas City, 12/6/70 5—Charley Johnson, vs. San Francisco, 9/23/73
Most yards passing- 447Frank Tripucka, at Buffalo, 9/15/62 445Charley Johnson, vs. K.C., 11/18/74
Best completion percentage—(10 or more passes)— 833—Steve Ramsey, vs. Cleveland, 10/19/75 .765—Charley Johnson, at Oakland, 10/22/72 .765—Pete Liske, vs. Cincinnati, 12/14/69 .733—Frank Tripucka, vs. Dallas, 10/8/61

Most touchdown passes-5-Frank Tripucka, vs. Buffalo, 10/28/62 Andre Johnson, at Houston, 10/14/73
 Amarlin Briscoe, vs. Buffalo, 11/24/68
 Don Breaux, vs. Buffalo, 11/3/63
 Frank Tripucka, vs. Boston, 10/23/60

Most consecutive games with TD pass— 10—Charley Johnson, 1973-74 (last 8 games of '73 and first 4 of 1974) 9-Frank Tripucka, 1962 (span of 10 games, missed one game)

8-Steve Tensi, 1967 8-Frank Tripucka, 1960-61

Most consecutive completions— 11—Steve Tensi, at San Diego, 11/23/69 10—Frank Tripucka, vs. Dallas, 10/8/61 9—Frank Tripucka, at New York, 9/30/62

#### Longest scoring pass-

97—George Shaw—Jerry Tarr, at Boston, 9/21/62 96—Frank Tripucka—Al Frazier, at Butfalo, 9/15/62 90—John McCormick—Bob Scarpitto, vs. Houston, 10/17/65 90—Charley Johnson—Rick Upchurch, vs. Kansas City, 9/21/75

Longest non-scoring pass— 74—Don Horm—Floyd Little, vs. Oakland, 10/10/71 74—Pete Lisks—Billy Van Heusen, at New Orleans, 11/22/70 72—Charley Johnson—Floyd Little, vs. Oakland, 10/10/71 71—Pete Liske—Frank Quayle, vs. Cincinnati, 12/14/69

#### PASS RECEIVING

#### Most pass receptions-

13—Bobby Anderson, vs. Chicago, 9/30/73 13—Lionel Taylor, vs. Oakland, 11/29/64 12—Lionel Taylor, at Boston, 9/21/62

Most yards gained-

199—Lionel Taylor, vs. Buffalo, 11/27/60 172—Lionei Taylor, vs. Puffalo, 9/19/65 171—Lionel Taylor, at Los Angeles. 12/10/60

#### Most touchdown receptions-

3-Haven Moses, at Houston, 10/14/73 3-Bob Scarpitto, at Buttalo, 12/18/66 3-Lionel Taylor, vs. Buffalo, 11/27/60

#### PUNTING

Most Punts— 12—Bob Scarpitto, at Oakland, 9/10/67 12—Billy Van Heusen, vs. Cincinnati, 10/6/68

Best punting average (4 or more punts)-53.75-Bob Scarpitto, vs. San Diego, 10/22/67

Longest punt-

Junt— 78—Bill Van Heusen, vs. Dallas, 12/2/73 75—Jim Fraser, at Oakland, 10/14/62 75—Jim Fraser, vs. Boston, 11/11/62 73—Bob Scarpitto, vs. Boston, 9/3/67 72—Bob Scarpitto, vs. San Diego, 10/22/67 72—Billy Van Heusen, vs. Oakland, 10/22/73

#### PUNT RETURNS

Most punt returns— 7—Rick Upchurch, vs. San Diego, 11/30/75 7—Bill Thompson, at K.C., 10/6/74 6—Floyd Little, at Kansas City, 12/6/70 6—Bill Thompson, at San Diego, 11/8/70 6—Floyd Little, at Boston, 11/3/68 6—Al Frazier, vs. Buffalo, 11/19/61

#### Most yards, punt returns-

103—Bill Thompson, at K.C., 10/6/74 103—Bill Thompson, at K.C., 10/6/74 102—Floyd Little, at New York, 12/3/67 91—Bill Thompson, vs. Kansas City, 10/5/69 90—Floyd Little, at Houston, 11/17/68

Longest scoring punt return-

76—Gene Mingo, at Boston, 9/9/60 72—Floyd Little, at New York, 12/3/67 67—Floyd Little, at Houston, 11/17/68

Longest non-scoring punt return— 60—Bill Thompson, at K.C., 10/6/74 59—Bill Thompson, vs. New England, 12/17/72 54—Charlie Mitchell, at Buffalo, 9/20/64

#### KICKOFF RETURNS

Mest kickoff returns-7-Odell Barry, at Kansas City, 11/1/64 6-Rick Upchurch, vs. Cleveland, 10/19/75 6-Randy Montgomery, at San Diego, 9/24/72 5-Fifteen players

- 76 -

Mest yards, kickoff returns-201—Randy Montgomery, at San Diego, 9/24/72 197—Rick Upchurch vs. Cleveland, 10/19/75 185-Floyd Little, at Miaml, 9/17/67 161-Odell Barry, vs. Boston, 10/4/64 161-Al Frazier, vs. Kansas City, 9/7/63

Lengest scoring kickoff return— 100—Goldie Sellers, vs. Houston, 10/2/66 100—Nemiah Wilson, at Kansas City, 10/8/66

Longest non-scoring kickoff return— 89—Floyd Little, vs. Oakland, 11/10/68 88—Randy Montgomery, at Oakland, 10/22/72 77—Lew Scott, vs. Kansas City, 10/23/66

#### FUMBLE RETURNS

Longest scoring fumble return— 80—Bill Thompson, vs. Oakland, 10/22/73 69—Bud McFadin, vs. New York, 11/22/62

#### PASS INTERCEPTIONS

Most passes intercepted-4-Willie Brown, vs. New York, 11/15/64 4-Goose Gonsoulin, at Buffalo, 9/18/60

Most yards, interceptions returned— 91—Willie Brown, vs. New York, 11/15/64 70—Nemiah Wilson, vs. Kansas City, 12/17/67 70—Lercy Moore, at Boston, 11/20/64

Longest scoring interception return— 70—Nemiah Wilson, vs. Kansas City, 12/17/67 65—Nemiah Wilson, vs. San Diego, 11/7/65

Longest non-scoring interception return-70-Leroy Moore, at Boston, 11/20/64 65-Buddy Alliston, at Buffalo, 9/18/60

#### SCORING

#### Most touchdowns scored-

3—Otis Armstrong, vs. Houston, 12/8/74 3—Jon Keyworth, vs. K.C., 11/18/74 3—Floyd Little, vs. Cincinnati, 9/16/73 3—Haven Moses, at Houston, 10/14/73 Floyd Little, vs. Minnesota, 10/15/72
 Bob Scarpito, at Buffalo, 12/18/66
 Don Stone, at San Diego, 11/4/62
 Lionel Taylor, vs. Buffalo, 11/27/60

Most kicking conversions attempted— 6—Jim Turner, at Houston, 10/14/73 (made all six) 6—Jim Turner, vs. New England, 12/17/72 (made all six)

Most field goals attempted--Gene Mingo, vs. San Diego, 10/6/63

Most field goals made-5-Gene Mingo, vs. San Diego, 10/6/63

Longest field goal-

Goal—
 Jim Turner, vs. Cleveland, 10/19/75
 53—Jim Turner, vs. Oakland, 11/2/75
 53—Bobby Howfield, vs. San Diego, 12/13/70
 53—Gene Mingo, vs. San Diego, 9/7/62

Most points scored-

21—Gene Miggo, at Los Angeles, 12/10/60 20—Bob Scarpitto, at Buffalo, 12/18/66 20-Gene Mingo, vs. San Diego, 10/6/63

### TEAM RECORDS - SINGLE GAME

#### SCORING

Most points scoredns scored 50 Vs. San Diego, 10/6/63 48—at Houston, 10/14/73 45—Vs. New England, 12/17/72 45—Vs. New York, 11/22/62

Largest margin of victory-37--Vs. Oakland, 10/5/62 (44-7) 28--at Houston, 10/14/73 (48-20) 28--Vs. Boston, 9/14/69 (35-7) 27--at Cleveland, 10/24/71 (27-0)

Most points, one half— 33—Vs. San Diego, 10/6/63 32—Vs. New York, 11/22/62

Most points, one quarter-26—At New York, 12/3/67 24—Vs. San Diego, 10/6/63 24—Vs. Buffalo, 11/27/60

-77-

#### TOTAL OFFENSE

Most total plays-86-Vs. San Diego, 11/30/75

Most yards, total offense-532—Vs. K.C., 11/18/74 505—Vs. San Diego, 9/7/62 492—Vs. Houston, 11/6/60

Highest average gain per play-8.56-Vs. San Diego, 9/7/62

#### **RUSHING OFFENSE**

Most rushes-

60—Vs. San Diego, 11/30/75 57—At Cleveland, 10/24/71 55—Vs. San Diego, 10/17/71 50—at New York Jets, 10/28/73

Most yards rushing— 328—Vs. San Diego, 11/30/75 292—At Oakland, 11/24/74 280—At Cleveland, 10/24/71 272—At Cincinnati, 10/19/69

Best average gain per rush-6.68-Vs. Dallas, 10/30/60

#### FORWARD PASSING OFFENSE

Most passes attempted-56-At Buffalo, 9/15/62 56-At Boston, 9/21/62

Most passes completed-35-At Houston, 12/20/64 32-Vs. K.C., 11/18/74

31-Vs. Houston, 11/6/60

Most passes had intercepted-

Isses had intercepted— 8—At Houston, 12/2/62 6—Vs. San Diego, 11/30/75 6—At San Diego, 9/24/72 6—Vs. Buffalo, 11/19/61 6—At Houston, 11/26/61 6—At Green Bay (Milwaukee), 9/26/71

Most yards passing— 459—Vs. K.C., 11/18/74 428—At Buffalo, 9/15/62 396—At Oakland, 10/22/72 384—Vs. San Diego, 9/7/62

Best completion percentage (10 or more passes)-.765—Vs. Cincinnati, 12/14/69 [13 of 17] .738—Vs. Houston, 12/8/74 [15 of 21] .724—At Oakland, 10/22/72 [21 of 29] .722—At San Diego, 11/23/69 [26 of 36]

Most touchdown passes-Addwn passe-5--Vs. Buffalo, 10/28/62 4--Vs. Pittsburgh, 9/22/74 4--at Houston, 10/14/73 4--Vs. Buffalo, 11/24/68 4--Vs. Boston, 10/23/60 4--Vs. Buffalo, 11/3/63

Most times Denver passers thrown for losses-11-Vs. Buffalo, 12/13/64 11-Vs. Oakland, 11/5/67 Most yards lost attempting to pass-95-Vs. Oakland, 11/5/67 84-Vs. Buffalo, 12/13/64

# FIRST DOWNS

Mest first downs— 34—Vs. K.C., 11/10/74 28—Vs. San Diego, 9/7/62 27—Vs. Houston, 12/8/74 27—At Kansas City, 12/8/63 Meet first downs rushing-19-Vs. San Diego, 11/30/75

Mest first downs passing-25-Vs. K.C., 11/24/74 (NFL Record) Most first downs penalties-6-Vs. Houston, 9/27/64

#### PUNTING

Most punts-12—At Oakland, 9/10/67 12—Vs. Cincinnati, 10/6/68 Best punting average—(4 or more) 53.75—Vs. San Diego, 10/22/67 PUNT RETURNS

Most punt returns-8—Vs. San Diego, 11/30/75 8—At K.C., 10/6/74 8—At Buffalo, 9/20/70 Most yards, punt returns-126-At New York, 12/3/67

**KICKOFF RETURNS** Most kickoff returns-10-Vs. Boston, 10/4/64 10-At S.D., 12/22/63 Most yards, kickoff returns-295-Vs. Boston, 10/4/64 289-Vs. Kansas City, 9/7/63

## FUMBLES

Most fumbles-6-Vs. Cleveland, 10/19/75 6-At Boston, 11/6/66 6-Vs. Kansas City, 10/10/65 6-Vs. Los Angeles, 10/16/60 6-At Boston, 9/21/62

Most fumbles lost-5-Vs. Cleveland, 10/19/75 5-Vs. Chicago, 9/30/73

#### PENALTIES

Mest penalties, number— 14—At New York Jets, 10/28/73 Most yards penalized— 130—Vs. New York, 11/22/62 123—At New York Jets, 10/28/73 123—At Oakland, 11/9/69 Fewest yards penalized 0—Vs. Kansas City, 12/17/67 0—At Boston, 9/21/62 0—Vs. Buffalo, 11/27/60

FIELD GOALS Most Field Goals-5-Vs. San Diego, 10/6/63

#### POOREST OFFENSE RECORDS

SI OFFENSE RECORDS Fewest yards, total offense— \_\_\_\_\_\_\_\_A total offense— \_\_\_\_\_\_\_\_A thouston, 9/3/66 Fewest yards, rushing offense— \_\_\_\_\_\_\_A toakland, 10/22/72 Fewest yards, passing offense— \_\_\_\_\_\_\_A toakland, 9/10/67 \_\_\_\_\_\_A thouston, 9/3/66 Fewest first downs-0-At Houston, 9/3/66 3-At Oakland, 9/10/67

#### TEAM RECORDS - SINGLE GAME DEFENSE

TOTAL DEFENSE Fewest plays allowed-40-Vs. San Diego, 10/6/63 Fewest yards allowed— 60—At Cleveland, 10/24/71 66—Vs. Chitago, 12/5/71 70—Vs. San Diego, 11/2/69 Lowest yield per play— 1.12—Vs. Chicago, 12/5/71 1.25—Vs. San Diego, 11/2/69 RUSHING DEFENSE

Fewest rushes allowed-11—At New York, 12/3/67 14—At New York Jets, 10/28/7**3** 

Fewest yards allowed-0—At Kansas City, 12/19/65 18—Vs. Pittsburgh, 9/27/70

Lowest yield per rush-0.00—At Kansas City, 12/19/65 0.64—Vs. Pittsburgh, 9/27/70 1.47—Vs. Cincinnati, 12/14/69

#### FORWARD PASSING DEFENSE

Fewest attempts by opponents-14-At Kansas City, 11/27/69 14-At Houston, 11/20/60

Fewest completions by opponents-5-Vs. Dallas, 10/8/61 5-At Green Bay, 9/26/71 Fewest yards passing allowed— —7—Vs. Chicago, 12/5/71 18—At Kansas City, 12/6/70 33—Vs. Kansas City, 10/4/70

Lewest percentage of opponents' passes completed— .226—Vs. Chicago, 12/5/71 (7 of 31) .259—At Cleveland, 10/24/71 (7 of 27)

Most oppenents' passes intercepted 6-Vs. Boston, 9/3/67 6-At Houston, 11/14/65 6-Vs. New York, 11/15/64 6-At Buffalo, 9/18/60

Mest yards interceptions returned— 133—At Buffalo, 9/18/60 117—Vs. Oakland, 10/5/62

Most times opponent passers thrown for losses 10—At Cincinnati, 10/19/69 9—Vs. Buffalo, 11/19/61 9—Vs. Chicago, 12/5/71 Most yards lost by opponents attempting to pass— 95—Vs. New York, 11/15/64 76—Vs. Kansas City, 10/4/70

#### FIRST DOWNS

Fewest first downs allowed— 3—Vs. San Diego, 11/30/75 6—At Cleveland, 10/24/71 6—Vs. Oakland, 11/20/66

#### FUMBLES

Mest eppenents' fumbles-7---Vs. Buffalo, 12/13/64 6---At Boston, 11/6/66 6---Vs. San Diego, 11/30/75

Most opponents' fumbles recovered by Denver-5-At Boston, 11/6/66 5-Vs. Buffalo, 12/13/64 5-At Oskland, 10/14/62

#### PENALTIES

Most yards opponents penalized 140—At Houston, 10/26/69 132—Vs. Chicago, 9/30/73

Fewest yards opponents penalized-0-At Oakland, 12/19/71 4-At Miami, 12/20/75 5-At Houston, 9/3/66 5-Vs. Boston, 11/11/62

#### SCORING

Fewest points allowed— 0—At Cleveland, 10/24/71 0—Vs. San Diego, 11/2/69 3—Vs. Chicago, 12/5/71

# **OPPONENTS TEAM RECORDS - SINGLE GAME**

#### SCORING

Most points scored— 59—Kansas City, 9/7/63 58—At San Diego, 12/22/63

#### TOTAL OFFENSE

Most total plays-93-Pittsburgh, 9/22/74 (OT) 87-At Baltimore, 11/10/74 85-At Oakland, 12/17/60

Most yards, total offense-634-At Oakland, 10/25/64

Best average gain per play-10.30-San Diego, 10/6/63

### **RUSHING OFFENSE**

Most rushes— 52—Chicago, 9/30/73 50—Dallas, 10/8/61

# Most yards rushing-

380—Kansas City, 10/23/66 272—At San Diego, 10/18/64 271—At Dallas, 11/13/60

Best average gain per rush-9.27—Kansas City, 10/23/66 — 80 —

# **OPPONENTS TEAM RECORDS** — SINGLE GAME (Cont.)

#### FORWARD PASSING OFFENSE

Most passes attempted— 62—At New York, 12/3/67 56—Houston, 10/17/65 52—Buffalo, 9/19/65

Most passes completed— 31—Vs. Pittsburgh, 9/22/74 (OT) 25—At New York, 12/3/67 25—At Oakland, 10/25/64 24—Houston, 11/16/69

Most passes had intercepted-6-Boston, 9/3/67 6-At Houston, 11/14/65 6-New York, 11/15/64 6-At Buffalo, 9/18/60

Most yards passing— 427—At Oakland, 10/25/64 399—New York, 9/24/67

Best completion percentage— .813—At Atlanta, 11/26/72 .778—At Houston, 10/14/73

Most touchdown passes— 6—At Kansas City, 11/1/64 5—Nine teams

### FIRST DOWNS

Most first downs rushing— 16—Vs. Pittsburgh, 9/22/74 (OT) 16—Houston, 11/12/67 15—At San Diego, 11/23/69

Most first downs passing 21—San Diego, 12/1/68 19—Three teams

Most first downs penalties-6-Miami, 12/4/66 6-At Oakland, 11/9/69

PUNT RETURNS Most punt returns-9-At Oakland, 9/10/67

> Most yards punt returns-143-At Oakland, 9/10/67 142-At New York, 9/24/61

## KICKOFF RETURNS Most kickoff returns-

9-At Houston, 10/14/73 9-At San Diego, 12/9/73 Most yards kickoff returns-

238-At Kansas City, 10/8/66

#### FUMBLES

Most fumbles— 7—Buffalo, 12/13/64 6—Vs. San Diego, 11/30/75 6—At Boston, 11/6/66

# OPPONENTS INDIVIDUAL-SINGLE GAME-SINGLE PLAY

#### TOTAL OFFENSE

Most total plays— 60—Joe Namath, at New York, 12/3/67 54—George Blanda, Houston, 10/17/65 53—Jack Kemp, Buffalo, 9/19/65

Most yards gained— 448—Len Dawson, at Kansas City, 11/1/64 419—Cotton Davidson, at Oakland, 10/25/64

Best average gain per play (10 or more plays)— 21.62—Jacky Lee, at Houston, 11/20/60 18.53—Len Dawson, Kansas City, 9/7/63

#### RUSHING OFFENSE

Most rushes-27—Abner Haynes, Dallas, 10/30/60 26—Six players

Most yards rushing-

183—Paul Lowe, at San Diego, 12/22/63 169—Mike Garrett, Kansas City, 12/17/67 Bost average gain per rush (8 or more rushes)-

12.50—Abner Haynes, at Miami, 9/17/67 11.58—Ed Podolak, at Kansas City, 12/6/70 11.00—Dick Post, at San Diego, 19/20/68

Longest scoring run— 69—Curtis McClinton, at Dallas, 12/9/62 66—Paul Lowe, at San Diego, 12/22/63

Longest non-scoring run-76-Willmer Fowler, Buffalo, 11/27/60 65-Larry Brunson, at Kansas City, 10/26/75

## FORWARD PASSING OFFENSE

Most passes attempted-60—Joe Namath, at New York, 12/3/67 54—George Blanda, Houston, 10/17/65

Most passes completed-31—Joe Gilliam, Pittsburgh, 9/22/74 (OT) 24—Joe Namath, at New York, 12/3/67 24—George Blanda, Houston, 10/21/62

Most passes had intercepted-6—George Blanda, at Houston, 11/14/65 6—Babe Parilli, Boston, 9/3/67

Most yards passing-435—Len Dawson, at Kansas City, 11/1/64 427—Cotton Davidson, at Oakland, 10/25/64

Best completion percentage (10 or more passes)-813-Bob Berry, Atlanta, 11/26/72

Most touchdown passes— 6—Len Dawson, at Kansas City, 11/1/64 5—Five players

Longest scoring pass play— 92—Len Dawson—Tom Brooker, Dallas, 11/18/62 92—Jacky Lee—Bill Groman, at Houston, 11/20/60

Longest non-scoring pass play— 77—Tom Flores—Art Powell, Oakland, 11/29/64 76—Warren Rabb—Cookie Gilchrist, Buffalo, 10/28/62

#### PASS RECEIVING

12—Ken Payne, vs. Green Bay, 9/29/75 12—Kel Podolak, at Kansas City, 10/7/73 12—Art Powell, New York, 10/22/61 Most yards, pass receptions— Most pass receptions-213—Curtis McClinton, at Kansas City, 12/19/65 211—Lance Alworth, at San Diego, 9/11/65 Most touchdown receptions-4-Lance Alworth, San Diego, 12/1/68 3-Nine players

#### PUNTING

Longest punt— 98—Steve O'Neal, New York, 9/21/69 87—Bob Scarpitto, Boston, 9/29/68

#### PUNT RETURNS

Most yards, punt returns-

143—Rodger Bird, at Oakland, 9/10/67 137—Dick Christy, at New York, 9/24/61

Longest scoring punt return— 82—Bobby Jancik, at Houston, 12/20/64 71—Willie Mitchell, at Kansas City, 12/19/65

Longest non-scoring punt return— 72—Greg Pruitt, at Cleveland, 10/27/74 64—Ermitt Thomas, at Kansas City, 10/8/66 64—Neal Colzie vs. Oakland, 11/2/75

#### KICKOFF RETURNS

Most yards, kickoff returns-164—Dave Grayson, Kansas City, 10/11/64 152—Leslie Duncan, San Diego, 11/27/66

Longest scoring kickoff return— 106—Noland Smith, Kansas City, 12/17/67 99—Dave Grayson, Kansas City, 9/7/63

Longest non-scoring kickoff return-80-Dave Grayson, Kansas City, 10/11/64 70-Ron Smith, at San Diego, 12/9/73 PASS INTERCEPTIONS

Most passes intercepted-

-Joe Beauchamp, at San Diego, 9/24/72 Joe Beauchamp, at San Diego, 9/24/72
J...Ken Ellis, at Green Bay, 9/26/71
J...Charley Warner, Buffalo, 9/19/65
J.Bobby Ply, at Dallas, 12/9/62
J...Jim Norton, at Houston, 12/2/62
J...Charles Phillips, vs. Oakland, 11/2/75
J...Chris Fletcher, vs. San Diego, 11/30/75

Most yards interceptions returned-99—Bobby Hunt, at Kansas City, 12/8/63 95—Joe Beauchamp, at San Diego, 9/24/72 87—Ron Hall, Boston, 9/18/66

Longest scoring interception return— 80—Coy Bacon, San Diego, 11/11/73 68—Aaron Brown, Kansas City, 10/3/71 68—Gus Otto, Oakland, 11/21/65

#### SCORING

Most touchdowns-4—Lance Alworth, San Diego, 12/1/68 4—Bert Coan, Kansas City, 10/23/66 4—Frank Jackson, at Dallas, 12/10/61

Most field goals-6—Gino Cappelletti, Boston, 10/4/64 5—Bruce Gossett, San Francisco, 9/23/73 5—Don Cockroft, vs. Cleveland, 10/19/75

Longest field goal-Field goal— 57—Don Cockroft, Cleveland, 10/29/72 55—Jan Stenerud, Kansas City, 10/5/69 54—Jan Stenerud, Kansas City, 10/5/69 54—George Fleming, at Oakland, 10/1/61

Most points scorednts scored— 24—Lance Alworth, San Diego, 12/1/68 24—Bert Coan, Kansas City, 10/23/66 24—Frank Jackson, at Dallas, 12/10/61

## BOTH TEAMS - GAME

# SCORING

Most points scored— 91—New York 46, Denver 45, 11/22/62 88—At Kansas City 49, Denver 39, 11/1/64

#### TOTAL OFFENSE

Most total plays— 160—Denver 67, Pittsburgh 93, 9/22/74 (OT) 150—Denver 76, Buffalo 74, 11/27/60

Most yards gained-

rds gained— 1057—Denvar 476, at San Diego 581, 10/20/68 939—Denver 492, Houston 447, 11/6/60 896—Denver 532, K.C. 364, 11/18/74 867—Denver 347, at Kansas City 520, 11/1/64 867—Denver 233, at Oakland 634, 10/25/64

#### RUSHING OFFENSE

Most rushes— 83—Denver 35, vs. Oakland 48, 11/2/75 82—Denver 42, at Oakland 40, 12/8/75

Most yards gainedrds gained— 431—Denver 203, Detroit 228, 11/7/71 420—Denver 292, at Oakland 128, 11/24/74 408—Denver 28, Kansas City 380, 10/23/66 395—Denver 196, Buffalo 199, 10/28/62 392—Denver 181, at San Diego 211, 10/20/68

#### FORWARD PASSING OFFENSE

Most yards passing-708—Denver 321, at San Diego 387, 10/20/68 652—Denver 269, at Kansas City 383, 11/1/64

Most passes attempted— 97—Denver 53, at Houston 44, 12/2/62 94—Denver 42, Buffalo 52, 9/19/65

Most passes completed-

53-Denver 35, at Houston 18, 12/20/64 51-Denver 32, K.C. 19, 11/18/74 50-Denver 26, Houston 24, 10/21/62

Most passes had intercepted-Benver 8, at Houston 5, 12/2/62
 Denver 3, Green Bay 6, 9/26/71
 Denver 3, at Houston 6, 11/14/65

9-Denver 6, at Houston 3, 11/26/61

- 83 -

#### Mest touchdown passes-

8—Denver 3, San Diego 5, 12/1/68 8—Denver 3, San Diego 5, 10/20/68 8—Denver 2, at Kansas City 6, 11/1/64 8—Denver 3, San Diego 5, 10/6/63 8—Denver 3, New York 5, 11/22/62

#### FUMBLES

#### Most fumbles-

12-Denver 6, at Boston 6, 11/6/66 12-Denver 5, Buffalo 7, 12/13/64

Most fumbles lost-

10-Denver 5, at Boston 5, 11/6/66 7-Three games

#### PENALTIES

Most yards penalized-201-Denver 90, Oakland 111, 11/29/64 200-Denver 100, Chicago 100, 12/5/71

Fewest yards penalized-

25-Denver 5, Dallas 20, 10/30/60 26-Denver 10, at Houston 16, 10/1/67

#### FIRST DOWNS

Most first downs-

58—Denver 34, K.C. 24, 11/18/74 53—Denver 20, Pittsburgh 33, 9/22/74 (OT) 50—Denver 23, at San Diego 27, 11/23/69 50—Denver 27, at Kansas City 23, 12/8/63 50—Denver 26, Houston 24, 11/6/60

Fewest first downs-

15—Denver 7, Kansas City 8, 12/6/70 16—Denver 10, Oakland 6, 11/20/66

#### DEFENSIVE RECORDS

Fewest points scored-

soints scored— 9—Denver 6. Chicago 3, 12/5/71 13—Denver 13, San Diego 0, 11/2/69 16—Denver 0, Kansas City 16, 12/6/70 16—Denver 6, at Houston 10, 10/1/67 17—Denver 10, Cincinnati 7, 10/6/68 17—Denver 0, at San Diego 17, 12/15/74

Fewest yards, total offense-

262—Denver 102, Oakland 160, 11/20/66 290—Denver 224, Chicago 66, 12/5/71 Fewest yards, rushing offense— 91—Denver 39, at Houston 52, 12/2/62 100—Denver 82, Pittsburgh 18, 9/27/70 104—Denver 44, at Houston 60, 11/26/61

Fewest yards, passing offense-47-Denver 54, Chicago 7, 12/5/71 72-Denver 8, San Diego 64, 11/30/75 88-Denver 70, Kansas City 18, 12/6/70 110-Denver 6, New York 104, 11/15/64

# All-Time Roster 1960-75

PLAYER	POS.	SCHOOL	YEARS
ADAMS, Bob	TE	Pacific	1975
ADAMSON, Kenneth M.	G	Notre Dame	1960-62
ALEXAKOS, Steve	G	San Jose State	1970
ALFLEN, Ted	RB	Springfield College	1969
ALLEN, Elihu (Buddy)	HB	Utah State	1961
ALLEN, Donald R.	FB	Texas	1960
ALLISTON, Vaughn S. (Buddy)	LB	Mississippi	1960
ALZADO, Lyle	DE	Yankton College	1971-75
AMES, David R.	HB	Richmond	1961
ANDERSON, Robert	HB	Colorado	1970-73
ANDRUS, Lou	LB	Brigham Young	1967
ARMSTRONG, Otis	RB	Purdue	1973-75
ARNOLD, LeFrancis	GC	Oregon	1974
ASKEA, Mike	T	Stanford	1973
ATKINS, Billy	DB	Auburn	1964
ATKINSON, Frank	DE	Stanford	1964
BACHMAN, Jay	C	Cincinnati	1968-71
BARNES, Ernie	G	North Carolina College	1963-64
BARNES, Walter	DE	Nebraska	1969-71
BARRY, Odell	HB	Findlay	1964-65
BARTON, James	C	Marshall	1961-62
BASS, Norman	DB	University of Pacific	1964
BEER, Tom	OE	Houston	1967-69
BEHRMAN, Dave	C	Michigan State	1967
BELL, Henry	HB	None	1960
BERNARDI, Frank	HB	Colorado	1960

#### (continued)

POS.

OT

WR

QB

QB

FB TE

LB

DB

G TE

FB RB

S

DB

LB

DB

DE

HB HB

OE E

LB E DB

CB DE

QB

OT

LB F

DE

F

DT

G

DT

FL

LB FB

LB

LB

LB OT

> T F

RB

DT RB

Т FL G

OT

FB HB-E

QB

WR DT HB T

K DE CB

LB

WR

QB

LB QB

HB HB

E DB

OE

FB

LB

RB

LB HB

F LB

WR

S LB

PLAYER BERNET, Lee BOWDELL, Gordon BRADY, Phil BRAMLETT, John BREAUX, Don BREITENSTEIN, Bob BRISCOE, Marlin BRODNAX, John W. (Red) BROWN, Boyd BROWN, Hardy BROWN, Willie BRUNELLI, Sam BUCKMAN, Tom BUKATY, Fred BURNETT, Bobby BURRELL, George BUSSELL, Gerry BUTLER, Bill BYRD, George (Butch) CAMPBELL, Carter CARMICHAEL, Albert R. CARMICHAEL, Paul CAROTHERS, Don CARPENTER, Kenneth L. CARTER, Rubin CASEY, Tim CASH, John E. CASSESE, Tom CAVNESS, Grady CHAVOUS, Barney CHOBOIAN, Max CICHOWSKI, Tom CINDRICH, Ralph COFFEY, Don COLEMAN, Steve COOKE, Ed COSTA, Dave COTTRELL, Bill COX, Larry CRABTREE, Eric CRANE, Gary CRENSHAW, Willis CRITER, Ken CUMMINGS, Ed CUNNINGHAM, Carl CURRENT, Mike DANENHAUER, Eldon V. DANENHAUER, William A. DAVIS, Dick DAVIS, Jack T. DAVIS, Marvin DAWKINS, Joe DAY, Albert E. DENSON, Al DENVIR, John DICKEY, Wallace DICKINSON, Richard L. (Bo) DIXON, Hewritt DiVITO, Joe DOLBIN, Jack DOMRES, Tom DOYLE, Richard A. (Skip) DROUGAS, Tom DUNCAN, Rick DURANKO, Pete EDGERSON, Booker ELFRID, Jim EMBREE, John ENIS, George Hunter EPPERSON, John P. ERLANDSON, Thomas D. ERNST, Mike ERWIN, Terry EVANS, Jay Dale FANNING, Stan FARR, Miller FLETCHER, Billy Ray FORD, Garrett FORSBERG, Fred FRANCI, Jason FRANCKOWIAK, Mike FRASER, James G. FRAZIER, Al GAISER, George GAITERS, Bob GARRETT, Drake GAVIN, Charles E. GEDDES, Bob GEHRKE, Jack

	SCHOOL	YEARS
	Wisconsin	1965-66
	Michigan State Brigham Young	1971 1969
	Memphis State	1965-66
	McNeese State	1963
	Tulsa	1965-67 1968
	Omaha Louisiana State	1960
	Alcorn A&M	1974-75
	Tulsa	1960
	Grambling	1963-66
	Colorado State College	1966-71 1969
	Texas A&M Kansas	1961
	Arkansas	1969
	Pennsylvania	1969
	Georgia Tech San Fernando Valley	1965 1970
	Boston	1971
	Weber State	1971
	Southern California	1960-61 1965
	El Camino JC	1960
	Bradley Oregon State	1960
	Miami (Fla.)	1975
	Oregon	1969
	Allen	1961-62 1967
	C. W. Post Texas at El Paso	1969
	South Carolina State	1973-75
	South Carolina State San Fernando State	1966
	Maryland	1967-68 1974
	Pittsburgh Memohis State	1963
	Memphis State Delaware St.	1974
	Maryland	1964-65
	Utah	1967-71 1972
	Delaware Valley Abilane Christian	1966-68
	Pittsburgh	1966-68
	Arkansas State	1969
	Kansas State	1970
	Wisconsin Stanford	1965
	Houston	1967-70 1967-75
	Ohio State	1967-75
	Kansas State Teachers Kansas State Teachers	1960-65
	Nebraska	1970
	Arizona	1960
	Wichita State	1966
	Wisconsin	1971-73 1960
	Eastern Michigan Florida A&M	1964-70
	Colorado	1962
	S.W. Texas State	1968-69
	Southern Mississippi	1962-63
	Florida A&M Boston College	1968
	Wake Forest	1975
	Wisconsin	1971-72
	Ohio State	1960
	Oregon Eastern Montana	1967
	Notre Dame	1967-74
	Western Illinois	1970
	Colorado State U.	1961
	Compton JC Texas Christian	1962
	Adams State	1960
	Washington State	1962-6
	Cal-Fullerton	1972 1968
	Boston College Kansas	1961
	Idaho	1964
	Wichita	1965
	Memphis State	1968
	West Virginia Washington	1968-7
	Santa Barbara	1966
	Central Michigan	1975
	Wisconsin Florida A&M	1961-6
	SMU	1968
	New Mexico State	1963
	Michigan State	1968-7
	Tennesse State	1960-6
	UCLA	1972
5	Utah	1971

- 85 -

(continued)

PLAYER	
GILCHRIST, Cookie GIACKEN, Scotty GLASS, Glenn GOEDDEKE, George GONSOULIN, Austin (C GONZAGA, John GORDAGA, John GORDEN, Cornell GRADISHAR, Randy	
GLACKEN Scotty	
CLASS Class	
COEDDEKE Gaarna	
CONSOLUIN Austin II	increl
CONTACA John	sonsei
COODMAN Bring	
CORDENL Company	
CRADISUAR Ready	
GRADISHAR, Randy GRAHAM, Tom	
GRAMAM, Tom	
GRANT, John	
GREER, Charles GREER, James D.	
GRIFFIN, John	
COOMAN BIL	
GROMAN, Bill	
GUESMAN, Dick GULSETH, Donald	
GULSETH, Donald	(m)
UACKRADT Dala	
GUY, Melwood N. (Buz HACKBART, Dale	
HAFFNER, Mike HAGGERTY, Steve HARRIS, Tony	
HAGGERIT, Sleve	
HARRISON, Dwight HATLEY, Johnny Ray HAUSER, Arthur A. HAYWOOD, Alfred	
HARRISON, DWIGHT	
HAILEY, Johnny Kay	
HAUSER, Arthur A.	
HATWOOD, Affred	
HAYES, Wendell	
HAYNES, Abner	
HAYWOOD, Alfred HAYES, Wendell HAYNES, Abner HENDREN, Jerry HENSON, Gary HEPBURN, Lonnie	
HENSON, Gary	
HEPBURN, Lonnie	
HEPBURN, Lonnie HERRING, George W. HICKEY, Bo HIGHSMITH, Walter	
HICKEY, BO	
HIGHSMITH, Walter	
HILL, JACK	
HOEY, George	
HOFFMAN, John	
HUHMAN, JON	
HOLLOMON, Gus	
HOLZ, Gordon HOPKINS, Jerry	
HOPKINS, Jerry	
HORN, Don	
HOWARD, Paul	
HOWFIELD, Bobby	
HUARD, John	
HUDSON, Robert	
HUFNAGEL, John HUMPHREYS, Bob	
INMAN, Jerry	
JACKSON, Larron	
JACKSON, Richard	
JACKSON, Iom	
INMAN, Jerry JACKSON, Larron JACKSON, Richard JACKSON, Richard JACKUNAS, Frank JACQBS, Ray JACRETE, Charlie JANIK, Tom JAQUESS, Pete JESSUP, William JETER, Eugene JOE, William (Billy)	
JANERETTE, Charlie	
JANEKETTE, Charlie	
JANIK, Iom	
JAQUESS, Pele	
JESSUP, William	
JETEK, Eugene	
JOE, William (Billy) JOHNSON, Charley JONES, Calvin JONES, Henry JONES, Jimmy	
JOHNSON, Charley	
JONES, Calvin	
JONES, Henry	
JONES, Jimmy	
JORDAN, Larry JOYCE, Donald G.	
JOYCE, Donald G.	
KAMINSKI, Larry	
KAMPA, Bob	
KEATING, Bill KELLOGG, Mike	
KELLOGG, Mike	
KEYWORTH, Jon KING, Donald W.	
KING, Donald W.	
KONOVSKY, Robert E. KRIEG, Jim	
KRIEG, Jim	
KRONER, Gary	
KRONER, Gary	
KRONER, Gary KUBALA, Ray KUCHTA, Frank W.	
KRONER, Gary KUBALA, Ray KUCHTA, Frank W.	
KRONER, Gary KUBALA, Ray KUCHTA, Frank W.	
KRONER, Gary KUBALA, Ray KUCHTA, Frank W. LAMB, Ron LAMBERT, Gordon LAMBERTI, Patsy C., Jr	
KRONER, Gary KUBALA, Ray KUCHTA, Frank W. LAMB, Ron LAMBERT, Gordon LAMBERTI, Patsy C., Jr LAROSE Dan	
KRONER, Gary KUBALA, Ray KUCHTA, Frank W. LAMB, Ron LAMBERT, Gordon LAMBERTI, Patsy C., Jr LaROSE, Dan LAPPENTEP, Carl Jame	
KRONER, Gary KUBALA, Ray KUCHTA, Frank W. LAMB, Ron LAMBERT, Gordon LAMBERTI, Patsy C., Jr LaROSE, Dan LAPPENTEP, Carl Jame	
KRONER, Gary KUBALA, Ray KUCHTA, Frank W. LAMBERT, Gordon LAMBERT, Gordon LARDERT, Patsy C., Jr LaROSE, Dan LARPENTER, Carl Jame: LASSITER, Isaac T.	
KRONER, Gary KUBALA, Ray KUCHTA, Frank W. LAMBERT, Gordon LAMBERT, Gordon LARDERT, Patsy C., Jr LaROSE, Dan LARPENTER, Carl Jame: LASSITER, Isaac T.	
KRONER, Gary KUBALA, Ray KUCHTA, Frank W. LAMBERT, Gordon LAMBERTI, Patsy C., Jr LaROSE, Dan LARPENTER, Carl Jame: LASKEY, Bill LASSITER, Isaac T. LECLAIR, Jim LECLERC, Roger	
KRONER, Gary KUBALA, Ray KUCHTA, Frank W. LAMBERT, Gordon LAMBERT, Patsy C., Jr LaROSE, Dan LARPENTER, Carl Jame: LASKEY, Bill LASSITER, Isaac T. LECLAIR, Jim LECLERC, Roger LEE, Jacky	
KRONER, Gary KUBALA, Ray KUCHTA, Frank W. LAMBERT, Gordon LAMBERT, Gordon LARENTER, Carl Jame: LASKEY, Bill LASSITER, Isaac T. LECLAIR, Jim LECLERC, Roger LEE, Jacky LEETZOW, Max	
KRONER, Gary KUBALA, Ray KUCHTA, Frank W. LAMBERT, Gordon LAMBERT, Patsy C., Jr LaROSE, Dan LARPENTER, Carl Jame: LASKEY, Bill LASSITER, Isaac T. LECLAIR, Jim LECLERC, Roger LEE, Jacky	

	SCHOOL None	YEARS 1965-67
	Duke	1966-67
	Tennessee	1966
	Notre Dame Baylor	1967-72
	None	1966
	UCLA North Carolina A&T	1975
	Ohio State	1970-72 1974-75 1972-74 1973-75 1968-74 1960
	Oregon	1972-74
	Southern California	1973-75
	Elizabeth, N.C. State	1960
	Memphis State	1964-66
	West Virginia	1964
	North Dakota	1966
	Duke Wisconsin	1961-62
	Southern California Colorado Elizabeth, N.C. State Memphis State Heidelberg West Virginia North Dakota Duke Wisconsin UCLA Colorado Toledo Texas A&I	1968-70
	Colorado	1975
	Colorado Toledo Texas A&I Sul Ross State	1971-72
	Sul Ross State	1971-72 1960 1961
	Bethune-Cookman	1975
	Humboldt State	1965-67
	North Texas State	1965-66
	Colorado	1964
	Texas Southern	1974
	Sui Koss State Xavier Bethune-Cookman Humboldt State North Texas State Idaho Colorado Texas Southern Southern Mississippi Maryland	1967
	Florida A&M	1968-69
	Utah State	
	Michigan Hawaii	1972
	Wisconsin	1965-66
	Houston Minnesota	1960-63
	Texas A&M	1963-66
	San Diego State	1971-72
	None	1968-70
	Maine	1967-69
	Texas A&M San Diego State Brigham Young None Clemson Penn State Wichita State Oregon Missouri Southern Louisville Detroit Howard Payne	1974-75
	Wichita State	1967-68
	Oregon	1966-73
	Southern	1967-72
	Louisville	1973-75
	Detroit Howard Payne	1963-66
	Penn State	1964-65
	Texas A&I	1963-64
	Eastern New Mexico Southern California Arkansas AM&N Villanova New Mexico State Washington Grambling	1960
	Arkansas AM&N	1965-67
	Villanova New Mexico State	1972-75
	Washington	1973-75
	Grampling Wisconsin Youngstown	1969
	Youngstown	1962-64
		1962
	Purdue California	1966-73 1974
	Michigan	1966-67
	Santa Clara Colorado	1966-67
	Kentucky	1960
	Wisconsin	1961
	Washington Wisconsin	1972 1965-67
	Texas A&M	1964-67
	Notre Dame South Carolina	1960 1968
	Tennessee (Martin)	1968-69
	Richmond Missouri	1961 1966
	Texas	1960-61
	Michigan	1973.74
	St. Augustine C. W. Post	1962-64 1967-68
	Trinity (Conn.)	1967
	Cincinnati	1964-65
	Idaho Kansas	1965-66 1975
		ins.
86	5—	

	(000
PLAYER	POS.
LENTZ, Jack	DB
LESTER, Darrell LEWIS Herman	FB
LEWIS Herman	DE
LINDSEY, Hub	HB QB
LISKE, Pete LITTLE, Floyd	HB
LINE, Floyd LUKE, Tommy LYNCH, Fran LYONS, Tom MANGUM, Ernest G (Pete)	LB
LYNCH Fran	HB
LYONS, Tom	G
MANGUM, Ernest G (Pete)	LB
MAPLES, BODDY	CHB
MARSHALL, Charles E.	S
MARTERS Billy	TE
MARTHA, Paul MASTERS, Billy MATSON, Pat	G
MATSOS, Archie	LB
MATSOS, Archie MATTOX, Jack	T
MATUSZAK, Marv	LB
MAY, Ray McCarthy, Brendan	FB
McCORMICK, John	QB
McCULLOUGH, Robert V.	G
McDANIEL, Ed Wahoo	LB
McFADIN, Lewis B. (Bud)	T
McGEEVER, John	HB
McKOY, Bill McMILLIN, James R.	HB
McNAMARA, Robert	HB
	HB
MINGO, Eugene MINOR, Claudie MINTÉR, Tommy Earl MIRICH, Rex MITCHELL Alvin	T
MINTER, Tommy Earl	HB DE
MIRICH, Kex	S-WR
MITCHELL, Alvin MITCHELL, Charlie MITCHELL, Leroy	HB
MITCHELL, Leroy	CB
MONTGOMERY, Marv MONIGOMERY, Randy	T
MONIGOMERY, Randy	CB HB
MOORE, Alex MOORE, Leroy	E
MOORE, Leroy MOSES, Haven	WR
MOSIER, John	TE
MOTEN, Bobby MYRTIE, Chip	OE
MYRTIE, Chip	LB
NERY, Ron NICHOLS, Lee (Mike)	č
NOCERA, John	LB
NOMINA, Tom NUGENT, Philip H.	G
NUGENT, Philip H.	HB DB
OBERG, Tom ODOMS, Riley	TE
OLSEN Phil	Ċ
OLSEN, Phil OLSON, Harold	T
OLSZEWSKI, John	FB
OLSZEWSKI, John O'MALLEY, Jim PARK, Ernie PARKER, Charlie PARISH, Don PASTRANA, Al	LB
PARK, Ernie	G
PARKER, Charne	LB
	QB
PERKINS, James W.	DB
PETE, Dennis	T
PETERS, Anton	S
PITTS, John PIVEC, Dave	TE
PLY, Bobby	DB
POST, Dickie	RB
POLTL, Randy PREBOLA, Eugene	DB
PREBOLA, Eugene	S
PREECE, Steve PRICE, James	LB
	DB
PRISBY, Errol PYEATT, John J.	HB
QUAYLE, Frank	RB QB
PYEATT, John J. QUAYLE, Frank RAMSEY, Steve REFD Leo T.	T
RICHARDSON Bob	DB
RICHTER, Frank	LB
RIZZO, Joe	LB
RICHTER, Frank RIZZO, Joe ROCHE, Alden ROEHNELT, William E.	
ROEHNELT, William E. ROGERS, Stan ROLLE, David S. ROMINE, Albert	OT
ROLLE, David S.	FB
ROLLE, David S. ROMINE, Albert	HB
POSS Oliver	RB QB
ROTE, Tobin ROWLAND, Justin D.	HB
	CB
RYCHLEC, Tom	E
RYCHLEC, Tom SAIMES, George SBRANTI, Ron	S
SBRANTI, Ron	LB

(contir		-
POS.	SCHOOL	YEARS
DB		1967-68
FB DE		1968
HB	Wyoming	1968
QB		1969-70
HB		967-75 1968
LB HB		967-75
G	Georgia	1971-75
LB	Mississippi	1960
C		972-75 1962
HB		1970
TE	LSU	1970-74
G	Oregon	1966-67
LB	the gall gall	1966 1961-62
T		1964
LB	Southern California	1973-75
FB		1968-69
QB	Massachusetts 1963, 6	5-66, 68 1962-65
G	Colorado Oklahoma	1961-63
LB	Texas	1960-63
HB	Auburn	1962-65
LB	Purdue	1970-72
HB	Colorado State U. 1960-62, Minnesota	1964-65
HB	None	1960-64
T	San Diego St.	1974-75
HB	Baylor	1962
DE	Northern Arizona Morgan State	1967-69 1970
S-WR HB	Washington	1963-67
CB	Texas Southern	1971-73
T	Southern California	1971-75
CB HB	Weber State Norfolk State	1971-73 1968
E	Fort Valley (Ga.) Start	1964-65
WR	San Diego State	1972-75
TE	Kansas	1971
OE LB	Bishop College Maryland	1968 1971-72
E	Wisconsin	1963
č		1960-61
LB	lowa	1963
G HB	Miami (Ohio) Tulane	1963-65 1961
DB	Portland State	1968-69
TE	Houston	1972-75
C	Utah State	1975
T	Clemson California	1963-64 1962
FB	Notre Dame	1973-75
G	McMurry	1967
G	Southern Mississippi	1965
LB	Stanford	1972
QB	Maryland Colorado	1969-70
DB	San Francisco State	1972
· T	Florida	1963
S	Arizona State Notre Dame	1973-75
TE DB	Baylor	1967
RB	Houston	1971
DB	Stanford	1975
E	Boston U.	1961-63 1972
S	Oregon State Auburn	1964
LB DB	Cincinnati	1967
HB	None	1960
RB	Virginia	1969
QB	North Texas State Colorado State U.	1971-75 1961
DB	UCLA	1966
LB	Georgia	1967-69
LB	Merchant Marines	1974-75
DE	Southern Illinois Bradley	1970 1961-62
LB	Bradley Maryland	1975
FB	Oklahoma	1960-61
HB	Florence State	1960
RB	Alabama A&M	1973-75 1966
QB	Rice Texas Christian	1962
HB CB	Michigan	1974-75
E	American International	1963
S	Michigan State	1970-72
LB	Utah State	1966

#### (continued)

FB WR

OE

QB

QB

WR

LB WR-P

OT CB

HB

LB

OE

WR

FB CB

HB

OE

TE

OE

HB

RB

DB

QB HB

DB

DB

G HB

C-T-G

FB-LB

SCAPPITTO Pabart
SCARPITTO, Robert SCHAUKOWITCH, Carl
SCHAUKOWITCH, Carl
SCOTT Law
SCHNITKER, Mike SCOTT, Lew SEARS, James H. SELLERS, Goldie SEVERSON, Jeff SHACKELFORD, Don
SELLERS, Goldie
SEVERSON, Jeff
SHACKELEORD Don
SHARP, Rick
SHARP, Rick SHAW, George H.
SIMMONS, Jerry
SIMMONS, Leon SIMONE, Mike
SIMONE: Mike
SIMPSON, Jack M. SKLOPAN, John
SKLOPAN, John
SIMPSON, Jack M. SKLOPAN, John SLAUGHTER, Milton (Mickey) SMITH, Daniel Eugene SMITH, Don SMITH, Ed SMITH, Harold SMITH, Hugh B. SMITH, James
SMILET, IOM
SMITH Don
SAATH Ed
SMITH Harold
SMITH, Hugh B.
SMITH, Hogh B. SMITH, James SMITH, Paul
SMITH, Paul
SMITH, WILLIE
SNORTON, Matt
SNORTON, Matt SORRELL, Henry STALCUP, Jerry N. STARLING, Bruce STINNETTE, James E. STONES, Jesse STONE, Don E. STOWE, Otto STRANSKY, Robert J.
STALCUP, Jerry N.
STARLING, Bruce
STINNETTE, James E.
STOKES, Jesse
STOWE OW
STRANSKY, Robert J.
STRANSKI, RODeri J.
STURM Lerry G
SUMMERS lim
STRICKLAND, David STURM, Jerry G. SUMMERS, Jim SWEENEY, Neal SWENSON, Bob
SWENSON, Bob
SYKES, Gene TARASOVIC, George TARR, Jerry L.
TARASOVIC, George
TARR, Jerry L.
TAYLOR, Lionel T. TAYLOR, Lionel T. TENSI, Steve THIBERT, Jim THOMPSON, Bill THOMPSON, Bill
TENSI, Steve
THIBERT, Jim
THOMAS, Earlie
THOMPSON, BIII
monte sona, sim
TOBEY, Dave
TRAYNHAM, Jerry
TRIPUCKA, Frank
TURNER, Clem
TURNER, Jim
TVIED AAsustas
TYLER, Maurice TYSON, Richard
UPCHURCH, Rick
UNDERWOOD, Olen
VAN HEUSEN, BIII
VAUGHAN, Bob
VOSS, Lloyd
WADE, Bob
WALKER, Clarence
WASHINGTON, Dave
WASHINGTON, Dave
WASHINGTON, Dave
WASHINGTON, Gene
WEGERT, Theodore A.
WEST, Bill
WEST, Willie
WETTSTEIN, Max
WHALEN, Jim
WHITE, Andre
WILLIAMS, Harold
WILLIAMS, Wandy
WILSON, Nemiah
WOOD, Malcolm Richard
WRIGHT, James Earl
WRIGHT, Lonnie WRIGHT, Louis
WRIGHT, Louis
YELVERTON, William G.
YOUNG, Joseph A.
YOUNG Robert
YOUNG, Joseph A. YOUNG, Robert ZEMAN, E. Robert
LumAn, E. Koberr

FL	Notre Dame	1962-67
G	Penn State	1975
GDB	Colorado Oregon State	1969-74 1966
HB	Southern California	1960-61
DB	Grambling	1966-67
DB	Long Beach State	1975
G	University of Pacific Washington	1964 1972
QB	Oregon	1962
WR	Southern Cal.	1972
WR	Maryland Bathuan Coolina	1971
LB	Bethune-Cookman Grambling	1971-74 1963
LB	Stanford	1972-74
LB	Mississippi	1961
HB QB	Southern Mississippi Louisiana Tech	1963 1963-66
RB	Lamar Tech	1969
HB	Northeast Oklahoma	1961
G	Florida A&M	1967
T	Colorado College UCLA	1973-75 1960
E	Kansas	1962
S	Utah State	1969
DE G	New Mexico	1968-75
E	Western Michigan Michigan State	1964
LB	Chattanooga	1967
LB	Wisconsin	1961-62
-LB	Florida Oregon State	1963 1961-62
DB	Corpus Christi	1968
FB	Arkansas	1961-64
WR HB	Iowa State	1974 1960
T-G	Colorado Memphis State	1960
T-G	Illinois	1961-66
DB	Michigan State	1967
OE LB	Tulsa California	1967 1975
DB	LSU	1967
DE	LSU	1967
E	Oregon	1962
E QB	New Mexico Highlands Florida State	1960-66
LB	Toledo	1967-70 1965
DB	Colorado State U.	1975
CB	Maryland State	1969-75
DT	Southern Illinois	1965
LB	Oregon	1968
HB QB	Southern California	1961
RB	Notre Dame Cincinnati	1960-63 1970-72
K	Utah State	1970-72
S	Morgan State	1973-74
G	Tulsa	1967
NR	Minnesota	1975
LB	Texas	1971
R-P	Maryland	1968-75
G	Mississippi	1968
OT	Nebraska	1972
CB	Morgan State	1970
HB	Southern Illinois	1963
LB	Alcorn A&M	1971
OE VR	USC	1968
FB	Michigan State	1973
CB	None Tennessee State	1961
HB	Oregon	1972 1964
DE	Florida State	1966
TE	Boston College	1970-71
DE	Florida A&M	1967
HB	Miami (Ohio)	1961
RB	Hofstra	1969-70
DB	Grambling	1965-67
QB	Auburn	1962
HB	Memphis State	1964
DB	Colorado State	1966-67
DB E	San Jose State	1975
E	Mississippi	1960
G	Arizona Howard Payne	1960-61 1966-70
НВ	Wisconsin	1962-63

# Historical Highlights

#### 1959

August 14 ---- First American Football League organizational meeting held in Chicago. Denver, with Bob Howsam as its principal owner, named as a charter member along with New York, Dallas, Los Angeles, Minneapolis and Houston

November 22 - First player selection draft held through 32 rounds. Denver's first pick is Roger LeClerc, center, Trinity.

November 30 --- Joe Foss named American Football League Commissioner.

December 1 - Dean Griffing named general manager of the Broncos. December 2 - Second player selection draft of 20 rounds held.

#### 1960

January 1 — Frank Filchock named first head coach of the Broncos. January 30 - Denver placed in AFL's western division with Dallas, Oakland and Los Angeles.

Spring - Frank Tripucka and Chuck Gavin, with Canadian experience, and NFL veteran, Bud McFadin, coming out of retirement, join squad. Also joining squad is unknown Gene Mingo, without college experience, who later proves to be one of the game's great placekickers.

lune 9 - AFL signs five-year television contract with the American Broadcasting Company.

July — First Bronco training camp opens at Colorado School of Mines. July 29 - First intra-squad game played at Colorado School of Mines.

- September 9 After losing all five pre-season games, the Broncos become the first AFL victor when they defeat the Patriots in Boston in history's first AFL game, 13-10. Attendance-21,597.
- September 23 Lionel Taylor, a cut of the Chicago Bears, plays first game for Broncos in New York. He is destined to become one of the league's greatest pass receivers.
- October 2 Broncos play first home game in Bears Stadium, defeat Oakland, 31-24, before crowd of 18,372.
- November 27 Broncos, down 38-7 late in the third quarter, stage historic 31-point rally to tie Buffalo, 38-38.
- December Offensive End Lionel Taylor, Defensive Tackle Bud Mc-Fadin and Safety Goose Gonsoulin all named to first official all-AFL team.

#### 1961

- May 26 Bob and Lee Howsam, original principal owners of the Broncos, sell their stock to a new syndicate headed by Cal Kunz and Gerry Phipps.
- June 1 Cal Kunz named president and operating head of Empire Sports.

December-Lionel Taylor sets professional record with 100 pass receptions for season. Taylor and Bud McFadin named to all-AFL team.

December - Frank Filcbock released as Broncos head coach.

#### 1962

February 1 - Jack Faulkner hired as Broncos head coach.

- July 1 Dean Griffing released as Broncos general manager. Faulkner named to dual post as head coach and general manager.
  - July Public burning ceremonies of Broncos' notorious vertically striped socks at Broncos' intra-squad game.
- August 24 Broncos defeat Dallas Texans, 27-24, in Fort Worth in first overtime game played by the Broncos. It was also Denver's first win over the Texans.
- September 7 Broncos open regular season with 31-21 win over defending western division champion San Diego before turnaway crowd at D.U. stadium.
- October 21 Broncos defeat Houston, 20-10, before 34,496 at Bears Stadium. Season record upped to 6-1 with win.
- December --- Jack Faulkner named coach of the year in AFL. Gene Mingo set professional field goal record of 27 in a season. Eldon Danenhauer, Lionel Taylor, Goose Gonsoulin and Bob Zeman named to the official all-AFL team.

- 89 -

# HISTORICAL HIGHLIGHTS, DENVER BRONCOS

(Continued)

#### 1963

- July 18 Bronco rookies defeat Houston rookies, 17-14, before 6500 in Colorado Springs in first pro rookie game ever played.
- August Charlie Mitchell, Tom Janik and Tom Nomina, all future Broncos, play in College All-Star game in Chicago.

September 16 - Frank Tripucka retires.

- Ccrober 13 John McCormick injured in Houston game. Will not play again until the 1965 season.
- Season Fourteen rookies play regularly as Broncos start a youth rebuilding program. Tops among the rookies are Mickey Slaughter, Billy Joe, Chartie Mitchell, Willie Brown and Hewritt Dixon.
- December Billy Joe named AFL rookie of the year. Goose Gonsoulin only Bronco to make the all-AFL team. Lionel Taylor wins fourth straight pass receiving title.

#### 1964

- January Broncos and Jets complete historic nine-player trade, largest ever made in the AFL. Broncos send Gene Prebola, Wahoo McDaniel, Gordy Holz and Bob Zeman to Jets for Dick Guesman, Ed Cooke, Charlie Janerette, Jim Price and Sid Fournet.
- January 29 AFL signs five-year television contract with the National Broadcasting Company for a record \$36,000,000.
- August → Matt Snorton and Ray Kubala, Bronco signees, play in College All-Star game.
- August 14 Broncos obtained quarterback Jacky Lee from Houston in unique "Iend-lease" trade for Bud McFadin, No. 1 draft choice and cash.
- September 12 Jets and Broncos open the regular season in New York's Shea Stadium before a then record crowd of 53,190 (45,665 paid).
- October 4 Jack Faulkner released as head coach.
- October 5 Mac Speedie accepts appointment as interim head coach. October 11 — Broncos win first game under Mac Speedie by defeating Kansas City, 33-27.

December 12 - Mac Speedie named head coach.

December — Jim Fraser wins third straight punting title. Willie Brown named to all-AFL team. Broncos sign high draft choices Bob Breitenstein (Tulsa) and Gerry Bussell (Georgia Tech), both No. 1 picks of NFL teams.

#### 1965

- January 16 → AFL meeting in Houston. Cal Kunz gives first public indication that all may not be well with Bronco franchise in Denver.
- January 27 Broncos obtain Abner Haynes, all-time AFL rushing leader, in trade with Kansas City for Jim Fraser.
- February 11 Fight to retain control of franchise breaks into public focus. Gerald and Alan Phipps are pitted against "Voting Trust" made up of six principal Empire Sports stockholders and headed by Cal Kunz.
- February 15 Gerald and Allan Phipps purchase 52 percent of the stock of Empire Sports, thus giving them virtually 100 percent ownership and saving the Bronco franchise for Denver.
- February 16 Fabulous season ticket drive begins with sale of 143 season tickets, a Denver record at that time.
- February 24 Cookie Gilchrist, gridiron great, obtained from Buffalo in a trade for Billy Joe.
- March 5 Record sale of 941 season tickets in one day.
- April 1 Season ticket drive goal of 20,000 sales reached. Figure to reach 22,000 by May 1.
- May 17 Allan Phipps named president of Empire Sports, Inc. Gerry Phipps re-named Chairman of the Board, Richard S. Kitchen, Sr., and Robert T. Person named to the board of directors.
- May 29 Jim Burris, Bears general manager, named executive vicepresident of Empire Sports, Inc., a position carrying with it the duties normally associated with those of a football general manager.
- August 20 Jim Burris added to the board of directors of Empire Sports, Inc.

# HISTORICAL HIGHLIGHTS, DENVER BRONCOS

(Continued)

- October 3 Broncos defeat New York, 16-13, before a then overflow crowd of 34,988.
- December 12 Lionel Taylor makes the 500th catch of his career in game against Boston to become the first AFL player to top this figure.

December 12 — Broncos conclude home season with total attendance of 219,786, an average of 31,398 per game. Both the total and average attendance were American Football League western division records. Six of seven home crowds topped the 30,000 mark.

December — Tackle Eldon Danenhauer, Split End Lionel Taylor and Fullback Cookie Gilchrist named to the all-AFL team, thus giving the Broncos more all-star players on their offensive unit than any other AFL team. John Bramlett named second in rookie of the year voting in at least two polls. Lionel Taylor wins fifth pass receiving crown and Abner Haynes wins league kickoff return championship.

#### 1966

- February 1 → Record early-season ticket sale passes 15,000 for the 1966 season.
- March Governor Love signs into law legislative act creating a metropolitan stadium district. Voters of a four-county metropolitan region will vote on building a multi-million dollar all-purpose metropolitan stadium before March, 1967. One of provisions of the bill is that major potential tenants of the stadium, including the Denver Bears and Denver Broncos, must sign a 10-year lease before the stadium bill goes to a public vote. Bronco owners Gerry and Allan Phipps will agree to this stipulation, thus assuring the permanency of the Bronco franchise in Denver with the passage of the stadium bill by the voters.
- June 8—Merger of American and National Leagues announced. Season ticket sales surge forward as enthusiastic fans crowd box office.
- July 9 Fred Forsberg and Pat Matson play in Coaches' All-America game in Atlanta.
- September 19 Ray Malavasi named Head Coach of the Broncos, replacing Mac Speedie, who resigned the previous day.
- October 2 Broncos defeat Houston 40-38 on a 46-yard field goal by Gary Kroner in last 27 seconds of game for first victory of 1966 season.
- November 6 Broncos stage upset victory (17-10) over Eastern Division leader Boston in last 11 seconds with spectacular 65-yard scoring pass from quarterback Max Choboian to Al Denson.
- December John Bramlett, Goose Gonsoulin, Bob Scarpitto and Jerry Sturm chosen to play in AFL All-Star contest in January.
- December 19 Lou Saban signs a 10-year contract as General Manager and Head Coach of the Denver Broncos.

#### 1967

- January Broncos acquire defensive tackle Dave Costa from Buffalo for a draft choice.
- February Gerald Phipps named Chairman of American Football League Executive Committee.
- March 1 Broncos move to new suburban executive offices with adjacent practice field and locker room facilities for both pre-season and regular season training.
- March 7 Metropolitan Denver voters turn down stadium bond issue, but Bronco fans immediately organize for fund raising drive to improve Bears Stadium and keep Broncos in Denver.
- May 17 Floyd Little, Denver's No. 1 draft choice, signs with Broncos. Little becomes the first No. 1 choice to sign with Denver in the history of club.
- May 24 Cincinnati awarded 10th American Football League franchise. Will begin play in 1968.
- July 8 Bronco rookies Floyd Little, Tom Beer, Frank Richter, Mike Current and Tom Francisco play in Coaches' All-American Game in Atlanta. Denver has more participants in the game than any of the 26 teams in AFL and NFL.

# HISTORICAL HIGHLIGHTS, DENVER BRONCOS (Continued)

- August 4 Floyd Little, Pete Duranko, Tom Beer and George Goeddeke play in Chicago All-Star game vs. Green Bay Packers.
- August 5 Broncos defeat Detroit Lions 13-7 in pre-season game at DU for AFL's first win over the NFL.
- August 15 Quarterback Steve Tensi acquired from San Diego for first round draft choices in both 1968 and 1969.

September 3 — Bronco season ticket figure winds up at a (then) record 24,650.

- September 24 Denver establishes a Bears Stadium one-game attendance record as 35,565 watch the Jets prevail over the Broncos 38-24.
- December Broncos win two of final four games, defeating both Buffalo and New York on the road.
- December Broncos close out season by establishing a new home attendance record of 231,801, an average of 33,114 per game.
- December Floyd Little paces AFL in punt returning with a 16.9 average. Bob Scarpitto repeats as punt leader with a 44.9 norm.

Flanker Al Denson selected All-League in player balloting.

#### 1968

- January Flanker Al Denson, defensive tackle Dave Costa, center Larry Kaminski and cornerback Nemiah Wilson participate in AFL All-Star game. Lou Saban and staff coach the West stars.
- February Civic drive to raise \$1.8 million ends successfully and City of Denver receives stadium as a gift after purchase of the facility from Empire Sports, Inc. by non-profit group. Construction begins on 16,000 seat upper deck that will raise capacity to 50,000 for 1968 season.
- September 21 Broncos move into new administrative building at 5700 Logan Street.
- September 28 Broncos set all-time season ticket sale with a 27,348 figure.
- September Denver will open 1969 home season in 50,000-seat Bears Stadium.
- October 13 Broncos defeat eventual World Champions New York Jets 21-13 in Shea Stadium before 62,052 fans.
- November 10 Denver sets all-time one-game home attendance record by playing before capacity crowd of 50,002 against the Oakland Raiders.
- December 14 Bears Stadium is officially re-named Denver Mile High Stadium.

#### 1969

- January 19 Dave Costa, Rich Jackson and Floyd Little participate in AFL All-Star Game in Jacksonville, Florida.
- April 1—Lou Saban elected to Board of Directors of Empire Sports, Inc. May 10 — Announcement by Commissioner Rozelle that Baltimore, Cleveland and Pittsburgh of the National Football League will join the American Conference of the National Football League in
- 1970. May 13—Broncos set all-time season ticket sale with figure of 27,413,
- which is 65 more than the 1968 season sale. Figure is expected to hit 30,000 before regular season opens.
- September 21 Denver Broncos win over 1969 World Champion New York Jets (21-19).
- September 21 Denver sets all-time one-game home attendance record by playing before capacity crowd of 50,583 against the New York Jets.
- October 19 Little rushes for 166 yards against Cincinnati, at Cincinnati . . . Top single game rushing effort by running back in either league.
- November 2 Denver shuts out the San Diego Chargers at Denver Mile High Stadium (13-0) . . . First shutout for Broncos in 10year history in AFL.
- December Floyd Little and Rich Jackson named to first team All League.
- December Bill Thompson (rookie) tops AFL list in punt and kickoff returns . . . First player in 10-year history of AFL to ever hold both titles.

## HISTORICAL HIGHLIGHTS, DENVER BRONCOS (Continued)

#### 1970

- January Lou Saban head coach of the North team in Senior Bowl at Mobile, Alabama. Game ended in 37-37 tie.
- January 17 Lou Saban head coach of victorious West team in All-Star game at Houston, Texas. (West 26, East 3.)
- January 17 Rich Jackson, Dave Costa, Floyd Little, Mike Current and George Goeddeke play in All-Star game on West team.
- May 7 Bobby Anderson, #1 draft choice in common draft held January 27, signs contract with Denver Broncos.
- June 15 Val Pinchbeck, Jr., Director of Public Relations for the Denver Broncos the last three years, appointed Assistant to the President of the American Football Conference in New York.
- July Season ticket sales continue to set a record. Approximately 41,000 were sold by first week in July. This is over 9,000 more than the 1969 season ticket sales which were 31,936.
- September Season ticket sale hits record number of 43,584.
- September 27 Broncos open home season before record Mile High Stadium crowd of 50,705 with 16-13 win over Steelers.
- October 4 Broncos win over defending World Champion Kansas City Chiefs, 26-13, to boost record to 3-0.
- November 15 Addition of north stand bleacher section enables new Mile High Stadium record of 50,959 to see Broncos lose narrow decision to Oakland, 24-19, in final two minutes of play.
- November 22 Second largest crowd ever to see Broncos in action on hand in New Orleans. Denver wins, 31-6, before 66,837.
- December 20 Record crowd of 51,001 for final game of season as Cleveland Browns stop Denver, 27-13.
- December 20 Floyd Little gains 44 yards to win American Conference rushing title with 901 yards. It was first rushing crown and first season Little played in all 14 games.

#### 1971

- January Richard Jackson named to official National Football League all-star team.
- January Richard Jackson and Floyd Little make starting lineups for American Conference in first AFC-NFC Pro Bowl game.
- January 25 Veteran quarterback Steve Tensi announces retirement from professional football.
- January 28 Broncos get quarterback Don Horn from Green Bay in exchange for defensive end Alden Roche and an exchange of first round draft positions.
- March 26 Veterans report to Bronco training camp for first offseason camp.
- April 1 Rookies and free agents report for four-day early camp.
- April 19 Marv Montgomery, Denver's number one draft choice, signs his 1971 contract.
- May 12 Broncos stop sale of season tickets at record 47,500.
- September 19 Broncos open season with 10-10 tie against eventual Super Bowl entry, Miami, before first of seven sell-out crowds at Mile High Stadium.
- October 24 Denver coach Lou Saban and Broncos down Cleveland 27-0, on same field Saban starred as all-star linebacker in Cleveland. It was first time Browns were shut-out since 1952. It was also to be Saban's last victory as Bronco coach. Attendance was 75,674, largest crowd to date to view Denver.
- November 17 Lou Sabin resigns as head coach of Broncos, a position he had held for five years. Offensive line coach Jerry Smith is named interim head coach. Saban, in December, resigns as General Manager to return to Buffalo Bills as head coach.

# HISTORICAL HIGHLIGHTS, DENVER BRONCOS

December 19 — Floyd Little compiles 79 yards against Raiders in Oakland to finish as pro football's top runner with 1,133 yards. Little also becomes first Bronco to rush for more than 1,000 yards in a season.

#### 1972

- January 5 John Ralston, successful head coach at Stanford, is announced as Denver's new head coach. He later adds the title of General Manager.
- February 28 Broncos' Number One draft pick, Riley Odoms, TE, from Houston, inks multi-year contract.
- March 16 For the first time in the history of Denver professional football, there will be no public sale of season tickets, it is reported. Season ticket holders renewed 46,500 of the 47,500 available season tickets, and further exercised their option for 8,000 additional tickets, thus assuring Denver of its third straight year of sell-outs.
- March 16 Cal Poly at Pomona is reported to be the pre-season training site for the Broncos. Camp is to open July 19.
- April 5 Long-time Rocky Mountain Empire Sports employee Earl Hartman dies of cancer. Hartman is Treasurer of Empire Sports and Business Manager of the Broncos at the time of his death.
- July 19—Broncos open summer camp at Cal Poly at Pomona (Calif.) as rookies report for physicals.
- August 16—Charley Johnson, NFL veteran quarterback, becomes a Bronco as Ralston trades third round choice to Houston. Johnson will become Denver's most accurate passer (.555) in the upcoming season.
- August 27—John Ralston gets first victory in pro ranks as Broncos come from behind to down San Francisco, 27-24, in pre-season action. Win came at right time as Denver had trained the previous week at Ralston's former place of employment, Stanford, in Palo Alto, Calif.
- October 22—Denver, 1-4 going into Raider game on West Coast, surprises Oakland with a 30-23 win, the first victory over the Raiders in a decade. Johnson completes 20 of 28 passes for 361 yards and two TDs.
- October 29—Floyd Little is given his "day" at Mile High Stadium before a sell-out crowd. In pre-game ceremonies, Little receives numerous gifts including a boat. However, Broncos are unable to whip Cleveland as Browns win, 27-20. Floyd's day was in honor of his winning NFL rushing championship in 1971.
- November 12—The L.A. Coliseum is the setting for the Broncos' 16-10 win over the Rams. A strong defense shut off the LA running game was the fourth largest crowd (65,398) ever to watch Broncos is on hand.
- December 3 Broncos lose 24-21 decision to Chiefs before 66,725, third largest crowd to view Denver.
- December 10—San Diego is on short end of 38-13 score played at Mile High Stadium with the temperature at kickoff reportedly nine degrees. This is the coldest kickoff ever for a Denver team.
- December 17—Denver whips New England, 45-21, to end season with 5-9 mark, good enough to escape the fourth spot in the AFC West. This victory also is first time Denver ends seasons with two consecutive wins, setting the stage for 1973.

#### 1973

January 30—Otis Armstrong, all-star running back from Purdue, is Denver's first round selection in annual draft. Armstrong carries several Big Ten rushing records with him.

# HISTORICAL HIGHLIGHTS, DENVER BRONCOS (Continued)

- March 3—Season ticket holders renew 47,800 of 48,000 season tickets to assure Denver again of having no public sale of season ducats. Season ticket holders asked for additional 11,000 tickets — if they become available.
- March 23—Otis Armstrong, Denver's top choice in recent draft, signs with Broncos. He thus becomes the third number one choice of the Broncos to be in backfield. The others are Floyd Little and Bob Anderson.
- July 17—With very few off-season trades under his belt, John Ralston returns his team to Pomona, Calif., to open pre-season camp.
- September 16—Floyd Little scores three touchdowns as Denver downs Cincinnati to start the 1973 season—the year the Broncos become winners. The final tally of the Mile High Stadium encounter is 28-10.
- October 14—After suffering three losses in the first four games, Denver needs a victory badly this afternoon in Houston. After the Oilers jump to a 20-10 edge in the first half, the Broncos offense gets going and Denver prevails, 48-20. Charley Johnson also becomes the 18th quarterback in pro football history to go over 20,000 yards lifetime as he connects for 214 yards plus three TDs to Haven Moses.
- October 22—With "Orange Monday" banners waving, the Broncos perhaps play the most important game to date in the club's history against Oakland on national television. Denver comes back to knot the contest, 23-23, on a 35-yard field goal by Jim Turner. This tie is described by many as the game the Broncos "turned the corner."
- November 25—Denver defeats Kansas City, 14-10, on two Charley Johnson to Haven Moses passes to take over first place in the AFC West with three games to go. The win moved the Broncos to 6-3-2—the six victories the second best mark ever for a Denver team to date.
- December 9 Denver 42, San Diego 28! The Broncos are winners at last, as Denver clinches the team's seventh victory of the season, assuring the club of a winning year. Jim Turner contributed 16 points in San Diego.
- December 16—A tie or loss would do no good in this afternoon's game in Oakland. A win would give the Broncos the Western Division title in the AFC, but the Broncos lose 21-17.

#### 1974

January—Four Broncos, Floyd Little, Haven Moses, Riley Odoms and Paul Smith, are invited to play in the Pro Bowl, giving Denver good representation.

In addition, John Ralston is named AFC Coach of the Year for guiding Denver to its first winning season ever. Odoms, incidentally, is named All-Pro by NEA.

Additional honors go to Charley Johnson on offense and Paul Smith on defense for being the team's most valuable players as voted by their teammates. These two men are the 1973 winners of the Earl Hartman Memorial awards.

- January 29-30—The Broncos draft with defense in mind as three of the team's first four choices are defenders paced by Ohio State linebacker Randy Gradishar. Gradishar later signs a multi-year contract.
- March 1—The Broncos announce a six-game pre-season schedule, the most games ever slated for the pre-season by Denver.
- March—Only 165 of the 48,000 season tickets sold are not renewed for 1974. Denver then sells an additional 1,000, bringing the total number of season tickets sold to 49,000.

# HISTORICAL HIGHLIGHTS, DENVER BRONCOS (Continued)

- April 18—The Denver Chamber of Commerce releases survey compiled by Dr. Charles P. Rahe at the University of Colorado. The report entitled, "Economic Impact of the Denver Broncos Football Organization on the Metropolitan Economy", points out that, in 1973, over \$6 million of new money was brought into the metro area by the Broncos.
- August 31 The Broncos defeat the New England Patriots, 27-21, in Spokane, Wash. for the team's fourth victory of the pre-season. This marks the most wins by a Denver team in pre-season.
- September 10 Denver voters pass a 25 million dollar bond issue to expand and improve Mile High Stadium to over 75,000 seats. The stadium was projected to be finished in time for the 1976 regular season. The expansion would come from double-decking the north stands and also the portable east stands.
- September 22 The Broncos and the Pittsburgh Steelers play in the first regular season overtime game as a 35-35 score was present at the end of regulation play. Neither team scored in the sudden death period.
- November 28 Before a television audience estimated at 35 million, the Broncos riddle the Detroit Lions 31-27 on Denver's first Thanksgiving Day game in Detroit.
- December 8 Denver assures itself of the team's second consecutive winning season and Otis Armstrong sets a single game rushing mark of 183 yards as the Broncos down Houston, 37-14.
- December 15 Although Denver loses at San Diego, Otis Armstrong finishes the season with 1407 yards and the NFL rushing title becoming one of a half dozen players ever to average more than 100-yards per game in pro football.

#### 1975

- January Otis Armstrong and Riley Odoms represent the Broncos in the annual Pro Bowl game in Miami, Fla. Additional honors go to Armstrong as he is voted the top offensive player on the team. Tom Jackson was voted the top Defender and Ken Criter the top Specialist.
- February Expansion of Mile High Stadium begins which will provide 63,500 capacity for the 1976 season and an ultimate capacity of 75,000 in 1977.
- September 29 The Broncos defeat Green Bay, 23-13, for their first victory ever on Monday Night Football.
- October 5 Playing before the largest crowd ever to witness a Broncos game, 79,864, Denver falls to O. J. Simpson and the Buffalo Bills, 38-14, at Buffalo.
- December 14 Playing his last home game as a Denver Bronco, Floyd Little goes out with a bang. The club's first No. 1 draft choice to sign, Little rushes for 56 yards and one TD, catches five passes for 94 yards, including a 66-yard touchdown, to lead the Broncos to a 25-10 win over Philadelphia. Little winds up his career as the seventh all-time rusher in the NFL with 6,323 yards.

#### 1976

January 26 — Tight end Riley Odoms and linebacker Randy Gradishar are the Broncos representatives in the Pro Bowl in New Orleans. For Odoms, it is the third straight year he has played in the game, while Gradishar, making his first appearance, keeps alive the string of John Ralston's first round draft choices playing in the game after their second year in the league.

## HISTORICAL HIGHLIGHTS, DENVER BRONCOS (Continued)

- March 28 Quarterback Charley Johnson announces his retirement from the National Football League after a 15-year career. Johnson, who led the club to its only two winning seasons in history in 1973 and 1974, will remain with the team as a scout and guarterback coach.
- April 21 Season ticket sales are cut off at 62,215, assuring the Broncos of their seventh straight sellout season.
- June 27 Lyle Alzado is one of three finalists for the Man of the Year Award and Rick Upchurch is honored as the American Conference Offensive Rookie of the Year by the NFL Players Association at its annual banquet in Chicago.

# NATIONAL FOOTBALL LEAGUE 1976 REGULAR SEASON SCHEDULE (All Times Local)

#### SUNDAY, SEPTEMBER 12 (First Week)

1. Baltimore at New England	1:00	8. Philadelphia at Dallas 1:00
2. Denver at Cincinnati	1:00	9. Pittsburgh at Oakland 1:00
3. Detroit at Chicago	1:00	10. St. Louis at Seattle 1:00
4. Los Angeles at Atlanta	1:00	11. San Diego at Kansas City 1:00
5. Minnesota at New Orleans	1:00	12. San Francisco at
6. N. Y. Giants at Washington	1:00	Green Bay 1:00
7. N. Y. Jets at Cleveland	1:00	13. Tampa Bay at Houston 1:00

#### MONDAY, SEPTEMBER 13

#### SUNDAY, SEPTEMBER 19 (Second Week)

15. Atlanta at Detroit 1:00 16. Chicago at S. Francisco 1:00 17. Cincinnati at Baltimore 2:00	22. Los Angeles at Minnesota 23. Miami at New England 24. New York Giants at	
18. Cleveland at Pittsburgh 1:00 19. Dallas at New Orleans 1:00	Philadelphia 25. New York Jets at Denver	
20. Green Bay at St. Louis1:0021. Houston at Buffalo1:00	26. San Diego at Tampa Bay 27. Seattle at Washington	1:00

#### MONDAY, SEPTEMBER 20

8:00

9:00

### SUNDAY, SEPTEMBER 26 (Third Week)

oononi, ou	I harve have a	20 (mind moon)	
29. Atlanta at Chicago	1:00	36. New Orleans at K. City	1:00
30. Baltimore at Dallas	3:00	37. New York Giants	
31. Buffalo at Tampa Bay	1:00	at Los Angeles	1:00
32. Cleveland at Denver	2:00	38. New York Jets at Miami	1:00
33. Green Bay at Cincinnati	1:00	39. Oakland at Houston	1:00
34. Minnesota at Detroit	1:00	40. St. Louis at San Diego	1:00
35. N. England at Pittsburgh	1:00	41 San Francisco at Seattle	1:00

### MONDAY, SEPTEMBER 27

42. Washington at Philadelphia 9:00

### SUNDAY, OCTOBER 3 (Fourth Week)

	and the last last water a set		
43. Cincinnati at Cleveland	1:00	50. New York Jets at	
44. Dallas at Seattle	1:00	San Francisco	1:00
45. Detroit at Green Bay	1:00	51. Oakland at New Englond	1:00
46. Houston at New Orleans	1:00	52. Philadelphia at Atlanta	1:00
47. Kansas City at Buffalo	1:00	53. San Diego at Denver	2:00
48. Los Angeles at Miami	4:00	54. Tampa Bay at Baltimore	2:00
49. N. Y. Giants at St. Louis	1:00	55. Washington at Chicago	1:00

## MONDAY, OCTOBER 4

56. Pittsburgh at Minnesota

14. Miami at Buffalo

28. Oakland at Kansas City

8:00

SUNDAY, OCTOBER 10 (Fifth Week)	
57. Atlanta at New Orleans 1:00 64. New England at Detroit	1:00
58. Buffalo at N. Y. Jets 1:00 65. Oakland at San Diego	1:00
59. Chicago at Minnesota 1:00 66. Pittsburgh at Cleveland 60. Dallas at N. Y. Giants 1:00 67. St. Louis at Philadelphi	
60. Dallas at N. Y. Giants 1:00 67. St. Louis at Philadelphi	a 1:00
61. Denver at Houston1:0068. Seattle vs. Green Bay62. Kan. City at Washington1:00at Milwaukee	1.00
62. Kan. City at Washington 1:00 at Milwaukee 63. Miami at Baltimore 4:00 69. Tampa Bay at Cincinna	1:00
	1 1.00
MONDAY, OCTOBER 11	
70. San Francisco at Los Angeles	6:00
SUNDAY, OCTOBER 17 (Sixth Week)	
	1.00
71. Baltimore at Buffalo 1:00 78. Kansas City at Miami 72. Chicago at Los Angeles 1:00 79. New Orleans at	1:00
70 0 1 1 1 0 1 1 1 0 0	1:00
74. Cleveland at Atlanta 1:00 80. N.Y. Giants at Minnesot	
75. Dallas at St. Louis 3:00 81. Qakland at Denver 76. Detroit at Washington 1:00 82. Phila. at Green Bay	2:00
76. Detroit at Washington 1:00 82. Phila. at Green Bay	1:00
77. Houston at San Diego 1:00 83. Seattle at Tampa Bay	1:00
MONDAY, OCTOBER 18	
84. New York Jets at New England	9:00
SATURDAY, OCTOBER 23 (Seventh Week)	
85. Atlanta at San Francisco	7:00
	7.00
SUNDAY, OCTOBER 24	
86. Baltimore at N. Y. Jets 1:00 92. L. Angeles at N. Orlean	s 1:00
87. Chicago at Dallas 1:00 93. Miami at Tampa Bay	1:00
<ol> <li>Cincinnati at Houston 3:00</li> <li>Minn. at Philadelphia</li> <li>Denver at Kansas City 1:00</li> <li>New England at Buffal</li> </ol>	
89. Denver at Kansas City         1:00         95. New England at Buffal           90. Detroit at Seattle         1:00         96. Pittsburgh at N. Y. Giant	1:00
91. Green Bay at Oakland 1:00 97. San Diego at Clevcland	
	1.00
MONDAY, OCTOBER 25	
98. St. Louis at Washington	9:00
SUNDAY, OCTOBER 31 (Eighth Week)	
99. Cleveland at Cincinnati 1:00 106. New Orleans at Atlant.	1:00
100. Dallas at Washington 4:00 107. N.Y. Jets at Buffalo	1:00
101. Denver at Oakland 1:00 108. Philadelphia at	
102. Green Bay at Detroit 1:00 New York Giants	1:00
103. K. City at Tampa Bay 1:00 104. Minnesota at Chicago 1:00 105. S. Diego at Pittsburgh 106. S. Fransisco at St. Loui	1:00
104. Minnesota at Chicago     1:00     110. S. Fransisco at St. Loui       105. New England at Miami     1:00     111. Seattle at Los Angeles	\$ 1:00
	1.00
MONDAY, NOVEMBER 1 112. Houston at Baltimore	0.00
	9:00
SUNDAY, NOVEMBER 7 (Ninth Week)	
113. Atlanta at Seattle 1:00 120. N. Y. Giants at Dallas 114. Baltimore at San Diego 1:00 121. Oakland at Chicago	
114. Baltimore at San Diego 1:00121. Oakland at Chicago115. Buffalo at New England 1:00122. Philadelphia at	1:00
116. Cleveland at Houston 1:00 St. Louis	12:00
116. Cleveland at Houston 1:00 St. Louis 117. Detroit at Minnesota 3:00 123. Pittsburgh at Kan. City	1:00
118. Miami at New York Jets 1:00 124. Tampa Bay at Denver	2:00
119. N. Orleans vs. Green 125. Washington at	
Bay at Milwaukee 1:00 San Francisco	1:00
MONDAY, NOVEMBER 8	
126. Los Angeles at Cincinnati	9:00
SUNDAY, NOVEMBER 14 (Tenth Week)	5.00
127. Chicago at Green Bay 1:00 134. Phila. at Cleveland	1:00
128. Denver at San Diego 1:00 135. St. Louis at Los Angeles	
129. Detroit at New Orleans 1:00 136. S. Francisco at Atlanta	1.00
130. Houston at Cincinnati 1:00 137. Seattle at Minnesota	1.00
131. Kan. City at Oakland 1:00 138. Tampa Bay at N.Y. Jets	1:00
152. Miami at Pittsburgh 4:00 139. Washington at	
133. N. England at Baltimore 2:00 New York Giants	1:00
MONDAY, NOVEMBER 15	
140. Buffalo at Dallas	8:00
SUNDAY, NOVEMBER 21 (Eleventh Week)	
141. Chicago at Detroit 1:00 148. New England at	
142. Cincinnati at Kan. City 1:00 New York Jets	1:00
143. Cleveland at Tampa Bay 1:00 149. New Orleans at Seattle	1:00
144. Dallas at Atlanta 1:00 150. N.Y. Giants at Denver 145. Houston at Pittsburgh 1:00 151. Oakland at Philadelphia	2:00
146. L. Angeles at S. Fran. 1:00 147. Minnesota vs. Green Bay 153. Washington at St. Louis	1:00
at Milwaukee 1:00	5.00

### THURSDAY, NOVEMBER 25 (Twelfth Week)

(Thanksgiving Day) 12:30 156. St. Louis at Dallas 155. Buffalo at Detroit 2:30

#### SUNDAY, NOVEMBER 28

157. Atlanta at Houston	1:00	163. N. Y. Jets at Baltimore	2:00
158. Denver at New England	1:00	164. Philadelphia	
159. Green Bay at Chicago	1:00	at Washington	1:00
160. Kan. City at San Diego	1:00	165. Pittsburgh at Cincinnati	3:00
161. Miami at Cleveland	1:00	166. Seattle at N.Y. Giants	1:00
162. N. Orleans at L. Angeles	1:00	167. Tampa Bay at Oakland	1:00

#### MONDAY, NOVEMBER 29 168. Minnesota at San Francisco

6:00

9:00

# SATURDAY, DECEMBER 4 (Thirteenth Week) anta at Los Angeles 12:30 170. Baltimore at St. Louis 12:00

169. Atlanta at Los Angeles 12:30

#### SUNDAY, DECEMBER 5

171.	Buffalo at Miami	4:00	177. Kansas City at Denver	2:00
172.	Chicago at Seattle	1:00	178. New Orleans at	
173.	Dallas at Philadelphia	1:00	New England	1:00
174.	Detroit at N.Y. Giants	1:00	179. S. Francisco at S. Diego	1:00
175.	Green Bay at Minn.	1:00	180. Tampa Bay at Pitts.	1:00
176.	Houston at Cleveland	1:00	181. Washington at N.Y. Jets	1:00

#### MONDAY, DECEMBER 6 182. Cincinnati at Oakland

6:00

#### SATURDAY, DECEMBER 11 (Fourteenth Week) 0.00

103.	LOS ANKER	:5	at Detroit						3.00
184.	Minnesota	at	Miami	1:00	185.	Pittsburgh	at	Houston	3:00

#### SUNDAY, DECEMBER 12

186. Buffalo at Baltimore	2:00	192. St. Louis at
187. Cincinnati at N.Y. Jets	1:00	New York Giants 1:00
188. Cleveland at Kan. City	1:00	193. San Diego at Oakland 1:00
189. Denver at Chicago	1:00	194. San Francisco at
190. Green Bay at Atlanta	1:00	New Orleans 1:00
191. New England		195. Seattle at Philadelphia 1:00
at Tampa Bay	1:00	196. Washington at Dallas 3:00

# Bid you know . . . HALF-TIME SCHEDULE - 1976 DR. JESS GERARDI - Director of Entertainment

Date	Opponent	Guest Performers
July		Watch Highlander Drum e Corps—Auburn, Wash.
Aug.	21-Seattle	ada High School Band
Sept.		America's Rare Moment
Sept.	19-New York Jets	United States Naval Drum and Bugle Corps. —Annapolis, Md.
Sept.	26—Cleveland Sou	thwest Oklahoma State College Band
Oct.	3-San Diego Her	itage High School Band
Oct.	17-Oakland . Cherry	Creek High School Band
Nov.		ersity of Colorado Band
Nov.	21-New York Giants	Tulsa Memorial High School
Dec.	5-Kansas City . Scott	sbluff High School Band

# Bronco Press Outlet

The Denver Broncos receive wide coverage from the news media in Denver and throughout the Rocky Mountain area. The outlets and individuals with whom the Broncos work most closely are listed below.

# NEWSPAPERS, WIRE SERVICES

Name	Outlet	Mailing Address	Telephone
Bick Lucas	Denver Post	Box 1709	297-1296
Dick Connor	Denver Post	Box 1709	297-1296
Harry Farrar	Denver Post	Box 1709	297-1296
Bob Bowie	Denver Post	Box 1709	297-1296
Bob Collins	Rocky Mountain News	Box 719	892-5000
Chet Nelson	Rocky Mountain News	Box 719	892-5000
	Rocky Mountain News	Box 719	892-5000
John Mossman	Associated Press	650 15th St.	825-0123
James Lawrence	United Press Int.	3665 E. Dakota	321-2234
Joe Marguette	UPI News Pictures	3665 E. Dakota	321-4306
Craig Harper	Boulder Camera	Boulder	442-1202
Chris Jenkins	Gazette-Telegraph	Colorado Springs	632-4641
Duane Hartnett	Colo, Spgs. Sun	Colorado Springs	633-3881
Steve Bauer	Daily Tribune	Greeley	352-0211
Bill McClatchey	Chieftain	Pueblo	544-3520
Jack Hildner	Star-Journal	Pueblo	544-3520
Don Miles	Journal-Advocate	Sterling	522-1990
Ed Otte	Sentinel	Grand Junction	242-5050
J. Pfeiffenberger	Reporter-Herald	Loveland	667-4340
Natalie Meisler	Times-Call	Longmont	776-2244
Transferrer treatment			

# RADIO, TELEVISION

Bob Martin	КОА	1044 Lincoln St.	892-1224
Larry Zimmer	KOA TV	1044 Lincoln St.	892-1224
Mark Holtz	KOA	1044 Lincoln St.	892-1224
Starr Yelland	KMGH-TV	123 Speer Blvd.	292-3456
Bob Kurtz	KBTV	1089 Bannock St.	266-3601
Rick Lampert	KWGN-TV	550 Lincoln St.	266-1561
Don Cole	KLZ Radio KHOW	2149 So. Holly Petroleum	759-5600
	Children (C. Description)	Club Bldg.	266-2611
Charley Vais	KOSI-KIMN	14240 Montview	343-1430
Jim Saccomano	KWBZ	Blvd., Aurora 3 W. Princeton	761-1150

This press, radio and TV guide was prepared for your information and convenience by the Public Relations staff of the Denver Broncos. The mailing address is 5700 Logan St., Denver, 80216. It is hoped this book will supply most of your basic information needs. However, if you desire more information, publicity materials or pictures, please contact Bob Peck, Dave Frei, or secretary Lorraine Dieleman at any time.

> Area Code, All Phones — 303 BRONCO OFFICE PHONE — 623-8778 Bob Peck's Home Phone — 986-0772 Dave Frei's Home Phone — 779-1634

Sinton's

is HONEST-TO-GOODNESS Quality

Sinton takes no short cuts when it comes to quality. It's been that way since 1880. Quality that never varies. Consistent quality that people count on. Day after day. Year after year. That's why Sinton customers will accept no substitutes. There is always ONE best...Sinton.

COLORADO'S INDEPENDENT DAIR





General Office: + 5100 Cook St. + Denver, Colo. 80216 + 623-0113 G dness



Since 1880 .... Colorado's Independent

