



BRONCOS

Executive Offices and Training Facility

13655 Broncos Parkway • Englewood, CO 80112

Telephone: (303) 649-9000 • FAX: (303) 649-9354 • PR FAX: (303) 649-0562 www.DenverBroncos.com

Media Relations

Patrick Smyth, Executive Director of Media Relations: (303) 649-0536 • patrick.smyth@broncos.nfl.net Rebecca Villanueva, Media Services Manager: (303) 649-0598 • rebecca.villanueva@broncos.nfl.net Erich Schubert, Media Relations Coordinator: (303) 649-0503 • erich.schubert@broncos.nfl.net

www.DenverBroncos.com/Mediaroom

INVESCO Field at Mile High

1701 Bryant St. . Denver, CO 80204

Broncos Ticket Office Suite 100 (720) 258-3333

Broncos Marketing Department Suite 900 (720) 258-3100

Stadium Management Co. Suite 700 (720) 258-3000

2010 DENVER BRONCOS SCHEDULE

(all times local at site)

PRESEASON

Wk.	Day	Date	Opponent	Site	Time	TV
1	Sun.	Aug. 15	at Cincinnati	Paul Brown Stadium	7 p.m. EDT	CBS 4
2	Sat.	Aug. 21	DETROIT	INVESCO Field at Mile High	7 p.m. MDT	CBS 4
3	Sun.	Aug. 29	PITTSBURGH	INVESCO Field at Mile High	6 p.m. MDT	F0X
4	Thu.	Sept. 2	at Minnesota	Mall of America Field (Metrodome)	7 p.m. CDT	CBS 4
				REGULAR SEASON		
Wk.	Day	Date	Opponent	Site	Time	TV
1	Sun.	Sept. 12	at Jacksonville	Jacksonville Municipal Stadium	1 p.m. EDT	CBS
2	Sun.	Sept. 19	SEATTLE	INVESCO Field at Mile High	2:05 p.m. MDT	FOX
3	Sun.	Sept. 26	INDIANAPOLIS	INVESCO Field at Mile High	2:15 p.m. MDT	CBS
4	Sun.	Oct. 3	at Tennessee	LP Field	12 p.m. CDT	CBS
5	Sun.	Oct. 10	at Baltimore	M&T Bank Stadium	1 p.m. EDT	CBS
6	Sun.	Oct. 17	N.Y. JETS	INVESCO Field at Mile High	2:05 p.m. MDT	CBS
7	Sun.	Oct. 24	OAKLAND	INVESCO Field at Mile High	2:15 p.m. MDT	CBS
8	Sun.	Oct. 31	at San Francisco	Wembley Stadium (London)	5 p.m. GMT	CBS
9	BYE					
10	Sun.	Nov. 14	KANSAS CITY	INVESCO Field at Mile High	2:05 p.m. MST	CBS
11	Mon.	Nov. 22	at San Diego	Qualcomm Stadium	5:30 p.m. PST	ESPN
12	Sun.	Nov. 28	ST. LOUIS	INVESCO Field at Mile High	2:15 p.m. MST	FOX*
13	Sun.	Dec. 5	at Kansas City	Arrowhead Stadium	12 p.m. CST	CBS*
14	Sun.	Dec. 12	at Arizona	University of Phoenix Stadium	2:15 p.m. MST	CBS*
15	Sun.	Dec. 19	at Oakland	Oakland Coliseum	1:15 p.m. PST	CBS*
16	Sun.	Dec. 26	HOUSTON	INVESCO Field at Mile High	2:05 p.m. MST	CBS*
17	Sun.	Jan 2	SAN DIFGO	INVESCO Field at Mile High	2·15 n m MST	CBS*

^{* -} All NFL games scheduled for Sundays from Weeks 11-17 are eligible to be moved to the Sunday night game, which is televised nationally by NBC.



BRONCOS HONOR 2010 HALL OF FAME SELECTION FLOYD LITTLE

Featured on the cover of the 2010 Denver Broncos Media Guide is running back Floyd Little, who was elected to the Pro Football Hall of Fame in recognition of his nine-year career with the Broncos from 1967-75.

A five-time All-Star who was the first No. 1 draft choice to sign with the Broncos, Little ranked seventh on the NFL's alltime rushing list (6,323 yards) at the time of his retirement.

BRONCOS

WINNING TRADITION



SINCE THE 1970 AFL/NFL MERGER...

SUPER BOWL BE	RTHS	WINNING SEASONS		
Team	No.	Team	No.	
 Dallas 	8	 Dallas 	29	
Pittsburgh	7	Miami	29	
3. Denver	6	Pittsburgh	29	
New England	6	4. Minnesota	26	
5. Miami	5	5. Denver	24	
S.F., Was.	5	New England	24	
REG. SEASON	WINS	HOME WINS (RI	EG.)	
Team	No.	Team	No.	
1. Miami	372	 Pittsburgh 	222	

372

367

355

355

Pittsburgh

Minnesota

6. San Francisco 345

3. Dallas

4. Denver

1. Pittsburgh 2. Denver 215 3. Miami 213 4. Dallas 210

Minnesota

6. Washington

210

192

CONF. CHAMP. BEF	RTHS
Team	No
 Dallas 	14
Pittsburgh	14
3. San Francisco	12

6. San Francisco

OVERALL WINS

399

372

Team 1. Pittsburgh 2. Dallas

3. Miami

4. Denver Minnesota

4. Oakland

5. St. Louis 6. Denver, Min.

DENVER BRONCOS 2010 MEDIA GUIDE

INDEX

100-Yard Receiving Games549	Decade, Broncos Record By	
100-Yard Rushing Games545	Divisional Record	303
100-Yard Rushing Halves/Quarters548	Draft Choices:	
300-Yard Passing Games	All-Time Draft Choices By School	
1,000-Yard Receiving Seasons	All-Time First-Round Picks	591
1,000-Yard Rushing Seasons	All-Time Year-by-Year Drafts	592
2009 Season:	Ed Block Courage Award, Broncos Winners	
Game Summaries/Stats	Ellis, Joe	
Game-By-Game Statistics	Elway, John	
Honors And Awards	First Game, Broncos History	
Individual Game-by-Game Statistics	Free Agents Signed/Lost, 1989-2010	
NFL Rankings235	General Managers, Broncos All-Time	
NFL Standings/Playoff Results309	Hall of Fame Broncos	
Participation	Hall of Fame Game, Broncos Participation In	
Preseason Team Statistics	Helmets, Broncos All-Time	
Regular-Season Team Statistics214	Highlight Video Information	
Single-Game Highs And Lows	Historical Highlights	
Starters By Game219	Honors And Awards:	
Takeaway Statistics	All-Time Individual Year-By-Year	556
3,000-Yard Passing Seasons544	Broncos All-Time NFL Honors	
All-Time Broncos Record	Broncos Team Awards	
Alumni Association	How The Broncos Are Built	
American Bowl, Broncos Participation In 298	Last Time	
Attendance Marks	Leads Lost	
Biographies:	Little, Floyd	
Biographies Index6	Logos, Broncos All-Time	
Coordinators/Assistant Coaches	Margin Of Victory And Defeat	
Player Personnel/Football Operations38	Mascots (Thunder And Miles)	
Rookies And First-Year Players	McDaniels, Josh	
Veteran Players58	Media Information	
Bowlen, Pat:	Media Website	
Biography10	Milestone Games	
Broncos Accomplishments Under	Monday Night Games	
Broncos Name Origin	Month, Broncos Record By	
Broncos Website	Nationally Televised Games, 1984-2009	
Bye Weeks:	NFL Network	
Broncos Record After The Bye305	Overtime Games	
Broncos Record Facing A Team Off Its Bye287	Paul D. Bowlen Memorial Broncos Centre	
Cheerleaders	Postseason Game Summaries	
Christmas Games	Preseason Television Network (KCNC)	
Coaches:		
All-Time Coaches Roster	Pro Bowl Selections	
Broncos Head Coaching Tree606	Promotional Dates	
Most Years Of Service582	Pronunciation Guide	
Year-by-Year Coaching Records483	Public Relations Directors, NFL Directory	
Coldest Games	Radio Network (850 KOA)	662
Comebacks	Records — Postseason:	F00
Community Development	Broncos Individual	
Darrent Williams Good Guy Award	Broncos Team	
Hay Rioncoc Bocord Ry 306	I-SING-BV-I-SMG ROCOLU	534

CREDITS

The 2010 Denver Broncos media guide was produced by the club's media relations department. Information contained herein was compiled by the current and previous media relations staffs and is current as of May 31, 2010. ©2010 Denver Broncos Football Club.

This project was coordinated by Patrick Smyth. Writing, layout, design and editing by Smyth and Erich Schubert using QuarkXPress™ (6.1) desktop publishing application. Editorial assistance provided by Stuart Zaas, Rebecca Villanueva, Dave Gaylinn, Kelly Woodward and Jim Saccomano. Additional thanks to the NFL communications department, Joe Cronin, John Turney, Dave Plati, Santo Labombarda and the Elias Sports Bureau staff, and Stats Inc. for providing extensive statistical data. Printing by Pioneer Press, Greeley, Colo. Photography and scans by Eric Bakke, Rich Clarkson and Associates, LLC (Rich Clarkson, Trevor Brown Jr., Steve Nowland, Ryan McKee, Jamie Schwaberow and Brett Wilhelm) and Pete Eklund. Cover designed by Erika Gritters. Special thanks to Kenn Rust of Rust Graphics.

DENVER BRONCOS 2010 MEDIA GUIDE

INDEX

Broncos Individual	
Fumble Returns509	
Interceptions508	
Kicking511	
Kickoff Returns507	
Passing500	
Punt Returns506	
Punting	
Receiving504	
Rushing499	
Sacks510	
Safeties	
Scoring	
Total Offense498	
Broncos Team512	
Passing Defense	
Passing Offense516	
Penalties	
Rushing Defense523	
Rushing Offense	
Scoring Defense	
Scoring Offense514	
Streaks	
Total Defense522	
Total Offense514	
Turnovers	
Opponent Individual526	
Opponent Team	
Results:	
All-Time Game-By-Game	
Artificial Turf Record	
Retired Jersey Numbers	
Ring of Fame Member Profiles	
Rosters:	
2010 Roster	
2010 Roster Breakdown By Position	
All-Time Broncos (Alphabetical)607	
All-Time Broncos (Numerical)	
All-Time Practice Squad (Alphabetical) 632	
All-Time Practice Squad (By Year)634	
All-Time Roster Breakdown By School 621	
All-Time Roster Height/Weight Breakdowns622	
All-Time Roster Height/Weight Extremes623	
Schedules, 2010:	
BroncosIFC	
Broncos Composite Schedule	
NFL Postseason	
NFL Preseason	
NFL Regular Season	
Scoring Streak44	
Season Openers:	
All-Time Results306	
Individual Records	

Records — Regular Season:

Season Ticket Sales	99
Broncos vs. The NFL (Reg./Post./Preseason)3/ Service With Broncos	
By Denver	าา
By Opponents	1/
Stadium Information:	14
Broncos Stadium History	59
INVESCO Field at Mile High	
INVESCO Field at Mile High Media Parking 6	
INVESCO Field at Mile High Records	
INVESCO Field at Mile High Seating Diagram 6	57
Staff Directory	
Staff Photos	45
Starting Lineups, All-Time4	80
Stats Crew	60
Sunday Night Games	04
Super Bowl:	
Future Sites	64
Thanksgiving Games	05
Tie-Breaking Procedures6	71
Trades, All-Time	99
Training Camp Sites, All-Time	64
Transactions, 2009-10	74
Two-Point Conversions, Broncos History	
Uniforms, Broncos All-Time	
Walter Payton NFL Man Of The Year. Broncos Winners 6:	
Warmest Games	
Winning Tradition	UT
	5/
Year-By-Year Individual Leaders	54
Year-By-Year Individual Leaders:	
Year-By-Year Individual Leaders: Field Goals	96
Year-By-Year Individual Leaders: Field Goals	96 92
Year-By-Year Individual Leaders: Field Goals	96 92 94
Year-By-Year Individual Leaders: Field Goals	96 92 94 89
Year-By-Year Individual Leaders: Field Goals 4' Interceptions 4' Kickoff Returns 4' Passing 4'	96 92 94 89 93
Year-By-Year Individual Leaders: 4 Field Goals 4 Interceptions 4 Kickoff Returns 4 Passing 4 Punt Returns 4	96 92 94 89 93 96
Year-By-Year Individual Leaders: Field Goals 4 Interceptions 4 Kickoff Returns 4 Passing 4 Punt Returns 4 Punting 4 Receiving 4 Rushing 4	96 92 94 89 93 96 91
Year-By-Year Individual Leaders: Field Goals 4' Interceptions 4' Kickoff Returns 4' Passing 4' Punt Returns 4' Punting 4' Receiving 4' Rushing 4' Sacks 4'	96 92 94 89 93 96 91 88 97
Year-By-Year Individual Leaders: Field Goals 4 Interceptions 4 Kickoff Returns 4 Passing 4 Punt Returns 4 Punting 4 Receiving 4 Rushing 4 Sacks 4 Scoring 4	96 92 94 89 93 96 91 88 97 95
Year-By-Year Individual Leaders: Field Goals 4 Interceptions 4 Kickoff Returns 4 Passing 4 Punt Returns 4 Punting 4 Receiving 4 Rushing 4 Sacks 4 Scoring 4 Tackles 4	96 92 94 89 93 96 91 88 97 95
Year-By-Year Individual Leaders: Field Goals 4 Interceptions 4 Kickoff Returns 4 Passing 4 Punt Returns 4 Punting 4 Receiving 4 Rushing 4 Sacks 4 Scoring 4 Tackles 4 Year-By-Year Final Records 4	96 92 94 89 93 96 91 88 97 95 97
Year-By-Year Individual Leaders: 4 Field Goals 4 Interceptions 4 Kickoff Returns 4 Passing 4 Punt Returns 4 Punting 4 Receiving 4 Rushing 4 Sacks 4 Scoring 4 Tackles 4 Year-By-Year Final Records 4 Year-By-Year Final Statistics 3	96 92 94 89 93 96 91 88 97 95 97
Year-By-Year Individual Leaders: 4 Field Goals 4 Interceptions 4 Kickoff Returns 4 Passing 4 Punt Returns 4 Punting 4 Receiving 4 Rushing 4 Sacks 4 Scoring 4 Tackles 4 Year-By-Year Final Records 4 Year-By-Year Final Statistics 3 Year-By-Year Team Statistics 3	96 92 94 89 93 96 91 88 97 95 97 16 08
Year-By-Year Individual Leaders: 4 Field Goals 4 Interceptions 4 Kickoff Returns 4 Passing 4 Punt Returns 4 Punting 4 Receiving 4 Rushing 4 Sacks 4 Scoring 4 Tackles 4 Year-By-Year Final Records 4 Year-By-Year Team Statistics 33 Team Defense 4	96 92 94 89 93 96 91 88 97 95 97 16 08
Year-By-Year Individual Leaders: 4 Field Goals 4 Interceptions 4 Kickoff Returns 4 Passing 4 Punt Returns 4 Punting 4 Receiving 4 Rushing 4 Sacks 4 Scoring 4 Tackles 4 Year-By-Year Final Records 4 Year-By-Year Team Statistics 3 Team Defense 4 Team Offense 4	96 92 94 89 93 96 91 88 97 95 97 16 08
Year-By-Year Individual Leaders: 4 Field Goals 4 Interceptions 4 Kickoff Returns 4 Passing 4 Punt Returns 4 Punting 4 Receiving 4 Rushing 4 Sacks 4 Scoring 4 Tackles 4 Year-By-Year Final Records 4 Year-By-Year Final Statistics 30 Year-By-Year Team Statistics: 3 Team Defense 4 Team Third Downs 4	96 92 94 89 93 96 91 88 97 95 97 16 08 86 85
Year-By-Year Individual Leaders: 4 Field Goals 4 Interceptions 4 Kickoff Returns 4 Passing 4 Punt Returns 4 Punting 4 Receiving 4 Rushing 4 Sacks 4 Scoring 4 Tackles 4 Year-By-Year Final Records 4 Year-By-Year Final Statistics 3 Year-By-Year Team Statistics: 3 Team Defense 4 Team Third Downs 4 Team Turnovers 4	96 92 94 89 93 96 91 88 97 95 97 16 08 86 85 87
Year-By-Year Individual Leaders: 4 Field Goals 4 Interceptions 4 Kickoff Returns 4 Passing 4 Punt Returns 4 Punting 4 Receiving 4 Rushing 4 Sacks 4 Scoring 4 Tackles 4 Year-By-Year Final Records 4 Year-By-Year Final Statistics 30 Year-By-Year Team Statistics: 3 Team Defense 4 Team Third Downs 4	96 92 94 89 93 96 91 88 97 95 97 16 08 86 85 87 18





BRONCOS DIRECTORY

Denver Broncos Football Club 13655 Broncos Parkway, Englewood, CO 80112

(303) 649-9000
(720) 258-3333
(720) 258-3100
(720) 258-3000
www.DenverBroncos.com
INVESCO Field at Mile High (76,125)
89C) and Broncos Orange (PMS 1655C)
in Football Conference (West Division)



OWNERSHIP

Pat Bowlen. .. President and Chief Executive Officer Lisa WilliamsExecutive Assistant to President and CEO

ADVISORY DIRECTORS

Chairman
Director

EXECUTIVE STAFF -

HEAD COACH

Josh McDaniels. .Head Coach

CHIEF OPERATING OFFICER

...Chief Operating Officer Joe Ellis. Elaine WoodworthExec. Asst. to Chief Operating Officer

GENERAL COUNSEL / **EXECUTIVE VICE PRESIDENT**

.....General Counsel/Executive Vice President Diane NelsonExec. Asst. to General Counsel/Executive Vice Pres.

VICE PRESIDENTS

Mac FreemanSr.	Vice President of Business Development
Dave Abrams	Vice President of Security
Chip Conway	Vice President of Operations
Cindy KelloggVic	e President of Community Development
Dennis Moore	.Vice President of Sales and Marketing
Jim Saccomano	V.P. of Corporate Communications
Mark ThewesV.I	P. of Team Admin./Asst. to Head Coach
Justin Webster	Vice President of Finance

BOWLEN SPORTS. INC.

Jim Schafer		<i>F</i>	Assistant	to	the	Presider	١t
Veronica Iharra	Evec	Acct	to Acct	tο	the	Presider	٦ŧ

FOOTBALL STAFF -

COACHING STAFF

Don "Wink" Martindal	eDefensive Coordinator
Mike McCoy	Offensive Coordinator
Mike Priefer	Special Teams Coordinator
Craig Aukerman	Defensive Assistant
Clancy Barone	Offensive Line
Keith Burns	Assistant Special Teams
Brian Callahan	Coaching Assistant
Ed Donatell	Secondary
Adam Gase	Wide Receivers
Bob Ligashesky	Tight Ends
	Strength and Conditioning Assistant
	Quarterbacks
Wayne Nunnely	Defensive Line
Roman Phifer	Assistant Linebackers
Jay Rodgers	Coaching Assistant
	Strength and Conditioning Assistant
	Running Backs
	of Team Admin./Asst. to Head Coach
	Strength and Conditioning
Bob Wylie	Assistant Offensive Line
	Assistant Coaches Secretary
Devan Weiser	Football Operations Assistant

PLAYER PERSONNEL / FOOTBALL OPERATIONS

Brian Xanders	General Manager
	Director of Pro Personnel
	Director of College Scouting
	Director of Football Administration
	Assistant Director of Pro Personnel
	Assistant Director of College Scouting
	Western Regional Scout
	College Scouting Coord./Mt. Area Scout
	Southeast Area Scout
	Midwest Area Scout
	Southwest Area Scout
	Great Plains Area Scout
	Mid-Atlantic Area Scout
	Coaching/Personnel Assistant
Meghan Zobeck	Coordinator of Labor Operations
Pam Papsdorf	Exec. Assistant to Player Personnel
Fred FlemingPr	o Scouting/Director of Special Services
Harold Chatman	Player Development Director

DENVER BRONCOS ALUMNI ASSOCIATION

The Denver Broncos Alumni Association was formed in 1991 to provide an opportunity for former players to remain actively involved with the Broncos' organization. The Alumni Association serves as a goodwill extension of the Denver Broncos, and the members are available to counsel current players on life after football. Their mission is to uphold the highest standards of professionalism, integrity and honor. They are committed to enhance our communities through active service and devotion and pledge to support the Denver Broncos Football Club in its community outreach programs and present themselves as positive role models and mentors. The 16 members of the Alumni Council are Odell Barry (Treasurer), Tyrone Braxton, Larry Brunson, Scott Curtis, Steve Foley, Chuck Gavin, Tom Graham, Mark Jackson, Le-Lo Lang (Vice President), Karl Mecklenburg, Willie Oshodin, Dave Preston, Reggie Rivers, Steve Sewell (Secretary), Billy Thompson and David Treadwell (President),

MEDICAL STAFF

Steve Antonopulos	Head Athletic Trainer
Corey Oshikoya	Assistant Athletic Trainer
Josh Hartman	Assistant Athletic Trainer
Vince Garcia	Assistant Athletic Trainer
Dr. Ted Schlegel	Head Team Physician
Dr. Martin Boublik	Team Physician
Dr. J. Steven Geraghty	Team Physician

EQUIPMENT

Chris Valenti	Equipment Manager
Mike Harrington	Assistant Equipment Manager
Jason Schell	Assistant Equipment Manager
Kenny Chavez	Assistant Equipment Manager

FOOTBALL INFORMATION SYSTEMS

......Director of Football Information Systems Tony Lazzaro . ..Senior Programmer/Analyst Kevin Grogan .

VIDEO OPERATIONS

Steve Scarnecchia	Director of Video Operations
Steve Boxer	Assistant Video Director
Gary McCune	Video Operations Assistant
Kirt Horiuchi	Video Operations Assistant

BUSINESS STAFF

MEDIA RELATIONS

Patrick SmythExecutive Director of Media Relations Rebecca VillanuevaMedia Services Manager Erich Schubert . .. Media Relations Coordinator

TEAM MEDIA

Kyle Sonneman	Director of Team Media
Chris Hall	Multimedia Producer
Gray Caldwell	Team Media Coordinator

COMMUNITY DEVELOPMENT

Kelly WoodwardDirector of Community Development Billy Thompson.....Director of Community Outreach

FINANCE

Fred Krebs	Manager of Cash/Treasury
Dianne Sehgal	Controller
Timi Dennis	Payroll Administrator
Gina Johnson	Accounts Payable
Nanette Thompson	Assistant Controller
	Manager of Travel Services
Kristin Garrick	Revenue Accountant

HUMAN RESOURCES

Sheila Thomas.....Dir. of Human Resources - Denver BroncosDir. of Human Resources - SMC

INFORMATION TECHNOLOGY

Russ Trainor	Exec. Dir. of Information Technology
Chris Newman	Information Technology Architect
Jason Moore	Senior Information Technology Engineer
Mike Corey	Information Technology Engineer
Miles Tihansky	Information Technology Engineer
Gil Bencomo	Information Technology Engineer

MARKETING

Brady Kellogg	Senior Director of Corporate Partnership
Amy Marolf	Director of Corporate Partner Service
Sandy Young	Manager of Marketin
Bobby Mestas	Manager of Fan Developmen
	Manager, Marketing Partnership
Jon Carlson	Business Development Manage
Brad Post	Mascot Coordinato
Erica Jennings	Coordinator of Corporate Partnership
Dustin Frost	Events and Special Projects Coordinato
Erika Gritters	Graphic Designe
Amanda Hutchings	s Promotions and Entertainment Coordinato

CHEERLEADERS

Teresa Shear Dir. of (Cheerleaders and Game Day Entertainment
Kelly Tilley	Director, Junior Cheerleaders
Shelly Truiillo	Assistant Director, Cheerleaders

OPERATIONS

John Karpan	Operations Manage
Greg Johnson	Maintenance Coordinator
	Team Logistics Manager
	Team Nutritionis

TURF OPERATIONS


Troy Smith	Turf Manager
Nick McNamee	Assistant Turf Manager
Kyle Bauman	Assistant Turf Manager

TICKET OPERATIONS

Kirk DyerExec. Dir.	of Ticket Operations and Admin.
Katie Delay	Director of Ticket Operations
Clark WrayTicket O	perations and Database Manager
Chad Robertson	Manager of Suite Sales
Craig Walsh	Manager of Suite Sales
Patti Barban	ADA Manager
Chris FaulknerManage	er of Club Seat Sales and Service
Mallory Cleveland	Suite Services Coordinator
Matt Galante	Club Seat Services Coordinator
Jennifer Trout	Club Seat Services Coordinator
Mike McCubbin	Premium Seating Executive
Dave Stutman	Premium Seating Executive
	Assistant Ticket Manager
Tiffany Mastroianni	Ticket Office Assistant



NVESCO FIELD STADIUM MANAGEMENT COMPANY



SMC RETAIL OPERATIONS

Sue Vaughn	Retail Administrative Supervisor
Wesley Cardenas	Assistant Buyer
Aaron Silvey	Retail Assistant

INDEX TO BIOGRAPHIES

EXECUTIVES	
Bowlen, Pat	10
Ellis, Joe	44
McDaniels, Josh	14
Xanders, Brian	18
COACHES	
Aukerman, Craig	23
Barone, Clancy	24
Callahan, Brian	26
Donatell, Ed	27
Gase. Adam	28
Ligashesky, Bob	29
Lovett, Justin	30
McCoy, Mike	20
McDaniels, Ben	31
Nunnely, Wayne	31
Phifer, Roman	33
Priefer, Mike	22
Rodgers, Jay Saporta, Greg	34 2 <i>1</i>
Studesville, Eric	35
Thewes, Mark	36
Tuten, Rich	36
Wylie, Bob	37
FOOTBALL OPERATIONS	
Armatas, Phil	43
Armstrong, Eugene	41
Bluem, Mike Bratten, Dave	
DiStefano, Scott	41
Green Cornell	42
Kelly, Anthony Kidd, Keith	39
Kidd, Keith	38
McGill, Lenny Miller, Greg	
Peters, Adam	40
Russell, Matt	38
Schiralli, Nick	42
Zobeck, Meghan	43
PLAYERS	
Alexander, Kevin	205
Arnett, Alric	
Arrington, J.J	 61
Avers. Robert	62
Avodele. Akin	63
Bailey, Champ	68
Baker, Chris	75
Baker, ToneyBall, Lance	205
Bannan, Justin	70 77
Barrett, Josh	80
Baston, Jaron	206
Batiste, D'Anthony	82
Beadles, Zane	198
Bishop, Devin Bosworth, Korey	
Brandstater, Tom	
Branson, Marquez	207
Bruton, David	84
Buckhalter, Correll	85
CALLET TOUY	90

Clady, Ryan91
Clady, Ryan
Cox, Perrish201
Daniels, Stanley207
Dawkins, Brian93
Decker, Eric200
Dumervil, Elvis101
Duncan, Paul208
Fields, Ronald104
Fry, Dustin106
Gaffney, Jabar
Ondered Day
Garland, Ben208
Geer, Riar208
Goodman, André112
Graham, Daniel116
Green, Jarvis120
Greisen, Nick
Haggan, Mario
Hall, Bruce
Harris, Ryan131
Hill, Renaldo132
Hochstein, Russ136
Honeycutt, Patrick209
Jones, Nate
Kelley, Braxton209
Kirlew, Jammie
Kuper, Chris141
Larsen, Spencer142
Lloyd, Brandon143
Lyons, Dicky209
Marinelli, Chris210
McBath, Darcel 146
McBean, Ryan
MaCarthy Kula 210
McCarthy, Kyle210
McKinley, Kenny
Moreno, Knowshon150
Moss, Jarvis
Olsen, Eric
Olsen, Seth
Orton, Kyle155
Overbay, Nathan
Paxton, Lonie
Polumbus, Tyler
Prater, Matt161
Quinn, Brady164
Quinn, Richard166
Reid, Darrell167
Royal, Eddie170
Smith, Alphonso
Smith, Le Kevin
Ottoble leff 011
Stehle, Jeff211
Stokley, Brandon 176
Tebow, Tim197
Thomas, Demaryius196
Thomas, Marcus180
Thompson, Syd'Quan203
Trapasso, A.J211
Vaughn, Cassius212
Walton, J.D
Williams, D.J
Williams, Jamal
Williams, Landis212
Williams, Maurice190
Willis, Matthew192
Woodyard, Wesley193

THE PAUL D. BOWLEN MEMORIAL BRONCOS CENTRE

On March 5, 1990, the Denver Broncos moved into the Paul D. Bowlen Memorial Broncos Centre, the state-of-the-art headquarters for the National Football League team. The complex is named for the Broncos owner's late father and is the culmination of Pat Bowlen's desire to maximize a positive work-



ing environment for his football team, which captured back-to-back World Championships with victories in Super Bowls XXXII and XXXIII.

During the offseasons leading up to the 2004 and 2005 campaigns, the Broncos made significant upgrades to the facility to make it one of the elite training centers in all of professional sports.

The Broncos spent much of the 2005 offseason completely renovating and redesigning their locker room while adding several state-of-the-art features to the spacious area. The club installed brand new maple-

wood lockers that are 8.5 feet tall and 3 feet wide. All locker stalls include power and data outlets that provide high-speed Internet access. Additionally, the general layout of the locker room was enhanced to bring offensive and defensive players closer together while at the same time efficiently utilizing the size of the area.

This improvement in 2005 came one year after the club invested \$4 million to the facility in an expansion project that significantly upgraded several areas of the complex. That construction project included:

- The Broncos Conditioning Center, which houses the team's weight room and an indoor conditioning area along with a new home for the field-maintenance departments. The weight room is nearly three times the size of the previous one at approximately 9,000 square feet, which gives the Broncos one of the most comfortable strength-and-conditioning environments in professional sports. The indoor conditioning area—covered with FieldTurf™, which the team also uses on one of its three outdoor practice fields—spans approximately 18,000 square feet.
- A training room that increased in size with additional hot and cold tubs for players' use.
- An eating lounge that seats approximately 120, allowing the team to conveniently handle the food-service needs of players, coaches and staff during training camp and throughout the year.
 The lounge is part of the existing building, taking over the space previously occupied by the weight room.

The Broncos' facility—situated on 13.5 acres in the rapidly expanding Dove Valley Business Park in south Arapahoe County—also includes an administrative building and three full-size practice fields to go along with the Conditioning Center.

The Bowlen Memorial Broncos Centre is a two-story building totaling 90,000 square feet, well over three times the size of the team's previous facility. The ground floor houses the main entry, visitor's area, trophy display area and media room in addition to the football-related facilities, which encompass the locker room, meeting rooms, training area, equipment room and video department.

It is on the second level, which is accessible through two stairways adjacent to the lobby area, that most of the administrative offices are located. These include the offices for Pat Bowlen, Joe Ellis, Josh McDaniels and Brian Xanders as well as those of all assistant coaches and football operations personnel. The second floor is divided into one wing for administrative offices and another for coaches and player personnel. The Broncos' extensive computer operation also is located on the second floor. The Bowlen Memorial Broncos Centre also includes a separate building that houses two racquetball courts for training and leisure use by players and staff members as well as a team store.

There is ample practice space available for use by the Broncos on the three outdoor fields—two with natural grass surfaces and one with FieldTurf™, completed in June 2003. FieldTurf™ is a synthetic blade surface with a rubber and sand infill. One of the two grass fields has a unique design system that includes underground wiring to prevent the turf from freezing and thus allows the Broncos to practice year-round on unfrozen natural grass.

THE PAUL D. BOWLEN MEMORIAL BRONCOS CENTRE

BRONCOS CONDITIONING CENTER



Completed in the spring of 2004, the Broncos' state-of-the-art conditioning center is adjacent to the Paul D. Bowlen Memorial Broncos Centre. The weight room is approximately 9,000 square feet, nearly three times the size of the previous one, and affords the football team and its strength-and-conditioning staff one of the finest training facilities in all of professional sports.

PRACTICE FIELDS



On site are two, full-size natural grass practice fields as well as both indoor and outdoor FieldTurf™ fields that the Broncos utilize during training camp and throughout the season. The indoor field, located within the Broncos Conditioning Center, spans approximately 18,000 square feet.


THE PAUL D. BOWLEN MEMORIAL BRONCOS CENTRE

BRONCOS LOCKER ROOM



The Broncos spent much of the 2005 offseason redesigning and upgrading their locker room. The club installed brand new maple-wood lockers that are 8.5 feet tall, 3 feet wide and 4×2 inches deep, and all feature power and data outlets that provide high-speed Internet access. The general layout was enhanced to bring offensive and defensive players closer together while at the same time taking advantage of the size of the area.

TEAM MEETING ROOM



With a capacity that can accommodate the entire team and football operations staff, the Broncos' team meeting room is equipped with the latest multimedia technology to enhance film sessions, meetings and other organizational functions. The room, which spans 2,200 square feet, also serves as the location for large press conferences and the NFL Draft Media Center.





PRESIDENT AND CEO

Pat Bowlen enters his 27th year as President and CEO of the Denver Broncos in 2010, and his tenure of ownership is indelibly stamped as one of the most successful periods for any team in National Football League history.

Still the only two-decade owner of a major league sports team in Colorado history, Mr. Bowlen presides over a franchise that is one of the crown jewels among NFL clubs. By any definition, the Broncos are at the pinnacle of pro-

fessional sports franchises.

The Denver Broncos are the soul of the city, Mr. Bowlen serves as the owner and steward of this sterling franchise, and the legend of both team and owner are marked by achievement and success at every level. Whether judged by the measure of wins and championships, attendance, national television exposure, or by his and the Broncos' reputation locally and throughout the NFL, there are few parallels in the world of professional sports.

The Denver Broncos have grown from being Denver's first major league franchise in 1960 to Colorado's state religion, and Mr. Bowlen wants to continue that fervor for the coming season. His focus for 2010 is to have the Broncos return to the postseason contention to which both franchise and fans have become accustomed.

The Broncos' President and CEO has fashioned a powerful reputation among his peers as a bold, dynamic leader who is single-minded in his pursuit of excellence, whether representing the Broncos, the city of Denver, the state of Colorado or the National Football League.

His status and reputation as an owner were recognized within the state on April 10, 2007, when Mr. Bowlen was inducted into the Colorado Sports Hall of Fame.

In the 26 seasons during which Mr. Bowlen has owned the Broncos, no AFC club has won more games with Denver's 266 victories during that stretch ranking second in the league. The Broncos' five Super Bowl appearances, including back-to-back Super Bowl wins during the 1997-98 seasons, under Mr. Bowlen represent the second-highest total in the NFL.

In addition, Denver's 255 national television appearances under Mr. Bowlen are the most in the league. That total includes a league-high 152 prime-time games as well as 103 appearances as part of network doubleheaders.

For many years, Mr. Bowlen's reputation as an outstanding owner has been well known nationally. In 1987, he finished second in *The Sporting News* Executive of the Year balloting. In December 2000, ESPN conducted a fan poll asking which NFL owner would be the best for which to play. Mr. Bowlen finished first among all NFL owners with 44.7 percent of the more than 60,000 votes cast. Mr. Bowlen has been well respected for many years by fans, players, coaches, his peers and NFL executives.

Mr. Bowlen presides over a franchise that by any standard has been one of the NFL's most successful in his more than two decades of club ownership (1984-2010).

Pat Bowlen was introduced as the majority owner of the Denver Broncos on March 23, 1984, and that announcement triggered a new era in franchise history. Mr. Bowlen and the Bowlen family acquired 100 percent ownership of the Broncos in July 1985, and currently his brother John Bowlen owns a minority interest in the Broncos.

Mr. Bowlen immediately put his own mark on the Broncos, establishing a solid administration and creating a positive atmosphere that was a major factor in the team's success both on and off the field.

Champions are built from the top, and Pat Bowlen is a model of leadership in the scope of his drive and commitment. "I want us to be number one in everything," Mr. Bowlen has often said in a recurring theme that marks his management style. Everyone knows that it is the owner who provides the financial backing that is integral to a championship team, but many fans are unaware that much of the heart, soul and drive of this championship organization comes directly from Pat Bowlen.

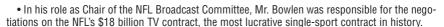
He has made all of his managerial moves with one goal in mind—to aggressively position the Denver Broncos for another run at a Super Bowl championship. No one sets higher standards for the Broncos than Pat Bowlen himself, whose goals have always been to have his franchise regarded among the finest in pro sports with victory being the measuring stick for that success. Thus, the ultimate goal of this dynamic and energetic chief executive remains firmly set on repeating the World Championship seasons of 1997 and 1998.

Below is a summary of the Denver Broncos' success during Mr. Bowlen's ownership (1984-2010):

- The Denver Broncos won back-to-back World Championships in 1997 (Super Bowl XXXII vs. the Green Bay Packers 31-24) and 1998 (Super Bowl XXXIII vs. the Atlanta Falcons 34-19).
- Denver became the sixth NFL franchise to win back-to-back Super Bowls, joining Green Bay, Miami, Pittsburgh (twice), San Francisco and Dallas. The Broncos became the first AFC team to do it in two decades. New England has since become the seventh franchise to do so.
- When the Broncos won Super Bowl XXXII, they were the first AFC team to win in 14 years and just the second wild card team to win a Super Bowl under the NFL's present playoff system.
 - The Broncos own AFC Championships under Pat Bowlen in 1986, 1987, 1989, 1997 and 1998.
 - Denver was the only AFC franchise to make three Super Bowl appearances in the 1980s.
- Denver ranks second in the NFL in overall wins (266), second in regular-season wins (251), second in Super Bowl appearances (5), tied for third in conference championship game appearances (7) and tied for fifth in playoff appearances (13).
- The Broncos have dominated the AFC Western Division by posting more division titles (8), conference championship game appearances (7) and Super Bowl appearances (5) than any other club in the division.
- In addition to winning eight division titles, Mr. Bowlen's franchise has had regular-season win totals of 14, 13 (three times), 12 (twice), 11 (four times) and 10 (three times). Thirteen of the 14 best years in team history have come during Mr. Bowlen's ownership.
 - The Broncos won an NFL-record seven postseason games in a two-year period (1997-1998).
- The Broncos had 33 wins over a two-year period (1997-1998), at that time the most in football history.
- The Broncos had an NFL-record 46 wins over a three-year period (1996-1998).
- The Broncos became the second team in modern NFL history to go undefeated during regularseason play at home for three consecutive seasons (1996-1998).
- His 1997-1998 teams performed the astonishing feat of going nearly an entire calendar year without a defeat (12/15/97-12/13/98), at that time a league-record 18 consecutive wins.
- In 1998, Denver won a franchise-record 17 games (14 in the regular season), including a 13-0 start that resulted in Denver going nearly an entire calendar year without a loss.
- The Broncos have the best home record (163-58 / .738) in pro football over the past 26 years.
- The Broncos have had just four losing seasons compared to their 16 winning seasons.

Pat Bowlen also has enjoyed tremendous off-the-field success as well.

- In Mr. Bowlen's 26 years of ownership, the Broncos have played 26 postseason games, all of which have been sold out.
- The Broncos have sold out every game during Mr. Bowlen's ownership for a streak of 221 consecutive games (regular season and postseason) that is the third-longest such streak in the league.
- Denver has led the NFL in attendance during Mr. Bowlen's 26-year period as owner. The Broncos have drawn nearly 18 million fans to their home games from 1984-2009, marking the highest total in the NFL.
- Mr. Bowlen ushered in a new era in Denver Broncos football history in 2001 when the state-ofthe-art INVESCO Field at Mile High opened. Mr. Bowlen contributed more than \$150 million to the construction of the new stadium.
- Mr. Bowlen has worked closely with the Broncos' personnel department in maintaining the club's roster in the era of free agency that has resulted in unprecedented player stability.
- In addition to his role with the Broncos, Mr. Bowlen was a key figure in securing the league's labor and TV contracts. He currently is co-chair of the powerful NFL Management Council Executive Committee and remains a member of the prestigious NFL Broadcasting Committee, which he formerly chaired. He also is on the NFL Compensation Committee, the NFL Network Operations Committee, the Pro Football Hall of Fame Committee and Los Angeles Working Group Committee.



• He was responsible for the Broncos' headquarters, the Paul D. Bowlen Memorial Centre, a 90,000 square foot modern office and training facility located on the team's 13.5 acre complex in Dove Valley, Arapahoe County. The facility is named after Pat Bowlen's father, and the Broncos moved into the building on March 5, 1990. Over the past six offseasons, an extensive remodeling and expansion plan was implemented, assuring that the team headquarters would remain at the top level of NFL training facilities.

Pat Bowlen was born in Prairie du Chien, Wis., where he attended high school. He went on to the University of Oklahoma, earning degrees in both business (1965) and law (1968). After successful careers in oil, gas and real estate, he purchased the Denver Broncos in 1984.

He is chairman of the board of the Denver Broncos Charities Fund and in that capacity has donated more than \$25 million to charitable organizations in the Denver area since the inception of that fund in 1993. Mr. Bowlen served as the Honorary Chairman of the Colorado Special Olympics for 19 years and was the organization's Outstanding Celebrity in 1993. Mr. Bowlen has served as the Honorary Chairman of the Stadium Stampede (formerly the Colorado Family Classic) to benefit St. Joseph's Hospital Foundation for 26 years, and this is his 16th year as Honorary Chairman of the Capuchin Friars Brown Robe Benefit fundraising dinner. He also is Honorary Chairman of the Cherish the Children Gala, chaired the 1989 Centennial Scholarship rally at the University of Northern Colorado in Greeley and was Co-Chairman of the Rose Medical Center Critical Care Campaign from 1986-89.

In addition, Mr. Bowlen was elected to the University of Denver Board of Trustees in 1987. He is currently a member of the DU Athletic Affairs Committee. His previous DU committee memberships include the Institutional Advancement Committee and Institutional Advancement/University Relations subcommittee. He also was named to the Colorado Academy Board of Trustees in 1991. He has been a member of the American Ireland Fund Dinner Committee for the past 19 years and a Trustee for the Irish Community Center for eight years. He serves on the Board of Trustees of the Hawaii Maritime Center and was the 1992 honoree at the American Ireland Fund Dinner.

Mr. Bowlen is a member of several other clubs and societies, including the Alberta Bar Association and the Law Society of Alberta. He also was a member of the Young President's Organization.

Mr. Bowlen maintains an active lifestyle and exercises extensively as part of his daily regimen. He has competed in the Ironman Triathlon—an event in which one must swim 2.4 miles, ride 112 miles on a bicycle and run 26.2 miles, all consecutively—as well as in other triathlon races and several marathons.

THE BOWLEN ERA AFC West Team Comparison, 1984-2009 WORLD CHAMPIONSHIPS **DIVISION TITLES** SUPER BOWL APPEARANCES **PLAYOFF APPEARANCES** Kansas City10 San Diego8 CONFERENCE CHAMPIONSHIP APPEARANCES WINNING SEASONS Kansas City14 San Diego8

HEAD COACH

COACHING EXPERIENCE 10th NFL Season (2nd with Broncos)

Denver Broncos

New England Patriots

Offensive Coordinator/Quarterbacks2006-08

Coaching Assistant2002-03

Personnel Assistant/Coaching Assistant 2001

Michigan State University

Named the 12th head coach in Denver Broncos history on Jan. 12. 2009. Josh McDaniels enters his second season with the club in 2010. The 34-year-old joined the Broncos after spending eight seasons (2001-08) with the New

England Patriots, including his final three years with the franchise as its offensive coordinator/quarterbacks coach.

A three-time Super Bowl champion who in 10 years of coaching has been involved with teams that have won nearly 75 percent of their games, McDaniels has instilled a

team-first philosophy with the Broncos that has positioned the club for long-term success. His dynamic personality, enthusiasm and organizational skills have re-energized the entire franchise in iust a short time in Denver.

Born on April 22, 1976. McDaniels was the fifth-voungest head coach in NFL history (32 years, 8 months) at the time of his hire and is the second-voungest active head coach in the league. He has proven to be well equipped to handle the responsibilities that come along with being an NFL head coach and has displayed that aptitude in every position he has held throughout his coaching career.

In his first season with the Broncos in 2009, McDaniels guided the club to a 6-0 start that tied for the third-best start by a rookie head coach in the NFL since 1930. With a stated goal of building a team complete with tough, smart and physical players, McDaniels' opening-game roster featured 28 new additions that tied for the sixth most in the history of free agency and ushered in a new era of Broncos football.

Five Broncos made the Pro Bowl under McDaniels in 2009 while quarterback Kyle Orton enjoyed the best season of his five-year career, equaling a franchise record by posting 10 games with a passer rating of at least 90.0 that tied for fifth in the league. The Broncos' 23 giveaways were their fourth-fewest total for a season in club history while their defense was one of the NFL's most-improved units, ranking third in the league against the pass (186.3 vpg.) and seventh overall (315.0 vpg.).

Before joining the Broncos, McDaniels was part of a New England franchise that won three Super Bowls, four AFC championships and six division titles while posting the NFL's best overall record (111-34 / .766) during his eight years with the club from 2001-08. The Patriots had seven 10-win seasons with him on staff, including the 2007 campaign when New England became the first team in NFL history to post a 16-0 regular-season record, as well as a league-high 14 playoff victories (14-3 postseason record).

Led by Head Coach Bill Belichick and personnel director Scott Pioli, New England evolved into one of the most successful organizations in the NFL over that eight-year stretch with McDaniels on staff. He was a part of that transition at both the coaching and personnel levels, beginning his career

	BEST STARTS TO A SEASON BY A	A ROOKIE HEAD COACH,	NFL, SINCE 193
	HEAD COACH	YEAR	START
1.	Jim Caldwell, Ind.	2009	14-0
2.	Potsy Clark, Portsmouth	1931	8-0
3.	Josh McDaniels, Den.	2009	6-0
	Mike Martz, Stl.	2000	6-0
	Red Miller, Den.	1977	6-0
	Chuck Knox, LAN	1973	6-0
	Blanton Collier, Cle.	1963	6-0



	YOUNGEST HEAD COACHES IN NFL HISTORY AT THE TIME OF THEIR HIRE						
	HEAD COACH	BIRTH DATE	FIRST SEASON	AGE AT HIRE			
1.	Lane Kiffin, Oak.	May 9, 1975	2007	31 years, 8 months			
2.	Harland Svare, L.A. Rams	Nov. 25, 1930	1962	31 years, 11 months			
3.	John Michelosen, Pit.	Feb. 13, 1916	1948	32 years, 2 months			
4.	Raheem Morris, T.B.	Sept. 3, 1976	2009	32 years, 4 months			
5.	David Shula, Cin.	May 28, 1959	1992	32 years, 7 months			
6.	Josh McDaniels, Den.	April 22, 1976	2009	32 years, 8 months			
7.	John Madden, Oak.	April 10, 1936	1969	32 years, 10 months			
8.	Don Shula, Bal.	Jan. 4, 1930	1963	33 years, 4 days			
9.	Al Davis, Oak.	July 4, 1929	1963	33 years, 6 months			
10.	Joe Collier, Buf.	June 7, 1932	1966	33 years, 7 months			

with the franchise as a personnel assistant/coaching assistant in 2001 before moving into a coaching capacity on a full-time basis in 2002.

After working as a coaching assistant for two years, McDaniels was named New England's guarterbacks coach in 2004. The club promoted him to offensive coordinator/quarterbacks coach on Jan. 20, 2006.

During three years (2006-08) as offensive coordinator/guarterbacks coach, McDaniels directed a New England offense that led the NFL in points per game (28.8) while ranking second in the league in yards per game (370.8). The Patriots also committed the third-fewest turnovers (63) and ranked fourth in the league in third-down success (44.4%) under McDaniels during that three-year period.

In his five seasons (2004-08) with the Patriots handling positional coaching responsibilities, McDaniels guided six different players to a total of nine Pro Bowl selections. Quarterback Tom Brady was named to the Pro Bowl three times (2004-05, '07) under McDaniels, including the 2007 campaign when he earned league MVP honors, and ranked fourth in the league in passing vards per game (249.4) during those five years.

Despite a season-ending injury to Brady in Week 1. New England's 2008 offense finished the year with an NFL-best 356 first downs and ranked fifth in the league in vards per game (365.4) under McDaniels. His coaching helped backup quarterback Matt Cassel, who became a starter for the first time since high school, post the eighth-most passing yards (3.693) in the league. The fourth-year quarterback, who had attempted just 39 passes in his first three seasons, registered an 89.4 passer rating for the year while throwing 21 touchdown passes and only 11 interceptions.

McDaniels' passing offense in 2008 featured wide receiver Wes Welker, who was named to the Pro Bowl for the first time in his career after finishing the year with the second-most catches (111) in the league. The veteran posted a league-high 758 of his 1,165 receiving yards after the catch while becoming one of eight players in NFL history and the first Patriot with consecutive 100reception seasons.

Welker's 111 catches in 2008 combined with his club-record 112 catches in '07, his first year playing in McDaniels' offense, gave him the seventh-highest two-year reception total (223) in NFL history. New England's ground attack also was one of the league's best with McDaniels calling the plays in 2008, ranking sixth in the NFL in rushing yards per game (142.4) and fourth with 21 rushing touchdowns that were the most by the franchise in 27 seasons.

During the 2007 season, McDaniels helped the Patriots set numerous league offensive records en route to becoming the first team in NFL history to win its first 18 games and advancing to Super Bowl XLII. New England's 589 points (36.8 ppg.) and 75 touchdowns were the most in league history for a season while its 6,580 yards (411.3 ypg.) ranked seventh in NFL annals for a single campaign.

Individually, five Patriots earned Pro Bowl honors under McDaniels' coaching in 2007—Brady, wide receiver Randy Moss and three offensive linemen (center Dan Koppen, tackle Matt Light and guard Logan Mankins).

Brady, the league MVP, set an NFL record for touchdown passes (50) in a season and registered the third-most passing yards (4,806) for a year in league history in 2007. Moss set a league record for touchdown catches (23) and totaled a franchise best for receiving yards (1.439). Welker's 112

PRO BOW	L PLAYERS COACHE	BY McDA	NIELS
PLAYER	POSITION	PRO BOWLS	YEARS
Champ Bailey	Cornerback	1	2009
Tom Brady	Quarterback	3	2004-05, '07
Ryan Clady	Tackle	1	2009
Brian Dawkins	Safety	1	2009
Elvis Dumervil	Outside Linebacker	1	2009
Dan Koppen	Center	1	2007
Matt Light	Tackle	2	2006-07
Logan Mankins	Guard	1	2007
Brandon Marshall	Wide Receiver	1	2009
Randy Moss	Wide Receiver	1	2007
Wes Welker	Wide Receiver	1	2008
TOTALS	11 PLAYERS / EIGHT POSITIONS	14	

catches tied for the league lead, set a New England record and marked the most receptions by a player in his first year with a new team in NFL history.

In his first year as the Patriots' offensive coordinator/quarterbacks coach in 2006. McDaniels' unit had the third-lowest three-and-out percentage (18.5) in the league and was fifth in the NFL in red zone touchdown percentage (60.0). Brady continued his success under McDaniels, ranking seventh in the league in passing yards (3,529). McDaniels' offense also was one of only two in the NFL to feature two running backs with at least 740 rushing yards (Corey Dillon and rookie Laurence Maroney) and included one Pro Bowl selection (Light).

As guarterbacks coach with New England from 2004-05, McDaniels worked closely with Brady, helping him earn consecutive Pro Bowl honors. In that two-year period under McDaniels' instruction, Brady ranked second in the NFL in touchdown passes (54) and fourth in both passing yards (7.802) and completions (622).

In 2005. Brady led the NFL with a career-high 4.110 passing yards that marked the third-best season mark in Patriots history. With McDaniels handling positional coaching responsibilities for the first time in his career as quarterbacks coach in 2004. Brady registered a career-best 92.6 passer rating.

McDaniels earned the third Super Bowl ring of his career at the end of the 2004 campaign with New England's 24-21 win against Philadelphia in Super Bowl XXXIX.

He was named a coaching assistant by the Patriots in February 2002 with his responsibilities including film breakdown and scouting chart preparations for the defensive staff. McDaniels acquired additional responsibility in 2003 working with the defensive backs on a New England squad that had a 14-2 record and won Super Bowl XXXVIII with its 32-29 win against Carolina.

PATRIOTS' OFFENSE ONE OF NFL'S BEST UNDER McDANIELS							
PATRIOTS NFL OFFENSIVE RANKINGS, 2006-08 (WHEN McDANIELS WAS NEW ENGLAND'S OFFENSIVE COORDINATOR/QUARTERBACKS COACH) CATEGORY TOTAL AVERAGE AFC RANK NFL RANK							
Total Yards	17,796	370.8	1	2			
Total Points	1,384	28.8	1	1			
Offensive Touchdowns	154	3.2	1	1			
Net Passing Yards	11,700	243.8	2	7			
Rushing Yards	6,096	127.0	4	8			
Third Down Percentage	284/639	44.4%	2	4			
Fourth Down Percentage	48/63	76.2%	1	1			
Turnovers	63	1.3	3	3			
Penalties	233	4.9	2	3t			
First Downs	1,079	22.5	1	1			

16

The Patriots' Super Bowl win against the Panthers was part of their NFL-record 21-game winning streak in which they went more than a calendar year without a loss (Oct. 5, 2003 -Oct. 24, 2004).

McDaniels joined the Patriots as a personnel assistant/coaching assistant in 2001. In that capacity, he handled film breakdown and scouting preparation for the defensive staff on a club that captured Super Bowl XXXVI with its 20-17 upset win over St. Louis.

In 1999, McDaniels began his coaching career as a graduate assistant at Michigan State University, Working under Head Coach Nick Saban, he was part of a staff that helped the Spartans to a 10-2 record and a Citrus Bowl victory.

Initially recruited by John Carroll University (University Heights, Ohio) as a quarterback, McDaniels spent the majority of his collegiate playing career as a wide receiver from 1995-98 for the Blue Streaks. He was a college teammate of Patriots Director of Player Personnel Nick Caserio. who was John Carroll's starting quarterback.

McDaniels graduated from the school in 1999 with a bachelor's degree in mathematics, joining Pro Football Hall of Fame Head Coach Don Shula (Class of 1951) as John Carroll alumni.

Born in Barberton, Ohio, McDaniels grew up in Northeast Ohio, one of the most football-rich regions of the country. He was a quarterback and kicker at Canton McKinley Senior High School in Canton, Ohio, competing for a program that has received national recognition for its success and one located in the shadows of the Pro Football Hall of Fame. The school plays its home games at Fawcett Stadium, site of the annual Pro Football Hall of Fame Game.

McDaniels' father. Thom McDaniels, coached him at McKinley during his 16-year stint as its head coach from 1982-97. During that time, he became one of the state's most celebrated coaches en route to winning more games (134 / 134-42 overall record) than any coach in McKinley history. He continued his head coaching career at Warren Harding High School (Warren, Ohio) and at Massillon Jackson High School (Massillon, Ohio) before assuming his current position as an assistant coach at Solon High School (Solon, Ohio).

McDaniels, who is involved with several community efforts, including asthma awareness, is married to Laura. They have one son, Jack Thomas (6), and one daughter, Maddie (4).

	JOSH N	ACDANIELS YE	AR-BY-Y	EAR			
<u>Year</u>	Position	Team/School	Reg. Season Record	Postse	ason (ı	record	<u>i)</u>
1999	Graduate Assistant	Michigan State University	9-2	Citrus Bowl (1-0)			
2001	Personnel Asst./Coaching Asst.	New England Patriots	11-5	Super I			(3-0)
2002	Coaching Assistant	New England Patriots	9-7				(/
2003	Coaching Assistant	New England Patriots	14-2	Super I	Bowl X	XXVII	l (3-0)
2004	Quarterbacks Coach	New England Patriots	14-2	Super I	Bowl X	XXIX	(3-0)
2005	Quarterbacks Coach	New England Patriots	10-6	Playoff	s (1-1)		
2006	Offensive Coordinator/QBs	New England Patriots	12-4	AFC Ch	amp. (Game	(2-1)
2007	Offensive Coordinator/QBs	New England Patriots	16-0	Super I	Bowl X	LII (2	-1)
2008	Offensive Coordinator/QBs	New England Patriots	11-5				
2009	Head Coach	Denver Broncos	8-8				
Breakdown of Josh McDaniels' record coaching football:						I	Pct.
Regula	ır season record as an NFL head co	ach		8	8	0	.500
Postse	ason record as an NFL head coach			0	0		.000
Overall	record as an NFL head coach			8	8	0	.500
Regula	ır season record as an NFL assistan	t coach		97	31	0	.758
Postse	ason record as an NFL assistant co	ach		14	3		.824
Overall	record as an NFL assistant coach			111	34	0	.766
Overall record as an NFL coach					42	0	.739
Regular season record as a collegiate assistant coach				9	2	0	.818
Postseason record as a collegiate assistant coach				1 10	0		1.000
Overall record as a collegiate assistant coach					2	0	.833
Overal	Overall record coaching football					0	.746



GENERAL MANAGER

Brian Xanders in 2010 enters his 17th NFL season and second year as general manager of the Denver Broncos.

Xanders joined the Broncos as assistant general manager on May 5, 2008, following 14 seasons (1994-2007) working with the Atlanta Falcons. He was named the 13th general manager in Broncos history on Feb. 12, 2009, and at the time of his hire was the voungest general manager in the NFL at age 37.

Currently the league's third-voungest general manager at age 39. Xanders

leads all initiatives in evaluating player talent for the Broncos while directing the club's college scouting department through the NFL Draft and the pro personnel department with offseason acquisitions. Additionally, he supervises the Broncos' football operations, equipment, medical, video, football systems and turf operations departments.

With the assistance of the pro personnel and college scouting departments. Xanders has strived to assemble a roster full of tough, smart and versatile players during his time as the Broncos' general manager. During the last two years. Denver has been one of the NFL's most aggressive clubs in working toward that goal, signing the most unrestricted free agents (17) from other teams while completing the third-most trades (15) in the NFL.

In addition, Denver has selected 10 players during the first three rounds of the last two NFL Drafts (Knowshon Moreno, Robert Ayers, Alphonso Smith, Darcel McBath, Richard Quinn, Demaryius Thomas, Tim Tebow, Zane Beadles, J.D. Walton and Eric Decker) that tie for the most in the league over that stretch. The Broncos enter training camp in 2010 with only 19 players remaining from the 2008 roster, marking a 78 percent roster turnover.

During Xanders' first offseason as general manager in 2009, the Broncos led the NFL in both new player acquisitions (46) and unrestricted free agent signings (14). Denver's opening-game roster featured 28 new players, which tied for the sixth most in the history of free agency, and included safety Brian Dawkins, who earned his eighth Pro Bowl after joining the club from Philadelphia.

The 2009 Broncos' defense had eight new starters, which tied for the eighth-highest total in free agency history, and improved its NFL ranking in points allowed (T-12th from 30th), yards allowed (7th from 29th) and takeaways (9th from 32nd).

Xanders, who serves on both the NFL Combine Selection Committee and the NFL College Advisory Committee, brings a diverse foundation of NFL experience gained during 14 years with the Falcons in a variety of coaching, player personnel and football operations positions. He worked under seven different head coaches during that period, including Dan Reeves, Wade Phillips, Jim Mora and Mike Smith. He also trained under several different player personnel executives such as Ron Hill, Bobby Beathard, Rich McKay, Tim Ruskell, Billy Devaney and Thomas Dimitroff.

Xanders was a member of the Falcons' defensive coaching staff on their 1998 team that became the first in franchise history to earn a Super Bowl berth (XXXIII), Selected by the Falcons to attend Stanford

BRONCOS ALLTIME TOP PERSONNEL EXECUTIVES

Brian Xanders, who was named general manager of the Denver Broncos on Feb. 12, 2009, is the club's 13th top personnel executive since the franchise's first year in 1960.

Executive	<u>Title</u>	<u>Years</u>
Dean Griffing	General Manager	1960-61
Jack Faulkner	General Manager/Head Coach	1962-64
Fred Gehrke	Director of Player Personnel	1965-66
Lou Saban	General Manager/Head Coach	1967-71
John Ralston	General Manager/Head Coach	1972-76
Fred Gehrke	Vice President—General Manager	1977-80
Grady Alderman	General Manager	1981-82
Hein Poulus	Vice President—General Manager	1983
John Beake	General Manager	1984-98
Neal Dahlen	General Manager	1999-2001
Ted Sundquist	General Manager	2002-07
Jim Goodman	V.P. of Football Ops./Player Personnel	2008
Brian Xanders	General Manager	2009-Pres.





BRONCOS

University's NFL Program for Managers in 2005. Xanders has given speeches at several universities on NFL player personnel issues.

A former middle linebacker who played for Bobby Bowden at Florida State University from 1989-92, Xanders was a member of four bowl-winning teams with the Seminoles that had a 42-7 combined record. He was an All-Atlantic Coast Conference academic team selection and graduated from FSU with a master's degree in business administration and a bachelor's degree in business management.

Xanders was born on April 10, 1971, in East Stroudsburg, Pa. He and his wife, Amy, reside in Parker. Colo., with their two children—Reid (7) and Mary Claire (4)

COORDINATORS/ASSISTANT COACHES

Don "Wink" MARTINDALE

DEFENSIVE COORDINATOR

Don "Wink" Martindale enters his first year as the Denver Broncos' defensive coordinator in 2010 after he was promoted to that position on Jan. 28, 2010. In his 25th season coaching, Martindale spent last year as the Broncos' linebackers coach and will

continue to instruct that position in addition to handling defensive coordinator responsibilities.

Martindale was hired by Denver on Jan. 21, 2009, after coaching linebackers for the Oakland Raiders from 2004-08. He owns 11 years of coaching experience at the collegiate level, including stints as a defensive coordinator at Western Kentucky University (2003) and Western Illinois University (1999).

Working as the Broncos' linebackers coach in 2009, Martindale's unit helped Denver rank seventh in the NFL in both yards per play (5.0) and yards per game (315.0) allowed. Denver's linebackers also were part of a pass defense that was among the league's best, placing third in the NFL in passing yards per game (186.3) and fourth in yards per pass attempt (6.3) allowed.

Individually, several Broncos linebackers enjoyed career vears under Martindale in 2009. Elvis Dumervil, in his first season playing outside linebacker, thrived under Martindale with the former defensive end earning Pro Bowl and firstteam All-Pro honors after becoming the first Bronco to lead the league in sacks with a team-record 17. His seven multiple-sack games for the year also tied for the third-best singleseason total in NFL history.

Broncos inside linebacker D.J. Williams also had a strong

Oakland Raiders Western Kentucky University Defensive Coordinator/Inside Linebackers ...2003 Inside Linebackers/Special Teams 2001-02 Western Illinois University Defensive Coordinator/Linebackers1999 **University of Cincinnati** Linebackers/Special Teams1997-98 **University of Notre Dame** Northmont High School (Ohio) Trotwood-Madison High School (Ohio) **Brookville High School (Ohio)** Defensive Coordinator1988

Defiance College

COACHING EXPERIENCE

7th NFL Season (2nd with Broncos)

Denver Broncos

Defensive Coordinator2010

season under Martindale in 2009 and was named a Pro Bowl alternate after placing 11th in the NFL with 122 tackles.

During five seasons coaching the Raiders' linebackers from 2004-08, Martindale helped Oakland rank sixth in the NFL against the pass over that period (199.2 ypg.). His coaching was instrumental in the development of linebacker Kirk Morrison as the 2005 third-round pick registered the most tackles in the AFC (2nd in NFL) with 491 stops in four seasons playing for Martindale.

Morrison and Thomas Howard, a 2006 second-round pick, developed into two of the league's best linebackers at forcing takeaways under Martindale. The two each registered seven interceptions from 2006-08, making them two of the NFL's top five interceptors among linebackers during that three-year period.

Oakland linebacker Danny Clark also thrived under Martindale, registering the ninth-most tackles (243) in the league during the coach's first two seasons with the Raiders from 2004-05 when he primarily instructed the club's inside linebackers.

In 2008, Martindale's group of linebackers was led by Morrison, who tied for fourth in the league and led Oakland for the second year in a row with a career-high 137 tackles (101 solo). His tackle total was the highest by an Oakland defender in 10 seasons.

Howard's six interceptions under Martindale's guidance in 2007 tied for fifth in the league among all players and were the most by an NFL linebacker in four seasons. He scored two touchdowns on interception returns en route to totaling an AFC-best 172 return yards as a key part of a defense that tied for the NFL lead in fewest passing first downs allowed (156).

Oakland featured a linebacking corps coached by Martindale in 2006 that was a key part of a defense that led the NFL in fewest passing yards allowed (150.8 ypg.) and fewest 10+yard plays (151) while ranking third in the league in overall defense (284.8 ypg.). Morrison had more tackles for losses (11) than any linebacker in the league, and Howard placed fourth among league rookies with 106 stops.

Martindale's coaching helped Morrison lead all NFL rookies in tackles (112) in 2005. Clark had a team-high 113 stops in 2005 under Martindale, who coached on a defense that was fifth in the league in forcing three-and-outs (27.7%) and sixth in red zone touchdown percentage (45.8).

In his first season coaching the Raiders' linebackers in 2004. Martindale worked with Clark during the linebacker's first year in Oakland and guided him to a career-high 130 tackles that ranked eighth in the NFL.

Before entering the NFL coaching ranks. Martindale coached for three seasons (2001-03) at Western Kentucky University. He handled the Hilltoppers' defensive coordinator duties in 2003 with additional responsibilities coaching inside linebackers after instructing inside linebackers/special teams from 2001-02.

Martindale's defense at Western Kentucky was one of the strongest in Division I-AA in 2003, allowing the sixth-fewest yards per game. A year earlier in 2002, his linebackers were a key part of its national championship squad and comprised three of the Hilltoppers' top-five leading tacklers.

In his first year at Western Kentucky in 2001, Martindale coached linebacker Erik Dandy to All-America honors in just his sophomore year. He instructed another All-American, linebacker Edgerton Hartwell, in 1999 as defensive coordinator/linebackers coach at Western Illinois University.

Martindale coached for three years (1996-98) at the University of Cincinnati, instructing its linebackers/special teams from 1997-98 and teaching its defensive ends in 1996. The Bearcats advanced to their first bowl game (Humanitarian Bowl) in 50 seasons with him on staff in 1997.

A defensive assistant at the University of Notre Dame from 1994-95. Martindale coached on teams that played in the Fiesta Bowl (1994 season) and Orange Bowl (1995 season). His stint with the Fighting Irish came after he coached at the high school level in Ohio as a defensive coordinator for three different schools (Northmont, Trotwood-Madison and Brookville) from 1988-93.

Martindale's coaching career began at his alma mater. Defiance College (Defiance, Ohio), where he served as secondary coach in 1986 and was defensive coordinator/secondary coach in 1987. He graduated from Defiance with a bachelor's degree in business education after playing linebacker at the school.

An all-state linebacker at Trotwood Madison High School in Trotwood. Ohio. Martindale was born on May 19, 1963, in Dayton, Ohio. He is married to Laura, and the couple has one daughter (Cassie) and one son (Tv).



OFFENSIVE COORDINATOR

COACHING EXPERIENCE

11th NFL Season (2nd with Broncos)

Denver Broncos

Offensive Coordinator/Quarterbacks 2009

Carolina Panthers

Passing Game Coord./Quarterbacks2007-08

Mike McCov enters his second season as the Broncos' offensive coordinator in 2010 after being hired by the club on Jan. 20, 2009. A former quarterback who competed in Denver's 1995 training camp as a rookie free agent. McCov spent nine

vears (2000-08) coaching with the Carolina Panthers before ioining the Broncos.

McCoy, who also coached the Broncos' quarterbacks in 2009 in addition to his offensive coordinator responsibilities. worked in a variety of offensive capacities with the Panthers

after beginning his coaching career with the club in 2000. He had stints as Carolina's passing game coordinator (2007-08), quarterbacks coach (2002-08) and wide receivers coach (2001) while also handling offensive assistant duties (2000, '02) with the team.

For his NFL coaching career, McCoy has overseen five individual 3,000-yard passing seasons from his work with Panthers quarterback Jake Delhomme (4) and Broncos quarterback Kyle Orton (1). He also has been involved with the coaching of three Pro Bowl selections, helping Delhomme (2005) along with Broncos tackle Ryan Clady (2009) and wide receiver Brandon Marshall (2009) earn NFL All-Star honors.

In his first year as Denver's offensive coordinator/quarterbacks coach in 2009. McCov helped Orton reach career highs in every passing category while tying for fifth in the NFL and matching a club record with 10 90.0+passer rating games. Clady's work at left tackle was recognized around the league with him earning the first Pro Bowl selection of his career and becoming only the fifth tackle since the 1970 league merger to be named a first-team Associated Press All-Pro by his second NFL season.

McCoy's offense in 2009 featured another Pro Bowl pick in Marshall, who tied for third in the league with 101 receptions, including an NFL-record 21 in one game, Running back Knowshon Moreno also enjoyed a productive season, earning All-Rookie honors after becoming just the 14th player since the 1970 NFL merger to lead league rookies in rushing yards (947), yards from scrimmage (1,160) and total touchdowns (9).

The Panthers totaled three playoff appearances, two division titles, two NFC Championship Game appearances and a berth in Super Bowl XXXVIII (2003 season) during McCoy's nine years on staff from 2000-08. Carolina tied for the second-best record in the NFC (T-7th in NFL) from 2003-08, posting a 56-40 (.583) mark with McCoy seeing an increased role in coaching its offense in that six-year period.

McCoy worked closely with Delhomme during six of his nine years coaching with the Panthers, helping the quarterback to his first career Pro Bowl selection (2005) and four 3,000-yard passing seasons (2003-05, '08).

As passing game coordinator/quarterbacks coach with Carolina from 2007-08. McCov's passing offense averaged the seventh-most yards per completion (11.7) in the NFL during that time. Delhomme averaged the fifth-most yards per pass attempt (7.8) in the NFL during McCoy's two seasons managing Carolina's passing attack while wide receiver Steve Smith enjoyed similar success, ranking seventh in the league in receiving yards (2,423) over that period.

In 2008, McCoy's instruction helped Delhomme rank fourth in the NFL in yards per pass attempt (7.9) and register his fourth career 3,000-yard passing effort (3,288). His passing offense featured a 1,421-yard receiving output from Smith that was the third best in the league and resulted in the wide receiver earning a Pro Bowl berth. The Panthers' 12-4 regular-season record tied for the best mark by the club in franchise history and resulted in the team earning a first round playoff bye.

Injuries forced the Panthers to start four different quarterbacks (none for more than three games in a row) in 2007, but McCoy's group of passers answered the challenge. Carolina became the first NFL team in 10 years to win at least one game with four different starters at guarterback (Delhomme, David Carr. Matt Moore and Vinny Testaverde).

McCoy's instruction in 2007 prepared Moore, a rookie college free agent, to start the Panthers' final three games and post victories in two of those three contests.

From 2002-06, McCoy served as the Panthers' quarterbacks coach and also handled offensive assistant duties for the club during the first year of that period. His teaching helped Delhomme total 89 touchdown passes from 2003-06 that represented the fifth-highest total in the NFL.

In 2006, Delhomme registered a career-high 61.0 completion percentage with McCoy's instruction helping him post a 1.55 touchdown-to-interception ratio (17-11) that was the 10th best in the league. The Panthers had an 11-5 record and advanced to the NFC Championship Game in 2005, and McCoy's efforts with Delhomme helped the quarterback tie for fourth in the league with 24 touchdown passes and earn his first career Pro Bowl selection.

Delhomme enjoyed a career-year under McCoy in 2004, registering personal bests in passing yards (3.886) and touchdown passes (29) that both marked the second-best season totals in Panthers annals. Delhomme's 1.93 touchdown-to-interception ratio (29-15) also ranked fifth in the NFL for the

McCov helped the Panthers to an NFC South title and their first-ever Super Bowl berth (XXXVIII) during the 2003 season. Delhomme, in his first year as an NFL starter, registered a league-high seven fourth-quarter comeback drives that season.

Carolina named McCoy its wide receivers coach in 2001, and he oversaw the development of Smith during his rookie campaign. Wide receivers Mushin Muhammad and Donald Hayes each recorded more than 50 catches and 500 receiving yards under McCoy's instruction that year.

McCov's coaching career began with Carolina as its offensive assistant in 2000, and he was thrust into the quarterbacks coaching role four weeks into the season. He worked closely with veteran Steve Beuerlein, helping him total 3,730 passing yards that ranked seventh in the NFL.

A quarterback in college. McCov spent his first two seasons playing for Long Beach State University from 1990-91 under legendary Head Coach George Allen before transferring to the University of Utah for his final two years. His collegiate career ended in dramatic fashion in 1994 when he threw a gamewinning, 5-vard touchdown pass to wide receiver Kevin Dyson in the final minute to give Utah a 16-13 win against Arizona in the Freedom Bowl.

The Broncos signed McCoy as a college free agent in 1995, and he spent the regular season as a rookie on Green Bay's practice squad. He saw his first professional playing time with NFL Europe's Amsterdam Admirals in 1997 and spent one game on San Francisco's roster as its third quarterback that year. McCov competed in training camp with Philadelphia in 1998 before concluding his playing career with the Canadian Football League's Calgary Stampeders in 1999.

McCoy was born on April 1, 1972, in San Francisco. He and his wife, Kellie, have one daughter (Olivia) and one son (Luke).



Mike Priefer

SPECIAL TEAMS COORDINATOR

COACHING EXPERIENCE

9th NFL Season (2nd with Broncos)

Denver Broncos

Kansas City Chiefs

New York Giants

Jacksonville Jaguars

Asst. Special Teams2002

Northern Illinois University

Defensive Tackles/Asst, Spec. Teams 2000-01

Virginia Military Institute

Inside Linebackers/Spec. Teams Coord. 1999

Youngstown State University

Tackles/Tight Ends/Asst, Spec. Teams 1997-98

U.S. Naval Academy

Graduate Assistant1994-96

Mike Priefer enters his second season as special teams coordinator for the Denver Broncos in 2010 after spending three years working as the Kansas City Chiefs' special teams coach. Priefer, who has coached special teams in the NFL for the last eight

seasons, was named to his current position on Jan. 20, 2009. Before joining the Broncos. Priefer coordinated Kansas City's special teams from 2006-08 following stints as an assistant special teams coach with the New York Giants (2003-05) and Jacksonville Jaquars (2002). His coaching

career began at his alma mater, the U.S. Naval Academy, as a graduate assistant in 1994, and he owns 16 years of coaching experience at the professional and collegiate levels.

For his eight-year NFL coaching career, Priefer has worked with special teams units that have accounted for a total of 11 scores other than field goals/extra points with four kickoff return touchdowns, four punt return touchdowns, one blocked punt touchdown, one touchdown on a botched field goal attempt and one safety on a blocked punt. His units also have totaled 15 blocked kicks (7 punts, 6 field goals, 2 extra points).

In his first year as the Broncos' special teams coordinator in 2009. Priefer led a unit that placed third in the league in average opponent drive start after kickoffs (22.9-yard line) and featured two AFC Special Teams Player of the Month winners (K Matt Prater and WR Eddie Royal).

Royal in 2009 became only the 11th player in NFL history to have both a kickoff and punt return for a touchdown in the same game (at San Diego, 10/19/09) while placing seventh in the league in punt return average (11.2 vds.). Prater finished the year making 19 of his final 20 field goal attempts and tied for the third-most field goals for a season in club history (30). In addition, Priefer's special teams accounted for one blocked extra-point attempt and featured one of four rookies in the NFL to lead their team in special-teams tackles (S Darcel McBath) in 2009.

During his three seasons as the Chiefs' special teams coach from 2006-08, Priefer helped punter Dustin Colquitt register the third-best net punting average (39.2 vds.) and the sixth-best gross punting average (44.8 vds.) in the NFL for that period. Colquitt's net punting averages for each of his three seasons under Priefer rank as the top three single-year performances in Chiefs history.

Kansas City also placed fifth in the AFC in opponent punt return average (8.2 yds.) in Priefer's three years as special teams coach and blocked a total of four kicks (3 punts, 1 field goal) during that period.

In 2008, Colquitt ranked seventh in the NFL in net punting average (39.2 yds.) under Priefer's guidance with the Chiefs, who also scored a touchdown that year on a botched opponent fake field goal attempt. Priefer's kickoff coverage unit was one of the league's best a year earlier with Kansas City finishing the 2007 season fifth in the NFL in opponent average drive start after kickoffs (26.1-yd. line).

During Priefer's first year with the Chiefs in 2006. Colquitt set a franchise season record with a 39.3yard net punting average that led the NFL. Priefer's special teams also tied for the NFL lead with two blocked punts, including one returned for a touchdown, and accounted for one punt return touchdown (Dante Hall, 60 vds.).

As assistant special teams coach for the Giants from 2003-05, Priefer coached a unit that had the sixth-best kickoff return average (22.9 yds.) in the NFL while tying for third in the league with three kickoff return touchdowns and adding one punt return touchdown during that period. The Giants blocked seven kicks (3 punts, 3 field goals and 1 extra point) with Priefer on staff, and the coach worked with David Tyree during the 2005 season when the wide receiver earned Pro Bowl honors for his play on special teams coverage units.

The Giants' special teams in 2005 placed second in the NFL in the comprehensive rankings compiled by Rick Gosselin of *The Dallas Morning News*. Priefer worked with a unit that year that included a Pro Bowler (Tyree) and the league's top-scoring kicker (Jay Feely - 148 pts.) while ranking fourth in the league in average starting position after kickoffs (30.7-yard line).

In 2003. Priefer helped the Giants tie for second in the NFL with four blocked kicks (2 punts, 1 field goal, 1 extra point) during that campaign.

Priefer entered the NFL coaching ranks with the Jaguars in 2002 as their assistant special teams coach. That season, punter Chris Hanson earned the first Pro Bowl selection of his career after leading the AFC in both gross (44.2 yds.) and net (37.6 yds.) punting average. Jacksonville also posted one punt return touchdown (Bobby Shaw, 69 yds.) and two blocked kicks (1 punt, 1 field goal).

From 1994-2001, Priefer coached special teams at the collegiate level, working for Navy (1994-96), Youngstown State University (1997-98), Virginia Military Institute (1999) and Northern Illinois University (2000-01).

Priefer's instruction at Northern Illinois helped wide receiver Justin McCareins earn Mid-American Conference Special Teams Player of the Year honors in his first year at the school in 2000. In addition to instructing the Huskies' special teams. Priefer coached their defensive tackles during his two seasons at NIU.

He spent one season at Virginia Military Institute in 1999, coaching its special teams and inside linebackers, after a two-year stint at Youngstown State under Head Coach Jim Tressel. He worked with the special teams, tackles and tight ends at Youngstown State and was part of its Division I-AA National Championship squad in 1997.

Priefer began his coaching career as a graduate assistant at Navy in 1994, instructing its special teams that season before coaching its linebackers and defensive line from 1995-96. He also coached special teams and served as defensive coordinator for Navy's junior varsity team from 1995-96.

A guarterback and wide receiver on Navy's junior varsity and lightweight teams from 1985-88. Priefer flew helicopters as a Naval officer for six years (1989-94) after his graduation. His work included tours of duty on the USS America in the Persian Gulf and the Mediterranean Sea.

Priefer owns a bachelor's degree from Navy and received a master's degree from the University of Maryland in 1997. His father, Chuck, was a long-time coach who worked in the NFL for 17 seasons and coached at the collegiate level for 12 years.

Priefer was born on Aug. 21, 1966, in Cleveland. He is married to Debbie, and the couple has four children: Samantha. Michael Jr., Wilson and Katie.



CRAIG AUKERMAN

DEFENSIVE ASSISTANT

COACHING EXPERIENCE

Craig Aukerman enters his first season as a defensive assistant for the Denver Broncos in 2010 after coaching at the collegiate level for the last 10 years. He was hired by the Broncos on Feb. 11, 2010.

An experienced linebackers coach. Aukerman instructed that position at Kent State University (2009), Miami University (2005-08) and Western Kentucky University (2003-04). He also handled additional responsibilities coaching special teams at Miami (2007-08) and Western Kentucky (2004).

A 1999 graduate of the University of Findlay, where he was a two-time All-American. Aukerman began his coaching career at his alma mater in 2000 as its wide receivers coach and worked as a graduate assistant at Miami from 2001-02.

In 2009. Aukerman's linebackers helped Kent State lead the Mid-American Conference in lowest red zone scoring percent-

1st NFL Season (1st with Broncos) Denver Broncos Kent State University Miami University (Ohio) Co-Special Teams Coord./LBs2007-08 Western Kentucky University Outside Linebackers2003 Miami University (Ohio) Graduate Assistant2001-02 University of Findlay

age (71.7), Middle linebacker Cobrani Mixon picked up first-team All-MAC honors under his direction.

Before his one-year stint at Kent State. Aukerman spent four seasons coaching linebackers at Miami from 2005-08. His final two years at the school included additional responsibilities as its co-special teams coordinator.

Miami's three starting linebackers, Joev Hudson, Clayton Mullins and Caleb Bostic, were named to the Butkus Award (nation's best linebacker) preseason watch list in 2008 under Aukerman, marking the first time one school ever produced three nominees for that award. Hudson and Mullins both earned first-team All-MAC honors that season while three of Aukerman's special teams performers gained allconference recognition, including first-team selection Nate Parseghian (kicker).

Aukerman coached Mullins to MAC Defensive Player of the Year honors in 2007 at Miami after the linebacker led the conference in tackles per game (11.0). The RedHawks' linebackers were a key part of a defense that led the conference in fewest points per game allowed (25.6) in 2007.

In his first year at Miami in 2005. Aukerman worked with linebacker Terna Nande, who was selected by the Tennessee Titans in fifth round of the 2006 NFL Draft.

During two seasons at Division I-AA Western Kentucky University from 2003-04. Aukerman coached outside linebackers (2003) before working as the Hilltoppers' special teams coordinator and inside linebackers coach (2004). Punter Brian Claybourn received third-team Associated Press All-America honors under his tutelage in 2004 while Western Kentucky posted its second consecutive top-11 national ranking (ESPN/USA Todav) that year.

He spent two years as a graduate assistant at Miami from 2001-02 with his responsibilities including working with the defensive backs, directing the offensive scout team and breaking down opponent offenses.

Aukerman began his coaching career in 2000 as a wide receivers coach at Findlay after seeing time as a defensive back, wide receiver and special teams contributor for the school from 1995-98. He twice was named an NAIA All-American at Findlay while earning a bachelor's degree.

Born on Nov. 22, 1976, Aukerman is married (Summer) and has one son (Cayden).

CLANCY BARONE

OFFENSIVE LINE

Clancy Barone enters his first season as offensive line coach for the Denver Broncos in 2010 after instructing the club's tight ends in 2009. Barone, who owns 17 years of experience as an offensive line coach, was hired by the Broncos on Jan. 23, 2009,

after coaching tight ends for the San Diego Chargers (2007-08) and Atlanta Falcons (2005-06).

In his 24th season coaching, Barone spent his first 17 vears working at the collegiate level before beginning his NFL coaching career with the Falcons in 2004 as their assistant offensive line coach.

His accomplishments as an offensive line coach include instructing 27 players who have signed NFL contracts. He also has coached five Outland Trophy semifinalists (nation's best interior lineman) and three Rimington Trophy semifinalists (nation's best center) in college.

During five seasons coaching tight ends in the NFL. Barone instructed a Pro Bowl selection for four consecutive years with the Chargers' Antonio Gates (2007-08) and the Falcons' Alge Crumpler (2005-06) earning multiple Pro Bowl berths under his direction. Gates was named to the 2000s NFL All-Decade Team as voted on by the Pro Football Hall of Fame Selection Committee while Crumpler finished in the top five among tight ends for USA Today's 2000s All-Decade Team.

In his first year with the Broncos in 2009, Barone instruct-

ed a group of tight ends that included Daniel Graham, who further cemented his reputation as one of the NFL's best blockers at his position. Tony Scheffler also placed fourth among league tight ends in vards per reception (13.4).

COACHING EXPERIENCE 7th NFL Season (2nd with Broncos)
Denver Broncos
Offensive Line .2010 Tight Ends .2009
San Diego Chargers
Tight Ends
Atlanta Falcons
Tight Ends
Texas State University
Assistant Head Coach/Off. Coordinator 2003
University of Houston
Offensive Coordinator/Offensive Line2000-02
University of Wyoming
Offensive Coordinator/Offensive Line1997-99
Eastern Illinois University
Offensive Line
Texas A&M University
Assistant Offensive Line1993
Sacramento State University
Offensive Line
American River College
Offensive Line

Gates continued to be one of the league's most productive tight ends in two seasons with Barone as his position coach in San Diego from 2007-08, earning consecutive Pro Bowl appearances. Barone's instruction helped the Charger tie for first among NFL tight ends in touchdown catches (17), rank third in receiving yards (1.688) and tie for fourth in receptions (135) over that span.

During Barone's final year as San Diego's tight ends coach in 2008, Gates earned his fifth consecutive Pro Bowl selection after registering the second-most receiving touchdowns (8) in the NFL at his position group. He also placed sixth among league tight ends in receptions (60) and seventh in receiving yards (704).

Barone's first year coaching the Chargers' tight ends in 2007 saw Gates average a career-best 13.1 vards per reception that ranked second among league tight ends. He also picked up Pro Bowl accolades, finishing the year second among NFL tight ends in touchdown catches (9) while ranking fourth at the position in receptions (75) and receiving vards (984).

Crumpler benefited from Barone's guidance with the Falcons from 2005-06, appearing in the Pro Bowl during both of those seasons and totaling the third-most receiving yards (1.657) among NFL tight ends in that two-year period. He also tied for third in the league in touchdown catches (13) and ranked eighth in receptions (121) at his position in two years under Barone.

In addition, the blocking of Atlanta's tight ends with Barone on staff helped the club average an NFLbest 171.4 rushing vards per game from 2005-06 and lead the league in rushing during each of those two seasons.

Crumpler was named to his fourth consecutive Pro Bowl with Barone coaching Atlanta's tight ends in 2006 after leading NFC tight ends (2nd in NFL) with a career-high eight touchdown grabs and ranking fourth in the league at his position in receiving yards (780). His 877 receiving yards and 65 receptions working with Barone in 2005 represented Falcons single-season records for tight ends and resulted in a Pro Bowl selection.

In 2004, Barone began his NFL coaching career as an assistant offensive line coach with a Falcons team that advanced to the NFC Championship Game, Atlanta's offensive line helped the club lead the NFL and set franchise records in both yards per rush (5.1) and rushing yards per game (167.0)

Barone spent seven seasons as an offensive coordinator in college from 1997-2003, working in that capacity for Texas State University (2003), the University of Houston (2000-02) and the University of Wyoming (1997-99). He had additional responsibilities as assistant head coach for Texas State while also coaching the offensive lines for Houston and Wyoming.

Texas State's offense was one of the best in the nation under Barone's direction in 2003, ranking seventh in the country in yards per game (443.4) en route to setting numerous school offensive records. He was named Division-I Offensive Line Coach of the Year by the National Offensive Line Coaches Association following his final year at Houston in 2002, a season in which Cougars running back Joffrey Reynolds ranked ninth in the nation in rushing (128.8 ypg. / 1,545 yds.).

In three years at Wyoming from 1997-99, Barone's offensive line gave up a total of just 35 sacks. An offensive lineman at the University of Nevada and Sacramento State University. Barone's coaching career began at American River College (Sacramento, Calif.), where he coached its offensive line from 1987-90. He spent two seasons coaching the offensive line at Sacramento State from 1991-92 before serving as assistant offensive line coach at Texas A&M University in 1993 and coaching Eastern Illinois University's offensive line from 1994-96.

Barone was a four-sport star at Red Bluff High School in Red Bluff, Calif., and was born on July 26. 1963, in San Andreas, Calif. He and his wife, Rosie, have three children; Gianna, Stefano and Isabella,



EITH BURNS

ASSISTANT SPECIAL TEAMS

Following a 13-year playing career in which he became one of the most accomplished special teams players in the NFL, former linebacker Keith Burns begins his fourth season on the Denver Broncos' staff in 2010 as an

COACHING EXPERIENCE 4th NFL Season (4th with Broncos)

Denver Broncos

Assistant Special Teams2007-10

assistant special teams coach. Burns played 11 seasons for the Broncos before ioining the club's coaching staff in 2007.

During three seasons assisting with the instruction of Denver's special teams. Burns has worked with a unit that has accounted for three return touchdowns (2 punt return, 1 kickoff return) and two blocked kicks (1 punt, 1 extra point) in addition to posting the 10th-best punt return average (9.5 yds.)

BRONCOS

in the NFL. The Broncos also have recorded the second-most touchbacks on kickoffs (60) in the league over that span.

Individually, Burns has coached four players who have totaled five AFC Special Teams Player of the Week awards with kickers Matt Prater (2) and Jason Elam (1) along with wide receivers Glenn Martinez (1) and Eddie Royal (1) earning recognition from the league. Prater and Royal also have been tabbed AFC Special Teams Player of the Month by the NFL.

The Broncos had one of the NFL's top kickoff coverage units in 2009 with Burns working with a group that placed third in the league in average opponent drive start after kickoffs (22.9-yard line). Royal, who ranked seventh in the NFL in punt return average (11.2 vds.), became the 11th player in league history to have both a kickoff and punt return touchdown in the same game (at San Diego, 10/19/09). Prater made 19 of his final 20 field goal attempts and tied for the third-most field goals for a season (30) in club history.

In 2008, Burns' work with Denver's special teams helped college free agent punter Brett Kern earn consensus All-Rookie honors after posting the fifth-best gross punting average (46.7 vds.) in the league. Royal, in his rookie year, placed seventh in the NFL in kickoff return average (26.1 vds.) while also handling punt return duties.

Burns instructed a Broncos special teams unit in 2007 that played a key role in several victories as Elam became the first player since the 1970 NFL merger to convert four walk-off, game-winning field goals in the same season (2 in regulation, 2 in overtime). Denver also scored a touchdown on a punt return for the first time in four years (Martinez).

During his playing career with the Broncos from 1994-98, 2000-03 and '05-06, Burns led the team or tied for its season high in special-teams tackles seven times and totaled 186 special-teams stops in 166 career games (3 starts) with the club. Burns, whose 166 career games played with Denver tie for the 14th most by a player in club history, also added 70 defensive tackles (47 solo), 1.5 sacks (9 vds.). two pass breakups and one forced fumble as a Bronco.

A key member of the Broncos' teams that won Super Bowl XXXII in 1997 and XXXIII in 1998. Burns helped Denver earn three AFC West titles (1996, '98, 2005) along with six playoff berths (1996-98, 2000, '03, '05). His 12 career postseason games with Denver tie for the 10th most by a player in team

Burns entered the NFL with Denver as a seventh-round choice (210th overall) in the 1994 NFL Draft from Oklahoma State University. In addition to playing for the Broncos, he spent the 1999 season with the Chicago Bears and competed for the Tampa Bay Buccaneers during the 2004 campaign.

For his entire NFL career, Burns played 197 games (3 starts) and totaled 231 special-teams tackles. He also posted 77 career defensive stops (50 solo), 1.5 sacks (9 yds.), one interception (15 yds.), three pass breakups and one forced fumble.

Burns is a native of Greeleyville, S.C., and was born on May 16, 1972. He and his wife, Michelle, have two daughters (Danielle and Rachel) and one son (Keith).

BRIAN CALLAHAN

COACHING ASSISTANT

COACHING EXPERIENCE

1st NFL Season (1st with Broncos)

Denver Broncos

Junipero Serra High School (California)

Offensive Coordinator/Quarterbacks 2009

LICL A

Graduate Assistant2006-07

Brian Callahan enters his first season as a coaching assistant for the Denver Broncos in 2010. Named to the position on Feb. 22, 2010, Callahan has four years of coaching experience, including two seasons at UCLA following his playing career at

the school as a quarterback.

Callahan spent the last two years coaching at Junipero Serra High School in San Mateo. Calif., where he also held additional responsibilities as an assistant in its Academic

Resource Center. Working as its offensive coordinator/quarterbacks coach in 2009, he instructed the West Catholic Athletic League's first-ranked receiver, second-ranked rusher and fourth-ranked passer.

Coaching quarterbacks for Junipero Serra in 2008, Callahan tutored San Mateo County and WCAL Player of the Year Cody Jackson, who earned a scholarship to play at Army after leading the conference in completions, passing vards and touchdowns that season.

Callahan began his coaching career at UCLA in 2006 as a graduate assistant in the Bruins' football operations department and also helped coach the defense. In 2007, he was responsible for breaking down UCLA opponent game video, aiding coaches with game preparation, directing the defensive scout team and breaking down opponents' special teams units.

A former walk-on quarterback at UCLA who earned a scholarship, Callahan appeared in all 13 games as a holder on the field goal and extra point units for the Bruins as a senior. He received a bachelor's degree in sociology from UCLA in 2006 before earning a master's degree in education from the school in 2008.

During his prep career at De La Salle High School in Concord, Calif., Callahan was part of the school's national-record 151-game winning streak. He was a two-year letterwinner as a quarterback who shared in De La Salle's No. 1 national ranking from USA Today.

At De La Salle, he played with several future NFL players, including Broncos linebacker D.J. Williams and Jaguars running back Maurice Jones-Drew.

Born on June 10, 1984, in Champaign, III., Callahan served as a co-chairman of the Bruin Athletic Council for two years and played on the UCLA club ice hockey team following his senior year of football. His father, Bill, is the assistant head coach/offensive line for the New York Jets and has served as the head coach of the Oakland Raiders and the University of Nebraska.



ED DONATELL

SECONDARY

COACHING EXPERIENCE

20th NFL Season (7th with Broncos)

Ed Donatell enters his seventh season coaching the secondary for the Broncos in 2010 while beginning his 20th season coaching in the NFL. Named defensive backs coach for the Broncos on Jan. 20, 2009, Donatell also worked in that capacity for the

team from 1995-99 and was part of the club's back-to-back Super Bowl victories during the 1997 and '98 seasons.

Donatell, who owns seven years of experience as an NFL defensive coordinator from working in that role with Atlanta (2004-06) and Green Bay (2000-03), possesses 18 years of experience as a defensive backs coach at the collegiate and professional ranks. He has coached 10 different players who have earned a total of 15 Pro Bowl selections during his 19 seasons in the NFL.

Over the past two decades, Donatell has instructed several safeties regarded among the best in NFL history. He has worked with Ronnie Lott, Steve Atwater, LeRoy Butler, Darren Sharper, Lawyer Millov and most recently Brian Dawkins with the Broncos.

Seven of the defensive backs he has coached have earned spots on NFL All-Decade Teams, which are chosen by Pro-Football Hall of Fame voters. Dawkins and Sharper, along with cornerbacks Champ Bailey and Ty Law, were named to the league's 2000s All-Decade Team while Atwater, Butler and Lott were chosen for the 1990s All-Decade Team.

For his NFL career, Donatell has coached in 15 NFL playoff games, including three conference championship games and two Super Bowls.

Denver Broncos University of Washington **New York Jets** Atlanta Falcons **Green Bay Packers Denver Broncos** New York Jets Cal State Fullerton University of Idaho University of the Pacific University of Washington Graduate Assistant1981-82 **Kent State University**

As the Broncos' defensive backs coach in 2009. Donatell

oversaw a unit that helped Denver place third in the league in passing yards per game (186.3) and eighth in opponent passer rating (75.0) despite featuring three new starters. Dawkins earned his eighth trip to the Pro Bowl, tying for the NFL lead among safeties with three fumble recoveries, and Bailey picked up his ninth career Pro Bowl honor to tie for the most in league annals at the cornerback position.

Before working as the University of Washington's defensive coordinator in 2008 and as a special assistant for the New York Jets in 2007, Donatell was the Falcons' defensive coordinator from 2004-06. Atlanta's defense was one of the NFL's best in sacks and third-down percentage during that threeyear period and featured four players who earned a total of six Pro Bowl selections.

In his first season with Atlanta in 2004, the Falcons advanced to the NFC Championship Game and led the NFL in sacks (48) for the first time in club history. During his final year as the Falcons' defensive coordinator in 2006, the club led the NFL in third-down percentage (30.2) while ranking sixth in the league in yards per carry allowed (3.8).

Donatell spent four seasons as Green Bay's defensive coordinator from 2000-03, helping the Packers record an NFL-best 116 takeaways from 2001-03. Green Bay advanced to the playoffs during each of those three seasons, including the 2001 and '02 campaigns when the club won the NFC North title.

In 2002, Donatell's defense set a Green Bay record with 52 sacks and led the NFL with 45 takeaways. Individually, Sharper earned his second Pro Bowl selection under Donatell that year after tying for the NFC lead among safeties with seven interceptions.

Donatell was part of Denver's back-to-back Super Bowl championships during the 1997 (XXXII) and '98 (XXXIII) seasons while serving a five-year stint as its defensive backs coach from 1995-99. The Broncos were seventh in the league in both passing yards per game (199.6) and passing yards per attempt (6.5) allowed en route to earning three playoff berths during Donatell's time on staff.

Atwater was named to the Pro Bowl three times (1995-96, '98) under Donatell, and safety Tyrone Braxton was named to the Pro Bowl once (1996) with Donatell as his position coach. The Broncos ranked among the league's top 10 clubs against the pass in four of Donatell's five seasons as defensive backs coach, including during three consecutive years from 1995-97.

Donatell worked as the Jets' defensive backs coach from 1990-94, instructing Pro Football Hall of Famer Lott during his final two professional seasons.

Before beginning his NFL coaching career, Donatell coached defensive backs for seven seasons at the collegiate level for Cal State Fullerton (1989), the University of Idaho (1986-88) and the University of the Pacific (1983-85). He completed two-year stints as a graduate assistant at Washington (1981-82) and Kent State University (1979-80).

An all-conference defensive back, team captain and four-year letterwinner at Glenville State University in Glenville, W. Va., Donatell received a bachelor's degree in physical education at the school in 1979 before earning a master's degree in administration from Kent State in 1981.

Donatell, who is a native of Stow, Ohio, attended Stow High School and was born on Feb. 4, 1957, in Akron, Ohio. He is married to Shari, and they are the parents of Brenna, Thomas and Steven. Thomas in 2010 begins his sophomore season playing safety for the University of Iowa.

Adam Gase

WIDE RECEIVERS

COACHING EXPERIENCE

6th NFL Season (2nd with Broncos)

Denver Broncos

San Francisco 49ers

Detroit Lions

Louisiana State University

Recruiting/Assistant to Head Coach2001-02

Quarterbacks . .

Adam Gase enters his second year as wide receivers coach for the Denver Broncos in 2010 and begins his sixth season coaching in the NFL. He was named to his current position on Jan. 20, 2009.

Before coaching Denver's wide receivers last year, Gase was an offensive assistant for San Francisco in 2008 after coaching three seasons (2005-07) with Detroit, including serving as the club's quarterbacks coach during the 2007 campaign. He began his coaching career in 2000 at Louisiana State University and worked at the school until taking a position in the Lions' scouting department in 2003.

In Gase's first year as the Broncos' wide receivers coach in

2009, Brandon Marshall earned a trip to the Pro Bowl after becoming the fifth player in NFL history to post three consecutive 100-catch seasons (101-1,120 yds.). Marshall, who had a career-high 10 receiving touchdowns, set a league single-game record for receptions with 21 at Indianapolis (12/13/09), and his 43 catches in December tied for the most in a four-game period in the NFL since 1960.

Veteran wide receiver Jabar Gaffney also thrived under Gase with Denver in 2009, totaling a careerhigh 732 receiving yards. His 213 receiving yards in the season finale set a Broncos single-game record for a wide receiver and ranked second in team history among all players for a game.

As an offensive assistant with the 49ers in 2008, Gase worked under Offensive Coordinator Mike Martz with an offense that ranked fifth in the NFL with 64 plays that went at least 20 yards. The 49ers also had the sixth-fewest dropped passes (21) in the league for the season according to Stats Inc.

Gase also coached in a Martz-led offense during his final two seasons with the Lions from 2006-07. As Detroit's quarterbacks coach in 2007, Gase helped quarterback Jon Kitna total the sixth-most passing yards (4,068) in the NFL while becoming only the ninth player in NFL history to post consecutive 4.000-yard passing seasons.

A 16-game starter in 2007, Kitna's passing yardage output under Gase that year ranked as the third highest by a Lion in franchise history. His play at the quarterback position helped the Lions become the first NFL team since Houston in 1990 to have four wide receivers each post at least 650 receiving yards in the same season.

From 2005-06, Gase coached as an offensive assistant with the Lions, working under Head Coach Steve Mariucci in 2005 and under Head Coach Rod Marinelli in 2006.

The 2005 campaign marked the beginning of Gase's NFL coaching career, and he worked as an offensive assistant for Detroit primarily with its running backs and quarterbacks. He broke into the NFL in 2003 with the Lions as a scouting assistant and held that position until 2005.

From 2000-02, Gase worked at Louisiana State under Head Coach Nick Saban, serving as a defensive graduate assistant for the school in 2000 before working in recruiting and as an assistant to the head coach from 2001-02. During his three years with the Tigers, the school had a 26-12 overall record, won two bowl games (Peach Bowl in 2000, Sugar Bowl in 2001) and earned one Southeastern Conference Championship (2001).

Gase attended Michigan State University from 1996-99 and received a bachelor's degree from the school. He worked as a student assistant for the Spartans' football program, which was led by Saban during those years, and was on the same staff as Broncos Head Coach Josh McDaniels in 1999 when McDaniels was a graduate assistant at the school.

Born on March 29, 1978, in Ypsilanti, Mich., Gase is married to Jennifer, and they have one daughter (McKenzie).



Bob Ligashesky

TIGHT ENDS

Bob Ligashesky enters his first year coaching tight ends for the Denver Broncos in 2010. He was hired by the club on Jan. 23, 2010, after spending the previous six years coaching special teams in the NFL with Pittsburgh (2007-09), St. Louis

(2005-06) and Jacksonville (2004).

Ligashesky, who owns 25 years of coaching experience, spent his first 19 years in the profession at the college level. He coached at the University of Pittsburgh (2000-03), Bowling Green University (1991-99), Kent State University (1989-90), Arizona State University (1986-88) and Wake Forest University (1985) before beginning his NFL coaching career.

The Steelers posted one Super Bowl victory, two AFC North titles and three winning seasons during Ligashesky's three years as special teams coordinator from 2007-09. Kicker Jeff Reed led the NFL in field goal percentage (88.5 / 77-of-87) while the Steelers registered two return touchdowns (punt return, kickoff return) and two blocked kicks (field goal, punt) under Ligashesky during that three-year period.

Pittsburgh had one of the top kickoff return units in the league under Ligashesky in 2009, ranking fifth in the NFL in average starting position after kickoffs (28.8-yard line). Running back Stefan Logan placed sixth in the NFL in kickoff

COACHING EXPERIENCE 7th NFL Season (1st with Broncos) Denver Broncos

Tight Ends/Special Teams2000-03

Kent State University
Outside Linebackers/Special Teams 1989-90

Running back Stefan Logan placed sixth in the NFL in kickoff return average with a 26.7-vard mark (55 returns) that marked the fourth-best average by a first-year

player in league history, and Ligashesky's group added one blocked field goal.
Ligashesky's special teams played a key role in Pittsburgh's Super Bowl XLIII championship in 2008.

The club led the NFL in opponent kickoff return average (19.1 yds.) and ranked fourth in opponent punt return average (6.2 yds.) while posting one punt return touchdown and one blocked punt.

Reed thrived under Ligashesky in 2007, leading the NFL with a 92.1 field goal percentage (23-of-25) that ranked second for a year in club history. Pittsburgh's special teams also accounted for one kickoff

DENVER C

BRONCOS

QUARTERBACKS

COACHING EXPERIENCE

2nd NFL Season (2nd with Broncos)

Denver Broncos

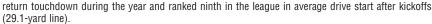
Massillon Jackson High School (Ohio)

Canton McKinley Senior High School (Ohio)

University of Minnesota

Graduate Assistant2004-05

Warren Harding High School (Ohio)



Before joining the Steelers, Ligashesky worked as the Rams' special teams coach from 2005-06 following a stint as the Jaguars' assistant special teams coach in 2004.

With the Rams, Ligashesky coached veteran kicker Jeff Wilkins, who placed fourth in the league in field goal percentage (86.8 / 59-of-68) from 2005-06. His special teams units had three fumble recoveries, two blocked kicks (field goal, punt) and one kickoff return touchdown in 2005.

While working with the Jaguars' special teams in 2004, Ligashesky was part of a unit that ranked fourth in the league in average opponent drive start after kickoffs (25.0-yard line) and sixth in touchback percentage on kickoffs (17.7).

Ligashesky coached tight ends and was special teams coordinator at the University of Pittsburgh from 2000-03, helping the Panthers to four consecutive bowl appearances. Tight end Kris Wilson was named a finalist for the John Mackey Award (nation's best tight end) as a senior under Ligashesky and was selected by the Chiefs in the second round of the 2004 NFL Draft.

Punter Andy Lee also thrived under Ligashesky at Pittsburgh, becoming the first two-time Big East Special Teams Player of the Year winner (2002-03) in school history before he was selected by the 49ers in the sixth round of the 2004 NFL Draft.

From 1991-99, Ligashesky coached linebackers and special teams at Bowling Green and had additional responsibilities as assistant head coach during his final season at the school. The Falcons captured consecutive Mid-American Conference championships from 1991-92 with Ligashesky on staff, and he helped kicker Brian Leaver earn first-team All-America honors as a senior in 1994.

Leaver, who was a finalist for the Lou Groza Award (nation's best kicker) as a senior, set Bowling Green career records for points scored (247) while tying the school career mark for field goals made (44) in four years with Ligashesky coaching special teams. Ligashesky also coached five different line-backers to a total of seven first-team all-conference nominations during his nine years at Bowling Green.

He spent 1989-90 coaching outside linebackers and special teams at Kent State after coaching as a graduate assistant at Arizona State (1986-88) and Wake Forest (1985).

A three-year letterwinner at defensive back for Indiana University of Pennsylvania (IUP), Ligashesky graduated from the school in 1985 with a bachelor's degree in exercise science.

Ligashesky played linebacker at Sto-Rox High School in McKees Rocks, Pa., and was born on June 2, 1962, in Pittsburgh. He is married to Shelley, and the couple has a 1-year-old daughter (Sydney Jane).



Justin Lovett

STRENGTH AND CONDITIONING ASSISTANT

Justin Lovett enters his first year as a strength and conditioning assistant for the Denver Broncos in 2010. Named to his current position on Feb. 23, 2010, he assists Strength and Conditioning Coach Rich Tuten in coordinating the organization's year-

round strength and conditioning program.

Lovett spent the 2009 season as an intern in the Broncos' strength and conditioning program after starting with the team as a strength and conditioning volunteer during the 2008 offseason.

COACHING EXPERIENCE

2nd NFL Season (2nd with Broncos)

Denver Broncos

Strength and Conditioning Assistant2010
Strength and Conditioning Intern2009

University of Texas-El Paso

Assistant Strength and Conditioning2008

Grandview High School (Colorado)

Head Strength and Conditioning Coach . . . 2004-08

During the fall of 2008, Lovett served as an assistant strength and conditioning coach at the University of Texas-El Paso, where he directed strength and conditioning for the women's soccer program while assisting with football and track and field.

Before gaining experience in the NFL and college, he spent four seasons as the head strength and conditioning coach for Grandview High School in Aurora, Colo. During his time at Grandview, the school was named "The Top Overall Athletic Program" in the state of Colorado by *Sports Illustrated* in 2008.

Lovett played football and baseball at the University of Findlay during the 1995-96 season before transferring to Colorado State University, where he received a bachelor's degree in health and exercise science in 2003.

A native of Beavercreek, Ohio, Lovett is married to Amy, and the couple has two sons: Tillman (3) and Lyndon (1).

BEN McDaniels



Ben McDaniels enters his second year with the Denver Broncos in 2010 and begins his first season as the club's quarterbacks coach after he was promoted to that position on Jan. 23, 2010. A former college and high school quarterback, McDaniels

worked with the Broncos' offense as a coaching assistant during his first year with the team in 2009.

McDaniels was hired by the Broncos on Jan. 21, 2009, after coaching at the high school level in Ohio and at the University of Minnesota.

In 2009, McDaniels was part of a Denver offensive coaching staff that helped veteran quarterback Kyle Orton enjoy a career year in his first season with the Broncos. Orton set a personal best with 3,802 passing yards that marked the sec-

ond-highest total in the NFL among players in their first year with a team. The quarterback tied for fifth in the league and matched a club record by posting a passer rating of at least 90.0 in 10 games.

The Broncos' offense also tied for seventh in the NFL with only 23 giveaways, which marked the fourth-lowest total in team history, during McDaniels' first year coaching with the team in 2009.

Before joining the Broncos, McDaniels spent three years coaching high school football in Ohio. He instructed quarterbacks at Massillon Jackson High School (Massillon, Ohio) in 2008 after a two-year stint coaching that position at Canton McKinley Senior High School (Canton, Ohio) from 2006-07.

He began his coaching career in 2003 as a wide receivers coach at Warren Harding High School (Warren, Ohio) before coaching as a graduate assistant at Minnesota for two years from 2004-05.

McDaniels worked for the University of Minnesota as a graduate assistant under Head Coach Glen Mason from 2004-05. The Golden Gophers posted a 7-5 record and earned a berth in the Music City Bowl during each of those two seasons with McDaniels working with the wide receivers in 2004 and the defensive backs in 2005.

While at Minnesota in 2005, McDaniels was part of its team that recaptured the "Little Brown Jug" with a victory over the University of Michigan. The last-second road win marked the Golden Gophers' first victory against Michigan since 1986 in one of college football's oldest rivalries.

McDaniels was a quarterback at Kent State University under Head Coach Dean Pees from 1999-2001 after playing for Canton McKinley, which he led to a 37-3 record and two state championships during his three years as a starter. He set Canton McKinley career and single-season records for passing yards and touchdowns while helping it earn a No. 1 national ranking from *USA Today* in 1997.

His father, Thom McDaniels, coached him for two years (1996-97) in high school and established himself as one of the state's most celebrated coaches during his 16-year career (1982-97) as Canton McKinley's head coach. McDaniels also coached under his father in 2008 when he was Massillon Jackson's head coach and in 2003 when he was Warren Harding's head coach.

The younger brother of Broncos Head Coach Josh McDaniels, Ben McDaniels received a bachelor's degree in sport management from Kent State and a master's degree in sport management from Minnesota. He was born on June 6, 1980, in Barberton, Ohio.

WAYNE NUNNELY

DEFENSIVE LINE

Wayne Nunnely begins his second season as defensive line coach for the Denver Broncos in 2010 and joined the club after spending 12 years (1997-2008) coaching that position for the San Diego Chargers. Nunnely, who has 34 years of coaching experience, is in his 16th year coaching in the NFL and was hired by the Broncos on Jan. 21, 2009.

One of the first African-American head coaches at the Division I-level during a stint at the University of Nevada-Las Vegas from 1986-89, Nunnely spent 18 years coaching in college before starting his NFL coaching career in 1995 as

New Orleans' defensive line coach. He served in that capacity until the 1997 season when he began

NUNNELY'S

COACHING EXPERIENCE

16th NFL Season (2nd with Broncos)

Denver Broncos

San Diego Chargers

New Orleans Saints

UCLA

University of Southern California

Running Backs1991-92

University of Nevada-Las Vegas

University of the Pacific

Running Backs1980-81

Cal State Fullerton

Cal Poly Pomona

University of Nevada-Las Vegas

Valley High School (Nevada)

Assistant Coach1975

DENVER BRONCOS

coaching in San Diego, where he became tied as the secondlongest tenured assistant coach in Chargers history.

Nunnely's defensive lines have contributed to seven seasons in which his teams have ranked among the NFL's top seven clubs in rushing yards per game allowed, including No. 1 league rankings with San Diego in 2005 (84.3 ypg.) and 1998 (71.3 ypg.). He also has instructed four Pro Bowl selections, guiding Chargers defensive tackle Jamaal Williams (2005-07) and defensive end Marcellus Wiley (2001) to league All-Star honors.

The Broncos' defensive line under Nunnely in 2009 was the only one in the league comprised entirely of first-year full-time starters, and their three down linemen helped the team rank seventh in the league in both yards per game (315.0) and yards per play (5.0) allowed. Nunnely's group also played a role in the team posting 39 sacks that were its highest total in seven years and marked the 10th-best output in the NFL.

During his 12 seasons in San Diego, Nunnely's defensive line helped the Chargers rank second in the NFL in yards per carry allowed (3.7) and third in rushing yards per game allowed (97.2) over that period. Nunnely's unit led the NFL in fewest rushing yards per game twice (1998, 2005) and had the league's lowest yards per carry average during three different seasons (1998-99, 2001).

San Diego also was adept at forcing sacks with Nunnely on staff and totaled the sixth-most sacks (355) in the league from 2000-08, including an NFL-high 177 sacks from 2005-08. Williams developed into one of the best interior linemen in the NFL under Nunnely, earning three consecutive trips to the Pro Bowl (2005-07) and two first-team Associated Press All-Pro honors (2005-06).

As a team, the Chargers enjoyed one of the most prosperous periods in club history with Nunnely on staff. San Diego won four division titles during Nunnely's time as defensive line coach, including three consecutive AFC West crowns from 2006-08.

The Chargers advanced to the AFC Championship Game in 2007 for the first time in 13 seasons with Nunnely's defensive line helping the club rank fifth in the NFL and second in the AFC with 42 sacks. A year earlier in 2006, San Diego registered a league-high 61 sacks that marked the second most in franchise history for a season and the most by a Chargers team in 20 seasons.

Nunnely's defensive linemen were part of a San Diego run defense in 2005 that ranked first in the NFL in rushing yards per game allowed (84.3) and third in yards per carry allowed (3.5) while tying for fifth in the league in sacks (46). Williams earned the first Pro Bowl selection of his career, and defensive end Luis Castillo was a consensus all-rookie selection.

San Diego was third in the league against the run (81.7 ypg. / 3.7 avg.) in 2004 after giving up a league-low 3.3 yards per rush in 2001, a year in which Wiley had 13 sacks under Nunnely's instruction to earn Pro Bowl honors.

From 1998-99, the Chargers' defensive line was the NFL's best at stopping the run with Nunnely's group helping the club lead the league in fewest yards per carry allowed during each of those seasons.

San Diego set franchise single-season records for fewest yards per rush allowed (2.7) and fewest rushing yards per game allowed (71.3) in 1998. The Chargers' 2.7 yards per carry average was the lowest total allowed by an NFL team since the 1970 merger while their 71.3 yards per game average was the fourth-lowest year total allowed by an NFL team since the 16-game schedule was implemented in 1978.

During two seasons (1995-96) as the Saints' defensive line coach, Nunnely coached on a defense that tied for the sixth-most sacks (85) in the NFL during that period. New Orleans' 44 sacks in Nunnely's first year with the club in 1996 tied for fourth in the league.

Nunnely spent four years (1991-94) as a position coach in the Pacific-10 Conference before beginning his NFL coaching career. He instructed the defensive line at UCLA from 1993-94 after coaching running backs at the University of Southern California from 1991-92.

In 1990, Nunnely worked at his alma mater, UNLV, as its director of minority student affairs after concluding his four-year career as its head coach. At the time of his hire in 1986, he became the first African-American head coach on the West Coast along with just the fifth in Division I-A history. Nunnely

DENVER

and Cleve Bryant became the first African-American head coaches in Division I-A history to coach against each other when Nunnely's squad defeated Ohio University 26-18 during the 1988 season.

Before being named head coach at UNLV, Nunnely was its running backs coach from 1982-85. He also coached the position at the University of the Pacific from 1980-81 and had stints at Cal State Fullerton (defensive line in 1979), Cal Poly Pomona (defensive line in 1978 and running backs in 1977) and UNLV (graduate assistant in 1976).

Nunnely's coaching career began in 1975 as an assistant coach for Valley High School in Las Vegas after competing as a student athlete at UNLV, where he played fullback and lettered in track. He received a bachelor's degree in physical education from UNLV in 1975 and also was voted the school's Most Outstanding Male Physical Educator.

Born on March 29, 1952, in Los Angeles, Nunnely competed in football and track at Monrovia High School in Monrovia, Calif. He is married to Velda, and they have three sons (Steven, Channing and Aaron) and one daughter (Amber).

ROMAN PHIFER

linebacker during his 15-year playing

career. Roman Phifer begins his sec-

ASSISTANT LINEBACKERS

A three-time Super Bowl-winning

COACHING EXPERIENCE
2nd NFL Season (2nd with Broncos)

ond season as assistant linebackers coach for the Denver Broncos in 2010. Hired by the club on Feb. 9.

2009, Phifer assists Defensive Coordinator Don Martindale with the instruction of the team's linebackers.

nate after ranking 11th in the league with a team-high 122 tackles.

Phifer worked with a group of Broncos linebackers in 2009 that helped the team rank seventh in the NFL in total defense (315.0 ypg.), including third in the league against the pass (186.3 ypg.). Outside linebacker Elvis Dumervil, a former defensive end in his first year playing linebacker, led the NFL with 17 sacks to earn Pro Bowl honors while inside linebacker D.J. Williams was named a Pro Bowl alter-

Before beginning his coaching career, Phifer saw time in 212 regular-season games (177 starts) and was a starter on the Patriots' three Super Bowl championship teams (2001, '03-04) during his NFL career from 1991-2005. He was selected by the Los Angeles Rams in the second round (31st overall) of the 1991 NFL Draft from UCLA and played for that organization for his first eight years in the league before seeing time with the New York Jets (1999-2000), Patriots (2001-04) and the New York Giants (2005).

For his playing career, Phifer registered 1,296 tackles (923 solo), 29 sacks, 11 interceptions, 18 forced fumbles and eight fumble recoveries in regular-season play. He appeared in nine playoff games (7 starts), helping the Patriots post a 9-0 record in those contests en route to totaling 48 tackles (33 solo) for his postseason career.

The linebacker recorded five 100-tackle seasons during his playing career, including consecutive 100-tackle efforts from 1995-96 with the Rams and from 2002-03 with the Patriots. Phifer, whose 170 tackles (123 solo) with the Rams in 1996 represented a career high, also appeared in all 16 games during nine of his 15 professional seasons.

During his four seasons with the Patriots from 2001-04, Phifer started 53-of-68 games played and helped New England post a 52-16 (.765) record when in the lineup. New England finished with a winning record in each of those campaigns with Phifer in addition to winning three AFC East titles and three Super Bowls. He also appeared in every one of New England's games during its NFL-record 21-game winning streak from 2003-04.

Phifer led New England with 109 tackles in 2002 despite missing two games and was chosen as the team's Byron "Whizzer" White Award winner a year earlier for his humanitarian and leadership efforts. In recognition of his career accomplishments in New England, the Patriots named Phifer to their 2000s All-Decade Team.

An All-Pacific-10 Conference selection as a senior at UCLA, Phifer registered 112 tackles (76 solo) during his collegiate career. He attended South Mecklenburg High School in Pineville, N.C., where he competed in football, basketball and track. As a senior, he was tabbed the Athlete of the Year by the Charlotte Post.

Phifer, who majored in history at UCLA, was born on March 5, 1968, in Plattsburg, N.Y., and was raised in Charlotte, N.C. He is married to Linda, and the couple has two sons (Jordan and Angelo) and one daughter (Milan).



RODGERS

COACHING ASSISTANT

COACHING EXPERIENCE

2nd NFL Season (2nd with Broncos)

Denver Broncos

Coaching Assistant2009-10

Iowa State University

Stephen F. Austin University

Missouri State University

Dodge City C.C. (Kansas)

Louisiana State University

Defensive Graduate Assistant2002

Ohio State University

Jay Rodgers enters his second season as a coaching assistant for the Denver Broncos in 2010. Rodgers, who spent nine years working at the collegiate level before joining the Broncos, was named to his current position on Jan. 21, 2009.

A former college guarterback, Rodgers spent the 2009 season as coaching assistant with Denver working primarily with its defense. He was an offensive coach before joining the Broncos, instructing Iowa State's wide receivers from 2007-08 after coaching quarterbacks at Stephen F. Austin University (2005-06) and Missouri State University (2004).

He served as passing game coordinator at Dodge City Community College in Kansas during the 2003 season following stints at Louisiana State University (2001-02) and Ohio State University (2000).

In his first NFL season with the Broncos in 2009, Rodgers was a coaching assistant and was part of a defensive staff that helped the club rank third in the league against the pass (186.3 ypg.) while placing seventh in both yards per game

(315.0) and yards per play (5.0). The Broncos' defense featured three Pro Bowl selections, including outside linebacker/defensive end Elvis Dumervil, who became the first player in club history to lead the league in sacks with a club-record 17.

Rodgers instructed Iowa State's all-time leading wide receiver, Todd Blythe, during his senior campaign in 2007 and helped him to honorable mention All-Big 12 Conference accolades after he posted a career-high 52 catches (779 yds., 5 TDs) that year. Blythe signed a free-agent contract with the New Orleans Saints following the completion of his collegiate career.

During two seasons as Stephen F. Austin's quarterbacks coach from 2005-06. Rodgers worked with one of the best passing offenses in the country. The school ranked 12th nationally with a Southland Conference-best 283.5 passing yards per game average in 2005, and quarterback Zeke Dixon accounted for 20 touchdown passes and 2,407 passing yards that year.

Rodgers coached guarterbacks at Missouri State in 2004 after serving as passing game coordinator at Dodge City Community College in 2003, helping it rank eighth nationally in passing yards per game.

He spent two years as a graduate assistant at LSU from 2001-02, years in which the Tigers won the Southeastern Conference's Western Division. He was a defensive graduate assistant in 2002, working primarily with the defensive backs, and was an offensive graduate assistant on LSU's 2001 squad that won the SEC title and the Sugar Bowl.

Rodgers' coaching career began in 2000 as a recruiting intern at Ohio State.

In college, Rodgers played quarterback for three seasons at Indiana University, starting 15 games, before transferring to Missouri State for his senior season. In his one season with the Bears in 1999, he was voted team captain and MVP after setting several school single-season passing records.

A native of Austin, Texas, Rodgers attended Austin Westlake High School and received a bachelor's degree from Indiana in 2000. Rodgers, who was born on Aug. 29, 1976, in St. Paul, Minn., is married to Melissa, and they have one daughter (Avery).

GREG SAPORTA

STRENGTH AND CONDITIONING ASSISTANT

Greg Saporta enters his 16th season as a strength and conditioning assistant for the Denver Broncos in 2010. He assists Strength and Conditioning Coach Rich Tuten in coordinating the year-round strength and conditioning program for the National Football League franchise.

Saporta came to Denver in 1995 from the University of Florida, where he had two separate stints as an assistant strength coach under Tuten. He originally began his career as a student assistant at Florida in 1981 and became assistant strength coach in 1985. Saporta held that position until 1988 when he went to the University of North Carolina to assume the same position from 1988-92, once again working with Tuten, who had been named strength director at the school.

Saporta, 53, returned to Florida in 1992 to resume his position as assistant strength coach, which he held until April 1995 when he joined the Broncos' staff.

Originally from Manhattan, N.Y., Saporta received a bachelor's degree in physical education with a concentration in exercise physiology from Florida in 1985. He previously attended Buffalo State University in New York, where he lettered for two years in football and rugby while also competing on its track team.

Greg and his wife. Nancy, reside in Lone Tree. Colo.

SAPORTA'S **COACHING EXPERIENCE**

16th NFL Season (16th with Broncos)

Denver Broncos

Strength and Conditioning Assistant . . . 1995-2010

University of Florida

University of North Carolina

University of Florida

COACHING EXPERIENCE

14th NFL Season (1st with Broncos)

Denver Broncos

Buffalo Bills

Running Game Coordinator/RBs2008-09

New York Giants

Chicago Bears

Offensive Quality Control 1997-2000

Kent State University

Wingate University

University of North Carolina

University of Arizona



STUDESVILLE

RUNNING BACKS

Eric Studesville is in his first season as running backs coach for the Denver Broncos in 2010 after he was hired by the club on Jan. 23, 2010. In his 10th season coaching running backs in the NFL and 14th overall year in the league. Studesville spent the last six seasons

(2004-09) coaching the position in Buffalo following a threevear stint (2001-03) in that capacity with the New York Giants. Studesville's NFL coaching career began in 1997 with

Chicago following six years working at the collegiate level. During his nine seasons as an NFL running backs coach.

Studesville has guided four individuals to a total of seven 1.000-vard rushing seasons with Tiki Barber (2), Marshawn Lynch (2). Willis McGahee (2) and Fred Jackson (1) reaching the mark. His running backs have registered 32 individual 100-vard rushing efforts, a total that includes 14 by McGahee and 12 by Barber.

With the Bills, Studesville instructed a 1,000-yard rusher in five of his six seasons, including one during each of the last

three years, and coached Lynch to a Pro Bowl selection in 2008. Both McGahee (2004-05) and Lynch (2007-08) cleared the 1.000-vard mark in each of their first two seasons with

McGahee's 2,375 yards representing a team record for a player's first two years and ranking 16th in league annals for that category.

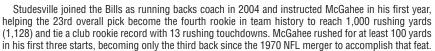
Jackson, in just his third year, became only the ninth undrafted player in league history to post a 1,000-yard rushing effort in 2009, totaling 1,062 yards with Studesville serving as running game coordinator. The Bills finished that season ranked ninth in the league in yards per rush (4.4).

Studesville was promoted to running game coordinator in 2008, a year that saw Lynch become the first Buffalo running back to earn a Pro Bowl nomination in five years after totaling his second consecutive 1,000-yard effort. Lynch (1,036 yds.) and Jackson (500 yds.) formed one of the top rushing duos in the NFL that year, and the two also combined for 84 receptions that led league running back tandems.

In 2007, Studesville oversaw Lynch's adjustment to the NFL as a rookie and helped the 12th overall pick lead AFC rookies in rushing with 1.115 yards that ranked second in club history among rookies. He averaged 85.7 rushing yards per game that ranked seventh in the NFL and led the league in rushing attempts per game (21.5).

McGahee's 990 rushing vards for the Bills in 2006 increased his three-year career total under Studesville to 3,365 yards to mark the ninth-highest total in the league during that time. He finished his Buffalo career with 14 100-yard games that represented the third-highest total in club history and were the most by a player through his first three seasons with the club.

The Bills' 2005 backfield featured fullback Daimon Shelton, whom Studesville developed into one of the league's top blockers, along with McGahee, whose 1,247 vards marked his second consecutive 1,000-vard effort. McGahee became the fastest back in team annals to post 2.000 career rushing vards (26 games).



From 2001-03, Studesville coached the Giants' running backs and helped Barber post two 1,000yard rushing efforts while ranking seventh in the league in yards per rush (4.6) and ninth in rushing vards (3,468), Barber also led all NFC running backs (3rd in NFL) with 210 receptions and placed fifth in the league with 5,103 yards from scrimmage during that three-year period.

Barber had consecutive 1,000-yard rushing seasons under Studesville in 2003 (1,216 vds.) and '02 (1.387 vds.). The running back's career-high 1.387 rushing vards in 2002 ranked as the second-highest season total in Giants history and helped the club post a 10-6 record and advance to the postseason.

Studesville began his NFL career with the Bears, working with the club during its 1996 training camp as part of the NFL minority fellowship program and spending 1997-2000 in Chicago handling offensive quality control duties.

Before moving into the NFL coaching ranks, Studesville was the secondary coach at Kent State University (1995-96) and Wingate University (1994). He worked at the University of North Carolina as a video assistant from 1992-93 after serving as a graduate assistant in 1991 at the University of Arizona, where he earned a master's degree in exercise physiology.

A defensive back at the University of Wisconsin-Whitewater, Studesville graduated from the school with a bachelor's degree in physical education. Born May 29, 1967, in Madison, Wis., Studesville is married to Staci, and the couple has one daughter. Sydni.



Mark Thewes

V.P. OF TEAM ADMIN./ASST. TO HEAD COACH

Mark Thewes enters his eighth season in the NFL in 2010 and is the Denver Broncos' Vice President of Team Administration/Assistant to the Head Coach. Thewes, who was hired on Jan. 12, 2009, as Assistant to Head Coach Josh McDaniels, worked for the Cleveland Browns from 1999-2004 and spent four vears with GMR Marketing in Charlotte, N.C., before he joined the Broncos.

Thewes serves as the liaison between Coach McDaniels and the rest of the Broncos' coaching staff to all internal departments within the organization. He manages McDaniels' off-the-field activity, including coaching staff communica-

tion, operations, scheduling, media obligations, budgeting and personal requests.

A native of Canton, Ohio, Thewes worked as an intern in the operations and marketing departments at the Pro Football Hall of Fame before joining the Browns as an intern for their re-entry into the NFL in 1999. He was hired full time by the Browns in 2000 and handled marketing/sponsorships for the club through 2004.

At GMR Marketing. Thewes was an account director in its sports marketing division. In that capacitv. he worked with NFL. NCAA and NASCAR accounts.

A four-year starter on the baseball team at Miami University (Oxford, Ohio), Thewes received a bachelor's degree from the school before earning a master's degree in sports administration from Ohio University. He is a graduate of Canton McKinley Senior High School in Canton. Ohio.

Mark and his wife. Megan, have one son (Wade) and one daughter (Gwen).



RICH TUTEN

STRENGTH AND CONDITIONING

Rich Tuten enters his 16th season as the Denver Broncos' strength and conditioning coach in 2010.

Tuten also has worked as the director of strength of conditioning at the University of Florida (1993-94, '80-87) as well as the athletic strength director

at the University of North Carolina (1988-92). He received a bachelor's degree in therapeutic recreation from Clemson University in 1978 and was a three-year letterman for the Tigers at nose guard.

Rich and his wife. Donna. live in Littleton. Colo., and have two sons: Will and Matt.

COACHING EXPERIENCE 16th NFL Season (16th with Broncos) **Denver Broncos** Strength and Conditioning 1995-2010

University of Florida

Director of Strength and Conditioning 1993-94

University of North Carolina

University of Florida Director of Strength and Conditioning 1980-87 BRONCOS

Will received both a bachelor's degree and an MBA from Gardner-Webb University, where he played wide receiver, and worked in the personnel department for the Broncos. Matt attends the University of Pennsylvania, where he plays wide receiver and is a student in the Wharton Business School.

BOB WYLIE

ASSISTANT OFFENSIVE LINE

COACHING EXPERIENCE

15th NFL Season (1st with Broncos)

Denver Broncos

Assistant Offensive Line2010

Saskatchewan Roughriders (CFL)

Winnipeg Blue Bombers (CFL)

Syracuse University

Arizona Cardinals

Chicago Bears

Cincinnati Bengals

University of Cincinnati

Tampa Bay Buccaneers

New York Jets

Colorado State University

Ohio University

Offensive Coordinator1985-87

College of the Holy Cross

Brown University

Bob Wylie, who owns more than 30 vears of coaching experience, begins his first season as assistant offensive line coach for the Denver Broncos in 2010 after he was named to that position on Jan. 23. 2010. He is entering his 15th year in the NFL, having coached

the offensive lines for Arizona (2004), Chicago (1999-2003) and Tampa Bay (1992-95) in addition to coaching the tight ends for Cincinnati (1997-98) and the New York Jets (1990-91).

Wylie, who joined the Broncos after working as an offensive line coach in the Canadian Football League for the last three years with Saskatchewan (2009) and Winnipeg (2007-08), owns the unique distinction of instructing at five different levels of football. He has coached at the Pop Warner, junior high school, high school, college and professional levels.

As an NFL coach, Wylie helped Bears center Olin Kreutz to three consecutive Pro Bowl selections (2001-03) and guided Chicago tackle James Williams to one Pro Bowl berth (2001). In 13 years at the collegiate level, Wylie has instructed five players who were selected in the NFL Draft, including tackle Jason Fabini (University of Cincinnati, 4th round, 1998).

During three years as an offensive line coach in the CFL. Wylie was part of two teams that played in the Grey Cup with Saskatchewan (2009) and Winnipeg (2007). Believed to be the only assistant coach in CFL history to appear on two Grev Cup teams within his first three years in the league. Wylie coached players to All-Star appearances at every offensive line position (tackle, guard and center) in the CFL.

Despite four starters missing significant portions of time. Wylie's offensive line with Saskatchewan in 2009 helped the club rank near the top of several offensive statistical categories en route to winning its first division title in 33 years. His effort with the Roughriders followed two years coaching a Winnipeg offensive line that allowed the fewest sacks in the CFL from 2007-08.

leading the league in '07 and ranking second in '08 while using 14 different starters over that stretch.

Before coaching the offensive line at Syracuse University from 2005-06, Wylie spent eight consecutive years coaching in the NFL. He instructed the Cardinals' offensive line in 2004 with his unit blocking for the NFL's all-time leading rusher. Emmitt Smith, during his final pro season.

From 1999-2003. Wylie coached the Bears' offensive line and helped the club allow an NFL-low 17 sacks in 2001 that propelled the team to an NFC Central title. Kreutz earned three consecutive Pro Bowl selections (2001-03) under Wylie while Williams was named to the first Pro Bowl of his career in 2001.

Wylie's offensive line also helped Bears running back Anthony Thomas earn Associated Press NFL Offensive Rookie of the Year honors after he rushed for 1.183 yards in 2001. Thomas' effort marked the seventh time a player totaled at least 1,000 rushing yards in a season with Wylie on staff.

From 1997-98, Wylie was the Bengals' tight ends coach and oversaw a group that blocked for running back Corey Dillon during his consecutive 1.000-yard rushing seasons. He had a one-year stint as the University of Cincinnati's offensive line coach in 1996, a year in which the Bearcats led Conference USA in rushing and featured four linemen who earned postseason honors, including Fabini.

During four seasons as Tampa Bay's offensive line coach from 1992-95. Wylie's group helped running back Errict Rhett became only the fifth player in NFL history to post consecutive 1,000-yard rushing seasons in his first years in the league (1994-95). He also coached Pro Football Hall of Fame tackle Anthony Muñoz in training camp in 1993, his final pro season.



Wylie's NFL coaching career began with a two-year stint as the Jets' tight ends coach from 1990-91. Before entering the NFL coaching ranks, Wylie coached for 10 seasons at the collegiate level, handling offensive line duties at Brown University (1980-82), College of the Holy Cross (1983-84) and Colorado State University (1988-89) in addition to working as offensive coordinator at Ohio University (1985-87). At CSU, he worked under NCAA Hall of Fame Coach Earle Bruce.

A native of West Warwick, R.I., Wylie was a teacher and administrator in his hometown from 1973-80. Wylie played linebacker at the college level in Colorado for three years before transferring to Roger Williams College, where he received a bachelor's degree in American studies. He also earned a master's degree in economics from the University of Rhode Island in 1975.

Inducted into the West Warwick High School Hall of Fame in 1999, Wylie received the NFL's Extra Effort Award in 2001 for his work with Chicago-area youth. He also is one of the organizers of the annual Offensive Line Clinic that takes place each year in Cincinnati and features some of the nation's top coaches.

A licensed pilot and amateur magician, Wylie was born on Feb. 16, 1951, and has one daughter (Jennifer) along with one grandson (Wylie).

PLAYER PERSONNEL / FOOTBALL OPERATIONS



KEITH KIDD

DIRECTOR OF PRO PERSONNEL

Keith Kidd is in his 16th year working in the NFL in 2010 and begins his second year as the Denver Broncos' director of pro personnel. A member of the personnel department that helped build the New England Patriots' back-to-back Super Bowl-champion teams from 2003-04. Kidd joined the Broncos on Feb. 20, 2009.

Kidd gained 14 years of experience in the NFL with New England (2002-04), Cleveland (1999-2001) and Arizona (1991-98). He spent three seasons as an NFL analyst for ESPN's scouting organization. Scouts Inc., and also wrote

columns for ESPN.com before he was hired by the Broncos.

As assistant director of pro personnel with the Patriots from 2002-04, Kidd worked with Head Coach Bill Belichick and personnel director Scott Pioli, helping the club to back-to-back Super Bowl wins during the 2003 and '04 seasons (XXXVIII and XXXIX). New England owned the best overall record (43-11 / .796) in the NFL during that three-year period and won a league-record 21 consecutive games from 2003-04.

Kidd was part of the Browns' re-entry into the NFL in 1999 as their director of pro personnel and worked in that capacity through the 2001 season. He oversaw the scouting of NFL players as well as the advance scouting of each upcoming opponent for Cleveland while assisting with the signing of free agents and the negotiating of player contracts.

Before joining the Browns, Kidd spent eight years with the Cardinals' scouting department from 1991-98 and also handled additional responsibilities for the club during that time.

He began his career as a graduate assistant at his alma mater, Eastern Kentucky University, in 1987 and worked at the school through the '88 campaign. He spent 1989-90 as a graduate assistant at Arizona State University, where he worked with the Sun Devils' defensive backs.

Born in Richmond, Ky., Kidd is a graduate of Eastern Kentucky with a master's degree in sports administration and a bachelor's degree in physical education.

His father, Roy Kidd, spent 39 seasons as the head coach for EKU from 1964-2002 and was inducted into the College Football Hall of Fame in 2003. Roy Kidd retired in 2002 with the sixth-most wins (314 / 314-124-8 overall record) of any coach in Division I or Division I-AA history. Eastern Kentucky's football stadium and its conference's annual coach of the year award are named in his honor.

Keith and his wife, Laura, have one son, Kody.



MATT RUSSELL

DIRECTOR OF COLLEGE SCOUTING

Matt Russell begins his second season with the Denver Broncos in 2010 as the club's director of college scouting, a position he was named to on April 30, 2009. A former All-American and Butkus Award winner (nation's best linebacker) at the University of Colorado, Russell joined the Broncos after scouting for seven seasons in the NFL with Philadelphia (2006-08) and New England (2001, '03-05).

As director of college scouting, Russell is responsible for leading the Broncos' college scouting efforts. The 37-year-old also oversees the club's

DENVE



BRONCOS

eight-person college scouting staff.

Russell spent the 2008 season as the national scout for the Eagles after scouting the Western region for the club from 2006-07. Philadelphia earned playoff berths during two of Russell's three seasons on its staff, including the 2008 campaign when the Eagles advanced to the NFC Championship Game.

Hired by the Patriots as a pro scout in December 2000, Russell served in that capacity for the club during its Super Bowl XXXVI-winning season in 2001 and worked as an area scout for the team from 2003-05. New England won consecutive Super Bowls (XXXVIII in 2003 and XXXIX in '04) with Russell on staff during that time, and its 45-11 (.804) overall record from 2003-05 was the best mark in the NFL.

A four-year starter at Colorado from 1993-96, Russell finished his collegiate career ranked first in school history in unassisted tackles (282) and second in total tackles (446). He received all-conference honors during each of his final two seasons with the Buffaloes, including a senior campaign in which he was a consensus first-team All-American and received the Butkus Award after posting a career-high 137 tackles.

Selected by Detroit in the fourth round (130th overall) of the 1997 NFL Draft, Russell earned All-Rookie honors before knee injuries forced him to retire in 2000. He spent the 2000 season as a graduate assistant coach for Colorado, helping to instruct the Buffaloes' linebackers, before beginning his scouting career.

Russell lived in Germany, England and various parts of the United States as a child. He attended Belleville East High School in Belleville, Ill., and was born on July 5, 1973, in Tokyo, Japan.



MIKE BLUEM

DIRECTOR OF FOOTBALL ADMINISTRATION

Mike Bluem is in his 16th season with the Denver Broncos' organization in 2010 and begins his sixth year as the club's director of football administration.

Bluem spent his first five years with the Broncos as a college scouting assistant before being promoted to coordinator of college scouting operations in 2000. He took on additional responsibilities with the salary cap in 2001 when he was named coordinator of football administration, a position he held until 2005 when he was promoted to director of football administration.

Bluem came to the Broncos as an intern in 1995, assisting in the college scouting department and helping to design and implement the Broncos' computerized Player Personnel System.

Bluem's current responsibilities include negotiating player contracts as well as managing the salary cap and player budgets, including forecast analysis of future years as well as compliance with the Collective Bargaining Agreement and NFL Player Personnel rules. He also assists in other areas of player personnel.

In addition, he has been a member of the NFL Management Council Club Services Committee since 2004. That committee is responsible for overseeing technology development and management council/club interaction.

Bluem, 37, previously held a position with the Liberty University (Lynchburg, Va.) baseball team, assisting in computer-related areas, including statistical tracking.

A native of Lewisville, Texas, Bluem earned his bachelor's degree in sports management from Liberty University in 1995. He attended high school at Temple Christian Academy in Lewisville.

Mike and his wife, Shelley, along with their 4-year-old twin children, Zackary and Kylie, make their home in Highlands Ranch, Colo.



Anthony Kelly

ASSISTANT DIRECTOR OF PRO PERSONNEL

Anthony "Champ" Kelly begins his fourth season with the Denver Broncos in 2010 and is in his first year as the club's assistant director of pro personnel, a position he was promoted to on Feb. 12, 2010. Kelly spent the last two years with Denver as its assistant coordinator of pro and college scouting after joining the club as a Northeast region scout in 2007.

In his current position, Kelly is responsible for assisting Director of Pro Personnel Keith Kidd in the evaluation and acquisition of free agents in addition

to advance scouting and compiling research for the club. He assists in the coordination of player workouts and visits while also scouting parts of the Northeast area.

Kelly was hired by the Broncos after working as the general manager and wide receivers coach for the Lexington Horsemen of United Indoor Football during their 2007 campaign. A former wide receiver at the University of Kentucky, Kelly continued his playing career with the Horsemen from 2003-06 as a defensive standout and was a two-time first-team UIF All-Star.

During his final season playing for the Horsemen in 2006, Kelly received the UIF Man of the Year Award. The honor recognized his leadership both on the field and in the community.



Kelly, who served as Lexington Christian Academy's offensive coordinator from 2002-06, also is proficient in computer programming and software development and owns corporate business experience.

He was an organizational developer for Nurses Registry and Home Health in Lexington, Ky., from July 2005 to January 2007 with compliance responsibilities within the company. Kelly worked for IBM in Lexington, Ky., from May 2002 through July 2005 as a software/quality engineer.

Certified by the NFLPA as a contract advisor, Kelly received a bachelor's degree in computer science from Kentucky in 2001 and earned a master's degree in business administration from the school in 2003. He also is active in the community and founded a non-profit corporation, Heart Power, that funds "The C.H.A.M.P. Camp." which is a non-profit youth football camp in Florida.

A native of Campbellton, Fla., Kelly was born on Nov. 27, 1979, and is married to Stephanie.



ASSISTANT DIRECTOR OF COLLEGE SCOUTING

Lenny McGill enters his second year in 2010 as the Denver Broncos' assistant director of college scouting, a position he was named to on May 1, 2009. He ioined the Broncos after spending nine years as a college scout for Green Bay from 2000-08 following the conclusion of his six-year NFL playing career.

As a college scout with the Packers, McGill was responsible for scouting the Central Plains region. Hired by Green Bay on Feb. 2, 2000, he was part of five playoff berths and four division titles with the Packers while helping the club post the NFL's sixth-best regular-season record (84-60 / .583) from 2000-08.

Before beginning his scouting career, McGill played cornerback in the NFL and saw time in 62 career regular-season games (9 starts) and three postseason contests with Green Bay (1994-95). Atlanta (1996-97) and Carolina (1998). He totaled 104 tackles (84 solo), four interceptions (29 yds.), 16 pass breakups, one sack (5 vds.), two fumble recoveries and one forced fumble for his NFL career.

McGill played at Arizona State University from 1990-93 and was a two-year starter for the Sun Devils, earning honorable mention All-Pacific-10 Conference honors as a senior. He also lettered for three seasons on the Sun Devils' track and field team, finishing second in the conference in the triple iump as a sophomore.

McGill attended Orange Glen High School in Escondido, Calif., where he was a four-year letterman in football, basketball and track who was inducted into the San Diego High School Hall of Fame in 2002. He was named one of the top 10 defensive backs in the country by *The Sporting News* and was the No. 1 triple jumper in the nation as a senior with a jump of 51'2".

A graduate of Arizona State with a bachelor's degree in criminal justice, McGill was born on May 31, 1971, in Long Beach, Calif.



ADAM PETERS

WESTERN REGIONAL SCOUT

Adam Peters is in his second year scouting for the Denver Broncos in 2010 and evaluates the Western region for the club.

Peters joined the Broncos after spending six seasons (2003-08) in the New England Patriots' personnel department, including his final three years with the club as an area scout. In 2005, he handled pro scouting duties for the Patriots.

Peters entered the NFL in 2003 as a scouting assistant with New England and was a member of its staff for consecutive Super Bowls wins (XXXVIII in 2003) and XXXIX in '04) with the club during that time. The Patriots' 45-11 (.804) over-

all record from 2003-05 was the best mark in the NFL.

Before joining the Patriots, Peters served as a football operations graduate assistant at UCLA in 2002 after playing defensive end for the Bruins from 1999-2001. He transferred to UCLA from West Valley Junior College in Saratoga, Calif., where he played tight end for two seasons (1997-98) and earned allconference honors.

A native of Cupertino, Calif., Peters attended Monta Visa High School (Cupertino, Calif.) and was a two-sport standout in football and baseball during his prep career.



COLLEGE SCOUT. COORD. / MT. AREA SCOUT

Dave Bratten is in his 12th season with the Denver Broncos' organization in 2010 and his 10th year in the college scouting department. He works as the Broncos' college scouting coordinator and also evaluates the mountain area for the club.

Bratten's current duties include player evaluation and systems management. The 36-year-old initially joined the Broncos in 1997 as a media relations intern.

He earned a master's degree in sports management from Georgia Southern University in 1998 and a bachelor's degree in English from Monmouth (III.) College in 1996. Bratten is a graduate of Arvada West High School in Arvada, Colo.

Dave and his wife, Kim, reside in Lakewood, Colo.



EUGENE ARMSTRONG

SOUTHEAST AREA SCOUT

Eugene Armstrong enters his fourth season as a college scout with the Denver Broncos in 2010 and evaluates the Southeast area for the franchise. He joined the Broncos after spending seven years (2000-06) working in the Houston Texans' personnel department, including his final three seasons with the club as a college scout evaluating the Southwest and Midwest regions.

Armstrong was hired by the Texans in 2000 as a scouting intern and was promoted to a college scouting assistant in 2002 for the franchise's inaugural sea-

son. In that capacity, he maintained the club's college database and reviewed prospect tapes while scouting the states of Texas, Louisiana and Oklahoma.

Armstrong earned a bachelor's degree in business administration from the University of Tulsa, where he played safety for the Golden Hurricanes.

Born on Jan. 15, 1977, Armstrong played football and baseball at Elsik High School in Houston, where he currently resides. He has a daughter, Shelbi.



MIDWEST AREA SCOUT

Scott DiStefano is in his 29th year with the Denver Broncos' personnel department in 2010 and scouts the Midwest area for the club.

He began his career with the Broncos scouting the Rocky Mountain and Southwest regions before shifting his focus to the Midwest in 1990. In addition to his scouting duties with the Broncos during the 1980s, DiStefano also assisted with the breakdown of film cutups for Assistant Head Coach Joe Collier.

DiStefano, 53, was a guarterback at Colorado State University from 1976-80.

Although he had opportunities to play for the Hamilton Tiger-Cats and Edmonton Eskimos of the Canadian Football League, he opted to begin his coaching career as a graduate assistant at Colorado State in 1981. He served in that capacity for the year before coming to the Broncos in 1982.

A native of Alliance, Ohio, DiStefano was an all-conference quarterback in 1975 at Alliance High School, the same school that produced Pro Football Hall of Fame quarterback Len Dawson. Among the honors bestowed upon him was the 1974 Massillon (Ohio) JayCee's conference sportsmanship award. a prestigious honor from such a football-rich region of Ohio.

DID YOU KNOW?

Tight end Shannon Sharpe, who played 12 seasons for the Broncos from 1990-99 and 2002-03, owns more receptions (815), receiving yards (10,060), receiving touchdowns (62), Super Bowl wins (3) and Pro Bowl selections (8) than any of the seven tight ends enshrined in the Pro Football Hall of Fame.

Sharpe was named the first-team tight end on the NFL 1990s All-Decade Team as chosen by the Hall of Fame Selection Committee members. He was a finalist for the Pro Football Hall of Fame in 2009, his first year of eligibility, as well as in 2010.





BRONCOS

CORNELL GREEN

SOUTHWEST AREA SCOUT

Cornell Green enters his 31st year scouting in the NFL and his 24th season doing so for the Denver Broncos in 2010. Responsible for scouting the Southwest area, Green also has served as a scouting consultant for the Broncos after evaluating the Southwest, South, East and Midwest regions earlier in his career with the club.

Before his involvement with the Broncos' organization, Green scouted for the Dallas Cowboys during and after his illustrious playing career. He began scouting for the Cowboys in 1970 while still an active player and continued scouting

through 1979, at which time he entered private business until coming to the Broncos in 1987.

Green, 70, was signed by the Cowboys as a free agent and went on to play for Dallas from 1962-75, seeing time at cornerback for 10 years before moving over to safety for his last four seasons. Green earned Pro Bowl honors seven times, winning that accolade at both cornerback and safety. He recently was named the 10th-best undrafted player of all-time by NFL.com.

Green did not play college football but was a two-time All-American basketball player (1959-60 and 1961-62) at Utah State University, where he averaged 23 points per game at forward for the Aggies from 1959-62. Green is a member of the Basketball Hall of Fame in both the states of Oklahoma and Utah. His brother, Pumpsie Green, had a lengthy career in major league baseball.

A native of Boley, Okla., Cornell and his wife, Betty, have two children, Randy and Ronney, and make their home in Dallas.



GREG MILLER

GREAT PLAINS AREA SCOUT

Greg Miller is in his 13th year scouting for the Denver Broncos in 2010 and evaluates the Great Plains area for the club.

Miller spent 1994-97 as a regional scout for National Football Scouting, evaluating prospective NFL talent from colleges in nine upper-Midwest states. His duties included performing the first line of evaluation, rating and computer-generated reporting on hundreds of college players for 14 NFL clubs as well as assisting in the planning and execution of the National Invitational Camp, which is commonly referred to as the NFL's Scouting Combine.

A 55-year-old native of Mitchell, S.D., Miller was an all-state defensive tackle, team MVP and team captain at Mitchell Senior High School who also participated in baseball, basketball and track. He earned a football scholarship to Iowa State University in 1973 and transferred in 1975 to South Dakota State University, where he was a three-year starter at offensive tackle and team captain as well as a two-time all-conference pick.

Before his stint with NFS, Miller worked 16 years for International Multifoods, ascending from District Sales Coordinator to Director of Operations for the entire West region by 1994.

Greg's wife, Jane, is a registered nurse. They have a daughter, Adrienne, and two sons, Mike and Nolan, and make their home in Grand Island, Neb. Adrienne is employed as a physician assistant in the Mayo Clinic's Department of Neurosurgery. She and her husband, Russell Wyant, live in Rochester, Minn. Mike is employed by the Philadelphia Eagles in their player personnel department. He and his wife, Molly, live in Philadelphia. Nolan is a management trainee with Enterprise Rent-A-Car in Minneapolis and is a recent graduate of Augustana College (Sioux Falls, S.D.), where he played baseball.



Nick Schiralli

MID-ATLANTIC AREA SCOUT

Nick Schiralli enters his third season as a college scout for the Denver Broncos in 2010 and evaluates the Mid-Atlantic area for the franchise.

Schiralli joined the Broncos after spending two years (2006-07) as an offensive graduate assistant at the University of Florida, where he also was a four-year letterman as a wide receiver from 1996-99. He served in a variety of capacities with the Gators and was a part of their staff in 2006 that helped the team to a BCS national championship victory.

The 34-year-old spent four years working with the football program at the University of North Carolina from 2002-05. He was an offensive graduate assistant coach with the Tar

Heels in 2005 after working as a recruiting administrator and special teams assistant from 2002-04.

Schiralli began his professional career in 2000 as the wide receivers coach at Cardinal Newman High School in West Palm Beach, Fla., before coaching wide receivers and special teams at Gainesville High School in Gainesville, Fla., in 2001.

As a wide receiver at Florida, Schiralli played 36 career games and was a two-time All-Southeastern Conference academic team selection. He was a member of the Gators' 1996 national championship squad as well as two SEC Championship teams and was named to the SEC's Good Works Team recognizing his efforts in the community.

Schiralli holds master's degrees in sports management and human performance/sports psychology from Florida. He also owns bachelor's degrees from Florida in telecommunications and public relations. Nick is married to Jenny. They have a 3-year-old son, Cale, and a 2-year-old daughter, Sawyer Mae.



PHIL ARMATAS

COACHING/PERSONNEL ASSISTANT

Phil Armatas enters his first season with the Denver Broncos in 2010 and is a coaching/personnel assistant for the club.

Armatas, 29, handles quality control duties and film breakdown for the coaching staff. In addition, he provides evaluation and research for the Broncos' propersonnel department.

Before joining the Broncos, Armatas coached tight ends at Hofstra University in 2009 following a three-year stint (2006-08) as a graduate assistant coach at

Marshall University. He received a master's degree from Marshall in adult technical education in 2008. A 2004 graduate of Kent State University with a bachelor's degree in criminal justice studies, Armatas

A 2004 graduate of Kent State University with a bachelor's degree in criminal justice studies, Armatas began his career as an assistant coach at Canton McKinley Senior High School in Canton, Ohio, in 2005. He also taught at Canton McKinley in addition to his coaching responsibilities.

Armatas, who saw time at tight end, defensive end and kicker at Canton McKinley during his high school playing career, was born on Dec. 29, 1980. He resides in Denver.



MEGHAN ZOBECK

COORDINATOR OF LABOR OPERATIONS

Meghan Zobeck enters her sixth season as a full-time employee with the Denver Broncos' organization in 2010 and is the club's coordinator of labor relations, a position she was named to on Feb. 12, 2010.

Zobeck ascended to her present role after working primarily in college scouting in the Broncos' personnel department as well as assisting operations in various capacities. Her current duties include working closely with the team's director of football administration on contract analysis and negotiations. market con-

tract research and team forecast analysis as well as contributing to the team's compliance with the Collective Bargaining Agreement.

Zobeck, 28, started with the Broncos in the summer of 1997 working training camps with the operations department.

She earned a bachelor's degree in integrative physiology from the University of Colorado, where she worked as a student athletic trainer and in the football office. Zobeck is a graduate of University High School in Greeley, Colo.

Meghan and her husband, Matt, reside in Denver.

DID YOU KNOW?

The Broncos own a 23-3 (.885) record in home openers since 1984 for the best such mark in the NFL during that time. Denver enters the 2010 season having won its last 10 home openers.

Joe Ellis

CHIEF OPERATING OFFICER

Joe Ellis is in his third season as Chief Operating Officer of the Denver Broncos in 2010 and was named to that position on Jan. 11, 2008, following 10 years as the club's Executive Vice President of Business Operations. He rejoined the Broncos for his second stint with the team in 1998 from the NFL's league office, where he had been Vice President of Club Administration and Stadium Management.

Ellis, who began his career with the Broncos as their Director of Marketing from 1983-85, is responsible for ensuring the Broncos' business and financial objectives are met. His responsibilities include business and financial management, marketing and sales functions, media relations, ticket operations, and facilities and administrative operations for the National Football League team.

A driving force in helping with the creation of INVESCO Field at Mile High, which opened in 2001, Ellis is an extremely active participant in all aspects of the stadium's management and development. In this capacity, he has worked very closely with important members of the political, business and civic communities that comprise the cultural fabric of Denver.

Ellis came to his present position with comprehensive expertise in the areas of stadium operations, fiscal planning, personnel management, marketing, media and community relations. He also oversees Stadium Management Company (SMC), which operates and manages INVESCO Field at Mile High.

During his first stint with the Broncos as their Director of Marketing from 1983-85, Ellis was in charge of all marketing and promotions implemented by the club during that time. He left the Broncos following the 1985 season to obtain his master's degree from the J.L. Kellogg School of Management at Northwestern University. He graduated from Northwestern in 1988 and joined the NFL in 1990.

While with the NFL, Ellis was involved in several aspects of league operations with a strong focus on new stadium development. He was especially involved in the league's oversight of the Cleveland Browns' re-entry into the NFL in 1999.

Ellis represents the Broncos on numerous boards and civic organizations in the metropolitan area and received his bachelor's degree from Colorado College in 1980.

Joe and his wife, Ann, have three children: sons Si and Zander, and daughter Catherine.

BRONCOS SCORING STREAK

The Broncos enter the 2010 season on a 277-game scoring streak in the regular season that is the longest active streak in the NFL and the second-longest streak in league annals (San Francisco, 420 games, 1977-2004). Denver's scoring streak began during its Nov. 30, 1992, contest at Seattle.

Below is a breakdown of when Denver scored its first points during the streak.

	DENVER O ETT GAME HEGGEAR GEAGGI GGGTING GTTEAK							
Year	Gms.	1st Pos./Ret.	1st Qtr.	2nd Qtr.	3rd Qtr.	4th Qtr.		
1992	5	0	3	0	2	0		
1993	16	7	8	6	1	1		
1994	16	3	7	9	0	0		
1995	16	7	10	5	1	0		
1996	16	9	15	1	0	0		
1997	16	5	12	4	0	0		
1998	16	9	15	1	0	0		
1999	16	8	11	2	3	0		
2000	16	8	11	5	0	0		
2001	16	4	9	7	0	0		
2002	16	7	11	5	0	0		
2003	16	8	12	3	1	0		
2004	16	6	11	5	0	0		
2005	16	7	10	6	0	0		
2006	16	2	6	9	1	0		
2007	16	6	10	4	1	1		
2008	16	7	12	3	0	1		
2009	16	3	8	6	2	0		
TOTALS	3 277	106	181	81	12	3		

EXECUTIVE STAFF



Rich Slivka General Counsel/ Executive Vice President

VICE PRESIDENTS



Mac Freeman Senior Vice President of Business Development



Dennis Moore
Vice President of
Sales and Marketing



Dave Abrams
Vice President
of Security



Jim Saccomano
Vice President of
Corporate Communications



Chip Conway Vice President of Operations



Mark Thewes
V.P. of Team Admin./
Assistant to Head Coach



Cindy Kellogg
Vice President of
Community Development



Justin Webster Vice President of Finance

OFFICE OF THE PRESIDENT

Bowlen Sports, Inc., is the corporate general partner of the Denver Broncos Football Club. BSI maintains responsibilities in the areas of finance and corporate family matters.

Mr. Pat Bowlen is the President and CEO of Bowlen Sports, Inc., as well as the Denver Broncos Football Club.



Lisa Williams
Executive Assistant
to President and CEO



Jim Schafer Assistant to the President



Veronica Ibarra
Executive Assistant to
Assistant to the President

ADMINISTRATIVE STAFF



Executive Assistant to Chief Operating Officer



Executive Asst. to General Counsel/Exec. Vice Pres.



Executive Assistant to Player Personnel



Kristi Nichols Assistant Coaches Secretary



Fred Fleming Pro Scouting/ Dir. of Special Services



Harold Chatman Player Development Director



Devan Weiser Football Operations Assistant

MEDICAL STAFF



Steve Antonopulos Head Athletic Trainer



Corey Oshikoya Assistant Athletic Trainer



Josh Hartman Assistant Athletic Trainer



Vince Garcia Assistant Athletic Trainer

EQUIPMENT



Equipment Manager



Asst. Equipment Manager



Jason Schell Asst. Equipment Manager



Asst. Equipment Manager

OOTBALL INFORMATION SYSTEMS / VIDEO OPERATIONS



Tony Lazzaro Director of Football Information Systems



Kevin Grogan Senior Programmer/ Analyst



Steve Scarnecchia Director of Video Operations



Steve Boxer Assistant Video Director



Gary McCune Video Operations Assistant



Kirt Horiuchi Video Operations

MEDIA RELATIONS / TEAM MEDIA



Executive Director of Media Relations



Media Services Manager



Media Relations Coordinator





Director of Team Media



Multimedia Team Media Producer Coordinator





Director of Community Development



Billy Thompson Director of Community Outreach

FINANCE



Fred Krebs Manager of Cash/Treasury



Controller



Timi Dennis Payroll Administrator



Gina Johnson Accounts Payable



Assistant Controller



Kelly Trimble Manager of Travel Services



Kristin Garrick Revenue Accountant

HUMAN RESOURCES



Sheila Thomas Director of Human Resources -Denver Broncos



Heather Brevik Director of Human Resources -Stadium Management Company

Information Technology



Russ Trainor Exec. Director of Information Technology



Jason Moore Senior IT Engineer



Mike Corev IT Engineer



Miles Tihansky IT Engineer



Gil Bencomo IT Engineer

OPERATIONS



John Karpan Operations Manager



Greg Johnson Maintenance Coordinator



Adam Newman Team Logistics Manager



Bryan Snyder Team Nutritionist

MARKETING



IT Architect

Brady Kellogg Senior Director of Corporate Partnerships



Amy Marolf Director of Corporate Partner Services



Sandy Young Manager of Marketing



Bobby Mestas Manager of Fan Development



Derek Thomas Manager, Marketing Partnerships



Jon Carlson **Business Development** Manager



Brad Post Mascot Coordinator



Erica Jennings Coordinator of Corporate Partnerships



Dustin Frost Events and Special Projects Coordinator



Erika Gritters Graphic Designer



Amanda Hutchings Promotions and Entertainment Coordinator

TURF OPERATIONS



Troy Smith Turf Manager



Nick McNamee Assistant Turf Manager



Kyle Bauman Assistant Turf Manager

TICKET OPERATIONS



Kirk Dyer Executive Director of Ticket Operations and Admin.



Katie Delay Director of Ticket Operations



Clark Wray Ticket Operations and Database Manager



Chad Robertson Manager of Suite Sales



Craig Walsh Manager of Suite Sales



Patti Barban ADA Manager



Chris Faulkner Manager of Club Seat Sales and Service



Mallory Cleveland Suite Services Coordinator



Matt Galante Club Seat Services Coordinator



Teresa Shear Director of Cheerleaders and Game Day Entertainment

Kelly Tilley Director, Jr. Cheerleaders

CHEERLEADERS

Shelly Trujillo Assistant Director. Cheerleaders



Jennifer Trout Club Seat Services Coordinator



Mike McCubbin Premium Seating Executive



Dave Stutman Premium Seating Executive



Assistant Ticket Manager



Tiffany Mastroianni Ticket Office Assistant

STADIUM MANAGEMENT COMPANY



Andy Gorchov Director of Stadium Operations



Pat Jordan Director of Broadcasting



Ross Kurcab Turf Manager



Rick Seifert Communications Manager



Scott Bliek Manager of Event Services and Security



Howard Brown Facility Operations Manager



Jon Applegate Event Operations Manager



Matt Shine Stadium Operations and Parking Manager



Anna Marie Martinez Special Events Manager



Devon Vandervort Special Events Manager



Nick Young Creative Services Manager



Lorraine Spargo Director of Special Projects



Pat Tetrick Guest Relations Coordinator



Jared Devine Security Coordinator



Cody Freeman Assistant Turf Manager



Brett Seibel Assistant Operations Manager



Amy Crawford Operations Coordinator



Patrick Bowlen III **Event Operations**



Ryan Kehn Senior Media Designer/ Associate Producer



Jeremy Wecker Audio Visual Services Coordinator

STADIUM MANAGEMENT COMPANY



Chris Hoag Lead Electrician



Steve Eggers Carpenter



Steve Fisher Maintenance



Mike Gray Electrician



Assistant Chief Engineer



Jerry Dill HVAC Technician



Terrance "Jamie" Perkins Lead Plumber



Curt Norton Plumber



Chris Hathaway Turf Technician



Ryan Nienhueser Scheduling and Staffing Administrator



Eileen Martinez 24-Hour Security Shift Supervisor



Michael Findell Security Shift Supervisor



James Kirk Security Shift Supervisor



Fran Williams SMC Receptionist



Gail Dodson SMC Receptionist

SMC RETAIL OPERATIONS



Sue Vaughn Retail Administrative Supervisor



Wesley Cardenas Assistant Buyer



Aaron Silvey Retail Assistant

DENVER BRONCOS' WINNING TRADITION

Denver Broncos football enters its 51st season in 2010 as the team seeks to return to the pinnacle of success it enjoyed with back-to-back Super Bowl wins in 1997 and '98. Playing for the 10th year at their glistening stadium. INVESCO Field at Mile High, the Broncos will perform before sellout crowds for the 41st consecutive season, the first 31 of which came at Mile High Stadium. The team has sold out 309 consecutive regular-season games and 324 consecutive contests including playoff games. Broncos fans have watched their team amass one of the NFL's finest records since the club's first winning season in 1973, enduring just six losing seasons—tied for the fewest in the NFL—as shown in the list below.

This season also marks Pat Bowlen's 27th as President and Chief Executive Officer of the Broncos. During that time. Denver has enjoyed a virtually unmatched level of success in the context of the entire NEL and within the American Football Conference Western Division.

FEWEST NUMBER OF LOSING SEASONS. NFL. 1973-2009

NFL's Second Best Since 1975 — The Broncos' 327-218-1 (.600) record in the regular season since 1975 ranks second in the NFL during those 35 seasons.

TOP RECORDS AMONG NFL TEAMS, 1975-2009 (regular season only)

	Franchise	Record	Pct.
1.	Pittsburgh Steelers	330-215-1	.605
2.	Denver Broncos	327-218-1	.600
3.	Dallas Cowboys	318-228-0	.582
4.	Miami Dolphins	315-230-1	.578
5.	San Francisco 49ers	307-238-1	.563

CHARTING THE BRONCOS' 10 DIVISION TITLES

Year	Record	AFC Playoff Record	Level Reached
1977*	12-2	2-0	Super Bowl XII
1978	10-6	0-1	AFC Divisional Playoff
1984	13-3	0-1	AFC Divisional Playoff
1986	11-5	2-0	Super Bowl XXI
1987*	10-4-1	2-0	Super Bowl XXII
1989*	11-5	2-0	Super Bowl XXIV
1991	12-4	1-1	AFC Championship
1996*	13-3	0-1	AFC Divisional Playoff
1998*	14-2	2-0	World Champions
2005	13-3	1-1	AFC Championship

^{*}denotes seasons in which Broncos secured homefield advantage throughout AFC Playoffs.



More than 650,000 people descended on downtown Denver on Jan. 27, 1998, to salute the World Champion Broncos two days after their victory over Green Bay in Super Bowl XXXII in San Diego. A parade through the streets of the city culminated in a rally at Civic Center Park, where Colorado Governor Roy Romer and Denver Mayor Wellington Webb officially welcomed the Super Bowl champions home. A similar gathering was held a year later on Feb. 1, 1999, when the Broncos returned home from Miami after defeating Atlanta in Super Bowl XXXIII. Governor-elect Bill Owens and Mayor Webb joined the festivities to salute the back-to-back World Champs.

DENVER TIES FOR THIRD IN NFL IN SUPER BOWL APPEARANCES — The Broncos made their sixth Super Bowl appearance against Atlanta on Jan. 31, 1999, and that total ties for third in NFL history behind Dallas (8) and Pittsburgh (7). Winners of back-to-back Super Bowls (XXXII and XXXIII), the Broncos are one of just seven franchises to "repeat" as World Champions.

MOST SUPER BOWL APPEARANCES. NFL HISTORY

	Franchise	Appearances	Games (wins asterisked)	Record
1.	Dallas Cowboys	8	V, VI*, X, XII*, XIII, XXVII*, XXVIII*, XXX*	5-3
2.	Pittsburgh Steelers	7	IX*, X*, XIII*, XIV*, XXX, XL*, XLIII*	6-1
3.	Denver Broncos	6	XII, XXI, XXII, XXIV, XXXII*, XXXIII*	2-4
	New England Patriots	6	XX, XXXI, XXXVI*, XXXVIII*, XXXIX*, XLII	3-3
5.	Miami Dolphins	5	VI, VII*, VIII*, XVII, XIX	2-3
	Oakland/L.A. Raiders	5	II, XI*, XV*, XVIII*, XXXVII	3-2
	San Francisco 49ers	5	XVI*, XIX*, XXIII*, XXIV*, XXIX*	5-0
	Washington Redskins	5	VII, XVII*, XVIII, XXII*, XXVI*	3-2

COMING BACK STRONGER — The 1997-98 Broncos are one of only five teams to have posted a better record during the season following a Super Bowl victory.

SUPER BOWL CHAMPIONS TO POST BETTER RECORDS THE FOLLOWING SEASON

Team	Year	Record	Next Year's Rec.	Postseason Finish
New York Giants	2007	10-6	12-4	Lost NFC Divisional Game
Indianapolis Colts	2006	12-4	13-3	Lost AFC Divisional Game
Denver Broncos	1997	12-4	14-2	Won Super Bowl XXXIII
San Francisco 49ers	1988	10-6	14-2	Won Super Bowl XXIV
Pittsburgh Steelers	1974	10-3-1	12-2	Won Super Bowl X

BRONCOS THE MOST VICTORIOUS FOR ANY THREE-YEAR PERIOD — Denver's 34-19 victory over Atlanta in Super Bowl XXXIII gave it the most wins in a three-year period (46) and the second-most wins in a two-year period (33) in NFL history (regular season and playoffs).

NFL Record for Most Wins in a Three-Year Span

- 1. Denver Broncos, 46 wins (1996-98)
- 2. New England Patriots, 45 wins (2003-05) San Francisco 49ers, 45 wins (1988-90)
- 4. Dallas Cowboys, 44 wins (1992-94) Miami Dolphins, 44 wins (1971-73)

NFL Record for Most Wins in a Two-Year Span

- 1. New England Patriots, 34 wins (2003-04)
- 2. Denver Broncos, 33 wins (1997-98)
- 3. New England Patriots, 32 wins ('06-07, '07-08) San Francisco 49ers, 32 wins (1989-90) Miami Dolphins, 32 wins (1972-73)

DENVER BRONCOS' WINNING TRADITION

Historical Start — The Broncos began the 1998 season by winning their first 13 games, a feat accomplished only six other times in NFL history.

TEAMS TO START 13-0 OR BETTER IN NFL HISTORY

Team	Year	Record	Reg. Season Finish	Postseason
New England	2007	16-0	16-0	Lost Super Bowl XLII
Indianapolis	2009	14-0	14-2	Lost Super Bowl XLIV
Miami	1972	14-0	14-0	Won Super Bowl VII
New Orleans	2009	13-0	13-3	Won Super Bowl XLIV
Indianapolis	2005	13-0	14-2	Lost AFC Divisional Playoff Game
Denver	1998	13-0	14-2	Won Super Bowl XXXIII
Chicago Bears	1934	13-0	13-0	Lost NFL Championship Game

18-Game Winning Streak — The Broncos won 18 consecutive games, including postseason, during their two-Super Bowl run from 1997-98. Denver's 18-game overall winning streak ties for the second longest in NFL history.

LONGEST WIN STREAKS IN NFL HISTORY (REGULAR SEASON AND POSTSEASON COMBINED)

Team	Wins	Date Began-Ended	Accomplishments
1. New England	21	10/5/03-10/31/04	Won Super Bowls XXXVIII and XXXIX
2. Denver	18	12/21/97-12/13/98	Won Super Bowls XXXII and XXXIII
New England	18	9/9/07-2/3/08	First-ever 16-0 regular season
San Francisco	18	11/27/89-11/18/90	Won Super Bowl XXIV
Miami	18	9/17/72-9/23/73	Won Super Bowl VII
Chicago Bears	18	11/9/41-12/13/42	Won 1941 NFL Championship
Chicago Bears	18	11/26/33-12/9/34	Won 1933 NFL Championship

Homefield Advantage — The Broncos' 213-76-0 (.737) overall record at home since 1975 is the best in the NFL. Denver owns an NFL-best 201-73-0 (.734) home record in the regular season since 1975 and is 12-3 (.800) in the postseason at home during this time.

TOP FIVE HOME RECORDS. NFL. 1975-2009

	Team	Regular Season	Postseason	Total	Pct.
1.	Denver	201-73-0 (.734)	12-3 (.800)	213-76-0	.737
2.	Pittsburgh	194-77-1 (.714)	16-7 (.696)	210-84-1	.714
3.	Dallas	182-91-0 (.667)	15-5 (.750)	197-96-0	.672
4.	Minnesota	184-89-1 (.673)	7-5 (.583)	192-94-1	.671
5.	Miami	180-91-1 (.664)	11-7 (.611)	191-98-1	.660

24 In A Row At Home — The Broncos won 24 consecutive home games in the regular season from 1996-98, marking the third-longest such winning streak in NFL history.

LONGEST REGULAR-SEASON HOME WIN STREAKS IN NFL HISTORY

_	Team	Years	Wins	Accomplishments
1.	Miami	1971-74	27	Played in three consecutive Super Bowls, winning two (VII and VIII)
2.	Green Bay	1995-98	25	Played in back-to-back Super Bowls, winning one (XXXI)
3.	Denver	1996-98	24	Won two Suner Bowls (XXXII and XXXIII)

Perfect In Denver — The Broncos' undefeated home finish in 1998 was the club's third in a row. making the Broncos only the fourth franchise in NFL history to complete three consecutive regular seasons at home without losing a game.

MOST CONSECUTIVE UNDEFEATED HOME SLATES IN NFL HISTORY

	Team	No.	Years	Records	Accomplishments
1.	Green Bay	4	1929-32	5-0, 6-0, 8-0, 5-0-1	Won NFL title from 1929-31
2.	Denver	3	1996-98	8-0, 8-0, 8-0	Won Super Bowls XXXII and XXXIII
	Miami	3	1972-74	7-0, 7-0, 7-0	Won Super Bowls VII and VIII
	Chicago Bears	3	1942-44	6-0, 5-0, 4-0-1	Won 1941 NFL Championship

PAT BOWLEN ERA (1984-2009)

NFL TEAM COMPARISON

lew England	18
ittsburgh	18
/liami	
an Francisco	17
enver	16

NUMBER OF REG. SEASON WINS

San Francisco	253
Denver	251
Pittsburgh	240
New England	233
New York Giants	232

DIVISION TITLES

San Francisco	12
Pittsburgh	11
New England	
Chicago	9
Dallas	9
Denver	8

PLAYOFF APPEARANCES

San Francisco	.16
Minnesota	.14
Philadelphia	.14
Pittsburgh	.14
Denver	
Dallas	.13
New England	.13
N.Y. Giants	.13
Tennessee/Houston	.13

PLAYOFF GAMES

San Francisco	31
New England	30
Pittsburgh	
Denver	
Philadelphia	26

CONFERENCE CHAMPIONSHIP GAMES

Pittsburgh	8
San Francisco	8
Denver	7
New England	7
ů	

SUPER BOWL APPEARANCES

New England	Э
Denver	õ
Buffalo, N.Y. Giants, San Francisco	4

WORLD CHAMPIONSHIPS

San Francisco	4
Dallas, New England, N.Y. Giants	3
Denver, Pittsburgh, Washington	2

AFC WEST TEAM COMPARISON

NUMBER OF WINNING SEASONS

Denver	.16
Kansas City	.14
Oakland/L.A. Raiders	9
San Diego	8

NUMBER OF REG. SEASON WINS

2
8
95

DIVISION TITLES

Jenver	8
San Diego	7
Dakland/L.A. Raiders	5
Canege City	1

PLAYOFF APPEARANCES

Denver	13
Kansas City	10
Oakland/L.A. Raiders	8
San Diego	8

PLAYOFF GAMES

Denver	26
Oakland/L.A. Raiders	
San Diego	14
Kansas City	1.9

AFC CHAMPIONSHIP GAME **APPEARANCES**

Denver	7
Oakland/L.A. Raiders	3
San Diego	2
Kaneae City	1

SUPER BOWL APPEARANCES

Denver	į
Oakland/L.A. Raiders	
San Diego	
Kansas City	.(

WORLD CHAMPIONSHIPS

Denver	.2
Kansas City	.(
Oakland/L.A. Raiders	
San Diego	(

PAT BOWLEN ERA (1984-2009)

AFC's Best Under Bowlen — The Broncos have posted the most wins (251) in the AFC and the second-most victories in the entire NFL since 1984 under the ownership of Pat Bowlen.

MOST REGULAR-SEASON WINS IN THE NFL, 1984-2009

	TEAM	W	L	T	PCT.
1.	San Francisco 49ers	253	161	1	.611
2.	Denver Broncos	251	163	1	.606
3.	Pittsburgh Steelers	240	174	1	.580
4.	New England Patriots	233	182	0	.561
5.	New York Giants	232	182	1	.560
6.	Miami Dolphins	230	185	0	.554
7.	Philadelphia Eagles	229	182	4	.557
8.	Green Bay Packers	227	187	1	.548
	Minnesota Vikings	227	188	0	.574
10.	Chicago Bears	222	193	0	.535
11.	Dallas Cowboys	220	195	0	.530
	Tennessee Titans	220	195	0	.530
13.	Indianapolis Colts	219	196	0	.528
14.	Kansas City Chiefs	212	201	2	.513
15.	Washington Redskins	210	204	1	.507
16.	Seattle Seahawks	207	208	0	.499
17.	Buffalo Bills	205	210	0	.494
18.	New Orleans Saints	204	211	0	.492
19.	San Diego Chargers	198	217	0	.477
20.	Oakland Raiders	195	220	0	.470
21.	New York Jets	191	223	1	461
22.		187	228	0	.451
23.	Atlanta Falcons	173	240	2	.419
24.	Tampa Bay Buccaneers	170	245	0	.410
25.	Cincinnati Bengals	169	245	1	.408
26.	Arizona Cardinals	157	257	1	.380
27.	Cleveland Browns#	152	214	1	.416
	Detroit Lions	152	262	1	.367
29.	Jacksonville Jaguars*	125	115	0	.521
30.		117	123	0	.488
31.	Baltimore Ravens^	116	107	1	.520
32.	Houston Texans%	49	79	0	.383

^{* -} Began play in 1995; ^ - Began play in 1996; # - Includes 1984-95; '99-2008; % - Began play in 2002

National Television Exposure — The Broncos have appeared in 255 nationally televised games during Pat Bowlen's 26 seasons of ownership (1984-2009).

BRONCOS NATIONALLY TELEVISED GAMES, 1984-2009

ТҮРЕ	NO.
National Doubleheader Games	103
Monday Night Games	48
Sunday Night Games	32
Postseason Games	26
Preseason Games	25
Saturday/Other Prime-Time Games	17
Thanksgiving Day Games	4

TOTAL 255 Nationally Televised Games

Born: Jan. 23, 1983, in Nashville, N.C.

HIGH SCHOOL: Northern Nash High School, Rocky Mount, N.C.

Acquired: Free Agent, 2010

NFL YEAR: 5th . YEAR WITH BRONCOS: 1st

NFL GAMES PLAYED/STARTED: 58/8 • POSTSEASON: 4/0

RUNNING BACK

ARRINGTON AT A GLANCE:

- A fifth-year running back who spent his first four NFL seasons with Arizona, where he totaled 4,041 career all-purpose yards (654 rushing, 693 receiving, 2,694 kickoff return).
- Initially joined the Broncos as an unrestricted free agent in 2009 but spent the regular season out of the NFL recovering from a knee injury.
- Saw time in 11 regular-season games (3 starts) and all four postseason contests for the Cardinals in 2008, helping the club win the NFC West and advance to Super Bowl XLIII.
- Was one of four players in the NFL to score a touchdown on a rush, reception and a kickoff return in 2008, joining Cleveland wide receiver Joshua Cribbs, San Diego running back Darren Sproles and New York Jets running back Leon Washington with that distinction.
- Averaged career highs in yards per rush (6.0, 31-187, 1 TD) and yards per kickoff return (25.6, 36-923, 1 TD) while tying a personal best with 29 catches (255 yds., 1 TD) for Arizona in 2008.
- Appeared in all 16 games for the Cardinals in 2006 and '07 after starting a career-high five games for the club as a rookie in 2005.
- Played two seasons at the University of California, where he was a consensus All-American and led the nation in rushing yards (2.018) as a senior, after beginning his collegiate career at the College of the Canyons in Valencia, Calif.
- Joined the Broncos as a free agent on March 5, 2010.
- Selected by Arizona in the second round (44th overall) of the 2005 NFL Draft.

CAREER TRANSACTIONS: Signed by Arizona as a draft choice 8/1/05; Signed by Denver as an unrestricted free agent 3/5/09; Waived/injured (knee) by Denver 5/28/09; Signed by Denver 3/5/10.



2009: Arrington, who signed with Denver as an unrestricted free agent on March 5, participated in Denver's offseason program but was waived/injured (knee) on May 28 and was out of football for the regular season.

2008: Arrington played 11 regular-season games (3 starts) as well as all four postseason games for the Cardinals, helping them win the NFC West and advance to Super Bowl XLIII... Averaged a career-high 6.0 yards per carry (31-187) and a personal-best 25.6 yards per kickoff return (36-923) while tying a career-high with 29 receptions (255 vds., 1 TD) in the regular season... Was one of four players in the NFL (Cleveland's Joshua Cribbs, San Diego's Darren Sproles and the N.Y. Jets' Leon Washington) to score a touchdown on a rush. reception and kickoff return... Totaled 207 yards on 10 kickoff returns, 58 yards on seven catches (8.3 avg.) and five yards on six carries in the playoffs... Scored his first touchdown of the year on a 93-yard kickoff return vs. Dal. (10/12).

2007: Arrington played 16 games (0 starts) for the second consecutive season and led all Cardinals running backs in receptions (29-241, 8.3 avg., 1 TD)... Added 11 kickoff returns for 251 yards (22.8 avg.) and 26 carries for 78 yards (3.0 avg.)... Posted his first career touchdown reception vs. Atl. (12/23).

2006: Arrington played 16 games (0 starts) for the Cardinals and emerged as the club's primary kickoff returner, totaling 67 returns for 1.520 yards (22.7 avg.) with a 99-yard touchdown... Became the first Arizona returner since 2003 to return a kickoff for a touchdown when he returned the opening kickoff 99 yards at Min. (11/26)... Finished the year with 14 carries for 19 yards (1.4 avg.) along with eight receptions for 58 yards (7.3 avg.).

2005: Selected by Arizona in the second round (44th overall) of the 2005 NFL Draft, Arrington appeared in 15 games (5 starts) for the Cardinals and had 112 carries for 370 yards (3.3 avg.) with two touchdowns while adding Ž5 catches for 139 yards (5.6 avg.)... Rushed eight times for five yards in his pro debut at NYG (9/11)... Recorded his first career touchdown at Det. (11/13).

COLLEGE: Arrington played two seasons at the University of California after playing junior college football at the College of the Canyons (Valencia, Calif.)... Named a consensus All-American and a first-team All-Pacific-10 Conference choice as a senior at Cal after leading the nation with 2,018 yards on 289 carries (7.0 avg.) with a school-record 15 touchdowns... Finished his two-year career at Cal with 2.649 vards on 396 carries (6.7 avg.) with 20 touchdowns to go along with 42 receptions for 299 yards (7.1 avg.) with three scores... Had 231 carries for 1.318 yards (5.7 avg.) with 29 touchdowns during his two-year career at the College of the Canyons.



PERSONAL: Arrington was a tailback at Northern Nash High School in Rocky Mount, N.C., after playing cornerback for his first two prep seasons... Earned all-state honors in track as a senior, participating in the 4x100 and 4x400-meter relays... Majored in social welfare at California... Johnathan Jerone Arrington was born on Jan. 23. 1983. in Nashville, N.C.

	,	- ,																
		AF	R	ING	ron	ı's ı	RE	GU	LAF	R SI	EAS	103	N RE	ECO	RD			
					RUSH	ING				R	ECEIVI	NG			KICKO	FF RET	URNS	3
Year	Club	G	S	No.	Yds.	Avg.	LG	TD	No.	Yds.	Avg.	LG	TD	No.	Yds.	Avg.	LG	TD
2005	Arizona	15	5	112	370	3.3	32	2	25	139	5.6	15	0	0	0	0.0	_	0
2006	Arizona	16	0	14	19	1.4	9	0	8	58	7.3	19	0	67	1.520	22.7	99t	- 1
2007	Arizona	16	0	26	78	3.0	12	0	29	241	8.3	32	1	11	251	22.8	56	0
2008	Arizona	11	3	31	187	6.0	30	1	29	255	8.8	35	1	36	923	25.6	93t	1
2009								OUT (F F00	TBALL								
CARE	ER TOTALS	58	8	183	654	3.6	32	3	91	693	7.6	35	2	114	2,694	23.6	99t	2
				SCO	ORING													
Year	Club	T	D	TDr	TDp T	Drt 2	2pt	Pts.										
2005	Arizona		2	2	Ö	0	0	12										
2006	Arizona		1	0	0	1	0	6										
2007	Arizona		1	0	1	0	0	6										
2008	Arizona		3	1	1	1	0	18										
2009				OUT	OF FO	OTBAI	LL											
CARE	ER TOTALS		7	3	2	2	0	42										

ADDITIONAL STATISTICS: Passing — Threw an incomplete pass at Carolina (10/26/08). Special teams tackles — 2006 (3),

2007 (1), TOTAL (4)	, IVIIS	cen	aneous ta	ickies	— 20U	15 (1)	1, 200	7 (2),	UIAL	(3). Fu	mbies	: — 20	U5 (1FF	1), 101	AL (1FF	1).	
	ARRINGTON'S POSTSEASON RECORD																
				RUSH	IING		R	ECEIVI	NG			KICKO	FF RET	URNS	3		
Year Club	G	S	No.	Yds	Avg.	LG	TD	No.	Yds.	Avg.	LG	TD	No.	Yds.	Avg.	LG	TD
2008 Arizona	4	0	6	5	0.8	9	0	7	58	8.3	22	0	10	207	20.7	26	0
CAREER TOTALS	4	0	6		0.8	9	0	7	58	8.3	22	0	10	207	20.7	26	0
			SCC	RING													
Year Club	T	D	TDr	ΓDp ↑	Drt :	2pt	Pts.										
2008 Arizona		0	0	0	0	0	0										
CAREER TOTALS		0	0	0	0	0	0										

(Postseason in parentheses)

Rushes — 18 at San Francisco, 12/4/05 (2, twice, last vs. Philadelphia, 1/18/09). Rushing yards — 61 at St. Louis, 11/2/08 (11 at Carolina, 1/10/09). Longest rush — 32 vs. Tennessee, 10/23/05 (9 at Carolina, 1/10/09). Rushing touchdowns — 1, three times, last at Seattle, 11/16/08 (none). Receptions — 7 vs. Minnesota, 12/14/08 (3 at Carolina, 1/10/09). Receiving yards — 58 at St. Louis, 11/2/08 (35 vs. Pittsburgh, 2/1/09). Longest reception —35 at St. Louis, 11/2/08 (22 vs. Pittsburgh, 2/1/09). Receiving touchdowns — 1, twice, last at Seattle, 11/16/08 (none). Kick returns — 8, three times, last at Philadelphia, 11/27/08 (4 vs. Pittsburgh, 2/1/09). Kick return yards — 232 vs. N.Y. Giants, 11/23/08 (82 vs. Pittsburgh, 2/1/09). Longest kick return — 99t at Minnesota, 11/26/06 (26 vs. Philadelphia, 1/18/09). **Kick return touchdowns** — 1, twice, last vs. Dallas, 10/12/08 (none).

J.J. ARRINGTON'S CAREER GAME-BY-GAME

(Victories asterisked)

								,								
2005 ARIZONA (5	-11)		RUS	HIN	IG			REC	EIV	ING		KI	CK	RET	URI	NS
Date Opponent	P/S	No.	Yds.	Avg.	LG	TD	No.	Yds.	Avg.	LG	TD	No. \	rds.	Avg.	LG	TD
Sep 11 at N.Y. Giants	S	8	5	0.6	12	0	4	22	5.5	9	0	0	0	0.0	_	0
Sep 18 vs. St. Louis						11	VACTIVE	Ē								
Sep 25 at Seattle	S	5	9	1.8	6	0	1	4	4.0	4	0	0	0	0.0	_	0
Oct 2 vs. San Francisc	o* P	7	13	1.9	13	0	0	0	0.0	_	0	0	0	0.0	_	0
Oct 9 vs. Carolina	Р	4	14	3.5	7	0	1	12	12.0	12	0	0	0	0.0	_	0
Oct 23 vs. Tennessee*	Р	5	30	6.0	32	0	2	7	3.5	4	0	0	0	0.0	_	0
Oct 30 at Dallas	Р	4	5	1.3	3	0	1	8	8.0	8	0	0	0	0.0	_	0
Nov 6 vs. Seattle	Р	5	40	8.0	15	0	4	22	5.5	9	0	0	0	0.0	_	0
Nov 13 at Detroit	Р	8	24	3.0	8	1	1	4	4.0	4	0	0	0	0.0	_	0
Nov 20 at St. Louis*	Р	11	45	4.1	10	1	2	23	11.5	15	0	0	0	0.0	_	0
Nov 27 vs. Jacksonville	Р	6	39	6.5	26	0	1	4	4.0	4	0	0	0	0.0	_	0
Dec 4 at San Francisco	* P	18	59	3.3	16	0	3	16	5.3	8	0	0	0	0.0	_	0
Dec 11 vs. Washington	S	9	26	2.9	7	0	1	6	6.0	6	0	0	0	0.0	_	0
Dec 18 at Houston	S	7	11	1.6	4	0	2	4	2.0	5	0	0	0	0.0	_	0
Dec 24 vs. Philadelphia*	S	10	23	2.3	7	0	0	0	0.0	_	0	0	0	0.0	_	0
Jan 1 at Indianapolis	Р	5	27	5.4	10	0	2	7	3.5	5	0	0	0	0.0	_	0
Regular Season Totals	15/5	112	370	3.3	32	2	25	139	5.6	15	0	0	0	0.0	_	0

Yds. Avg. 11 5.5

0 0.0 _

-2 -2.0

11 5.5

> 0 0.0

0 0.0

0 0.0

-3

-2 -2.0 -2

3 3.0

0.0

0.0

0.3

-1.5

2

0 0 0.0

0 0 0.0 LG

9

-2

6

0

2

-1

3

0

0

0

0

0

0

n

Date

Opponent

Sep 17 at Seattle

Oct 1 at Atlanta

Sep 24 vs. St. Louis

Oct 16 vs. Chicago

Oct 29 at Green Bay

Oct 22 at Oakland

Nov 12 vs. Dallas

Nov 19 vs. Detroit'

Nov 26 at Minnesota

Dec 3 at St. Louis*

Dec 10 vs. Seattle*

Dec 17 vs. Denver

Dec 31 at San Diego

Dec 24 at San Francisco*

Oct 8 vs. Kansas City

Sep 10 vs. San Francisco

Λ

0

0

0

0

0

0

0

0

Õ

0

0

_

12 0

9

4

1

4

11.0

1.0

4.0

19 19.0 19

0.0

Yds. Avg. LG

> 0 0.0

0 0.0

n 0.0

22

8 4.0

n 0.0

4 4.0

0 0.0

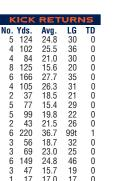
0 0.0

4

Λ 0 ດັດ

0 0 0.0 _ 0

0 0 0.0



17 N

Doo or at oan blogo		0	0	0.0		0	•	0	0.0		0			17.0		0
Regular Season Totals	16/0	14	19	1.4	9	0	8	58	7.3	19	0	67 1	,520	22.7	99t	1

2007 ARIZONA (8-8	3)		RUS	HIN	G			REC	EIV	ING		K	ICK	RET	URN	IS
Date Opponent	P/S	No.	Yds.	Avg.	LG	TD	No.	Yds.	Avg.	LG	TD	No.	Yds.	Avg.	LG	TD
Sep 10 at San Francisco	Р	4	6	1.5	6	0	0	0	0.0	_	0	2	34	17.0	17	0
Sep 16 vs. Seattle*	Р	- 1	8	8.0	8	0	4	24	6.0	12	0	0	0	0.0	_	0
Sep 23 at Baltimore	Р	2	3	1.5	2	0	1	2	2.0	2	0	3	63	21.0	24	0
Sep 30 vs. Pittsburgh*	Р	0	0	0.0	_	0	0	0	0.0	_	0	0	0	0.0	_	0
Oct 7 at St. Louis*	Р	1	4	4.0	4	0	1	32	32.0	32	0	4	78	19.5	26	0
Oct 14 vs. Carolina	Р	0	0	0.0	_	0	0	0	0.0	_	0	2	76	38.0	56	0
Oct 21 at Washington	Р	1	2	2.0	2	0	4	47	11.8	29	0	0	0	0.0	_	0
Nov 4 at Tampa Bay	Р	2	7	3.5	5	0	1	11	11.0	11	0	0	0	0.0	_	0
Nov 11 vs. Detroit*	Р	3	15	5.0	8	0	2	32	16.0	16	0	0	0	0.0	_	0
Nov 18 at Cincinnati*	Р	0	0	0.0	_	0	1	3	3.0	3	0	0	0	0.0	_	0
Nov 25 vs. San Francisco	Р	2	4	2.0	2	0	5	26	5.2	9	0	0	0	0.0	_	0
Dec 2 vs. Cleveland*	Р	2	19	9.5	12	0	2	15	7.5	8	0	0	0	0.0	_	0
Dec 9 at Seattle	Р	0	0	0.0	_	0	2	22	11.0	15	0	0	0	0.0	_	0
Dec 16 at New Orleans	Р	3	8	2.7	4	0	1	13	13.0	13	0	0	0	0.0	_	0
Dec 23 vs. Atlanta*	Р	1	0	0.0	0	0	4	11	2.8	5	1	0	0	0.0	_	0
Dec 30 vs. St. Louis*	Р	4	2	0.5	3	0	1	3	3.0	3	0	0	0	0.0	_	0
Regular Season Totals	16/0	26	78	3.0	12	0	29	241	8.3	32	1	- 11	251	22.8	56	0

2008 ARIZONA (9-7)		RUS	HIN	G			REC	EIV	NG		K	ICK	RET	URI	15
Date Opponent	P/S	No.	Yds.	Avg.	LG	TD	No.	Yds.	Avg.	LG	TD	No.	Yds.	Avg.	LG	TD
Games 1-4						II.	IACTIVE									
Oct 5 vs. Buffalo*	Р	4	19	4.8	14	0	3	25	8.3	13	0	3	68	22.7	25	0
Oct 12 vs. Dallas*	Р	1	2	2.0	2	0	1	10	10.0	10	0	1	93	93.0	93t	1
Oct 26 at Carolina	Р	0	0	0.0	_	0	1	7	7.0	7	0	4	87	21.8	25	0
Nov 2 at St. Louis*	Р	7	61	8.7	30	0	4	58	14.5	35	0	1	20	20.0	20	0
Nov 10 vs. San Francisco*	Р	1	1	1.0	1	0	0	0	0.0	_	0	0	0	0.0	_	0
Nov 16 at Seattle*	Р	8	40	5.0	13	1	3	21	7.0	8	1	0	0	0.0	_	0
Nov 23 vs. N.Y. Giants	Р	0	0	0.0	_	0	5	38	7.6	11	0	8	232	29.0	55	0
Nov 27 at Philadelphia	Р	2	10	5.0	9	0	0	0	0.0	_	0	8	174	21.8	29	0
Dec 7 vs. St. Louis*	S	5	22	4.4	16	0	3	30	10.0	15	0	3	73	24.3	26	0
Dec 14 vs. Minnesota	S	2	23	11.5	16	0	7	48	6.9	22	0	6	126	21.0	29	0
Dec 21 at New England						II.	IACTIVE									
Dec 28 vs. Seattle*	S	1	9	9.0	9	0	2	18	9.0	12	0	2	50	25.0	26	0
Regular Season Totals	11/3	31	187	6.0	30	1	29	255	8.8	35	1	36	923	25.6	93t	1
Jan 3 vs. Atlanta*§	Р	1	-2	-2.0	-2	0	1	-3	-3.0	-3	0	3	51	17.0	22	0
Jan 10 at Carolina*†	Р	2	11	5.5	9	0	3	10	3.3	9	0	1	23	23.0	23	0
Jan 18 vs. Philadelphia*#	Р	2	-4	-2.0	- 1	0	1	16	16.0	16	0	2	51	25.5	26	0
Feb 1 vs. Pittsburgh\$	Р	1	0	0.0	0	0	2	35	17.5	22	0	4	82	20.5	23	0
Postseason Totals	4/0	6	5	0.8	9	0	7	58	8.3	22	0	10	207	20.7	26	0
§NFC Wild Card Game; †NI	FC Div	isional	Playo	ff Gan	ne; #	NFC C	hampio	nship	Game;	\$Su	oer Bov	vI XLII				

DID YOU KNOW?

Running back Terrell Davis finished his NFL career (1995-2002) with the Broncos averaging 97.5 rushing yards per game in the regular season, marking the third-highest such total in NFL history among players who have appeared in at least 75 games. Only Pro Football Hall of Fame members Jim Brown (104.3 ypg.) and Barry Sanders (99.8 ypg.) averaged more rushing yards per game than Davis.



ATKINS AT A GLANCE:

- A fourth-vear linebacker who spent his first three NFL seasons with San Francisco (2009) and Seattle (2007-08).
- Appeared in 21 games with Seattle during his first two professional seasons, totaling 28 tackles (19 solo), two sacks (7 yds.) and two fumble recoveries.
- Had a brief stint on the 49ers' active roster late in the 2009 season but was inactive.
- Posted career highs in tackles (18) and sacks (2) in nine games with the Seahawks in 2008.
- Saw time at defensive end and defensive tackle at the University of Miami, where he totaled 175 tackles (84 solo), 18 sacks and nine pass breakups in 49 career games (45 starts).
- Joined the Broncos as a future-contract signee on Jan. 14, 2010.
- Selected by Seattle in the fourth round (120th overall) of the 2007 NFL Draft.

CAREER TRANSACTIONS: Signed by Seattle as a draft choice 7/26/07: Placed on injured reserve (ankle) by Seattle 1/1/08: Waived by Seattle 9/5/09: Signed by San Francisco 12/9/09: Waived by San Francisco 12/22/09: Signed by Denver to a future contract 1/14/10.



2009: Atkins saw time on the 49ers' active roster late in the year (inactive twice) after joining the club on Dec. 9... Waived by San Francisco on Dec. 22... Competed in Seattle's training camp but was waived by the Seahawks on Sept. 5.

2008: Atkins registered a career-high 18 tackles (15 solo), two sacks (7 yds.) and one fumble recovery for the Seahawks in nine games (0 starts)... Posted the first two sacks of his career as a part of a five-tackle

2007: Selected by Seattle in the fourth round (120th overall) of the 2007 NFL Draft. Atkins posted 10 tackles (4 solo), one pass breakup and one fumble recovery in 12 games (0 starts) for the Seahawks... Placed on injured reserve (ankle) by the Seahawks on Jan. 1 and did not see time for the club during its two playoff games.

COLLEGE: Atkins rotated between defensive end and defensive tackle at the University of Miami, totaling 175 tackles (84 solo), 18 sacks and nine pass breakups in 49 career games (45 starts)... Recovered three fumbles. including one for a touchdown, and forced five fumbles, during his career with the Hurricanes.

PERSONAL: Atkins attended Booker High School in Sarasota. Fla., where he was considered among the nation's top defensive end prospects... Chosen as a member of the Atlanta Journal-Constitution's Super Southern 100 squad and earned first-team Class 5A all-state recognition as a senior after totaling 78 tackles, 25 sacks, four forced fumbles and four fumble recoveries... Lettered in football, track and basketball... Father, Fredd Atkins, has served in public office in the city of Sarasota, including a stint as mayor... Majored in business management at the University of Miami... Baraka Atkins was born on Sept. 28, 1984, in Sarasota, Fla.

ATKINS' REGULAR SEASON RECORD														
Club	G	S	UT	Α	TT	S-Yds.	I-Yds.	PBU	FF	FR	TD-Int.	TD-FR	S	Pts.
Seattle	12	0	4	6	10	0-0	0-0	1	0	1	0	0	0	0
Seattle	9	0	15	3	18	2-7	0-0	0	0	1	0	0	0	0
San Francisc	0 0	0	0	0	0	0-0	0-0	0	0	0	0	0	0	0
R TOTALS	21	0	19	9	28	2-7	0-0	1	0	2	0	0	0	0
	Seattle Seattle San Francisc	Seattle 12 Seattle 9 San Francisco 0	Club G S Seattle 12 0 Seattle 9 0 San Francisco 0 0	Club G S UT Seattle 12 0 4 Seattle 9 0 15 San Francisco 0 0 0	Club G S UT A Seattle 12 0 4 6 Seattle 9 0 15 3 San Francisco 0 0 0 0	Club G S UT A TT Seattle 12 0 4 6 10 Seattle 9 0 15 3 18 San Francisco 0 0 0 0 0	Club G S UT A TT S-Yds. Seattle 12 0 4 6 10 0-0 Seattle 9 0 15 3 18 2-7 San Francisco 0 0 0 0 0 0-0	Club G S UT A TT S-Yds. I-Yds. Seattle 12 0 4 6 10 0-0 0-0 Seattle 9 0 15 3 18 2-7 0-0 San Francisco 0 0 0 0 0-0 0-0	Club G S UT A TT S-Yds. I-Yds. PBU Seattle 12 0 4 6 10 0-0 0-0 1 Seattle 9 0 15 3 18 2-7 0-0 0 San Francisco 0 0 0 0 0-0 0-0 0	Club G S UT A TT S-Yds. I-Yds. PBU FF Seattle 12 0 4 6 10 0-0 0-0 1 0 Seattle 9 0 15 3 18 2-7 0-0 0 0 0 San Francisco 0 0 0 0 0-0 0-0 0 0	Club G S UT A TT S-Yds. I-Yds. PBU FF FR Seattle 12 0 4 6 10 0-0 0-0 1 0 1 Seattle 9 0 15 3 18 2-7 0-0 0 0 0 1 San Francisco 0 0 0 0 0-0 0-0 0 0 0 0	Seattle 12 0 4 6 10 0-0 0-0 1 0 1 0 Seattle 9 0 15 3 18 2-7 0-0 0 0 1 0 San Francisco 0 0 0 0 0-0 0-0 0 0 0 0	Club G S UT A TT S-Yds. I-Yds. PBU FF FR TD-Int. TD-FR Seattle 12 0 4 6 10 0-0 0-0 1 0 1 0 0 Seattle 9 0 15 3 18 2-7 0-0 0 0 1 0 0 San Francisco 0 0 0 0 0-0 0-0 0 0 0 0 0	Club G S UT A TT S-Yds. I-Yds. PBU FF FR TD-Int. TD-FR S Seattle 12 0 4 6 10 0-0 0-0 1 0 1 0 0 0 Seattle 9 0 15 3 18 2-7 0-0 0 0 1 0 0 0 San Francisco 0 0 0 0 0-0 0-0 0 0 0 0 0 0

			ATK	INS	' PC	STSE	ASO	N RE		RD				
Year Club 2007 Seattle	G	S	UT	Α		S-Yds.			FF	FR	TD-Int.	TD-FR	S	Pts.
CAREER TOTALS	0	0	0	0		RESERVE/II 0-0	(0 0	0	0	0	0	0	0

ATKINS' SINGLE GAME HIGHS

(Postseason in parentheses)

Sacks — 2 vs. New England, 12/7/08 (none). Sack yards — 7 vs. New England, 12/7/08 (none). Interceptions — None (none). Interception return vards — None (none).

BRONCO

BARAKA ATKINS' CAREER GAME-BY-GAME

(Victories asterisked)											
2007 S	EATTLE (10-6)		TA	CKLE	S						
Date	Opponent	P/S	UT	Α	TT	S-Yds.	I-Yds.	PBU	FF	FR	
Sep 9	vs. Tampa Bay*			INA	CTIVE						
Sep 16	at Arizona	P	1	0	1	0-0	0-0	0	0	0	
Games 3	-4	P	0	0	0	0-0	0-0	0	0	0	
Oct 7	at Pittsburgh	Р	0	4	4	0-0	0-0	0	0	0	
Oct 14	vs. New Orleans	P	0	0	0	0-0	0-0	0	0	1	
Oct 21	vs. St. Louis*	P	1	1	2	0-0	0-0	0	0	0	
Nov 4	at Cleveland	P	0	0	0	0-0	0-0	0	0	0	
Games 9				INA	CTIVE						
Nov 25	at St. Louis*	P	0	0	0	0-0	0-0	0	0	0	
Dec 2	at Philadelphia*	Р	0	0	0	0-0	0-0	1	0	0	
Dec 9	vs. Arizona*			INA	CTIVE						
Dec 16	at Carolina	P	0	0	0	0-0	0-0	0	0	0	
Dec 23	vs. Baltimore*	Р	2	0	2	0-0	0-0	0	0	0	
Dec 30	at Atlanta	P	0	1	1	0-0	0-0	0	0	0	
Regular Season Totals 12/0 4 6 10 0-0 0-0 1 0 1											

2008 SEATTLE (4-12) TACKLES											
Date	Opponent	P/S	UT	Α	TT	S-Yds.	I-Yds.	PBU	FF	FR	
Games 1	-2			INA	CTIVE						
Sep 21	vs. St. Louis*				NOT PLA	ΑY					
Games 4	-7			INA	CTIVE						
Nov 2	vs. Philadelphia	Р	2	1	3	0-0	0-0	0	0	0	
Nov 9	at Miami	Р	3	0	3	0-0	0-0	0	0	0	
Nov 16	vs. Arizona	Р	0	0	0	0-0	0-0	0	0	0	
Nov 23	vs. Washington	P	2	0	2	0-0	0-0	0	0	1	
Nov 27	at Dallas	Р	0	2	2	0-0	0-0	0	0	0	
Dec 7	vs. New England	Р	5	0	5	2-7	0-0	0	0	0	
Dec 14	at St. Louis*	P	2	0	2	0-0	0-0	0	0	0	
Dec 21	vs. N.Y. Jets*	Р	0	0	0	0-0	0-0	0	0	0	
Dec 28	at Arizona	Р	1	0	1	0-0	0-0	0	0	0	
Regular	Season Totals	9/0	15	3	18	2-7	0-0	0	0	1	



AYERS AT A GLANCE:

- A second-year linebacker who totaled 18 tackles, two pass breakups and one fumble recovery in 15 games (1 start) as a rookie for Denver in 2009.
- Notched the longest scoring fumble return by a Broncos rookie in team history with his 54-yard touchdown on *Monday Night Football* vs. Pittsburgh (11/9/09).
- Posted multiple tackles six times for the Broncos as a rookie in 2009, including in five consecutive games early in the year.
- Led the University of Tennessee in tackles for a loss during each of his final two years at the school, totaling 27.5 tackles for negative yardage over that stretch.
- Earned second-team All-Southeastern Conference honors as a senior at Tennessee in 2008, starting all 12 games at defensive end and leading the conference with 15.5 tackles for a loss in addition to pacing Tennessee's defensive line with 49 tackles (34 solo).
- Shared the Andy Spiva Award as Tennessee's most improved defender in 2008 while helping the Volunteers tie for third in the country in total defense (263.5 ypg.) and rank 10th in the nation in scoring defense (16.8 ppg.).
- Selected by the Broncos in the first round (18th overall) of the 2009 NFL Draft.

CAREER TRANSACTIONS: Signed by Denver as a draft choice 8/3/09.



2009: Selected by the Broncos in the first round (18th overall) of the 2009 NFL Draft, Ayers totaled 18 tackles (13 solo), two pass breakups and one fumble recovery in 15 games (1 start) for Denver as a rookie... Posted the longest fumble return touchdown by a rookie in club annals with his 54-yard score on *Monday Night Football* vs. Pit. (11/9)... Registered multiple tackles in five consecutive games (Games 4-8) and six times for the season... Made his first career start at Phi. (12/27) and recovered a fumble on special teams in that contest.

COLLEGE: Ayers totaled 113 tackles (80 solo), nine sacks (61 yds.), one interception (8 yds.) and four pass breakups in 48 career games (14 starts) at the University of Tennessee... Registered a team-high 27.5 tackles for a loss during his final two seasons for the Volunteers... Started all 12 games at right defensive end as a senior, totaling 49 tackles (34 solo), three sacks (29 yds.), 15.5 tackles for a loss (63 yds.) and one interception (8 yds.) to earn second-team All-Southeastern Conference honors... Led the SEC in tackles for a loss (15.5) while pacing the Volunteers' defensive line in tackles (49) as a senior... Played all 14 games (0 starts) at right defensive end as a junior and posted 34 stops (25 solo) and two pass breakups while leading the team with four sacks (19 yds.) and 12 tackles for a loss (40 yds.)... Appeared in 13 games (2 starts) as a sophomore and had 25 stops (18 solo), one sack (7 yds.), three tackles for a loss (15 yds.) and one pass breakup... Played nine games (0 starts) as a redshirt freshman, posting five stops (3 solo) and one sack (6 yds.) for the Volunteers.

PERSONAL: Ayers was an all-state selection as a linebacker during his senior year at Marlboro County High School in Bennettsville, S.C.... Selected to play in the Shrine Bowl of the Carolinas as a senior... Rated the third-best linebacker prospect in the nation and the second-best overall prospect in South Carolina by *PrepStar...* Had 112 tackles and five interceptions while handling kickoff return duties as a senior... Posted 94 stops, eight seaks and three interceptions as a junior... Ran the 100 meters and was part of his high school's 4x100 meter relay team... Majored in African studies at Tennessee... Robert Earnest Ayers Jr. was born on Sept. 6, 1985, in Jersey City, N.J.

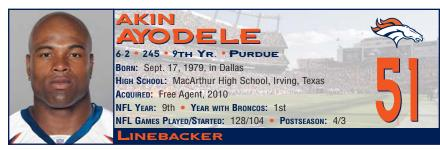
		AY	ERS	'R	EGU	LAR S	SEAS	ON	RE	COF	RD			
Year Club	G	S	UT	Α	TT	S-Yds.	I-Yds.	PBU	FF	FR	TD-Int.	TD-FR	S	Pts.
2009 Denver	15	1	13	5	18	0-0	0-0	2	0	1	0	1	0	6
CAREER TOTALS	15	- 1	13	5	18	0-0	0-0	2	0	- 1	0	- 1	0	6

ADDITIONAL STATISTICS: Special teams tackles — 2009 (1), TOTAL (1). Recovered a fumble and returned it 54 yards for a touchdown vs. Pit. (11/9/09). Recovered a fumble on special teams at Phi. (12/27/09).

ROBERT AYERS' CAREER GAME-BY-GAME

(Victories asterisked)

2009 DENVER (8-8) TACKLES											
Date	Opponent	P/S	UT	Α	TT	S-Yds.	I-Yds.	PBU	FF	FR	
Games 1	1-2	P	0	0	0	0-0	0-0	0	0	0	
Sep 27	at Oakland*	P	1	0	1	0-0	0-0	0	0	0	
Oct 4	vs. Dallas*	P	1	1	2	0-0	0-0	0	0	0	
Oct 11	vs. New England*	Р	2	0	2	0-0	0-0	0	0	0	
Oct 19	at San Diego*	Р	2	0	2	0-0	0-0	0	0	0	
Nov 1	at Baltimore	Р	2	0	2	0-0	0-0	0	0	0	
Nov 9	vs. Pittsburgh	Р	0	2	2	0-0	0-0	0	0	1	
Nov 15	at Washington	Р	0	1	1	0-0	0-0	1	0	0	
Nov 22	vs. San Diego			INA	CTIVE						
Nov 26	vs. N.Y. Giants*	Р	1	0	1	0-0	0-0	0	0	0	
Dec 6	at Kansas City*	Р	1	0	1	0-0	0-0	0	0	0	
Dec 13	at Indianapolis	Р	1	0	1	0-0	0-0	0	0	0	
Dec 20	vs. Oakland	Р	0	0	0	0-0	0-0	1	0	0	
Dec 27	at Philadelphia	S	2	0	2	0-0	0-0	0	0	0	
Jan 3	vs. Kansas City	Р	0	1	1	0-0	0-0	0	0	0	
Regular	Season Totals	15/1	13	5	18	0-0	0-0	2	0	1	



AYODELE AT A GLANCE:

- A ninth-year linebacker who has played all 128 possible regular-season games during his career with Miami (2008-09), Dallas (2006-07) and Jacksonville (2002-05) while starting at least 10 games during each of the last seven years.
- Joins Keith Brooking and London Fletcher as one of just three linebackers in the NFL to appear in all 16 regular-season games every year since 2002.



BRONCO

 Registered at least 70 tackles in a season six times for his career, including a personal-best 113 stops (85 solo) with the Jaguars in 2003.

- Enters the 2010 season having recorded at least one tackle in 71 consecutive games.
- Played all 16 games (15 starts) with Miami in 2009, posting 70 tackles along with one forced fumble and two fumble recoveries.
- Started for three seasons and was a first-team All-Big Ten Conference selection at Purdue University after transferring from Coffeyville Community College in Coffeyville, Kan.
- Joined the Broncos as a free agent on April 24, 2010.
- Selected by Jacksonville in the third round (89th overall) of the 2002 NFL Draft.

CAREER TRANSACTIONS: Signed by Jacksonville as a draft choice 7/11/02; Signed by Dallas as an unrestricted free agent 3/13/06; Traded to Miami 4/26/08; Released by Miami 3/5/10; Signed by Denver as a free agent 4/24/10.



2009: Ayodele appeared in all 16 games (15 starts) for the eighth consecutive season, ranking third on the Dolphins with 70 tackles (60 solo)... Forced one fumble and recovered two... Registered at least five tackles eight times during the year, including a season-best eight stops vs. Hou. (12/27)... Recovered two fumbles vs. T.B. (11/15).

2008: Ayodele played all 16 games (13 starts) for the seventh consecutive season, finishing with 74 tackles (58 solo) along with two interceptions (29 yds.), four pass breakups and one fumble recovery for the Dolphins... Ranked third on the team in tackles... Started in Miami's AFC Wild Card Game vs. Bal. (1/4), tying for a team-high with six tackles (5 solo) and registering one pass breakup in that contest.

2007: Ayodele appeared in all 16 games (14 starts) for Dallas, finishing fourth on the team with 55 tackles (35 solo)... Also broke up four passes... Started in the Cowboys' NFC Divisional Playoff Game vs. NYG (1/13), making six tackles (3 solo).

2006: Ayodele started all 16 games in his first season with Dallas and made 80 tackles (60 solo)... Registered one sack (14 yds.) along with two interceptions (2 yds.), four pass breakups and two fumble recoveries... Started in the Cowboys' NFC Wild Card Playoff Game at Sea. (1/6) and made eight tackles (7 solo).

2005: Ayodele played all 16 games (11 starts) for the fourth consecutive season, finishing with 72 tackles (56 solo) and 2.5 sacks (14 yds.) along with one pass breakup, one fumble recovery and a career-best four forced fumbles with Jacksonville... Finished third on the team in tackles, helping the Jaguars rank sixth in the NFL in vards per game allowed (290.9)... Made eight tackles in Jacksonville's AFC Wild Card Game at N.E. (1/7).

2004: Ayodele started all 16 games for the second consecutive season with Jacksonville, totaling 93 tackles (76 solo), two sacks (16 yds.), three pass breakups, one fumble recovery and two forced fumbles... Ranked second on the Jaguars in tackles... Blocked Kris Brown's 34-yard field goal attempt vs. Hou. (12/26).

2003: Ayodele started all 16 games for Jacksonville, collecting a career-high 113 tackles (85 solo), one sack (3 yds.), two interceptions (15 yds.), four pass breakups and three fumble recoveries... Helped Jacksonville rank sixth in the NFL in yards per game allowed (291.1) and second in the league in rushing yards per game allowed (87.9)... Scored his first career touchdown after recovering a Kyle Boller fumble and returning it 15 yards for the score at Bal. (11/2).

2002: Selected by Jacksonville in the third round (89th overall) of the 2002 NFL Draft, Ayodele appeared in all 16 games (3 starts) during his rookie season with the Jaguars, totaling 56 tackles (49 solo), three sacks (14 yds.), one interception (22 yds.), three pass breakups and two forced fumbles... Made four tackles in his first career start at K.C. (9/15).

COLLEGE: Ayodele was a three-year starter at defensive end at Purdue University after transferring from Coffeyville Community College in Coffeyville, Kan... Played 35 career games (all starts) for the Boilermakers, totaling 194 tackles, 29 sacks, 54 tackles for loss, five fumble recoveries and four forced fumbles... Posted 64 tackles, nine sacks and 20 tackles for loss as a senior to earn first-team All-Big Ten Conference honors... Received second-team all-conference recognition following his sophomore and junior seasons at Purdue.

PERSONAL: Ayodele attended MacArthur High School in Irving, Texas, where he played linebacker and tight end... Earned all-district honors as a senior... Active in the community and was named the Jaguars' 2003 Walter Payton Man of the Year Nominee and the 2003 Blue Cross/Blue Shield Community Champion of the Year... Presents a \$10,000 college scholarship to a high school student from his alma matter in memory of his best friend, Michael Tilmon, who was killed in a car accident during their senior year of high school... Worked gamedays at Texas Stadium as a high school student... Younger brother, Remi, is a fourth-year defensive tackle for the New Orleans Saints... First name. Akinola. is an African word that means 'a warrior who has gone through

Ayo	DELE SHOWS DURA	BILITY	
NFL LINEBACKERS 1	TO PLAY EVERY REGULAR-SEAS	ON GAME	SINCE 2002
Player Akin Ayodele Keith Brooking London Fletcher	Team Miami/Dallas/Jacksonville Dallas/Atlanta Washington/Buffalo/St. Louis	GP 128 128 128	GS 104 126 128

64

many wars and has never been defeated'... Attended the NFL Business Management and Entrepreneurial Program at the Harvard School of Business during the 2007 offseason... Involved in the management of the Jerseyville Classic Sports Restaurant in Plano, Texas... Graduated from Purdue with a double major in sports psychology and law & society with a minor in business... Full name is pronounced AY-kin AY-dell... Akinola Ayodele was born on Sept. 17, 1979, in Dallas.

			AYO	DEL	E'S	RE	GULAF	RSEA	4501	N R	EC	ORD			
Year	Club	G	S	UT	Α	TT	S-Yds.	I-Yds.	PBU	FF	FR	TD-Int.	TD-FR	S	Pts.
2002	Jacksonville	16	3	49	7	56	3-14	1-22	3	2	0	0	0	0	0
2003	Jacksonville	16	16	85	28	113	1-3	2-15	4	0	3	0	1	0	6
2004	Jacksonville	16	16	76	17	93	2-16	0-0	3	2	1	0	0	0	0
2005	Jacksonville	16	11	56	16	72	2.5-14	0-0	1	4	1	0	0	0	0
2006	Dallas	16	16	60	20	80	1-14	2-2	4	0	2	0	0	0	0
2007	Dallas	16	14	35	20	55	0-0	0-0	4	0	0	0	0	0	0
2008	Miami	16	13	58	16	74	0-0	2-29	4	0	1	0	0	0	0
2009	Miami	16	15	60	10	70	0-0	0-0	0	1	2	0	0	0	0
CARE	R TOTALS	128	104	479	134	613	9.5-61	7-68	23	9	10	0	1	0	6

ADDITIONAL STATISTICS: Special teams tackles — 2002 (13), 2003 (2), 2006 (7), 2007 (3), 2008 (1), 2009 (1), TOTAL (27) Blocked a field goal vs. Houston (12/26/04).

			A	ODE	ELE	'S P	OSTS	EAS	ON F	REC	OR	D			
Year	Club	G	S	UT	Α	TT	S-Yds.	I-Yds.	PBU	FF	FR	TD-Int.	TD-FR	S	Pts.
2005	Jacksonville	1	0	6	2	8	0-0	0-0	0	0	0	0	0	0	0
2006	Dallas	1	1	7	1	8	0-0	0-0	0	0	0	0	0	0	0
2007	Dallas	1	1	3	3	6	0-0	0-0	0	0	0	0	0	0	0
2008	Miami	1	1	5	1	6	0-0	0-0	1	0	0	0	0	0	0
CARE	R TOTALS	4	3	21	7	28	0-0	0-0	1	Ö	Ö	Ŏ	Ŏ	Ö	Ö

AYODELE'S SINGLE GAME HIGHS

(Postseason in parentheses)

Sacks — 2 vs. K.C., 10/17/04 (none). **Sack Yards** — 16 vs. K.C., 10/17/04 (none). **Interceptions** — 1, seven times, last at St. Louis 11/30/08 (none). **Interception Yards** — 22 vs. Cleveland 12/8/02 (none).

AKIN AYODELE'S CAREER GAME-BY-GAME

(Victories asterisked)

2002 J	ACKSONVILL	E (6-10)	T△	CKLE	S						
Date	Opponent	P/S	UT	Α	TT	S-Yds.	I-Yds.	PBU	FF	FR	
Sep 8	vs. Indianapolis	Р	0	0	0	0-0	0-0	0	0	0	
Sep 15	at Kansas Čity*	S	3	1	4	0-0	0-0	0	0	0	
Sep 29	vs. N.Y. Jets*	S	5	0	5	0-0	0-0	2	0	0	
Oct 6	vs. Philadelphia*	P	2	0	2	0-0	0-0	0	0	0	
Oct 13	at Tennessee	S	1	0	1	0-0	0-0	0	0	0	
Oct 20	at Baltimore	Р	1	1	2	0-0	0-0	0	0	0	
Oct 27	vs. Houston	Р	0	0	0	0-0	0-0	0	0	0	
Nov 3	at N.Y. Giants	Р	8	2	10	1-1	0-0	0	1	0	
Nov 10	vs. Washington*	Р	4	0	4	0-0	0-0	0	0	0	
Nov 17	at Houston*	Р	4	0	4	1-5	0-0	0	0	0	
Nov 24	at Dallas	Р	3	0	3	0-0	0-0	0	1	0	
Dec 1	vs. Pittsburgh	Р	5	0	5	0-0	0-0	0	0	0	
Dec 8	vs. Cleveland	Р	5	1	6	1-8	1-22	1	0	0	
Dec 15	at Cincinnati*	Р	0	1	1	0-0	0-0	0	0	0	
Dec 22	vs. Tennessee	Р	6	1	7	0-0	0-0	0	0	0	
Dec 29	at Indianapolis	Р	2	0	2	0-0	0-0	0	0	0	
Regular	Season Totals	16/3	49	7	56	3-14	1-22	3	2	0	

2003 J	ACKSONVILL	E (5-11)	T/	ACKL	ES						
Date	Opponent	P/S	UT	Α	TT	S-Yds.	I-Yds.	PBU	FF	FR	
Sep 7	at Carolina	S	8	2	10	1-3	1-13	1	0	0	
Sep 14	vs. Buffalo	S	1	1	2	0-0	0-0	0	0	0	
Sep 21	at Indianapolis	S	6	5	11	0-0	0-0	0	0	0	
Sep 28	at Houston	S	6	5	11	0-0	0-0	0	0	0	
Oct 5	vs. San Diego*	S	3	1	4	0-0	0-0	0	0	0	
Oct 12	vs. Miami	S	5	0	5	0-0	0-0	0	0	1	
Oct 26	vs. Tennessee	S	4	1	5	0-0	0-0	0	0	0	
Nov 2	at Baltimore	S	4	0	4	0-0	0-0	1	0	1	
Nov 9	vs. Indianapolis*	S	10	2	12	0-0	0-0	0	0	0	
Nov 16	at Tennessee	S	3	1	4	0-0	0-0	0	0	1	
Nov 23	at N.Y. Jets	S	4	3	7	0-0	0-0	0	0	0	
Nov 30	vs. Tampa Bay*	S	4	1	5	0-0	0-0	0	0	0	
Dec 7	vs. Houston*	S	5	1	6	0-0	0-0	0	0	0	
Dec 14	at New England	S	6	2	8	0-0	0-0	1	0	0	
Dec 21	vs. New Orleans*	S	8	3	11	0-0	0-0	0	0	0	
Dec 28	at Atlanta	S	8	0	8	0-0	1-2	1	0	0	
Regular	Season Totals	16/16	85	28	113	1-3	2-15	4	0	3	



2007 DALLAS (13-3) TACKLES												
Date	Opponent	P/S	UT	Α	TT	S-Yds.	I-Yds.	PBU	FF	FR		
Sep 9	vs. New York*	S	6	1	7	0-0	0-0	0	0	0		
Sep 16	at Miami*	S	1	0	1	0-0	0-0	0	0	0		
Sep 23	at Chicago*	S	4	1	5	0-0	0-0	0	0	0		
Sep 30	vs. St. Louis*	S	3	1	4	0-0	0-0	0	0	0		
Oct 8	at Buffalo*	S	0	4	4	0-0	0-0	1	0	0		
Oct 14	vs. New England	S	2	2	4	0-0	0-0	0	0	0		
Oct 21	vs. Minnesota*	S	3	0	3	0-0	0-0	0	0	0		
Nov 4	at Philadelphia*	S	2	2	4	0-0	0-0	0	0	0		
Nov 11	at New York*	S	1	0	1	0-0	0-0	1	0	0		
Nov 18	vs. Washington*	S	3	0	3	0-0	0-0	0	0	0		
Nov 22	vs. New York*	P	1	2	3	0-0	0-0	0	0	0		
Nov 29	vs. Green Bay*	Р	1	1	2	0-0	0-0	0	0	0		
Dec 9	at Detroit*	S	1	5	6	0-0	0-0	0	0	0		
Dec 16	vs. Philadelphia	S	2	0	2	0-0	0-0	0	0	0		
Dec 22	at Carolina*	S	5	0	5	0-0	0-0	1	0	0		
Dec 30	at Washington	S	0	1	1	0-0	0-0	1	0	0		
Regular	Season Totals	16/14	35	20	55	0-0	0-0	4	0	0		
Jan 13	vs. N.Y. Giants†	S	3	3	6	0-0	0-0	0	0	0		
	son Totals	1/1	3	3	6	0-0	0-0	0	0	0		

†NFC Divisional Playoff Game

	11AMI (11-5)			CKLE							
Date	Opponent	P/S	UT	Α	TT	S-Yds.	I-Yds.	PBU	FF	FR	
Sep 7	vs. N.Y. Jets	S	2	0	2	0-0	0-0	0	0	1	
Sep 14	at Arizona	Р	5	0	5	0-0	0-0	0	0	0	
Sep 21	at New England*	Р	2	1	3	0-0	0-0	0	0	0	
Oct 5	vs. San Diego*	S	2 5	0	5	0-0	0-0	Ó	0	0	
Oct 12	at Houston		3	2	5	0-0	1-12	1	0	0	
Oct 19	vs. Baltimore	Š	6	ī	7	0-0	0-0	Ó	Õ	Ō	
Oct 26	vs. Buffalo*	\$ \$ \$	4	1	5	0-0	0-0	Ĭ	Õ	Ō	
Nov 2	at Denver*		1	Ò	i	0-0	0-0	Ò	Õ	Ō	
Nov 9	vs. Seattle*	Š	ż	ň	ż	0-0	0-0	Ŏ	ŏ	ň	
Nov 16	vs. Oakland*	\$ \$ \$	3	ň	3	0-0	0-0	Ŏ	ŏ	ň	
Nov 23	vs. New England	Ř		2	6	0-0	0-0	ñ	ñ	ň	
Nov 30	at St. Louis*		4 5	'n	5	0-0	1-17	ĭ	ň	ň	
Dec 7	at Buffalo (Toronto)*	S S	3	2	5	0-0	0-0	'n	ň	ň	
Dec 14	vs. San Francisco*			1	9	0-0	0-0	ő	ñ	ñ	
Dec 14	at Kansas City*	S S	2	4	3	0-0	0-0	Ů	ň	ň	
Dec 28	at N.Y. Jets*	Š	8 2 2	3	5	0-0	0-0	1	ň	ň	
		-							-	U	
	Season Totals c	16/13	58	16	74	0-0	2-29	4	Ō	1	
Jan 4	vs. Baltimore§	S	5	1	6	0-0	0-0	1	0	0	
Postseas	on Totals	1/1	5	1	6	0-0	0-0	1	0	0	
	ld Card Game	-, -	-	-	-			-	-	-	

2009 №	/IAMI (7-9)		T/	ACKLE	ES					
Date	Opponent	P/S	UT	Α	TT	S-Yds.	I-Yds.	PBU	FF	FR
Sep 13	at Atlanta	Ś	3	2	5	0-0	0-0	0	0	0
Sep 21	vs. Indianapolis	S	1	0	1	0-0	0-0	0	0	0
Sep 27	at San Diego	S	6	0	6	0-0	0-0	0	0	0
Oct 4	vs. Buffalo*	S	2	2	4	0-0	0-0	0	0	0
Oct 12	vs. N.Y. Jets*	P	3	1	4	0-0	0-0	0	0	0
Oct 25	vs. New Orleans	S	4	1	5	0-0	0-0	0	0	0
Nov 1	at N.Y. Jets*	S	3	2	5	0-0	0-0	0	0	0
Nov 8	at New England	S	5	2	7	0-0	0-0	0	0	0
Nov 15	vs. Tampa Bay*	S	4	0	4	0-0	0-0	0	0	2
Nov 19	at Carolina*	S	1	0	1	0-0	0-0	0	0	0
Nov 29	at Buffalo	S	4	0	4	0-0	0-0	0	0	0
Dec 6	New England*	S	6	0	6	0-0	0-0	0	0	0
Dec 13	at Jacksonville*	S	1	0	1	0-0	0-0	0	0	0
Dec 20	at Tennessee	S	3	0	3	0-0	0-0	0	1	0
Dec 27	vs. Houston	S	8	0	8	0-0	0-0	0	0	0
Jan 3	vs. Pittsburgh	S	6	0	6	0-0	0-0	0	0	0
Regular	Season Totals	16/15	60	10	70	0-0	0-0	0	1	2

DID YOU KNOW?

The Broncos scored four touchdowns of at least 40 yards (two pass plays, one rushing play and one punt return) during their Monday Night Football win against Tennessee on Nov. 19, 2007, marking the first time in club history that feat was accomplished. Denver also became the first NFL team in four seasons to score four 40+yard touchdowns in the same game with its performance against the Titans.

					γ						
2004 JACKSONVILLE (9-7) TACKLES											
Date	Opponent	P/S	UT	Α	TT	S-Yds.	I-Yds.	PBU	FF	FR	
Sep 12	at Buffalo*	S	8	2	10	0-0	0-0	1	1	0	
Sep 19	vs. Denver*	S	5	0	5	0-0	0-0	0	0	1	
Sep 26	at Tennessee*	S	3	2	5	0-0	0-0	0	0	0	
Oct 3	vs. Indianapolis	S	5	0	5	0-0	0-0	0	0	0	
Oct 10	at San Diego	S	8	1	9	0-0	0-0	0	0	0	
Oct 17	vs. Kansas City*	S	7	1	8	2-16	0-0	0	1	0	
Oct 24	at Indianapolis*	S	1	0	1	0-0	0-0	0	0	0	
Oct 31	at Houston	S	5	2	7	0-0	0-0	0	0	0	
Nov 14	vs. Detroit*	S	6	2	8	0-0	0-0	1	0	0	
Nov 21	vs. Tennessee	S	3	2	5	0-0	0-0	0	0	0	
Nov 28	at Minnesota	S	4	2	6	0-0	0-0	0	0	0	
Dec 5	vs. Pittsburgh	S	2	0	2	0-0	0-0	0	0	0	
Dec 12	vs. Chicago*	S	6	0	6	0-0	0-0	1	0	0	
Dec 19	at Green Bay*	S	3	2	5	0-0	0-0	0	0	0	
Dec 26	vs. Houston	S	5	0	5	0-0	0-0	0	0	0	
Jan 2	at Oakland*	S	5	1	6	0-0	0-0	0	0	0	
Regular Season Totals 16/		16/16	76	17	93	2-16	0-0	3	2	1	

	ACKSONVILLE		ACKLE							
Date	Opponent	P/S	UT	Α	TT	S-Yds.	I-Yds.	PBU	FF	FR
Sep 11	vs. Seattle*	S	3	0	3	1-10	0-0	0	1	0
Sep 18	at Indianapolis	S	5	2	7	0-0	0-0	0	0	0
Sep 25	at N.Y. Jets*	S	2	2	4	0-0	0-0	0	0	0
Oct 2	vs. Denver	S	8	0	8	0-0	0-0	0	0	0
Oct 9	vs. Cincinnati*	S	3	1	4	0-0	0-0	1	0	1
Oct 16	at Pittsburgh*	S	3	4	7	0-0	0-0	0	1	0
Oct 30	at St. Louis	S	4	1	5	0-0	0-0	0	0	0
Nov 6	vs. Houston*	Р	4	0	4	0-0	0-0	0	0	0
Nov 13	vs. Baltimore*	Р	0	0	0	0-0	0-0	0	0	0
Nov 20	at Tennessee*	S	4	0	4	0-0	0-0	0	0	0
Nov 27	at Arizona*	Р	3	1	4	1.5-4	0-0	0	1	0
Dec 4	at Cleveland*	S	5	1	6	0-0	0-0	0	0	0
Dec 11	vs. Indianapolis	S	7	2	9	0-0	0-0	0	0	0
Dec 18	vs. San Francisco*	S	3	1	4	0-0	0-0	0	0	0
Dec 24	at Houston*	P	0	1	1	0-0	0-0	Ô	0	0
Jan 1	vs. Tennessee*	Р	2	0	2	0-0	0-0	0	1	0
	Season Totals	16/11	56	16	72	2.5-14	0-0	1	4	1
Jan 13	at New England§	Р	6	2	8	0-0	0-0	0	0	0
	son Totals	1/0	6	2	8	0-0	0-0	0	0	0

§AFC Wild Card Playoff Game

2006 ₺	ALLAS (9-7)		T/	ACKLE	S					
Date	Opponent	P/S	UT	Α	TT	S-Yds.	I-Yds.	PBU	FF	FR
Sep 10	at Jacksonville	S	6	0	6	0-0	0-0	0	0	0
Sep 17	vs. Washington*	S S	1	2	3	0-0	0-0	0	0	0
Oct 1	at Tennessee*		4	4	8	0-0	0-0	0	0	0
Oct 8	at Philadelphia	S	1	2	3	0-0	0-0	0	0	0
Oct 15	vs. Houston*	S	1	1	2	0-0	0-0	0	0	0
Oct 23	vs. N.Y. Giants	S	5	2	7	0-0	0-0	0	0	0
Oct 29	at Carolina*	S	2	1	3	1-14	0-0	0	0	0
Nov 5	at Washington	S	6	1	7	0-0	0-0	0	0	1
Nov 12	at Arizona*	S S S S S S	3	1	4	0-0	1-2	1	0	0
Nov 19	vs. Indianapolis*	S	8	0	8	0-0	0-0	0	0	0
Nov 23	vs. Tampa Bay*	S	2	2	4	0-0	1-0	2	0	0
Dec 3	at N.Y. Giants*	S	7	1	8	0-0	0-0	0	0	0
Dec 10	vs. New Orleans	S	3	0	3	0-0	0-0	1	0	0
Dec 16	at Atlanta*	S	5	0	5	0-0	0-0	0	0	1
Dec 25	vs. Philadelphia	S	1	1	2	0-0	0-0	0	0	0
Dec 31	vs. Detroit	S	5	2	7	0-0	0-0	0	0	0
Regular	Season Totals	16/16	60	20	80	1-14	2-2	4	0	2
Jan 13	at Seattle§	S	7	1	8	0-0	0-0	0	0	0
	son Totals	1/1	7	1	8	0-0	0-0	0	0	0
SNFC Wi	ld Card Playoff Game									

DID YOU KNOW?

Running back Floyd Little, who played for Denver from 1967-75, was the first No. 1 draft pick ever signed by the Broncos. Selected by Denver with the sixth overall pick in 1967 from Syracuse University, Little totaled the second-most rushing yards (6,323) and the fourth-most rushing touchdowns (43) in professional football during his nine-year career.

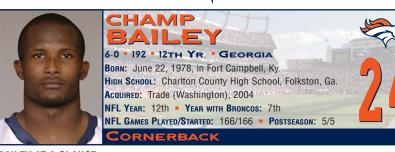
24's TROPHY CASE

All-Decade Team2000s

Pro Bowl Selections (9) ...2000-07. '09

All-Pro (First Team) (3)2004-06

All-Pro (Second Team)2007



BAILEY AT A GLANCE:

- A 12th-year cornerback and seventh-year Bronco whose nine career Pro Bowl selections tie for the most by a player at that position in NFL history with that total including a league-record (CBs) eight consecutive all-star selections from 2000-07.
- Named to the NFL's All-Decade Team for the 2000s as chosen by the Pro Football Hall of Fame Selection Committee.
- Earned Associated Press All-Pro and Pro Bowl honors during each of his first four seasons in Denver from 2004-07 after spending five years with Washington to begin his NFL career.
- Leads all NFL cornerbacks (T-2nd in entire NFL) with 46 interceptions since his rookie year in 1999 while placing fifth in the league with 28 interceptions since joining the Broncos in 2004.
- Began his NFL career starting 99 consecutive regular-season games and has totaled the second-most starts (166) among league cornerbacks since his rookie year in 1999.
- Penalized for pass interference only once during the last four years in the 291 times he was targeted (0.34%) according to Stats Inc.
- Recorded 18 interceptions with Denver from 2005-06, marking the most by an NFL player in a two-year stretch since Everson Walls had 18 interceptions for Dallas from 1981-82.
- Tied for the NFL lead in 2006 with a career-best 10 interceptions, which marked the second-highest single-season total in Denver history and propelled him to a second-place finish in the Associated Press' NFL Defensive Player of the Year voting.
- Turned in one of the most dramatic plays in NFL postseason annals when he returned an interception 100 yards in an AFC Divisional Playoff Game against New England (1/14/06), marking the longest non-scoring interception return in league playoff history.
- Became the youngest player in NFL history to post three interceptions in a game as a rookie with the Redskins (at Arizona, 10/17/99).
- Won the 1998 Bronko Nagurski Award at the University of Georgia as the nation's top defensive player while also earning consensus All-America honors that year.
- Joined the Broncos on March 4, 2004, in a trade with Washington that brought Bailey and a second-round draft choice (RB Tatum Bell) to Denver in exchange for running back Clinton Portis.
- Selected by Washington in the first round (7th overall) of the 1999 NFL Draft.

CAREER TRANSACTIONS: Signed by Washington as a draft choice 7/29/99; Traded to Denver 3/4/04; Signed by Denver 3/22/04.



2009: Bailey, who was voted a team captain by his teammates and selected to his ninth Pro Bowl at cornerback (tied for most in NFL history), started all 16 games and finished fourth on the Broncos with 72 tackles (62 solo)

BAILEY	TIED FOR M	OST PRO BO	WLS BY CORNERBACKS
MOST	PRO BOWL SELECTION	ONS AT THE CORNER	RBACK POSITION, NFL HISTORY
	Player	Pro Bowls	Years Selected
1.	Champ Bailey	9	2000-07, '09
	Mike Haynes	9	1976-80, '82, '84-86
3.	Lemar Parrish	8	1970, '71, '74-77, '79-80
	Deion Sanders	8	1991-94, '96-99

BAILEY MAKING AN IMPACT MOST INTERCEPTIONS BY A BRONCO, CAREER MOST INTERCEPTIONS BY A BRONCO, SEASON INTs Yds. Avg. TDs INTs Yds. Avg. Player Plaver TDs 1. Steve Foley, 1976-86 44 622 14.1 Goose Gonsoulin, 1960 11 98 8.9 2. Goose Gonsoulin, 1960-66 43 542 12.6 2. Champ Bailey, 2006 10 162 16.2 40 784 19.6 3 115 3. Billy Thompson, 1969-81 3. Deltha O'Neal, 2001 9 12.8 0 34 128 140 **139** 4. Tyrone Braxton, 1987-93, '95-99 614 18.1 Tyrone Braxton 1996 9 14.2 4 643 33 19.5 15.6 **17.4** Mike Harden, 1980-88 4 Willie Brown, 1964 0 6. Champ Bailey, 2005 6 Dennis Smith 1981-94 30 431 14.4 0 2 7. Champ Bailey, 2004-Pres. 28 322 11.5 3 7. Five Occurrences

while adding three interceptions (18 yds.), 15 pass breakups and one forced fumble... Earned his second consecutive Walter Payton NFL Man of the Year nomination by his team... Was the most targeted (98) defensive player in the league to not allow a touchdown... Moved into seventh in Broncos history with 28 interceptions... Helped Denver's pass defense rank third in the NFL, allowing only 186.3 passing yards per game... Named AFC Defensive Player of the Week after posting eight tackles, one interception and four pass breakups vs. Dal. (10/4).

2008: Bailey had 56 tackles (45 solo), one interception (0 yds.), four pass breakups, a team-high three forced fumbles and one sack (5 yds.) in nine games (9 starts) for Denver... Nominated as the Broncos' Walter Payton NFL Man of the Year... Injured his groin in the first half on *Monday Night Football* at N.E. (10/20) and was inactive for seven consecutive games before playing in the final two... Started alongside his brother, linebacker Boss Bailey, vs. S.D. (9/14) for the first time since his final season at Georgia in 1998... Added his second career sack—first since his rookie season in 1999—vs. Buf. (12/21).

2007: Bailey earned his eighth consecutive Pro Bowl selection along with second-team Associated Press All-Pro honors with Denver, starting all 15 games played and tying for third on the club (first among defensive backs) with 81 tackles (68 solo)... Added three interceptions (3 yds.) and 14 pass breakups in addition to five special-

*denotes win (Bailey's teams are 30-13, including postseason, in

1 at K.C., 12/4/05

1 vs. N.E., 9/28/03*

1 at Mia., 9/11/05

at Ari., 12/17/06*

at Pit 11/5/06

vs. Dal., 9/12/99

at Dal., 11/24/05*

vs. Bal., 12/11/05*

vs. S.D., 9/18/05*

vs. Ari., 10/17/99*

at S.D., 9/9/01

at S.F., 9/22/02

at NYG, 10/23/05

vs. Oak., 9/16/07

vs. S.D., 9/14/08*

vs. Dal., 10/4/09*

vs. S.F., 12/31/06

vs. NYJ, 11/20/053

vs. Oak., 10/15/063

at Det., 9/10/00

2 at Ari. 10/17/99*, 1 vs. Ari., 12/12/99*

1 at Stl., 11/20/00*, 1 vs. K.C., 9/12/04*,

1 vs. N.E., 1/14/06* (AFC Divisional)

1 at N.O., 12/30/01*, 1 at N.O., 11/21/04*

1 at NYG, 12/7/03*, 1 at Oak., 11/13/05*

1 at K.C., 11/11/07*, 1 vs. K.C., 12/9/07*

1 at Cle., 10/22/06*, 1 vs. Oak., 12/20/09

1 vs. Phi., 11/26/00, 1 at Phi., 12/27/09

1 at Ten., 10/6/02*, 1 vs. Bal., 10/9/06*

1 at Cin., 10/25/04, 1 vs. Cin., 12/24/06*

1 vs. Sea., 11/4/01*, 1 vs. Sea., 12/3/06

1 vs. Det., 1/8/00* (NFC Wild Card),

1 vs. Ari. 12/24/00*. 1 vs. Ari.. 9/8/02*

games in which he records an interception.)

Jake Plummer

Trent Green

Charlie Batch

Aaron Brooks

Kerry Collins

Brodie Crovle

Gus Frerotte

Charlie Frye

Matt Leinart

Steve McNair

Carson Palmer

Troy Aikman

Drew Bledsoe

Kyle Boller

Drew Brees

Dave Brown

Doua Flutie

Jeff Garcia

Eli Manning

Josh McCown

Philin Rivers

Tony Romo

Vinny Testaverde

Andrew Walter

Matt Hasselbeck

Donovan McNabb

Ben Roethlisberger

Tom Brady

INTs Dates

teams stops... Called for just one penalty (5 yds.) on the season.

2006: Bailey started all 16 games for Denver and posted career bests in tackles (98), interceptions (10) and pass breakups (30)... Earned consensus first-team Associated Press All-Pro honors for the third consecutive season and was chosen to play in the Pro Bowl for the seventh year in a row... Placed second in the AP's NFL Defensive Player of the Year voting... Led the NFL with 11 takeaways... His 10 interceptions marked the second-best single-season total in club annals and tied for the NFL lead... Earned the AFC's Defensive Player of the Month award for the second time in his career when he was recognized for his play in October when he posted three interceptions, 20 tackles (13 solo) and nine pass breakups that month.

2005: Bailey played 14 games (14 starts) and finished fourth on the Broncos with 72 tackles (62 solo) while leading the team with a career-high eight interceptions (139 yds.) and 28 pass breakups... Earned first-team Associated Press All-Pro and Pro Bowl honors, helping Denver win the AFC West and advance to the AFC Championship Game... Tied for fourth in the league with eight interceptions... Returned two of his interceptions for touchdowns to become the sixth player in team annals to return two interceptions for scores in a single season... Had at least one interception in a team-record five consecutive games midway through the year and forced two fumbles on the season... Totaled one interception in each of the Broncos' three November contests to earn

	IT STAR	TS WITH CHAME		
	MOST STARTS BY	A CORNERBACK, NFL, 19	99-2009	
	Cornerback	Team	Starts	
1.	Ronde Barber	Tampa Bay	175	
2.	Champ Bailey	Denver/Washington	166	
3.	Charles Woodson	Green Bay/Oakland	150	
4.	Tv Law	Den./NYJ/K.C./N.E.	138	
5.	Antoine Winfield	Minnesota/Buffalo	137	

69

BAII	LEY AMONG	NFL LE	ADERS	IN INTERCE	PTIONS	
		<u>009</u>				
Player	Team	INTs		Player	Team	INTs
Darren Sharper	N.O./Min./G.B.	61	1.	Ed Reed	Baltimore	34
Champ Bailey	Denver/Washington	46	2.	Asante Samuel	Phi./N.E.	33
Ed Reed	Baltimore	46	3.	Darren Sharper	N.O./Min.	31
Dré Bly	S.F./Den./Det./Stl.	43	4.	Charles Woodson	G.B./Oak.	30
Charles Woodson	G.B./Oak.	40	5.	Champ Bailey	Denver	28
	MOST INTERCEP (Bailet Player Darren Sharper Champ Bailey Ed Reed Dré Bly	MOST INTERCEPTIONS, NFL, 1999-20 (Bailey's NFL Career) Player Team Darren Sharper N.O./Min./G.B. Champ Bailey Denver/Washington Ed Reed Baltimore Dré Bly S.F./Den./Det./Stl.	MOST INTERCEPTIONS, NFL, 1999-2009	MOST INTERCEPTIONS, NFL, 1999-2009	MOST INTERCEPTIONS, NFL, 1999-2009 MOST INTERCE	Bailey's NFL Career INTs Player Team Darren Sharper Do./Min./G.B. 61 1. Ed Reed Baltimore Champ Bailey Denver/Washington 46 2. Asante Samuel Phi./N.E. Ed Reed Baltimore 46 3. Darren Sharper N.O./Min. Dré Bly S.F./Den./Det./Stl. 43 4. Charles Woodson G.B./Oak.

AFC Defensive Player of the Month honors... In an AFC Divisional Playoff Game vs. N.E. (1/14), the Patriots were driving for a potential go-ahead score in the third quarter when Bailey intercepted Tom Brady's pass in the end zone and returned it 100 yards to the New England 1-yard line to set up a Denver touchdown... The play marked the longest return in team annals as well as the longest non-scoring and second-longest interception return in NFL postseason history... Hamstring injury forced him to miss the first two games of his NFL career (Games 4-5).

2004: Bailey started all 16 regular-season games with the Broncos after being acquired from Washington in a blockbuster offseason trade... Earned his fifth consecutive trip to the Pro Bowl and first Associated Press All-Pro nomination after a stellar campaign... Ranked fourth on the team and led all Denver cornerbacks in tackles with 84 (74 solo)... Tallied a team-high three interceptions (0 vds.) along with 13 pass breakups while appearing on offense in three games (one catch for 11 yds. vs. K.C. 9/12).

2003: Bailey earned his fourth consecutive trip to the Pro Bowl during his final season with Washington, starting all 16 games and finishing with 72 tackles (61 solo), two interceptions (2 yds.), two fumble recoveries and one forced fumble... Posted 17 pass breakups.

2002: Bailey registered 84 tackles (67 solo) and added three interceptions (2 yds.) as a 16-game starter for the Redskins... Earned his third consecutive Pro Bowl berth... Credited with 28 pass breakups on the year... Saw his first action on offense since 2000 vs. Phi. (9/16).

2001: Bailey started all 16 games at cornerback for Washington and received Pro Bowl honors for the second time in his career... Finished fifth on the Redskins in tackles (51) and tied for second in interceptions (3)... Credited with a team-high 18 pass breakups, one forced fumble and one fumble recovery.

2000: Bailey was voted a starting cornerback on the NFC Pro Bowl team and helped anchor the NFL's secondranked pass defense, totaling team highs in interceptions (5-48 yds.) and pass breakups (14)... Totaled 66 tackles (52 solo) while starting all 16 games for Washington... Was used on offense, catching three passes for 78 yards (26.0 avg.), including a long of 42, and rushing for one touchdown... Named The Quarterback Club Redskins Player of the Year... Started at cornerback and wide receiver vs. Bal. (10/15).

1999: Selected by Washington in the first round (7th overall) of the 1999 NFL Draft, Bailey started all 16 games at cornerback and finished second on the Redskins in interceptions (5-55 yds.) while posting 83 tackles (64 solo), 19 pass breakups and one sack (12 yds.)... Made 54 blocks and 14 tackles (10 solo) on special teams... Honored by the NFL as its October Defensive Rookie of the Month... Picked off a Troy Aikman pass for his first career interception vs. Dal. (9/12)... Was named NFC Defensive player of the Week after intercepting three passes at Ari. (10/17) to become the youngest player in NFL history to perform such a feat.

COLLEGE: Bailey was regarded as one of college football's greatest multiple threats (offense, defense and special teams) in 33 career games (24 starts) at the University of Georgia... Averaged 103.5 all-purpose yards per game and logged 957 plays (547 defense, 301 offense and 109 special teams) on his way to earning consensus All-America and first-team All-Southeastern Conference honors and claiming the Bronko Nagurski Award as the nation's top defensive player during his junior season... Had 52 tackles (four for losses), three interceptions, seven pass breakups, 47 receptions for 744 yards (15.8 avg.), five touchdowns, 16 carries for 84 yards, 12 kickoff returns for 261 yards and four punt returns for 49 yards as a junior.

PERSONAL: Bailey attended Charlton County High School in Folkston, Ga., where he was a Class-A all-state selection in football while earning USA Today honorable mention All-America honors and second-team all-south accolades... Voted MVP in each of his final three seasons... Rushed for 1,858 yards with 28 touchdowns, threw for 277 yards, averaged 33.3 yards on punts and totaled 37 tackles along with two interceptions as a senior... Rushed for 3.573 yards with 58 touchdowns, passed for 1.211 yards with 10 scores, gained 5.855 total yards and scored 394 points during his prep career... Also posted 80 tackles, eight interceptions and four fumble recoveries... Was an honorable mention all-state selection in basketball and the state high jump champion as a junior... Set a school indoor long jump record of 25-10 3/4 feet to finish third at the SEC Indoor Track and Field

BAILEY IN THE RUNNING	For Defensive	PLAYER OF THE YEAR
-----------------------	---------------	--------------------

<u>'UU6 N</u>	<u>FL DEFENSIVE PLA</u>	YER OF THE YEAR	VUTING (ASSUC	MIED PRESS)
	Player	Position	Team	Votes
1.	Jason Taylor	Defensive End	Miami	22
2.	Champ Bailey	Cornerback	Denver	16
3.	Shawne Merriman	Linebacker	San Diego	6
4.	Brian Urlacher	Linebacker	Chicago	4
5.	Ray Lewis	Linebacker	Baltimore	1
	Trevor Prvce	Defensive End	Baltimore	1



Championships as a junior at Georgia in 1998... Younger brother, Boss, was an All-SEC linebacker at Georgia and was selected by the Detroit Lions in the second round of the 2003 NFL Draft... Boss signed with Denver as an unrestricted free agent in 2008... Although his given first name is Roland, Bailey was nicknamed "Champ" by his mother... First back-to-back winner of the Colorado Sports Hall of Fame's Pro Athlete of the Year award (2005-06) and became one of four athletes in the state's history who have won the award multiple times... Named the Denver Athletic Club's Athlete of the Year for 2010... Roland "Champ" Bailey was born on June 22, 1978, in Fort Campbell, Ky., and was raised in Folkston, Ga.

			ВА	ILE	r's I	REG	ULAR	SEA	SON	RE	ECO	RD			
Year	Club	G	S	UT	Α	TT	S-Yds.	I-Yds.	PBU	FF	FR	TD-Int.	TD-FR	S	Pts.
1999	Washington	16	16	64	19	83	1-12	5-55	19	0	0	1	0	0	6
2000	Washington	16	16	52	14	66	0-0	5-48	14	0	1	0	0	0	0
2001	Washington	16	16	49	2	51	0-0	3-17	18	1	1	0	0	0	0
2002	Washington	16	16	67	17	84	0-0	3-2	28	0	0	0	0	0	0
2003	Washington	16	16	61	11	72	0-0	2-2	17	1	2	0	0	0	0
2004	Denver	16	16	74	10	84	0-0	3-0	13	0	0	0	0	0	0
2005	Denver	14	14	62	10	72	0-0	8-139	28	2	0	2	0	0	12
2006	Denver	16	16	84	14	98	0-0	10-162	30	0	1	1	0	0	6
2007	Denver	15	15	68	13	81	0-0	3-3	14	0	0	0	0	0	0
2008	Denver	9	9	45	11	56	1-5	1-0	4	3	0	0	0	0	0
2009	Denver	16	16	62	10	72	0-0	3-18	15	1	0	0	0	0	0
CARE	R TOTALS 1	66	166	688	131	819	2-17	46-446	200	8	5	4	Ó	Ó	24
BRON	COS TOTALS	86	86	395	68	463	1-5	28-322	104	6	- 1	3	Ō	Ó	18

ADDITIONAL STATISTICS: Special teams tackles — 1999 (12), 2000 (4), 2003 (1), 2007 (5), 2008 (3), 2009 (2), TOTAL (27). Miscellaneous tackles — 2000 (1), TOTAL (1). Punt returns — 2000 (1 for 65 yds., includes a 54-yd. handoff, 1 FC), 2002 (24 for 238 yds., 9.9 avg., 4 FC, 39 LG), TOTAL (25 for 303 yds., 12.1 avg., 5 FC, 54 LG). Kick returns — 2002 (1 for 17 yds.), TOTAL (1 for 17 yds.). Receptions — 2000 (3 for 78 yds., 26.0 avg., 42 LG), 2004 (1 for 11 yds.), TOTAL (4 for 89 yds., 22.3 avg., 42 LG). Rushes — 2000 (1 for 7 yds., TD), 2002 (1 for 4 yds.), TOTAL (2 for 11 yds., 5.5 avg., 7 LG, TD).

			E	BAIL	EY'	S PC	DSTSE	EASO	N RI	EC	ORE				
Year	Club	G	S	UT	Α	TT	S-Yds.	I-Yds.	PBU	FF	FR	TD-Int.	TD-FR	S	Pts.
1999	Washington	2	2	4	0	4	0-0	1-5	2	0	0	0	0	0	0
2004	Denver	1	1	7	0	7	0-0	0-0	0	0	0	0	0	0	0
2005	Denver	2	2	3	2	5	0-0	1-100	4	0	0	0	0	0	0
CARE	ER TOTALS	5	5	14	2	16	0-0	2-105	6	0	0	0	0	0	0
BRON	COS TOTALS	3	3	10	2	12	0-0	1-100	4	Ö	Ó	Ó	Ō	0	Ó

BAILEY'S SINGLE-GAME HIGHS

(Postseason in parentheses)

Interceptions — 3 at Arizona, 10/17/99 (1, twice, last vs. New England, 1/14/06). Interception return yards — 70 vs. San Francisco, 12/31/06 (100 vs. New England, 1/14/06). Sacks — 1, twice, last vs. Buffalo, 12/21/08 (none). Sack yards — 12 at Philadelphia, 11/14/99 (none). **Receptions** — 2 vs. Arizona, 12/24/00 (none). **Receiving yards** — 54 vs. Arizona, 12/24/00 (none). **Longest reception** — 42 vs. Arizona, 12/24/00 (none). **Receiving touchdowns** — None (none). **Rushes** — 1, twice, last vs. Philadelphia, 9/16/02 (none). Rushing yards — 7 vs. Arizona, 12/24/00 (none). Longest rush — 7 vs. Arizona, 12/24/00 (none). Rushing touchdowns — 1 vs. Arizona, 12/24/00 (none). Punt returns — 5, three times, last vs. Dallas, 12/29/02 (none). Punt return yards — 69 at Dallas, 11/28/02 (none). Longest punt return — 54-yd. handoff vs. Dallas, 9/18/00 (none). Punt return touchdowns — None (none). Kick returns — 1 vs. Dallas, 12/29/02 (none). Kick return yards — 17 vs. Dallas, 12/29/02 (none). Longest kick return — 17 vs. Dallas, 12/29/02 (none). Kick return touchdowns - None (none).

BAILEY'S MULTIPLE-INTERCEPTION GAMES (4)

*denotes win (Bailey's teams are 3-1 when he records more than one interception in a game.)

Date	Opponent	I-Yds.
10/17/99	at Arizona*	3-51
9/10/00	at Detroit	2-0
11/5/06	at Pittsburgh*	2-5
12/17/06	at Arizona*	2-3

VINCE LOMBARDI TROPHIES

The Denver Broncos own two Vince Lombardi Trophies in recognition of their back-to-back wins in Super Bowl XXXII and XXXIII (1997-98), and they are displayed in the lobby of the Paul D. Bowlen Memorial Broncos Centre.

The sterling silver trophies were created by Tiffany & Company and were named for the late Vince Lombardi before Super Bowl V. Each trophy has a regulation-size silver football mounted in a kicking position on a pyramid-like stand of three concave sides. The trophy stands 20.75 inches tall, weighs 107.3 ounces and is valued in excess of \$10,000. Each is engraved with the the words "Vince Lombardi Trophy" above an NFL Shield.

CHA	MP R4	ZII.E.	y's c	ARE	ER GA	MF.R	Y.GA	ME	
СПА	vii. DA	-ILE		ories aster		vi =-10	1-GA		
1999 WASHINGTON	(10-6)	T.	ACKL						
Date Opponent	P/S	UT	Α	TT	S-Yds.	I-Yds.	PBU	FF	FR
Sep 12 vs. Dallas	S	4	2	6	0-0	1-4	1	0	0
Sep 19 at N.Y. Giants* Sep 26 at N.Y. Jets*	S S	7 5	1 0	8 5	0-0 0-0	0-0 0-0	0 2	0	0
Oct 3 vs. Carolina*	s S	5 6	2	5 8	0-0	0-0	2	0	0
Oct 17 at Arizona*	Š	2	2	4	0-0	3-51	3	ő	ŏ
Oct 24 at Dallas	S	2	0	2	0-0	0-0	0	0	0
Oct 31 vs. Chicago*	S	7	1	8	0-0	0-0	1	0	0
Nov 7 vs. Buffalo	8	3	1	4	0-0	0-0	0	0	0
Nov 14 at Philadelphia Nov 21 vs. N.Y. Giants*	5	2	U 1	<u>∠</u> Δ	1-12 0-0	0-0 0-0	2	U N	0
Nov 28 vs. Philadelphia*	Š	3	i	4	0-0	0-0	0	0	Ö
Dec 5 at Detroit	S	4	2	6	0-0	0-0	1	Ö	0
Dec 12 vs. Arizona*	S	2	1	3	0-0	1-0	1	0	0
Dec 19 at Indianapolis	S	4	1	5	0-0	0-0	1	0	0
Dec 26 at San Francisco*	S	3 7	1	4	0-0	0-0	2	0	0
Jan 2 vs. Miami*	3		3	10	0-0	0-0	2	0	0
Regular Season Totals Jan 8 vs. Detroit*§	16/16 S	64 3	19 0	83 3	1-12 0-0	5-55 1-5	19 2	0 0	0 0
Jan 15 at Tampa Bay†	S	1	0	1	0-0	0-0	0	0	0
Postseason Totals	2/2	4	0	4	0-0	1-5	2	0	0
§NFC Wild Card Game; †NFC		-	•	-	0-0	1-0	_	U	v
		•							
2000 WASHINGTON			ACKLE		C Vda	I Vala	DDII	ГГ	FD.
Date Opponent Sep 3 vs. Carolina*	P/S S	UT 8	A 0	TT 8	S-Yds . 0-0	I-Yds . 0-0	PBU 1	FF 0	FR 0
Sep 10 at Detroit	S	1	1	2	0-0	2-0	2	0	0
Sep 18 vs. Dallas	Š	2	0	2	0-0	0-0	0	Ō	1
Sep 24 at N.Y. Giants*	S	6	1	7	0-0	0-0	1	0	0
Oct 1 vs. Tampa Bay*	S	4	1	5	0-0	0-0	0	0	0
Oct 8 at Philadelphia*	S	2	1	3	0-0	0-0	0	0	U
Oct 15 vs. Baltimore* Oct 22 at Jacksonville*	5	1 5	3	8	0-0 0-0	0-0 0-0	1	0	0
Oct 30 vs. Tennessee	s S	ິນ 1	ა 2	3	0-0	0-0	1	n	0
	J		_	J	0-0		!	0	0
	S	2	1	3	0-0	0-0	1	0	
Nov 5 at Arizona Nov 20 at St. Louis*	S S	2 1	1	3 1	0-0	1-48	1	Ö	0
Nov 5 at Arizona Nov 20 at St. Louis* Nov 26 vs. Philadelphia	S S S	2 1 3	1 0 1	3 1 4	0-0 0-0	1-48 1-0	1 1 1	0	•
Nov 5 at Arizona Nov 20 at St. Louis* Nov 26 vs. Philadelphia Dec 3 vs. N.Y. Giants	S S S	2 1 3 4	1 0 1	1 4 5	0-0 0-0 0-0	1-48 1-0 0-0	1 1 1	0	0 0 0
Nov 5 at Arizona Nov 20 at St. Louis* Nov 26 vs. Philadelphia Dec 3 vs. N.Y. Giants Dec 10 at Arizona	S S S S	2 1 3 4 2	1 0 1 1	1 4 5 3	0-0 0-0 0-0 0-0	1-48 1-0 0-0 0-0	1 1 1 0	0 0 0 0	0 0 0 0
Nov 5 at Arizona Nov 20 at St. Louis* Nov 26 vs. Philadelphia Dec 3 vs. N.Y. Giants Dec 10 at Dallas Dec 16 at Pittsburgh	\$ \$ \$ \$	5	1 0 1 1 1 0	1 4 5 3 5	0-0 0-0 0-0 0-0 0-0	1-48 1-0 0-0 0-0 0-0	Ō	0 0 0 0 0	0 0 0 0
Nov 5 at Arizona Nov 20 at St. Louis* Nov 26 vs. Philadelphia Dec 3 vs. N.Y. Giants Dec 10 at Dallas Dec 16 at Pittsburgh Dec 24 vs. Arizona*	S S S S	5 5	Ö	1 4 5 3 5 5	0-0 0-0 0-0 0-0 0-0 0-0	1-48 1-0 0-0 0-0 0-0 1-0	0 4	0 0 0 0 0	0 0 0 0 0
Nov 5 at Arizona Nov 20 at St. Louis* Nov 26 vs. Philadelphia Dec 3 vs. N.Y. Giants Dec 10 at Pittsburgh Dec 24 vs. Arizona* Regular Season Totals	S S S S S	5 5 52	0 14	1 4 5 3 5 5 66	0-0 0-0 0-0 0-0 0-0	1-48 1-0 0-0 0-0 0-0	Ō	0 0 0 0 0	0 0 0 0
Nov 5 at Arizona Nov 20 at St. Louis* Nov 26 vs. Philadelphia Dec 3 vs. N.Y. Giants Dec 10 at Dallas Dec 24 vs. Arizona* Regular Season Totals	S S S S S 16/16	5 5 52	14 ACKL	1 4 5 3 5 5 5	0-0 0-0 0-0 0-0 0-0 0-0 0-0	1-48 1-0 0-0 0-0 0-0 1-0 5-48	0 4 14	0 0 0 0 0 0	0 0 0 0 0 0
Nov 5	S S S S S	5 5 52	0 14	1 4 5 3 5 5 66	0-0 0-0 0-0 0-0 0-0 0-0 0-0	1-48 1-0 0-0 0-0 0-0 1-0 5-48	0 4	0 0 0 0 0	0 0 0 0 0
Nov 5 at Arizona Nov 20 at St. Louis* Nov 26 vs. Philadelphia Dec 3 vs. N.Y. Giants Dec 10 at Dallas Dec 24 vs. Arizona* Regular Season Totals	S S S S S 16/16 (8-8)	5 5 52 UT	0 14 ACKLI	1 4 5 3 5 5 5	0-0 0-0 0-0 0-0 0-0 0-0 0-0	1-48 1-0 0-0 0-0 0-0 1-0 5-48	0 4 14	0 0 0 0 0 0	0 0 0 0 0 0
Nov 5	16/16 (8-8) P/S S	5 5 52 UT 4 3 4	14 A A 0	1 4 5 3 5 5 5 66 ES	0-0 0-0 0-0 0-0 0-0 0-0 0-0 S-Yds. 0-0 0-0	1-48 1-0 0-0 0-0 0-0 1-0 5-48 I-Yds. 1-5 0-0	14 PBU 1 1 2	0 0 0 0 0 0	0 0 0 0 0 0 0
Nov 5 at Arizona Nov 20 at St. Louis* Nov 26 vs. Philadelphia Dec 3 vs. N.Y. Giants Dec 10 at Pittsburgh Dec 24 vs. Arizona* Regular Season Totals 2001 WASHINGTON Date Opponent Sep 9 at Green Bay Sep 30 vs. Kansas City Oct 7 at N.Y. Giants	\$ \$ \$ \$ \$ \$ \$ \$ \$ \$ \$ \$ \$ \$ \$ \$ \$ \$ \$	5 5 52 UT 4	0 14 A 0 0 0 1	1 4 5 3 5 5 5 66 ES	0-0 0-0 0-0 0-0 0-0 0-0 0-0 S-Yds. 0-0 0-0 0-0	1-48 1-0 0-0 0-0 1-0 5-48 I-Yds. 1-5 0-0 0-0	0 4 14 PBU 1 1 2 0	0 0 0 0 0 0 0 0 0	0 0 0 0 0 0 0 1
Nov 5	16/16 (8-8) P/S S	5 5 52 UT 4 3 4 3 1	0 14 A 0 0 0 1	1 4 5 3 5 5 66 ESS TT 4 3 3 4 4 4 1	0-0 0-0 0-0 0-0 0-0 0-0 0-0 S-Yds. 0-0 0-0 0-0	1-48 1-0 0-0 0-0 0-0 1-0 5-48 I-Yds. 1-5 0-0 0-0 0-0	0 4 14 PBU 1 1 2 0 0	0 0 0 0 0 0 0 0 0 0	0 0 0 0 0 0 0 1
Nov 5	16/16 (8-8) P/S S	5 5 52 UT 4 3 4	0 14 A 0 0 0 1 0 0	1 4 5 3 5 5 5 66 ES	0-0 0-0 0-0 0-0 0-0 0-0 0-0 S-Yds. 0-0 0-0 0-0 0-0	1-48 1-0 0-0 0-0 1-0 5-48 I-Yds. 1-5 0-0 0-0 0-0	PBU 1 1 2 0 0 0 0	0 0 0 0 0 0 0 0 0	0 0 0 0 0 0 0 1
Nov 5	16/16 (8-8) P/S S	5 5 52 UT 4 3 4 3 1	0 14 A 0 0 0 1	1 4 5 3 5 5 66 ESS TT 4 3 3 4 4 4 1	0-0 0-0 0-0 0-0 0-0 0-0 0-0 S-Yds. 0-0 0-0 0-0	1-48 1-0 0-0 0-0 1-0 5-48 I-Yds. 1-5 0-0 0-0 0-0 0-0	0 4 14 PBU 1 1 2 0 0	0 0 0 0 0 0 0 0 0 0	0 0 0 0 0 0 0 1
Nov 5	16/16 (8-8) P/S S	5 5 52 UT 4 3 4 3 1 5	0 14 A 0 0 0 1 0 0	1 4 5 3 5 5 666 ES	0-0 0-0 0-0 0-0 0-0 0-0 0-0 S-Yds. 0-0 0-0 0-0 0-0 0-0	1-48 1-0 0-0 0-0 1-0 5-48 I-Yds. 1-5 0-0 0-0 0-0	PBU 1 1 2 0 0 3	0 0 0 0 0 0 0 0 0 0	0 0 0 0 0 0 0 1
Nov 5	16/16 (8-8) P/S S	5 5 52 UT 4 3 4 3 1 5 1 0 2 5	0 14 A 0 0 0 1 0 0 0	1 4 5 3 5 5 66 SS TT 4 4 4 1 1 5 1 1 0 2 2 5	0-0 0-0 0-0 0-0 0-0 0-0 0-0 0-0 0-0 0-0	1-48 1-0 0-0 0-0 0-0 1-0 5-48 I-Yds. 1-5 0-0 0-0 0-0 0-0 0-0	PBU 1 1 2 0 0 0 3 3 2 0 3	0 0 0 0 0 0 0 0 0 0 0 0 0 0 0 0 0 0 0	0 0 0 0 0 0 0 1
Nov 5	16/16 (8-8) P/S S	5 5 52 UT 4 3 4 3 1 5 1 0 2 5 5	0 14 A 0 0 0 0 1 0 0 0 0 0 0 0 0 0 0 0 0 0 0	1 4 5 3 5 5 666 ES TT 4 3 4 4 4 1 5 5 1 0 2 2 5 5 5	0-0 0-0 0-0 0-0 0-0 0-0 0-0 0-0 0-0 0-0	1-48 1-0 0-0 0-0 0-0 1-0 5-48 I-Yds. 1-5 0-0 0-0 0-0 0-0 0-0 0-0 0-0	PBU 1 1 2 0 0 0 0 3 2 0 0	60 00 00 00 00 00 00 11 00 00 00 00 00 00	0 0 0 0 0 0 0 1
Nov 5	\$ \$ \$ \$ \$ \$ \$ \$ \$ \$ \$ \$ \$ \$ \$ \$ \$ \$ \$	5 5 52 UT 4 3 4 3 1 5 1 0 2 5 5 3	0 14 A 0 0 0 0 1 1 0 0 0 0	1 4 5 3 5 5 666 SS 1T 4 3 4 4 4 1 5 1 0 0 2 5 5 3	0-0 0-0 0-0 0-0 0-0 0-0 0-0 0-0 0-0 0-0	1-48 1-0 0-0 0-0 0-0 1-0 1-5 0-0 0-0 0-0 0-0 0-0 0-0 0-0 0-0	PBU 1 1 2 0 0 0 0 3 2 2 0 0 3 3 0 1 1	0 0 0 0 0 0 0 0 0 1 0 0 0 0 0 0 0 0 0 0	0 0 0 0 0 0 0 1
Nov 5	16/16 (8-8) P/S S	5 5 52 UT 4 3 4 3 1 5 1 0 2 5 5 3 2	0 14 A 0 0 0 0 1 0 0 0 0 0 0 0 0 0 0 0 0 0 0	1 4 5 3 5 5 666 TT 4 3 3 4 4 4 1 1 5 1 1 0 2 2 5 5 5 3 3 3	0-0 0-0 0-0 0-0 0-0 0-0 0-0 0-0 0-0 0-0	1-48 1-0 0-0 0-0 1-0 5-48 I-Yds. 1-5 0-0 0-0 0-0 0-0 0-0 0-0 0-0 0-0 0-0 0	PBU 1 1 2 0 0 0 3 3 2 0 3	0 0 0 0 0 0 0 0 0 0 1 0 0 0 0 0 0 0 0 0	0 0 0 0 0 0 0 1
Nov 5	\$ \$ \$ \$ \$ \$ \$ \$ \$ \$ \$ \$ \$ \$ \$ \$ \$ \$ \$	5 5 52 UT 4 3 4 3 1 5 1 0 2 5 5 3 2 6	14 A 0 0 0 0 1 1 0 0 0 0 0 0 0 0 0 0 0 0 0	1 4 5 3 5 5 666 ES TT 4 3 4 4 1 1 5 1 0 0 2 5 5 3 3 3 6	0-0 0-0 0-0 0-0 0-0 0-0 0-0 0-0 0-0 0-0	1-48 1-0 0-0 0-0 0-0 1-0 5-48 I-Yds. 1-5 0-0 0-0 0-0 0-0 0-0 0-0 0-0 0-0 0-0 0	PBU 1 1 2 0 0 0 3 2 2 0 3 0 0 1 0 1	6 0 0 0 0 0 0 0 0 1 0 0 0 0 0 0 0 0 0 0	0 0 0 0 0 0 0 1 1 FR 1 0 0 0 0 0 0 0 0 0 0 0 0 0 0 0 0 0 0
Nov 5	\$ \$ \$ \$ \$ \$ \$ \$ \$ \$ \$ \$ \$ \$ \$ \$ \$ \$ \$	5 5 52 UT 4 3 4 3 1 5 1 0 2 5 5 3 2	0 14 A 0 0 0 0 1 0 0 0 0 0 0 0 0 0 0 0 0 0 0	1 4 5 3 5 5 666 TT 4 3 3 4 4 4 1 1 5 1 1 0 2 2 5 5 5 3 3 3	0-0 0-0 0-0 0-0 0-0 0-0 0-0 0-0 0-0 0-0	1-48 1-0 0-0 0-0 0-0 1-0 1-5 0-0 0-0 0-0 0-0 0-0 0-0 0-0 0-0 0-0 0	PBU 1 1 2 0 0 0 0 3 2 2 0 0 3 3 0 1 1	FFF 0 0 0 0 0 0 0 0 0 0 0 0 0 0 0 0 0 0	FR 1 0 0 0 0 0 0 0 0 0 0 0 0 0 0 0 0 0 0
Nov 5	S S S S S S S S S S S S S S S S S S S	5 5 52 UT 4 3 4 3 1 5 1 0 2 5 5 3 2 6 4 1	0 14 0 0 0 0 1 0 0 0 0 0 0 0 0 0 0 0 0 0	1 4 5 3 5 5 666 TT 4 3 4 4 1 1 5 5 5 3 3 3 6 4 1	0-0 0-0 0-0 0-0 0-0 0-0 0-0 0-0 0-0 0-0	1-48 1-0 0-0 0-0 1-0 5-48 I-Yds. 1-5 0-0 0-0 0-0 0-0 0-0 0-0 0-0 0-0 0-0 0	PBU 1 1 2 0 0 0 3 3 2 0 0 3 0 0 1 1 3 3 1	FFF 0 0 0 0 0 0 0 0 0 0 0 0 0 0 0 0 0 0	FR 1 0 0 0 0 0 0 0 0 0 0 0 0 0 0 0 0 0 0
Nov 5	\$ \$ \$ \$ \$ \$ \$ \$ \$ \$ \$ \$ \$ \$ \$ \$ \$ \$ \$	5 5 52 UT 4 3 4 3 1 1 5 5 5 3 2 6 4	0 14 A 0 0 0 0 1 1 0 0 0 0 0 0 0 0 0 0 0 0 0	1 4 5 3 5 5 666 SS 1T 4 3 4 4 4 1 5 1 0 2 2 5 5 3 3 3 6 4	0-0 0-0 0-0 0-0 0-0 0-0 0-0 0-0 0-0 0-0	1-48 1-0 0-0 0-0 0-0 1-0 1-5 0-0 0-0 0-0 0-0 0-0 0-0 0-0 0-0 0-0 0	PBU 1 1 2 0 0 0 3 2 2 0 3 3 0 1 1 0 1 3 3	FFF 0 0 0 0 0 0 0 0 0 0 0 0 0 0 0 0 0 0	FR 1 0 0 0 0 0 0 0 0 0 0 0 0 0 0 0 0 0 0
Nov 5	S S S S S S S S S S S S S S S S S S S	5 5 52 UT 4 3 4 3 1 5 1 0 2 5 5 3 2 6 4 1	0 14 0 0 0 0 1 0 0 0 0 0 0 0 0 0 0 0 0 0	1 4 5 3 5 5 666 TT 4 3 4 4 1 1 5 5 5 3 3 3 6 4 1	0-0 0-0 0-0 0-0 0-0 0-0 0-0 0-0 0-0 0-0	1-48 1-0 0-0 0-0 1-0 5-48 I-Yds. 1-5 0-0 0-0 0-0 0-0 0-0 0-0 0-0 0-0 0-0 0	PBU 1 1 2 0 0 0 3 3 2 0 0 3 0 0 1 1 3 3 1	FFF 0 0 0 0 0 0 0 0 0 0 0 0 0 0 0 0 0 0	FR 1 0 0 0 0 0 0 0 0 0 0 0 0 0 0 0 0 0 0
Nov 5 at Arizona Nov 20 at St. Louis* Nov 26 vs. Philadelphia Dec 3 vs. N.Y. Giants Dec 10 at Pittsburgh Dec 24 vs. Arizona* Regular Season Totals 2001 WASHINGTON Date Opponent Sep 9 at San Diego Sep 24 at San Diego Sep 24 at San Diego Ctt 15 at Dallas Oct 21 vs. Kansas City Oct 21 vs. N.Y. Giants Oct 21 vs. Carolina* Oct 22 vs. Seattle* Nov 18 at Denver* Nov 18 at Denver* Nov 25 at Philadelphia* Dec 20 vs. Chicago Dec 30 at New Orleans* Jan 6 vs. Philadelphia Vs. Chicago at New Orleans* Vs. Arizona*	S S S S S S S S S S S S S S S S S S S	5 5 5 2 UT 4 3 4 3 1 5 1 0 2 2 5 5 3 2 2 6 6 4 1 49	0 14 A 0 0 0 0 1 0 0 0 0 0 0 0 0 0 0 0 0 0 0	1 4 5 3 5 5 666	0-0 0-0 0-0 0-0 0-0 0-0 0-0 0-0 0-0 0-0	1-48 1-0 0-0 0-0 1-0 5-48 I-Yds. 1-5 0-0 0-0 0-0 0-0 0-0 0-0 0-0 0-0 0-0 0	PBU 1 1 2 0 0 0 3 3 2 0 0 3 0 0 1 1 3 3 1	FFF 0 0 0 0 0 0 0 0 0 0 0 0 0 0 0 0 0 0	FR 1 0 0 0 0 0 0 0 0 0 0 0 0 0 0 0 0 0 0
Nov 5 at Arizona Nov 20 at St. Louis* Nov 26 vs. Philadelphia Dec 3 vs. N.Y. Giants Dec 10 at Pittsburgh Dec 24 vs. Arizona* Regular Season Totals 2001 WASHINGTON Date Opponent Sep 9 at San Diego Sep 24 at San Diego Sep 24 at San Diego Ctt 15 at Dallas Oct 21 vs. Kansas City Oct 21 vs. N.Y. Giants Oct 21 vs. Carolina* Oct 22 vs. Seattle* Nov 18 at Denver* Nov 18 at Denver* Nov 25 at Philadelphia* Dec 20 vs. Chicago Dec 30 at New Orleans* Jan 6 vs. Philadelphia Vs. Chicago at New Orleans* Vs. Arizona*	S S S S S S S S S S S S S S S S S S S	5 5 5 2 UT 4 3 4 3 1 5 1 0 2 2 5 5 3 2 2 6 6 4 1 49	0 14 A 0 0 0 0 1 0 0 0 0 0 0 0 0 0 0 0 0 0 0	1 4 5 3 5 5 666	0-0 0-0 0-0 0-0 0-0 0-0 0-0 0-0 0-0 0-0	1-48 1-0 0-0 0-0 1-0 5-48 I-Yds. 1-5 0-0 0-0 0-0 0-0 0-0 0-0 0-0 0-0 0-0 0	PBU 1 1 2 0 0 0 3 3 2 0 0 3 0 0 1 1 3 3 1	FFF 0 0 0 0 0 0 0 0 0 0 0 0 0 0 0 0 0 0	FR 1 0 0 0 0 0 0 0 0 0 0 0 0 0 0 0 0 0 0
Nov 5 Nov 26 Nov 27 Nov 28 Nov 28 Nov 28 Nov 28 Nov 28 Nov 29 Nov 26 Nov 26 Nov 27 Nov 27 Nov 27 Nov 27 Nov 27 Nov 27 Nov 28 Nov	\$ \$ \$ \$ \$ \$ \$ \$ \$ \$ \$ \$ \$ \$ \$ \$ \$ \$ \$	5 5 52 UT 4 3 4 3 1 1 5 5 5 3 2 6 4 4 1 1	14 A 0 0 0 0 0 0 0 0 0 0 0 0 0 0 0 0 0 0 0	1 4 5 3 5 5 666 SS 1T 4 3 4 4 4 1 5 1 0 0 2 5 5 3 3 3 6 4 4 1 5 1 5 1	0-0 0-0 0-0 0-0 0-0 0-0 0-0 0-0 0-0 0-0	1-48 1-0 0-0 0-0 0-0 1-0 1-5 0-0 0-0 0-0 0-0 0-0 0-0 0-0 0-0 0-0 0	PBU 1 1 2 2 0 0 0 3 3 2 2 0 3 3 0 1 1 0 1 3 3 1 18	FF 0 0 0 0 1 1 0 0 0 0 0 0 0 0 0 0 0 0 0	FR 1 0 0 0 0 0 0 0 0 0 0 0 0 0 0 0 0 0 0
Nov 5 Nov 26 Nov 4 Nov 4 Nov 4 Nov 18 Nov 25 Nov 26 Nov 30 Nov 30 Nov 30 Nov 4 Nov 18	\$ \$ \$ \$ \$ \$ \$ \$ \$ \$ \$ \$ \$ \$ \$ \$ \$ \$ \$	5 5 52 UT 4 3 4 3 1 1 5 5 5 3 2 6 4 4 1 1	14 A 0 0 0 0 0 0 0 0 0 0 0 0 0 0 0 0 0 0 0	1 4 5 3 5 5 666 SS 1T 4 3 4 4 4 1 5 1 0 0 2 5 5 3 3 3 6 4 4 1 5 1 5 1	0-0 0-0 0-0 0-0 0-0 0-0 0-0 0-0 0-0 0-0	1-48 1-0 0-0 0-0 0-0 1-0 1-5 0-0 0-0 0-0 0-0 0-0 0-0 0-0 0-0 0-0 0	PBU 1 1 2 2 0 0 0 3 3 2 2 0 3 3 0 1 1 0 1 3 3 1 18	FF 0 0 0 0 1 1 0 0 0 0 0 0 0 0 0 0 0 0 0	FR 1 0 0 0 0 0 0 0 0 0 0 0 0 0 0 0 0 0 0
100	\$ \$ \$ \$ \$ \$ \$ \$ \$ \$ \$ \$ \$ \$ \$ \$ \$ \$ \$	5 5 52 UIT 4 3 4 3 1 5 1 1 0 2 5 5 3 2 6 4 1 1 4 9	0 14 A 0 0 0 0 0 0 0 0 0 0 0 0 0 0 0 0 0 0	1 4 5 3 5 5 666 SS 1T 4 4 4 4 1 1 5 1 0 0 2 5 5 3 3 3 6 4 4 1 5 1 5 1	0-0 0-0 0-0 0-0 0-0 0-0 0-0 0-0 0-0 0-0	1-48 1-0 0-0 0-0 0-0 1-0 1-5 0-0 0-0 0-0 0-0 0-0 0-0 0-0 0-0 0-0 0	PBU 1 1 1 2 0 0 0 3 3 2 2 0 0 3 1 1 1 18 ear on t	FF 0 0 0 1 1 0 0 0 0 0 0 0 0 0 0 0 0 0 0	FR 1 0 0 0 0 0 0 0 0 0 0 0 0 0 0 0 0 0 0

Postseason Totals

[†]AFC Divisional Playoff Game; *AFC Championship Game

the most of any school in the country. Former CU Buffaloes have combined to play a franchise-high 1,115 regular-season games for the Broncos in the club's 50 seasons of professional football.

5

1-100



6-2 • 329 • 2ND YR. • HAMPTON BORN: Oct. 8, 1987, in Windsor, Conn. HIGH SCHOOL: Windsor High School, Windsor, Conn. Acquired: College Free Agent, 2009 NFL YEAR: 2nd . YEAR WITH BRONCOS: 2nd NFL GAMES PLAYED/STARTED: 1/0 DEFENSIVE LINE

BAKER AT A GLANCE:

Regular Season Totals

- A second-year defensive lineman who was the Broncos' only college free agent to make the club's active roster from training camp in 2009.
- Saw time in one game as a rookie for Denver in 2009, making his NFL debut on Monday Night Football vs. Pittsburgh (11/9/09).
- Played one season at Hampton University, totaling 69 tackles and 8.5 sacks as a senior, after competing at Penn State University.
- Earned a starting role at Penn State as a sophomore in 2007, helping the Nittany Lions rank seventh in the nation against the run (87.9 ypg.) that season.
- Entered the NFL with the Broncos as a college free agent on April 27, 2009.

CAREER TRANSACTIONS: Signed by Denver as a college free agent 4/27/09.



2009: Baker, who entered the NFL as a college free agent with Denver on April 27, was the only college free agent to make the Broncos' active roster out of training camp... Saw time in one game for Denver as a rookie. making his NFL debut on Monday Night Football vs. Pit. (11/9)... Declared inactive for 15 contests (Games 1-

COLLEGE: Baker posted 69 tackles (32 solo), 8.5 sacks (60 yds.) and one blocked kick in 11 games (8 starts) in one season at Hampton University in 2008 after playing for Penn State University, where he started as a sophomore in 2007... Registered 43 tackles (21 solo) and 4.5 sacks (37 yds.) in 20 games (8 starts) in two seasons at Penn State (2006-07)... Helped the Nittany Lions rank seventh in the nation against the run (87.9 ypg) in 2007 and led the defensive line with 37 tackles while posting 4.5 sacks (37 yds.) that year... Saw time in eight games for Penn State as a redshirt freshman in 2006.

PERSONAL: Baker played three seasons of football at Windsor High School in Windsor. Conn.... Competed in basketball only during his sophomore prep season... Voted senior class president in high school... Joined with the American Cancer Society in 2009 to lead a Christmas gift giveaway for children with cancer... Christopher Isaiah Baker was born on Oct. 8, 1987, in Windsor, Conn.

			ВАІ	KER	'S F	REG	ULAR	SEAS	SON	RE	CO	RD			
Year	Club	G	S	UT	Α	TT	S-Yds.	I-Yds.	PBU	FF	FR	TD-Int.	TD-FR	S	Pts.
2009	Denver	1	0	0	0	0	0-0	0-0	0	0	0	0	0	0	0
CAREE	R TOTALS	- 1	0	0	0	0	0-0	0-0	0	0	0	0	0	0	0

CHRIS BAKER'S CAREER GAME-BY-GAME (Victories asterisked)

2009 DENVER (8-8)		T.A	CKLE	S					
Date Opponent	P/S	UT	Α	TT	S-Yds.	I-Yds.	PBU	FF	FR
Games 1-7			INA	CTIVE					
Nov 9 vs. Pittsburgh	Р	0	0	0	0-0	0-0	0	0	0
Games 9-16			INA	CTIVE					

DID YOU KNOW?

The Broncos own the NFL's best record through the first month of the season during the last 15 years with a 40-16 (.714) mark in those games since 1995.

					•						
2006 D	ENVER (9-7)		T/	ACKLE	S						
Date	Opponent	P/S	UŢ	A	TT	S-Yds.	I-Yds.	PBU	FF	FR	
Sep 10	at St. Louis	S	9	1	10	0-0	0-0	0	0	0	
Sep 17	vs. Kansas City*	S	9	0	9	0-0	0-0	0	0	0	
Sep 24	at New England*	S S	1	0 2	1	0-0 0-0	0-0	1 3	0	0	
Oct 9	vs. Baltimore*	S	4 5	2	6 7	0-0	1-0 1-0	2	0 0	0	
Oct 15 Oct 22	vs. Oakland* at Cleveland*	S	2	0	2	0-0	1-30	3	0	0	
Oct 29	vs. Indianapolis	S	3	3	6	0-0	0-0	1	0	0	
Nov 5	at Pittsburgh*	Š	8	2	10	0-0	2-5	6	ő	ő	
Nov 12	at Oakland*	Š	9	0	9	0-0	0-0	1	Ö	Ö	
Nov 19	vs. San Diego	S	4	1	5	0-0	0-0	1	0	0	
Nov 23	at Kansas City	S	7	0	7	0-0	0-0	2	0	0	
Dec 3	vs. Seattle	S	6	1	7	0-0	1-0	2	0	0	
Dec 10	at San Diego	S	2	0	2	0-0	0-0	0	0	0	
Dec 17	at Arizona*	S	3	1	4	0-0	2-37	4	0	0	
Dec 24	vs. Cincinnati*	S S	6 6	1 0	7 6	0-0 0-0	1-20	2	0	1 0	
Dec 31	vs. San Francisco		84	14	98		1-70 10-162	30	0	1	
_	Season Totals	16/16				0-0	10-102	30	U	'	
Date	Opponent	P/S	UT	ACKLE A	TT	S-Yds.	I-Yds.	PBU	FF	FR	
Sep 9	at Buffalo*	S	3	2	5	0-103.	0-0	0	0	0	
Sep 16	vs. Oakland*	S	3	0	3	0-0	1-0	1	ő	Ö	
Sep 23	vs. Jacksonville	S	6	1	7	0-0	0-0	0	0	0	
Sep 30	at Indianapolis	S	8	0	8	0-0	0-0	0	0	0	
Oct 7	vs. San Diego	S	4	1	5	0-0	0-0	0	0	0	
Oct 21 Oct 29	vs. Pittsburgh*	C	7		CTIVE	0.0	0.0	0	0	0	
Nov 4	vs. Green Bay at Detroit	S S	7 2	1 3	8 5	0-0 0-0	0-0 0-0	3 0	0 0	0	
Nov 4	at Kansas City*	S	3	0	3	0-0	1-3	1	0	0	
Nov 19	vs. Tennessee*	S	2	3	5	0-0	0-0	i	ő	0	
Nov 25	at Chicago	Š	2	Ö	2	0-0	0-0	Ö	Ö	ő	
Dec 2	at Oakland	Š	4	Ō	4	0-0	0-0	1	Ō	Ö	
Dec 9	vs. Kansas City*	S	4	0	4	0-0	1-0	2	0	0	
Dec 13	at Houston	S	5	2	7	0-0	0-0	2	0	0	
Dec 24	at San Diego	S	8	0	8	0-0	0-0	1	0	0	
Dec 30	vs. Minnesota*	S	7	0	7	0-0	0-0	2	0	0	
Dec 30 Regular	vs. Minnesota* Season Totals		7 68	0 13	7 81			2 14			
Dec 30 Regular	vs. Minnesota* Season Totals PENVER (8-8)	S 15/15	7 68	13 ACKLE	7 81	0-0 0-0	0-0 3-3	14	0	0	
Dec 30 Regular 2008 D Date	vs. Minnesota* Season Totals ENVER (8-8) Opponent	S 15/15 P/S	7 68 UT	0 13 CKLE A	7 81 55	0-0 0-0 S-Yds .	0-0 3-3 I-Yds.	14 PBU	0 0 FF	0 0 FR	
Dec 30 Regular 2008 D Date Sep 8	vs. Minnesota* Season Totals DENVER (8-8) Opponent at Oakland*	S 15/15 P/S S	7 68 UT 2	0 13 ACKLE A 1	7 81 TT 3	0-0 0-0 S-Yds . 0-0	0-0 3-3 I-Yds. 0-0	PBU 0	0 0 FF 1	0 0 FR 0	
Dec 30 Regular 2008 D Date	vs. Minnesota* Season Totals ENVER (8-8) Opponent	S 15/15 P/S	7 68 UT	0 13 CKLE A	7 81 55	0-0 0-0 S-Yds .	0-0 3-3 I-Yds.	14 PBU	0 0 FF	0 0 FR	
Dec 30 Regular 2008 D Date Sep 8 Sep 14	vs. Minnesota* Season Totals DENVER (8-8) Opponent at Oakland* vs. San Diego*	S 15/15 P/S S S S	7 68 UT 2 6	0 13 A A 1 1	7 81 TT 3 7 2 9	0-0 0-0 S-Yds. 0-0 0-0	0-0 3-3 I-Yds. 0-0 1-0	PBU 0 1	0 0 FF 1 0	0 0 FR 0 0	
Dec 30 Regular 2008 D Date Sep 8 Sep 14 Sep 21 Sep 28 Oct 5	vs. Minnesota* Season Totals ENVER (8-8) Opponent at Oakland* vs. San Diego* vs. New Orleans* at Kansas City vs. Tampa Bay*	S 15/15 P/S S S S S	7 68 UT 2 6 1 6 6	0 13 A 1 1 1 3 0	7 81 TT 3 7 2 9 6	0-0 0-0 S-Yds. 0-0 0-0 0-0 0-0 0-0	0-0 3-3 I-Yds. 0-0 1-0 0-0 0-0 0-0	PBU 0 1 1 0 0	0 0 FF 1 0 0 1	0 0 FR 0 0 0 0	
Dec 30 Regular 2008 D Date Sep 8 Sep 14 Sep 21 Sep 28 Oct 5 Oct 12	vs. Minnesota* Season Totals ENVER (8.8) Opponent at Oakland* vs. San Diego* vs. New Orleans* at Kansas City vs. Tampa Bay* vs. Jacksonville	S 15/15 P/S S S S S	7 68 UT 2 6 1 6 6 8	0 13 A 1 1 1 3 0 0	7 81 TT 3 7 2 9 6 8	0-0 0-0 S-Yds. 0-0 0-0 0-0 0-0 0-0 0-0	0-0 3-3 I-Yds. 0-0 1-0 0-0 0-0 0-0 0-0	PBU 0 1 1 0 0	0 0 FF 1 0 0 1 0	FR 0 0 0 0 0 0 0 0 0 0	
Regular 2008 D Date Sep 8 Sep 14 Sep 21 Sep 28 Oct 5 Oct 12 Oct 20	vs. Minnesota* Season Totals Denver (8-8) Opponent at Oakland* vs. San Diego* vs. New Orleans* at Kansas City vs. Tampa Bay* vs. Jacksonville at New England	S 15/15 P/S S S S S	7 68 UT 2 6 1 6 6	0 13 A 1 1 1 3 0 0 2	7 81 TT 3 7 2 9 6 8 2	0-0 0-0 S-Yds. 0-0 0-0 0-0 0-0 0-0	0-0 3-3 I-Yds. 0-0 1-0 0-0 0-0 0-0	PBU 0 1 1 0 0	0 0 FF 1 0 0 1	0 0 FR 0 0 0 0	
Regular 2008 D Date Sep 8 Sep 14 Sep 21 Sep 28 Oct 5 Oct 12 Oct 20 Games 8	vs. Minnesota* Season Totals Denver (8-8) Opponent at Oakland* vs. San Diego* vs. New Orleans* at Kansas City vs. Tampa Bay* vs. Jacksonville at New England -14	S 15/15 P/S S S S S S	7 68 UT 2 6 1 6 6 8 0	0 13 A 1 1 1 3 0 0 0 2 INA	7 81 TT 3 7 2 9 6 8 2 CTIVE	0-0 0-0 S-Yds. 0-0 0-0 0-0 0-0 0-0 0-0 0-0	0-0 3-3 I-Yds. 0-0 1-0 0-0 0-0 0-0 0-0 0-0	PBU 0 1 1 0 0 0 2	0 0 FF 1 0 0 1 0 0	FR 0 0 0 0 0 0 0 0 0 0 0 0 0 0 0 0 0 0 0	
Regular 2008 D Date Sep 8 Sep 14 Sep 21 Sep 28 Oct 5 Oct 12 Oct 20	vs. Minnesota* Season Totals ENVER (8-8) Opponent at Oakland* vs. San Diego* vs. New Orleans* at Kansas City vs. Tampa Bay* vs. Jacksonville at New England i-14 vs. Buffalo	S 15/15 P/S S S S S	7 68 UT 2 6 1 6 6 8	0 13 A 1 1 1 3 0 0 2	7 81 TT 3 7 2 9 6 8 2	0-0 0-0 S-Yds. 0-0 0-0 0-0 0-0 0-0 0-0	0-0 3-3 I-Yds. 0-0 1-0 0-0 0-0 0-0 0-0	PBU 0 1 1 0 0	0 0 FF 1 0 0 1 0	FR 0 0 0 0 0 0 0 0 0 0	
Regular 2008 Date Sep 8 Sep 14 Sep 21 Sep 28 Oct 5 Oct 12 Oct 20 Games 8 Dec 21 Dec 28	vs. Minnesota* Season Totals Denver (8-8) Opponent at Oakland* vs. San Diego* vs. New Orleans* at Kansas City vs. Tampa Bay* vs. Jacksonville at New England -14	S 15/15 P/S S S S S S	7 68 UT 2 6 1 6 6 8 0 10	0 13 A 1 1 1 3 0 0 2 INA 0	7 81 TT 3 7 2 9 6 8 2 CTIVE 10	0-0 0-0 S-Yds. 0-0 0-0 0-0 0-0 0-0 0-0 1-5	0-0 3-3 I-Yds. 0-0 1-0 0-0 0-0 0-0 0-0 0-0	PBU 0 1 1 0 0 0 0 2 0 0 0 0 0 0 0 0 0 0 0 0	0 0 FF 1 0 0 1 0 0	0 0 FR 0 0 0 0 0 0	
Regular 2008 Date Sep 8 Sep 14 Sep 28 Oct 5 Oct 12 Oct 20 Games 8 Dec 21 Dec 28 Regular	vs. Minnesota* Season Totals Denver (8-8) Opponent at Oakland* vs. San Diego* vs. New Orleans* at Kansas City vs. Tampa Bay* vs. Jacksonville at New England i-14 vs. Buffalo at San Diego	S 15/15 P/S S S S S S S S S	7 68 UT 2 6 1 6 6 8 0 10 6 45	0 13 A 1 1 1 1 3 0 0 0 2 INA 0 3	7 81 TT 3 7 2 9 6 8 2 CTIVE 10 9	0-0 0-0 S-Yds. 0-0 0-0 0-0 0-0 0-0 0-0 1-5 0-0	0-0 3-3 I-Yds. 0-0 1-0 0-0 0-0 0-0 0-0 0-0 0-0	PBU 0 1 1 0 0 0 0 2 2 0 0 0	0 0 FF 1 0 0 1 0 0 0	0 0 FR 0 0 0 0 0 0 0	
Regular 2008 Date Sep 88 Sep 14 Sep 21 Sep 28 Oct 12 Oct 20 Games 8 Dec 21 Dec 28 Regular 2009 Date	vs. Minnesota* Season Totals Denver (8.8) Opponent at Oakland* vs. San Diego* vs. New Orleans* at Kansas City vs. Tampa Bay* vs. Jacksonville at New England i-14 vs. Buffalo at San Diego Season Totals	S 15/15 P/S S S S S S S S S S S S S S P/S	7 68 UT 2 6 1 6 6 8 0 10 6 45	0 13 A 1 1 1 3 0 0 0 2 INA 0 3 11	7 81 TT 3 7 2 9 6 8 2 CTIVE 10 9	0-0 0-0 S-Yds. 0-0 0-0 0-0 0-0 0-0 0-0 1-5 0-0	0-0 3-3 I-Yds. 0-0 1-0 0-0 0-0 0-0 0-0 0-0 0-0	PBU 0 1 1 0 0 0 0 2 2 0 0 0	0 0 FF 1 0 0 1 0 0 0	0 0 FR 0 0 0 0 0 0 0 0	
Dec 30 Regular 2008 D Date Sep 8 Sep 14 Sep 21 Sep 28 Oct 15 Oct 12 Oct 20 Games 8 Dec 21 Dec 28 Regular 2009 D Date Sep 13	vs. Minnesota* Season Totals ENVER (8-8) Opponent at Oakland* vs. San Diego* vs. New Orleans* at Kansas City vs. Tampa Bay* vs. Jacksonville at New England i-14 vs. Buffalo at San Diego Season Totals ENVER (8-8) Opponent at Cincinnati*	S 15/15 P/S S S S S S S S S S S S S S S S S S S	7 68 UT 2 6 1 6 6 8 0 10 6 45 UT 1	0 13 A 1 1 1 3 0 0 2 INA 0 3 3 11	7 81 TT 3 7 2 9 6 8 2 CTIVE 10 9 56	0-0 0-0 0-0 0-0 0-0 0-0 0-0 0-0 0-0 0-0	0-0 3-3 I-Yds. 0-0 1-0 0-0 0-0 0-0 0-0 0-0 1-0 I-Vds. 0-0	PBU 0 1 1 1 0 0 0 0 2 0 0 4 PBU 1	0 0 FF 1 0 0 0 0 0 0 3	0 0 FR 0 0 0 0 0 0 0 0 0 0 0 0 0 0 0 0 0	
Regular 2008 D Date Sep 14 Sep 21 Sep 28 Oct 5 Oct 12 Oct 20 Games 8 Dec 21 Dec 28 Regular 2009 D Date Sep 13 Sep 20	vs. Minnesota* Season Totals INVER (8-8) Opponent at Oakland* vs. San Diego* vs. New Orleans* at Kansas City vs. Tampa Bay* vs. Jacksonville at New England i-14 vs. Buffalo at San Diego Season Totals INVER (8-8) Opponent at Cincinnati* vs. Cleveland*	S 15/15 P/S S S S S S S S S S S S S S S S S S S	7 68 UT 2 6 1 6 6 8 0 10 6 45 UT 1 5	0 13 A 1 1 1 3 0 0 2 INA 0 3 11	7 81 37 72 99 68 82 CTIVE 10 9 56 **S** **TT 7 5	0-0 0-0 S-Yds. 0-0 0-0 0-0 0-0 0-0 0-0 1-5 0-0 S-Yds. 0-0	0-0 3-3 I-Yds. 0-0 1-0 0-0 0-0 0-0 0-0 1-0 I-Yds. 0-0 0-0	PBU 0 1 1 0 0 0 0 0 0 0 0 0 0 0 0 0 0 0 0	0 0 FF 1 0 0 0 1 0 0 3	0 0 FR 0 0 0 0 0 0 0 0 0 0 0 0 0 0 0 0 0	
Dec 30 Regular 2008 D Date Sep 8 Sep 14 Sep 21 Oct 20 Cames 8 Dec 21 Dec 28 Regular 2009 D Date Sep 13 Sep 13 Sep 27	vs. Minnesota* Season Totals Denver (8-8) Opponent at Oakland* vs. San Diego* vs. New Orleans* at Kansas City vs. Tampa Bay* vs. Jacksonville at New England -14 vs. Buffalo at San Diego Season Totals ENVER (8-8) Opponent at Cincinnati* vs. Cleveland* at Oakland*	S 15/15 P/S S S S S S S S S S S S S S S S S S S	7 68 UT 2 6 1 6 6 8 0 10 6 45 UT 1 5 1	0 13 A 1 1 1 1 3 0 0 2 INA 0 3 11	7 81 TT 37 7 2 9 68 8 2 CTIVE 10 9 56 TT 7 5 1	0-0 0-0 0-0 S-Yds. 0-0 0-0 0-0 0-0 0-0 1-5 0-0 S-Yds. 0-0 0-0	0-0 3-3 I-Yds. 0-0 0-0 0-0 0-0 0-0 0-0 1-0 I-Vds. 0-0 0-0 0-0 0-0 0-0 0-0 0-0 0-0	PBU 0 1 1 0 0 0 0 0 0 0 0 0 0 0 0 0 0 0 0	0 0 FF 1 0 0 1 0 0 0 3 FF 0 0	0 0 FR 0 0 0 0 0 0 0 0 0 0 0 0 0 0 0 0 0	
Dec 30 Regular 2008 D Date Sep 8 Sep 14 Sep 21 Sep 28 Oct 15 Oct 12 Oct 20 Games 8 Dec 21 Dec 28 Regular 2009 D Date Sep 13 Sep 20 Sep 27 Oct 4	vs. Minnesota* Season Totals ENVER (8-8) Opponent at Oakland* vs. San Diego* vs. New Orleans* at Kansas City vs. Jacksonville at New England -1-14 vs. Buffalo at San Diego Season Totals ENVER (8-8) Opponent at Cincinnati* vs. Cleveland* at Oakland* vs. Dallas*	S 15/15 P/S S S S S S S S S S S S S S S S S S S	7 68 UT 2 6 1 6 8 0 10 6 45 UT 1 5 1 8	0 13 A 1 1 1 1 3 0 0 2 INA 0 3 11 1 4 6 0 0	7 81 TT 3 7 2 9 6 8 2 CTIVE 10 9 56 TT 7 5 1 8	0-0 0-0 0-0 S-Yds. 0-0 0-0 0-0 0-0 0-0 1-5 0-0 1-5 S-Yds. 0-0 0-0 0-0 0-0	0-0 3-3 I-Yds. 0-0 1-0 0-0 0-0 0-0 0-0 1-0 I-Vds. 0-0 0-0 0-0 1-0	PBU 0 1 1 0 0 0 0 0 0 0 0 0 0 0 0 0 0 0 0	0 0 FF 1 0 0 0 1 0 0 3 FF 0 0 0	0 0 FR 0 0 0 0 0 0 0 0 0 0 0 0 0 0 0 0 0	
Dec 30 Regular 2008 Date Sep 8 Sep 14 Sep 21 Sep 28 Oct 5 Oct 12 Oct 20 Games 8 Dec 21 Dec 28 Regular 2009 Date Sep 13 Sep 20 Sep 27 Oct 4 Oct 11	vs. Minnesota* Season Totals INVER (8-8) Opponent at Oakland* vs. San Diego* vs. New Orleans* at Kansas City vs. Tampa Bay* vs. Jacksonville at New England i-14 vs. Buffalo at San Diego Season Totals INVER (8-8) Opponent at Cincinnati* vs. Cleveland* at Oakland* vs. Dallas* vs. New England*	S 15/15 P/S S S S S S S S S S S S S S S S S S S	7 68 UT 2 6 1 6 8 0 10 6 45 UT 1 5 1 8 2 2	0 13 A 1 1 1 1 3 0 0 2 INA 0 3 11 A 6 0 0 0 0 0 0 0 0 0 0 0 0 0 0 0 0 0 0	7 81 TT 3 7 2 9 6 8 8 2 CTIVE 10 9 56 TT 7 5 1 8 2	0-0 0-0 0-0 S-Yds. 0-0 0-0 0-0 0-0 0-0 1-5 0-0 1-5 S-Yds. 0-0 0-0 0-0 0-0 0-0 0-0 0-0 0-0	0-0 3-3 I-Yds. 0-0 1-0 0-0 0-0 0-0 0-0 1-0 I-Yds. 0-0 0-0 0-0 1-0	PBU 0 1 1 0 0 0 0 0 0 0 0 0 0 0 0 0 0 0 0	0 0 FF 1 0 0 0 1 1 0 0 0 3 FF 0 0 0 0 0	0 0 FR 0 0 0 0 0 0 0 0 0 0 0 0 0 0 0 0 0	
Dec 30 Regular 2008 D Date Sep 8 Sep 14 Sep 21 Oct 20 Games 8 Dec 21 Dec 28 Regular 2009 D Date Sep 13 Sep 20 Oct 4 Oct 11 Oct 19	vs. Minnesota* Season Totals DIVER (8-8) Opponent at Oakland* vs. San Diego* vs. New Orleans* at Kansas City vs. Tampa Bay* vs. Jacksonville at New England -1-14 vs. Buffalo at San Diego Season Totals Dipponent at Cincinnati* vs. Cleveland* at Oakland* vs. Dallas* vs. New England* at San Diego at San Diego Totals Tot	S 15/15 P/S S S S S S S S S S S S S S S S S S S	7 68 UT 2 6 1 6 6 8 0 10 6 45 UT 1 5 1 8 2 7	0 13 A 1 1 1 1 3 0 0 2 INA 0 3 3 11	7 81 TT 3 7 2 9 6 8 2 CTIVE 10 9 56 TT 7 5 1 8 2 7	0-0 0-0 0-0 S-Yds. 0-0 0-0 0-0 0-0 0-0 1-5 0-0 0-0 0-0 0-0 0-0 0-0 0-0 0-0 0-0 0	0-0 3-3 I-Yds. 0-0 0-0 0-0 0-0 0-0 1-0 I-Yds. 0-0 0-0 1-0 0-0 0-0 0-0 0-0 0-0 0-0 0-0	PBU 0 1 1 0 0 0 0 0 0 0 0 0 0 0 0 0 0 0 0	0 0 FF 1 0 0 0 1 0 0 0 3 FF 0 0 0 0 0	FR 0 0 0 0 0 0 0 0 0 0 0 0 0 0 0 0 0 0 0	
Dec 30 Regular 2008 D Date Sep 8 Sep 14 Sep 21 Sep 28 Oct 12 Oct 20 Games 8 Dec 21 Dec 28 Regular 2009 D Date Sep 13 Sep 20 Sep 27 Oct 4 Oct 11 Oct 19 Nov 1	vs. Minnesota* Season Totals ENVER (8-8) Opponent at Oakland* vs. San Diego* vs. New Orleans* at Kansas City vs. Jacksonville at New England -1-14 vs. Buffalo at San Diego Season Totals ENVER (8-8) Opponent at Cincinnati* vs. Cleveland* at Oakland* vs. Dallas* vs. New England at San Diego Augusta San Diego Season Totals	S 15/15 P/S S S S S S S S S S S S S S S S S S S	7 68 UT 2 6 1 6 6 8 0 10 6 45 UT 1 5 1 8 2 7 7 3	0 13 A 1 1 1 1 3 0 0 2 INA 0 3 11 1 4 6 0 0 0 0 0 0 0 0 0 0 0 0 0 0 0 0 0 0	7 81 TT 3 7 2 9 6 8 2 CTIVE 10 9 56 TT 7 5 1 8 2 7 3	0-0 0-0 0-0 0-0 0-0 0-0 0-0 0-0 0-0 1-5 0-0 1-5 S-Yds. 0-0 0-0 0-0 0-0 0-0 0-0 0-0 0-0	0-0 3-3 I-Yds. 0-0 1-0 0-0 0-0 0-0 0-0 1-0 I-Yds. 0-0 0-0 1-3 0-0 0-0 0-0	PBU 0 1 1 0 0 0 2 0 0 0 4 PBU 1 1 0 0 4 1 1 1 0 0 0 0 0 0 0 0 0 0 0 0	0 0 FF 1 0 0 0 1 0 0 0 3 FF 0 0 0 0 0	FR 0 0 0 0 0 0 0 0 0 0 0 0 0 0 0 0 0 0 0	
Dec 30 Regular 2008 D Date Sep 8 Sep 14 Sep 21 Oct 20 Ct 20 Ct 20 Games 8 Dec 21 Dec 28 Dec 28 Regular 2009 D Date Sep 13 Sep 20 Sep 27 Oct 4 Oct 19 Nov 1 Nov 9 Nov 15	vs. Minnesota* Season Totals DIVER (8-8) Opponent at Oakland* vs. San Diego* vs. New Orleans* at Kansas City vs. Tampa Bay* vs. Jacksonville at New England -1-14 vs. Buffalo at San Diego Season Totals Dipponent at Cincinnati* vs. Cleveland* at Oakland* vs. Dallas* vs. New England* at San Diego at San Diego Totals Tot	S 15/15 P/S S S S S S S S S S S S S S S S S S S	7 68 UT 2 6 1 6 6 8 0 10 6 45 UT 1 5 1 8 2 7 7 3 10 2 2	0 13 A 1 1 1 1 3 0 0 2 INA 0 3 3 11	7 81 TT 3 7 2 9 6 8 2 CTIVE 10 9 56 TT 7 5 1 8 2 7	0-0 0-0 0-0 S-Yds. 0-0 0-0 0-0 0-0 0-0 1-5 0-0 0-0 0-0 0-0 0-0 0-0 0-0 0-0 0-0 0	0-0 3-3 I-Yds. 0-0 0-0 0-0 0-0 0-0 1-0 I-Yds. 0-0 0-0 0-0 0-0 0-0 0-0 0-0 0-0 0-0 0-	PBU 0 1 1 0 0 0 0 2 2 0 0 0 4 PBU 1 1 0 0 4 4 1 1 1 1	0 0 FF 1 0 0 0 1 0 0 0 3 FF 0 0 0 0 0	FR 0 0 0 0 0 0 0 0 0 0 0 0 0 0 0 0 0 0 0	
Dec 30 Regular 2008 D Date Sep 8 Sep 14 Sep 21 Sep 28 Oct 20 Games 8 Dec 21 Dec 28 Regular 2009 D Date Sep 13 Sep 20 Oct 4 Oct 11 Oct 19 Oct 4 Oct 11 Nov 9 Nov 15 Nov 22	vs. Minnesota* Season Totals Doponent at Oakland* vs. San Diego* vs. New Orleans* at Kansas City vs. Jacksonville at New England -14 vs. Buffalo at San Diego Season Totals ENVER (8.8) Opponent at Cincinnati* vs. Cleveland* at Oakland* vs. Dallas* vs. New England at San Diego Autoria Cincinnati* vs. Cleveland* at Oakland* vs. Dallas* vs. New England* at San Diego at San Diego at Baltimore vs. Pittsburgh at Washington vs. San Diego vs. San Diego	S 15/15 P/S S S S S S S S S S S S S S S S S S S	7 68 UT 2 6 1 6 6 8 0 10 6 45 UT 1 5 1 8 2 2 7 7 3 10 2 6 6	0 13 A 1 1 1 1 3 0 0 2 INA 0 3 1 1 1 1 4 6 0 0 0 0 0 0 0 0 0 0 0 0 0 0 0 0 0 0	7 81 TT 3 7 2 9 6 8 2 CTIVE 10 9 56 TT 7 5 1 8 2 7 3 12 4 6	0-0 0-0 0-0 0-0 0-0 0-0 0-0 0-0 0-0 1-5 0-0 0-0 0-0 0-0 0-0 0-0 0-0 0-0 0-0 0	0-0 3-3 I-Yds. 0-0 0-0 0-0 0-0 0-0 1-0 I-Yds. 0-0 0-0 0-0 0-0 0-0 0-0 0-0 0-0 0-0 0-	PBU 0 1 1 0 0 0 0 0 0 0 0 0 0 0 0 0 0 0 0	0 0 FF 1 0 0 0 0 0 1 0 0 3 FF 0 0 0 0 0 0 0 0 0 0 0 0 0 0 0 0 0 0	FR 0 0 0 0 0 0 0 0 0 0 0 0 0 0 0 0 0 0 0	
Dec 30 Regular 2008 Date Sep 8 Sep 14 Sep 21 Sep 28 Oct 5 Oct 12 Oct 20 Games 8 Dec 21 Dec 28 Regular 2009 Date Sep 27 Oct 11 Oct 19 Nov 15 Nov 9 Nov 15 Nov 26	vs. Minnesota* Season Totals Dyponent at Oakland* vs. San Diego* vs. New Orleans* at Kansas City vs. Tampa Bay* vs. Jacksonville at New England -14 vs. Buffalo at San Diego Season Totals ENVER (8-8) Opponent at Cincinnati* vs. Cleveland* at Oakland* vs. Dallas* vs. New England* at San Diego* at Baltimore vs. Pittsburgh at Washington vs. San Diego vs. N.Y. Giants*	S 15/15 P/S S S S S S S S S S S S S S S S S S S	7 68 UT 2 6 6 8 0 10 6 45 UT 1 5 1 8 2 2 7 3 10 2 6 4	0 13 A 1 1 1 1 1 3 0 0 2 INA 0 3 3 11	7 81 TT 3 7 2 9 6 8 2 2 CTIVE 10 9 56 5 11 7 7 5 1 1 8 2 7 7 7 7 7 7 7 7 7 7 7 7 7 7 7 7 7 7	0-0 0-0 0-0 0-0 0-0 0-0 0-0 0-0 0-0 1-5 0-0 0-0 0-0 0-0 0-0 0-0 0-0 0-0 0-0 0	0-0 3-3 I-Yds. 0-0 0-0 0-0 0-0 0-0 1-0 I-Yds. 0-0 0-0 0-0 0-0 0-0 0-0 0-0 0-0 0-0 0-	PBU 0 1 1 0 0 0 0 2 0 0 0 0 0 0 0 0 0 0 0 0	0 0 FF 1 0 0 0 1 0 0 3 FF 0 0 0 0 0 0 0 0 0 0 0 0 0 0 0	FR 0 0 0 0 0 0 0 0 0 0 0 0 0 0 0 0 0 0 0	
Dec 30 Regular 2008 D Date Sep 8 Sep 14 Sep 21 Oct 20 Games 8 Dec 21 Dec 28 Regular 2009 D Date Sep 13 Sep 20 Oct 10 Oct 11 Nov 9 Nov 15 Nov 22 Nov 22 Nov 22 Nov 26 Dec 6	vs. Minnesota* Season Totals Diver (8-8) Opponent at Oakland* vs. San Diego* vs. New Orleans* at Kansas City vs. Tampa Bay* vs. Jacksonville at New England i-14 vs. Buffalo at San Diego Season Totals Diponent at Cincinnati* vs. Cieveland* at Oakland* vs. Dallas* vs. New England* at San Diego ta San Diego vs. Pittsburgh at Washington vs. San Diego vs. N.Y. Giants* at Kansas City*	S 15/15 P/S S S S S S S S S S S S S S S S S S S	7 68 UT 2 6 1 6 6 8 0 10 6 45 UT 1 5 1 8 2 7 7 3 10 2 6 4 1 1	0 13 A 1 1 1 1 3 0 0 2 INA 0 3 3 11 A 6 0 0 0 0 0 0 0 0 0 0 0 0 0 0 0 0 0 0	7 81 TT 37 29 66 8 2 CTIVE 10 9 56 TT 7 5 1 8 2 7 3 12 4 6 4 1	0-0 0-0 0-0 0-0 0-0 0-0 0-0 0-0 0-0 1-5 0-0 0-0 0-0 0-0 0-0 0-0 0-0 0-0 0-0 0	0-0 3-3 I-Yds. 0-0 0-0 0-0 0-0 0-0 1-0 I-Yds. 0-0 0-0 0-0 0-0 0-0 0-0 0-0 0-0 0-0 0-	PBU 0 1 1 0 0 0 0 2 2 0 0 4 1 1 1 0 0 0 0 0 0 0 0 0 0 0 0 0 0	0 0 FF 1 0 0 0 1 0 0 3 FF 0 0 0 0 0 0 0 0 0 0 0 0 0 0 0 0 0 0	FR 0 0 0 0 0 0 0 0 0 0 0 0 0 0 0 0 0 0 0	
Dec 30 Regular 2008 D Date Sep 8 Sep 14 Sep 21 Sep 26 Oct 12 Oct 20 Games 8 Dec 21 Dec 28 Regular 2009 D Date Sep 13 Sep 20 Ct 4 Oct 11 Nov 9 Nov 1 Nov 9 Nov 15 Nov 22 Nov 26 Dec 6 Dec 6 Dec 13	vs. Minnesota* Season Totals ENVER (8-8) Opponent at Oakland* vs. San Diego* vs. New Orleans* at Kansas City vs. Tampa Bay* vs. Jacksonville at New England -1-14 vs. Buffalo at San Diego Season Totals ENVER (8-8) Opponent at Cincinnati* vs. Cleveland* at Oakland* vs. Dallas* vs. New England* at San Diego at San Diego vs. New England at San Diego vs. New England at San Diego vs. New Geveland at San Diego vs. New Geveland at San Diego vs. N.Y. Giants* at Kansas City* at Indianapolis	S 15/15 P/S S S S S S S S S S S S S S S S S S S	7 68 UT 2 6 1 6 6 8 0 10 6 45 UT 1 5 1 8 2 2 7 3 10 2 6 4 1 3 3	0 13 A 1 1 1 1 3 0 0 2 INA 0 3 3 11 A 6 0 0 0 0 0 0 0 0 0 0 0 0 0 0 0 0 0 0	7 81 TT 3 7 2 9 6 8 2 CTIVE 10 9 56 TT 7 5 1 8 2 7 3 12 4 6 4 1 3	S-Yds. 0-0 0-0 0-0 0-0 0-0 0-0 0-0 1-5 0-0 0-0 0-0 0-0 0-0 0-0 0-0 0-0 0-0 0	0-0 3-3 I-Yds. 0-0 0-0 0-0 0-0 0-0 1-0 I-Yds. 0-0 0-0 0-0 0-0 0-0 0-0 0-0 0-0 0-0 0-	PBU 0 1 1 0 0 0 0 2 0 0 0 0 0 0 0 0 0 0 0 0	0 0 FF 1 0 0 0 0 0 1 0 0 0 0 0 0 0 0 0 0 0 0 0	FR 0 0 0 0 0 0 0 0 0 0 0 0 0 0 0 0 0 0 0	
Dec 30 Regular 2008 Date Sep 8 Sep 14 Sep 21 Sep 28 Oct 5 Oct 12 Oct 20 Games 8 Dec 21 Dec 28 Regular 2009 Date Sep 20 Sep 27 Oct 4 Oct 11 Oct 19 Nov 15 Nov 26 Dec 6 Dec 13 Dec 10 Dec 13 Dec 20	vs. Minnesota* Season Totals Dyponent at Oakland* vs. San Diego* vs. New Orleans* at Kansas City vs. Tampa Bay* vs. Jacksonville at New England -14 vs. Buffalo at San Diego Season Totals ENVER (8-8) Opponent at Cincinnati* vs. Cleveland* at Oakland* vs. Dallas* vs. Dallas* vs. New England* at San Diego at Baltimore vs. Pittsburgh at Washington vs. San Diego vs. N.Y. Giants* at Kansas City* at Indianapolis vs. Oakland	S 15/15 P/S S S S S S S S S S S S S S S S S S S	7 68 UT 2 6 1 6 6 8 0 10 6 45 UT 1 5 1 8 2 2 7 3 10 2 6 4 1 1 3 3 4	0 13 A 1 1 1 1 1 3 0 0 2 INA 0 0 3 11 4 6 0 0 0 0 0 0 0 0 0 0 0 0 0 0 0 0 0 0	7 81 TT 3 7 2 9 6 8 2 CTIVE 10 9 56 TT 7 5 1 8 2 7 3 12 4 6 4 1 3 4	0-0 0-0 0-0 0-0 0-0 0-0 0-0 0-0 0-0 1-5 0-0 0-0 0-0 0-0 0-0 0-0 0-0 0-0 0-0 0	0-0 3-3 I-Yds. 0-0 0-0 0-0 0-0 0-0 1-0 I-Yds. 0-0 0-0 0-0 0-0 0-0 0-0 0-0 0-0 0-0 0-	PBU 0 1 1 0 0 0 0 2 0 0 0 0 0 0 0 0 0 0 0 0	0 0 FF 1 0 0 0 1 0 0 3 FF 0 0 0 0 0 0 0 0 0 0 0 0 0 0 0	FR 0 0 0 0 0 0 0 0 0 0 0 0 0 0 0 0 0 0 0	
Dec 30 Regular 2008 Date Sep 88 Sep 14 Sep 21 Sep 28 Oct 5 Oct 12 Games 8 Dec 21 Dec 28 Regular 2009 Date Sep 13 Sep 20 Oct 10 Oct 11 Nov 9 Nov 1 Nov 1 Nov 22 Nov 26 Dec 13 Dec 27	vs. Minnesota* Season Totals Diver (8-8) Opponent at Oakland* vs. San Diego* vs. New Orleans* at Kansas City vs. Tampa Bay* vs. Jacksonville at New England 1-14 vs. Buffala at San Diego Season Totals Dipponent at Cincinnati* vs. Cleveland* at Oakland* vs. Dallas* vs. New England* at San Diego at San Diego tat San Diego vs. Alta San Diego tat Washington vs. San Diego vs. N.Y. Giants* at Kansas City* at Indianapolis vs. Oakland at Philadelphia	S 15/15 P/S S S S S S S S S S S S S S S S S S S	7 68 UT 26 10 66 80 10 645 UT 1 5 1 8 2 7 3 10 2 6 4 1 3 4 3	0 13 A 1 1 1 1 3 0 0 2 INA 0 3 3 11 4 6 0 0 0 0 0 0 0 0 0 0 0 0 0 0 0 0 0 0	7 81 TT 37 29 66 82 2CTIVE 10 9 56 TT 7 5 1 8 2 7 3 12 4 6 4 1 3 4 3	0-0 0-0 0-0 0-0 0-0 0-0 0-0 0-0 0-0 1-5 S-Yds. 0-0 0-0 0-0 0-0 0-0 0-0 0-0 0-0 0-0 0-	0-0 3-3 I-Yds. 0-0 0-0 0-0 0-0 0-0 1-0 I-Yds. 0-0 0-0 0-0 0-0 0-0 0-0 0-0 0-0 0-0 0-	PBU 0 1 1 0 0 0 0 2 2 0 0 0 4 1 1 1 0 0 0 0 0 0 0 0 0 0 0 0 0	0 0 FF 1 0 0 0 1 0 0 3 FF 0 0 0 0 0 0 0 0 0 0 0 0 0 0 0 0 0 0	FR 0 0 0 0 0 0 0 0 0 0 0 0 0 0 0 0 0 0 0	
Dec 30 Regular 2008 D Date Sep 8 Sep 14 Sep 21 Oct 20 Games 8 Dec 21 Dec 28 Dec 29 Date Sep 13 Sep 20 Sep 27 Oct 4 Oct 19 Nov 1 Nov 9 Nov 15 Nov 22 Nov 26 Dec 13 Dec 13 Dec 27 Jan 3	vs. Minnesota* Season Totals Dyponent at Oakland* vs. San Diego* vs. New Orleans* at Kansas City vs. Tampa Bay* vs. Jacksonville at New England -14 vs. Buffalo at San Diego Season Totals ENVER (8-8) Opponent at Cincinnati* vs. Cleveland* at Oakland* vs. Dallas* vs. Dallas* vs. New England* at San Diego at Baltimore vs. Pittsburgh at Washington vs. San Diego vs. N.Y. Giants* at Kansas City* at Indianapolis vs. Oakland	S 15/15 P/S S S S S S S S S S S S S S S S S S S	7 68 UT 2 6 1 6 6 8 0 10 6 45 UT 1 5 1 8 2 2 7 3 10 2 6 4 1 1 3 3 4	0 13 A 1 1 1 1 1 3 0 0 2 INA 0 0 3 11 4 6 0 0 0 0 0 0 0 0 0 0 0 0 0 0 0 0 0 0	7 81 TT 3 7 2 9 6 8 2 CTIVE 10 9 56 TT 7 5 1 8 2 7 3 12 4 6 4 1 3 4	0-0 0-0 0-0 0-0 0-0 0-0 0-0 0-0 0-0 1-5 0-0 0-0 0-0 0-0 0-0 0-0 0-0 0-0 0-0 0	0-0 3-3 I-Yds. 0-0 0-0 0-0 0-0 0-0 1-0 I-Yds. 0-0 0-0 0-0 0-0 0-0 0-0 0-0 0-0 0-0 0-	PBU 0 1 1 0 0 0 0 2 0 0 0 0 0 0 0 0 0 0 0 0	0 0 FF 1 0 0 0 1 0 0 3 FF 0 0 0 0 0 0 0 0 0 0 0 0 0 0 0	FR 0 0 0 0 0 0 0 0 0 0 0 0 0 0 0 0 0 0 0	

5-9 • 220 • 2ND YR. • MARYLAND

BORN: June 19, 1985, in Teaneck, N.J.

HIGH SCHOOL: Teaneck High School, Teaneck, N.J.

Acquired: Free Agent, 2009

NFL YEAR: 2nd . YEAR WITH BRONCOS: 1st

NFL GAMES PLAYED/STARTED: 1/0 • POSTSEASON: 0/0

UNNING

BALL AT A GLANCE:

- A second-year running back who finished the 2009 season on the Broncos' practice squad after seeing time on the Titans' practice squad and competing in the Colts' training camp earlier in the year.
- Played one game for his NFL career, registering 83 yards on 13 carries (6.4 avg.) as a rookie for Indianapolis in its 2008 regular-season finale vs. Tennessee (12/28/08).
- Competed on the practice squads of the Rams and Colts as a rookie in 2008.
- Finished his career at the University of Maryland ranked fourth in school history in rushing yards (2,487) and tied for fourth in school annals in rushing touchdowns (26).
- Joined the Broncos as a practice-squad signee on Nov. 3, 2009.
- Entered the NFL with St. Louis as a college free agent on May 15, 2008.

CAREER TRANSACTIONS: Signed by St. Louis as a college free agent 5/15/08: Waived by St. Louis 8/30/08: Signed by St. Louis (practice squad) 9/1/08; Waived by St. Louis 9/30/08; Signed by Indianapolis (practice squad) 10/15/08; Signed by Indianapolis (active roster) 12/26/08; Waived by Indianapolis 9/5/09; Signed by Tennessee (practice squad) 10/8/09; Waived by Tennessee 10/27/09; Signed by Denver (practice squad) 11/3/09: Signed by Denver to a future contract 1/4/10.



2009: Ball finished the year on Denver's practice squad after he was signed by the club on Nov. 3... Began the year in training camp with Indianapolis but was waived on Sept. 5... Signed by Tennessee to its practice squad on Oct. 8 and spent three weeks with that group before he was waived on Oct. 27.

2008: Ball. who entered the NFL with St. Louis as a college free agent on May 15, appeared in one game with Indianapolis as a rookie... Totaled 13 carries for 83 yards (6.4 avg.), including a 23-yard run, with a 5-yard catch in the Colts' regular-season finale vs. Ten. (12/28)... Declared inactive for Indianapolis' AFC Wild Card Game at S.D. (1/3)... Began the year on St. Louis' practice squad but was waived on Sept. 30... Joined the Colts' practice squad on Oct. 15 and was signed to their active roster on Dec. 26.

COLLEGE: Ball played 41 career games (19 starts) at the University of Maryland, totaling 549 carries for 2.487 yards (4.5 avg.) with 26 touchdowns... Ranked fourth in school history in career rushing yards and tied for fourth in school annals in rushing scores... Totaled 768 yards on 182 carries (4.2 avg.) with 12 touchdowns along with 18 catches for 88 yards (4.9 avg.) as a senior... Saw action in 13 games (11 starts) as a junior and compiled 815 vards on 174 attempts (4.7 avg.) with eight scores while making 11 grabs for 60 yards (5.5 avg.)... Chosen second-team All-Atlantic Coast Conference as a sophomore after posting 903 yards on 189 carries (4.8 avg.) with six touchdowns while catching 18 passes for 153 yards (8.5 avg.)... Appeared in four games as a redshirt freshman.

PERSONAL: Ball rushed for 3,403 yards and 39 touchdowns during his career at Teaneck High School in Teaneck, N.J.... Totaled 240 carries for 1,473 yards (6.1 avg.) with 18 touchdowns as a senior to earn first-team all-state, all-county and all-league honors... Posted 171 carries for 1,591 yards (9.3 avg.) with 20 touchdowns as a junior... Ran track and played baseball in high school... Received a bachelor's degree in family studies with a community health minor from Maryland... Lance Ball was born on June 19, 1985, in Teaneck, N.J.

BALL'S REGULAR SEASON RECORD

RECEIVING **SCORING** No. Yds. Avg. LG TD 1 5 5.0 5 0 G Yds. Avg. LG TD TD TDr TDp TDrt 2pt Pts. Club Year Ind./Stl. 0 13 83 6.4 23 0 0 0 Den./Ten. PRACTICE SQUAD **CAREER TOTALS** 23 5 5.0 5 0 0 - 1

BALL'S SINGLE GAME HIGHS

(Postseason in parentheses)

Rushes — 18 vs. Tennessee, 12/28/08 (none). Rushing yards — 83 vs. Tennessee, 12/28/08 (none). Longest rush — 23 vs. Tennessee, 12/28/08 (none). Rushing touchdowns — None (none). Receptions — 1 vs. Tennessee, 12/28/08 (none). Receiving yards — 5 vs. Tennessee, 12/28/08 (none). Longest reception — 5 vs. Tennessee, 12/28/08 (none). Receiving touchdowns - None (none).



6-3 • 310 • 9TH YR. • COLORADO

BORN: April 18, 1979, in Orangevale, Calif.

HIGH SCHOOL: Bella Vista High School, Fair Oaks, Calif Acquired: Unrestricted Free Agent (Baltimore), 2010

NFL YEAR: 9th . YEAR WITH BRONCOS: 1st

NFL GAMES PLAYED/STARTED: 113/27 • POSTSEASON: 5/3

Defensive Line

BANNAN AT A GLANCE:

- · A ninth-vear defensive lineman in his first year with the Broncos after being part of a Baltimore defense during the last four seasons that ranked first in the NFL in yards per carry (3.3), second in rushing yards (82.4 ypg.) and second in total yards (281.8 ypg.).
- Owns 230 career tackles (138 solo) and has appeared in at least 15 games five times during his NFL career with Buffalo (2002-05) and Baltimore (2006-09).
- Played all 16 games for the second consecutive season with the Ravens in 2009, helping the defense lead the NFL in yards per rush (3.4) and rank third in the league scoring defense (16.3 ppg.).
- Started a career-high 15 games for the Ravens in 2008, totaling a personal-best 56 tackles (30 solo) to help the club advance to the AFC Championship Game.
- Contributed to a Baltimore defense in 2007 that limited opponents to the fourth-lowest yards per rush average (2.8) since the 1970 NFL merger.
- Appeared in all 16 games (7 starts) during his final year with the Bills in 2005, registering 38 tackles (28 solo) and 1.5 sacks.
- Named first-team All-Big 12 Conference as a senior at the University of Colorado, where he was a four-year starter.
- Joined the Broncos as an unrestricted free agent on March 5, 2010.
- Selected by Buffalo in the fifth round (139th overall) of the 2002 NFL Draft.

CAREER TRANSACTIONS: Signed by Buffalo as a draft choice 6/21/02; Signed by Baltimore as an unrestricted free agent 3/14/06; Placed on injured reserve (toe) by Baltimore 12/4/06; Signed by Denver as an unrestricted free agent 3/5/10.



2009: Bannan appeared in all 16 games (2 starts) for the second consecutive season for Baltimore, totaling 37 tackles (23 solo) to help the Ravens lead the NFL in yards per rushing attempt (3.4) and place third in the league in both total yards (300.5 ypg.) and total points (16.3 ppg.)... Appeared in both of the Ravens' playoff contests, registering one tackle in their AFC Divisional Playoff Game at Ind. (1/16).

2008: Bannan started a personal-best 15 games and appeared in all 16 contests for the Rayens, registering a career-high 56 tackles (30 solo), one sack (6 yds.), one interception and three pass breakups... Totaled 11 tackles (9 solo) in three postseason starts, helping the team reach the AFC Championship Game... Helped Baltimore rank second in the NFL in yards per game (261.1), third in yards per play (4.5), third in rushing average (3.6) and fifth in rushing yards per game (81.4)... Posted at least four tackles eight times during the regular season and in both playoff games... Intercepted his first pass vs. Ten. (10/5).

2007: Bannan played 15 games (1 start) for Baltimore, registering 37 tackles (19 solo), two sacks (4 vds.) and one forced fumble... Helped the Ravens lead the NFL by allowing only 2.8 yards per rush that marked the fourthlowest such mark for a season since the 1970 NFL merger.

2006: Bannan, who joined Baltimore as an unrestricted free agent on March 14, totaled 20 tackles (13 solo) and one forced fumble in 11 games (1 start) before being placed on injured reserve on Dec. 4 with a toe injury.

2005: In his fourth season with the Bills, Bannan totaled 38 tackles (28 solo) and 1.5 sacks (11.5 vds.) while playing all 16 games (7 starts) for the first time in his career.

2004: Bannan played 10 games (0 starts) for the Bills, posting one solo tackle... Saw action as an offensive guard in goal-line situations.

2003: Bannan appeared in the final 14 games (1 start) for Buffalo after being declared inactive for the first two contests of the season... Finished the year with 11 tackles (6 solo)... Made his first NFL start in place of Sam Adams (ankle) at NYJ (10/12).

2002: Selected by Buffalo in the fifth round (139th overall) of the 2002 NFL Draft, Bannan played 15 games (0 starts) for the Bills as a rookie and totaled 30 tackles (18 solo), one sack (7 yds.) and one fumble recovery... Posted his first NFL sack with a takedown of David Carr at Hou. (10/13).

COLLEGE: Bannan started during all four years at the University of Colorado and did not miss a game during his final three years... Finished his career with 158 tackles (103 solo), eight sacks (40 yds.) and 26 tackles for a loss (87 yds.)... Earned first-team All-Big 12 Conference honors from the league's coaches and second-team allconference accolades from the Associated Press as a senior... Received the Regiment Award, given by coaches to the player who made the greatest contribution with the least recognition, as a senior.

PERSONAL: Bannan played a total of eight different positions and earned All-America honors as a senior at Bella Vista High School in Fair Oaks, Calif.... Selected as the Sacramento City Defensive Player of the Year as a senior... Selected as team captain three times... Named the team's defensive lineman of the Year as a sophomore after playing organized football for the first time as a freshman... Lettered twice in basketball at center and forward, and was named the team's MVP as a junior... Majored in communications at Colorado... Justin Bannan was born on April 18, 1979, in Orangevale, Calif.

	BANNAN'S REGULAR SEASON RECORD														
Year	Club	G	S	UT	Α	TT	S-Yds.	I-Yds.	PBU	FF	FR	TD-Int.	TD-FR	S	Pts.
2002	Buffalo	15	0	18	12	30	1-7	0-0	0	0	1	0	0	0	0
2003	Buffalo	14	1	6	5	11	0-0	0-0	0	0	0	0	0	0	0
2004	Buffalo	10	0	1	0	1	0-0	0-0	0	0	0	0	0	0	0
2005	Buffalo	16	7	28	10	38	1.5-11.5	0-0	0	0	0	0	0	0	0
2006	Baltimore	11	1	13	7	20	0-0	0-0	0	1	0	0	0	0	0
2007	Baltimore	15	1	19	18	37	2-4	0-0	0	1	0	0	0	0	0
2008	Baltimore	16	15	30	26	56	1-6	14	3	0	0	0	0	0	0
2009	Baltimore	16	2	23	14	37	0-0	0-0	0	0	0	0	0	0	0
CARE	ER TOTALS	113	27	138	92	230	5.5-28.5	14	3	2	- 1	0	0	0	0

			В	ANN	AN	'S P	OSTS	EASC	ON F	REC	OR	D			
Year	Club	G	S	UT	Α	TT	S-Yds.	I-Yds.	PBU	FF	FR	TD-Int.	TD-FR	S	Pts.
2006															
2008	Baltimore	3	3	9	2	11	0-0	0-Ò	0	0	0	0	0	0	0
2009	Baltimore	2	0	1	0	1	0-0	0-0	0	0	0	0	0	0	0
CAREE	R TOTALS	5	3	10	2	12	0-0	0-0	0	0	0	0	0	0	0

BANNAN'S SINGLE-GAME HIGHS

(Postseason in parentheses)

Sacks — 1, five times, last vs. Cincinnati 9/7/08 (none). Sack yards — 8 vs. Kansas City, 11/13/05 (none). Interceptions — 1 vs. Tennessee, 10/5/08 (none). Interception return yards — -4 vs. Tennessee, 10/5/08 (none).

JUSTIN BANNAN'S CAREER GAME-BY-GAME

(Viotorian	asterisked)	ı

				(Victo	ries aster	risked)					
2002 B	UFFALO (8-8)		TA	CKLE	S						
Date	Opponent	P/S	UT	Α	TT	S-Yds.	I-Yds.	PBU	FF	FR	
Sep 8	vs. N.Y. Jets	Р	1	0	1	0-0	0-0	0	0	0	
Sep 15	at Minnesota*	Р	4	1	5	0-0	0-0	0	0	1	
Sep 22	at Denver	Р	0	0	0	0-0	0-0	0	0	0	
Sep 29	vs. Chicago	Р	0	1	1	0-0	0-0	0	0	0	
Oct 6	vs. Oakland	Р	0	0	0	0-0	0-0	0	0	0	
Oct 13	at Houston*	Р	2	1	3	1-7	0-0	0	0	0	
Games 7	-8	Р	1	1	2	0-0	0-0	0	0	0	
Nov 3	vs. New England	Р	2	1		0-0	0-0	0	0	0	
Nov 17	at Kansas City	Р	0	2	2	0-0	0-0	0	0	0	
Nov 24	at N.Y. Jets			INA	CTIVE						
Dec 1	vs. Miami*	Р	2	1	3	0-0	0-0	0	0	0	
Games 1		Р	1	1	2	0-0	0-0	0	0	0	
Dec 22	at Green Bay	Р	2	0	2	0-0	0-0	0	0	0	
Dec 29	vs. Cincinnati*	Р	1	1	2	0-0	0-0	0	0	0	
Regular	Season Totals	15/0	18	12	30	1-7	0-0	0	0	1	
2003 B	UFFALO (6-10)		T/	CKLE	S						
Date	Opponent	P/S	UT	Α	TT	S-Yds.	I-Yds.	PBU	FF	FR	
Games 1					CTIVE						
Sep 21	at Miami	Р	0	3	3	0-0	0-0	0	0	0	
Sep 28	vs. Philadelphia	Р	0	1	1	0-0	0-0	0	0	0	
Oct 5	vs. Cincinnati*	P	0	0	0	0-0	0-0	0	0	0	
Oct 12	at N.Y. Jets	S	2	0	2	0-0	0-0	0	0	0	
Games 7		Р	0	0	0	0-0	0-0	0	0	0	
Nov 16	vs. Houston	Р	3	0	3	0-0	0-0	0	0	0	
Games 1		Р	0	0	0	0-0	0-0	0	0	0	
Dec 27	at New England	Р	1	1	2	0-0	0-0	0	0	0	

				•						
2004 BUFFA	LO (9-7)	T/	ACKLE	S						
Date Oppon Sep 12 vs. Jac Games 2-3 Oct 10 at N.Y.	cksonville P	UT 0		TT 0 CTIVE NOT PL	S-Yds. 0-0 AY	I-Yds. 0-0	PBU 0	FF 0	FR 0	
Games 10-11	P P P P	0 1 0	0 0 0	0 1 0	0-0 0-0 0-0	0-0 0-0 0-0	0 0 0	0 0 0	0 0 0	
Dec 5 at Miai Dec 12 vs. Cle Dec 19 at Cinc	veland* P	0	0	CTIVE 0 CTIVE	0-0	0-0	0	0	0	
	Francisco* P tsburgh	0	0 INA	0 CTIVE	0-0	0-0	0	0	0	
Regular Season	Totals 10/0	1	0	1	0-0	0-0	0	0	0	

2005 ₺	UFFALO (5-II)		TA	CKLE	S						
Date	Opponent	P/S	UT	Α	TT	S-Yds.	I-Yds.	PBU	FF	FR	
Sep 11	vs. Houston*	Р	0	0	0	0-0	0-0	0	0	0	
Sep 18	at Tampa Bay	Р	0	0	2	0-0	0-0	0	0	0	
Sep 25	vs. Atlanta	Р	0	0	0	0-0	0-0	0	0	0	
Oct 2	at New Orleans	Р	2	0	2	0-0	0-0	0	0	0	
Oct 9	vs. Miami*	Р	1	1	2	0-0	0-0	0	0	0	
Oct 16	vs. N.Y. Jets*	Р	1	0	1	0-0	0-0	0	0	0	
Oct 23	at Oakland	Р	0	0	0	0-0	0-0	0	0	0	
Oct 30	at New England	Р	1	0	1	.5-3.5	0-0	0	0	0	
Nov 13	vs. Kansas City*	S	4	1	5	1-8	0-0	0	0	0	
Nov 20	at San Diego	Р	3	1	4	0-0	0-0	0	0	0	
Nov 27	vs. Carolina	S	2	2	4	0-0	0-0	0	0	0	
Dec 4	at Miami	S	1	3	4	0-0	0-0	0	0	0	
Dec 11	vs. New England	S	2	0	2	0-0	0-0	0	0	0	
Dec 17	vs. Denver	S	5	1	6	0-0	0-0	0	0	0	
Dec 24	at Cincinnati	S	3	0	3	0-0	0-0	0	0	0	
Jan 1	at N.Y. Jets	S	1	1	2	0-0	0-0	0	0	0	
Regular	Regular Season Totals		28	10	38	1.5-11.5	0-0	0	0	0	

2006 ₺	ALTIMORE (13	5-3)	TA	CKLE	S						
Date	Opponent	P/S	UT	Α	TT	S-Yds.	I-Yds.	PBU	FF	FR	
Sep 10	at Tampa Bay*	P	0	0	0	0-0	0-0	0	0	0	
Sep 17	vs. Oakland*	Р	1	0	1	0-0	0-0	0	0	0	
Sep 24	at Cleveland*	Р	2	1	3	0-0	0-0	0	0	0	
Oct 1	vs. San Diego*	S	2	1	3	0-0	0-0	0	1	0	
Oct 9	at Denver	Р	4	1	5	0-0	0-0	0	0	0	
Oct 15	vs. Carolina	Р	1	1	2	0-0	0-0	0	0	0	
Games 7	'-8	Р	0	0	0	0-0	0-0	0	0	0	
Nov 12	at Tennessee	Р	1	3	4	0-0	0-0	0	0	0	
Nov 19	vs. Atlanta*	Р	2	0	2	0-0	0-0	0	0	0	
Nov 26	vs. Pittsburgh*	Р	0	0	0	0-0	0-0	0	0	0	
Nov 30	at Cincinnati			INA	CTIVE						
Dec 10	at Kansas City*	PLAC	ED ON II	NJURED	RESERV	E (TOE) 12/4	/06				
Regular	Season Totals	11/1	13	7	20	0-0	0-0	0	1	0	

2007 BALTIMORE (5-II) TACKLES Data Opponent P/S IIT A TT S-Vds I-Vds PRII FF											
Date	Opponent	P/S	UT	Α	TT	S-Yds.	I-Yds.	PBU	FF	FR	
Sep 10	at Cincinnati	Р	0	0	0	0-0	0-0	0	0	0	
Sep 16	vs. N.Y. Jets*	Р	1	1	2	0-0	0-0	0	0	0	
Sep 23	vs. Arizona*	Р	0	0	0	0-0	0-0	0	0	0	
Sep 30	at Cleveland	Р	1	1	2	0-0	0-0	0	0	0	
Oct 7	at San Francisco*	Р	1	2	3	0-0	0-0	0	0	0	
Oct 14	vs. St. Louis*	Р	4	2	6	1-0	0-0	0	1	0	
Oct 21	at Buffalo	S	2	2	4	0-0	0-0	0	0	0	
Nov 5	at Pittsburgh	Р	2	1	3	0-0	0-0	0	0	0	
Nov 11	vs. Cincinnati	Р	2	3	5	0-0	0-0	0	0	0	
Nov 18	vs. Cleveland	Р	2	2	4	0-0	0-0	0	0	0	
Nov 25	at San Diego	Р	0	1	1	0-0	0-0	0	0	0	
Dec 3	vs. New England	Р	0	0	0	0-0	0-0	0	0	0	
Dec 9	vs. Indianapolis	Р		INA	CTIVE						
Dec 16	at Miami .	Р	0	0	0	0-0	0-0	0	0	0	
Dec 23	at Seattle	Р	2	2	4	1-4	0-0	0	0	0	
Dec 30	vs. Pittsburgh*	Р	2	1	3	0-0	0-0	0	0	0	
Regular	gular Season Totals		19	18	37	2-4	0-0	0	1	0	

Regular Season Totals

CAREER TRANSACTIONS: Signed by Denver as a draft choice 6/12/08; Waived by Denver 8/30/08; Signed by Denver (practice squad) 8/31/08; Signed by Denver (active roster) 11/22/08.



2009: Barrett appeared in 14 games (0 starts) for the Broncos, registering two solo tackles on defense... Placed seventh on the club with eight special-teams stops.

2008: Selected by the Broncos in the seventh round (220th overall) of the 2008 NFL Draft, Barrett played in the Broncos' final six games (3 starts) after spending the first 11 weeks of the season on their practice squad... Signed to the active roster on Nov. 22... Posted 23 tackles (15 solo), one interception (34 yds.) and four pass breakups... Tied for sixth on the team with five special-teams tackles... Started Denver's final three games... Intercepted his first career pass at Car. (12/14) off a Jake Delhomme throw.

COLLEGE: Barrett posted 174 tackles (121 solo), six interceptions (77 yds.), three sacks (20 yds.), 17 pass breakups, four fumble recoveries and one forced fumble in 47 career games (27 starts) at Arizona State University... Received honorable mention All-Pacific-10 Conference honors as a junior after leading the team in tackles (82) and interceptions (3) as a 13-game starter... Had a career-high seven pass breakups as a senior.

PERSONAL: Barrett attended Reno High School in Reno, Nev., where he was selected the Northern Class 4A Player of the Year in Nevada as a senior... Named an all-state selection (*Las Vegas Sun*) as a wide receiver and a returner that year... Garnered first-team all-region honors at wide receiver, defensive back and return specialist while being named his conference's player of the year as a senior... Totaled five rushing touchdowns and five receiving touchdowns in addition to five interceptions as a senior... Returned seven kicks and punts for scores and scored four times on interception returns during his career... Father, Grieg, played basketball at Nevada, and his cousin, Jerald Moore, played running back for the St. Louis Rams (1996-98) and New Orleans Saints (2000)... Competed in football, basketball, track and baseball during his prep career... Earned a bachelor's degree in marketing from Arizona State... Joshua Robert Barrett was born on Nov. 22, 1984, in Reno, Nev.

		В	AR	RET	T'S	RE	GULAF	R SEA	SOI	N R	EC	ORD			
Year	Club	G	S	UT	Α	TT	S-Yds.	I-Yds.	PBU	FF	FR	TD-Int.	TD-FR	S	Pts.
2008	Denver	6	3	15	8	23	0-0	1-34	4	0	0	0	0	0	0
2009	Denver	14	0	2	0	2	0-0	0-0	0	0	0	0	0	0	0
CARE	R TOTALS	20	3	17	8	25	0-0	1-34	4	0	0	0	0	0	0

ADDITIONAL STATISTICS: Special teams tackles — 2008 (5), 2009 (8), TOTAL (13).

(Postseason in parentheses)

Interceptions — 1 at Carolina, 12/14/08 (none). Interception return yards — 34 at Carolina, 12/14/08 (none). Sacks — None (none). Sack yards — None (none).

BARRETT'S SINGLE-GAME HIGHS

JOSH BARRETT'S CAREER GAME-BY-GAME

(Victories asterisked)

2008 DENVER (8-8)		T.A	CKLE	S						
Date Opponent	P/S	UT	A	TT	S-Yds.	I-Yds.	PBU	FF	FR	
Sames 1-10			PR/	ACTICE S	QUAD					
lov 23 vs. Oakland	Р	0	0	0	0-0	0-0	0	0	0	
lov 30 at N.Y. Jets*	Р	1	2	3	0-0	0-0	1	0	0	
Dec 7 vs. Kansas City		3	0	3	0-0	0-0	2	0	0	
Dec 14 at Carolina	S	7	4	11	0-0	1-34	1	0	0	
Dec 21 vs. Buffalo	S	1	1	2	0-0	0-0	0	0	0	
Dec 28 at San Diego	S	3	1	4	0-0	0-0	0	0	0	
Regular Season Totals	6/3	15	8	23	0-0	1-34	4	0	0	
2009 DENVER (8-8)		TA	CKLE							
2009 DENVER (8-8)			CKLE	. 5						
Date Opponent	P/S	UT	Α	TT	S-Yds.	I-Yds.	PBU	FF	FR	
Opponent Sep 13 at Cincinnati*			Α		S-Yds.	I-Yds.	PBU	FF	FR	
Date Opponent Sep 13 at Cincinnati* Sames 2-5	P/S P		Α	TT	S-Yds . 0-0	I-Yds . 0-0	0	0	0	
Date Opponent Sep 13 at Cincinnati* Games 2-5 Oct 19 at San Diego*	P/S P P	UT 0 1	Α	TT			0	0	0	
Oate Opponent Sep 13 at Cincinnati* Games 2-5 Oct 19 at San Diego* Games 7-8	P/S P	UT	A INA 0 0 0	TT CTIVE 0 1 0	0-0	0-0	0	0	0	
Oate Opponent Sep 13 at Cincinnati* Sames 2-5 Oct 19 at San Diego* Sames 7-8 Joy 15 at Washington	P/S P P P	UT 0 1	A INA 0 0 0	TT	0-0 0-0	0-0 0-0	0	0	0	
Oate Opponent Sep 13 at Cincinnati* Games 2-5 Oct 19 at San Diego* Games 7-8	P/S	UT 0 1	A INA 0 0 0	TT CTIVE 0 1 0	0-0 0-0	0-0 0-0	0	0 0 0	0	
Oate Opponent Sep 13 at Cincinnati* Sames 2-5 Oct 19 at San Diego* Sames 7-8 Joy 15 at Washington	P/S P P P	UT 0 1 0	A INA 0 0 0	TT CTIVE 0 1 0	0-0 0-0 0-0	0-0 0-0 0-0	0 0 0	0 0 0	0 0 0	
Opponent Sep 13 at Cincinnati* Sames 2-5 Oct 19 at San Diego* Sames 7-8 Ov 15 at Washington Games 10-12	P/S	UT 0 1 0	A INA 0 0 0	TT CTIVE 0 1 0	0-0 0-0 0-0	0-0 0-0 0-0	0 0 0	0 0 0	0 0 0	

DID YOU KNOW?

The Broncos allowed only two touchdowns through their first six games of the 2006 season, marking the fewest given up by an NFL team in that span since 1934. That year, the Detroit Lions shut out their first seven opponents.

					'					
2008 B	ALTIMORE (II-	5)	T/	CKLE	ES					
Date	Opponent	P/S	UT	Α	TT	S-Yds.	I-Yds.	PBU	FF	FR
Sep 7	vs. Cincinnati*	S	2	2	4	1-6	0-0	0	0	0
Sep 21	vs. Cleveland*	S	3	1	4	0-0	0-0	0	0	0
Sep 29	at Pittsburgh	S	2	2	4	0-0	0-0	0	0	0
Oct 5	vs. Tennessee	S	1	3	4	0-0	14	1	0	0
Oct 12	at Indianapolis	S	0	3	3	0-0	0-0	0	0	0
Oct 19	at Miami*	S	3	1	4	0-0	0-0	0	0	0
Oct 26	vs. Oakland*	S	0	2	2	0-0	0-0	0	0	0
Nov 2	at Cleveland*	S	3	0	3	0-0	0-0	1	0	0
Nov 9	at Houston*	S	0	2	2	0-0	0-0	1	0	0
Nov 16	at N.Y. Giants	S	4	1	5	0-0	0-0	0	0	0
Nov 23	vs. Philadelphia*	Р	4	1	5	0-0	0-0	0	0	0
Nov 30	at Cincinnati*	S	0	2	2	0-0	0-0	0	0	0
Games 1	3-14	S	2	1	3	0-0	0-0	0	0	0
Dec 20	at Dallas*	S	1	2	3	0-0	0-0	0	0	0
Dec 28	vs. Jacksonville*	S	3	2	5	0-0	0-0	0	0	0
Regular	Season Totals	16/15	30	26	56	1-6	14	3	0	0
Jan 4	at Miami*§	S	2	0	2	0-0	0-0	0	0	0
Jan 10	at Tennessee*†	S	3	1	4	0-0	0-0	0	0	0
Jan 18	at Pittsburgh#	S	4	1	5	0-0	0-0	0	0	0
Postseas	son Totals	3/3	9	2	11	0-0	0-0	0	0	0
SAFC Wild Card Game; [†] AFC Divisional Playoff Game; #AFC Championship Game										

2009 B	ALTIMORE (9-7)		T₄	CKLE	ES						
Date	Opponent	P/S	UT	Α	TT	S-Yds.	I-Yds.	PBU	FF	FR	
Games 1-		Р	0	0	0	0-0	0-0	0	0	0	
Sep 27	vs. Cleveland*	Р	4	0	4	0-0	0-0	0	0	0	
Oct 4	at New England	Р	1	4	5	0-0	0-0	0	0	0	
Oct 11	vs. Cincinnati	Р	0	3	3	0-0	0-0	0	0	0	
Oct 18	vs. Minnesota	Р	2	1	3	0-0	0-0	0	0	0	
Nov 1	vs. Denver*	Р	5	0	5	0-0	0-0	0	0	0	
Nov 8	at Cincinnati	S	2	2	4	0-0	0-0	0	0	0	
Nov 16	at Cleveland*	S	2	1	3	0-0	0-0	0	0	0	
Nov 22	vs. Indianapolis	Р	0	0	0	0-0	0-0	0	0	0	
Nov 29	vs. Pittsburgh*	Р	2	1	3	0-0	0-0	0	0	0	
Dec 7	at Green Bay	Р	0	0	0	0-0	0-0	0	0	0	
Dec 13	vs. Detroit	Р	1	1	2	0-0	0-0	0	0	0	
Dec 20	vs. Chicago*	Р	1	0	1	0-0	0-0	0	0	0	
Dec 27	at Pittsburgh	Р	2	1	3	0-0	0-0	0	0	0	
Jan 3	at Oakland*	Р	1	0	1	0-0	0-0	0	0	0	
Regular	Season Totals	16/2	23	14	37	0-0	0-0	0	0	0	
Jan 10	at New England*§	P	0	0	0	0-0	0-0	0	0	0	
Jan 16	at Indianapolis†	Р	1	0	1	0-0	0-0	0	0	0	
Postseas	on Totals	2/0	1	0	1	0-0	0-0	0	0	0	

§AFC Wild Card Game; †AFC Divisional Playoff Game



BARRETT AT A GLANCE:

- A third-year safety who has totaled 25 tackles (17 solo) during his two years with the Broncos in addition to seeing regular action on special teams, registering 13 stops on coverage units.
- Placed seventh on the Broncos with eight special-teams stops in 14 games in 2009.
- Started Denver's final three games at safety as a rookie in 2008 and registered 23 tackles in six games for the club that year after spending the first 11 weeks of the season on its practice squad.
- Opened 21 games during his final two seasons at Arizona State University, where he received honorable mention All-Pacific-10 Conference honors as a junior in 2006.
- Finished his collegiate career with 10 takeaways (six interceptions and four fumble recoveries) for the Sun Devils.
- Selected by the Broncos in the seventh round (220th overall) of the 2008 NFL Draft.

6-4 • 314 • 5TH YR. • LOUISIANA-LAFAYETTE

BORN: March 29, 1982, in Marksville, La.

HIGH SCHOOL: Marksville High School, Marksville, La.

Acquired: Free Agent, 2009

NFL YEAR: 5th . YEAR WITH BRONCOS: 1st

NFL GAMES PLAYED/STARTED: 12/4

Offensive Line

BATISTE AT A GLANCE:

- A fifth-year offensive lineman who spent the final two weeks of the 2009 season on the Broncos' practice squad after playing a career-high eight games for Washington earlier in the year.
- Played 12 games (4 starts) during his NFL career with the Redskins (2008-09). Falcons (2007-08), Panthers (2006-07) and Cowboys (2006).
- Finished the 2008 season on the Redskins' active roster after starting the year on Atlanta's practice squad.
- Started four games at guard for the Falcons in 2007, opening two contests at right guard and two games at left guard.
- Saw time on the Cowboys' practice squad and the Panthers' active roster as a rookie in 2006.
- Earned second-team All-Sun Belt Conference honors as a senior at the University of Louisiana-Lafavette.
- Joined the Broncos as a practice-squad signee on Dec. 23, 2009.
- Entered the NFL with Dallas as a college free agent on June 16, 2006.

CAREER TRANSACTIONS: Signed by Dallas as a college free agent 6/16/06: Waived by Dallas 9/2/06: Signed by Dallas (practice squad) 9/4/06; Signed by Carolina (active roster) 10/14/06; Waived by Carolina 9/1/07; Claimed off waivers by Atlanta 9/2/07: Waived by Atlanta 8/30/08: Signed by Atlanta (practice squad) 9/1/08: Signed by Washington (active roster) 12/10/08: Waived by Washington 12/15/09; Signed by Denver (practice squad) 12/23/09; Signed by Denver to a future contract 2/2/10.



2009: Batiste saw action in a career-high eight games (0 starts) with Washington... Entered the Redskins' game at Car. (10/11) to replace tackle Chris Samuels and played in each of the following seven contests... Waived by Washington on Dec. 15 and joined Denver's practice squad on Dec. 23.

2008: Batiste began the year on Atlanta's practice squad and was signed to the Redskins' active roster on Dec. 10... Declared inactive for all four games on Washington's roster.

2007: Batiste started four games for the Falcons, opening two contests at right guard and two games at left guard... Started at right guard in his NFL debut on Thanksgiving vs. Ind. (11/22)... Logged another start at right guard at Stl. (12/2) before starting at left guard vs. N.O. (12/10) and at T.B. (12/16)... Began the year in Carolina's training camp and was claimed off waivers by the Falcons on Sept. 2.

2006: Batiste entered the NFL with Dallas as a college free agent on June 16 and began the year on the Cowboys' practice squad... Signed by Carolina to its active roster on Oct. 14 and was inactive for the remainder of the year.

COLLEGE: Batiste was a four-year letterman at the University of Louisiana-Lafayette who earned second-team All-Sun Belt Conference honors as a senior... Started his collegiate career as a tight end before moving to guard during his freshman campaign.

PERSONAL: Batiste attended Marksville High School in Marksville. La., where he helped lead the team to three consecutive playoff appearances from 1996–98... Named all-state, all-district, all-parish and all-region during his prep career... D'Anthony Batiste was born on March 29, 1982, in Marksville, La.

Year	Club	G	S
2006	Car./Dal.	0	0
2007	Atlanta	4	4
2008	Was./Atl.	0	0
2009	Den./Was.	8	0
CARE	ER TOTALS	12	4
BRON	COS TOTALS	0	n

ADDITIONAL STATISTICS: Miscellaneous tackles — 2007 (3), TOTAL (3). Recovered a fumble vs. New Orleans (12/10/07).



6-5 • 223 • 2ND YR. • FRESNO STATE

BORN: Oct. 21, 1984, in Turlock, Calif.

HIGH SCHOOL: Turlock High School, Turlock, Calif Acquired: Draft #6 (174th overall), 2009

NFL YEAR: 2nd . YEAR WITH BRONCOS: 2nd

NFL GAMES PLAYED/STARTED: 0/0 QUARTERBACK

BRANDSTATER AT A GLANCE:

- A second-year quarterback who was inactive (third quarterback) for all 16 games with the Broncos as a rookie in 2009.
- Saw time in Denver's final three preseason games (1 start) in 2009, completing 26-of-46 passes for 298 yards.
- Started for three seasons at Fresno State University, finishing his career ranked fifth in school history in completions (584), sixth in passing yards (6,857) and seventh in touchdown passes (47).
- Accounted for 55 total touchdowns (47 passing, 8 rushing) at Fresno State and was first-team Academic All-Western Athletic Conference during each of his final three collegiate seasons.
- Totaled the fourth-most passing yards in the WAC with a career-high 2,664 yards along with a personal-best 18 touchdown passes as a senior at Fresno State in 2008.
- Selected by the Broncos in the sixth round (174th overall) of the 2009 NFL Draft.

CAREER TRANSACTIONS: Signed by Denver as a draft choice 7/27/09.



2009: Selected by the Broncos in the sixth round (174th overall) of the 2009 NFL Draft. Brandstater was designed nated as the team's third quarterback for all 16 regular-season games... Saw time in three preseason games (1 start) for the Broncos, completing 26-of-46 passes for 298 yards with zero touchdowns and two interceptions.

COLLEGE: Brandstater completed 584-of-989 (59.0%) passes for 6,857 yards with 47 touchdowns and 32 interceptions for a 126.5 passer rating in 45 career games (36 starts) at Fresno State University... Started all 13 games as a senior, completing 221-of-371 (59.6%) passes for 2,664 yards with 18 touchdowns and 12 interceptions for a 129.4 passer rating... Added four rushing scores... Named first-team Academic All-Western Athletic Conference for the third consecutive year as a senior while setting career highs in passing yards and touchdown passes... Started all 13 games as a junior at Fresno State, completing 211-of-337 (62.6%) passes for 2,654 yards with 15 touchdowns and five interceptions for a 140.5 passer rating... Played 11 games (10 starts) as a sophomore at Fresno State, completing 146-of-268 (54.5%) passes for 1,490 yards with 13 touchdowns and 14 interceptions for a 106.7 passer rating... Appeared in eight games (0 starts) as a redshirt freshman for Fresno State, completing 6-of-13 (46.2%) passes for 49 yards with one touchdown and one interception for an 87.8 passer rating.

PERSONAL: Brandstater played guarterback and defensive back at Turlock High School in Turlock, Calif.... Threw for more than 1,000 yards as a senior and received first-team all-district honors as a defensive back that year. helping Turlock to an appearance in the Sac-Joaquin Section Championship against Stockton Lincoln... Received a bachelor's degree in communications from Fresno State before the start of his junior year and is working toward a master's degree in sports psychology... Tom Brandstater was born on Oct. 21, 1984, in Turlock, Calif.

BRANDSTATER'S REGULAR SEASON RECORD

								101							
Year Club		G	S	Att.	Comp.	Pct.	Yds.	Yds./Att.	TD	%	Int.	%	LG	Sack/Yds.	Rtg.
2009 Denve	r	0	0	0	Ó	0.0	0	0.0	0	0.0	0	0.0	_	0/0	0.0
CAREER TOTAL	ALS	0	0	0	0	0.0	0	0.0	0	0.0	0	0.0	_	0/0	0.0

DID YOU KNOW?

Wide receiver Rod Smith totaled at least 70 receptions for nine consecutive seasons with the Broncos from 1997-2005, a streak that ties for the second longest in NFL history.



DAVID BRUTON

6-2 • 211 • 2ND YR. • NOTRE DAME

BORN: July 23, 1987, in Winchester, Ky.

HIGH SCHOOL: Miamisburg High School, Miamisburg, Ohio

Acquired: Draft #4a (114th overall), 2009

NFL YEAR: 2nd • YEAR WITH BRONCOS: 2nd

NFL GAMES PLAYED/STARTED: 14/1

SAFETY

BRUTON AT A GLANCE:

- A second-year safety who tied for fourth on the Broncos with nine special-teams tackles and added five defensive stops in 14 games (1 start) as a rookie in 2009.
- Made his NFL starting debut vs. Oakland (12/20/09), registering five tackles (4 solo) and one pass breakup in that contest.
- Started during his final two years at the University of Notre Dame, leading the Fighting Irish with 182 tackles and seven interceptions during that stretch.
- Posted 97 tackles (61 solo) as a senior at Notre Dame that marked the third-highest singleseason total by a defensive back in school history to earn honorable mention All-America recognition from *The NFL Draft Report*.
- Established himself as one of the top special-teams gunners in the country while appearing in 596 career special-teams plays at Notre Dame.
- Selected by the Broncos in the fourth round (114th overall) of the 2009 NFL Draft.

CAREER TRANSACTIONS: Signed by Denver as a draft choice 7/27/09.



2009: Selected by the Broncos in the fourth round (114th overall) of the 2009 NFL Draft, Bruton appeared in 14 games (1 start) for the club as a rookie and posted five tackles (4 solo) along with one pass breakup... Tied for fourth on the Broncos with nine special-teams tackles... Notched two special-teams stops at S.D. (10/19), at Bal. (11/1) and vs. NYG (11/26)... Made his first career start vs. Oak. (12/20), replacing Renaldo Hill, and finished the game with five tackles (4 solo) and one pass breakup.

COLLEGE: Bruton totaled 214 tackles (138 solo), one sack (10 yds.), seven interceptions (77 yds.), 16 pass breakups, three forced fumbles and three fumble recoveries in 48 games (24 starts) at the University of Notre Dame... Saw extensive action on special teams, appearing in 596 career special-teams plays during his time at Notre Dame... Started all 13 games as a senior team captain and totaled 97 tackles (61 solo), four interceptions (57 yds.), 10 pass breakups, two forced fumbles and two fumble recoveries to earn honorable mention All-America honors from The NFL Draft Report... Led Notre Dame with four interceptions and ranked second on the team with 97 tackles that marked the third-best single-season total by a defensive back in school annals... Appeared in 152 plays on special teams... Played 12 games (11 starts) as a junior for Notre Dame and had 85 tackles (55 solo), three interceptions (20 yds.), one sack (10 yds.), five pass breakups, one forced fumble and one fumble recovery... Led Notre Dame with three interceptions... Saw action in 12 games (0 starts) as a sophomore at Notre Dame and posted 18 tackles (12 solo)... Served as the Fighting Irish's top gunner on special teams, making 113 appearances on special teams... Played 11 games (0 starts) as a freshman at Notre Dame and had 14 tackles (10 solo) along with one pass breakup.

PERSONAL: Bruton attended Miamisburg High School in Miamisburg, Ohio, where he totaled 112 tackles, 11 interceptions and 470 receiving yards during his final two seasons... Earned All-Division I-II and All-Area honors from the *Dayton Daily News* as well as all-district accolades as a senior after posting 54 tackles and three interceptions... Received all-conference honors and was a special mention All-Southwest Ohio selection as a junior, posting 58 tackles and eight interceptions that year... Had 200 receiving yards as a senior and 270 receiving yards as a junior... Returned four kickoffs for 164 yards (41.0 avg.) as a senior... Majored in both political science and sociology at Notre Dame... David Lee Bruton was born on July 23, 1987, in Winchester, Ky.

	BRUTON'S REGULAR SEASON RECORD														
Year Club	G	S	UT	Α	TT	S-Yds.	I-Yds.	PBU	FF	FR	TD-Int.	TD-FR	S	Pts.	
2009 Denver	14	1	4	1	5	0-0	0-0	1	0	0	0	0	0	0	
CAREER TOTALS	14	1	4	1	5	0-0	0-0	1	0	0	0	0	0	0	

ADDITIONAL STATISTICS: Special teams tackles — 2009 (9), TOTAL (9).

DAVID BRUTON'S CAREER GAME-BY-GAME

(Victories asterisked)

2009 D	ENVER (8-8)		TA	CKLE	S						
Date	Opponent	P/S	UT	Α	TT	S-Yds.	I-Yds.	PBU	FF	FR	
Sep 13	at Cincinnati*	Р	0	0	0	0-0	0-0	0	0	0	
Sep 20	vs. Cleveland*	Р	0	0	0	0-0	0-0	0	0	0	
Sep 27	at Oakland*	Р	0	0	0	0-0	0-0	0	0	0	
Oct 4	vs. Dallas*	Р	0	0	0	0-0	0-0	0	0	0	
Oct 11	vs. New England*	Р	0	0	0	0-0	0-0	0	0	0	
Oct 19	at San Diego*	Р	0	0	0	0-0	0-0	0	0	0	
Nov 1	at Baltimore	Р	0	0	0	0-0	0-0	0	0	0	
Nov 9	vs. Pittsburgh			INA	CTIVE						
Nov 15	at Washington	Р	0	0	0	0-0	0-0	0	0	0	
Nov 22	vs. San Diego	Р	0	0	0	0-0	0-0	0	0	0	
Nov 26	vs. N.Y. Giants*	Р	0	0	0	0-0	0-0	0	0	0	
Dec 6	at Kansas City*	Р	0	0	0	0-0	0-0	0	0	0	
Dec 13	at Indianapolis			INA	CTIVE						
Dec 20	vs. Oakland	S	4	1	5	0-0	0-0	1	0	0	
Dec 27	at Philadelphia	P	0	0	0	0-0	0-0	0	0	0	
Jan 3	vs. Kansas City	Р	0	0	0	0-0	0-0	0	0	0	
Regular	Regular Season Totals		4	1	5	0-0	0-0	1	0	0	



BUCKHALTER AT A GLANCE:

- A 10th-year running back in his second year with the Broncos whose 5.1-yard rushing average during the last three seasons ranks seventh in the NFL.
- Registered a career-high 642 rushing yards and placed sixth in the league in rushing average (5.4 yds.) in 14 games (7 starts) during his first year with Denver in 2009.
- Spent his first eight professional seasons with Philadelphia, where he totaled the third-best yards per carry average (4.5 / 476-2,155) by an Eagles running back in club history.
- Played at least 14 games during each of the last four seasons after missing three full years (2002, '04-05) due to knee injuries.
- Scored 23 touchdowns (19 rushing, 4 receiving) for his career with that total including a personal-best eight rushing touchdowns with the Eagles in 2003 that tied for fifth in the NFC.
- Owns 22 rushes of at least 20 yards for his career, including five such runs in each of the last two seasons.
- Saw time in 14 games (2 starts) for the Eagles in 2008, finishing the year with 76 rushes for 369 yards (4.9 avg.) with two scores along with 26 receptions for 324 yards with two touchdowns.
- Totaled 586 rushing yards in 2001 with Philadelphia to set a franchise rookie record as a sixgame starter who appeared in 15 games that year.
- Finished his career at the University of Nebraska ranked eighth in school history in rushing yards with 2,522 on 413 carries (6.1 avg.) with 27 touchdowns.
- Joined the Broncos as an unrestricted free agent on March 1, 2009.
- Selected by Philadelphia in the fourth round (121st overall) of the 2001 NFL Draft.

CAREER TRANSACTIONS: Signed by Philadelphia as a draft choice 5/24/01; Placed on reserve/suspended list by Commissioner 11/17/01; Suspension lifted by Commissioner 11/19/01; Placed on reserve/physically unable to perform list (left knee) by Philadelphia 8/26/02; Placed on injured reserve (right knee) by Philadelphia 8/23/04; Placed on injured reserve (right knee) by Philadelphia 8/27/05; Signed by Denver as an unrestricted free agent 3/1/09.





	BUCKHALI	rer i	AMON	IG N	FLL	EΑ	DERS IN YARDS I	PER	Rus	н	
	MOST YARDS PER RUS	H, NFL	., 2009 (n	nin. 100	att.)		MOST YARDS PER RUSH, N	IFL, 20	07-09 (m	in. 200	att.)
	Player	Att.	Yds.	Avg.	TDs		Player	Att.	Yds.	Avg.	TDs
1.	Felix Jones, Dal.	116	685	5.9	3	1.	Jamaal Charles, K.C.	257	1,477	5.7	7
2.	Jamaal Charles, K.C.	190	1,120	5.9	7	2.	Kevin Faulk, N.E.	207	1,107	5.3	5
3.	Chris Johnson, Ten.	358	2,006	5.6	14	3.	Chris Johnson, Ten.	609	3,234	5.3	23
4.	Justin Forsett, Sea.	114	619	5.4	4	4.	DeAngelo Williams, Car.	633	3,349	5.3	29
5.	Pierre Thomas, N.O.	147	793	5.4	6	5.	Ahmad Bradshaw, NYG	253	1,323	5.2	9
6.	Correll Buckhalter, Den.	120	642	5.4	1	6.	Leon Washington, NYJ	219	1,132	5.2	9
7.	Ray Rice, Bal.	254	1339	5.3	7	7.	Correll Buckhalter, Den./Phi.	258	1,324	5.1	7

2009: Buckhalter played 14 games (7 starts) and finished second on the Broncos with a career-high 642 rushing yards on 120 attempts (5.4 avg.) with one touchdown... Added a career-high 31 receptions for 240 yards (7.7 avg.) and eight kickoff returns for 184 yards (23.0 avg.)... Ranked sixth in the NFL (min. 100 attempts) with a 5.4-yard rushing average... Registered two 100-yard rushing games, increasing his career total to six such outputs, with 108 yards on 14 carries at Oak. (9/27) and 113 yards on 12 carries (9.4 avg.) at K.C. (12/6).... Had a 45-yard touchdown run in the fourth quarter (third-longest run of his career) vs. Cle. (9/20).

2008: Buckhalter played 14 games (2 starts) for Philadelphia and totaled 76 rushes for 369 yards (4.9 avg.) with two touchdowns along with 26 catches for 324 yards (12.5 avg.) with a pair of scores... Had a season-high 93 yards on 18 carries with one touchdown in a start at S.F. (10/12)... Played in all three postseason games, including the NFC Championship Game at Ari. (1/18).

2007: Buckhalter played 14 games (2 starts) for the Eagles and averaged 5.0 yards per carry (62-313) while posting four rushing touchdowns... Added 12 catches for 87 yards (7.3 avg.)... Served as Philadelphia's primary kickoff returner with 37 returns for 798 yards (21.6 avg.)... Notched the fourth 100-yard rushing effort of his career with 103 yards on 17 carries (6.1 avg.) in a start at NYG (9/30).

2006: Buckhalter played all 16 games (1 start) for the first time in his career, totaling 83 rushes for 345 yards (4.2 avg.) with two touchdowns along with 24 receptions for 256 vards (10.7 avg.) with one score for the Eagles... Scored on a career-long 55-yard touchdown reception vs. Was. (11/12)... Appeared in both of the Eagles' playoff contests.

2005: Buckhalter was placed on injured reserve by Philadelphia on Aug. 27 with a torn patellar tendon in his right knee suffered in practice on Aug. 5.

2004: Buckhalter was placed on injured reserve by Philadelphia on Aug. 23 with a torn patellar tendon in his right knee suffered in the preseason vs. Bal. (8/20).

2003: Buckhalter played 15 games (5 starts) for Philadelphia, totaling 126 rushes for 542 yards (4.3 avg.) with a career-high eight touchdowns that tied for fifth in the NFC... Added 10 receptions for 133 yards (13.3 avg.) with one touchdown... Appeared in both of the Eagles' playoff games... Scored on a career-long 64-yard run and totaled 115 yards on 13 carries (8.8 avg.) vs. Dal. (12/7).

2002: Buckhalter spent the season on the Eagles' physically unable to perform list due to a torn anterior cruciate ligament in his left knee suffered in a mini camp practice on April 26.

2001: Selected by Philadelphia in the fourth round (121st overall) of the 2001 NFL Draft, Buckhalter played 15 games (6 starts) and totaled 129 carries for 586 yards (4.5 avg.) with two touchdowns... Contributed 13 catches for 130 yards (10.0 avg.)... Set the Eagles' franchise record for rushing yards (586) by a rookie... Saw time in all three playoff games, including the NFC Championship Game at Stl. (1/27), and finished the playoffs with 18 carries for 110 yards (6.1 avg.) with one touchdown and four receptions for 26 yards... Registered his first career 100-yard rushing game with 134 yards on 21 carries (6.4 avg.) vs. Ari. (10/7).

COLLEGE: Buckhalter played 46 career games (9 starts) at the University of Nebraska, rushing 413 times for 2.522 yards (6.1 avg.) with 27 touchdowns... Finished his career ranked eighth in school history in career rushing yards and had 11 100-yard rushing efforts... Earned honorable mention All-Big 12 Conference honors from the Associated Press as a senior, averaging 7.1 yards per rush with 106 carries for 769 yards with seven touchdowns.

PERSONAL: Buckhalter was an all-state selection at Collins High School in Collins, Miss., rushing for 12 touchdowns and 1,722 yards as a senior, including a state-record 387 yards in one game... Had 1,302 rushing yards as a junior... Earned four letters in basketball and track... Older brother, Chris, was a member of Philadelphia's practice squad in 1996... Majored in sociology at Nebraska... Correll Buckhalter was born on Oct. 6, 1978, in Laurel, Miss.

BUCKHALTER	BREAKS AWAY	
CORRELL BUCKHALTER	20-YARD RUNS, CAREER	
Year 2001 2003 2006 2007 2008 2009 TOTALS	20-Yd. Runs 4 4 1 3 5 5 22	

	E	3U	CK	CHAL	TE	R 'S	RE	EGI	JLA	R S	EA	50	NR	EC	ORE			
																	HDMC	
					RUSH	ING				n	ECEIVI	NG			KICKU	FF RET	UHNO	1
Year	Club	G	S	No.	Yds.	Avg.	LG	TD	No.	Yds.	Avg.	LG	TD	No.	Yds.	Avg.	LG	TD
2001	Philadelphia	15	6	129	586	4.5	48	2	13	130	10.0	26	0	1	28	28.0	28	0
2002	Philadelphia					PH	YSI(CALLY	'UNAB	LE TO	PERF()RM						
2003	Philadelphia	15	5	126	542	4.3	64t	8	10	133	13.3	27	1	0	0	0.0	_	0
2004	Philadelphia				·	RESEF	VE/I	NJÚR	ED (TO	RN PA	ATELLA	R TEN	IDON)					
2005	Philadelphia								ED (TO									
2006	Philadelphia	16	1	83	345	4.2	20	2	24	256	10.7	55t	1	0	0	0.0	_	0
2007	Philadelphia	14	2	62	313	5.0	30t	4	12	87	7.3	14	0	37	798	21.6	35	0
2008	Philadelphia	14	2	76	369	4.9	33	2	26	324	12.5	59	2	1	14	14.0	14	0
2009	Denver	14	7	120	642	5.4	45t	1	31	240	7.7	30	0	8	184	23.0	41	0
CARE	ER TOTALS	88	23	596	2,797	4.7	64t	19	116	1,170	10.1	59	4	47	1,024	21.8	41	Ó

31 240 7.7 30

184 23.0 41

SCORING

120 642 5.4 45t 1

Year	Club	TD	TDr	TDp	TDrt	2pt	Pts.
2001	Philadelphia	2	2	Ö	0	.0	12
2002	Philadelphia	PHY	SICALL	Y UNAE	BLE TO	PER	FORM
2003	Philadelphia	9	8	1	0	0	54
2004	Philadelphia		RESEF	RVE/INJ	IURED	(KNE	E)
2005	Philadelphia		RESEF	RVE/INJ	IURED	(KNE	ΞE)
2006	Philadelphia	3	2	1	0	0	18
2007	Philadelphia	4	4	0	0	0	24
2008	Philadelphia	4	2	2	0	0	24
2009	Denver	1	1	0	0	0	6
CARE	R TOTALS	23	19	4	0	0	138
BRON	COS TOTALS	- 1	1	0	0	0	6

BRONCOS TOTALS 14 7

ADDITIONAL STATISTICS: Miscellaneous tackles — 2008 (1), 2009 (1), TOTAL (2). Fumbles — 2001 (2FR), 2006 (2FR), 2007 (1FR), TOTAL (5FR).

	3U	CKH	AL	E	ľ5	PC	ST	SEA	450	N I	REC	OR	D		
			RUSH	ING				R	ECEIVI	NG			KICKO	FF RE	1
G	S	Nn.	ZhY.	Avn.	I G	TD	No.	ZhY.	Avn.	I G	TD	Nn.	ZhY.	Avn.	

			หบอกเทษ							RECEIVING				KICKUFF RETURNS				
Year	Club	G	S	No.	Yds.	Avg.	LG	TD	No.	Yds.	Avg.	LG	TD	No.	Yds.	Avg.	LG	TD
2001	Philadelphia	3	0	18	110	6.1	31	1	4	26	6.5	9	0	0	0	0.0	_	0
2003	Philadelphia	2	0	20	60	3.0	9	0	3	31	10.3	23	0	0	0	0.0	_	0
2006	Philadelphia	2	0	9	15	1.7	9	0	2	11	5.5	8	0	0	0	0.0	_	0
2008	Philadelphia	3	0	11	55	5.0	27	0	4	31	7.8	19	0	1	20	20.0	20	0
CAREE	R TOTALS	10	0	58	240	4.1	31	- 1	13	99	7.6	23	0	1	20	20.0	20	0

SCORING

Year	Club	TD	TDr	TDp	TDrt	2pt	Pts.
2001	Philadelphia	1	1	Ö	0	0	6
2003	Philadelphia	0	0	0	0	0	0
2006	Philadelphia	0	0	0	0	0	0
2008	Philadelphia	0	0	0	0	0	0
CAREE	R TOTALS	1	- 1	0	0	0	6

ADDITIONAL STATISTICS: Special teams tackles — 2001 (2), TOTAL (1).

BUCKHALTER'S SINGLE-GAME HIGHS

(Postseason in parentheses)

Rushes — 23 at Atlanta, 11/2/03 (11 vs. Carolina, 1/18/04). Rushing yards — 134 vs. Arizona, 10/7/01 (55 vs. Tampa Bay, 1/12/02). **Longest rush** — 64t vs. Dallas, 12/7/03 (31 at St. Louis, 1/27/02). **Rushing touchdowns** — 2 vs. N.Y. Jets, 10/26/03 (1 vs. Tampa Bay, 1/12/02). Receptions — 7 at San Francisco, 10/12/08 (3 at N.Y. Giants, 1/11/09). Receiving yards — 85 at San Francisco, 10/12/08 (26 vs. Carolina, 1/18/04). Longest reception — 59 vs. Dallas, 12/28/08 (23 vs. Carolina, 1/18/04). Receiving touchdowns — 1, four times, last vs. Dallas, 12/28/08 (none). Kick returns — 7 vs. Dallas, 11/4/07 (1 at Arizona, 1/18/09). Kick return yards — 147 vs. Dallas, 11/4/07 (20 at Arizona, 1/18/09). Longest kick return — 41 vs. N.Y. Giants, 11/26/09 (20 at Arizona, 1/18/09). **Kick return touchdowns** — None (none).

BUCKHALTER'S 100-YARD RUSHING GAMES (6)

*denotes win (Buckhalter's teams are 4-2 when he records 100 or more yards rushing in a game.)

Date	Opponent	No.	Yds.	Avg.	LG	TD
10/7/01	vs. Arizona	21	134	6.4	37	0
10/26/03	vs. N.Y. Jets*	15	100	6.7	21	2
12/7/03	vs. Dallas*	13	115	8.8	64t	- 1
9/30/07	at N.Y. Giants	17	103	6.1	17	0
9/27/09	at Oakland*	14	108	7.7	34	0
12/6/09	at Kansas City*	12	113	9 4	26	0

CORRELL BUCKHALTER'S CAREER GAME-BY-GAME

(Victories asterisked)

2001 PHILADELPH	2001 PHILADELPHIA (II-5) RUSHING RECEIVING KICK RETURNS															
Date Opponent	P/S	No.	Yds.			TD	No.	Yds.			TD	No.		Avg.	LG	TD
Sep 9 vs. St. Louis	P	0	0	0.0	_	0	0	0	0.0	_	0	0	0	0.0	_	0
Sep 23 at Seattle*	Р	18	52	2.9	9	0	4	50	12.5	26	0	0	0	0.0	_	0
Sep 30 vs. Dallas*	Р	20	99	5.0	48	1	1	9	9.0	9	0	0	0	0.0	_	0
Oct 7 vs. Arizona	S	21	134	6.4	37	0	0	0	0.0	_	0	0	0	0.0	_	0
Oct 22 at N.Y. Giants*	S	11	34	3.1	9	0	0	0	0.0	_	0	0	0	0.0	_	0
Oct 28 vs. Oakland	S	7	29	4.1	12	0	0	0	0.0	_	0	0	0	0.0	_	0
Nov 4 at Arizona*	S	4	14	3.5	9	0	1	-1	-1.0	-1	0	0	0	0.0	_	0
Nov 11 vs. Minnesota*	Р	11	66	6.0	16	1	0	0	0.0	_	0	1	28	28.0	28	0
Nov 18 at Dallas*						R	ESERVE	E/SUSF	PENDE	D						
Nov 25 vs. Washington	Р	4	5	1.3	3	0	1	4	4.0	4	0	0	0	0.0	_	0
Nov 29 at Kansas City*	Р	2	6	3.0	7	0	0	0	0.0	_	0	0	0	0.0	_	0
Dec 9 vs. San Diego*	Р	1	4	4.0	4	0	0	0	0.0	_	0	0	0	0.0	_	0
Dec 16 at Washington*	S	1	2	2.0	2	0	1	18	18.0	18	0	0	0	0.0	_	0
Dec 22 at San Francisco	Р	2	13	6.5	11	0	0	0	0.0	_	0	0	0	0.0	_	0
Dec 30 vs. N.Y. Giants*	Р	7	39	5.6	23	0	0	0	0.0	_	0	0	0	0.0	_	0
Jan 6 at Tampa Bay*	S	20	89	4.5	18	0	5	50	10.0	16	0	0	0	0.0	_	0
Regular Season Totals	15/6	129	586	4.5	48	2	13	130	10.0	26	0	- 1	28	28.0	28	0
Jan 12 vs. Tampa Bay*§	P	9	55	6.1	25t	1	2	13	6.5	8	0	0	0	0.0	_	0
Jan 19 at Chicago*†	Р	3	5	1.7	2	0	2	13	6.5	9	0	0	0	0.0	_	0
Jan 27 at St. Louis#	Р	6	50	8.3	31	0	0	0	0.0	_	0	0	0	0.0	_	0
Postseason Totals 3/0 18 110 6.1 31 1 4 26 6.5 9 0 0 0 0.0 — 0																
§NFC Wild Card Game; †N	IFC Div	isiona	Playo	ff Gan	ne; #I	NFC (Champio	nship	Game							

2003 PHILADELPH	IIA (l	2-4)	RUS	HIN	G		H	REC	EIV	NG		KI	СK	RET	URN	1S
Date Opponent	P/S	No.	Yds.	Avg.	LG	TD	No.	Yds.	Avg.	LG	TD	No. Y	ds.	Avg.	LG	TD
Sep 8 vs. Tampa Bay	S	1	0	0.0	0	0	0	0	0.0	_	0	0	0	0.0	_	0
Sep 14 vs. New England	Р	0	0	0.0	_	0	1	21	21.0	21	0	0	0	0.0	_	0
Sep 28 at Buffalo*	Р	11	25	2.3	13	1	0	0	0.0	_	0	0	0	0.0	_	0
Oct 5 vs. Washington*	Р	3	3	1.0	2	0	0	0	0.0	_	0	0	0	0.0	_	0
Oct 12 at Dallas	Р	11	52	4.7	20t	1	1	2	2.0	2	0	0	0	0.0	_	0
Oct 19 at N.Y. Giants*	Р	3	19	6.3	11	0	0	0	0.0	_	0	0	0	0.0	_	0
Oct 26 vs. N.Y. Jets*	S	15	100	6.7	21	2	0	0	0.0	_	0	0	0	0.0	_	0
Nov 2 at Atlanta*	S	23	92	4.0	13	0	1	18	18.0	18	0	0	0	0.0	_	0
Nov 10 at Green Bay*	S	9	23	2.6	11	0	0	0	0.0	_	0	0	0	0.0	_	0
Nov 16 vs. N.Y. Giants*	Р	5	2	0.4	4	1	1	27	27.0	27	0	0	0	0.0	_	0
Nov 23 vs. New Orleans*	Р	7	18	2.6	8	1	1	20	20.0	20	0	0	0	0.0	_	0
Nov 30 at Carolina*	S	6	30	5.0	13	0	0	0	0.0	_	0	0	0	0.0	_	0
Dec 7 vs. Dallas*	Р	13	115	8.8	64t	1	2	29	14.5	24	0	0	0	0.0	_	0
Dec 15 at Miami*	Р	6	9	1.5	3	1	. 0	0	0.0	_	0	0	0	0.0	_	0
Dec 21 vs. San Francisco						11	NACTIVE									
Dec 27 at Washington*	Р	13	54	4.2	12	0	3	16	5.3	11t	1	0	0	0.0	_	0_
Regular Season Totals	15/5	126	542	4.3	64t	8	10	133	13.3	27	1	0	0	0.0	_	0
Jan 11 vs. Green Bay*†	Р	9	12	1.3	6	0	1	5	5.0	5	0	0	0	0.0	_	0
Jan 18 vs. Carolina#	Р	11	48	4.4	9	0	2	26	13.0	23	0	0	0	0.0	_	0
Postseason Totals †NFC Divisional Playoff Ga	2/0 ame; #I	20 NFC CI	60 nampio	3.0 nship	9 Gam	0 ne	3	31	10.3	23	0	0	0	0.0	_	0

2006 PHILADELPH		REC	EIV	ING		KI	cĸ	RET	URN	JS.						
Date Opponent	P/S	No.	RUS Yds.		LG	TD	No.	Yds.			TD	No. Y		Avg.	LG	TD
Sep 10 at Houston*	P	8	50	6.3	20	0	1	-1	-1.0	-1	0	0	0	0.0	_	0
Sep 17 vs. N.Y. Giants	Р	6	6	1.0	6	0	1	9	9.0	9	0	0	0	0.0	_	0
Sep 24 at San Francisco*	S	5	16	3.2	5	0	2	25	12.5	26	0	0	0	0.0	_	0
Oct 2 vs. Green Bav*	P	11	49	4.5	16	0	2	39	19.5	28	0	0	0	0.0	_	0
Oct 8 vs. Dallas*	Р	4	16	4.0	11	0	0	0	0.0	_	0	Ô	0	0.0	_	0
Oct 15 at New Orleans	Р	1	5	5.0	5	0	1	10	10.0	10	0	0	0	0.0	_	0
Oct 22 at Tampa Bay	Р	8	31	3.9	11	0	0	0	0.0	_	0	0	0	0.0	_	0
Oct 29 vs. Jacksonville	Р	2	10	5.0	6	0	3	5	1.7	7	0	0	0	0.0	_	0
Nov 12 vs. Washington*	Р	8	20	2.5	6	0	1	55	55.0	55t	1	0	0	0.0	_	0
Nov 19 vs. Tennessee	Р	3	16	5.3	11	0	6	41	6.8	13	0	0	0	0.0	_	0
Nov 26 at Indianapolis	Р	4	18	4.5	13	0	2	26	13.0	19	0	0	0	0.0	_	0
Dec 4 vs. Carolina*	Р	5	17	3.4	4	0	3	25	8.3	13	0	0	0	0.0	_	0
Dec 10 at Washington*	Р	1	4	4.0	4	0	0	0	0.0	_	0	0	0	0.0	_	0
Dec 17 at N.Y. Giants*	Р	8	48	6.0	11	1	1	9	9.0	9	0	0	0	0.0	_	0
Dec 25 at Dallas*	Р	8	38	4.8	15	1	1	13	13.0	13	0	0	0	0.0	_	0
Dec 31 vs. Atlanta*	Р	1	1	1.0	1	0	0	0	0.0	_	0	0	0	0.0	_	0
Regular Season Totals	16/1	83	345	4.2	20	2	24	256	10.7	55t	1	0	0	0.0	_	0
Dec 25 vs. N.Y. Giants*§	P	6	17	2.8	9	0	1	3	3.0	3	0	0	0	0.0	_	0
Dec 31 at New Orleans†	Р	3	-2	-0.7	1	0	1	8	8.0	8	0	0	0	0.0	_	0
Postseason Totals	2/0	9	15	1.7	9	0	2	- 11	5.5	8	0	0	0	0.0	_	0
§NFC Wild Card Game; †N	IFC Div	isional	Playo	ff Gan	пе											

2007 PHILADELPH	8) AII	-8)	RUS	HIN	G			REC	EIV	NG		K	ICK	RET	URI	NS
Date Opponent	P/S	No.	Yds.	Avg.	LG	TD	No.	Yds.	Avg.	LG	TD	No.	Yds.	Avg.	LG	TD
Sep 9 at Green Bay	Р	4	5	1.3	5	0	1	3	3.0	3	0	1	16	16.0	16	0
Sep 17 vs. Washington	Р	1	3	3.0	3	0	0	0	0.0	_	0	4	102	25.5	28	0
Sep 23 vs. Detroit*	Р	7	43	6.1	24	1	0	0	0.0	_	0	4	82	20.5	25	0
Sep 30 at N.Y. Giants	S	17	103	6.1	17	0	4	35	8.8	14	0	0	0	0.0	_	0
Oct 14 at N.Y. Jets*	Р	4	23	5.8	8	0	0	0	0.0	_	0	2	35	17.5	20	0
Oct 21 vs. Chicago	Р	3	13	4.3	15	0	1	11	11.0	11	0	5	115	23.0	29	0
Oct 28 at Minnesota*	Р	2	3	1.5	3	0	4	28	7.0	12	0	4	62	15.5	21	0
Nov 4 vs. Dallas	Р	2	0	0.0	0	0	0	0	0.0	_	0	7	147	21.0	28	0
Nov 11 at Washington*						- 11	VACTIVE									
Nov 18 vs. Miami*	Р	3	19	6.3	8t	1	0	0	0.0	_	0	0	0	0.0	_	0
Nov 25 at New England	Р	0	0	0.0	_	0	0	0	0.0	_	0	4	87	21.8	33	0
Dec 2 vs. Seattle	Р	4	37	9.3	30t	1	0	0	0.0	_	0	3	94	31.3	35	0
Dec 9 vs. N.Y. Giants	S	2	9	4.5	5	0	0	0	0.0	_	0	1	9	9.0	9	0
Dec 16 at Dallas*						- 11	VACTIVE									
Dec 23 at New Orleans*	Р	4	37	9.3	20t	1	0	0	0.0	_	0	1	34	34.0	34	0
Dec 30 vs. Buffalo*	Р	9	18	2.0	11	0	2	10	5.0	6	0	1	15	15.0	15	0
Regular Season Totals																
§NFC Wild Card Game; †N	IFC Div	isiona	l Playo	ff Gan	ne											

2008	PHILADELPH	IIA (9	-6-1)	RUS	HIN	G			REC	EIV	ING		K	ICK	RET	URI	VS
Date	Opponent	P/S	No.	Yds.	Avg.	LG	TD	No.	Yds.	Avg.	LG	TD	No. '	Yds.	Avg.	LG	TD
Sep 7	vs. St. Louis*	Р	2	5	2.5	7	0	0	0	0.0	_	0	0	0	0.0	_	0
	at Dallas	Р	0	0	0.0	_	0	2	15	7.5	8	0	0	0	0.0	_	0
	vs. Pittsburgh*	Р	10	43	4.3	11	0	6	44	7.3	20t	1	0	0	0.0	_	0
	at Chicago	S	16	66	4.1	25	1	2	24	12.0	19	0	0	0	0.0	_	0
Oct 5	vs. Washington	Р	2	0	0.0	3	0	0	0	0.0	_	0	0	0	0.0	_	0
Oct 12	at San Francisco*	S	18	93	5.2	28	1	7	85	12.1	25	0	0	0	0.0	_	0
	vs. Atlanta*	Р	4	0	0.0	2	0	2	29	14.5	27	0	1	14	14.0	14	0
Nov 2	at Seattle*	Р	2	2	1.0	2	0	1	6	6.0	6	0	0	0	0.0	_	0
Nov 9	vs. N.Y. Giants	Р	2	21	10.5	20	0	0	0	0.0	_	0	0	0	0.0	_	0
	at Cincinnati^	Р	1	3	3.0	3	0	1	44	44.0	44	0	0	0	0.0	_	0
	at Baltimore	Р	2	16	8.0	8	0	0	0	0.0	_	0	0	0	0.0	_	0
	12-13						IN	IACTIVE									
	vs. Cleveland*	Р	6	55	9.2	27	0	0	0	0.0	_	0	0	0	0.0	_	0
	at Washington	Р	1	2	2.0	2	0	2	18	9.0	11	0	0	0	0.0	_	0
Dec 28	vs. Dallas*	Р	10	63	6.3	33	0	3	59	19.7	59	1	0	0	0.0	_	0
Regula	ır Season Totals	14/2	76	369	4.9	33	2	26	324	12.5	59	2	1	14	14.0	14	0
Jan 4	at Minnesota*§	Р	2	27	13.5	27	0	0	0	0.0	_	0	0	0	0.0	_	0
Jan 11	at N.Y. Giants*†	Р	5	7	1.4	6	0	3	19	6.3	19	0	0	0	0.0	_	0
Jan 18	at Arizona#	Р	4	21	5.3	9	0	1	12	12.0	12	0	1	20	20.0	20	0
Postse	ason Totals	3/0	11	55	5.0	27	0	4	31	7.8	19	0	1	20	20.0	20	0
§NFC V	Vild Card Game: †N	FC Div	isional	Plavo	ff Gan	ne: #	NFC C	hampio	nship	Game							

	· ·																
2009	DENVER (8-8)			RUS	HIN	IG			REC	EIV	ING		K	ICK	RET	URI	VS
Date	Opponent	P/S	No.	Yds.	Avg.	LG	TD	No.	Yds.	Avg.	LG	TD	No.	Yds.	Avg.	LG	TD
Sep 13	3 at Cincinnati*	S	8	46	5.8	14	0	2	11	5.5	7	0	0	0	0.0	_	0
Sep 20) vs. Cleveland*	S	9	76	8.4	45t	1	1	30	30.0	30	0	0	0	0.0	_	0
Sep 27	7 at Oakland*	S	14	108	7.7	34	0	0	0	0.0	_	0	0	0	0.0	_	0
Oct 4	vs. Dallas*	S	6	37	6.2	10	0	5	55	11.0	23	0	0	0	0.0	_	0
Oct 11	vs. New England						IN.	IACTIVE									
Oct 19	at San Diego*	Р	10	46	4.6	15	0	4	29	7.3	11	0	0	0	0.0	_	0
Nov 1	at Baltimore	Р	8	16	2.0	5	0	6	30	5.0	11	0	0	0	0.0	_	0
Nov 9	vs. Pittsburgh	S	9	24	2.7	7	0	2	4	2.0	5	0	0	0	0.0	_	0
	5 at Washington	Р	2	11	5.5	8	0	0	0	0.0	_	0	0	0	0.0	_	0
	2 vs. San Diego	Р	7	35	5.0	9	0	3	46	15.3	25	0	0	0	0.0	_	0
Nov 26	6 vs. N.Y. Giants*	Р	20	51	2.6	10	0	1	5	5.0	5	0	3	87	29.0	41	0
	at Kansas City	Р	12	113	9.4	26	0	3	15	5.0	6	0	1	14	14.0	14	0
	3 at Indianapolis	Р	4	19	4.8	10	0	0	0	0.0	_	0	0	0	0.0	_	0
	0 vs. Oakland						IN.	IACTIVE									
	7 at Philadelphia*	S	5	42	8.4	33	0	2	12	6.0	7	0	3	63	21.0	25	0
Jan 3	at Kansas City*	S	6	18	3.0	11	0	2	3	1.5	5	0	1	20	20.0	20	0
Regula	ar Season Totals	14/7	120	642	5.4	45t	1	31	240	7.7	30	0	8	184	23.0	41	0

DID YOU KNOW?

The Broncos' 34-30 win at Cleveland on Nov. 6, 2008, marked their 400th all-time victory. Denver became the second original American Football League team and the 16th franchise overall to reach the 400-win mark (regular season and postseason).

Pro Rowl

78's TROPHY CASE

All-Pro (First Team)2009

All-Pro (Second Team)2008



5-9 • 175 • 2ND YR. • FLORIDA STATE

BORN: May 24, 1986, in Jacksonville, Fla.

HIGH SCHOOL: Mandarin High School, Jacksonville, Fla.

Acquired: College Free Agent, 2009

NFL YEAR: 2nd . YEAR WITH BRONCOS: 2nd

NFL GAMES PLAYED/STARTED: 2/1

CORNERBACK

CARTER AT A GLANCE

Regular Season Totals

- · A second-year cornerback who was one of three college free agents to see time on the Broncos' active roster as a rookie in 2009.
- Competed on Denver's practice squad for the first 14 weeks of his rookie year in 2009 before spending the final three weeks of the season on its active roster, playing in two games (1 start) for the club.
- Made his NFL debut in the Broncos' game vs. Oakland (12/20/09) and registered one solo tackle, one pass breakup, one fumble recovery and one special-teams stop in that contest.
- Started 33 consecutive games to finish his career at Florida State University, where he opened all 50 games played for his collegiate career.
- Received second-team All-Atlantic Coast Conference honors as a 13-game starter for the Seminoles as a senior.
- Entered the NFL with Denver as a college free agent on April 27, 2009.

CAREER TRANSACTIONS: Signed by Denver as a college free agent 4/27/09: Waived by Denver 9/5/09: Signed by Denver (practice squad) 9/6/09: Signed by Denver (active roster) 12/19/09.

2009: Carter entered the NFL with the Broncos as a college free agent on April 27 and played two games (1 start) for the club as a rookie, registering one solo tackle, one pass breakup and one fumble recovery... Added two stops on special teams... Joined defensive lineman Chris Baker and punter Britton Colquitt as one of three college free agents to play for Denver as a rookie in 2009... Spent the first 14 weeks of the year on Denver's practice squad before he was signed to its active roster on Dec. 19... Made his NFL debut vs. Oak. (12/20) and recorded one solo tackle, one pass breakup, one fumble recovery and one special-teams stop... Started his first career game at Phi. (12/27) and had one special-teams tackle in that contest.

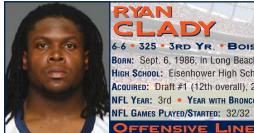
COLLEGE: Carter started all 50 career games he played at Florida State University and totaled 139 tackles (104 solo), nine interceptions (173 yds.) and 26 pass breakups... Returned three interceptions and one fumble for touchdowns... Added nine career punt returns for 132 yards (14.7 avg.) with one touchdown... Started 33 consecutive games to end his collegiate career... Started all 13 games for FSU as a senior in 2008, earning secondteam All-Atlantic Coast Conference honors... Became the first player in Florida State history to return a blocked extra point and a blocked field goal for scores in the same game when he accomplished the feat as a sophomore against Clemson (9/16/06)... Named second-team freshman All-America and freshman All-ACC as a redshirt freshman in 2005, registering a team-high 12 pass breakups while starting all 13 games.

PERSONAL: Carter attended Mandarin High School in Jacksonville, Fla., where he was rated the No. 2 cornerback in the nation by Rivals.com and also saw time at quarterback and wide receiver... Father, Tony Sr., played basketball at Florida State... Carter received a bachelor's degree in social science from Florida State and is working toward a second degree in political science from the school... Tony Carter was born on May 24, 1986, in Jacksonville, Fla.

	•	CAF	RTEF	?'S	REG	ULAR	SEA	102	I RI	ECC	ORD		
Year Club G S UT A TT S-Yds. I-Yds. PBU FF FR TD-Int. TD-FR S Pts.													
2009 Denver 2 1 1 0 1 0-0 0-0 1 0 1 0 0 0 0													
CAREER TOTALS 2 1 1 0 1 0-0 0-0 1 0 1 0 0 0 0													
ADDITIONAL STATI	STICS:	Speci	al teams	tackle	s — 20	09 (2). TOT	AL (2).						

TONY CARTER'S CAREER GAME BY GAME

	(Victories asterisked)										
2009 E	ENVER (8-8)		T/	CKLE	S						
Date	Opponent	P/S	UT	Α	TT	S-Yds.	I-Yds.	PBU	FF	FR	
Games 1	-13			PR/	ACTICE S	QUAD					
Dec 20	vs. Oakland	Р	1	0	1	0-0	0-0	1	0	1	
Dec 27	at Philadelphia	S	0	0	0	0-0	0-0	0	0	0	
Jan 3	vs. Kansas City			INA	CTIVE						



6-6 • 325 • 3RD YR. • BOISE STATE

BORN: Sept. 6, 1986, in Long Beach, Calif.

HIGH SCHOOL: Eisenhower High School, Rialto, Calif. Acquired: Draft #1 (12th overall), 2008

NFL YEAR: 3rd . YEAR WITH BRONCOS: 3rd

NFL GAMES PLAYED/STARTED: 32/32

CLADY AT A GLANCE:

- A third-year player who has started all 16 games at left tackle while not missing a snap en route to earning All-Pro recognition from the Associated Press during each of his first two seasons with the Broncos
- Became just the 11th tackle in NFL history to receive Pro Bowl honors by his second season in 2009 when he was voted a starter for the league's all-star contest.
- Named a first-team All-Pro by the Associated Press in 2009, making him only the fifth tackle since the 1970 NFL merger to earn that distinction by his second professional season.
- Did not allow a full sack in his first 20 starts according to Stats Inc., marking the longest such streak by a tackle to begin his career since at least 1994.
- Earned second-team All-Pro honors (Associated Press) while finishing third in NFL Offensive Rookie of the Year voting in 2008 after helping Denver tie for first in the NFL in fewest sacks allowed (12) and rank second in the league in vards per game (395.8).
- Credited with allowing the fewest sacks (0.5) in the NFL among all 16-game starting tackles in 2008 according to Stats Inc. and was called for just three penalties on the year.
- Became the first offensive lineman to be named Diet Pensi NEL Bookie of the Week in the fivevear history of the award for his play vs. Kansas City (12/7/08).
- Started 37 of his 39 career games played at Boise State University, where he earned first-team All-Western Athletic Conference honors during his final two seasons and was part of its undefeated team (13-0) in 2006.
- Received first-team All-America honors from the American Football Coaches Association and The Sporting News as a 13-game starter for Boise State in 2007.
- Selected by the Broncos in the first round (12th overall) of the 2008 NFL Draft.

CAREER TRANSACTIONS: Signed by Denver as a draft choice 7/25/08.



2009: Clady earned the first Pro Bowl selection (starter) of his NFL career and was a consensus All-Pro. starting all 16 games at left tackle for the Broncos and not missing a snap for the second consecutive year... Became only the fifth tackle since the 1970 NFL merger to be named a first-team Associated Press All-Pro by his second professional season... Became just the 11th tackle in NFL history to earn Pro Bowl honors by his second professional season... Joined Gary Zimmerman (1995-97) and Tony Jones (1998) as one of three tackles in Denver history to receive Pro Bowl honors... Also picked up All-Pro recognition from Pro Football Weekly/PFWA, The Sporting News and ESPN.com... Named to the inaugural USA Football/NFLPA All-Fundamentals Team... Did not give up a full sack in Denver's first four games, extending his streak without giving up a full sack to his first 20 career starts to mark the longest such streak by a tackle to begin his career since at least 1994 (Stats Inc.)... Penalized only once for holding on the year.

CLADY OFF TO A GREAT START TACKLES TO RECEIVE FIRST-TEAM AP ALL-PRO HONORS BY SECOND YEAR, NFL, SINCE 1970 MERGER Player Year Exp. Position Ryan Clady, Den. 2009 2nd Left Tackle Jammal Brown, N.O. 2006 2nd Left Tackle 1997 Left Tackle Jonathan Odden, Bal. 2nd Willie Roaf, N.O. 1994 2nd Left Tackle Anthony Muñoz, Cin. 1981 Left Tackle

CLADY IMPRESSES IN ROOKIE CAMPAIGN

FEWEST SA	CKS ALLOWED, 16-GAI	ME STAR	TING TA	CKLES,	NFL,	2008 (Stats Inc.)
	Player	Yr.	Pos.	GP	GS	Sacks
1.	Ryan Clady, Den.	R	LT	16	16	0.5
2.	Michael Roos, Ten.	4th	LT	16	16	1.0
3.	Ryan Diem, Atl.	8th	RT	16	16	1.5
	Jon Stinchcomb, N.O.	6th	RT	16	16	1.5

2008: Selected by the Broncos in the first round (12th overall) of the 2008 NFL Draft, Clady started all 16 games and played every offensive snap for Denver at left tackle as a rookie... Named a second-team All-Pro by the Associated Press... Finished third in the Associated Press' NFL Offensive Rookie of the Year voting and received all-rookie honors from *Pro Football Weekly*/PFWA and *The Sporting News.*.. Also named All-AFC by *Pro Football Weekly*/PFWA and All-Joe by *USA Today.*.. Became the first offensive lineman to be named Diet Pepsi NFL Rookie of the Week in the five-year history of the award for his play vs. K.C. (12/7)... Credited with allowing the fewest sacks (0.5) among all 16-game starting tackles in the NFL according to Stats Inc.... Called for just three penalties (2 false start, 1 holding) on the year... One of three rookies in the NFL to start every game at left tackle, joining Jake Long (Miami) and Duane Brown (Houston)... Helped Denver tie for first in the league in sacks allowed with a franchise record-low 12 and rank second in the league in total offense (395.8 ypg.)... Blocked for a Denver offense that ranked third in the NFL in yards per rush (4.8) despite placing a league-high seven running backs on injured reserve.

COLLEGE: Clady played 39 career games (37 starts) in three seasons at Boise State University, where he earned first-team All-Western Athletic Conference honors during his final two years at left tackle... Received first-team All-America honors from the American Football Coaches Association and *The Sporting News* while earning second-team recognition from the Walter Camp Football Foundation as a junior... Helped Boise State become the only undefeated major college football team in the country (13-0) en route to a final ranking of No. 5 in the country (Associated Press) after its Fiesta Bowl win against Oklahoma in 2006... Started at right tackle as a redshirt freshman after competing along the defensive line on Boise State's scout team as a true freshman.

PERSONAL: Clady received first-team All-Citrus Belt League honors as well as first-team all-county and All-CIF recognition as a defensive lineman at Eisenhower High School in Rialto, Calif.... Registered 60 tackles, five sacks and one fumble recovery as a senior... Brother, Chris, is a senior defensive lineman at Colorado State University-Pueblo... Majored in communications at Boise State... Is the son of Ross Clady... Ryan Clady was born on Sept. 6, 1986, in Long Beach, Calif.

CLADY'S REGULAR SEASON RECORD

Year	Club	G	S
2008	Denver	16	16
2009	Denver	16	16
CADE	ED TOTAL C	16	16

ADDITIONAL STATISTICS: Miscellaneous tackles — 2008 (1), TOTAL (1).



COLQUITT AT A GLANCE:

- A second-year punter who had brief stints on the Broncos' active roster and Miami's practice squad as a rookie in 2009.
- Competed with Denver in training camp as a college free agent in 2009 and spent one week on the Dolphins' practice squad late in the season before he was signed to the Broncs' active roster for their final game that year (inactive).
- Joined defensive lineman Chris Baker and and cornerback Tony Carter as one of three college free agents to see time on Denver's active roster in 2009.
- Averaged 42.6 yards on 209 career punts at the University of Tennessee, where he was a twotime All-Southeastern Conference selection and also handled kickoff duties.

- Ranked seventh in the nation (2nd in SEC) with a 44.9-yard punting average to earn consensus first-team all-conference honors as a sophomore at Tennessee.
- Entered the NFL with Denver as a college free agent on April 27, 2009.

CAREER TRANSACTIONS: Signed by Denver as a college free agent 4/27/09; Waived by Denver 9/1/09; Signed by Miami (practice squad) 12/22/09; Signed by Denver (active roster) 12/30/09.



2009: Colquitt entered the NFL with the Broncos as a college free agent on April 27 but was waived on Sept. 1... He was signed to Miami's practice squad on Dec. 22 before Denver signed him to its active roster on Dec. 30... Declared inactive for the Broncos' season finale vs. K.C. (1/3).

COLLEGE: Colquitt played 43 career games at Tennessee, punting 209 times for 8,897 yards (42.6 avg.) with 73 punts placed inside the 20-yard line while also handling kickoff duties... Only had one punt blocked at Tennessee... Earned All-Southeastern Conference honors twice... Played seven games as a senior in 2008, punting 42 times for 1,821 yards (43.4 avg.) with 13 punts placed inside the 20-yard line and a 71-yard long... Saw time in all 13 games for the Volunteers as a junior in 2007 and averaged 41.6 yards per punt (62-2,579) to earn second-team All-SEC honors... Ranked seventh in the nation and second in the SEC with a 44.9-yard punting average (46-2,066) as a sophomore in 2006 to earn consensus first-team All-SEC honors... Placed fourth in school history with his 44.9-yard punting average... Finished his sophomore year with 18 punts placed inside the 20-yard line and only four touchbacks.

PERSONAL: Colquitt received all-state honors as a junior and senior at Bearden High School in Knoxville, Tenn., where he kicked and punted... Also lettered in soccer in high school, helping Bearden to a No. 1 national ranking and a state championship as a junior (25-0 record)... Father (Graig), brother (Dustin) and cousin (Jimmy) all punted for Tennessee... Craig Colquitt won two Super Bowl rings as the Steelers' punter from 1978-84, Dustin Colquitt punts for the Chiefs and Jimmy Colquitt punted for the Seahawks in 1985... Majored in mechanical engineering at Tennessee... Britton Colquitt was born on March 20, 1985, in Knoxville, Tenn.

COLQUITT'S REGULAR SEASON RECORD

Year	Club	G	S	No.	Yds.	Avg.	Net.	TB	In 20	LG	Blk.
2009	Den./Mia.	0	0	0	0	0.0	0.0	0	0	_	0
CAREE	R TOTALS	0	0	0	0	0.0	0.0	0	0	_	0



DAWKINS AT A GLANCE:

time in his career.

- A 15th-year player who is one of the most accomplished safeties in NFL history, earning a spot on the NFL All-Decade Team (2000s) and tying for the third-most Pro Bowl selections (8) at the safety position in league annals.
- Named a Pro Bowl starter in his first year with the Broncos in 2009 after joining the club as an unrestricted free agent following 13 years with the Eagles.
- Received Pro Bowl honors during five of the last six seasons, including the 2008 campaign when he was a 16-game starter and helped the Eagles advance to the NFC Championship Game for the fifth
- Honored as a first-team All-Pro by the Associated Press four times for his career, receiving that accolade from 2001-02 as well as in '04 and '06.
- Finished his Eagles career as the franchise's all-time leader in regular-season games played (183), postseason starts (18) and overall wins (109) while tying for the club lead in interceptions (34).
- Owns 36 career interceptions and 21 sacks as one of only three players in NFL history with at least 35 interceptions and 20 sacks for his career.

DAWKINS TIED FOR THIRD IN PRO BOWLS BY SAFETIES

M	OST PRO BOWL SELECTION	ONS AT THE SAF	ETY POSITION, NFL HISTORY
	Player	Pro Bowls	Years Selected
1.	Ken Houston, Was./Hou.	10	1970-79
2.	John Lynch, Den./T.B.	9	1997, '99-02, '04-07
3.	Brian Dawkins, Den./Phi.	8	1999, 2001-02, '04-06, '08-09
	Steve Atwater, NYJ/Den.	8	1990-96, '98

- Ranks fourth in league annals in career sacks (21) by a defensive back.
- Averaged more than 100 tackles (100.7) a year for his career and owns seven 100-tackle seasons, including a personal-best 155 tackles for the Eagles in 2006 and 116 stops with the Broncos in 2009.
- Started every game he has played since Week 2 of his rookie season in 1996 and has started all 16 games during four of the last five years as well as six times for his career.
- Named his conference's Defensive Player of the Month twice (December 2006 and '08) and owns three conference Defensive Player of the Week accolades for his career.
- Earned All-Atlantic Coast Conference honors three times at Clemson University, where he was a three-year starter for the Tigers who was elected to the school's Athletics Hall of Fame in 2009.
- Joined the Broncos as an unrestricted free agent on Feb. 28, 2009.
- Selected by Philadelphia in the second round (61st overall) of the 1996 NFL Draft.

CAREER TRANSACTIONS: Signed by Philadelphia as a draft choice 7/18/96; Signed by Denver as an unrestricted free agent Denver 2/28/09.

2009: Dawkins, in his first year with the Broncos, was voted a team captain and was selected to his eighth Pro Bowl (starter) to tie for third-highest such total at the safety position in NFL history... Started all 16 games and finished second on the club with 116 tackles (95 solo) while adding two interceptions, 10 pass breakups, three fumble recoveries and one forced fumble... Named the Broncos' recipient of their Ed Block Courage Award... Was one of three safeties in the AFC (Baltimore's Ed Reed and Houston's Bernard Pollard) with multiple interceptions and multiple fumble recoveries... Tied for second in Broncos history in fumble recoveries by a safety for a season... Started all 16 games for the sixth time in his career and registered his seventh-career 100-tackle effort... Helped Denver rank third in the league in passing yards per game allowed (186.3)... Intercepted Peyton Manning twice at Ind. (12/13)... Led the Broncos with eight tackles at Phi. (12/27) in his first game against the Eagles.

2008: Dawkins earned his seventh career trip to the Pro Bowl, starting all 16 games for the fifth time in his career and ranking third on the Eagles with 142 tackles (96 solo)... Added three sacks (22 yds.), one interception (25 yds.), 14 pass breakups, six forced fumbles and one fumble recovery... Had 27 tackles (20 solo), one sack (11 yds.), three pass breakups and one forced fumble in three playoff starts, helping the Eagles advance to the NFC Championship Game for the fifth time in his career... Named NFC Defensive Player of the Month for December after posting 36 tackles, two forced fumbles and one sack to help lead the Eagles to a 3-1 record while limiting opponents to 40 points for the month... Named NFC Defensive Player of the Week vs. Pit. (9/21) after posting 10 tackles, one sack, one forced fumble and one fumble recovery... Tied Eric Allen and Bill Bradley for the Eagles' all-time record in interceptions with his 34th career interception off a Kurt Warner pass vs. Ari. (11/27)... Became the Eagles' all-time leader in games played when he overtook wide receiver Harold Carmichael (181) vs. Cle. (12/15).

2007: Dawkins started all 10 games played for Philadelphia, compiling 51 tackles (29 solo), one interception (1 yd.) and eight pass breakups... Named the starting free safety on the Eagles' 75th Anniversary team as voted on by fans... Missed Games 3-7 with a neck injury... Intercepted a pass at Dal. (12/16).

2006: Dawkins started all 16 games for the Eagles for the second year in a row, totaling a career-high 155 tack-les (111 solo) while matching his career high with four interceptions (38 yds.) to earn his sixth trip to the Pro Bowl... Led the club with 14 pass breakups and five forced fumbles while adding one sack (9 yds.)... Made 13 tackles (10 solo) and broke up one pass in two postseason starts... Earned first-team All-Pro recognition from the Associated Press and USA Today Weekly while collecting All-NFC accolades from Pro Football Weekly... Named to Vic Carucci's All-Interview team for NFL.com... Selected as NFC Defensive Player of the Month for December after posting 48 tackles, three interceptions, two forced fumbles, six pass breakups and one sack to help the Eagles go 5-0 and clinch the NFC East that month... Named NFC Defensive Player of the Week after posting 16 tackles, one interception and two forced fumbles at NYG (12/17).

DAWKINS PART	OF Exci	HEIVE NEI	Deser	ISIVE CLUB	
DAWKINS I AKT	OI LACI	LOSIVE INI	-	ADIVE GEOD	
PLAYERS WITH AT LEAST 35 C	ARFER INTE	BUEDTIONS AND	ON CAREER S	ACKS NEI HISTORY	,
I LAILING WITH AT LLAGT 00 C	MILLEIT INTE	HOLI HONG AND	LU UNIILLII (MORO, NI L IIIOTOIL	<u>.</u>
Plaver	Pos.	Years	INTs	Sacks	
LeRoy Butler, G.B.	S	1990-2001	38	20.5	
Ronde Barber, T.B.	CB	1997-Pres.	37	25.0	
Brian Dawkins, Phi.	S	1996-Pres.	36	21.0	

DAWKINS AMONG NFL ALL-TIME LEADERS IN SACKS BY DBS

	MOST SACKS BY A	DEFENSIVE	BACK, NEL HIST	ORY
	Player	Pos.	Years	Sacks
1.	Rodney Harrison, N.E./S.D.	S	1994-Pres.	30.5
2.	Ronde Barber, T.B.	CB	1997-Pres.	25.0
	Carnell Lake, Bal./Jac./Pit.	S	1989-2001	25.0
4.	Brian Dawkins, Phi.	S	1996-Pres.	21.0
5.	LeRoy Butler, G.B.	S	1990-2001	20.5
	Adrian Wilson	S	2001-Pres.	20.5

2005: Dawkins earned his fifth career trip to the Pro Bowl for Philadelphia, totaling 125 tackles (75 solo), three interceptions (24 yds.), 3.5 sacks (26 yds.), 15 pass breakups, five forced fumbles and one fumble recovery... Was one of five players in the NFL with at least three sacks and three interceptions... His 15 pass breakups marked his second-best season total... Notched his third career 16-start campaign.

2004: Dawkins started all 15 games played for Philadelphia, earning his fourth career Pro Bowl selection after totaling 95 tackles (60 solo) and three sacks (15 yds.) while tying his personal best with four interceptions (40 yds.)... Added nine pass breakups, two forced fumbles and one fumble recovery... Started all three playoff games, including Super Bowl XXXIX vs. N.E. (2/6), and had 12 tackles (11 solo), one interception (19 yds.), one sack (12 yds.), two pass breakups and two forced fumbles... Chosen by his teammates as the team's defensive MVP while earning first-team All-Pro recognition from the Associated Press, College and Pro Football Newsweekly, The Sporting News, Pro Football Weekly and Football Digest in addition to collecting All-NFL and All-NFC honors from Pro Football Weekly... Was one of only four players in the NFL to record at least three sacks and three interceptions during the season.

2003: Dawkins was limited to seven games (all starts) for the Eagles due to a Lis Franc sprain... Contributed 51 tackles (32 solo), one interception (0 yds.), 0.5 sacks (5.5 yds.), five pass breakups and two forced fumbles... Inactive for Games 2-9 due to his Lis Franc sprain... Started both postseason games, totaling eight tackles (all solo) and one interception (35 yds.).

2002: Selected to his third career Pro Bowl, Dawkins started all 16 games for Philadelphia, totaling 131 tackles (78 solo), two interceptions (27 yds.) and three sacks (27 yds.)... Added 10 pass breakups, seven forced fumbles and three fumble recoveries... Earned first-team All-Pro honors from the Associated Press, *Football Digest, Sports Illustrated. The Sporting News. College and Pro Football Newsweekly* and *USA Today Sports Weekly*... Selected

by his teammates as the Eagles' defensive MVP... Named NFC Defensive Player of the Week after becoming the first player in NFL history to record a sack, interception, fumble recovery and touchdown reception in a single game vs. Hou. (9/29).

2001: Dawkins earned his second career Pro Bowl selection after registering his second 100-tackle season with 106 stops (55 solo), two interceptions (15 yds.) and 1.5 sacks (11 yds.) in 15 starts for Philadelphia... Named a first-team All-Pro by the Associated Press... Added 13 pass breakups, two fumble recoveries and two forced fumbles... Started all three playoff games, totaling 13 tackles (12 solo), one interception (0 yds.) and three pass breakups... Scored on a 49-yard fumble return for a touchdown vs. S.D. (12/9).

2000: Named a Pro Bowl alternate, Dawkins started all 13 games played for Philadelphia and had 94 tackles (54 solo), four interceptions (62 yds.) and two sacks (18 yds.)... Added 10 pass breakups and one fumble recovery... Had five tackles (3 solo) in a pair of post-season starts... Missed Games 4-6 while recovering from appendectomy surgery.

1999: Dawkins earned his first career Pro Bowl selection, starting all 16 games for the Eagles and totaling 103 tackles (77 solo), four interceptions (127 yds.) and a career-best 22 pass breakups... Also had 1.5 sacks (23.5 yds.), six forced fumbles (team high) and two fumble recoveries... Received second-team All-Pro honors from the Associated Press... Tied a Pro Bowl record with two interceptions in the NFL's annual all-star game... Scored on a 67-yard interception return at Mia. (10/24).

1998: Dawkins started all 14 games played for the Eagles, ranking second among the team's defensive

DAWK	INS' II	NTs BY QUARTERBACK
		eams are 24-14, including postseason, in ds an interception.)
QB	INTs	Dates
Brett Favre	3	1 at G.B., 9/17/00, 1 vs. G.B., 1/11/04* (NFC Divisional Game), 1 vs. G.B., 12/5/04*
Eli Manning	3	1 at NYG, 11/28/04*, 1 vs. NYG, 12/11/05, at NYG, 12/17/06*

Michael Vick 3 1 vs. Atl., 1/11/03 (NFC Divisional Game), 1 vs. Atl., 1/23/05 (NFC Championship), 1 at Atl., 9/12/05
Tony Banks 2 ta Was., 12/16/01* 2 at Ind., 12/13/09
Jake Plummer 2 1 at Arl., 11/2/97, 1 vs. Ari., 9/12/99

Tony Romo 2 1 at Dal., 12/25/06*, 1 at Dal., 12/16/07'
Drew Bledsoe 1 vs. Dal., 10/8/06*
David Carr 1 vs. Hou., 9/29/02*
Randall Cunningham 1 vs. Dal., 11/5/00*
Jake Delhomme 1 vs. Car., 12/4/06*
Trent Differ 1 vs. T. R 9/10/90

Trent Dilfer 1 vs. T.B. 9/19/99 (craig Erickson 1 vs. Mia., 10/20/96* Jay Fiedler 1 at Mia., 12/15/03* Ryan Fitzpatrick 1 at Buf., 12/18/05* Doug Flutie 1 at Buf., 9/26/99 (kent Graham 1 at NYG, 11/22/98

Kent Graham 1 at NYG, 11/22/98 Trent Green 1 vs. Was., 10/11/98* Bobby Hebert 1 at Atl., 9/22/96* Jeff Hostetler 1 at Was., 12/21/97 Damon Huard 1 at Mia., 10/24/99

^ - Johnson is a wide receiver

	DAWKI	NS	0	NE OF PHILA	DEI	.PI	HIA'S ALL-TI	ME	G	REATS	
	WHERE DAWKINS R	ANKE	DΙ	N EAGLES HISTORY F	OLLO	IWO	NG 2008 SEASON	(HIS	FIN	AL YEAR W/TEAM)
	Pro Bowls			Games Played			Interceptions			Interception Ya	rds
	Player	No.		Player	No.		Player	No.		Player	No.
1.	Chuck Bednarik (LB)	8	1.	Brian Dawkins (S)	183	1.	Brian Dawkins (S)	34	1.	Bill Bradley (DB)	536
2.	Brian Dawkins (S)	7	2.	Harold Carmichael (WR)	180		Eric Allen (CB)	34	2.	Brian Dawkins (S)	515
	Reggie White (DE)	7	3.	Chuck Bednarik (C/LB)	169		Bill Bradley (DB)	34	3.	Eric Allen (CB)	482
	Pete Pihos (WR)	6	4.	Tra Thomas (T)	166	4.	Herm Edwards (CB)	33		Lito Sheppard (CB)	460
5.	Six Players	5	5.	Randy Logan (S)	159	5.	Wes Hopkins (S)	30	5.	Ernie Steele (DB)	404

backs with 92 tackles (66 solo)... Had two interceptions (39 yds.), one sack (10 yds.), eight pass breakups, two forced fumbles and one fumble recovery... Missed Games 7-8 with an ankle injury.

1997: Dawkins started all 15 games played for the Eagles, registering 75 tackles (62 solo) while tying for the team lead with three interceptions (76 yds.) among 11 pass breakups... Scored his first career touchdown on a 64-vard interception return vs. NYG (12/7).

1996: Selected by Philadelphia in the second round (61st overall) of the 1996 NFL Draft, Dawkins totaled 74 tackles (53 solo), three interceptions (41 yds.), one sack (10 yds.), nine pass breakups, one forced fumble and two fumble recoveries in 14 games (13 starts) as a rookie... Intercepted his first career pass (Bobby Hebert) at

COLLEGE: Dawkins was a three-year starter at Clemson University, where he totaled 234 career tackles and 11 interceptions... Earned All-Atlantic Coast Conference honors three times for the Tigers... Named a second-team All-American as a senior after tying for the conference lead with six interceptions.

PERSONAL: Dawkins earned all-state recognition at Raines County High School in Jacksonville, Fla., where he led his team to 30 consecutive wins... Inducted into the Raines High School Hall of Fame in 2004 and the Clemson University Athletics Hall of Fame in 2009... Named South Carolina Professional Athlete of the Year for 2008... Won the Byron "Whizzer" White Award in 2009 that is presented annually to the NFL player who serves his team, community and country in the spirit of Byron "Whizzer" White... One of three finalists for the 2008 Walter Payton NFL Man of the Year Award... Named the Broncos' Ed Block Courage Award recipient in 2009... Selected by United Way as a spokesman for its Live United campaign in 2009... Recognized as the "2008 Father of the Year" by the American Diabetes Association for his dedication to his family and his community work... Serves as a spokesman for the Juvenile Diabetes Research Foundation... Works closely with the Burn Prevention Foundation, hosting an annual golf tournament to raise awareness and funds for its programs... Teamed up with the Philadelphia Daily News to create an award given each week during the season to a local high school football player who best exemplified academics, character and sportsmanship with the winner receiving tickets to an Eagles game... Selected by his teammates as the 2005 Eagles Man of the Year for his charitable work and was honored by the NFLPA with the Fans' Choice Award... Accompanied NFL Commissioner Paul Tagliabue to Germany for World Bowl 14 in 2006 and visited troops stationed there during his visit... Has collected over 200 X-Men comic books and owns more than 20 Wolverine figures... Received a bachelor's degree in education at Clemson... Married to his high school sweetheart, Connie, and the couple has four children: Brian Jr., Brionni and twin daughters Chonni and Cionni... Brian Dawkins was born Oct. 13, 1973, in Jacksonville, Fla.

		DA	WKII	vs'	REC	JULAF	SEA	102	I R	ECC	ORD			
Year	Club G	S	UT	Α	TT	S-Yds.	I-Yds.	PBU	FF	FR	TD-Int.	TD-FR	S	Pts.
1996	Philadelphia 14	13	53	21	74	1-10	3-41	9	1	2	0	0	0	0
1997	Philadelphia 15	15	62	13	75	0-0	3-76	11	0	0	1	0	0	6
1998	Philadelphia 14	14	66	26	92	1-10	2-39	8	2	1	0	0	0	6
1999	Philadelphia 16	16	77	26	103	1.5-23.5	4-127	22	6	2	1	0	0	6
2000	Philadelphia 13	13	57	37	94	2-18	4-62	10	0	1	0	0	0	0
2001	Philadelphia 15	15	55	51	106	1.5-11	2-15	13	2	2	0	0	0	0
2002	Philadelphia 16	16	78	53	131	3-27	2-27	10	7	3	0	1	0	0
2003	Philadelphia 7	7	32	19	51	0.5-5.5	1-0	5	2	0	0	0	0	0
2004	Philadelphia 15	15	60	35	95	3-15	4-40	9	2	1	0	0	0	0
2005	Philadelphia 16	16	75	50	125	3.5-26	3-24	15	5	1	0	0	0	0
2006	Philadelphia 16	16	111	44	155	1-9	4-38	14	5	0	0	0	0	0
2007	Philadelphia 10	10	29	22	51	0-0	1-1	8	0	0	0	0	0	0
2008	Philadelphia 16	16	96	46	142	3-22	1-25	14	6	1	0	0	0	0
2009	Denver 16	16	95	21	116	0-0	2-0	10	1	3	0	0	0	0
CARE	ER TOTALS 199	198	946	464	1,410	21-177	36-515	158	39	17	2	1	0	18
BRON	COS TOTALS 16	16	95	21	116	0-0	2-0	10	- 1	3	0	0	0	0

ADDITIONAL STATISTICS: Special teams tackles — 1996 (11), 1997 (8), 1998 (3), 2000 (1), TOTAL (23), Caught a 57-vard touchdown pass vs. Houston (9/29/02).

DID YOU KNOW?

The Broncos have selected more players (18) from the University of Florida in the NFL Draft than from any other school in the country.

			D	AWI	CIN	s' P	OSTS	EASC	N R	EC	ORI	D			
Year	Club	G	S	UT	Α	TT	S-Yds.	I-Yds.	PBU	FF	FR	TD-Int.	TD-FR	S	Pts.
1996	Philadelphia	1	1	6	0	6	0-0	0-0	0	0	0	0	0	0	0
2000	Philadelphia	2	2	3	2	5	0-0	0-0	0	0	0	0	0	0	0
2001	Philadelphia	3	3	12	1	13	0-0	1-0	3	0	0	0	0	0	0
2002	Philadelphia	2	2	6	4	10	0-0	1-21	1	0	0	0	0	0	0
2003	Philadelphia	2	2	8	0	8	0-0	1-35	1	0	0	0	0	0	0
2004	Philadelphia	3	3	11	1	12	1-12	1-19	2	2	0	0	0	0	0
2006	Philadelphia	2	2	10	3	13	0-0	0-0	1	0	0	0	0	0	0
2008	Philadelphia	3	3	20	7	27	1-11	0-0	3	1	0	0	0	0	0
CAREE	R TOTALS	18	18	76	18	94	2-23	4-75	11	3	0	0	0	0	0

DAWKINS' SINGLE-GAME HIGHS

(Postseason in parentheses)

Interceptions — 2, twice, last at Indianapolis, 12/13/09 (1, four times, last vs. Atlanta, 1/23/05). Interception return yards — 67 at Miami, 10/24/99 (35 vs. Green Bay, 1/11/04). Sacks — 2 vs. Arizona, 11/19/00 (1, twice, last at Minnesota, 1/4/09). Sack vards — 19 vs. New England, 12/19/99 (12 vs. Minnesota, 1/16/05).

DAWKINS' MULTIPLE INTERCEPTION GAMES (2)

*denotes win (Dawkins' teams are 1-1 when he records more than one interception in a game.)

Date Opponent I-Yds. 12/16/01 at Washington 2-15 12/13/09 at Indianapolis 2-0

DAWKINS' MULTIPLE SACK GAMES (2)

*denotes win (Dawkins' teams are 1-1 when he records more than one sack in a game.)

Date Opponent S-Yds. 11/19/00 vs. Arizona* 2-18 1.5-10 9/12/05 at Atlanta

BRIAN DAWKINS' CAREER GAME-BY-GAME

(Victories asterisked)

1996 P	HILADELPHIA	(10-6)	T/	ACKLE	S						
Date	Opponent	P/S	UT	Α	TT	S-Yds.	I-Yds	PBU	FF	FR	
Sep 1	at Washington*	Р	0	0	0	0-0	0-0	0	0	0	
Sep 9	at Green Bay	S	8	3	11	0-0	0-0	0	0	0	
Sep 15	vs. Detroit*	S	5	0	5	0-0	0-0	0	0	0	
Sep 22	at Atlanta*	S	3	1	4	0-0	1-30	2	0	0	
Sep 30	vs. Dallas	S	4	4	8	1-10	0-0	1	1	0	
Oct 13	at N.Y. Giants*	S	1	0	1	0-0	0-0	1	0	0	
Oct 20	vs. Miami*	S	3	5	8	0-0	1-11	1	0	0	
Oct 27	vs. Carolina*	S	5	2	7	0-0	0-0	0	0	1	
Nov 3	at Dallas*	S	2	0	2	0-0	0-0	0	0	0	
Nov 10	vs. Buffalo	S	4	1	5	0-0	1-0	2	0	0	
Nov 17	vs. Washington	S S	6	1	7	0-0	0-0	0	0	0	
Nov 24	at Arizona	S	5	2	7	0-0	0-0	1	0	1	
Dec 1	vs. N.Y. Giants*	S	4	1	5	0-0	0-0	1	0	0	
Dec 5	at Indianapolis	S	3	1	4	0-0	0-0	0	0	0	
Games 1	5-16			INA	CTIVE						
Regular	Season Totals	14/13	53	21	74	1-10	3-41	9	- 1	2	
Dec 29	at San Francisco§	S	6	0	6	0-0	0-0	0	0	0	
	son Totals Id Card Game	1/1	6	0	6	0-0	0-0	0	0	0	

1997 P	HILADELPHIA	(6-9-1)	T/	CKLE	S						
Date	Opponent	P/S	UT	Α	TT	S-Yds.	I-Yds	PBU	FF	FR	
Aug 31	at N.Y. Giants	S	2	0	2	0-0	0-0	1	0	0	
Sep 7	vs. Green Bay*	S	4	3	7	0-0	0-0	0	0	0	
Sep 15	at Dallas	S	4	0	4	0-0	0-0	0	0	0	
Sep 28	at Minnesota	S	7	0	7	0-0	0-0	0	0	0	
Oct 5	vs. Washington*	S	3	2	5	0-0	0-0	0	0	0	
Oct 12	at Jacksonville	S	3	1	4	0-0	0-0	1	0	0	
Oct 19	vs. Arizona*			INA	CTIVE						
Oct 26	vs. Dallas*	S	2 5	1	3	0-0	0-0	1	0	0	
Nov 2	at Arizona	S	5	1	6	0-0	1-0	2	0	0	
Nov 10	vs. San Francisco	S	2	2	4	0-0	0-0	2	0	0	
Nov 16	at Baltimore	S	5	1	6	0-0	0-0	0	0	0	
Nov 23	vs. Pittsburgh*	S	5	0	5	0-0	0-0	0	0	0	
Nov 30	vs. Cincinnati*	S	3	1	4	0-0	0-0	2	0	0	
Dec 7	vs. N.Y. Giants	S	8	0	8	0-0	1-64t	1	0	0	
Dec 14	at Atlanta	S	5	0	5	0-0	0-0	0	0	0	
Dec 21	at Washington	S	4	1	5	0-0	1-12	1	0	0	
Regular	Season Totals	15/15	62	13	75	0-0	3-76	11	0	0	

1998 PHILADELPHIA (3-13) TACKLES	
Date Opponent P/S UT A TT S-Yds. I-Yds PBU FF FR Sep 6 vs. Seattle S 3 3 6 0-0 0-0 0 0 0 Sep 13 at Atlanta S 1 4 5 0-0 0-0 1 0 0 0 0 0 0 0 0 0 0 0 0 0 0 0 0 </td <td> Date Diponent P/S UT A TT S-Yds. I-Yds PBU FF FR Sep 8 at lennessee S 6 2 8 0-0 0-0 0 1 0 0 Sep 16 at Washington* S 2 4 6 1-12 1-0 1 0 0 0 Sep 22 vs. Dallas* S 8 0 8 0-8 0-0 0-0 0 1 1 1 Sep 29 vs. Houston* S 5 2 7 1-9 1-27 1 0 1 1 1 0 0 1 1 0 0</td>	Date Diponent P/S UT A TT S-Yds. I-Yds PBU FF FR Sep 8 at lennessee S 6 2 8 0-0 0-0 0 1 0 0 Sep 16 at Washington* S 2 4 6 1-12 1-0 1 0 0 0 Sep 22 vs. Dallas* S 8 0 8 0-8 0-0 0-0 0 1 1 1 Sep 29 vs. Houston* S 5 2 7 1-9 1-27 1 0 1 1 1 0 0 1 1 0 0
Regular Season Totals 14/14 66 26 92 1-10 2-39 8 2 1	Regular Season Totals 16/16 78 53 131 3-27 2-27 10 7 3
Date Opponent P/S UT A TT S-Yds. I-Yds PBU FF FR Sep 12 vs. Arizona S 4 0 4 0-0 1-23 1 0 0 Sep 19 vs. Tampa Bay S 5 1 6 0-0 1-37 1 0 0 Sep 26 at Buffalo S 9 2 11 0-0 1-0 1 1 0 Oct 3 at N.Y. Giants S 7 3 10 0-0 0-0 1 2 0	Jan 11 vs. Atlanta*† S 3 1 4 0-0 1-21 1 0 0 Jan 19 vs. Tampa Bay# S 3 3 6 0-0 0-0 0 0 0 0 Postseason Totals 2/2 6 4 10 0-0 1-21 1 0 0 †NFC Divisional Playoff Game; **NFC Championship Game Z003 PHILADELPHIA (I2-4) TACKLES
Oct 10 vs. Dallas* S 6 0 6 0-0 0-0 1 0 0 Oct 17 at Chicago* S 5 2 7 0-0 0-0 1 0 0	Date Opponent P/S UT A TT S-Yds. I-Yds PBU FF FR Sep 8 vs. Tampa Bay S 7 4 11 0-0 0-0 0 0 0
Oct 24 at Miami S 4 5 9 0-0 1-67t 3 0 1 Oct 31 vs. N.Y. Giants S 6 1 7 0.5-4.5 0-0 0 0 0 Nov 7 at Carolina S 7 3 10 0-0 0-0 0 0	Games 2-9 INACTIVE Nov 16 vs. N.Y. Giants* S 4 3 7 0-0 0-0 2 1 0
Nov 14 vs. Washington* S 6 1 7 0-0 0-0 3 1 0 Nov 21 vs. Indianapolis S 2 1 3 0-0 0-0 1 0 0 Nov 28 at Washington S 2 2 4 0-0 0-0 1 0 0 Dec 5 at Arizona S 1 1 2 2 0-0 0-0 1 1 0 Dec 12 at Dallas S 4 1 5 0-0 0-0 0 0	Nov 23 vs. New Orleans* INACTIVE Nov 30 at Carolina* S 3 2 5 0-0 0-0 0 0 0 Dec 7 vs. Dallas* S 5 0 5 0-0 0-0 0 1 0 Dec 15 at Miami* S 3 5 8 0.5-5.5 1-0 2 0 0 Dec 21 vs. San Francisco S 3 3 6 0-0 0-0 1 0 0 Dec 27 at Washington* S 7 2 9 0-0 0-0 0 0 0
Dec 19 vs. New England* S 2 2 4 1-19 0-0 4 1 1 Jan 2 vs. St. Louis* S 7 1 8 0-0 0-0 3 0 0	Regular Season Totals 7/7 32 19 51 0.5-5.5 1-0 5 2 0 Jan 11 vs. Green Bay*† S 8 0 8 0-0 1-35 1 0 0
Regular Season Totals 16/16 77 26 103 1.5-23.5 4-127 22 6 2	Jan 18 vs. Carolina S 0 0 0 0 0-0 0-0 0 0 0 0 0 Postseason Totals 2/2 8 0 8 0-0 1-35 1 0 0
Date Opponent P/S UT A TT S-Yds. I-Yds PBU FF FR Sep 3 at Dallas* S 4 1 5 0-0 0-0 1 0 0	†NFC Divisional Playoff Game; #NFC Championship Game
Sep 10 vs. N.Y. Giants S 6 2 8 0-0 0-0 0 0 Sep 17 at Green Bay S 4 5 9 0-0 1-0 2 0 0 Games 4-6 Oct 15 INACTIVE Oct 22 vs. Chicago* S 1 1 2 0-0 0-0 0 0 0 Oct 22 vs. Chicago* S 2 6 8 0-0 1-30 2 0 0 Oct 29 at N.Y. Giants S 4 2 6 0-0 0-0 0 0 0	Date Opponent P/S UT A TT S-Yds. I-Yds PBU FF FR
Nov 5 vs. Dallas* S 5 2 7 0-0 0-0 0 0 Nov 12 at Pittsburgh* S 6 2 8 0-0 0-0 1 0 0 Nov 19 vs. Arizona* S 4 3 7 2-18 0-0 0 0 0 Nov 26 at Washington* S 3 5 8 0-0 0-0 0 0 0 Dec 3 vs. Tennessee S 6 5 11 0-0 0-0 3 0 0 Dec 10 at Cleveland* S 5 1 6 0-0 1-32 1 0 0 Dec 24 vs. Cincinnati* S 7 2 9 0-0 0-0 0 0 0	Oct 24 at Cleveland* S 8 1 9 1-0 0-0 0 1 0 Oct 31 vs. Baltimore* S 7 4 11 0-0 0-0 1 1 0 Nov 7 at Pittsburgh S 7 4 11 0-0 1-32 1 0 0 Nov 15 at Dallas* S 0 2 2 0-0 0-0 0 0 0 Nov 21 vs. Washington* S 6 2 8 0-0 0-0 1 0 0 Nov 28 at N.Y. Giants* S 1 3 4 0-0 1-0 2 0 0
Nov 12 at Pittsburgh* S 6 2 8 0-0 0-0 1 0 0 Nov 19 vs. Arizona* S 4 3 7 2-18 0-0 0 0 0 Nov 26 at Washington* S 3 5 8 0-0 0-0 0 0 1 Dec 3 vs. Tennessee S 6 5 11 0-0 0-0 3 0 0 Dec 10 at Cleveland* S 5 1 6 0-0 1-32 1 0 0 Dec 24 vs. Cincinnati* S 7 2 9 0-0 0-0 0 0 0 Regular Season Totals 13/13 57 37 94 2-18 4-62 10 0 1	Oct 31 vs. Baltimore* S 7 4 11 0-0 0-0 1 1 0 Nov 7 at Pittsburgh S 7 4 11 0-0 1-32 1 0 0 Nov 15 at Dallas* S 0 2 2 0-0 0-0 0 0 Nov 21 vs. Washington* S 6 2 8 0-0 0-0 1 0 0 Nov 28 at N.Y. Giants* S 1 3 4 0-0 1-0 2 0 0 Dec 5 vs. Green Bay* S 0 0 0-0 1-8 1 0 0 Dec 12 at Washington* S 4 3 7 0-0 1-0 1 0
Nov 12 at Pittsburgh* S 6 2 8 0-0 0-0 1 0 0 Nov 19 vs. Arizona* S 4 3 7 2-18 0-0 0 0 0 Nov 26 at Washington* S 3 5 8 0-0 0-0 0 0 1 Dec 3 vs. Tennessee S 6 5 11 0-0 0-0 3 0 0 Dec 10 at Cleveland* S 5 1 6 0-0 1-32 1 0 0 Dec 24 vs. Cincinnati* S 7 2 9 0-0 0-0 0 0 0 Regular Season Totals Jan 7 at N.Y. Giants† S 2 1 3 0-0 0-0 0 0 0 Jan 7 at N.Y. Giants† S 2 1 3 0-0 0-0 0 0	Oct 31 vs. Baltimore* S 7 4 11 0-0 0-0 1 1 0 0 Nov 7 at Pittsburgh S 7 4 11 0-0 0-0 1-32 1 0 0 0 Nov 15 at Dallas* S 0 2 2 0-0 0-0 0 0 0 0 0 Nov 21 vs. Washington* S 6 2 8 0-0 0-0 1 0 0 0 Nov 28 at N.Y. Giants* S 1 3 4 0-0 1-0 2 0 0 Dec 5 vs. Green Bay* S 0 0 0 0-0 1-8 1 0 0 Dec 12 at Washington* S 4 3 7 0-0 1-0 1 0 0 Dec 12 at Washington* S 4 3 7 0-0 1-0 1 0 0 Dec 19 vs. Dallas* S 2 5 7 0-0 0-0 0 0 0 Dec 27 at St. Louis S 2 1 3 0-0 0-0 0 0 0
Nov 12 at Pittsburgh* S 6 2 8 0-0 0-0 1 0 0 Nov 19 vs. Arizona* S 4 3 7 2-18 0-0 0 0 0 0 Nov 26 at Washington* S 3 5 8 0-0 0-0 0 0 1 Dec 3 vs. Tennessee S 6 5 11 0-0 0-0 3 0 0 Dec 10 at Cleveland* S 5 1 6 0-0 1-32 1 0 0 Dec 24 vs. Cincinnati* S 7 2 9 0-0 0-0 0 0 0 Regular Season Totals Dec 31 vs. Tampa Bay* S 1 1 2 0-0 0-0 0 0 1 Dec 31 vs. Tampa Bay* S 1 1 2 0-0 0-0 0 0 0 Postseason Totals S 2/2 3 2 5 0-0 0-0 0 0 0 Postseason Totals 2/2 3 2 5 0-0 0-0 0 0 0 SNFC Wild Card Game; †NFC Divisional Playoff Game	Oct 31 vs. Baltimore* S 7 4 11 0-0 0-0 1 1 0 Nov 7 at Pittsburgh S 7 4 11 0-0 1-32 1 0 0 Nov 15 at Dallas* S 0 2 2 0-0 0-0 0 0 Nov 21 vs. Washington* S 6 2 8 0-0 0-0 1 0 0 Nov 28 at N.Y. Giants* S 1 3 4 0-0 1-0 2 0 0 Dec 5 vs. Green Bay* S 0 0 0 0-0 1-8 1 0 0 Dec 12 at Washington* S 4 3 7 0-0 1-0 1 0 0 Dec 19 vs. Dallas* S 2 5 7 0-0 0-0 0 0 0 Jan 2 vs. Cincinnati
Nov 12	Oct 31 vs. Baltimore* S 7 4 11 0-0 0-0 1 1 0 0 Nov 7 at Pittsburgh S 7 4 111 0-0 0-0 0-0 1 1 0 0 Nov 7 at Pittsburgh S 7 4 111 0-0 0-0 0-0 0 0 0 0 Nov 15 at Dallas* S 0 2 2 0-0 0-0 0-0 0 0 0 0 0 Nov 21 vs. Washington* S 6 2 8 0-0 0-0 1 0 0 0 0 0 0 0 0 0 0 0 0 0 0 0
Nov 12	Oct 31 vs. Baltimore* S 7 4 111 0-0 0-0 1 1 1 0 0 Nov 7 at Pittsburgh S 7 4 111 0-0 0-0 0-0 1 1 1 0 0 Nov 7 at Pittsburgh S 7 4 111 0-0 0-3 1-32 1 0 0 0 Nov 15 at Dallas* S 0 2 2 0-0 0-0 0 0 0 0 0 0 Nov 21 vs. Washington* S 6 2 8 0-0 0-0 1 0 0 0 0 0 Nov 28 at N.Y. Giants* S 1 3 4 0-0 0-0 1 0 0 0 0 0 0 0 0 0 0 0 0 0 0 0
Nov 12	Oct 31 vs. Baltimore* S 7 4 111 0-0 0-0 1 1 1 0 Nov 7 at Pittsburgh S 7 4 111 0-0 0-0 0-0 1 1 1 0 0 Nov 7 at Pittsburgh S 7 4 111 0-0 0-32 1 0 0 0 Nov 15 at Dallas* S 0 2 2 0-0 0-0 0 0 0 0 0 0 Nov 21 vs. Washington* S 6 2 8 0-0 0-0 1 0 0 0 0 0 0 0 0 0 0 0 0 0 0 0

92's TROPHY CASE

NFL Alumni Pass Rusher of Year2009

Pro Bowl Selection



DUMERVIL AT A GLANCE:

BORN: Jan. 19, 1984, in Miami HIGH SCHOOL: Jackson High School, Miami Acquired: Draft #4b (126th overall), 2006

NFL YEAR: 5th • YEAR WITH BRONCOS: 5th NFL GAMES PLAYED/STARTED: 61/45

_INEBACKER

· A fifth-vear linebacker who earned the first Pro Bowl selection (starter) of his career in 2009 after becoming the first Bronco in team history to lead the league in sacks with a club-record 17.

Posted the third-most sacks (43) in the NFL along with the second-most 2+sack games (13) in the league since the Broncos drafted him in 2006.

• Owns 14 multiple-sack games that tie for the fourthhighest total by a player through his first four seasons in NFL history.

- Set a Broncos single-game record with four sacks vs. Cleveland (9/20/09) en route to tving for the second fastest in NFL history to 10 sacks in a season (6 games).
- Recorded five sacks that tied for the Broncos' team lead along with 44 tackles in 2008.
- Tied for sixth in the NFL with a team-high 12.5 sacks (62.5 yds.) in 2007 while tying for ninth on Denver's single-season sacks list with its highest sack total in a year since 1999.
- Posted four takeaways (3 FR, 1 INT) for the Broncos in 2007, tying for the NFL lead among defensive linemen, and was one of three Denver defenders to start all 16 games.
- Registered a team-high 8.5 sacks (56.5) in 2006 with that total ranking third among league rookies and tying for third by a Broncos rookie in club history.
- Started for two seasons at the University of Louisville, where he led the nation with 20 sacks in 2005 as a first-team All-American who was named the Bronko Nagurski Award winner (nation's best defensive player) and the Big East Conference Defensive Player of the Year.
- Selected by the Broncos in the fourth round (126th overall) of the 2006 NFL Draft.

CAREER TRANSACTIONS: Signed by Denver as a draft choice 7/26/06.



2009: Dumervil, in his first year playing linebacker, was named a Pro Bowl starter after becoming the first Bronco in team history to lead the league in sacks with a club-record 17 (88.5 yds.)... Saw time in all 16 games (14 starts) and added 49 tackles (42 solo), three pass breakups, four forced fumbles and one fumble recovery... Earned firstteam All-Pro recognition from the Associated Press, The Sporting News, Pro Football Weekly/PFWA and ESPN.com... Named Pass Rusher of the Year by the NFL Alumni... Received the Darrent Williams Good Guy Award from the Denver media... Set Denver's single-game sack record with four vs. Cle. (9/20) that tied for the most sacks in a game by an NFL linebacker since 2000... Tied for the second fastest in NFL history to 10 sacks, reaching that mark in six games... Joined Indianapolis defensive end Dwight Freeney as one of two players in history to win a sack title at the NCAA-FBS and NFL levels... Had 11 sacks on third downs that tied for the most in the NFL since at least 1991... Led the league with a Broncos-record seven multiple-sack games.

2008: Dumervil saw time in all 16 games (15 starts) for Denver, tying for the team high with five sacks (35 yds.) and posting 44 tackles (30 solo)... Added one forced fumble and one fumble recovery... Recorded a season-high eight tackles (5 solo) and two sacks (15 yds.) on Monday Night Football at N.E. (10/20) that marked the seventh multiple-sack game of his career... Had three tackles and a strip sack of guarterback Brett Favre at NYJ (11/30) on a third down in the red zone in the third quarter.

MOST	<u>r sacks in a season, b</u>	RONCOS HISTORY		MOST SACKS, NFL	<u>., 2009</u>
	Player	Sacks		Player	Sacks
1.	Elvis Dumervil, 2009	17.0	1.	Elvis Dumervil, Den.	17.0
2.	Simon Fletcher, 1992	16.0	2.	Jared Allen, Min./K.C.	14.5
3.	Simon Fletcher, 1993	13.5		LaMarr Woodley, Pit	13.5
	Simon Fletcher, 1991	13.5		Dwight Freeney, Ind.	13.5
	Rulon Jones, 1986	13.5	5.	Will Smith, N.O.	13.0

Date Opponent UT FR at Houston vs. N.Y. Giants 0-0 0-0 11 12 10 0-0 Sep 24 0-0 at San Francisco* Oct 2 vs. Green Bay* 5 8 0-0 0-0 0-0 0-0 0-0 0-0 0-0 0-0 0-0 1-0 Oct 8 6 vs Dallas* 0-0 0-0 0-0 0-0 0-0 at New Orleans 8 10 Oct 15 Oct 22 5 16 13 3 10 10 at Tampa Bay Oct 29 vs. Jacksonville Nov 12 vs. Washington 12 8 Nov 19 vs. Tennessee 0-0 1-38 Nov 26 at Indianapolis vs. Carolina* Dec 4 1-9 0-0 0-0 Dec 10 at Washington 13 Dec 17 at N.Y. Giants 11 16 0-0 8 1-0 Dec 25 at Dallas' vs. Atlanta 0-0 0-0 Dec 31 Regular Season Totals 16/16 111 44 155 1-9 4-38 14 vs. N.Y. Giants*§ 0-0 0 - 0at New Orleans† 0-0 0-0 2/2 10 13 0-0 Postseason Totals 0-0 0

§NFC Wild Card Game; †NFC Divisional Playoff Game

2007 P	HILADELPHI	A (8-8)	T#	ACKLE	ES						
Date	Opponent	P/S	UT	Α	TT	S-Yds.	I-Yds	PBU	FF	FR	
Sep 9	at Green Bay	Ś	4	1	5	0-0	0-0	0	0	0	
Sep 17	vs. Washington	S	4	5	9	0-0	0-0	0	0	0	
Games 3	3-7			INA	CTIVE						
Nov 4	vs. Dallas	S	2	1	3	0-0	0-0	1	0	0	
Nov 11	at Washington*	S	4	5	9	0-0	0-0	1	0	0	
Nov 18	vs. Miami*	S	5	1	6	0-0	0-0	0	0	0	
Nov 25`	at New England	S	1	3	4	0-0	0-0	3	0	0	
Dec 2	vs. Seattle	S	1	3	4	0-0	0-0	0	0	0	
Dec 9	vs. N.Y. Giants	S	5	2	7	0-0	0-0	1	0	0	
Dec 16	at Dallas*	S	2	1	3	0-0	1-1	1	0	0	
Dec 23	at New Orleans*	S	1	0	1	0-0	0-0	1	0	0	
Dec 30	vs. Buffalo*			INA	CTIVE						
Regular	Season Totals	10/10	29	22	51	0-0	1-1	8	0	0	
2008 F	PHILADELPHIA	A (9-6-1)	TA	ACKLE	ES						
Data	Onnonont	D/C	HT	Α	TT	C Vdo	I Vdo	DDII	CC	ED	

Regular	Season Totals	10/10	29	22	51	0-0	1-1	8	0	0	
2008 F	HILADELPHIA	(9-6-1)	T/	ACKL	ES						
Date	Opponent	P/S	UT	Α	TT	S-Yds.	I-Yds	PBU	FF	FR	
Sep 7	vs. St. Louis*	S	2	3	5	0-0	0-0	1	0	0	
Sep 15	at Dallas	S	4	2	6	0-0	0-0	1	1	0	
Sep 21	vs. Pittsburgh*	S	8	2	10	1-5	0-0	0	1	1	
Sep 28	at Chicago	S	5	2	7	0-0	0-0	0	0	0	
Oct 5	vs. Washington	S	10	2	12	1-9	0-0	1	0	0	
Oct 12	at San Francisco*	S	8	3	11	0-0	0-0	0	0	0	
Oct 26	vs. Atlanta*	S	6	6	12	0-0	0-0	1	0	0	
Nov 2	at Seattle*	S		3	6	0-0	0-0	2	0	0	
Nov 9	vs. N.Y. Giants	S	11	4	15 9	0-0	0-0	0	1	0	
Nov 16	at Cincinnati	S	6	3	9	0-0	0-0	0	0	0	
Nov 23	at Baltimore	S	4	2	6	0-0	0-0	1	0	0	
Nov 27	vs. Arizona*	S	5	2	7	0-0	1-25	3	1	0	
Dec 7	at N.Y. Giants*	Ş	5	2	7	0-0	0-0	0	0	0	
Dec 15	vs. Cleveland*	Ş	7	3	10	0-0	0-0	1	0	0	
Dec 21	at Washington	S	6	4	10	0-0	0-0	2	0	0	
Dec 28	vs. Dallas*	S	6	3	9	1-8	0-0	1	2	0	
Regular	Season Totals	16/16	96	46	142	3-22	1-25	14	6	1	
Jan 4	at Minnesota*§	S	6	3	9	1-11	0-0	2	1	0	
Jan 11	at N.Y. Giants*†	S	9	3	12	0-0	0-0	1	0	0	
Jan 18	at Arizona#	S	5	1	6	0-0	0-0	0	0	0	
Postseas	son Totals	3/3	20	7	27	1-11	0-0	3	1	0	
SNFC Wi	ild Card Game; †NFC D	ivisional Pl	ayoff Ga	me; #NF	C Champi	onship Game					

2009 D	2009 DENVER (8-8) TACKLES										
Date	Opponent	P/S	UT	Α	TT	S-Yds.	I-Yds	PBU	FF	FR	
Sep 13	at Cincinnati*	Ś	7	4	11	0-0	0-0	0	0	0	
Sep 20	vs. Cleveland*	S	4	2	6	0-0	0-0	2	0	1	
Sep 27	at Oakland*	S	3	0	3	0-0	0-0	0	0	1	
Oct 4	vs. Dallas*	S	6	1	7	0-0	0-0	1	0	0	
Oct 11	vs. New England*	S	5	2	7	0-0	0-0	2	0	0	
Oct 19	at San Diego*	S	4	0	4	0-0	0-0	0	0	0	
Nov 1	at Baltimore	S	7	1	8	0-0	0-0	1	0	0	
Nov 9	vs. Pittsburgh	S	5	2	7	0-0	0-0	0	0	0	
Nov 15	at Washington	S	12	2	14	0-0	0-0	0	0	0	
Nov 22	vs. San Diego	S	3	1	4	0-0	0-0	0	0	0	
Nov 26	vs. N.Y. Giants*	S	8	0	8	0-0	0-0	2	1	1	
Dec 6	at Kansas City*	S	3	0	3	0-0	0-0	0	0	0	
Dec 13	at Indianapolis	S	7	3	10	0-0	2-0	2	0	0	
Dec 20	vs. Oakland	S	7	1	8	0-0	0-0	0	0	0	
Dec 27	at Philadelphia	S	7	1	8	0-0	0-0	0	0	0	
Jan 3	vs. Kansas City	Š	7	1	8	0-0	0-0	0	0	0	
Regular	Season Totals	16/16	95	21	116	0-0	2-0	10	1	3	



DUMERVIL'S SACKS BY QUARTERBACK	
*denotes win (Dumervil's teams are 18-9, including postseaso	n, in
names in which he records at least one half of a sack)	

games in which he	гесога	is at least one half of a sack.)
QB Brady Quinn Ben Roethlisberger Brodie Croyle Charlie Frye Matt Cassel David Garrard Eli Manning Josh McCown Donovan McNabb Philip Rivers Tony Romo JaMarcus Russell Andrew Walter Jason Campbell Brett Favre Brian Griese Matt Hasselbeck Damon Huard Jon Kitna	Sacks 4 3.5 3 3 2 2 2 2 2 1.5 1 1 1 1	0.5 vs. Pit., 11/9/09 vs. K.C., 12/9/07* vs. K.C., 12/9/07* vs. K.C., 12/9/07* vs. Loc., 10/20/08, 1 at K.C., 12/6/09* vs. Jac., 9/23/07 vs. Jac., 11/26/09* vs. Oak., 9/16/07* at Phi., 12/27/09 at S.D., 10/19/09* vs. Dal., 10/4/09* at Oak., 9/27/09* vs. Oak., 10/15/06* at Was., 11/15/09 at NVJ, 11/30/08* vs. Sea., 12/3/06 at K.C., 11/11/07* at Det, 11/4/07
Damon Huard Jon Kitna	1	at K.C., 11/11/07* at Det., 11/4/07
Carson Palmer Tyler Thigpen Billy Volek	1 1 1	vs. Cin., 12/24/06* vs. K.C., 12/7/08* at S.D., 12/24/07
Tarvaris Jackson Alex Smith		vs. Min., 12/30/07* vs. S.F., 12/31/06

2007: Dumervil was one of three Broncos defenders and the only defensive lineman to start all 16 games as the second-year player finished the year with a teamhigh 12.5 sacks (62.5 yds.), 56 tackles (43 solo), one interception (27 yds.), seven pass breakups, four forced fumbles and three fumble recoveries... Tied for sixth in the NFL and tied for ninth in club history for sacks in a season... Sack total also represented the most by a Bronco since 1999 (Trevor Pryce, 13)... Tied for the NFL lead among defensive linemen and ranked second among all Broncos with four takeaways (3 FUM, 1 INT)... Three fumble recoveries tied for third in the NFL (tied for AFC lead)... Four forced fumbles were a team high (T-9th in NFL) with two of them being returned by teammates for touchdowns... Seven pass breakups were the most by a Broncos defensive lineman since 1995 (Michael Dean Perry. 8)... Earned AFC Defensive Player of the Week honors with a three-sack game vs. K.C. (12/9)... Had four multiple-sack games, marking the most by a Bronco since 2000 (Trevor Pryce, 4).

2006: Selected by the Broncos in the fourth round (126th overall) of the 2006 NFL Draft, Dumervil played 13 games (0 starts) as a rookie and posted 19 tackles (15 solo), 8.5 sacks (56.5 yds.), two forced fumbles and a team-high three fumble recoveries... Sack total ranked

third among NFL rookies and tied for the third-highest total by a rookie in Broncos history... Had a sack on 44.7 percent of his tackles (8.5 sacks / 19 tackles) and became the first NFL rookie to record five sacks in a two-game span since 2001 (Justin Smith, Cin.)... Posted the first two sacks of his career vs. Oak. (10/15)... Recorded three sacks, tying Denver's franchise record for rookies (Rulon Jones, 1980), and recovered a fumble at Cle. (10/22).

COLLEGE: Dumervil finished his career at the University of Louisville ranked second on the school's all-time sacks list with 32 and third on its all-time tackles-for-losses chart with 42.5... Played 44 career games (24 starts) at Louisville and posted 151 tackles (83 solo), 11 forced fumbles, three fumble recoveries, one interception and four pass breakups to go along with 32 sacks (223 yds.)... Earned several national accolades as a senior after a recordsetting season that saw the defensive end lead the nation with a school-record 20 sacks (165 yds.) as a 12-game starter... 20 sacks marked the second-highest single-season sack total in NCAA history behind Terrell Suggs' 24 sacks for Arizona State in 2002... Selected as the Bronko Nagurski Award winner (nation's best defensive player) and was the Walter Camp Top 10 Player of the Year as well as a first-team All-American (AP) as a senior... Tabbed the Big East Conference Defensive Player of the Year and a finalist for the Vince Lombardi Award (nation's top lineman) that year... Set an NCAA record with 10 forced fumbles as a senior and totaled 65 tackles (38 solo), one interception, one fumble recovery and four pass breakups... Nine sacks in Louisville's first two games as a senior set an NCAA record for sacks in consecutive games.

PERSONAL: Dumervil was a three-year starter at Jackson High School in Miami, where he totaled a school-record 78 sacks during his prep career and was a two-time all-state selection... Had 110 tackles and 30 sacks as a senior while forcing three fumbles and recovering four to earn the team's defensive MVP honors... Played in the California-Florida All-Star Game as a senior... Earned the team's MVP honor as a junior after posting 30 sacks on a team that reached the state semifinals... Kept a weekly blog on DenverBroncos.com in 2008... Works with American Group Home and Open Door Youth Gang Alternatives on charitable projects... Half-brother is Curry Burns, who was a defensive back at Louisville (2000-02) and spent time with the Texans, Giants, Redskins and Saints... Majored in justice administration at Louisville... Elvis Dumervil was born on Jan. 19, 1984, in Miami.

		D	UМ	ERV	'IL'S	S RE	EGULA	R SE	ASO	N F	REC	ORD			
Year	Club	G	S	UT	Α	TT	S-Yds.	I-Yds.	PBU	FF	FR	TD-Int.	TD-FR	S	Pts.
2006	Denver	13	0	15	4	19	8.5-56.5	0-0	0	2	3	0	0	0	0
2007	Denver	16	16	43	13	56	12.5-62.5	1-27	7	4	3	0	0	0	0
2008	Denver	16	15	30	14	44	5-35	0-0	0	1	1	0	0	0	0
2009	Denver	16	14	42	7	49	17-88.5	0-0	3	4	1	0	0	0	0
CARE	ER TOTALS	61	45	130	38	168	43-242.5	1-27	10	11	8	Ó	Ó	Ó	Ó

102





DUMERVIL'S SINGLE-GAME HIGHS

(Postseason in parentheses)

Sacks — 4 vs. Cleveland, 9/20/09 (none). **Sack yards** — 23 at Philadelphia, 12/27/09 (none). **Interceptions** — 1 at Buffalo, 9/9/07 (none). **Interception return yards** — 27 at Buffalo, 9/9/07 (none).

DUMERVIL'S MULTIPLE SACK GAMES (14)

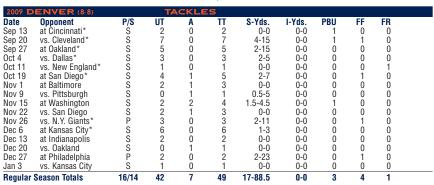
denotes win (The Broncos are 10-4 when Dumervil records more than one sack in a game.) Opponent S-Yds. 10/15/06 vs. Oakland 2-15 3-16 2-9 10/22/06 at Cleveland* 9/16/07 vs. Oakland* 9/23/07 vs. Jacksonville 2-10 2-18 3-15 10/21/07 vs. Pittsburgh* vs. Kansas Čity* 12/9/07 10/20/08 at New England 2-15 4-15 2-15 2-5 2-7 1.5-4.5 9/20/09 vs. Cleveland* at Oakland* 9/27/09 10/4/09 vs. Dallas* 10/19/09 at San Diego* 11/15/09 at Washington 11/26/09 vs. N.Y. Giants' 2-11 12/27/09 at Philadelphia 2-23

ELVIS DUMERVIL'S CAREER GAME-BY-GAME

ELVIS DOMERVIL'S CAREER GAME-BI-GAME											
(Victories asterisked)											
2006 D	ENVER (9-7)		T₄	CKLE	S						
Date	Opponent	P/S	UT	Α	ŢŢ	S-Yds.	I-Yds.	PBU	FF	FR	
Games 1		_	_	INAC	;IIVE			_	_	_	
Oct 9	vs. Baltimore*	P	0 3	Ō	0	_0-0	0-0	0	Ō	0	
Oct 15	vs. Oakland*	Р	3	0	3	2-15	0-0	0	0	0	
Oct 22	at Cleveland*	P	3	Ō	3	3-16	0-0	Ō	0	1	
Oct 29	vs. Indianapolis	Р	1	0	1	0-0	0-0	0	0	0	
Vov 5	at Pittsburgh*	Р	1	1	2	1-7	0-0	0	1	0	
Vov 12	at Oakland*	Р	0	0	0	0-0	0-0	0	0	1	
Nov 19	vs. San Diego	Р	2	0	2	0-0	0-0	0	0	0	
Nov 23	at Kansas City	Р	0	0	0	0-0	0-0	0	0	0	
Dec 3	vs. Seattle	Р	2	0	2	1-6	0-0	0	0	0	
Dec 10	at San Diego	P	0	1	1	0-0	0-0	0	0	0	
Dec 17	at Arizona*	Р	1	0	1	0-0	0-0	0	0	0	
Dec 24	vs. Cincinnati*	Р	1	0	1	1-9	0-0	0	1	1	
Dec 31	vs. San Francisco	P	1	2	3	0.5-3.5	0-0	0	0	0	
Regular	Season Totals	13/0	15	4	19	8.5-56.5	0-0	0	2	3	
2007 D	ENVER (7-9)		T⊿	CKLE	S						
Date	Opponent	P/S	UT	Α	TT	S-Yds.	I-Yds.	PBU	FF	FR	
Sep 9	at Buffalo*	Ś	2	1	3	0-0	1-27	1	0	0	
Sep 16	vs. Oakland*	S S	2 2 3	1	3	2-9	0-0	0	0	0	
Sep 23	vs. Jacksonville	Š	3	2	5	2-10	0-0	0	1	1	

2007 D	ENVER (7-9)		T/	ACKLE	S						
Date	Opponent	P/S	UT	Α	TT	S-Yds.	I-Yds.	PBU	FF	FR	
Sep 9	at Buffalo*	S	2	1	3	0-0	1-27	1	0	0	
Sep 16	vs. Oakland*	S	2	1	3	2-9	0-0	0	0	0	
Sep 23	vs. Jacksonville	S	3	2	5	2-10	0-0	0	1	1	
Sep 30	at Indianapolis	S	3	1	4	0-0	0-0	3	0	0	
Oct 7	vs. San Diego	Š	2	0	2	0-0	0-0	2	0	0	
Oct 21	vs. Pittsburgh*	S	6	0	6	2-18	0-0	0	1	0	
Oct 29	vs. Green Bav	S	1	0	1	0-0	0-0	0	0	0	
Nov 4	at Detroit	Š	3	0	3	1-6	0-0	0	0	0	
Nov 11	at Kansas City*	S	2	0	2	1-3	0-0	0	1	0	
Nov 19	vs. Tennessee*	Š	2	1	3	0-0	0-0	0	0	0	
Nov 25	at Chicago	S	3	1	4	0-0	0-0	0	0	0	
Dec 2	at Oakland	Š	2	1	3	0-0	0-0	1	0	0	
Dec 9	vs. Kansas City*	S	5	0	5	3-15	0-0	0	1	0	
Dec 13	at Houston	Š	1	1	2	0-0	0-0	0	0	0	
Dec 24	at San Diego	S	4	1	5	1-0	0-0	0	0	0	
Dec 30	vs. Minnesota*	Š	2	3	5	0.5-1.5	0-0	0	0	2	
Regular	Season Totals	16/16	43	13	56	12.5-62.5	1-27	7	4	3	

ogu.u.		,			-					•	
2008 D	ENVER (8-8)		T/	ACKLE	ES						
Date	Opponent	P/S	UT	Α	TT	S-Yds.	I-Yds.	PBU	FF	FR	
Sep 8	ať Óakland*	S	2	0	2	0-0	0-0	0	0	0	
Sep 14	vs. San Diego*	S	0	0	0	0-0	0-0	0	0	0	
Sep 21	vs. New Orleans*	S	2	0	2	0-0	0-0	0	0	0	
Sep 28	at Kansas City	Š	0	1	1	0-0	0-0	0	Ó	Ó	
Oct 5	vs. Tampa Bay*	S	5	2	7	1-5	0-0	0	0	0	
Oct 12	vs. Jacksonville	Š	2	0	2	0-0	0-0	0	Ó	1	
Oct 20	at New England	P	5	3	8	2-15	0-0	0	0	0	
Nov 2	vs. Miami	S	3	Ĭ	4	0-0	0-0	Ŏ	Ŏ	Ŏ	
Nov 6	at Cleveland*	Š	2	2	4	0-0	0-0	0	0	0	
Nov 16	at Atlanta*	Š	Ō	Ō	Ó	0-0	0-0	Ŏ	Ŏ	Ŏ	
Nov 23	vs. Oakland	Š	2	0	2	0-0	0-0	0	0	0	
Nov 30	at N.Y. Jets*	Š	2	Ĭ	3	1-5	0-0	Ö	Ĭ	Õ	
Dec 7	vs. Kansas City*	Š	ī	1	2	1-10	0-0	Ō	Ò	Ō	
Dec 14	at Carolina	Š	Ò	1	ī	0-0	0-0	Ö	Õ	Õ	
Dec 21	vs. Buffalo	Š	3	2	5	0-0	0-0	Ō	Ō	Ō	
Dec 28	at San Diego	Š	ĭ	ō	ĭ	0-0	0-0	Ŏ	Ŏ	Ŏ	
Regular	Season Totals	16/15	30	14	44	5-35	0-0	0	1	1	



RONALD	7 July 1
6-2 • 314 • 6TH YR. • MISSISSIPPI STATE	
BORN: Sept. 13, 1981, in Bogalusa, La.	
HIGH SCHOOL: Bogalusa High School, Bogalusa, La.	
Acquired: Unrestricted Free Agent (San Francisco), 2009	
NFL YEAR: 6th • YEAR WITH BRONCOS: 2nd	
NFL GAMES PLAYED/STARTED: 65/25	
DEFENSIVE LINE	

FIELDS AT A GLANCE:

- A sixth-year defensive lineman who started all 16 games for the first time in his career in 2009, registering 37 tackles (22 solo) that ranked second among the Broncos' defensive linemen.
- Spent his first four seasons with San Francisco from 2005-08 and saw time in all 16 games during each of his final two years with the club.
- Totaled a career-high 39 tackles for San Francisco in 2007 on a defense that was fifth in the NFL in yards per rush allowed (3.8) and second in the league in rushes for negative yardage (55).
- Started nine-of-13 games played for the 49ers in 2006, posting 26 tackles (15 solo).
- Received first-team All-Southeastern Conference honors as a senior at Mississippi State University, where he started 36 games for his career.
- Joined the Broncos as an unrestricted free agent on March 3, 2009.
- Selected by San Francisco in the fifth round (137th overall) of the 2005 NFL Draft.

CAREER TRANSACTIONS: Signed by San Francisco as a draft choice 7/28/05; Placed on injured reserve (left arm) by San Francisco 12/21/06; Signed by Denver as an unrestricted free agent 3/3/09.



2009: Fields played all 16 games for the third consecutive season and opened every contest for the first time in his career, finishing second among Broncos defensive linemen with 37 tackles (22 solo)... Registered multiple tackles in 12-of-16 games... Part of a Denver defense that tied for the fifth-fewest points allowed (26) through a team's first four games in the NFL since the 1970 merger... Made his Broncos debut at Cin. (9/13) as the club's starting nose tackle... Recorded his 100th career tackle at Oak. (9/27).

2008: Fields appeared in all 16 games (0 starts) for the second year in a row with San Francisco and had 28 tackles (18 solo)... Totaled two or more tackles on eight occasions.

2007: Fields played all 16 games (0 starts) for the 49ers, posting a career-high 39 tackles (14 solo), one sack (3 yds.) and one forced fumble... Made multiple tackles in 14-of-16 games... Registered his first career sack (Kurt Warner) and forced a fumble on the same play at Ari. (11/15).

2006; Fields started a career-high nine games and saw time in 13 contests with the 49ers before he was placed on injured reserve with a broken left arm on Dec. 21... Finished the year with 26 tackles (15 solo) and one pass breakup... Made his first career start vs. S.D. (10/15)... Suffered a broken left arm in practice leading up to San Francisco's game vs. Ari. (12/24).

2005: Selected by San Francisco in the fifth round (137th overall) of the 2005 NFL Draft, Fields played four games (0 starts) as a rookie and had four tackles (2 solo)... Made his NFL debut vs. Sea. (11/20).

COLLEGE: Fields started 36 games at Mississippi State University and finished his collegiate career with 172 tackles (72 solo), one sack, 16.5 tackles for losses, one fumble recovery and two forced fumbles... Earned first-team All-Southeastern Conference honors as a senior.

PERSONAL: Fields attended Bogalusa High School in Bogalusa, La., where he was a Class 4A all-district selection as a senior... Manages a football camp in the summer in Louisiana... Majored in coaching and teaching at Mississippi State... Bonald Fields was born on Sept. 13, 1981, in Bogalusa, La.

		FI	ELD	s' f	REGU	JLAR	SEAS	ON	RE	CO	RD			
Year	Club G	S	UT	Α	TT	S-Yds.	I-Yds.	PD	FF	FR	TD-Int.	TD-FR	S	Pts.
2005	San Francisco 4	0	2	2	4	0-0	0-0	0	0	0	0	0	0	0
2006	San Francisco 13	9	15	11	26	0-0	0-0	1	0	0	0	0	0	0
2007	San Francisco 16	0	14	25	39	1-3	0-0	0	1	0	0	0	0	0
2008	San Francisco 16	0	18	10	28	0-0	0-0	0	0	0	0	0	0	0
2009	Denver 16	16	22	15	37	0-0	0-0	0	0	0	0	0	0	0
CARE	ER TOTALS 65	25	71	63	134	1-3	0-0	- 1	1	0	0	0	0	0
BRON	COS TOTALS 16	16	22	15	37	0-0	0-0	0	0	0	0	0	0	0
			FIE	ELD	s' s	INGLE	E-GAN	1E +	IIGI	15				

(Postseason in parentheses)

Sacks — 1 at Arizona, 11/15/07 (none). Sack yards — 3 at Arizona, 11/15/07 (none). Interceptions — None (none). Interception return yards — None (none).

RONALD FIELDS' CAREER GAME-BY-GAME

(Victories asterisked)

D-4-	0	D/0	UT	Α.	TT	0 1/1-	I V-I-	DD	FF	ED
Date	Opponent	P/S	UT	Α	TT	S-Yds.	I-Yds	PD	FF	FR
Games 1	-9			INA	CTIVE					
Nov 20	vs. Seattle	Р	0	1	1	0-0	0-0	0	0	0
Nov 28	at Tennessee	Р	0	0	0	0-0	0-0	0	0	0
Dec 4	vs. Arizona			DID	NOT PLA	ΑY				
Dec 11	at Seattle	Р	1	1	2	0-0	0-0	0	0	0
Dec 18	at Jacksonville	Р	1	0	1	0-0	0-0	0	0	0
Dec 24	at St. Louis*			INA	CTIVE					
Jan 1	vs. Houston*			DID	NOT PLA	ΑY				
Regular	Season Totals	4/0	2	2	4	0-0	0-0	0	0	0

2006 5	AN FRANCIS	CO (7-9)	T⊿	ACKLE	ES					
Date	Opponent	P/S	UT	Α	TT	S-Yds.	I-Yds	PD	FF	FR
Sep 10	at Arizona	P	1	0	1	0-0	0-0	0	0	0
Sep 17	vs. St. Louis*	Р	0	0	0-0	0-0	0	0	0	0
Sep 24	vs. Philadelphia			INA	CTIVE					
Oct 1	at Kansas City	Р	1	1	2	0-0	0-0	0	0	0
Oct 8	vs. Oakland*	Р	0	0	0	0-0	0-0	0	0	0
Oct 15	vs. San Diego	S	6	0	6	0-0	0-0	0	0	0
Oct 29	at Chicago	S	1	4	5	0-0	0-0	0	0	0
Nov 5	vs. Minnesota*	S	2	0	2	0-0	0-0	1	0	0
Nov 12	at Detroit*	S	1	0	1	0-0	0-0	0	0	0
Nov 19	vs. Seattle*	S	0	2	2	0-0	0-0	0	0	0
Games 1	11-12	S	1	0	1	0-0	0-0	0	0	0
Dec 10	vs. Green Bay	S	1	4	5	0-0	0-0	0	0	0
Dec 14	at Seattle*	S	0	0	0	0-0	0-0	0	0	0
Dec 24	vs. Arizona	P	LACED 0	N INJUF	RED RESE	RVE (LEFT A	RM) 12/21	/06		
Regular	Season Totals	13/9	15	11	26	0-0	0-0	1	0	0

2007 S	AN FRANCIS	CO (5-11)	T/	ACKLE	ES						
Date	Opponent	P/S	UT	Α	TT	S-Yds.	I-Yds	PD	FF	FR	
Games 1	-2	Р	1	1	2	0-0	0-0	0	0	0	
Sep 23	at Pittsburgh	Р	0	1	1	0-0	0-0	0	0	0	
Sep 30	vs. Seattle	Р	1	2	3	0-0	0-0	0	0	0	
Oct 7	vs. Baltimore	Р	0	3	3	0-0	0-0	0	0	0	
Games 6	-7	Р	0	2	2	0-0	0-0	0	0	0	
Nov 4	at Atlanta	Р	0	1	1	0-0	0-0	0	0	0	
Nov 12	at Seattle	Р	1	1	2	0-0	0-0	0	0	0	
Nov 18	vs. St. Louis	Р	3	1	4	0-0	0-0	0	0	0	
Nov 25	at Arizona*	Р	1	1	2	1-3	0-0	0	1	0	
Dec 2	at Carolina	Р	2	3	5	0-0	0-0	0	0	0	
Dec 9	vs. Minnesota	Р	2	1	3	0-0	0-0	0	0	0	
Dec 15	vs. Cincinnati*	Р	1	2	3	0-0	0-0	0	0	0	
Dec 23	vs. Tampa Bay*	Р	0	2	2	0-0	0-0	0	0	0	
Dec 30	at Cleveland	Р	1	1	2	0-0	0-0	0	0	0	
Regular	Season Totals	16/0	14	25	39	1-3	0-0	0	1	0	

0-0

0-0



BRONCO

Date Opponent UT S-Yds. I-Yds FR Sep 7 vs. Arizona 0-0 0-0 n 0-0 0-0 Sep 14 at Seattle* 0 0 Sep 21 vs. Detroit* Λ 0-0 0-0 Λ 0-0 Games 4-5 0-0 Oct 12 vs. Philadelphia 0-0 0-0 0-0 0-0 at N.Y. Giants Oct 19 0 0 Oct 26 vs. Seattle 0 0-0 0-0 0-0 0-0 0 Nov 10 at Arizona 0 vs. St. Louis* Nov 16 0-0 0-0 0 0 Nov 23 3 0-0 0-0 at Dallas Nov 30 at Buffalo 0-0 0-0 0-0 0-0 Games 13-14 Dec 21 vs. St. Louis* 0-0 0-0 0 Dec 28 vs. Washington* 0-0 0-0

2009 D	ENVER (8-8)		T/	ACKLE	ES					
Date	Opponent	P/S	UT	Α	TT	S-Yds.	I-Yds.	PBU	FF	FR
Sep 13	at Cincinnati*	S	1	1	2	0-0	0-0	0	0	0
Sep 20	vs. Cleveland*	S	0	0	0	0-0	0-0	0	0	0
Sep 27	at Oakland*	S	1	0	1	0-0	0-0	0	0	0
Oct 4	vs. Dallas*	S	1	1	2	0-0	0-0	0	0	0
Oct 11	vs. New England*	S	1	2	3	0-0	0-0	0	0	0
Oct 19	at San Diego*	S	1	1	2	0-0	0-0	0	0	0
Nov 1	at Baltimore	S	2	0	2	0-0	0-0	0	0	0
Nov 9	vs. Pittsburgh	S	0	2	2	0-0	0-0	0	0	0
Nov 15	at Washington	S	3	2	5	0-0	0-0	0	0	0
Nov 22	vs. San Diego	S	1	3	4	0-0	0-0	0	0	0
Nov 26	vs. N.Y. Giants*	S	1	0	1	0-0	0-0	0	0	0
Dec 6	at Kansas City*	S	4	0	4	0-0	0-0	0	0	0
Dec 13	at Indianapolis	S	1	1	2	0-0	0-0	0	0	0
Dec 20	vs. Oakland	S	3	1	4	0-0	0-0	0	0	0
Dec 27	at Philadelphia	S	2	0	2	0-0	0-0	0	0	0
Jan 3	vs. Kansas City	S	0	1	1	0-0	0-0	0	0	0
Regular	Season Totals	16/16	22	15	37	0-0	0-0	0	0	0



FRY AT A GLANCE:

Regular Season Totals

- A second-year offensive lineman in his first season with the Broncos after seeing time on the rosters of Carolina (2009), Cleveland (2008-09) and St. Louis (2007-08).
- Owns four games of NFL experience that he gained as a rookie with the Rams in 2007.
- Spent the 2009 regular season on the Panthers' practice squad after competing in the Browns' training camp to begin the year.
- Saw time on the practice squads of the Rams and Browns in 2008.
- Began his rookie year in 2007 on the Rams' practice squad before finishing the year on their active roster, seeing time in four games.
- Played 47 career games (38 starts) at Clemson University, where he received first-team All-Atlantic Coast Conference recognition as a senior.
- Joined the Broncos as a future-contract signee on Jan. 7, 2010.
- Selected by St. Louis in the fifth round (139th overall) of the 2007 NFL Draft.

CAREER TRANSACTIONS: Signed by St. Louis as a draft choice 7/18/07; Waived by St. Louis 9/1/07; Signed by St. Louis (practice squad); Signed by St. Louis (active roster) 11/6/07; Waived by St. Louis 8/30/08; Signed by St. Louis (practice squad) 9/1/08; Waived by St. Louis 10/28/08; Signed by Cleveland (practice squad) 11/4/08;

Signed by Cleveland to a future contract 1/7/09; Waived by Cleveland 9/5/09; Signed by Carolina (practice squad) 9/7/09; Signed by Denver to a future contract 1/7/10.



2009: Fry competed in training camp with Cleveland but was waived on Sept. 5... Signed by Carolina to its practice squad on Sept. 7 and spent the remainder of the year with that group.

2008: Fry began the year on St. Louis' practice squad but was waived on Oct. 28... Finished the year on Cleveland's practice squad after the Browns signed him on Nov. 4.

2007: Selected by St. Louis in the fifth round (139th overall) of the 2007 NFL Draft, Fry saw time in four games (0 starts) for the Rams as a rookie... Opened the year on the Rams' practice squad and was signed to their active roster on Nov. 6... Appeared in four games, dressed but did not play in three contests and was declared inactive once... Made his NFL debut at Cin. (12/9).

COLLEGE: Fry played 47 career games (36 starts) at Clemson University, where he registered 171 knockdown blocks... Started every game as a senior, earning first-team All-Atlantic Coast Conference honors from *College Football News* after helping Clemson rank fifth in the nation in rushing (217.9 ypg.)... Started every game at center as a junior as part of a Clemson offense that ranked second in the ACC in total offense (384.8 ypg.)... Began his freshman season in 2003 as backup center before taking over the starting position vs. North Carolina (10/25), becoming the first Tigers freshman to start a game at center since 1980.

PERSONAL: Fry earned All-America honors from SuperPrep, CBS Sportsline.com and Max Emfinger at Summerville High School in Summerville, S.C.... Added all-state, all-area and all-region accolades as a junior and senior... Garnered all-state and all-county honors in football, track and field, and wrestling... Rated as one of the top four football prospects in the state of South Carolina and played in the Shrine Bowl... Won the state Class 4A championship in wrestling as a junior and senior as well as the state championship in shot put as a junior... Earned a bachelor's degree in sports management from Clemson... Married to Laura... Dustin Fry was born on Oct. 3, 1983, in Summerville, S.C.

FRY'S REGULAR SEASON RECORD

 Year
 Club
 G
 S

 2007
 St. Louis
 4
 0

 2008
 Cle./Stl.
 PRACTICE SQUAD

 2009
 Carolina
 PRACTICE SQUAD

 CAREER TOTALS
 4
 0



GAFFNEY AT A GLANCE:

- A ninth-year wide receiver who played all 16 games and totaled at least 400 receiving yards in seven of eight NFL seasons with Denver (2009), New England (2006-08) and Houston (2002-05).
- Posted Denver's second-most receiving yards (213) in a game in team annals, setting a record for wide receivers, while tying for the third-most receptions (14) in a game in club history during the Broncos' 2009 season finale vs. Kansas City (1/3/10).
- Owns 16 career games with at least 80 receiving yards, including five 100-yard performances.
- Set a personal best with 732 receiving yards in his first year with Denver in 2009 while his 54 catches that year fell one short of matching his single-season personal best.
- Hauled in a career-high five receiving touchdowns and had 36 catches for 449 yards (12.5 avg.) for New England in 2007, helping the club post the first 16-0 regular-season record in NFL history and advance to Super Bowl XLII.
- Became the first player in NFL history to post consecutive 8-catch, 100-yard receiving games in the playoffs with his effort during the 2006 postseason with the Patriots.
- Caught a career-high 55 passes for 492 yards (8.9 avg.) with two touchdowns in 2005 with Houston, where he spent his first four NFL seasons and was the second draft pick in club history.
- Earned consensus first-team All-America honors and was a finalist for the Biletnikoff Award (nation's best receiver) as a sophomore at the University of Florida.





BRONCOS

GAFFN	EY Posts Mo	ST RECEIVIN	NG YAF	RDS E	BY A	DE	NVER WR
	MOST RECEIV	ING YARDS IN A G	AME, BR	ONCOS	HISTOF	RY	
	Player	Opponent	Rec.	Yds.	Avg.	LG	TDs
1.	Shannon Sharpe (TE)	at K.C., 10/20/02	12	214	17.8	82t	2
2.	Jabar Gaffney (WR)	vs. K.C., 1/3/10	14	213	15.2	29	0
3.	Rod Smith (WR)	vs. Atl., 10/31/04	9	208	23.1	80t	1
4.	Brandon Marshall (WR)	at Ind., 12/13/09	21	200	9.5	23	2
5.	Lionel Taylor (WR)	vs. Buf., 11/27/60	9	199	22.1	80t	3

- Joined the Broncos as an unrestricted free agent on March 1, 2009.
- Selected by Houston in the second round (33rd overall) of the 2002 NFL Draft.

CAREER TRANSACTIONS: Signed by Houston as a draft choice 7/24/02; Signed by Philadelphia as an unrestricted free agent 3/22/06; Waived by Philadelphia 9/2/06; Signed by New England 10/9/06; Signed by Denver as an unrestricted free agent 3/1/09.



2009: Gaffney played all 16 games (7 starts) for the Broncos in his first year with the club, totaling 54 receptions for a career-high 732 receiving yards (13.6 avg.) with two scores... Ranked second on the Broncos in both receptions and receiving yards... Set a Denver record for most receiving yards in a game by a wide receiver (2nd among all players) with 213 yards on 14 catches (T-3rd in team history) in the season finale vs. K.C. (1/3)... His 213 receiving yards against the Chiefs were the most by an AFC player (2nd in NFL) for a game in 2009 while his 14 catches tied for the third-highest game output in the league... Led the NFL in receptions (21) and receiving yards (282) during the final two weeks of the year... Started three of Denver's first four games... Registered the first multiple-touchdown game of his career in a 7-catch, 69-yard effort at Phi. (12/27).

2008: Gaffney saw time in all 16 games (7 starts) for New England for the second year in a row, totaling 38 receptions for 468 yards (12.3 avg.) with two touchdowns... Ranked fourth on the Patriots in both receptions and receiving yards... Started three of New England's first four games.

2007: Gaffney started seven of the Patriots' final eight games and appeared in all 16 contests for the club, totaling 36 receptions for 449 yards (12.5 avg.) with a career-high five touchdowns... Helped New England become the first team in NFL history to go 16-0 en route to advancing to Super Bowl XLII... Saw time in three playoff games (1 start), including Super Bowl XLII vs. NYG (2/3), and had four receptions for 38 yards (9.5 avg.) with one touchdown... Set a career high with 122 receiving yards (17.4 avg.) on seven catches, including a 56-yard score, vs. Pit. (12/9).

2006: Gaffney saw time in 11 games (6 starts) for New England after being signed on Oct. 9 and had 11 receptions for 142 yards (12.9 avg.) with one touchdown... Started all three playoff games, posting a team-high 21 catches for 244 yards (11.6 avg.) with two scores... Became the first player in NFL history to record consecutive playoff games with at least eight catches and 100 receiving yards... Named Peter King's Sports Illustrated Offensive Player of the Week after catching eight passes for 104 yards (13.0 avg.) vs. NYJ (1/7) in an AFC Wild Card Playoff Game... Tied a career high with 10 receptions for 103 yards (10.3 avg.) with one touchdown at S.D. (1/14) in an AFC Divisional Playoff Game... Spent training camp with Philadelphia but was waived on Sept. 2.

2005: Gaffney played all 16 games (13 starts) for Houston, registering a career-high 55 receptions for 492 yards (8.9 avg.) with two touchdowns... Made at least five catches seven times during the season.

2004: Gaffney appeared in all 16 games (12 starts) for the Texans and had 41 receptions for 632 yards (15.4 avg.) with two touchdowns... Notched his first career 100-yard receiving game with four receptions for 109 yards (27.3 avg.), including a personal-best 69-yard grab, at Chi. (12/19).

2003: Gaffney played all 16 games (11 starts) for Houston, totaling 34 receptions for 402 yards (11.8 avg.) with two touchdowns... Started five of the Texans' final six games.

2002: Selected by Houston in the second round (33rd overall) of the 2002 NFL Draft, Gaffney started 14-of-16 games played for the club and had 41 receptions for 483 yards (11.8 avg.) with one touchdown... Posted at least one reception in 15-of-16 contests... Hauled in his first career touchdown with a 26-yard grab vs. Buf. (10/13).

COLLEGE: Gaffney played two seasons at the University of Florida, where he totaled 138 career receptions for 2,375 yards (17.2 avg.) with 27 touchdowns... Received consensus first-team All-America honors and was a finalist for the Biletnikoff Award (nation's best receiver) as a redshirt sophomore in 2001 after ranking second in the nation in receiving yards per game (108.3 / 67-1,191, 13 TDs)... Set an NCAA Division I-A freshman record for receiving yards (1,184 on 71 receptions) and receiving touchdowns (14) as a redshirt freshman in 2000 while earning consensus National Freshman of the Year accolades and first-team All-Southeastern Conference honors.

PERSONAL: Gaffney was a two-year starter at Raines County High School in Jacksonville, Fla., where he caught the game-winning touchdown pass in the fourth quarter of the state championship game as a junior... His cousin is Minnesota Vikings cornerback Lito Sheppard, who was teammates with Gaffney on the 1997 state championship team as well as at Florida... Gaffney and his wife, Terin, have a son, Jackson, and a daughter, Teagan... Jabar Gaffney was born on Dec. 1. 1980. in Jacksonville. Fla.





The second	BRONCOS	
UI AR	SEASON RECORD	

		•	GΑ	FF	NEY	'S R	E	IUI	LAR	SE	AS	ON	RE	CO	RD				
					RECE	IVING					RUSHI	ING				SCC	RING		
Year	Club	G	S	No.	Yds.	Avg.	LG	TD	No.'	Yds.	Avg.	LG	TD	TD	TDr	TDp	TDrt	2pt	Pts.
2002	Houston 1	6	14	41	483	11.8	27	1	0	0	0.0	_	0	1	0	1	0	1	8
2003	Houston 1	6	11	34	402	11.8	33	2	1	13	13.0	13	0	2	0	2	0	0	12
2004	Houston 1	6	12	41	632	15.4	69	2	4	30	7.5	10	0	2	0	2	0	0	12
2005	Houston 1	6	13	55	492	8.9	29	2	4	13	3.3	10	0	2	0	2	0	0	12
2006	New England 1	1	6	11	142	12.9	33	1	0	0	0.0	_	0	1	0	1	0	0	6
2007	New England 1		7	36	449	12.5	56t	5	0	0	0.0	_	0	5	0	5	0	0	30
2008	New England 1	6	7	38	468	12.3	37	2	0	0	0.0	_	0	2	0	2	0	1	14
2009	Denver 1	6	7	54	732	13.6	49	2	0	0	0.0	_	0	2	0	2	0	0	12
CARE	R TOTALS 12	23	77	310	3,800	12.3	69	17	9	56	6.2	13	0	17	0	17	0	2	106
BRON	COS TOTALS 1	6	7	54	732	13.6	49	2	0	0	0.0	_	0	2	0	2	0	0	12

ADDITIONAL STATISTICS: Passing — 2002 (1-for-1, 39 yds., 1 TD, 158.3 rtg.), 2003 (0-for-1, 0 yds., 39.6 rtg.), 2003 (0-for-3, 0 yds., 39.6 rtg.), TOTAL (1-for-5, 39 yds., 1 TD, 99.2 rtg.). Punt returns — 2002 (3 for -3 yds., -1.0 avg., 1 LG), 2003 (4 for 22 yds., 5.5 avg., 15 LG), TOTAL (7 for 19 yds., 2.7 avg., 15 LG). Kick returns — 2004 (2 for 31 yds., 15.5 avg., 27 LG), TOTAL (2 for 31 yds., 15.5 avg., 27 LG). Miscellaneous tackles — 2002 (3), 2003 (1), 2005 (1), 2006 (1), 2009 (1) TOTAL (7).

GAFFNEY'S POSTSEASON RECORD

					RECE	EIVING					SCO	RING		
Year	Club	G	S	No.	Yds.	Avg.	LG	TD	TD	TDr	TDp	TDrt	2ptPts.	
2006	New England	3	3	21	244	11.6	31	2	2	0	2	0	0 12	
2007	New England	3	1	4	38	9.5	13	1	1	0	- 1	0	0 6	
CARE	ER TOTAĽS	6	4	25	282	11.3	31	3	3	0	3	0	0 18	

GAFFNEY'S SINGLE-GAME HIGHS

(Postseason in parentheses)

Receptions — 14 vs. Kansas City, 1/3/10 (10 at San Diego, 1/14/07). **Receiving yards** — 213 vs. Kansas City, 1/3/10 (104 vs. N.Y. Jets, 1/7/07). **Longest reception** — 69 at Chicago, 12/19/04 (31 vs. N.Y. Jets, 1/7/07). **Receiving touchdowns** — 2 at Philadelphia, 12/27/09 (1, three times, last vs. San Diego, 1/20/08).

GAFFNEY'S 100-YARD RECEIVING GAMES (5: INCLUDES 2 POSTSEASON)

*denotes win (Gaffney's teams are 4-1, including postseason, when he records 100 or more yards receiving in a game.)

Date	Opponent	No.	Yds.	Avg.	LG	TD	
12/19/04	at Chicago*	4	109	27.3	69	0	
1/7/07	vs. N.Y. Jets*	8	104	13.0	31	0	AFC Wild Card Game
1/14/07	at San Diego*	10	103	10.3	17	1	AFC Divisional Game
12/9/07	vs. Pittsburgh*	7	122	17.4	56t	1	
1/3/10	vs. Kansas Čity	14	213	15.2	29	0	

JABAR GAFFNEY'S CAREER GAME-BY-GAME

(Victories asterisked)

				(10101	ios asto	Honou	/			
2002 H	OUSTON (4-12)			REC	EIVIN	IG		SCOR	ING	
Date	Opponent	P/S	No.	Yds.	Avg.	LG	TD	2pt.	Pts.	
Sep 8	vs. Dallas*	S	1	-3	-3.0	-3	0	. 0	0	
Sep 15	at San Diego	S	2	37	18.5	25	0	0	0	
Sep 22	vs. Indianapolis	S	2	8	4.0	6	0	0	0	
Sep 29	at Philadelphia	S	5	49	9.8	17	0	0	0	
Oct 13	vs. Buffalo	S	3	48	16.0	26t	1	0	6	
Oct 20	at Cleveland	S	4	47	11.8	20	0	0	0	
Oct 27	at Jacksonville*	S	3	60	20.0	27	0	1	2	
Nov 3	vs. Cincinnati	S	3	35	11.7	14	0	0	0	
Nov 10	at Tennessee	S	3	26	8.7	13	0	0	0	
Nov 17	vs. Jacksonville	S	3	45	15.0	16	0	0	0	
Nov 24	vs. N.Y. Giants*	S	2	14	7.0	9	0	0	0	
Dec 1	at Indianapolis	Р	2	18	9.0	17	0	0	0	
Dec 8	at Pittsburgh*	S	0	0	0.0	_	0	0	0	
Dec 15	vs. Baltimore	S	1	10	10.0	10	0	0	0	
Dec 22	at Washington	S	1	16	16.0	16	0	0	0	
Dec 29	vs. Tennessee	Р	6	73	12.2	18	0	0	0	
Regular S	Season Totals	16/14	41	483	11.8	27	1	1	8	

DID YOU KNOW?

The Broncos have posted an NFL-best 97 individual 100-yard rushing games by a league-high 15 different players since 1995.

†AFC Divisional Playoff Game; #AFC Championship Game; \$Super Bowl XLII

2008 N	EW ENGLAND	(11-5)		REC	EIVIN	IG		SCOR	ING
Date	Opponent	P/S	No.	Yds.	Avg.	LG	TD	2pt.	Pts.
Sep 9	vs. Kansas City*	S	0	0	0.0	_	0	0	0
Sep 14	at N.Y. Jets*	Р	0	0	0.0	_	0	0	0
Sep 21	vs. Miami	S	6	51	8.5	12	1	0	6
Oct 5	at San Francisco*	S	3	35	11.7	13	0	0	0
Oct 12	at San Diego	Р	1	4	4.0	4	0	0	0
Oct 20	vs. Denver*	Р	0	0	0.0	_	0	0	0
Oct 26	vs. St. Louis*	Р	1	17	17.0	17	0	0	0
Nov 2	at Indianapolis	S	1	11	11.0	11	0	0	0
Nov 9	vs. Buffalo*	S	4	36	9.0	12	0	0	0
Nov 13	vs. N.Y. Jets	Р	7	86	12.3	19t	1	1	8
Nov 23	at Miami*	S	5	88	17.6	23	0	0	0
Nov 30	vs. Pittsburgh	Р	1	2	2.0	2	0	0	0
Dec 7	at Seattle*	Р	4	48	12.0	28	0	0	0
Dec 14	at Oakland*	S	0	0	0.0	_	0	0	0
Dec 21	vs. Arizona*	Р	5	90	18.0	37	0	0	0
Dec 28	at Buffalo*	Р	0	0	0.0	_	0	0	0
Regular S	Season Totals	16/7	38	468	12.3	37	2	1	14

2009	ENVER (8-8)			BEC	EIVIN	ıc		SCOR	ING
Date	Opponent	P/S	No.	Yds.	Avg.	LG	TD	2pt.	Pts.
Sep 13	at Cincinnati*	S	3	25	8.3	21	0	0	0
Sep 20	vs. Cleveland*	Š	3	82	27.3	49	Ö	Ö	Õ
Sep 27	at Oakland*	Š	4	39	9.8	15	Ö	Ö	Ō
Oct 4	vs. Dallas*	P	1	8	8.0	8	Ō	Ö	Ō
Oct 11	vs. New England*	S	6	61	10.2	18	0	0	0
Oct 19	at San Diego*	P	1	27	27.0	27	0	0	0
Nov 1	at Baltimore	S	3	43	14.3	17	0	0	0
Nov 9	vs. Pittsburgh	Р	2	6	3.0	3	0	0	0
Nov 15	at Washington	Р	0	0	0.0	_	0	0	0
Nov 22	vs. San Diego	S	3	55	18.3	38	0	0	0
Nov 26	vs. N.Y. Giants*	Р	3	48	16.0	28	0	0	0
Dec 6	at Kansas City*	Р	0	0	0.0	_	0	0	0
Dec 13	at Indianapolis	Р	3	48	16.0	20	0	0	0
Dec 20	vs Oakland	Р	1	8	8.0	8	0	0	0
Dec 27	at Philadelphia	Р	7	69	9.9	18	2	0	12
Jan 3	vs. Kansas City	S	14	213	15.2	29	0	0	0
Regular S	Season Totals	16/7	54	732	13.6	49	2	0	12

DID YOU KNOW?

Since the inception of the common NFL Draft in 1967, the Broncos have chosen multiple players from the same school in the same draft 25 times during those 44 years. Most recently, the Broncos selected Eddie Royal (WR) and Carlton Powell (DT) from Virginia Tech as well as Ryan Torain (RB) and Josh Barrett (S) from Arizona State in the 2008 NFL Draft.

					٧					
2003 HC	OUSTON (5-II)			REC	EIVIN	G		SCOF	RING	
Date	Opponent	P/S	No.	Yds.	Avg.	LG	TD	2pt.	Pts.	
Sep 7	at Miami*	Š	3	70	23.3	33	0	0	0	
Sep 14	at New Orleans	P	5	61	12.2	18	0	0	0	
Sep 21	vs. Kansas City	S	5	42	8.4	15	0	0	0	
Sep 28	vs. Jacksonville*	Р	3	38	12.7	24t	1	0	6	
Oct 12	at Tennessee	S	0	0	0.0	_	0	0	0	
Oct 19	vs. N.Y. Jets	S	1	_8	8.0	8	0	0	0	
Oct 26	at Indianapolis	P	4	58	14.5	21	0	0	0	
Nov 2	vs. Carolina*	S	3	30	10.0	18	0	0	0	
Nov 9	at Cincinnati	S	2	8	4.0	8t	1	0	6	
Nov 16	at Buffalo*	P	3	40	13.3	17	0	0	0	
Nov 23	vs. New England	S S	0	0	0.0	10	0	0	0	
Nov 30 Dec 7	vs. Atlanta*	S	3 1	28 5	9.3 5.0	10 5	0 0	0	0 0	
Dec 14	at Jacksonville at Tampa Bav	S	0	0	0.0		0	0	0	
Dec 14 Dec 21	vs. Tennessee	Š	1	14	14.0	14	0	0	0	
Dec 28	vs. Indianapolis	P	Ó	0	0.0		Ö	0	ő	
	eason Totals	16/11	34	402	11.8	33	2	0	12	
	OUSTON (7-8)			REC	EIVIN			SCOF		
Date	Opponent	P/S	No.	Yds.	Avg.	LG	TD	2pt.	Pts.	
Sep 12	vs. San Diego	S	4	40	10.0	14	0	0	0	
Sep 19	at Detroit	P	1	25	25.0	25	0	0	0	
Sep 26	at Kansas City*	P	1	9	9.0	9t	1	0	6	
Oct 3	vs. Oakland*	S S	4 2	48 30	12.0 15.0	29 22	0	0	0	
Oct 10 Oct 17	vs. Minnesota at Tennessee*	o P	5	85	17.0	30	1	0	6	
Oct 31	vs. Jacksonville*	S	5	88	17.6	27	0	0	0	
Nov 7	at Denver	S	6	86	14.3	28	0	0	0	
Nov 14	at Indianapolis	S	3	41	13.7	22	Ö	0	ő	
Games 10-		Š	Ö	0	0.0		Ö	Ö	ő	
Dec 5	at N.Y. Jets	Š	2	21	10.5	13	Ö	Õ	Ŏ	
Dec 12	vs. Indianapolis	S S	0	0	0.0	_	Ō	Ö	Ö	
Dec 19	at Chicago*	Р	4	109	27.3	69	0	0	0	
Dec 26	at Jacksonville*	S	3	39	13.0	19	0	0	0	
Jan 1	vs. Cleveland	S	3 1	39 11	13.0 11.0	11	0	0	0	
Jan 1 Regular S	vs. Cleveland eason Totals		3 1 41	39 11 632	13.0 11.0 15.4	11 69		0	0 12	
Jan 1 Regular S 2005 HC	vs. Cleveland eason Totals DUSTON (2-14)	S 16/12	3 1 41	39 11 632	13.0 11.0 15.4	11 69	2	0 0 SCOF	12 RING	
Jan 1 Regular S	vs. Cleveland eason Totals	S	3 1 41	39 11 632	13.0 11.0 15.4	11 69	0	0	0 12	
Jan 1 Regular S 2005 HC Date	vs. Cleveland eason Totals DUSTON (2-14) Opponent	P/S P	3 1 41 No.	39 11 632 REC Yds.	13.0 11.0 15.4 EIVIN Avg .	11 69	0 2 TD	0 0 SCOF 2pt.	12 RING Pts.	
Jan 1 Regular S 2005 HC Date Sep 11	vs. Cleveland eason Totals OUSTON (2-14) Opponent at Buffalo	S 16/12 P/S P P S	3 1 41 No. 0 2 6	39 11 632 REC Yds. 0	13.0 11.0 15.4 EIVIN Avg. 0.0	69 LG	0 2 TD 0	0 0 SCOF 2pt. 0	0 12 RING Pts. 0	
Jan 1 Regular S 2005 HC Date Sep 11 Sep 18 Oct 2 Oct 9	vs. Cleveland eason Totals OUSTON (2-14) Opponent at Buffalo vs. Pittsburgh	S 16/12 P/S P P S S	3 1 41 No. 0 2 6 2	39 11 632 Yds. 0 7 88 24	13.0 11.0 15.4 EIVIN Avg. 0.0 3.5 14.7 12.0	11 69 LG 4	7D 0 0 0 0	0 0 2pt. 0 0 0	0 12 RING Pts. 0 0 0	
Jan 1 Regular S 2005 HC Date Sep 11 Sep 18 Oct 2 Oct 9 Oct 16	vs. Cleveland eason Totals DSTON (2-14) Opponent at Buffalo vs. Pittsburgh at Cincinnati vs. Tennessee at Seattle	P/S P P S S S	3 1 41 No. 0 2 6 2 10	39 11 632 Yds. 0 7 88 24 87	13.0 11.0 15.4 EIVIN Avg. 0.0 3.5 14.7 12.0 8.7	11 69 LG 	7D 0 0 0 0 0 0 0 0	0 0 SCOF 2pt. 0 0 0 0	0 12 RING Pts. 0 0 0 0	
Jan 1 Regular S 2005 HC Date Sep 11 Sep 18 Oct 2 Oct 9 Oct 16 Oct 23	vs. Cleveland eason Totals Opponent at Buffalo vs. Pittsburgh at Cincinnati vs. Tennessee at Seattle vs. Indianapolis	S 16/12 P/S P P S S S	3 1 41 No. 0 2 6 2 10 4	39 11 632 Yds. 0 7 88 24 87 25	13.0 11.0 15.4 EIVIN Avg. 0.0 3.5 14.7 12.0 8.7 6.3	11 69 LG 	7D 0 0 0 0 0 1	0 0 SCOF 2pt. 0 0 0 0	0 12 Pts. 0 0 0 0 0 0	
Jan 1 Regular S 2005 HC Date Sep 11 Sep 18 Oct 2 Oct 9 Oct 16 Oct 23 Oct 30	vs. Cleveland eason Totals DUSTON (2-14) Opponent at Buffalo vs. Pittsburgh at Cincinnati vs. Tennessee at Seattle vs. Indianapolis vs. Cleveland*	S 16/12 P/S P P S S S S	3 1 41 No. 0 2 6 2 10 4 5	39 11 632 Yds. 0 7 88 24 87 25 64	13.0 11.0 15.4 EIVIN Avg. 0.0 3.5 14.7 12.0 8.7 6.3 12.8	11 69 LG 	7D 0 0 0 0 0 0 1 0 0 0 0 0 0 0 0 0 0 0 0	0 0 2pt. 0 0 0 0	0 12 Pts. 0 0 0 0 0 0	
Jan 1 Regular S 2005 HC Date Sep 11 Sep 18 Oct 2 Oct 9 Oct 16 Oct 23 Oct 30 Nov 6	vs. Cleveland eason Totals Opponent at Buffalo vs. Pittsburgh at Cincinnati vs. Tennessee at Seattle vs. Ilndianapolis vs. Cleveland* at Jacksonville	P/S P P S S S S S S S S S S S S S S S S S	3 1 41 No. 0 2 6 2 10 4 5	39 11 632 Yds. 0 7 88 24 87 25 64 7	13.0 11.0 15.4 EIVIN Avg. 0.0 3.5 14.7 12.0 8.7 6.3 12.8 7.0	11 69 LG 	7D 0 0 0 0 0 1 0 0 0 0 0 0 0 0 0 0 0 0 0	0 0 SCOF 2pt. 0 0 0 0 0	0 12 Pts. 0 0 0 0 0 6 0	
Jan 1 Regular S 2005 HC Date Sep 11 Sep 18 Oct 2 Oct 9 Oct 16 Oct 23 Oct 23 Oct 30 Nov 6 Nov 13	vs. Cleveland eason Totals DISTON (2-14) Opponent at Buffalo vs. Pittsburgh at Cincinnati vs. Tennessee at Seattle vs. Indianapolis vs. Cleveland* at Jacksonville at Indianapolis	P/S P S S S S P P P P P P P P P P P P P	3 1 41 No. 0 2 6 2 10 4 5 1 1 2	39 11 632 Yds. 0 7 88 24 87 25 64 7	13.0 11.0 15.4 EIVIN Avg. 0.0 3.5 14.7 12.0 8.7 6.3 12.8 7.0 14.5	11 69 LG 	0 2 TD 0 0 0 0 0 0 1	0 0 2pt. 0 0 0 0 0 0	0 12 Pts. 0 0 0 0 0 0 6 0	
Jan 1 Regular Si 2005 HC Date Sep 11 Sep 18 Oct 2 Oct 9 Oct 16 Oct 23 Oct 30 Nov 6 Nov 13 Nov 20	vs. Cleveland eason Totals DISTON (2-14) Opponent at Buffalo vs. Pittsburgh at Cincinnati vs. Tennessee at Seattle vs. Indianapolis vs. Cleveland* at Jacksonville at Indianapolis vs. Kansas City	S 16/12 P/S P P S S S S S S S	No. 0 2 6 2 10 4 5 5 1 2 2 5	39 11 632 Yds. 0 7 88 24 87 25 64 7 29 35	13.0 11.0 15.4 EIVIN Avg. 0.0 3.5 14.7 12.0 8.7 6.3 12.8 7.0 14.5 7.0	11 69 LG 4 20 16 26 8t 29 7 16 14	0 2 TD 0 0 0 0 0 1 0 0	0 0 2pt. 0 0 0 0 0 0 0 0	0 12 Pts. 0 0 0 0 0 0 0 0 0 0 0	
Jan 1 Regular Si 2005 HC Date Sep 11 Sep 18 Oct 29 Oct 9 Oct 16 Oct 23 Oct 30 Nov 6 Nov 13 Nov 20 Nov 27	vs. Cleveland eason Totals Opponent at Buffalo vs. Pittsburgh at Cincinnati vs. Tennessee at Seattle vs. Indianapolis vs. Cleveland* at Jacksonville at Indianapolis vs. Kansas City vs. St. Louis	P/S P P S S S S S S S S S S S S S S S S S	3 1 41 No. 0 2 6 2 10 4 5 1 1 2 5 5	39 11 632 Yds. 0 7 88 24 87 25 64 7 29 35 38	13.0 11.0 15.4 EIVIN Avg. 0.0 3.5 14.7 12.0 8.7 6.3 12.8 7.0 14.5 7.0 7.6	11 69 LG 	0 2 TD 0 0 0 0 0 1 0 0 0	0 0 SCOF 2pt. 0 0 0 0 0 0 0 0 0 0	0 12 Pts. 0 0 0 0 0 0 0 6 0 0	
Jan 1 Regular Si 2005 HC Date Sep 11 Sep 11 Sep 18 Oct 2 Oct 9 Oct 16 Oct 23 Oct 30 Nov 6 Nov 13 Nov 6 Nov 13 Nov 27 Dec 4	vs. Cleveland eason Totals USTON (2-14) Opponent at Buffalo vs. Pittsburgh at Cincinnati vs. Tennessee at Seattle vs. Indianapolis vs. Cleveland* at Jacksonville at Indianapolis vs. Kansas City vs. St. Louis at Baltimore	S 16/12 P/S P P S S S S S S S S S S	3 1 41 No. 0 2 6 2 10 4 5 1 1 2 5 5 6	39 11 632 Yds. 0 7 88 24 87 25 64 7 29 35 38 40	13.0 11.0 15.4 EIVIN Avg. 0.0 3.5 14.7 12.0 8.7 6.3 12.8 7.0 14.5 7.0 6.7	11 69 LG 4 20 16 26 8t 29 7 16 14 14 14	0 2 TD 0 0 0 0 0 1 0 0 0 0	0 0 2pt. 0 0 0 0 0 0 0 0	0 12 Pts. 0 0 0 0 0 6 0 0 0 0	
Jan 1 Regular S 2005 HC Date Sep 18 Oct 2 Oct 9 Oct 16 Oct 23 Oct 30 Nov 23 Nov 20 Nov 27 Dec 4 Dec 11	vs. Cleveland eason Totals DISTON (2-14) Opponent at Buffalo vs. Pittsburgh at Cincinnati vs. Tennessee at Seattle vs. Indianapolis vs. Cleveland* at Jacksonville at Indianapolis vs. Kansas City vs. St. Louis at Baltimore at Tennessee	F/S P/S P P S S S S S S S S S S S S S S S S S	3 1 41 No. 0 2 6 2 10 4 5 1 2 5 5 6 6 1	39 11 632 Yds. 0 7 88 24 87 25 64 7 29 35 38 40 1	13.0 11.0 15.4 Avg. 0.0 3.5 14.7 12.8 7.0 14.5 7.0 7.6 6.7 1.0	11 69 LG 4 20 16 26 8t 29 7 16 14 14 11 1	0 2 TD 0 0 0 0 0 1 0 0 0 0 0 0 0 0 0 0	0 0 2pt. 0 0 0 0 0 0 0 0 0 0 0 0 0 0 0 0 0 0 0	0 12 Pts. 0 0 0 0 0 0 6 0 0 0	
Jan 1 Regular Si 2005 HC Date Sep 18 Oct 2 Oct 9 Oct 16 Oct 23 Oct 30 Nov 63 Nov 13 Nov 20 Nov 27 Dec 14 Dec 18	vs. Cleveland eason Totals Opponent at Buffalo vs. Pittsburgh at Cincinnati vs. Tennessee at Seattle vs. Indianapolis vs. Cleveland* at Jacksonville at Indianapolis vs. Kansas City vs. St. Louis at Baltimore at Tennessee vs. Arizona*	S 16/12 P/S P P S S S S S S S S S S S S S S S S	3 1 41 No. 0 2 6 2 10 4 5 5 1 2 5 6 6 1 1 5 6 6 1 1 1 1 2 5 6 6 6 1 1 1 1 2 5 6 6 6 7 8 7 8 7 8 7 8 7 8 8 7 8 7 8 8 7 8 7	39 11 632 Yds. 0 7 88 24 87 25 64 7 29 35 38 40 1	13.0 11.0 15.4 Avg. 0.0 3.5 14.7 12.0 8.7 6.3 12.8 7.0 14.5 7.0 7.6 6.7	11 69 LG 4 20 16 26 8t 29 7 16 14 14 14	0 2 TD 0 0 0 0 0 1 0 0 0 0 0 0 0 0 0 0 0 0 0	0 0 2pt. 0 0 0 0 0 0 0 0 0 0 0 0 0 0 0 0 0 0 0	0 12 Pts. 0 0 0 0 0 0 6 0 0 0 0	
Jan 1 Regular S ZOOS HC Date Sep 11 Sep 18 Oct 2 Oct 9 Oct 16 Oct 23 Oct 30 Nov 6 Nov 13 Nov 20 Nov 27 Dec 4 Dec 11 Dec 14 Dec 11 Dec 18 Dec 24	vs. Cleveland eason Totals Opponent at Buffalo vs. Pittsburgh at Cincinnati vs. Tennessee at Seattle vs. Indianapolis vs. Cleveland* at Jacksonville at Indianapolis vs. Kansas City vs. St. Louis at Baltimore at Tennessee vs. Arizona* vs. Jacksonville	F/S P P P S S S S S S S S S S S S S S S S	No. 0 2 6 2 10 4 5 5 1 2 2 5 5 6 6 1 5 0 0	39 11 632 Yds. 0 7 88 24 87 25 64 7 29 35 38 40 1 39 0	13.0 11.0 15.4 Avg. 0.0 3.5 14.7 12.0 8.7 6.3 12.8 7.0 14.5 7.0 7.6 6.7 1.0 7.6 6.7	11 69 LG 4 20 16 26 8t 29 7 16 14 14 11 19	TD 0 0 0 0 0 1 0 0 0 0 0 0 0 0 0 0 0 0 0	0 0 2pt. 0 0 0 0 0 0 0 0 0 0 0 0 0 0 0 0 0 0 0	0 12 Pts. 0 0 0 0 0 6 0 0 0 0 0 0 0 0	
Jan 1 Regular S 2005 HC Date Date Sep 11 Sep 18 Oct 2 Oct 9 Oct 96 Oct 93 Oct 30 Nov 6 Nov 13 Nov 20 Nov 27 Dec 4 Dec 11 Dec 11 Dec 24 Jan 1	vs. Cleveland eason Totals Opponent at Buffalo vs. Pittsburgh at Cincinnati vs. Tennessee at Seattle vs. Indianapolis vs. Cleveland* at Jacksonville at Indianapolis vs. Kansas City vs. St. Louis at Baltimore at Tennessee vs. Arizona*	S 16/12 P/S P P S S S S S S S S S S S S S S S S	3 1 41 No. 0 2 6 2 10 4 5 5 1 2 5 6 6 1 1 5 6 6 1 1 1 1 2 5 6 6 6 1 1 1 1 2 5 6 6 6 7 8 7 8 7 8 7 8 7 8 8 7 8 7 8 8 7 8 7	39 11 632 Yds. 0 7 88 24 87 25 64 7 29 35 38 40 1	13.0 11.0 15.4 Avg. 0.0 3.5 14.7 12.0 8.7 6.3 12.8 7.0 14.5 7.0 7.6 6.7	11 69 LG 4 20 16 26 8t 29 7 16 14 14 11 1	0 2 TD 0 0 0 0 0 1 0 0 0 0 0 0 0 0 0 0 0 0 0	0 0 2pt. 0 0 0 0 0 0 0 0 0 0 0 0 0 0 0 0 0 0 0	0 12 Pts. 0 0 0 0 0 0 6 0 0 0 0	
Jan 1 Regular S. 2005 HC Date Sep 11 Sep 18 Oct 2 Oct 2 Oct 30 Nov 6 Nov 13 Nov 20 Nov 27 Dec 14 Dec 18 Dec 18 Dec 18 Regular S.	vs. Cleveland eason Totals DUSTON (2-14) Opponent at Buffalo vs. Pittsburgh at Cincinnati vs. Tennessee at Seattle vs. Indianapolis vs. Cleveland* at Indianapolis vs. Kansas City vs. St. Louis at Baltimore at Tennessee vs. Arizona* vs. Jacksonville at San Francisco eason Totals	S 16/12 P/S P P S S S S S S S S S S S S S S S S S	3 1 41 No. 0 2 6 2 10 4 5 5 1 2 5 5 6 6 1 5 0 0 1	39 11 632 Yds. 0 7 88 24 87 25 64 7 29 35 38 40 1 39 0 8	13.0 11.0 15.4 15.4 10.0 0.0 3.5 14.7 12.0 8.7 6.3 12.8 7.0 14.5 7.0 7.0 7.0 6.7 1.0 7.8 0.0 8.7	11 69 LG 4 20 16 26 8t 29 7 16 14 11 11 19 8 29	7 TD 0 0 0 0 0 0 0 0 0 0 0 0 0 0 0 0 0 0	0 0 2pt. 0 0 0 0 0 0 0 0 0 0 0 0 0 0 0 0 0 0 0	0 12 Pts. 0 0 0 0 0 6 0 0 0 0 0 0 0 12	
Jan 1 Regular S 2005 HC Date Sep 11 Sep 18 Oct 2 Oct 9 Oct 16 Oct 23 Oct 16 Nov 13 Nov 20 Nov 27 Dec 4 Dec 11 Dec 18 Dec 24 Jan Regular S 2006 NE	vs. Cleveland eason Totals Opponent at Buffalo vs. Pittsburgh at Cincinnati vs. Tennessee at Seattle vs. Indianapolis vs. Cleveland* at Jacksonville at Indianapolis vs. Kansas City vs. St. Louis at Baltimore at Tennessee vs. Arizona* vs. Jacksonville at San Francisco eason Totals	S 16/12 P/S P P P S S S S S S S S S S S S S S S	No. 0 2 6 2 2 100 4 5 5 5 6 6 1 5 5 0 1 5 5 No.	39 111 632 Vds. 0 7 7 88 88 24 47 7 7 29 35 38 40 1 1 39 0 0 8 4 4 4 7 7 7 8 8 8 8 4 4 4 7 8 7 8 8 8 8	13.0 11.0 15.4 Avg. 0.0 3.5 14.7 12.0 8.7 6.3 7.0 7.6 6.7 7.0 7.6 6.7 1.0 7.8 0.0 8.0 8.0 8.0 8.0 8.0 8.0 8.0 8.0 8	11 69 LG 4 20 16 26 8t 29 7 16 14 11 1 19 — 8 29	TD 0 0 0 0 0 1 0 0 0 0 0 0 0 0 0 0 0 0 0	0 0 2pt. 0 0 0 0 0 0 0 0 0 0 0 0 0 0 0 0 0 0 0	0 12 Pts. 0 0 0 0 0 6 0 0 0 0 0 0 0 0 0 0 0 0 0	
Jan 1 Regular S: 2005 HC Date Sep 11 Sep 18 Oct 29 Oct 9 Oct 30 Oct 30 Nov 6 Nov 20 Nov 27 Dec 11 Dec 18 Dec 11 Dec 18 Dec 24 Jan 1 Regular S: 2006 NE Date Games 1-5	vs. Cleveland eason Totals DISTON (2-14) Opponent at Buffalo vs. Pittsburgh at Cincinnati vs. Tennessee at Seattle vs. Indianapolis vs. Cleveland* at Jacksonville at Indianapolis vs. Kansas City vs. St. Louis at Baltimore at Tennessee vs. Arizona* vs. Jacksonville at San Francisco eason Totals WENGLAND	S 16/12 P/S P P P S S S S S S S S S S S S S S S S	3 1 41 No. 0 26 2 10 4 55 55 66 11 55 0 1	39 111 632 Yds. 0 7 88 87 225 64 7 7 29 35 38 40 1 1 39 0 8 8 49 2	13.0 11.0 15.4 Avg. 0.0 3.5 14.7 6.3 12.0 14.5 7.0 14.5 7.0 6.7 1.0 7.6 6.7 1.0 8.0 8.0 8.0 8.0 8.0 8.0 8.0 8.0 8.0 8	11 69 LG 4 20 16 26 8t 29 7 16 14 11 1 19 — 8 29	0 2 TD 0 0 0 0 0 1 1 0 0 0 0 0 0 0 0 0 0 0 0	0 0 2pt.	0 12 RING Pts. 0 0 0 0 0 6 0 0 0 0 0 0 0 0 0 0 0 0 0	
Jan 1 Regular S. 2005 HC Date Sep 11 Sep 18 Oct 2 Oct 9 Oct 16 Oct 23 Oct 30 Nov 6 Nov 13 Nov 27 Dec 14 Dec 18 Dec 14 Dec 18 Dec 24 Jan 1 Regular S. 2006 NI Regular S. Code 12 C	vs. Cleveland eason Totals Opponent at Buffalo vs. Pittsburgh at Cincinnati vs. Tennessee at Seattle vs. Indianapolis vs. Cleveland* at Jacksonville at Indianapolis vs. Kansas City vs. St. Louis at Baltimore at Tennessee vs. Arizona* vs. Jacksonville at San Francisco eason Totals WENGLAND Opponent other in the control of the con	S 16/12 P/S P P S S S S S S S S S S S S S S S S S	3 1 41 No. 0 2 6 2 10 4 5 5 1 2 5 5 6 6 1 5 7 8 No. No. No. No. No. No. No. No.	39 111 632 Yds. 0 7 788 824 877 255 64 7 7 29 35 38 400 1 39 0 8 492 Yds. 0 T WITI 0	13.0 11.0 15.4 Avg. 0.0 3.5 14.7 12.0 8.7 12.8 7.0 7.6 6.7 1.0 7.8 0.0 8.7 8.7 9.8 9.8 9.8 9.8 9.8 9.8 9.8 9.8 9.8 9.8	11 69 LG 4 20 16 8t 29 7 16 14 11 19 8 29 LG 14 15 16 16 16 16 16 16 16 16 16 16	0 2 TD 0 0 0 0 0 0 1 1 0 0 0 0 0 0 0 0 0 0 0	0 0 2pt.	0 12 Pts. 0 0 0 0 0 0 6 0 0 0 0 0 0 0 0 0 0 0 0 0	
Jan 1 Regular S: 2005 HC Date Sep 11 Sep 18 Oct 29 Oct 9 Oct 16 Oct 23 Oct 30 Nov 13 Nov 20 Nov 27 Dec 4 Dec 11 Dec 18 Dec 24 Jan 1 Regular S: 2006 Net 20 Oct 20	vs. Cleveland eason Totals Opponent at Buffalo vs. Pittsburgh at Cincinnati vs. Tennessee at Seattle vs. Indianapolis vs. Cleveland* at Jacksonville at Indianapolis vs. Kansas City vs. St. Louis at Baltimore at Tennessee vs. Arizona* vs. Jacksonville at San Francisco eason Totals Opponent at Buffalo* at Buffalo* at Minnesota*	S 16/12 P/S P P P S S S S S S S S S S S S S S S S	3 1 41 No. 0 2 6 2 10 4 5 5 5 6 1 1 5 5 8 8 8 8 8 8 8 8 8 8 8 8 8 8 8 8	39 111 632 Yds. 0 7 88 8 7 25 5 64 7 7 29 9 0 8 8 492 Yds. OT WITI 0 0 4	13.0 11.0 15.4 Avg. 0.0 3.5 14.7 12.0 8.7 6.3 7.0 7.6 6.7 7.0 7.6 6.7 7.0 7.6 8.0 8.0 8.0 8.0 9.0 9.0 9.0 9.0 9.0 9.0 9.0 9.0 9.0 9	11 69 LG 4 20 16 26 8t 29 7 16 14 11 1 19 — 8 29	0 2 TD 0 0 0 0 0 0 0 0 0 0 0 0 0 0 0 0 0 0	0 0 2pt.	0 12 7 NS Pts. 0 0 0 0 0 0 0 0 0 0 0 0 0 0 0 0 0 0 0	
Jan 1 Regular S: 2005 HC Date Sep 11 Sep 18 Oct 2 Oct 9 Oct 30 Oct 30 Nov 6 Nov 13 Nov 20 Nov 27 Dec 11 Dec 18 Dec 11 Dec 18 Dec 24 Jan 1 Regular S: 2006 NE Date Games 1-5 Oct 30 Nov 5	vs. Cleveland eason Totals DISTON (2-14) Opponent at Buffalo vs. Pittsburgh at Cincinnati vs. Tennessee at Seattle vs. Indianapolis vs. Cleveland* at Jacksonville at Indianapolis vs. Kansas City vs. St. Louis at Baltimore at Tennessee vs. Arizona* vs. Jacksonville at San Francisco eason Totals WENGLAND Opponent Opponent of at Buffalo* at Minnesota* vs. Indianapolis	S 16/12 P/S P P P S S S S S S S S S S S S S S S	3 1 41 No. 0 26 2 10 4 55 55 66 11 55 0 1 1 55	39 111 632 74s. 0 7 88 24 87 7 25 64 40 1 1 39 0 8 492 74s. OT WIT 0 0 4 0 0 4 0 0 0 0 0 0 0 0 0 0 0 0 0	13.0 11.0 15.4 Avg. 0.0 3.5 14.7 12.0 8.7 12.8 7.0 7.6 6.3 12.8 7.0 7.6 6.7 1.0 7.8 8.0 8.0 8.0 8.0 8.0 8.0 8.0 8.0 8.0 8	11 69 LG 4 20 16 26 8t 29 7 7 16 14 14 11 19 8 29 LG 16 26 8t 17 18 18 19 19 19 19 19 19 19 19 19 19	TD 0 0 0 0 0 0 0 0 0 0 0 0 0 0 0 0 0 0 0	0 0 2pt.	0 12 Pts. 0 0 0 0 0 0 0 0 0 0 0 0 0 0 0 0 0 0 0	
Jan 1 Regular S. 2005 HC Date Sep 11 Sep 18 Oct 2 Oct 2 Oct 30 Nov 6 Nov 13 Nov 27 Dec 14 Dec 18 Dec 18 Dec 18 Dec 24 Jan 1 Regular S. 2006 NI Regular S. 2007 Nov 12	vs. Cleveland eason Totals Dyfon (2-14) Opponent at Buffalo vs. Pittsburgh at Cincinnati vs. Tennessee at Seattle vs. Indianapolis vs. Cleveland* at Jacksonville at Indianapolis vs. Kansas City vs. St. Louis at Baltimore at Tennessee vs. Arizona* vs. Jacksonville at San Francisco eason Totals WENGLAND Opponent ot Buffalo* at Buffalo* vs. Indianapolis vs. N.Y. Jets	S 16/12 P/S P P P S S S S S S S S S S S S S S S S	3 1 41 No. 0 2 6 2 10 4 5 5 5 6 6 1 1 5 5 8 8 8 8 8 8 8 8 8 8 8 8 8 8 8 8	39 111 632 REGE 74s. 0 7 74s. 0 7 74s. 0 7 W1s. 0 7 74s. 0 7 74s. 0 7 W1s.	13.0 11.0 15.4 Avg. 0.0 3.5 14.7 12.0 6.3 12.8 8.7 6.3 14.5 7.0 14.5 7.0 6.7 1.0 8.0 8.9 8.9 8.9 8.9 8.9 8.9 8.9 8.0 8.0 8.0 8.0 8.0 8.0 8.0 8.0 8.0 8.0	11 69 LG 4 20 16 26 8t 29 7 16 14 11 19 8 29 LG 14 15 16 16 16 16 16 16 16 16 16 16	0 2 TD 0 0 0 0 0 0 1 1 0 0 0 0 0 0 0 0 0 0 0	0 0 2pt.	0 12 Pts. 0 0 0 0 0 0 0 0 0 0 0 0 0 0 0 0 0 0 0	
Jan 1 Regular S: 2005 HC Date Sep 11 Sep 18 Oct 29 Oct 9 Oct 30 Nov 61 Nov 13 Nov 20 Nov 04 Dec 11 Dec 18 Dec 24 Jan 1 Regular S: 2006 Nov 6 Games 1-5 Oct 22 Oct 30 Nov 5 Nov 20 Nov 11 Nov 20 Nov 12 Nov 12 Nov 12 Nov 19	vs. Cleveland eason Totals Opponent at Buffalo vs. Pittsburgh at Cincinnati vs. Tennessee at Seattle vs. Indianapolis vs. Cleveland* at Jacksonville at Indianapolis vs. Kansas City vs. St. Louis at Baltimore at Tennessee vs. Arizona* vs. Jacksonville at San Francisco eason Totals Opponent at Buffalo* at Minnesota* vs. Indianapolis vs. N.Y. Jets st. Green Bay*	S 16/12 P/S P P P S S S S S S S S S S S S S S S S	No. 0 2 6 6 2 10 4 4 5 5 1 2 2 5 5 6 6 1 5 5 0 1 1 5 5 5 8 No.	39 111 632 Vds. 0 7 788 244 877 25 644 7 7 29 35 38 400 11 39 90 8 8 492 Vds. OT WITO 0 4 4 0 0 655 4	13.0 11.0 15.4 Avg. 0.0 3.5 14.7 12.0 8.7 6.3 12.8 8.7 7.0 14.5 7.0 7.6 6.7 1.0 8.0 8.9 8.9 8.9 4.0 0.0 21.7 4.0	11 69 LG 4 20 16 26 8t 29 7 7 16 14 14 11 19 8 29 LG 16 26 8t 17 18 18 19 19 19 19 19 19 19 19 19 19	TD 0 0 0 0 0 0 0 0 0 0 0 0 0 0 0 0 0 0 0	0 0 2pt. 0 0 0 0 0 0 0 0 0 0 0 0 0 0 0 0 0 0 0	12	
Jan 1 Regular S: 2005 HC Date Sep 11 Sep 18 Oct 2 Oct 9 Oct 30 Oct 30 Nov 6 Nov 20 Nov 27 Dec 11 Dec 18 Dec 11 Dec 18 Dec 24 Jan 1 Regular S: 2006 NE Games 1-5 Oct 30 Nov 5 Nov 12 Nov 5	vs. Cleveland eason Totals DISTON (2-14) Opponent at Buffalo vs. Pittsburgh at Cincinnati vs. Tennessee at Seattle vs. Indianapolis vs. Cleveland* at Jacksonville at Indianapolis vs. Kansas City vs. St. Louis at Baltimore at Tennessee vs. Arizona* vs. Jacksonville at San Francisco eason Totals WENGLAND at Buffalo* at Minnesota* vs. Indianapolis vs. N.Y. Jets at Green Bay* vs. Chicago*	S 16/12 P/S P P P S S S S S S S S S S S S S S S S	No. 0 22 6 2 10 4 5 5 5 6 6 1 1 5 5 5 8 No. N 0 1 0 3 3 1 0	39 111 7 ds. 0 7 88 24 87 7 25 664 7 9 35 38 8 40 1 1 39 0 8 492 Yds. 0T WIT 0 0 65 4 0	13.0 11.0 15.4 Avg. 0.0 3.5 14.7 12.0 8.7 12.8 7.0 7.6 6.3 12.8 7.0 7.6 6.7 1.0 8.0 8.0 8.0 8.0 8.0 8.0 8.0 8.0 8.0 8	11 69 LG 4 20 16 26 8t 14 11 19 8 29 LG 16 29 7 16 14 14 11 19 8 29 LG 10 10 10 10 10 10 10 10 10 10	0 2 TD 0 0 0 0 0 0 0 0 0 0 0 0 0 0 0 0 0 0	0 0 2pt.	12	
Jan 1 Regular S 2005 HC Date Sep 11 Sep 18 Oct 2 Oct 9 Oct 16 Oct 23 Oct 30 Nov 6 Nov 13 Nov 27 Dec 14 Dec 18 Dec 18 Dec 24 Jan 1 Regular S 2006 NE Sep 11 Regular S 2007 NE Sep 12 Sep 12 Sep 13 Sep 14 Sep 16 Sep 16 Sep 17 Sep 18 Sep 17 Sep 18 S	vs. Cleveland eason Totals Dyfon (2-14) Opponent at Buffalo vs. Pittsburgh at Cincinnati vs. Tennessee at Seattle vs. Indianapolis vs. Cleveland* at Indianapolis vs. Kansas City vs. St. Louis at Baltimore at Tennessee vs. Arizona* vs. Jacksonville at San Francisco eason Totals WENGLAND Opponent other indianapolis vs. Kindianapolis vs. N.Y. Jets at Green Bay* vs. Chicago* vs. Detroit*	S 16/12 P/S P P P S S S S S S S S S S S S S S S S	No. 0 2 6 2 10 4 4 5 5 1 2 2 5 5 6 6 1 5 5 0 1 1 5 5 5 6 6 1 1 2 1 1 1 1 1 1 1 1 1 1 1 1 1 1 1	39 111 632 REC 74s. 0 7 7 88 82 24 825 664 7 7 29 355 38 340 0 1 39 0 0 8 44 0 0 65 6 4 4 0 0 28	13.0 11.0 15.4 Avg. 0.0 3.5 14.7 12.0 6.3 12.8 8.7 7.0 14.5 7.0 6.7 1.0 8.0 8.9 8.9 4.0 0.0 8.9 4.0 0.0 8.9 4.0 0.0 8.9 4.0 0.0 8.9 4.0 0.0 8.9 4.0 0.0 8.9 4.0 0.0 8.9 4.0 0.0 8.9 4.0 0.0 8.9 4.0 0.0 8.9 4.0 0.0 8.9 4.0 0.0 0.0 0.0 0.0 0.0 0.0 0.0 0.0 0.0	11 69 LG 4 20 16 26 8t 29 7 16 14 11 19 8 29 LG 14 15 16 16 16 16 16 16 16 16 16 16	0 2 TD 0 0 0 0 0 0 0 0 0 0 0 0 0 0 0 0 0 0	0 0 2pt. 0 0 0 0 0 0 0 0 0 0 0 0 0 0 0 0 0 0 0	0 12 Pts. 0 0 0 0 0 0 0 0 0 0 0 0 0 0 0 0 0 0 0	
Jan 1 Regular S: 2005 HC Date Sep 11 Sep 18 Oct 29 Oct 9 Oct 30 Nov 61 Nov 13 Nov 20 Nov 04 Dec 11 Dec 18 Dec 24 Jan 1 Regular S: 2006 Nov 6 Games 1-5 Cot 22 Nov 12 Nov 19 Nov 26 Dec 30 Dec 3	vs. Cleveland eason Totals Opponent at Buffalo vs. Pittsburgh at Cincinnati vs. Tennessee at Seattle vs. Indianapolis vs. Cleveland* at Jacksonville at Indianapolis vs. Kansas City vs. St. Louis at Baltimore at Tennessee vs. Arizona* vs. Jacksonville at San Francisco eason Totals WENGLAND Opponent ot Buffalo* at Minnesota* vs. Indianapolis vs. N.Y. Jets at Green Bay* vs. Chicago* vs. Detroit* at Minnesot* vs. Detroit* at Minnesota*	S 16/12 P/S P P P S S S S S S S S S S S S S S S S	No. 0 2 6 6 2 10 4 4 5 5 1 2 2 5 5 5 6 6 1 5 5 0 1 5 5 5 6 1 5 5 5 6 1 1 5 5 5 6 1 1 5 5 5 6 1 1 5 5 5 6 1 1 1 1	39 111 632 Vds. 0 7 788 244 87 7 79 35 38 40 11 39 90 8 8 492 Vds. OT WITO 0 4 4 0 0 655 4 0 0 288 0 0	13.0 11.0 15.4 Avg. 0.0 3.5 14.7 12.0 8.7 6.3 12.8 8.7 7.0 14.5 7.0 8.0 8.9 8.9 8.9 4.0 0.0 21.7 4.0 0.0 22.8 8.0 0.0 0.2 1.7 4.0 0.0 0.0 0.0 0.0 0.0 0.0 0.0 0.0 0.0	11 69 LG 4 20 16 26 8t 29 7 16 14 11 19 8 29 LG 16 26 8t 14 14 11 11 11 11 12 16 16 16 16 16 16 16 16 16 16	0 2 TD 0 0 0 0 0 0 1 1 0 0 0 0 0 0 0 0 0 0 0	0 0 2pt. 0 0 0 0 0 0 0 0 0 0 0 0 0 0 0 0 0 0 0	12 Ne Pts. 0 0 0 0 12 12 12 12	
Jan 1 Regular S: 2005 HC Date Sep 11 Sep 18 Oct 2 Oct 9 Oct 30 Oct 30 Nov 6 Nov 20 Nov 27 Dec 11 Dec 18 Dec 11 Dec 18 Dec 24 Jan 1 Regular S: 2006 NE Games 1-5 Oct 30 Nov 5 Nov 12 Nov 5 Nov 12 Nov 5 Dec 30 Dec 30 Dec 14	vs. Cleveland eason Totals Dyponent at Buffalo vs. Pittsburgh at Cincinnati vs. Tennessee at Seattle vs. Indianapolis vs. Cleveland* at Jacksonville at Indianapolis vs. Kansas City vs. St. Louis at Baltimore at Tennessee vs. Arizona* vs. Jacksonville at San Francisco eason Totals WENGLAND at Minnesota* vs. Indianapolis vs. N.Y. Jets at Green Bay* vs. Chicago* vs. Detroit* at Miami vs. Houston*	S 16/12 P/S P P P S S S S S S S S S S S S S S S S	No. 0 2 2 6 2 10 4 5 5 5 6 6 1 1 5 5 5 8 No. N 0 1 1 0 3 3 1 1 0 0 1 1 0 1 1	39 111 632 Yds. 0 7 88 24 87 7 25 664 7 29 355 38 40 1 1 39 0 0 8 8 492 Yds. OT WIT 0 0 65 4 0 0 28 8 0 6	13.0 11.0 15.4 Avg. 0.0 3.5 14.7 12.0 8.7 12.8 7.0 7.6 6.7 1.0 7.8 8.0 8.0 8.0 8.0 4.0 1.0 1.0 1.0 1.0 1.0 1.0 1.0 1.0 1.0 1	11 69 LG 4 20 16 26 8t 29 7 16 14 11 19 8 29 LG 4 4 4 4 4 4 4 4 4 4 4 4 4	0 2 TD 0 0 0 0 0 0 0 0 0 0 0 0 0 0 0 0 0 0	0 0 2pt.	12	
Jan 1 Regular S 2005 HC Date Sep 11 Sep 18 Oct 2 Oct 9 Oct 23 Oct 30 Nov 6 Nov 27 Dec 14 Dec 18 Dec 24 Jan 1 Regular S 2006 NI Regular S 2007 Nov 12 Nov 12 Nov 12 Date Date Date Date Date Date Date Date	vs. Cleveland eason Totals Dyponent at Buffalo vs. Pittsburgh at Cincinnati vs. Tennessee at Seattle vs. Indianapolis vs. Cleveland* at Indianapolis vs. Kansas City vs. St. Louis at Baltimore at Tennessee vs. Arizona* vs. Jacksonville at San Francisco eason Totals WENGLAND Opponent at Buffalo* at Buffalo* vs. Indianapolis vs. N.Y. Jets at Green Bay* vs. Chicago* vs. Detroit* at Miami vs. Houston* at Jacksonville*	S 16/12 P/S P P P S S S S S S S S S S S S S S S S	No. 0 2 6 2 2 10 4 4 5 5 1 2 2 5 5 6 6 1 5 5 0 1 1 0 3 3 1 1 0 1 1 3 3 1 1 3 1 3 1 3	39 111 632 FEC 74s. 0 7 7 88 82 44 87 7 29 35 5 64 7 7 29 35 5 64 7 7 7 9 9 35 6 7 7 7 9 9 6 7 9 7 9 8 8 8 8 9 9 0 0 6 8 9 9 9 9 9 9 9 9 9 9 9 9 9 9 9 9 9 9	13.0 11.0 15.4 Avg. 0.0 3.5 14.7 12.0 6.3 12.8 8.7 7.0 14.5 7.0 6.7 1.0 8.0 8.9 8.9 4.0 0.0 0.0 0.0 0.0 8.9 8.9 4.0 0.0 0.0 0.0 0.0 0.0 0.0 0.0 0.0 0.0	11 69 LG 4 20 16 26 8t 29 7 16 14 11 19 8 29 LG 4 20 7 16 14 14 11 19 8 LG 4 26 16 16 16 16 26 16 16 16 16 16 16 16 16 16 1	0 2 TD 0 0 0 0 0 0 0 0 0 0 0 0 0 0 0 0 0 0	0 0 2pt. 0 0 0 0 0 0 0 0 0 0 0 0 0 0 0 0 0 0 0	0 12 Pts. 0 0 0 0 0 0 0 0 0 0 0 0 0 0 0 0 0 0 0	
Jan 1 Regular S 2005 HC Date Sep 11 Sep 18 Oct 29 Oct 30 Nov 61 Oct 30 Nov 16 Dec 14 Dec 11 Date Games 1-5 Oct 29 Oct 30 Nov 27 Dec 24 Jan 1 Regular S 2006 Nov 6 Dec 12 Date Games 1-5 Date Games 1-5 Date Games 1-5 Date Date 10 Date 30	vs. Cleveland eason Totals Opponent at Buffalo vs. Pittsburgh at Cincinnati vs. Tennessee at Seattle vs. Indianapolis vs. Cleveland* at Indianapolis vs. Kansas City vs. St. Louis at Baltimore at Tennessee vs. Arizona* vs. Jacksonville at San Francisco eason Totals Opponent at Buffalo* at Minnesota* vs. Indianapolis vs. N.Y. Jets at Green Bay* vs. Chicago* vs. Detroit* at Miami vs. Houston* at Jacksonville* at Tennessee*	S 16/12 P/S P P P S S S S S S S S S S S S S S S S	No. 0 2 6 6 2 10 4 4 5 5 1 2 2 5 5 6 6 1 5 5 5 6 1 0 1 0 3 3 1 1 0 0 1 3 3 1	39 111 632 FEC 7ds. 0 7 7 88 24 487 7 25 64 7 7 29 35 38 40 11 9 39 0 8 8 492 FEC 7ds. OT WIT 0 65 5 4 0 0 66 5 9 9	13.0 11.0 15.4 Avg. 0.0 3.5 14.7 12.0 8.7 6.3 12.8 8.7 7.0 14.5 7.0 8.0 8.9 EVIII Avg. 14.5 0.0 8.9 EVIII 4.0 0.0 0.0 0.0 0.0 0.0 0.0 0.0 0.0 0.0	11 69 LG 4 20 16 26 8t 29 7 16 14 11 19 8 29 LG 4 33 4 — 28 — 6t 12 16 16 16 16 16 16 16 16 16 16	0 2 TD 0 0 0 0 0 0 0 0 0 0 0 0 0 0 0 0 0 0	0 0 2pt.	12	
Jan 1 Regular S 2005 HC Date Sep 11 Sep 18 Oct 29 Oct 30 Nov 61 Oct 30 Nov 16 Dec 14 Dec 11 Date Games 1-5 Oct 29 Oct 30 Nov 27 Dec 24 Jan 1 Regular S 2006 Nov 6 Dec 12 Date Games 1-5 Date Games 1-5 Date Games 1-5 Date Date 10 Date 30	vs. Cleveland eason Totals DISTON (2-14) Opponent at Buffalo vs. Pittsburgh at Cincinnati vs. Tennessee at Seattle vs. Indianapolis vs. Cleveland* at Jacksonville at Indianapolis vs. Kansas City vs. St. Louis at Baltimore at Tennessee vs. Arizona* vs. Jacksonville at San Francisco eason Totals WENGLAND Opponent oppone	S 16/12 P/S P P P S S S S S S S S S S S S S S S S	No. 0 2 6 2 2 10 4 4 5 5 1 2 2 5 5 6 6 1 5 5 0 1 1 0 3 3 1 1 0 1 1 3 3 1 1 3 1 3 1 3	39 111 632 FEC 74s. 0 7 7 88 82 44 87 7 29 35 5 64 7 7 29 35 5 64 7 7 7 9 9 35 6 7 7 7 9 9 6 7 9 7 9 8 8 8 8 9 9 0 0 6 8 9 9 9 9 9 9 9 9 9 9 9 9 9 9 9 9 9 9	13.0 11.0 15.4 Avg. 0.0 3.5 12.0 8.7 12.0 8.7 12.0 8.7 10.0 8.7 10.0 8.0 8.0 8.0 8.9 EVW 4.0 0.0 0.0 21.7 4.0 0.0 0.0 0.0 0.0 0.0 0.0 0.0 0.0 0.0	11 69 LG 4 20 16 26 8t 29 7 16 14 11 19 8 29 LG 4 20 7 16 14 14 11 19 8 LG 4 26 16 16 16 16 26 16 16 16 16 16 16 16 16 16 1	0 2 TD 0 0 0 0 0 0 1 0 0 0 0 0 0 0 0 0 0 0 0	0 0 2pt. 0 0 0 0 0 0 0 0 0 0 0 0 0 0 0 0 0 0 0	0 12 18 19 10 0 0 0 0 0 0 0 0 0 0 0 0 0 0 0 0 0	
Jan 1 Regular S: 2005 HC Date Sep 11 Sep 18 Oct 29 Oct 30 Nov 6 Nov 13 Nov 20 Nov 27 Dec 11 Dec 11 Dec 11 Dec 11 Dec 12 Jan 1 Regular S: 2008 Nov 5 Nov 15 Nov 15 Nov 15 Nov 15 Nov 16 Regular S:	vs. Cleveland eason Totals Opponent at Buffalo vs. Pittsburgh at Cincinnati vs. Tennessee at Seattle vs. Indianapolis vs. Cleveland* at Indianapolis vs. Kansas City vs. St. Louis at Baltimore at Tennessee vs. Arizona* vs. Jacksonville at San Francisco eason Totals Opponent at Buffalo* at Minnesota* vs. Indianapolis vs. N.Y. Jets at Green Bay* vs. Chicago* vs. Detroit* at Miami vs. Houston* at Jacksonville* at Tennessee*	S 16/12 P/S P P P P S S S S S S S S S S S S S S S S	No. 0 2 2 6 2 10 4 5 5 5 6 6 1 5 5 5 6 6 1 5 5 5 8 No. N 0 1 1 0 0 3 3 1 1 0 0 1 1 3 3 1 1 1 1 1	39 111 7 Yds. 0 7 788 244 87 7 7 25 664 7 7 9 35 38 8 400 1 1 39 9 0 8 492 7 CS 10 0 6 5 6 4 0 0 6 6 5 6 6 9 9 142	13.0 11.0 15.4 Avg. 0.0 3.5 14.7 12.0 8.7 6.3 12.8 8.7 7.0 14.5 7.0 8.0 8.9 EVIII Avg. 14.5 0.0 8.9 EVIII 4.0 0.0 0.0 0.0 0.0 0.0 0.0 0.0 0.0 0.0	11 69 LG 4 20 16 26 8t 14 11 19 8 29 LG 4 	0 2 TD 0 0 0 0 0 0 0 0 0 0 0 0 0 0 0 0 0 0	0 0 2pt. 0 0 0 0 0 0 0 0 0 0 0 0 0 0 0 0 0 0 0	12	
lan 1 Regular S. 2005 HC Date Sep 11 Sep 18 Oct 2 Oct 2 Oct 3 Oct 30 Nov 6 Nov 13 Nov 20 Nov 27 Oce 18 Oce 11 Oce 18 Oce 11 Oce 18 Oce 24 Oct 22 Oct 30 Nov 5 Nov 12 Nov 12 Oce 24 Oct 30 Nov 5 Nov 12 Oce 24 Oct 30 Nov 5 Nov 12 Nov 12 Nov 12 Oce 24 Oct 30 Nov 12 Nov 13 Oce 14 Oce 24 Oce 24 Oce 24 Oce 24 Oce 24 Oce 3 Oce 10 Oce 14 Oce 3 Oce 10 Oce 14 Oce 24 Oce 3 Oce 10 Oce 14 Oce 3 Oce 16 Oce 17	vs. Cleveland eason Totals Dyponent at Buffalo vs. Pittsburgh at Cincinnati vs. Tennessee at Seattle vs. Indianapolis vs. Cleveland* at Jacksonville at Indianapolis vs. Kansas City vs. St. Louis at Baltimore at Tennessee vs. Arizona* vs. Jacksonville at San Francisco eason Totals WENGLAND Opponent ot Buffalo* at Buffalo* at Buffalo* at Minnesota* vs. Indianapolis vs. N.Y. Jets at Green Bay* vs. Chicago* vs. Detroit* at Miami vs. Houston* at Jacksonville* at Tennessee* eason Totals vs. N.Y. Jets at Green Bay* vs. Chicago* vs. Detroit* at Miami vs. Houston* at Jacksonville* at Tennessee*	S 16/12 P/S P P P S S S S S S S S S S S S S S S S	No. 0 2 6 2 10 4 4 5 5 1 2 2 5 5 6 6 1 5 5 0 0 1 1 0 0 3 3 1 1 0 0 1 3 3 1 1 1 8	39 111 632 FEGURE 1 104 104 104 104 104 104 104 104 104 1	13.0 11.0 15.4 Avg. 0.0 3.5 14.7 12.0 6.3 12.8 8.7 6.3 12.8 6.7 1.0 14.5 7.0 6.7 1.0 8.0 8.0 8.0 8.0 8.0 9.0 9.0 9.0 9.0 9.0 9.0 9.0 9.0 9.0 9	11 69 LG 4 20 16 26 8t 12 9 7 16 14 11 19 8 29 7 16 14 14 11 19 4 4 4 4 4 4 4 4 4 4 4 4 4	0 2 TD 0 0 0 0 0 0 0 0 0 0 0 0 0 0 0 0 0 0	0 0 2pt. 0 0 0 0 0 0 0 0 0 0 0 0 0 0 0 0 0 0 0	0 12 21NG Pts. 0 0 0 0 0 0 0 0 0 0 12 21NG Pts. 0 0 0 0 0 0 0 0 0 0 0 0 0 0 0 0 0 0 0	

§AFC Wild Card Game; †AFC Divisional Playoff Game; #AFC Championship Game



5-10 • 184 • 9TH YR. • SOUTH CAROLINA

BORN: Aug. 11, 1978, in Greenville, S.C.

HIGH SCHOOL: Eastside High School, Greenville, S.C.

Acquired: Unrestricted Free Agent (Miami), 2009 NFL YEAR: 9th • YEAR WITH BRONCOS: 2nd

NFL GAMES PLAYED/STARTED: 103/71 • POSTSEASON: 1/1

ORNERBACK

GOODMAN AT A GLANCE:

- A ninth-year cornerback who enters his second season with the Broncos in 2010 following three years with Miami (2006-08) and four years with Detroit (2002-05).
- Led the Broncos in interceptions (5) and pass breakups (17) while posting a career-high 43 tackles as a 16-game starter with the club in 2009.
- Tied for fourth among NFL cornerbacks in interceptions (10) and tied for fifth in the league at his position in pass breakups (36) since 2008.
- Joins nine other cornerbacks in the NFL to start all 16 games during each of the last two years.
- Totaled at least 10 pass breakups in a season four times for his career.
- Tied for second in the league among cornerbacks in interceptions (5) for the Dolphins in 2008 while also tying for seventh among all NFL players with 19 pass breakups that season.
- Received Miami's nomination for the Ed Block Courage Award in 2007 and was a 14-game starter for the club in 2006.
- Plaved at the University of South Carolina, where he was a two-year starter.
- Joined the Broncos as an unrestricted free agent on March 3, 2009.
- Selected by Detroit in the third round (68th overall) of the 2002 NFL Draft.

CAREER TRANSACTIONS: Signed by Detroit as a a draft choice 7/17/02; Placed on injured reserve (shoulder) by Detroit 9/25/03: Signed by Miami as an unrestricted free agent 3/13/06: Placed on injured reserve (left shoulder) by Miami 12/27/06: Placed on injured reserve (left shoulder) by Miami 12/26/07: Signed by Denver as an unrestricted free agent 3/3/09.



2009: Goodman started all 16 games for the Broncos in his first year with the club, posting a team-high five interceptions (65 yds.) and 17 pass breakups... Added a personal-best 43 tackles (39 solo), his first career sack (7 yds.) and one fumble recovery that he returned 30 yards for a touchdown at K.C. (12/6)... Contributed one special-teams tackle... Tied for ninth among NFL cornerbacks in interceptions... Became the first Bronco since 2007 (lan Gold, vs. Ten., 11/19/07) to register a fumble recovery and interception in the same game with his effort at K.C. (12/6)... Recorded his first interception as a Bronco at Oak. (9/27) and his first career sack at S.D. (10/19)... Added one interception and three pass breakups in games vs. Pit. (11/9) and vs. NYG (11/26).

2008: Goodman started all 16 games for the first time in his career and registered personal bests in both interceptions (5-53 vds.) and pass breakups (19)... Tied for sixth in the NFL (second among cornerbacks) with five interceptions and tied for seventh in the league with 19 pass breakups... Added 39 tackles (33 solo), one forced fumble and one fumble recovery... Made his NFL postseason debut in an AFC Wild Card Playoff Game vs. Bal. (1/4)... Had a career-high two interceptions off Brett Favre passes at NYJ (12/28).

2007: Goodman saw time in 13 games (4 starts) for Miami, totaling 20 tackles (15 solo), two interceptions (23 yds.) and four pass breakups... Received the Dolphins' nomination for the Ed Block Courage Award... Placed on injured reserve on Dec. 26 (left shoulder).

2006: Goodman played 15 games (14 starts) in his first season with Miami and had 36 tackles (23 solo), nine pass breakups, two fumble recoveries and one forced fumble... Added six stops on special teams... Placed on injured reserve on Dec. 27 (left shoulder).

MOST INTS BY CBS, NFL,	2008-09		MOST PBUS BY CBS, NFL, 20	<u>08-09</u>
Player	INTs		Player	PBUs
 Charles Woodson, G.B. 	16	1.	Leon Hall, Cin.	48
Asante Samuel, Phi.	13	2.	Darrelle Revis, NYJ	47
Darrelle Revis, NYJ	11	3.	Dominique Rodgers-Cromartie, Ari.	44
4. Andre' Goodman, Den./Mia.	10	4.	Asante Samuel, Phi.	40
Cortland Finnegan, Ten.	10		Andre' Goodman, Den./Mia.	36
Dominique Rodgers-Cromartie, Ari.	10		Three Players	36

ODMAN'S INTS BY QUARTERBACK

*denotes win (Goodman's teams are 8-8, including postseason, in

games in which he	record	is an interception.)
)B	INTs	Dates
Brett Favre	2	at NYJ, 12/28/08*
Ben Roethlisberger	2	1 at Pit., 1/1/06, 1 vs. Pit., 11/9/09
Natt Schaub	2	1 at Hou., 10/7/07, 1 at Hou., 10/12/08
Narc Bulger	1	at Stl., 11/30/08*
Natt Cassel	1	at K.C., 12/6/09*
im Castille^	1	vs. K.C., 1/3/10
Daunte Culpepper	1	vs. Min., 12/29/02
rent Dilfer	1	at Cle., 10/23/05*
A.J. Feeley	1	at Phi., 11/18/07
Rex Grossman	1	at Chi., 9/12/04*
li Manning	1	vs. NYG, 11/26/09*
Carson Palmer	1	vs. Cin., 12/18/05
laMarcus Russell	1	at Oak., 9/27/09*
yler Thigpen	1	at K.C., 12/21/08*
¹ - Castille is a runr	ing ba	nck

2005: Goodman appeared in 15 games (8 starts) for Detroit and registered 41 tackles (37 solo) along with three interceptions (17 yds.) and 11 pass breakups... Also had a fumble recovery and six stops on special teams... Had three six-tackle outings for the season.

2004: Goodman played 11 games (4 starts) for Detroit, making 24 stops (19 solo), an interception (0 vds.), two pass breakups and a forced fumble... Inactive for four games and did not play in a fifth (thigh injury).

2003: Goodman was limited to three games (all starts) with the Lions due to a shoulder injury and finished the year with 11 tackles (all solo) and two pass breakups... Placed on injured reserve on Sept. 25.

2002: Selected by Detroit in the third round (68th overall) of the 2002 NFL Draft, Goodman played 14 games (6 starts) as a rookie, totaling 42 tackles (34 solo) and one interception (2 vds.) for the Lions... Added 13 pass breakups and one fumble recovery... Intercepted his first career pass off Daunte Culpepper vs. Min. (12/29).

COLLEGE: Goodman started during his final two seasons at the University of South Carolina, where he had 86 tackles, four interceptions and 20 pass breakups for his career... Started at left cornerback as a senior, totaling 43 tackles, three interceptions and eight pass breakups.

PERSONAL: Goodman was an all-state selection at Eastside High School in Greenville, S.C., where he played defensive back and wide receiver... Participated in the North-South All-Star Game... Competed in the 100-meter and 200-meter events as a track athlete... Participated in the NFL Business Management and Entrepreneurial Program during the 2007 offseason at the Harvard School of Business... Majored in entertainment management at South Carolina... Married to Shana, and the couple has two sons (Fabian and André II) and one daughter (Kennedy)... André Goodman was born on Aug. 11, 1978, in Greenville, S.C.

		G	001	DMA	N'S	RE	GULA	R SE	ASO	N F	REC	ORD			
Year	Club	G	S	UT	Α	TT	S-Yds.	I-Yds.	PBU	FF	FR	TD-Int.	TD-FR	S	Pts.
2002	Detroit	14	6	34	8	42	0-0	1-2	13	0	1	0	0	0	0
2003	Detroit	3	3	11	0	11	0-0	0-0	2	0	0	0	0	0	0
2004	Detroit	11	4	19	5	24	0-0	1-0	2	1	0	0	0	0	0
2005	Detroit	15	8	37	4	41	0-0	3-17	11	0	1	0	0	0	0
2006	Miami	15	14	23	13	36	0-0	0-0	9	1	2	0	0	0	0
2007	Miami	13	4	15	5	20	0-0	2-23	4	0	0	0	0	0	0
2008	Miami	16	16	33	6	39	0-0	5-53	19	1	1	0	0	0	0
2009	Denver	16	16	39	4	43	1-7	5-65	17	0	1	0	1	0	6
CARE	ER TOTALS	103	71	211	45	256	1-7	17-160	77	3	6	Ó	- 1	Ó	6
BRON	COS TOTALS	S 16	16	39	4	43	1-7	5-65	17	Ó	- 1	Ó	1	Ó	6

ADDITIONAL STATISTICS: Special teams tackles — 2002 (4), 2004 (5), 2005 (6), 2006 (6), 2008 (1), 2009 (1), TOTAL (23), Returned a fumble 30 yards for a touchdown at K.C. (12/6/09).

		GO	ODI	IAN	y's	POST:	SEAS	ON	RE	COI	RD			
Year Club	G	S	UT	Α	TT	S-Yds.	I-Yds.	PBU	FF	FR	TD-Int.	TD-FR	S	Pts.
2008 Miami	1	1	1	0	1	0-0	0-0	0	0	0	0	0	0	0
CAREER TOTALS	1	1	1	0	1	0-0	0-0	0	0	0	0	0	0	0

(Postseason in parentheses)

Interceptions — 2 at N.Y. Jets, 12/28/08 (none). Interception return yards — 55 at Kansas City, 12/21/08 (none). Sacks 1 at San Diego, 10/19/09 (none). **Sack yards** — 7 at San Diego, 10/19/09 (none).

GOODMAN'S MULTIPLE INTERCEPTION GAMES (I)

*denotes win (Goodman's teams are 1-0 when he records more than one interception in a game.)

Date	Opponent	I-Yds
12/28/08	at N V lets*	2-

DID YOU KNOW?

The Broncos' seven AFC Championship Game appearances during Pat Bowlen's 26 years of ownership (1984-2009) are more than the combined conference title game appearance totals of their three AFC West rivals. Oakland, San Diego and Kansas City have combined to play in six AFC Championship Games since 1984.

2002 DETRO Date Oppone		/S UT	TACKL A	ES TT	S-Yds.	I-Yds	PBU	FF	FR	
Games 1-2			IN	ACTIVE			PBU			
Sep 22 vs. Gre	en Bay F		0	4	0-0	0-0	1	0	0	
Oct 13 at Minn	v Orleans* S	S 4	1 0	5 1	0-0 0-0	0-0 0-0	1 0	0	0	
Oct 20 vs. Chi	cago* S	š i	0	1	0-0	0-0	1	0	0	
Oct 27 at Buffa		2 1	1	2 3	0-0	0-0	0	0	0	
Nov 3 vs. Dall Nov 10 at Gree	as r n Bav - F	3	0 1	4	0-0 0-0	0-0 0-0	0 2	0	0	
Nov 17 vs. N.Y.	. Jetš - F	2 1	1	2	0-0	0-0	1	0	0	
Nov 24 at Chica Nov 28 vs. Nev		1	0	1	0-0	0-0	2	0	0	
Dec 8 at Arizo		9 3	1 0	1 3	0-0 0-0	0-0 0-0	0	0	0	
Dec 15 vs. Tam			3	7	0-0	0-0	1	0	0	
Dec 22 at Atlan Dec 29 vs. Min		S 3	0	3 5	0-0	0-0 1-2	2	0	1 0	
Dec 29 vs. Min Regular Season 1		34 1/6 34	8	42	0-0 0-0	1-2	13	0	1	
2003 DETRO		70 34	TACKL	FC 4L	0-0	1-2	10	•	'	
Date Oppone		/S UT	A	TT	S-Yds.	I-Yds	PBU	FF	FR	
Sep 7 vs. Ariz		3	0	3	0-0	0-0	0	0	0	
Sep 14 at Gree		5 3	0 0	5 3	0-0 0-0	0-0 0-0	1	0	0	
Sep 21 vs. Min Sep 28 at Denv		PLAC	ED ON IN.		ERVE (SHOL	JLDER) 9/		0	U	
Regular Season 1			0	11	0-0	0-0	2	0	0	
2004 DETRO	IT (6-10)		TACKL	ES	_					
Date Oppone	ent P,	S UT	Ą	ΤŢ	S-Yds.	I-Yds	PBŲ	FF	FR	
Sep 12 - af Chica Games 2-5	ago* F	5	1 IN	6 ACTIVE	0-0	1-0	1	0	0	
Oct 24 at N.Y.	Giants*		DI	D NOT PLA						
Games 7-8	F		0	0	0-0	0-0	0	0	0	
Nov 14 - at Jack Games 10-11	sonville F		0 0	1 0	0-0 0-0	0-0 0-0	0	0	0	
Dec 5 vs. Ariz			0	3	0-0	0-0	0	0	0	
Dec 12 at Gree	n Bay S	3 2	4	6	0-0	0-0	0	0	0	
Dec 19 vs. Min Dec 26 vs. Chio	nesota S	3 3	0 0	3 4	0-0 0-0	0-0 0-0	0 1	0 1	0	
Jan 2 at Tenn	essee S	5 1	ő	1	0-0	0-0	Ó	Ó	0	
Regular Season 1	Totals 11	/4 19	5	24	0-0	1-0	2	1	0	
2005 DETRO	IT (5-II)		TACKL	ES						
2005 DETRO Date Oppone	ent P	/S UT	TACKL A	ES TT	S-Yds.	I-Yds	PBU	FF	FR	
2005 DETRO Date Oppone Sep 11 vs. Gre	ent P, en Bay* F	/ S UT	TACKL	ES						
Date Oppone Sep 11 vs. Gre Sep 18 at Chica Oct 2 at Tamp	ent P, en Bay* F	/ S UT	TACKL A 1 1 0	TT 6 1 6	S-Yds. 0-0 0-0 0-0	I-Yds 0-0 0-0 0-0	PBU 0 0 0 0	FF 0 0 0	FR 0 0 0	
Date Oppone Sep 11 vs. Gre Sep 18 at Chics Oct 2 at Tamp Oct 9 vs. Balt	ent P, en Bay* F	/ S UT	A 1 1 0 0	TT 6 1 6	S-Yds. 0-0 0-0 0-0 0-0	I-Yds 0-0 0-0 0-0 0-0	PBU 0 0 0 1	FF 0 0 0	FR 0 0 0 0 0 0	
Date Oppone Sep 11 vs. Gre Sep 18 at Chic Oct 2 at Tamp Oct 9 vs. Balt Oct 16 vs. Car	ent P, en Bay* F	/ S UT	A 1 1 0 0 0	TT 6 1 6	S-Yds. 0-0 0-0 0-0 0-0 0-0	I-Yds 0-0 0-0 0-0	PBU 0 0 0 0	FF 0 0 0 0	FR 0 0 0 0 0 0 0 0	
Date Oppone Sep 11 vs. Gre Sep 18 at Chics Oct 2 at Tamp Oct 9 vs. Balt Oct 16 vs. Car Oct 23 at Cleve Oct 30 vs. Chic	PT (5-11) ent P, en Bay* an Bay imore* olina eland* cago	/ S UT	1 1 0 0 0 0	TT 6 1 6 2 5 3 6	S-Yds. 0-0 0-0 0-0 0-0 0-0 0-0 0-0	I-Yds 0-0 0-0 0-0 0-0 0-0 14 0-0	PBU 0 0 0 1 2 1	FF 0 0 0 0 0 0 0 0	FR 0 0 0 0 0 0 0 0 0 0 0 0 0 0 0 0 0 0 0	
2005 DETRO	ent P, en Bay* ago F ago	/ S UT	1 1 0 0 0 0 0 0 0 0 0 0 0 0 0 0 0 0 0 0	TT 6 1 6 2 5 3 6 2	S-Yds. 0-0 0-0 0-0 0-0 0-0 0-0	I-Yds 0-0 0-0 0-0 0-0 0-0 14	PBU 0 0 0 1 1 2 1	FF 0 0 0 0 0 0 0	FR 0 0 0 0 0 0 0 0 0 0 0 0 0 0 0 0 0 0 0	
Date Oppose Sep 11 vs. Gre Sep 18 oct 2 at Tamp Oct 16 vs. Car Oct 23 at Cleve Oct 30 vs. Child Nov 6 at Minr Nov 13 vs. Ariz	PT (5-11) Int	/S UT 5 0 0 0 0 0 0 0 0 0 0 0 0 0 0 0 0 0 0	1 1 0 0 0 0 0 0 0 0 0 0 0 0 0 0 0 0 0 0	TT 6 1 6 2 5 3 6	S-Yds. 0-0 0-0 0-0 0-0 0-0 0-0 0-0	I-Yds 0-0 0-0 0-0 0-0 0-0 14 0-0	PBU 0 0 0 1 2 1 0 0	FF 0 0 0 0 0 0 0 0	FR 0 0 0 0 0 0 0 0 0 0 0 0 0 0 0 0 0 0 0	
2005 DETRO Date	ITT (5-11) Int	VS UT 5 5 0 6 6 6 2 5 5 6 6 6 2 6 6 1 1	A 1 1 0 0 0 0 0 0 0 0 0 0	TT 6 1 6 2 2 5 3 6 2 2 ACTIVE 1 1	S-Yds. 0-0 0-0 0-0 0-0 0-0 0-0 0-0 0-	I-Yds 0-0 0-0 0-0 0-0 0-0 14 0-0 0-0	PBU 0 0 0 1 2 1 0 0	FF 0 0 0 0 0 0 0 0 0 0	FR 0 0 0 0 0 0 0 0 0 0 0 0 0 0 0 0 0 0 0	
Date Date Sep 11 Sep 13 Oct 2 Oct 2 Oct 30 Oct 23 Oct 23 Oct 23 Oct 23 Oct 30 O	PIT (S-11) PINT PINT PINT PINT PINT PINT PINT PINT	VS UT 5 0 6 6 6 6 2 5 5 6 6 6 2 6 6 6 2 6 6 6 6 6	A 1 1 0 0 0 0 0 0 0 0 0 0 1 1 1 0 0 1 1 1 0 0 0 0 1 0 0 1 0 0 1 0 1 0 0 1	TT 6 1 6 2 5 3 6 2 2 ACTIVE 1 1 1	S-Yds. 0-0 0-0 0-0 0-0 0-0 0-0 0-0 0-	I-Yds 0-0 0-0 0-0 0-0 0-0 14 0-0 0-0	PBU 0 0 0 1 2 1 0 0 0 0 0 0 0 0 0 0 0 0 0 0	FF 0 0 0 0 0 0 0 0 0 0 0 0 0 0 0 0 0 0	FR 0 0 0 0 0 0 0 0 0 0 0 0 1	
2005 DETRO Date Oppone Sep 11 vs. Gre Sep 18 d Chic Oct 2 at Tamp Oct 9 vs. Car Oct 23 at Clev Oct 30 vs. Chi Nov 6 at Minr Nov 13 vs. Ariz Games 10-11 Dec 4 vs. Min Dec 11 at Gree Dec 24 vs. Cin Dec 24 vs. Cin Dec 24 vs. Cin	port (S-11) part P, en Bay* ago F goa Bay imore* olina Seland* ago essota Se ona* nesota F n Bay cinnati F orleans*	VS UT 5 0 6 6 6 6 2 5 5 6 6 6 2 6 6 6 2 6 6 6 6 6	A 1 1 0 0 0 0 0 0 0 0 0 0	TT 6 1 6 2 5 3 6 2 ACTIVE 1 1 1 4 2 2	S-Yds. 0-0 0-0 0-0 0-0 0-0 0-0 0-0 0-	I-Yds 0-0 0-0 0-0 0-0 0-0 14 0-0 0-0	PBU 0 0 0 1 1 2 1 0 0 0 0 2 0 2 2 2 2	FF 0 0 0 0 0 0 0 0 0 0	FR 0 0 0 0 0 0 0 0 0 0 0 0 0 0 0 0 0 0 0	
Date Oppone Sep 11 vs. Gre Sep 18 vs. Gre Sep 18 dt Chica Oct 29 vs. Balt Oct 23 at Cleve Oct 30 vs. Chic Nov 13 vs. Ariz Games 10-11 Dec 14 vs. Min Dec 11 at Gree Dec 18 vs. Cin Dec 24 at New Jan 1	ent P, ent P, en Bay* ago F oa Bay imore* olina Seland* sago Sesona* essota Sesona* n Bay F orleans* F ourgh	/S UT 5 5 0 0 6 6 6 6 2 5 5 3 6 6 6 6 2 2 0 0 0 0 0 0 0 0 0 0 0 0 0 0	A 1 1 1 0 0 0 0 0 0 0 0 0 0 0 0 0 0 0 0	TT 6 1 6 2 5 3 6 2 2 ACTIVE 1 1 4 4 2 0	S-Yds. 0-0 0-0 0-0 0-0 0-0 0-0 0-0 0-0 0-0 0-	I-Yds 0-0 0-0 0-0 0-0 0-0 0-0 14 0-0 0-0 0-0 0-0 1-21 0-0	PBU 0 0 0 1 1 2 1 0 0 0 0 2 0 2 2 1 1	FF 0 0 0 0 0 0 0 0 0 0 0 0 0 0 0 0 0 0	FR 0 0 0 0 0 0 0 0 0 0 0 0 0 0 0 0 0 0 0	
Date Oppone Sep 18 Sep 11 Sep 18 Sep 18 Oct 2 Oct 2 Oct 20 Oct 23 Oct 23 Oct 23 Oct 23 Oct 23 Oct 23 Oct 24 Oct 30	PIT (S-II) PINT PINT PINT PINT PINT PINT PINT PIN	/S UT 5 5 0 0 6 6 6 6 2 5 5 3 6 6 6 6 2 2 0 0 0 0 0 0 0 0 0 0 0 0 0 0	A 1 1 1 0 0 0 0 0 0 0 0 0 0 0 0 0 0 0 0	TT 6 1 6 2 5 3 6 2 2 ACTIVE 1 1 1 4 4 2 0 0 41	S-Yds. 0-0 0-0 0-0 0-0 0-0 0-0 0-0 0-	I-Yds 0-0 0-0 0-0 0-0 0-0 14 0-0 0-0 0-0 0-0 1-21 0-0	PBU 0 0 0 1 1 2 1 0 0 0 0 2 0 2 2 2 2	FF 0 0 0 0 0 0 0 0 0 0 0 0 0 0 0 0 0 0	FR 0 0 0 0 0 0 0 0 0 0 0 0 0 0 0 0 0 0 0	
Date Oppone Sep 18 Sep 18 Sep 18 Sep 18 Oct 2 at Tamp Oct 9 vs. Car Oct 30 Oct 30 Nov 13 Nov 13 Dec 14 Dec 14 Dec 14 Dec 18 Dec 18 Dec 24 Dec 18 Regular Season 1	PIT (S-11) Int	/S UT 5 5 0 0 0 6 6 6 5 5 6 6 5 5 6 6 6 5 5 6 6 6 6	1 1 1 0 0 0 0 0 0 0 0 0 0 0 0 0 0 0 0 0	TT 6 1 6 2 5 3 6 2 2 ACTIVE 1 1 1 4 2 0 0 41	S-Yds. 0-0 0-0 0-0 0-0 0-0 0-0 0-0 0-0 0-0 0-	I-Yds 0-0 0-0 0-0 0-0 0-0 14 0-0 0-0 0-0 0-0 1-21 0-0 1-21 0-0 1-21	PBU 0 0 0 1 1 2 1 1 0 0 0 0 2 2 1 1 11	FF 0 0 0 0 0 0 0 0 0 0 0 0 0 0 0 0 0 0	FR 0 0 0 0 0 0 0 0 0 0 0 0 0 1 1 0 0 0 0	
2005 DETRO Date Oppone	TT (S-II) Present	\(\sigma\)	A 1 1 1 0 0 0 0 0 0 0 0 0 0 0 0 0 0 0 0	TT 6 1 6 2 5 3 6 2 2 6 2 1 1 1 4 4 2 0 0 41 ES	S-Yds. 0-0 0-0 0-0 0-0 0-0 0-0 0-0 0-0 0-0 0-	I-Yds 0-0 0-0 0-0 0-0 0-0 0-0 14 0-0 0-0 0-0 0-0 1-21 0-0	PBU 0 0 0 1 1 2 1 0 0 0 0 2 0 2 2 1 1	FF 0 0 0 0 0 0 0 0 0 0 0 0 0 0 0 0 0 0	FR 0 0 0 0 0 0 0 0 0 0 0 0 0 0 0 0 0 0 0	
Dec 14 Sep 17 Sep 18	PTT (S-II) ent P, ent P, en Bay* gago F gag	\(\sigma\)	A 1 1 0 0 0 0 0 0 0 0 0 0 0 0 0 0 0 0 0	TT 6 1 6 2 2 5 3 6 2 2 ACTIVE 1 1 1 4 4 2 0 0 41 ES	S-Yds. 0-0 0-0 0-0 0-0 0-0 0-0 0-0 0-0 0-0 0-	I-Yds 0-0 0-0 0-0 0-0 14 0-0 0-0 0-0 1-21 0-0 1-21 0-0 1-7 1-Yds 0-0 0-0	PBU 0 0 0 1 2 1 1 0 0 0 0 2 2 2 1 1 11 PBU 0 1	FF 0 0 0 0 0 0 0 0 0 0 0 0 0 0 0 0 0 0	FR 0 0 0 0 0 0 0 0 0 0 0 1 1 FR 0 0 0	
Description Color	PTT (S-II) ent P, ent P, en Bay* gago F gag	\(\sigma\)	1 1 0 0 0 0 0 0 0 0 0 0 0 0 0 0 0 0 0 0	TT 6 1 6 2 2 5 3 6 6 2 2 ACTIVE 1 1 1 1 4 2 2 0 41 ES	S-Yds. 0-0 0-0 0-0 0-0 0-0 0-0 0-0 0-0 0-0 0-	I-Yds 0-0 0-0 0-0 0-0 14 0-0 0-0 0-0 0-0 1-21 0-0 1-0 3-17 I-Yds 0-0 0-0	PBU 0 0 0 1 1 2 1 1 0 0 0 0 2 2 1 1 1 1 1 PBU 0 1 1 1	FF 0 0 0 0 0 0 0 0 0 0 0 0 0 0 0 0 0 0	FR 0 0 0 0 0 0 0 0 0 0 0 0 0 0 0 0 0 0 0	
Date Oppond	PTT (S-II) ent P, ent P, en Bay* gago F gag	\(\sigma\)	A 1 1 0 0 0 0 0 0 0 0 0 0 0 0 0 0 0 0 0	TT 6 1 6 2 2 5 3 6 2 2 ACTIVE 1 1 1 4 4 2 0 0 41 ES	S-Yds. 0-0 0-0 0-0 0-0 0-0 0-0 0-0 0-0 0-0 0-	I-Yds 0-0 0-0 0-0 0-0 14 0-0 0-0 0-0 1-21 0-0 1-21 0-0 1-7 1-Yds 0-0 0-0	PBU 0 0 0 1 2 1 1 0 0 0 0 2 2 2 1 1 11 PBU 0 1	FF 0 0 0 0 0 0 0 0 0 0 0 0 0 0 0 0 0 0	FR 0 0 0 0 0 0 0 0 0 0 0 1 1 FR 0 0 0	
Date	PTT (S-II) ent P, ent P, en Bay* gago F gag	\(\sigma\)	1 1 0 0 0 0 0 0 0 0 0 0 0 0 0 0 0 0 0 0	TT 6 1 6 2 2 5 3 6 2 2 ACTIVE 1 1 1 4 4 2 0 41 ES TT 4 3 2 1 1 1 1 1	S-Yds. 0-0 0-0 0-0 0-0 0-0 0-0 0-0 0-0 0-0 0-	I-Yds 0-0 0-0 0-0 0-0 14 0-0 0-0 0-0 0-0 1-21 0-0 1-0 3-17 I-Yds 0-0 0-0 0-0 0-0 0-0 0-0	PBU 0 0 0 1 1 2 1 1 0 0 0 1 1 1 1 PBU 0 0 0 0 0 0 0 0 0 0 0 0 0 0 0 0 0 0 0	FF 0 0 0 0 0 0 0 0 0 0 0 0 0 0 0 0 0 0	FR 0 0 0 0 0 0 0 0 0 0 0 0 0 0 0 0 0 0 0	
Date Oppone	PTT (S-II) ent P, ent P, en Bay* gago F gag	\(\sigma\)	1 1 0 0 0 0 0 0 0 0 0 0 0 0 0 0 0 0 0 0	TT 6 1 6 2 2 5 3 6 2 2 ACTIVE 1 1 1 4 4 2 0 41 ES TT 4 3 2 1 1 1 1 1	S-Yds. 0-0 0-0 0-0 0-0 0-0 0-0 0-0 0-0 0-0 0-	I-Yds 0-0 0-0 0-0 0-0 0-0 14 0-0 0-0 0-0 1-21 0-0 1-21 0-0 1-0 1-0 1-0 0-0 0-0 0-0 0-0 0-0 0-	PBU 0 0 0 1 1 2 2 1 1 0 0 0 2 2 2 2 1 1 1 1	FF 00 00 00 00 00 00 00 00 00 00 00 00 0	FR 0 0 0 0 0 0 0 0 0 0 0 1 1 0 0 0 0 1 1 0	
Dec Proceedings Process Proc	PTT (S-II) ent P, ent P, en Bay* gago F gag	\(\s\) \(\sigma\) \(\s	1 1 0 0 0 0 0 0 0 0 0 0 0 0 0 0 0 0 0 0	TT 6 1 6 2 2 5 3 6 2 2 ACTIVE 1 1 1 4 4 2 0 41 ES TT 4 3 2 1 1 1 1 1	S-Yds. 0-0 0-0 0-0 0-0 0-0 0-0 0-0 0-0 0-0 0-	I-Yds 0-0 0-0 0-0 0-0 14 0-0 0-0 0-0 1-21 0-0 1-21 0-0 1-0 1-0 0-0 0-0 0-0 0-0 0-0 0-0 0-	PBU 0 0 1 1 2 1 0 0 0 2 2 2 1 1 1 1 PBU 0 1 1 1 0 0 0 0 1 1 1 1 1	FF 0 0 0 0 0 0 0 0 0 0 0 0 0 0 0 0 0 0	FR 0 0 0 0 0 0 0 0 0 0 1 1 FR 0 0 0 0 0 0 0 0 0 0 0 0 0 0 0 0 0 0	
Date Oppone	PTT (S-II) ent P, ent P, en Bay* gago F gag	\(\s\) \(\sigma\) \(\s	1 1 0 0 0 0 0 0 0 0 0 0 0 0 0 0 0 0 0 0	TT 6 1 6 2 2 5 3 6 2 2 ACTIVE 1 1 1 4 4 2 0 41 ES TT 4 3 2 1 1 1 1 1	S-Yds. 0-0 0-0 0-0 0-0 0-0 0-0 0-0 0-0 0-0 0-	I-Yds 0-0 0-0 0-0 0-0 14 0-0 0-0 0-0 1-21 0-0 1-21 0-0 1-21 0-0 0-0 0-0 0-0 0-0 0-0 0-0 0-0 0-0 0-	PBU 0 0 0 1 1 2 2 1 0 0 0 2 2 2 1 1 11 PBU 0 0 0 1 1 1 2 2 0 0 0 0 0 0 0 0 0 0 0 0	FF 0 0 0 0 0 0 0 0 0 0 0 0 0 0 0 0 0 0	FR 0 0 0 0 0 0 0 0 0 0 0 0 0 0 0 0 0 0 0	
Date Oppone	PTT (S-II) ent P, ent P, en Bay* gago F gag	\(\s\) \(\sigma\) \(\s	1 1 0 0 0 0 0 0 0 0 0 0 0 0 0 0 0 0 0 0	TT 6 1 6 2 2 5 3 6 2 2 ACTIVE 1 1 1 4 4 2 0 41 ES TT 4 3 2 1 1 1 1 1	\$-Yds. 0-0 0-0 0-0 0-0 0-0 0-0 0-0 0-0 0-0 0-	I-Yds 0-0 0-0 0-0 0-0 14 0-0 0-0 0-0 1-21 0-0 1-0 3-17 I-Yds 0-0 0-0 0-0 0-0 0-0 0-0 0-0 0-0 0-0 0-	PBU 0 0 1 1 2 1 0 0 0 1 1 1 0 0 0 1 1 1 2 0 0 1 1 1 2 0 1 1 1 1	FF 0 0 0 0 0 0 0 0 0 0 0 0 0 0 0 0 0 0	FR 0 0 0 0 0 0 0 0 0 0 0 0 0 0 0 0 0 0 0	
Date Oppond	PTT (S-II) ent P, ent P, en Bay* gago F gag	\(\s\) \(\sigma\) \(\s	1 1 0 0 0 0 0 0 0 0 0 0 0 0 0 0 0 0 0 0	TT 6 1 6 2 5 3 6 2 E E E E E E E E E E E E E E E E E E	S-Yds. 0-0 0-0 0-0 0-0 0-0 0-0 0-0 0-0 0-0 0-	I-Yds 0-0 0-0 0-0 0-0 14 0-0 0-0 0-0 1-21 0-0 1-21 0-0 1-21 0-0 0-0 0-0 0-0 0-0 0-0 0-0 0-0 0-0 0-	PBU 0 0 0 1 1 2 2 1 0 0 0 2 2 2 1 1 11 PBU 0 0 0 1 1 1 2 2 0 0 0 0 0 0 0 0 0 0 0 0	FF 0 0 0 0 0 0 0 0 0 0 0 0 0 0 0 0 0 0	FR 0 0 0 0 0 0 0 0 0 0 0 0 0 0 0 0 0 0 0	
Date Oppond	Process Pro	\(\s\) \(\sigma\) \(\s	A 1 1 0 0 0 0 0 0 0 0 0 0 0 0 0 0 0 0 0	TT 6 1 6 2 2 5 3 6 2 2 4 1 1 1 1 1 1 1 1 1 1 1 1 1 1 1 1 1	S-Yds. 0-0 0-0 0-0 0-0 0-0 0-0 0-0 0-0 0-0 0-	I-Yds 0-0 0-0 0-0 0-0 0-0 1-24 0-0 0-0 1-21 0-0 1-0 1-7ds 0-0 0-0 0-0 0-0 0-0 0-0 0-0 0-0 0-0 0-	PBU 0 0 0 1 1 2 1 0 0 0 0 2 2 2 1 1 1 1 PBU 0 1 1 1 2 0 0 1 1 1 2 0 0 1 1 0 0 0 1 1 1 0 0 0 0	FF 0 0 0 0 0 0 0 0 0 0 0 0 0 0 0 0 0 0	FR 0 0 0 0 0 0 0 0 0 0 1 1 0 0 0 0 0 1 0	

					γ -						
2007 ►	11AMI (I-15)			ACKLE	S						
Date	Opponent	P/S	UT	Α	TT	S-Yds.	I-Yds	PBU	FF	FR	
Games 1		0			CTIVE		0.0				
Sep 23	at N.Y. Jets	S P	2	0	2	0-0	0-0	0	0	0	
Sep 30	vs. Oakland	P P	0	0	0	0-0 0-0	0-0 1-18	0 1	0	0	
Oct 7 Oct 14	at Houston at Cleveland	P	1	0	1	0-0	0-0	Ó	0	0	
Oct 21	vs. New England	S	Ó	1	i	0-0	0-0	1	0	0	
Oct 28	vs. N.Y. Giants	P	1	Ó	i	0-0	0-0	i	0	0	
Nov 11	vs. Buffalo	P	ò	Õ	ò	0-0	0-0	ò	ő	Õ	
Nov 18	at Philadelphia	P	Ĭ	Ö	Ĭ	0-0	1-5	Ĭ.	Ö	Õ	
Nov 26	at Pittsburgh	P	3	1	4	0-0	0-0	0	0	0	
Dec 2	vs. N.Y. Jets	S	3	1	4	0-0	0-0	0	0	0	
Dec 9	at Buffalo	Р	0	2	2	0-0	0-0	0	0	0	
Dec 16	vs. Baltimore*	Р	2	0	2	0-0	0-0	0	0	0	
Dec 23	at New England	S	2	0	2	0-0	0-0	0	0	0	
Dec 30	vs. Cincinnati					(LEFT SHO					
	Season Totals	13/4	15	5	20	0-0	2-23	4	0	0	
	11AMI (11-5)			ACKLE							
Date	Opponent	P/S	UŢ	A	ΤŢ	S-Yds.	I-Yds	PBU	FF	FR	
Sep 7	vs. N.Y. Jets	S	1	0	1	0-0 0-0	0-0 0-0	0	0	0	
Sep 14	at Arizona at New England*	S S	3	0 3	1 6	0-0 0-0	0-0	1 0	0	0	
Sep 21 Oct 5	vs. San Diego*	9	3	0	3	0-0	0-0	1	0	0	
Oct 12	at Houston	555555555		1	3	0-0	1-0	i	0	0	
Oct 19	vs. Baltimore	Š	2 4	ò	4	0-0	0-0	ò	ŏ	ŏ	
Oct 26	vs. Buffalo*	Š	2	Ō	2	0-0	0-0	2	Ō	Ō	
Nov 2	at Denver*	S	4	0	4	0-0	0-0	2	0	0	
Nov 9	vs. Seattle*	S	0	1	1	0-0	0-0	1	0	0	
Nov 16	vs. Oakland*	S	2	0	2	0-0	0-0	0	0	0	
Nov 23	vs. New England	S	1	0	1	0-0	0-0	2	0	1	
Nov 30	at St. Louis* at Buffalo*	S	1 2	0 1	1 3	0-0 0-0	15 0-0	2	0	0	
Dec 7 Dec 14	vs. San Francisco*	S	1	0	ა 1	0-0	0-0	0	0	0	
Dec 14 Dec 21	at Kansas City*	S	2	0	2	0-0	1-55	5	0	0	
Dec 28	at N.Y. Jets*	Š	4	Ö	4	0-0	2-3	2	1	ő	
Regular	Season Totals	16/16	33	6	39	0-0	5-53	19	1	1	
Jan 4	vs. Baltimore§	S	1	0	1	0-0	0-0	0	0	0	
Postseas	son Totals Id Card Game	1/1	1	0	1	0-0	0-0	0	0	0	
2009 D Date	ENVER (8-8) Opponent	P/S	UT	ACKLE A	TT	S-Yds.	I-Yds.	PBU	FF	FR	
Sep 13	at Cincinnati*	P/3 S	3	A	4	3-108. 0-0	0-0	РВО 1	0	гн 0	
Sep 20	vs. Cleveland*	S	0	Ó	0	0-0	0-0	Ó	0	0	
Sep 27	at Oakland*	555555555	Ŏ	Ö	ŏ	0-0	1-30	ĭ	ő	ŏ	
Oct 4	vs. Dallas*	Š	ĭ	Ŏ	ĭ	0-0	0-0	Ó	Ŏ	Ŏ	
Oct 11	vs. New England*	S	2	0	2	0-0	0-0	0	0	0	
Oct 19	at San Diego*	S	5	0	5	1-7	0-0	0	0	0	
Nov 1	at Baltimore	S	1	0	1	0-0	0-0	1	0	0	
Nov 9	vs. Pittsburgh	S	4	1	5	0-0	1-21	3	0	0	
Nov 15	at Washington	8	2	1	3	0-0	0-0	0	0	0	
Nov 22 Nov 26	vs. San Diego vs. N.Y. Giants*	S	2 4	1 0	3 4	0-0 0-0	0-0 1-6	0 3	0	0	
Dec 6	at Kansas City*	\$ \$ \$	3	0	3	0-0	1-8	3 1	0	1	
Dec 13	at Indianapolis	S	1	0	1	0-0	0-0	4	0	Ó	
Dec 20	vs. Oakland	Š	4	Ö	4	0-0	0-0	Ö	ő	ő	
Dec 27	at Philadelphia	Š	2	Ö	2	0-0	0-0	ĭ	Ŏ	Ŏ	
Jan 3	vs. Kansas City	S	5	0	5	0-0	1-0	2	0	0	
Regular	Season Totals	16/16	39	4	43	1-7	5-65	17	0	1	

BRONCOS CLIMB ABOVE .500 IN REGULAR-SEASON PLAY

The Broncos' all-time record in the regular season has been at or above the .500 mark since the club earned a 21-17 win at Minnesota on Nov. 24, 1996. That victory took Denver's record to 267-267-10, and the Broncos enter the 2010 season 42 games above .500 (394-352-10 / .528) as a franchise.

Before 1996, Denver's all-time regular-season record had not been .500 or better since the franchise's first year in 1960. The Broncos were 4-4 after playing their first eight games that season, but a 34-7 loss at the Dallas Texans on Nov. 13, 1960, sent the club below .500 for the first time.

Denver's all-time regular-season record did not reach the .500 mark until a little more than 36 years later with that win against the Vikings in 1996.

PLACED ON INJURED RESERVE (LEFT SHOULDER) 12/27/06

Dec 31 at Indianapolis

Regular Season Totals



6-3 • 257 • 9TH YR. • COLORADO

BORN: Nov. 16, 1978, in Torrance, Calif.

HIGH SCHOOL: Thomas Jefferson High School, Denver

Acquired: Unrestricted Free Agent (New England), 2007

NFL YEAR: 9th • YEAR WITH BRONCOS: 4th

NFL GAMES PLAYED/STARTED: 110/94 • POSTSEASON: 11/6

FIGHT END



GRAHAM AT A GLANCE:

- A ninth-year tight end who enters his fourth year with the Broncos in 2010 after spending his first five seasons in New England, where he helped the Patriots to victories in Super Bowl XXXVIII (2003 season) and Super Bowl XXXIX (2004 season) and was named to the club's 2000s All-Decade Team.
- Participated in 78 wins for his NFL career that rank third among league tight ends since his rookie vear in 2002.
- Joins Alge Crumpler, Tony Gonzalez and Todd Heap as one of four tight ends in the NFL to catch at least one touchdown pass every year since 2002.
- Owns 11 games of playoff experience (6 starts), including three AFC Championship Games and two Super Bowls.
- Started 45-of-47 games played as a captain for the Broncos from 2007-09, totaling 84 catches for 924 yards (11.0 avg.) with seven touchdowns while blocking for an offense that ranked fourth in the NFL (1st in AFC) in yards per rush (4.5) during that period.
- Established himself as one of the NFL's best blocking tight ends as part of a New England offense that ranked fifth in the league in rushing touchdowns (51) from 2004-06.
- Helped the Patriots capture the AFC East title for the fourth consecutive season in 2006 with 21 receptions for 235 yards (11.2 avg.) and two touchdowns as an 11-game starter.
- Set a career high with seven touchdown receptions for New England in 2004 that tied for the second most among NFL tight ends that season.
- · Received consensus first-team All-America honors and was named the John Mackey Award winner (nation's best tight end) as a senior at the University of Colorado.
- Became the second member of his family to play for the Broncos, joining his father. Tom, who played linebacker for Denver from 1972-74.
- Joined the Broncos as an unrestricted free agent on March 9, 2007.
- Selected by New England in the first round (21st overall) of the 2002 NFL Draft.

CAREER TRANSACTIONS: Signed by New England as a draft choice 7/23/02; Placed on injured reserve by New England 12/24/02; Signed by Denver as an unrestricted free agent 3/9/07.



2009: Graham, who served as a team captain, played all 16 games (14 starts) for the Broncos for the second consecutive year, totaling 28 receptions for 289 yards (10.3 avg.) with one touchdown... Added one special-teams stop at Oak. (9/27)... Hauled in a touchdown at K.C. (12/6)... Recorded his 200th career reception at Phi. (12/27)... Posted at least one catch in 14 games, including five contests with at least three catches... Registered a season-high four receptions in the season finale vs. K.C. (1/3).

2008: Graham, who served as a team captain, started all 16 games for the first time in his career and caught 32 passes for 389 yards (12.2 avg.) with four touchdowns for the Broncos... Ranked fifth among AFC tight ends with four receiving touchdowns that were his highest season total in four years... Blocked for a Denver offense that ranked third in the league in yards per rush (4.8) despite placing seven running backs on injured reserve.

	GRAHA	AM CONTRIBUTE	s To	Win	ıs	
MOS	ST WINS BY TIGHT EN	DS, NFL, 2002-09 (REGL	JLAR SE	ASON A	ND PO	STSEASON)
	Player	Team	W	L	T	Pct.
1.	Dallas Clark	Indianapolis	87	24	0	.784
2.	Brandon Manumaleuna	San Diego/St. Louis	83	53	0	.610
3.	Daniel Graham	Denver/New England	78	43	0	.645
4.	Antonio Gates	San Diego	73	44	0	.624
5.	Jeremy Shockey	New Orleans/N.Y. Giants	67	47	0	.588
	Jason Witten	Dallas	67	49	0	.578





GRAHAM AMONG ELITE TIGHT ENDS

NFL TIGHT ENDS TO CATCH AT LEAST ONE TOUCHDOWN PASS IN EVERY YEAR FROM 2002-09

Player	Team	Seasons
Daniel Graham	Denver/New England	8
Alge Crumpler	Tennessee/Atlanta	8
Tony Gonzalez	Atlanta/Kansas City	8
Todd Heap	Baltimore	8

2007: Graham started all 15 games played during his first season with the Broncos, totaling 24 receptions for 246 yards (10.3 avg.) with two touchdowns... Blocked for a Denver offense that ranked fifth in the NFL in yards per rush (4.6) and ninth in rushing yards (122.3 ypg.)... Inactive (ankle) for the season finale vs. Min. (12/30).

2006: Graham served as an offensive captain for New England and played 12 games (11 starts), recording 21 catches for 235 yards (11.2 avg.) with two touchdowns... Added four catches for 64 yards (16.0 avg.) with one touchdown in three postseason games (2 starts).

2005: Graham played 11 games (9 starts) for New England and had 16 receptions for 235 yards (14.7 avg.) with three touchdowns... Saw time in both postseason games (1 start), posting one catch for 18 yards... Had a careerbest 119 receiving yards on five catches (23.8 avg.) with a 45-vard touchdown at Atl. (10/9).

2004: Graham tied for the Patriots' lead with a career-high seven touchdown catches while placing fourth on the club with 30 receptions for 364 yards (12.1 avg.) in 14 games (14 starts)... Tied for second among NFL tight ends in touchdown receptions... Played in all three postseason games (2 starts), finishing the playoffs with three catches for 16 yards for the Super Bowl XXXIX-champion Patriots... Caught at least one pass in the Patriots' first six games, compiling 18 catches for 180 yards with five touchdowns during that stretch.

2003: Graham played 14 games (9 starts) and had a career-high 38 catches for a personal-best 409 yards (10.8 avg.) while tying for second on the Patriots with four touchdowns... Also played in the team's three postseason games, including a start in Super Bowl XXXVIII vs. Car. (2/1), and finished the playoffs with five catches for 45 vards.

2002: Selected by New England in the first round (21st overall) of the 2002 NFL Draft. Graham played 12 games (6 starts) as a rookie, totaling 15 receptions for 150 yards (10.0 avg.) with one touchdown... Earned Pepsi Rookie of the Week accolades for his performance at Buf. (11/3) when he made three catches for 68 yards... Placed on injured reserve on Dec. 24.

COLLEGE: Graham received the John Mackey Award (nation's top tight end) and became the University of Colorado's 25th consensus first-team All-America selection as a senior in 2001 after leading all tight ends in the nation with 753 receiving yards and six touchdowns... Ranked second among tight ends in the nation with 51 receptions as a senior while also receiving first-team All-Big 12 Conference honors that year... Finished his career at Colorado with 106 receptions for 1,543 yards (14.6 avg.) with 11 touchdowns.

PERSONAL: Graham was a PrepStar All-American and was chosen as a SuperPrep All-Midlands team member at Thomas Jefferson High School in Denver... Earned the Randy Brewer Award, given annually by the school to its most inspirational player in honor of the school's late coach, as a senior... Made 33 catches for 741 yards (22.5 avg.) with six touchdowns as a senior while collecting 29 tackles (15 solo) with 12 sacks in seven starts at outside linebacker... Graham's father. Tom. played collegiately at Oregon (where he finished his career as the school's all-time leading tackler) and professionally for the Broncos (1972-74) as a linebacker... Father saw time in 33 games (23 starts) during three seasons with the Broncos... Daniel's twin brother, Josh, played football at North Carolina and his older brother. Phillip, played defensive back at Colorado State in the late 1980s... Lettered three times in basketball in high school, averaging 17 points and 10 rebounds in six games as a senior... Owned a 3.2 grade point average in high school and received the Junior Class Academic Award (highest GPA of all juniors)... Named to the Patriots' All-Decade Team for the 2000s... Majored in ethnic studies at Colorado... Daniel Graham was born on Nov. 16, 1978, in Torrance, Calif.

	G	RAH	HAM	'S RE	EGUL	AR S	SEA!	SON RI	ECO	RD			
				RECE	IVING			SCI	ORING				
Year Club	G	S	No.	Yds.	Avg.	LG	TD	TD	TDr	TDp	TDrt	2pt.	Pts.
2002 New England	12	6	15	150	10.0	31	1	1	0	i	0	. 0	6
2003 New England	14	9	38	409	10.8	38	4	4	0	4	0	0	24
2004 New England	14	14	30	364	12.1	48	7	7	0	7	0	0	42
2005 New England	11	9	16	235	14.7	45t	3	3	0	3	0	0	18
2006 New England	12	11	21	235	11.2	29	2	2	0	2	0	0	12
2007 Denver	15	15	24	246	10.3	28	2	2	0	2	0	0	12
2008 Denver	16	16	32	389	12.2	28t	4	4	0	4	0	0	24
2009 Denver	16	14	28	289	10.3	24	1	1	0	1	0	0	6
CAREER TOTALS	110	94	204	2,317	11.4	48	24	24	Ó	24	Ó	Ó	144
BRONCOS TOTALS	47	45	84	924	11.0	28t	7	7	Ó	7	Ó	Ó	42

ADDITIONAL STATISTICS: Special teams tackles — 2002 (4), 2003 (3), 2005 (1), 2009 (1), TOTAL (9). Miscellaneous tackles — 2004 (3), 2005 (1), 2006 (1), 2007 (1), 2009 (1), TOTAL (7).

117





BRONCOS

			GR	RAHA	M'S	POS	TSE	ASO	N REC	ORI)			
					RECE	IVING			SC	ORING				
Year	Club	G	S	No.	Yds.	Avg.	LG	TD	TD	TDr	TDp	TDrt	2pt.	Pts.
2003	New England	3	1	5	45	9.0	33	0	0	0	Ö	0	. 0	0
2004	New England	3	2	3	16	5.3	10	0	0	0	0	0	0	0
2005	New England	2	1	1	18	18.0	18	0	0	0	0	0	0	0
	New England	3	2	4	64	16.0	25	1	1	0	1	0	0	6
	ER TOTALS	11	6	13	143	11.0	33	1	1	0	1	0	0	6

ADDITIONAL STATISTICS: Special teams tackles — 2006 (1), TOTAL (1).

GRAHAM'S SINGLE-GAME HIGHS

(Postseason in parentheses)

Receptions — 7, twice, last vs. Indianapolis, 9/9/04 (4 vs. Carolina, 2/1/04). **Receiving yards** — 119 at Atlanta, 10/9/05 (46 vs. Carolina, 2/1/04). **Receiving touchdowns** — 2 at Arizona, 9/19/04 (1 vs. N.Y. Jets, 1/7/07). **Longest reception** — 48 at Kansas City, 11/22/04 (33 vs. Carolina, 2/1/04).

GRAHAM'S 100-YARD RECEIVING GAMES (2)

*denotes win (Graham's teams are 2-0 when he records 100 or more yards receiving in a game.)

 Date
 Opponent
 No.
 Yds.
 Avg.
 LG
 TD

 10/26/03
 vs. Cleveland*
 7
 110
 15.7
 38
 0

 10/9/05
 at Atlanta*
 5
 119
 23.8
 45t
 1

DANIEL GRAHAM'S CAREER GAME-BY-GAME

(Victories asterisked)

2002 NE	EW ENGLAN	D (9-7)		RECI	EIVIN	IG		SCOF	RING	ı
Date	Opponent	S/P	No.	Yds.	Avg.	LG	TD	2pt.	Pts.	
Sep 9	vs. Pittsburgh*	S	0	0	0.0	_	0	0	0	
Sep 15	at N.Y. Jets*	Р	1	-6	-6.0	-6	0	0	0	
Sep 22	vs. Kansas City*	S	1	18	18.0	18t	1	0	6	
Sep 29	at San Diego	S	2	20	10.0	15	0	0	0	
Games 5-7	7		11	IACTIVE						
Nov 3	at Buffalo*	Р	3	68	22.7	31	0	0	0	
Nov 10	at Chicago*	S	2	1	0.5	3	0	0	0	
Nov 17	at Oakland	Р	0	0	0.0	_	0	0	0	
Nov 24	vs. Minnesota*	Р	1	17	17.0	17	0	0	0	
Nov 28	at Detroit*	Р	1	16	16.0	16	0	0	0	
Dec 8	vs. Buffalo*	S	2	8	4.0	6	0	0	0	
Dec 16	at Tennessee	S	2	8	4.0	5	0	0	0	
Dec 22	vs. N.Y. Jets	Р	0	0	0.0	_	0	0	0	
Dec 29	vs. Miami*	PLA	CED O	N INJUI	RED RE	SERVE	12/24	/02		
Regular S	eason Totals	12/6	15	150	10.0	31	1	0	6	

		,-					-		
2003 N	IEW ENGLAN	D (14-2)		REC	EIVIN	G		SCORING	
Date	Opponent	P/S	No.	Yds.	Avg.	LG	TD	2pt. Pts.	
Sep 7	at Buffalo	Р	1	1	1.0	1	0	0 0	
Sep 14	at Philadelphia*	Р	1	3	3.0	3	0	0 0	
Sep 21	vs. N.Y. Jets*	S	2	37	18.5	31	0	0 0	
Sep 28	at Washington	S	3	54	18.0	22	0	0 0	
Games 5	-6			II.	IACTIVE				
Oct 19	at Miami*	S	2	9	4.5	7	0	0 0	
Oct 26	vs. Cleveland*	Р	7	110	15.7	38	0	0 0	
Nov 3	at Denver*	S	4	39	9.8	17	1	0 6	
Nov 16	vs. Dallas*	S	1	5	5.0	5	0	0 0	
Nov 23	at Houston*	S	4	53	13.3	33	1	0 6	
Nov 30	at Indianapolis*	S	0	0	0.0	_	0	0 0	
Dec 7	vs. Miami*	S	6	24	4.0	13	0	0 0	
Dec 14	vs. Jacksonville*	Р	5	69	13.8	30	1	0 6	
Dec 20	at N.Y. Jets*	S	1	4	4.0	4	0	0 0	
Dec 27	vs. Buffalo*	Р	1	1	1.0	1t	1	0 6	
	Season Totals	14/9	38	409	10.8	38	4	0 24	
Jan 10	vs. Tennessee*†	Р	1	-1	-1.0	-1	0	0 0	
Jan 18	vs. Indianapolis*#	Р	0	0	0.0	_	0	0 0	
Feb 1	vs. Carolina*\$	S	4	46	11.5	33	0	0 0	
Postseas	on Totals	3/1	5	45	9.0	33	0	0 0	

†AFC Divisional Playoff Game; #AFC Championship Game; \$Super Bowl XXXVIII

DID YOU KNOW?

Randy Gradishar accounted for 33 turnovers (20 INTs, 13 FR) during his 10-year career with the Broncos from 1974-83, and that total tied for the fourth most by an NFL linebacker in that span.

118

		т	DENVI	ER &	The	, B	RON	icos —		
2004 N	IEW ENGLANI			REC	EIVIN			SCO	RING	
Date Sep 9	Opponent vs. Indianapolis*	P/S S	No. 7	Yds. 57	Avg. 8.1	LG 21	TD 1	2pt. 0	Pts.	
Sep 19	at Arizona*	S S S	/ 2 2 1	57 21	10.5	19t	2	0	6 12	
Oct 3 Oct 10	at Buffalo* vs. Miami*	8	2	35 1	17.5 1.0	33 1t	1	0	6 6	
ot 17	vs. Seattle*	Š	4	45	11.3	24	Ó	0	0	
ot 24 Sames 7	vs. N.Y. Jets*	S S S S S S S S S	2	21 0	10.5 0.0	15	0	0	0	
lov 14	vs. Buffalo*	Š	1	9	9.0	9	0	0	0	
lov 22 lov 28	at Kansas City* vs. Baltimore*	S	3 2	83 24	27.7 12.0	48 22	0	0	0	
ec 5	at Cleveland*	Š	1	14	14.0	14	Ö	0	ő	
ec 12 ec 20	vs. Cincinnati*	S	3	IN 24	NACTIVE 8.0	12	1	0	6	
ec 26	at Miami at N.Y. Jets*	3	2	30	15.0	16t	i	0	6	
an 2	vs. San Francisco*			II.	NACTIVE					
	Season Totals	14/14 D	30	364	12.1 10.0	48 10	7 0	0 0	42 0	
an 16 an 23	vs. Indianapolis*† at Pittsburgh*#	S	i	10 -1	-1.0	-1	0	0	0	
eb 6	vs. Philadelphia*\$	Š	1	7	7.0	7	Ö	0	Ŏ	
	son Totals isional Playoff Game;	3/2 #AFC Cham	3 npionship	16 Game; §	5.3 Super Bo	10 owl XX	O XIX	0	0	
	IEW ENGLANI		Α,,	REC	EIVIN	G	TD		RING	
ate ep 8	Opponent vs. Oakland*	P/S S	No. 1	Yds. 17	Avg. 17.0	LG 17	TD 0	2pt. 0	Pts .	
ep 18	at Carolina	Š	1	1	1.0	1t	1	0	6	
ames 3 ct 9	-4 at Atlanta*	\$ \$ \$	0 5	0 119	0.0 23.8	45t	0 1	0	0 6	
ct 16	at Denver	Š	ĭ	5	5.0	5	ó	Ö	ő	
ct 30	vs. Buffalo*	Š	1	15	15.0	15	0	0	0	
lov 7 lov 13	vs. Indianapolis at Miami*	5	5	41 IN	8.2 NACTIVE	31t	1	0	6	
lov 20	vs. New Orleans*	Р	0	0	0.0	_	0	0	0	
lov 27 lames 1:	at Kansas City	S	2	37	18.5 NACTIVE	22	0	0	0	
ec 17	vs. Tampa Bay*	Р	0	0	0.0	_	0	0	0	
ames 1					NACTIVE					
i eguiar an 7	Season Totals vs. Jacksqnville*§	11/9 P	16 0	235 0	14.7 0.0	45t	3 0	0 0	18 0	
an 14	at Denver	Ś	<u>ĭ</u>	18	18.0	18	ŏ	Ŏ	ŏ	
	s on Totals Id Card Game; [†] AFC D	2/1 Divisional Pl	1 lavoff Gar	18 ne	18.0	18	0	0	0	
2006 N				REC	EIVIN	G		SCO	RING	
ate	Opponent	P/S	No.	Yds.	Avg.	LG	TD	2pt.	Pts.	
ep 10 ep 17	vs. Buffalo* at N.Y. Jets*	S	1	23 29	23.0 29.0	23 29	0	0	0	
ep 24	vs. Denver	\$ \$ \$ \$	2	19	9.5	12	Ō	Ō	Ö	
ct 1 ames 5	at Cincinnati*	S	4	34	8.5 NACTIVE	15	1	0	6	
ov 12	vs. N.Y. Jets	Ş	1	6	6.0	6	0	0	0	
ov 19	at Green Bay*	\$\$\$\$\$\$\$	1	2 25	2.0	25	1	0	6	
lov 26 lec 3	vs. Chicago* vs. Detroit*	S S	2	24	25.0 12.0	25 15	0	0	0	
ec 10	at Miami	S	4	23	5.8	8	0	0	0	
lec 17 lec 24	vs. Houston* at Jacksonville*	S P	0	0 44	0.0 14.7	19	0	0	0	
ec 31	at Tennessee*	S	1	6	6.0	6	ő	0	0	
	Season Totals	12/11	21	235	11.2	29	2	0	12	
an 7 an 14	vs. N.Y. Jets*§ at San Diego*†	S P	1 2	1 38	1.0 19.0	1t 19	1 0	0	6 0	
an 21	at Indianapolis#	S	1	25	25.0	25	ő	Ŏ	ő	
	son Totals	3/2	4	64	16.0	25	_1	0	6	
	ld Card Game; [†] AFC D	Divisional Pl	layoff Gar	,		onship	Game			
2007 D ate	ENVER (7-9) Opponent	D/C	No.	Yds.	EIVIN	G LG	TD	SCO 1 2pt.	RING Pts.	
ep 9	at Buffalo*	P/S S	NU. 3	23	Avg. 7.7	23	0	Ζμι. 0	0	
Sep 16	vs. Oakland*	Š	ĭ	9	9.9	9	ŏ	ŏ	ŏ	

OALC WII	u Garu Garrie, TAFG	DIVISIONAL FI	ayun dan	ile, "Al U	Gliallip	ionanih	Juanne	,		
2007 D	ENVER (7-9)			REC	EIVIN	G		SCO	RING	
Date	Opponent	P/S	No.	Yds.	Avg.	LG	TD	2pt.	Pts.	
Sep 9	at Buffalo*	S	3	23	7.7	23	0	0	0	
Sep 16	vs. Oakland*	S	1	9	9.9	9	0	0	0	
Sep 23	vs. Jacksonville	S	0	0	0.0	_	0	0	0	
Sep 30	at Indianapolis	S	4	35	8.8	14	0	0	0	
Oct 7	vs. San Diego	S	2	10	5.0	5	0	0	0	
Oct 21	vs. Pittsburgh*	S	1	9	9.0	9	0	0	0	
Oct 29	vs. Green Bay	S	2	20	10.0	12	0	0	0	
Nov 4	at Detroit	S	3	42	14.0	21	0	0	0	
Nov 11	at Kansas City*	S	2	20	10.0	18t	1	0	6	
Nov 19	vs. Tennessee*	S	2	20	10.0	12	0	0	0	
Games 1		S	0	0	0.0	_	0	0	0	
Dec 9	vs. Kansas City*	S	3	55	18.3	28	1	0	6	
Dec 13	at Houston	S	1	2	2.0	2	0	0	0	
Dec 24	at San Diego	S	0	0	0.0	_	0	0	0	
Dec 30	vs. Minnesota*			IN.	IACTIVE					
Regular	Season Totals	15/15	24	246	10.3	28	2	0	12	



*denotes win (Green's teams are 28-4, including postseason, in

1 at Ind., 11/4/2007*

0.5 vs. Buf., 9/23/2007*

2 at Buf., 12/28/2008*

1 vs. NYJ. 12/4/2005*

1 at Min., 10/30/2006

1 vs. Oak., 9/8/2005*

0.5 vs. Pit., 12/9/2007

at StL., 11/7/2004*

vs. Min., 11/24/2002*

at Mia., 12/20/2004

at Jac., 12/24/2006*

vs. Mia., 10/8/2006*

vs. Sea., 10/17/2004*

vs. Mia., 12/23/2007*

at Phi., 9/14/2003*

vs. Pit., 9/9/2002*

at Ten., 12/31/2006*

vs. Mia., 12/7/20033

at Ten., 12/16/2002

at Atl., 10/9/2005*

vs. Car., 12/13/2009*

0.5 vs. NYG. 10/12/2003*

1 at NYJ, 12/26/2004*, 0.5 at NYJ, /17/2006*,

3 vs. Ind., 1/18/2004* (AFC Championship),

3 at Cin., 10/1/2006*, 0.5 at Cin., 10/1/2007*

1 at Pit., 1/23/2005* (AFC Championship),

vs. NYG, 2/3/2008 (Super Bowl XLI)

at Den., 1/14/2006 (AFC Divisional)

2 at NYJ, 9/9/2007*, 1 vs. NYJ, 12/16/2007*

games in which he records at least one half of a sack.)

Sacks Dates

2.5

0.5

0.5

0.5

Chad Pennington

Peyton Manning

Carson Palmer

Trent Edwards

Brooks Bollinger

Ben Roethlisberger 1.5

Kerry Collins

Marc Bulger

A.J. Feeley

David Garrard

Joev Harrington

Matt Hasselheck

Donovan McNahh

Cleo Lemon

Eli Manning

Matt Moore

Kordell Stewart

Vince Young

Steve McNair

Jake Plummer

Matt Schaub

Jav Fiedler

Daunte Culpepper

 Joined the Broncos as an unrestricted free agent on March 9, 2010. • Selected by New England in the fourth round (126th overall) of the 2002 NFL Draft.

CAREER TRANSACTIONS: Signed by New England as a draft choice 7/18/02; Signed by Denver as an unrestricted free agent 3/9/10.



2009: Green started a career-high 12 of the 13 games he played for New England, registering 47 tackles (26 solo) and one sack (8 yds.) to help the Patriots win the AFC East title... Recorded three tackles as a starter in an AFC Wild Card Game vs. Bal. (1/10)... Made a season-high seven tackles at NYJ (9/20).

2008: Green played 14 games (3 starts) and posted 43 tackles (24 solo), two sacks (13 yds.), one forced fumble and one fumble recovery for the Patriots... Played in his 100th career game at Ind. (11/2)... Tallied a careerhigh 12 tackles (8 solo) along with a season-best two sacks at Buf. (12/28), helping New England post its first

2007: Green played all 16 games (10 starts) and tied a career-high with 57 tackles (35 solo) while posting 6.5 sacks (43 yds.), two forced fumbles and one fumble recovery... Helped the Patriots register the first 16-0 regular-season record in NFL history en route to advancing to Super Bowl XLII... Registered seven tackles (4 solo) and one sack (3 yds.) in three playoff games... Sacked Eli Manning (3 yds.) in Super Bowl XLII vs. NYG (2/3)... Opened the season with two sacks (14 yds.) at NYJ (9/9).

2006: Green enjoyed a career season for New England, posting personal bests in tackles (57) and sacks (7.5) in 16 games (4 starts) for the AFC East-champion Patriots... Added one pass breakup, three forced fumbles and one fumble recovery... Saw time in three playoff games, totaling two tackles (1 solo)... Held or shared the team lead in sacks in four games... Tied for the third-most sacks in a game in Patriots history with three sacks at Cin. (10/1) to earn AFC Defensive Player of the Week honors.

2005: Green appeared in 15 games (5 starts) for New England and registered 53 tackles (30 solo), 2.5 sacks (18 yds.) and one forced fumble... Had nine tackles (4 solo) and half a sack in two postseason games... Registered half a sack in an AFC Divisional Playoff Game at Den. (1/14).

2004: Green played all 16 games (1 start) for New England, posting 28 tackles (18 solo), four sacks (22 yds.), one pass breakup, one forced fumble and three fumble recoveries... Totaled seven tackles (4 solo) and one sack (1 vd.) in three playoff starts... Collected five tackles (3 solo), one sack and one forced fumble in the Patriots' victory in the AFC Championship Game at Pit (1/23)... Started at defensive end in the Patriots' 24-21 victory in Super Bowl XXXIX vs. Phi. (2/6)... Scored his first career touchdown when he recovered a fumble in the end zone vs. Bal. (11/28).

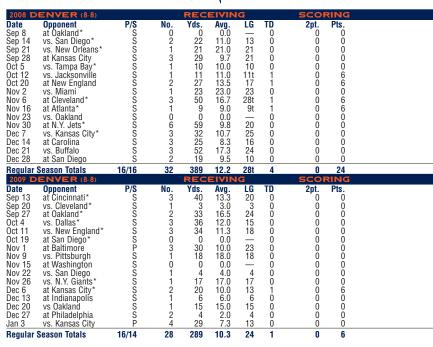
2003: Green appeared in all 16 games (7 starts) for New England, totaling 19 tackles (14 solo), two sacks (8 vds.) and one pass breakup... Saw time in three games in the playoffs, registering eight tackles (7 solo), three sacks (22 yds.) and two pass breakups to help New England win Super Bowl XXXVIII... Served as a key part of a Patriots defense that led the NFL in points per game allowed (14.9) while ranking fourth in the league in rushing

vards per game allowed (94.7 vpg.)... Tallied a seasonhigh six tackles (5 solo) and a career-best three sacks in the AFC Championship Game vs. Ind. (1/18) that tied for the second-most sacks by a Patriot in a playoff game in club history... Had two solo tackles and shared a sack that resulted in a safety vs. Mia. (12/7).

2002: Selected by New England in the fourth round (126th overall) of the 2002 NFL Draft. Green played 15 games (4 starts) and contributed 21 tackles (14 solo), 2.5 sacks (18.5 yds.), one pass breakup and one forced fumble... Made his NFL debut vs. Pit. (9/9) and his first NFL start at Mia. (10/6).

COLLEGE: Green played 41 career games (39 starts) at Louisiana State University and finished his career fourth in school history with 20 sacks (123 yds.)... Posted 184 career tackles (108 solo) and 38 tackles for a loss (165 yds.)... Voted second-team All-Southeastern Conference by the league's coaches after leading the Tigers with four sacks (28 yds.) and 25 quarterback pressures as a senior in 2001... Posted 31 tackles (13 solo), one sack, three tackles for a loss and three pass breakups as a junior in 2000... Registered seven sacks as a sophomore after setting an LSU freshman record with eight sacks.

PERSONAL: Green was named the Class 3A Defensive MVP as a senior at Donaldson High School in Donaldson, La., after collecting 136 tackles (103 solo), 16 sacks and 42 tackles for a loss... Had 83 tackles and seven sacks as a junior... Brother, Jason, played line-





GREEN AT A GLANCE:

- A ninth-year defensive lineman who enters his first season with the Broncos after spending eight years with New England, where he was part of two Super Bowl wins (XXXVIII and XXXIX). three AFC Championships and six division titles.
- Contributed to 102 wins (102-34 / .750) during his NFL career that tie for the most by a defensive lineman (Raheem Brock) since he entered the league in 2002.
- Played at least 13 games in each of the last eight years, joining Alex Brown, Shaun Ellis and Justin Smith as one of only four players in the NFL to accomplish that feat while primarily playing defensive end.
- Started a career-high 12 games and registered 47 tackles (26 solo) with one sack to help New England win the AFC East in 2009.
- Totaled 14 sacks with the Patriots from 2006-07, including 6.5 sacks and 57 tackles as a 10game starter on their 2007 team that became the first in NFL history to post a 16-0 regular-season record en route to advancing to Super Bowl XLII.
- Owns four multiple-sack games for his career and helped the Patriots to a 28-4 record in games that he recorded at least one sack.
- Finished his career at Louisiana State University ranked fourth in school history with 20 sacks and was named second-team All-Southeastern Conference as a senior.

--- DENVER B

backer at Louisiana State from 1998-01 while cousins Howard (defensive tackle, 2000-01) and Skyler Green (wide receiver, 2000-01) were his teammates for the Tigers... Involved in several business pursuits, including ownership of a restaurant in his hometown of Donaldsonville, La... Completed internships with Rolls Royce and Providence Prime in Rhode Island... Served as an honorary coach in the 2007 BELL Bowl, a fundraiser at Gillette Stadium to benefit the BELL Foundation... Earned the New England Patriots Ron Burton Community Service Award in 2006 for his commitment to the community and helping others... Majored in construction engineering at Louisiana State... Married to Rakia, and the couple has three children... Jarvis Pernell Green was born the son of Marion L. Ceasar Green and Pernell Green on Jan. 12, 1979, in Thibodaux, La.

		GRI	EEN	ı's ı	REG	ULAR	SEAS	SON	RE	ECO	RD			
Year Club	G	S	UT	Α	TT	S-Yds.	I-Yds.	PBU	FF	FR	TD-Int.	TD-FR	S	Pts.
2002 New England	15	4	14	7	21	2.5-18.5	0-0	1	1	0	0	0	0	0
2003 New England	16	7	14	5	19	2-8	0-0	1	0	0	0	0	0.5	1
2004 New England	16	1	18	10	28	4-22	0-0	1	1	3	0	1	0	6
2005 New England	15	5	30	23	53	2.5-18	0-0	0	1	0	0	0	0	0
2006 New England	16	4	36	21	57	7.5-52.5	0-0	1	3	1	0	0	0	0
2007 New England	16	10	35	22	57	6.5-43	0-0	0	2	1	0	0	0	0
2008 New England	14	3	24	19	43	2-13	0-0	0	1	1	0	0	0	0
2009 New England	13	12	26	21	47	1-8	0-0	0	0	0	0	0	0	0
CAREER TOTALS 1	121	46	197	128	325	28-183	0-0	4	9	6	0	1	0.5	7

ADDITIONAL STATISTICS: Special teams tackles — 2002 (1), TOTAL (1). Returned a kick 10 yards at Miami (10/6/02). Recovered a fumble for a touchdown vs. Baltimore (11/28/04).

		C	RE	EN'	S P	OSTSE	EASO	N R	EC	ORE				
Year Club	G	S	UT	Α	TT	S-Yds.	I-Yds.	PBU	FF	FR	TD-Int.	TD-FR	S	Pts.
2003 New England	3	0	7	1	8	3-22	0-0	2	0	0	0	0	0	0
2004 New England	3	3	4	3	7	1-1	0-0	0	0	0	0	0	0	0
2005 New England	2	0	4	5	9	0.5-3.5	0-0	0	0	0	0	0	0	0
2006 New England	3	0	1	1	2	0-0	0-0	0	0	0	0	0	0	0
2007 New England	3	0	4	3	7	1-3	0-0	0	0	0	0	0	0	0
2009 New England	1	1	0	3	3	0-0	0-0	0	0	0	0	0	0	0
CAREER TOTALS	15	4	20	16	36	5-26	0-0	2	0	0	0	0	0	0

(Postseason in parentheses)

Sacks — 3 at Cincinnati 10/1/06 (3 vs. Indianapolis, 1/18/04). Sack yards — 30 at Cincinnati, 10/1/06 (22 at Indianapolis, 1/18/04). Interceptions — None (none). Interception return yards — None (none)

GREEN'S MULTIPLE-SACK GAMES (4)

*denotes win (Green's teams are 4-0 when he records more than one interception in a game, includes postseason.)

Date 1/18/04	Opponent	S-Yds. 3-22	AEC Championahin Cama
10/1/06	vs. Indianapolis* at Cincinnati*	3-30	AFC Championship Game
9/9/07 12/28/08	at N.Y. Jets* at Buffalo*	2-14 2-13	

JARVIS GREEN'S CAREER GAME-BY-GAME

(Victories asterisked)

2002 N	IEW ENGLAN	D (9-7)	TA	CKLE	5						
Date	Opponent	P/S	UT	Α	TT	S-Yds.	I-Yds	PBU	FF	FR	
Sep 9	vs. Pittsburgh*	Р	3	1	4	1.0-13	0-0	0	1	0	
Sep 15	at N.Y. Jets*			INA	CTIVE						
Sep 22	vs. Kansas City*	Р	0	0	0	0-0	0-0	0	0	0	
Sep 29	at San Diego	Р	1	2	3	0-0	0-0	0	0	0	
Oct 5	at Miami	S	3	0	3	0-0	0-0	0	0	0	
Oct 13	vs. Green Bay	S	1	1	2	0-0	0-0	0	0	0	
Oct 27	vs. Denver	S	1	0	1	0-0	0-0	0	0	0	
Nov 3	at Buffalo*	S	0	0	0	0-0	0-0	0	0	0	
Nov 10	at Chicago*	Р	2	0	2	0-0	0-0	0	0	0	
Nov 17	at Oakland	Р	0	0	0	0-0	0-0	0	0	0	
Nov 24	vs. Minnesota*	Р	1	0	1	1.0-2	0-0	0	0	0	
Games 1		Р	0	0	0	0-0	0-0	0	0	0	
Dec 16	at Tennessee	Р	1	2	3	0.5-3.5	0-0	0	0	0	
Dec 22	vs. N.Y. Jets	Р	1	1	2	0-0	0-0	0	0	0	
Dec 29	vs. Miami*	Р	0	0	0	0-0	0-0	1	0	0	
Regular	Season Totals	15/4	14	7	21	2 5-18 5	0-0	1	1	n	

122

2003 N	EW ENGLAN	D (14-2)	TA	CKLE	ES						
Date	Opponent	P/S	UT	Α	TT	S-Yds.	I-Yds	PBU	FF	FR	
Sep 7	vs. Arizona*	S	3	0	3	0-0	0-0	0	0	0	
Sep 7	at Buffalo	Р	1	1	2	0-0	0-0	0	0	0	
Sep 14	at Philadelphia*	Р	1	0	1	1.0-5.0	0-0	0	0	0	
Sep 21	vs. N.Y. Jets*	Р	1	0	1	0-0	0-0	0	0	0	
Sep 28	at Washington	S	1	0	1	0-0	0-0	0	0	0	
Oct 5	vs. Tennessee*	S	2	0	2	0-0	0-0	0	0	0	
Oct 12	vs. N.Y. Giants*	Р	1	1	2	0.5-1.5	0-0	0	0	0	
Oct 19	at Miami*	S	2	1	3	0-0	0-0	0	0	0	
Oct 26	vs. Cleveland*	S	0	0	0	0-0	0-0	0	0	0	
Nov 3	at Denver*	S	0	1	1	0-0	0-0	0	0	0	
Nov 16	vs. Dallas*	Р	0	1	1	0-0	0-0	0	0	0	
Nov 23	at Houston*	Р	0	0	0	0-0	0-0	0	0	0	
Nov 30	at Indianapolis*	Р	2	0	2	0-0	0-0	0	0	0	
Dec 7	vs. Miami [*]	Р	2	0	2	0.5-1.5	0-0	0	0	0	
Dec 14	vs. Jacksonville*	S	1	0	1	0-0	0-0	1	0	0	
Dec 20	at N.Y. Jets*	S	0	0	0	0-0	0-0	0	0	0	
Dec 27	vs. Buffalo*	P	0	0	0	0-0	0-0	0	0	0	
	Season Totals	16/7	14	5	19	2-8	0-0	1	0	0	
Jan 10	vs. Tennessee*T	P	2	0	2	0-0	0-0	0	0	0	
Jan 18	vs. Indianapolis*#	P	5	1	6	3-22	0-0	0	0	0	
Feb 1	vs. Carolina*\$	Р	0	0	0	0-0	0-0	1	0	0	
Postseas	on Totals	3/0	7	1	8	3-22	0-0	2	0	0	

[†]AFC Divisional Playoff Game; [#]AFC Championship Game ^{\$}Super Bowl XXXVIII

2004 N	IEW ENGLAND	(14-2)	T/	ACKLE	S						
Date	Opponent	P/S	UT	Α	TT	S-Yds.	I-Yds	PBU	FF	FR	
Games 1		P	0	0	0	0-0	0-0	0	0	0	
Oct 3	at Buffalo*	Р	0	1	1	0-0	0-0	0	0	0	
Oct 10	vs. Miami*	Р	2	1	3	0-0	0-0	0	0	0	
Oct 17	vs. Seattle*	Р	3	0	3	1-0	0-0	0	0	0	
Oct 24	vs. N.Y. Jets*	Р	1	1	2	0-0	0-0	0	0	0	
Oct 31	at Pittsburgh	Р	0	0	0	0-0	0-0	0	0	0	
Nov 7	at St. Louis*	Р	1	2	3	1-3	0-0	1	0	1	
Nov 14	vs. Buffalo*	Р	0	1	1	0-0	0-0	0	0	0	
Nov 22	at Kansas City*	Р	1	0	1	0-0	0-0	0	0	0	
Nov 28	vs. Baltimore*	Р	0	1	1	0-0	0-0	0	0	1	
Dec 5	at Cleveland*	Р	0	0	0	0-0	0-0	0	0	0	
Dec 12	vs. Cincinnati*	Р	0	1	1	0-0	0-0	0	0	0	
Dec 20	at Miami	Р	2	0	2	1-9	0-0	0	1	0	
Dec 26	at N.Y. Jets*	Р	2	0	2	1-10	0-0	0	0	1	
Jan 2	vs. San Francisco*	S	6	2	8	0-0	0-0	0	0	0	
Regular	Season Totals	16/1	18	10	28	4-22	0-0	1	1	3	
Jan 16	vs. Indianapolis*†	S	1	1	2	0-0	0-0	0	0	0	
Jan 23	at Pittsburgh*#	S	3	2	5	1-1	0-0	0	1	0	
Feb 6	vs. Philadelphia*\$	S	0	0	0	0-0	0-0	0	0	0	
Postseas	son Totals	3/3	4	3	7	1-1	0-0	0	1	0	

AFC Divisional Playoff Game; #AFC Championship Game \$Super Bowl XXXIX

2005 N	NEW ENGLAND	(10-6)	T/	ACKLE	ES						
Date	Opponent	P/S	UT	Α	TT	S-Yds.	I-Yds	PBU	FF	FR	
Sep 11	vs. Green Bay*	P	5	1	6	0-0	0-0	0	0	0	
Sep 8	vs. Oakland*	P	4	1	5	1-13	0-0	0	1	0	
Sep 18	at Carolina	P	1	2	3	0-0	0-0	0	0	0	
Sep 25	at Pittsburgh*	S	2	1	3	0-0	0-0	0	0	0	
Oct 2	vs. San Diego	P	5	1	6	0-0	0-0	0	0	0	
Oct 9	at Atlanta*	S	4	2	6	0.5-1	0-0	0	0	0	
Oct 16	at Denver	S	4	1	5	0-0	0-0	0	0	0	
Oct 30	vs. Buffalo*	S	2	3	5	0-0	0-0	0	0	0	
Nov 7	vs. Indianapolis	S	1	5	6	0-0	0-0	0	0	0	
Nov 13	at Miami*	Р	0	2	2	0-0	0-0	0	0	0	
Nov 20	vs. New Orleans*	P	1	0	1	0-0	0-0	0	0	0	
Nov 27	at Kansas City	P	1	2	3	0-0	0-0	0	0	0	
Dec 4	vs. N.Y. Jets*	P	3	0	3	1-4	0-0	0	0	0	
Dec 11	at Buffalo*	P	0	1	1	0-0	0-0	0	0	0	
Dec 17	vs. Tampa Bay*	P	1	2	3	0-0	0-0	0	0	0	
Dec 26	at N.Y. Jets*	Р	1	0	. 1	0-0	0-0	0	0	0	
Jan 1	vs. Miami			INA	CTIVE						
Regular	Season Totals	15/5	30	23	53	2.5-18	0-0	0	- 1	0	
Jan 7	vs. Jacksqnville*§	Р	2	4	6	0-0	0-0	0	0	0	
Jan 14	at Denver [†]	Р	2	1	3	0.5-3.5	0-0	0	0	0	
Regular	Season Totals	2/0	4	5	9	0.5-3.5	0-0	0	0	0	

123

SAFC Wild Card Game; TAFC Divisional Playoff Game

Date

Sep 10 Sep 17 Sep 24 Oct 1

Oct 8 Oct 22

Oct 30 Nov 5

Nov 12

Nov 19

Nov 26

Dec 3

Dec 10

Dec 17

Dec 24

Dec 31

Jan 7

Jan 14

Sep 9 Sep 16 Sep 23

Oct 1

Oct 7

Opponent

vs. Buffalo'

at N.Y. Jets

vs. Denver

vs. Miami*

at Buffalo at Minnesota

at Cincinnati'

vs. Indianapolis

vs. N.Y. Jets

at Green Bay

vs. Chicago

vs. Detroit

vs. Houston

at Jacksonville

16/4

3/0

36

at Tennessee'

vs NY Jets*

at San Diego*

Opponent

at N.Y. Jets

vs. Buffalo

at Dallas'

vs. San Diego*

at Cincinnati*

vs. Cleveland'

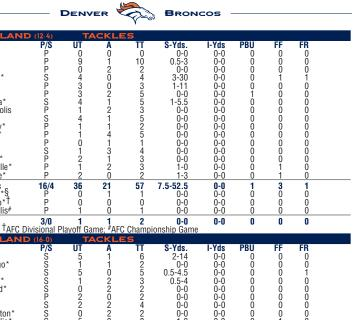
at Indianapolis

at Miami

Regular Season Totals

Postseason Totals

SAFC Wild Card Game



Oct 28	vs. Washington*	S	0	2	2	0-0	0-0	0	0	0	
Nov 4	at Indianapolis*	S	5	3	8	1-3	0-0	0	1	0	
Nov 18	at Buffalo*	S	2	2	4	0-0	0-0	0	1	0	
Nov 25	vs. Philadelphia*	P	1	1	2	0-0	0-0	0	0	0	
Dec 3	at Baltimorė*	S	1	3	4	0-0	0-0	0	0	0	
Dec 9	vs. Pittsburgh*	P	2	1	3	0.5-4.5	0-0	0	0	0	
Dec 16	vs. N.Y. Jets*	Р	3	1	4	1-7	0-0	0	0	0	
Dec 23	vs. Miami*	Р	3	1	4	1-6	0-0	0	0	0	
Dec 29	at N.Y. Giants*	Р	2	0	2	0-0	0-0	0	0	0	
Regular	Season Totals	16/10	35	22	57	6.5-43	0-0	0	2	1	
Jan 12	vs. Jacksonville*T	P	1	0	1	0-0	0-0	0	0	0	
Jan 20	vs. San Diego*#	Р	2	3	5	0-0	0-0	0	0	0	
Feb 3	vs. N.Y. Giants\$	Р	1	0	1	1-3	0-0	0	0	0	
	son Totals	3/0	4	3	7	1-3	0-0	0	0	0	
TAFC Di	visional Playoff Game;	#AFC Chan	npionship	o Game \$	Super Bo	wl XLII					
2008	JEW ENGLAND	3 (II E)	T/	CVIE	-						

Oct 18 Oct 25 Games 8 Nov 30 Dec 6 Dec 13 Dec 20 Dec 27 Jan 3	vs. Tennessee* at Tampa Bav*	P/S	0 5 0 3 4 2 2 1 1	2 0 1 INA 1 1 4 4 1	2 5 1 CTIVE 4 5 6 6 2	0-0 0-0 0-0 0-0 0-0 1-8 0-0 0-0	0-0 0-0 0-0 0-0 0-0 0-0 0-0 0-0	0 0 0 0 0 0 0 0 0 0 0 0 0 0 0 0 0 0 0 0	0 0 0 0 0 0 0 0 0 0	0000	
Oct 18 Oct 25 Games 8 Nov 30 Dec 6 Dec 13	vs. Tennessee* at Tampa Bay* 3-10 at New Orleans at Miami vs. Carolina*	Р	5	1 INA 1 1 4	1 CTIVE 4 5 6	0-0 0-0 0-0 0-0 0-0 1-8	0-0 0-0 0-0 0-0 0-0 0-0	0 0 0 0	0 0 0 0	0 0 0 0	
Oct 18 Oct 25 Games 8 Nov 30	vs. Tennessee* at Tampa Bay* 3-10 at New Orleans	Р	5	1	TIVE 4	0-0 0-0 0-0 0-0	0-0 0-0 0-0 0-0	0 0 0	0 0 0	0 0 0	
Oct 18 Oct 25	vs. Tennessee* at Tampa Bav*	S S S	5	1	1	0-0 0-0	0-0 0-0	0 0	0 0	0	
	vs. Tennessee*	S S	0 5	2	2 5	0-0	0-0	Ö	Ö	0	
Oct 11	at Denver									U	
Sep 27 Oct 4	vs. Atlanta* vs. Baltimore*	S S	0 4	2 3 2 0	2 4	0-0 0-0	0-0 0-0	0	0	0	
Sep 14 Sep 20	at N.Y. Jets	S S	0 4	2 3	2 7	0-0 0-0	0-0 0-0	0 0	0	0	
Date	Opponent vs. Buffalo*		UT	Α	TT	S-Yds.	I-Yds.	PBU	FF	FR	
	Season Totals NEW ENGLAND	14/3	24	19 CKLE	43	2-13	0-0	0	1	1	
Dec 28	at Buffalo*	S	8	4	12	2-13	0-0	Ö	Ť	Ó	
Dec 14 Dec 21	at Oakland* vs. Arizona*	P P	2 2	0	5 2 5	0-0 0-0	0-0 0-0	Ŏ 0	0	Ŏ 1	
Nov 30 Dec 7	vs. Pittsburgh at Seattle*	P S P	1	0 4	1 5	0-0 0-0	0-0 0-0	0 0	0	0	
Nov 23	at Miami*	P	1	1	5 2	0-0	0-0	Ö	Ö	0	
Nov 9 Nov 13	vs. Buffalo* vs. N.Y. Jets	P P	0	1 2	1	0-0 0-0	0-0 0-0	0	0	0	
Games 6 Nov 2	5-7 at Indianapolis	Р	3	INA 1	CTIVE 4	0-0	0-0	0	0	0	
Oct 12	at San Diego	Ś	ő	Ŏ	Ŏ	0-0	0-0	ŏ	ŏ	Ŏ	
Sep 21 Oct 5	vs. Miami at San Francisco*	P P	2	3 0	5	0-0 0-0	0-0 0-0	0	0	0	
Sep 7 Sep 14	vs. Kansas City* at N.Y. Jets*	P P	1 0	0 0 3	1 0	0-0 0-0	0-0 0-0	0 0	0	0	
Date	Opponent	P/S	UT	Α	TT	S-Yds.	I-Yds	PBU	FF	FR	
	visional Playoff Game;			GKLE		WI XLII					
	son Totals	3/0	4	3	7_	1-3	0-0	0	0	0	
Postseas				00		1-3	0-0	0	0	0	



GREISEN AT A GLANCE:

- · A ninth-vear linebacker who has started 34 total games during his NFL career with the New York Giants (2002-05), Jacksonville (2006) and Baltimore (2007-08).
- Initially joined the Broncos as a free agent in 2009 but was forced to miss the season due to a knee injury he suffered early in training camp.
- Started 30 games (29 regular season, 1 postseason) and had at least 70 tackles during three consecutive seasons from 2004-06 with the Giants and Jaguars.
- Owns 63 career tackles on special teams and has recorded at least 10 special-teams stops during four different seasons.
- Saw time in 14 games with the Ravens during each of his two years with the team (2007-08) to extend his streak of playing in at least 14 games to six consecutive years dating back to 2003.
- Posted a career-best 82 tackles (48 solo) in 16 games (10 starts) for the Jaguars in 2006 to rank fourth on the club that year.
- Earned first-team All-Big Ten Conference honors during his final two years at the University of Wisconsin, where he finished his career ranked 13th in school history in tackles (337).
- Joined the Broncos as a free agent on April 29, 2010.
- Selected by the Giants in the fifth round (152nd overall) of the 2002 NFL Draft.

CAREER TRANSACTIONS: Signed by N.Y. Giants as a draft choice 7/23/02: Signed by Jacksonville as an unrestricted free agent 4/28/06; Designated waived/injured by Jacksonville 9/1/07; Signed by Baltimore 9/19/07; Signed by Baltimore as an unrestricted free agent 3/24/08; Waived by Baltimore 3/12/09; Signed by Denver 4/29/09; Placed on injured reserve (knee) by Denver 8/4/09; Signed by Denver 4/29/10.



2009: Greisen injured his knee during a Broncos training camp practice on Aug. 3 and was placed on injured reserve by the club on Aug. 4.

2008: Greisen played 14 games (1 start) for Baltimore and had five tackles (all solo)... Ranked fifth on the Ravens with 12 special-teams stops... Tied for Baltimore's team lead in special-teams tackles (3) in the postseason while appearing in all three games... Had one special-teams tackle in the AFC Championship Game at Pit. (1/18).

2007: Greisen played 14 games (2 starts) with the Rayens and totaled 38 tackles (22 solo) and one fumble recovery... Ranked fifth on Baltimore with 13 special-teams tackles... Started the Ravens' final two games, totaling 32 tackles (17 solo) in those contests... Posted a career-high 17 tackles (11 solo) at Sea. (12/23)... Competed in training camp with Jacksonville but was waived/injured on Sept. 1... Signed by Baltimore on Sept. 19.

2006: Greisen played all 16 games (10 starts) for Jacksonville and was fourth on the club with a career-high 82 tackles (48 solo) while posting one interception (6 yds.), two pass breakups and one fumble recovery... Had one special-teams stop... Posted two 10-tackle games, including 12 stops (6 solo) vs. Hou. (11/12).

2005: Greisen played all 16 games (12 starts) for the Giants, totaling 79 tackles (60 solo), one sack (9 yds.), four pass breakups, two forced fumbles and three fumble recoveries... Added 10 tackles on special teams... Started in the Giants' NFC Wild Card Game vs. Car. (1/8) and had seven tackles (4 solo).

2004; Greisen played 15 games (7 starts) for the Giants and had 72 tackles (53 solo), two sacks (16 vds.), six pass breakups, one forced fumble and one fumble recovery... Made nine tackles on special teams... Started in six of his final eight appearances... Notched one sack in consecutive games vs. Pit. (12/18) and at Cin. (12/26).

2003: Greisen saw time in 15 games (0 starts) for the Giants and ranked fourth on the club with 15 specialteams tackles... Missed the season opener vs. Stl. (9/7) due to a hamstring injury.

2002: Selected by the Giants in the fifth round (152nd overall) of the 2002 NFL Draft. Greisen played eight games (1 start) for the club as a rookie and totaled four tackles (3 solo), one sack (6 yds.), one forced fumble and one fumble recovery... Had three special-teams tackles... Made one tackle on special teams in the Giants' NFC Wild Card Game at S.F. (1/5)... Missed Games 4-11 with a stress fracture in his foot.

COLLEGE: Greisen was a two-year starter at the University of Wisconsin, where he totaled 337 career tackles (201 solo), 11 sacks and five interceptions... Finished his career ranked 13th in school history in tackles (337)...



Named a first-team All-Big Ten Conference selection as a senior in 2001 after starting every game and leading the Badgers with a career-high 167 tackles (101 solo) while posting four sacks and 17 tackles for a loss... Selected by the media as a first-team all-conference choice as a junior, recording 146 tackles (900 solo), six sacks and 14

PERSONAL: Greisen attended Sturgeon Bay High School in Sturgeon Bay, Wis., where he was a SuperPrep regional All-American and named first-team all-state by the Milwaukee Journal Sentinel as a senior... Brother, Chris, played quarterback for the Arizona Cardinals from 1999-2001... Grandfather, Stan Kramer, played for the Green Bay Packers in 1946... Cousin, Casey Rabach, plays center for the Washington Redskins... Married to Caroline... Nick Greisen was born on Aug. 10, 1979, in Sturgeon Bay, Wis.

	GREISEN'S REGULAR SEASON RECORD														
Year	Club	G	S	UT	Α	TT	S-Yds.	I-Yds.	PD	FF	FR	TD-Int.	TD-FR	S	Pts.
2002	N.Y. Giants	8	1	3	1	4	1-6	0-0	0	1	1	0	0	0	0
2003	N.Y. Giants	15	0	0	0	0	0-0	0-0	0	0	0	0	0	0	0
2004	N.Y. Giants	15	7	53	19	72	2-16	0-0	6	1	1	0	0	0	0
2005	N.Y. Giants	16	12	60	19	79	1-9	0-0	4	2	3	0	0	0	0
2006	Jacksonville	16	10	48	34	82	0-0	1-6	2	0	1	0	0	0	0
2007	Baltimore	14	2	22	16	38	0-0	0-0	0	0	1	0	0	0	0
2008	Baltimore	14	1	5	0	5	0-0	0-0	0	0	0	0	0	0	0
CARE	R TOTALS	98	33	191	89	280	4-31	1-6	12	4	7	0	0	0	0

ADDITIONAL STATISTICS: Special teams tackles — 2002 (3), 2003 (15), 2004 (9), 2005 (10), 2006 (1), 2007 (13), 2008 (12), TOTAL (63). Kickoff returns — 2002 (1 for 12 yds., 12.0 avg.), 2003 (2 for 26 yds., 13.0 avg., 13 LG), TOTAL (3 for 38 yds., 12.7 avg., 13 LG).

	GREISEN'S POSTSEASON RECORD														
Year	Club	G	S	UT	Α	TT	S-Yds.	I-Yds.	PD	FF	FR	TD-Int.	TD-FR	S	Pts.
2002	N.Y. Giants	1	0	1	0	1	0-0	0-0	0	0	0	0	0	0	0
2005	N.Y. Giants	1	1	4	3	7	0-0	0-0	0	0	0	0	0	0	0
2008	Baltimore	3	0	0	0	0	0-0	0-0	0	0	0	0	0	0	0
CARE	AREER TOTALS 5 1 5 3 8 0-0 0-0 0 0 0 0 0 0 0														

ADDITIONAL STATISTICS: Special teams tackles — 2003 (1), 2008 (3), TOTAL (4),

GREISEN'S SINGLE-GAME HIGHS

(Postseason in parentheses)

Sacks — 1, four times, last at Washington, 12/24/05 (none). Sack yards — 9 at Washington, 12/24/05 (none). Interceptions — 1 vs. Dallas, 9/10/06 (none). **Interception return yards** — 6 vs. Dallas, 9/10/06 (none)

NICK GREISEN'S CAREER GAME-BY-GAME

(Victories asterisked)

2002 N	Y. GIANTS (10-6)		TA	CKLE	ES						
Date	Opponent	P/S	UT	Α	TT	S-Yds.	I-Yds.	PD	FF	FR	
Sep 5	vs. San Francisco	Р	0	0	0	0-0	0-0	0	0	0	
Sep 15	at St. Louis*	Р	0	0	0	0-0	0-0	0	0	0	
Sep 22	vs. Seattle*	Р	0	0	0	0-0	0-0	0	0	0	
Games 4	-11			INA	CTIVE						
Dec 1	vs. Tennessee	Р	0	0	0	0-0	0-0	0	0	0	
Dec 8	at Washington*	S	1	0	1	1-6	0-0	0	1	1	
Dec 15	vs. Dallas*	Р	2	1	3	0-0	0-0	0	0	0	
Dec 22	at Indianapolis*	Р	0	0	0	0-0	0-0	0	0	0	
Dec 28	vs. Philadelphia	Р	0	0	0	0-0	0-0	0	0	0	
Regular	Season Totals	8/1	3	1	4	1-6	0-0	0	1	1	
Jan 5	at San Francisco§	P	1	0	1	0-0	0-0	0	0	0	
Postseas	Postseason Totals		1	0	1	0-0	0-0	0	0	0	

SNEC Mi	ld Card Game										
2004 N	I.Y. GIANTS (6-10)		TA	CKLE	S						
Date	Opponent	P/S	UT	Α	TT	S-Yds.	I-Yds.	PD	FF	FR	
Sep 12	at Philadelphia	Р	0	0	0	0-0	0-0	0	0	0	
Sep 19	vs. Washington*	P	0	0	0	0-0	0-0	2	0	0	
Sep 26	vs. Cleveland*	P	0	0	0	0-0	0-0	0	0	0	
Oct 3	at Green Bay*	P	0	0	0	0-0	0-0	0	0	0	
Oct 10	at Dallas*	P	0	0	0	0-0	0-0	0	0	0	
Oct 24	vs. Detroit	S	4	3	7	0-0	0-0	0	0	0	
Oct 31	at Minnesota*	P	5	0	5	0-0	0-0	0	0	0	
Nov 7	vs. Chicago	S	3	5	8	0-0	0-0	2	0	1	
Nov 14	at Arizona	S	4	3	7	0-0	0-0	0	0	0	
Nov 21	vs. Atlanta	S	5	5	10	0-0	0-0	0	0	0	
Nov 28	vs. Philadelphia			INA	CTIVE						
Dec 5	at Washington	P	2	0	2	0-0	0-0	0	0	0	
Dec 12	at Baltimore	P	5	0	5	0-0	0-0	1	0	0	

DENVER BRONCOS												
						Ditoit						
2005 N	I.Y. GIANTS (II-5)		T₽	CKLE	ES							
Date Sep 11 Sep 19 Sep 25 Oct 2 Oct 16 Oct 23 Oct 30 Nov 6 Nov 13 Nov 20 Nov 20 Nov 20 Dec 4 Dec 11 Dec 17 Dec 24 Dec 24 Dec 31	Opponent vs. Arizona* at New Orleans* at San Diego vs. St. Louis* at Dallas vs. Denver* vs. Washington* at San Francisco* vs. Minnesota vs. Philadelphia* at Seattle vs. Dallas* at Philadelphia* at Philadelphia* at Seattle vs. Kansas City* at Washington at Oakland* Season Totals,	P/S PP PP SSSSSSP SSSS SSP SSSS SSP SSSS SSSS SSSS SSSS SSSS SSSS SSSS SSSS	UT 0 0 1 5 8 3 3 2 1 5 2 7 8 8 60	A 1 0 2 4 2 2 1 0 1 3 0 0 2 0 1 0	11 1 0 3 9 10 5 4 2 2 8 2 5 4 7 9 8 7	S-Yds. 0-0 0-0 0-0 0-0 0-0 0-0 0-0 0-0 0-0 0-	I-Yds. 0-0 0-0 0-0 0-0 0-0 0-0 0-0 0-0 0-0 0-	PD 0 0 0 0 1 0 0 1 0 0 1 0 0 1	FF 0 0 1 0 0 0 0 0 0 0 0 0 0 0 0 0 0 0 0	FR 0 0 0 1 1 0 0 0 0 0 0 0 0 0 0 0 0 0 0		
Jan 8	vs. Carolina§	S S	4	3	7	0-0	0-0	Ö	0	Ö		
0	ostseason Totals 1/1 4 3 7 0-0 0-0 0 0											
	ENFC Wild Card Game											
ور 2006	ACKSONVILLE	Ξ (8-8)	T₄	CKLE	ES							

2006 J	ACKSONVILL	E (8-8)	TACKLES								
Date	Opponent	P/S	UT	Α	TT	S-Yds.	I-Yds.	PD	FF	FR	
Sep 10	vs. Dallas*	S	3	1	4	0-0	1-6	1	0	0	
Sep 18	vs. Pittsburgh*	S	3	0	3	0-0	0-0	0	0	0	
Sep 24	at Indianapolis	S	0	1	1	0-0	0-0	0	0	0	
Oct 1	at Washington	Р	5	2	7	0-0	0-0	0	0	0	
Oct 8	vs. N.Y. Jets*	Р	1	2	3	0-0	0-0	0	0	1	
Oct 22	at Houston	S	5	3	8	0-0	0-0	0	0	0	
Oct 29	at Philadelphia*	Р	3	1	4	0-0	0-0	0	0	0	
Nov 5	vs. Tennessee*	S	2	3	5	0-0	0-0	0	0	0	
Nov 12	vs. Houston	Р	6	6	12	0-0	0-0	0	0	0	
Nov 20	vs. N.Y. Giants*	S	2	3	5	0-0	0-0	Ó	Ó	0	
Nov 26	at Buffalo	Š	4	3	7	0-0	0-0	1	Ó	0	
Dec 3	at Miami*	Š	3	3	6	0-0	0-0	0	Ó	0	
Dec 10	vs. Indianapolis*	P	0	2	2	0-0	0-0	0	Ó	0	
Dec 17	at Tennessee	S	3	0	3	0-0	0-0	Ó	Ó	0	
Dec 24	vs. New England	P	1	1	2	0-0	0-0	0	Ó	0	
Dec 31	at Kansas City	S	7	3	10	0-0	0-0	Ō	Ō	Ö	
Regular	Season Totals	16/10	48	34	82	0-0	1-6	2	0	1	

		-,									
2007 B	ALTIMORE (5-11)		T≠	CKLE	S						
Date	Opponent	P/S	UT	Α	TT	S-Yds.	I-Yds.	PD	FF	FR	
Games 1				NO.	T WITH T	EAM					
Sep 23	vs. Arizona*	Р	0	0	0	0-0	0-0	0	0	0	
Sep 30	at Cleveland	Р	0	0	0	0-0	0-0	0	0	0	
Oct 7	at San Francisco*	Р	0	0	0	0-0	0-0	0	0	0	
Oct 14	vs. St. Louis*	Р	0	0	0	0-0	0-0	0	0	0	
Oct 21	at Buffalo	Р	0	0	0	0-0	0-0	0	0	0	
Nov 5	at Pittsburgh	Р	0	0	0	0-0	0-0	0	0	0	
Nov 11	vs. Cincinnati	P	0	0	0	0-0	0-0	0	0	0	
Nov 18	vs. Cleveland	Р	0	0	0	0-0	0-0	0	0	0	
Nov 25	at San Diego	P	0	0	0	0-0	0-0	0	0	0	
Dec 3	vs. New England	Р	0	0	0	0-0	0-0	0	0	0	
Dec 9	vs. Indianapolis	Р	0	0	0	0-0	0-0	0	0	0	
Dec 16	at Miami .	P	5	1	6	0-0	0-0	0	0	0	
Dec 23	at Seattle	S	11	6	17	0-0	0-0	0	0	0	
Dec 30	vs. Pittsburgh*	S	6	9	15	0-0	0-0	0	0	1	
Regular	Season Totals	14/2	22	16	38	0-0	0-0	0	0	1	

Dec 30	vs. Pittsburgh*	S	6	9	15	0-0	0-0	0	0	1	
Regular	Season Totals	14/2	22	16	38	0-0	0-0	0	0	1	
2008 ₺	ALTIMORE (II-			ACKLE	S						
Date_	Opponent	P/S	UŢ	A	ΤŢ	S-Yds.	I-Yds.	PD	FF	FR	
Sep 7	vs. Cincinnati*	S	0	0	0	0-0	0-0	0	0	0	
Games 2				INA	CTIVE						
Oct 5	vs. Tennessee	Р	0	0	0	0-0	0-0	0	0	0	
Oct 12	at Indianapolis	Р	0	0	0	0-0	0-0	0	0	0	
Oct 19	at Miami*'	Р	0	0	0	0-0	0-0	0	0	0	
Oct 26	vs. Oakland*	Р	1	0	1	0-0	0-0	0	0	0	
Nov 2	at Cleveland*	Р	0	0	0	0-0	0-0	0	0	0	
Nov 9	at Houston*	Р	3	0	3	0-0	0-0	0	0	0	
Nov 16	at N.Y. Giants	S	0	0	0	0-0	0-0	0	0	0	
Nov 23	vs. Philadelphia*	Р	0	0	0	0-0	0-0	0	0	0	
Nov 30	at Cincinnati*	Р	0	0	0	0-0	0-0	0	0	0	
Dec 7	vs. Washington*	Р	0	0	0	0-0	0-0	0	0	0	
Dec 14	vs. Pittsburgh	Р	0	0	0	0-0	0-0	0	0	0	
Dec 20	at Dallas*	Р	Ó	Ó	Ó	0-0	0-0	Ó	0	Ō	
Dec 28	vs. Jacksonville*	P	1	0	1	0-0	0-0	0	0	0	
Regular	Season Totals	14/1	5	0	5	0-0	0-0	0-0	0	0	
Jan 4	at Miami* [§] ,	P	0	0	0	0-0	0-0	0	0	0	
Jan 10	at Tennessee*,/T	Р	0	0	0	0-0	0-0	0	0	0	
Jan 18	at Pittsburgh#	Р	0	0	0	0-0	0-0	0	0	0	
	son Totals	3/0	0	0	0	0-0	0-0	0-0	0	0	
8 4 50 140	+			# 150							

§AFC Wild Card Game; †AFC Divisional Playoff Game; #AFC Championship Game

15

5

8

0-0

0-0

0-0

0-0

1-8

1-8

0-0

2-16

13

5

53

19

S

15/7

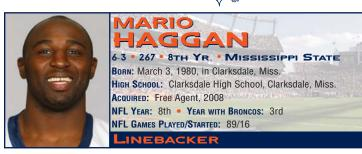
Dec 18

Dec 26

vs. Pittsburgh

at Cincinnati

vs. Dallas* **Regular Season Totals**



HAGGAN AT A GLANCE:

- An eighth-year linebacker who started all 16 games for the first time in his career in 2009, registering a personal-best 55 tackles (45 solo), one sack and three forced fumbles as a team captain for the Broncos.
- Became the first player in the NFL in 24 seasons to start all 16 games in a season after previously playing at least 73 games without a start with his effort for the Broncos in 2009.
- Established himself as one of the top special-teams players in the NFL during his first five professional seasons with Buffalo (2003-07) and in two years with Denver (2008-09), registering 70 career special-teams tackles.
- Posted the seventh-most special-teams stops (49) in the league from 2004-06.
- Saw time in all 16 games during four consecutive seasons (2004-07) with the Bills as one of just five Buffalo players to accomplish that feat.
- Helped Buffalo rank first in the overall NFL special teams rankings compiled by The Dallas Morning News in 2004 and '05.
- Received first-team All-Southeastern Conference honors as a senior at Mississippi State University, where he was a three-year starter.
- Joined the Broncos as a free agent on Nov. 4, 2008.
- Selected by Buffalo in the seventh round (228th overall) of the 2003 NFL Draft.

CAREER TRANSACTIONS: Signed by Buffalo as a draft choice 7/22/03; Waived by Buffalo 9/4/03; Signed by Buffalo (practice squad) 9/8/03; Signed by Buffalo (active roster) 11/14/03; Placed on reserve/suspended list by Commissioner 4/8/08; Suspension lifted by Commissioner 9/30/08; Signed by Denver 11/4/08.



2009: Haggan, a Broncos team captain, became the first player in the NFL since 1985 (Patriots defensive back lvory Sully) to start all 16 games after previously playing at least 73 games without a start... Registered a careerhigh 55 tackles (45 solo), one sack (10 yds.), one pass breakup and three forced fumbles... Tied for fourth on the team with nine special-teams stops... Forced a fumble at K.C. (12/6) that was recovered by cornerback André Goodman for a 30-vard touchdown.

2008: Haggan totaled 20 tackles (16 solo), one sack (1 yd.) and four special-teams stops in eight games (0 starts) with Denver... Joined the club as a free agent on Nov. 4 and played in the final eight games of the year.

2007: Haggan played all 16 games (0 starts) for the fourth consecutive season with Buffalo and had 13 tackles (10 solo) and one sack (2 yds.)... Contributed seven special-teams stops.

2006: Haggan appeared in all 16 games (0 starts) and served as one of the Bills' special-teams captains... Had a team-high 15 special-teams tackles and one defensive tackle.

2005: Haggan played all 16 games (0 starts) for Buffalo, totaling five tackles (3 solo) and 17 special-teams stops... Helped the Bills rank first in the NFL in *The Dallas Morning News*' comprehensive special-teams rankings.

2004: Haggan saw time in all 16 games (0 starts) with Buffalo, registering two tackles (1 solo) and two fumble recoveries... Posted 17 tackles on special teams to help the Bills rank first in the NFL in *The Dallas Morning News*' comprehensive special-teams rankings.

2003: Selected by Buffalo in the seventh round (228th overall) of the 2003 NFL Draft, Haggan appeared in one game for the Bills as a rookie, posting one special-teams tackle in his NFL debut vs. Ind. (11/23)... Began the year on the Bills' practice squad before he was signed to their active roster on Nov. 14.

<u>COLLEGE:</u> Haggan was a three-year starter at Mississippi State University, totaling 359 career tackles (202 solo), 10 sacks, five forced fumbles, two fumble recoveries, four pass breakups and one interception in 40 games (31 starts)... Led the Bulldogs in tackles during each of his three seasons as a starter... Received first-team All-Southeastern Conference honors as a senior after posting a team-high 119 tackles (66 solo)... Named a second-team All-SEC selection as a junior defensive end and as a sophomore linebacker.

PERSONAL: Haggan was a *USA Today* honorable mention All-American at Clarksdale High School in Clarksdale, Miss.... Named first-team all-state (*Jackson Clarion-Ledger*) and was chosen to play in the Mississippi/Alabama

All-Star Game... Led his team to the state Class 4A championship in 1997... Recorded 158 tackles with three fumble recoveries as a senior... Hosted a radio show on FM 103.3 The Edge called "The Specialists" with teammate Josh Stamer during the 2006 season in Buffalo... Majored in sports communication at Mississippi State... Mario Marcell Haggan was born on March 3. 1980. in Clarksdale. Miss.

	HAGGAN'S REGULAR SEASON RECORD													
Year Club	G	S	UT	Α	TT	S-Yds.	I-Yds.	PBU	FF	FR	TD-Int.	TD-FR	S	Pts.
2003 Buffalo	1	0	0	0	0	0-0	0-0	0	0	0	0	0	0	0
2004 Buffalo	16	0	1	1	2	0-0	0-0	0	0	2	0	0	0	0
2005 Buffalo	16	0	3	2	5	0-0	0-0	0	0	0	0	0	0	0
2006 Buffalo	16	0	0	1	1	0-0	0-0	0	0	0	0	0	0	0
2007 Buffalo	16	0	10	3	13	1-2	0-0	0	0	0	0	0	0	0
2008 Denver	8	0	16	4	20	1-1	0-0	0	0	0	0	0	0	0
2009 Denver	16	16	45	10	55	1-10	0-0	1	3	0	0	0	0	0
CAREER TOTALS	89	16	75	21	96	3-13	0-0	1	3	2	0	0	0	0
BRONCOS TOTALS	24	16	61	14	75	2-11	0-0	1	3	0	0	0	0	0

ADDITIONAL STATISTICS: Special teams tackles — 2003 (1), 2004 (17), 2005 (17), 2006 (15), 2007 (7), 2008 (4), 2009 (9), TOTAL (70). Miscellaneous tackles — 2006 (1), TOTAL (1). Kick returns — 2006 (2 for 4 yds., 2.0 avg., 5 LG), TOTAL (2 for 4 yds., 2.0 avg., 5 LG). Punt returns — 2008 (1 for 0 yds.), TOTAL (1 for 0 yds.).

HAGGAN'S SINGLE GAME HIGHS

(Postseason in parentheses)

Sacks — 1, three times, last at Cincinnati, 9/13/09 (none). Sack yards — 10 at Cincinnati, 9/13/09 (none). Interceptions — None (none). Interception return yards — None (none).

MARIO HAGGAN'S CAREER GAME-BY-GAME

	asterisi	

			(Victo	ries astei	'ISKed)					
2003 BUFFALO (6-10)		T₄	CKLE	S						
Date Opponent Sep 7 vs. New England*	P/S	UT	A NO	TT T WITH T	S-Yds.	I-Yds.	PBU	FF	FR	
Games 2-9				ACTICE S						
lov 16 vs. Houston				CTIVE						
lov 23 vs. Indianapolis	Р	0	0	0	0-0	0-0	0	0	0	
Games 12-16				CTIVE						
Regular Season Totals	1/0	0	0	0	0-0	0-0	0	0	0	
2004 BUFFALO (9-7)	2.0		CKLE							
Date Opponent	P/S P	UŢ	A 0	ΤŢ	S-Yds . 0-0	I-Yds. 0-0	PBU 0	FF	FR	
Games 1-7 Nov 7 vs. N.Y. Jets*	P	0	0	0	0-0	0-0	0	0	0 1	
ames 9-12	P	0	0	ő	0-0	0-0	0	Ö	Ó	
Dec 12 vs. Cleveland*	P	Õ	ĭ	ĭ	0-0	0-0	Õ	Õ	Õ	
Dec 19 at Cincinnati*	P	Ō	Ó	Ó	0-0	0-0	Ō	Ō	Ť	
Dec 26 at San Francisco*	P	1	0	1	0-0	0-0	0	0	0	
Jan 2 vs. Pittsburgh	P	0	0	0	0-0	0-0	0	0	0	
Regular Season Totals	16/0	1	1	2	0-0	0-0	0	0	2	
2005 BUFFALO (5-11)		TA	CKLE							
late Opponent	P/S	UŢ	A	TŢ	S-Yds.	I-Yds.	PBU	FF	FR	
Sames 1-2	P	1	0	1	0-0	0-0	0	0	0	
Games 3-4 Oct 9 vs. Miami*	P P	0	0	0 1	0-0 0-0	0-0 0-0	0 0	0	0	
Oct 9 vs. Miami* Games 6-10	P P	0	0	0	0-0	0-0	0	0	0	
Nov 27 vs. Carolina	P	1	0	1	0-0	0-0	0	0	0	
Dec 4 at Miami	P	Ó	Ô	Ó	0-0	0-0	ő	ő	ő	
Dec 11 vs. New England	P	Õ	ĭ	ĭ	0-0	0-0	Ŏ	Õ	Õ	
Games 14-16	P	Ö	Ó	Ó	0-0	0-0	Ö	Ö	Ö	
Regular Season Totals	16/0	3	2	5	0-0	0-0	0	0	0	
2006 BUFFALO (7-9)		T.A	CKLE	ES						
ate Opponent	P/S	UT	Α	TT	S-Yds.	I-Yds.	PBU	FF	FR	
Sames 1-4	P	0	0	0	0-0	0-0	0	0	0	
Oct 8 at Chicago	P	0	1	1	0-0	0-0	0	0	0	
Sames 6-16	P	0	0	0	0-0	0-0	0	0	0	
legular Season Totals	16/0	0	1	1	0-0	0-0	0	0	0	
2007 BUFFALO (7-9)	D.(0		CKLE		0. V-1-	LVd-	DDU		ED	
Opponent Sep 9 vs. Denver	P/S P	UŢ	A 1	ΤŢ	S-Yds . 0-0	I-Yds . 0-0	PBU 0	FF 0	FR 0	
Sep 9 vs. Denver Sep 16 at Pittsburgh	P	2 1	i	3 2	0-0	0-0	0	0	0	
Sep 23 at New England	P	i	Ó	1	0-0	0-0	0	0	0	
Sep 30 vs. N.Y. Jets*	P	2	0	2	0-0	0-0	0	0	0	
Games 5-11	P	Ō	ŏ	Õ	0-0	0-0	Ŏ	ŏ	ő	
Dec 2 at Washington*	P	ĭ	ŏ	ĭ	1-2	0-0	ŏ	ŏ	ŏ	
Games 13-14	Р	0	0	0	0-0	0-0	0	0	0	
Dec 23 vsN.Y. Giants	P	2 1	Ō	2	0-0	0-0	0	0	0	
Dec 30 at Philadelphia	Р		1		0-0	0-0	0	0	0	
Regular Season Totals	16/0	10	3	13	1-2	0-0	0	0	0	

S-Yds. I-Yds. PBU Opponent P/S SUSPENDED BY COMM Games 1-4 SIONER Games 5-8 NOT WITH TEAM Games 9-10 Λ 0 **N-N** Λ Nov 23 vs. Oakland 0-0 0-0 Nov 30 at N.Y. Jets' 0-0 1-1 Õ vs. Kansas City 0-0 0-0 0 0 Dec 7 0 0-0 0-0 Dec 14 at Carolina 0 0 n Dec 21 vs. Buffalo 0-0 0-0 0 0 0 Dec 28 at San Diego 0-0 0-0 0 0 0 Regular Season Totals 8/0 16 20 1-1 0-0 0 0 0

2009 D	DENVER (8-8)		T/A	CKLE	ES						
Date	Opponent	P/S	UT	Α	TT	S-Yds.	I-Yds.	PBU	FF	FR	
Sep 13	at Cincinnati*	S	2	1	3	1-10	0-0	0	0	0	
Sep 20	vs. Cleveland*	S	1	0	1	0-0	0-0	0	0	0	
Sep 27	at Oakland*	S	1	1	2	0-0	0-0	0	1	0	
Oct 4	vs. Dallas*	S	3	1	4	0-0	0-0	0	0	0	
Oct 11	vs. New England*	S	1	0	1	0-0	0-0	0	0	0	
Oct 19	at San Diego*	S	2	1	3	0-0	0-0	0	0	0	
Nov 1	at Baltimore	S	3	1	4	0-0	0-0	0	0	0	
Nov 9	vs. Pittsburgh	S	4	1	5	0-0	0-0	0	0	0	
Nov 15	at Washington	S	0	0	0	0-0	0-0	0	0	0	
Nov 22	vs. San Diego	S	5	0	5	0-0	0-0	0	0	0	
Nov 26	vs. N.Y. Giants*	S	5	0	5	0-0	0-0	0	1	0	
Dec 6	at Kansas City*	S	4	0	4	0-0	0-0	0	1	0	
Dec 13	at Indianapolis	S	2	2	4	0-0	0-0	1	0	0	
Dec 20	vs. Oakland	S	3	0	3	0-0	0-0	0	0	0	
Dec 27	at Philadelphia	S	6	1	7	0-0	0-0	0	0	0	
Jan 3	vs. Kansas City	S	3	1	4	0-0	0-0	0	0	0	
Regular	Regular Season Totals		45	10	55	1-10	0-0	1	3	0	



HALL AT A GLANCE:

- A second-year running back who enters his first season with the Broncos in 2010 after seeing time on Buffalo's roster during his first two years in the NFL.
- Spent the majority of his two professional seasons on the Bills' practice squad and was signed to their active roster for the final week of the 2008 season as a rookie.
- Competed on the Bills' practice squad for the duration of the 2009 season.
- Finished his collegiate career at the University of Mississippi after seeing time at Northeast Mississippi Community College (2005), Troy University (2004) and Wake Forest University (2003).
- Joined the Broncos as a free agent on Feb. 8, 2010.
- Entered the NFL with Buffalo as a college free agent on May 2, 2008.

CAREER TRANSACTIONS: Signed by Buffalo as a college free agent 5/2/08; Waived by Buffalo 8/30/08; Signed by Buffalo (practice squad) 9/1/08; Signed by Buffalo (active roster) 12/26/08; Waived by Buffalo 9/5/09; Signed by Buffalo (practice squad) 9/7/09; Signed by Denver 2/8/10.



2009: Hall competed on Buffalo's practice squad for the entire season.

2008: Hall, who entered the NFL with Buffalo as a college free agent on May 2, competed on the Bills' practice squad for the first 16 weeks of the season before he was signed to their active roster on Dec. 26... Dressed but did not play in the Bills' season finale vs. Buf. (12/28).

COLLEGE: Hall finished his career at the University of Mississippi (2006-07) after seeing time at Northeast Mississippi Community College (2005), Troy University (2004) and Wake Forest University (2003)... Totaled 416 yards on 85 carries (4.9 avg.) with one touchdown while adding 149 yards on 15 receptions (9.9 avg.) with one score in 23 games during his two seasons at Mississippi... Chosen as an all-state player at Northeast Mississippi

Community College in 2005 and earned the Offensive Backs Most Valuable Player Award after passing for 1,003 yards with 10 touchdowns while rushing for nearly 300 yards... Led the Tigers to their first-ever bowl appearance in 2005 when the team was undefeated (7-0) in a season shortened by Hurricane Katrina... Worked on Troy's scout team while having to sit out due to NCAA transfer rules in 2004... Redshirted as a true freshman at Wake Forest in 2003.

PERSONAL: Hall attended Milton High School in Orlando, Fla., where he ranked No. 45 on the *Orlando Sentinel's* Top 100 Florida prospects list... Compiled 5,646 passing yards and 61 touchdowns while completing 357-of-650 pass attempts during his career... Totaled 476 carries for 2,534 yards (5.3 avg.) with 31 touchdowns... Led the team to the district championship as a junior... Majored in exercise science at Mississippi... Bruce Tarahn Christopher Hall was born on March 18, 1985, in Milton, Fla.

HALL'S REGULAR SEASON RECORD

RUSHING RECEIVING SCORING No. Yds. Avg. LG TD Year Club G Yds. Ava. LG TD TD TDr TDp TDrt 2pt Pts. 2008 Buffalo 0 0 0 0.0 0 0 0.0 0 0 0 Ö 0 0 0 2009 Buffalo PRACTICE SQUAD CAREER TOTALS 0.0



HARRIS AT A GLANCE:

- A fourth-year player who received All-Pro honors from *Sports Illustrated* (Peter King) in 2008 and has allowed just 3.5 sacks in 24 career starts at right tackle according to Stats Inc.
- Started eight games for Denver at right tackle in 2009 and allowed only one sack (Stats Inc.) before he was placed on injured reserve with a toe injury.
- Earned the first All-Pro recognition of his career in 2008, a season in which he played all 1,019 offensive snaps at right tackle for the Broncos in his first year as a starter.
- Credited with allowing just 2.5 sacks in 2008 according to Stats Inc. to help the Broncos set a franchise single-season record and tie for first in the NFL with only 12 sacks allowed.
- Blocked for a Denver offense that ranked third in the NFL in yards per rush (4.8) in 2008 despite placing a league-high seven running backs on injured reserve.
- Appeared in 11 games for Denver primarily on special teams as a rookie in 2007.
- Started all 45 career games played as a four-year starter at the University of Notre Dame, where he started at left tackle during his final three seasons after beginning his collegiate career at right tackle.
- Named Notre Dame's top offensive lineman (Westwood One/Guardian Life Insurance Guardian of the Year Award) following his senior and sophomore seasons.
- Selected by the Broncos in the third round (70th overall) of the 2007 NFL Draft.

CAREER TRANSACTIONS: Signed by Denver as a draft choice 7/26/07; Placed on injured reserve (toe) by Denver 12/9/09.



2009: Harris started all of the eight games (8 starts) he played for the Broncos before he was placed on injured reserve on Dec. 9 with a toe injury... Gave up one sack according to Stats Inc... Started Denver's first seven games at right tackle before being declared inactive (toe) in Games 8-11... Returned as a starter at K.C. (12/6) but left the game in the first half with a toe injury that ended his season.

2008: Harris, in his first year as a starter, started all 16 games at right tackle for Denver and played all 1,019 offensive snaps for the club... Named an All-Pro by *Sports Illustrated* (Peter King)... Credited with allowing just 2.5 sacks according to Stats Inc., helping Denver set a club single-season record with 12 sacks allowed that tied for the fewest in the NFL... Called for only two penalties (1 false start, 1 holding)... Blocked for a Denver offense that ranked third in the NFL in yards per rush (4.8) despite placing a league-high seven running backs on injured reserve... Helped the Broncos total the second-most yards (6,333) for a season in club history and rank second in the league in yards per game (395.8).

2007: Selected by the Broncos in the third round (70th overall) of the 2007 NFL Draft, Harris played primarily on special teams in 11 games (0 starts) as a rookie... Saw time in each of Denver's final 11 games... Missed most of the preseason and was declared inactive for the first five games of the season after having back surgery.

<u>COLLEGE:</u> Harris was a four-year starter at the University of Notre Dame, where he started all 45 career games played in consecutive fashion... Started his final 37 games at left tackle after beginning his career at right tackle... Named Notre Dame's top offensive lineman (Westwood One/Guardian Life Insurance Guardian of the Year Award) as a senior and sophomore... Blocked for Fighting Irish passer Brady Quinn during his final three years as the quarterback finished his collegiate career setting 36 school records... Became only the third true freshman in school annals to start on the offensive line when he started the final eight games at right tackle that year.

PERSONAL: Harris was a *USA Today* first-team All-American as a senior at Cretin-Derham Hall High School in St. Paul, Minn... Started for three seasons on both the offensive and defensive lines... Helped his team go 10-2 as a senior and reach the state quarterfinals... Named to the 10-member Super Prep team by the *Minneapolis Star-Tribune* that year... Did not allow a sack in either of his final two seasons, earning all-state and all-metro honors... Posted 46 tackles and 11 sacks at defensive tackle as a senior... Played in the U.S. Army All-American Game in San Antonio... Earned two varsity letters and was an all-conference selection in wrestling... Harris' father, Kevin, played football at Wisconsin-Stout... A devout Muslim... Majored in political science and economics at Notre Dame... Ryan Emerson Wilcox Harris was born on March 11, 1985, in Minneapolis.

REGULAR	

Year	Club	G	S
2007	Denver	11	(
2008	Denver	16	16
2009	Denver	8	8
CARE	ER TOTALS	35	24

ADDITIONAL STATISTICS: Miscellaneous tackles — 2008 (3), TOTAL (3).



HILL AT A GLANCE:

- A 10th-year safety who has started at least 10 games in six of the last seven seasons while seeing time with Denver (2009), Miami (2006-08), Oakland (2005) and Arizona (2001-04) during his NFL career.
- Started 99 games for his career, opening up 57 games at safety and 42 contests at cornerback.
- Ranked fifth on the Broncos with 59 tackles and had two sacks along with two interceptions in 2009 as a 15-game starter for a defense that ranked third in the league against the pass (186.3 ypg.).
- Began his NFL career as a cornerback before seeing the majority of his playing time as a safety beginning in 2006 with the Dolphins.
- Notched a personal-best 86 tackles (72 solo) as a 13-game starter for the Raiders in 2005.
- Totaled a career-high five interceptions (119 yds.) with the Cardinals in 2003 that tied for sixth among NFC cornerbacks for the year.
- Received first-team All-Big Ten Conference honors as a senior at Michigan State University, where he started 35 games (all at cornerback) for his career.
- Joined the Broncos as an unrestricted free agent on March 2, 2009.
- Selected by Arizona in the seventh round (202nd overall) of the 2001 NFL Draft.

CAREER TRANSACTIONS: Signed by Arizona as a draft choice 6/5/01; Signed by Oakland as an unrestricted free agent 4/12/05; Signed by Miami as an unrestricted free agent 3/17/06; Placed on injured reserve (right knee) by Miami 10/24/07; Signed by Denver as an unrestricted free agent 3/2/09.



2009: Hill played 15 games (all starts) and ranked fifth on the Broncos with 59 tackles (44 solo) while posting two sacks (8 yds.), two interceptions (18 yds.), six pass breakups and one forced fumble... Helped Denver rank third in the league by allowing only 186.3 passing yards per game...Recorded one sack and one forced fumble vs. Dal. (10/4)... Led Denver with three pass breakups and had his second interception of the season at K.C. (12/6).

*denotes win (Hill's teams are 9-7, including postseason, in games in which he records an interception.)

		,
QB	INTs	Dates
Marc Bulger	3	2 vs. Stl., 11/23/03, 1 at Stl., 11/30/08*
Quincy Carter	2	1 vs. Dal., 10/20/02*, 1 at Dal., 10/5/03
Matt Cassel	2	1 vs. N.E., 11/23/08, 1 at K.C., 12/6/09*
Jon Kitna	2	1 vs. Cin., 11/2/03*, 1 at Det., 11/23/06*
Jason Campbell	1	at Was., 9/9/07
Trent Dilfer	1	at Sea., 12/21/03
Charlie Frye	1	vs. Cle., 12/18/05
Jeff Garcia	1	vs. S.F., 12/21/02
Rex Grossman	1	at Chi., 11/5/06*
Matt Hasselbeck	1	vs. Sea., 10/24/04*
JaMarcus Russell	1	at Oak., 9/27/09*
Tyler Thigpen	1	at K.C., 12/21/08*

2008: Hill ranked third on the Dolphins with 75 tackles (60 solo) and had three interceptions (34 yds.) in 16 games (15 starts) at free safety... Added four pass breakups and three special-teams tackles... Made his postseason debut in an AFC Wild Card Game vs. Bal. (1/4), registering two tackles in a start against the Ravens... Matched a career high with 11 tackles (7 solo) vs. S.F. (12/14).

2007: Hill recorded 32 tackles (26 solo), one interception (24 yds.), two pass breakups and one forced fumble in seven games (all starts) for Miami at the safety position... Suffered a torn anterior cruciate ligament in his right knee in the second quarter vs. N.E. (10/21) and was placed on injured reserve on Oct. 24.

2006: Hill started all 16 games (all at free safety) for the first time in his career and placed third on Miami with 83 tackles (61 solo) that led the club's secondary... Had two interceptions (33 yds.), nine pass breakups and one fumble recovery, which he returned for a 48-yard touchdown, vs. Min. (11/19)... Added three special-teams stops.

2005: Hill totaled a career-high 86 tackles (72 solo) along with one interception and five pass breakups in 16 games (13 starts) for Oakland... Started three games at free safety and 10 contests as the nickel cornerback... Had two 10-tackle games vs. Den. (11/13) and vs. Mia (11/27)... Posted three special-teams stops for the year.

2004: Hill played 13 games (10 starts) at cornerback for Arizona, collecting 45 tackles (38 solo), one interception (12 yds.), one sack (2 yds.), 10 pass breakups and one forced fumble... Was inactive for the final two games of the year with a back injury.

2003: Hill started all 14 of his games played for Arizona at left cornerback, totaling a personal-best five interceptions (119 yds.) that tied for sixth among NFC players at his position and ranked second among all Cardinals... Added 58 tackles (47 solo), two sacks (6 yds.), 11 pass breakups and one forced fumble... Recorded two interceptions (96 yds.), including one that he returned 70 yards for a touchdown vs. Stl. (11/23)... Inactive for two games (Games 12-13) with a sprained ankle.

2002: Hill played 14 games (7 starts) for the Cardinals at cornerback, registering 56 tackles (52 solo), two interceptions (4 yds.), one sack (8 yds.), eight pass breakups and two fumble recoveries... Made seven tackles on special teams... Intercepted his first career pass (Quincy Carter) vs. Dal. (10/20).

2001: Selected by Arizona in the seventh round (202nd overall) of the 2001 NFL Draft, Hill played 14 games (1 start) as a rookie and posted 22 tackles (16 solo), 0.5 sacks (2.5 yds.), two pass breakups and three special-teams stops... Inactive for two games (Games 14-15) with a hamstring injury.

<u>COLLEGE:</u> Hill was a three-year letterman at Michigan State University, where he started all 35 games played at right cornerback... Finished his career with 182 tackles, nine interceptions and 36 pass breakups... Named first-team All-Big Ten Conference by several outlets as a senior when he posted 71 tackles, three interceptions and 11 pass breakups... Received honorable mention All-Big Ten accolades the previous year when he totaled 57 tackles, one interception and 13 pass breakups as a junior.

PERSONAL: Hill started all four years at defensive back at Chadsey High School in Detroit, where he was named to the school's academic honor roll twice... Was part of the Dolphins' "All-Community Team" in 2006, donating 20 tickets for every home game through his foundation to the South Florida YMCA... Donated a block of tickets to various high school student-athletes in 2007 with the Dolphins... Hosted eight R.A.P. (Reaching and Accessing People) sessions at Miami high schools in 2006... Hosted a back-to-school event in Liberty City while in Miami.. Sponsored 21 children from the Family Resource Center, which cares for kids in the foster care system in Miami, for the holidays... Took part in the Souper Bowl of Caring project... Voted as the recipient of the Dolphins' 2006 "Nat Moore Community Service Award"... Participated in events that benefit the Cooperative Feeding Program as well as Habitat for Humanity... Brother, Ray, also played at Michigan State and with the Miami Dolphins... Majored in merchandising management at Michigan State... Renaldo Hill was born on Nov. 12. 1978. in Detroit.

			Н	ILL'S	5 R	EGU	LAR S	SEAS	ON F	REC	OF	RD.			
Year	Club	G	S	UT	Α	TT	S-Yds.	I-Yds.	PBU	FF	FR	TD-Int.	TD-FR	S	Pts.
2001	Arizona	14	1	16	6	22	0.5-2.5	0-0	2	0	0	0	0	0	0
2002	Arizona	14	7	52	4	56	1-8	2-4	8	0	2	0	0	0	0
2003	Arizona	14	14	47	11	58	2-6	5-119	11	1	0	1	0	0	6
2004	Arizona	13	10	38	7	45	1-12	1-2	10	1	0	0	0	0	0
2005	Oakland	16	13	72	14	86	0-0	1-0	5	0	0	0	0	0	0
2006	Miami	16	16	61	22	83	0-0	2-33	9	0	1	0	1	0	6
2007	Miami	7	7	26	6	32	0-0	1-24	2	- 1	0	0	0	0	0
2008	Miami	16	15	60	15	75	0-0	3-34	4	0	0	0	0	0	0
2009	Denver	15	15	44	15	59	2-8	2-18	6	- 1	0	0	0	0	0
CARE	ER TOTALS	125	98	416	100	516	6.5-36.5	17-234	57	4	3	1	1	Ó	12
BRON	COS TOTAL	S 15	15	44	15	59	2-8	2-18	6	- 1	Ö	0	0	Ō	0

ADDITIONAL STATISTICS: Special teams tackles — 2001 (3), 2002 (7), 2005 (3), 2006 (3), 2008 (3), TOTAL (19). Returned an interception 70 yards for a touchdown vs. St. Louis (11/23/03) and scored on a 48-yard fumble recovery vs. Minnesota (11/19/06).



			HIL	L'S	POS	STSE	ASON	RE	CO	RD				
Year Club	G	S	UT	Α	TT	S-Yds.	I-Yds.	PBU	FF	FR	TD-Int.	TD-FR	S	Pts
2008 Miami	1	1	2	0	2	0-0	0-0	0	0	0	0	0	0	
CAREER TOTALS	1	1	2	0	2	0-0	0-0	0	0	0	0	0	0	

(Postseason in parentheses)

HILL'S MULTIPLE-INTERCEPTION GAMES (I)

*denotes win (Hill's teams are 0-1 when he records more than one interception in a game.)

Date

I-Yds. 2-96

Opponent vs. St. Louis 11/23/03

	RENA	ALDO	HILL	's c	ARE	ER GA	ME-B	Y-GA	ME		
				(Victo	ries aste	risked)					
	RIZONA (7-9)			CKLE							
Date	Opponent	P/S	UT	A 0	TT	S-Yds . 0-0	I-Yds. 0-0	PBU	FF	FR	
Games 1 Oct 14	at Chicago	P P	0	0	0 0	0-0	0-0	0 1	0	0	
Oct 21	vs. Kansas City*	P	Ö	1	1	0-0	0-0	Ó	ő	0	
Oct 28	at Dallas	P	Ŏ	Ó	Ó	0-0	0-0	Ŏ	Ŏ	Ŏ	
Nov 4	vs. Philadelphia	Р	4	1	5	0.5-2.5	0-0	0	0	0	
Nov 11	vs. N.Y. Giants	P	0	0	0	0-0	0-0	1	0	0	
Nov 18 Nov 25	vs. Detroit*	P P	1 1	1 0	2 1	0-0 0-0	0-0 0-0	0	0	0	
Dec 2	at San Diego* at Oakland*	P	i	1	2	0-0	0-0	0	0	0	
Dec 2	vs. Washington	P	4	i	5	0-0	0-0	0	0	0	
Dec 15	at N.Y. Giants	S	3	1	4	0-0	0-0	Ō	Ö	Ō	
Games 1		_			CTIVE					_	
Jan 6	at Washington	P	2	0	2	0-0	0-0	0	0	0	
	Season Totals	14/1	16	6	22	0.5-2.5	0-0	2	0	0	
2002 A Date	Opponent	P/S	UT	CKLE A	TT	S-Yds.	I-Yds.	PBU	FF	FR	
Sep 8	at Washington	1 / 5	2	Ô	2	0-0	0-0	0	0	0	
Sep 15	at Seattle*	P	3	Ö	3	0-0	0-0	Ö	0	Ö	
Sep 22	vs. San Diego	Р	8	1	9	0-0	0-0	1	0	0	
Sep 29	vs. N.Y. Giants*	S	5	0	5	0-0	0-0	1	0	0	
Oct 6 Oct 20	at Carolina* vs. Dallas*	S S	4 8	1 0	5 8	0-0 0-0	0-0 1-3	1	0	2	
Oct 27	at San Francisco	S	2	0	2	0-0	0-0	i	0	0	
Nov 3	vs. St. Louis			INA	CTIVE						
Nov 10	vs. Seattle	P	0	0	0	0-0	0-0	0	0	0	
Nov 17 Nov 24	at Philadelphia vs. Oakland	Р	1	0	.CTIVE	0-0	0-0	0	0	0	
Dec 1	at Kansas City	S	3	0	3	0-0	0-0	0	0	0	
Dec 8	vs. Detroit*	Š	4	ő	4	0-0	0-0	2	ŏ	ŏ	
Dec 15	at St. Louis	Р	3	0	3	1-8	0-0	0	0	0	
Dec 21	vs. San Francisco	S	8	1	9	0-0	1-1	1	0	0	
Dec 29	at Denver	P	1	1	2	0-0	0-0	0	0	0	
	Season Totals	14/7	52	4	56	1-8	2-4	8	0	2	
2003 A	Opponent	P/S	UT	CKLE A	TT	S-Yds.	I-Yds.	PBU	FF	FR	
Sep 7	at Detroit		3	0	3	0-0	0-0	0	0	0	
Sep 14	vs. Seattle	S	1	0	1	0-0	0-0	1	0	0	
Sep 21	vs. Green Bay*	S	0	1	1	0-0	0-0	0	0	0	
Sep 28 Oct 5	at St. Louis at Dallas	S	7 1	0 1	7 2	1-4 0-0	0-0 12	0 1	0	0	
Oct 12	vs. Baltimore	S S S S S S	2	i	3	0-0	0-0	i	0	0	
Oct 26	vs. San Francisco*	Š	4	3	7	0-0	0-0	ò	ŏ	ŏ	
Nov 2	vs. Cincinnati*	\$ \$ \$	2	0	2	1-2	1-7	2	1	0	
Nov 9	at Pittsburgh	S	4	1	5	0-0	0-0	0	0	0	
Nov 16	at Cleveland	S S	9	2	11	0-0	0-0	0 2	0	0	
Nov 23 Games 1	vs. St. Louis	5	3		.CTIVE	0-0	2-96	2	U	U	
Dec 14	vs. Carolina	S	2	0	2	0-0	0-0	1	0	0	
Dec 21	at Seattle	S	3	2	5	0-0	1-18	1	0	0	
Dec 28	vs. Minnesota*	S	6	0	6	0-0	0-0	2	0	0	

					γ -						
	RIZONA (6-10)			ACKLE	ES						
Date Sep 12	Opponent at St. Louis	P/S	UT 1	A 0	TT 1	S-Yds. 0-0	I-Yds. 0-0	PBU 1	FF 0	FR 0	
Sep 19	vs. New England	•		INA	CTIVE						
Sep 26 Oct 3	at Atlanta vs. New Orleans*	P P	0 2	0	0 2	0-0 0-0	0-0 0-0	0	0 0	0	
Oct 10	at San Francisco	S	5	2	7	0-0	0-0	0	0	0	
Oct 24	vs. Seattle*	S	3	0	3	0-0	1-2	2	0	0	
Oct 31 Nov 7	at Buffalo at Miami*	S S	2 6	0 4	2 10	0-0 0-0	0-0 0-0	1 0	0	0	
Nov 14	vs. N.Y. Giants*	\$ \$ \$	4	0	4	0-0	0-0	0	0	0	
Nov 21 Nov 28	at Carolina vs. N.Y. Jets	S	2 6	1 0	3 6	0-0 0-0	0-0 0-0	3 0	0 1	0 0	
Dec 5	at Detroit	S	5	0	5	0-0	0-0	2	0	0	
Dec 12 Dec 19	vs. San Francisco vs. St. Louis*	S S	0 2	0	0 2	0-0 1-12	0-0 0-0	0 1	0	0	
Games 1		3	۷		CTIVE	1-12	0-0	'	U	U	
Regular S	Season Totals	13/10	38	7	45	1-12	1-2	10	1	0	
	AKLAND (4-12)		T/	ACKLE					_		
Date Sep 8	Opponent at New England	P/S P	UT 1	A 2	TT 3	S-Yds . 0-0	I-Yds. 0-0	PBU 0	FF 0	FR 0	
Sep 18	vs. Kansas City	S	2	0	2	0-0	0-0	0	0	0	
Sep 25 Oct 2	at Philadelphia vs. Dallas*	S P	4	0	4	0-0 0-0	0-0 0-0	1 0	0	0	
Oct 16	vs. San Diego	S	3	0	3	0-0	0-0	1	0	0	
Oct 23	vs. Buffalo*	Р	5	0	5	0-0	0-0	1	0	0	
Oct 30 Nov 6	at Tennessee* at Kansas City	S	6 5	2	8 5	0-0 0-0	0-0 0-0	0 1	0	0	
Nov 13	vs. Denver	\$ \$ \$ \$ \$ \$ \$ \$ \$ \$	9	1	10	0-0	0-0	Ö	Ö	0	
Nov 20 Nov 27	at Washington* vs. Miami	S	4 8	0 2	4 10	0-0 0-0	0-0 0-0	0	0 0	0	
Dec 4	at San Diego	S	5 5	2	7	0-0	0-0	Ö	0	0	
Dec 11	at N.Y. Jets	S	5	0	5	0-0	0-0	0	0	0	
Dec 18 Dec 24	vs. Cleveland	5	3	2	5	0-0	1-0	1	0	0	
DCC 24	at Denver	8	4	3	7	0-0	0-0	U	U	U	
Dec 31	at Denver N.Y. Giants	S S	4	3 0	4	0-0	0-0	0	0	0	
Dec 31 Regular S	N.Y. Giants Season Totals	S 16/13	4 72	0 14							
Dec 31 Regular S	N.Y. Giants Season Totals	S 16/13	72 T/	0 14 ACKLE	86 ES	0-0 0-0	0-0 1-0	5 5	0 0	0 0	
Dec 31 Regular S 2006 M Date	N.Y. Giants Season Totals IIAMI (6-10) Opponent	S 16/13 P/S	72 T/ UT	14 ACKLE	4 86 ES	0-0 0-0 S-Yds.	0-0 1-0 I-Yds.	0 5 PBU	0 0 FF	0 0 FR	
Dec 31 Regular S 2006 M Date Sep 7 Games 2-	N.Y. Giants Season Totals IIAMI (6-10) Opponent at Pittsburgh -3	S 16/13 P/S S S	4 72 UT 5 3	0 14 CKLE A 1 3	4 86 TT 6 6	0-0 0-0 S-Yds. 0-0 0-0	0-0 1-0 I-Yds. 0-0 0-0	0 5 PBU 0 0	0 0 FF 0 0	0 0 FR 0 0	
Dec 31 Regular 3 2006 M Date Sep 7 Games 2- Oct 1	N.Y. Giants Season Totals IIAMI (6-10) Opponent at Pittsburgh -3 at Houston	S 16/13 P/S S S	4 72 UT 5 3 2	0 14 ACKLE A 1 3 0	4 86 TT 6 6 2	0-0 0-0 S-Yds. 0-0 0-0 0-0	0-0 1-0 I-Yds. 0-0 0-0 0-0	0 5 PBU 0 0 0	0 0 FF 0 0 0	0 0 FR 0 0	
Dec 31 Regular 3 2006 M Date Sep 7 Games 2- Oct 1 Oct 8 Oct 15	N.Y. Giants Season Totals IIAMI (6-10) Opponent at Pittsburgh -3	S 16/13 P/S S S S	4 72 UT 5 3 2 3 8	0 14 A 1 3 0 2 1	4 86 TT 6 6 2 5 9	0-0 0-0 S-Yds. 0-0 0-0 0-0 0-0	0-0 1-0 I-Yds. 0-0 0-0 0-0 0-0 0-0	0 5 PBU 0 0	0 0 FF 0 0 0 0	0 0 FR 0 0 0 0	
Dec 31 Regular S 2006 M Date Sep 7 Games 2- Oct 1 Oct 8 Oct 15 Oct 22	N.Y. Giants Season Totals IIAMI (6-10) Opponent at Pittsburgh -3 at Houston at New England at N.Y. Jets vs. Green Bay	S 16/13 P/S S S S	72 UT 5 3 2 3 8 4	0 14 A 1 3 0 2 1 0	4 86 TT 6 6 2 5 9 4	0-0 0-0 S-Yds. 0-0 0-0 0-0 0-0 0-0	0-0 1-0 I-Yds. 0-0 0-0 0-0 0-0 0-0	9 PBU 0 0 0 0 0 0 1	0 0 FF 0 0 0 0 0	0 FR 0 0 0 0 0	
Dec 31 Regular 3 2006 M Date Sep 7 Games 2- Oct 1 Oct 8 Oct 15	N.Y. Giants Season Totals IIAMI (6-10) Opponent at Pittsburgh -3 at Houston at New England at N.Y. Jets vs. Green Bay at Chicago*	S 16/13 P/S S S S S S S	4 72 UT 5 3 2 3 8 4 5	0 14 A 1 3 0 2 1 0 0	4 86 TT 6 6 2 5 9 4 5	0-0 0-0 S-Yds. 0-0 0-0 0-0 0-0	0-0 1-0 I-Yds. 0-0 0-0 0-0 0-0 0-0 0-0 1-12	9 PBU 0 0 0 0 0 0 1 1 1	0 0 FF 0 0 0 0 0	0 0 FR 0 0 0 0 0	
Dec 31 Regular \$ 2006 M Date Sep 7 Games 2- Oct 1 Oct 8 Oct 15 Oct 22 Nov 5 Nov 12 Nov 19	N.Y. Giants Season Totals IIAMI (6-10) Opponent at Pittsburgh -3 at Houston at New England at N.Y. Jets vs. Green Bay at Chicago* vs. Kansas City* vs. Minnesota*	S 16/13 P/S S S S S S S	72 UT 5 3 2 3 8 4 5 3	0 14 A 1 3 0 2 1 0 0 2 3	4 86 TT 66 6 2 5 9 4 5 5 5	0-0 0-0 S-Yds. 0-0 0-0 0-0 0-0 0-0 0-0 0-0 0-	0-0 1-0 1-7ds. 0-0 0-0 0-0 0-0 0-0 1-12 0-0 0-0	9	FF 0 0 0 0 0 0 0 0 0 0 0 0 0 0 0 0 0 0	0 0 FR 0 0 0 0 0 0 0	
Dec 31 Regular S 2006 M Date Sep 7 Games 2- Oct 1 Oct 8 Oct 15 Oct 22 Nov 5 Nov 12 Nov 19 Nov 23	N.Y. Giants Season Totals IIAMI (6-10) Opponent at Pittsburgh -3 at Houston at New England at N.Y. Jets vs. Green Bay at Chicago* vs. Kansas City* vs. Minnesota* at Detroit*	S 16/13 P/S S S S S S S	72 UT 5 3 2 3 8 4 5 3	0 14 A 1 3 0 2 1 0 0 2 1 0 0 2 3	4 86 TT 66 2 5 9 4 5 5 5 5 2	0-0 0-0 S-Yds. 0-0 0-0 0-0 0-0 0-0 0-0 0-0 0-	0-0 1-0 1-Vds. 0-0 0-0 0-0 0-0 0-0 1-12 0-0 0-0 1-21	PBU 0 0 0 0 0 1 1 0 0 2 3	0 0 FF 0 0 0 0 0 0 0 0	FR 0 0 0 0 0 0 0 0 0 1 0 0 0 0 0 0 0 0 0	
Dec 31 Regular S 2006 IV Date Sep 7 Games 2- Oct 15 Oct 25 Nov 5 Nov 12 Nov 19 Nov 23 Dec 3 Dec 10	N.Y. Giants Season Totals IANI (6-10) Opponent at Pittsburgh -3 at Houston at New England at N.Y. Jets vs. Green Bay at Chicago* vs. Kansas City* vs. Minnesota* at Detroit* vs. Jacksonville vs. New England*	5 16/13 P/S S S S S S S S S S S S S S S S S S S	72 UT 5 3 2 3 8 4 5 3 2 2 2 3 6	0 14 A 1 3 0 2 1 0 0 2 3 0 0 2 3 0 2 2 3 0 2 2 3 0 0 2 2 3 0 0 0 2 3 0 0 0 0	4 86 TT 6 6 2 5 9 4 5 5 5 2 6 8	0-0 0-0 S-Yds. 0-0 0-0 0-0 0-0 0-0 0-0 0-0 0-	0-0 1-0 1-Yds. 0-0 0-0 0-0 0-0 1-12 0-0 0-0 1-21 0-0 0-0	PBU 0 0 0 0 0 1 1 1 0 2 3 3 1 0 0	FF 0 0 0 0 0 0 0 0 0 0 0 0 0 0 0 0 0 0	FR 0 0 0 0 0 0 0 0 0 0 0 0 0 0 0 0 0 0 0	
Dec 31 Regular 3 2006 M Date Sep 7 Games 2- Oct 1 Oct 8 Oct 15 Oct 22 Nov 5 Nov 12 Nov 12 Nov 23 Dec 3 Dec 10 Dec 17	N.Y. Giants Season Totals ITAMI (6-10) Opponent	S 16/13 P/S S S S S S S S S S S S S S S S S S S	72 UI 5 3 2 3 8 4 5 3 2 2 3 3 6 3 3 6 3	0 14 A 1 3 0 2 1 0 0 2 3 0 0 2 3 0 0 2 0 0 0 0 0 0 0 0 0	4 86 ES TT 6 6 2 5 9 4 5 5 5 2 6 8 3	0-0 0-0 S-Yds. 0-0 0-0 0-0 0-0 0-0 0-0 0-0 0-	0-0 1-0 1-7ds. 0-0 0-0 0-0 0-0 1-12 0-0 0-0 1-21 0-0 0-0	PBU 0 0 0 0 1 1 0 2 3 3 1 0 0 0 0	FF 0 0 0 0 0 0 0 0 0 0 0 0 0 0 0 0 0 0	FR 0 0 0 0 0 0 0 0 0 0 0 0 0 0 0 0 0 0 0	
Dec 31 Regular S 2006 IV Date Sep 7 Games 2- Oct 15 Oct 25 Nov 5 Nov 12 Nov 19 Nov 23 Dec 3 Dec 10	N.Y. Giants Season Totals IANI (6-10) Opponent at Pittsburgh -3 at Houston at New England at N.Y. Jets vs. Green Bay at Chicago* vs. Kansas City* vs. Minnesota* at Detroit* vs. Jacksonville vs. New England*	5 16/13 P/S S S S S S S S S S S S S S S S S S S	72 UT 5 3 2 3 8 4 5 3 2 2 2 3 6	0 14 A 1 3 0 2 1 0 0 2 3 0 0 2 3 0 2 2 3 0 2 2 3 0 0 2 2 3 0 0 0 2 3 0 0 0 0	4 86 TT 6 6 2 5 9 4 5 5 5 2 6 8	0-0 0-0 S-Yds. 0-0 0-0 0-0 0-0 0-0 0-0 0-0 0-	0-0 1-0 1-Yds. 0-0 0-0 0-0 0-0 1-12 0-0 0-0 1-21 0-0 0-0	PBU 0 0 0 0 0 1 1 1 0 2 3 3 1 0 0	FF 0 0 0 0 0 0 0 0 0 0 0 0 0 0 0 0 0 0	FR 0 0 0 0 0 0 0 0 0 0 0 0 0 0 0 0 0 0 0	
Dec 31 Regular 3 2006 W Date Sep 7 Games 2- Oct 1 Oct 8 Oct 15 Oct 22 Nov 5 Nov 12 Nov 19 Nov 23 Dec 3 Dec 10 Dec 17 Dec 25 Dec 31 Regular 3	N.Y. Giants Season Totals Tamil (6-10) Opponent at Pittsburgh -3 at Houston at New England at N.Y. Jets vs. Green Bay at Chicago* vs. Kansas City* vs. Minnesota* at Detroit* vs. Jacksonville vs. New England* at Buffalo vs. N.Y. Jets at Indianapolis Season Totals	S 16/13 P/S S S S S S S S S S S S S S S S S S S	4 72 UT 5 3 2 2 3 8 4 5 3 2 2 2 3 6 6 3 4	0 14 A 1 3 0 2 1 0 0 2 3 0 2 3 0 2 1 0	4 86 TT 6 2 5 9 4 5 5 5 2 6 8 8 3 5 5	0-0 0-0 S-Yds. 0-0 0-0 0-0 0-0 0-0 0-0 0-0 0-	0-0 1-0 1-Yds. 0-0 0-0 0-0 0-0 1-12 0-0 0-0 1-21 0-0 0-0 0-0	PBU 0 0 0 0 1 1 0 0 0 1 1 0 0 0 1 1	0 0 FF 0 0 0 0 0 0 0 0 0 0	FR 0 0 0 0 0 0 0 0 0 0 0 0 0 0 0 0 0 0 0	
Dec 31 Regular 3 2006 M Date Sep 7 Games 2- Oct 18 Oct 15 Oct 22 Nov 5 Nov 12 Nov 12 Nov 23 Dec 3 Dec 10 Dec 17 Dec 25 Dec 31 Regular 3	N.Y. Giants Season Totals IIAMI (6-10) Opponent at Pittsburgh3 at Houston at New England at N.Y. Jets vs. Green Bay at Chicago* vs. Kansas City* vs. Minnesota* at Detroit* vs. Jets vs. New England* at Buffalo vs. N.Y. Jets at Indianapolis Season Totals	S 16/13 P/S S S S S S S S S S S S S S S S S S S	4 72 UT 5 3 2 3 8 4 5 3 2 2 3 6 3 4 5	0 14 A 1 3 0 2 1 0 0 2 3 3 0 2 1 1 2 2 1 1 2 2 3 0 2 2 0 1 1 1 2 2 0 0 1 1 1 2 0 0 0 0 0	4 86 TT 6 6 2 5 9 4 5 5 5 2 6 8 3 3 5 6 83	0-0 0-0 S-Yds. 0-0 0-0 0-0 0-0 0-0 0-0 0-0 0-0 0-0 0-	0-0 1-0 1-Yds. 0-0 0-0 0-0 0-0 0-0 1-12 0-0 1-21 0-0 0-0 0-0 0-0 0-0 2-33	0 5 PBU 0 0 0 0 0 1 1 1 0 2 3 3 1 0 0 0 0 0 9 9 9 9 9 9 9 9 9 9 9 9 9 9	0 0 FF 0 0 0 0 0 0 0 0 0 0 0 0 0 0 0 0	0 0 FR 0 0 0 0 0 0 0 0 0 0 0 0 0 0 0 0 0	
Dec 31 Regular \$ 2006 M Date Sep 7 Games 2- Oct 1 Oct 8 Oct 15 Oct 25 Nov 5 Nov 12 Nov 12 Nov 19 Dec 17 Dec 25 Dec 31 Regular \$ Regular \$ 2007 M Date	N.Y. Giants Season Totals IIAMI (6-10) Opponent at Pittsburgh -3 at Houston at New England at N.Y. Jets vs. Green Bay at Chicago* vs. Kansas City* vs. Mansas City* vs. Mansas City* vs. Jacksonville vs. New England* at Buffalo vs. N.Y. Jets at Indianapolis Season Totals	S 16/13 P/S S S S S S S S S S S S S S S S S S S	4 72 UT 5 3 2 3 8 4 5 3 2 2 2 3 6 3 4 5 5 6 6 1 1 1 1 1 1 1 1 1 1 1 1 1 1 1 1	0 14 A 1 3 0 2 1 1 0 0 2 3 3 0 1 1 1 2 2 1 1 2 2 1 1 1 2 2 1 1 1 2 2 1 1 1 2	4 86 TT 6 6 6 2 5 9 4 5 5 5 5 2 6 6 8 3 3 5 6 83 TT	0-0 0-0 S-Yds. 0-0 0-0 0-0 0-0 0-0 0-0 0-0 0-0 0-0 0-	0-0 1-0 1-Yds. 0-0 0-0 0-0 0-0 0-0 1-12 0-0 0-0 1-21 0-0 0-0 0-0 0-0 2-33	9 PBU 0 0 0 0 0 1 1 1 0 2 3 3 1 0 0 0 9	0 0 FF 0 0 0 0 0 0 0 0 0 0 0 0 0 0 0 0	0 0 FR 0 0 0 0 0 0 0 0 0 0 0 0 0 0 0 0 0	
Dec 31 Regular 3 2006 M Date Sep 7 Games 2- Oct 12 Oct 8 Oct 15 Oct 22 Nov 5 Nov 12 Nov 12 Nov 23 Dec 3 Dec 10 Dec 17 Dec 25 Dec 31 Regular 3 2007 M Date Sep 16	N.Y. Giants Season Totals IIAMI (6-10) Opponent at Pittsburgh .3 at Houston at New England at N.Y. Jets vs. Green Bay at Chicago* vs. Kansas City* vs. Minnesota* at Detroit* vs. Jets vs. N.Y. Jets at Buffalo vs. N.Y. Jets at Indianapolis Season Totals IIAMI (1-15) Opponent at Washington vs. Dallas	S 16/13 P/S S S S S S S S S S S S S S S S S S S	4 72 UT 5 3 2 3 8 4 5 3 2 2 2 2 3 6 3 4 5 5 6 1 1 1 1 1 1 1 1 1 1 1 1 1 1 1 1 1	0 14 A 1 3 0 0 2 1 0 0 2 3 3 0 2 1 1 1 2 2 1 1 1 2 2 1 1 1 2 2 2 4 1 1 1 1	4 86 25 TT 6 6 2 2 5 9 4 5 5 5 2 6 8 3 3 5 6 83 5 5 5 2 5 5 5 5 5 5 5 5 5 5 5 5 5 5 5	0-0 0-0 S-Yds. 0-0 0-0 0-0 0-0 0-0 0-0 0-0 0-0 0-0 0-	0-0 1-0 1-Yds. 0-0 0-0 0-0 0-0 0-0 1-12 0-0 1-21 0-0 0-0 0-0 0-0 2-33	9 PBU 0 0 0 0 0 0 0 0 1 1 1 0 2 2 3 1 0 0 0 0 0 0 0 0 0 0 0 0 0 0 0 0 0 0	0 0 FF 0 0 0 0 0 0 0 0 0 0 0 0 0 0 0 0	FR 0 0 0 0 0 0 0 0 0 0 0 0 0 0 0 0 0 0 0	
Dec 31 Regular \$ 2006 M Date Sep 7 Games 2- Oct 1 Oct 8 Oct 15 Oct 25 Nov 5 Nov 12 Nov 19 Nov 23 Dec 3 Dec 17 Dec 25 Dec 31 Regular \$ 2007 M Date Sep 9 Sep 16 Sep 23	N.Y. Giants Season Totals ITAMI (6-10) Opponent at Pittsburgh -3 at Houston at New England at N.Y. Jets vs. Green Bay at Chicago* vs. Kansas City* vs. Mansas City* vs. Jacksonville vs. New England* at Buffalo vs. N.Y. Jets at Indianapolis Season Totals ITAMI (1-15) Opponent at Washington vs. Dallas at N.Y. Jets	S 16/13 P/S S S S S S S S S S S S S S S S S S S	4 72 UT 5 3 2 3 8 4 5 3 2 2 3 6 6 3 4 5 5 6 1 1 1 1 1 1 1 1 1 1 1 1 1 1 1 1 1	0 14 A 1 3 0 2 1 1 0 0 2 3 3 0 1 1 1 2 2 1 1 2 2 1 1 1 2 2 2 1 1 1 2	4 86 TT 66 62 55 99 45 55 52 66 88 35 56 83 TT 25 66	0-0 0-0 S-Yds. 0-0 0-0 0-0 0-0 0-0 0-0 0-0 0-0 0-0 0-	0-0 1-0 1-Yds. 0-0 0-0 0-0 0-0 0-0 1-12 0-0 0-0 1-21 0-0 0-0 0-0 0-0 2-33 I-Yds. 1-24 0-0 0-0	9 PBU 0 0 0 0 0 0 0 1 1 0 0 0 1 0 0 0 0 0 0	0 0 FF 0 0 0 0 0 0 0 0 0 0 0 0 0 0 0 0	FR 0 0 0 0 0 0 0 0 0 0 0 0 0 0 0 0 0 0 0	
Dec 31 Regular 3 2006 M Date Sep 7 Games 2- Oct 12 Oct 8 Oct 15 Oct 22 Nov 5 Nov 12 Nov 12 Nov 23 Dec 3 Dec 10 Dec 17 Dec 25 Dec 31 Regular 3 2007 M Date Sep 16	N.Y. Giants Season Totals IIAMI (6-10) Opponent at Pittsburgh .3 at Houston at New England at N.Y. Jets vs. Green Bay at Chicago* vs. Kansas City* vs. Minnesota* at Detroit* vs. Jets vs. N.Y. Jets at Buffalo vs. N.Y. Jets at Indianapolis Season Totals IIAMI (1-15) Opponent at Washington vs. Dallas	S 16/13 P/S S S S S S S S S S S S S S S S S S S	4 72 UT 5 3 2 3 8 4 5 3 2 2 2 2 3 6 3 4 5 5 6 1 1 1 1 1 1 1 1 1 1 1 1 1 1 1 1 1	0 14 A 1 3 0 0 2 1 0 0 2 3 3 0 2 1 1 1 2 2 1 1 1 2 2 1 1 1 2 2 2 4 1 1 1 1	4 86 25 TT 6 6 2 2 5 9 4 5 5 5 2 6 8 3 3 5 6 83 5 5 5 2 5 5 5 5 5 5 5 5 5 5 5 5 5 5 5	0-0 0-0 S-Yds. 0-0 0-0 0-0 0-0 0-0 0-0 0-0 0-0 0-0 0-	0-0 1-0 1-Yds. 0-0 0-0 0-0 0-0 0-0 1-12 0-0 1-21 0-0 0-0 0-0 0-0 2-33	9 PBU 0 0 0 0 0 0 0 0 1 1 1 0 2 2 3 1 0 0 0 0 0 0 0 0 0 0 0 0 0 0 0 0 0 0	0 0 FF 0 0 0 0 0 0 0 0 0 0 0 0 0 0 0 0	FR 0 0 0 0 0 0 0 0 0 0 0 0 0 0 0 0 0 0 0	
Dec 31 Regular \$ 2006 M Date Sep 7 Games 2- Oct 1 Oct 8 Oct 15 Oct 25 Nov 5 Nov 12 Nov 19 Nov 23 Dec 3 Dec 17 Dec 25 Dec 31 Regular \$ 2007 M Date Sep 9 Sep 16 Sep 23 Sep 30 Oct 7 Oct 14	N.Y. Giants Season Totals IIAMI (6-10) Opponent at Pittsburgh -3 at Houston at New England at N.Y. Jets vs. Green Bay at Chicago* vs. Kansas City* vs. Minnesota* at Detroit* vs. Jacksonville vs. New England* at Buffalo vs. N.Y. Jets at Indianapolis Season Totals IIAMI (1-15) Opponent at Washington vs. Dallas at N.Y. Jets vs. Oakland at Houston at Cleveland	S 16/13 P/S S S S S S S S S S S S S S S S S S S	4 72 UT 5 3 2 3 8 4 5 3 2 2 3 6 3 4 5 6 1 1 1 1 1 1 1 1 1 1 1 1 1 1 1 1 1 1	0 14 A 1 3 0 2 1 0 0 2 3 3 0 1 1 1 2 2 1 1 2 0 1 1 1 2 1 1 1 1 2 1 1 1 1	4 86 TT 66 62 55 94 45 55 52 66 83 35 66 83 TT 25 66 55 45 55	0-0 0-0 S-Yds. 0-0 0-0 0-0 0-0 0-0 0-0 0-0 0-0 0-0 0-	0-0 1-0 1-Yds. 0-0 0-0 0-0 0-0 0-0 1-12 0-0 0-0 1-21 0-0 0-0 0-0 0-0 2-33 I-Yds. 1-24 0-0 0-0 0-0 0-0 0-0 0-0	9 PBU 0 0 0 0 0 0 0 1 1 0 0 0 1 0 0 0 0 0 0	0 0 FF 0 0 0 0 0 0 0 0 0 0 0 0 0 0 0 0	FR 0 0 0 0 0 0 0 0 0 0 0 0 0 0 0 0 0 0 0	
Dec 31 Regular 3 2005 M Date Sep 7 Games 2- Oct 18 Oct 15 Oct 22 Nov 5 Nov 12 Nov 12 Nov 23 Dec 3 Dec 10 Dec 17 Dec 25 Dec 31 Regular 3 2007 M Date Sep 96 Sep 16 Sep 23 Sep 30 Oct 7	N.Y. Giants Season Totals IIAMI (6-10) Opponent at Pittsburgh3 at Houston at New England at N.Y. Jets vs. Green Bay at Chicago* vs. Kansas City* vs. Minnesota* at Detroit* vs. Jets vs. New England* at Buffalo vs. N.Y. Jets at Indianapolis Season Totals IIAMI (1-15) Opponent at Washington vs. Dallas at N.Y. Jets vs. Oakland at Houston	S 16/13 P/S S S S S S S S S S S S S S S S S S S	4 72 UT 5 3 2 3 8 4 5 3 2 2 3 6 3 4 5 6 1 1 1 1 1 1 1 1 1 1 1 1 1 1 1 1 1 1	0 14 A 1 3 0 0 2 1 1 0 0 2 3 3 0 0 2 1 1 1 2 2 1 1 1 2 2 1 1 1 2 2 1 1 1 1 2 2 2 1 1 1 1 2 2 2 2 2 2 2 2 2 2 2 2 2 2 2 2 2 2 2 3	4 86	0-0 0-0 S-Yds. 0-0 0-0 0-0 0-0 0-0 0-0 0-0 0-0 0-0 0-	0-0 1-0 1-Yds. 0-0 0-0 0-0 0-0 0-0 1-12 0-0 0-0 1-21 0-0 0-0 0-0 2-33 I-Yds. 1-24 0-0 0-0 0-0 0-0 0-0 0-0 0-0 0-0 0-0 0-	9 PBU 0 0 0 0 0 0 1 1 1 0 2 3 3 1 0 0 0 0 0 0 0 0 0 0 0 0 0 0 0 0 0	0 0 FF 0 0 0 0 0 0 0 0 0 0 0 0 0 0 0 0	FR 0 0 0 0 0 0 0 0 0 0 0 0 0 0 0 0 0 0 0	

DID YOU KNOW?

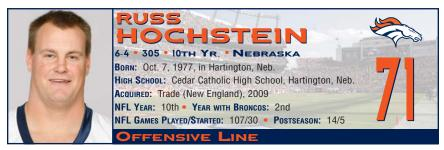
Wide receiver Lionel Taylor totaled the most receptions (508) in professional football from 1960-65 with the Broncos while his 6,424 receiving yards during that time ranked third among all AFL/NFL players.

vs. Minnesota* **Regular Season Totals**



2008 N	MAMI (II-5)		TA	CKLE	S						
Date	Opponent	P/S	UT	Α	TT	S-Yds.	I-Yds.	PBU	FF	FR	
Sep 7	vs. N.Y. Jets	Р	1	0	1	0-0	0-0	0	0	0	
Sep 14	at Arizona	S	4	1	5	0-0	0-0	0	0	0	
Sep 21	at New England*	S	6	1	7	0-0	0-0	0	0	0	
Oct 5	vs. San Diego*	S	2	0	2 9	0-0	0-0	0	0	0	
Oct 12	at Houston	S	3	6	9	0-0	0-0	0	0	0	
Oct 19	vs. Baltimore	S	4	0	4	0-0	0-0	0	0	0	
Oct 26	vs. Buffalo*	S	6	0	6	0-0	0-0	0	0	0	
Nov 2	at Denver*	S	2	0	2 5	0-0	0-0	0	0	0	
Nov 9	vs. Seattle*	S	5	0		0-0	0-0	0	0	0	
Nov 16	vs. Oakland*	S	4	2	6	0-0	0-0	0	0	0	
Nov 23	vs. New England	S	4	0	4	0-0	1-17	1	0	0	
Nov 30	at St. Louis*	S	3	0	3	0-0	1-1	1	0	0	
Dec 7	at Buffalo*	S	2	0	2	0-0	0-0	0	0	0	
Dec 14	vs. San Francisco*	S	7	4	11	0-0	0-0	1	0	0	
Dec 21	at Kansas City*	S	3	0	3	0-0	1-16	1	0	0	
Dec 28	at N.Y. Jets*	S	4	1	5	0-0	0-0	0	0	0	
Regular	Season Totals	16/15	60	15	75	0-0	3-34	4	0	0	
Jan 4	vs. Baltimore§	Ś	2	0	2	0-0	0-0	Ö	Ö	Ö	
	son Totals Id Card Game	1/1	2	0	2	0-0	0-0	0	0	0	

3											
2009 D	ENVER (8-8)		T/	ACKLE	ES						
Date	Opponent	P/S	UT	Α	TT	S-Yds.	I-Yds.	PBU	FF	FR	
Sep 13	at Cincinnati*	S	1	6	7	0-0	0-0	0	0	0	
Sep 20	vs. Cleveland*	S	5	1	6	0-0	0-0	0	0	0	
Sep 27	at Oakland*	S	1	1	2	0-0	1-18	1	0	0	
Oct 4	vs. Dallas*	S	2	1	3	1-4	0-0	1	1	0	
Oct 11	vs. New England*	S	1	1	2	0-0	0-0	0	0	0	
Oct 19	at San Diego*	S	1	2	3	0-0	0-0	0	0	0	
Nov 1	at Baltimore	S	7	0	7	0-0	0-0	0	0	0	
Nov 9	vs. Pittsburgh	S	2	1	3	0-0	0-0	0	0	0	
Nov 15	at Washington	S	4	1	5	0-0	0-0	0	0	0	
Nov 22	vs. San Diego	S	8	1	9	0-0	0-0	1	0	0	
Nov 26	vs. N.Y. Giants*	S	1	0	1	0-0	0-0	0	0	0	
Dec 6	at Kansas City*	S	2	0	2	0-0	1-0	3	0	0	
Dec 13	at Indianapolis	S	3	0	3	0-0	0-0	0	0	0	
Dec 20	vs. Oakland			INA	CTIVE						
Dec 27	at Philadelphia	S	2	0	2	1-4	0-0	0	0	0	
Jan 3	vs. Kansas City	S	4	0	4	0-0	0-0	0	0	0	
Regular	Season Totals	15/15	44	15	59	2-8	2-18	6	1	0	



HOCHSTEIN AT A GLANCE:

- A 10th-year offensive lineman who has started 35 games at five different positions during his NFL career with Denver (2009), New England (2002-08) and Tampa Bay (2001-02).
- Acquired by the Broncos in a trade with the Patriots shortly before the start of the 2009 season and went on to start 10 games for the club (8 at left guard, 1 at right guard and 1 at tight end) that year.
- Owns 13 career starts at left guard, 10 starts at center, eight starts at left guard, two starts at fullback and two starts at tight end in 121 career games played.
- Opened eight games (7 at right guard, 1 at center) for the Patriots in 2007, helping New England post the NFL's first-ever 16-0 regular-season record en route to advancing to Super Bowl XLII.
- Saw time in 36 of a possible 38 games, including six starts, on the Patriots' back-to-back Super Bowl-champion teams from 2003-04.
- Earned All-Big 12 Conference honors three times for the University of Nebraska at right guard.
- Joined the Broncos in a trade from New England on Aug. 25, 2009.
- Selected by Tampa Bay in the fifth round (151st overall) of the 2001 NFL Draft.

CAREER TRANSACTIONS: Signed by Tampa Bay as a draft choice 7/18/01; Waived by Tampa Bay 9/18/02; Signed by Tampa Bay 9/24/02; Waived by Tampa Bay 9/30/02; Signed by Tampa Bay (practice squad) 10/2/02; Waived by Tampa Bay 10/15/02; Signed by New England (practice squad) 10/21/02; Signed by New England (active ros-

ter) 11/16/02; Waived by New England 8/31/03; Signed by New England (practice squad) 9/2/03; Signed by New England (active roster) 9/13/03; Traded to Denver 8/25/09; Placed on injured reserve (knee) by Denver 12/29/09.



2009: Hochstein, who was acquired by Denver in a trade from New England on Aug. 25, played 15 games with a career-high 10 starts for the Broncos at three different positions (8 at left guard, 1 at right guard, 1 at tight end)... Also saw time at fullback in goal-line situations... Placed on injured reserve with a knee injury on Dec. 29... Started at right guard in the season opener at Cin. (9/13)... Started vs. Dal. (10/4) as well as in Games 9-15 at left guard... Opened Denver's contest vs. Pit. (11/9) at tight end.

2008: Hochstein played in the final 15 games (2 starts at fullback) for New England... Helped the Patriots total 351 rushing yards in their final two games... Saw time at center, right guard and tight end during the year.

2007: Hochstein played all 16 games with eight starts (7 at right guard, 1 at center) for the Patriots, helping them post the NFL's first-ever 16-0 regular-season record and advance to Super Bowl XLII... Saw time in all three post-season games, including the Super Bowl vs. NYG (2/3)... Helped New England set single-season league records for points (589) and touchdowns (75) while allowing its fewest sack total (21) for a 16-game season in club history.

2006: Hochstein played 13 games (0 starts) for New England during the regular season and saw time in all three playoff games for the club.

2005: Hochstein played all 16 games for New England and opened its final seven regular-season games at center... Started at center during the Patriots' two playoff contests... Helped New England total at least 130 rushing yards in four of his seven regular-season starts.

2004: Hochstein saw time in all 16 games (2 starts) for the first time in his career with New England, helping the Patriots win Super Bowl XXXIX... Started the final two games at left guard... Saw time in all three playoff games with one start at tight end in the AFC Championship Game at Pit. (1/23).

2003: Hochstein played 14 regular-season games (1 start) for New England after being signed from its practice squad on Sept. 13 and helped the Patriots to a win in Super Bowl XXXVIII... Made his NFL starting debut at left guard at Was. (9/28)... Saw time in all three playoff games (2 starts), starting at left guard in the AFC Championship Game vs. Ind. (1/18) and in Super Bowl XXXVIII vs. Car. (2/1).

2002: Hochstein split his second NFL season with Tampa Bay and New England, seeing time in two games for the year... Contributed on special teams in the Buccaneers' season opener vs. N.O. (9/8) and saw time on their practice squad before he was waived on Oct. 15... Signed by New England to its practice squad on Oct. 21 and was added to their active roster on Nov. 16 before playing at right guard and on special teams vs. Min. (11/24).

2001: Selected by Tampa Bay in the fifth round (151st overall) of the 2001 NFL Draft, Hochstein was listed as inactive for all 16 games and one playoff contest for the Buccaneers.

<u>COLLEGE:</u> Hochstein was a three-year starter at right guard at the University of Nebraska, where he registered 342 career knockdown blocks and received All-Big 12 Conference honors for three consecutive seasons... Earned first-team All-America honors from *The Sporting News* and was a consensus all-conference selection as a senior in 2000... Named the recipient of the Cletus Fischer Native Son award, given annually to the top college football player in the state of Nebraska.

PERSONAL: Hochstein played on the defensive line and at middle linebacker at Cedar Catholic High School in Hartington, Neb., where he garnered All-America honors from *Blue Chip Illustrated...* Totaled 309 career tackles, 18 sacks, eight fumble recoveries and two interceptions during his prep career... Earned a bachelor's degree in business management from Nebraska... Russ Hochstein was born on Oct. 7, 1977, in Hartington, Neb.

HOCHSTEIN'S REGULAR SEASON RECORD

Year	Club	G	S
2001	Tampa Bay	0	0
2002	T.B/N.E.	2	0
2003	New England	14	1
2004	New England	16	2 7
2005	New England	16	7
2006	New England	13	0
2007	New England	16	8
2008	New England	15	2
2009	Denver	15	10
CAREE	R TOTALS	107	30
BRON	COS TOTALS	15	10

ADDITIONAL STATISTICS: Miscellaneous tackles — 2009 (2), TOTAL (2). Recovered one fumble vs. N.Y. Jets (11/12/06) Recovered one fumble and returned a kickoff six yards vs. New England (10/11/09).

HOCHSTEI	NI'C I	DOCTC	FACO	N DECOR
HOCHSIEI	ו כ עו	говів	EASU	NRECOR

Year	Club	G	S
2001	Tampa Bay	0	0
2003	New England	3	2
2004	New England	3	1
2005	New England	2	2
2006	New England	3	0
2007	New England	3	0
CARE	ER TOTALS	14	5

T (

5-10 • 185 • 7TH YR. • RUTGERS

Born: June 15, 1982, in Newark, N.J.

HIGH SCHOOL: Scotch Plains-Fanwood High School, Scotch Plains, N.J.

Acquired: Unrestricted Free Agent (Miami), 2010

NFL YEAR: 7th • YEAR WITH BRONCOS: 1st

NFL GAMES PLAYED/STARTED: 83/7 • POSTSEASON: 3/0

ORNERBACK

JONES AT A GLANCE:

- A seventh-year cornerback who also has experience at safety while totaling 53 career specialteams tackles during his NFL career with Miami (2008-09) and Dallas (2004-07).
- Appeared in all 16 games during both of his seasons with the Dolphins, including in the 2009 campaign when he set career highs in starts (5), tackles (35) and pass breakups (10) in addition to tving for 10th in the NFL with a personal-best 19 special-teams stops.
- Registered six sacks for his NFL career, including a career-high three with Miami in 2008, that rank sixth in the league at his position since his rookie year in 2004.
- Played at least 15 games during five of his six professional seasons.
- Lettered during all four seasons at Rutgers University, where he was named Big East Conference co-Special Teams Player of the Year as a junior after posting two 100-yard kickoff return touchdowns that year.
- Joined the Broncos as an unrestricted free agent on March 5, 2010
- Selected by the Dallas in the seventh round (205th overall) of the 2004 NFL Draft.

CAREER TRANSACTIONS: Signed by Dallas as a draft choice 7/29/04: Waived by Dallas 9/18/07: Signed by Dallas 9/20/07; Signed by Miami as an unrestricted free agent 3/17/08; Signed by Denver as an unrestricted free agent 3/5/10.



2009: Jones appeared in all 16 games (5 starts) for the second consecutive season for Miami, posting career highs in tackles (35), interceptions (2), pass breakups (10) and forced fumbles (2)... Added one sack (8 yds.) to tie for fifth in Dolphins history in career sacks by a defensive back (4)... Registered a personal-best 19 specialteams stops that tied for 10th in the NFL... Tied for the team lead with nine tackles (6 solo) at N.E. (11/8).

2008; Jones played 16 games (1 start) for Miami and posted a career-high three sacks (14 vds.) along with 15 tackles (13 solo), one interception, one pass breakup and one fumble recovery... Tied for the highest single-season sack total by a defensive back in Dolphins history while tying for the NFL lead at cornerback for the year... Tied for fifth on the club with nine special-teams tackles... Played in an AFC Wild Card Game vs. Bal. (1/4) and made one tackle... Recorded his first career interception at K.C. (12/21).

2007: Jones played 15 games (0 starts) for Dallas, contributing 18 tackles (15 solo), one sack (2 vds.) and one forced fumble while adding eight stops on special teams... Registered six kickoff returns for 122 yards (20.3 avg.)... Saw action in an NFC Divisional Playoff Game vs. NYG (1/13) and had one kickoff return for 21 yards and two tackles on special teams... Totaled eight tackles (7 solo), one sack (2 yds.) and two forced fumbles while adding two stops on special teams vs. N.E. (10/14).

2006: Jones played four games (0 starts) for Dallas, totaling eight tackles on defense and two stops on special teams... Played in an NFC Wild Card Game at Sea. (1/6) and posted one special-teams tackle.

2005: Jones played all 16 games (0 starts) for Dallas, registering two defensive tackles (1 solo) while placing second on the Cowboys with 13 special-teams stops.

2004: Selected by Dallas in the seventh round (205th overall) of the 2004 NFL Draft, Jones contributed 32 tackles (28 solo) and one sack (10 yds.) in 16 games (1 start) as a rookie with Cowboys... Added a pair of specialteams tackles and returned two kickoffs for 43 yards (21.5 avg.)... Recorded the first sack of his career and had five tackles (all solo) vs. Det. (10/31).

JONES AMONG NFL SACK LEADERS AT CORNERBACK MOST SACKS BY A CORNERBACK, NFL, 2004-09 Player Team Sacks Ronde Barber Tamna Bay 10.0 Corev Ivv Baltimore/St. Louis/Tampa Bay 9.5 Deshea Townsend 9.0 Pittsburgh Green Bay/Oakland 8.5 Charles Woodson New England/Washington 7.0 Shawn Springs Nate Jones Miami/Dallas 6.0

138





COLLEGE: Jones played four years at Rutgers University and finished his collegiate career with 219 tackles (158 solo), five interceptions (100 yds.), 18 pass breakups, two forced fumbles and two fumble recoveries... Returned 82 kickoffs for 1,902 yards (23.2 avg.) with three touchdowns and blocked three kicks... Named the Big East Conference co-Special Teams Player of the Year as a junior in 2002 when he had a pair of 100-yard kickoff returns... Ranked sixth in the nation in 2002 with a 28.3-yard average on 26 kickoff returns (736 yds.) while blocking two kicks... Posted a career-high 84 tackles on defense that year.

PERSONAL: Jones played running back and defensive back at Scotch Plains-Fanwood High School in Scotch Plains, N.J., where he was a first-team all-state selection as a senior after rushing for 2.474 yards with 36 touchdowns... Named the Offensive Player of the Year in Union County... Lettered on the Rutgers track team as a sprinter in 2001... Participated in the NFL's Business Management and Entrepreneurial Program at Harvard Business School during the 2006 offseason... Worked in financial management with Merrill Lynch during the 2005 offseason... Participated in numerous community programs during his NFL career... Earned a bachelor's degree in finance from Rutgers... Nathan Jones was born on June 15, 1982, in Newark, N.J.

	JONES' REGULAR SEASON RECORD														
Year	Club	G	S	UT	Α	TT	S-Yds.	I-Yds.	PBU	FF	FR	TD-Int.	TD-FR	S	Pts.
2004	Dallas	16	1	28	4	32	1-10	0-0	2	0	0	0	0	0	0
2005	Dallas	16	0	1	1	2	0-0	0-0	0	0	0	0	0	0	0
2006	Dallas	4	0	8	0	8	0-0	0-0	0	0	0	0	0	0	0
2007	Dallas	15	0	15	3	18	1-2	0-0	0	1	0	0	0	0	0
2008	Miami	16	1	13	2	15	3-14	1-0	1	0	1	0	0	0	0
2009	Miami	16	5	30	5	35	1-8	2-0	10	2	Ó	Ō	Ō	Ō	Ö
CAREE	R TOTALS	83	7	95	15	110	6-34	3-0	13	3	Ť	Ŏ	Ŏ	Ŏ	Ŏ

ADDITIONAL STATISTICS: Special teams tackles — 2004 (2), 2005 (13), 2006 (2), 2007 (8), 2008 (9), 2009 (19), TOTAL (53), Kick returns — 2004 (2 for 43 yds., 21.5 avg., 25 LG), 2006 (1 for 13 yds., 13.0 avg., 13 LG), 2007 (6 for 122 yds., 20.3 avg., 27 LG), 2008 (1 for 0 yds., 0.0 avg., 0 LG), TOTAL (10 for 178 yds., 17.8 avg., 25 LG). Forced one fumble on a kick return at Buffalo (11/29/09).

	JONES' POSTSEASON RECORD														
Year	Club	G	S	UT	Α	TT	S-Yds.	I-Yds.	PBU	FF	FR	TD-Int.	TD-FR	S	Pts.
2006	Dallas	1	0	0	0	0	0-0	0-0	0	0	0	0	0	0	0
2007	Dallas	1	0	0	0	0	0-0	0-0	0	0	0	0	0	0	0
2008	Miami	1	0	1	0	1	0-0	0-0	0	0	0	0	0	0	0
CAREE	R TOTALS	3	Ó	- 1	Ó	- 1	0-0	0-0	Ó	Ó	Ó	Ó	Ó	Ó	Ó

ADDITIONAL STATISTICS: Special teams tackles — 2006 (1), 2007 (2), 2008 (1), TOTAL (4), Kick returns — 2007 (1 for 21 vds., 21.0 avg., 21 LG).

	NA.	TE JO	NES'	CA	REE	R GAM	E-BY-	GAM	E		
				(Victo	ries aster	isked)					
2004 D	ALLAS (6-10)		TA	CKLE	S						
Date Sep 12 Sep 19 Sep 29 Oct 10 Oct 17 Oct 24 Oct 31 Nov 75 Nov 21 Nov 25 Dec 6 Dec 19 Dec 26	opponent at Minnesota vs. Cleveland* at Washington* vs. N.Y. Giants vs. Pittsburgh at Green Bay vs. Detroit* at Cincinnati vs. Philadelphia at Baltimore vs. Chicago* at Seattle* vs. New Orleans at Philadelphia vs. Washington*	P/S P P P P P P P P P P P P P P P P P P P	UT 0 4 2 0 1 3 5 1 0 0 3 4 4 0 2 0 3	A 0 0 0 0 0 0 0 0 0 0 0 0 0 0 0 0 0 0 0	TT 0 4 2 0 1 3 5 1 2 1 4 4 0 2 0 3	S-Yds. 0-0 0-0 0-0 0-0 0-0 1-10 0-0 0-0 0-0 0-	I-Yds. 0-0 0-0 0-0 0-0 0-0 0-0 0-0 0-0 0-0 0-	PBU 0 1 0 0 0 0 0 0 0 0 0 0 0 0 0 0 0 0 0	FF 0 0 0 0 0 0 0 0 0 0 0 0 0 0 0 0 0 0	FR 0 0 0 0 0 0 0 0 0 0 0 0 0 0 0 0 0 0 0	
Jan 2 Rogular	at N.Y. Giants Season Totals	16/1	28	0 4	32	0-0 1-10	0-0 0-0	0 2	0 0	0 0	
	ALLAS (9-7)	10/1		CKLE		1 10	0.0				
Date Sep 11 Sep 19 Sep 25 Oct 2 Oct 9 Oct 16 Oct 23 Oct 30 Nov 14 Nov 20 Dec 4 Dec 11 Dec 18 Dec 24 Jan 1	Opponent at San Diego* vs. Washington at San Francisco* at Oakland vs. Philadelphia* vs. N.Y. Giants* at Seattle vs. Arizona* at Philadelphia* vs. Detroit* vs. Detroit* vs. Denver at N.Y. Giants vs. Kansas City* at Washington at Carolina* vs. St. Louis Season Totals	P/S P P P P P P P P P P P P P	UT 0 0 0 0 0 0 0 0 0 0 0 0 0 0 0 0 0 0 0	A 0 0 0 0 0 0 0 0 0 0 0 0 0 0 0 0 0 0 0	0 0 0 0 0 0 0 0 0 0 0 0 0 0 0 0 0 0 0	S-Yds. 0-0 0-0 0-0 0-0 0-0 0-0 0-0 0-0 0-0 0-	I-Yds. 0-0 0-0 0-0 0-0 0-0 0-0 0-0 0-0 0-0 0-	PBU 0 0 0 0 0 0 0 0 0 0 0 0 0 0 0 0 0 0 0	FF 0 0 0 0 0 0 0 0 0 0 0 0 0 0 0 0 0 0	FR 0 0 0 0 0 0 0 0 0 0 0 0 0 0 0 0 0 0 0	



CHRIS KUPER

6-4 • 303 • 5TH YR. • NORTH DAKOTA

BORN: Dec. 19, 1982, in Anchorage, Alaska

HIGH SCHOOL: A.J. Dimond High School, Anchorage, Alaska

Acquired: Draft #5 (161st overall), 2006
NFL Year: 5th • Year with Broncos: 5th

NFL GAMES PLAYED/STARTED: 48/42

KUPER AT A GLANCE:

- A fifth-year offensive lineman in his fourth season as a starter for Denver who has allowed just six sacks in 42 career starts (31 at right guard, 11 at left guard) according to Stats Inc.
- Helped the Broncos rank fourth in the NFL in yards per rush (4.5) while tying for sixth in the league in sacks allowed (78) during his three years as a starter from 2007-09.
- Spent the last two years as the Broncos' starting right guard, opening 15 games in 2009 after he was the NFL's only 16-game starting guard to not allow a sack in 2008 (Stats Inc.).
- Helped the Broncos set a club record for fewest sacks allowed (12) in 2008 and rank third in the league in yards per rush (4.8) despite placing seven running backs on injured reserve.
- Started the Broncos' final 11 games in 2007 at left guard after seeing time in one game with the club as a rookie in 2006.
- Received All-America honors from the Associated Press in each of his final two seasons at the University of North Dakota, where he logged his first 29 career starts at right guard before switching to left tackle early in his senior year.
- Selected by the Broncos in the fifth round (161st overall) of the 2006 NFL Draft.

CAREER TRANSACTIONS: Signed by Denver as a draft choice 7/27/06.



2009: Kuper started the Broncos' final 15 games of the year at right guard... Missed the season opener at Cin. (9/13) with an ankle injury.

2008: Kuper started all 16 games at right guard for Denver and was the only 16-game starting guard in the NFL to not allow a sack according to Stats Inc.... Helped the Broncos set a franchise record for fewest sacks allowed with 12 that tied for the fewest in the NFL... Blocked for a Denver offense that ranked third in the NFL in yards per rush (4.8) despite placing a league-high seven running backs on injured reserve... Part of a Broncos offense that was second in the league and first in the AFC in both yards per game (395.8) and yards per play (6.2).

2007: Kuper played on special teams in the Broncos' first five games of the season before starting the club's final 11 contests at left guard... Became a starter in Denver's sixth game of the year in place of Chris Myers, who moved from left guard to center to take over for an injured Tom Nalen... Helped the Broncos rank sixth in the NFL in yards per rush (4.4) during his 11 games as a starter.

2006: Selected by the Broncos in the fifth round (161st overall) of the 2006 NFL Draft, Kuper played on special teams in one game... Declared inactive for the first 11 games of the season before dressing but not playing in the following two contests... Made his NFL debut on special teams at Ari. (12/17).

COLLEGE: Kuper was a three-year starter at the University of North Dakota who received All-America honors from the Associated Press in each of his final two seasons... Played 48 career games (41 starts) at UND with the first 29 coming at right guard before he switched to left tackle early in his senior season... Earned his second consecutive Most Valuable Offensive Lineman award from the North Central Conference and was a first-team All-American (AP) and all-conference choice as a 13-game starter during his senior campaign... Nominated for the Gene Upshaw Award, presented to the best offensive or defensive lineman in Division II, as a first-team All-American during his senior year in 2005... Received second-team All-America recognition (AP) and the NCC Most Valuable Offensive Lineman award as a 14-oame starter during his junior campaign.

PERSONAL: Kuper was an all-state selection as a two-way lineman at A.J. Dimond High School in Anchorage, Alaska... Contributed 119 tackles (65 solo) and 10 sacks during his senior campaign... Recognized as an all-con-

Kuper H	HOLDS OPPON	ENTS	Wітн	оит	A S	ACK IN	2008
FEWEST SA	CKS ALLOWED, 16-GA	AME STAR	TING GU	ARDS,	NFL,	2008 (Stats	Inc.)
	Player	Yr.	Pos.	GP	GS	Sacks	-
1.	Chris Kuper, Den.	3rd	RG	16	16	0.0	
2.	Jake Scott, Ten.	5th	RG	16	16	0.5	
3.	Chris Snee, NYG	5th	RG	16	16	1.0	
	Brian Waters, K.C.	9th	LG	16	16	1.0	

					γ						
2006 D	ALLAS (9-7)		T△	CKLE	S						
Date	Opponent	P/S	UT	Α	TT	S-Yds.	I-Yds.	PBU	FF	FR	
Games 1	-12			INA	CTIVE						
Dec 10	vs. New Orleans	Р	1	0	1	0-0	0-0	0	0	0	
Dec 16	at Atlanta*	Р	2	0	2	0-0	0-0	0	0	0	
Dec 25	vs. Philadelphia	Р	1	0	1	0-0	0-0	0	0	0	
Dec 31	vs. Detroit	Р	4	0	4	0-0	0-0	0	0	0	
Regular	Season Totals	4/0	8	0	8	0-0	0-0	0	0	0	
Jan 6	at Seattle§	P	0	0	0	0-0	0-0	0	0	0	
	on Totals Id Card Game	1/0	0	0	0	0-0	0-0	0	0	0	
2007 D	ALLAS (13-3)		TA	CKLE	S						

2007 D	ALLAS (13-3)		T₽	CKLE	S						
Date	Opponent	P/S	UT	Α	TT	S-Yds.	I-Yds.	PBU	FF	FR	
Sep 9	vs. N.Y. Giants*	Р	1	1	2	0-0	0-0	0	0	0	
Sep 16	at Miami*	Р	2	1	3	0-0	0-0	0	0	0	
Sep 23	at Chicago*	Р	0	0	0	0-0	0-0	0	0	0	
Sep 30	vs. St. Louis*	Р	1	0	1	0-0	0-0	0	0	0	
Oct 8	at Buffalo*	Р	0	0	0	0-0	0-0	0	0	0	
Oct 14	vs. New England	Р	7	1	8	1-2	0-0	0	1	0	
Oct 21	vs. Minnesota*	Р	1	0	1	0-0	0-0	0	0	0	
Nov 4	at Philadelphia*	Р	0	0	0	0-0	0-0	0	0	0	
Nov 11	at N.Y. Giants*	Р	0	0	0	0-0	0-0	0	0	0	
Nov 18	vs. Washington*	Р	0	0	0	0-0	0-0	0	0	0	
Nov 22	vs. N.Y. Jets*	Р	0	0	0	0-0	0-0	0	0	0	
Nov 29	vs. Green Bay*	Р	1	0	1	0-0	0-0	0	0	0	
Dec 9	at Detroit*	Р	2	0	2	0-0	0-0	0	0	0	
Dec 16	vs. Philadelphia	Р	0	0	0	0-0	0-0	0	0	0	
Dec 22	at Carolina*	Р	0	0	0	0-0	0-0	0	0	0	
Dec 30	at Washington			INA	CTIVE						
Regular	Season Totals	15/0	15	3	18	1-2	0-0	0	1	0	
Jan 13	vs. N.Y. Giants†	P	0	0	0	0-0	0-0	0	0	0	
	on Totals risional Playoff Game	1/0	0	0	0	0-0	0-0	0	0	0	

2008 ₺	/IAMI (II-5)		TΔ	CKLE	ES						
Date	Opponent	P/S	UT	Α	TT	S-Yds.	I-Yds.	PBU	FF	FR	
Sep 7	vs. N.Y. Jets	Р	0	0	0	0-0	0-0	0	0	0	
Sep 14	at Arizona	Р	0	0	0	0-0	0-0	0	0	0	
Sep 21	at New England*	Р	0	0	0	0-0	0-0	0	0	0	
Oct 5	vs. San Diego*	Р	0	0	0	0-0	0-0	0	0	0	
Oct 12	at Houston	Р	0	0	0	0-0	0-0	0	0	0	
Oct 19	vs. Baltimore	Р	0	0	0	0-0	0-0	0	0	0	
Oct 26	vs. Buffalo*	Р	0	0	0	0-0	0-0	0	0	0	
Nov 2	at Denver*	Р	0	0	0	0-0	0-0	0	0	0	
Nov 9	vs. Seattle*	Р	1	0	1	0-0	0-0	0	0	0	
Nov 16	vs. Oakland*	Р	0	0	0	0-0	0-0	0	0	0	
Nov 23	vs. New England	S	1	0	1	0-0	0-0	0	0	0	
Nov 30	at St. Louis*	Р	0	0	0	0-0	0-0	0	0	0	
Dec 7	at Buffalo*	Р	2	0	2	0-0	0-0	0	0	0	
Dec 14	vs. San Francisco*	Р	3	0	3	2-12	0-0	0	0	0	
Dec 21	at Kansas City*	Р	4	0	4	1-2	1-0	1	0	0	
Dec 28	at N.Y. Jets*	P	2	2	4	0-0	0-0	0	0	1	
Regular	Season Totals	16/1	13	2	15	3-14	1-0	1	0	1	
Jan 4	vs. Baltimore§	P	1	0	1	0-0	0-0	0	0	0	
	son Totals	1/0	1	0	1	0-0	0-0	0	0	0	
§AFC Wi	ld Card Game										

§AFC WI	ld Card Game										
2009 N	11AMI (7-9)		T⊿	CKLE	ES						
Date	Opponent	P/S	UT	Α	TT	S-Yds.	I-Yds.	PBU	FF	FR	
Sep 13	at Atlanta	Р	1	0	1	0-0	0-0	0	0	0	
Sep 21	vs. Indianapolis	Р	2	0	2	0-0	0-0	1	0	0	
Sep 27	at San Diego	Р	2	0	2	0-0	0-0	0	0	0	
Oct 4	vs. Buffalo*	S	0	0	0	0-0	0-0	0	0	0	
Oct 12	vs. N.Y. Jets*	Р	2	1	3	0-0	0-0	0	0	0	
Oct 25	vs. New Orleans	Р	2	1	3	0-0	1-0	3	0	0	
Nov 1	at N.Y. Jets*	S	4	0	4	0-0	0-0	0	0	0	
Nov 8	at New England	S	6	3	9	0-0	0-0	0	0	0	
Nov 15	vs. Tampa Bay*	Р	1	0	1	0-0	0-0	1	0	0	
Nov 19	at Carolina*	Р	1	0	1	0-0	1-0	2	0	0	
Nov 29	at Buffalo	Р	1	0	1	0-0	0-0	1	1	0	
Dec 6	vs. New England*	Р	1	0	1	0-0	0-0	0	0	0	
Dec 13	at Jacksonville*	Р	0	0	0	0-0	0-0	1	0	0	
Dec 20	at Tennessee	Р	1	0	1	0-0	0-0	0	0	0	
Dec 27	vs. Houston	S	3	0	3	0-0	0-0	1	0	0	
Jan 3	vs. Pittsburgh	S	3	0	3	1-8	0-0	0	1	0	
Regular	Season Totals	16/5	30	5	35	1-8	2-0	10	2	0	

at Atl., 11/16/08

4. Spencer Larsen, Den.

Fullhack

Linehacker

ference choice on offense and defense following his junior and senior seasons while being named the conference's Most Valuable Lineman as a senior... Helped his high school reach the state championship as a junior... Was one of only two Division II players invited to play in the East-West Shrine Game... Majored in communications at North Dakota... Married Cynthia during the offseason leading up to the 2009 season... Chris Kuper was born on Dec. 19, 1982, in Anchorage, Alaska.

KUPER'S REGULAR SEASON RECORD

Year	Club	G	S
2006	Denver	1	0
2007	Denver	16	11
2008	Denver	16	16
2009	Denver	15	15
CARE	ER TOTALS	48	42

ADDITIONAL STATISTICS: Miscellaneous tackles — 2007 (2), 2008 (1), 2009 (1), TOTAL (4), Fumbles — 2008 (1FR), TOTAL (1FR),



LARSEN AT A GLANCE:

- A third-year player who has seen time at both linebacker and fullback while contributing regularly on special teams during his two seasons with the Broncos.
- Became the first Bronco in club history and just the fourth player in the NFL since 1990 to start on both offense and defense in the same game when he opened Denver's contest at Atlanta (11/16/08) at middle linebacker and fullback.
- Owns 19 career tackles on special teams, registering a personal-best 10 in only nine games (1 start) in 2009 after posting nine as a rookie with Denver in 2008.
- Posted four solo tackles on special teams at Kansas City (12/6/09) that tied for the most by a Bronco in a game since at least 1994.
- Tied for third on the Broncos with nine special-teams tackles and added 15 stops (13 solo) on defense in 14 games (3 starts) as a rookie in 2008.
- Twice earned All-Pacific-10 Conference recognition as a linebacker at the University of Arizona, where he finished his career ranked 15th in school history with 312 tackles and was a two-time team captain.
- Selected by the Broncos in the sixth round (183rd overall) of the 2008 NFL Draft.

CAREER TRANSACTIONS: Signed by Denver as a draft choice 7/9/08.



2009: Larsen played nine games (1 start) for the Broncos, ranking second on the team with 10 special-teams tackles... Missed Denver's first six games with a shoulder injury before making a pair of special-teams tackles in his season debut at Bal. (11/1)... Started at fullback at Was. (11/15)... Registered four solo special-teams stops at K.C. (12/6) that tied for the most by a Bronco in a game since at least 1994.

2008: Selected by the Broncos in the sixth round (183rd overall) of the 2008 NFL Draft, Larsen played 14 games (3 starts) as a rookie while seeing time at middle linebacker and fullback... Posted 15 tackles (13 solo) and one pass breakup... Tied for third on the club with nine special-teams tackles (7 kickoff, 2 punt)... Became the first Bronco in franchise history and just the fourth NFL player since 1990 to start on both offense (fullback) and defense (middle linebacker) in the same game at Atl. (11/16)... Logged 66 snaps against the Falcons (3 offense, 55 defense and 8 special teams) and had seven tackles (6 solo) to earn Diet Pepsi NFL Rookie of the Week honors... Started three consecutive games (Games 10-12) at linebacker late in the year.

COLLEGE: Larsen played 44 career games (37 starts) at the University of Arizona and totaled 312 tackles (209 solo), nine sacks (63 yds.), two interceptions (3 yds.), five forced fumbles and eight fumble recoveries... Finished his career ranked 15th in school history in tackles (312)... Was a first-team All-Pacific-10 Conference selection as a senior at Arizona after leading the conference and ranking 13th in the nation with 131 tackles (87 solo)... Earned the inaugural Pac-10 Scholar-Athlete of the Year award for football as a senior... Received second-team all-conference honors as a junior.

LARSEN A TWO-WAY STARTER IN 2008

PLAYERS TO START ON BOTH OFFENSE AND DEFENSE IN THE SAME GAME, NFL, SINCE 1990 Game Offense Defense **Player** Deion Sanders, Dal. Five Games, 1996 Wide Receiver Cornerback Champ Bailey, Was. vs. Bal., 10/15/00 Wide Receiver Cornerback Orlando Brown, Bal. at Oak., 12/14/03 Right Tackle Defensive Tackle

PERSONAL: Larsen earned SuperPrep All-Farwest honors and was named first-team all-state by The Arizona Republic as a senior at Highland High School in Gilbert, Ariz.... Recorded 124 tackles as a senior as the All-Region co-Defensive Most Valuable Player... Also saw time at quarterback and lettered in baseball as well as track in high school... Spent 2003-04 on a Mormon mission in Chile... Had a 3.7 grade point average and earned a bachelor's degree in regional development from Arizona... Married to Ann, and the couple has two sons (Tyton and Gunnar)... Spencer Larsen was born on March 4. 1984. in Mesa. Ariz.

ADGENIG DEGILI AD GEAGON DEGOD

	<u> </u>	LAT	(DE	17 3	KE	·U	JLAI	7 3	EA	5 01	4 1	<u>'E</u>	<u> </u>	RD				
Year Club	G	S	UT	Α	T	Г	S-Yds.	1-1	Yds.	PBU	FF		FR 1	ΓD-Int.	TD-	FR	S	Pts.
2008 Denver	14	3	13	2	15	5	0-0		0-0	1	0)	0	0		0	0	0
2009 Denver	9	1	0	0	()	0-0		0-0	0	0)	0	0		0	0	0
CAREER TOTALS	23	4	13	2	15	5	0-0		0-0	1	0)	0	0		0	0	0
				RUSI	HING				RE	CEIVIN	IG				SCOR	ING		
Year Club	G	S	No.	Yds.	Avg.	LG	TD	No.	Yds.	Avg.	LG	TD	TD	TDr	TDp	TDrt	2pt	Pts.
2008 Denver	14	3	0	0	0.0	_	0	0	0	0.0	_	0	0	0	Ö	0	.0	0
2009 Denver	9	1	0	0	0.0	_	0	0	0	0.0	_	0	0	0	0	0	0	0
CAREER TOTALS	23	4	0	U	0.0	_	U	U	U	0.0	_	U	U	U	U	0	U	0

ADDITIONAL STATISTICS: Special teams tackles — 2008 (9), 2009 (10), TOTAL (19). Miscellaneous tackles — 2008 (1) TOTAL (1), Returned a kickoff 13 yards vs. Pittsburgh (11/9/09).

SPENCER LARSEN'S CAREER GAME BY GAME

			(Victo	ries astei	risked)					
2008 DENVER (8-8)		T.A	CKLE	S						
Date Opponent	P/S	UT	Α	TT	S-Yds.	I-Yds.	PBU	FF	FR	
Games 1-9	P	0	0	0	0-0	0-0	0	0	0	
Nov 16 at Atlanta*	S	6	1	7	0-0	0-0	0	0	0	
Nov 23 vs. Oakland	S	6	1	7	0-0	0-0	1	0	0	
Nov 30 at N.Y. Jets*	S	1	0	1	0-0	0-0	0	0	0	
Dec 7 vs. Kansas City*	Р	0	0	0	0-0	0-0	0	0	0	
Games 14-15			INA	CTIVE						
Dec 28 at San Diego	P	0	0	0	0-0	0-0	0	0	0	
Regular Season Totals	14/3	13	2	15	0-0	0-0	1	0	0	



LLOYD AT A GLANCE:

- An eighth-year wide receiver with 48 career starts who joined the Broncos in 2009 after playing for Chicago (2008), Washington (2006-07) and San Francisco (2003-05).
- Saw time in Denver's final two games in 2009, including a start in its season finale vs. Kansas City (1/3/10) in which he totaled four catches for 95 yards (23.8 avg.).
- Owns seven career games with at least 75 receiving yards, including four 100-yard efforts.
- Registered at least 40 receptions, 500 receiving yards and five receiving touchdowns in consecutive seasons from 2005-06 with San Francisco.
- Established personal bests in starts (15), receptions (48) and receiving yards (733) while posting five receiving touchdowns with the 49ers in 2005.
- Finished his career at the University of Illinois ranked second in school history in both receiving yards (2,583) and receiving touchdowns (21) while placing third in receptions (160).





BRONCOS

- . Joined the Broncos as a free agent on June 15, 2009.
- Selected by San Francisco in the fourth round (124th overall) of the 2003 NFL Draft.

<u>CAREER TRANSACTIONS:</u> Signed by San Francisco as a draft choice 7/25/03; Traded to Washington 3/13/06; Placed on injured reserve (shoulder) by Washington 11/15/07; Released by Washington 2/26/08; Signed by Chicago 3/7/08; Signed by Denver 6/15/09.



2009: Lloyd played in the Broncos' final two games (1 start) and totaled eight receptions for 117 yards (14.6 avg.)... Inactive for Games 1-14... Totaled four catches for 95 yards (23.8 avg.) in a start during Denver's season finale vs. K.C. (1/3).

2008: Lloyd played 11 games (5 starts) for Chicago and caught 26 passes for 364 yards (14.0 avg.) with two touchdowns... Returned a blocked punt nine yards for a touchdown at Car. (9/14)... Registered his fourth career 100-yard receiving game with 124 yards on six catches (20.7 avg.) with one touchdown vs. T.B. (9/21).

2007: Lloyd played eight games (1 start) for Washington before he was placed on injured reserve (shoulder) on Nov. 15... Finished the year with two catches for 14 yards (7.0 avg.).

2006: Lloyd, in his first year with the Redskins, totaled 23 catches for 365 yards (15.9 avg.) in 15 games (12 starts)... Placed 20th in the NFL with a career-best 15.9-yard receiving average... Started Washington's first 12 games.

2005: Lloyd played all 16 games (15 starts) for San Francisco, leading the team in receptions (48), receiving yards (733), receiving average (15.3) and receiving touchdowns (5)... Posted three 100-yard receiving games, including a career-high 142 yards on four catches (35.5 avg.) with two touchdowns vs. Dal. (9/25)... Scored on a career-long 89-yard touchdown against the Cowbovs.

2004: Lloyd placed third on San Francisco with 43 catches for 565 yards (13.1 avg.) with six touchdowns in 13 games (13 starts)... Led the 49ers with six receiving touchdowns... Registered at least four catches and 50 receiving yards in five consecutive games (Games 5-9)... Inactive for Games 3-4 with a hamstring injury and Game 16 with a foot injury.

2003: Selected by San Francisco in the fourth round (124th overall) of the 2003 NFL Draft, Lloyd appeared in all 16 games (1 start) for the 49ers and caught 14 passes for 212 yards (15.1 avg.) with two touchdowns... Led the team with a 15.1-yard receiving average... Blocked a punt in the season opener vs. Chi. (9/7)... Added a two-point conversion catch at Phi. (12/21)... Made his first pro start in the season finale vs. Sea. (12/27).

COLLEGE: Lloyd was a three-year letterwinner at the University of Illinois, where he finished his career ranked second in school history in receiving yards (2,583) and receiving touchdowns (21) while placing third in school annals with 160 receptions... Joined David Williams (1984-85) as the only players in school history to gain more than 1,000 yards receiving in a single season twice in a career (2001-02)... Earned second-team All-Big Ten Conference honors as a junior in 2002 after hauling in 65 receptions (tied for 5th-most in a single season in school history) for 1,010 yards (5th) with nine touchdowns (3rd)... Named a consensus first-team All-Big Ten selection as a sophomore in 2001 when he caught 65 passes for 1,062 yards (4th most in school history) with 10 touchdown receptions that tied for the most in a single season in school history.

PERSONAL: Lloyd was a three-time All-Suburban Big 8 Conference selection at Blue Springs High School in Blue Springs, Mo... Named all-state by the *St. Louis Post-Dispatch*... Contributed as a cornerback, wide receiver, kicker and punter in high school... Earned three letters in football, four in track and one in basketball... Wants to pursue broadcasting and interned at Fox Sports Midwest during the summer of 2002... Majored in speech communications with an emphasis in journalism at Illinois... Brandon Matthew Lloyd was born on July 5, 1981, in Kansas City, Mo.

			LLC	YD'S	5 RE	GUL A	R S	EAS	ON RE	COF	RD			
					REC	CEIVING					SCOR	ING		
Year	Club	G	S	No.	Yds.	Avg.	LG	TD	TD	TDr	TDp	TDrt	2pt	Pts.
2003	San Francisco	16	1	14	212	15.1	44	2	2	0	2	0	· 1	14
2004	San Francisco	13	13	43	565	13.1	52	6	6	0	6	0	1	38
2005	San Francisco	16	15	48	733	15.3	89t	5	5	0	5	0	0	30
2006	Washington	15	12	23	365	15.9	52	0	0	0	0	0	0	0
2007	Washington	8	1	2	14	7.0	9	0	0	0	0	0	0	0
2008	Chicago	11	5	26	364	14.0	32	2	3	0	2	1	1	20
2009	Denver	2	1	8	117	14.6	44	0	0	0	0	0	0	0
CARE	ER TOTALS	81	48	164	2,370	14.5	89t	15	16	0	15	1	3	102
BRON	COS TOTALS	2	- 1	8	117	14.6	44	0	0	0	0	0	0	0

ADDITIONAL STATISTICS: Miscellaneous tackles — 2004 (1), 2005 (3), 2008 (1), TOTAL (5). Kick Returns — 2008 (2 for 32 yds., 16.0 avg., 27 LG), TOTAL (1 FR). Returned a blocked punt 9 vards for a touchdown at Carolina, 9714/08. Blocked a punt vs. Chicago. 97/03.

LLOYD'S SINGLE GAME HIGHS

(Postseason in parentheses)

Receptions — 7, twice, last vs. Seattle, 11/20/05 (none). Receiving yards — 142 vs. Dallas, 9/25/05 (none). Longest reception — 89t vs. Dallas, 9/25/05 (none). Receiving touchdowns — 2 vs. Dallas, 9/25/05 (none).





BRONCOS

LLOYD'S 100-YARD RECEIVING GAMES (4)

Date	Opponent	No.	Yds.	Avg.	LG	TD
9/25/05	vs. Dallas	4	142	35.5	89t	2
10/2/05	At Arizona	7	102	14.6	28	0
11/20/05	vs. Seattle	7	119	17.0	44	1
9/21/08	vs Tamna Ray	6	124	20.7	27	- 1

BRANDON LLOYD'S CAREER GAME-BY-GAME

(Victories asterisked)

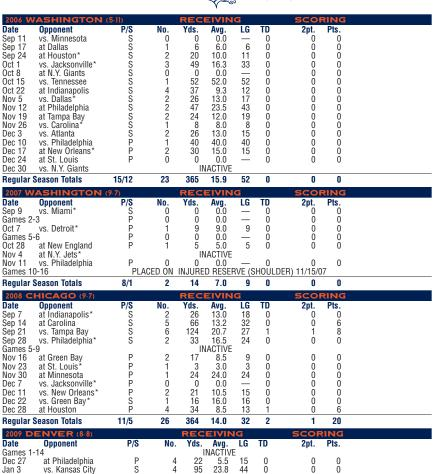
2003 S	AN FRANCIS	CO (7-9)		REC	EIVIN	G		SCOF	RING	
Date	Opponent	P/S	No.	Yds.	Avg.	LG	TD	2pt.	Pts.	
Sep 7	vs. Chicago*	Р	0	0	0.0	_	0	0	0	
Sep 14	at St. Louis	Р	0	0	0.0	_	0	0	0	
Sep 21	vs. Cleveland	Р	0	0	0.0	_	0	0	0	
Sep 28	at Minnesota	Р	0	0	0.0	_	0	0	0	
Oct 5	vs. Detroit*	Р	1	26	26.0	26	0	0	0	
Oct 12	at Seattle	Р	0	0	0.0	_	0	0	0	
Oct 19	vs. Tampa Bay*	Р	0	0	0.0	_	0	0	0	
Oct 26	at Arizona	Р	0	0	0.0	_	0	0	0	
Nov 2	vs. St. Louis*	Р	2	35	17.5	27t	1	0	6	
Nov 17	vs. Pittsburgh*	Р	3	15	5.0	7	0	0	0	
Nov 23	at Green Bay	Р	0	0	0.0	_	0	0	0	
Nov 30	at Baltimore	Р	1	32	32.0	32	0	0	0	
Dec 7	vs. Arizona*	Р	1	6	6.0	6	0	0	0	
Dec 14	at Cincinnati	Р	1	2	2.0	2	0	0	0	
Dec 21	at Philadelphia*	Р	2	33	16.5	33t	1	1	8	
Dec 27	vs. Seattle	S	3	63	21.0	44	0	0	0	
Regular	Season Totals	16/1	14	212	15.1	44	2	1	14	
2004 S	AN FRANCIS	CO (2-14)		REC	EIVIN	G		SCOF	RING	

2004 S	AN FRANCIS	CO (2-14)		REC	EIVIN	G		SCO	RING
Date	Opponent	P/S	No.	Yds.	Avg.	LG	TD	2pt.	Pts.
Sep 12	vs. Atlanta	S	4	29	7.3	14	0	0	0
Sep 19	at New Orleans	S	1	7	7.0	7	0	0	0
Games 3	-4			II.	IACTIVE				
Oct 10	vs. Arizona*	S	5	56	11.2	23t	1	1	8
Oct 17	at N.Y. Jets	S	6	93	15.5	33t	1	0	6
Oct 31	at Chicago	S	5	63	12.6	18	0	0	0
Nov 7	vs. Seattle	S	4	75	18.8	39t	1	0	6
Nov 14	vs. Carolina	S	5	62	12.4	30t	1	0	6
Nov 21	at Tampa Bay	S	1	7	7.0	7	0	0	0
Nov 28	vs. Miami	S	2	15	7.5	8	0	0	0
Dec 5	at St. Louis	S	2	64	32.0	52	0	0	0
Dec 12	at Arizona*	S	2	18	9.0	13	1	0	6
Dec 18	vs. Washington	S	4	51	12.8	17t	1	0	6
Dec 26	vs. Buffalo	S	2	25	12.5	14	0	0	0
Jan 2	at New England			II.	IACTIVE				

oun Z	at New Lingiana				MOTIVE					
Regular	Season Totals	13/13	43	565	13.1	52	6	1	38	
2005 5	AN FRANCIS	CO (4-12)		REC	EIVIN	IG		SCOF	RING	
Date	Opponent	P/S	No.	Yds.	Avg.	LG	TD	2pt.	Pts.	
Sep 11	vs. St. Louis*	S	3	65	21.7	35t	1	0	6	
Sep 18	at Philadelphia	Р	3	17	5.7	9	0	0	0	
Sep 25	vs. Dallas	S	4	142	35.5	89t	2	0	12	
Oct 2	at Arizona	S	7	102	14.6	28	0	0	0	
Oct 9	vs. Indianapolis	S	0	0	0.0	_	0	0	0	
Oct 23	at Washington	S	2	43	21.5	43	0	0	0	
Oct 30	vs. Tampa Bay*	S	2	18	9.0	10	0	0	0	
Nov 6	vs. N.Y. Giants	S	1	13	13.0	13	0	0	0	
Nov 13	at Chicago	S	1	28	28.0	28	0	0	0	
Nov 20	vs. Seattle	S	7	119	17.0	44	1	0	6	
Nov 27	at Tennessee	S	3	30	10.0	13	0	0	0	
Dec 4	vs. Arizona	S	5	47	9.4	12	0	0	0	
Dec 11	at Seattle	S	3	37	12.3	14	0	0	0	
Dec 18	at Jacksonville	S	1	6	6.0	6	0	0	0	
Dec 24	at St. Louis*	S	2	18	9.0	10	0	0	0	
Jan 1	vs. Houston*	S	4	48	12.0	14t	1	0	6	
Regular	Season Totals	16/15	48	733	15.3	89t	5	0	30	

DID YOU KNOW?

The Broncos have started a season with a 3-0 or better record 11 times in club history, including seven times in the last 14 seasons (since 1996).



DARCEL	. ()
McBATH	The state of the s
6-1 • 198 • 2ND YR. • TEXAS TECH	-
BORN: Oct. 28, 1985, in Gainesville, Texas	
HIGH SCHOOL: Gainesville High School, Gainesville, Texas	
Acquired: Draft #2b (48th overall), 2009	
NFL YEAR: 2nd • YEAR WITH BRONCOS: 2nd	
NFL GAMES PLAYED/STARTED: 13/0	
SAFETY	

0 0

117 14.6 44

2/1

McBATH AT A GLANCE:

Regular Season Totals

- A second-year safety who appeared in 13 games with the Broncos as a rookie in 2009, totaling 15 tackles (13 solo), a team-high 11 special-teams stops and two interceptions.
- Joined four other rookies in the NFL in 2009 to lead their team in special-teams tackles (11) while tying for third among league rookie safeties with two interceptions.
- Registered multiple special-teams tackles three times as a rookie in 2009, including a personal-best three stops in the Broncos' win vs. New England (10/11/09).

- Started every game during his final three seasons at Texas Tech University, earning All-Big 12 Conference recognition during each of those campaigns and finishing his career with the fifthmost interceptions (12) in school history.
- Received first-team All-Big 12 accolades and several All-America honors as a senior in 2008 after tying for first in the nation with seven interceptions, including two returned for touchdowns, while ranking second on Texas Tech with 75 tackles (55 solo).
- Selected by the Broncos in the second round (48th overall) of the 2009 NFL Draft.

CAREER TRANSACTIONS: Signed by Denver as a draft choice 7/27/09; Placed on injured reserve (forearm) 12/14/09.



2009: Selected by the Broncos in the second round (48th overall) of the 2009 NFL Draft, McBath played 13 games (0 starts) for Denver and totaled 15 tackles (13 solo), two interceptions (28 yds.) and three pass breakups along with a team-high 11 special-teams tackles... Placed on injured reserve (forearm) on Dec. 14... Joined four other NFL rookies to lead their team in special-teams tackles... Tied for third among NFL rookie safeties with two interceptions... Posted multiple special-teams tackles three times, including a career-high three stops vs. N.E. (10/11)... Notched his first career interception vs. Cle. (9/20) and intercepted Peyton Manning at Ind. (12/13)... Recorded a career-high seven defensive tackles (6 solo) vs. S.D. (11/22).

COLLEGE: McBath played 45 career games (39 starts) at Texas Tech University, totaling 224 tackles (140 solo), 12 interceptions (173 yds.), 30 pass breakups, one forced fumble and one fumble recovery... Received All-Big 12 Conference recognition during each of his final three seasons at Texas Tech... Finished his career with the fifthmost interceptions in school history... Started all 13 games as a senior, totaling 75 tackles (55 solo), seven interceptions (97 yds.), 14 pass breakups and one forced fumble... Received first-team All-Big 12 honors as well as All-America accolades from the American Football Coaches Association (first team) and *The NFL Draft Report* (third team) as a senior... Tied for first in the nation with seven interceptions, which tied for the fifth-best season mark in school history, while matching a school record with two interceptions returned for scores as a senior... Named honorable mention All-Big 12 as a junior, placing third on the team with 73 tackles (50 solo) while posting two interceptions (10 yds.)... Named second-team All-Big 12 as a sophomore, leading all conference defensive backs with 75 tackles, after switching to free safety from cornerback... Redshirted as a true freshman.

PERSONAL: McBath helped Gainesville High School in Gainesville, Texas, to a 16-0 record and the Class 3A Division I title as a senior en route to being named the District 9-3A Most Valuable Player by *The Dallas Morning News...* Saw time at defensive back, wide receiver and running back during his prep career... Intercepted six passes and had 75 tackles as a senior while catching 14 touchdown passes and scoring two touchdowns on punt returns... Had 50 tackles and rushed for 800 yards as a junior... Majored in general studies at Texas Tech... Is the son of Twana McBath... Steven Darcel McBath was born on Oct. 28. 1985. in Gainesville. Texas.

	McBATH'S REGULAR SEASON RECORD														
Year Club	G	S	UT	Α	TT	S-Yds.	I-Yds.	PBU	FF	FR	TD-Int.	TD-FR	S	Pts.	
2009 Denver	13	0	13	2	15	0-0	2-28	3	0	0	0	0	0	0	
CAREER TOTALS	13	0	13	2	15	0-0	2-28	3	0	0	0	0	0	0	
ADDITIONAL STATISTICS: Special teams tackles — 2009 (11), TOTAL (11).															

MCBATH'S SINGLE-GAME HIGHS

(Postseason in parentheses)

Interceptions — 1, twice, last at Indianapolis, 12/13/09 (none). Interception return yards — 25 at Indianapolis, 12/13/09 (none). Sacks — None (none). Sack yards — None (none).

DARCEL MCBATH'S CAREER GAME BY GAME

(Victories asterisked)

2009 DENVER (8	3-8)	T/	ACKLE	S						
Date Opponent	P/S	UT	Α	TT	S-Yds.	I-Yds.	PBU	FF	FR	
Sep 13 at Cincinnati	* P	0	0	0	0-0	0-0	0	0	0	
Sep 20 vs. Cleveland	d* P	1	0	1	0-0	1-3	1	0	0	
Sep 27 at Oakland*	Р	0	1	1	0-0	0-0	0	0	0	
Games 4-5	Р	0	0	0	0-0	0-0	0	0	0	
Oct 19 at San Diego)* P	3	0	3	0-0	0-0	0	0	0	
Games 7-9	Р	0	0	0	0-0	0-0	0	0	0	
Nov 22 vs. San Died	0 P	6	1	7	0-0	0-0	0	0	0	
Nov 26 vs. N.Y. Giar	its P	1	0	1	0-0	0-0	0	0	0	
Dec 6 at Kansas Ci	ty P	1	0	1	0-0	0-0	0	0	0	
Dec 13 at Indianapo		1	0	1	0-0	1-25	2	0	0	
Games 14-16		PLACED	ON INJU	RED RES	ERVE (FORE	ARM) 12/	14/09			
Regular Season Totals	13/0	13	2	15	0-0	2-28	3	0	0	

147



RYAN McBEAN

6-5 • 297 • 3RD YR. • OKLAHOMA STATE

Born: April 23, 1984, in Kingston, Jamaica

HIGH SCHOOL: Trinity High School, Euless, Texas

Acquired: Free Agent, 2008

NFL YEAR: 3rd • YEAR WITH BRONCOS: 2nd

NFL GAMES PLAYED/STARTED: 15/14 • POSTSEASON: 0/0

DEFENSIVE LINE

McBean at a glance:

- A third-year defensive lineman who emerged as a full-time starter for the first time in his career in 2009, starting 14 games and registering 25 tackles (18 solo) for the Broncos.
- Spent the entire 2008 regular season on Denver's practice squad after competing in Pittsburgh's training camp to begin the year.
- Made his NFL debut as a rookie in the Steelers' 2007 regular-season finale at Baltimore (12/30/07) after spending the majority of the year on their practice squad as a rookie.
- Played two seasons at Oklahoma State University, starting 23-of-24 games played, after beginning his collegiate career at Hinds Community College in Hinds, Miss.
- Joined the Broncos as a practice-squad signee on Sept. 1, 2008.
- Selected by Pittsburgh in the fourth round (132nd overall) of the 2007 NFL Draft.

CAREER TRANSACTIONS: Signed by Pittsburgh as a draft choice 6/26/07; Waived by Pittsburgh 9/1/07; Signed by Pittsburgh (practice squad) 9/3/07; Signed by Pittsburgh (active roster) 12/11/07; Waived by Pittsburgh 8/30/08; Signed by Denver (practice squad) 9/1/08; Signed by Denver to a future contract 12/29/08.



2009: McBean, in his first year as a starter, opened 14 games for the Broncos and totaled 25 tackles (18 solo)... Missed Games 8-9 with a knee injury... Registered multiple tackles eight times, including a career-high four stops (2 solo) at Ind. (12/13)... Had three or more tackles in three of Denver's final four games.

2008: McBean spent the entire regular season on Denver's practice squad after he was signed on Sept. 1... Competed in Pittsburgh's training camp but was waived on Aug. 30.

2007: Selected by Pittsburgh in the fourth round (132nd overall) of the 2007 NFL Draft, McBean saw time in one game (at Bal. 12/30) as a rookie... Spent the first 13 games on the Steelers' practice squad before he was signed to the active roster on Dec. 11... Inactive for Pittsburgh's AFC Wild Card Game vs. Jac. (1/5).

COLLEGE: McBean played two seasons at Oklahoma State University after beginning his collegiate career at Hinds Community College in Hinds, Miss.... Saw time in 24 career games (23 starts) at OSU, totaling 62 tackles (34 solo) 7.5 sacks (59 yds.) and three forced fumbles... Recorded 25 tackles (12 solo) and 4.5 sacks as a senior, helping Oklahoma State rank eighth in the nation and lead the Big 12 Conference with an average of 7.7 tackles behind the line of scrimmage per game... Started all 20 games he played in two years at Hinds and was a first-team all-conference selection as a sophomore after posting 58 tackles and seven sacks that year.

PERSONAL: McBean earned first-team all-district honors as a senior at Trinity High School in Euless, Texas... Named the district's Defensive Most Valuable Player and added all-district and all-area honors from *The Dallas Morning News*... Son of Donnett McBean... Married to Tonisha... Ryan McBean was born on April 23, 1984, in Kingston, Jamaica.

	ı	MCE	BEAN	ı's	REC	JULAF	R SEA	102	N R	EC	ORD			
Year Club	G	S	UT	Α	TT	S-Yds.	I-Yds.	PD	FF	FR	TD-Int.	TD-FR	S	Pts.
2007 Pittsburgh	1	0	0	0	0	0-0	0-0	0	0	0	0	0	0	0
2008 Denver PRACTICE SQUAD														
2009 Denver	14	14	18	7	25	0-0	0-0	0	0	0	0	0	0	0
CAREER TOTALS	15	14	18	7	25	0-0	0-0	0	0	0	0	0	0	0
BRONCOS TOTALS	14	14	18	7	25	0-0	0-0	0	0	0	0	0	0	0
MCBEAN'S POSTSEASON RECORD														
Year Club	G	S	UT	Α	TT	S-Yds.	I-Yds.	PD	FF	FR	TD-Int.	TD-FR	S	Pts.
2007 Pittsburgh	Õ	Ō	0	0	0	0-0	0-0	0	0	0	0	0	0	0
CAREER TOTALS	Ŏ	Ö	Ö	Ŏ	Ŏ	0-0	0-0	Ö	Ŏ	Ŏ	Ö	Ö	Ŏ	Ŏ
MCBEAN'S SINGLE-GAME HIGHS														

(Postseason in parentheses)

Sacks — None (none). Sack yards — None (none). Interceptions — None (none). Interception return yards — None (none).

RYAN MCBEAN'S CAREER GAME-BY-GAME

(Victories asterisked)

2009 DE	ENVER (8-8)		T⊿	CKLE	S					
Date	Opponent	P/S	UT	Α	TT	S-Yds.	I-Yds.	PBU	FF	FR
Sep 13	at Cincinnati*	S	1	1	2	0-0	0-0	0	0	0
Sep 20	vs. Cleveland*	S	1	0	1	0-0	0-0	0	0	0
Sep 27	at Oakland*	S	0	2	2	0-0	0-0	0	0	0
Oct 4	vs. Dallas*	S	0	2	2	0-0	0-0	0	0	0
Oct 11	vs. New England*	S	1	0	1	0-0	0-0	0	0	0
Oct 19	at San Diego*	S	2	0	2	0-0	0-0	0	0	0
Nov 1	at Baltimore	S	1	0	1	0-0	0-0	0	0	0
Games 8-9	9			INA	CTIVE					
Nov 22	vs. San Diego	S	3	0	3	0-0	0-0	0	0	0
Games 11-	-12	S	0	0	0	0-0	0-0	0	0	0
Dec 13	at Indianapolis	S	2	2	4	0-0	0-0	0	0	0
Dec 20	vs. Oakland	S	3	0	3	0-0	0-0	0	0	0
Dec 27	at Philadelphia	S	3	0	3	0-0	0-0	0	0	0
Jan 3	vs. Kansas City	S	1	0	1	0-0	0-0	0	0	0
Regular S	eason Totals	14/14	18	7	25	0-0	0-0	0	0	0



McKINLEY AT A GLANCE:

- A second-year wide receiver who played eight games with the Broncos as a rookie in 2009, seeing time on offense as well as returning kickoffs and punts.
- Returned seven kickoffs for 158 yards (22.6 avg.) along with three punts for 32 yards (10.7 avg.) for Denver as the only rookie in the NFL to average at least 22 yards on kickoff returns and 10 yards on punt returns in 2009.
- Started during his final three seasons at the University of South Carolina, registering at least 50 catches in each of those campaigns while earning first-team All-Southeastern Conference honors as a junior in 2007 and honorable mention all-conference accolades as a senior in 2008.
- Finished his career at South Carolina with 207 receptions and 2,781 receiving yards that marked school records in addition to ranking third and 11th all-time, respectively, in SEC history.
- Led the SEC with a South Carolina-record 77 receptions and placed fifth in the conference (4th in USC annals) with 968 receiving yards as a junior in 2007 to earn multiple All-America honors.
- Selected by the Broncos in the fifth round (141st overall) of the 2009 NFL Draft.

CAREER TRANSACTIONS: Signed by Denver as a draft choice 7/23/09; Placed on injured reserve (knee) by Denver 12/29/09.



2009: Selected by the Broncos in the fifth round (141st overall) of the 2009 NFL Draft, McKinley played eight games (0 starts) for Denver as a rookie and totaled seven kickoff returns for 158 yards (22.6 avg.) along with three punt returns for 32 yards (10.7 avg.)... Registered three special-teams tackles... Inactive for seven games and missed the season finale after he was placed on injured reserve (knee) on Dec. 29... Was the only rookie in the NFL to average at least 22 yards on kickoff returns and 10 yards on punt returns... Posted all three of his punt returns (32 yds.) vs. Oak. (12/20).

COLLEGE: McKinley played 47 career games (41 starts) at the University of South Carolina, totaling 207 receptions for 2,781 yards (13.4 avg.) with 19 touchdowns... Added 39 punt returns for 269 yards (6.9 avg.)... Finished his career with school records in receptions and receiving yards while ranking third and 11th, respectively, for those categories in Southeastern Conference history... Led the SEC in receptions per game (5.4) and ranked fifth in the conference in receiving yards per game (64.2) as a senior (54-642, 4 TDs) to earn honorable mention all-conference honors... Started all 12 games as a junior for South Carolina, posting a school-record 77 receptions for 968 yards (12.6 avg.) with nine touchdowns... Named first-team All-SEC and picked up All-America honors from *The NFL Draft Report* (third team) and *College Football News* (honorable mention) as a junior, leading the SEC in receptions, receptions per game (6.4) and receiving yards per game (80.7)... Started all 13 games as a sophomore

(51-880, 17.3 avg., 5 TDs) and appeared in 12 games (6 starts) as a true freshman (25-291, 11.6 avg., 1 TD).

PERSONAL: McKinley attended South Cobb High School in Austell, Ga., where he earned all-county honors as a junior and senior guarterback... Threw for 1,470 yards with 16 touchdowns and ran for 750 yards with 12 scores as a senior... Threw for 1.575 yards with 12 touchdowns and ran for 400 yards with eight scores as a junior... Majored in retailing at South Carolina... Kenny McKinley was born on Jan. 31, 1987, in Mableton, Ga.

	I	ИC	KIN	LE	ľS F	۹E	GU	LAR	S	EAS	ON	R	EC	ORI	•			
		PU	NT RE	TURNS	;		KI	CKOFF	RETU	RNS								
Year Club	G	S	No.	Yds.	Avg.	LG	TD	No.	FC	Yds.	Avg.	LG	TD	No.	Yds.	Avg.	LG	TI
2009 Denver	8	0	0	0	0.0	_	0	3	0	32	10.7	14	0	7	158	22.6	30	(
CAREER TOTALS	8	0	0	0	0.0	_	0	3	0	32	10.7	14	0	7	158	22.6	30	

ADDITIONAL STATISTICS: Special teams tackles — 2009 (3), TOTAL (3)

MCKINLEY'S SINGLE-GAME HIGHS

(Postseason in parentheses)

Punt returns — 3 vs. Oakland, 12/20/09 (none), Punt return vards — 32 vs. Oakland, 12/20/09 (none), Longest punt return — 14 vs. Oakland, 12/20/09 (none). Punt return touchdowns — None (none). Kick returns — 2, twice, last vs. Pittsburgh, 11/9/09 (none), Kick return vards — 49 vs. Dallas, 10/4/09 (none), Longest kick return — 30 vs. Dallas, 10/4/09 (none), Kick return touchdowns - None (none).

KENNY MCKINLEY'S CAREER GAME BY GAME

(Victories asterisked)

, ,																
2009 DENVER (8-8)		F	RECE	EIVII	NG		PU	NT	RET	URI	VS.	K	ICK	RET	URN	NS
Date Opponent	P/S	No.	Yds.	Avg.	LG	TD	No.	Yds.	Avg.	LG	TD	No.	Yds.	Avg.	LG	TD
Sep 13 at Cincinnati*	Р	0	0	0.0	_	0	0	0	0.0	_	0	0	0	0.0	_	0
Games 2-3						- 1	NACTIVE									
Oct 4 vs. Dallas*	Р	0	0	0.0	_	0	0	0	0.0	_	0	2	49	24.5	30	0
Oct 11 vs. New England*	Р	0	0	0.0	_	0	0	0	0.0	_	0	1	25	25.0	25	0
Games 6-7						- 1	NACTIVE									
Nov 9 vs. Pittsburgh	Р	0	0	0.0	_	0	0	0	0.0	_	0	2	39	19.5	21	0
Nov 15 at Washington	Р	0	0	0.0	_	0	0	0	0.0	_	0	0	0	0.0	_	0
Games 10-12						- 1	NACTIVE									
Dec 13 at Indianapolis	Р	0	0	0.0	_	0	0	0	0.0	_	0	0	0	0.0	_	0
Dec 20 vs. Oakland	Р	0	0	0.0	_	0	3	32	10.7	14	0	- 1	23	23.0	23	0
Dec 27 at Philadelphia	Р	0	0	0.0	_	0	0	0	0.0	_	0	- 1	22	22.0	22	0
Jan 3 vs. Kansas City			PLAC	ED O	I INJ	UREI	RESER'	VE (K	NEE) 1	2/29/	09					
Regular Season Totals	8/0	0	0	0.0	_	0	3	32	10.7	14	0	7	158	22.6	30	0



MORENO AT A GLANCE:

- A second-year running back who led all 2009 NFL rookies in rushing yards (947), yards from scrimmage (1,160) and touchdowns (9) with Denver, becoming the 14th player in the league since the 1970 merger to accomplish that feat.
- Tied for third in the Associated Press' NFL Offensive Rookie of the Year voting and was a consensus All-Rookie selection in 2009 as only the fifth Bronco in team history to lead all league rookies in rushing yards.
- · Registered an NFL rookie-best six 80-yard rushing games in 2009 with that total tying for third in Denver annals by a rookie in addition to posting the sixth-most yards (947) by a rookie rusher in Broncos history.
- Earned first-team All-Southeastern Conference honors during his two years at the University of Georgia, posting 2,734 rushing yards that ranked first in the SEC, sixth in the nation and second among the country's underclassmen from 2007-08.
- Averaged 105.2 rushing yards per game at Georgia and joined Herschel Walker (1980-82) as the only Bulldogs in school history to post 1,000 rushing yards in consecutive seasons.

150

MODENIO	IMPRESES	POOKIE

<u>Roncos' NFL Rookie Ru</u>	ISHING CHAMPS,	TEAM HISTORY	MOS	<u>t 80-yd. Rush games b'</u>	<u>y a rookie, bron</u>	COS HISTOR
Player	Year	Yards		Player	Year	No.
Knowshon Moreno	2009	947	1.	Mike Anderson	2000	10
Clinton Portis	2002	1,508	2.	Clinton Portis	2002	9
Mike Anderson	2000	1,487	3.	Knowshon Moreno	2009	6
Billy Joe	1963	646		Olandis Garv	1999	6
Donnie Stone	1961	505		Terrell Davis	1995	6
				Bobby Humphrey	1989	6

- Received several All-America honors and was a finalist for the Doak Walker Award (nation's best running back) as a sophomore for the Bulldogs in 2008, totaling 1,400 rushing vards (5.6 avg., 16 TDs) that led the SEC and ranked 11th in the nation.
- Selected by the Broncos in the first round (12th overall) of the 2009 NFL Draft.

CAREER TRANSACTIONS: Signed by Denver as a draft choice 8/8/09.



2009: Selected by the Broncos in the first round (12th overall) of the 2009 NFL Draft, Moreno played 16 games (9 starts) for Denver and totaled 247 rushes for 947 yards (3.8 avg.) with seven touchdowns along with 28 receptions for 213 yards (7.6 avg.) with two scores... Become the 14th player since the 1970 NFL merger to lead all rookies in rushing yards (947), yards from scrimmage (1,160) and touchdowns (9)... Named an All-Rookie selection by the Professional Football Writers Association/Pro Football Weekly as well as The Sporting News... Tied for third in the Associated Press' NFL Offensive Rookie of the Year voting... Led the league with four Pepsi NFL Rookie of the Week honors... Became only the fifth Bronco in team history to lead league rookies in rushing yards... Finished the year with the sixth-most rushing yards and the sixth-most yards from scrimmage by a rookie in Broncos history... Posted the most 80-yard rushing games by a league rookie for the year with six that tied for the third most by a rookie in club annals...Totaled the fourth-most touchdowns by a Broncos rookie... Posted a career-high 97 yards on 18 carries (5.4 avg.) at Was. (11/15)... Had two rushing scores at K.C. (12/6) and vs. K.C. (1/3).

COLLEGE: Moreno played 26 career games (19 starts) at the University of Georgia, totaling 498 rushes for 2,734 yards (5.5 avg.) with 30 touchdowns along with 53 receptions for 645 yards (12.2 avg.) with two scores... Earned first-team All-Southeastern Conference honors during both years at Georgia while his 2.734 rushing yards led the SEC in addition to ranking sixth in the nation and second among the country's underclassmen from 2007-08... Started all 13 games for Georgia as a sophomore, totaling 250 carries for 1,400 yards (5.6 avg.) and 16 touchdowns along with 33 receptions for 392 yards (11.9 avg.) and two scores in 2008... Received consensus firstteam All-SEC honors and was tabbed a second-team All-American by the Associated Press and the Walter Camp Foundation... Led the SEC and ranked 11th in the nation in rushing yards... Became just the second Georgia player to rush for 1,000 yards in consecutive seasons (Herschel Walker, 1980-82)... Played 13 games (6 starts) as a redshirt freshman, rushing 248 times for 1,334 yards (5.3 avg.) with 14 touchdowns while making 20 catches for 253 yards (12.6 avg.) in 2007... Finished with six 100-yard rushing games, including five consecutive 100yard outings late in the year... Earned first-team All-SEC honors and was named to his conference's All-Freshman team... Honored as SEC Freshman of the Year (league coaches, The Sporting News) after placing second in the SEC in rushing yards while leading the nation's freshmen in that category... Redshirted as a true freshman.

PERSONAL: Moreno finished his high school career at Middletown South High School in Middletown, N.J., as the state's all-time leader in total touchdowns (128) and scoring (782 pts.)... Ranked second in New Jersey history with 6.268 career rushing yards... Led his team to three state titles... Rushed for 1.808 yards on 185 carries (9.8 avg.) and had 43 touchdowns in 10 games as a senior... First name is a combination of his father's nickname (Knowledge) and his mother's name (Varashon)... Majored in housing at the University of Georgia... Knowshon Moreno was born on July 16, 1987, in Belford, N.J.

MORENO'S REGULAR SEASON RECORD

					RUSHING					RECE	:IVING				SCUH	ING			
Year	Club	G	S	No.	Yds.	Avg.	LG	TD	No.	Yds.	Avg.	LG	TD	TD	TDr	TDp	TDrt	2pt	Pts.
2009	Denver	16	9	247	947	3.8	36	7	28	213	7.6	27	2	9	7	2	0	0	54
CAREE	R TOTALS	16	9	247	947	3.8	36	7	28	213	7.6	27	2	9	7	2	0	0	54

ADDITIONAL STATISTICS: Miscellaneous tackles — 2009 (1), TOTAL (1).

MORENO'S SINGLE-GAME HIGHS

(Postseason in parentheses)

Rushes — 23 at Indianapolis, 12/13/09 (none). Rushing yards — 97 at Washington, 11/15/09 (none). Longest rush — 36 vs. San Diego, 11/22/09 (none). **Rushing touchdowns** — 2, twice, last vs. Kansas City, 1/3/10 (none). **Receptions** — 4 vs. New England, 10/11/09 (none). Receiving yards — 39 vs. Oakland, 12/20/09 (none). Longest reception — 27 vs. New England, 10/11/09 (none). Receiving touchdowns — 1, twice, last at Philadelphia, 12/27/09 (none). Rushing yards in one quarter — 60 (3rd) at Oakland, 9/27/09 (none). Rushing yards in one half — 61 (2nd) at Oakland, 9/27/09 (none). Total yards — 124 (88 rush, 36 rec.) vs. New England, 10/11/09 (none). Total touchdowns — 2 at Kansas City, 12/6/09 (none).

KNOWSHON MORENO'S CAREER GAME-BY-GAME

(Victories asterisked)

2009 D	ENVER (8-8)				ISHIN	IG				EIVI	NG		SCOR	
Date	Opponent	P/S	No.	Yds.	Avg.	LG	TD	No.	Yds.	Avg.	LG	TD	2pt.	Pts.
Sep 13	at Cincinnati*	Р	8	19	2.4	8	0	0	0	0.0	_	0	. 0	0
Sep 20	vs. Cleveland*	Р	17	75	4.4	17	0	2	22	11.0	11	0	0	0
Sep 27	at Oakland*	Р	21	90	4.3	9	1	0	0	0.0	_	0	0	6
Oct 4	vs. Dallas*	Р	14	65	4.6	14	0	2	11	5.5	9t	1	0	6
Oct 11	vs. New England*	S	21	88	4.2	13	0	4	36	9.0	27	0	0	0
Oct 19	at San Diego*	S	18	44	2.4	6	0	1	-1	-1.0	-1	0	0	0
Nov 1	at Baltimore	S	10	39	3.9	12	1	2	-4	-2.0	5	0	0	6
Nov 9	vs. Pittsburgh	Р	5	3	0.6	4	0	0	0	0.0	_	0	0	0
Nov 15	at Washington	S	18	97	5.4	28	0	2	7	3.5	7	0	0	0
Nov 22	vs. San Diego	S	10	80	8.0	36	0	1	6	6.0	6	0	0	0
Nov 26	vs. N.Y. Giants*	S	19	88	4.6	12	1	2	19	9.5	11	0	0	6
Dec 6	at Kansas City*	S	21	86	4.1	18t	2	0	0	0.0	_	0	0	12
Dec 13	at Indianapolis	S	23	63	2.7	11	0	3	13	4.3	8	0	0	0
Dec 20	vs. Oakland	S	19	42	2.2	8	0	3	39	13.0	21	0	0	0
Dec 27	at Philadelphia	Р	9	18	2.0	6	0	3	17	5.7	16t	1	0	6
Jan 3	vs. Kansas City	Р	14	50	3.6	18	2	3	48	16.0	20	0	0	12
Regular	Regular Season Totals		247	947	3.8	36	7	28	213	7.6	27	2	0	54



MOSS AT A GLANCE:

- A fourth-year linebacker who has totaled 39 tackles (23 solo) and 3.5 sacks (20 yds.) in 25 career games (1 start) during his first three NFL seasons with the Broncos.
- Posted the first multiple-sack game of his career with two sacks among six tackles (all solo) in Denver's game vs. Miami (11/2/08).
- Totaled 14 tackles (7 solo) and one sack in six games (1 start) as a rookie with Denver in 2007 before a fractured right fibula ended his first professional season.
- Recorded 15 sacks during his final two seasons at the University of Florida, including 7.5 as a junior in 2006 on a Gators squad that earned victories in the Southeastern Conference Championship Game and the BCS National Championship Game.
- Posted two sacks and one forced fumble in Florida's 41-14 victory against Ohio State in the BCS National Championship Game during the 2006 campaign.
- Selected by the Broncos in the first round (17th overall) of the 2007 NFL Draft.

CAREER TRANSACTIONS: Signed by Denver as a draft choice 7/28/07; Placed on injured reserve (fractured right fibula) by Denver 11/6/07.



2009: Moss played seven games (0 starts) for the Broncos, finishing the year with one pass breakup (vs. S.D., 11/22)... Contributed on special teams.

2008: Moss saw time in 12 games (0 starts) for the Broncos, totaling 25 tackles (16 solo) and 2.5 sacks (13 yds.)... Posted six tackles (3 solo) and half a sack on *Monday Night Football* at N.E. (10/20)... Notched the first multiple-sack game of his career with two sacks (9 yds.) among six tackles (all solo) vs. Mia. (11/2)... Inactive for three of Denver's first five games as well as its season finale at S.D. (12/28).

2007: Selected by the Broncos in the first round (17th overall) of the 2007 NFL Draft, Moss played six games (1 start) as a rookie, recording 14 tackles (7 solo), one sack (7 yds.) and one forced fumble... Placed on injured reserve on Nov. 6 with a fractured right fibula suffered during practice leading up to Denver's game at Det. (11/4)... Recorded the first sack of his NFL career with a takedown of Josh McCown vs. Oak. (9/16)... Made the first start of his professional career at Ind. (9/30).

COLLEGE: Moss played 26 career games (13 starts) at the University of Florida, totaling 87 tackles (64 solo), 15 sacks (114 yds.), six pass breakups, five forced fumbles and one fumble recovery... Started all 13 games played as a junior, totaling 7.5 sacks (60 yds.) and 56 tackles (42 solo) for a Florida squad that won the Southeastern Conference Championship Game as well as the BCS National Championship Game... Posted two

sacks and one forced fumble in the Gators' national championship win against Ohio State... Received SEC Player of the Week accolades in consecutive weeks for his defensive efforts against Vanderbilt and his work on special teams (two blocked kicks) against South Carolina as a junior... Named Florida's Most Outstanding Defensive Lineman following his junior campaign... Led the Gators with 7.5 sacks (54 yds.) as a sophomore.

PERSONAL: Moss was a *Parade* All-American and a *USA Today* first-team All-American as a senior at Ryan High School in Denton, Texas... Ranked as the top strongside defensive end in the nation, the No. 25 overall prospect in the nation and the No. 1 defensive player in Texas by Rivals.com... Received *SuperPrep* All-America honors as a senior and was named to its Elite 50 Team... Helped Ryan High School to three consecutive Class 4A state championship games, winning titles as a junior and senior on teams that had a 30-1 record during those seasons... Registered 81 tackles (29 for losses) and 12 sacks as a senior despite missing seven games due to a pelvic injury... Had 122 tackles (52 for losses) and 28 sacks to help Ryan post the first perfect record (15-0) in school history as a junior... Majored in sociology at Florida... Jarvis Moss was born on Aug. 3, 1984, in Denton, Texas.

	MOSS' REGULAR SEASON RECORD														
Year	Club	G	S	UT	Α	TT	S-Yds.	I-Yds.	PD	FF	FR	TD-Int.	TD-FR	S	Pts.
2007	Denver	6	1	7	7	14	1-7	0-0	0	1	0	0	0	0	0
2008	Denver	12	0	16	9	25	2.5-13	0-0	0	0	0	0	0	0	0
2009	Denver	7	0	0	0	0	0-0	0-0	- 1	0	0	0	0	0	0
CARE	ER TOTALS	25	1	23	16	39	3.5-20	0-0	1	1	0	0	0	0	0

MOSS' SINGLE-GAME HIGHS

(Postseason in parentheses)

Sacks — 2 vs. Miami, 11/2/08 (none). Sack yards — 9 vs. Miami, 11/2/08 (none). Interceptions — None (none). Interception return vards — None (none).

MOSS' MULTIPLE SACK GAMES (1)

*denotes win (The Broncos are 0-1 when Moss records more than one sack in a game.)

Date 11/2/08 Opponent vs. Miami **S-Yds**. 2-9

JARVIS MOSS' CAREER GAME-BY-GAME

(Victories asterisked)

				(0,010	1100 00101	ionouj					
2007 D	ENVER (7-9)		T/	ACKLE	ES						
Date	Opponent	P/S	UT	Α	TT	S-Yds.	I-Yds	PD	FF	FR	
Sep 9	at Buffalo*	Р	3	1	4	0-0	0-0	0	0	0	
Sep 16	vs. Oakland*	Р	2	0	2	1-7	0-0	0	1	0	
Sep 23	vs. Jacksonville	Р	2	1	3	0-0	0-0	0	0	0	
Sep 30	at Indianapolis	S	0	3	3	0-0	0-0	0	0	0	
Games 5		P	Ó	1	1	0-0	0-0	0	0	0	
Games 7	'-8			INA	CTIVE						
Nov 11	at Kansas City*	PLACED	ON INJU	RED RES	SERVE (F	RACTURED I	RIGHT FIBL	JLA) 11/6	6/07		
Regular	Season Totals	6/1	7	7	14	1-7	0-0	0	1	0	
2008 D	ENVER (8-8)		T/	ACKLE	ES						
Date	Opponent	P/S	UT	Α	TT	S-Yds.	I-Yds.	PD	FF	FR	
Games 1	-2			INA	CTIVE						
Sep 21	vs. New Orleans*	Р	1	2	3	0-0	0-0	0	0	0	
Sep 28	at Kansas City	Р	1	1	2	0-0	0-0	0	0	0	
Oct 5	vs. Tampa Bay*			INA	CTIVE						
Oo+ 12	vo lookoonvillo	D	0	0		0.0	0.0	0	0	0	

Games 1	-2			INAC	TIVE						
Sep 21	vs. New Orleans*	Р	1	2	3	0-0	0-0	0	0	0	
Sep 28	at Kansas City	Р	1	1	2	0-0	0-0	0	0	0	
Oct 5	vs. Tampa Bay*			INAC	TIVE						
Oct 12	vs. Jacksonville	Р	0	0	0	0-0	0-0	0	0	0	
Oct 20	at New England	Р	3	3	6	0.5-4	0-0	0	0	0	
Nov 2	vs. Miami	Р	6	0	6	2-9	0-0	0	0	0	
Nov 6	at Cleveland*	Р	1	0	1	0-0	0-0	0	0	0	
Nov 16	at Atlanta*	Р	1	1	2	0-0	0-0	0	0	0	
Nov 23	vs. Oakland	Р	2	0	2	0-0	0-0	0	0	0	
Nov 30	at N.Y. Jets*	Р	0	1	1	0-0	0-0	0	0	0	
Dec 7	vs. Kansas City*	P	1	0	1	0-0	0-0	0	0	0	
Dec 14	at Carolina	P	0	1	1	0-0	0-0	0	0	0	
Dec 21	vs. Buffalo	Р	0	0	0	0-0	0-0	0	0	0	
Dec 28	at San Diego			INAC	TIVE						
	Season Totals	12/0	16	9	25	2.5-13	0-0	0	0	0	
Regular			T₽		25						
Regular 2009 D Date	Season Totals ENVER (8-8) Opponent	12/0 P/S		9 CKLE A	25 5 TT	2.5-13 S-Yds.	0-0 I-Yds.	O PBU	0 FF	0 FR	
Regular 2009 D Date Sep 13	Season Totals ENVER (8-8) Opponent at Cincinnati*	P/S	UT UT	9 CKLE A INAC	25 5	S-Yds.	I-Yds.	PBU	FF	FR	
Regular 2009 D Date Sep 13 Sep 20	Season Totals ENVER (8-8) Opponent at Cincinnati* vs. Cleveland*		T₽	9 A INAC 0	25 TT CTIVE 0						
Regular 2009 D Date Sep 13 Sep 20 Games 3	Season Totals ENVER (8-8) Opponent at Cincinnati* vs. Cleveland* -7	P/S	UT 0	9 A INAC 0 INAC	25 5 TT	S-Yds .	I-Yds .	PBU 0	FF 0	FR 0	
Regular 2009 D Date Sep 13 Sep 20 Games 3 Games 8	Season Totals Opponent at Cincinnati* vs. Cleveland* -9	P/S P	UT 0 0	9 A INAC 0	25 TT CTIVE 0	S-Yds . 0-0 0-0	I-Yds. 0-0 0-0	PBU 0 0	FF 0	FR 0	
Regular 2009 D Date Sep 13 Sep 20 Games 3 Games 8 Nov 22	Season Totals ENVER (8-8) Opponent at Cincinnati* vs. Cleveland* -7 -9 vs. San Diego	P/S	UT 0	9 A INAC 0 INAC 0 0 0 0	TT CTIVE 0 CTIVE 0 0	S-Yds .	I-Yds .	PBU 0	FF 0	FR 0	
Regular 2009 D Date Sep 13 Sep 20 Games 3 Games 8 Nov 22 Games 1	Season Totals INVER (8-8) Opponent at Cincinnati* vs. Cleveland* -7 -9 vs. San Diego 1-12	P/S P P	UT 0 0 0	9 INAC O INAC O O INAC	25 TT CTIVE 0	S-Yds. 0-0 0-0 0-0	0-0 0-0 0-0	PBU 0 0 1	FF 0 0 0 0	FR 0 0 0 0	
Regular 2009 D Date Sep 13 Sep 20 Games 3 Games 8 Nov 22 Games 1 Dec 13	Season Totals INVER (8-8) Opponent at Cincinnati* vs. Cleveland* -7 -9 vs. San Diego 1-12 at Indianapolis	P/S P	UT 0 0	9 INAC O INAC O INAC O INAC O O O O O O O O O O O O O O O O O O O	TT CTIVE 0 CTIVE 0 0 CTIVE 0	S-Yds . 0-0 0-0	I-Yds. 0-0 0-0	PBU 0 0	FF 0	FR 0	
Regular 2009 D Date Sep 13 Sep 20 Games 3 Games 8 Nov 22 Games 1	Season Totals ENVER (8-8) Opponent at Cincinnati* vs. Cleveland* -7 -9 vs. San Diego 1-12 at Indianapolis vs. Oakland	P/S P P	UT 0 0 0	9 INAC O INAC O INAC O INAC O O O O O O O O O O O O O O O O O O O	TT CTIVE 0 CTIVE 0 0	S-Yds. 0-0 0-0 0-0	0-0 0-0 0-0	PBU 0 0 1	FF 0 0 0 0	FR 0 0 0 0	

153

Regular Season Totals

6-5 • 308 • 2ND YR. • IOWA

BORN: Dec. 17, 1985, in Omaha, Neb.

HIGH SCHOOL: Millard North High School, Omaha, Neb. Acquired: Draft #4b (132nd overall), 2009

NFL YEAR: 2nd . YEAR WITH BRONCOS: 2nd

NFL GAMES PLAYED/STARTED: 3/0

Offensive Line

OLSEN AT A GLANCE:

- A second-year offensive lineman who appeared in three games for the Broncos during his rookie season in 2009.
- Started for three seasons (both guard positions and right tackle) at the University of Iowa. earning All-Big Ten Conference recognition twice for the Hawkeyes.
- Received first-team All-Big Ten honors and several All-America accolades as a senior for Iowa in 2008, starting 11 games for the school at right guard.
- Blocked for Doak Walker Award winner (nation's best running back) Shonn Greene at Iowa in 2008, helping him rank second in the nation with a school-record 1,850 rushing yards.
- Started all 12 games for lowa as a junior in 2007, opening 11 contests at right tackle and one game at right guard as an honorable mention all-conference pick.
- Selected by the Broncos in the fourth round (132nd overall) of the 2009 NFL Draft.

CAREER TRANSACTIONS: Signed by Denver as a draft choice 7/23/09.



2009: Selected by the Broncos in the fourth round (132nd overall) of the 2009 NFL Draft. Olsen played three names (O starts) for Denver as a rookie... Saw time in the Broncos' season opener at Cin. (9/13), vs. Dal. (10/4) and in the season finale vs. K.C. (1/3)... Inactive for 13 games.

COLLEGE: Olsen played 48 career games (34 starts) at the University of Iowa, starting for three seasons and seeing time at both guard positions along with right tackle... Received All-Big Ten Conference recognition twice... Started all 11 games he played at right guard as a senior for Iowa in 2008, earning first-team All-Big Ten honors and receiving All-America recognition from Rivals.com (first team) as well as The Sporting News (second team)... Blocked for Shonn Greene, who ranked second in the nation with a school-record 1.850 rushing yards and was named the Doak Walker Award winner (nation's best running back) as well as the Big Ten Most Valuable Player in 2008... Started all 12 games as a junior for lowa in 2007, opening 11 contests at right tackle and one game at right guard... Received honorable mention all-conference honors as well as the Hustle Team Award (offense) as a junior... Played all 13 games (10 starts) as a sophomore for lowa in 2006, starting five contests at right tackle, four games at right guard and one contest at left guard... Received Iowa's Next Man In Award (offense)... Appeared in all 12 games (1 start) as a redshirt freshman for Iowa in 2005... Named to the Big Ten's All-Freshman team by The Sporting News.

PERSONAL: Olsen was a three-year starter at Millard North High School in Omaha, Neb., helping the school to a 36-2 record in his three years as a starter Part of three consecutive undefeated conference seasons and the 2003 Nebraska state championship... Paved the way for a running game that averaged 473 yards per game as a senior, earning Parade and EA Sports All-America accolades in addition to first-team all-state and all-metro recognition... Also played defensive tackle for three seasons, totaling 92 tackles (44 solo), three sacks and nine tackles for a loss... Majored in political science at Iowa... Married to Christi... Seth Olsen was born on Dec. 17, 1985. in Omaha. Neb.

OLSEN'S REGULAR SEASON RECORD

Year	Club	G	S
2009	Denver	3	0
CARE	ER TOTALS	3	0

DID YOU KNOW?

The Broncos' seven AFC Championship Game appearances during Pat Bowlen's 26 years of ownership (1984-2009) are more than the combined conference title game appearance totals of their three AFC West rivals. Oakland, San Diego and Kansas City have combined to play in six AFC Championship Games since 1984.



• 6TH YR. • PURDUE

Born: Nov. 14, 1982, in Altoona, Iowa

HIGH SCHOOL: Southeast Polk High School, Runnels, Iowa

Acquired: Trade (Chicago), 2009

NFL YEAR: 6th . YEAR WITH BRONCOS: 2nd

NFL GAMES PLAYED/STARTED: 49/48 • POSTSEASON: 0/0

QUARTERBACK

ORTON AT A GLANCE:

- A sixth-year quarterback whose .604 career winning percentage (29-19) as a starter with Denver (2009) and Chicago (2005-08) is the eighth-best figure in the NFL among active players and includes a .792 mark (19-5) at home that ranks third in the league among current players.
- Owns a 39-to-3 career touchdown-to-interception ratio (13.0) in the red zone for his career that ranks fifth in the league among active players.
- Set personal bests in nearly every statistical category with the Broncos in 2009, totaling the most passing yards by a player in his first year with the club in team history with a career-high 3.802 vards that ranked sixth among all players in franchise annals.
- Registered 10 games with a passer rating of at least 90.0 with Denver in 2009, tying a club single-season record (T-5th in NFL for the year), while being intercepted on just 2.2 percent (12-of-541) of his passes for the third-lowest rate in team history (6th in NFL for the year).
- Opened his Broncos career in 2009 by leading the team to six consecutive wins, which tied for the second-longest streak by a quarterback in his first year with a new team to begin a season since the 1970 NFL merger.
- Guided the Bears to a winning season in each of his two years (2005, '08) with the club as a full-time starter, including the 2005 campaign when he registered a 10-5 record in 15 starts for a Chicago squad that won the NFC North title.
- Set a Chicago franchise record for consecutive passes without an interception (205) in 2008 while also ranking second in the NFL with a 116.1 passer rating in the first quarter.
- Guided the Bears to eight consecutive wins as a starter in 2005 that marked the secondlongest winning streak by a rookie quarterback since the 1970 NFL merger.
- Started for three seasons at Purdue University, finishing his collegiate career ranked third in school history in both passing yards (9.337) and touchdown passes (63).
- Joined the Broncos on April 2, 2009, in a trade with Chicago that brought Orton, first-round picks in the 2009 and '10 NFL Drafts as well as a third-round selection in '09 to Denver in exchange for quarterback Jay Cutler and a fifth-round pick in the '09 NFL Draft.
- Selected by Chicago in the fourth round (106th overall) of the 2005 NFL Draft.

CAREER TRANSACTIONS: Signed by Chicago as a draft choice 7/25/05: Traded to Denver 4/2/09.



2009: Orton, a Broncos team captain, played all 16 games (15 starts) for Denver and completed 336-of-541 (62.1%) passes for 3,802 yards with 21 touchdowns and 12 interceptions for an 86.8 passer rating... Added 24 rushes for 71 yards (3.0 avg.)... Set career highs for pass attempts, completions, passing yards, touchdown passes and passer rating while tying his career low for interceptions... Totaled the sixth-most passing yards for a season in team history (most by a player in his first year with the team, 2nd to only Brett Fayre, Min., among NFL

	ORTON A	MONG NI	FL's W	INNINGEST QUARTE	RBACKS							
	BEST WINNING PERCENTA (min.	GE BY AN ACTIVE 40 starts)	QB, NFL	BEST HOME WINNING PERCENTAGE BY AN ACTIVE QB, NFI (min. 20 starts)								
	Player	Record	Pct.	Player	Record	Pct.						
1.	Tom Brady, N.E.	97-30-0	.764	1. Tom Brady, N.E.	54-10-0	.844						
2.	Philip Rivers, S.D.	46-18-0	.719	Philip Rivers, S.D.	26-6-0	.813						
3.	Ben Roethlisberger, Pit.	59-26-0	.694	Kyle Orton, Den./Chi.	19-5-0	.792						
4.	Peyton Manning, Ind.	131-61-0	.682	Ben Roethlisberger, Pit.	34-10-0	.773						
5.	Tony Romo, Dal.	38-17-0	.691	Brett Favre, Min./NYJ/G.B.	109-33-0	.768						
6.	Donovan McNabb, Phi.	93-49-1	.654	Peyton Manning, Ind.	70-26-0	.729						
7.	Brett Favre, Min./NYJ/G.B.	181-104-0	.636	7. Tony Romo, Dal.	19-9-0	.679						
8.	Kyle Orton, Den./Chi.	29-19-0	.604	8. Donovan McNabb, Phi.	48-23-0	.676						

155

	ORTON IN THE BRONCOS' RECORD BOOK												
MO	ST PASSING YAR	DS IN A SEASO	N, BRONCOS	I I	NOST 90+RTG. GAN	IES IN A SEASOI	I, BRONCOS						
	Player	Year	Yards		Player	Year	No.						
1.	Jay Cutler	2008	4,526	1.	Kyle Orton	2009	10						
2.	Jake Plummer	2004	4,089		John Elway	1997	10						
3.	John Elway	1993	4,030	3.	John Elway	1993	9						
4.	John Elway	1995	3,970		Jake Plummer	2005	9						
5.	John Elway	1985	3,891	5.	Four Times		8						
6.	Kyle Orton	2009	3,802										

peers for 2009)... Tied a club record with 10 games with a passer rating of at least 90.0 that tied for fifth in the NFL for the year... Registered a 2.2 interception percentage that ranked third in team history and sixth in the NFL for the season... Joined John Hadl (L.A. Rams, 1973) as the only players in the NFL since 1960 to throw for at least one touchdown with no interceptions in each of his first four games with a new team... Tied for the secondmost consecutive wins (6) by a quarterback in his first year with a new team to begin a season since the 1970 NFL merger.... Opened his Broncos career with an 87-yard touchdown pass to Brandon Stokley at Cin. (9/13) that was the longest game-winning touchdown from scrimmage in the final minute of the fourth guarter of a game in NFL history... Named AFC Offensive Player of the Week (first such honor of his career) vs. N.E. (10/11) after completing 35-of-48 (72.9%) passes for 330 yards (2 TDs, 1 INT, 96.7 rtg.) and leading Denver on 90 and 98-yard touchdown drives in the second half... Forced out at Was. (11/15) after injuring his ankle on the final play of the first half... Did not start vs. S.D. (11/22) because of an ankle injury but finished the game after entering the contest in the second quarter... Set career highs in completions (32), attempts (56) and passing yards (431) vs. K.C. (1/3).

2008: Orton started all 15 games played for the Bears, leading the club to a 9-6 record in those contests... Totaled the fourth-most completions (272) for a season in Chicago annals, completing 272-of-465 (58.5%) passes for 2.972 yards that marked the sixth-best season total in Chicago annals... Totaled 18 touchdown passes along with 12 interceptions for a 79.6 passer rating... Tied for second in the NFL among guarterbacks with three rushing touchdowns... Set a Chicago record for consecutive passes without an interception (205) with his streak beginning vs. Phi. (9/28) and ending at Min. (11/30)... Did not throw an interception in nine starts to tie for the fourth-highest total in the league... Ranked second in the NFL in first-quarter passer rating (116.1), completing 67-of-95 (70.5%) passes for 780 yards with six touchdowns and no interceptions in the opening period... Registered the three best passing yardage totals of his career in three consecutive weeks (Games 5-7), including a personal-best 334 yards at Det. (10/5) for his first 300-yard passing game as a pro... Threw a career-high three touchdown passes vs. Phi. (9/28).

2007: Orton saw time in three games (3 starts) for the Bears, completing 43-of-80 (53.8%) passes for 478 yards with three touchdowns and two interceptions (73.9 rtg.)... Led Chicago to a 2-1 record in his three starts, which occurred in the club's final three games... Inactive for Games 1-9 and 11-13... Did not play at Sea. (11/18).

2006: Orton served as Chicago's third quarterback for all 16 games as well as its three playoff games, including Super Bowl XLI vs. Ind. (2/4).

2005: Selected by Chicago in the fourth round (106th overall) of the 2005 NFL Draft. Orton led the Bears to the NFC North title as a rookie by posting a 10-5 record in 15 starts... Guided Chicago to a 7-1 mark in eight starts at home... Completed 190-of-368 (51.6%) passes for 1.869 yards with nine touchdowns and 13 interceptions (59.7 rtg.)... Set franchise rookie records for quarterback starts, quarterback wins, pass attempts, completions and passing yards while tying for the most touchdown passes by a rookie in club annals... Guided the Bears to an eight-game winning streak (Games 5-12) that marked the second-longest winning streak by a starting rookie quarterback since the 1970 NFL merger (Ben Roethlisberger, Pit., had a 13-game winning streak in 2004)... 10 wins set an NFL rookie record for victories by a quarterback drafted in the fourth round or lower... Became the first Bears guarterback to start more than 13 games in a season since 1995 (Erik Kramer, 16 starts)... Completed 15-of-29 passes for 145 yards with one touchdown vs. Bal. (10/23) to earn Diet Pepsi NFL Rookie of the Week honors... Did not play at G.B. (12/15) and in an NFC Divisional Playoff Game vs. Car. (1/15).

COLLEGE: Orton was a three-year starter at Purdue University, finishing his career ranked third in school history in passing yards (9.337), touchdown passes (63) and completion percentage (58.8 / 786-of-1.336)... Ranked fourth in Big Ten Conference history in career passing yards... Posted 9.653 yards of total offense to rank second in Purdue annals behind Drew Brees (12.692)... Registered the fourth-most career 300-yard passing games (7) in Purdue history, including one 500-yard game (school-record 503 yds, as a senior ys, Indiana) and two 400yard games... Had only 2.1 percent of his career passes intercepted (28-of-1,336)... Threw for a career-high 3,090 yards on 236-of-389 (60.7%) passing with 31 touchdowns and five interceptions as a senior... Named the "Most Fearless Quarterback in the Big Ten Conference" by The Sporting News as a junior... Tied a school bowl record

	ORTON PRODUC	ES IN	THE	RED Z	ZONE	
BEST TOUCHDOWN	N-TO-INTERCEPTION RATIO	IN THE RE	D ZONE,	ACTIVE	PLAYERS,	NFL (min. 180 att.)
	Player	Att.	TDs	INTs	Ratio	
1.	Philip Rivers, S.D.	258	68	2	34.00	
2.	Tom Brady, N.E.	564	151	7	21.57	
3.	Chad Pennington, Mia./NYJ	272	69	4	17.25	
4.	Donovan McNabb, Phi.	590	141	10	14.10	
5.	Kyle Orton, Den./Chi.	182	39	3	13.00	

	ORTON PROTECTS THE BALL											
	LOWEST INT PCT	. IN A SEA	SON, BRO	NCOS		LOWEST INT	PCT., NF	L, 2009				
	Player	Att.	INTs	Pct.		Player	Att.	INTs	Pct.			
1.	John Elway, 1993	551	10	1.8	1.	Aaron Rodgers, G.B.	541	7	1.3			
2.	John Elway, 1997	502	11	2.2	2.	Brett Favre, Min.	531	7	1.3			
3.	Kyle Orton, 2009	541	12	2.2	3.	Tony Romo, Dal.	550	9	1.6			
4.	John Elway, 1986	504	13	2.6	4.	David Garrard, Jac.	516	10	1.9			
5.	John Elway, 1995	542	14	2.6	5.	Drew Brees, N.O.	514	11	2.1			
6.	John Elway, 1990	502	14	2.8	6.	Kyle Orton, Den.	541	12	2.2			

with two rushing touchdowns against Georgia in the Capital One Bowl as a junior despite suffering a dislocated left thumb, sprained toe and cracked rib in that game.

PERSONAL: Orton attended Southeast Polk High School in Runnels, Iowa, where he was ranked as the secondhest quarterback in the nation by SuperPrep and listed among USA Today's Super 25 prospects. Completed 208of-450 (46.2%) passes for 3,176 yards with 24 touchdowns and 18 interceptions during his prep career... Earned honorable mention all-state and first-team all-conference recognition as a senior... Received the team's Coaches Award (leadership on and off the field) and Fit-to-Hit Award (player who conditioned himself the hardest)... Also lettered in basketball, tennis and track... Named a Student-Sports All-American... Grew up a big Nebraska fan and wore iersey number 18 through most of his football career as a tribute to former Cornhuskers quarterback Brook Berringer. who led the Cornhuskers atop the polls in 1994 but died in a plane crash (4/18/96)... Enjoys bowling, reading and spending time with his family... Interested in environmental causes and worked with an organization called Cool Globes in Chicago... Involved with Denver Rescue Mission... Father, Byron, played football at South Dakota... Majored in history at Purdue... Married to Bridget... Kyle Raymond Orton was born on Nov. 14. 1982. in Altoona. Iowa.

	(OR	TON	'S RI	EGU	LAR	SEAS	ON	IRE		ORD			
						PASSII	NG							
Year Club	G	S	Att.	Comp.	Pct.	Yds.	Yds./Att.	TD	%	Int.	%	LG	Sack/Yds.	Rtg.
2005 Chicago	15	15	368	190	51.6	1,869	5.1	9	2.4	13	3.5	54	30/190	59.7
2006 Chicago	0	0	0	0	0.0	0	0.0	0	0.0	0	0.0	_	0/0	0.0
2007 Chicago	3	3	80	43	53.8	478	6.0	3	3.8	2	2.5	55t	2/12	73.9
2008 Chicago	15	15	465	272	58.5	2,972	6.4	18	3.9	12	2.6	65t	27/160	79.6
2009 Denver	16	15	541	336	62.1	3,802	7.0	21	3.9	12	2.2	87t	29/159	86.8
CAREER TOTALS	49	48	1,454	841	57.8	9,121	6.3	51	3.5	39	2.7	87t	88/521	76.9
BRONCOS TOTALS	16	15	541	336	62.1	3,802	7.0	21	3.9	12	2.2	87t	29/159	86.8
			RUSHIN	G							SCOF	RING		
Year Club	At	t.	Yds.	Avg.	LG	TD		T	D '	TDr	TDp	TDrl	t 2pt	Pts.
2005 Chicago	2	24	44	1.8	15	0			0	0	Ö	C	0 '0	0
2006 Chicago		0	0	0.0	_	0			0	0	0	0	0	0
2007 Chicago		5	-1	-0.2	1	0			0	0	0	0	0	0
2008 Chicago	2	24	49	2.0	12	3			3	3	0	C	0	18
2009 Denver	2	24	71	3.0	13	0			0	0	0	0	0	0
CAREER TOTALS	7	7	163	2.1	15	3			3	3	0	0	0	18
BRONCOS TOTALS	2	24	71	3.0	13	0			0	0	0	0	0	0

ADDITIONAL STATISTICS: Miscellaneous tackles — 2008 (3), 2009 (1), TOTAL (4). Fumble recoveries — 2005 (3), 2007 (2), 2008 (1),

		•	DRT	on's	POS	STSE	EASOI	N R	EC	ORI	D			
						PASSII	NG							
Year Club	G	S	Att.	Comp.	Pct.	Yds.	Yds./Att.	TD	%	Int.	%	LG	Sack/Yds.	Rtg.
2005 Chicago	0	0	0	Ó	0.0	0	0.0	0	0.0	0	0.0	_	0/0	0.0
2006 Chicago	0	0	0	0	0.0	0	0.0	0	0.0	0	0.0	_	0/0	0.0
CAREER TOTALS	0	Ó	Ó	Ó	0.0	Ó	0.0	Ó	0.0	Ó	0.0	_	0/0	0.0
			RUSHING	3							SCOF	RING		
Year Club	Att.		Yds.	Avg.	LG	TD		T	D	TDr	TDp	TDr	t 2pt	Pts.
2005 Chicago	0)	0	0.0	_	0			0	0	Ö	(0 .	0
2006 Chicago	0)	0	0.0	_	0			0	0	0	(0	0
CAREER TOTALS	0)	Ó	0.0	_	Ō			Ó	Ó	0	(0	0
			OPT	CON'	e eu	NGL	E-GAN	1 E	шс	ЦС				
			UKI		J 211		E-UAN	/1 =	піч	пэ				

(Postseason in parentheses)

Pass attempts — 56 vs. Kansas City, 1/3/10 (none). Pass completions — 32 vs. Kansas City, 1/3/10 (none). Passing yards — 431 vs. Kansas City, 1/3/10 (none). Completion percentage — 72.9% (35-48) vs. New England, 10/11/09 (none). Touchdown passes — 3, twice, last at Philadelphia, 12/27/09 (none). Longest pass completion — 87t at Cincinnati, 9/13/09 (none). Rushing attempts — 6 vs. Tampa Bay, 9/21/08 (none). Rushing yards — 21 vs. Tampa Bay, 9/21/08 (none). Longest rush — 15 at Cleveland, 10/9/05 (none). Rushing touchdowns — 1, three times, last at Houston, 12/28/08 (none).

OPTON'S	300 YARD	PACCINIC	GARAGE	(3)

*denotes win (Orton's teams are 2-1 when he records 300 or more yards passing in a game.)

denotes will forter a teams are 2 1 when he records occ or more yards pass										padding	m u gu	1110./					
Opponent (Date) Att. Comp. Yds. Pct. TD INT LG S/Yds. Rtg.											Rushing						
Opponent (Date)	Att.	Comp.	Yds.	Pct.	TD	INT	LG	S/Yds.	Rtg.	Att.	Yds.	Avg.	LG	TD			
at Detroit (10/5/08)*	34	24	334	70.6	2	0	52	1/6	121.4	1	10	10.0	10	0			
vs. New England (10/11/09)*	48	35	330	72.9	2	1	27	2/9	96.7	0	0	0.0	_	0			
vs. Kansas City (1/3/10)	56	32	431	57.1	1	3	44	2/3	65.4	2	16	8.0	13	0			

KYLE ORTON'S CAREER GAME-BY-GAME

(Victories asterisked)

2005 CHICAGO (II-5)		P	ASSI	NO			RUSHING						
Opponent P/S	Att.	Comp	. Yds.	Pct.	TD	INT	LG	S/Yds.	Rtg.	Att.	Yds.	Avg.	LG	TD
at Was. (9/11) S	28	15	141	53.6	0	1	22	3/16	52.8	0	0	0.0	_	0
vs. Det. (9/18)* S	21	14	150	66.7	1	0	28t	2/12	103.3	0	0	0.0	_	0
vs. Cin. (9/25) S	39	17	149	43.6	0	5	23	0/0	14.7	1	0	0.0	0	0
at Cle. (10/9) S	26	16	117	61.5	1	0	22	4/27	84.9	3	14	4.7	15	0
vs. Min. (10/16)* S	25	16	117	64.0	2	1	16	3/20	84.9	4	4	1.0	6	0
vs. Bal. (10/23)* S	29	15	145	51.7	1	0	26	2/12	77.5	2	-2	-1.0	-1	0
at Det. (10/30)* S	31	17	230	54.8	1	0	54	2/12	89.4	0	0	0.0	_	0
at N.O. (11/6)* S	26	12	137	46.2	1	2	33	2/6	43.3	1	6	6.0	6	0
vs. S.F. (11/13)* S	13	. 8	67	61.5	0	1	31	0/0	42.8	3	-3	-1.0	-1	0
vs. Car. (11/20)* S	26	15	136	57.7	- 1	1	18	0/0	68.8	2	-2	-1.0	-1	0
at T.B. (11/27)* S	28	14	134	50.0	1	1	41	2/13	60.7	3	19	6.3	10	0
vs. G.B. (12/4)* S	17	.6	68	35.3	0	1	34	3/19	23.7	1	0	0.0	0	0
at Pit. (12/11) S	35	17	207	48.6	0	0	43	3/22	67.2	3	8	2.7	8	0
vs. Atl. (12/18)* S	10	2	12_	20.0	_ 0	. 0	12	1/7	39.6	0	0	0.0	_	0
at G.B. (12/15)*		_		DID NO.	–						_		_	_
at Min. (1/1) S	14	6	59	42.9	0	0	21	3/24	55.4	1	0	0.0	0	0
Regular Season Totals 15/15	368	190	1,869	51.6	9	13	54	30/190	59.7	24	44	1.8	15	0
vs. Car. (1/15)†				OID NO	T PL	AY								
Postseason Totals 0/0 TNFC Divisional Playoff Gar	0	0	0	0.0	0	0	_	0/0	0.0	0	0	0.0	_	0

2007 CHICAGO	(7-9)			PASSING							RUSHING					
Opponent	P/S	Att.	Comp.	Yds.	Pct.	TD	INT	LG	S/Yds.	Rtg.	Att.	Yds.	Avg.	LG	TD	
Games 1-9				- 11	NACTI\	/E										
at Sea. (11/18)					ON DIC	T PL	ΑY									
Games 11-13			INACTIVE													
at Min. (12/17)	S	38	22	184	57.9	0	1	19	1/7	59.6	3	1	0.3	1	0	
vs. G.B. (12/23)*	S	15	9	104	60.0	1	0	33	0/0	103.2	0	0	0.0	_	0	
vs. N.O. (12/30)*	S	27	12	190	44.4	2	1	55t	1/5	77.7	2	-2	-1.0	0	0	
Regular Season Totals	3/3	80	43	478	53.8	3	2	55t	2/12	73.9	5	-1	-0.2	1	0	

2008 CHICAGO	(9-7)			P	ASSI	N	•			RUS	HINC	i			
Opponent	P/S	Att.	Comp	Yds.	Pct.	TD	INT	LG	S/Yds.	Rtg.	Att.	Yds.	Avg.	LG	TD
at Ind. (9/7)*	S	21	13	150	61.9	0	0	29	2/14	83.4	1	10	10.0	10	0
at Car. (9/14)	S	32	19	149	59.4	0	0	32	1/8	71.0	1	-1	-1.0	-1	0
vs. T.B. (9/21)	S	34	22	268	64.7	2	2	27	3/21	83.9	6	21	3.5	12	0
vs. Phi. (9/28)*	S	34	18	199	52.9	3	2	34	4/21	75.5	1	0	0.0	0	0
at Det. (10/5)*	S	34	24	334	70.6	2	0	52	1/6	121.4	1	10	10.0	10	0
at Atl. (10/12)	S	43	26	286	60.5	1	0	22	1/4	87.9	0	0	0.0	_	0
vs. Min. (10/19)*	S	32	21	283	65.6	2	0	51t	2/9	114.5	1	-2	-2.0	-2	0
vs. Det. (11/2)*	S	14	8	108	57.1	0	0	24	1/0	81.8	2	7	3.5	5t	1
vs. Ten. (11/9)				- 11	VACTI\	/E									
at G.B. (11/16)	S	26	13	133	50.0	0	0	36	1/8	65.1	1	0	0.0	0	0
at Stl. (11/23)*	S	28	17	132	60.7	1	0	27	1/6	84.2	1	-1	-1.0	-1	0
at Min. (11/30)	S	29	11	153	37.9	2	3	65t	3/28	39.1	0	0	0.0	_	0
vs. Jac. (12/7)*	S	34	20	219	58.8	2	1	31	1/9	85.3	2	-2	-1.0	-1	0
vs. N.O. (12/11)*	S	40	24	172	60.0	0	2	20	1/1	49.2	4	6	1.5	6t	1
vs. G.B. (12/22)*	S	27	14	142	51.9	1	2	21	3/6	48.7	1	-1	-1.0	-1	0
at Hou. (12/28)	S	37	22	244	59.5	2	0	37	2/19	97.1	2	2	1.0	1t	1
Regular Season Totals	15/15	465	272	2,972	58.5	18	12	65t	27/160	79.6	24	49	2.0	12	3

2009 DENVER	(8-8)			P	455	INC			RUSHING						
Opponent	P/S	Att.	Comp	. Yds.	Pct.	TD	INT	LG	S/Yds.	Rtg.	Att.	Yds.	Avg.	LG	TD
at Cin. (9/13)*	S	28	17	243	60.7	1	0	87t	3/16	100.7	1	3	3.0	3	0
vs. Cle. (9/20)*	S	37	19	263	51.4	1	0	49	0/0	83.5	2	0	0.0	2	0
at Oak. (9/27)*	S	23	13	157	56.5	1	0	24	0/0	92.1	1	-1	-1.0	-1	0
vs. Dal. (10/4)*	S	29	20	243	69.0	2	0	51t	3/22	117.5	3	0	0.0	- 1	0
vs. N.E. (10/11)*	S	48	35	330	72.9	2	1	27	2/9	96.7	0	0	0.0	_	0
at S.D. (10/19)*	S	29	20	229	69.0	2	0	52	1/2	115.4	5	11	2.2	8	0
at Bal. (11/1)*	S	37	23	152	62.2	0	0	23	2/18	71.0	1	11	11.0	11	0
vs. Pit. (11/9)*	S	38	23	221	60.5	0	3	20	2/6	43.9	0	0	0.0	_	0
at Was. (11/15)*	S	18	11	193	61.1	2	0	75t	0/0	134.7	1	3	3.0	3	0
vs. S.D. (11/22)	Р	29	15	171	51.7	0	1	38	1/7	55.4	0	0	0.0	_	0
vs. NYG (11/26)*	S	28	18	245	64.3	1	1	33	1/10	89.1	1	-1	-1.0	-1	0
at K.C. (12/6)*	S	25	15	180	60.0	2	1	49	3/12	92.1	0	0	0.0	_	0
at Ind. (12/13)*	S	41	29	277	70.7	2	1	23	3/15	95.3	2	11	5.5	9	0
vs. Oak. (12/20)*	S	34	19	278	55.9	1	0	63	3/21	92.5	4	11	2.8	9	0
at Phi. (12/27)*	S	41	27	189	65.9	3	1	26	3/18	90.4	1	7	7.0	7	0
vs. K.C. (1/3)*	S	56	32	431	57.1	1	3	44	2/3	65.4	2	16	8.0	13	0
Regular Season Totals	16/15	541	336	3.802	62.1	21	12	87t	29/159	86.8	24	71	3.0	13	0



6-2 • 281 • 11TH YR. • SACRAMENTO STATE

BORN: March 13, 1978, in Orange, Calif.

HIGH SCHOOL: Centennial High School, Corona, Calif.

Acquired: Unrestricted Free Agent (New England), 2009 NFL YEAR: 11th . YEAR WITH BRONCOS: 2nd

NFL GAMES PLAYED/STARTED: 157/0 POSTSEASON: 14/0

PAXTON AT A GLANCE:

- An 11th-year long snapper and three-time Super Bowl champion who enters his second season with the Broncos having played 171 of a possible 177 games (regular season and postseason) during his NFL career with Denver (2009) and New England (2000-08).
- Participated in 118 wins (118-53 / .690), the most of any current Bronco, for his NFL career.
- Handled all of the long snapping duties for the Broncos in 2009 after helping the Patriots to three Super Bowl titles (XXXVI in 2001, XXXVIII in '03 and XXXIX in '04), four AFC Championship Game wins, six division titles and eight winning seasons.
- Has not missed a game in the last six seasons, handling long snapping duties for 96 consecutive games and 107 overall contests dating back to 2004.
- Owns 18 career special-teams tackles (15 regular season, 3 postseason).
- Snapped for three Pro Bowl seasons by Patriots kickers (Adam Vinatieri in 2002 and '04: Stephen Gostkowski in '08).
- · Started during all four seasons along the offensive line and served as long snapper at Sacramento State University.
- Joined the Broncos as an unrestricted free agent on Feb. 27, 2009.
- Entered the NFL with New England as a college free agent on April 19, 2000.

CAREER TRANSACTIONS: Signed by New England as a college free agent 4/19/00: Placed on injured reserve by New England 12/10/03; Signed by Denver as an unrestricted free agent 2/27/09.



2009: Paxton was Denver's long snapper for all 16 games... Appeared in his 100th consecutive game (regular season and playoffs) at Was. (11/15)... Registered one special-teams stop at Phi. (12/27).

2008: Paxton played all 16 games for the fifth consecutive year with New England, handling long snapping duties for the club... Snapped for kicker Stephen Gostkowski, who earned the first Pro Bowl selection of his career and was named a first-team All-Pro (Associated Press)... Posted one special-teams tackle.

2007: Paxton served as the Patriots' long snapper for all 16 games, helping the club become the first team in NFL history to post a 16-0 regular-season record... Made two special-teams tackles... Saw time in all three playoff games, including Super Bowl XLII vs. NYG (2/3).

2006: Paxton handled long snapping duties for all 16 regular-season games and all three playoff contests for the Patriots, including the AFC Championship Game at Ind. (1/21)... Tied a career high with three special-teams tackles.

2005: Paxton was New England's long snapper for all 16 regular-season games and both playoff contests... Posted three special-teams tackles in the regular season and had two stops on coverage in the playoffs... Helped nunter Josh Miller rank fourth in the NFL with a 45.1-yard gross punting average.

2004: Paxton served as the Patriots' long snapper for all 16 regular-season games and all three playoff contests, including their Super Bowl XXXIX win vs. Phi. (2/6)... Helped kicker Adam Vinatieri lead the NFL in field goal percentage (93.9 / 31-of-33) to earn first-team All-Pro honors (Associated Press) as well as a Pro Bowl selection... Made one special-teams tackle in the regular season before adding a stop in the playoffs.

2003: Paxton snapped on every punt, extra point and field goal attempt through the first 13 games of the year for the eventual Super Bowl-champion Patriots before being placed on injured reserve on Dec. 10... Finished the year with one tackle on special teams.

2002: Paxton handled long snapping duties for New England during all 16 games... Had one special-teams tackle... Helped kicker Adam Vinatieri earn the first Pro Bowl selection of his career along with first-team All-Pro honors (Associated Press).

2001: Paxton was New England's long snapper for all 16 regular-season games and all three postseason contests, including Super Bowl XXXVI vs. Stl. (2/3)... Made one special-teams tackle during the year... Snapped for kicker Adam Vinatieri's 48-vard game-winning field goal vs. Stl. (2/3) in Super Bowl XXXVI.

2000: Paxton entered the NFL with New England as a college free agent on April 19 and snapped on every punt, extra point and field goal attempt during all 16 games for the Patriots... Had one special-teams tackle.

COLLEGE: Paxton was a four-year starter along the offensive line at Sacramento State University who also handling long snapping duties... Started at guard as a senior, helping Sacramento State lead the Big Sky Conference and rank 13th in Division I-AA with a 234.2 rushing yards per game average... Was part of an offensive line that blocked for Division I-AA leading rusher Charles Roberts as a junior.

PERSONAL: Paxton was a team captain at Centennial High School in Corona, Calif., and was an offensive and defensive starter for three seasons... Serves as vice president of Active Force Foundation, which offers disabled individuals the opportunity to pursue an active lifestyle... Held a charity bowling event in Denver through his foundation on the first night of the 2010 NFL Draft... Leonidas E. Paxton was born on March 13, 1978, in Orange, Calif.

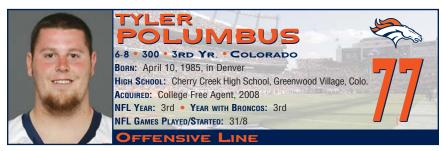
		PAXT	ron's	REGULAR SEASON RECORD
Year Cli	ıb	G	S	
2000 Ne	w England	16	0	
2001 Ne	w England	16	0	
2002 Ne	w England	16	0	
2003 Ne	w England	13	0	
2004 Ne	w England	16	0	
2005 Ne	w England	16	0	
2006 Ne	w England	16	0	
2007 Ne	w England	16	0	
2008 Ne	w England	16	0	
	nver	16	0	
CAREER T	OTALS	157	Ó	
BRONCOS	TOTALS	16	Ō	
ADDITION	IAI STATISTI	CS: Snecia	I teams tac	kles — 2000 (1) 2001 (1) 2002 (1) 2003 (1) 2004 (1) 2005 (3) 2006 (3) 2007

(2), 2008 (1), 2009 (1), TOTAL (15). Recovered one fumble on punt coverage at St. Louis (11/7/04).

SEASON RECORD

		P/	AXTC	N'S	POST
Year	Club	G	S		
2001	New England	3	0		
2004	New England	3	0		
2005	New England	2	0		
2006	New England	3	0		
2007	New England	3	0		
CARE	ER TOTALS	14	0		

ADDITIONAL STATISTICS: Special teams tackles — 2004 (1), 2005 (2), TOTAL (3).



POLUMBUS AT A GLANCE:

- A third-year offensive lineman who started eight of the Broncos' final nine games at right tackle in 2009 while seeing time on offense for the first time in his NFL career.
- Played 31 of a possible 32 games during his two years in the NFL after he entered the league with Denver in 2008 as a college free agent from the University of Colorado.
- Became only the 11th player to start a game at the high school (Cherry Creek H.S.), college (University of Colorado) and NFL levels for a home team in the state of Colorado when he started for the Broncos against Pittsburgh (11/9/09).
- Appeared in all 16 games on special teams only as a rookie for the Broncos in 2008 as one of three college free agents to make the club's opening game roster and one of five rookies to see time in every game for the team.
- Stands 6-foot-8 and is tied with former Broncos tackles Erik Pears (2006-08) and Jamie Brown (1995-97) as the tallest player to ever suit up for the Broncos.
- Played 48 career games (28 starts) at Colorado after receiving All-America honors from SuperPrep at Cherry Creek High School in Greenwood Village, Colo.

- Earned second-team All-Big 12 Conference honors and received Colorado's Eddie Crowder Award in recognition of his leadership as a senior for the Buffaloes.
- Entered the NFL with Denver as a college free agent on April 28, 2008.

CAREER TRANSACTIONS: Signed by Denver as a college free agent 4/28/08.



2009: Polumbus played 15 games (8 starts) for the Broncos, seeing action at right tackle in place of Ryan Harris (toe) and on special teams... Started eight of Denver's final nine games... Became just the 11th player to start a game at the high school (Cherry Creek), college (University of Colorado) and NFL levels for a home team in the state of Colorado... Saw his first career action on offense filling in for Harris at right tackle at Oak. (9/27) in the second half... Missed his only game of the year (DNP) vs. Dal. (10/4)... Filled in for Harris again in the first half at Bal. (11/1) and played the entire second half on offense as well... Made his first career start vs. Pit. (11/9) at right tackle, where he started Games 8-11... Did not start at K.C. (12/6) but played most of the game after Harris left with a toe injury... Remained in the starting lineup for the final four games of the season.

2008: Polumbus entered the NFL with the Broncos as a college free agent on April 28 and appeared in all 16 games on the field goal and kickoff return units as a rookie for Denver... Was one of five rookies to play all 16 games for the Broncos with that total tying for the most in the NFL (Atlanta, Kansas City and Miami)... Became tied with Denver tackles Erik Pears (2006-08) and Jamie Brown (1995-97) as the tallest player (6-foot-8) to ever play for the Broncos when he made his NFL debut on Monday Night Football at Oak. (9/8).

COLLEGE: Polumbus played 48 career games (28 starts) at the University of Colorado and earned second-team All-Big 12 Conference accolades as a senior after allowing one sack in 13 starts... Received CU's Eddie Crowder Award in recognition of his leadership as a senior and was the only Buffalo to play every down from scrimmage (961) on either side of the ball while totaling 68 knockdown blocks... Started 12 games as a junior.

PERSONAL: Polumbus earned SuperPrep All-America honors and first-team all-state recognition from The Denver Post as a senior at Cherry Creek High School in Greenwood Village, Colo.... Did not allow a sack as a senior after giving up just one during his junior season... Also lettered twice in basketball and played baseball in high school... Attended the NFL's Business Management and Entrepreneurial Program at the Stanford Graduate School of Business in 2009... Earned a bachelor's degree in business management from Colorado... Married to Elizabeth... Tyler Polumbus was born on April 10, 1985, in Denver.

REGULAR SEASON RECORD

		POLU	MBU	=
Year	Club	G	S	
2008	Denver	16	0	
2009	Denver	15	8	
CARE	ER TOTALS	31	8	

ADDITIONAL STATISTICS: Recorded a miscellaneous tackle vs. Pittsburgh (11/9/09). Returned one kickoff for zero yards at Cincinnati, 9/13/09. Recovered one fumble vs. Oakland (12/20/09).



PRATER AT A GLANCE:

- A fourth-year kicker who has made 55-of-69 field goal attempts in his three seasons with the Broncos for the second-best accuracy rate (.797) in team history.
- Totaled the second-most touchbacks on kickoffs (47) and the sixth-most 50-vard field goals (7) in the NFL during the last two years with the Broncos.
- Owns two AFC Special Teams Player of the Week awards (2008 and '09) and one AFC Special Teams Player of the Month recognition (September '09) for his NFL career.
- Made 19 of his final 20 field goal attempts in 2009 en route to tving for the fifth-best accuracy rate (.857 / 30-of-35) for a season in club history and becoming the fifth Bronco in team annals to register multiple 100-point seasons (122).
- Set a Broncos single-season record and tied for second in the league with 28 touchbacks on kickoffs in 2009.

	PRATER SHOWS ACCURACY													
	BEST FIELD GOAL PERCENTAGE, BRONCOS HISTORY BEST FG PCT. FOR A SEASON, BRONCOS HISTORY													
	Player	Md.	Att.	Pct.		Player	Md.	Att.	Pct.					
1.	Jason Elam, 1993-2007	395	490	80.6	1.	Jason Elam, 2006	27	29	93.1					
2.	Matt Prater, 2007-Pres.	55	69	79.7	2.	Jason Elam, 2003	27	31	87.1					
3.	David Treadwell, 1989-92	99	127	78.0		Jason Elam, 2007	27	31	87.1					
4.	Rich Karlis, 1982-88	137	193	71.0	4.	Jason Elam, 2001	31	36	86.1					
5.	Fred Steinfort, 1979-81	43	64	67.2	5.	Matt Prater, 2009	30	35	85.7					
6.	Jim Turner, 1971-79	151	232	65.1		Jason Elam, 2004	29	34	85.3					

- Converted 25-of-34 (.735) field goal attempts and registered his first career 100-point season (114) for Denver in 2008 while also ranking fifth in the NFL with 19 touchbacks on kickoffs.
- Tied the Broncos' single-season record and ranked fourth in the NFL with five 50-yard field goals, including a career-long 56-yarder as well as two 50-yarders in one game, in 2008.
- Played four games (2 with Atlanta and 2 with Denver) in 2007, kicking off 11 times for 756 yards (68.7 avg.) with five touchbacks while converting 1-of-4 field goal attempts.
- Finished his career at the University of Central Florida tied for first in school history in field goals made (50) and ranked fourth in scoring (258 pts.).
- Joined the Broncos from Miami's practice squad on Dec. 19, 2007.
- Entered the NFL with the Detroit as a college free agent on May 4, 2006.

CAREER TRANSACTIONS: Signed by Detroit as a college free agent 5/4/06; Waived by Detroit 8/28/06; Signed by Miami to a future contract 1/4/07; Waived by Miami 8/27/07; Signed by Atlanta 8/30/07; Waived by Atlanta 9/18/07; Signed by Miami (practice squad) 11/14/07; Signed by Denver (active roster) 12/19/07.



2009: Prater played all 16 games for the Broncos, converting 30-of-35 (.857) field goal attempts along with all 32 extra point attempts while kicking off 77 times for 5,304 yards (68.9 avg.) with 28 touchbacks... Tied for third in the NFL as well as in Broncos history for a year in field goals (30)... Tied for fifth in team history in field goal percentage (.857)... Set a club record and tied for second in the league with 28 touchbacks... Became the fifth Bronco with multiple 100-point seasons with 122 points that tied for seventh in the league... Made 19 of his final 20 field goal attempts... Converted 2-of-3 50-yard attempts... Had one special-teams tackle... Named AFC Special Teams Player of the Month for September after totaling 41 points, converting 9-of-10 field goals and all 14 extra points, in addition to registering seven touchbacks on kickoffs... Made a game-winning 41-yard field goal in overtime vs. N.E. (10/11)... Enjoyed a career night on Thanksgiving vs. NYG (11/26), making all four field goal attempts and posting five touchbacks on kickoffs to earn AFC Special Teams Player of the Week honors.

2008: Prater played all 16 games for Denver in his first full NFL season, converting 25-of-34 (.735) field goal attempts along with 39-of-40 (.975) extra point attempts while kicking off 82 times for 5,387 yards (65.7 avg.) with 19 touchbacks... Had three special-teams tackles... Tied the Broncos' single-season record and ranked fourth in the NFL with five 50-yard field goals in six attempts... Notched his first 100-point season (114 pts.), becoming the ninth different Bronco to reach that mark... Became the third Bronco—and the first to do so on the road—to hit two 50-yard field goals (56, 51 yds.) in the same game at K.C. (9/28)... 56-yarder against the Chiefs was a career long and tied for the third-longest field goal in Denver annals as well as in the NFL in 2008... Named AFC Special Teams Player of the Week after making all three field goal attempts, including a 55-yarder, vs. T.B. (10/5).

2007: Prater played four games, seeing action in two games with both Atlanta and Denver... Made 1-of-4 field goal attempts and his lone extra point attempt (all with Atlanta) while kicking off 11 times for 756 yards (68.7 avg.) with five touchbacks... Spent training camp with Miami but was waived on Aug. 27 before signing with Atlanta on Aug. 30... Waived by Atlanta on Sept. 18 before joining Miami's practice squad on Nov. 14... Signed with Denver's active roster on Dec. 19.

2006: Prater entered the NFL with Detroit as college free agent on May 4... Waived by Detroit on Aug. 28... Made all four field goal attempts and both extra point attempts in the preseason with the Lions.

<u>COLLEGE</u>: Prater played 46 career games at the University of Central Florida, finishing his career tied for first in school history in field goals made (50) and ranked fourth in scoring (258 pts.)... Converted 50-of-74 (.676) career field goal attempts with a 53-yard long... Made 17-of-26 (.654) field goal attempts as a senior with a 49-yard long for UCF.

	PRATER SHOWS LEG STRENGTH												
	MOST 50-YD. FIELD G	OALS, N	IFL, 200)8-0 <u>9</u>			MOST TOUCHBACKS ON	I KOS, I	NFL, 200	8-09			
	Player	Md.	Att.	Pct.			Player	TBs	KOs	Pct.			
1.	Josh Brown, Stl.	12	15	80.0		1.	Rhys Lloyd, Car.	51	159	32.1			
2.	Jason Hanson, Det.	9	12	75.0		2.	Matt Prater, Den.	47	159	29.6			
	Sebastian Janikowski, Oak.	9	15	60.0		3.	Michael Koenen, Atl.	44	158	27.8			
4.	Ryan Longwell, Min.	8	8	100.0			Olindo Mare, Sea.	44	137	32.1			
	Josh Scobee, Jac.	8	14	57.1		5.	Sebastian Janikowski, Oak.	39	123	31.7			
6.	Matt Prater, Den.	7	9	77.8		6.	Stephen Gostkowski, N.E.	38	185	20.5			

162

PERSONAL: Prater was a second-team all-state selection as a senior at Estero High School in Estero, Fla... Also named first-team all-conference and all-Southwest Florida... Connected on 56-of-58 extra point attempts and made 14 field goals while placing 84 percent of his kickoffs into the end zone for Estero... Majored in psychology at Central Florida... Matt Prater was born on Aug. 10, 1984, in Mayfield Heights, Ohio.

			PRA	TER	'S RE	EGUL	AR :	SEA	SON	REC	ORD		
	FIELD GOALS PAT												
Year	Club	G	1-19	20-29	30-39	40-49	50-59	60+	TOTAL	Pct.	Md./Att.	Pct.	Pts.
2006					0	UT OF FO	OOTBAL						
2007	Den./Mia./Atl.	4	0/0	0/1	0/0	1/3	0/0	0/0	1/4	.250	1/1	1.000	4
2008	Denver	16	0/0	7/8	8/9	5/11	5/6	0/0	25/34	.735	39/40	.975	114
2009	Denver	16	0/0	14/14	6/8	8/10	2/3	0/0	30/35	.857	32/32	1.000	122
CARE	ER TOTALS	36	0/0	21/23	14/17	14/24	7/9	0/0	56/73	.767	72/73	.986	240
BRON	COS TOTALS	34	0/0	21/22	14/17	13/21	7/9	0/0	55/69	.797	71/72	.986	236
4000		OTIO	0-1/:-1	44- 07	07/44 £	7FC	J- CO 7		TD-1 000	0 (00 4-		CF 7	40 TD-1

ADDITIONAL STATISTICS: Kickoffs — 2007 (11 for 756 yds., 68.7 avg., 5 TBs), 2008 (82 for 5,387 yds., 65.7 avg., 19 TBs), 2009 (77 for 5,304 yds., 68.9 avg., 28 TBs), TOTAL (170 for 11,447 yds., 67.3 avg., 52 TBs). Special teams tackles — 2008 (3), 2009 (1), TOTAL (4).

PRATER'S SINGLE GAME HIGHS


(Postseason in parentheses)

Field goals made — 4, three times, last vs. Oakland, 12/20/09 (none). Field goals attempted — 5 at Kansas City, 9/28/08 (none). Longest field goal attempted — 57 vs. Buffalo, 12/21/08 (none). Consecutive field goals made — 11, 10/19/09-12/6/09 (none). PATs made — 5, twice, last at Kansas City, 12/6/09 (none). PATs attempted — 5, twice, last at Kansas City, 12/6/09 (none). Consecutive PATs made — 38, 9/16/07-12/28/08 (none). Points scored — 14, twice, last at Kansas City, 12/6/09 (none). Consecutive games with a field goal — 9, 12/27/09-13/10 (none). Kickoffs — 9, at Kansas City, 12/6/09 (none). Touchbacks on kickoffs — 5 vs. N.Y. Giants, 11/26/09 (none).

MATT PRATER'S CAREER GAME-BY-GAME

(Victories asterisked)

2007 6	TL (10) DE	NI /	7-9)		TELD	GOA	C				PA'	-	
Date	Opponent	Р	10-19	20-29	30-39	40-49	50-59	60+	TOTAL	Pct.	Md./Att.	Pct.	Pts.
Sep 9	at Minnesota	P P	0/0 0/0	0/0 0/1	0/0 0/0	1/2 0/1	0/0 0/0	0/0 0/0	1/2 0/2	.500 .000	0/0 1/1	.000 1.000	3 1
Sep 16	at Jacksonville	۲							DY DEN		I DEC. 19	1.000	- 1
Games '	15-16				D ONLY								
Regular	r Season Totals	4	0/0	0/1	0/0	1/3	0/0	0/0	1/4	.250	1/1	1.000	4
	DENVER (8-8)				TELD	GOA					PA'		
Date	Opponent	P	10-19	20-29	30-39	40-49	50-59	60+	TOTAL	Pct.	Md./Att.	Pct.	Pts.
Sep 8 Sep 14	ať Óakland* vs. San Diego*	P P	0/0 0/0	1/1 0/0	0/0 0/0	1/1 0/0	0/0 1/1	0/0 0/0	2/2 1/1	1.000 1.000	5/5 4/4	1.000 1.000	11 7
Sep 21	vs. New Orleans*	P	0/0	1/1	1/1	0/0	0/0	0/0	2/2	1.000	4/4	1.000	10
Sep 28	at Kansas City	Р	0/0	1/2	1/1	0/0	2/2	0/0	4/5	.800	1/1	1.000	13
Oct 5 Oct 12	vs. Tampa Bay* vs. Jacksonville	P P	0/0 0/0	1/1 0/0	0/0 1/1	1/1 0/0	1/1 0/0	0/0 0/0	3/3 1/1	1.000 1.000	1/1 2/2	1.000 1.000	10 5
Oct 20	at New England	Ρ	0/0	0/0	0/0	0/0	0/0	0/0	0/0	.000	1/1	1.000	1
Nov 2	vs. Miami	Р	0/0	0/0	0/0	0/1	1/1	0/0	1/2	.500	2/2	1.000	5
Nov 6 Nov 16	at Cleveland* at Atlanta*	P P	0/0 0/0	0/0 1/1	2/3 0/0	0/0 0/1	0/0 0/0	0/0 0/0	2/3 1/2	.667 .500	4/4 3/3	1.000	10 6
Nov 23	vs. Oakland	P	0/0	0/0	0/0	1/3	0/0	0/0	1/3	.333	1/1	1.000	4
Nov 30	at N.Y. Jets*	Р	0/0	1/1	1/1	0/0	0/0	0/0	2/2	1.000	4/4	1.000	10
Dec 7 Dec 14	vs. Kansas City* at Carolina	P P	0/0 0/0	0/0 0/0	1/1 0/0	0/1 1/2	0/0 0/0	0/0 0/0	1/2 1/2	.500 .500	3/3 1/1	1.000 1.000	6 4
Dec 21	vs. Buffalo	Ρ	0/0	1/1	1/1	1/1	0/1	0/0	3/4	.750	2/2	1.000	11
Dec 28	at San Diego	Р	0/0	0/0	0/0	0/0	0/0	0/0	0/0	.000	1/2	.500	1
Regular	r Season Totals	16	0/0	7/8	8/9	5/11	5/6	0/0	25/34	.735	39/40	.975	114
	DENVER (8-8)	Ų	10.10		TELD	GOA					PA'		
Date Sep 13	Opponent at Cincinnati*	P	10-19 0/0	20-29 0/0	30-39 0/0	40-49 1/1	50-59 1/1	60+ 0/0	TOTAL 2/2	Pct. 1.000	Md./Att. 0/0	Pct. 0.000	Pts .
Sep 20	vs. Cleveland*	P	0/0	1/1	1/3	0/0	0/0	0/0	2/4	.500	3/3	1.000	9
Sep 27	at Oakland*	Р	0/0	2/2	0/0	1/1	0/0	0/0	3/3	1.000	2/2	1.000	11 5
Oct 4 Oct 11	vs. Dallas* vs. New England*	P P	0/0 0/0	1/1 1/1	0/0 0/0	0/0 1/2	0/0 0/0	0/0 0/0	1/1 2/3	1.000	2/2 2/2	1.000	5 8
Oct 19	at San Diego*	P	0/0	1/1	1/1	0/0	0/0	0/0	2/3	.667	4/4	1.000	10
Nov 1	at Baltimore	Р	0/0	0/0	0/0	0/0	0/0	0/0	0/0	0.000	1/1	1.000	1
Nov 9 Nov 15	vs. Pittsburgh at Washington	P P	0/0 0/0	0/0 1/1	0/0 0/0	1/1 0/0	0/0 0/0	0/0 0/0	1/1 1/1	1.000 1.000	1/1 2/2	1.000	4 5
Nov 22	vs. San Diego	P	0/0	1/1	0/0	0/0	0/0	0/0	1/1	1.000	0/0	0.000	3
Nov 26	vs. N.Y. Giants*	Р	0/0	2/2	1/1	1/1	0/0	0/0	4/4	1.000	2/2	1.000	14
Dec 6 Dec 13	at Kansas City* at Indianapolis	P P	0/0 0/0	0/0 1/1	2/2 0/0	1/1 0/1	0/0 0/0	0/0 0/0	3/3 1/2	1.000	5/5 1/1	1.000	14 4
Dec 13	vs. Oakland	P	0/0	2/2	0/0	1/1	1/1	0/0	4/4	1.000	1/1	1.000	13
Dec 27	at Philadelphia	P	0/0	0/0	1/1	1/1	0/0	0/0	2/2	1.000	3/3	1.000	9
Jan 3	vs. Kansas City	P	0/0	1/1	0/0	0/0	0/0	0/0	1/1	1.000	3/3	1.000	6
Regular	r Season Totals	16	0/0	14/14	6/8	8/10	2/3	0/0	30/35	.857	32/32	1.000	122



BRADY

6-3 • 235 • 4TH YR. • NOTRE DAME

BORN: Oct. 27, 1984, in Columbus, Ohio

HIGH SCHOOL: Coffman High School, Dublin, Ohio Acquired: Trade (Cleveland), 2010

NFL YEAR: 4th • YEAR WITH BRONCOS: 1st

NFL GAMES PLAYED/STARTED: 14/12

QUARTERBACK

QUINN AT A GLANCE:

- A fourth-year quarterback who enters his first season with the Broncos having seen time in 14 games (12 starts) during his first three professional seasons with Cleveland.
- Registered a career-high nine starts for the Browns in 2009, setting personal bests in passing yards (1,339), completions (136) and touchdowns (8) while registering 150 consecutive pass attempts without an interception in the second half of the year.
- Posted single-game career highs in passing yards (304) and touchdown passes (4) at Detroit (11/22/09) before completing a personal-best 25 passes vs. San Diego (12/6/09).
- Started three consecutive games for Cleveland midway through the 2008 season, completing 45-of-89 passes for 518 yards with two touchdowns and two interceptions during that stretch.
- Made the first start of his NFL career on *Thursday Night Football* vs. Denver (11/6/08), completing 23-of-35 (65.7%) passes for 239 yards with two touchdowns and no interceptions for a 104.3 passer rating, after seeing time in the Browns' season finale as a rookie in 2007.
- Set 36 records during four years at the University of Notre Dame, including passing yards (11,742 10th most in NCAA history) and touchdown passes (95 9th most in NCAA history).
- Registered the 10th-most passing yards in the nation as a senior at Notre Dame in 2006 en route to winning the Maxwell Award (nation's most outstanding player) and the Johnny Unitas Golden Arm Award (nation's top senior quarterback).
- Joined the Broncos on March 14, 2010, in a trade with Cleveland in exchange for running back Peyton Hillis, a sixth-round pick in the '11 NFL Draft and a conditional 2012 draft choice.
- Selected by Cleveland in the first round (22nd overall) of the 2007 NFL Draft.

CAREER TRANSACTIONS: Signed by Cleveland as a draft choice 8/7/07; Placed on injured reserve (finger) by Cleveland 11/26/08; Placed on injured reserve (foot) by Cleveland 12/22/09; Traded to Denver 3/14/10.



2009: Quinn played 10 games (9 starts) for Cleveland, completing 136-of-256 (53.1%) passes for 1,339 yards with eight touchdowns and seven interceptions (67.2 rtg.)... Also rushed for 98 yards on 20 carries (4.9 avg.) with one touchdown... Caught one pass for 18 yards at Cin. (11/29)... Placed on injured reserve (foot) on Dec. 22... Posted a streak of 150 pass attempts without an interception from Games 10-13, registering seven touchdown passes during that time... Placed sixth in the league among quarterbacks in yards per rush (4.9) while totaling the 12th-most rushing first downs (10) in the NFL among passers... Had a career-high 304 passing yards, completing 21-of-33 passes, and threw a personal-best four touchdown passes with no interceptions for a career-high 133.1 passer rating at Det. (11/22)... Completed a career-high 25 passes on 45 attempts for 271 yards with three touchdowns and no interceptions for a 95.7 passer rating vs. S.D. (12/6).

2008: Quinn started three consecutive games (Games 9-11) for the Browns midway through the season, completing 45-of-89 (50.6%) passes for 518 yards with two touchdowns and two interceptions for a 66.6 passer rating... Added five rushes for 21 yards (4.2 avg.)... Placed on injured reserve (finger) on Nov. 26... Made the first start of his NFL career on *Thursday Night Football* vs. Den. (11/6/08), completing 23-of-35 (65.7%) passes for 239 yards with two touchdowns and no interceptions for a 104.3 passer rating.

2007: Selected by Cleveland in the first round (22nd overall) of the 2007 NFL Draft, Quinn played one game (0 starts) for the Browns as a rookie, completing 3-of-8 passes (37.5%) for 45 yards (56.8 rtg.) in the season finale vs. S.F. (12/30)... Inactive for the season opener and did not play in Games 2-15.

COLLEGE: Quinn tied a University of Notre Dame record with 29 career starts during four years with the Fighting Irish... Set 36 school records at Notre Dame, including career pass attempts (1,602), completions (929), passing yards (11,742), yards per game (239.6), touchdown passes (95) and lowest interception percentage (2.43)... Finished his career at Notre Dame ranked in the top 10 in NCAA Division-I history in career pass attempts (7th), passing yards (10th) and touchdown passes (ninth)... Ranked 11th nationally in total offense (269 ypg.) and 10th in passing yards (3,426) as a senior en route to winning the Maxwell Award (nation's most outstanding player) and the Johnny Unitas Golden Arm Award (nation's top senior quarterback)... Set a school record and an NCAA season high with 226 consecutive passes without an interception as a junior.

PERSONAL: Quinn attended Coffman High School in Dublin, Ohio, where he was named the Ohio Capital Conference Offensive Player of the Year by the *Columbus Dispatch* and was an all-state selection as a senior after completing 143-of-258 passes for 2,149 yards with 25 touchdowns and four interceptions... Helped his team post an 8-3 mark as a senior and participated in the U.S. Army All-American Bowl in San Antonio... Lettered three times in baseball, earning all-conference recognition as a junior... Participated in the NFL and NFL Players Association three-day business management and entrepreneurial workshop at the Kellogg School of management at Northwestern University... Sister, Laura, is married to former Ohio State All-American and current Green Bay Packers linebacker A.J. Hawk... Brady Quinn was born on Oct. 27, 1984. in Columbus. Ohio.

	QUINN'S REGULAR SEASON RECORD													
						PASSII	NG							
Year Club	G	S	Att.	Comp.	Pct.	Yds.	Yds./Att.	TD	%	Int.	%	LG	Sack/Yds.	Rtg.
2007 Cleveland	1	0	8	3	37.5	45	5.6	0	0.0	0	0.0	18	0/0	56.8
2008 Cleveland	3	3	89	45	50.6	518	5.8	2	2.2	2	2.2	42	1/9	66.6
2009 Cleveland	10	9	256	136	53.1	1,339	5.2	8	3.1	7	2.7	59t	19/104	67.2
CAREER TOTALS	14	12	353	184	52.1	1,902	5.4	10	2.8	9	2.5	59t	20/113	66.8
			RUSHIN	G							SCOF	RING		
Year Club	Att		Yds.	Avg.	LG	TD		T	D.	TDr	TDp	TDrt	2pt	Pts.
2007 Cleveland	(0	0	0.0	_	0			0	0	Ö	0	0	0
2008 Cleveland		5	21	4.2	12	0			0	0	0	0	0	0
2009 Cleveland	20	0	98	4.9	24	1			1	1	0	0	0	6
CAREER TOTALS	2	5	119	4.8	24	1			1	1	0	0	0	6

ADDITIONAL STATISTICS: Fumble recoveries — 2009 (1), TOTAL (1). Receiving — 2009 (1-18), TOTAL (1-18).

QUINN'S SINGLE-GAME HIGHS

(Postseason in parentheses)

Pass attempts — 45 vs. San Diego, 12/6/09 (none). Pass completions — 25 vs. San Diego, 12/6/09 (none). Passing yards — 304 at Detroit, 11/22/09 (none). Completion percentage (min. 10 att.) — 63.6% (21-33) at Detroit, 11/22/09 (none). Touchdown passes — 4 at Detroit, 11/22/09. Longest pass completion — 59t at Detroit, 11/22/09 (none). Rushing attempts — 4, twice, last at Kansas City, 12/20/09 (none). Rushing yards — 39 at Kansas City, 12/20/09 (none). Rushing touchdowns — 1 at Cincinnati, 11/29/09 (none).

QUINN'S 300-YARD PASSING GAMES (I)

*denotes win (Quinn's teams are 0-1 when he records 300 or more yards passing in a game.)

				Passin	g						B	ushing		
Opponent (Date)	Att.	Comp.	Yds.	Pct.	TD	INT	LG	S/Yds.	Rtg.	Att.	Yds.	Avg.	LG	TD
at Detroit (11/22/09)	33	21	304	63.6	4	Λ	59t	1/6	133 1	2	4	2 0	2	Λ

BRADY QUINN'S CAREER GAME-BY-GAME

(Victories asterisked)

2007 CLEVELA	AND	(10-6)		P	4551	NG						RUS	HING	i	
Opponent	P/S	Att.	Comp.	Yds.		TD			S/Yds.	Rtg.	Att.	Yds.	Avg.	LG	TD
vs. Pit. (9/9) Games 2-15								(3rd PLAY	(dB)						
vs. S.F. (12/30)*	Р	8	3	45	37.5	יו טוי 0	0	18	0/0	56.8	0	0	0.0	_	0
Regular Season Totals	1/0	8	3	45	37.5	Ö	Ö	18	0/0	56.8	0	0	0.0	_	0
	, -							10	0/0	00.0					
2008 CLEVEL					4551								HINC		
Opponent	P/S	Att.	Comp.	Yds.		TD			S/Yds.	Rtg.	Att.	Yds.	Avg.	LG	TD
Games 1-8	C	O.F.	23	000	65.7	א טונ 2		PLAY	0/0	1040	4	0	3.0	3	0
vs. Den. (11/6) at Buf. (11/17)*	S S	35 36	23 14	239 185	38.9	0	0	30 23	1/9	104.3 55.9	4	3 18	3.0 4.5	12	0
vs. Hou. (11/17)	S	18	8	94	44.4	0	2	42	0/0	21.3	0	0	0.0	12	0
Games 12-16	3	10								ER) 11/26		U	0.0		U
Regular Season Totals	3/3	89	45	518	50.6	2	2	42	1/9	66.6	5	21	4.2	12	0
ricyulai ocason rotais	3/3	US	40	010	30.0	_	_	44	1/3	00.0	J	21	4.2	12	U
2009 CLEVELA					ASSI								HINC		
Opponent	P/S	Att.	Comp.	Yds.	Pct.	TD	INT	LG	S/Yds.	Rtg.	Att.	Yds.	Avg.	LG	TD
Opponent vs. Min. (9/13)	P/S S	Att. 35	21	Yds . 205	Pct. 60.0	TD 1		26	5/26	74.1	2	Yds . 21	Avg. 10.5	LG 11	0
Opponent vs. Min. (9/13) at Den. (9/20)	P/S S S	Att. 35 31	21 18	Yds . 205 161	Pct. 60.0 58.1	TD 1 0		26 24	5/26 4/15	74.1 58.7	2	Yds. 21 4	Avg. 10.5 1.3	LG 11 5	0
Opponent vs. Min. (9/13) at Den. (9/20) at Bal. (9/27)	P/S S	Att. 35	21	Yds . 205	Pct. 60.0 58.1 75.0	TD 1 0 0	INT 1 1 1	26 24 12	5/26	74.1	2	Yds . 21	Avg. 10.5	LG 11	0
Opponent vs. Min. (9/13) at Den. (9/20) at Bal. (9/27) Games 4-7	P/S	Att. 35 31 8	21 18 6	Yds. 205 161 34	Pct. 60.0 58.1 75.0	TD 1 0 0 0	INT 1 1 1 1	26 24 12 PLAY	5/26 4/15 1/5	74.1 58.7 42.7	2 3 2	Yds. 21 4 9	Avg. 10.5 1.3 4.5	LG 11 5 7	0 0 0
Opponent vs. Min. (9/13) at Den. (9/20) at Bal. (9/27) Games 4-7 at Chi. (11/1)	P/S	Att. 35 31 8	21 18 6	Yds. 205 161 34	Pct. 60.0 58.1 75.0	TD 1 0 0 0 0 0 DID N	INT 1 1 1 1 OT 1	26 24 12 PLAY 9	5/26 4/15 1/5	74.1 58.7 42.7	2 3 2 0	Yds. 21 4	Avg. 10.5 1.3 4.5	11 5 7	0 0 0
Opponent vs. Min. (9/13) at Den. (9/20) at Bal. (9/27) Games 4-7 at Chi. (11/1) vs. Bal. (11/16)	P/S	Att. 35 31 8 3	21 18 6 1 13	Yds. 205 161 34 0 99	Pct. 60.0 58.1 75.0 33.3 41.9	TD 1 0 0 0 0 0 0 0	INT 1 1 1 1 10T 1 0 2	26 24 12 PLAY 9 30	5/26 4/15 1/5 0/0 4/25	74.1 58.7 42.7 42.4 23.5	2 3 2 0 2	Yds. 21 4 9	Avg. 10.5 1.3 4.5 0.0 0.5	LG 11 5 7	0 0 0 0
Opponent vs. Min. (9/13) at Den. (9/20) at Bal. (9/27) Games 4-7 at Chi. (11/1) vs. Bal. (11/16) at Det. (11/22)	P/S	Att. 35 31 8 31 31 33	21 18 6 1 13 21	Yds. 205 161 34 0 99 304	Pct. 60.0 58.1 75.0 33.3 41.9 63.6	TD 1 0 0 0 0 0 0 0 4	INT 1 1 1 1 1 0 2 0	26 24 12 PLAY 9 30 59t	5/26 4/15 1/5 0/0 4/25 1/6	74.1 58.7 42.7 42.4 23.5 133.1	2 3 2 0 2 2	Yds. 21 4 9 0 1 4	Avg. 10.5 1.3 4.5 0.0 0.5 2.0	LG 11 5 7	0 0 0 0
Opponent vs. Min. (9/13) at Den. (9/20) at Bal. (9/27) Games 4-7 at Chi. (11/1) vs. Bal. (11/16) at Det. (11/22) at Cin. (11/29)	P/S S S S P S S	Att. 35 31 8 31 33 34	21 18 6 1 13 21 15	Yds. 205 161 34 0 99 304 100	Pct. 60.0 58.1 75.0 33.3 41.9 63.6 44.1	TD 1 0 0 0 0 0 0 4 0	INT 1 1 1 1 1 0 2 0 0	26 24 12 PLAY 9 30 59t 24	5/26 4/15 1/5 0/0 4/25 1/6 1/7	74.1 58.7 42.7 42.4 23.5 133.1 51.3	2 3 2 0 2 2 2 2	Yds. 21 4 9 0 1 4 10	Avg. 10.5 1.3 4.5 0.0 0.5 2.0 5.0	LG 11 5 7 — 2 2 9t	0 0 0 0 0 0
Opponent vs. Min. (9/13) at Den. (9/20) at Bal. (9/27) Games 4-7 at Chi. (11/1) vs. Bal. (11/16) at Det. (11/22) at Cin. (11/29) vs. S.D. (12/6)	P/S S S P S S S	Att. 35 31 8 31 33 34 45	21 18 6 1 13 21	Yds. 205 161 34 0 99 304	Pct. 60.0 58.1 75.0 33.3 41.9 63.6	TD 1 0 0 0 0 0 0 0 4	INT 1 1 1 1 1 0 2 0	26 24 12 PLAY 9 30 59t	5/26 4/15 1/5 0/0 4/25 1/6 1/7 2/14	74.1 58.7 42.7 42.4 23.5 133.1	2 3 2 0 2 2	Yds. 21 4 9 0 1 4	Avg. 10.5 1.3 4.5 0.0 0.5 2.0	LG 11 5 7 — 2 2 9t 7	0 0 0 0
Opponent vs. Min. (9/13) at Den. (9/20) at Bal. (9/27) Games 4-7 at Chi. (11/1) vs. Bal. (11/16) at Det. (11/22) at Cin. (11/29) vs. S.D. (12/6) vs. Pit. (12/10) *	P/S S S S P S S	Att. 35 31 8 31 33 34	21 18 6 1 13 21 15 25	Yds. 205 161 34 0 99 304 100 271	Pct. 60.0 58.1 75.0 33.3 41.9 63.6 44.1 55.6	TD 1 0 0 0 0 0 0 0 4 0 3	INT 1 1 1 1 1 0 2 0 0 0	26 24 12 PLAY 9 30 59t 24 43	5/26 4/15 1/5 0/0 4/25 1/6 1/7	74.1 58.7 42.7 42.4 23.5 133.1 51.3 95.7	2 3 2 0 2 2 2 2	Yds. 21 4 9 0 1 4 10 8	Avg. 10.5 1.3 4.5 0.0 0.5 2.0 5.0 4.0	LG 11 5 7 — 2 2 9t	0 0 0 0 0 0 1
Opponent vs. Min. (9/13) at Den. (9/20) at Bal. (9/27) Games 4-7 at Chi. (11/1) vs. Bal. (11/16) at Det. (11/22) at Cin. (11/29) vs. S.D. (12/6)	P/S S S S P S S S S	Att. 35 31 8 31 33 34 45	21 18 6 1 13 21 15 25 6	Yds. 205 161 34 0 99 304 100 271 90 66	Pct. 60.0 58.1 75.0 33.3 41.9 63.6 44.1 55.6 31.6 58.8	1 0 0 0 0 0 0 4 0 3 0	INT 1 1 1 1 1 0 2 0 0 0 0 2	26 24 12 PLAY 9 30 59t 24 43 37	5/26 4/15 1/5 0/0 4/25 1/6 1/7 2/14 1/6	74.1 58.7 42.7 42.4 23.5 133.1 51.3 95.7 48.1 27.7	2 3 2 0 2 2 2 2 2 1	Yds. 21 4 9 0 1 4 10 8 2	Avg. 10.5 1.3 4.5 0.0 0.5 2.0 5.0 4.0 2.0	LG 11 5 7 — 2 2 9t 7 2	0 0 0 0 0 0 1 0

165



6-4 • 255 • 2ND YR. • NORTH CAROLINA

BORN: Sept. 6, 1986, in Huntsville, Ala.

HIGH SCHOOL: Maple Heights High School, Maple Heights, Ohio

Acquired: Draft #2c (64th overall), 2009

NFL YEAR: 2nd . YEAR WITH BRONCOS: 2nd

NFL GAMES PLAYED/STARTED: 15/0

NGHT END



- A second-year tight end who played 15 games with the Broncos as a rookie in 2009, seeing time on both offense and special teams.
- Contributed two tackles, a 19-yard kickoff return and a deflected pass on a fake punt attempt while playing special teams for Denver in 2009.
- Developed into one of the best blockers in the nation at his position at the University of North Carolina, where he started 20 games during his final two seasons for the Tar Heels and earned All-America recognition.
- Named an honorable mention All-American by Scout.com as a junior for North Carolina in 2008, catching eight passes for 97 yards with one touchdown as part of a Tar Heels offense that led the Atlantic Coast Conference in passing efficiency (138.9).
- Received a medical redshirt year in 2006 after fracturing his shoulder blade shortly before North Carolina's season opener but returned to the field as an eight-game starter in 2007.
- Selected by the Broncos in the second round (64th overall) of the 2009 NFL Draft.

CAREER TRANSACTIONS: Signed by Denver as a draft choice 7/23/09.



2009: Selected by the Broncos in the second round (64th overall) of the 2009 NFL Draft, Quinn played 15 games (0 starts) on offense and special teams as a rookie for Denver... Registered two tackles on special teams (1 vs. N.E., 10/11, and 1 at Ind., 12/13), had a 19-yard kickoff return (at Phi., 12/27) and broke up a pass on a fake punt attempt (at K.C., 12/6)... Missed his only game when he was inactive vs. Pit. (11/9).

COLLEGE: Quinn appeared in 34 career games (20 starts) at the University of North Carolina, where he developed into one of the best blocking tight ends in the nation and received All-America recognition... Registered 12 catches for 124 yards (10.3 avg.) with two touchdowns at North Carolina... Played 13 games (12 starts) as a redshirt junior for North Carolina in 2008, totaling eight receptions for 97 yards (12.1 avg.) with one score to earn honorable mention All-American from Scout.com... Saw time in 12 games (8 starts) as a redshirt sophomore, making four receptions for 27 yards (6.8 avg.) with one touchdown in 2007... Received a medical redshirt after fracturing his shoulder blade in practice a week before North Carolina's 2006 season opener... Appeared mainly on special teams in nine games (0 starts) as a freshman for North Carolina in 2005.

PERSONAL: Quinn spent his final two prep seasons at Maple Heights High School in Maple Heights. Ohio, where he caught 44 passes for 722 yards (16.4 avg.) with 11 touchdowns during that time... Named all-conference and all-district as a junior and senior... Posted 32 receptions for 468 yards (14.6 ayg.) with 10 scores as a senior... Also competed on Maple Heights' basketball team and led his conference in rebounding in 2004... Played two seasons at Butler High School in Huntsville, Ala., before moving to Ohio as a sophomore... Father, Richard, was a U.S. Marine... Majored in exercise and sports science at North Carolina... Richard Emanuel Quinn Jr. was born on Sept. 6, 1986, in Huntsville, Ala.

	(วบเ	NN'S	RE	GULA	R S	EASC	ON RE	COF	RD			
				RE	CEIVING					SCOR	ING		
Year Club	G	S	No.	Yds.	Avg.	LG	TD	TD	TDr	TDp	TDrt	2pt	Pts.
2009 Denver	15	0	0	0	0.0	_	0	0	0	Ö	0	.0	0
CAREER TOTALS	15	0	0	0	0.0	_	0	0	0	0	0	0	0

ADDITIONAL STATISTICS: Returned one kickoff for 19 yards at Philadelphia (12/27/09). Special teams tackles TOTAL (2). Recorded a pass breakup at Kansas City (12/6/09).

DID YOU KNOW?

The Broncos' record for consecutive wins against NFC clubs is six games, set twice in team history. Denver won six consecutive games against the NFC from 2001-03 and from 1980-81.





REID AT A GLANCE:

- A sixth-year linebacker and accomplished special teams player who has not missed a game in the last three years while averaging 12.8 special-teams tackles per season during his NFL career with Denver (2009) and Indianapolis (2005-08).
- Owns 64 career special-teams tackles, including 61 during the last four years that rank 11th in the NFL over that stretch.
- Totaled a career-high four sacks, recovered two fumbles and forced three fumbles (2 on defense and 1 on special teams) while tying for second on the Broncos with 10 special-teams stops in 2009.
- Totaled 45 special-teams tackles in four seasons with the Colts from 2005-08, marking the highest such total among all Indianapolis players over that stretch.
- Helped the Colts post the NFL's second-best record (49-15 / .766) during his four years in Indianapolis and appeared in seven playoff games with the club, including its Super Bowl XLI win against Chicago in 2006.
- Tied for second in the NFL with a career-best 21 special-teams tackles for Indianapolis in 2007.
- Was a four-year starter at the University of Minnesota, where he totaled 16 career sacks and received honorable mention All-Big Ten Conference accolades as a senior.
- Joined the Broncos as an unrestricted free agent on March 2, 2009.
- Entered the NFL with Indianapolis as a college free agent on April 29, 2005.

CAREER TRANSACTIONS: Signed by Indianapolis as a college free agent 4/29/05; Signed by Denver as an unrestricted free agent 3/2/09.



2009: Reid played all 16 games (0 starts) for the Broncos and totaled 14 tackles (9 solo), a career-high four sacks (28.5 yds.), two pass breaking, two forced fumbles and two fumble recoveries. Tied for second on the team with 10 special-teams tackles and added one forced fumble on special teams... Posted three special-teams tackles at K.C. (12/6)... Deflected a pass at Ind. (12/13) that was intercepted by Brian Dawkins.

2008: Reid appeared in all 16 games (0 starts) for Indianapolis, posting 19 tackles (11 solo) and two sacks (12 vds.) that ranked fourth in the team... Also ranked second on the Colts with 11 special-teams stops... Made one tackle on defense and on special teams in an AFC Wild Card Game at S.D. (1/3).

2007: Reid played all 16 games (1 start) for Indianapolis and had a career-high 25 tackles (14 solo), 0.5 sacks (4.5 vds.) and two fumble recoveries... Tied for second in the NFL with a career-high 21 special-teams stops... Made one tackle on defense and on special teams in an AFC Divisional Playoff Game vs. S.D. (1/15)... Had four special-teams tackles vs. Hou. (12/23) to earn AFC Special Teams Player of the Week honors.

2006: Reid played 15 games (0 starts) for the Super Bowl-champion Colts, totaling 20 tackles (14 solo) on defense and 11 stops on special teams... Had two defensive tackles and six special-teams stops in four playoff games, including three special-teams tackles in the AFC Championship Game vs. N.E. (1/21) and one in Super Bowl XLI vs. Chi. (2/4).

2005: Reid, who entered the NFL with Indianapolis as a college free agent on April 29, played eight games (1 start) as a rookie and registered 15 defensive tackles (8 solo) along with two special-teams stops... Saw action at every position along the defensive line... Made one tackle on special teams in an AFC Divisional Playoff Game vs. Pit. (1/15).

COLLEGE: Reid was a four-year starter at the University of Minnesota, starting 48 career games and totaling 157 tackles (115 solo), 16 sacks, one forced fumble, two fumble recoveries and six pass breakups... Named honorable mention All-Big Ten Conference as a senior... Started 13 games as a junior en route to receiving honorable mention All-Big Ten accolades from the media... Named to the Big Ten All-Freshman Team by The Sporting News.

PERSONAL: Reid received all-state honors at Freehold Boro High School in Freehold, N.J., where he earned Monmouth County Player of the Year honors as a senior... Ranked the No. 2 linebacker prospect in the Northeast by SuperPrep... Oversees the Footz Foundation, which helps underprivileged youth in New Jersey, Minnesota. Indianapolis and Denver... Darrell Reid was born on June 20, 1982, in Freehold, N.J.

			RE	EID'S	5 R	EGL	JLAR-S	EAS	ON F	REC	OF	RD			
Year	Club	G	S	UT	Α	TT	S-Yds.	I-Yds.	PBU	FF	FR	TD-Int.	TD-FR	S	Pts.
2005	Indianapolis	8	1	8	7	15	0-0	0-0	0	0	0	0	0	0	0
2006	Indianapolis	15	0	14	6	20	0-0	0-0	0	0	0	0	0	0	0
2007	Indianapolis	16	1	14	11	25	0.5-4.5	0-0	0	0	2	0	0	0	0
2008	Indianapolis	16	0	11	8	19	2-12	0-0	0	0	0	0	0	0	0
2009	Denver	16	0	9	5	14	4-28.5	0-0	2	2	2	0	0	0	0
CAREE	R TOTALS	71	2	56	37	93	6.5-45.0	0-0	2	2	4	0	0	0	0
BRON	COS TOTALS	16	0	9	5	14	4-28.5	0-0	2	2	2	0	0	0	0

ADDITIONAL STATISTICS: Special teams tackles — 2005 (2), 2006 (11), 2007 (21), 2008 (11), 2009 (10), TOTAL (55). Kick returns — 2006 (1 for 3 yds.), 2007 (1 for 15 yds.), 2008 (1 for 12 yds.), TOTAL (3 for 30 yds., 10.0 avg., 15 LG). Forced a fumble on special teams at Philadelphia (12/27/09).

				REII	D'S	PO!	STSE	ASON	IRE	CO	RD				
Year	Club	G	S	UT	Α	TT	S-Yds.	I-Yds.	PBU	FF	FR	TD-Int.	TD-FR	S	Pts.
2005	Indianapolis	1	0	0	0	0	0-0	0-0	0	0	0	0	0	0	0
2006	Indianapolis	4	0	2	0	2	0-0	0-0	0	0	0	0	0	0	0
2007	Indianapolis	1	0	1	0	1	0-0	0-0	0	0	0	0	0	0	0
2008	Indianapolis	1	0	1	0	1	0-0	0-0	0	0	0	0	0	0	0
CARE	R TOTALS	7	0	4	0	4	0-0	0-0	0	0	0	0	0	0	0

ADDITIONAL STATISTICS: Special teams tackles — 2005 (1), 2006 (6), 2007 (1), 2008 (1), TOTAL (9). Kick returns — 2008 (1 for 13 yds.), TOTAL (1 for 13 yds.).

REID'S SINGLE-GAME HIGHS

(Postseason in parentheses)

Sacks — 1, five times, last at San Diego, 10/19/09 (none). Sack yards — 11 at San Diego, 10/19/09 (none). Interceptions — None (none). Interception return yards — None (none).

DARRELL REID'S CAREER GAME-BY-GAME

(Victories asterisked)

						,					
2005 11	NDIANAPOLIS	(14-2)	T/	CKLE	ES						
Date	Opponent	P/S	UT	Α	TT	S-Yds.	I-Yds	PBU	FF	FR	
Sep 11	at Baltimore*	Р	1	3	4	0-0	0-0	0	0	0	
Sep 18	vs. Jacksonville*	Р	0	0	0	0-0	0-0	0	0	0	
Games 3	3-6			INA	CTIVE						
Oct 23	at Houston*	S	1	0	1	0-0	0-0	0	0	0	
Nov 7	at New England*	Р	0	0	0	0-0	0-0	0	0	0	
Nov 13	vs. Houston*	Р	0	1	1	0-0	0-0	0	0	0	
Games 1	10-13			INA	CTIVE						
Dec 18	vs. San Diego	Р	1	0	1	0-0	0-0	0	0	0	
Dec 24	at Seattle	Р	3	1	4	0-0	0-0	0	0	0	
Jan 1	vs. Arizona*	P	2	2	4	0-0	0-0	0	0	0	
Regular	Season Totals	8/1	8	7	15	0-0	0-0	0	0	0	
Jan 15	vs. Pittsburgh [†]	P	0	0	0	0-0	0-0	0	0	0	
Postseas	son Totals	1/0	0	0	0	0-0	0-0	0	0	0	

†AFC Divisional Playoff Game

	,										
2006 11	NDIANAPOLIS	(12-4)	T△	CKLE	ES						
Date	Opponent	P/S	UT	Α	TT	S-Yds.	I-Yds	PBU	FF	FR	
Sep 10	at N.Y. Giants*	Р	0	0	0	0-0	0-0	0	0	0	
Sep 17	vs. Houston*	P	3	1	4	0-0	0-0	0	0	0	
Sep 24	vs. Jacksonville*	P	2	0	2	0-0	0-0	0	0	0	
Oct 1	at N.Y. Jets*	P	1	2	3	0-0	0-0	0	0	0	
Games 5		P	1	0	1	0-0	0-0	0	0	0	
Oct 29	at Denver*	P	2	0	2	0-0	0-0	0	0	0	
Nov 5	at New England*	P	0	0	0	0-0	0-0	0	0	0	
Nov 12	vs. Buffalo*			INA	CTIVE						
Nov 19	at Dallas	P	1	1	2	0-0	0-0	0	0	0	
Games 1		Р	0	0	0	0-0	0-0	0	0	0	
Dec 10	at Jacksonville	P	0	1	1	0-0	0-0	0	0	0	
Dec 18	vs. Cincinnati*	P	0	0	0	0-0	0-0	0	0	0	
Dec 24	at Houston	P	3	0	3	0-0	0-0	1	0	0	
Dec 31	vs. Miami*	Р	0	1	1	0-0	0-0	0	0	0	
	Season Totals	15/0	14	6	20	0-0	0-0	0	0	0	
Jan 6	vs. Kansas Ciţy*§	P	2	0	2	0-0	0-0	0	0	0	
Jan 13	at Baltimore*f	P	0	0	0	0-0	0-0	0	0	0	
Jan 21	vs. New England*#	P	0	0	0	0-0	0-0	0	0	0	
Feb 4	vs. Chicago*\$	Р	0	0	0	0-0	0-0	0	0	0	
Postseas	on Totals	4/N	2	n	2	0-0	0-0	n	n	n	

SAFC Wild Card Game; TAFC Divisional Playoff Game; AFC Championship Game; Super Bowl XLI

					-						
2007 IN	NDIANAPOLIS	(13-3)	T/	CKLE	ES						
Date	Opponent	P/S	UT	Α	TT	S-Yds.	I-Yds	PBU	FF	FR	
Sep 6	vs. New Orleans*	Р	2	2	4	0-0	0-0	0	0	0	
Sep 16	at Tennessee*	Р	2	0	2	0-0	0-0	0	0	1	
Sep 23	at Houston*	Р	2	0	2	0-0	0-0	0	0	0	
Sep 30	vs. Denver*	Р	0	0	0	0-0	0-0	0	0	0	
Oct 7	vs. Tampa Bay*	Р	0	0	0	0-0	0-0	0	0	0	
Oct 22	at Jacksonville*	Р	1	1	2	0-0	0-0	0	0	0	
Oct 28	at Carolina*	Р	0	0	0	0-0	0-0	0	0	0	
Nov 4	vs. New England	Р	0	0	0	0-0	0-0	0	0	0	
Nov 11	at San Diego	Р	0	0	0	0-0	0-0	0	0	0	
Nov 18	vs. Kansas City*	Р	1	1	2	0-0	0-0	0	0	0	
Nov 22	at Atlanta*	Р	0	0	0	0-0	0-0	0	0	0	
Dec 2	vs. Jacksonville*	Р	1	1	2	0-0	0-0	0	0	0	
Dec 9	at Baltimore*	Р	1	2	3	0.5-4.5	0-0	0	0	0	
Dec 16	at Oakland*	Р	0	2	2	0-0	0-0	0	0	0	
Dec 23	vs. Houston*	S	3	1	4	0-0	0-0	0	0	0	
Dec 30	vs. Tennessee	P	1	1	2	0-0	0-0	0	0	1	
Regular	Season Totals	16/1	14	11	25	0.5-4.5	0-0	0	0	2	
Jan 15	vs. San Diego†	P	1	0	1	0-0	0-0	Ō	Ō	0	
Postseas	on Totals	1/0	1	0	1	0-0	0-0	0	0	0	

†AFC Divisional Playoff Game

2008	NDIANAPOLIS	(12-4)	T₽	CKLE	S						
Date	Opponent	P/S	UT	Α	TT	S-Yds.	I-Yds	PBU	FF	FR	
Sep 7	vs. Chicago	P	2	0	2	0-0	0-0	0	0	0	
Sep 14	at Minnesota*	Р	1	0	1	1-5	0-0	0	0	0	
Sep 21	vs. Jacksonville	Р	1	3	4	0-0	0-0	0	0	0	
Oct 5	at Houston*	Р	0	0	0	0-0	0-0	0	0	0	
Oct 12	vs. Baltimore*	Р	0	1	1	0-0	0-0	0	0	0	
Oct 19	at Green Bay	P	0	1	1	0-0	0-0	0	0	0	
Oct 27	at Tennessee	P	2	1	3	0-0	0-0	0	0	0	
Nov 2	vs. New England*	P	1	0	1	0-0	0-0	0	0	0	
Nov 9	at Pittsburgh*	P	1	0	1	0-0	0-0	0	0	0	
Nov 16	vs. Houston*	P	0	0	0	0-0	0-0	0	0	0	
Nov 23	at San Diego*	P	0	0	0	0-0	0-0	0	0	0	
Nov 30	at Cleveland*	P	2	1	3	0-0	0-0	0	0	0	
Dec 7	vs. Cincinnati*	P	0	0	0	1-7	0-0	0	0	0	
Dec 14	vs. Detroit*	P	0	0	0	0-0	0-0	0	0	0	
Dec 18	at Jacksonville*	P	1	0	1	0-0	0-0	0	0	0	
Dec 28	vs. Tennessee*	Р	0	1	1	0-0	0-0	0	0	0	
Regular	Season Totals	16/0	11	8	19	2-12	0-0	0	0	0	
Jan 3	at San Diego§	P	1	0	1	0-0	0-0	0	0	0	
Postseas	son Totals	1/0	1	0	1	0-0	0-0	0	0	0	

§AFC Wild Card Game

THE OWN	iu Garu Garrie										
2009 D	ENVER (8-8)		TA	CKLE	ES						
Date	Opponent	P/S	UT	Α	TT	S-Yds.	I-Yds.	PBU	FF	FR	
Sep 13	at Cincinnati*	P	1	0	1	1-6	0-0	0	0	0	
Sep 20	vs. Cleveland*	Р	0	0	0	0-0	0-0	0	0	0	
Sep 27	at Oakland*	Р	3	0	3	1-4	0-0	0	0	0	
Oct 4	vs. Dallas*	Р	0	0	0	0-0	0-0	0	0	0	
Oct 11	vs. New England*	Р	0	0	0	0-0	0-0	0	0	0	
Oct 19	at San Diego*	Р	1	1	2	1-11	0-0	0	1	0	
Nov 1	at Baltimore	Р	1	0	1	0-0	0-0	0	0	0	
Nov 9	vs. Pittsburgh	Р	0	1	1	0.5-5	0-0	0	0	0	
Nov 15	at Washington	Р	0	1	1	0.5-2.5	0-0	0	0	0	
Nov 22	vs. San Diego	Р	2	1	3	0-0	0-0	0	0	0	
Nov 26	vs. N.Y. Giants*	Р	0	0	0	0-0	0-0	0	0	0	
Dec 6	at Kansas City*	Р	0	0	0	0-0	0-0	0	0	0	
Dec 13	at Indianapolis	Р	1	0	1	0-0	0-0	1	0	0	
Dec 20	vs. Oakland	Р	0	0	0	0-0	0-0	0	0	0	
Dec 27	at Philadelphia	Р	0	0	0	0-0	0-0	1	1	1	
Jan 3	vs. Kansas City	Р	0	1	1	0-0	0-0	0	0	0	
Regular	Season Totals	16/0	9	5	14	4-28.5	0-0	2	2	2	

DID YOU KNOW?

The Broncos in 2005 became the first team in NFL history to have two 100-yard rushers and a 300-yard passer in the same game. In Denver's contest against Philadelphia on Oct. 30, 2005, Mike Anderson (126 yds.) and Tatum Bell (107 yds.) each had at least 100 rushing yards while Jake Plummer (309 yds.) cleared the 300-yard passing mark in Denver's 49-21 victory.



5-10 • 180 • 3RD YR. • VIRGINIA TECH

BORN: May 21, 1986, in Alexandria, Va.

HIGH SCHOOL: Westfield High School, Chantilly, Va. Acquired: Draft #2 (42nd overall), 2008

NFL YEAR: 3rd . YEAR WITH BRONCOS: 3rd NFL GAMES PLAYED/STARTED: 29/27

RECEIVER

ROYAL AT A GLANCE:

- A third-year wide receiver who is one of two players in the NFL (San Diego RB Darren Sproles) to post at least 1,400 yards from scrimmage and 1,400 return yards since 2008.
- Totaled a Broncos-record for receptions through a player's first two years with 128 and tied for the third-fastest in NFL history that a player reached 100 receptions (20 games).
- Registered 1,302 combined yards in 2009 en route to becoming the ninth Bronco in team history to post at least 1,000 combined yards in each of his first two NFL seasons.
- Became just the second Bronco and 11th player in NFL history to return a punt (71 yds.) and a kickoff (93 yds.) for touchdowns in the same game at San Diego (10/19/09).
- Earned All-Rookie honors from *Pro Football Weekly*/PFWA and *The Sporting News* after totaling the second-most receptions (91-980 yds., 5 TDs) by a rookie in NFL history with Denver in 2008.
- Set Broncos rookie records in 2008 for receptions (91), receiving yards (980) and receiving touchdowns (5) while ranking sixth in the NFL with 1,829 combined yards that marked the third-highest total by a rookie in club annals.
- Posted five plays of at least 50 yards for Denver in 2008 and became the first player since the 1970 NFL merger to record his team's longest run (71 yds.), reception (93 yds.), kickoff return (95 yds.) and punt return (36 yds.) in the same year.
- Tied for second in the NFL in 2008 with four 9+catch games, including a Broncos rookierecord 11 receptions in the season finale at San Diego (12/28/08).
- Became Virginia Tech University's all-time leader in career all-purpose yards with 4,686, a total that included an Atlantic Coast Conference-record 1,296 punt return yards (11.7 avg.) along with 1,386 kickoff return yards (23.5 avg.).
- Selected by the Broncos in the second round (42nd overall) of the 2008 NFL Draft.

CAREER TRANSACTIONS: Signed by Denver as a draft choice 7/24/08.



2009: Royal played 14 games (12 starts) for the Broncos, totaling 37 receptions for 345 yards (9.3 avg.)... Added 30 punt returns for 335 yards (11.2 avg.) with one touchdown (71 yds.) along with 26 kickoff returns for 621 yards (23.9 avg.) with one touchdown (93 yds.)... Registered 1,302 combined yards to become the ninth Bronco to post at least 1,000 combined yards in each of his first two NFL seasons... Set a Denver record for receptions through a player's first two years (128) while totaling the second-most receiving yards (1.325) by a Bronco through that period... Had 10 catches for 90 yards (9.0 avg.) vs. N.E. (10/11) to tie as the third-fastest player to 100 receptions (20 games) in NFL history... Became the 11th player in NFL history to return a punt (71 vds.) and a kickoff (93 yds.) for a touchdown in the same game at S.D. (10/19) en route to being named AFC Special Teams Player of the Week and AFC Special Teams Player of the Month (October)... 93-yard kickoff return touchdown against the Chargers was the fifth longest in team history... Ranked seventh in the NFL in punt return average (11.2 vds.).

2008: Selected by the Broncos in the second round (42nd overall) of the 2008 NFL Draft. Royal played 15 games (all starts) for Denver and totaled 91 receptions for 980 yards (10.8 avg.) with five touchdowns along with 14 punt returns for 140 yards (10.0 avg.) and 23 kickoff returns for 600 yards (26.1 avg.)... Finished the year with

	ROYAL BEGINS CAREER ON RAPID PACE												
FASTEST TO 100 CAREER RECEPTIONS, NFL HISTORY													
	Player Pos. Years Games												
1.	Anquan Boldin, Ari.	WR	2003	16									
2.	Reggie Bush, N.O.	RB	2006-07	19									
3.	Eddie Royal, Den.	WR	2008-09	20									
	Terry Glenn, N.E.	WR	1996-97	20									
	Keith Jackson, Phi.	TE	1988-89	20									
	Jeremy Shockey, NYG	TE	2002-03	20									
	Kellen Winslow II, Cle.	TE	2004-07	20									

MOST RECEPTIONS BY	' A ROC	KIE, NI	L HIS	TORY		MOST RECEPTIONS E	Y A ROO	KIE, DE	NVER HI	STORY
Player	Rec.	Yds.	Avg.	TDs	P	layer	Rec.	Yds.	Avg.	TDs
. Anguan Boldin, Ari. (2003)	101	1,377	13.6	8	1. E	ddie Royal, 2008	91	980	10.8	5
. Eddie Royal, Den. (2008)	91	980	10.8	5	2. Va	ance Johnson, 1985	51	721	14.1	3
B. Terry Glenn, N.E. (1996)	90	1,132	12.6	6	3. Te	errell Davis, 1995	49	367	7.5	1
I. Reggie Bush, N.O. (2006)	88	742	8.4	2	4. G	lyn Milburn, 1993	38	300	7.9	3
i. Earl Cooper, S.F. (1980)	83	567	6.8	4	M	ark Jackson, 1986	38	738	19.4	1

1,829 combined yards... Earned All-Rookie honors from Pro Football Weekly/PFWA and The Sporting News... 91 receptions were the second most by a rookie in NFL history and ranked seventh in the league among all players for the year... Set Broncos rookie records for receptions (91), receiving yards (980) and receiving touchdowns (5) while leading all league rookies for those categories in 2008... Ranked sixth in the NFL with a rookie-best 1,829 combined yards that marked the third-highest total by a rookie in Denver annals... Placed seventh in the league in kickoff return average (26.1 yds.)... Totaled five plays of at least 50 yards (2 rec., 2 KR and 1 rush) and became the first player since the 1970 NFL merger to record his team's longest run (71 yds. vs. Buf. 12/21), reception (93t at Cle. 11/6), kickoff return (95 vs. Mia. 11/2) and punt return (36 at K.C. 9/28) in the same year... 93-yard touchdown catch at Cle. (11/6) tied for the fourth-longest reception in Denver annals... 95-yard kickoff return vs. Mia. (11/2) tied for the third-longest kickoff return in Broncos history... Tied for second in the NFL with four 9+catch games, including a Broncos rookie-record 11 grabs (76 yds.) in the season finale at S.D. (12/28)... Named Diet Pepsi NFL Rookie of the Week twice (at Oak. 9/8 and at Cle. 11/6)... Totaled the sixth-most receiving yards (146) by a player making his NFL debut since 1960 in his first career game at Oak. (9/8) on Monday Night Football... Hauled in the game-winning two-point conversion vs. S.D. (9/14) following his 4-yard touchdown reception with 24 seconds left to play against the Chargers... Inactive vs. Jac. (10/12) due to an ankle injury.

COLLEGE: Royal played 51 career games (44 starts) at Virginia Tech University, totaling a school-record 4,686 all-purpose vards (1,778 receiving, 1,386 kickoff returns, 1,296 punt returns, 226 rushing)... Finished his collegiate career ranked fourth in Virginia Tech annals in receptions (119), fifth in receiving touchdowns (12) and sixth in receiving yards (1.778)... Accounted for 17 total touchdowns at Virginia Tech. scoring 12 touchdowns on receptions, three on punt returns and one on a rush while also throwing one touchdown pass... Set an Atlantic Coast Conference record with 1.296 career punt return yards on 111 returns (11.7 avg.)... Added 59 kickoff returns for 1.386 yards (23.5 avg.)... Earned first-team All-ACC honors and second-team All-America accolades from The NFL Draft Report as a senior after ranking 10th in the nation in punt return average (14.7 yds.) while posting career highs in receptions (33-496 yds.) and receiving touchdowns (4)... Picked up second-team All-ACC honors and honorable mention All-America recognition from Sports Illustrated as a junior... Received freshman All-America honors from The NFL Draft Report after totaling 1,101 all-purpose yards as a true freshman.

PERSONAL: Royal attended Westfield High School in Chantilly, Va., where he was an all-state selection as both a wide receiver and special-teams returner... Received All-America honors from SuperPrep, which rated him as the top player in Virginia... Named a *PrepStar* All-American... Totaled 41 receptions for 875 yards (21.3 avg.) with 11 touchdowns as a senior to help Westfield win the Group AAA Division 6 championship (14-0)... Scored on a 47-yard punt return that year, marking one of 10 kick return touchdowns he posted as a prep athlete... Earned a bachelor's degree in sociology from Virginia Tech in three-and-a-half years... Is the son of Pearl Royal and William Edward Royal... Resides in Herndon, Va.... Eddie Royal was born on May 21, 1986, in Alexandria, Va.

	f	ROY.	AL'S	RE	GU	مار	R S	EΑ	50	N R	EC	:Of	RD				l ,
			RECI	EIVING				PU	NT RE	TURNS			K	ICKOF	RETU	JRNS	
Year Club	G S	No.	Yds.	Avg.	LG	TD	No.	FC	Yds.	Avg.	LG	TD	No.	Yds.	Avg.	LG	TD
2008 Denver	15 15	91	980	10.8	93t	5	14	10	140	10.0	36	0	23	600	26.1	95	C
2009 Denver	14 12	37	345	9.3	20	0	30	13	335	11.2	71t	1	26	621	23.9	93t	1
CAREER TOTALS	29 27		1,325	10.4	93t	5	44	23	475	10.8	71t	1	49	1,221	24.9	95	- 1
		F	RUSHIN	G					SCC	RING							
Year Club	No.	Yds.	Avg.	LG	TD		TD	TD	TDp	TDrt	2p	t Pi	s.				
2008 Denver	11	109	9.9	71	0		5	0	5	0	٠.	1 :	32				
2009 Denver	1	1	1.0	1	0		2	0	0	2	! ()	12				
CAREER TOTALS	12	110	9.2	71	0		7	0	5	2		1 -	44				
ADDITIONAL OTAT			000	0 10 1	41 -	TOTAL	101		:!!				2000		0 (4)	TOT4	

ADDITIONAL STATISTICS: Passing — 2008 (0-for-1), TOTAL (0-for-1). Miscellaneous tackles — 2008 (1), 2009 (1) TOTAL (2). Fumbles — 2008 (1FR), TOTAL (1FR).

ROYAL'S SINGLE-GAME HIGHS

(Postseason in parentheses)

Receptions — 11 at San Diego, 12/28/08 (none). Receiving yards — 164 at Cleveland, 11/6/08 (none). Longest reception — 93t at Cleveland, 11/6/08 (none), Receiving touchdowns — 1, five times, last at N.Y. Jets, 11/30/08 (none), Rushes — 3, twice, last vs. Kansas City, 12/7/08 (none). Rushing yards — 71 vs. Buffalo, 12/21/08 (none). Longest rush — 71 vs. Buffalo, 12/21/08 (none). Rushing touchdowns — None (none). Punt returns — 6 at Kansas City, 12/6/09 (none). Punt return yards — 83 at Kansas City, 12/6/09 (none). Longest punt return — 71t at San Diego, 10/19/09 (none). Punt return touchdowns — 1 at San Diego, 10/19/09 (none). Kick returns — 6 at Baltimore, 11/1/09 (none). Kick return yards — 164 vs. Miami, 11/2/08 (none). Longest kick return — 95 vs. Miami, 11/2/08 (none). Kick return touchdowns — 1 at San Diego, 10/19/09 (none).

ROYAL'S 100-YARD RECEIVING GAMES (3)

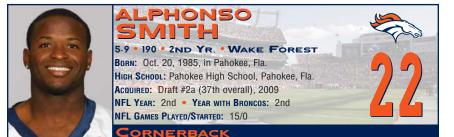
denotes win (The Broncos are 2-1 when Roval records 100 or more vards receiving in a game.)*

Date	Opponent	No.	Yds.	Avg.	LG	TD
9/8/08	at Öakland*	9	146	16.2	29	- 1
9/28/08	at Kansas City	9	104	11.6	28	0
11/6/08	at Cleveland*	6	164	27.3	93t	- 1

EDDIE ROYAL'S CAREER GAME-BY-GAME

(Victoriae actoricked

					(1/1	101163	asterisi	(eu)								
2008 DENVER (8-8)	F	RECE	EIVII	NG		PU	NT	RET	URI	NS	K	ICK	RET	URN	1S
Date Opponent	P/S	No.	Yds.	Ava.	LG	TD	No. '	Yds.	Avg.	LG	TD	No.	Yds.	Avg.	LG	TD
Sep 8 at Öakland*	S	9	146	16.2	29	1	2	19	9.5	11	0	1	11	11.0	11	0
Sep 14 vs. San Diego*	S	5	37	7.4	13	1	1	6	6.0	6	0	0	0	0.0	_	0
Sep 21 vs. New Orleans*	S	4	11	2.8	5	0	1	22	22.0	22	0	0	0	0.0	_	0
Sep 28 at Kansas City	S	9	104	11.6	28	0	1	36	36.0	36	0	0	0	0.0	_	0
Oct 5 vs. Tampa Bay*	S	3	23	7.7	12	0	3	31	10.3	20	0	0	0	0.0	_	0
Oct 12 vs. Jacksonville						IN.	ACTIVE									
Oct 20 at New England	S	9	71	7.9	13	0	1	8	8.0	8	0	0	0	0.0	_	0
Nov 2 vs. Miami	S	7	69	9.9	20	1	1	16	16.0	16	0	4	164	41.0	95	0
Nov 6 at Cleveland*	S	6	164	27.3	93t	1	1	2	2.0	2	0	3	72	24.0	31	0
Nov 16 at Atlanta*	S	4	34	8.5	18	0	0	0	0.0	_	0	5	159	31.8	58	0
Nov 23 vs. Oakland	S	2	14	7.0	8	0	1	1	1.0	- 1	0	2	48	24.0	26	0
Nov. 30 at N.Y. Jets*	S	5	84	16.8	59t	1	0	0	0.0	_	0	3	32	10.7	17	0
Dec 7 vs. Kansas City*	S	6	42	7.0	18	0	0	0	0.0	_	0	2	40	20.0	22	0
Dec 14 at Carolina	S	6	48	8.0	13	0	1	-3	-3.0	-3	0	3	74	24.7	39	0
Dec 21 vs. Buffalo	S	5	57	11.4	15	0	1	2	2.0	2	0	0	0	0.0	_	0
D 00 10 D'	•		70	0.0	40	0		_	0.0	_	0		_	0.0		0
Dec 28 at San Diego	S	11	76	6.9	12	0	0	0	0.0	_	0	0	0	0.0	_	0
Dec 28 at San Diego Regular Season Totals	15/15	91		10.8	93t	<u>5</u>	14	140	10.0	36	0	23	600	26.1	95	0
Regular Season Totals	15/15	91	980	10.8	93t		14	140	10.0	36	0	23	600	26.1		0
Regular Season Totals 2009 DENVER (8-8	15/15	91	980	10.8	93t	5	14 PUI	140	10.0	36 URI	0 NS	23 K	600	26.1	URN	0
Regular Season Totals 2009 DENVER (8-8 Date Opponent	15/15 P/S	91 No.	980 Yds.	10.8 EIVII Avg.	93t	5 TD	14 PUI No.	140 NT Yds.	10.0 RET Avg.	36 URI LG	0 NS TD	23 No.	600 ICK Yds.	26.1 RET Avg.	URN LG	0 15 TD
Regular Season Totals 2009 DENVER (8-8 Date Opponent Sep 13 at Cincinnati*	15/15 P/S S	91 No. 2	980 Yds. 18	10.8 EIVII Avg. 9.0	93t LG 11	5 TD 0	No.	140 NT Yds. 17	10.0 RET Avg. 5.7	36 URI	0 NS TD 0	23 No. 1	600 ICK Yds. 17	26.1 RET Avg. 17.0	URN LG 17	0 15 TD 0
Regular Season Totals 2009 DENVER (8-8 Date Opponent Sep 13 at Cincinnati* Sep 20 vs. Cleveland*	15/15 P/S S	91 No. 2 3	980 Yds. 18 20	10.8 EIVII Avg. 9.0 6.7	93t LG 11	5 TD 0 0	14 PUI No. 3 0	140 Yds. 17 0	10.0 RET Avg. 5.7 0.0	36 LG 10	0 NS TD 0 0	23 No. 1	600 Yds. 17 22	26.1 RET Avg. 17.0 22.0	URIN LG 17 22	0 15 TD 0 0
Regular Season Totals 2009 DENVER (8-8) Date Opponent Sep 13 at Cincinnati* Sep 20 vs. Cleveland* Sep 27 at Oakland*	15/15 P/S S S S	91 No. 2 3 1	980 Yds. 18 20 4	10.8 Avg. 9.0 6.7 4.0	93t LG 11 11 4	5 TD 0 0	14 PU No. 3 0 2	140 Yds. 17 0 21	10.0 RET Avg. 5.7 0.0 10.5	36 LG 10 —	0 NS TD 0 0	23 No. 1 1	600 Yds. 17 22 25	26.1 RET Avg. 17.0 22.0 25.0	URN LG 17 22 25	0 TD 0 0
Regular Season Totals 2009 DENVER (8-8) Date Opponent Sep 13 at Cincinnati* Sep 20 vs. Cleveland* Sep 27 at Oakland* Oct 4 vs. Dallas*	15/15 P/S S S S	91 No. 2 3 1 2	980 Yds. 18 20 4 16	10.8 Avg. 9.0 6.7 4.0 8.0	93t LG 11 11 4 12	5 TD 0 0 0	14 No. 3 0 2 4	140 Yds. 17 0 21 46	10.0 RET Avg. 5.7 0.0 10.5 11.5	36 LG 10 — 17 15	0 NS TD 0 0 0	23 No. 1 1 1 0	600 Yds. 17 22 25 0	26.1 RET Avg. 17.0 22.0 25.0 0.0	URIN LG 17 22	0 TD 0 0 0
Regular Season Totals 2009 DENVER (8:8) Date Opponent Sep 13 at Cincinnati* Sep 20 vs. Cleveland* Sep 27 at Oakland* Oct 4 vs. Dallas* Oct 11 vs. New England*	15/15 P/S S S S S P	91 No. 2 3 1 2 10	980 Yds. 18 20 4 16 90	10.8 Avg. 9.0 6.7 4.0 8.0 9.0	93t LG 11 11 4	5 TD 0 0 0 0	14 No. 3 0 2 4 1	140 Yds. 17 0 21 46 11	10.0 Avg. 5.7 0.0 10.5 11.5 11.0	36 LG 10 — 17 15 11	0 NS TD 0 0 0	23 No. 1 1 1 0 0	600 Yds. 17 22 25 0	26.1 RET Avg. 17.0 22.0 25.0 0.0 0.0	URN 17 22 25 —	0 TD 0 0 0
Regular Season Totals 2009 DENVER (8-8) Date Opponent Sep 13 at Cincinnati* Sep 20 vs. Cleveland* Sep 27 at Oakland* Oct 44 vs. Dallas* Oct 19 at San Diego*	15/15 P/S S S S S P S	91 No. 2 3 1 2 10 0	980 Yds. 18 20 4 16 90 0	10.8 Avg. 9.0 6.7 4.0 8.0 9.0 0.0	93t LG 11 11 4 12 15	5 TD 0 0 0 0 0	14 No. 3 0 2 4 1 3	140 Yds. 17 0 21 46 11 77	10.0 Avg. 5.7 0.0 10.5 11.5 11.0 25.7	36 LG 10 — 17 15 11 71t	0 NS TD 0 0 0 0	23 No. 1 1 1 0 0 5	600 Yds. 17 22 25 0 0 158	26.1 RET Avg. 17.0 22.0 25.0 0.0 0.0 31.6	URN LG 17 22 25 — 93t	0 TD 0 0 0 0
Regular Season Totals 2009 DENVER (8-8) Date Opponent Sep 13 at Cincinnati* Sep 20 vs. Cleveland* Sep 27 at Oakland* Oct 4 vs. Dallas* Oct 11 vs. New England* Oct 19 at San Diego* Nov 1 at Baltimore	15/15 P/S S S S S P S	91 No. 2 3 1 2 10 0 2	980 Yds. 18 20 4 16 90 0	10.8 Avg. 9.0 6.7 4.0 8.0 9.0 0.0 5.0	93t LG 11 11 4 12 15 7	5 TD 0 0 0 0 0	14 No. 3 0 2 4 1 3 2	140 Yds. 17 0 21 46 11 77 5	10.0 RET Avg. 5.7 0.0 10.5 11.5 11.0 25.7 2.5	36 LG 10 — 17 15 11 71t 7	0 NS TD 0 0 0 0	23 No. 1 1 1 0 0 5 6	600 Yds. 17 22 25 0 0 158 112	26.1 RET Avg. 17.0 22.0 25.0 0.0 0.0 31.6 18.7	URN LG 17 22 25 — 93t 25	0 TD 0 0 0 0 0
Regular Season Totals 2009 DENVER (8:8) Date Opponent Sep 13 at Cincinnati* Sep 20 vs. Cleveland* Sep 27 at Oakland* Oct 4 vs. Dallas* Oct 19 at San Diego* Nov 1 at Baltimore Nov 9 vs. Pittsburgh	15/15 P/S S S S S P S S S	91 No. 2 3 1 2 10 0 2 5	980 Yds. 18 20 4 16 90 0	10.8 Avg. 9.0 6.7 4.0 8.0 9.0 0.0 5.0 14.8	93t LG 11 11 4 12 15	5 TD 0 0 0 0 0	14 PU No. 3 0 2 4 1 3 2 2	140 Yds. 17 0 21 46 11 77	10.0 Avg. 5.7 0.0 10.5 11.5 11.0 25.7	36 LG 10 — 17 15 11 71t	0 NS TD 0 0 0 0 0	23 No. 1 1 1 0 0 5 6	600 Yds. 17 22 25 0 0 158	26.1 Avg. 17.0 22.0 25.0 0.0 0.0 31.6 18.7 22.0	LG 17 22 25 — 93t 25 22	0 TD 0 0 0 0 0
Regular Season Totals 2009 DENVER 48-8 Date Opponent Sep 13 at Cincinnati* Sep 20 vs. Cleveland* Sep 27 at Oakland* Oct 4 vs. Dallas* Oct 11 vs. New England* Oct 19 at San Diego* Nov 1 at Baltimore Nov 9 vs. Pittsburgh Nov 15 at Washington	15/15 P/S S S S S P S S S	91 No. 2 3 1 2 10 0 2	980 Yds. 18 20 4 16 90 0 10 74 21	10.8 Avg. 9.0 6.7 4.0 8.0 9.0 0.0 5.0	93t LG 11 11 4 12 15 7 20	5 TD 0 0 0 0 0 0	14 No. 3 0 2 4 1 3 2	140 Yds. 17 0 21 46 11 77 5 21	10.0 RET Avg. 5.7 0.0 10.5 11.5 11.0 25.7 2.5 10.5	36 LG 10 — 17 15 11 71t 7	0 NS TD 0 0 0 0	23 No. 1 1 1 0 0 5 6 1 3	600 Yds. 17 22 25 0 0 158 112 22	26.1 Avg. 17.0 22.0 25.0 0.0 0.0 31.6 18.7 22.0 23.3	URN LG 17 22 25 — 93t 25	0 TD 0 0 0 0 0
Regular Season Totals 2009 DENVER (8:8) Date Opponent Sep 13 at Cincinnati* Sep 20 vs. Cleveland* Sep 27 at Oakland* Oct 14 vs. Dallas* Oct 11 vs. New Egland* Oct 19 at San Diego* Nov 1 at Baltimore Nov 9 vs. Pittsburgh Nov 15 at Washington Nov 22 vs. San Diego	15/15 P/S S S S S P S S S P S	91 No. 2 3 1 2 10 0 2 5 2 4	980 Yds. 18 20 4 16 90 0 10 74	10.8 Avg. 9.0 6.7 4.0 8.0 9.0 0.0 5.0 14.8 10.5 7.3	93t LG 11 11 4 12 15 7 20 13	5 TD 0 0 0 0 0 0 0 0 0	14 No. 3 0 2 4 1 3 2 2 0 1	140 Yds. 17 0 21 46 11 77 5 21 0	10.0 RET Avg. 5.7 0.0 10.5 11.5 11.0 25.7 2.5 10.5 0.0 10.5	36 LG 10 — 17 15 11 71t 7 15 — 15	0 NS TD 0 0 0 0 0 1 0 0	23 No. 1 1 1 0 0 5 6 1 3 3	600 Yds. 17 22 25 0 0 158 112 22 70 87	26.1 REI Avg. 17.0 22.0 25.0 0.0 31.6 18.7 22.0 23.3 29.0	URN LG 17 22 25 — 93t 25 22 30	0 15 10 0 0 0 0 0 0 0 0 0 0
Regular Season Totals 2009 DENVER (8:8) Date Opponent Sep 13 at Cincinnati* Sep 20 vs. Cleveland* Sep 27 at Oakland* Oct 14 vs. Dallas* Oct 19 at San Diego* Nov 15 at Washington Nov 22 vs. San Diego Nov 26 vs. N.Y. Giants*	15/15 P/S S S S S P S S S S S S S S S S S S S	91 No. 2 3 1 2 10 0 2 5 2 4 0	980 Yds. 18 20 4 16 90 0 10 74 21 29 0	10.8 Avg. 9.0 6.7 4.0 8.0 9.0 0.0 5.0 14.8 10.5 7.3 0.0	93t LG 11 11 4 12 15 7 20 13 9	5 TD 0 0 0 0 0 0 0 0 0 0	No. 3 0 2 4 1 3 2 2 0 1 3	140 Yds. 17 0 21 46 11 77 5 21 0 10 28	10.0 Avg. 5.7 0.0 10.5 11.5 11.0 25.7 2.5 10.5 0.0 10.0 9.3	36 LG 10 17 15 11 71t 7 15 10 15	0 NS TD 0 0 0 0 0 0 0	23 No. 1 1 1 0 0 5 6 1 3 3 0	600 Yds. 17 22 25 0 0 158 112 22 70 87 0	26.1 REI Avg. 17.0 22.0 25.0 0.0 31.6 18.7 22.0 23.3 29.0 0.0	URN LG 17 22 25 — 93t 25 22 30 38	0 TD 0 0 0 0 0 0 0 0 0 0
Regular Season Totals 2009 DENVER (8-8) Date Opponent Sep 13 at Cincinnati* Sep 20 vs. Cleveland* Sep 27 at Oakland* Oct 4 vs. Dallas* Oct 19 at San Diego* Nov 1 at Baltimore Nov 9 vs. Pittsburgh Nov 15 at Washington Nov 22 vs. San Diego Nov 26 vs. N.Y. Giants* Dec 6 at Kansas City*	15/15 P/S S S S S P S S S S S S S S S S S S S	91 No. 2 3 1 2 10 0 2 5 2 4 0 2	980 Yds. 18 20 4 16 90 0 10 74 21 29 0 32	10.8 Avg. 9.0 6.7 4.0 8.0 9.0 0.0 5.0 14.8 10.5 7.3 0.0 16.0	93t LG 11 11 4 12 15 7 20 13 9	5 TD 0 0 0 0 0 0 0 0 0	No. 3 0 2 4 1 3 2 2 2 0 1 3 6	140 Yds. 17 0 21 46 11 77 5 21 0 10 28 83	10.0 Avg. 5.7 0.0 10.5 11.5 11.0 25.7 2.5 10.5 0.0 10.0 9.3 13.8	36 LG 10 — 17 15 11 71t 7 15 — 15	0 NS TD 0 0 0 0 0 0 0 0 0	23 No. 1 1 1 0 0 5 6 1 1 3 3 0 3	600 Yds. 17 22 25 0 0 158 112 22 70 87 0 66	26.1 Avg. 17.0 22.0 25.0 0.0 31.6 18.7 22.0 23.3 29.0 0.0 22.0	URN LG 17 22 25 — 93t 25 22 30 38 — 26	0 TD 0 0 0 0 0 0 0 0 0 0 0 0 0
Regular Season Totals 2009 DENVER (8:8) Date Opponent Sep 13 at Cincinnati* Sep 20 vs. Cleveland* Sep 27 at Oakland* Oct 14 vs. Dallas* Oct 19 at San Diego* Nov 15 at Washington Nov 22 vs. San Diego Nov 26 vs. N.Y. Giants*	15/15 P/S S S S S P S S S S S S S S S S S S S	91 No. 2 3 1 2 10 0 2 5 2 4 0	980 Yds. 18 20 4 16 90 0 10 74 21 29 0	10.8 Avg. 9.0 6.7 4.0 8.0 9.0 0.0 5.0 14.8 10.5 7.3 0.0	93t LG 11 11 4 12 15 7 20 13 9	5 TD 0 0 0 0 0 0 0 0 0 0 0	No. 3 0 2 4 1 3 2 2 0 1 3	140 Yds. 17 0 21 46 11 77 5 21 0 10 28	10.0 Avg. 5.7 0.0 10.5 11.5 11.0 25.7 2.5 10.5 0.0 10.0 9.3	36 LG 10 	0 NS TD 0 0 0 0 0 0 0	23 No. 1 1 1 0 0 5 6 1 3 3 0	600 Yds. 17 22 25 0 0 158 112 22 70 87 0	26.1 REI Avg. 17.0 22.0 25.0 0.0 31.6 18.7 22.0 23.3 29.0 0.0	URN LG 17 22 25 — 93t 25 22 30 38	0 TD 0 0 0 0 0 0 0 0 0 0



n

30 335 11.2 71t

26 621 23.9 931

SMITH AT A GLANCE:

Regular Season Totals 14/12 37 345 9.3 20

- A second-vear cornerback who contributed on defense as well as on special teams coverage units and as a returner in 15 games with the Broncos as a rookie in 2009.
- Posted 11 tackles (7 solo) and three pass breakups on defense in addition to returning the second-most punts (10) among Broncos in 2009 and registering three special-teams stops.
- Twice earned first-team All-Atlantic Coast Conference honors at Wake Forest University, where he totaled 21 career interceptions that ranked 10th in NCAA history (all levels) and represented a conference record.



- Led the nation with 15 interceptions during his final two years at Wake Forest, recording seven interceptions as a senior in 2008 that tied for the most in the country after sharing the national lead with a school-record eight interceptions as a junior in 2007.
- Received numerous All-America honors and was one of five finalists for the Bronko Nagurski Award (nation's best defensive player) as a senior in 2008.
- Excelled on special teams at Wake Forest, blocking five punts during his collegiate career while also returning punts and kickoffs.
- Selected by the Broncos in the second round (37th overall) of the 2009 NFL Draft.

CAREER TRANSACTIONS: Signed by Denver as a draft choice 7/26/09.



2009: Selected by the Broncos in the second round (37th overall) of the 2009 NFL Draft. Smith appeared in 15 games (0 starts) as a rookie and totaled 11 tackles (7 solo) and three pass breakups... Had the second-most punt returns (10-47) among Broncos, including a 21-yard long, and added four kickoff returns for 75 yards (18.8 avg.), including a 23-yard long... Added three special-teams tackles... Totaled five tackles (4 solo) and one pass breakup in his NFL debut during the Broncos' season opener at Cin. (9/13)... Missed his only game of the year vs. Dal. (10/4).

COLLEGE: Smith played 51 career games (40 starts) at Wake Forest University, totaling 189 tackles (153 solo), nine sacks (59 yds.), an Atlantic Coast Conference-record 21 interceptions (254 yds.) and 61 pass breakups... Posted five career blocked punts... Finished his career ranked 10th in NCAA history (all levels) with 21 interceptions... Started all 13 games as a senior for Wake Forest, totaling 37 tackles (28 solo), seven interceptions (33 yds.), 20 pass breakups and two forced fumbles... Tied for first in the nation in both interceptions (7) and pass breakups (20)... Named a first-team All-Atlantic Coast Conference selection and earned All-America honors from Walter Camp (second team), The NFL Draft Report (first team) and Pro Football Weekly (first team)... Selected as one of five finalists for the Bronko Nagurski Award (nation's best defensive player)... Started all 13 games as a junior for Wake Forest and had 44 tackles (36 solo), eight interceptions (166 yds.), three sacks (20 yds.), 18 pass breakups and four forced fumbles... Returned three interceptions for touchdowns with that total one shy of the NCAA season record (Deltha O'Neal, California, 4, 1999)... Tied for first in the nation with a school-record eight interceptions. earning first-team all-conference recognition as well as All-America honors from Walter Camp (second team) the Associated Press (third team) and The NFL Draft Report (first team)... Led the ACC with four forced fumbles... Appeared in 14 games (3 starts) as a sophomore after starting 11 games as a redshirt freshman for Wake Forest.

PERSONAL: Smith played quarterback and defensive back at Pahokee High School in Pahokee, Fla., finishing his prep career as the runner-up for the state Player of the Year award as a senior after leading the Blue Devils to a 13-1 record and the Class 2B state championship... Earned first-team all-state honors as a senior cornerback, totaling 27 tackles, four interceptions and one sack... Threw for 2.400 yards and 32 touchdowns while also rushing for 640 yards and six scores as a senior... Played in the Palm Beach All-Star Game... Lettered in basketball... Is a graduate of the National Football Foundation's Play It Smart program... Majored in history at Wake Forest... Son of Sharon Smith and Alphonso Smith Sr.... Alphonso Smith was born on Oct. 20, 1985, in Pahokee, Fla.

SMITH'S REGULAR-SEASON RECORD

Year Club S-Yds. I-Yds. PBU TD-Int. TD-FR 2009 Denver 15 0-0 0-0 0 11 CAREER TOTALS 15 11 0-0 0-0 3

PUNT RETURNS

KICKOFF RETURNS Year Club No. FC Yds. Avg. LG TD Yds. Avg. LG 2009 Denver 3 21 75 18.8 23 CAREER TOTALS 10 3 47 4.7 21 75 18.8

ADDITIONAL STATISTICS: Special teams tackles - 2009 (3)

ALPHONSO SMITH'S CAREER GAME-BY-GAME

(Victories asterisked)

	te Opponent P/S UT A TT S-Yds. I-Yds. PBU FF FR p 13 at Cincinnat* P 4 1 5 0-0 0-0 1 0 0 p 20 vs. Cleveland* P 0 0 0-0 0-0 1 0 0 p 27 at Oakland* P 0 0 0-0 0-0 0 0 0 v 5 ballas* INACTIVE INACTIVE INACTIVE 0													
Date Opponent P/S UT A TT S-Yds. I-Yds. PBU FF FR														
		P/S	UT	Α	TT	S-Yds.	I-Yds.	PBU	FF	FR				
		Р	4	1	5	0-0	0-0	1	0	0				
Sep 20	vs. Cleveland*	Р	0	0	0	0-0	0-0	1	0	0				
Sep 27	at Oakland*	Р	0	0	0	0-0	0-0	0	0	0				
Oct 4	vs. Dallas*			INA	CTIVE									
Games 5	-6	Р	0	0	0	0-0	0-0	0	0	0				
Nov 1	at Baltimore	Р	0	2	2	0-0	0-0	0	0	0				
Nov 9	vs. Pittsburgh	Р	0	0	0	0-0	0-0	0	0	0				
Nov 15	at Washington	Р	0	1	1	0-0	0-0	0	0	0				
Nov 22	vs. San Diego	Р	0	0	0	0-0	0-0	0	0	0				
Nov 26	vs. N.Y. Giants*	Р	2	0	2	0-0	0-0	0	0	0				
Dec 6	at Kansas City*	Р	0	0	0	0-0	0-0	0	0	0				
Dec 13	at Indianapolis	Р	1	0	1	0-0	0-0	0	0	0				
Dec 20	vs. Oakland	Р	0	0	0	0-0	0-0	1	0	0				
Games 1	5-16	Р	0	0	0	0-0	0-0	0	0	0				
Regular	Season Totals	15/0	7	4	11	0-0	0-0	3	0	0				



6-3 • 308 • 5TH YR. • NEBRASKA

BORN: July 21, 1982, in Macon, Ga.

HIGH SCHOOL: Stratford Academy, Macon, Ga.

Acquired: Trade (New England), 2009

NFL YEAR: 5th . YEAR WITH BRONCOS: 2nd

NFL GAMES PLAYED/STARTED: 44/2 POSTSEASON: 2/0

SMITH AT A GLANCE:

- A fifth-vear defensive lineman who has appeared in at least 13 games during each of the last three years and played in 44 contests (2 starts) during his NFL career with Denver (2009) and New England (2006-08).
- . Made the first two starts of his career and saw time in 13 games with Denver in 2009, totaling 10 tackles (9 solo) and one sack, after the Broncos traded for him in training camp.
- Registered 25 tackles during his three-year career in New England (2006-08), including a personal-best 21 stops (10 solo) for the Patriots in 2008.
- Saw time in 13 games in 2007 on a New England team that posted the NFL's first-ever 16-0 regular-season record and advanced to Super Bowl XLII.
- Totaled at least 40 tackles in each of his four seasons at the University of Nebraska, where he started 35-of-49 career games played.
- Joined the Broncos on Aug. 17, 2009, when New England traded him as well as an undisclosed draft choice to Denver in exchange for an undisclosed draft pick.
- Selected by New England in the sixth round (206th overall) of the 2006 NFL Draft.

CAREER TRANSACTIONS: Signed by New England as a draft choice 7/21/06; Traded to Denver 8/17/09.



2009: Smith played 13 games (2 starts) for Denver, registering 10 tackles (9 solo), one sack (2 vds.) and one pass breakup... Recorded his first career sack (2 vds.) at Bal. (11/1)... Made the first starts of his NFL career in consecutive weeks vs. Pit. (11/9) and at Was. (11/15).

2008: Smith saw time in 15 games (0 starts) for the Patriots, posting a career-high 21 tackles (10 solo) and one fumble recovery... Saw time in the season's final 15 games after being inactive for the season opener vs. K.C. (9/7)... Credited with his first career fumble recovery while adding three tackles vs. Den. (10/20)... Had a career-high five tackles (3 solo) at Sea. (12/7).

2007: Smith registered a pair of solo tackles along with four special-teams stops in 13 games (0 starts) for a Patriots team that became the first in NFL history to post a 16-0 regular-season record... Appeared in two playoff games (0 starts), including Super Bowl XLII vs. NYG (2/3).

2006: Selected by New England in the sixth round (206th overall) of the 2006 NFL Draft. Smith played three games (0 starts) and recorded a pair of assisted tackles as a rookie... Inactive for all three playoff games... Had one tackle in his NFL debut vs. Hou. (12/17) after not playing in the season's first 13 games... Added one tackle at Ten. (12/31).

COLLEGE: Smith played 49 career games (35 starts) at the University of Nebraska, recording 9.5 sacks (55 yds.) and 36 tackles for a loss (112 yds.)... Also posted one interception (14 yds.), three pass breakups and one fumble recovery... Topped 40 tackles in each of his four seasons at Nebraska... Started all 12 games at defensive tackle as a senior, posting 43 tackles (23 solo) and a career-high six sacks (35 yds.).

PERSONAL: Smith attended Stratford Academy in Macon, Ga., where he was named the *USA Today* Georgia Player of the Year and was a SuperPrep and Rivals.com All-American... Helped Stratford win two Class 3A state titles... Was a four-year letterwinner in track, winning three state titles in the discus and two in the shot put... Named to the 2003 Big 12 Conference's Commissioner's Academic Honor Roll... Graduated from Nebraska with a bachelor's degree in construction management... Le Kevin Smith was born on July 21, 1982, in Macon, Ga.

			SN	1ITH	'S F	REGU	JLAR	SEAS	ON	RE	CO	RD			
Year	Club	G	S	UT	Α	TT	S-Yds.	I-Yds.	PBU	FF	FR	TD-Int.	TD-FR	S	Pts.
2006	New England	3	0	0	2	2	0-0	0-0	0	0	0	0	0	0	0
2007	New England 1:	3	0	2	0	2	0-0	0-0	0	0	0	0	0	0	0
2008	New England 1:	5	0	10	11	21	0-0	0-0	0	0	1	0	0	0	0
2009	Denver 1	3	2	9	1	10	1-2	0-0	1	0	0	0	0	0	0
CARE	ER TOTALS 4	4	2	21	14	35	1-2	0-0	1	0	- 1	0	0	0	0
BRON	COS TOTALS 1	3	2	9	1	10	1-2	0-0	1	Ó	0	Ó	Ó	Ó	Ō

174

ADDITIONAL STATISTICS: Special teams tackles — 2007 (4), TOTAL (4).



			9	БМІТ	TH'S	5 PC	STSE	ASOI	N RE	ECC	RD				
Year	Club	G	S	UT	Α	TT	S-Yds.	I-Yds.	PBU	FF	FR	TD-Int.	TD-FR	S	Pts.
2006	New England	0	0	0	0	0	0-0	0-0	0	0	0	0	0	0	0
2007	New England	2	0	0	0	0	0-0	0-0	0	0	0	0	0	0	0
CARE	ER TOTAĽS	2	0	0	0	0	0-0	0-0	0	0	0	0	0	0	0

SMITH'S SINGLE GAME HIGHS

(Postseason in parentheses)

Sacks — 1 at Baltimore, 11/1/09 (none), Sack vards — 2 at Baltimore, 11/1/09 (none), Interceptions — None (none), Interception return vards — None (none)

LE KEVIN SMITH'S CAREER GAME BY GAME

(Victories asterisked)

2006 ▶	NEW ENGLAN	D (12-4)	TA	CKLE	S						
Date	Opponent	P/S	UT	Α	TT	S-Yds.	I-Yds.	PBU	FF	FR	
Games 1	1-13			INA	CTIVE						
Dec 17	vs. Houston*	Р	0	1	1	0-0	0-0	0	0	0	
Dec 24	at Jacksonville*	Р	0	0	0	0-0	0-0	0	0	0	
Dec 31	at Tennessee*	Р	0	1	1	0-0	0-0	0	0	0	
Regular	Season Totals	3/0	0	2	2	0-0	0-0	0	0	0	
Jan 7	vs. N.Y. Jets*§			INA	CTIVE						
Jan 14	at San Diego*T,,			INA	CTIVE						
Jan 21	at Indianapolis#			INA	CTIVE						
Postsea	son Totals	0/0	0	0	0	0-0	0-0	0	0	0	

SAFC Wild Card Game: TAFC Divisional Playoff Game: #AFC Championship Game


2007 ▶	IEW ENGLAND	(16-0)	TA	CKLE	S						
Date	Opponent	P/S	UT	Α	TT	S-Yds.	I-Yds.	PBU	FF	FR	
Games 7	1-6	P	0	0	0	0-0	0-0	0	0	0	
Oct 21	at Miami*	Р	1	0	1	0-0	0-0	0	0	0	
Games 8	3-9	Р	0	0	0	0-0	0-0	0	0	0	
Games 1	10-11			INA	CTIVE						
Dec 3	at Baltimore*	Р	0	0	0	0-0	0-0	0	0	0	
Dec 9	vs. Pittsburgh*			INA	CTIVE						
Dec 16	vs. N.Y. Jets*	Р	0	0	0	0-0	0-0	0	0	0	
Dec 23	vs. Miami*	Р	1	0	1	0-0	0-0	0	0	0	
Dec 29	at N.Y. Giants*	Р	0	0	0	0-0	0-0	0	0	0	
Renular	Season Totals	13/0	2	n	2	0-0	0-0	0	0	0	
Jan 12	vs. Jacksonville*†	P	ō	Õ	ō	0-0	0-0	Õ	Õ	Õ	
Jan 20	vs. San Diego*#	•	•	INA	CTIVĚ	0 0	0 0	•	·	•	
Feb 3	vs. N.Y. Giants\$	Р	0	0	0	0-0	0-0	0	Ω	0	
	vo. 14.11. Glainto										

Postseason Totals AFC Divisional Playoff Game: #AFC Championship Game: \$Super Bowl XLII

				-р							
2008 N	IEW ENGLAND	(11-5)	T/	ACKLE	ES						
Date	Opponent	P/S	UT	Α	TT	S-Yds.	I-Yds.	PBU	FF	FR	
Sep 7	vs. Kansas City*			INA	CTIVE						
Sep 14	at N.Y. Jets*	Р	0	0	0	0-0	0-0	0	0	0	
Sep 21	vs. Miami	Р	1	0	1	0-0	0-0	0	0	0	
Oct 5	at San Francisco*	Р	0	0	0	0-0	0-0	0	0	0	
Oct 12	at San Diego	Р	0	1	1	0-0	0-0	0	0	0	
Oct 20	vs. Denver*	Р	1	2	3	0-0	0-0	0	0	1	
Oct 26	vs. St. Louis*	Р	1	1	2	0-0	0-0	0	0	0	
Games 8		Р	0	0	0	0-0	0-0	0	0	0	
Nov 13	vs. N.Y. Jets	Р	1	0	1	0-0	0-0	0	0	0	
Nov 23	at Miami*	Р	0	0	0	0-0	0-0	0	0	0	
Nov 30	vs. Pittsburgh	Р	1	1	2	0-0	0-0	0	0	0	
Dec 7	at Seattle*	Р	3	2	5	0-0	0-0	0	0	0	
Dec. 14	at Oakland*	Р	1	1	2	0-0	0-0	0	0	0	
Dec. 21	vs. Arizona*	Р	1	1	2	0-0	0-0	0	0	0	
Dec 28	at Buffalo*	Р	0	2	2	0-0	0-0	0	0	0	
Renular	Season Totals	15/0	10	11	21	0-0	0-0	0	0	1	

200	9 DENVER (8-8)		TΔ	CKLE	S						
Date		P/S	UT	Α	TT	S-Yds.	I-Yds.	PBU	FF	FR	
Gam	es 1-2			INA	CTIVE						
Sep 2	27 at Oakland*	P	0	0	0	0-0	0-0	0	0	0	
Oct 4	vs. Dallas*	P	1	1	2	0-0	0-0	0	0	0	
Gam	es 5-6	P	0	0	0	0-0	0-0	0	0	0	
Nov	1 at Baltimore	P	1	0	1	1-2	0-0	0	0	0	
Nov !	9 vs. Pittsburgh	S	0	0	0	0-0	0-0	0	0	0	
Nov	15 at Washington	S	3	0	3	0-0	0-0	0	0	0	
Nov :		P	1	0	1	0-0	0-0	0	0	0	
Gam	es 11-12	P	0	0	0	0-0	0-0	0	0	0	
Dec :				INA	CTIVE						
Dec 2	20 vs. Oakland	P	1	0	1	0-0	0-0	0	0	0	
Dec 2	27 at Philadelphia	P	0	0	0	0-0	0-0	1	0	0	
Jan 3	3 vs. Kansas City	Р	2	0	2	0-0	0-0	0	0	0	
Regu	ılar Season Totals	13/2	9	1	10	1-2	0-0	1	0	0	





STOKLEY AT A GLANCE:

- A 12th-year player who enters his fourth year with the Broncos in 2010 having established himself as one of the most effective slot wide receivers in the NFL.
- Owns eight 100-yard receiving games along with four 40-catch seasons and one 1,000-yard receiving campaign during his NFL career with Denver (2007-09), Indianapolis (2003-06) and Baltimore (1999-2002).
- Ranks fourth in the NFL in first down percentage on receptions (77.8 / 84-of-108) since joining the Broncos in 2007.
- Posted an 87-yard touchdown catch in Denver's season opener at Cincinnati (9/13/09) that marked the NFL's longest game-winning touchdown from scrimmage in the final minute of a game in league annals when he snagged a tipped pass and raced 62 yards to the end zone.
- Played 12 postseason games (1 start) for his career and has two Super Bowl rings as a member of the 2000 Ravens (XXXV) and the 2006 Colts (XLI).
- Helped Indianapolis win the AFC South title during each of his four seasons with the team from 2003-06 as a key part of an offense that led the NFL in passing (17,206 yds. / 268.8 ypg.) during that period.
- Recorded career highs in receptions (68), receiving yards (1,077) and receiving touchdowns (10) with the Colts in 2004 to earn third-team All-NFL honors from *USA Today*.
- Started for the Ravens in Super Bowl XXXV during the 2000 season and hauled in a 38-yard touchdown to score the first points of that game against the New York Giants.
- Finished his career at the University of Southwestern Louisiana (since renamed University of Louisiana at Lafayette) ranked ninth in NCAA history in career receiving yards (3,702) and 10th in career receptions (241).
- Joined the Broncos as a free agent on March 22, 2007.
- Selected by Baltimore in the fourth round (105th overall) of the 1999 NFL Draft.

CAREER TRANSACTIONS: Signed by Baltimore as a draft choice 7/29/99; Placed on injured reserve (shoulder) by Baltimore 10/25/99; Placed on injured reserve (foot) by Baltimore 11/26/02; Signed by Indianapolis as an unrestricted free agent 3/14/03; Placed on injured reserve (right Achilles tendon) by Indianapolis 12/14/06; Released by Indianapolis 3/1/07; Signed by Denver 3/22/07.



2009: Stokley played all 16 games (2 starts) for the Broncos, totaling 19 receptions for 327 yards (career-high 17.2 avg.) with four touchdowns... Had an 87-yard touchdown catch in Denver's season opener at Cin. (9/13) that marked the NFL's longest game-winning touchdown from scrimmage in the final minute of a game in league annals.

2008: Stokley caught 49 passes for 528 yards (10.8 avg.) with three touchdowns in 15 games (2 starts) for the Broncos... 49 receptions marked the second-best season total of his career (best in four years)... Led Denver with 21 first downs on third or fourth down.

2007: Stokley started a career-high nine games and saw time in 13 contests for the Broncos, leading the club with a 15.9-yard reception average while placing second on the team with 635 receiving yards and third with 40 receptions... Tied for second on Denver with five receiving touchdowns... Led the AFC and placed second in the NFL in first down percentage on receptions (85.0% / 34-of-40)... Inactive for the final three games of the year due to a knee injury

2006: Stokley played four games (1 start) for Super Bowl XLI-champion Indianapolis, recording eight catches for 85 yards with one touchdown... Inactive for nine games with ankle and knee injuries before being placed on injured reserve on Dec. 14 with a ruptured Achilles tendon in his right leg.

2005: Stokley played 15 games (4 starts) for Indianapolis, recording 41 catches for 543 yards (13.2 avg.) with one touchdown... Inactive (knee) for the regular-season finale vs. Ari. (1/1) but played in the postseason, totaling a 13-yard catch in an AFC Divisional Playoff Game vs. Pit. (1/15).



		St	OKLE	Y Mo	ves -	THE CHAINS			
	1ST DOWN P	CT., NFL,	2007-09)	1	1ST DOWN PCT. IN A SEA	SON, DENV	ER, SINC	E 1994
	Player	Rec.	1st	Pct.		Player	Rec.	1st	Pct.
1.	Vincent Jackson, S.D.	168	138	82.1	1.	Brandon Stokley, 2007	40	34	85.0
2.	Justin Gage, Ten.	117	95	81.2	2.	Rod Smith, 1997	70	54	77.1
3.	Santonio Holmes, Pit.	186	145	78.0	3.	Rod Smith, 2000	100	77	77.0
4.	Brandon Stokley, Den.	108	84	77.8	4.	Javon Walker, 2006	69	53	76.8
5.	Malcom Floyd, S.D.	79	61	77.2	5.	Anthony Miller, 1994	60	46	76.7

2004: Stokley played all 16 games (3 starts) for Indianapolis and posted career bests in receptions (68), receiving yards (1,077) and receiving touchdowns (10) to earn third-team All-NFL honors from *USA Today...* Joined teammates Marvin Harrison and Reggie Wayne as 1,000-yard receivers to make the Colts one of five teams in league history with three 1,000-yard receivers in the same season... Recorded five 100-yard receiving games and had at least one reception in all but one regular-season game... Totaled 10 receptions for 97 yards in two playoff games... Caught Peyton Manning's NFL-record 49th touchdown pass of the year vs. S.D. (12/26).

2003: Stokley played six games (3 starts) for Indianapolis and totaled 22 catches for 211 yards (9.6 avg.) with three touchdowns... Slowed early in the year due to offseason foot surgery and did not make his season debut until the seventh game... Missed another month of action with a concusion... Contributed 11 catches for 223 yards (20.3 avg.) with a team-high three touchdowns in three playoff games... Had four receptions for 144 yards (36.0 avg.) with two touchdowns, including an 87-yarder, in an AFC Wild Card Game vs. Den. (1/4).

2002: Stokley played eight games (5 starts) for Baltimore, posting 24 receptions for 357 yards (14.9 avg.) with two touchdowns... Rushed six times for 31 yards... Placed on injured reserve (foot) on Nov. 26.

2001: Stokley, for the first time in his career, played all 16 games (5 starts) and posted 24 catches for 344 yards (14.3 avg.) with two scores for Baltimore... Had at least one catch in 12 games, making multiple grabs in seven outings... Started the Ravens' first three games... Recorded two catches for 38 yards in two postseason games.

2000: Stokley made 11 catches for 184 yards (16.7 avg.) with two touchdowns in seven games (1 start) for Baltimore... Appeared in all four of the club's postseason contests, totaling seven catches for 91 yards (13.0 avg.) with a score... Hauled in a 38-vard touchdown while starting for Baltimore in its Super Bowl XXXV victory vs. NYG (1/28).

1999: Selected by Baltimore in the fourth round (105th overall) of the 1999 NFL Draft, Stokley had a 28-yard touchdown catch in two games (0 starts) before dislocating his shoulder... Placed on injured reserve on Oct. 25.

COLLEGE: Stokley played 37 career games (26 starts) at the University of Southwestern Louisiana (since renamed the University of Louisiana at Lafayette)... Averaged 100.1 receiving yards per game, posting 241 career receptions for 3,702 yards (15.4 avg.) with 25 touchdowns... Set all of the school's career receiving records and finished ranked ninth in NCAA history in career receiving yards and 10th in career receptions... Became the first player in school history to eclipse the 1,000-yard receiving plateau in a season as he surpassed that benchmark three times during his collegiate career... Limited to four games during his junior campaign due to a knee injury... Set the school's single-season reception record with 81 catches for 1,160 yards with seven scores as a sophomore to earn All-Independent and All-Louisiana first-team recognition... Had 1,121 yards and nine touchdowns on 75 catches to set the NCAA Division I-A freshman record during his redshirt freshman season.

PERSONAL: Stokley played two years (freshman and senior years) of football at Comeaux High School in Lafayette, La.... Made 80 catches for 946 yards (11.8 avg.) to earn all-state honors as a senior... Named all-district G in basketball and baseball... Involved with the Colorado Chapter of the Alzheimer's Association to raise awareness of the disease... Served as the spokesman for the Meningitis Foundation of America (MFA) in 2004 and has appeared on "celebrity week" on "Wheel of Fortune," earning more than \$40,000 for MFA... A Louisiana native, Stokley assisted the victims of Hurricanes Katrina and Rita by donating clothing, food and supplies to people in the Gulf Region... His father, Nelson, was the football coach at Southwestern Louisiana (currently Louisiana-Lafayette) from 1986-98 after coaching stints at Louisiana State (1968-73), Virginia Tech (1974-77) and Clemson (1980-85)... Married to Lana, and the couple has two sons—Cameron and Carson... Resides in Lafayette, La.... Brandon Stokley was born on June 23, 1976, in Blacksburg, Va.

			ST	οĸ	LEY	S R	EC	iUl	_AR	SE	ASC) N	RE	CO	RD				
					RECE	EIVING					RUSHI	NG				SCO	ORING		
Year	Club	G	S	No.	Yds.	Avg.	LG	TD	No.	Yds.	Avg.	LG	TD	TD	TDr	TDp	TDrt	2pt	Pts.
1999	Baltimore	2	0	1	28	28.0	28t	1	0	0	0.0	_	0	1	0	i	0	.0	6
2000	Baltimore	7	1	11	184	16.7	32	2	1	6	6.0	6	0	2	0	2	0	0	12
2001	Baltimore	16	5	24	344	14.3	46	2	1	1	1.0	1	0	2	0	2	0	0	12
2002	Baltimore	8	5	24	357	14.9	35t	2	6	31	5.2	14	0	2	0	2	0	0	12
2003	Indianapolis	6	3	22	211	9.6	37t	3	0	0	0.0	_	0	3	0	3	0	0	18
2004	Indianapolis	16	3	68	1,077	15.8	69t	10	0	0	0.0	_	0	10	0	10	0	0	60
2005	Indianapolis	15	4	41	543	13.2	45	1	0	0	0.0	_	0	1	0	1	0	0	6
2006	Indianapolis	4	1	8	85	10.6	23	1	0	0	0.0	_	0	1	0	1	0	0	6
2007	Denver .	13	9	40	635	15.9	58	5	1	-6	-6.0	-6	0	5	0	5	0	0	30
2008	Denver	15	2	49	528	10.8	36t	3	0	0	0.0	_	0	3	0	3	0	0	18
2009	Denver	16	2	19	327	17.2	87t	4	0	0	0.0	_	0	4	0	4	0	0	24
CAREL	ER TOTALS 1	118	35	307	4,319	14.1	87t	34	9	32	3.6	14	0	34	0	34	0	0	204
BRON	COS TOTALS	44	13	108	1,490	13.8	87t	12	1	-6	-6.0	-6	0	12	0	12	0	0	72

ADDITIONAL STATISTICS: Miscellaneous tackles — 2001 (4), 2002 (1), 2004 (2), 2005 (2), 2007 (2), 2008 (3), 2009 (1), TOTAL (15). Fumbles — 2001 (1 FR), 2004 (2 FR), 2008 (1 FF), TOTAL (3 FR, 1 FF).



STOKLEY'S POSTSEASON RECORD SCORING RECEIVING RUSHING **Avg.**0 0.0 **Yds. Avg. LG TD** 91 13.0 38t 1 38 19.0 27 0 Year Club No. No. Yds. Avg. LG TD TD TDr TDp TDrt 2pt Pts. 2000 Baltimore 0 0 0 0 0 2001 Baltimore 2 0 2 2003 Indianapolis 3 0 11 2004 Indianapolis 2 0 10 Ö 0 0 0 0 0 223 20.3 87t 0 0.0 0 18 97 13 9.7 21 13.0 13 Ö Ö 0 0.0 0 0 0 0 0 2005 Indianapolis 1 0 CAREER TOTALS 12 1 0 0 0.0 0 0 462 14.9 87t STOKLEY'S SINGLE-GAME HIGHS

(Postseason in parentheses)

Receptions — 9 at Houston, 12/28/03 (8 at New England, 1/16/05). Receiving yards — 153 vs. Tennessee, 12/5/04 (144 vs. Denver, 1/4/04). Longest reception — 87t at Cincinnati, 9/13/09 (87t vs. Denver, 1/4/04). Receiving touchdowns — 3 at Detroit, 11/25/04 (2 vs. Denver, 1/4/04). Rushes — 2 at Atlanta, 11/3/02 (none). Rushing yards — 14 at Carolina, 9/8/02 (none). Longest rush — 14 at Carolina, 9/8/02 (none). Rushing touchdowns — None (none).

STOKLEY'S 100-YARD RECEIVING GAMES (8; INCLUDES 1 POSTSEASON)

*denotes win (Stokley's teams are 5-3, including postseason, when he records 100 or more yards receiving in a game.)

Date	Opponent	No.	Yds.	Avg.	LG	TD	
1/4/04	vs. Denver*	4	144	36.0	87t	2	AFC Wild Card Game
9/26/04	vs. Green Bay*	8	110	13.8	34t	2	
10/24/04	vs. Jacksonville	7	112	16.0	38	0	
11/14/04	vs. Houston*	5	132	26.4	69t	2	
12/26/04	vs. San Diego*	7	123	17.6	30	1	
12/5/04	vs. Tennessee*	8	153	19.1	37	1	
12/24/05	at Seattle	5	122	24.4	45	0	
12/2/07	at Oakland	3	102	34.0	58	0	

BRANDON STOKLEY'S CAREER GAME-BY-GAME

(Victories asterisked)

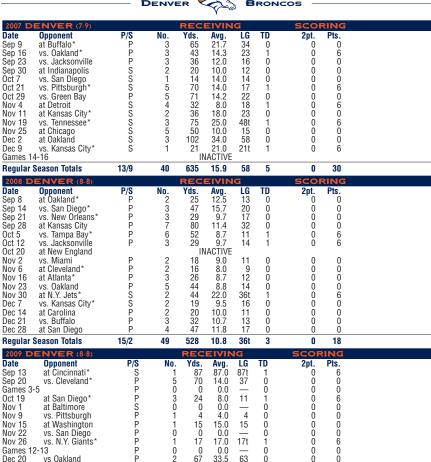
1999	ALTIMORE (8-8			REC	EIVIN	G		SCOR	IING		
Date Sep 12	Opponent at St. Louis	P/S P	No.	Yds. 28	Avg. 28.0	LG 28t	TD 1	2pt. 0	Pts.		
Sep 19	vs. Pittsburgh				IACTIVE						
Sep 26 Games 4	vs. Cleveland*				ID NOT I JACTIVE						
Oct 21	vs. Kansas City	Р	0	0	0.0	_	0	0	0		
Oct 31	vs. Buffalo	PLA(CED ON	INJURE	D RESER	RVE (SI	HOULD	ER) 10/25/99)		
Regular	Season Totals	2/0	1	28	28.0	28t	1	0	6		
	ALTIMORE (12				EIVIN			SCOR			
Date Games 1	Opponent	P/S	No.	Yds.	Avg. Iactive	LG	TD	2pt.	Pts.		
Sep 17	at Miami				ID NOT I	PI AY					
Games 4	-9			II.	IACTÍVE						
Nov 5	at Cincinnati*	P	1	14	14.0	14t	1	0	6		
Nov 12 Nov 19	at Tennessee* vs. Dallas*	P P	1	15 32	15.0 32.0	15 32	0	0	0		
Nov 26	vs. Cleveland*	þ	4	68	17.0	29	0	ő	ŏ		
Dec 10	vs. San Diego*	Р	4	55	13.8	22t	1	0	6		
Dec 17 Dec 24	at Arizona* vs. N.Y. Jets*	P S	0	0	0.0 0.0	_	0	0	0		
	Season Totals	7/1	11	184	16.7	32	2	0	12		
Dec 31	vs. Denver*8 .	"'P	0	0	0.0	_	Ō	Ö	0		
Jan 7	at Tennessee*† at Oakland*#	P	1	_8	8.0	. 8	0	Ō	Ō		
Jan 14 Jan 28	at Oakland*** at N.Y. Giants*\$	P S	3	31 52	10.3 17.3	14 38t	0	0	0 6		
	son Totals	<u>4/1</u>	<u></u>	91	13.0	38t	1		6		
	ld Card Playoff Game;	-†ΔFC Divisio								XXXV	
	ALTIMORE (10-		Jiiui I lay		EIVIN		pioilali	SCOR		////\V	
2001	~	0,				_					

 SAFC Wild Card Playoff Game:	TAFC Divisional Playoff Game: 1	FΔFC Championship Game:	ΦSuner Rowl XXX\

ALC MIII	iu daru i layon dame,	· AI O DIVIS	ionai i iaj	on dan	ic, Ai 0	Ullalli	pionan	ip daille, Fouper bowl AAAV	
2001 B	ALTIMORE (10-			REC	EIVIN	G		SCORING	
Date	Opponent	P/S	No.	Yds.	Avg.	LG	TD	2pt. Pts.	
Sep 9	vs. Chicago*	S	2	22	11.0	12	0	0 0	
Sep 23	at Cincinnati	S	2	19	9.5	11	0	0 0	
Sep 30	at Denver*	Š	1	3	3.0	3	Ó	0 0	
Oct 7	vs. Tennessee*	P	0	Ō	0.0	_	0	0 0	
Oct 14	at Green Bay	P	3	38	12.7	20	Õ	Õ Õ	
Oct 21	at Cleveland	Ś	5	68	13.6	20	Õ	Õ Õ	
Games 7		Ď	ň	Õ	0.0	_	ŏ	Ď Ď	
Nov 12	at Tennessee*	Ś	ĭ	18	18.0	18	ŏ	ŏ ŏ	
Nov 18	vs. Cleveland	Ď	i	21	21.0	21t	ĭ	Ď Ğ	
Nov 25	at Jacksonville*	P	1	17	17.0	17	Ò	Õ Õ	
Dec 2	vs. Indianapolis*	P	ż	42	21.0	31	ň	ňň	
Dec 16	vs. Pittsburgh	P	3	23	7.7	11	ĭ	ň ě	
Dec 23	vs. Cincinnati*	P	ĭ	23	23.0	23	'n	n n	
Dec 29	at Tampa Bay	þ	'n	0	0.0	_	ŏ	ňň	
Jan 7	vs. Minnesota*	Þ	ž	50	25.0	46	ŏ	ŏŏŏ	
	Season Totals	16/5	24	344	14.3	46	2	0 12	
Jan 13	at Miami*§	10/3 D		11	11.0	11	Ō	0 0	
Jan 20	at Pittsburgh†	þ	i	27	27.0	27	Ö	ŏŏŏ	
Postseas	on Totals	2/0	2	38	19.0	27	0	0 0	
SAFC WII	ld Card Playoff Game;	TAFC Divis	ional Play	off Gam	ie.				
-, 5 1111	a cara rayon damo,	C DIVIO	1 10	o dun	ĭ178				



2002 B . Date										
	ALTIMORE (7: Opponent		No.	Yds.	EIVIN Avg.	LG	TD	SCOF 2pt.	Pts.	
Sep 8	at Carolina	P/S S P S S	NU.	83	13.8	22	0	. 0	0	
Sep 15	vs. <u>T</u> ampa Bay	P	4	57	14.3	22 25	0	0	0	
Sep 30	vs. Denver*	S	2	35	17.5	32	0	0	.0	
Oct 6 Oct 13	at Cleveland*	8	4	78	19.5	35t	2	0	12	
Oct 20	at Indianapolis vs. Jacksonville*	Р	1	10	ACTIVE 10.0	10	0	0	0	
Oct 27	vs. Pittsburgh	Þ	4	50	12.5	17	ŏ	ŏ	ŏ	
Vov 3	at Atlanta	P S S	ż	11	5.5	7	Ŏ	Ŏ	Ŏ	
Vov 10	vs. Cincinnati*	Š	1	33	33.0	33	0	0	0	
Games 1		DI.	OED ON	IN.	ACTIVE		OT 4	1 (00 (00		
Jec. 1	at Cincinnati*		ACED ON					1/26/02		
	Season Totals	8/5	24	357	14.9	35t	2	0	12	
2003 IF Date	Opponent	5 (12-4) P/S	No.	Yds.	EIVIN Avg.	LG	TD	SCOF 2pt.	Pts.	
Games 1	-4	1/0	NO.	IN.	ACTIVE		10	Zpt.	1 13.	
Games 5	-6	_			D NOT F	PLAY	_	_		
Oct 26	vs. Houston*	P	0	.0	0.0		0	0	0	
Nov 2	at Miami*	Р	3	34	11.3	20	0	0	0	
Games 9 Dec 7	at Tennessee*	D	2	10	ACTIVE 5.0	5	0	0	0	
Dec 14	vs. Atlanta*	Ś	2 7	95	13.6	37t	2	ő	12	
Dec 21	vs. Denver	P S S	i	5	5.0	5	ō	Ŏ	0	
Dec 28	at Houston*	Š	ġ	67	7.4	11	Ĭ	Ŏ	Ğ.	
Regular :	Season Totals vs. Denver*§	6/3	22	211	9.6	37t	3	0	18	
	vs. Denver*9+	Р	4	144	36.0	87t	2	0	12	
lan 11	at Kansas City* I,,	P	4	57	14.3	29t	1	0	6	
lan 18	at New England#	P 200	3	22	7.3	12	0	0	0	
	on Totals	3/0	11	223	20.3	87t	3	0	18	
	d Card Playoff Game		ional Pla	off Gam		_	oionsh			
	IDIANAPOLIS Oppopunt	5 (12-4) D/G	No	RECE Vda		G	TD		RING	
Date Sep 9	Opponent at New England	P/S P	No. 4	Yds. 77	Avg. 19.3	LG 45	TD 1	2pt. 0	Pts .	
Sep 19	at Tennessee*	S	2	27	13.5	14	Ó	ő	ő	
Sep 26	vs. Green Bay*	Р	8	110	13.8	34t	ž	ŏ	1Ž	
oct 3	at Jacksonville*	Р	8	97	12.1	17	Ō	Ō	0	
ct 10	vs. Oakland*	P	8 3 7	41	13.7	25	0	Ō	0	
oct 24	vs. Jacksonville	P	7	112	16.0	38	0	0	0	
Oct 31	at Kansas City	P	2	35	17.5	21	0	0	0	
lov 8	vs. Minnesota*	P P	5	34 132	17.0	20	0	0	0 12	
lov 14 lov 21	vs. Houston* at Chicago*	P	1	7	26.4 7.0	69t 7	2	0	0	
lov 25	at Detroit*	P	5	57	11.4	25t	3	ő	18	
Dec 5	vs. Tennessee*	P S S P	8	153	19.1	37	ĭ	ő	6	
Dec 12	at Houston*	Š	8 3 7	54	18.0	34	0	0	0	
Dec 19	vs. Baltimore*	P	3	18	6.0	7	0	0	0	
Dec 26	vs. San Diego*	P		123	17.6	30	1	0	6	
lan 2	at Denver	P	0	0	0.0	-	0_	0	0_	
Regular :	Season Totals	16/3	68	1,077	15.8	69t	10	0	60	
an 9	vs. Denver^8 ,	P P	2 8	33	16.5 8.0	21 13	0	0	0	
lan 16 Poetenae	at New England [†] on Totals	2/0	8 10	64 97	9.7	21	0 	<u>U</u>	0 	
	d Card Playoff Game					41	U	U	U	
	U Galu Playon Gaille	(14-2)	iiviial Fla	RECE	EIVIN	G		SCO	RING	
Date	Opponent	P/S	No.	Yds.	Avg.	LG	TD		41144	
Sep 11		- / -						2nt.	Pts.	
	at Baltimore*	Р	7	83	11.9	28	0	2pt. 0	Pts .	
Sep 18	vs. Jacksonville*	P S	7 2	83 24	11.9 12.0	28 20	0	0	0	
Sep 18 Sep 25	vs. Jacksonville* vs. Cleveland*	P S P	7 2 1	83 24 9	11.9 12.0 9.0	28	0 0 0	0	0 0 0	
Sep 18 Sep 25 Oct 2	vs. Jacksonville* vs. Cleveland* at Tennessee*	Р	7 2 1 0	83 24 9 0	11.9 12.0 9.0 0.0	28 20 9	0 0 0	0 0 0 0	0 0 0 0	
Sep 18 Sep 25 Oct 2 Oct 9	vs. Jacksonville* vs. Cleveland* at Tennessee* at San Francisco*	Р	7 2 1 0 6	83 24 9 0 59	11.9 12.0 9.0 0.0 9.8	28 20 9 — 18	0 0 0 0	0 0 0 0	0 0 0 0	
Sep 18 Sep 25 Oct 2 Oct 9 Oct 17	vs. Jacksonville* vs. Cleveland* at Tennessee* at San Francisco* vs. St. Louis*	Р	7 2 1 0 6 4	83 24 9 0 59 38	11.9 12.0 9.0 0.0 9.8 9.5	28 20 9 — 18 16	0 0 0 0	0 0 0 0 0	0 0 0 0	
Sep 18 Sep 25 Oct 2 Oct 9 Oct 17 Oct 23	vs. Jacksonville* vs. Cleveland* at Tennessee* at San Francisco* vs. St. Louis* at Houston*	Р	7 2 1 0 6 4 1	83 24 9 0 59 38 24	11.9 12.0 9.0 0.0 9.8 9.5 24.0	28 20 9 — 18 16 24	0 0 0 0 0 0	0 0 0 0 0	0 0 0 0 0	
Sep 18 Sep 25 Oct 2 Oct 9 Oct 17 Oct 23 Iov 7	vs. Jacksonville* vs. Cleveland* at Tennessee* at San Francisco* vs. St. Louis* at Houston* at New England*	Р	7 2 1 0 6 4 1 4 6	83 24 9 0 59 38	11.9 12.0 9.0 0.0 9.8 9.5 24.0 8.5	28 20 9 — 18 16 24 13	0 0 0 0	0 0 0 0 0	0 0 0 0	
Sep 18 Sep 25 Oct 2 Oct 9 Oct 17 Oct 23 Iov 7 Iov 13 Iov 20	vs. Jacksonville* vs. Cleveland* at Tennessee* at San Francisco* vs. St. Louis* at Houston* at New England* vs. Houston* at Cincinnati*	Р	7 2 1 0 6 4 1 4 6 2	83 24 9 0 59 38 24 34 73 40	11.9 12.0 9.0 0.0 9.8 9.5 24.0 8.5 12.2 20.0	28 20 9 18 16 24 13 23 24	0 0 0 0 0 0 0	0 0 0 0 0 0 0 0 0 0 0 0 0 0 0 0 0 0 0 0	00000000060	
Sep 18 Sep 25 Oct 2 Oct 9 Oct 17 Oct 23 Iov 7 Iov 13 Iov 20 Iov 28	vs. Jacksonville* vs. Cleveland* at Tennessee* at San Francisco* vs. St. Louis* at Houston* at New England* vs. Houston* at Cincinnati* vs. Pittsburgh*	Р	7 2 1 0 6 4 1 4 6 2 1	83 24 9 0 59 38 24 34 73 40 8	11.9 12.0 9.0 0.0 9.8 9.5 24.0 8.5 12.2 20.0 8.0	28 20 9 18 16 24 13 23	0 0 0 0 0 0 0 0	000000000000000000000000000000000000000	00000000600	
Sep 18 Sep 25 Oct 2 Oct 17 Oct 23 Nov 7 Nov 13 Nov 20 Nov 28 Sames 11	vs. Jacksonville* vs. Cleveland* at Tennessee* at San Francisco* vs. St. Louis* at Houston* at New England* vs. Houston* at Cincinnati* vs. Pittsburgh* 2-13	P P S S P S P P P	7 2 1 0 6 4 1 4 6 2 1 0	83 24 9 0 59 38 24 34 73 40 8	11.9 12.0 9.0 0.0 9.8 9.5 24.0 8.5 12.2 20.0 8.0	28 20 9 18 16 24 13 23 24 8	0 0 0 0 0 0 0 0	000000000000000000000000000000000000000	000000006000	
Sep 18 Sep 25 Oct 2 Oct 17 Oct 23 Jov 7 Jov 13 Jov 20 Jov 28 Sames 11	vs. Jacksonville* vs. Cleveland* at Tennessee* at San Francisco* vs. St. Louis* at Houston* at New England* vs. Houston* at Cincinnati* vs. Pittsburgh* 2-13 vs. San Diego	PP88P8PPPP	7 2 1 0 6 4 1 4 6 2 1 0 2	83 24 9 0 59 38 24 34 73 40 8 0 29	11.9 12.0 9.0 9.8 9.5 24.0 8.5 12.2 20.0 8.0 0.0	28 20 9 	0 0 0 0 0 0 0 0 0 0 0	000000000000000000000000000000000000000	0 0 0 0 0 0 0 0 0 0	
Sep 18 Sep 25 Oct 2 Oct 9 Oct 17 Oct 23 Nov 7 Nov 13 Nov 20 Nov 28 Sames 11	vs. Jacksonville* vs. Cleveland* at Tennessee* at San Francisco* vs. St. Louis* at Houston* at New England* vs. Houston at Cincinnati* vs. Houston at Cincinnati* vs. San Diego vs. San Diego vs. San Diego vs. San Diego	P P S S P S P P P	7 2 1 0 6 4 1 4 6 2 1 0	83 24 9 0 59 38 24 34 73 40 8 0 29 122	11.9 12.0 9.0 9.8 9.5 24.0 8.5 12.2 20.0 8.0 0.0 14.5 24.4	28 20 9 18 16 24 13 23 24 8	0 0 0 0 0 0 0 0	000000000000000000000000000000000000000	000000006000	
Sep 18 Sep 25 Oct 2 Oct 9 Oct 17 Oct 23 Nov 7 Nov 13 Nov 20 Nov 28 Sames 1: Dec 18 Dec 24 Ian 1	vs. Jacksonville* vs. Cleveland* at Tennessee* at San Francisco* vs. St. Louis* at Houston* at New England* vs. Houston at Cincinnati* vs. Pittsburgh* 2-13 vs. San Diego at Seattle vs. Arizona*	PPSSPSPPPPP	72106414621025	83 24 9 0 59 38 24 73 40 8 0 29 122 IN	11.9 9.0 9.0 9.8 9.5 24.0 8.5 12.2 20.0 8.0 0.0 14.5 24.4 ACTIVE	28 20 9 18 16 24 13 23 24 8 24 45	0 0 0 0 0 0 0 0 0 0	000000000000000000000000000000000000000	0 0 0 0 0 0 0 0 0 0 0 0	
Sep 18 Sep 25 Joet 2 Joet 17 Joet 23 Jov 7 Jov 13 Jov 20 J	vs. Jacksonviller vs. Cleveland* at Tennessee* at San Francisco* vs. St. Louis* at Houston* at New England* vs. Houston* at Cincinnati* vs. Pittsburgh* 2-13 vs. San Diego at Seattle vs. Arizona* Season Totals	P P S S P P P P P P P P P P P P P P P P	7 2 1 0 6 4 1 4 6 2 1 0 2 5 4	83 24 9 0 59 38 24 73 40 8 0 29 122 IN	11.9 12.0 9.0 9.8 9.5 24.0 8.5 12.2 20.0 8.0 0.0 14.5 24.4 ACTIVE	28 20 9 18 16 24 13 23 24 8 24 45	0 0 0 0 0 0 0 0 0 0 0 0	000000000000000000000000000000000000000	0 0 0 0 0 0 0 0 0 0 0 0 0 0	
Sep 18 Sep 25 Oct 2 Oct 9 Oct 17 Oct 23 Ocy 23 Ocy 13 Ocy 20 Ocy 28 Sames 1: Occ 18 Occ 24 Oct 17 Oct 23 Ocy 26 Ocy 27 Oct 23 Ocy 28 Ocy 28 Ocy 28 Ocy 20 Oc	vs. Jacksonville* vs. Cleveland* at Tennessee* at San Francisco* vs. St. Louis* at New England* vs. Houston* at Cincinnati* vs. Pittsburgh* 2-13 vs. San Diego at Seattle vs. Arizona* vs. Pittsburgh vs. Pittsburgh vs. Pittsburgh vs. Pittsburgh	P P P P P P P P P P P P P P P P P P P	7 2 1 0 6 4 4 1 4 6 2 1 0 2 5 5 4 1 1 1 1 1 1 1 1 1 1 1 1 1 1 1 1 1	83 24 9 0 59 38 24 34 73 40 29 122 IN 543	11.9 12.0 9.0 9.8 9.5 24.0 8.5 12.2 20.0 8.0 0.0 14.5 24.4 ACTIVE 13.2	28 20 9 18 16 24 13 23 24 8 24 45	0 0 0 0 0 0 0 0 0 0 0 0 0	000000000000000000000000000000000000000	0 0 0 0 0 0 0 0 0 0 0 0 0 0 0 0	
Sep 18 Sep 25 Oct 2 Oct 9 Oct 17 Oct 23 Oct 23 Ocy 13 Ocy 20 Ocy 28 Sames 11 Occ 18 Occ 24 Oct 17 Oct 23 Oct 23 Oct 25 Oct 25 Oct 26 Oct 24 Oct 26 Oct 24 Oct 26 Oc	vs. Jacksonville* vs. Cleveland* at Tennessee* at San Francisco* vs. St. Louis* at New England* vs. Houston* at Rew England* vs. Houston at Cincinnati* vs. Pittsburgh* 2-13 vs. San Diego at Seattle vs. Arizona* Season Totals vs. Pittsburgh† on Totals	P P P S S P P P P P P P P 1/0	7 2 1 0 6 4 1 4 6 2 1 0 2 5 4	83 24 9 0 59 38 24 73 40 8 0 29 122 IN	11.9 12.0 9.0 9.8 9.5 24.0 8.5 12.2 20.0 8.0 0.0 14.5 24.4 ACTIVE	28 20 9 18 16 24 13 23 24 8 24 45	0 0 0 0 0 0 0 0 0 0 0 0	000000000000000000000000000000000000000	0 0 0 0 0 0 0 0 0 0 0 0 0 0	
Sep 18 Sep 25 Oct 29 Oct 9 Oct 17 Oct 17 Oct 13 Nov 13 Nov 20 Nov 20 Sep 24 Jan 15 Postseas AFC Div	vs. Jacksonviller vs. Cleveland* at Tennessee* at San Francisco* vs. St. Louis* at Houston* at New England* vs. Houston* at Cincinnati* vs. Pittsburgh* 2-13 vs. San Diego at Seattle vs. Arizona* Season Totals vs. Pittsburgh† on Totals isional Playoff Game	P	7 2 1 0 6 4 4 1 4 6 2 1 0 2 5 5 4 1 1 1 1 1 1 1 1 1 1 1 1 1 1 1 1 1	83 24 9 0 59 38 24 34 73 40 8 0 29 122 N 543 13	11.9 12.0 9.0 9.8 9.5 24.0 8.5 12.2 20.0 14.5 24.4 ACTIVE 13.0	28 20 9 18 16 24 13 23 24 45 45 45 13	0 0 0 0 0 0 0 0 0 0 0 0 0	000000000000000000000000000000000000000	0 0 0 0 0 0 0 0 0 0 0 0 0 0 0 0 0 0 0	
Sep 18 Sep 25 Oct 2 Oct 9 Oct 9 Oct 17 Oct 23 Nov 13 Nov 20 Nov 20 Sep 24 Jan 15 Postseas AFC Div	vs. Jacksonviller vs. Cleveland* at Tennessee* at San Francisco* vs. St. Louis* at New England* vs. Houston* at Cincinnati* vs. Pittsburgh* 2-13 vs. San Diego at Seattle vs. Arizona* Season Totals vs. Pittsburgh 1 on Totals isional Playoff Game	P P S S P S P P P P P P P P P P P P P P	7 2 1 0 6 4 1 1 4 6 2 1 0 2 2 5 4 1 1 1 1	83 24 9 0 59 38 24 34 73 40 8 0 29 122 IN 543 13	11.9 12.0 9.0 0.0 9.5 24.0 8.5 22.0 8.0 0.0 14.5 24.4 ACTIVE 13.0 13.0	28 20 9 	0 0 0 0 0 0 0 0 0 0 0 0 0 0 0 0	000000000000000000000000000000000000000	0 0 0 0 0 0 0 0 0 0 0 0 0 0 0 0 0 0 0	
Sep 18 Sep 25 Oct 29 Oct 9 Oct 17 Oct 27 Nov 13 Nov 20 Nov 28 Games 1: Sec 18 Dec 24 Ian 1 Regular : AFC Div	vs. Jacksonville* vs. Cleveland* at Tennessee* at San Francisco* vs. St. Louis* at New England* vs. Houston* at Cincinnati* vs. Pittsburgh* 2-13 vs. San Diego at Seattle vs. Arizona* Season Totals vs. Pittsburgh† on Totals Opponent	P	7 2 1 0 6 4 4 1 4 6 2 1 0 2 5 5 4 1 1 1 1 1 1 1 1 1 1 1 1 1 1 1 1 1	83 24 9 0 59 38 24 34 73 40 8 0 29 122 IN 543 13	11.9 12.0 9.0 0.0 9.8 9.5 24.0 8.5 12.2 20.0 8.0 0.0 14.5 24.4 ACTIVE 13.0 13.0	28 20 9 18 16 24 13 23 24 45 45 45 13	0 0 0 0 0 0 0 0 0 0 0 0 0	000000000000000000000000000000000000000	0 0 0 0 0 0 0 0 0 0 0 0 0 0 0 0 0 0 0	
Sep 18 Sep 25 Oct 25 Oct 9 Oct 19 Oct 123 Nov 7 Nov 13 Nov 28 Sames 1: Dec 18 Dec 24 Jan 1 Regular : Jan 15 Postseas AFC Div	vs. Jacksonville* vs. Cleveland* at Tennessee* at San Francisco* vs. St. Louis* at New England* vs. Houston* at Office State State vs. Pittsburgh* 2-13 vs. San Diego at Seattle vs. Arizona* Season Totals vs. Pittsburgh Ton Totals isona Playoff Game United State Opponent at N.Y. Giants* vs. Houston*	P P S S P S P P P P P P P P P P P P P P	72 100644 14466 22100 255 4111 1	83 24 9 0 59 38 24 73 40 8 0 29 122 IN 543 13	11.9 12.0 9.0 9.5 24.0 8.5 24.0 12.2 20.0 8.0 0.0 14.5 24.4 ACTIVE	28 20 9 	0 0 0 0 0 0 0 0 0 0 0 0 0 0 0 0 0 0 0	000000000000000000000000000000000000000	0 0 0 0 0 0 0 0 0 0 0 0 0 0 0 0 0 0 0	
Sep 18 Sep 25 Oct 2 Oct 9 Oct 17 Oct 23 Nov 7 Nov 23 Nov 20 Nov 28 Sames 1: Dec 24 Ian 1 Regular 1 Regular 5 Postseas FAFC Div Control 10 Contr	vs. Jacksonviller vs. Cleveland* at Tennessee* at San Francisco* vs. St. Louis* at Houston* at New England* vs. Houston* at Cincinnati* vs. Pittsburgh* 2-13 vs. San Diego at Seattle vs. Arizona* Season Totals vs. Pittsburgh† on Totals isional Playoff Game TOPponent at N.Y. Giants* vs. Houston* 44	15/4 P 1/0 P/S	72 106644 14662 100255 411 1	83 24 9 0 59 38 24 34 73 40 0 29 122 IN 13 10 IN	11.9 12.0 9.0 9.8 9.5 24.0 8.5 12.2 20.0 14.5 24.4 ACTIVE 13.0 13.0 AVG. ACTIVE	28 20 9 18 16 24 13 23 24 45 45 13 13	0 0 0 0 0 0 0 0 0 0 0 0 0 0 0 0 0 0 0	0 0 0 0 0 0 0 0 0 0 0 0 0 0 0 0 0 0 0	0 0 0 0 0 0 0 0 0 0 0 0 0 0 0 0 0 0 0	
Sep 18 Sep 18 Sep 25 Oct 9 Oct 9 Oct 17 Oct 23 Nov 71 Nov 20 Nov 28 Sames 1: Oec 18 Oec 24 In 15 Postseas AFC Div Zoos IP Oet 17 Sep 10 Sep 17 Sep 18	vs. Jacksonviller vs. Cleveland* at Tennessee* at San Francisco* vs. St. Louis* at New England* vs. Houston* at Gincinnati* vs. Pittsburgh* 2-13 vs. San Diego at Seattle vs. Arizona* Season Totals vs. Pittsburgh I on Totals isional Playoff Game Topponent at N.Y. Giants* vs. Houston* vs. Houston*	P P P S S P P P P P P P P P 1/0 P/S	72 100644 14466 22100 255 4111 1	83 24 9 0 59 38 24 34 73 40 29 122 IN 543 13 13 13 13 13 10 IN 57	11.9 12.0 9.0 0.0 9.8 9.5 24.0 8.0 0.0 14.5 24.4 ACTIVE 13.0 13.0 13.0 ACTIVE 10.0 ACTIVE	28 20 9 18 16 24 13 23 24 45 45 13 13	0 0 0 0 0 0 0 0 0 0 0 0 0 0 0 0 0 0 0	0 0 0 0 0 0 0 0 0 0 0 0 0 0 0 0 0 0 0	0 0 0 0 0 0 0 0 0 0 0 0 0 0 0 0 0 0 0	
Sep 18 Sep 25 Set 25 Oct 9 Oct 17 Oct 23 Oov 7 Oot 23 Oov 20 Oov 20 Sames 15 Occ 18 Sec 18 Sec 24 San 15 Costseas AFC Div Sep 10 Sep 10 Sep 10 Sep 10 Sep 10 Sep 10 Sep 18	vs. Jacksonviller vs. Cleveland* at Tennessee* at San Francisco* vs. St. Louis* at New England* vs. Houston* at Cincinnati* vs. Pittsburgh* 2-13 vs. San Diego at Seattle vs. Arizona* season Totals vs. Pittsburgh† on Totals isional Playoff Game United Season Totals vs. Houston* 4 vs. Tennessee* 11	15/4 P 1/0 P/S P	72 11 06 44 14 66 22 10 22 5 41 1 1	83 24 9 0 59 38 24 73 40 8 0 29 122 N 543 13 13 13 13 18 10 IN 57 IN	11.9 12.0 9.0 9.8 9.5 24.0 8.5 12.2 20.0 8.0 0.0 14.5 24.4 4ACTIVE 13.0 13.0 13.0 4Vg. ACTIVE 11.4 ACTIVE	28 20 9 -18 116 24 13 23 24 45 -24 45 -13 13 13	0 0 0 0 0 0 0 0 0 0 0 0 0 0 0 0 0 0 0	0 0 0 0 0 0 0 0 0 0 0 0 0 0 0 0 0 0 0	0 0 0 0 0 0 0 0 0 0 0 0 0 0 0 0 0 0 0	
Sep 18 Sep 18 Sep 25 Oct 9 Oct 9 Oct 17 Oct 23 Oov 13 Oov 28 Oov 20 Oov	vs. Jacksonviller vs. Cleveland* at Tennessee* at San Francisco* vs. St. Louis* at Houston* at New England* vs. Houston* at Cincinnati* vs. Pittsburgh* 2-13 vs. San Diego at Seattle vs. Arizona* Season Totals vs. Pittsburgh† on Totals isional Playoff Game Topponent at N.Y. Giants* vs. Houston* 4 vs. Tennessee* -11 at Tennessee	15/4 P P P P P P P P P P P P P P P P P P P	72 11 06 44 14 62 11 02 25 41 11 1 No.	83 24 9 0 59 38 24 73 40 8 8 0 29 122 IN 543 13 13 13 10 IN 10 10 IN 10 In 10 IN 10 IN 10 IN 10 IN 10 IN 10 IN 10 IN 10 IN 10 IN 10 IN 10 In 10	11.9 12.0 9.0 9.8 9.8 24.0 8.5 12.2 20.0 0.0 14.5 24.4 ACTIVE 13.0 13.0 13.0 AVI. AVI. ACTIVE 10.0 ACTIVE 11.4 ACTIVE 8.0	28 20 9 -18 16 24 13 23 24 45 -45 -45 13 13 13 23 38 8 -10 10 10 23	0 0 0 0 0 0 0 0 0 0 0 0 0 0 0 0 0 0 0	0 0 0 0 0 0 0 0 0 0 0 0 0 0 0 0 0 0 0	0 0 0 0 0 0 0 0 0 0 0 0 0 0 0 0 0 0 0	
Sep 18 Sep 25 Oct 25 Oct 9 Oct 19 Oct 123 Nov 7 Nov 13 Nov 28 Sames 1: Dec 18 Dec 24 Jan 1 Regular : Jan 15 Postseas AFC Div	vs. Jacksonviller vs. Cleveland* at Tennessee* at San Francisco* vs. St. Louis* at New England* vs. Houston* at Cincinnati* vs. Pittsburgh* 2-13 vs. San Diego at Seattle vs. Arizona* season Totals vs. Pittsburgh† on Totals isional Playoff Game United Season Totals vs. Houston* 4 vs. Tennessee* 11	15/4 P 1/0 P/S P P P P P P P P P P P P P P P P P P	72 11 06 44 14 66 22 10 22 5 41 1 1	83 24 9 0 59 38 44 73 40 8 0 29 122 13 13 13 13 13 10 10 10 10 10 10 10 10 10 10 10 10 10	11.9 12.0 9.0 0.0 9.8 9.5 24.0 8.5 12.2 20.0 0.4.5 24.4 ACTIVE 13.0 13.0 13.0 13.0 13.0 14.0 13.0 13.0 14.0 13.0 13.0 14.0 14.0 14.0 14.0 14.0 14.0 14.0 16.0 16.0 16.0 16.0 16.0 16.0 16.0 16	28 20 9 18 16 24 13 23 24 45 45 45 10 10 23	0 0 0 0 0 0 0 0 0 0 0 0 0 0 0 0 0 0 0	0 0 0 0 0 0 0 0 0 0 0 0 0 0 0 0 0 0 0	0 0 0 0 0 0 0 0 0 0 0 0 0 0 0 0 0 0 0	



MARCUS THOMAS	The state of the s
6-3 • 316 • 4TH YR. • FLORIDA BORN: Sept. 23, 1985, in Yokosuka, Japan HIGH SCHOOL: Mandarin High School, Jacksonville, Fla. ACQUIRED: Draft #4 (121st overall), 2007	70
NFL YEAR: 4th • YEAR WITH BRONCOS: 4th NFL GAMES PLAYED/STARTED: 48/21 DEFENSIVE LINE	

0

0

24

ō

19 327 17.2 87t

16/2

0 0.0 __ 17

43 8.6

THOMAS AT A GLANCE:

at Philadelphia

vs. Kansas City

Regular Season Totals

Jan 3

- A fourth-year player who joins Rubin Carter (1975-77) as one of two interior defensive linemen in Broncos history to play every game during his first three professional seasons.
- Started 21 games during his NFL career, opening all 16 games for the Broncos in 2008 after starting five contests for the club as a rookie in '07.
- Appeared in all 16 games for Denver in 2009 and had 15 tackles along with the first blocked extra point by a Bronco in five seasons (vs. San Diego, 11/22/09).

- Registered a career-high 57 tackles (35 solo), which led the defensive line, and had one interception in 2008 as one of two Denver defenders to start all 16 games that year.
- Saw time in all 16 games (5 starts) for the Broncos as a rookie in 2007, totaling 30 tackles (17 solo) and one interception.
- Tied for second in Broncos history among defensive linemen with two career interceptions.
- Started 30 career games during four seasons at the University of Florida and recorded consecutive 12-start campaigns for the Gators from 2004-05.
- Selected by the Broncos in the fourth round (121st overall) of the 2007 NFL Draft.

CAREER TRANSACTIONS: Signed by Denver as a draft choice 7/11/07.



2009: Thomas played all 16 games (0 starts) for the Broncos, totaling 15 tackles (9 solo)... Joined Rubin Carter (1975-77) as one of three Broncos interior defensive linemen in club history to not miss a game during their first three professional seasons... Blocked an extra point attempt vs. S.D. (11/22), marking the first time in five seasons Denver blocked an extra point.

2008: Thomas started all 16 games for Denver and totaled 57 tackles (35 solo), one interception (11 yds.) and one pass breakup... Led the Broncos' defensive line in tackles... Joined cornerback Dré Bly as one of two Broncos defenders to start all 16 games... Intercepted Jeff Garcia vs. T.B. (10/5) for his second career interception that tied him for second in Denver history for interceptions by a defensive lineman (DE Ed Cooke had a team-record three interceptions from 1964-65).

2007: Selected by the Broncos in the fourth round (121st overall) of the 2007 NFL Draft, Thomas played all 16 games (5 starts) as a rookie, totaling 30 tackles (17 solo), one interception (-2 yds.), one pass breakup and one fumble recovery... Started each of Denver's final four games... Intercepted Josh McCown vs. Oak. (9/16).

COLLEGE: Thomas played 41 career games (30 starts) at the University of Florida, registering 157 tackles (93 solo), 14 sacks (85 yds.), two pass breakups and two forced fumbles... Had at least four sacks in each of his final three seasons at Florida... Named a preseason All-American and a preseason All-Southeastern Conference choice as a senior while appearing on the watch lists for the Bednarik Award, Lombardi Award and Outland Trophy... Member of Head Coach Urban Mever's leadership committee... Received honorable mention All-SEC accolades as a junior who started all 12 games... Named to the Knoxville News-Sentine's All-Freshman Team.

PERSONAL: Thomas was a SuperPrep All-American as a senior at Mandarin High School in Jacksonville, Fla.... Added first-team Class 6A all-state honors as a senior, leading Mandarin with 30 sacks, a total that was two shy of the state single-season record... Played sparingly at fullback during his senior season and had a 100-yard rushing performance... Contributed 80 tackles and 15 sacks as a junior... Can do a standing backflip, which he learned as a youth participating in gymnastics... Majored in anthropology at Florida... Marcus Thomas was born on Sept. 23, 1985, in Yokosuka, Japan.

			THO	SMA	s' I	REG	ULAR	SEA	50N	RE		RD			
Year	Club	G	S	UT	Α	TT	S-Yds.	I-Yds.	PBU	FF	FR	TD-Int.	TD-FR	S	Pts.
2007	Denver	16	5	17	13	30	0-0	12	1	0	1	0	0	0	0
2008	Denver	16	16	35	22	57	0-0	1-11	1	0	0	0	0	0	0
2009	Denver	16	0	9	6	15	0-0	0-0	0	0	0	0	0	0	0
CAREER	R TOTALS	48	21	61	41	102	0-0	2-9	2	0	- 1	Ó	Ō	0	0

ADDITIONAL STATISTICS: Blocked an extra point vs. San Diego (11/22/09). Returned a kickoff 1 yd. at Philadelphia (12/27/09)

THOMAS' SINGLE-GAME HIGHS

(Postseason in parentheses)

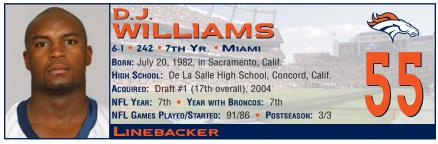
Sacks — None (none). Sack yards — None (none). Interceptions — 1, twice, last vs. Tampa Bay, 10/5/08 (none). Interception return vards — 11 vs. Tampa Bay, 10/5/08 (none)

MARCUS THOMAS	CAREER	GAME-BY-GAME
---------------	--------	--------------

(Victories asterisked)

2007 DE	NVER (7-9)		T/	ACKLE	S						
Date C	Opponent	P/S	UT	Α	TT	S-Yds.	I-Yds	PBU	FF	FR	
Sep 9 a	nt Buffalo*	P	1	1	2	0-0	0-0	0	0	0	
	s. Oakland*	Р	1	0	1	0-0	12	1	0	0	
	s. Jacksonville	Р	1	0	1	0-0	0-0	0	0	0	
	at Indianapolis	Р	2	2	4	0-0	0-0	0	0	0	
Oct 7 v	s. San Diego	Р	1	1	2	0-0	0-0	0	0	0	
Oct 21 v	s. Pittsburgh*	S	0	2	2	0-0	0-0	0	0	0	
	s. Green Bay	P	1	0	1	0-0	0-0	0	0	0	
	t Detroit	Р	0	0	0	0-0	0-0	Ó	0	0	
Games 9-10	0	P	2	1	3	0-0	0-0	0	0	0	
Games 11-1	12	Р	0	1	1	0-0	0-0	Ó	0	0	
Dec 9 v	s. Kansas City*	S	1	1	2	0-0	0-0	0	0	0	
	t Houston	Š	1	Ó	ī	0-0	0-0	Ö	Ō	Ö	
	t San Diego	Š	3	Ĩ	4	0-0	0-0	Ō	Ō	Ĩ	
	/s. Minnesota*	Š	Ĭ	1	2	0-0	0-0	Ō	Ö	Ó	
Regular Se	ason Totals	16/5	17	13	30	0-0	12	1	0	1	

	•											
2008 E	ENVER (8-8)		T/	ACKLE	S							
Date	Opponent	P/S	UT	Α	TT	S-Yds.	I-Yds.	PBU	FF	FR		
Sep 8	at Öakland*	Ś	1	1	2 1	0-0	0-0	0	0	0		
Sep 14	vs. San Diego*	S	0	1		0-0	0-0	0	0	0		
Sep 21	vs. New Orleans*	S	2	1	3	0-0	0-0	0	0	0		
Sep 28	at Kansas City	S	5	1	6	0-0	0-0	0	0	0		
Oct 5	vs. Tampa Bay*	S	2	2	4	0-0	1-11	1	0	0		
Oct 12	vs. Jacksonville	S	2	2 3 2	5 7	0-0	0-0	0	0	0		
Oct 20	at New England	S	2 5 2 2 5 2	2		0-0	0-0	0	0	0		
Nov 2	vs. Miami	S	2	1	3	0-0	0-0	0	0	0		
Nov 6	at Cleveland*	S	1	Ō	1	0-0	0-0	0	0	0		
Nov 16	at Atlanta*	S	2	1	3 4	0-0	0-0	0	0	0		
Nov 23	vs. Oakland	S	3	1	4	0-0	0-0	0	0	0		
Nov 30	at N.Y. Jets*	5	1	1	2	0-0	0-0	0	0	0		
Dec 7	vs. Kansas City*	Ş	1	2	3	0-0 0-0	0-0 0-0	0	0	0		
Dec 14 Dec 21	at Carolina vs. Buffalo	<i></i>	2	ა 1	2 3 5 3	0-0	0-0	0	0	0		
Dec 21	at San Diego	S	4		5 5	0-0	0-0	0	0	0		
Regular	Season Totals	16/16	35	22	57	0-0	1-11	1	0	0		
	Regular Season Totals											
	ENVER (8-8)			ACKLE								
2009 Date	Opponent	P/S	T/	ACKLE A	s TT	S-Yds.	I-Yds.	PBU	FF	FR		
Date Sep 13	Opponent at Cincinnati*	P	UT 0	A 1	TT 1	0-0	0-0	0	0	0		
Date	Opponent		UT	Α	TT							
Date Sep 13	Opponent at Cincinnati*	P	UT 0	A 1	TT 1	0-0	0-0	0	0	0		
Date Sep 13 Sep 20	Opponent at Cincinnati* vs. Cleveland* at Oakland*	P P	UT 0 1	A 1 0	TT 1 1	0-0 0-0	0-0 0-0	0	0	0		
Date Sep 13 Sep 20 Sep 27	Opponent at Cincinnati* vs. Cleveland* at Oakland*	P P P	UT 0 1 0	A 1 0 1	TT 1 1 1	0-0 0-0 0-0	0-0 0-0 0-0	0 0 0	0 0 0	0 0 0		
Date Sep 13 Sep 20 Sep 27 Games 4	Opponent at Cincinnati* vs. Cleveland* at Oakland* !-5	P P P P	UT 0 1 0	A 1 0 1 0	TT 1 1 1 0	0-0 0-0 0-0 0-0	0-0 0-0 0-0 0-0	0 0 0 0	0 0 0	0 0 0 0		
Date Sep 13 Sep 20 Sep 27 Games 4 Oct 19	Opponent at Cincinnati* vs. Cleveland* at Oakland* l-5 at San Diego*	P P P P	UT 0 1 0 0	A 1 0 1 0 0 0	1 1 1 1 0 1	0-0 0-0 0-0 0-0 0-0	0-0 0-0 0-0 0-0 0-0	0 0 0 0	0 0 0 0	0 0 0 0		
Date Sep 13 Sep 20 Sep 27 Games 4 Oct 19 Nov 1	Opponent at Cincinnati* vs. Cleveland* at Oakland* I-5 at San Diego* at Baltimore	P P P P	UT 0 1 0 0 1	A 1 0 1 0 0 1 0	TT 1 1 1 0 1 1 1	0-0 0-0 0-0 0-0 0-0 0-0	0-0 0-0 0-0 0-0 0-0 0-0	0 0 0 0 0	0 0 0 0 0	0 0 0 0 0		
Date Sep 13 Sep 20 Sep 27 Games 4 Oct 19 Nov 1 Nov 9	Opponent at Cincinnati* vs. Cleveland* at Oakland* I-5 at San Diego* at Baltimore vs. Pittsburgh	P P P P P	UT 0 1 0 0 1	A 1 0 1 0 0 1	TT 1 1 1 0 1 1	0-0 0-0 0-0 0-0 0-0 0-0 0-0	0-0 0-0 0-0 0-0 0-0 0-0 0-0	0 0 0 0 0	0 0 0 0 0	0 0 0 0 0 0		
Date Sep 13 Sep 20 Sep 27 Games 4 Oct 19 Nov 1 Nov 9 Nov 15	Opponent at Cincinnati* vs. Cleveland* at Oakland* l-5 at San Diego* at Baltimore vs. Pittsburgh at Washington	P P P P P P	UT 0 1 0 0 1 0 1	A 1 0 1 0 0 1 0	TT 1 1 1 0 1 1 1	0-0 0-0 0-0 0-0 0-0 0-0 0-0	0-0 0-0 0-0 0-0 0-0 0-0 0-0	0 0 0 0 0 0	0 0 0 0 0 0	0 0 0 0 0 0		
Date Sep 13 Sep 20 Sep 27 Games 4 Oct 19 Nov 1 Nov 9 Nov 15 Nov 22 Nov 26	Opponent at Cincinnati* vs. Cleveland* at Oakland* -5 at San Diego* at Baltimore vs. Pittsburgh at Washington vs. San Diego	P P P P P P	UT 0 1 0 0 1 0 1 2	A 1 0 1 0 0 1 0 0 2	TT 1 1 0 1 1 1 2 3	0-0 0-0 0-0 0-0 0-0 0-0 0-0 0-0	0-0 0-0 0-0 0-0 0-0 0-0 0-0 0-0	0 0 0 0 0 0	0 0 0 0 0 0 0	0 0 0 0 0 0 0		
Date Sep 13 Sep 20 Sep 27 Games 4 Oct 19 Nov 1 Nov 9 Nov 15 Nov 22 Nov 26 Dec 6	Opponent at Cincinnati* vs. Cleveland* at Oakland* l-5 at San Diego* at Baltimore vs. Pittsburgh at Washington vs. San Diego vs. N.Y. Giants* at Kansas City*	P P P P P P P	UT 0 1 0 0 1 0 1 2 1	A 1 0 1 0 0 1 0 0 2	TT 1 1 0 1 1 1 2 3 1	0-0 0-0 0-0 0-0 0-0 0-0 0-0 0-0 0-0	0-0 0-0 0-0 0-0 0-0 0-0 0-0 0-0 0-0	0 0 0 0 0 0 0	0 0 0 0 0 0 0	0 0 0 0 0 0 0		
Date Sep 13 Sep 20 Sep 27 Games 4 Oct 19 Nov 1 Nov 9 Nov 15 Nov 22 Nov 26 Dec 6 Dec 13	Opponent at Cincinnati* vs. Cleveland* at Oakland* i-5 at San Diego* at Baltimore vs. Pittsburgh at Washington vs. San Diego vs. N.Y. Giants*	P P P P P P P	UT 0 1 0 0 1 0 1 2 1 1	A 1 0 1 0 0 1 0 0 2 0	TT 1 1 0 1 1 1 2 3 1	0-0 0-0 0-0 0-0 0-0 0-0 0-0 0-0 0-0 0-0	0-0 0-0 0-0 0-0 0-0 0-0 0-0 0-0 0-0 0-0	0 0 0 0 0 0 0	0 0 0 0 0 0 0 0	0 0 0 0 0 0 0		
Date Sep 13 Sep 20 Sep 27 Games 4 Oct 19 Nov 1 Nov 9 Nov 15 Nov 22 Nov 26 Dec 6	opponent at Cincinnati* vs. Cleveland* at Oakland* l-5 at San Diego* at Baltimore vs. Pittsburgh at Washington vs. San Diego vs. N.Y. Giants* at Kansas City* at Indianapolis vs. Oakland	P P P P P P P P	UT 0 1 0 0 1 2 1 1 0 0 1	A 1 0 1 0 0 1 0 0 2 0 0	TT 1 1 0 1 1 1 2 3 1 0 1	0-0 0-0 0-0 0-0 0-0 0-0 0-0 0-0 0-0 0-0	0-0 0-0 0-0 0-0 0-0 0-0 0-0 0-0 0-0 0-0	0 0 0 0 0 0 0 0	0 0 0 0 0 0 0 0	0 0 0 0 0 0 0 0		
Sep 13 Sep 20 Sep 27 Games 4 Oct 19 Nov 1 Nov 9 Nov 15 Nov 22 Nov 26 Dec 6 Dec 13 Dec 20	opponent at Cincinnati* vs. Cleveland* at Oakland* -5 at San Diego* at Baltimore vs. Pittsburgh at Washington vs. San Diego vs. N.Y. Giants* at Indianapolis	P P P P P P P P P P P P P P P P P P P	UT 0 1 0 0 1 0 1 2 1 1 0 0 1 0 0 1 0 0 1 0 0 0 1 0 0 0 0	A 1 0 1 0 0 1 0 0 0 2 0 0 0 0 1	11 1 1 0 1 1 1 2 3 1 0 1	0-0 0-0 0-0 0-0 0-0 0-0 0-0 0-0 0-0 0-0	0-0 0-0 0-0 0-0 0-0 0-0 0-0 0-0 0-0 0-0	0 0 0 0 0 0 0 0	0 0 0 0 0 0 0 0	0 0 0 0 0 0 0 0		



WILLIAMS AT A GLANCE:

- A seventh-year linebacker who has started at least 11 games in each of his six professional seasons for the Broncos while playing at the strongside (31 starts), weakside (26), middle (16) and inside (16) linebacker positions.
- Owns four 100-tackle seasons, including a personal-best 170 stops in 2007, along with 25 10-tackle games for his career while ranking sixth in the NFL in tackles per game (8.3) in the last three seasons according to press box totals.
- Started for the Broncos at weakside linebacker in 2004 and '08, strongside linebacker from 2005-06, middle linebacker in '07 and inside linebacker in '09.
- Named a Pro Bowl alternate in 2009 after starting all 16 games and ranking sixth in the AFC with
- a team-high 122 tackles (100 solo), including a personal-best 3.5 sacks, at inside linebacker.
 Did not miss a regular-season game or a playoff contest in his first four seasons (2004-07)
- with Denver as its only defender to see time in all 67 Broncos contests during that period.

 Became the first rookie in Broncos history to lead the club in tackles with 114 stops in 2004 en route to finishing third in Associated Press NFL Defensive Rookie of the Year voting and
- Chosen twice (2002-03) as a Butkus Award semifinalist at the University of Miami, where he was a two-time first-team All-Big East Conference choice who helped the Hurricanes to a national championship victory as a sophomore.

earning *Pro Football Weekly*/PFWA All-Rookie honors that season.

Wi	LLIAMS A MON	s NF	L's L	EADIN	IG T A	CKLERS							
MOST TACKLES PER GAME, NFL, 2007-09 (PRESS BOX TOTALS)													
	Player	G	TT	ÚT	AT	Tack/G							
1.	Patrick Willis, S.F.	48	467	359	108	9.7							
2.	D'Qwell Jackson, Cle.	36	313	215	98	8.7							
3.	Jon Beason, Car.	48	417	326	91	8.7							
4.	London Fletcher, Was.	48	404	292	112	8.4							
5.	Barrett Ruud, T.B.	47	392	291	101	8.3							
6.	D.J. Williams, Den.	43	356	274	82	8.3							

Selected by the Broncos in the first round (17th overall) of the 2004 NFL Draft.
 CAREER TRANSACTIONS: Signed by Denver as a draft choice 7/28/04.



2009: Williams, a team captain, started all 16 games for the Broncos at inside linebacker, totaling 122 tackles (100 solo), 3.5 sacks (25 yds.), seven pass breakups, three forced fumbles and two fumble recoveries... Named a Pro Bowl alternate... Ranked sixth in the AFC (11th in NFL) in tackles while posting career highs in sacks and pass breakups... Helped Denver rank seventh in the league defensively in both yards per play (5.0) and yards per game (315.0)... Had four 10-tackle games, including a season-high 11 stops at Bal. (11/1).

2008: Williams, a team captain, returned to the weakside linebacker position for the first time since his rookie season and played 11 games (all starts) for Denver, finishing second on the team with 103 tackles (83 solo)... Notched 2.5 sacks (13 yds.), one pass breakup and one fumble recovery... Ranked sixth in the NFL in tackles per game (8.5 / 93 total) according to press box statistics... Started Denver's first eight games, recording double-digit tackle totals in five of those contests, before suffering a left knee injury vs. Mia. (11/2) and missing the next five games (Games 9-13)... Tied for the NFL lead in tackles (77) at the time of the injury according to press box totals... Had a career-high 17 tackles (15 solo) vs. N.O. (9/21)... Earned ESPN.com's AFC West Player of the Week honors after registering a team-high 16 tackles (13 solo) vs. T.B. (10/5).

2007: Williams, in his first season playing middle linebacker, started all 16 games for the first time in his career and led the Broncos with a career-high 170 tackles (121 solo)... Added one sack (14 yds.), one interception (0 yds.), four pass breakups, three forced fumbles (second most on the team) and two fumble recoveries... Posted at least a share of Denver's tackle lead in 11 games... Registered the highest tackle total (170) by a Bronco since 2002 (LB Al Wilson, 199)... Credited with an AFC-best 141 tackles (106 solo) according to press box figures with that total ranking second in the NFL... Had 10 games with at least 10 tackles... Whistled for only one penalty (5 vds.) all season.

2006: Williams posted 86 tackles (69 solo), one sack (8 yds.), three pass breakups and two forced fumbles in 16 games (15 starts) for the Broncos... Played at the strongside position... Made a season-high 10 tackles (7 solo) and broke up two passes on *Sunday Night Football* at N.E. (9/24).

2005: Williams placed sixth on the Broncos with 68 tackles (44 solo) while adding five pass breakups and one forced fumble in 16 games (14 starts) at strongside linebacker... Key part of a Denver team that won the AFC West title and advanced to the AFC Championship Game... Helped the club rank second in the NFL against the run (85.2 ypg.) and tie for third in the league in scoring defense (16.1 ppg.)... Contributed two tackles and one forced fumble on special teams... Placed second on the club with 17 tackles (10 solo) while adding half a sack (3.5 yds.) in two playoff games, including 10 stops (5 solo) and half a sack in the AFC Championship Game vs. Pit. (1/22).

2004: Selected by the Broncos in the first round (17th overall) of the 2004 NFL Draft, Williams played 16 games (14 starts) at weakside linebacker and totaled 114 tackles (82 solo), two sacks (13 yds.), one interception (10 yds.), nine pass breakups and one forced fumble... Finished third in the Associated Press' NFL Defensive Rookie of the Year voting and received *Pro Football Weekly*/PFWA All-Rookie recognition... Became the first Broncos rookie in club history to own the team's outripht lead in tackles for the season... Ranked fifth on the club with eight special-teams tackles... Recorded seven tackles (5 solo) in an AFC Wild Card Game at Ind. (1/9)... Was the only rookie in the league to receive AFC Defensive Player of the Week accolades (Wk. 16 at Tennessee) and also earned NFL Defensive Rookie of the Month honors for December, becoming the first Bronco in club history to receive that honor.

COLLEGE: Williams was a three-year starter at the University of Miami, playing 47 career games (34 starts) and totaling 241 tackles (124 solo), 10 sacks (58 yds.), 28 tackles for a loss (92 yds.), four forced fumbles, one fumble recovery and 10 pass breakups... Started his collegiate career at fullback and totaled 18 career rushes for 142 yards (7.9 avg.) with two touchdowns while catching 12 passes for 153 yards (11.9 avg.)... Blossomed into one of the best players in the country at linebacker, finishing his senior year in 2003 as a semifinalist for the Butkus Award (nation's top linebacker) for the second consecutive year and earning a selection to the All-America Dream Team (*The NFL Draft Report*)... Named third-team All-America by the Associated Press and first-team All-Big East Conference as a senior... Was a semifinalist for the Butkus Award and a first-team All-Big East selection as a junior... Helped Miami capture the national championship as a sophomore with a Rose Bowl win against Nebraska... Played as a reserve fullback in 2000 during his freshman campaign before switching to linebacker.

PERSONAL: Williams earned *USA Today* Defensive Player of the Year honors and was regarded as the top defensive player in the nation at De La Salle High School (Concord, Calif.), one of the top prep programs in the country... Helped his team post a combined 36-0 record and was part of the school's national-record 151-game winning streak that was snapped in 2004... Rated as the top player in the nation by *SuperPrep* as well as the No. 1

ER 🧞 I

BRONCOS

prospect on the Far West Team... Listed as the National Defensive MVP, Western Region MVP and No. 1 linebacker on *PrepStar's* 1999 Top-100 Dream Team... Tabbed a *SuperPrep* All-American and recorded 130 career tackles (87 solo) and six sacks while rushing for 1,974 yards... Broke the school record for touchdowns in a season with 42 (33 rushing, 5 receiving, 3 punt return and 1 kickoff return)... Majored in liberal arts at Miami... Son of Sherri Gonzalez and Genos D. Williams Sr.... D.J. Williams was born on July 20, 1982, in Sacramento, Calif.

		WIL	LIAI	VIS'	REC	GULAF	RSEA	102	N R	EC	ORD			
Year Club	G	S	UT	Α	TT	S-Yds.	I-Yds.	PBU	FF	FR	TD-Int.	TD-FR	S	Pts.
2004 Denv	er 16	14	82	32	114	2-13	1-10	9	1	0	0	0	0	0
2005 Denv	er 16	14	44	24	68	0-0	0-0	5	1	0	0	0	0	0
2006 Denv	er 16	15	69	17	86	1-8	0-0	3	2	0	0	0	0	0
2007 Denv	er 16	16	121	49	170	1-14	1-0	4	3	2	0	0	0	0
2008 Denv	er 11	11	83	20	103	2.5-13	0-0	1	0	1	0	0	0	0
2009 Denv	er 16	16	100	22	122	3.5-25	0-0	7	3	2	0	0	0	0
CAREER TOT	TALS 91	86	499	164	663	10-73	2-10	29	10	5	0	0	0	0

ADDITIONAL STATISTICS: Special teams tackles — 2004 (8), 2005 (2), TOTAL (10). Special teams fumbles — 2005 (1 FF), TOTAL (1 FF).

		W	ILLI	AM	s' f	OSTS	EASC	ON F	EC	OR	D			
Year Club	G	S	UT	Α	TT	S-Yds.	I-Yds.	PBU	FF	FR	TD-Int.	TD-FR	S	Pts.
2004 Denver	1	1	5	2	7	0-0	0-0	1	0	0	0	0	0	0
2005 Denver	2	2	10	7	17	0.5-3.5	0-0	0	0	0	0	0	0	0
CAREER TOTALS	3	3	15	9	24	0.5 - 3.5	0-0	1	0	0	0	0	0	0
		1	WILL	JAI.	MS'	SINGL	E-GA	ME	ніс	iHS				

(Postseason in parentheses)

Sacks — 1, nine times, last vs. N.Y. Giants, 11/26/09 (0.5 vs. Pittsburgh, 1/22/06). Sack yards — 14 at Buffalo, 9/9/07 (3.5 vs. Pittsburgh, 1/22/06). Interceptions — 1, twice, last vs. Pittsburgh, 10/21/07 (none). Interception return yards — 10 at Tennessee, 12/25/04 (none).

D.J. WILLIAMS' CAREER GAME-BY-GAME

			(Victo	ries astei	risked)					
DENVER (10-6)		T≠	CKLE	ES						
Opponent	P/S	UT	Α	TT	S-Yds.	I-Yds	PBU	FF	FR	
vs. Kansas City*	S	7	0	7	0-0	0-0	1	0	0	
at Jacksonville	S	2	2	4	1-7	0-0	0	0	0	
vs. San Diego*	S	2	3	5	0-0	0-0	0	0	0	
at Tampa Bay*	S	8	1	9	0-0	0-0	0	0	0	
vs. Carolina*	S	5	1	6	0-0	0-0	0	0	0	
at Oakland*	S	5	3	8	0-0	0-0	0	0	0	
at Cincinnati	S	4	3	7	0-0	0-0	1	0	0	
vs. Atlanta	S	4	3	7	0-0	0-0	1	0	0	
vs. Houston*	Р	4	2	6	0-0	0-0	1	0	0	
at New Orleans*	S	2	1	3	0-0	0-0	0	0	0	
vs. Oakland	Р	5	2	7	0-0	0-0	1	0	0	
at San Diego	S	10	3	13	0-0	0-0	1	0	0	
vs. Miami*	S	8	3	11	0-0	0-0	0	0	0	
at Kansas City	Š	8	1	9	1-6	0-0	Ô	1	Ô	

טטט ו	at Naiisas Vity	J	0		9	1-0	0-0	U		U	
Dec 25	at Tennessee*	S	5	2	7	0-0	1-10	3	0	0	
Jan 2	vs. Indianapolis*	S	3	2	5	0-0	0-0	0	0	0	
Regular	Season Totals	16/14	82	32	114	2-13	1-10	9	1	0	
Jan 9	at Indianapolis§	S	5	2	7	0-0	0-0	1	0	0	
Postseas	on Totals	1/1	5	2	7	0-0	0-0	1	0	0	
§AFC Wi	ld Card Plavoff Game										

THE OWN	ia dara i iayon dame										
2005 D	ENVER (13-3)		T/	ACKLE	ES						
Date	Opponent	P/S	UT	Α	TT	S-Yds.	I-Yds	PBU	FF	FR	
Sep 11	at Miami	S	4	1	5	0-0	0-0	0	0	0	
Sep 18	vs. San Diego*	S	4	1	5	0-0	0-0	0	0	0	
Sep 26	vs. Kansas Čity*	S	0	0	0	0-0	0-0	0	0	0	
Oct 2	at Jacksonville*	S	1	2	3	0-0	0-0	0	0	0	
Oct 9	vs. Washington*	S	2	2	4	0-0	0-0	0	0	0	
Oct 16	vs. New England*	S	3	1	4	0-0	0-0	2	0	0	
Oct 23	at N.Y. Giants	S	4	2	6	0-0	0-0	0	0	0	
Oct 30	vs. Philadelphia*	Р	4	1	5	0-0	0-0	1	0	0	
Nov 13	at Oakland*	Р	4	2	6	0-0	0-0	0	0	0	
Nov 20	vs. N.Y. Jets*	S	1	2	3	0-0	0-0	0	0	0	
Nov 24	at Dallas*	S	7	3	10	0-0	0-0	0	0	0	
Dec 4	at Kansas City	S	4	0	4	0-0	0-0	0	0	0	
Dec 11	vs. Baltimore*	S	0	3	3	0-0	0-0	0	0	0	
Dec 17	at Buffalo*	S	3	1	4	0-0	0-0	0	1	0	
Dec 24	vs. Oakland*	S	0	2	2	0-0	0-0	1	0	0	
Dec 31	at San Diego*	S	3	1	4	0-0	0-0	1	0	0	
Regular	Season Totals	16/14	44	24	68	0-0	0-0	5	1	0	
Jan 14	vs. New England*T	S	5	2	7	0-0	0-0	0	0	0	
Jan 22	vs. Pittsburgh#	S	5	5	10	0.5-3.5	0-0	0	0	0	
Postseas	on Totals	2/2	10	7	17	0.5-3.5	0-0	0	0	0	

[†]AFC Divisional Playoff Game; [#]AFC Championship Game

Date Sep 12 Sep 19 Sep 26 Oct 3 Oct 10 Oct 17

Nov 7 Nov 21 Nov 28 Dec 5

Date Diponent Price Pr				DENVE	R		BRON	ICOS				
Date	2004 F	ENVER (9.7)		TA	CVI	FC						
Oct 2 vs. Baltimore* S	Sep 10	Opponent at St. Louis	Ś	4	0	4	0-0	0-0	0	0	0	
Date	Sep 24	at New England*	S		3	10	0-0	0-0	2	0	0	
Date	Oct 15	vs. Oakland*	S S	8	1	9	0-0	0-0	0	0	0	
Dec 10 at San Diego S 8 1 9 0-0 0-0 0 0 0 0 Dec 17 at Arizona* S 3 1 4 0-0 0-0 0 0 0 0 Dec 34 vs. San Francisco S 8 1 9 1-8 0-0 0 0 0 0 Dec 34 vs. San Francisco S 8 1 9 1-8 0-0 0 0 0 Dec 34 vs. San Francisco S 8 1 9 1-8 0-0 0 0 0 Dec 34 vs. San Francisco S 8 1 9 1-8 0-0 0 0 0 Dec 34 vs. San Francisco S 8 1 9 1-8 0-0 0 0 0 Dec 34 vs. San Francisco S 8 1 9 1-8 0-0 0 0 0 Dec 34 vs. San Francisco S 8 1 9 1-8 0-0 0 0 0 Dec 34 vs. San Diego S 5 5 10 1-14 0-0 0 0 0 0 Dec 34 vs. San Diego S 3 1 4 0-0 0-0 0 0 0 0 Dec 34 vs. San Diego S 3 1 4 0-0 0-0 0 0 0 0 Dec 34 vs. San Diego S 3 1 4 0-0 0-0 0 0 0 0 Dec 34 vs. San Diego S 3 1 4 0-0 0-0 0 0 0 0 Dec 34 vs. San Diego S 3 1 4 0-0 0-0 0 0 0 0 Dec 34 vs. San Diego S 3 1 4 0-0 0-0 0 0 0 0 Dec 35 vs. San Diego S 3 1 4 0-0 0-0 0 0 0 0 Dec 36 vs. San Diego S 3 1 4 0-0 0-0 0 0 0 0 Dec 37 vs. San Diego S 5 7 7 7 0-0 0-0 0 0 0 0 Dec 38 vs. San Diego S 7 7 7 0-0 0-0 0 0 0 0 Dec 39 vs. San Diego S 5 7 7 7 0-0 0-0 0 0 0 0 Dec 30 vs. San Diego S 5 7 7 7 0-0 0-0 0 0 0 0 Dec 30 vs. Minnesota* S 5 5 7 7 7 0-0 0-0 0 0 0 0 Dec 31 vs. San Diego S 5 5 5 5 5 0 0 0 0 0	Oct 29 Nov 5	vs. Indianapolis at Pittsburgh*	S S	4 7	1	5 7	0-0	0-0	0	0	0	
Dec 10 at San Diego S 8 1 9 0-0 0-0 0 0 0 0 Dec 17 at Arizona* S 3 1 4 0-0 0-0 0 0 0 0 Dec 34 vs. San Francisco S 8 1 9 1-8 0-0 0 0 0 0 Dec 34 vs. San Francisco S 8 1 9 1-8 0-0 0 0 0 Dec 34 vs. San Francisco S 8 1 9 1-8 0-0 0 0 0 Dec 34 vs. San Francisco S 8 1 9 1-8 0-0 0 0 0 Dec 34 vs. San Francisco S 8 1 9 1-8 0-0 0 0 0 Dec 34 vs. San Francisco S 8 1 9 1-8 0-0 0 0 0 Dec 34 vs. San Francisco S 8 1 9 1-8 0-0 0 0 0 Dec 34 vs. San Diego S 5 5 10 1-14 0-0 0 0 0 0 Dec 34 vs. San Diego S 3 1 4 0-0 0-0 0 0 0 0 Dec 34 vs. San Diego S 3 1 4 0-0 0-0 0 0 0 0 Dec 34 vs. San Diego S 3 1 4 0-0 0-0 0 0 0 0 Dec 34 vs. San Diego S 3 1 4 0-0 0-0 0 0 0 0 Dec 34 vs. San Diego S 3 1 4 0-0 0-0 0 0 0 0 Dec 34 vs. San Diego S 3 1 4 0-0 0-0 0 0 0 0 Dec 35 vs. San Diego S 3 1 4 0-0 0-0 0 0 0 0 Dec 36 vs. San Diego S 3 1 4 0-0 0-0 0 0 0 0 Dec 37 vs. San Diego S 5 7 7 7 0-0 0-0 0 0 0 0 Dec 38 vs. San Diego S 7 7 7 0-0 0-0 0 0 0 0 Dec 39 vs. San Diego S 5 7 7 7 0-0 0-0 0 0 0 0 Dec 30 vs. San Diego S 5 7 7 7 0-0 0-0 0 0 0 0 Dec 30 vs. Minnesota* S 5 5 7 7 7 0-0 0-0 0 0 0 0 Dec 31 vs. San Diego S 5 5 5 5 5 0 0 0 0 0	Nov 19	at Oakland* vs. San Diego	S S	1	Ó	1	0-0	0-0	Ö	Ö	Ö	
Dec 31 vs. San Francisco	Dec 3	vs. Seattle			1	4	0-0	0-0	0	0	0	
Dec 31 vs. San Francisco	Dec 17	at Arizona*	S	3	1	4	0-0	0-0	0	0	0	
Date	Dec 31	vs. San Francisco	S	8	1	9	1-8	0-0	Ō	1	Ō	
Date Opponent P/S UT A TT S-Yds PBU FF FR Sep 9 at biffalor S 5 5 10 1-14 0-0 0 0 0 0 0 0 0 0	- 3		10/13			ES	1-0	0-0	J		U	
Sep 23 vs. Jacksonville S	Date	Opponent	P/S	UT								
Nov 11 at Kansas City* S 5 7 12 0-0 0-0 0 0 0	Sep 16	vs. Oakland*	S S	9	4	13	0-0	0-0	0	0	0	
Nov 11 at Kansas City* S 5 7 12 0-0 0-0 0 0 0	Sep 30	at Indianapolis	S S	13	2	15	0-0	0-0	0	0	0	
Nov 11 at Kansas City* S 5 7 12 0-0 0-0 0 0 0	Oct 21	vs. Pittsburgh*	S S	8	6	14	0-0	1-0	1	0	0	
Dec 13 at Houston S	Nov 4 Nov 11	at Detroit	S S	7 5	2 7	12	0-0 0-0	0-0	0	1	1 0	
Dec 13 at Houston S	Nov 25	at Chicago	S S	10	1	11	0-0	0-0	0	Ó	0	
Dec 24 at San Diego S	Dec 9	vs. Kansas City*	S S	4	3	7	0-0	0-0	1	0	0	
Regular Season Totals	Dec 24	at San Diego	S	11	2	13	0-0	0-0	1	0	0	
Date Opponent P/S UT A TT S-Yds. I-Yds. PBU FF FR Sep 8 at Oakland* S 4 2 6 1-9 0-0 0 0 0 0 0 0 0 0	Dec 30											
Sep 14 vs. San Diego* S 5 0 5 0-0 0-0 0 0 0 Sep 21 vs. New Orleans* S 15 2 17 0-0 0-0 0 0 0 Sep 28 at Kansas City S 5 1 6 0-0 0-0 0 0 0 Oct 12 vs. Jacksonville S 8 3 11 0-0 0-0 0												
Oct 5 vs. Tampa Bay* S 13 3 16 1-0 0-0 1 0 0 Oct 12 vs. Jacksonville S 8 3 11 0-0 0-0 0 0 1 Oct 20 at New England S 13 2 15 0.5-4 0-0 0 0 0 0 Nov 2 vs. Milami S 7 3 10 0-0 0-0 0 0 0 0 Games 9-13 Innactive Innactive 0	Regular 2008	Season Totals ENVER (8-8)	16/16	121 TA	49 CKL	170 ES	1-14	1-0	4	3	2	
Oct 5 vs. Tampa Bay* S 13 3 16 1-0 0-0 1 0 0 Oct 12 vs. Jacksonville S 8 3 11 0-0 0-0 0 0 1 Oct 20 at New England S 13 2 15 0.5-4 0-0 0 0 0 0 Nov 2 vs. Milami S 7 3 10 0-0 0-0 0 0 0 0 Games 9-13 Innactive Innactive 0	Regular 2008 D Date Sep 8	Season Totals ENVER (8-8) Opponent at Oakland*	16/16 P/S S	121 UT 4	49 CKL A 2	170 ES TT 6	1-14 S-Yds. 1-9	1-0 I-Yds. 0-0	PBU 0	3 FF 0	2 FR 0	
Nov 2	2008 D Date Sep 8 Sep 14 Sep 21	Season Totals DENVER (8-8) Opponent at Oakland* vs. San Diego* vs. New Orleans*	16/16 P/S S	121 UT 4 5 15	49 A 2 0 2	170 ES TT 6 5 17	1-14 S-Yds. 1-9 0-0 0-0	1-0 I-Yds. 0-0 0-0 0-0	PBU 0 0 0 0	FF 0 0 0	FR 0 0 0	
Dec 14 at Carolina S 3 1 4 0-0 0-0 0 0 0	Regular 2008 D Date Sep 8 Sep 14 Sep 21 Sep 28 Oct 5	Season Totals DENVER (8-8) Opponent at Oakland* vs. San Diego* vs. New Orleans* at Kansas City vs. Tampa Bay*	16/16 P/S S S S	121 UT 4 5 15 5 13	49 A 2 0 2 1	170 ES TT 6 5 17 6 16	1-14 S-Yds. 1-9 0-0 0-0 0-0 1-0	1-0 I-Yds. 0-0 0-0 0-0 0-0 0-0	PBU 0 0 0 0 0 1	FF 0 0 0 0 0	FR 0 0 0 0 0 0 0	
Regular Season Totals	Regular 2008 D Date Sep 8 Sep 14 Sep 21 Sep 28 Oct 5 Oct 12 Oct 20	Season Totals Opponent at Oakland* vs. San Diego* vs. New Orleans* at Kansas City vs. Tampa Bay* vs. Jacksonville at New England	16/16 P/S S S S S S S S	121 UT 4 5 15 5 13 8 13	49 A 2 0 2 1 3 3 2	170 ES TT 6 5 17 6 16 11 15	1-14 S-Yds. 1-9 0-0 0-0 0-0 1-0 0-0 0.5-4	1-0 I-Yds. 0-0 0-0 0-0 0-0 0-0 0-0	PBU 0 0 0 0 0 1 0 0 0 0 0 0 0 0 0 0 0 0 0	FF 0 0 0 0 0 0 0 0	FR 0 0 0 0 0 1 0 0 0 1 0 0 0 0 0 0 0 0 0	
TACKLES Date Opponent P/S UT A TT S-Yds. I-Yds PBU FF FR Sep 13 at Cincinnati* S 3 7 10 0-0 0-0 1 0 0 0 0 0 0 0 0	Regular 2008 D Date Sep 8 Sep 14 Sep 21 Sep 28 Oct 5 Oct 12 Oct 20 Nov 2 Games 9 Dec 14	Season Totals Opponent at Oakland* vs. San Diego* vs. New Orleans* at Kansas City vs. Tampa Bay* vs. Jacksonville at New England vs. Miami 1-13 at Carolina	P/S S S S S S S S S S S	121 UT 4 5 15 5 13 8 13 7	49 A 2 0 2 1 3 3 2 3 1 1	170 TT 6 5 17 6 16 11 15 10 ACTIVE 4	1-14 S-Yds. 1-9 0-0 0-0 0-0 1-0 0-0 0.5-4 0-0	1-0 I-Yds. 0-0 0-0 0-0 0-0 0-0 0-0 0-0 0-0 0-0 0-	PBU 0 0 0 0 1 0 0	FF 0 0 0 0 0 0 0 0 0 0 0 0 0 0 0 0 0 0	FR 0 0 0 0 0 1 1 0 0 0 0 0 0 0 0 0 0 0 0	
Date Opponent P/S UT A TT S-Yds. I-Yds. PBU FF FR Sep 13 at Cincinnati* S 3 7 10 0-0 0-0 1 0 0 Sep 20 vs. Cleveland* S 5 0 5 0-0 0-0 1 0 0 Sep 27 at Oakland* S 7 0 7 0-0 0-0 0 1 0 Oct 4 vs. Dallas* S 9 0 9 1-1 0-0 2 0 1 Oct 19 vs. New England* S 9 1 10 0-0 0-0 0 0 0 Oct 19 vs. New England* S 9 1 10 0-0 0-0 0 0 0 Oct 19 vs. New England* S 9 1 10 0-0 0 0 0 0 0 0 <	Regular 2008 D Date Sep 8 Sep 14 Sep 21 Sep 28 Oct 5 Oct 12 Oct 20 Nov 2 Games 9 Dec 14 Dec 21 Dec 28	Season Totals Opponent at Oakland* vs. San Diego* vs. New Orleans* at Kansas City vs. Tampa Bay* vs. Jacksonville at New England vs. Miami 1-13 at Carolina vs. Buffalo at San Diego	P/S SSSSSSSSSSSSSSSSSSSSSSSSSSSSSSSSSSS	121 UT 4 5 15 5 13 8 13 7	49 A 2 0 2 1 3 3 2 3 1 1 1 1 2	170 TT 6 5 17 6 16 11 15 10 ACTIVE 4 9	1-14 S-Yds. 1-9 0-0 0-0 0-0 1-0 0-0 0.5-4 0-0 0-0 0-0	1-0 I-Yds. 0-0 0-0 0-0 0-0 0-0 0-0 0-0 0-0 0-0 0-	PBU 0 0 0 0 0 0 0 0 0 0 0 0 0 0 0 0 0 0 0	FF 0 0 0 0 0 0 0 0 0 0 0 0 0 0 0 0 0 0	FR 0 0 0 0 0 0 0 0 0 0 0 0 0 0 0 0 0 0 0	
Sep 13 at Cincinnati* S 3 7 10 0-0 0-0 1 0 0 Sep 20 vs. Cleveland* S 5 0 5 0-0 0-0 1 0 0 Sep 27 at Oakland* S 7 0 7 0-0 0-0 0 0 1 0 Oct 4 vs. Dallas* S 9 0 9 1-1 0-0 2 0 1 Oct 11 vs. New England* S 9 1 10 0-0 0-0 <	Regular 2008 Date Sep 84 Sep 84 Sep 21 Sep 28 Oct 52 Oct 20 Nov 2 Games 9 Dec 14 Dec 21 Dec 28 Regular	Season Totals Opponent at Oakland* vs. San Diego* vs. New Orleans* at Kansas City vs. Tampa Bay* vs. Jacksonville at New England vs. Miami 1-13 at Carolina vs. Buffalo at San Diego Season Totals	P/S SSSSSSSSSSSSSSSSSSSSSSSSSSSSSSSSSSS	121 UT 4 5 15 5 13 8 13 7	49 A 2 0 2 1 3 2 3 IN 1 1 2 2	170 TT 6 5 17 6 16 11 15 10 ACTIVE 4 9	1-14 S-Yds. 1-9 0-0 0-0 0-0 1-0 0-0 0.5-4 0-0 0-0 0-0	1-0 I-Yds. 0-0 0-0 0-0 0-0 0-0 0-0 0-0 0-0 0-0 0-	PBU 0 0 0 0 0 0 0 0 0 0 0 0 0 0 0 0 0 0 0	FF 0 0 0 0 0 0 0 0 0 0 0 0 0 0 0 0 0 0	FR 0 0 0 0 0 0 0 0 0 0 0 0 0 0 0 0 0 0 0	
Dec 20 vs. Oakland S 5 3 8 0-0 0-0 1 1 0 Dec 27 at Philadelphia S 6 0 6 0-0 0-0 0 0 0 Jan 3 vs. Kansas City S 10 1 11 0-0 0-0 0 0 0	Regular 2008 Date Sep 8 Sep 14 Sep 21 Sep 28 Oct 5 Oct 12 Oct 20 Nov 2 Games 9 Dec 14 Dec 21 Dec 28 Regular	Season Totals Opponent at Oakland* vs. San Diego* vs. New Orleans* at Kansas City vs. Tampa Bay* vs. Jacksonville at New England vs. Miami -13 at Carolina vs. Buffalo at San Diego Season Totals	16/16 P/S S S S S S S S S S S 11/11	121 UT 4 5 15 5 13 8 13 7 3 3 7 83	49 A 2 0 2 1 3 3 2 3 1 1 1 2 20 2 2 3 1 2 3 3 2 3 1 2 2 3 1 1 1 2 2 2 2	170 ES TT 6 5 17 6 16 11 15 10 ACTIVE 4 9 103	1-14 S-Yds. 1-9 0-0 0-0 0-0 0-0 0-5-4 0-0 0-0 0-0 0-0 2.5-13	1-0 I-Yds. 0-0 0-0 0-0 0-0 0-0 0-0 0-0 0-0 0-0 0-	PBU 0 0 0 0 0 1 1 0 0 0 0 0 0 0 1 1	FF 0 0 0 0 0 0 0 0 0 0 0 0 0 0 0 0 0 0	FR 0 0 0 0 0 1 0 0 0 0 0 1 1	
Dec 20 vs. Oakland S 5 3 8 0-0 0-0 1 1 0 Dec 27 at Philadelphia S 6 0 6 0-0 0-0 0 0 0 Jan 3 vs. Kansas City S 10 1 11 0-0 0-0 0 0 0	Regular 2008 Date Sep 84 Sep 14 Sep 21 Sep 28 Oct 12 Oct 20 Oct 12 Oct 20 Dec 14 Dec 21 Dec 28 Regular 2009 Date Sep 13 Sep 20	Season Totals DENVER (8-8) Opponent at Oakland* vs. San Diego* vs. New Orleans* at Kansas City vs. Tampa Bay* vs. Jacksonville at New England vs. Miami 1-13 at Carolina vs. Buffalo at San Diego Season Totals DENVER (8-8) Opponent at Cincinnati*	P/S S S S S S S S S S S S S S S S S S S	121 UT 4 5 15 5 13 8 13 7 3 3 7 83 TAC	49 A 2 0 0 2 1 1 3 3 3 2 2 3 IN 1 1 2 20 CKL A 7 0	170 ES TT 6 5 17 6 16 11 15 10 ACTIVE 4 4 9 103 ES TT 10 5	1-14 S-Yds. 1-9 0-0 0-0 1-0 0-5-4 0-0 0-0 0-0 2.5-13 S-Yds. 0-0	1-0 I-Yds. 0-0 0-0 0-0 0-0 0-0 0-0 0-0 0-0 0-0 0-	PBU 0 0 0 0 0 0 0 0 0 0 0 0 0 0 0 0 0 0 0	3 FF 0 0 0 0 0 0 0 0 0 0 0 0 0 0 0 0 0 0	FR 0 0 0 0 0 0 0 0 0 0 1 1 FR 0 0 0 0 0 0 0 0 0 0 0 0 0 0 0 0 0 0	
Dec 20 vs. Oakland S 5 3 8 0-0 0-0 1 1 0 Dec 27 at Philadelphia S 6 0 6 0-0 0-0 0 0 0 Jan 3 vs. Kansas City S 10 1 11 0-0 0-0 0 0 0	Regular 2008 D Date Sep 8 Sep 14 Sep 21 Oct 12 Oct 20 Nov 2 Games 9 Dec 14 Dec 21 Dec 28 Regular 2009 D Sep 13 Sep 20 Sep 27 Oct 4	Season Totals Opponent at Oakland* vs. San Diego* vs. New Orleans* at Kansas City vs. Tampa Bay* vs. Jacksonville at New England vs. Miami)-13 at Carolina vs. Buffalo at San Diego Season Totals Opponent at Cincinnati* vs. Cleveland* at Oakland* vs. Dallas*	P/S S S S S S S S S S S S S S S S S S S	121 UT 4 5 15 5 13 8 8 13 7 83 7 83 TA UT 3 3 5 7 9	49 A 2 0 2 1 1 3 3 2 2 3 IN 1 1 2 20 2 2 1 2 2 2 2 2 2 2 2 2 2 2 2	170 ES TT 6 5 17 6 16 16 11 15 10 ACTIVE 4 4 9 103 ES TT 10 5 7 9	1-14 S-Yds. 1-9 0-0 0-0 0-0 0-0 0.5-4 0-0 0-0 0-0 2.5-13 S-Yds. 0-0 0-0 0-0 0-0 1-1	1-0 I-Yds. 0-0 0-0 0-0 0-0 0-0 0-0 0-0 0-0 0-0 0-	PBU 0 0 0 0 0 0 0 0 0 0 0 0 0 0 0 0 0 0 0	3 FF 0 0 0 0 0 0 0 0 0 0 0 0 0 0 0 0 0 0	FR 0 0 0 0 0 0 0 1 FR 0 0 0 1	
Dec 20 vs. Oakland S 5 3 8 0-0 0-0 1 1 0 Dec 27 at Philadelphia S 6 0 6 0-0 0-0 0 0 0 Jan 3 vs. Kansas City S 10 1 11 0-0 0-0 0 0 0	Regular 2008 D Date Sep 8 Sep 14 Sep 21 Sep 28 Oct 15 Oct 12 Oct 20 Nov 2 Games 9 Dec 14 Dec 21 Dec 28 Regular 2009 D Sep 27 Oct 4 Oct 11 Oct 19	Season Totals Opponent at Oakland* vs. San Diego* vs. New Orleans* at Kansas City vs. Tampa Bay* vs. Jacksonville at New England vs. Miami -13 at Carolina vs. Buffalo at San Diego Season Totals Opponent at Cincinnati* vs. Cleveland* at Oakland* vs. Dallas* vs. New England at San Diego ** ** ** ** ** ** ** ** ** ** ** ** *	P/S S S S S S S S S S S S S S S S S S S	121 UT 4 5 15 5 13 8 13 7 3 3 7 83 TA UT 3 5 7 9 9 4	49 A 2 0 2 2 1 3 3 2 2 3 IN 1 1 2 20 CKI	170 ES TT 6 5 17 6 16 11 15 10 ACTIVE 4 4 9 103 ES TT 10 5 7 9 10 5	1-14 S-Yds. 1-9 0-0 0-0 0-0 0-0 0-5-4 0-0 0-0 0-0 0-0 2.5-13 S-Yds. 0-0 0-0 1-1 0-0 1-1	1-0 I-Yds. 0-0 0-0 0-0 0-0 0-0 0-0 0-0 0-0 0-0 0-	PBU 0 0 0 0 0 0 0 0 0 0 0 0 0 0 0 0 0 0 0	3 FF 0 0 0 0 0 0 0 0 0 0 0 0 0 0 0 0 0 0	FR 0 0 0 0 0 0 0 0 0 1 1 FR 0 0 0 0 1 0 0 0 0 0 0 0 0 0 0 0 0 0 0	
Dec 20 vs. Oakland S 5 3 8 0-0 0-0 1 1 0 Dec 27 at Philadelphia S 6 0 6 0-0 0-0 0 0 0 Jan 3 vs. Kansas City S 10 1 11 0-0 0-0 0 0 0	Regular 2008 D Date Sep 8 Sep 14 Sep 21 Sep 28 Oct 5 Oct 12 Oct 20 Nov 2 Games 9 Dec 14 Dec 21 Dec 28 Sep 10 Sep 20 Oct 4 Oct 11 Oct 19 Nov 9	Season Totals Opponent at Oakland* vs. San Diego* vs. New Orleans* at Kansas City vs. Tampa Bay* vs. Jacksonville at New England vs. Miami 3-13 at Carolina vs. Buffalo at San Diego Season Totals Opponent at Cincinnati* vs. Cleveland* at Oakland* vs. Dallas* vs. Dallas* vs. New England* at San Diego* at Baltimore vs. Pittsburgh	P/S S S S S S S S S S S S S S S S S S S	121 TA UT 4 5 15 5 13 8 13 7 83 7 83 TA UT 3 5 7 9 4 8 4	49 A 2 0 0 2 1 1 3 3 3 2 2 3 3 1 N 1 1 2 2 20 CKI A 7 0 0 0 0 1 1 1 3 2 2	170 ES TT 6 5 17 6 16 11 15 10 ACTIVE 4 4 9 103 ES TT 10 5 7 9 10 15 11 6	1-14 S-Yds. 1-9 0-0 0-0 0-0 0-0 0-0 0-0 0-0 0-0 0-0 0	1-0 I-Yds. 0-0 0-0 0-0 0-0 0-0 0-0 0-0 0-0 0-0 0-	PBU 0 0 0 0 0 0 0 0 0 0 0 0 0 0 0 0 0 0 0	3 FF 0 0 0 0 0 0 0 0 0 0 0 0 0 0 0 0 0 0	FR 0 0 0 0 0 0 1 1 0 0 0 0 0 1 1 0 0 0 0	
Dec 20 vs. Oakland S 5 3 8 0-0 0-0 1 1 0 Dec 27 at Philadelphia S 6 0 6 0-0 0-0 0 0 0 Jan 3 vs. Kansas City S 10 1 11 0-0 0-0 0 0 0	Regular 2008 D Date Sep 8 Sep 14 Sep 21 Oct 12 Oct 20 Nov 2 Games 9 Dec 14 Dec 28 Regular 2009 D Date Sep 13 Sep 13 Sep 20 Sep 27 Oct 11 Oct 19 Nov 9 Nov 15 Nov 22	Season Totals Opponent at Oakland* vs. San Diego* vs. New Orleans* at Kansas City vs. Tampa Bay* vs. Jacksonville at New England vs. Miami -13 at Carolina vs. Buffalo at San Diego Season Totals Opponent at Cincinnati* vs. Cleveland* at Oakland* vs. Dallas* vs. New England* at San Diego* at Baltimore vs. Pittsburgh at Washington vs. Sn Diego vs. An Diego vs. Pittsburgh at Washington vs. Sn Diego vs. Pittsburgh at Washington vs. Sn Diego vs. Sn Diego vs. Sn Diego	P/S S S S S S S S S S S S S S S S S S S	121 UT 4 5 15 15 13 8 13 7 83 7 83 UT 3 5 7 9 4 4 7 5	49 A 2 0 2 1 1 3 3 3 2 2 3 1 1 1 2 2 20 CKI A 7 0 0 0 0 1 1 1 3 2 2 3 1 1	170 ES TT 6 5 17 6 16 11 15 10 ACTIVE 4 4 9 103 ES TT 10 5 7 9 10 6 11 6 10 6	1-14 S-Yds. 1-9 0-0 0-0 1-0 0-5-4 0-0 2.5-13 S-Yds. 0-0 0-0 1-1 0-0 1-1 0-0 1-1 0-0 0-5-4 0-0 0-5-4 0-0 0-0 0-5-4 0-0 0-0 0-5-4 0-0 0-0 0-5-4 0-0 0-0 0-0 0-5-4 0-0 0-0 0-0 0-5-4 0-0 0-0 0-0 0-5-4 0-0 0-0 0-0 0-0 0-0 0-0 0-0 0-0 0-0 0	1-0 I-Yds. 0-0 0-0 0-0 0-0 0-0 0-0 0-0 0-0 0-0 0-	PBU 0 0 0 0 0 0 0 0 0 0 0 0 0 0 0 0 0 0 0	FF 0 0 0 0 0 0 0 0 0 0 0 0 0 0 0 0 0 0	FR 0 0 0 0 0 0 1 1 FR 0 0 0 0 0 0 0 0 0 0 0 0 0 0 0 0 0 0	
	Regular 2008 D Date Sep 8 Sep 14 Sep 21 Oct 15 Oct 12 Oct 20 Nov 2 Games 9 Dec 14 Dec 28 Regular 2009 D Date Sep 13 Sep 20 Sep 27 Oct 4 Oct 11 Oct 19 Nov 1 Nov 9 Nov 1 Nov 9 Nov 15 Nov 22 Nov 22 Nov 22 Nov 26 Dec 6	Season Totals Opponent at Oakland* vs. San Diego* vs. New Orleans* at Kansas City vs. Tampa Bay* vs. Jacksonville at New England vs. Miami)-13 at Carolina at San Diego Season Totals ENVER (8-8) Opponent at Cincinnati* vs. Cleveland* at Oakland* vs. New England at San Diego season Totals Vs. New England at San Diego* at San Diego* at San Diego vs. New England* at San Diego* at San Diego vs. N.Y. Giants* at Kansas City*	P/S S S S S S S S S S S S S S S S S S S	121 UT 4 5 15 5 13 8 13 7 83 TA UT 3 3 5 7 9 9 4 8 4 7 5 2 8	49 A 2 0 2 1 1 3 3 3 2 2 3 IN 1 1 2 20 0 0 0 1 1 1 3 2 2 3 1 0 0 0 0 0 0 0 0 0 0 0 0 0 0 0 0 0 0	170 ES TT 6 5 17 6 16 11 15 10 ACTIVE 4 4 9 103 ES TT 10 5 7 9 10 6 10 6 10 6 2 8	1-14 S-Yds. 1-9 0-0 0-0 0-0 0-0 0.5-4 0-0 0-0 0-0 2.5-13 S-Yds. 0-0 0-0 0-1-1 0-0 0.5-4 0-0 0-0 0-0 0-0 0-0 0-0 0-0 0-0 0-0 0	1-0 I-Yds. 0-0 0-0 0-0 0-0 0-0 0-0 0-0 0-0 0-0 0-	PBU 0 0 0 0 0 0 0 0 0 0 0 0 0 0 0 0 0 0 0	FF 0 0 0 0 0 0 0 0 0 0 0 0 0 0 0 0 0 0	FR 0 0 0 0 0 0 1 1 FR 0 0 0 0 0 0 1 1 0 0 0 0 0 0 1 1 0 0 0 0 0 0 1 1 0 0 0 0 0 0 0 1 0 0 0 0 0 0 0 1 0	
	Regular 2008 D Date Sep 8 Sep 14 Sep 21 Oct 12 Oct 20 Nov 2 Games 9 Dec 14 Dec 21 Dec 28 Regular 2009 D Date Sep 13 Sep 20 Sep 27 Oct 11 Oct 11 Oct 19 Nov 1 Nov 9 Nov 15 Nov 22 Nov 26 Dec 13 Dec 27	Season Totals Opponent at Oakland* vs. San Diego* vs. New Orleans* at Kansas City vs. Tampa Bay* vs. Jacksonville at New England vs. Miami)-13 at Carolina vs. Buffalo at San Diego Season Totals Opponent at Cincinnati* vs. Cleveland* at Oakland* vs. New England at San Diego * vs. New England at San Diego vs. New England at San Diego vs. New England at Washington vs. San Diego vs. N.Y. Giants* at Kansas City* at Indianapolis vs. Oakland vs. Oakland at Philadelphia	16/16 P/S S S S S S S S S S S S S S S S S S	121 UT 4 5 15 5 13 8 13 7 83 7 83 5 7 83 5 7 9 9 4 4 7 7 9 9 4 8 8 8 8 8 8 8 8 8 8 8 8 8	49 A 2 0 2 1 3 3 2 2 2 2 2 2 2 4 7 0 0 0 1 1 1 2 2 2 1 3 3 2 2 3 3 1 1 1 1 1 1 1 1 1 1 1 1 1	170 ES TT 6 5 17 6 16 11 15 10 ACTIVE 4 4 9 103 ES TT 10 5 7 9 10 6 10 6 2 8 8 8 8 8 6	1-14 S-Yds. 1-9 0-0 0-0 1-0 0-5-4 0-0 0-0 2.5-13 S-Yds. 0-0 0-0 1-1 0-0 1-11 0-0 1-11 0-0 0-5-4 0-0 0-0 0-0 0-0 0-0 0-0 0-0 0-0 0-0 0	1-0 I-Yds. 0-0 0-0 0-0 0-0 0-0 0-0 0-0 0-0 0-0 0-	PBU 0 0 0 0 0 0 0 0 0 0 0 0 0 0 0 0 0 0 0	FF 0 0 0 0 0 0 0 0 0 0 0 0 0 0 0 0 0 0	FR 0 0 0 0 0 0 1 1 0 0 0 0 0 1 0 0 0 0 0	

DID YOU KNOW?

The Broncos have had at least one player selected to the Pro Bowl during each of the last 29 seasons (since 1981).



JAMAL WILLIAMS

6-3 • 348 • 13TH YR. • OKLAHOMA STATE

BORN: April 28, 1976, in Washington

HIGH SCHOOL: Archbishop Carroll High School, Washington

Acquired: Free Agent, 2010

NFL YEAR: 13th • YEAR WITH BRONCOS: 1st

NFL GAMES PLAYED/STARTED: 148/122 • POSTSEASON: 7/7

DEFENSIVE LINE

WILLIAMS AT A GLANCE:

- A 13th-year defensive lineman who spent his first 12 NFL seasons with San Diego, where he was a three-time Pro Bowl selection and two-time first-team All-Pro who was named to the Chargers' 50th anniversary team.
- Tied for third among NFL interior defensive linemen with three Pro Bowl selections since 2005 ('05-07) and tied for second at his position with two first-team Associated Press All-Pro honors during that time ('05-06).
- Pro Bowl Selections (3)
 2005-07

 All-Pro (First Team) (2)
 2005-06

 All-Pro (Second Team)
 2004

76's TROPHY CASE

- Part of a San Diego defense that ranked among the NFL's top six in yards per carry six times and placed among the league's top seven in rushing yards per game seven times during his 12 seasons with the franchise.
- Finished his Chargers career trailing only linebacker Junior Seau in games played (155) by a defensive player in club history.
- Started at least 10 games in a season eight times and appeared in all 16 games five times during his NFL career.
- Opened all 16 games for San Diego in 2005, earning first-team All-Pro and Pro Bowl honors after helping the Chargers' defense lead the NFL in rushing yards per game (84.3) and place second in the league in yards per carry (3.5).
- Earned first-team All-Big 12 Conference honors as a senior at Oklahoma State University, where he recorded 117 tackles and 9.5 sacks during his collegiate career.
- Joined the Broncos as free agent on March 9, 2010.
- Selected by San Diego in the second round of the 1998 Supplemental Draft.

<u>CAREER TRANSACTIONS:</u> Signed by San Diego as a draft choice 8/7/98; Placed on injured reserve (knee) by San Diego 10/3/01; Placed on injured reserve (ankle) by San Diego 12/4/02: Placed on injured reserve (triceps) by San Diego 9/19/09; Released by San Diego 3/4/10; Signed by Denver as a free agent 3/9/10.

2009: Williams started San Diego's season opener at Oak. (9/14) and had four tackles (3 solo) before he was placed on injured reserve (triceps) on Sept. 19.

2008: Williams played all 16 games (15 starts) for the Chargers, totaling 67 tackles (41 solo), 1.5 sacks (5 yds.) and three pass breakups... Started both playoff games and had 12 tackles (6 solo)... Named the Chargers' co-MVP, Defensive Player of the Year and Lineman of the Year.

2007: Williams started all 13 games played for the Chargers, registering 53 tackles (34 solo), two pass breakups, one forced fumble and one fumble recovery... Named to his third Pro Bowl... Started all three playoff contests for San Diego and contributed 12 tackles (4 solo).

2006: Williams started all 16 games for San Diego, registering a career-high 84 tackles (44 solo), two sacks (11 yds.) and two pass breakups... Named to his second Pro Bowl and picked up first-team All-Pro honors from the Associated Press, *The Sporting News* and *USA Today*... Named the Chargers' co-Lineman of the Year... Helped San

Wı	LLIAMS ONE O	F NFL'S ELITE
	MOST PRO BOWL SELL	
1.	Player Casey Hampton, Pit.	No. 4
3.	Kevin Williams, Min. Jamal Williams, S.D. Tommie Harris, Chi.	3 3
	Pat Williams, Min.	3

MOST 1ST-TEAM AP ALL-PRO SELECTIONS, 2005-09, NFL INTERIOR DEFENSIVE LINEMEN

	i iayoi	140
1.	Kevin Williams, Min.	4
2.	Jamal Williams, S.D.	2
	Albert Haynesworth, Was./Ten.	2
4.	Jay Ratliff, Dal.	1

INTERIOR DEFENSIVE LINEMEN

Diego rank seventh in the NFL in rushing yards per game (100.8)... Chosen as the AFC Defensive Player of the Week vs. Pit. (10/8) after his team-high eight tackles (5 solo) and a sack helped limit the defending Super Bowl champions to 68 rushing yards... Recorded a career-high 12 tackles (3 solo) vs. Cle. (11/5)... Had three tackles in an AFC Divisional Playoff Game vs. N.E. (1/14).

2005: Williams started all 16 games for San Diego, registering 53 tackles (40 solo), four pass breakups and one fumble recovery... Named to his first career Pro Bowl... Selected as a first-team All-Pro by the Associated Press, *The Sporting News* and ESPN.com... Chosen as the Chargers' Defensive Player of the Year and Lineman of the Year... Helped San Diego rank first in the league in rushing yards per game (84.3) and second in yards per carry (3.5).

2004: Williams started all 15 games he played for the Chargers, totaling 32 tackles (25 solo), a career-high four sacks (16 yds.) and four pass breakups... Named a first alternate for the Pro Bowl and picked up second-team All-Pro honors from the Associated Press and *Football Digest.*.. Selected to *USA Today*'s All-Joe Team and was chosen as San Diego's Defensive Player of the Year and Lineman of the Year... Helped the Chargers rank third in the league in rushing yards per game (81.7) and sixth in rushing yards per carry (3.7)... Added two tackles in an AFC Wild Card Game vs. NYJ (1/8).

2003: Williams played 15 games (15 starts) for San Diego and had 33 tackles (24 solo), one sack, one pass breakup and one forced fumble... Missed his only game at Det. (12/7)... Had a season-high four tackles vs. G.B. (12/14).

2002: Williams saw time in 12 games (10 starts) for the Chargers, posting 24 tackles (20 solo), 2.5 sacks (11 yds.), two pass breakups and one forced fumble... Named his team's recipient of the Ed Block Courage Award after missing 13 games a year earlier with a knee injury... Placed on injured reserve (ankle) on Dec. 4.

2001: Williams started all three games he played and had two tackles (2 solo) and one fumble recovery before the Chargers placed him on injured reserve (knee) on Oct. 3.

2000: Williams started all 16 games for the first time in his career with San Diego, totaling 53 tackles (46 solo), one sack (6 yds.), one pass breakup and one forced fumble... Helped the Chargers rank second in the league in yards per carry (3.0) and fourth in rushing yards per game (88.9).

1999: Williams played all 16 games (2 starts) for the Chargers and finished the year with 26 tackles (22 solo), one sack (3 yds.) and two pass breakups... Saw time on a San Diego defense that led the league in yards per carry (3.1) and placed third in the NFL in rushing yards per game (82.6).

1998: Selected by the Chargers in the second round of the 1998 Supplemental Draft, Williams played nine games (0 starts) for San Diego as a rookie and had six tackles (5 solo), one interception (14 yds.) and one pass breakup... Scored his first NFL touchdown on a 14-yard interception return at Sea. (12/13).

<u>COLLEGE:</u> Williams played at Oklahoma State University in 1995 and '97, finishing his career at the school with 117 tackles and 9.5 sacks... Earned first-team All-Big 12 Conference honors as a senior... Spent the 1996 season at Kemper Military School in Boonville. Mo.

<u>PERSONAL:</u> Williams received All-America honors from *SuperPrep* as a senior at Archbishop Carroll High School in Washington... Oldest of seven boys and was raised by Harriet, a single parent who spent many years working as a correctional officer at a juvenile facility in Louisville, Ky.... He and his wife, Surel, have two daughters (Joy and Jasmine)... Jamal Williams was born on April 28, 1976, in Washington.

	,														
		,	WIL	LIAI	VIS'	REC	GULAF	R SEA	102	V R	EC	ORD			
Year	Club	G	S	UT	Α	TT	S-Yds.	I-Yds.	PBU	FF	FR	TD-Int.	TD-FR	S	Pts.
1998	San Diego	9	0	5	1	6	0-0	1-14	1	0	0	1	0	0	6
1999	San Diego	16	2	22	4	26	1-3	0-0	2	0	0	0	0	0	0
2000	San Diego	16	16	46	7	53	1-6	0-0	1	1	0	0	0	0	0
2001	San Diego	3	3	2	0	2	0-0	0-0	0	0	1	0	0	0	0
2002	San Diego	12	10	20	4	24	2.5-11	0-0	2	1	0	0	0	0	0
2003	San Diego	15	15	24	9	33	1-0	0-0	1	1	0	0	0	0	0
2004	San Diego	15	15	25	7	32	4-16	0-0	4	0	0	0	0	0	0
2005	San Diego	16	16	40	13	53	0-0	0-0	4	0	1	0	0	0	0
2006	San Diego	16	16	44	40	84	2-11	0-0	2	0	0	0	0	0	0
2007	San Diego	13	13	34	19	53	0-0	0-0	2	1	1	0	0	0	0
2008	San Diego	16	15	41	26	67	1.5-5	0-0	3	0	0	0	0	0	0
2009	San Diego	1	1	3	1	4	0-0	0-0	0	0	0	0	0	0	0
CARE	ER TOTALS	148	122	306	131	437	13-52	1-14	22	4	3	1	0	O	6

ADDITIONAL STATISTICS: Returned an interception 14 yards for a touchdown at Seattle (12/13/98).

			W	TLLI	AM	s' P	OSTS	EASC	ON R	EC	OR	D			
Year	Club	G	S	UT	Α	TT	S-Yds.	I-Yds.	PBU	FF	FR	TD-Int.	TD-FR	S	Pts.
2004	San Diego	1	1	2	0	2	0-0	0-0	0	0	0	0	0	0	0
2006	San Diego	1	1	3	0	3	0-0	0-0	0	0	0	0	0	0	0
2007	San Diego	3	3	4	8	12	0-0	0-0	0	0	0	0	0	0	0
2008	San Diego	2	2	6	6	12	0-0	0-0	0	0	0	0	0	0	0
2009	San Diego					RE	SERVE/INJ	IURED (TF	RICEPS)						
CARE	R TOTALS	7	7	15	14	29	0-0	0-Ò	0 '	0	0	0	0	0	0

WILLIAMS' SINGLE-GAME HIGHS

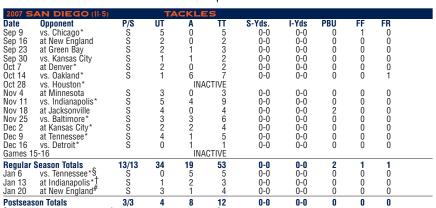
(Postseason in parentheses)

Sacks — 2 vs. Jacksonville, 10/10/04 (none). Sack yards — 9 vs. Denver, 12/5/04 (none). Interceptions — 1 at Seattle, 12/13/98 (none). Interception return yards — 14t at Seattle, 12/13/98 (none).

	JAMA	L WI	LLIAN	ИS' C	ARE	ER GA	ME-E	BY-GA	ME		
				,	ies aster	risked)					
1998 5		D (0		CKLE	5	0.1/1	LWI	DDU	-	ED	
Date Sep 6	Opponent vs. Buffalo*	P/S P	UT 2	A 0	TT 2	S-Yds . 0-0	I-Yds 0-0	PBU 0	FF 0	FR 0	
Sep 13	at Tennessee*	P	ō	Ö	ō	0-0	0-0	Ö	ŏ	Ö	
Sep 20	at Kansas City	P	0	0	0	0-0	0-0	0	0	0	
Sep 27 Oct 4	vs. N.Y. Giants	P P	0	1 0	1 0	0-0 0-0	0-0 0-0	0	0	0	
Games 6	vs. Indianapolis S-11	г	U		CTIVE	0-0	0-0	U	U	U	
Nov 29	vs. Denver	Р	1	0	1	0-0	0-0	0	0	0	
Dec 6	at Washington	P	1	0	1	0-0	0-0	0	0	0	
Dec 13 Dec 20	at Seattle vs. Oakland	P P	1 0	0	1 0	0-0 0-0	1-14 0-0	1 0	0	0	
Dec 27	at Arizona		U		CTIVE	0 0	0 0	0	U	U	
Regular	Season Totals	9/0	5	1	6	0-0	1-14	1	0	0	
	AN DIEGO (8-8)	D/0		CKLE	5	0.14-	I V-I-	DDU	FF	ED	
Date Sep 19	Opponent at Cincinnati*	P/S P	UT 3	A 0	TT 3	S-Yds . 0-0	I-Yds 0-0	PBU 0	FF 0	FR 0	
Sep 26	vs. Indianapolis	Ρ̈́	1	Ö	1	0-0	0-0	Ö	ő	0	
Oct 3	vs. Kansas City*	Р	2	0	2	0-0	0-0	0	0	0	
Oct 10	at Detroit*	P	1	0	1	0-0	0-0	0	0	0	
Oct 17 Oct 24	vs. Seattle* vs. Green Bay	P P	1 0	1 0	2 0	0-0 0-0	0-0 0-0	0	0	0 0	
Oct 31	at Kansas City	P	2	0	2	0-0	0-0	0	0	0	
Nov 7	vs. Denver	Р	0	0	0	0-0	0-0	0	0	0	
Nov 14	at Oakland	P	2	1	3	0-0	0-0	0	0	0	
Nov 21 Nov 28	vs. Chicago at Minnesota	P S	1 2	0 1	1 3	0-0 0-0	0-0 0-0	0	0	0 0	
Dec 5	vs. Cleveland*	S	1	0	ა 1	0-0	0-0	0	0	0	
Dec 12	at Seattle*	Р	0	0	0	0-0	0-0	1	0	0	
Dec 19	at Miami	P	3	0	3	0-0	0-0	1	0	0	
Dec 26 Jan 2	vs. Oakland* at Denver*	P P	2 1	0 1	2	0-0 1-3	0-0 0-0	0	0	0	
	Season Totals	16/2	22	4	26	1-3	0-0	2	0	0	
	SAN DIEGO (1-15)	10/2			5	10	0.0				
Date	Opponent	P/S	UŢ	Ą	ΤŢ	S-Yds.	I-Yds	PBU	FF	FR	
Sep 3	at Oakland	S	1	1	2	0-0	0-0	0	1	0	
				9			0-0				
Sep 10 Sep 17	vs. New Orleans at Kansas City	S S	4 1	2	6 1	0-0 0-0	0-0 0-0	0	0	0	
Sep 10 Sep 17 Sep 24	at Kansas City vs. Seattle	\$ \$ \$	4 1 1	2 0 0	6 1 1	0-0 0-0 0-0	0-0 0-0 0-0	0 0 0	0 0 0	0 0 0	
Sep 17 Sep 24 Oct 1	at Kansas City vs. Seattle at St. Louis	\$ \$ \$	1 1 1	0 0 0	1 1 1	0-0 0-0 0-0	0-0 0-0 0-0	0 0 0	0 0 0	0 0 0	
Sep 17 Sep 24 Oct 1 Oct 8	at Kansas City vs. Seattle at St. Louis vs. Denver	S S S S	1 1 1 6	0 0 0	1 1 1 6	0-0 0-0 0-0 0-0	0-0 0-0 0-0 0-0	0 0 0	0 0 0	0 0 0 0	
Sep 17 Sep 24 Oct 1 Oct 8 Oct 15	at Kansas City vs. Seattle at St. Louis vs. Denver at Buffalo	5555555	1 1 1 6 1	0 0 0 0	1 1 1 6 1	0-0 0-0 0-0 0-0 0-0	0-0 0-0 0-0 0-0 0-0	0 0 0 0	0 0 0 0	0 0 0 0	
Sep 17 Sep 24 Oct 1 Oct 8	at Kansas City vs. Seattle at St. Louis vs. Denver	5555555555	1 1 1 6 1 1 4	0 0 0 0 0 0	1 1 6 1 1 6	0-0 0-0 0-0 0-0	0-0 0-0 0-0 0-0	0 0 0 0 0	0 0 0 0 0	0 0 0 0 0 0	
Sep 17 Sep 24 Oct 1 Oct 8 Oct 15 Oct 29 Nov 5 Nov 12	at Kansas City vs. Seattle at St. Louis vs. Denver at Buffalo vs. Oakland at Seattle vs. Miami	50000000000	1 1 6 1 1 4 3	0 0 0 0 0 0 2	1 1 6 1 1 6 3	0-0 0-0 0-0 0-0 0-0 0-0 0-0 0-0	0-0 0-0 0-0 0-0 0-0 0-0 0-0	0 0 0 0 0 0	0 0 0 0 0 0	0 0 0 0 0 0	
Sep 17 Sep 24 Oct 1 Oct 8 Oct 15 Oct 29 Nov 5 Nov 12 Nov 19	at Kansas City vs. Seattle at St. Louis vs. Denver at Buffalo vs. Oakland at Seattle vs. Miami at Denver	%%%%%%%%%%%	1 1 1 6 1 1 4 3 4	0 0 0 0 0 0 2 0	1 1 6 1 1 6 3 4	0-0 0-0 0-0 0-0 0-0 0-0 0-0 0-0 1-6	0-0 0-0 0-0 0-0 0-0 0-0 0-0 0-0	0 0 0 0 0 0 0	0 0 0 0 0 0 0	0 0 0 0 0 0 0	
Sep 17 Sep 24 Oct 1 Oct 8 Oct 15 Oct 29 Nov 5 Nov 12 Nov 19 Nov 26	at Kansas City vs. Seattle at St. Louis vs. Denver at Buffalo vs. Oakland at Seattle vs. Miami at Denver vs. Kansas City*	%%%%%%%%%%%	1 1 1 6 1 1 4 3 4 6	0 0 0 0 0 0 2	1 1 6 1 1 6 3 4 6	0-0 0-0 0-0 0-0 0-0 0-0 0-0 0-0	0-0 0-0 0-0 0-0 0-0 0-0 0-0	0 0 0 0 0 0	0 0 0 0 0 0	0 0 0 0 0 0	
Sep 17 Sep 24 Oct 1 Oct 8 Oct 15 Oct 29 Nov 5 Nov 12 Nov 19 Nov 26 Dec 3 Dec 10	at Kansas City vs. Seattle at St. Louis vs. Denver at Buffalo vs. Oakland at Seattle vs. Miami at Denver	555555555555555555555555555555555555555	1 1 1 6 1 1 4 3 4 6 3 3	0 0 0 0 0 0 2 0 0 0	1 1 1 6 1 1 6 3 4 6 3 5	0-0 0-0 0-0 0-0 0-0 0-0 0-0 1-6 0-0 0-0	0-0 0-0 0-0 0-0 0-0 0-0 0-0 0-0 0-0 0-0	0 0 0 0 0 0 0 0 0	0 0 0 0 0 0 0 0	0 0 0 0 0 0 0 0	
Sep 17 Sep 24 Oct 1 Oct 8 Oct 15 Oct 29 Nov 5 Nov 12 Nov 19 Nov 26 Dec 3 Dec 10 Dec 17	at Kansas City vs. Seattle at St. Louis vs. Denver at Buffalo vs. Oakland at Seattle vs. Miami at Denver vs. Kansas City* vs. San Francisco at Baltimore at Carolina	<i>๛๛๛๛๛๛๛๛๛๛</i>	1 1 6 1 1 4 3 4 6 3 3 3	0 0 0 0 0 0 2 0 0 0	1 1 1 6 1 1 6 3 4 6 3 5 3	0-0 0-0 0-0 0-0 0-0 0-0 0-0 1-6 0-0 0-0	0-0 0-0 0-0 0-0 0-0 0-0 0-0 0-0 0-0 0-0	0 0 0 0 0 0 0 0 0	0 0 0 0 0 0 0 0	0 0 0 0 0 0 0 0	
Sep 17 Sep 24 Oct 1 Oct 8 Oct 15 Oct 29 Nov 5 Nov 12 Nov 19 Nov 26 Dec 3 Dec 10 Dec 17 Dec 24	at Kansas City vs. Seattle at St. Louis vs. Denver at Buffalo vs. Oakland at Seattle vs. Miami at Denver vs. Kansas City* vs. San Francisco at Baltimore at Carolina vs. Pittsburgh		1 1 6 1 1 4 3 4 6 3 3 3 4	0 0 0 0 0 0 2 0 0 0 0 0	1 1 1 6 1 1 6 3 4 6 3 5 3 4	0-0 0-0 0-0 0-0 0-0 0-0 0-0 1-6 0-0 0-0 0-0	0-0 0-0 0-0 0-0 0-0 0-0 0-0 0-0 0-0 0-0	0 0 0 0 0 0 0 0 0 0	0 0 0 0 0 0 0 0	0 0 0 0 0 0 0 0 0	
Sep 17 Sep 24 Oct 1 Oct 8 Oct 15 Oct 29 Nov 5 Nov 12 Nov 19 Dec 3 Dec 10 Dec 17 Dec 24 Regular	at Kansas City vs. Seattle at St. Louis vs. Denver at Buffalo vs. Oakland at Seattle vs. Miami at Denver vs. Kansas City* vs. San Francisco at Baltimore at Carolina vs. Pittsburgh Season Totals	<i>๛๛๛๛๛๛๛๛๛๛</i>	1 1 6 1 1 4 3 4 6 3 3 3	0 0 0 0 0 0 0 2 0 0 0 0 0 2 0 0 0 0 0 0	1 1 1 6 1 1 6 3 4 6 3 5 3	0-0 0-0 0-0 0-0 0-0 0-0 0-0 1-6 0-0 0-0	0-0 0-0 0-0 0-0 0-0 0-0 0-0 0-0 0-0 0-0	0 0 0 0 0 0 0 0 0	0 0 0 0 0 0 0 0	0 0 0 0 0 0 0 0	
Sep 17 Sep 24 Oct 1 Oct 8 Oct 15 Oct 29 Nov 5 Nov 19 Nov 26 Dec 3 Dec 10 Dec 17 Dec 24 Regular 2001 S Date	at Kansas City vs. Seattle at St. Louis vs. Denver at Buffalo vs. Oakland at Seattle vs. Miami at Denver vs. Kansas City* vs. San Francisco at Baltimore at Carolina vs. Pittsburgh Season Totals AN DIEGO (5.11) Opponent	\$ \$ \$ \$ \$ \$ \$ \$ \$ \$ \$ \$ \$ \$ \$ \$ \$ \$ \$	1 1 1 6 1 1 4 3 4 6 3 3 3 4 4 4 6 0 1 1 1	0 0 0 0 0 0 0 0 0 0 0 0 0 0 0 0 0 0 0	1 1 1 6 1 1 6 3 4 6 3 5 3 4 5 7 7	0-0 0-0 0-0 0-0 0-0 0-0 0-0 0-0 0-0 0-0	0-0 0-0 0-0 0-0 0-0 0-0 0-0 0-0 0-0 0-0	0 0 0 0 0 0 0 0 0 0 0 0	0 0 0 0 0 0 0 0 0 0 0 0	0 0 0 0 0 0 0 0 0 0 0 0	
Sep 17 Sep 24 Oct 1 Oct 8 Oct 15 Oct 29 Nov 19 Nov 19 Nov 26 Dec 3 Dec 10 Dec 17 Dec 24 Regular 2001 Sep 99	at Kansas City vs. Seattle at St. Louis vs. Denver at Buffalo vs. Oakland at Seattle vs. Miami at Denver vs. Kansas City* vs. San Francisco at Baltimore at Carolina vs. Pittsburgh Season Totals AN DIEGO (5.11) Opponent vs. Washington*	\$ \$ \$ \$ \$ \$ \$ \$ \$ \$ \$ \$ \$ \$ \$ \$ \$ \$ \$	1 1 1 6 1 1 1 4 4 3 3 4 6 3 3 3 4 4 6 0 1 1 1 1 1 1 1 1 1 1 1 1 1 1 1 1 1 1	0 0 0 0 0 0 0 0 0 0 0 0 0 0 0 0 0 0 0	1 1 1 6 1 1 6 3 4 6 3 5 3 4 5 3 4 5	0-0 0-0 0-0 0-0 0-0 0-0 0-0 1-6 0-0 0-0 0-0 0-0 1-6	0-0 0-0 0-0 0-0 0-0 0-0 0-0 0-0 0-0 0-0	0 0 0 0 0 0 0 0 0 0 0 0 0 1	0 0 0 0 0 0 0 0 0 0 0 0	0 0 0 0 0 0 0 0 0 0 0 0 0 0 0 0 0 0 0	
Sep 17 Sep 24 Oct 1 Oct 8 Oct 15 Oct 29 Nov 5 Nov 12 Nov 19 Nov 26 Dec 3 Dec 10 Dec 17 Dec 24 Regular Sep 9 Sep 9 Sep 3 Sep 30	at Kansas City vs. Seattle at St. Louis vs. Denver at Buffalo vs. Oakland at Seattle vs. Miami at Denver vs. Kansas City* vs. San Francisco at Baltimore at Carolina vs. Pittsburgh Season Totals AN DIEGO (5-11) Opponent vs. Washington* at Dallas* vs. Cincinnati*	\$ \$ \$ \$ \$ \$ \$ \$ \$ \$ \$ \$ \$ \$ \$ \$ \$ \$ \$	1 1 1 6 1 1 4 3 4 6 3 3 3 4 4 4 0 0 0 0 0 0 0 0 0 0 0 0 0 0	0 0 0 0 0 0 0 2 0 0 0 0 0 0 0 0 0 0 0 0	1 1 1 6 1 1 1 6 3 4 6 3 5 3 4 5 3 4 5 5 7 7 8 7 8 9 7 8 9 7 8 9 7 8 9 8 9 7 8 9 7 8 9 8 9	0-0 0-0 0-0 0-0 0-0 0-0 0-0 0-0 0-0 0-0	0-0 0-0 0-0 0-0 0-0 0-0 0-0 0-0 0-0 0-0	0 0 0 0 0 0 0 0 0 0 0 0	0 0 0 0 0 0 0 0 0 0 0 0	0 0 0 0 0 0 0 0 0 0 0 0	
Sep 17 Sep 24 Oct 1 Oct 8 Oct 29 Nov 5 Nov 12 Nov 19 Dec 3 Dec 17 Dec 24 Regular 2001 S Sep 9 Sep 23 Sep 30 Oct 7	at Kansas City vs. Seattle at St. Louis vs. Denver at Buffalo vs. Oakland at Seattle vs. Miami at Denver vs. Kansas City* vs. San Francisco at Baltimore at Carolina vs. Pittsburgh Season Totals AN DIEGO (S.II) Opponent vs. Washington* at Dallas* vs. Cincinnati* at Cieveland	\$ 9 9 9 9 9 9 9 9 9 9 9 9 9 9 9 9 9 9 9	1 1 1 6 1 1 4 3 3 4 6 3 3 3 4 4 4 0 0 0 0 0 0 0 0 0 0 0 0 0 0	0 0 0 0 0 0 2 0 0 0 0 2 0 0 0 7	1 1 1 6 1 1 6 3 4 6 3 5 3 4 5 7 7 7 8 8 8 9 9 9 9 9 9 9 9 9 9 9 9 9 9	0-0 0-0 0-0 0-0 0-0 0-0 0-0 0-0 0-0 0-0	0-0 0-0 0-0 0-0 0-0 0-0 0-0 0-0 0-0 0-0	0 0 0 0 0 0 0 0 0 0 0 0 0 0 0 0 0 0 0	0 0 0 0 0 0 0 0 0 0 0 0 0	0 0 0 0 0 0 0 0 0 0 0 0 0 0 0 0 0 0	
Sep 17 Sep 24 Oct 18 Oct 18 Oct 29 Nov 5 Nov 12 Nov 19 Nov 26 Dec 3 Dec 17 Dec 24 Regular 2001 Sep 9 Sep 23 Sep 30 Oct 7 Regular	at Kansas City vs. Seattle at St. Louis vs. Denver at Buffalo vs. Oakland at Seattle vs. Miami at Denver vs. Kansas City* vs. San Francisco at Baltimore at Carolina vs. Pittsburgh Season Totals AN DIEGO (S-II) Opponent vs. Washington* at Dallas* vs. Cincinnati* at Cleveland Season Totals	\$ \$ \$ \$ \$ \$ \$ \$ \$ \$ \$ \$ \$ \$ \$ \$ \$ \$ \$	1 1 1 6 1 1 4 3 3 4 6 6 3 3 3 4 4 4 0 0 0 0 0 0 0 0 0 0 0 0 0 0	0 0 0 0 0 2 0 0 0 0 2 0 0 0 0 7 7	1 1 1 6 1 1 1 6 3 4 6 3 5 3 4 5 3 4 5 5 7 7 8 7 8 9 7 8 9 7 8 9 7 8 9 8 9 7 8 9 7 8 9 8 9	0-0 0-0 0-0 0-0 0-0 0-0 0-0 0-0 0-0 0-0	0-0 0-0 0-0 0-0 0-0 0-0 0-0 0-0 0-0 0-0	0 0 0 0 0 0 0 0 0 0 0 0 0 0 0 0 0	0 0 0 0 0 0 0 0 0 0 0 0	0 0 0 0 0 0 0 0 0 0 0 0 0 0 0 0 0 0 0	
Sep 17 Sep 24 Oct 1 Oct 8 Oct 129 Nov 5 Nov 12 Nov 19 Nov 26 Dec 3 Dec 10 Dec 17 Dec 24 Regular Z001 Sep 9 Sep 23 Oct 7 Regular Z002 Sep 20 Date	at Kansas City vs. Seattle at St. Louis vs. Denver at Buffalo vs. Oakland at Seattle vs. Miami at Denver vs. Kansas City* vs. San Francisco at Baltimore at Carolina vs. Pittsburgh Season Totals AN DIEGO (5-II) Opponent vs. Washington* at Cleveland Season Totals AN DIEGO (8-8) Opponent Opponent Season Totals	\$ \$ \$ \$ \$ \$ \$ \$ \$ \$ \$ \$ \$ \$ \$ \$ \$ \$ \$	1 1 1 6 6 1 1 4 3 3 4 4 6 6 3 3 3 4 4 4 4 6 6 7 1 1 1 1 1 1 1 1 1 1 1 1 1 1 1 1 1	0 0 0 0 0 0 0 0 0 0 0 0 0 0 0 0 0 0 0	1 1 1 6 1 1 6 3 4 6 3 3 4 5 3 4 5 3 4 5 3 2 2 2 2 2 2 2 2 3 3 3 4 3 3 4 5 3 2 3 2 3 2 3 2 3 2 3 3 3 3 3 3 3 3 3	0-0 0-0 0-0 0-0 0-0 0-0 0-0 0-0 0-0 0-0	0-0 0-0 0-0 0-0 0-0 0-0 0-0 0-0 0-0 0-0	0 0 0 0 0 0 0 0 0 0 0 0 0 0 0 0 0 0 0	0 0 0 0 0 0 0 0 0 0 0 0 0 0 0 0 0 0 0	0 0 0 0 0 0 0 0 0 0 0 0 0 0 0 0 0 0 0	
Sep 17 Sep 24 Oct 1 Oct 8 Oct 129 Nov 5 Nov 12 Nov 19 Nov 26 Dec 3 Dec 10 Dec 17 Dec 24 Regular 2001 S Sep 33 Oct 7 Regular 2002 S Date Sen 8	at Kansas City vs. Seattle at St. Louis vs. Denver at Buffalo vs. Oakland at Seattle vs. Miami at Denver vs. Kansas City* vs. San Francisco at Baltimore at Carolina vs. Pittsburgh Season Totals AN DIEGO (S-II) Opponent vs. Washington* at Dallas* vs. Cincinnati* at Cleveland Season Totals AN DIEGO (S-II) Opponent at Cincinnati* at Cincinnati*	\$ \$ \$ \$ \$ \$ \$ \$ \$ \$ \$ \$ \$ \$ \$ \$ \$ \$ \$	1 1 1 6 1 1 4 3 3 4 4 6 6 3 3 3 4 4 4 6 0 0 0 0 0 0 0 0 0 0 0 0 0 0 0 0	0 0 0 0 0 0 0 0 0 0 0 0 0 0 0 0 0 0 0	1 1 1 6 1 1 6 3 4 6 3 3 4 5 3 4 5 3 4 5 3 2 2 2 2 2 2 2 2 3 3 3 4 3 3 4 5 3 2 3 2 3 2 3 2 3 2 3 3 3 3 3 3 3 3 3	0-0 0-0 0-0 0-0 0-0 0-0 0-0 0-0 0-0 0-0	0-0 0-0 0-0 0-0 0-0 0-0 0-0 0-0 0-0 0-0	0 0 0 0 0 0 0 0 0 0 0 0 0 0 0 0 0 0 0	0 0 0 0 0 0 0 0 0 0 0 0 0 0 0 0 0 0 0	0 0 0 0 0 0 0 0 0 0 0 0 0 0 0 0 0 0 0	
Sep 17 Sep 24 Oct 1 Oct 8 Oct 129 Nov 5 Nov 12 Nov 19 Nov 26 Dec 3 Dec 10 Dec 17 Dec 24 Regular 2001 S Sep 33 Oct 7 Regular 2002 S Date Sen 8	at Kansas City vs. Seattle at St. Louis vs. Denver at Butfalo vs. Oakland at Seattle vs. Milami at Denver vs. Kansas City* vs. San Francisco at Baltimore at Carolina vs. Pittsburgh Season Totals AN DIEGO (5-11) Opponent vs. Washington* at Cleveland Season Totals Opponent at Cincinnati* at Cleveland Season Totals Opponent at Cincinnati* vs. Houston*	\$ \$ \$ \$ \$ \$ \$ \$ \$ \$ \$ \$ \$ \$ \$ \$ \$ \$ \$	1 1 1 6 1 1 4 4 6 3 3 3 4 4 6 0 2 PLACED 0 2 2 PLACED 0 2	0 0 0 0 0 0 0 0 0 0 0 0 0 0 0 0 0 0 0	1 1 1 6 1 1 6 3 3 4 6 6 3 5 3 4 4 5 3 5 3 4 4 5 3 5 5 3 4 5 5 3 5 5 5 5	0-0 0-0 0-0 0-0 0-0 0-0 0-0 0-0 0-0 0-0	0-0 0-0 0-0 0-0 0-0 0-0 0-0 0-0 0-0 0-0	0 0 0 0 0 0 0 0 0 0 0 0 0 0 0 0 0 0 0	0 0 0 0 0 0 0 0 0 0 0 0 0 0 0 0 0 0 0	0 0 0 0 0 0 0 0 0 0 0 0 0 0 0 0 0 0 0	
Sep 17 Sep 24 Oct 1 Oct 8 Oct 129 Nov 5 Nov 12 Nov 19 Nov 26 Dec 3 Dec 17 Dec 24 Regular 2001 S Sep 33 Sep 30 Oct 7 Regular 2002 S Date Sep 15 Sep 22 Sep 29	at Kansas City vs. Seattle at St. Louis vs. Denver at Buffalo vs. Oakland at Seattle vs. Miami at Denver vs. Kansas City* vs. San Francisco at Baltimore at Carolina vs. Pittsburgh Season Totals AN DIEGO (5-11) Opponent vs. Washington* at Dallas* vs. Cincinnati* at Cleveland Season Totals AN DIEGO (5-3) Opponent vs. Washington* at Arizona' vs. Houston* at Arizona' vs. Houston* at Arizona' vs. New England*	\$ \$ \$ \$ \$ \$ \$ \$ \$ \$ \$ \$ \$ \$ \$ \$ \$ \$ \$	1 1 1 6 1 1 4 4 3 3 4 4 6 3 3 3 3 4 4 0 0 0 0 0 0 0 0 0 0 0 0 0 0	0 0 0 0 0 0 0 0 0 0 0 0 0 0 0 0 0 0 0	1 1 1 6 1 1 6 3 4 6 3 3 4 5 3 4 5 3 4 5 2 2 2 2 2 3 4 4 4 4 4 4 4 4 4 4 4 4 4 5 2 2 2 2 4 4 4 4	0-0 0-0 0-0 0-0 0-0 0-0 0-0 0-0 0-0 0-0	0-0 0-0 0-0 0-0 0-0 0-0 0-0 0-0 0-0 0-0	0 0 0 0 0 0 0 0 0 0 0 0 0 0 0 0 0 0 0	0 0 0 0 0 0 0 0 0 0 0 0 0 0 0 0 0 0 0	0 0 0 0 0 0 0 0 0 0 0 0 0 0 0 0 0 0 0	
Sep 17 Sep 24 Oct 1 Oct 8 Oct 129 Nov 5 Nov 12 Nov 19 Nov 26 Dec 3 Dec 17 Dec 24 Regular 2001 S Sep 33 Sep 30 Oct 7 Regular 2002 S Date Sep 15 Sep 22 Sep 29	at Kansas City vs. Seattle at St. Louis vs. Denver at Butfalo vs. Oakland at Seattle vs. Miami at Denver vs. Kansas City* vs. San Francisco at Baltimore at Carolina vs. Pittsburgh Season Totals AN DIEGO (5-II) Opponent vs. Washington* at Dallas* vs. Cincinnati* at Cleveland Season Totals AN DIEGO (8-8) Opponent at Cincinnati* at Cleveland Season Totals AN DIEGO (8-8) Opponent at Cincinnati* vs. Houston* at Arizona* vs. New England* at Arizona*	\$ \$ \$ \$ \$ \$ \$ \$ \$ \$ \$ \$ \$ \$ \$ \$ \$ \$ \$	1 1 1 1 6 6 1 1 4 3 3 4 4 6 6 3 3 3 4 4 6 6 7 1 1 0 0 2 1 1 1 0 0 2 1 1 1 0 0 2 4 4 0 0 1 1 1 1 1 1 1 1 1 1 1 1 1 1 1 1	0 0 0 0 0 0 0 0 0 0 0 0 0 0 0 0 0 0 0	1 1 1 6 1 1 6 3 4 6 3 5 3 4 6 3 5 3 4 5 7 8 1 1 0 0 0 0 0 0 0 0 0 0 0 0 0 0 0 0 0	0-0 0-0 0-0 0-0 0-0 0-0 0-0 0-0 0-0 0-0	0-0 0-0 0-0 0-0 0-0 0-0 0-0 0-0 0-0 0-0	0 0 0 0 0 0 0 0 0 0 0 0 0 0 0 0 0 0 0	0 0 0 0 0 0 0 0 0 0 0 0 0 0 0 0 0 0 0	0 0 0 0 0 0 0 0 0 0 0 0 0 0 0 0 0 0 0	
Sep 17 Sep 24 Oct 1 Oct 8 Oct 129 Nov 5 Nov 12 Nov 19 Nov 26 Dec 3 Dec 10 Dec 17 Dec 24 Zool Sep 23 Sep 30 Oct 7 Regular Zool Sep 28 Sep 15 Sep 22 Sep 29 Oct 6 Oct 13	at Kansas City vs. Seattle at St. Louis vs. Denver at Buffalo vs. Oakland at Seattle vs. Miami at Denver vs. Kansas City* vs. San Francisco at Baltimore at Carolina vs. Pittsburgh Season Totals AN DIEGO (5-11) Opponent vs. Washington* at Dallas* vs. Cincinnati* at Cleveland Season Totals AN DIEGO (8-8) Opponent vs. Washington* at Cleveland Season Totals AN DIEGO (8-8) Opponent vs. Houston* at Arizona* vs. New England* at Denver vs. Kansas City*	\$ \$ \$ \$ \$ \$ \$ \$ \$ \$ \$ \$ \$ \$ \$ \$ \$ \$ \$	1 1 1 6 1 1 4 4 3 3 4 4 6 3 3 3 3 4 4 0 0 0 0 0 0 0 0 0 0 0 0 0 0	0 0 0 0 0 0 0 0 0 0 0 0 0 0 0 0 0 0 0	1 1 1 6 1 1 6 3 4 6 3 3 5 3 4 5 3 4 5 3 5 2 2 2 2 2 4 4 0 0 2 0 0 0 0 0 0 0 0 0 0	0-0 0-0 0-0 0-0 0-0 0-0 0-0 0-0 0-0 0-0	0-0 0-0 0-0 0-0 0-0 0-0 0-0 0-0 0-0 0-0	0 0 0 0 0 0 0 0 0 0 0 0 0 0 0 0 0 0 0	0 0 0 0 0 0 0 0 0 0 0 0 0 0 0 0 0 0 0	0 0 0 0 0 0 0 0 0 0 0 0 0 0 0 0 0 0 0	
Sep 17 Sep 24 Oct 1 Oct 8 Oct 129 Nov 5 Nov 12 Nov 19 Nov 26 Dec 3 Dec 10 Dec 17 Dec 24 Regular 2001 Sep 9 Sep 23 Sep 30 Oct 7 Regular 2002 Sep 8 Sep 12 Sep 8 Sep 12 Sep 8 Sep 12 Sep 29 Oct 6 Oct 13 Oct 20 Nov 3	at Kansas City vs. Seattle at St. Louis vs. Denver at Buffalo vs. Oakland at Seattle vs. Miami at Denver vs. Kansas City* vs. San Francisco at Baltimore at Carolina vs. Pittsburgh Season Totals AN DIEGO (5-II) Opponent vs. Washington* at Dallas* vs. Cincinnati* at Cleveland Season Totals Opponent at Cincinnati* vs. Houston* at Arizona* vs. New England* at Denver vs. Kansas City* at Oakland* vs. Nasas City* at Oakland* vs. Nasas City* at Oakland* vs. N. Jets	\$ \$ \$ \$ \$ \$ \$ \$ \$ \$ \$ \$ \$ \$ \$ \$ \$ \$ \$	1 1 1 1 6 6 1 1 4 3 3 4 4 6 6 3 3 3 3 4 4 4 6	0 0 0 0 0 0 2 0 0 0 0 2 0 0 0 0 0 0 0 0	1 1 1 6 1 1 6 3 4 6 3 3 4 5 3 4 5 3 4 5 2 2 2 2 4 4 4 4 0 0 0 0 0 0 0 0 0 0 0 0	0-0 0-0 0-0 0-0 0-0 0-0 0-0 0-0 1-6 0-0 0-0 0-0 1-6 S-Yds. 0-0 0-0 0-0 0-0 0-0 0-0 0-0 0-0 0-0 0-	0-0 0-0 0-0 0-0 0-0 0-0 0-0 0-0 0-0 0-0	0 0 0 0 0 0 0 0 0 0 0 0 0 0 0 0 0 0 0	0 0 0 0 0 0 0 0 0 0 0 0 0 0 0 0 0 0 0	0 0 0 0 0 0 0 0 0 0 0 0 0 0 0 0 0 0 0	
Sep 17 Sep 24 Oct 1 Oct 8 Oct 129 Nov 5 Nov 12 Nov 19 Nov 26 Dec 3 Dec 10 Dec 17 Dec 24 Regular 200 S Sep 23 Sep 30 Oct 7 Regular 200 S Sep 15 Sep 22 Sep 15 Sep 22 Sep 20 Oct 6 Oct 13 Nov 10	at Kansas City vs. Seattle at St. Louis vs. Denver at Buffalo vs. Oakland at Seattle vs. Miami at Denver vs. Kansas City* vs. San Francisco at Baltimore at Carolina vs. Pittsburgh Season Totals AN DIEGO (5-11) Opponent vs. Washington* at Dallas* vs. Cincinnati* at Cleveland Season Totals AN DIEGO (5-8) Opponent vs. Washington* at Arizona* vs. Houston* at Arizona* vs. Houston* at Arizona vs. New England* at Denver vs. Kansas City* at Oakland* vs. N.Y. Jets at St. Louis	\$ \$ \$ \$ \$ \$ \$ \$ \$ \$ \$ \$ \$ \$ \$ \$ \$ \$ \$	1 1 1 6 1 1 4 4 6 3 3 3 4 4 6 6 3 3 3 4 4 0 0 0 2 1 1 1 0 0 2 2 4 0 0 2 0 0 0 0 0 0 0 0 0 0 0 0	0 0 0 0 0 0 0 0 0 0 0 0 0 0 0 0 0 0 0	1 1 1 6 1 1 6 3 4 6 3 3 4 5 3 4 5 3 4 5 2 2 2 2 4 4 0 0 0 0 0 0 0 0 0 0 0 0 0 0	0-0 0-0 0-0 0-0 0-0 0-0 0-0 0-0 0-0 0-0	0-0 0-0 0-0 0-0 0-0 0-0 0-0 0-0 0-0 0-0	0 0 0 0 0 0 0 0 0 0 0 0 0 0 0 0 0 0 0	0 0 0 0 0 0 0 0 0 0 0 0 0 0 0 0 0 0 0	0 0 0 0 0 0 0 0 0 0 0 0 0 0 0 0 0 0 0	
Sep 17 Sep 24 Oct 1 Oct 8 Oct 129 Nov 5 Nov 12 Nov 19 Nov 26 Dec 3 Dec 10 Dec 17 Dec 24 Regular 2001 S Date Sep 9 Sep 23 Sep 30 Oct 7 Regular 2002 S Sep 15 Sep 29 Oct 6 Oct 13 Oct 20 Nov 3 Nov 10 Nov 17 Nov 24	at Kansas City vs. Seattle at St. Louis vs. Denver at Buffalo vs. Oakland at Seattle vs. Miami at Denver vs. Kansas City* vs. San Francisco at Baltimore at Carolina vs. Pittsburgh Season Totals AN DIEGO (5-11) Opponent vs. Washington* at Dallas* vs. Cincinnati* at Cleveland Season Totals AN DIEGO (8-8) Opponent vs. Washington* at Arizona' vs. Houston* at Arizona' vs. New England* at Denver vs. Kansas City* at Oakland* vs. N.Y. Jets at St. Louis vs. San Francisco* at Miami	\$ \$ \$ \$ \$ \$ \$ \$ \$ \$ \$ \$ \$ \$ \$ \$ \$ \$ \$	1 1 1 6 1 1 4 3 3 4 4 6 3 3 3 4 4 4 6 0 2 PLACED 0 2 4 0 2 4 0 2 4 0 0 2 4 0 0 2 4 0 0 0 0	0 0 0 0 0 0 0 0 0 0 0 0 0 0 0 0 0 0 0	1 1 1 6 1 1 6 3 4 6 3 3 5 3 4 5 3 4 5 3 4 5 2 2 8 5 2 1 1 0 0 4 0 0 0 0 0 0 0 0 0 0 0 0 0 0 0	0-0 0-0 0-0 0-0 0-0 0-0 0-0 0-0 0-0 0-0	0-0 0-0 0-0 0-0 0-0 0-0 0-0 0-0 0-0 0-0	0 0 0 0 0 0 0 0 0 0 0 0 0 0 0 0 0 0 0	0 0 0 0 0 0 0 0 0 0 0 0 0 0 0 0 0 0 0	0 0 0 0 0 0 0 0 0 0 0 0 0 0 0 0 0 0 0	
Sep 17 Sep 24 Oct 1 Oct 8 Oct 129 Nov 5 Nov 12 Nov 19 Nov 26 Dec 3 Dec 10 Dec 17 Dec 24 Regular 2002 Sep 23 Sep 30 Oct 7 Regular 2002 Sep 8 Sep 15 Sep 22 Sep 26 Oct 13 Oct 20 Nov 3 Nov 10 Nov 17 Nov 24 Dec 1	at Kansas City vs. Seattle at St. Louis vs. Denver at Buffalo vs. Oakland at Seattle vs. Miami at Denver vs. Kansas City* vs. San Francisco at Baltimore at Carolina vs. Pittsburgh Season Totals AN DIEGO (5-11) Opponent vs. Washington* at Dallas* vs. Cincinnati* vs. Cincinnati* vs. Houston* at Arizona* at Denver vs. Kansas City* at Oakland season Totals AN DIEGO (8-8) Opponent at Cincinnati* vs. Houston* at Arizona* at Denver vs. Kansas City* at Oakland* vs. N.Y. Jets at St. Louis vs. San Francisco* at Miami vs. Denver*	\$ 9 9 9 9 9 9 9 9 9 9 9 9 9 9 9 9 9 9 9	1 1 1 6 1 1 4 4 6 3 3 3 4 4 6 0 2 PLACED 0 2 1 0 0 2 1 0 0 2 4 0 0 2 4 0 0 0 0 0 0 0 0 0 0 0 0	0 0 0 0 0 0 0 0 0 0 0 0 0 0 0 0 0 0 0	1 1 1 6 1 1 6 3 4 6 3 3 4 6 3 3 4 6 3 3 4 6 3 2 2 2 2 2 0 4 4 0 0 4 0 0 0 0 4 0 0 0 0	0-0 0-0 0-0 0-0 0-0 0-0 0-0 0-0 0-0 0-0	0-0 0-0 0-0 0-0 0-0 0-0 0-0 0-0 0-0 0-0	0 0 0 0 0 0 0 0 0 0 1 1 PBU 0 0 0 0 0 0 0 0 0 0 0 0 0 0 0 0 0 0 0	0 0 0 0 0 0 0 0 0 0 0 0 0 0 0 0 0 0 0	0 0 0 0 0 0 0 0 0 0 0 0 0 0 0 0 0 0 0	
Sep 17 Sep 24 Oct 1 Oct 8 Oct 129 Nov 5 Nov 12 Nov 19 Nov 26 Dec 3 Dec 10 Dec 17 Dec 24 Regular 2001 Sep 9 Sep 9 Sep 23 Sep 30 Oct 7 Regular 2002 Sep 8 Sep 12 Sep 8 Sep 12 Sep 8 Sep 12 Sep 29 Oct 6 Oct 13 Oct 20 Nov 3 Nov 10 Nov 17 Nov 24 Dec 8	at Kansas City vs. Seattle at St. Louis vs. Denver at Buffalo vs. Oakland at Seattle vs. Miami at Denver vs. Kansas City* vs. San Francisco at Baltimore at Carolina vs. Pittsburgh Season Totals AN DIEGO (5-11) Opponent vs. Washington* at Dallas* vs. Cincinnati* at Cleveland Season Totals AN DIEGO (8-8) Opponent vs. Washington* at Arizona' vs. Houston* at Arizona' vs. New England* at Denver vs. Kansas City* at Oakland* vs. N.Y. Jets at St. Louis vs. San Francisco* at Miami	\$ \$ \$ \$ \$ \$ \$ \$ \$ \$ \$ \$ \$ \$ \$ \$ \$ \$ \$	1 1 1 6 1 1 4 4 6 3 3 3 4 4 6 0 2 PLACED 0 2 1 0 0 2 1 0 0 2 4 0 0 2 4 0 0 0 0 0 0 0 0 0 0 0 0	0 0 0 0 0 0 0 0 0 0 0 0 0 0 0 0 0 0 0	1 1 1 6 1 1 6 3 4 6 3 3 4 6 3 3 4 6 3 3 4 6 3 2 2 2 2 2 0 4 4 0 0 4 0 0 0 0 4 0 0 0 0	0-0 0-0 0-0 0-0 0-0 0-0 0-0 0-0 0-0 0-0	0-0 0-0 0-0 0-0 0-0 0-0 0-0 0-0 0-0 0-0	0 0 0 0 0 0 0 0 0 0 1 1 PBU 0 0 0 0 0 0 0 0 0 0 0 0 0 0 0 0 0 0 0	0 0 0 0 0 0 0 0 0 0 0 0 0 0 0 0 0 0 0	0 0 0 0 0 0 0 0 0 0 0 0 0 0 0 0 0 0 0	

188

		DENV	ER	A 200	BRON	icos ·				
Date Date Date Sep 7 Sep 14 Sep 28 Oct 19 Oct 27 Oct 27 Nov 9 Nov 16 A Determined to the control of the control	P/S S S S S S S S S S S S S S S S S S S	UT 1 2 1 3 0 1 1 2 3 1 2 3 0 2 2 24	1 3 1 9	TT 1 2 2 1 3 3 1 2 2 1 3 3 2 2 1 1 3 3 3 2 2 2 1 4 4 3 3 3 3 3 3 3 3 3 3 3 3 3 3 3 3 3	S-Yds. 0-0 0-0 0-0 0-0 0-0 0-0 0-0 0-0 0-0 0-	I-Yds. 0-0 0-0 0-0 0-0 0-0 0-0 0-0 0-0 0-0 0-	PBU 0 0 0 0 0 0 0 0 0 0 0 0 0 0 0 0 0 0 0	FF 0 0 0 0 0 0 0 0 0 0 0 0 0 0 1 1 1	FR 0 0 0 0 0 0 0 0 0 0 0 0 0 0 0 0 0 0 0	
Date Opponent at Houston* Sep 12 at Houston* Sep 26 at Denver Oct 3 vs. Tennessee* Oct 10 vs. Jacksonville* Oct 24 at Carolina* Oct 24 at Carolina* Nov 7 vs. Oakland* Nov 28 at Kansas City* Nov 28 at Kansas City* Dec 5 vs. Tenne Bay* Dec 19 at Cleveland* Dec 26 at Indianapolis Jan 2 vs. N.Y. Jets Regular Season Totals, Jan 8 vs. N.Y. Jets Postseason Totals §AFC Wild Card Playoff Gan	P/S S S S S S S S S S S S S S S S S S S	UT 1 3 3 3 0 2 4 4 1 1 0 1 2 2 1 1 2 2 2 2 2 2 2 2	A 0 0 1 0 0 0 1 1 1 0 0 0 0 1 1 1 0 0 0 0 1 1 0 0 0 0 0 0 0 0 0 0 0 0 0 0 0 0 0	TT 1 1 3 4 0 0 2 4 4 2 2 2 0 1 1 2 3 3 3 3 2 2 1 ACTIVE 32 2 2	S-Yds. 0-0 0-0 0-0 1-3 0-0 0-0 0-0 0-0 0-0 0-0 0-0 0-0 0-0 0	I-Yds 0-0 0-0 0-0 0-0 0-0 0-0 0-0 0-0 0-0 0-	PBU 0 0 0 0 0 1 1 1 0 0 0 1 1 0 0 0 0 0 0	FF 0 0 0 0 0 0 0 0 0 0 0 0 0 0 0 0 0 0	FR 0 0 0 0 0 0 0 0 0 0 0 0 0 0 0 0 0 0 0	
Date Opponent Sep 11 vs. Dallas Sep 18 at Deriver Sep 25 vs. N.Y. Giants* Oct 2 of New England* Oct 10 vs. Pittsburgh Oct 13 of Arbiidelphia Oct 30 vs. Kansas City* Nov 6 at N.Y. Jets* Nov 20 vs. Buffalo* Nov 27 at Washington* Vs. Miami Dec 14 vs. Miami Dec 11 at Kansas City Dec 31 vs. Denver Regular Season Totals	P/S S S S S S S S S S S S S S S S S S S	UT 1 2 1 1 3 1 1 4 4 3 5 2 5 1 1 5 5 40	0 0 0 0 1 1 3 0 0 0 1 1 1 2 0 0 1 1 1 0 0 0 1 1 1 0 0 0 1 1 1 0 0 0 0 1 1 1 0	TT 1 2 1 1 2 6 6 1 1 5 5 5 5 5 3 6 6 1 1 8 5 3	S-Yds. 0-0 0-0 0-0 0-0 0-0 0-0 0-0 0-0 0-0 0-	I-Yds 0-0 0-0 0-0 0-0 0-0 0-0 0-0 0-0 0-0 0-	PBU 1 0 1 0 0 0 0 0 0 0 0 0 0 0 0 4	FF 0 0 0 0 0 0 0 0 0 0 0 0 0 0 0 0 0 0	FR 0 1 0 0 0 0 0 0 0 0 0 0 0 0 0 0 0 0 0	
Date Opponent at Oakland* Sep 11 at Oakland* Sep 11 at Baltimore Oct 18 vs. Pittsburgh* Oct 22 at San Francisco* Vs. Celveland* Nov 12 vs. Celveland* Nov 12 at Cincinnati* Nov 19 at Denver* Nov 50 vs. Celveland* Nov 26 vs. Oakland* at Buffalo* vs. Denver* Vs. Kansas City* at Seattle* vs. Arizona Regular Season Totals Jan 14 vs. New England*	P/S 9 9 9 9 9 9 9 9 9 9 9 9 9 9 9 9 9 9 9	UT 32 4 5 0 3 2 2 3 3 3 2 2 6 6 1 44 3	A 0 2 3 3 2 1 2 9 0 4 1 3 1 4 5 0 40 0	TT 3 4 7 7 8 2 2 4 4 12 2 7 7 4 6 6 3 6 6 11 1 1 8 4 3 3	S-Yds. 1-7 0-0 0-0 1-4 0-0 0-0 0-0 0-0 0-0 0-0 0-0 0-0 0-0 0	I-Yds 0-0 0-0 0-0 0-0 0-0 0-0 0-0 0-0 0-0 0-	PBU 0 0 0 0 0 0 0 0 0 0 0 0 0 0 0 0 0 0 0	FF 0 0 0 0 0 0 0 0 0 0 0 0 0 0 0 0 0 0	FR 0 0 0 0 0 0 0 0 0 0 0 0 0 0 0 0 0 0 0	



§AFC Wild Card Playoff Game; †AFC Divisional Playoff Game; #AFC Championship Game

				,	,		'				
2008 S	AN DIEGO (8-8)		T/	ACKLE	ES						
Date	Opponent	P/S	UT	Α	TT	S-Yds.	I-Yds.	PBU	FF	FR	
Sep 7	vs. Carolina	S	1	2	3	0-0	0-0	0	0	0	
Sep 14	at Denver	S	1	0	1	0-0	0-0	0	0	0	
Sep 22	vs. N.Y. Jets*	S	0	2	2	0-0	0-0	0	0	0	
Sep 28	at Oakland*	S	5	1	6	0.5-0	0-0	1	0	0	
Oct 5	at Miami	S	0	4	4	0-0	0-0	0	0	0	
Oct 12	vs. New England*	S	4	1	5	0-0	0-0	1	0	0	
Oct 19	at Buffalo	S	2	5	7	0-0	0-0	1	0	0	
Oct 26	at New Orleans	S	1	1	2	0-0	0-0	0	0	0	
Nov 9	vs. Kansas City*	S	6	1	7	0-0	0-0	0	0	0	
Nov 16	at Pittsburgh	S	1	2	3	0-0	0-0	0	0	0	
Nov 23	vs. Indianapolis	S	6	1	7	1-5	0-0	0	0	0	
Nov 30	vs. Atlanta	S	1	3	4	0-0	0-0	0	0	0	
Dec 4	vs. Oakland*	S	4	2	6	0-0	0-0	0	0	0	
Dec 14	at Kansas City*	S	4	0	4	0-0	0-0	0	0	0	
Dec 21	at Tampa Bay*	P	4	1	5	0-0	0-0	0	0	0	
Dec 28	vs. Denver*	S	1	0	1	0-0	0-0	0	0	0	
Regular	Season Totals	16/15	41	26	67	1.5-5	0-0	3	0	0	
Jan 3	vs. Indianapolis*§	Ś	5	2	7	0-0	0-0	0	0	0	
Jan 11	at Pittsburgh†	S	1	4	5	0-0	0-0	0	0	0	
Postseas	on Totals	2/2	6	6	12	0-0	0-0	0	0	0	

§AFC Wild Card Playoff Game; †AFC Divisional Playoff Game

2009 S	AN DIEGO (13-3)		TA	CKLE	S						
Date	Opponent	P/S	UT	Α	TT	S-Yds.	I-Yds.	PBU	FF	FR	
Sep 14	ať Óakland*	S	3	1	4	0-0	0-0	0	0	0	
Sep 20	vs. Baltimore	PLA	CED ON	INJURED	RESERVE	E (TRICEPS) 9/19/09				
Regular	Season Totals	1/1	3	1	4	0-0	0-0	0	0	0	



WILLIAMS AT A GLANCE:

- A 10th-year offensive lineman who spent his first nine NFL seasons with Jacksonville from 2001-09, totaling the seventh-most starts (100) by a player in Jaguars history.
- Saw time at several positions along the offensive line during his NFL career, opening 86 games at right tackle, 12 games at right guard and two contests at left tackle.
- Started all 16 games in a season five times during his career, including in four consecutive years with Jacksonville from 2003-06 as one of 14 players in the league to accomplish that feat at either the tackle or guard positions.

- Started all 16 games at right tackle for Jacksonville in 2006, helping the Jaguars post a clubrecord 2,541 rushing yards (158.8 ypg.) that ranked third in the league.
- Helped the Jaguars set a franchise record for fewest sacks allowed (28) in a season and blocked for Fred Taylor's team-record 1.572 rushing yards as a 16-game starting right tackle in 2003.
- Earned honorable mention All-Big Ten Conference honors and started every game as a senior at the University of Michigan.
- Joined the Broncos as a free agent on May 6, 2010.
- Selected by Jacksonville in the second round (43rd overall) of the 2001 NFL Draft.

CAREER TRANSACTIONS: Signed by Jacksonville as a draft choice 7/25/01; Placed on injured reserve (leg) by Jacksonville 10/14/02; Placed on injured reserve (biceps) by Jacksonville 9/10/08; Waived by Jacksonville 12/5/09: Signed by Denver 5/6/10.



2009: Williams played Jacksonville's first five games, starting four of those contests... Opened the first three games at right guard and started the fourth game at right tackle... Waived by the Jaguars on Dec. 5.

2008: Williams started the Jaguars' season opener at Ten. (9/7) at right guard before he was placed on injured reserve (biceps) on Sept. 10.

2007: Williams played 14 games (10 starts) for Jacksonville, opening eight games at right guard and two contests at left tackle... Helped Jacksonville rank second in the NFL with 2,391 rushing yards (149.4 per game) for the second-highest total in team history... Started both playoff games.

2006: Williams started all 16 games at right tackle for Jacksonville to increase his regular-season starts streak to 64 games (four seasons)... Helped Jacksonville post club records for rushing yards (2,541, 3rd in NFL) and yards per rush (5.0, 2nd in NFL)... Blocked for a Jaguars offense that totaled 375 rushing yards at Ind. (12/10) that tied for the ninth-highest single-game total in NFL history.

2005: Williams opened all 16 contests at right tackle for the Jaguars for the third consecutive season... Helped the club rush for 1,959 yards with 18 touchdowns... Started Jacksonville's AFC Wild Card Game at N.E. (1/7).

2004: Williams started all 16 games at right tackle for Jacksonville on a unit that allowed just 32 sacks (T-9th in NFL)... Helped the Jaguars record the third-most 10-play drives (32) in the league.

2003: Williams opened all 16 games for Jacksonville at right tackle, playing every offensive snap during the year except for two plays in the season finale... Helped the Jaguars allow the fewest sacks (28) for a year in franchise history... Blocked for running back Fred Taylor, who totaled a franchise-record 1,572 rushing yards that ranked sixth in the NFL.

2002: Williams started the first five games of the season for Jacksonville before he was placed on injured reserve (leg) on Oct. 14.

2001: Selected by the Jaguars in the second round (43rd overall) of the 2001 NFL Draft, Williams started all 16 games at right tackle as a rookie... Became only the fourth player in franchise history to start every game in his rookie season... Won the starting right tackle job on the first day of training camp and went on to play every snap during the season.

COLLEGE: Williams started every game as a senior at the University of Michigan, earning honorable mention All-Big Ten Conference honors and sharing the team's Hugh Rader Award, which is given annually to the school's top offensive lineman... Helped the Wolverines average 220.2 rushing yards per game as a senior and paved the way for running back Anthony Thomas' school-record 55 career rushing touchdowns.

PERSONAL: Williams attended Pershing High School in Detroit, where he was named an All-American by Street & Smith's, Gatorade and Reebok as well as first-team All-USA by USA Today as a senior... Started for three years along the offensive and defensive lines... Totaled 283 tackles and 31 sacks during his prep career while adding 31 forced fumbles and 15 pass breakups... Attended classes at the Stanford School of Business in 2007 and the Wharton School of the University of Pennsylvania in 2009 as part of the NFL Business Management and Entrepreneurial Program... Spent the 2005 offseason as an intern for Merrill Lynch in Jacksonville, Fla.... Married to Reulonda, and the couple has two sons (Mason and Myles Christian)... Maurice Carlos Williams was born on Jan. 26. 1979. in Detroit.

		WIL	LIAN	15' RE	EGUL	AR S	E/	450	N	RE	C	ORI	O		
Year	Club	G	S												
2001	Jacksonville	16	16												
2002	Jacksonville	5	5												
2003	Jacksonville	16	16												
2004	Jacksonville	16	16												
2005	Jacksonville	16	16												
2006	Jacksonville	16	16												
2007	Jacksonville	14	10												
2008	Jacksonville	1	1												
2009	Jacksonville	5	4												
CARE	ER TOTALS	105	100												
													(0)	 	_

ADDITIONAL STATISTICS: Miscellaneous tackles — 2001 (3), 2003 (1), 2005 (2), 2006 (1), 2007 (2), TOTAL (9). Fumble recoveries — 2001 (3), 2004 (1), 2005 (1), TOTAL (5).

WILLIAMS' POSTSEASON RECORD

Club Year Jacksonville Jacksonville CAREER TOTALS 3

ADDITIONAL STATISTICS: Miscellaneous tackles — 2005 (1), TOTAL (1).



WILLIS AT A GLANCE:

- A third-year wide receiver who has appeared in six games (1 start) during his NFL career with Denver (2008-09) and Baltimore (2007-08).
- Finished the 2008 season on the Broncos' practice squad and spent the first 16 weeks of the '09 campaign with that group before making the first start of his NFL career in Denver's season finale against Kansas City (1/3/10).
- Saw time in five games with the Ravens as a rookie in 2007, totaling one tackle on special teams along with an 11-yard reception.
- Began his rookie season on the Ravens' practice squad in 2007 before seeing time in five of the club's final seven games that year.
- Played two seasons of football at UCLA after competing on its track team and finished his Bruins career with 24 receptions for 248 vards (10.3 avg.) with three touchdowns in 21
- Joined the Broncos as a practice-squad signee on Dec. 23, 2008.
- Entered the NFL with Baltimore as a college free agent on May 4, 2007.

CAREER TRANSACTIONS: Signed by Baltimore as a college free agent 5/4/07; Waived by Baltimore 9/1/07; Signed by Baltimore (practice squad) 9/3/07; Signed by Baltimore (active roster) 10/6/07; Waived by Baltimore 10/8/07; Signed by Baltimore (practice squad) 10/10/07; Signed by Baltimore (active roster) 11/14/07; Waived by Baltimore 8/30/08: Signed by Baltimore (practice squad) 9/1/08; Waived by Baltimore 9/16/08: Signed by Denver (practice squad) 12/23/08; Signed by Denver (active roster) 1/2/10.



2009: Willis spent the first 16 weeks of the season on Denver's practice squad before he was signed to its active roster on Jan. 2... Made the first start of his NFL career and had one special-teams stop vs. K.C. (1/3).

2008: Willis spent the final week of the year on Denver's practice squad after signing with the club on Dec. 23... Competed in training camp with Baltimore and was signed to its practice squad on Sept. 1... Waived by the Rayens on Sept. 16 and was out of the NFL until joining the Broncos late in the year.

2007: Willis, who entered the NFL with Baltimore as a college free agent on May 4, made an 11-yard catch and one special-teams tackle for the Ravens in five games (0 starts)... Registered his first career reception vs. Ind. (12/9) and had one special-teams tackle at Sea. (12/23)... Began the season on the Rayens' practice squad before he was signed to their active roster on Oct. 6... Waived by Baltimore on Oct. 8 and rejoined its practice squad on Oct. 10... Signed to the Rayens' active roster on Nov. 14 and made his NFL debut vs. Cle. (11/18).

COLLEGE: Willis played two seasons of football at UCLA, joining the team for spring drills in February 2005 after competing in track at the school... Played 21 career games (3 starts) for the Bruins, totaling 24 receptions for 248 yards (10.3 avg.) with three touchdowns... Saw time in 13 games (3 starts) as a senior and had 21 catches for 219 yards (10.4 avg.) with two scores.

PERSONAL: Willis played football during his freshman and sophomore seasons at Servite High School in Anaheim, Calif., where he also lettered in track and soccer... Received second-team All-Orange County honors in soccer as a senior... Earned junior All-America accolades in the 400-meter hurdles and won the CIF Division III 300-meter hurdles championship while placing second in the state meet... Competed on the USA Junior National track team at the Junior Pan Am Games in Barbados in 2003... Majored in sociology at UCLA... Matthew Anthony Willis was born on April 13, 1984, in Dallas.



			WIL	.LIS	REC	IULA	R SE	EASO	NRE	COR	D			
					RE	CEIVING					SCORII	VG		
Year	Club	G	S	No.	Yds.	Avg.	LG	TD	TD	TDr	TDp	TDrt	2pt.	Pts.
2007	Baltimore	5	0	1	11	11.0	11	0	0	0	Ö	0	0	(
2008	Den./Bal.				PI	RACTICE	SQUAD							
2009	Denver	1	1	0	0	0.0	_	0	0	0	0	0	0	(
CARE	ER TOTALS	6	- 1	1	11	11.0	11	0	0	0	0	0	0	(
BRON	ICOS TOTALS	- 1	- 1	0	0	0.0	_	0	0	0	0	0	0	(

ADDITIONAL STATISTICS: Special teams tackles — 2007 (1), 2009 (1), TOTAL (2).

WILLIS' SINGLE GAME HIGHS

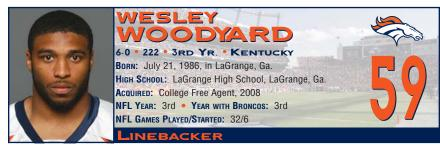
(Postseason in parentheses)

Receptions — 1 vs. Indianapolis, 12/9/07 (none), Reception vards — 11 vs. Indianapolis, 12/9/07 (none), Longest reception 11 vs. Indianapolis, 12/9/07 (none). Receiving touchdowns — None (none).

MATTHEW WILLIS' CAREER GAME-BY-GAME

(Victories asterisked)

2007 BALTIMOF	RE (5-11)		RECE	EIVIN	G		SCOF	RING
Date Opponent	P/S	No.	Yds.	Avg.	LG	TD	2pt.	Pts.
Games 1-4			PF	RACTICE	SQUA	.D		
Oct 7 at San France	isco*			D NOT I				
Games 6-9			PF	RACTICE	SQUA	.D		
Nov 18 vs. Cleveland	d P	0	0	0.0	_	0	0	0
Nov 25 at San Diego P		0	0	0.0	_	0	0	0
Dec 3 vs. New Eng	land		DI	D NOT F	PLAY			
Dec 9 vs. Indianap	olis P	1	11	11.0	11	0	0	0
Dec 16 at Miami			DI	D NOT F	PLAY			
Dec 23 at Seattle P		0	0	0.0	_	0	0	0
ec 30 vs. Pittsburgh* P		0	0	0.0	_	0	0	0
Regular Season Totals	5/0	1	11	11.0	11	0	0	0



WOODYARD AT A GLANCE:

- A third-year linebacker who was named a team captain for the Broncos in 2009, just one season after joining the club as a college free agent from the University of Kentucky.
- Leads the Broncos in special-teams tackles (20) since his rookie year in 2008 and has posted at least 35 defensive tackles in each of his two seasons while appearing in all 32 games (6 starts).
- Registered 35 defensive tackles, one interception and nine special-teams stops, which tied for fourth on the team, in 16 games with Denver in 2009.
- Was the only Bronco in 2008 to rank among the top eight on the team in both defensive tackles (54 - 8th) and special-teams stops (11 - T1st) while seeing time in all 16 games (6 starts) as a rookie.
- Tied for fourth in the NFL in unassisted tackles (36) according to press box totals during a fiveweek stretch midway through the 2008 season when he logged the first starts of his NFL career.
- Earned first-team All-Southeastern Conference honors during each of his final two seasons at Kentucky, where he started 42 career games and had three 100-tackle campaigns.
- Entered the NFL with Denver as a college free agent on April 28, 2008.

CAREER TRANSACTIONS: Signed by Denver as a college free agent 4/28/08.



2009: Woodyard, a team captain, played all 16 games (0 starts) for the Broncos and had 35 tackles (25 solo), one interception, two pass breakups and one forced fumble... Tied for fourth on the team with nine special-teams tackles... Made his first career interception at Cin. (9/13)... Placed second on the club with seven tackles (6 solo) vs. Pit. (11/9)... Had three special-teams tackles at K.C. (12/6).



2008: Woodyard, who entered the NFL with the Broncos as a college free agent on April 28, played all 16 games (6 starts) as a rookie and ranked eighth on Denver with 54 tackles (47 solo) while adding one pass breakup and one forced fumble... Tied for the team lead with 11 special-teams tackles, including eight stops on kickoff coverage that tied for the club best... Was the only Bronco to rank among the top eight on the team in both defensive tackles and special-teams stops... Tied for fourth in the league in unassisted tackles (36) according to press box totals during a stretch from Weeks 10-14 when he logged the first five starts of his NFL career... Had three 10-tackle games, including a season-best 13 stops at NYJ (11/30)... Played on special teams only in Denver's first eight contests before moving into a starting role due to injuries at the linebacker position... Also saw time at safety late in the year.

COLLEGE: Woodyard earned first-team All-Southeastern Conference honors during each of his final two seasons at the University of Kentucky, where he played 47 career games (42 starts) and led the Wildcats in tackles during each of his last three years... Concluded his collegiate career ranked eighth in UK history with 395 tackles (259 solo) while adding 6.5 sacks (48 yds.), two interceptions, 12 pass breakups, seven forced fumbles and seven fumble recoveries... Led the SEC in tackles per game (10.6) and tied for 14th in the nation with 139 total stops as a senior... Posted 122 tackles as a junior that represented the second-highest total in the SEC and ranked 14th in the nation... Garnered honorable mention All-SEC accolades as a sophomore with 100 tackles (75 solo)... Began his collegiate career as a strong safety before switching to linebacker midway through his freshman season... Earned freshman all-conference honors and became the first-ever UK freshman to serve as a team captain.

PERSONAL: Woodyard was named the Georgia Class AAA Defensive Player of the Year by the *Atlanta Journal-Constitution* after posting 125 tackles as a senior at LaGrange High School in LaGrange, Ga.... Helped his team post a 51-3 combined record during his prep career and win two state championships... Was a high school and college teammate of linebacker Braxton Kelley, whom the Broncos signed as a college free agent in 2009... Earned a bachelor's degree in social work from Kentucky... Wesley Woodyard was born on July 21, 1986, in LaGrange, Ga.

	WOODYARD'S REGULAR SEASON RECORD														
Year Club	G	S	UT	Α	TT	S-Yds.	I-Yds.	PBU	FF	FR	TD-Int.	TD-FR	S	Pts.	
2008 Denver	16	6	47	7	54	0-0	0-0	1	1	0	0	0	0	0	
2009 Denver	16	0	25	10	35	0-0	1-0	2	1	0	0	0	0	0	
CAREER TOTALS	32	6	72	17	89	0-0	1-0	3	2	0	0	0	0	0	

ADDITIONAL STATISTICS: Special teams tackles — 2008 (11), 2009 (9), TOTAL (20).

WESLEY WOODYARD'S CAREER GAME-BY-GAME

(Victories asterisked) 2008 **DENVER** (8-8) Opponent at Oakland* P/S Date UT S-Yds. I-Yds. **PBU** FF FR **A** 0 TT Sep 8 0 0-0 0 0 0 0-0 Р 0 0 0-0 0-0 Sep 14 vs. San Diego' 0 n 0 P Sep 21 vs. New Orleans* 0 0 0 0-0 n 0 0 Sep 28 at Kansas City Р 0 0 0 0-0 0-0 0 0 0 Oct 5 vs. Tampa Bay Р 0 0 0 0-0 0-0 0 0 0 Oct 12 P 0 0 0 vs. Jacksonville 0 0 0-0 0-0 0 P Oct 20 at New England 0 0 0 0-0 0-0 0 0 0 Nov 2 vs. Miami Ρ 0 0 0 0-0 0-0 0 Ó 0 SSSSS 9 10 0-0 0 0 0 Nov 6 at Cleveland 1 0-0 Nov 16 at Atlanta* 8 3 11 0-0 0-0 0 0 0 Nov 23 0-0 0-0 vs. Oakland 1 8 0 0 Nov 30 at N.Y. Jets' 2 13 0-0 0-0 0 0 11 1 Dec 7 vs. Kansas City* 8 0 8 0-0 0-0 0 Dec 14 2 0 2 0-0 0-0 0 0 0 at Carolina P 2 Õ 2 Dec 21 vs. Buffalo 0-0 0-0 0 0 0 Dec 28 P 0 0 0-0 0-0 0 0 0 at San Diego 7 0-0 0 **Regular Season Totals** 16/6 47 54 0-0 1 1 2009 **DENVER** (8-8) Date P/S 2hY-2 PRII Opponent III I-Yds. FR Α тт Sep 13 P at Cincinnati* 1 2 1-0 0 P Sep 20 vs. Cleveland* 0 1 0-0 0-0 0 0 0 Sep 27 P at Oakland 2 2 0-0 0-0 0 0 0 0 2 3 P 0-0 0-0 0 0 0 Oct 4 vs. Dallas3 P Oct 11 vs. New England* 2 5 0-0 0-0 0 1 0 Oct 19 at San Diego P ī 0 1 0-0 0-0 1 0 0 P ż 0-0 0-0 Ó Õ Õ Nov 1 at Baltimore 1 1 P 7 0 Nov 9 vs. Pittsburgh 6 1 0-0 0-0 0 0 Nov 15 at Washington Ρ 3 0 3 0-0 0-0 0 0 0 Nov 22 vs. San Diego Ρ 0 0 0 0-0 0-0 0 0 0 P Nov 26 vs. N.Y. Giants* 1 0 1 0-0 0 0 0 P Dec 6 at Kansas City' 1 0 0-0 0-0 0 0 0 Dec 13 at Indianapolis Р 1 2 3 0-0 0-0 0 0 0 P Dec 20 2 0 2 n-n 0 0 0 0-0 vs. Oakland P 0 Dec 27 at Philadelphia 0 0 0-0 0-0 0 0 0 Jan 3 vs. Kansas Citv Р 2 0 2 0-0 0-0 0 0

35

0-0

1-0

2

1 0

Regular Season Totals

16/0

25

6-3 • 229 • GEORGIA TECH BORN: Dec. 25, 1987, in Montrose, Ga. HIGH SCHOOL: West Laurens High School, Montrose, Ga. DRAFTED: First Round (22nd overall) COLLEGE GAMES PLAYED/STARTED: 39/36

RECEIVER

THOMAS AT A GLANCE:

- A wide receiver who averaged nearly 20 yards per reception during his career at Georgia Tech University, posting the fifth-best receiving average (19.5) for a career in Atlantic Coast Conference history.
- Finished his career ranked fourth in Georgia Tech history in receiving yards (2,339), fourth in touchdown catches (15) and seventh in receptions (120).
- Earned third-team All-America honors from the Associated Press and first-team All-ACC accolades in 2009 after ranking second in the nation with a school-record 25.1-yard reception average on 46 catches for 1.154 yards, which ranked second all-time in Georgia Tech annals.
- Caught 17 passes of at least 20 yards for Georgia Tech in 2009 while producing a first down on 84.8 percent of his receptions (39-of-46).
- Led the Yellow Jackets with 39 receptions for 627 yards (16.1 avg.) with three touchdowns as a sophomore in 2008 after earning first-team Freshman All-ACC honors in 2007.
- Received first-team all-state recognition from the Atlanta Journal-Constitution at West Laurens High School in Montrose, Ga.
- Selected by the Broncos in the first round (22nd overall) of the 2010 NFL Draft.

2009: Thomas started all 14 games as a junior at Georgia Tech and finished with 46 receptions for 1,154 yards (25.1 avg.) with eight touchdowns... Earned third-team All-America honors from the Associated Press along with first-team All-Atlantic Coast Conference accolades... Tabbed a semifinalist for the Biletnikoff Award (nation's best receiver)... Placed second in the nation with a school-record 25.1-yard reception average... Registered the second-highest single-season receiving vardage output (1.154 vds.) in school history despite playing in a tripleoption offense that completed only 78 pass attempts all season... Was one of just three NCAA FBS players with at least 40 receptions to average more than 20 yards per catch... Caught 17 passes of at least 20 yards.

2008: Thomas started all 12 games for the Yellow Jackets as a sophomore and had 39 receptions for 627 yards (16.1 avg.) with three touchdowns... Ranked eighth in the Atlantic Coast Conference with an average of 52.3 receiving yards per game... Caught nine passes of at least 20 yards... Recorded at least one reception in every game... Was on the receiving end of all nine Georgia Tech completions for the second-most receiving yards (230. 25.6 avg.) in school history vs. Duke (10/3).

2007: Thomas appeared in 13 games (10 starts) for the Yellow Jackets as a redshirt freshman and finished second on the team with 35 receptions for 558 yards (15.9 avg.) with four touchdowns... Named honorable mention Freshman All-America and first-team Freshman All-ACC by The Sporting News... Started the final eight games.

2006: Thomas redshirted as a true freshman at Georgia Tech.

HIGH SCHOOL: Thomas attended West Laurens High School in Montrose. Ga., where he was a first-team Class AA all-state selection by the Atlanta Journal-Constitution and a two-time all-region and All-Heart of Georgia choice... Caught 56 passes for 756 yards (13.5 avg.) with seven touchdowns as a senior... Registered 32 receptions for 330 yards (10.3 avg.) with three scores as a junior in addition to seeing time at cornerback... Played on the school's state championship basketball team, seeing time at shooting guard and small forward.

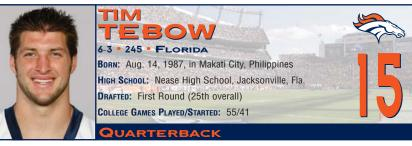
PERSONAL: Thomas majored in management at Georgia Tech... Demarvius Thomas was born on Dec. 25, 1987. in Montrose, Ga.

THOMAS'	COLLEGIATE	RECORD — GEORGIA TECH	
	RECEIVING	RUSHING	

					RECE	EIVING		RUSHING							
Year	School	G	S	No.	Yds.	Avg.	LG	TD	No.	Yds.	Avg.	LG	TD		
2006	Georgia Tech					-		RED:	SHIRTED		-				
2007	Georgia Tech	13	10	35	558	15.9	56	4	1	0	0.0	0	0		
2008	Georgia Tech	12	12	39	627	16.1	88	3	2	29	14.5	15	0		
2009	Georgia Tech	14	14	46	1,154	25.1	76	8	1	3	3.0	3	0		
CARE	ER TÖTALS	39	36	120	2,339	19.5	88	15	4	32	8.0	15	0		

ADDITIONAL STATISTICS: Completed a 22-yard pass vs. Miami (12/20/08).





TEBOW AT A GLANCE:

- A guarterback who became one of the most decorated players in college football history at the University of Florida, where he was a finalist for the Heisman Trophy for three consecutive years (won the award in 2007) and was part of two national championship teams (2006, '08).
- Set an NCAA record with a 170.8 career passing efficiency (661-995, 9,285 yds., 88 TDs, 16 INTs) and led the Gators to a 35-6 record as a starter while three times earning first-team All-SEC honors.
- Set SEC career records for total offense (12.232 vds.), rushing touchdowns (57) and touchdown responsibility (145) in addition to becoming just the second player in college football history to win consecutive Maxwell Awards (2007-08) as the nation's best player.
- Became the first player in NCAA history to pass and rush for at least 20 touchdowns in a season as the first-ever sophomore winner of the Heisman Trophy in 2007.
- Set several state career records, including passing yards (9,940) and touchdowns (159), and was a *Parade* All-American at Nease High School in Jacksonville. Fla.
- Selected by the Broncos in the first round (25th overall) of the 2010 NFL Draft.

2009: Tebow was a finalist for the Heisman Trophy and earned consensus first-team All-SEC honors (SEC Offensive Player of the Year) for the Gators as a senior after completing 213-of-314 (67.8%) passes for 2,895 yards with 21 touchdowns and five interceptions in 14 starts... Had 217 rushes for 910 yards (4.2 avg.) with 14 touchdowns... Led the nation in passer rating (164.2)... Named a second-team All-American and winner of the Lowe's Senior CLASS Award.

2008: Tebow led Florida to a National Championship and was a finalist for the Heisman Trophy as a junior, completing 192-of-298 (64.4%) passes for 2,746 yards with 30 touchdowns and four interceptions in 14 starts... Earned consensus first-team All-Southeastern Conference honors (SEC Offensive Player of the Year) and received the Maxwell Award (nation's best player), Manning Award (nation's best quarterback) and Wuerffel Trophy (athletics, academics and community)... Added 176 rushes for 673 yards (3.8 avg.) with 12 scores.

2007: Tebow became the first sophomore to win the Heisman Trophy as a consensus first-team All-American and first-team All-Southeastern Conference pick... Received the Maxwell Award and was tabbed the SEC Offensive Player of the Year... Completed 234-of-350 (66.9%) passes for 3,286 yards with 32 touchdowns and six interceptions while posting 895 yards and 23 touchdowns on 210 carries (4.3 avg.) in 13 starts... Set SEC records for total offense (4.181) and touchdowns (55)... Became the first player in NCAA history to pass and rush for at least 20 touchdowns.

2006: Tebow played all 14 games as a true freshman and was part of Florida's National Championship team... Earned first-team Freshman All-Southeastern Conference honors and was an honorable mention Freshman All-American (*The Sporting News*), completing 22-of-33 (66.7%) passes for 358 yards with five touchdowns and one interception while ranking second on the team with 469 yards on 89 carries (5.3 avg.) with eight touchdowns.

HIGH SCHOOL: Tebow finished his career at Nease High School in Jacksonville, Fla., with several Florida prep records, including passing yards (9,940) and touchdowns (159)... Twice received first-team all-state honors and was a Parade All-American as a senior after leading Nease to its first-ever state title (Class 4A)... Played linebacker and tight end at Trinity Christian Academy in Jacksonville. Fla., as a freshman before transferring to Nease.

PERSONAL: Tebow earned a bachelor's degree from Florida in family, youth and community sciences... Tim Tebow was born on Aug. 14, 1987, in Makati City, Philippines.

		, ,		- ,,	1.1.									
TEE	30	w's	COL	LEG	IATE	REC	OR	D —	FL	ORII	AC			
PASSING Year School G S Att. Comp. Pct. Yds. Yds./Att. TD % Int. % LG Sacked Rtg.														
G	S	Att.	Comp.	Pct.	Yds.	Yds./Att.	TD	%	Int.	%	LG	Sacked	Rtg.	
14	0	33	22	66.7	358	10.85	5	15.2	1	3.0	55	0	201.7	
13	13	350	234	66.9		9.39	32	9.1	6	1.7	66	13	172.5	
14	14	298	192	64.4		9.21	30	10.1	4	1.3	70	15	172.4	
14	14	314					21	6.7	5	1.6	80	25	164.2	
55	41	995	661	66.4	9,285	9.33	88	8.8	16	1.6	80	53	170.8	
			G											
			Avg.				1			TDp	TDrt	2pt	Pts.	
		469	5.3		8			8	8	Ö	0	0	48	
										0	0	0	138	
				26						0		0	72	
										0		0	84	
69	2	2,947	4.3	55	57			57	57	0	0	0	342	
					197									
	G 14 13 14 14 55 Att 8 21 17 21	G S 14 0 13 13 14 14 14 14 55 41 Att. 89 210 176 217	G S Att. 14 0 33 13 13 350 14 14 298 14 14 314 55 41 995 RUSHINI Att. Yds. 89 469 210 895 176 673 217 910	G S Att. Comp. 14 0 33 22 13 13 350 234 14 14 298 192 14 14 314 213 55 41 995 661 RUSHING Att. Yds. Avg. 89 469 5.3 210 895 4.3 176 673 3.8 217 910 4.2	G S Att. Comp. Pct. 14 0 33 22 66.7 13 13 350 234 66.9 14 14 298 192 64.4 15 41 995 661 66.4 RUSHING Att. Yds. Avg. LG 89 469 5.3 29 210 895 4.3 25 176 673 3.8 25 176 673 3.8 25	G S Att. Comp. Pct. Yds. 14 0 33 22 66.7 35.86 13 13 350 234 66.9 3,286 14 14 298 192 64.4 2,746 14 14 314 213 67.8 2,895 55 41 995 661 66.4 9,285 RUSHING Yds. Avg. LG TD 89 469 5.3 29 8 210 895 4.3 25 23 176 673 3.8 26 12 217 910 4.2 55 14 692 2,947 4.3 55 57	G S Att. Comp. Pct. Yds. Yds./Att. 14 0 333 22 66.7 358 10.85 13 13 350 234 66.9 3.286 9.39 14 14 298 192 64.4 2,746 9.21 14 14 314 213 67.8 2.895 9.22 55 41 995 661 66.4 9,285 9.23 RUSHING Att. Yds. Avg. LG TD 89 469 5.3 29 8 210 895 4.3 25 23 176 673 3.8 26 12 217 910 4.2 55 14 692 2,947 4.3 55 57	G S Att. Comp. Pct. 14 0 33 22 66.7 358 10.85 5 13 13 350 234 66.9 3,286 9.39 32 14 14 298 192 64.4 2,746 9.21 30 14 14 314 213 67.8 2,895 9.22 21 55 41 995 661 66.4 9,285 9.22 38 RUSHING Att. RVS. LG TD 89 469 5.3 29 8 210 895 4.3 25 23 176 673 3.8 26 12 217 910 4.2 55 14 692 2,947 4.3 55 57	G S Att. Comp. Pct. Yds. Yds. /Att. TD % 14 0 33 22 66.7 358 10.85 5 15.2 13 13 350 224 66.9 3,286 9.39 32 9.1 14 14 298 192 64.4 2,746 9.21 30 10.1 14 14 314 213 67.8 2,895 9.22 21 6.7 55 41 995 661 66.4 9,285 9.22 21 6.7 8WSHING Yds. Avg. LG TD TD TD 81 469 5.3 29 8 8 8 210 895 4.3 25 23 23 176 673 3.8 26 12 12 217 910 4.2 55 14 14 692	G S Att. Comp. Pct. Yds. Yds. Yds. TD % Int. 14 0 33 22 66.7 358 10.85 5 15.2 1 13 13 350 234 66.9 3.286 9.39 32 9.1 6 14 14 298 192 64.4 2.746 9.21 30 10.1 4 14 14 314 213 67.8 2.895 9.22 16.7 5 55 41 995 661 66.4 9.285 9.23 8 8.8 16 RUSHING 4ds. Avg. LG TD TD TDr TDr 89 469 5.3 29 8 8 8 8 210 895 4.3 25 23 23 23 23 23 23 23 23 23	G S Att. Comp. Pct. Yds. Yds./Att. TD % Int. % 14 0 33 22 66.7 358 10.85 5 15.2 1 3.0 13 13 350 234 66.9 3.286 9.39 32 9.1 6 1.7 14 14 298 192 64.4 2.746 9.21 30 10.1 4 1.3 14 14 298 192 64.4 2.746 9.21 30 10.1 4 1.3 155 41 995 661 66.4 9.285 9.22 21 6.7 5 1.6 55 41 995 661 66.4 9.285 9.33 88 8.8 16 1.6 55 41 995 80 661 66.4 9.285 9.33 88 8.8 16 1.6 Att. Yds. Avg. LG TD	G S Att. Comp. Pct. Yds. Yds./Att. TD % Int. % LG 14 0 33 22 66.7 358 10.85 5 15.2 1 3.0 55 13 13 350 234 66.9 3,286 9.39 32 9.1 6 1.7 66 14 14 298 192 64.4 2,746 9.21 30 10.1 4 1.3 70 14 14 314 213 67.8 2,895 9.22 21 6.7 5 1.6 80 55 41 995 661 66.4 9,285 9.33 88 8.8 16 1.6 80 RUSHING Att. Yds. Avg. LG TD TD TDr TDr TDp TDrt 89 469 5.3 29 8 8 8 8 0 0 210 895 4.3 25 23 23 23 0 0 176 673 3.8 26 12 12 12 0 0 176 673 3.8 26 12 12 12 0 0 692 2.947 4.3 55 57 57 57 0 0	G S Att Comp. Pct. Yds. Yds./Att. TD % Int. % LG Sacked 14 0 33 22 66.7 358 10.85 5 15.2 1 3.0 55 0 13 13 350 234 66.9 3.286 9.39 32 9.1 6 1.7 66 13 14 14 298 192 64.4 2.746 9.21 30 10.1 4 1.3 70 15 14 14 298 192 66.4 8.2895 9.22 21 6.7 5 1.6 80 25 55 41 995 661 66.4 9.285 9.33 88 8.8 16 1.6 80 25 55 41 995 861 66.4 9.285 9.33 88 8.8 16 1.6 80 53 RUSHING Att. Yds. Avg. LG TD TD TDr TDp TDr 2pt 89 469 5.3 29 8 8 8 8 0 0 0 0 210 895 4.3 25 23 23 0 0 0 0 176 673 3.8 26 12 12 23 23 0 0 0 0 217 910 4.2 55 14 14 14 0 0 0 692 2.947 4.3 55 57 57 57 57 0 0 0	



ZANE BEADLES

6-4 • 305 • UTAH

OFFENSIVE

BORN: Nov. 19, 1986, in Casper, Wy.

HIGH SCHOOL: Hillcrest High School, Sandy, Utah

DRAFTED: Second Round (45th overall)

COLLEGE GAMES PLAYED/STARTED: 51/50

BEADLES AT A GLANCE:

- An offensive lineman who was a four-year starter at the University of Utah, where he was a threetime All-Mountain West Conference selection and received several All-America honors as a senior.
- Started 50 games at Utah, opening 38 contests at left tackle and 12 games at left guard.
- Picked up numerous academic honors at Utah as a three-time Athletic Director's Honor Roll selection who was a finalist for the Wuerffel Trophy (athletics, academics and community) as a senior.
- Earned first-team All-America honors from the Football Writers Association of America while also receiving first-team All-MWC accolades for the second year in a row as a senior in 2009.
- Started 12 games at left guard as a second-team All-MWC choice during his sophomore year at Utah in 2007.
- Named first-team all-state as a senior at Hillcrest High School in Sandy, Utah, where he started along the offensive and defensive lines.
- Selected by the Broncos in the second round (45th overall) of the 2010 NFL Draft.



2009: Beadles started all 13 games as a senior for Utah at left tackle and earned first-team All-America honors from the Football Writers Association and *College Football News...* Named second-team All-America by the Walter Camp Football Foundation and *Sports Illustrated...* Received first-team All-Mountain West Conference honors for the second consecutive season after recording 89 knockdowns/key blocks to go along with 15 touchdown blocks... Named to the Athletic Director's Honor Roll for the third consecutive year... Voted a finalist for the Wuerffel Trophy (athletics, academics and community) and was a Lowe's Senior CLASS second-team All-American... Allowed just three quarterback pressures and 1.5 sacks in 405 pass plays while finishing with the highest grade on the Utes' offensive line (88 percent)... Won 675 of his 770 total plays... Graded out at 90 percent or better in seven games.

2008: Beadles started 12 games at left tackle as a junior and led Utah with a career-best 109 knockdowns/key blocks while adding 13 touchdown blocks... Earned first-team All-Mountain West Conference honors and was named Utah's Top Offensive Lineman... Picked up first-team academic all-conference accolades... Penalized just twice for the year... Allowed only two sacks in 414 pass plays.

2007: Beadles started all 13 games for Utah at left tackle as a sophomore after moving from guard during preseason camp... Earned second-team All-Mountain West Conference honors... Recorded 76 knockdowns/key blocks to go along with 10 touchdown blocks.

2006: Beadles played all 13 games (12 starts) at left guard for Utah as a redshirt freshman... Registered 39 knockdowns/key blocks and seven touchdown blocks as part of a unit that tied for sixth in the nation while leading the Mountain West Conference in fewest sacks allowed (14).


2005: Beadles redshirted as a true freshman for Utah.

HIGH SCHOOL: Beadles was a team-captain and a three-year starter at Hillcrest High School in Sandy, Utah, where he did not miss a game during his career.. Started along the offensive and defensive lines... Recorded 93 tackles, six sacks and one interception on defense and allowed zero sacks on offense as a senior to earn first-team all-state and all-region honors... Lettered three times in baseball... Lettered twice in basketball, receiving honorable mention all-state and first-team all-region honors.

PERSONAL: Beadles majored in mechanical engineering at Utah and earned a postgraduate scholarship from the NCAA for his classroom performance... Stepfather, Joe Legerski, is the women's basketball coach at the University of Wyoming... Zane Dae Beadles was born on Nov. 19. 1986. in Casper, Wy.

BEADLES' COLLEGIATE RECORD — UTAH

Year	School	G	S
2005	Utah	REDS	HIRTED
2006	Utah	13	12
2007	Utah	13	13
2008	Utah	12	12
2009	Utah	13	13
CARE	ER TOTALS	51	50



J.D. WALTON

6-3 . 305 . BAYLOR

BORN: March 24, 1987, in Lawton, Okla.

HIGH SCHOOL: Allen High School, Allen, Texas

DRAFTED: Third Round (80th overall)

COLLEGE GAMES PLAYED/STARTED: 36/36

OFFENSIVE LINE

WALTON AT A GLANCE:

- An offensive lineman who was a three-year starter at center for Baylor University, where he allowed only three sacks in 721 pass plays during his final two years and developed into a first-team All-American as a senior.
- Honored by the Associated Press and *The NFL Draft Report* as a first-team All-American during his final year at Baylor in 2009, becoming the first Baylor offensive or defensive player to achieve that status in 18 years.
- Named one of six finalists for the Rimington Trophy (nation's best center) in 2009 and also was selected to the Big 12 Conference Commissioner's Honor Roll for the third consecutive year.
- Earned honorable mention All-Big 12 recognition as a junior in 2008, helping Baylor rank third in the conference in rushing (195.8 ypg.).
- Redshirted as a true freshman at Arizona State University before transferring to Baylor.
- Played at Allen High School in Allen, Texas, where he was a first-team all-district and all-county offensive lineman.
- Selected by the Broncos in the third round (80th overall) of the 2010 NFL Draft.



2009: Walton started all 12 games at center for Baylor as a senior and became the first non-special-teams player at Baylor to receive first-team All-America honors (Associated Press and *The NFL Draft Report*) since 1991... Named one of six finalists for the Rimington Trophy (nation's best center)... Earned a spot on the Big 12 Conference Commissioner's Honor Roll for the third year in a row... Recorded 112 knockdowns/key blocks and allowed just two of the team's 31 sacks in 431 pass plays... Credited with touchdown-resulting blocks on 13 of Baylor's 16 rushing touchdowns during the season.

2008: Walton started all 12 games at center for Baylor as a junior and received honorable mention All-Big 12 Conference honors (Associated Press)... Helped Baylor rank third in the conference in rushing (195.8 ypg.) and post its most rushing yards (2,349) and rushing touchdowns (29) in a season since 1981... Recorded 82 knockdowns/key blocks and 13 touchdown-resulting blocks while grading out to 84 percent for blocking consistency.

2007: Walton started all 12 games at center for Baylor as a sophomore and participated in 911 plays, posting 97 knockdowns while anchoring an offensive line that allowed only 21 sacks for the program's fewest since the 1995 season... Named co-recipient of the team's Best Offensive Lineman award.

2006: Walton sat out the season due to NCAA eligibility rules after transferring to Baylor from Arizona State.

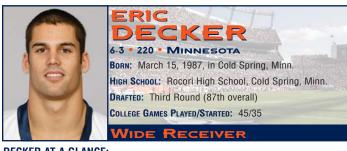
2005: Walton redshirted as a true freshman at Arizona State University.

HIGH SCHOOL: Walton attended Allen High School in Allen, Texas, where he was a first-team all-district and all-county offensive lineman as a senior... Recorded 79 pancake blocks during his final prep season to lead the District 9-5A ranks... Invited to play in the All-American Bowl in Shreveport, La., while also participating in the 2005 Coca-Cola All-Star Game and Oil Bowl... Excelled in the classroom and was an Academic Award winner twice in high school.

PERSONAL: Walton majored in speech communications at Baylor... Is the son of Donna and Danny Walton... Justin Daniel Walton was born on March 24, 1987, in Lawton, Okla.

WALTON'S COLLEGIATE RECORD — BAYLOR

					30222
Year	School		G	S	
2005	Arizona			HIRTED	
2006	Baylor	SAT	OUT DUE	TO NCAA	TRANSFER RULES
2007	Baylor		12	12	
2008	Baylor		12	12	
2009	Baylor		12	12	
CAREE	R TOTAL	S	36	36	



DECKER AT A GLANCE:

- A wide receiver who set University of Minnesota career records with 227 receptions and 3.119 receiving yards that rank sixth and eighth, respectively, in Big Ten Conference history.
- Started for three seasons at Minnesota, totaling 11 career 100-yard receiving games and dropping only three passes in the 354 times he was targeted (0.8%).
- Led the Big Ten (15th in nation) with 94.8 receiving yards per game as a senior in 2009.
- Posted a Minnesota-record 84 receptions for 1.074 yards (12.8 avg.) as a junior in 2008, earning honorable mention All-America honors and first-team all-conference recognition.
- Competed on the Golden Gophers' baseball team as an outfielder and was selected twice in the Major League Baseball Draft (Milwaukee in 2008 and Minnesota in 2009).
- Received all-conference honors in football, basketball and baseball at Rocori High School in Cold Spring, Minn.
- Selected by the Broncos in the third round (87th overall) of the 2010 NFL Draft.



2009: Decker started all eight games played as a senior for Minnesota and caught 50 passes for 758 yards (15.2 avg.) with five touchdowns... Led the Big Ten Conference and ranked 15th in the nation with 94.8 yards per game receiving... Finished fourth in the Big Ten with 6.3 catches per game... Posted at least 100 receiving yards in four of Minnesota's first five games... Named a National Football Foundation Scholar-Athlete as one of 16 players in the nation (NCAA and NAIA) to receive the award... Voted a second-team Lowe's Senior CLASS All-American.

2008: Decker started all 12 games for the Golden Gophers as a junior and topped his own school record with 84 receptions for 1.074 yards (12.8 avg.) with seven touchdowns to earn consensus first-team All-Big Ten Conference honors... Named one of 10 finalists for the Biletnikoff Award (nation's best receiver) and picked up third-team All-America recognition from The NFL Draft Report and Sports Illustrated... Placed second in school history for receiving yards in a season with a conference-best 1.074 yards... Led the Big Ten (7th in nation) with 7.0 catches per game... Registered four 100-yard receiving efforts... Added one rushing score.

2007: Decker started all 12 games for Minnesota as a sophomore, posting a school-record 67 receptions for 909 yards (13.6 avg.) with nine touchdowns... Earned second-team All-Big Ten Conference honors, honorable mention All-America accolades from The NFL Draft Report and academic all-conference recognition... Selected as the Bruce Smith Award recipient (team's best offensive player)... Ranked third in school history with nine receiving touchdowns and had three 100-yard receiving games.

2006: Decker played all 13 games (3 starts) as a redshirt freshman and recorded 26 catches for 378 yards (14.5 avg.) with three touchdowns for Minnesota... Also had seven solo tackles and one fumble recovery on defense... Named to the Freshman All-Big Ten Conference team and picked up academic all-conference recognition.

2005: Decker redshirted as a true freshman at Minnesota.

HIGH SCHOOL: Decker attended Rocori High School in Cold Spring, Minn., where he played football, basketball and baseball, earning all-conference, all-area and all-section honors in all three sports... Named team MVP twice for football, recording 2,156 receiving yards with 28 touchdowns for his prep career.

PERSONAL: Decker earned a bachelor's degree in business and marketing from Minnesota... Played outfield at Minnesota and was selected in the Major League Baseball Draft by the Milwaukee Brewers in 2008 (38th round) and the Minnesota Twins in 2009 (27th round)... Eric Decker was born on March 15, 1987, in Cold Spring, Minn.

E	EC	Kŧ	ER'S	5 CO	LLE	EGI	AT	E RE	CC	ORD	-	MII	NNE	501	A		
				RECI	EIVING			RUSHING PUNT RETURNS									
Year School	G	S	No.	Yds.	Avg.	LG	TD	No.	Yds.	Avg.	LG	TD	No.	Yds.	Avg.	LG	TD
2005 Minnesota							RED	SHIRTE)								
2006 Minnesota	13	3	26	378	14.5	39	3	1	5	5.0	5	0	0	0	0.0	_	0
2007 Minnesota	12	12	67	909	13.6	59	9	3	22	7.3	12	0	4	28	7.0	16	0
2008 Minnesota	12	12	84	1.074	12.8	75	7	11	87	7.9	19	1	0	0	0.0	_	0
2009 Minnesota	8	8	50	758	15.2	53	5	0	0	0.0	_	0	0	0	0.0	_	0
CAREER TOTALS	45	35	227	3,119	13.7	75	24	15	114	7.6	19	- 1	4	28	7.0	16	0

ADDITIONAL STATISTICS: Completed 3 of 4 passes for 49 yards with two touchdowns and no interceptions.





COX AT A GLANCE:

- A cornerback from Oklahoma State University who earned first-team All-Big 12 Conference honors on defense and garnered All-America recognition for his ability on special teams, where he scored six touchdowns (4 kickoff, 2 punt) during his collegiate career.
- Named a finalist for the Thorpe Award (nation's best defensive back) and earned first-team allconference accolades in 2009 after leading the country in pass breakups (19) and posting a career-high four interceptions.
- Finished his career at Oklahoma State with the third-most kickoff return yards (2,804) in FBS history (most in Big 12 annals) along with a school-record four kickoff return touchdowns and 10 kickoff returns of at least 50 vards.
- Earned first-team All-America honors as a returner from Sportsline.com in 2008 after posting a Big 12-best 29.8-vard kickoff return average (2 TDs) that ranked third in the nation.
- Named District 16-4A MVP as a senior at University High School in Waco, Texas.
- Selected by the Broncos in the fifth round (137th overall) of the 2010 NFL Draft.

2009: Cox started all 11 games played as a senior at Oklahoma State and led the nation in pass breakups (19) to earn first-team All-Big 12 Conference honors as a finalist for the Thorpe Award (nation's best defensive back)... Posted 36 tackles (33 solo) and a career-high four interceptions (12 yds.) along with one sack and one fumble recovery... Added 31 kickoff returns for 649 yards (20.9 avg.) and 19 punt returns for 198 yards (10.4 avg.) with one score.

2008: Cox started all 13 games for the Cowboys as a junior and had 32 tackles (24 solo), two interceptions (0 vds.) and 10 pass breakups... Named a first-team All-American as a returner (Sportsline.com) after leading the Big 12 Conference (3rd in nation) with a 29.8-yard kickoff return average with two touchdowns and a schoolrecord 895 kickoff return yards (30 returns)... Blocked a field goal vs. Oregon (12/30).

2007: Cox played all 13 games (8 starts) as a sophomore at Oklahoma State and had a career-high 42 tackles (32 solo) along with two interceptions (0 yds.) and 10 pass breakups... Was one of just three players in the nation to score on a punt and kickoff return, gaining 188 yards on 17 punt returns (11.1 avg.) with one touchdown and setting a school single-season record with 31 kickoff returns for 665 yards (21.5 avg.) with one score.

2006: Cox played 11 games (4 starts) as a true freshman for the Cowboys and totaled 24 tackles (18 solo), two interceptions (21 vds.), seven pass breakups and one fumble recovery... Ranked second in the Big 12 Conference (14th in nation) with 24 punt returns for 308 yards (12.8 avg.)... Had 25 kickoff returns for 595 yards (23.8 avg.) with one score.

HIGH SCHOOL: Cox attended University High School in Waco. Texas, where he received first-team Class 4A allstate and all-Central Texas honors along with being named District 16-4A MVP as a senior... Played in the U.S. Army All-American game after leading his team with nine interceptions on defense and recording 47 catches for 670 yards (14.3 avg.) with 12 touchdowns on offense.

PERSONAL: Cox majored in education at Oklahoma State... Son of Perrish Sr. and Carolyn Cox... Perrish Cox was born on Jan. 10, 1987, in Waco, Texas.

	COX	's	CC	LLE	GIA	TE	RECO	RD -	- OK	LAH	ЮМ	A ST	ATE		
Year	School	G	S	UT	Α	TT	S-Yds.	I-Yds.	PD	FF	FR	TD-Int.	TD-FR	S	Pts.
2006	Oklahoma State	11	4	18	6	24	0-0	2-21	7	1	0	0	0	0	0
2007	Oklahoma State	13	8	32	10	42	0-0	2-0	10	0	0	0	0	0	0
2008	Oklahoma State	13	13	24	8	32	1-1	2-0	10	0	0	0	0	0	0
2009	Oklahoma State	11	11	33	3	36	1-4	4-12	19	0	1	0	0	0	0
CARE	R TOTALS	48	36	107	27	134	2-5	10-33	46	1	1	0	0	0	0
				PUI	NT RET	URNS		KICKOFF RETURNS							
Year	School		No.	Yds.	Avg.	LG	TD		No.	Yds.	Avo	q. LG	TD		
2006	Oklahoma State		24	308	12.8	63	0		25	595	23	.8 96	1		
2007	Oklahoma State		17	188	11.1	67	1		31	665	21.	.5 98	1		
2008	Oklahoma State		0	0	0	_	0		30	895	29.	.8 90	2		
2009	Oklahoma State		19	198	10.4	67	1		31	649	20.	.9 74	. 0		
CARE	R TOTALS		60	694	11.6	67	1		117	2,804	24.	.0 98	4		

6-3 • 305 • NOTRE DAME BORN: June 16, 1988, in Staten Island, N.Y. HIGH SCHOOL: Brooklyn Poly Prep, Brooklyn, N.Y. DRAFTED: Sixth Round (183rd overall) COLLEGE GAMES PLAYED/STARTED: 44/31

OLSEN AT A GLANCE:

- An offensive lineman from the University of Notre Dame who started at all three interior offensive line positions during his collegiate career.
- Became a starter for the Fighting Irish midway through his sophomore year and started 31 consecutive games to end his career at Notre Dame.
- Penalized once during his final 1,731 plays and allowed only four quarterback sacks in his last two years at Notre Dame.
- Received third-team All-America honors from *The Sporting News* and was named the Guardian
 of the Year (Notre Dame's top offensive lineman) as a senior in 2009 while playing the center position for the first time.
- Started all 13 games at left guard for Notre Dame as a junior in 2008 after starting its final six games at right guard in 2007.
- Was named the 2005 Gatorade Player of the Year in New York following his senior year at Brooklyn Poly Prep in Brooklyn, N.Y.
- Selected by the Broncos in the sixth round (183rd overall) of the 2010 NFL Draft.



2009: Olsen moved to center following spring drills and went on to start all 12 games for the Fighting Irish at that position as a senior, earning third-team All-America honors from *The Sporting News...* Received the Guardian of the Year Award as Notre Dame's top offensive lineman... Allowed one sack in 450 pass attempts... One of four team captains... Graded out as the team's best lineman and registered more snaps (848) than any offensive player... Posted 84 knockdown blocks... Penalized just once for the year... Helped Notre Dame average 451.8 yards per game on offense for the ninth-best output in the nation... Graded 85 percent or better for his blocking consistency in seven games... Did not allow his blocking assignments to post a tackle in three consecutive games.

2008: Olsen started all 13 games for Notre Dame at left guard as a junior... Allowed three sacks in 447 pass attempts... Had 82 knockdown blocks... Graded 85 percent or better for his blocking consistency four times... Made 61 appearances on special teams.

2007: Olsen played 11 games (6 starts) for Notre Dame as a sophomore... Started the final six contests at right guard... Saw time primarily on special teams during the first half of the season.

2006: Olsen played eight games (0 starts) as a true freshman at Notre Dame... Logged a total of 20:45 minutes of playing time during the season.

HIGH SCHOOL: Olsen was a three-year starter at Brooklyn Poly Prep in Brooklyn, N.Y., where he was named the 2005 Gatorade Player of the Year for New York as a senior... Did not allow a sack during his prep career as a left tackle and accounted for 53 tackles, eight sacks, three forced fumbles and two fumble recoveries as a defensive end... Posted 53 tackles, eight sacks, three forced fumbles and two fumble recovers as a senior... Competed on the lacrosse team, scoring 50 goals as a junior while leading Poly Prep to a league title.

PERSONAL: Olsen earned a bachelor's degree in industrial design from Notre Dame... Eric Olsen was born on June 16, 1988, in Staten Island, N.Y.

202

	OLS	SEN'	s cc	DLLEGIATE RECORD — NOTRE
Year	School	G	S	
2006	Notre Dame	8	0	
2007	Notre Dame	11	6	
2008	Notre Dame	13	13	
2009	Notre Dame	12	12	
CARE	ER TOTALS	44	31	



THOMPSON AT A GLANCE:

- A cornerback who earned first-team All-Pacific-10 Conference honors during each of his final two years at the University of California, where he set a school record by starting all 52 possible games during his four-year career.
- Broke up a school-record 36 career passes in addition to posting seven interceptions (204 yds.), 257 tackles (166 solo) and 20 tackles for a loss (65 yds.) at California.
- Ended his career for the Golden Bears with first-team All-Pac-10 recognition and his team's Most Valuable Defensive Back Award for the second consecutive year as a senior in 2009.
- Saw time as a punt returner during his final two years at California, totaling 36 returns for 389 yards (10.8 avg.) with one touchdown.
- Earned All-America honors and was a three-time all-state selection at Grant High School in Sacramento, Calif.
- Selected by the Broncos in the seventh round (225th overall) of the 2010 NFL Draft.

2009: Thompson started all 13 games for California as a senior, posting 49 tackles (35 solo), one interception (38 yds.) and a team-best 11 pass breakups... Received first-team All-Pacific-10 Conference honors and was named his team's Most Valuable Defensive Back for the second year in a row... Received his team's Ken Harvey Award for showing academic commitment and improvement... Added eight punt returns for 45 yards (5.6 avg.).

2008: Thompson opened all 13 games for California as a junior, posting 70 tackles (41 solo), four interceptions (128 yds.) and a school record-tying 18 pass breakups... Earned first-team All-Pacific-10 Conference honors and was named his team's Most Valuable Defensive Back... Registered two sacks (17 yds.)... Added 28 punt returns for 344 yards (12.3 avg.) with one touchdown and one kickoff return for 15 yards.

2007: Thompson started all 13 games for California as a sophomore... Ranked fourth on the team with a career-high 78 tackles (55 solo) while adding one interception (38 yds.), a team-high 11 pass breakups and one forced fumble.

2006: Thompson started all 13 games for California as a true freshman, earning first-team Freshman All-Pacific-10 Conference honors from *The Sporting News...* Also named his team's Most Valuable Freshman... Finished sixth on the team with 60 tackles (35 solo) and had one interception (0 yds.), three pass breakups and two fumble recoveries, including one that he returned for a touchdown.

2005: Thompson redshirted as a true freshman at California.

HIGH SCHOOL: Thompson was a three-time all-state performer at Grant High School in Sacramento, Calif., where he earned All-America honors from *PrepStar* and *SuperPrep* as a senior... Recorded more than 70 tackles and rushed for 1,136 yards with 13 touchdowns as a senior... Received California's Junior Mr. Football Award in 2003.

PERSONAL: Thompson majored in social welfare at California... Syd'Quan Tramele Thompson was born on Feb. 7, 1987, in Sacramento, Calif.

	THO	MP	SC	n's	CO	LLE	GIATI	E REC	OR	D —	CAL	_IFO	RNIA	L .	
Year	School	G	S	UT	Α	TT	S-Yds.	I-Yds.	PD	FF	FR	TD-Int.	TD-FR	S	Pts.
2005	California						F	REDSHIRTE)						
2006	California	13	13	35	25	60	0-0	1-0	3	0	2	0	1	0	6
2007	California	13	13	55	23	78	0-0	1-38	11	i	0	Ō	Ò	Ō	Ō
2008	California	13	13	41	29	70	2-17	4-128	18	Ó	Õ	Õ	Õ	Õ	Õ
2009	California	13	13	35	14	49	0-0	1-38	11	Õ	Õ	ŏ	Õ	ŏ	ő
	ER TOTALS	52	52	166	91	257	2-17	7-204	43	1	ž	ň	1	ň	6
UNITE	LII IUIALU	32	JL	100	31	201	2-11	1-204	40		_	U		U	U
			PHI	IT RFT	HDMC	KICKOFF RETURNS									
				1 01	VI NEI	บทเงง				NIUNU	II NLI	บทเงอ			
Year	School	N	lo.	Yds.	Avg.	LG	TD		No.	Yds.	Avo		TD		
Year 2005	School California	N	lo.					REDSHIRTE					TD		
		N	0.		Avg.					Yds.	Avį	j. LG	TD		
2005	California	N		Yds.	Avg. 0.0		F		D	Yds .	Av (j. LG .0 —			
2005 2006 2007	California California California		0	Yds . 0 0	Avg. 0.0 0.0	LG —	0 F		D	Yds . 0 0	Av (0. 0.	j. LG .0 — .0 —	0 0		
2005 2006 2007 2008	California California California California		0 0 28	Yds. 0 0 344	0.0 0.0 0.0 12.3	LG — — 73	0 0 1		D	Yds. 0 0 15	Av (0. 0. 15.	0 — 0 — 0 — 0 15	0 0 0		
2005 2006 2007 2008 2009	California California California California California	;	0 0 28 8	Yds. 0 0 344 45	0.0 0.0 12.3 5.6	LG — 73 12	0 F		D	Yds. 0 0 15 0	Av ı 0. 0. 15.	J. LG .0 — .0 — .0 15 .0 —	0 0 0		
2005 2006 2007 2008 2009	California California California California	;	0 0 28	Yds. 0 0 344	0.0 0.0 0.0 12.3	LG — — 73	0 0 1	REDSHIRTE	D	Yds. 0 0 15	Av (0. 0. 15.	J. LG .0 — .0 — .0 15 .0 —	0 0 0		

INEBACKER



KIRLEW AT A GLANCE:

- A linebacker who twice received All-Big Ten Conference recognition at Indiana University, where as a defensive end he tied for third on the school's all-time sacks list (23) and tied for second on its all-time tackles for loss list (52.5).
- · Earned second-team all-conference accolades and received his team MVP award for the second year in a row as a senior in 2009 after leading Indiana in sacks (6.5) and tackles for a loss (15.5).
- Named one of six finalists for the Ted Hendricks Defensive End of the Year Award and was a firstteam All-Big Ten choice as a junior in 2008, totaling 10.5 sacks and 19.5 tackles for a loss that both ranked fourth on Indiana's single-season list.
- Chosen to the Allstate AFCA Good Works Team and was a candidate for the Lowe's Senior CLASS Award as a senior at Indiana in recognition of his community efforts.
- Attended Cyprus High School in Orlando, Fla., where he was a second-team all-state selection as a senior tight end and defensive end.
- Selected by the Broncos in the seventh round (232nd overall) of the 2010 NFL Draft.



2009: Kirlew was named second-team All-Big Ten Conference as a senior at Indiana after totaling 62 tackles (49 solo), 6.5 sacks (52 vds.), 15.5 tackles for a loss, two pass breakups, five forced fumbles and three fumble recoveries in 12 starts... Received the Hoosiers' Anthony Thompson MVP Award for the second year in a row... Ranked second in the Big Ten (T-6th in nation) with five forced fumbles... Placed seventh in his conference (T-24th in nation) in tackles for a loss... Named to the prestigious Allstate AFCA Good Works Team and was Indiana's Big Ten Sportsmanship Award nominee... Selected as a candidate for the Lowe's Senior CLASS Award... Chosen to the Big Ten Conference's Academic Team.

2008: Kirlew played 12 games (10 starts) for Indiana as a junior and totaled 74 tackles (53 solo), 10.5 sacks (86 yds.), 19.5 tackles for a loss, two forced fumbles and one fumble recovery to earn first-team All-Big Ten Conference honors (media)... Named one of six finalists for the Ted Hendricks Defensive End of the Year Award and picked up second-team all-conference recognition from the league's coaches... Chosen as an honorable mention All-American by Sports Illustrated... Ranked fourth on Indiana's single-season list for sacks and tackles for a loss... Placed second in the Big Ten (T-14th in nation) in sacks and third in the conference (6th in nation) in tackles for a loss... Chosen to the Big Ten Conference's Academic Team.

2007: Kirlew started all 13 games for Indiana as a sophomore, collecting 57 tackles (34 solo), 4.5 sacks (23 yds.), two pass breakups one forced fumble and one fumble recovery... Finished second on the team with 12.5 tackles for loss and third on the Hoosiers with 4.5 sacks... Chosen to the Big Ten Conference's Academic Team.

2006: Kirlew played 11 games (7 starts) as a redshirt freshman for Indiana, totaling 27 tackles (16 solo), 1.5 sacks (7 yds.), one pass breakup, one forced fumble and one fumble recovery... Named first-team Freshman All-Big Ten Conference by *The Sporting News...* Chosen to the Big Ten Conference's Academic Team.

2005: Kirlew redshirted as a true freshman at Indiana.

HIGH SCHOOL: Kirlew was a second-team all-state selection as a senior tight end and defensive end at Cyprus Creek High School in Orlando, Fla.... Competed on the school's basketball team, helping it win its first-ever district championship.

PERSONAL: Kirlew earned a bachelor's degree in public finance from Indiana... Jammie Leonard Kirlew was born on May 12, 1987, in Orlando, Fla.

KIRLEW'S COLLEGIATE RECORD — INDIANA															
	iool	G	S	UT	Α	TT	S-Yds.	I-Yds.	PD	FF	FR	TD-Int.	TD-FR	S	Pts.
	iana		_	40		07		EDSHIRTED)	_				_	^
	iana	11	- /	16	11	27	1.5-7	0-0	- 1	1	1	0	U	U	U
	iana	13	13	34	23	57	4.5-23	0-0	2	1	1	0	0	0	0
2008 Ind	iana	12	10	53	21	74	10.5-86	0-0	0	2	1	0	0	0	0
2009 Ind	iana	12	12	49	13	62	6.5-52	0-0	2	5	3	0	0	0	0
CAREER T	OTALS	48	42	152	68	220	23-168	0-0	5	9	6	0	0	0	0

ROOKIE CFAs & FIRST-YEAR PLAYERS



EXANDER

6-4 • 265 • CLEMSON

BORN: July 1, 1987, in Lake Butler, Fla.

HIGH SCHOOL: Union County High School, Lake Butler, Fla.

Acquired: College Free Agent, 2010

INEBACKER

Kevin Alexander is a rookie linebacker from Clemson University who joined the Broncos as a college free agent on April 30, 2010... Played 53 career games at Clemson, totaling 125 tackles (70 solo), 12.5 tackles for a loss (43 vds.), 5.5 sacks (24 vds.), two pass breakups and one forced fumble... Started during his final two years at Clemson and did not miss a game during his collegiate career... Helped Clemson finish among the nation's top 25 teams in both total defense and scoring defense during all four seasons... Placed fifth on the Tigers with a career-high 54 tackles (34 solo) while ranking second on the team with 3.5 sacks as a senior in 2009... Registered at least one tackle in each of his final 40 games for the Tigers... Was one of the strongest players at Clemson. bench pressing 470 pounds... Older brother, Bennie, was a starting cornerback at the University of Florida... Totaled 389 career tackles (282 solo) at Union County High School in Lake Butler. Fla., where he was a teammate of running back C.J. Spiller, who he would go on to play with at Clemson... Majored in sociology at Clemson... Kevin Alexander was born on July 1, 1987, in Lake Butler, Fla.



Alric Arnett is a rookie wide receiver from West Virginia University who joined the Broncos as a college free agent on April 30, 2010... Played 26 career games as a two-year starter at West Virginia, totaling 78 receptions for 1.052 yards (13.5 avg.) with nine touchdowns, after competing at Scottsdale Community College in Arizona (2006) and Butler Community College in Kansas (2005)... Redshirted at West Virginia in 2007 due to a thumb injury... Saw time in all 13 games as a senior in 2009, ranking second on the Mountaineers in both receptions (43) and receiving yards (586) while tying for the team high in receiving touchdowns (3)... Led West Virginia in receiving yards as a junior in 2008, totaling 466 on 35 catches with six touchdowns... Named an NJCAA All-Star at Scottsdale C.C.... Also competed in track at Butler C.C. in addition to playing on its football team... Named a team captain as a senior at Glades Central High School in Belle Glade, Fla., where he also was a member of its track team and posted the state's third-best time in the 400-meter event... Majored in athletic coaching education at West Virginia... Alric Arnett was born on June 26, 1988, in Belle Glade, Fla.



Toney Baker is a rookie running back from North Carolina State University who joined the Broncos as a college free agent on April 30, 2010... Played 38 career games at N.C. State from 2005-09, totaling 451 rushes for 2.045 yards (4.5 avg.) with 17 touchdowns along with 65 receptions for 676 yards (10.4 avg.) with four scores... Finished his collegiate career ranked 11th in school history in both rushing yards (2,045) and rushing touchdowns (17)... Ranked sixth in the Atlantic Coast Conference in rushing (64.4 ypg.) and ninth in all-purpose yards (94.0 ypg.) in 2009, totaling 160 rushes for 773 yards with six touchdowns and 28 catches for 355 yards with three

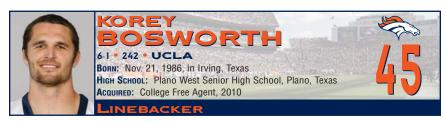
scores... Received the ACC's Brian Piccolo Award in 2009 as the conference's most courageous player after recovering from a right knee injury that forced him to miss nearly the entire two previous seasons... Entered his junior campaign in 2007 on the Doak Walker Award (nation's best running back) watch list before suffering the knee injury in the season opener against the University of Central Florida... Earned consensus All-America honors at Ragsdale High School in Jamestown, N.C., where he finished his career with the third-most rushing yards (10,231) in national high school history along with 161 touchdowns... Earned a bachelor's degree in parks, recreation and tourism from North Carolina State... Toney Baker was born on June 16, 1986, in Jamestown, N.C.



Jaron Baston is a rookie defensive lineman from the University of Missouri who joined the Broncos as a college free agent on April 30, 2010... Totaled 101 tackles (45 solo), 2.5 sacks (14 yds.), one interception (5 yds.) and two fumble recoveries while not missing a game in 54 career contests (27 starts) for the Tigers... Opened all 13 games as a senior in 2009 and received second-team All-Big 12 Conference honors (coaches)... Notched a career-high 49 tackles (17 solo) and eight tackles for a loss (22 yds.), as a junior in 2008 to earn honorable mention All-Big 12 accolades... Contributed as a reserve as a freshman and sophomore after redshirting in 2005... Named a first-team all-state selection in his final two seasons at Blue Springs High School in Blue Springs, Mo., while leading the team to a Class 6 state championship (2003) and two conference and district championships (2003-04)... Earned all-state honors in track and field in high school and took third in the state wrestling championships as a senior... Jaron Londale Baston was born on April 10, 1987, in Kansas City, Mo.



evin Bishop is a rookie linebacker from the University of California who joined the Broncos as a college free agent on April 30, 2010... Spent three seasons with the Golden Bears and totaled 66 tackles (37 solo) and 2.5 sacks in 24 games (9 starts)... Appeared in all 12 games as a senior (9 starts) and tied for fourth on the team with 53 tackles (31 solo) while receiving the Ken Cotton Award as the most courageous player on defense... Played 12 games in a reserve role as a junior and accounted for 13 tackles (6 solo)... Redshirted in 2007 after transferring from City College of San Francisco, where he earned junior college All-America honors as a sophomore with a team-high 45 tackles for the Rams... Attended Will C. Wood High School in Vacaville, Calif... His father, Dennis Bishop, played professionally in the United States Football League and his brother, Desmond Bishop, is currently a linebacker for the Green Bay Packers... Devin Leonard Bishop was born on July 17, 1986, in San Francisco.



Korey Bosworth is a rookie linebacker from UCLA who joined the Broncos as a college free agent on April 30, 2010... Totaled 154 tackles (91 solo), 11 sacks (79 yds.) and 33.5 tackles for a loss (141 yds.) in 51 career games (28 starts) for the Bruins... Opened all 13 games as a senior and ranked third on the team and sixth in the Pacific-10 Conference with 14 tackles for a loss (58 yds.) while placing second on the team with five pass

breakups... Started all 12 games as a junior and led the Bruins with 7.5 sacks (45 yds.)... Appeared in all 13 games (3 starts) as a sophomore and saw action in all 13 contests as a freshman after redshirting in 2005... Selected for the Coca-Cola Bowl in 2005 after his prep career at Plano West Senior High School in Plano, Texas, where he totaled 219 career tackles and earned first-team all-district honors as a senior... His uncle, Brian Bosworth, was a two-time Butkus Award winner at the University of Oklahoma and played for the Seatawks... His twin brother, Kyle, also played at UCLA... Korey Michael Bosworth was born on Nov. 21, 1986, in Irving, Texas.



arquez Branson is a first-year tight end from the University of Central Arkansas who joined the Broncos as a college free agent on April 27, 2009, and spent his rookie season on Denver's practice squad... Played 23 career games in two seasons at Central Arkansas after transferring from East Mississippi Community College... Totaled 82 career receptions for 1,236 yards (15.1 avg.) with 18 touchdowns at Central Arkansas... Finished his collegiate career ranked fifth in Central Arkansas history with 18 receiving touchdowns... Earned All-Southland Conference recognition as a senior in 2008 after posting 45 catches for 737 yards (16.4 avg.) with 11 touchdowns in 12 games... Led all FCS tight ends in both receptions (45) and touchdown catches (11) in 2008... Recorded a career-high 174 receiving yards on five receptions with three touchdowns (79, 59 and 13 yds.) against Quincy University (9/20/08)... Totaled 37 catches for 499 yards (13.5 avg.) with seven touchdowns in 11 games as a junior in 2007 at Central Arkansas, earning all-conference accolades... Had 17 catches for 175 yards (10.3 avg.) with one touchdown in his final year at East Mississippi C.C.... Attended Starkville High School in Starkville, Miss., where he was a two-time all-state selection... Marquez Branson was born on Feb. 14, 1987, in Palmdale, Calif.



Stanley Daniels is a first-year offensive lineman from the University of Washington who joined the Broncos as a free agent on May 14, 2010... Saw time on the Packers' practice squad in 2009 and competed on the New York Jets' practice squad in 2008... Entered the NFL with St. Louis in 2007 as a college free agent... Appeared in 36 games (24 starts) during his four-year career at Washington... Started every game at left guard as a senior after seeing time in 11 games (7 starts) at left guard as a junior, a year in which he received the KING-TV Most Improved Award for the Huskies... Begin his career with the Huskies as a defensive lineman before moving to the offensive line at the start of his redshirt freshman season... Attended Marian Catholic High School in San Diego, where he played tight end and defensive line... Earned CIF-San Diego Section first-team defensive honors and was named first-team all-state as a senior... Uncle, Ray May, played 13 seasons as a linebacker in the NFL, including three years with the Denver Broncos (1973-75), starting 30-of-33 games played for the team... Earned a bachelor's degree in political science at Washington... Is the oldest of eight siblings... Stanley Daniels Jr. was born on Nov. 30, 1984, in San Diego.

DID YOU KNOW?

The Broncos' 13-10 win against the Boston Patriots at Boston University Field on Friday, Sept. 9, 1960, in front of 21,597 fans did more than mark the franchise's first victory in its first-ever regular-season game. Denver's contest at Boston also was the first regular-season game in American Football League history.

Halfback Al Carmichael also was credited with scoring the first touchdown in AFL (and Broncos) history in that game. On the first play of the second quarter, he took a short pass from quarterback Frank Tripucka along the right flat and reversed direction, going 59 yards down the left sideline for a touchdown that gave Denver a 7-3 lead.



PAUL DUNCAN

6-7 • 315 • NOTRE DAME Born: June 18, 1987, in Adleworth, Ga.

HIGH SCHOOL: East Paulding High School, Dallas, Ga.

Acquired: College Free Agent, 2010

Offensive Line

Paul Duncan is a rookie offensive lineman from the University of Notre Dame who joined the Broncos as a college free agent on April 30, 2010... Played 41 career games (24 starts) at Notre Dame and saw time at both tackle positions with the Fighting Irish... Started all 12 games at left tackle as a senior while logging the third-most playing time (736:47) on the entire team... Took a medical redshirt after missing the entire 2008 season with a hip injury... Started all 12 games for Notre Dame as a junior in 2007, opening the first two games at left tackle and the final 10 contests at right tackle... Appeared in 12 games as a reserve offensive lineman during his sophomore season... Played five games as a true freshman in 2005... Graduated from East Paulding High School in Dallas, Ga., where he was named the 2004 Offensive Lineman of the Year in the state of Georgia by the Atlanta Touchdown Club... Graduated from Notre Dame with a bachelor's degree in management-entrepreneurship before enrolling in the graduate studies program... Paul Emmett Duncan was born on June 18, 1987, in Adleworth, Ga.



BEN GARLAND

6-5 • 275 • AIR FORCE

BORN: April 6, 1988, in Grand Junction, Colo.

Нісн School: Central High School, Grand Junction, Colo.

Acquired: College Free Agent, 2010

DEFENSIVE LINE

Ben Garland is a rookie defensive lineman from the Air Force Academy who joined the Broncos as a college free agent on April 30, 2010... Totaled 115 tackles (52 solo), 11.5 sacks (66 yds.), three forced fumbles and two blocked kicks in 39 career games (34 starts) for the Falcons... Opened all 13 contests as a senior and totaled 45 tackles (21 solo) and 4.5 sacks (30 yds.) to earn second-team All-Mountain West Conference honors from the league coaches... Started all 13 games at nose guard as a junior and placed fourth on Air Force with 7.5 tackles for a loss (28 yds.) while adding 39 total stops and four sacks... Played all 13 games (8 starts) as a sophomore and finished second among the team's defensive linemen with 31 tackles (15 solo)... Played four games as a true freshman for the Falcons... Earned first-team all-state honors in football as a senior at Central High School in Grand Junction, Colo., and played one year of basketball at the school... Served as an element leader in Cadet Squadron 27 at Air Force... Majored in systems engineering management at Air Force... Ben Garland was born on April 6. 1988. in Grand Junction. Colo.



Riar Geer is a rookie tight end from the University of Colorado who joined the Broncos as a college free agent on April 30, 2010... Played 46 career games (37 starts) for the Buffaloes, totaling 87 receptions for 974 yards (11.2 avg.) with 11 touchdowns that ranked fourth, fifth and second, respectively, all-time among tight ends in Colorado history... Earned first-team All-Big 12 Conference honors from the Associated Press and *The Sporting News* as a senior in 2009 after recording 36 receptions for 402 yards (11.2 avg.) with four touchdowns... Played 10 games (8 starts) for Colorado as a junior and caught 13 passes for 183 yards (14.1 avg.) with two touchdowns... Saw action in all 13 games (8 starts), including the Independence Bowl, as a sophomore and recorded 14 receptions for 128 yards (9.1 avg.) with two scores... Earned second-team Freshman All-America honors from *The Sporting News* and Rivals.com in 2006 when he caught 24 passes for 261 yards (10.9 avg.) with three touchdowns for the Buffaloes... Redshirted as a true freshman in 2005... Played quarterback, defensive line and punter as a senior at Fruita-Monument High School in Fruita, Colo., where he was named an All-Colorado selection by *The Denver Post.*.. Riar Geer was born on Dec. 19. 1986. in Newcastle. Wvo.



ATRICK IONEYCUTT

5-9 • 173 • MIDDLE TENNESSEE STATE

Born: Dec. 30, 1986, in Hoover, Ala.

HIGH SCHOOL: Spain Park High School, Hoover, Ala.

Acquired: College Free Agent, 2010

NIDE RECEIVER

Patrick Honeycutt is a rookie wide receiver from Middle Tennessee State University who joined the Broncos as a college free agent on April 30, 2010... Played 36 career games as a three-year starter at Middle Tennessee State, totaling 116 receptions for 1,261 yards (10.9 avg.) with eight touchdowns... Finished his career fourth in school history in receptions (116) and ninth in receiving yards (1,261)... Received third-team All-Sun Belt Conference honors from Phil Steele as a senior in 2009 after registering a team-high 37 receptions for 420 yards (11.4 avg.) with four touchdowns... Led all MTSU receivers with 647 snaps played in 2009... Shared the team lead with 51 catches for 513 yards (10.1 avg.) with three scores in 2008... Set a school record for catches in a two-game period with 20 in 2008... Started 10-of-12 games played for the Blue Raiders in 2007... Redshirted as a freshman in 2005 and missed the 2006 season with a knee injury... Received numerous regional honors at Spain Park High School in Hoover, Ala., and was selected to play in the Max Emfinger All-American Game... Also lettered in baseball and track in high school... Earned a bachelor's degree in construction management from Middle Tennessee State... Patrick Honeycutt was born on Dec. 30. 1986. in Hoover, Ala.



RAXTON (ELLEY (1)

6-0 • 242 • KENTUCKY

INEBACKER

BORN: Oct. 24, 1986, LaGrange, Ga.

HIGH SCHOOL: LaGrange High School, LaGrange, Ga.

Acquired: College Free Agent, 2009

Praxton Kelley is a first-year linebacker from the University of Kentucky who joined the Broncos as a college free agent on April 28, 2009, and spent his rookie season on Denver's practice squad... Totaled 287 tackles (175 solo), 6.5 sacks (30 yds.), four forced fumbles, one fumble recovery and six pass breakups in 46 career games (42 starts) at Kentucky... Earned Kentucky's Most Outstanding Defensive Player Award after registering a team and career-high 98 tackles (49 solo), four sacks (21 yds.), two pass breakups and two forced fumbles as a 13-game starter his senior year... Ranked eighth in the Southeastern Conference in tackles per game (7.5) in 2008, earning second-team all-conference honors from *Phil Steele's College Football*... Had 63 tackles (34 solo) in 13 games (12 starts) as a junior for the Wildcats in 2007... Posted 82 tackles (57 solo) in 13 games (10 starts) as a sophomore... Received numerous Freshman All-America honors while being named to the SEC All-Freshman Team in 2005, totaling 44 tackles (35 solo) and one sack (1 yd.) in seven games (7 starts) that year... Earned All-Georgia recognition from the *Atlanta Journal-Constitution* at LaGrange High School in LaGrange, Ga.... Was a high school and college teammate of current Broncos linebacker Wesley Woodyard... Braxton Kelley was born on



Oct. 24, 1986, in LaGrange, Ga.

LYONS (1)

5-11 • 190 • KENTUCKY BORN: Nov. 19. 1985. Metairie, La.

HIGH SCHOOL: Holy Cross High School, New Orleans

Acquired: Free Agent, 2010

WIDE RECEIVER

Dicky Lyons is a first-year wide receiver from the University of Kentucky who joined the Broncos as a free agent on May 3, 2010... Had a brief stint with the Atlanta Falcons as a rookie during their 2009 training camp... Played 39 career games (28 starts) at Kentucky from 2004-08, totaling 141 receptions for 1,752 yards (12.5 avg.) with 18 touchdowns... Finished his career ranked fifth in Kentucky history in receptions, fourth in receiving yards and third in touchdown catches... Also returned 29 kickoffs for 687 yards (23.7 avg.) during his career at Kentucky... Became the first Wildcat to post multiple touchdown receptions in three consecutive games as a sophomore in 2006... Registered a career-high 12 receptions vs. Middle Tennessee State (9/13/08) as well

as a personal-best 124 receiving yards (3 TDs) vs. Florida (10/20/07)... Attended Holy Cross High School in New Orleans, where he was a three-sport standout in football, golf and track... Totaled nearly 2,000 receiving yards and returned 15 kicks for touchdowns during his career at Holy Cross in addition to handling punting duties for the school... Father, Dicky Lyons Sr., also played wide receiver for Kentucky (1966-68) and had his jersey retired by the school... Earned a bachelor's degree in communications from Kentucky... Dicky Lyons was born on Nov. 19, 1985, in Metairie, La.



Chris Marinelli is a rookie offensive lineman from Stanford University who joined the Broncos as a college free agent on April 30, 2010... Played 46 career games (41 starts) at Stanford as a three-time All-Pacific-10 Conference choice (first team in 2009, honorable mention from 2007-08)... Started all 13 games for Stanford in 2009 primarily at right tackle, earning second-team All-America honors from the Associated Press and first-team all-conference accolades... Blocked for a Cardinal offense in 2009 that ranked 11th in the nation in rushing with a school-record 2,837 yards and cleared the way for Heisman Trophy runner-up Toby Gerhart... Started 11-of-12 games played for Stanford in 2008 as an honorable mention All-Pac-10 selection, seeing time at both tackle positions and right guard... Received honorable mention all-conference honors in 2007, starting all 12 games at right tackle, after seeing time in 10 games (5 starts) as a redshirt freshman for Stanford in 2006... Redshirted as a true freshman in 2005... Rated as one of the top prospects in the nation at Boston College High School in Boston, where he was a three-year starter at defensive tackle and a two-year starter on offense (tight end, tackle)... Father, Jim, played football at Northeastern University... Majored in classics and economics at Stanford... Chris Marinelli was born on March 3. 1987, in Braintree. Mass.



Ayle McCarthy is a rookie safety from the University of Notre Dame who joined the Broncos as a college free agent on April 30, 2010... Played 38 career games (26 starts) at Notre Dame and totaled 241 tackles (147 solo) and eight interceptions (108 yds.)... Opened every contest in his final two seasons and recorded more than 100 tackles in each campaign to become the first Notre Dame defensive back to eclipse the 100-tackle mark in a season... Paced the Irish with 101 tackles (66 solo) and five interceptions (90 yds.) as a senior... Produced a team-high 110 tackles (64 solo) as a junior to go along with two interceptions (18 yds.)... Played all 12 games (1 start) as a sophomore and totaled 20 tackles (11 solo), one forced fumble and one interception (0 yds.)... Saw action in all 13 games for the Fighting Irish on special teams in 2006 after redshirting in 2005... Was a two-way standout at Cardinal Mooney High School in Youngstown, Ohio, where he earned first-team all-state honors at quarterback and was named Tri-County Player of the Year as a senior... Earned a bachelor's degree in finance from Notre Dame... Kyle Justin McCarthy was born on Sept. 30, 1986, in Youngstown, Ohio.

DID YOU KNOW?

The Broncos' 139-93 (.599) record in AFC West play since the inception of the 16-game schedule in 1978 represents the best divisional record of any AFC team while ranking second among all NFL clubs. Only the 49ers (122-77-1 / .613) have a better record in divisional games than the Broncos since 1978.



NATHAN OVERBAY

6-5 • 270 • EASTERN WASHINGTON
BORN: Jan. 4. 1987, in Lakewood, Wash.

HIGH SCHOOL: W.F. West High School, Chehalis, Wash.
ACQUIRED: College Free Agent. 2010

CONTROL CONTROL TIES AGENT, 2010

Nathan Overbay is a rookie tight end from Eastern Washington University who joined the Broncos as a college free agent on April 30, 2010... Played 43 career games at Eastern Washington, totaling 93 receptions for 1,189 yards (12.8 avg.) with 19 touchdowns... Established an Eastern Washington record for tight ends with 19 career touchdown receptions that ranked eighth among all players in school annals... Set an EWU record for tight ends as a senior in 2009 with 51 receptions for 588 yards (11.5 avg.) with 13 touchdowns, averaging a touchdown every 3.9 catches, to earn first-team All-Big Sky Conference honors... Received honorable mention all-conference recognition in 2008, starting nine games and catches 28 passes for 364 yards (13.0 avg.) with two touchdowns... Had 12 receptions for 215 yards (17.9 avg.) with three touchdowns as a sophomore... Redshirted as a freshman in 2005... Received first-team all-state honors from the Seattle Times and the Tacoma News Tribune as a senior at W.F. West High School in Chehalis, Wash... Nephew of Toronto Blue Jays player Lyle Overbay... Majored in interdisciplinary studies at Eastern Washington... Nathan Overbay was born on Jan. 4, 1987. in Lakewood. Wash.



Jeff Stehle is a rookie defensive lineman from the University of Wisconsin who joined the Broncos as a college free agent on April 30, 2010... Played 38 career games (13 starts) at Wisconsin, totaling 40 tackles (23 solo), 6.5 tackles for a loss (27 yds.), four sacks (20 yds.) and two pass breakups... Started all 13 games as a senior in 2009, placing fifth on the team with three sacks (16 yds.) while adding 19 tackles (11 solo) and four tackles for a loss (20 yds.)... Received the UW Jay Seiler Coaches' Appreciation Award for his work on defense as a senior... Appeared in 12 games as a junior in 2008, posting 12 tackles (9 solo) and one sack... Played all 13 games in 2007 after not seeing any game action as a redshirt freshman in 2006... Named one of the top 20 players in New York by *SuperPrep* and was a second-team all-state selection at Moore High School in Staten Island, N.Y... Also played basketball in high school... Majored in agricultural business management at Wisconsin... Jeff Stehle was born on April 4, 1987, in Constantia, N.Y.



A.J. Trapasso is a first-year punter from Ohio State University who joined the Broncos as a free agent on Jan. A7, 2010, after spending his rookie season in 2009 on the practice squads of Tampa Bay and Tennessee... Played four seasons for the Buckeyes, punting 203 times for 8,317 yards (41.0 avg., 76 LG) in 51 games... Also recorded 27 career kickoffs with 10 touchbacks at Ohio State... Was a Ray Guy Award (nation's best punter) semifinalist as a senior in 2008 after averaging 41.4 yards on a career-high 58 punts with 21 downed inside the 20... Played 13 games for the Buckeyes as a junior and averaged a personal-best 41.5 yards per punt on 53 attempts... Saw action in 13 games as a sophormore and averaged 40.6 yards on 49 punts... Played 12 games as a freshman in 2005, punting 43 times for a 40.4-yard average in 12 games, after redshirting for Ohio State in 2004... Earned all-state honors twice as a kicker and punter at Pickerington High School in Pickerington, Ohio... Also played running back in high school, totaling 3,754 career rushing yards with 50 touchdowns... Earned a bachelor's degree in political science from Ohio State... Albert Joseph Trapasso was born on Feb. 6, 1986, in Columbus, Ohio.



CASSIUS VAUGHN

5-11 • 195 • MISSISSIPPI Born: Nov. 3. 1987, in Memphis, Tenn.

HIGH School: East High School, Memphis, Tenn.

Acquired: College Free Agent, 2010

Cassius Vaughn is a rookie cornerback from the University of Mississippi who joined the Broncos as a college free agent on April 30, 2010... Played 50 career games (24 starts) at Mississippi, totaling 152 tackles (107 solo), five interceptions (57 yds.), 20 pass breakups and two forced fumbles... Saw action in all 13 games (12 starts) as a senior and tied for seventh in the Southeastern Conference with 13 pass breakups while contributing 56 tackles (44 solo)... Played all 13 games (9 starts) as a junior for Mississippi and ranked second on the team with three interceptions (26 yds.) to go along with 43 tackles (27 solo)... Played all 12 games (3 starts) as a sophomore after seeing action in all 12 games as a true freshman in 2006... Saw time at running back, wide receiver, quarterback and defensive back at East High School in Memphis, Tenn., where he was named to the SuperPrep All-Dixie Team and was a PrepStar All-Region selection as a senior... Also lettered four years in track

and field in addition to playing two seasons of basketball during his high school career... Cassius Vaughn was



born on Nov. 3, 1987, in Memphis, Tenn.

LANDIS WILLIAMS

5-10 . 174 . MAINE

BORN: Oct. 23, 1988, in Pemberton, N.J.

HIGH SCHOOL: Pemberton High School, Pemberton, N.J.

Acquired: College Free Agent, 2010

WIDE RECEIVER

Landis Williams is a rookie wide receiver from the University of Maine who joined the Broncos as a college free agent on April 30, 2010... Played 42 career games (30 starts) at Maine, totaling 142 receptions for 1,679 yards (11.8 avg.) with 23 touchdowns... Also recorded five rushes for 70 yards (14.0 avg.), 19 punt returns for 151 yards (7.9 avg.) and 24 kickoff returns for 505 yards (21.0 avg.)... Tallied the fourth-most receptions (71) in school history as a senior for 798 yards (11.2 avg.) with nine touchdowns while his 7.1 receptions per game average placed 12th in the Football Championship Subdivision... Set Maine single-game records for receptions (18) and receiving yards (239) against Rhode Island in 2009 to go along with three touchdowns... Caught 22 passes for 308 yards (14.0 avg.) with five touchdowns as a junior in 2008... Started all 10 games he played as a sophomore and led the Black Bears in receptions (38), receiving yards (481), receiving average (12.7) and receiving touchdowns (6)... Saw action in all 11 games as a true freshman in 2006 and caught 11 passes for 92 yards (8.4 avg.) while tying for the team lead with three receiving touchdowns... Earned all-state honors at Pemberton High School in Pemberton, N.J... Earned a bachelor's degree in child development from Maine... Landis Williams was born on Oct. 23, 1988, in Pemberton, N.J.

	Broncos Bests In Season Openers													
PASS	NG YARDS			RUSI	HING YARDS		RECEIN	/ING YARDS						
Player	Game	Yds.		Player	Game	Yds.		Player	Game	Yds.				
1. Frank Tripucka	vs. S.D., 9/7/62	376	1.	Quentin Griffin	vs. K.C., 9/12/04	156	1.	Shannon Sharpe	vs. Buf., 9/3/95	180				
2. John Elway	vs. S.D., 9/4/94	371	2.	Travis Henry	at Buf., 9/9/07	139	2.	Rick Upchurch	vs. K.C., 9/21/75	153				
3. John Elway	vs. Sea., 9/13/87	338	3.	Clinton Portis	at Cin., 9/7/03	120	3.	Eddie Royal	at Oak., 9/8/08	146				
4. Brian Griese	vs. NYG 9/10/01	330	4.	Gaston Green	vs. Cin., 9/1/91	116	4.	Lionel Taylor	at Buf., 9/10/61	132				
5. Charley Johnson	vs. K.C., 9/21/75	329	5.	Floyd Little	vs. Bos., 9/14/69	105	5.	Al Denson	vs. Bos., 9/3/67	131				
6. John Elway	vs. Buf., 9/3/95	317	6.	Tatum Bell	at Stl., 9/10/06	103	6.	Al Carmichael	at Bos., 9/9/60	130				
7. Brian Griese	at Stl., 9/4/00	307	7.	Terrell Davis	vs. NYG, 9/10/01	101	7.	Rod Smith	vs. K.C., 8/31/97	122				
8. Jay Cutler	at Buf., 9/9/07	304		Terrell Davis	vs. K.C., 8/31/97	101	8.	Mark Jackson	at LAA, 9/9/90	121				
9. Jay Cutler	at Oak., 9/8/08	300		Floyd Little	vs. Hou., 9/17/72	101	9.	Javon Walker	at Buf., 9/9/07	119				
								Mike Pritchard	vs. S.D., 9/4/94	119				

BRONCOS

2009 FINA	L REGUL	AR S	EASON S	STATI:	STICS	(8-8)
Date W-L Score Sept 13 W 12-7 Sept 20 W 27-6 Sept 27 W 23-3 Oct 4 W 17-10 Oct 19 W 34-23 Nov 1 L 7-30 Nov 9 L 10-28 Nov 15 L 17-27 Nov 20 L 3-32	Opponent at Cincinnati Cleveland at Oakland Dallas New England (OT) at San Diego at Baltimore Pittsburgh at Washington San Diego	Attendance 62,831 73,931 45,602 76,440 76,011 68,615 71,132 76,716 85,247 74,707	RUSHING Moreno Buckhalter Jordan Orton Hillis Marshall Royal Simms BRONCOS OPPONENTS	No. 247 120 25 24 13 7 1 3 440 458	Yds. Avg. 947 3.8 642 5.4 86 3.4 71 3.9 54 4.2 39 5.6 1 1.0 -4 -1.3 1836 4.2 2059 4.5	45t 1 13 0 13 0 13 1 14 0 1 0 45t 9
Nov 26 W 26-6 Dec 6 W 44-13 Dec 13 L 16-28 Dec 20 L 19-20 Dec 27 L 27-30 Jan 3 L 24-44 TEAM STATISTICS TOTAL FIRST DOWNS Rushing Passing Penalty	New York Giants at Kansas City at Indianapolis Oakland at Philadelphia Kansas City Den 306 95 186 25	74,896 68,912 67,248 74,502 69,144 73,725 Opp 290 99 167 24	RECEIVING Marshall Gaffney Royal Scheffler Buckhalter Graham Moreno Stokley Lloyd Hillis Kuper	No. 101 54 37 31 31 28 28 19 8	Yds. Avg. 1120 11.1 732 13.6 345 9.3 416 13.4 240 7.7 289 10.3 213 7.6 327 17.2 117 14.6 19 4.8	20 0 52 2 30 0 24 1 27 2 87t 4
3RD DOWN: MADE/ATT 3rd Down Pct. 4TH DOWN: MADE/ATT	78/215 36.3 7/18	81/218 37.2 8/16	BRONCOS OPPONENTS *receiving yardage gal	341 298 ined by lateral	3825 11.2 3222 10.8	87t 21
4th Down Pct. POSSESSION AVG. TOTAL NET YARDS Avg. Per Game Total Plays Avg. Per Play NET YARDS RUSHING Avg. Per Game Total Rushes NET YARDS PASSING Avg. Per Game Sacked/Yards Lost	38.9 30.03 5463 341.4 1032 5.3 1836 114.8 440 3627 226.7 34/198	50.0 29:57 5040 315.0 1007 5.0 2059 128.7 458 2981 186.3 39/241	INTERCEPTIONS Goodman Bailey McBath Hill Dawkins Law Scheffler Woodyard BRONCOS OPPONENTS	No. 5 3 2 2 2 1 1 1 17 13	Yds. Avg. 65 13.0 18 6.0 28 14.0 0 0.0 37 37.0 5 5.0 0 0.0 171 10.1 237 18.2	11 0 25 0 18 0 37 0 5 0 37 0
Gross Yards Att./Completions Completion Pct. Had Intercepted PUNTS/AVERAGE	3825 558/341 61.1 13 78/43.4	39/241 3222 510/298 58.4 17 76/46.3 76/40.0	PUNTING No. Berger 51 Kern TM 27 BRONCOS 78 OPPONENTS 76	Yds. Avg. 2142 42.0 1245 46.1 3387 43.4 3520 46.3	37.9 2 34.5 6 36.7 8	13 65 0 9 64 0 22 65 0 27 65 0
NET PUNTING AVG. PENALTIES//ARDS FUMBLES//BALL LOST TOUCHDOWNS Rushing Passing Returns	78/36.7 93/800 15/10 34 9 21 4	78/726 30/13 34 11 18 5	PUNT RETURNS Royal A. Smith McKinley Hill Barrett BRONCOS	3 (1 (0 (44 1 (33 335 1 33 47 47 00 32 10 00 0 0 0 5 6 419 9	vg. Long TD 1.2 71t 1 4.7 21 0 0.7 14 0 0.0 0 0 — 5 0 9.5 71t 1
SCORE BY PERIODS 1 BRONCOS 57 OPPONENTS 84	2 3 4 80 101 85 82 57 101	OT PTS 3 326 0 324	OPPONENTS KICKOFF RETURNS Royal	36 10 No. 26	Yds. Avg. 621 23.9	
SCORING	0 0 32/32 30/ 10 0 2 0 4 0 2 0 0 0 2 2 0 0 0 1 0 0 0 0 0 0 0 0 1	FG S PTS /35 0 122 0 60 0 54 0 12 0 12 0 12 0 12 0 12 0 12 0 6 0 6 0 6	Bučkhater McKinley Hillis A. Smith Hochstein Jordan Larsen Polumbus Quinn Thomas BRONCOS OPPONENTS	8 7 6 4 1 1 1 1 57 49	184 23.0 158 22.6 134 22.3 75 18.8 6 6.0 6 6.0 13 13.0 0 0.0 19 19.0 1 1.0 1217 21.4 1115 22.8	41 0 30 0 24 0 23 0 6 0 13 0 19 0 19 0 93t 1
Graham 1 0 Hillis 1 1 BRONCOS 34 9 OPPONENTS 34 11	1 0 0 0 21 4 32/32 30, 18 5 33/34 29,		FIELD GOALS Prater BRONCOS OPPONENTS	1-19 20-2 0/0 14/1 0/0 14/1 1/1 8/	14 6/8	40-49 50+ 8/10 2/3 8/10 2/3 9/10 4/5
2-PT. CONVERSIONS: BRONCO: SACKS: Dumervil 17, Holliday Hill 2, Goodman 1, Hagg BRONCOS 39 0 OPPONENTS	5, Reid 4, Davis 3.5, D. an 1, Peterson 1, L		PRATER: (48G,50G)(23 (48N,24G,41G)(34G,54 (44G,38G,37G)(42N,28	8G,39N,38G,37N) N,29G)()(40G)(2	(48G,21G,24G) (4G)(23G) (26G,3	28G) 2G,47G,24G)

SACKS: Dumervil 17, Holliday 5, Reid 4, Davis 3.5, D. Williams 3.5, Hill 2, Goodman 1, Haggan 1, Peterson 1, L. Smith 1, BRONCOS 39.0, OPPONENTS 34.0

FUM/Lost: Moreno 4/4, Orton 4/2, Buckhalter 3/2, Hillis 1/1, Polumbus 1/0, Royal 1/0, Simms 1/1

PASSING Orton	Att. 541	Comp. 336	Yds. 3802	Comp.% 62.1	Yds/Att. 7.03	TD 21	TD% 3.9	Int 12	Int% 2.2	Long 87t	Sack/Lost 29/159	Rating 86.8
Simms	17	5	23	29.4	1.35	0	0.0	1	5.9	7	5/39	15.1
BRONCOS	558	341	3825	61.1	6.85	21	3.8	13	2.3	87t	34/198	84.4
OPPONENTS	510	298	3222	58.4	6.32	18	3.5	17	3.3	53	39/241	75.0

214

 $\begin{array}{l} \textbf{OPPONENTS:} \; ()(22G,47G)(48G)(49G)(53G,40N)(20G,44G,50G,55N) \\ (43G,35G,31G)()(30G,35G)(28G,47G,28G,19G) \; (39G,52G) \; (22G,47G) \; () \\ (54G,28G)(39G,45G,28G)(20G,36G,47G) \end{array}$

2009 FINAL REGULAR SEASON DEFENSIVE STATISTICS

		Bas	ed on unoffici	al press box statis	stics			
D	T	0		SACKS-	INTS-	DD.	ee.	ED
PLAYER	TOTAL	SOLO	Assist	YDS.	Yps.	PD	FF	FR
1. D. Williams	122	100	22	3.5-25	0-0	/	3	2
2. Dawkins	116	95	21	0-0	2-0	10	1	3
3. Davis	90	67	23	3.5-27	0-0	3	U	0
4. Bailey	72	62	10	0-0	3-18	15	1	0
5. Hill	59	44	15	2-8	2-18	6	I	0
6. Haggan 7. Dumervil	55	45	10	1-10	0-0	I I	3	U
	49	42	/	17-88.5	0-0	4	3	1
8. Goodman	43	39	4	1-7	5-65	17	U	I
9. Peterson	40	26	14	1-13	0-0	0	0	0
10. Fields	37	22	15	0-0	0-0	0	U	•
11. Woodyard	35	25	10	0-0	1-0	2	ı	0
12. Holliday	33	24	9	5-32	0-0		2	I
13. McBean	25 18	18 13	/	0-0 0-0	0-0 0-0	0 2	0	0
14. Ayers 15. McBath	15	13	5 2	0-0 0-0	2-28	3	0	0
Thomas	15	9	6	0-0 0-0	2-28 0-0	0	0	0
	14	9	5	4-28.5	0-0 0-0		U	2
17. Reid 18. J. Williams	12	12	0 0	4-28.5 0-0	0-0 0-0	2	0	0
19. A. Smith	11	7	4	0-0	0-0	2	0	0
20. Law	10	9	4	0-0	1-37	ى 1	0	0
L. Smith	10	9		1-2	0-0	1	0	0
22. Bruton	5	4		0-0	0-0	1	0	0
23. Team	3	3	ı O	0-0	0-0	Ó	0	0
24. Barrett	2	2	0	0-0	0-0	0	0	0
25. Carter	1	1	0	0-0	0-0	1	0	1
Jordan	1	1	0	0-0	0-0	'n	0	0
27. Moss	'n	Ů	0	0-0	0-0	1	0	0
Scheffler	0	0	0	0-0	1-5	1	0	0
TOTALS	893	701	192	39-241	17-171	84	17	12
							-	

MISCELLANEOUS TACKLES: Hochstein 2, Marshall 2, Gaffney 1, Hamilton 1, Kuper 1, Moreno 1, Orton 1, Polumbus 1, Royal 1, Stokley 1, Team 1.

MISCELLANEOUS FUMBLE RECOVERIES: Orton 1, Polumbus 1.

MISCELLANEOUS FORCED FUMBLES: None.

DEFENSIVE TOUCHDOWNS: Ayers (54-yd. FUM return vs. Pit., 11/9), Goodman (30-yd. FUM return at K.C., 12/6). TWO-POINT CONVERSION STOPS: None.

BLOCKED PUNTS: None.

BLOCKED KICKS: Thomas (PAT vs. S.D., 11/22).

2009 FINAL	REGULA	r S eas	ON SF	PECIAL	TEA	иs S t/	ATISTI	C
	В	ased on unoff	icial press b	ox statistics				
PLAYER	TOTAL SOLO		FF	FR	BK	BP	TD	
 McBath 	11 .9		0	0	0	0	0	
Larsen	10 10) 0	Q	0	0	0	0	
Reid	10 9]]	0	0	0	Û	
4. Bruton	9 8	3 1	1	Ŭ	Ũ	Ŏ	Ŏ	
Haggan	9 7	2	0	Ü	Ü	Ü	Ũ	
Woodyard	9 7	2	Ü	Ü	Ü	Ŭ	Ŭ	
7. Barrett 8. Hillis	0 I	1	Ü	Ü	Ü	Ŭ	Ü	
9. McKinley	2 3) _	0	0	0	0	0	
A. Smith	3 3) 1	Ů	Ů	ň	ň	Ů	
11. Bailey	2 1	īi	Ů	ñ	ñ	ñ	n	
Carter	5 5	, ,	ŏ	ŏ	ŏ	ŏ	ŏ	
Quinn	2 2	ĪŤ	Ŏ	Ŏ	Ŏ	Ŏ	Ŏ	
J. Williams	2 2	2 0	0	1	0	0	Ó	
15. Ayers	1 1	l Ó	0	1	0	0	0	
Fox	1 1	I 0	0	0	0	0	0	
Goodman	1 1	0	0	0	0	0	0	
Graḥam	1 1	. 0	0	0	0	0	0	
Jordan]]	0	0	Ö	0	Ö	0	
Paxton]]	0	0	0	Ü	0	Ů	
Prater]]	l U	Ü	Ü	Ü	Ü	Ü	
Scheffler Willis	1 () [Ü	Ŭ	Ü	Ü	Ü	
24. Buckhalter	0 0) 0	0	1	0	0	0	
Thomas	n d	, ,	0	Ų	1	ň	Ů	
TOTALS	96 81	í 15	2	3	1	Ň	Ň	
	00		_	•		•	•	

Õ

0

Ō

0

0

0

Õ

0

BRONCOS

20	09 F	INAL	PRESEAS	SON	STATISTI	CS	(1-3)	
W-L	Score	Opponent	Attendance	RUSHING	No.	Yds.	Avg.	ı

Date	W-L	Sco		Oppo				Att		ance		RUSHING			No . 46	Yds.	Avg.	Lo		
Aug 14	L	16-				ncisco				,533		Walker Buckhalter			46 20	173 80	3.8 4.0		11 21	
Aug 22	L	13-		at Se						,052		Hillis			20	77	3.9		17	
Aug 30	L	17-		Chica						,519		Jordan			12	29	2.4		8	
Sept 3	W	19	9-0	Arizo	na				/2	,088		M. Thomas			9	19	2.1		10	
TEAM ST	ATIOTICO						Den			Орр	- 1	Moreno			3	18	6.0		9	
TOTAL FI							74			орр 53		Brandstater			3	4	1.3		4	
		INO					22			14		Orton			2	3	1.5		4	
Rushin												Thigpen			1	2	2.0		2	
Passin							44 8			38		Royal			1	-6	-6.0		-6	
Penalty		-/ATT					-			1		BRONCOS			117	399	3.4		21	
3RD DOV		Z/AII					9/53			1/60	'	OPPONENTS			100	390	3.9		25	
	wn Pct.	·/ATT				3	35.8			35.0	- 1	RECEIVING			No.	Yds.	Avg.	Lo	na	
4TH DOW		:/AII					0/2			4/6		McKinley			16	213	13.3		54	
	wn Pct.						0.0			66.7		Royal			13	134	10.3		26	
POSSESS							2:40			7:20		Walker			7	23	3.3		11	
TOTAL N		3					234			1127	- 1	Lloyd			6	116	19.3		32	
	er Game						08.5		2	81.8	- 1	Hillis			5	57	11.4		18	
Total P							257			236		Gaffney			5	55	11.0		16	
	er Play						4.8			4.8		Stokley			5	32	6.4		9	
NET YARI		ING					399			390		C. Jackson			4	63	15.8		43	
	er Game						9.8			97.5		Putzier			4	29	7.3		10	
Total R							117			100		Branson			3	26 34	6.5		12	
NET YARI	DS PASSI	NG					835			737		Jordan Scheffler			3	34 17	11.3 5.7		13 8	
Avg. P	er Game						8.8		1	84.3		Buckhalter			3	14	4.7		8	
Sacked	d/Yards Lo	ost					7/35		1	0/68		Quinn			2	23	11.5		16	
Gross	Yards						870			805		Swift			2	15	7.5		11	
Att./Co	mpletions	S				133	3/84		12	6/72		Graham			1	12	12.0		12	
Compl	etion Pct.					6	3.2			57.1		Willis			1	7	7.0		7	
Had In	tercepted						6			3	- 1	BRONCOS			84	870	10.4		54	
PUNTS/A	VERAGE					20/4	17.8		25/	48.2	(OPPONENTS			72	805	11.2		43	
NET PUN	TING AVO	à.				20/4	10.4		25/	42.0		WITEDOEDTIONS				V-1-				
PENALTIE	ES/YARDS	3				21/	164		27	/187		INTERCEPTIONS			No.	Yds.	Avg.	Lo		
FUMBLES	S/BALL LO	OST					6/3			3/1		Bruton			1	32 4	32.0		32	
TOUCHDO	OWNS						6			8		Reid Fox			1	2	4.0 2.0		4	
Rushin	ng						3			2		BRONCOS			3	38	12.7		32	
Passin	q						3			6		OPPONENTS			6	51	8.5		24	
returns	S						0			0					•	٠.	0.0			
											- 1	PUNTING	No.	Yds.	Avg.	Net	TB	In	Lg	
SCORE B	Y PERIOD	os	1	2		3	4	0	Г	PTS		Kern	14	709	50.6	40.4	3	5	61	
BRONCO	S		23	6		17	19	()	65		Colquitt	6	246	41.0	40.3	0	4	58	
OPPONE	NTS		13	27		13	18	()	71		BRONCOS	20	955	47.8	40.4	3	9 6	61	
											(OPPONENTS	25	1205	48.2	42.0	1	б	61	
SCORING	ì	TD	Ru	Pa	Ret	K-PA		FG	S	PTs	-	PUNT RETURNS		No.	FC	Yds.	Av	g. L	ong	
Prater		0	0	0	0	5/	5	7/7	0	26		A. Smith		6	1	59	9	.8	27	
Walker		2	2	0	0				0	12	- 1	McKinley		4	1	44			14	
Hillis		1	1	0	0				0	6		Swift		4	0	28		.0	10	
McKinley		1	0	1	0				0	6		Willis		2	0	6		.0	5	
Putzier		1	0	1	0				0	6		Royal		1	1	-2			-2 27	

SCORING	TD	Ru	Pa	Ret	K-PAT	FG	S	PTs
Prater	0	0	0	0	5/5	7/7	0	26
Walker	2	2	0	0			0	12
Hillis	1	1	0	0			0	6
McKinley	1	0	1	0			0	6
Putzier	1	0	1	0			0	6
Stokley	1	0	1	0			0	6
Colquitt	0	0	0	0	0/0	1/1	0	3
BRONCOS	6	3	3	0	5/5	8/8	0	65
OPPONENTS	8	2	6	0	6/7	5/5	0	71

2-PT. CONVERSIONS: BRONCOS 0-1, OPPONENTS 1-1

SACKS: Peterson 2, Ayers 1, Baker 1, Crowder 1, Dumervil 1, Haggan 1, McBean 1, Moss 1, D. Williams 1,

BRONCOS 10.0, OPPONENTS 7.0

FUM/Lost: Brandstater 2/1, Lichtensteiger 2/0, McKinley 1/1, Scheffler 1/1

A. Smith McKinley Swift	6 4 4	1 1 0	59 44 28	9. 11. 7.	.0 14	0
Willis	2	0	6	3.		0
Royal	1	1	-2	-2.		Ö
BRONCOS	17	3	135	7.		ŏ
OPPONENTS	7	2	88	12.		Ö
KICKOFF RETURNS	N		Yds.	Avg.	Long	TD
A. Smith		5	97	19.4	30	0
McKinley		4	79	19.8	24	0
Willis		4	99	24.8	30	0
Hillis		2	64	32.0	42	0
Scheffler		1	10	10.0	10	0
Swift		1	14	14.0	14	0
BRONCOS		17	363	21.4	42	0
OPPONENTS		10	176	17.6	46	0
Field Goals	1-19	20-29			40-49	50+
Prater	0/0	2/2		/3	1/1	1/1
Colquitt	0/0	0/0		/1	0/0	0/0
BRONCOS	0/0	2/2		/4	1/1	1/1
OPPONENTS	0/0	2/2	1	/1	1/1	1/1
PRATER: (26G)(53G)(31	G)(26G,3	37G,35G	,46G)			

COLQUITT: ()(39G)()() BRONCOS: (26G)(53G,39G)(31G)(26G,37G,35G,46G)

OPPONENTS: (38G)(22G,52G)(40G,25G)()

PASSING	Att.	Comp.	Yds.	Comp.%	Yds/Att.	TD	TD%	Int	Int%	Lona	Sack/Lost	Rating
Orton	58	39	367	67.2	6.33	1	1.7	4	6.9	26	1/2	61.5
Brandstater	46	26	298	56.5	6.48	0	0.0	2	4.3	54	6/33	58.1
Simms	24	16	186	66.7	7.75	2	8.3	0	0.0	52t	0/0	117.7
Martin	5	3	19	60.0	3.80	0	0.0	0	0.0	7	0/0	67.9
BRONCOS	133	84	870	63.2	6.54	3	2.3	6	4.5	54	7/35	70.7
OPPONENTS	126	72	805	57 1	6.39	6	48	3	2 4	43	10/68	82.3

216

2009 FINAL PRESEASON DEFENSIVE STATISTICS

	Based on unofficial press box statistics Sacks- Ints-												
	PLAYER	TOTAL	Solo	Assist	YDS.	Yps.	PD	FF	FR				
1.	D. Williams	16	12	4	1-7	0-0	1	0	0				
2.	A. Davis	12	9	3	0-0	0-0	1	0	0				
	Larsen	12	10	2	0-0	0-0	0	0	0				
4.	Peterson	11	8	3	2-14	0-0	0	0	0				
5.		9	6	3	0-0	0-0	0	0	0				
6.	Bailey	8	7	1	0-0	0-0	0	0	0				
	Clemons	8	8	0	0-0	0-0	1	1	0				
	Johnson	8	8	0	0-0	0-0	1	0	0				
	Woodyard	8	8	0	0-0	0-0	0	0	0				
10.	Bruton	7	6	1	0-0	1-32	2	0	1				
	Fields	7	7	0	0-0	0-0	0	0	0				
	Hill	7	7	Q	0-0	0-0	0	0	0				
	Moss	7	6	1	1-11	0-0	3	1	0				
14.	Baker	6	4	2	1-8	0-0	0	0	0				
	Dawkins	6	5	1	0-0	0-0	2	0	0				
	Haggan	6	4	2	1-8	0-0	0	0	0				
17.		5	5	0	1-7	0-0	Ō	0	0				
	Reid	5	4	1	0-0	1-4	1	0	0				

Robinson 0-0 0-0 0 Õ 20. Askew 0-0 0-0 1-4 0-0 Crowder 0 J. Williams 0-0 0-0 1-2 0-0 0-0 Ŏ 23. Ayers Bell 0-0 0-0 1-2 Fox 0 Goodman 0-0 0-0 0-0 0-0 Ō 0 Kelley Moulton 0-0 0-0 2 0 29. Barrett 0-0 0-0 0 McBean 1-7 0-0 0 0 0-0 0-0 3 A. Smith 0 Spann 0 0-0 0-0 Õ 33. Pedescleaux 0-0 0-0 ō Powell Õ 0-0 0-0 Õ Õ L. Smith 0 0-0 0-0 0 0 M. Thomas 0 0-0 0-0 0 0 27

10-68

3-38

MISCELLANEOUS TACKLES: Hamilton 2, Brandstater 1, Hillis 1, Stokley 1, Walker 1.

28

MISCELLANEOUS FUMBLE RECOVERIES: Brandstater 1, Simms 1, Walker 1.

167

MISCELLANEOUS FORCED FUMBLES: None.

195

DEFENSIVE TOUCHDOWNS: None.

TWO-POINT CONVERSION STOPS: None.

BLOCKED PUNTS: None. BLOCKED KICKS: None.

TOTALS

2009 FINAL PRESEASON SPECIAL TEAMS STATISTICS

		Base	d on unoffic	ial press bo	ox statistics	;		
PLAYER	TOTAL	Solo	Assist	FF	FR	BK	BP	TD
 Barrett 	3	3	0	0	0	0	0	0
Woodyard	3	2	1	0	0	0	0	0
Larsen	2	2	0	0	0	0	0	0
Robinson	2	1	1	0	0	0	0	0
Bruton	2	2	0	0	0	0	0	0
Carter	1	1	0	0	0	0	0	0
Colquitt	1	1	0	0	0	0	0	0
Crowder	1	1	0	0	0	0	0	0
Kelley	1	1	0	0	0	0	0	0
Kern	1	1	0	0	0	0	0	0
Walker	1	1	0	0	0	0	0	0
Johnson	1	1	0	0	0	0	0	0
Willis	1	1	0	0	0	0	0	0
TOTALS	20	18	2	0	0	0	0	0

217

TD

TD

TD

TD

2009 GAME-BY-GAME SCORING DRIVES

20	09 G	IA	ME	E-BY		An	ME SCORING D	RIVES
Date	Opp.	PI.	Yds.	Time	Res.	Qtr.	Scoring Play	Quarterback
9/13	at Cin.	9	52	1:48	FG	2	Prater 48 yd. Field Goal	Orton
9/13	at Cin.	5	34	2:15	FG	3	Prater 50 vd. Field Goal	Orton
9/13	at Cin.	2	87	0:27	TD	4	Stokley 87 vd. pass from Orton	Orton
9/20	vs. Cle.	3	9	1:11	TD	1	Scheffler 2 yd. pass from Orton	Orton
9/20	vs. Cle.	13	76	5:07	FG	2	Prater 23 yd. Field Goal	Orton
9/20	vs. Cle.	6	18	2:55	FG	3	Prater 38 yd. Field Goal	Orton
9/20	vs. Cle.	7	82	3:45	TD	4	Hillis 2 yd. run	Orton
9/20	vs. Cle.	3	67	1:31	TD	4	Buckhalter 45 yd. run	Orton
9/27	at Oak.	6	23	2:46	TD	1	Marshall 2 yd. pass from Orton	Orton
9/27	at Oak.	4	4	0:48	FG	1	Prater 48 yd. Field Goal	Orton
9/27	at Oak.	11	76	5:28	FG	2	Prater 21 yd. Field Goal	Orton
9/27	at Oak.	8	80	4:03	TD	3	Moreno 7 yd. run	Orton
9/27	at Oak.	16	88	8:08	FG	4	Prater 24 yd. Field Goal	Orton
10/4	vs. Dal.	1	9	0:06	TD	2	Moreno 9 yd. pass from Orton	Orton
10/4	vs. Dal.	8	65	3:37	FG	4	Prater 28 yd. Field Goal	Orton
10/4	vs. Dal.	3	73	1:01	TD	4	Marshall 51 yd. pass from Orton	Orton
10/11	vs. N.E.	10	90	5:03	TD	2	Marshall 11 yd. pass from Orton	Orton
10/11	vs. N.E.	12	66	6:32	FG	3	Prater 24 yd. Field Goal	Orton
10/11	vs. N.E.	12	98	4:38	TD	4	Marshall 11 yd. pass from Orton	Orton
10/11	vs. N.E.	11	58	4:51	FG	OT.	Prater 41 yd. Field Goal	Orton
10/19	at S.D.	13	62	7:11	FG	2	Prater 34 yd. Field Goal	Orton
10/19	at S.D.	9	77	4:14	TD	3	Scheffler 19 yd. pass from Orton	Orton
	at S.D.	10	36	3:38	FG	4	Prater 29 yd. Field Goal	Orton
10/19	at S.D.	5	62	2:45	TD	4	Stokley 5 yd. pass from Orton	Orton
11/1	at Bal.	10	86	5:00	TD	3	Moreno 1 yd. run	Orton
11/9	vs. Pit.	9	56	4:36	FG	1	Prater 40 yd. Field Goal	Orton
	at Was.	4	67	2:13	TD	1	Marshall 40 yd. pass from Orton	Orton
	at Was.	1	75	0:11	TD	1	Marshall 75 yd. pass from Orton	Orton
	at Was.	18	82	6:25	FG	2	Prater 24 yd. Field Goal	Orton
	vs. S.D.	9	59	3:58	FG	3	Prater 23 yd. Field Goal	Orton
	vs. NYG	13	76	6:19	FG	1	Prater 26 yd. Field Goal	Orton
	vs. NYG		57	5:15	FG	2	Prater 32 yd. Field Goal	Orton
	vs. NYG	4	38	2:00	TD	2	Moreno 1 yd. run	Orton
	vs. NYG	6	22	2:42	FG	2	Prater 47 yd. Field Goal	Orton
	vs. NYG	9	64	5:16	TD	4	Stokley 17 yd. pass from Orton	Orton
	vs. NYG	9	30	3:59	FG	4	Prater 24 yd. Field Goal	Orton
12/6	at K.C.	8	63	3:28	TD	1	Graham 7 yd. pass from Orton	Orton
12/6	at K.C.	8	80	4:33	TD	2	Moreno 2 yd. run	Orton
12/6	at K.C.	4	1	0:47	FG	3	Prater 44 yd. Field Goal	Orton
12/6	at K.C.	4	21	1:50	TD	3	Marshall 7 yd. pass from Orton	Orton
12/6	at K.C.	6	22	2:41	FG	3	Prater 38 yd. Field Goal	Orton
12/6	at K.C.	7	80	2:52	TD	4	Moreno 18 yd. run	Orton
12/6	at K.C.	5	21	2:37	FG	4	Prater 37 yd. Field Goal	Orton
	at Ind.	12	80	5:35	TD	2	Marshall 5 yd. pass from Orton	Orton
	at Ind.	5	14	1:02	FG	4	Prater 28 yd. Field Goal	Orton
	at Ind.	11	68	4:44	TD	4	Marshall 5 yd. pass from Orton	Orton
	vs. Oak.		60	4:42	FG	1	Prater 23 yd. Field Goal	Orton
	vs. Oak.	5	16	2:57	FG	1	Prater 43 yd. Field Goal	Orton
	vs. Oak.		47	4:53	FG	3	Prater 51 yd. Field Goal	Orton
	vs. Oak.	8	50	3:43	TD	3	Marshall 6 yd. pass from Orton	Orton
	vs. Oak.	9	78	3:41	FG	4	Prater 21 yd. Field Goal	Orton
	at Phi.	12	70	5:44	TD	2	Gaffney 11 yd. pass from Orton	Orton
12/27	at Phi.	q	35	4:21	FG	3	Prater 33 vd. Field Goal	Orton

2009 **GAME OPENING DRIVES**

		D	ENVE	R	0PP	ONE	NTS
Date	Opp.	Pts. FD Yds.			Pts.	FD	YDs.
9/13	at Cin.	0	1	23	0	2	41
9/20	vs. Cle.	0	2	23	3	1	18
9/27	at Oak.	0	5	71	0	0	5
10/4	vs. Dal.	0	0	0	0	2	20
10/11	vs. N.E.	0	3	50	7	3	62
10/19	at S.D.	0	1	18	0	0	3
11/1	at Bal.	0	0	-1	0	1	10
11/9	vs. Pit.	3	3	56	0	1	10
11/15	at Was.	7	2	67	7	6	78
11/22	vs. S.D.	0	3	46	7	5	69
11/26	vs. NYG	0	0	6	0	1	20
12/6	at K.C.	0	3	53	0	0	4
12/13	at Ind.	0	0	7	7	6	80
12/20	vs. Oak.	3	3	60	0	0	9
12/27	at Phi.	0	0	0	0	4	32
1/3	vs. K.C.	0	0	9	7	3	86
TOTAL		13	26	488	38	35	547

2009 2ND-HALF **OPENING DRIVES**

UILUII									
Orton Orton		DENVER OPPONENT							
Orton	Date	Opp.	Pts.	FD	Yds.	Pts.	FD	YDs.	
Orton	9/13	at Cin.	0	0	3	0	1	17	
Orton	9/20	vs. Cle.	3	1	23	0	0	8	
Orton	9/27	at Oak.	7	4	80	0	2	20	
Orton Orton	10/4	vs. Dal.	0	0	3	0	1	10	
Orton	10/11	vs. N.E.	3	4	66	0	0	6	
Orton	10/19	at S.D.	0	1	24	3	3	48	
Orton	11/1	at Bal.	7	6	86	3	4	69	
Orton	11/9	vs. Pit.	0	1	15	0	3	37	
Orton Orton	11/15	at Was.	0	2	24	0	1	8	
Orton	11/22	vs. S.D.	3	2	59	0	0	3	
Orton	11/26	vs. NYG	0	2	50	3	2	39	
Orton	12/6	at K.C.	3	0	1	0	0	2	
Orton	12/13	at Ind.	0	0	8	0	0	2	
Orton	12/20	vs. Oak.	3	4	47	0	2	28	
Orton Orton	12/27	at Phi.	3	3	35	0	1	25	
Orton	1/3	vs. K.C.	7	3	73	7	6	79	
Orton	TOTAL		39	33	597	16	26	401	
Orton									
Orton									

2009 TOUCHDOWN DRIVE ANALYSIS

TD 2 Moreno 1 yd. run FG 2 Prater 25 yd. Field TD 3 Moreno 1 yd. run

Gaffney 7 yd. pass from Orton

Prater 46 vd. Field Goal

Prater 25 yd. Field Goal

TD 3 Stokley 3 yd. pass from Orton

Moreno 16 yd. pass from Orton

9 35 4:21 FG 3 Prater 33 yd. Field Goal

12/27 at Phi.

12/27 at Phi.

12/27 at Phi.

vs. K.C.

1/3

1/3

12/27 at Phi. 5 25 2:15 TD 3

vs. K.C. 10 95

vs. K.C. 11 74 4:36

vs. K.C. 4 73 2:10

16 0:40 TD 3

28 3:43

4:27

0:52

	TD	TD Drive				
Yards	Length	Length	Possession Time	TDs	Plays	TDs
1-9 yards	18	3	00:00-00:59	5	1	2
10-19 yards	7	1	01:00-01:59	4	2	2
20-29 yards	_	3	02:00-02:59	7	3	4
30-39 yards	_	1	03:00-03:59	3	4	4
40-49 yards	2	_	04:00-04:59	6	5	2
50-59 yards	1	1	05:00-05:59	5	6	1
60-69 vards	_	6	06:00-06:59	_	7	2
70-79 yards	1	5	07:00-07:59	_	8	4
80-89 vards	1	7	08:00-08:59	_	9	2
90-99 vards	_	3	09:00-09:59	_	10	3
			10:00-10:59	_	11	1
			11:00-11:59	_	12	3
			12:00-12:59	_	13	_
			13:00-13:59	_	14	_
			14:00-14:59	_	15	_
			15:00+	_	16+	_
TOTAL	30	30		30		30

2009 SCORING DRIVE LENGTH

Orton

Orton

Orton

	DEN	IVER	OPPONENTS			
	TD	FG	TD	FG		
(MINUS)	_	_	_	1		
0-9	3	2	3	2		
10-19	1	3	_	1		
20-29	3	4	2	2		
30-39	1	4	_	4		
40-49	_	1	1	6		
50-59	1	5	3	6		
60-69	6	4	7	4		
70-79	5	5	8	2		
80-89	7	2	6	_		
90-99	3	_	1	1		
TOTAL	30	30	31	29		

LONGEST SCORING DRIVES OF 2009

Most Plays:	Broncos:	18	(at Washington, Nov. 15, FG, 82 yds., 6:25)
	Opponent:	20	(at Kansas City, Dec. 6, FG, 65 yds., 7:58)
Most Yards:	Broncos:	98	(vs. New England, Oct. 11, TD, 12 plays, 4:38)
	Opponent:	92	(at San Diego, Oct. 19, FG, 11 plays, 5:58)
Most Time:	Broncos:	8:08	(at Oakland, Sept. 27, FG, 16 plays, 88 yds.)
	Opponent:	8:23	(at Oakland, Sept. 27, FG, 12 plays, 56 yds.)

SHORTEST SCORING DRIVES OF 2009

Fewest Plays:	Broncos:	1	2x, last: (at Washington, Nov. 15, TD, 75 yds., 0:11)
	Opponent:	2	(at Kansas City, Dec. 6, TD, 3 yds., 0:05)
Fewest Yards:	Broncos:	1	(at Kansas City, Dec. 6, FG, 4 plays, 0:47)
	Opponent:	-2	(at Baltimore, Nov. 1, FG, 4 plays, 1:48)
Least Time:	Broncos:	0:11	(at Washington, Nov. 15, TD, 1 play, 75 yds.)
	Opponent:	0:05	(at Kansas City, Dec. 6, TD, 2 plays, 3 yds.)

2009 SACK CHART

Elvis Dumervil (17.0) — 4.0 vs. Cle. (9/20), 2.0 at Oak. (9/27), 2.0 vs. Dal. (10/4), 2.0 at S.D. (10/19), 0.5 vs. Pit. (11/9), 1.5 at Was. (11/15), 2.0 vs. NYG (11/26), 1.0 at K.C. (12/6), 2.0 at Phi. (12/27); Vonnie Holliday (5.0) — 1.0 vs. Dal. (10/4), 1.0 vs. N.E. (10/11), 1.0 at K.C. (12/6), 1.0 vs. Oak. (12/20), 1.0 at Phi. (12/27); Darrell Reid (4.0) — 1.0 at Cin. (9/13), 1.0 at Oak. (9/27), 1.0 at S.D. (10/19), 0.5 vs. Pit. (11/9), 0.5 at Was. (11/15); Andra Davis (3.5) — 1.0 at Cin. (9/13), 1.0 at Bal. (11/1), 0.5 vs. Pit. (11/9); 1.0 at Was. (11/15); D.J. Williams (3.5) — 1.0 vs. Dal. (10/4), 1.0 at S.D. (10/19). 0.5 vs. Pit. (11/9); 1.0 vs. NYG (11/26); Renaldo Hill (2.0) — 1.0 vs. Dal. (10/4), 1.0 at Phi. (12/27); André Goodman (1.0) — 1.0 at S.D. (10/19); Mario Haggan (1.0) — 1.0 at Cin. (9/13); Kenny Peterson (1.0) — 1.0 vs. Pit. (11/9); Le Kevin Smith (1.0) — 1.0 at Bal. (11/1).

2009 INTERCEPTION CHART

André Goodman (5) — 1 at Oak. (9/27), 1 vs. Pit. (11/9), 1 vs. NYG (11/26), 1 at K.C. (12/6), 1 vs. K.C. (1/3); Champ Bailey (3) — 1 vs. Dal. (10/4); 1 vs. Oak. (12/20); 1 at Phi. (12/27); **Brian Dawkins (2)** — 2 at Ind. (12/13); **Renaldo Hill (2)** — 1 at Oak. (9/27); 1 at K.C. (12/6); **Darcel McBath (2)** — 1 vs. Cle. (9/20); 1 at Ind. (12/13); **Ty Law (1)** — 1 vs. K.C. (1/3); **Tony Scheffler (1)** — 1 at Cin. (9/13); Wesley Woodyard (1) — 1 at Cin. (9/13).

2009 GAME-BY-GAME STARTERS OFFERICE

<u>UFFENSE</u>											
GAME	WR	<u>LT</u>	<u>LG</u>	<u>C</u>	RG	RT	<u>TE</u>	WR	<u>QB</u>	RB	OTHER
at Cin. (9/13)	Royal	Clady	Hamilton	Wiegmann	Hochstein	Harris	Graham	Gaffney	Orton	Buckhalter	Hillis (FB)
vs. Cle. (9/20)	Royal	Clady	Hamilton	Wiegmann	Kuper	Harris	Graham	Marshall	Orton	Buckhalter	Gaffney (WR)
at Oak. (9/27)	Royal	Clady	Hamilton	Wiegmann	Kuper	Harris	Graham	Gaffney	Orton	Buckhalter	Scheffler (TE)
vs. Dal. (10/4)	Royal	Clady	Hochstein	Wiegmann	Kuper	Harris	Graham	Marshall	Orton	Buckhalter	Scheffler (TE)
vs. N.E. (10/11)	Gaffney	Clady	Hamilton	Wiegmann	Kuper	Harris	Graham	Marshall	Orton	Moreno	Scheffler (TE)
at S.D. (10/19)	Royal	Clady	Hamilton	Wiegmann	Kuper	Harris	Graham	Marshall	Orton	Moreno	Scheffler (TE)
at Bal. (11/1)	Royal	Clady	Hamilton	Wiegmann	Kuper	Harris	Stokley (WR)	Marshall	Orton	Moreno	Gaffney (WR)
vs. Pit. (11/9)	Royal	Clady	Hamilton	Wiegmann	Kuper	Polumbus	Graham	Marshall	Orton	Buckhalter	Hochstein (TE)
at Was. (11/15)	Scheffler (TE)	Clady	Hochstein	Wiegmann	Kuper	Polumbus	Graham	Marshall	Orton	Moreno	Larsen (FB)
vs. S.D. (11/22)	Royal	Clady	Hochstein	Wiegmann	Kuper	Polumbus	Graham	Marshall	Simms	Moreno	Gaffney (WR)
vs. NYG (11/26)	Royal	Clady	Hochstein	Wiegmann	Kuper	Polumbus	Graham	Marshall	Orton	Moreno	Scheffler (TE)
at K.C. (12/6)	Royal	Clady	Hochstein	Wiegmann	Kuper	Harris	Graham	Marshall	Orton	Moreno	Scheffler (TE)
at Ind. (12/13)	Royal	Clady	Hochstein	Wiegmann	Kuper	Polumbus	Graham	Marshall	Orton	Moreno	Scheffler (TE)
vs. Oak. (12/20)	Royal	Clady	Hochstein	Wiegmann	Kuper	Polumbus	Graham	Marshall	Orton	Moreno	Scheffler (TE)
at Phi. (12/27)	Gorin (TE)	Clady	Hochstein	Wiegmann	Kuper	Polumbus	Graham	Marshall	Orton	Buckhalter	Hillis (FB)
vs. K.C. (1/3)	Stokley	Clady	Hamilton	Wiegmann	Kuper	Polumbus	Lloyd (WR)	Gaffney	Orton	Buckhalter	Willis (WR)

					DEFENSE						
GAME	<u>LDE</u>	<u>LDT</u>	RDT	RDE	<u>WLB</u>	MLB	<u>SLB</u>	LCB	RCB	<u>SS</u>	FS.
at Cin. (9/13)	McBean	Fields	Peterson	Haggan	Williams, D.	Davis	Dumervil	Bailey	Goodman	Hill	Dawkins
vs. Cle. (9/20)	McBean	Fields	Peterson	Haggan	Williams, D.	Davis	Dumervil	Bailey	Goodman	Hill	Dawkins
at Oak. (9/27)	McBean	Fields	Peterson	Haggan	Williams, D.	Davis	Dumervil	Bailey	Goodman	Hill	Dawkins
vs. Dal. (10/4)	McBean	Fields	Peterson	Haggan	Williams, D.	Davis	Dumervil	Bailey	Goodman	Hill	Dawkins
vs. N.E. (10/11)	McBean	Fields	Peterson	Haggan	Williams, D.	Davis	Dumervil	Bailey	Goodman	Hill	Dawkins
at S.D. (10/19)	McBean	Fields	Peterson	Haggan	Williams, D.	Davis	Dumervil	Bailey	Goodman	Hill	Dawkins
at Bal. (11/1)	McBean	Fields	Peterson	Haggan	Williams, D.	Davis	Dumervil	Bailey	Goodman	Hill	Dawkins
vs. Pit. (11/9)	Smith, L.	Fields	Peterson	Haggan	Williams, D.	Davis	Dumervil	Bailey	Goodman	Hill	Dawkins
at Was. (11/15)	Smith, L.	Fields	Peterson	Haggan	Williams, D.	Davis	Dumervil	Bailey	Goodman	Hill	Dawkins
vs. S.D. (11/22)	McBean	Fields	Peterson	Haggan	Williams, D.	Davis	Dumervil	Bailey	Goodman	Hill	Dawkins
vs. NYG (11/26)	Holliday	Fields	Peterson	McBean (DT)	Williams, D.	Haggan	Law (CB)	Bailey	Goodman	Hill	Dawkins
at K.C. (12/6)	McBean	Fields	Peterson	Haggan	Williams, D.	Davis	Dumervil	Bailey	Goodman	Hill	Dawkins
at Ind. (12/13)	Dumervil	Fields	Holliday	McBean (DT)	Williams, D.	Haggan	Law (CB)	Bailey	Goodman	Hill	Dawkins
vs. Oak. (12/20)	McBean	Fields	Peterson	Haggan	Williams, D.	Davis	Dumervil	Bailey	Goodman	Bruton	Dawkins
at Phi. (12/27)	Holliday	Fields	Ayers	McBean (DT)	Williams, D.	Haggan	Carter (CB)	Bailey	Goodman	Hill	Dawkins
vs. K.C. (1/3)	McBean	Fields	Peterson	Haggan	Williams, D.	Davis	Dumervil	Bailey	Goodman	Hill	Dawkins



2009 INDIVIDUAL SINGLE-GAME HIGHS

BRONCOS

STATISTIC	TOTAL	PLAYER(S)
YARDS RUSHING	113	Correll Buckhalter, at Kansas City (12/6/09)
RUSHING ATTEMPTS	23	Knowshon Moreno, at Indianapolis (12/13/09)
RUSHING TOUCHDOWNS	2	2x, last: Knowshon Moreno, vs. Kansas City (1/3/10)
YARDS PASSING	431	Kyle Orton, vs. Kansas City (1/3/10)
PASS ATTEMPTS	56	Kyle Orton, vs. Kansas City (1/3/10)
PASS COMPLETIONS	35	Kyle Orton, vs. New England (10/11/09)
TOUCHDOWN PASSES	3	Kyle Orton, at Philadelphia (12/27/09)
PASSES HAD INTERCEPTED	3	2x, last: Kyle Orton, vs. Kansas City (1/3/10)
RECEPTIONS	21	Brandon Marshall, at Indianapolis (12/13/09)
RECEIVING YARDS	213	Jabar Gaffney, vs. Kansas City (1/3/10)
RECEIVING TOUCHDOWNS	2	4x, last: Jabar Gaffney, at Philadelphia (12/27/09)
TOTAL YARDS FROM SCRIMMAGE	213	Jabar Gaffney, vs. Kansas City (1/3/10)
ALL-PURPOSE YARDS	235	Eddie Royal, at San Diego (10/19/09)
FIELD GOALS	4	2x, last: Matt Prater, vs. Oakland (12/20/09)
TACKLES	14	Brian Dawkins, at Washington (11/15/09)
INTERCEPTIONS	2	Brian Dawkins, at Indianapolis (12/13/09)
SACKS	4	Elvis Dumervil, vs. Cleveland (9/20/09)
LONGEST RUN FROM SCRIMMAGE	45	Correll Buckhalter, vs. Cleveland (9/20/09)
LONGEST PASS COMPLETION	87	Kyle Orton, at Cincinnati (9/13/09)
LONGEST PASS RECEPTION	87	Brandon Stokley, at Cincinnati (9/13/09)
LONGEST INTERCEPTION RETURN	30	André Goodman, at Oakland (9/27/09)
LONGEST PUNT RETURN	71	Eddie Royal, at San Diego (10/19/09)
LONGEST KICKOFF RETURN	93	Eddie Royal, at San Diego (10/19/09)
LONGEST PUNT	64	2x, last: Mitch Berger, vs. Oakland (12/20/09)
LONGEST FIELD GOAL	51	Matt Prater, vs. Oakland (12/20/09)

OPPONENTS

STATISTIC	TOTAL	PLAYER(S)	
YARDS RUSHING	259	Jamaal Charles, vs. Kansas City (1/3/10)	_
RUSHING ATTEMPTS	26	Ladell Betts, at Washington (11/15/09)	
RUSHING TOUCHDOWNS	2	Jamaal Charles, vs. Kansas City (1/3/10)	
YARDS PASSING	322	Donovan McNabb, at Philadelphia (12/27/09)	
PASS ATTEMPTS	42	2x, last: Peyton Manning, at Indianapolis (12/13/09)	
PASS COMPLETIONS	25	Tony Romo, vs. Dallas (10/4/09)	
TOUCHDOWN PASSES	4	Peyton Manning, at Indianapolis (12/13/09)	
PASSES HAD INTERCEPTED	3	Peyton Manning, at Indianapolis (12/13/09)	
RECEPTIONS	8	Wes Welker, vs. New England (10/11/09)	
RECEIVING YARDS	121	Brent Celek, at Philadelphia (12/27/09)	
RECEIVING TOUCHDOWNS	3	Dallas Clark, at Indianapolis (12/13/09)	
TOTAL YARDS FROM SCRIMMAGE	262	Jamaal Charles, vs. Kansas City (1/3/10)	
ALL-PURPOSE YARDS	262	Jamaal Charles, vs. Kansas City (1/3/10)	
FIELD GOALS	4	Nate Kaeding, vs. San Diego (11/22/09)	
TACKLES	12	Gary Brackett, at Indianapolis (12/13/09)	
INTERCEPTIONS	2	2x, last: Derrick Johnson, vs. Kansas City (1/3/10)	
SACKS	3.0	Tamba Hali, at Kansas City (12/6/09)	
LONGEST RUN FROM SCRIMMAGE	56	Jamaal Charles, vs. Kansas City (1/3/10)	
LONGEST PASS COMPLETION	53	Tony Romo, vs. Dallas (10/4/09)	
LONGEST PASS RECEPTION	53	Sam Hurd, vs. Dallas (10/4/09)	
LONGEST INTERCEPTION RETURN	60	Derrick Johnson, vs. Kansas City (1/3/10)	
LONGEST PUNT RETURN	77	Darren Sproles, at San Diego (10/19/09)	
LONGEST KICKOFF RETURN	95	Lardarius Webb, at Baltimore (11/1/09)	
LONGEST PUNT	65	2x, last: Dustin Colquitt, vs. Kansas City (1/3/10)	
LONGEST FIELD GOAL	54	Sebastian Janikowski, vs. Oakland (12/20/09)	

220

2009 TEAM SINGLE-GAME HIGHS & LOWS

BRONCOS

STATISTIC		HIGH		LOW
TOTAL FIRST DOWNS	30	vs. Kansas City (1/3/10)	10	at Cincinnati (9/13/09)
TOTAL NET YARDS	512	vs. Kansas City (1/3/10)	200	at Baltimore (11/1/09)
TOTAL OFFENSIVE PLAYS	80	vs. Kansas City (1/3/10)	51	at Cincinnati (9/13/09)
NET YARDS RUSHING	245	at Kansas City (12/6/09)	27	vs. Pittsburgh (11/9/09)
RUSHING ATTEMPTS	45	2x, last: at Kansas City (12/6/09)	14	vs. Pittsburgh (11/9/09)
NET YARDS PASSING	428	vs. Kansas City (1/3/10)	134	at Baltimore (11/1/09)
PASS ATTEMPTS	56	vs. Kansas City (1/3/10)	25	at Kansas City (12/6/09)
PASS COMPLETIONS	35	vs. New England (10/11/09)	13	at Oakland (9/27/09)
PASSES HAD INTERCEPTED	3	2x, last: vs. Kansas City (1/3/10)	0	6x, last: at Baltimore (11/1/09)
TIMES SACKED	3.0	8x, last: at Philadelphia (12/27/09)	0	2x, last: at Oakland (9/27/09)
PUNTS	8	2x, last: at Baltimore (11/1/09)	2	2x, last: at Oakland (9/27/09)
GROSS PUNTING AVERAGE	54.5	vs. Cleveland (9/20/09)	34.9	at Philadelphia (12/27/09)
NET PUNTING AVERAGE	46.0	vs. San Diego (11/22/09)	15.5	at San Diego (10/19/09)
PUNT RETURNS	6	at Kansas City (12/6/09)	0	at Washington (11/15/09)
PUNT RETURN YARDS	83	at Kansas City (12/6/09)	0	2x, last: vs. San Diego (11/22/09)
KICKOFF RETURNS	8	vs. Kansas City (1/3/10)	1	2x, last: vs. Oakland (12/20/09)
KICKOFF RETURN YARDS	176	at San Diego (10/19/09)	17	at Cincinnati (9/13/09)
INTERCEPTION RETURNS	3	at Indianapolis (12/13/09)	0	4x, last: vs. San Diego (11/22/09)
INTERCEPTION RETURN YARDS	48	at Oakland (9/27/09)	0	4x, last: vs. San Diego (11/22/09)
PENALTIES	10	vs. Dallas (10/4/09)	3	3x, last: at Kansas City (12/6/09)
YARDS PENALIZED	95	at Philadelphia (12/27/09)	20	2x, last: at Kansas City (12/6/09)
FUMBLES	2	4x, last: at Kansas City (12/6/09)	0	5x, last: vs. Kansas City (1/3/10)
FUMBLES LOST	2	2x, last: at Kansas City (12/6/09)	0	8x, last: vs. Kansas City (1/3/10)
SACKS MADE	5.0	2x, last: at San Diego (10/19/09)	0	3x, last: vs. Kansas City (1/3/10)
FUMBLES FORCED	5	at Philadelphia (12/27/09)	0	2x, last: at Indianapolis (12/13/09)
FUMBLES RECOVERED	2	3x, last: at Philadelphia (12/27/09)	0	6x, last: vs. Kansas City (1/3/10)
TIME OF POSSESSION	36:29	vs. New England (10/11/09)	22:08	vs. San Diego (11/22/09)

OPPONENTS

STATISTIC		HIGH		LOW
TOTAL FIRST DOWNS	22	4x, last: vs. Kansas City (1/3/10)	9	at Oakland (9/27/09)
TOTAL NET YARDS	524	vs. Kansas City (1/3/10)	137	at Oakland (9/27/09)
TOTAL OFFENSIVE PLAYS	72	vs. Dallas (10/4/09)	47	at Oakland (9/27/09)
NET YARDS RUSHING	317	vs. Kansas City (1/3/10)	54	vs. Cleveland (9/20/09)
RUSHING ATTEMPTS	43	vs. San Diego (11/22/09)	16	vs. N.Y. Giants (11/26/09)
NET YARDS PASSING	289	at Philadelphia (12/27/09)	42	at Oakland (9/27/09)
PASS ATTEMPTS	43	at Kansas City (12/6/09)	21	at Oakland (9/27/09)
PASS COMPLETIONS	25	vs. Dallas (10/4/09)	12	at Oakland (9/27/09)
PASSES HAD INTERCEPTED	3	at Indianapolis (12/13/09)	0	5x, last: vs. San Diego (11/22/09)
TIMES SACKED	5.0	2x, last: at San Diego (10/19/09)	0	3x, last: vs. Kansas City (1/3/10)
PUNTS	7	2x, last: at Kansas City (12/6/09)	3	3x, last: vs. Kansas City (1/3/10)
GROSS PUNTING AVERAGE	53.8	vs. Oakland (12/20/09)	38.0	at Washington (11/15/09)
NET PUNTING AVERAGE	50.0	vs. Kansas City (1/3/10)	24.7	at San Diego (10/19/09)
PUNT RETURNS	5	at Cincinnati (9/13/09)	0	vs. Kansas City (1/3/10)
PUNT RETURN YARDS	77	at San Diego (10/19/09)	0	vs. Kansas City (1/3/10)
KICKOFF RETURNS	9	at Kansas City (12/6/09)	0	vs. San Diego (11/22/09)
KICKOFF RETURN YARDS	188	at Kansas City (12/6/09)	0	vs. San Diego (11/22/09)
INTERCEPTION RETURNS	3	2x, last: vs. Kansas City (1/3/10)	0	7x, last: vs. Oakland (12/20/09)
INTERCEPTION RETURN YARDS	105	vs. Kansas City (1/3/10)	0	9x, last: at Philadelphia (12/27/09)
PENALTIES	9	2x, last: at Philadelphia (12/27/09)	1	vs. San Diego (11/22/09)
YARDS PENALIZED	94	at Baltimore (11/1/09)	15	vs. San Diego (11/22/09)
FUMBLES	5	at Philadelphia (12/27/09)	0	2x, last: at Indianapolis (12/13/09)
FUMBLES LOST	2	3x, last: at Philadelphia (12/27/09)	0	6x, last: vs. Kansas City (1/3/10)
SACKS MADE	3.0	8x, last: at Philadelphia (12/27/09)	0	2x, last: at Oakland (9/27/09)
FUMBLES FORCED	2	4x, last: at Kansas City (12/6/09)	0	5x, last: vs. Kansas City (1/3/10)
FUMBLES RECOVERED	2	2x, last: at Kansas City (12/6/09)	0	8x, last: vs. Kansas City (1/3/10)
TIME OF POSSESSION	37:52	vs. San Diego (11/22/09)	23:45	at Oakland (9/27/09)
	JUL	10. 0a. 2.0g0 (1./22/00)	20.10	at Januaria (0,21,00)

2009 BRONCOS GAME-BY-GAME STATISTICS

	at Cin. (9/13)	vs. Cle. (9/20)	at 0ak. (9/27)	vs. Dal. (10/4)	vs. N.E. (10/11)	at S.D. (10/19)	at Bal. (11/1)	vs. Pit. (11/9)	at Was. (11/15)	vs. S.D. (11/22)	vs. NYG (11/26)	at K.C. (12/6)	at Ind. (12/13)	vs. Oak. (12/20)	at Phi. (12/27)	vs. K.G. (1/3)	TOTALS
First Downs Total	10	25	21	18	27	19	17	12	14	14	23	24	20	19	13	30	306
Rushing Passing	3 7	9 13	9 10	7 8	4 21	4 12	6 8	0 12	6 8	6 7	10 11	13 10	4 16	5 12	2 10	7 21	95 186
Penalty Third-Down Effic	0 iencv	3	2	3	2	3	3	0	0	1	2	1	0	2	1	2	25
Converted Attempts	3 12	8 15	5 12	2 10	6 14	9 16	3 13	5 14	5 12	2	4 13	4 13	6 17	4 15	5 15	7 15	78 215
Efficiency	25%	53%	42%	20%	43%	56%	23%	36%	42%	22%	31%	31%	35%	27%	33%	47%	36%
Fourth-Down Effi Converted	ciency 0	0	1	0	0	0	1	0	0	0	1	1	0	1	1	1	7
Attempts Efficiency	0 0%	1 0%	2 50%	1 0%	0 0%	0 0%	100%	0 0%	2 0%	3 0%	100%	1 100%	3 0%	1 100%	1 100%	1 100%	18 25%
Total Offense	302	449	372	337	424	328	200	242	305	271	373	413	357	337	241	512	5463
Net Yards Plays	51	74	68	57	75	63	58	54	56	53	69	73	74	65	62	80	1032
Avg./play Rushing	5.9	6.1	5.5	5.9	5.7	5.2	3.4	4.5	5.4	5.1	5.4	5.7	4.8	5.2	3.9	6.4	5.3
Net Yards Attempts	75 20	186 37	215 45	116 25	103 25	101 33	66 19	27 14	120 22	115 17	138 40	245 45	95 30	80 28	70 18	84 22	1836 440
Avg./rush	3.8	5.0	4.8	4.6	4.1	3.1	3.5	1.9	5.5	6.8	3.5	5.4	3.2	2.9	3.9	3.8	4.2
TFL - yds. Passing	2-5	1-2	2-3	0-0	2-4	1-1	2-3	4-7	3-5	1-1	6-8	1-1	3-6	5-9	2-5	1-1	36-61
Net Yards Sacks	227 3	263 0	157 0	221 3	321 2	227 1	134 2	215 2	185 3	156 3	235 1	168 3	262 3	257 3	171 3	428 2	3627 34
Yds. Lost	16	0 263	0	22 243	330	2 229	18	6 221	21 206	25	10 245	12	15	21	18 189	3 431	198 3825
Gross Yds. Attempts	243 28	37	157 23	29	48	29	152 37	38	31	181 33	28	180 25	277 41	278 34	41	56	558
Compl. Pct.	17 61%	19 51%	13 57%	20 69%	35 73%	20 69%	23 62%	23 61%	14 45%	17 52%	18 64%	15 60%	29 71%	19 56%	27 66%	32 57%	341 61%
Int. Avg./play	0 7.3	0 7.1	0 6.8	0 6.9	1 6.4	0 7.6	0 3.4	3 5.4	1 5.4	1 4.3	1 8.1	1 6.0	1 6.0	0 6.9	1 3.9	3 7.4	13 6.1
Kickoffs																	
No. In End Zone-T	3 B 2-1	6 5-3	6 6-3	4 3-2	4 0-0	7 1-0	0-0	3 3-0	4 3-1	2 1-1	7 7-5	9 2-0	4 3-2	6 5-4	6 4-3	5 3-3	78 48-28
Punts No.	8	2	2	6	5	4	8	7	4	3	3	3	4	6	7	6	78
Yards	340	109	81	305	231	179	307	270	177	144	145	155	185	260	244	255	3387
Avg. Net Avg.	42.5 36.4	54.5 42.5	40.5 27.0	50.8 41.7	46.2 37.8	44.8 15.5	38.4 36.3	38.6 33.4	44.3 42.3	48.0 46.0	48.3 41.7	51.7 45.7	46.3 41.5	43.3 36.2	34.9 32.4	42.5 39.2	43.4 36.7
Had Blocked Kicks, Had Block	ed 0	0	0	0	0	0	0	0	0	0	0	0	0	0	0	0	0
FGs-PATs Punt Returns	0-0	0-0	0-0	0-0	0-0	0-0	0-0	0-0	0-0	0-0	0-0	0-0	0-0	0-0	0-0	0-0	0-0
No.	3	3	2	4	2	3	2	2	1	1	4	6	3	4	3	2	45
Yards Avg.	17 5.7	10 3.3	21 10.5	46 11.5	10 5.0	77 25.7	5 2.5	21 10.5	0.0	10 10.0	27 6.8	83 13.8	1.0	45 11.3	35 11.7	9 4.5	419 9.3
Kickoff Returns No.	2	2	1	2	2	6	6	4	4	3	3	4	2	1	7	8	57
Yards Avg.	17 8.5	46 23.0	25 25.0	49 24.5	31 15.5	176 29.3	112 18.7	74 18.5	76 19.0	87 29.0	87 29.0	80 20.0	42 21.0	23 23.0	123 17.6	169 21.1	1217 21.4
Interception Retu	ırns																
No. Yards	2 5	1	2 48	1	0	0	0	1 21	0	0	1 6	2	3 25	1 11	1	2 37	17 171
Avg. Penalties	2.5	3.0	24.0	3.0	0.0	0.0	0.0	21.0	0.0	0.0	6.0	4.0	8.3	11.0	4.0	18.5	10.1
Number	6	5	5	10	3	4	6'	3	4	9	8	3	7	7	9	5	88
Yds. Lost Fumbles	39	50	30	81	20	48	35	25	45	65	61	20	65	72	95	54	805
No. Lost	1 0	1	1	2	2	1	1	0	1	2	0	2	0	1 0	0	0	15 10
Touchdowns Total TDs	1	3	2	2	2	4	1	1	2	0	2	5	2	1	3	3	34
Rush	0	2	1	0	0	0	1	0	0	0	1	2	0	0	0	2	9
Pass Returns	1 0	1 0	1 0	2	2 0	2	0	0 1	2	0	1 0	2	2	1 0	3 0	1 0	21 4
Extra Points Made-Att.	0-1	3-3	2-2	2-2	2-2	4-4	1-1	1-1	2-2	0-0	2-2	5-5	1-2	1-1	3-3	3-3	32-34
Kick MdAtt.	0-0	3-3	2-2	2-2	2-2	4-4	1-1	1-1	2-2	0-0	2-2	5-5	1-1	1-1	3-3	3-3	32-32
Rush MdAtt. Pass MdAtt.	0-0 0-1	0-0 0-0	0-0 0-0	0-0 0-0	0-0 0-0	0-0 0-0	0-0 0-0	0-0 0-0	0-0 0-0	0-0 0-0	0-0 0-0	0-0 0-0	0-1 0-0	0-0 0-0	0-0 0-0	0-0 0-0	0-1 0-1
Field Goals Made-Att.	2-2	2-4	3-3	1-1	2-3	2-3	0-0	1-1	1-1	1-1	4-4	3-3	1-2	4-4	2-2	1-1	30-35
Red Zone Efficie TDs-Att.		2-4	2-6	1-2	2-3	2-4	1-1	0-0	0-1	0-4	2-5	4-6	2-4	1-4	3-4	3-4	25-52
Efficiency	0%	50%	33%	50%	67%	50%	100%	0%	0%	0%	40%	67%	50%	25%	75%	75%	25-52 48%
Goal-to-Go Effici TDs-Att.	ency 0-0	2-3	1-3	1-1	0-0	1-1	1-1	0-0	0-1	0-2	1-4	2-2	1-1	1-2	0-0	3-3	14-24
Efficiency Safeties	0%	67% 0	33%	100%	0%	100%	100%	0%	0%	0%	25%	100%	100%	50%	0%	100%	58% 0
Total Points	12	27	23	17	20	34	7	10	17	2	26	44	16	19	27	24	325
Possession Avg.	26:33	32:44	36:15	26:53	36:29	30:43	26:23	26:57	24:17	22:08	35:30	35:55	31:27	28:34	29:17	33:03	30:03

2009 OPPONENTS GAME-BY-GAME STATISTICS

	U 7	O ₁	770	ואכ	EN	15	<u>u</u>	AIVI	E- t	3 T- (AL	ME	. >	IA	115	HIC	.5
	at Cin. (9/13)	vs. Cle. (9/20)	at Oak. (9/27)	vs. Dal. (10/4)	vs. N.E. (10/11)	at S.D. (10/19)	at Bal. (11/1)	vs. Pit. (11/9)	at Was. (11/15)	vs. S.D. (11/22)	vs. NYG (11/26)	at K.C. (12/6)	at Ind. (12/13)	vs. Oak. (12/20)	at Phi. (12/27)	vs. K.C. (1/3)	TOTALS
First Downs Total Rushing Passing Penalty	16 4 12 0	11 1 9 1	9 4 4 1	20 7 11 2	18 5 11 2	20 4 14 2	16 7 8 1	21 6 15 0	22 9 13 0	21 10 9 2	15 2 12 1	14 7 7 0	21 4 16 1	22 1 7 4	22 6 12 4	22 12 7 3	290 89 167 24
Third-Down Effici Converted Attempts Efficiency Fourth-Down Effici	5 15 33%	3 14 21%	3 10 30%	3 14 21%	5 14 36%	2 11 18%	11 18 61%	7 12 58%	8 16 50%	5 13 38%	3 12 25%	6 17 35%	9 16 56%	4 13 31%	4 13 31%	3 10 30%	81 218 37%
Converted Attempts Efficiency Total Offense Net Yards	1 2 50% 307	0 0 0% 200	1 2 50%	1 2 50% 315	0 0 0% 305	0 1 0% 311	0 0 0% 292	0 0 0% 375	1 2 50% 388	1 1 100% 348	1 1 100%	0 2 0% 222	1 1 100% 312	1 2 50% 343	0 0 0% 394	0 0 0% 524	8 16 50% 5040
Plays Avg./play Rushing Net Yards	63 4.9 86	56 3.6 54	47 2.9 95	72 4.4 74	61 5.0 96	59 5.3 73	62 4.7	61 6.1 173	70 5.5	65 5.4 203	59 4.5	71 3.1 94	70 4.5	64 5.4 241	67 5.9	60 8.7 317	1007 5.0 2059
Attempts Avg./rush TFL - yds. Passing	27 3.2 3-14	21 2.6 1-1	23 4.1 2-8	25 3.0 4-10	27 3.6 1-2	21 3.5 2-2	35 3.6 7-21	29 6.0 3-10	40 4.4 1-2	43 4.7 4-7	16 3.6 3-7	26 3.6 4-12	28 3.3 1-1	34 7.1 3-5	28 3.8 1-3	35 9.1 4-7	458 4.5 44-112
Net Yards Sacks Yds. Lost Gross Yds. Attempts Compl. Pct. Int. Avg./play	221 3 26 247 33 21 64% 2 6.1	146 4 15 161 31 18 58% 1 4.2	42 3 19 61 21 12 57% 2 1.8	241 5 14 255 42 25 60% 1 5.1	209 1 6 215 33 19 58% 0 6.1	238 5 36 274 33 20 61% 0 6.3	167 2 8 175 25 20 80% 0 6.2	202 3 31 233 29 21 72% 1 6.3	214 3 14 228 27 18 67% 0 7.1	145 0 0 145 22 17 77% 0 6.6	210 3 20 230 40 24 60% 1 4.9	128 2 6 134 43 16 37% 2	220 0 0 220 42 20 48% 3 5.2	102 1 13 115 29 14 48% 1 3.4	289 4 33 322 35 20 57% 1 7.4	207 0 0 207 25 13 52% 2 8.3	2981 39 241 3222 510 298 58% 17 5.4
No. In End Zone-Ti Punts		3 3-1	2 2-1	3 2-1	5 4-3	6 0-0	7 4-1	5 2-1	6 1-0	8 8-5	3 3-0	4 0-0	5 5-3	5 5-4	7 1-0	9 5-1	80 46-21
No. Yards Avg. Net Avg. Had Blocked Kicks, Had Block	7 278 39.7 37.3 0	6 272 45.3 40.3 0	4 190 47.5 42.3 0	6 296 49.3 41.7 0	5 222 44.4 42.4 0	3 151 50.3 24.7 0	4 177 44.3 38.0 0	5 221 44.2 40.0 0	4 152 38.0 38.0 0	3 132 44.0 34.0 0	5 251 50.2 44.8 0	7 376 53.7 41.9 0	5 211 42.2 41.6 0	4 215 53.8 42.5 0	5 217 43.4 36.4 0	3 159 53.0 50.0 0	76 3520 46.3 40.0 0
FGs-PATs Punt Returns No.	0-0 5 49	0-0	0-0	0-0 2	0-0	0-0	0-0 3	0-0	0-0	0-1	0-0	0-0	0-0 2 19	0-0 4	0-0 3	0-0 0 0	0-1 36
Yards Avg. Kickoff Returns No. Yards	9.8 2 48	24 12.0 3 60	7 7.0 3 66	15 7.5 2 52	22 11.0 4 93	77 77.0 7 149	17 5.7 2 112	16 8.0 3 69	8 4.0 3 69	2.0 1 0	20 10.0 2 40	18 9.0 9 188	9.5 2 37	48 12.0 2 41	17 5.7 3 46	0.0 2 45	363 10.1 50 1115
Avg. Interception Retu No. Yards Avg.	24.0 rns 0 0 0.0	20.0 0 0 0.0	22.0 0 0 0.0	26.0 0 0 0.0	23.3 1 0 0.0	21.3 0 0 0.0	56.0 0 0 0,0	23.0 3 51 17.0	23.0 1 43 43.0	0.0 1 1 1.0	20.0 1 24 24.0	20.9 1 0 0.0	18.5 1 13 13.0	20.5 0 0 0.0	15.3 1 0 0.0	22.5 3 105 35.0	22.3 13 237 18.2
Penalties Number Yds. Lost Fumbles	4 27	4 43	6 53	7 70	4 46	4 44	8 94	4 28	2 19	1 15	4 45	3 25	4 20	9 62	9 59	5 76	78 726
No. Lost Touchdowns Total TDs Rush	1 0 1 1	2 2 0 0	3 1 0 0	2 1 1	2 1 2 0	4 1 2 0	1 0 3 1	1 1 4 0	0 0 3 1	1 0 3 2	3 2 0 0	2 1 1	0 0 4 0	2 1 2 1	5 2 3 0	1 0 5 3	30 13 34 11
Pass Returns Extra Points Made-Att.	0 0 1-1	0 0-0	0 0-0	0 0 1-1	2 0 2-2	1 1 2-2	1 1 3-3	3 1 4-4	2 0 3-3	1 0 2-3	0 0-0	0 0 1-1	4 0 4-4	1 0 2-2	3 0 3-3	0 2 5-5	18 5 33-34
Kick MdAtt. Rush MdAtt. Pass MdAtt. Field Goals	1-1 0-0 0-0	0-0 0-0 0-0	0-0 0-0 0-0	1-1 0-0 0-0	2-2 0-0 0-0	2-2 0-0 0-0	3-3 0-0 0-0	4-4 0-0 0-0	3-3 0-0 0-0	2-3 0-0 0-0	0-0 0-0 0-0	1-1 0-0 0-0	4-4 0-0 0-0	2-2 0-0 0-0	3-3 0-0 0-0	5-5 0-0 0-0	33-34 0-0 0-0
Made-Att. Red Zone Efficier TDs-Att. Efficiency Goal-to-Go Efficie	1-2 50%	2-2 0-1 0%	1-1 0-1 0%	1-1 1-3 33%	1-2 2-2 100%	3-4 1-2 50%	3-3 1-3 33%	0-0 3-4 75%	2-2 2-4 50%	4-4 3-6 50%	2-2 0-1 0%	2-2 1-3 33%	0-0 4-4 100%	2-2 1-3 33%	3-3 2-5 40%	3-3 2-4 50%	29-32 24-48 50%
TDs-Att. Efficiency Safeties Total Points Possession Avg.	1-1 100% 0 7	0-1 0% 0 6 27:16	0-0 0% 0 3 23:45	1-2 50% 0 10 33:07	1-1 100% 0 17 28:22	1-2 50% 0 23 29:17	1-1 100% 0 30 33:37	2-2 100% 0 28 33:03	0-1 0% 0 27 35:43	2-3 67% 0 32 37:52	0-0 0% 0 6 24:30	2-2 100% 0 13 24:05	3-3 100% 0 28 28:33	1-2 50% 0 20 31:26	1-1 100% 0 30 30:43	2-3 67% 0 44 26:57	18-25 72% 0 324 29:57

223

2009 GAME-BY-GAME PARTICIPATION

		20	U7	AD	IVIE	B	1- U	AN	/IE		VK I	ICI	PA	7116	אכ		
	at Cin. (9/13)	vs. Cle. (9/20)	at Oak. (9/27)	vs. Dal. (10/4)	vs. N.E. (10/11)	at S.D. (10/19)	at Bal. (11/1)	vs. Pit. (11/9)	at Was. (11/15)	vs. S.D. (11/22)	vs. NYG (11/26)	at K.C. (12/6)	at Ind. (12/13)	vs. 0ak. (12/20)	at Phi. (12/27)	vs. K.C. (1/3)	Reg. Season P-S-DNP-INA
Ayers	Р	Р	Р	Р	Р	Р	Р	Р	Р	INA	Р	Р	Р	Р	RE	Р	15-1-0-1
Bailey	LCB	LCB	LCB	LCB	LCB	LCB	LCB	LCB	LCB	LCB	LCB	LCB	LCB	LCB	LCB	LCB	16-16-0-0
Baker	INA	INA	INA	INA	INA	INA	INA	P	INA	INA	INA	INA	INA	INA	INA	INA	1-0-0-15
Ball	NWT	NWT	NWT	NWT	NWT	NWT	NWT	PS	PS	PS	PS	PS	PS	PS	PS	PS	0-0-0-0
Batiste Barrett	NWT INA	NWT P	NWT P	NWT P	NWT P	NWT P	NWT P	NWT P	NWT INA	NWT P	NWT P	NWT P	NWT P	NWT P	PS P	PS P	0-0-0-0 14-0-0-2
Berger	NWT	NWT	NWT	NWT	NWT	NWT	P	P	P	P	P	P	P	P	P	P	10-0-0-2
Brandstater	INA	INA	INA	INA	INA	INA	INA	INA	INA	INA	INA	INA	INA	INA	INA	INA	0-0-0-16
Branson	PS	PS	PS	PS	PS	PS	PS	PS	PS	PS	PS	PS	PS	PS	PS	PS	0-0-0-0
Bruton	P	Р	Р	P	Р	Р	Р	INA	Р	Р	P	Р	INA	S	P	Р	14-1-0-2
Buckhalter	RB	RB	RB		INA	P	P	RB	P	P	P	P	P	INA	RB	RB	14-7-0-2
Carter Clady	PS IT	PS IT	PS IT	PS IT	PS IT	PS IT	PS IT	PS IT	PS IT	PS IT	PS IT	PS IT	PS IT	P IT	CB	INA	2-1-0-1 16-16-0-0
Colquitt	NWT	NWT	NWT	NWT	NWT	NWT	NWT	NWT	NWT	NWT	NWT	NWT	NWT	NWT	NWT	INA	0-0-0-1
Davis	ILB	ILB	ILB		ILB	ILB	ILB	ILB	ILB	ILB	P	ILB	P	ILB	Р	ILB	16-13-0-0
Dawkins	S	S	S	S	S	S	S	S	S	S	S	S	S	S	S	S	16-16-0-0
Dumervil	OLB	OLB	OLB	OLB	OLB	OLB	OLB	OLB	OLB	OLB	Р	OLB	LE	OLB	P	OLB	16-14-0-0
Erickson	PS	PS	PS	PS	PS	PS	PS	PS	PS	PS	PS	PS	PS	PS	PS	PS	0-0-0-0
Fields Fox	NT NWT	NT NWT	NT NWT	NT NWT	NT NWT	NT	NT NWT	NT NWT	NT NWT	NT NWT	NT NWT	NT NWT	NT NWT	NT P	NT INA	NT P	16-16-0-0 2-0-0-1
Gaffney	WR	WR	WR	P	WR	P	WR	P	P	WR	P	P	P	P	P	WR	16-7-0-0
Goodman	RCB	RCB	RCB	RCB	RCB	RCB	RCB	RCB	RCB	RCB	RCB	RCB	RCB	RCB	RCB	RCB	16-16-0-0
Gorin	INA	INA	INA	INA	INA	INA	INA	P	Р	Р	P	INA	DNP	DNP	TE	Р	6-1-2-8
Graham	TE	TE	TE	TE	TE	TE PLACE	P D on in.	TE Jured F	TE Reservi	TE E (KNEE	TE 8/4/09	TE	TE	TE	TE	Р	16-14-0-0
Greisen Haggan	OLB	OLB	OI B	OLB	OLB	OLB	OI B	OLB	OLB	OLB	0/4/US ILB	OLB	ILB	OLB	ILB	OI B	0-0-0-0 16-16-0-0
Hamilton	LG	LG	LG		LG	LG	LG	LG	P	P	P	P	P	P	P	LG	15-8-0-1
Harris	RT	RT	RT	RT	RT	RT	RT	INA	INA	INA	INA	RT		IR (TOE	12/9/09)	8-8-0-4
Hill	S	S	S		S	S	S	S	S	S	S	S	S	INA	S	S	15-15-0-1
Hillis	FB	P	P		P	Р	Р	INA	INA	P	P	P	P	P	FB	Р	14-2-0-2
Hochstein Holliday	RG P	P P	P P		P P	P P	P P	TE P	LG P	LG P	LG LE	LG P	LG RF	LG P	LG I F	IR#	15-10-0-0 16-3-0-0
Johnson	PS	PS	PS		PS	PS	PS	PS	NWT	NWT	NWT	NWT	NWT	NWT	NWT	NWT	0-0-0-0
Jordan	P	P	P		P	P	INA	P	Р	INA	INA	INA	INA	Р	INA	INA	9-0-0-7
Kelley	PS	PS	PS		PS	PS	PS	PS	PS	PS	PS	PS	PS	PS	PS	PS	0-0-0-0
Kern Kuper	P INA	P RG	P RG	P RG	P RG	P RG	NWT RG	NWT RG	NWT RG	NWT RG	NWT RG	NWT RG	NWT RG	NWT RG	NWT RG	NWT RG	6-0-0-0 15-15-0-1
Larsen	DNP	INA	INA	INA	INA	INA	nu P	nu P	FB	nu P	nu P	nu P	nu P	nu P	INA	nu P	9-1-1-6
Law	NWT	NWT	NWT	NWT	NWT	NWT	NWT	P	P	P	CB	P	CB	INA	INA	P	7-2-0-2
Lloyd	INA	INA	INA		INA	INA	INA	INA	INA	INA	INA	INA	INA	INA	Р	WR	2-1-0-14
Marshall	Р	WR	P	WR	WR	WR	WR	WR	WR	WR	WR	WR	WR	WR	WR	INA	15-13-0-1
McBath McBean	P LE	P LE	P LE	P LE	P LE	P LE	P LE	P INA	P INA	P LE	P DT	P LE	P DT	IR (A	RM) 12/ DT	14/09 LE	13-0-0-0 14-14-0-2
McKinley	LE P	INA	INA	LE P	LE P	INA	INA	INA	INA	INA	INA	INA	D I	LE P	D I	IR*	8-0-0-7
Moreno	P	P	P	P	RB	RB	RB	P	RB	RB	RB	RB	RB	RB	P	Р	16-9-0-0
Moss	INA	Р	INA	INA	INA	INA	INA	P	Р	Р	INA	INA	Р	INA	Р	Р	7-0-0-9
Moulton	NWT	NWT	NWT	NWT	NWT	NWT	NWT	NWT	PS	PS	PS	PS	PS	PS	PS	PS	0-0-0-0
Olsen Orton	P QB	INA QB	INA QB	P QB	INA QB	INA QB	INA QB	INA QB	INA QB	INA P	INA QB	INA QB	INA QB	INA QB	INA QB	P QB	3-0-0-13 16-15-0-0
Parker	QB	UB	QВ	QB	ЦĎ	PLACE		JURED F	RESERV			UВ	UD	UB	uв	QB	0-0-0-0
Paxton	Р	Р	Р	Р	Р	Р	Р	Р	Р	Р	Р	Р	Р	Р	Р	P	16-0-0-0
Pedescleaux	PS	PS	PS		PS	PS	PS			PLACED	ON PRA		QUAD-II		9		0-0-0-0
Peterson	RE	RE	RE		RE	RE	RE	RE	RE	RE	RE	RE	P	RE	P	RE	16-14-0-0
Polumbus Powell	P NWT	P NWT	P NWT	DNP NWT	P NWT	P NWT	P NWT	RT PS	RT PS	RT PS	RT PS	P PS	RT PS	RT PS	RT PS	RT PS	15-8-1-0 0-0-0-0
Prater	P	P	P	P	P	P	P	P	P	P	P	P	P	P	P	P	16-0-0-0
Quinn	P	Р	Р	P	Р	Р	Р	INA	Р	Р	Р	Р	Р	Р	Р	Р	15-0-0-1
Reid	P	Р	Р	P	Р	Р	Р	Р	Р	Р	Р	Р	Р	Р	P	Р	16-0-0-0
Royal Scheffler	WR P	WR P	WR TF	WR TF	P TE	WR TF	WR P	WR P	P TE	WR P	WR TF	WR TF	WR TF	WR TF	INA P	INA INA	14-12-0-2 15-9-0-1
Simms	DNP	DNP	DNP	DNP	DNP	DNP	DNP	DNP	IE P	OR	DNP	P	DNP	DNP	DNP	DNP	3-1-12-0
Smith, A.	P	P	P	INA	P	P	P	P	P	P	P	P	P	P	P	P	15-0-0-1
Smith, L.	INA	INA	P	Р	Р	P	P	LE	LE	Р	P	Р	INA	Р	P	P	13-2-0-3
Stokley	Р.	Р.	P		Р.	P	WR	P	P	P	P	Р	P	P	Р	WR	16-2-0-0
Taylor	NWT P	NWT P	NWT P	NWT P	NWT P	NWT P	NWT P	NWT P	NWT P	NWT	NWT P	NWT P	INA	NWT P	NWT P	NWT P	0-0-0-1
Thomas Walker	PS PS	PS PS	PS PS	PS PS	PS PS	PS PS	PS PS	NWT	NWT	P NWT	NWT	NWT	P NWT	NWT	NWT	NWT	16-0-0-0 0-0-0-0
Wiegmann	C	C	C		C	C	C	C	C	C	C	C	C	C	C	C	16-16-0-0
Williams, D.	ILB	ILB	ILB	ILB	ILB	ILB	ILB	ILB	ILB	ILB	ILB	ILB	ILB	ILB	ILB	ILB	16-16-0-0
Williams, J.	Р	Р	P	Р	Р	Р	Р	NWT	NWT	NWT	NWT	NWT	NWT	NWT	NWT	NWT	7-0-0-0
Willis Woodyard	PS P	PS P	PS P	PS P	PS P	PS P	PS P	PS P	PS P	PS P	PS P	PS P	PS P	PS P	PS P	WR P	1-1-0-0 16-0-0-0

KEY: INA - inactive; PS - practice squad; NWT - not with team; SUS - suspended; 30B - inactive-third quarterback; EXP - exempt.

- Hochstein was placed on injured reserve with a knee injury 12/29/09; * - McKinley was placed on injured reserve with a knee injury 12/29/09.

2009 INDIVIDUAL GAME-BY-GAME STATISTICS — PASSING

	_																				
				- (ORT	ON										SIMI	/IS				
				١	/ds./				Sack/						,	Yds./				Sack/	
Game	Att.	Cmp.	Yds.	Pct.	Att.	TD	Int	LG	Lost	Rtg.	A	tt. C	mp. '	/ds.	Pct.	Att.	TD	Int	LG	Lost	Rtg.
at Cin. (9/13)	28	17	243	60.7	8.7	1	0	87t	3/16	100.7					D	ID NOT	PLA	Υ			
vs. Cle. (9/20)	37	19	263	51.4	7.1	1	0	49	0/0	83.5					D	ID NOT	PLA	Υ			
at Oak. (9/27)	23	13	157	56.5	6.8	1	0	24	0/0	92.1					D	ID NOT	PLA	Υ			
vs. Dal. (10/4)	29	20	243	69.0	8.4	2	0	51t	3/22	117.5					D	ID NOT	PLA	Υ			
vs. N.E. (10/11)	48	35	330	72.9	6.9	2	1	27	2/9	96.7					D	ID NOT	PLA	Υ			
at S.D. (10/19)	29	20	229	69.0	7.9	2	0	52	1/2	115.4					D	ID NOT	PLA	Υ			
at Bal. (11/1)	37	23	152	62.2	4.1	0	0	23	2/18	71.0					D	ID NOT	PLA	Υ			
vs. Pit. (11/9)	38	23	221	60.5	5.8	0	3	20	2/6	43.9					D	ID NOT	PLA	Υ			
at Was. (11/15)	18	11	193	61.1	10.7	2	0	75t	0/0	134.7	-	13	3	13	23.1	1.0	0	1	7	3/21	7.5
vs. S.D. (11/22)	29	15	171	51.7	5.9	0	1	38	1/7	55.4		4	2	10	50.0	2.5	0	0	7	2/18	56.2
vs. NYG (11/26)	28	18	245	64.3	8.8	1	1	33	1/10	89.1					D	ID NOT	PLA	Υ			
at K.C. (12/6)	25	15	180	60.0	7.2	2	1	49	3/12	92.1		0	0	0	0.0	0.0	0	0	_	0	0.0
at Ind. (12/13)	41	29	277	70.7	6.8	2	1	23	3/15	95.3					D	ID NOT	PLA	Υ			
vs. 0ak. (12/20)	34	19	278	55.9	8.2	1	0	63	3/21	92.5					D	ID NOT	PLA	Υ			
at Phi. (12/27)	41	27	189	65.9	4.6	3	1	26	3/18	90.4					D	ID NOT	PLA	Υ			
vs. K.C. (1/3)	56	32	431	57.1	7.7	1	3	44	2/3	65.4					D	ID NOT	PLA	Υ			
TOTALS	541	336	3,802	62.1	7.0	21	12	87t	29/159	86.8		17	5	23	29.4	1.4	0	1	7	5/39	15.1

2009 INDIVIDUAL GAME-BY-GAME STATISTICS — RUSHING

		MO	REN	0		В	UCK	HAL	TER	1			JO	RDA	N			01	RTON		
Game	No.	Yds.	Avg.	LG	TD	No.	Yds.	Avg.	LG	TD	N	lo.	Yds.		LG	TD	No.	Yds.	Avg.	LG	TD
at Cin. (9/13)	8	19	2.4	8	0	8	46	5.8	14	0		2	5	2.5	4	0	1	-	3.0	3	0
vs. Cle. (9/20)	17	75	4.4	17	0	9	76	8.4	45t	1		7	19	2.7	5	0	2	. 0	0.0	2	0
at Oak. (9/27)	21	90	4.3	9	1	14	108	7.7	34	0		6	12	2.0	5	0	1	-1	-1.0	-1	0
vs. Dal. (10/4)	14	65	4.6	14	0	6	37	6.2	10	0		2	14	7.0	11	0	3	-	0.0	1	0
vs. N.E. (10/11)	21	88	4.2	13	0		IN	ACTIV	E			3	9	3.0	4	0	C	-		_	0
at S.D. (10/19)	18	44	2.4	6	0	10	46	4.6	15	0		0	0	0.0	_	0	5	11	2.2	8	0
at Bal. (11/1)	10	39	3.9	12	1	8	16	2.0	5	0			IN	ACTI\			1	11	11.0	11	0
vs. Pit. (11/9)	5	3	0.6	4	0	9	24	2.7	7	0		0	0	0.0	_	0	C	0	0.0	_	0
at Was. (11/15)	18	97	5.4	28	0	2	11	5.5	8	0		0	0	0.0	_	0	1	3	3.0	3	0
vs. S.D. (11/22)) 10	80	8.0	36	0	7	35	5.0	9	0			IN	ACTI\	/E		0	0	0.0	_	0
vs. NYG (11/26) 19	88	4.6	12	1	20	51	2.6	10	0			IN	ACTI\	/E		1	-1	-1.0	-1	0
at K.C. (12/6)	21	86	4.1	18t	2	12	113	9.4	26	0			IN	ACTI\	/E		C	0	0.0	_	0
at Ind. (12/13)	23	63	2.7	11	0	4	19	4.8	10	0			IN	ACTI\	/E		2	11	5.5	9	0
vs. 0ak. (12/20) 19	42	2.2	8	0		11	VACTI\	/E			5	27		13	0	4	11	2.8	9	0
at Phi. (12/27)	9	18	2.0	6	0	5	42	8.4	33	0			IN	ACTI\	/E		1			7	0
vs. K.C. (1/3)	14	50	3.6	18	2	6	18	3.0	11	0			IN	ACTI\	/E		2	16	8.0	13	0
TOTALS	247	947	3.8	36	7	120	642	5.4	45t	- 1		25	86	3.4	13	0	24	71	3.0	13	0
		HI	LLIS				MAR	SHA	LL				RO	IAYC	L			SI	MMS	•	
Game	No.	Yds.	Avg.	LG	TD		Yds.		LG	TD	N	lo.	Yds.	Avg.	LG	TD	No.		Avg.		TD
at Cin. (9/13)	1	2	2.0	2	0	0	0	0.0	_	0		0	0	0.0	_	0			NOT PI		
vs. Cle. (9/20)	1	2	2.0	2t	1	- 1	14	14.0	14	0		0	0	0.0	_	0		DID	NOT PI	LAY	
at Oak. (9/27)	2	1	0.5	1	0	- 1	5	5.0	5	0		0	0	0.0	_	0		DID	NOT PI	LAY	
vs. Dal. (10/4)	0	0	0.0	_	0	0	0	0.0	_	0		0	0	0.0	_	0		DID	NOT PI	LAY	
vs. N.E. (10/11)) 0	0	0.0	_	0	1	6	6.0	6	0		0	0	0.0	_	0		DID	NOT PI	LAY	
at S.D. (10/19)	0	0	0.0	_	0	0	0	0.0	_	0		0	0	0.0	_	0		DID	NOT PI	LAY	
at Bal. (11/1)	0	0	0.0	_	0	0	0	0.0	_	0		0	0	0.0	_	0		DID	NOT PI	LAY	
vs. Pit. (11/9)			NACTI\			0	0	0.0	_	0		0	0	0.0	_	0		DID	NOT PI		
at Was. (11/15))	- 1	NACTI\	/E		- 1	9	9.0	9	0		0	0	0.0	_	0	C	0	0.0	_	0
vs. S.D. (11/22)) 0	0	0.0	_	0	0	0	0.0	_	0		0	0	0.0	_	0	0	0	0.0	_	0
vs. NYG (11/26) 0	0	0.0	_	0	0	0	0.0	_	0		0	0	0.0	_	0		DID	NOT PI	LAY	
at K.C. (12/6)	7	47	6.7	13	0	1	2	2.0	2	0		1	1	1.0	1	0	3	-4	-1.3	-1	0
at Ind. (12/13)	1	2	2.0	2	0	0	0	0.0	_	0		0	0	0.0	_	0		DID	NOT PI	LAY	
vs. Oak. (12/20) 0	0	0.0	_	0	0	0	0.0	_	0		0	0	0.0		0		DID	NOT PI	LAY	
at Phi. (12/27)	1	0	0.0	0	0	2	3	1.5	7	0				ACTI\					NOT PI		
vs. K.C. (1/3)	0	0	0.0	_	0		11	VACTI\	/E				IN	ACTI\	/E			DID	NOT PI	LAY	
TOTALS	13	54	4.2	13	1	7	39	5.6	14	0	1	1	1	1.0	- 1	0	3	-4	-1.3	-1	0

2009 INDIVIDUAL GAME-BY-GAME STATISTICS — RECEIVING

No. Yds. Avg. LG TD at Cin. (9/13)	GAFFNEY No. Yds. Avg. LG TD 3 25 8.3 21 0 3 82 27.3 49 0 4 39 9.8 15 0 1 8 8.0 8 0 6 61 10.2 18 0 1 27 27.0 27 0 3 43 14.3 17 0 2 6 3.0 3 0 0 0 0.0 — 0 3 55 18.3 38 0 3 48 16.0 28 0 0 0 0.0 0 0 1 8 8.0 8 0 7 69 9.9 18 2 14 213 15.2 29 0 54 732 13.6 49 2	ROYAL No. Yds. Avg. LG TD 2 18 9.0 11 0 3 20 6.7 11 0 1 4 4.0 4 0 2 16 8.0 12 0 10 90 9.0 15 0 0 0 0.0 — 0 2 10 5.0 7 0 5 74 14.8 20 0 2 21 10.5 13 0 4 29 7.3 9 0 0 0 0.0 — 0 2 32 16.0 18 0 1 3 3.0 3 0 3 28 9.3 18 0 INACTIVE INACTIVE 37 345 9.3 20 0	No. Yds. Avg. LG TD
SUCKHALTER Came	No. Yds. Avg. LG TD 3 40 13.3 20 0 1 3 3.0 3 0 0 2 33 16.5 24 0 0 3 36 12.0 15 0 0 0 0 0 0 0 0 0 0 0 0 0 0 0 0 0 0	MORENO No. Yds. Avg. LG TD 0 0 0.0 — 0 2 22 11.0 11 0 0 0 0.0 — 0 2 11 5.5 9t 1 4 36 9.0 27 0 1 -1 -1 -1.0 -1 0 2 -4 -2.0 5 0 0 0 0.0 — 0 2 7 3.5 7 0 1 6 6.0 6 0 2 19 9.5 11 0 0 0 0.0 — 0 2 19 9.5 11 0 0 0 0.0 — 0 3 13 4.3 8 0 3 39 13.0 21 0 3 17 5.7 16t 1 3 48 16.0 20 0 28 213 7.6 27 2	No. Yds. Avg. LG TD 1 87 87.0 87t 1 5 70 14.0 37 0 0 0 0.0 — 0 0 0 0.0 — 0 3 24 8.0 11 1 0 0 0.0 — 0 1 4 4.0 4 0 1 15 15.0 15 0 0 0 0.0 — 0 1 17 17.0 17t 1 0 0 0.0 — 0 1 17 17.0 17t 1 0 0 0.0 — 0 2 67 33.5 63 0 0 0 0.0 — 0 5 43 8.6 17 1 19 327 17.2 87t 4
Game at Cin. (9/13) vs. Cle. (9/20) at Oak. (9/27) vs. Dal. (10/4) vs. N.E. (10/11) at S.D. (10/19) at Bal. (11/1) vs. Pit. (11/15) vs. S.D. (11/22) vs. NYG (11/26) at Ind. (12/13) vs. Oak. (12/20) at Phi. (12/27) 4 95 23.8 44 0 TOTALS	No. Yds. Avg. LG TD	No. Yds. Avg. LG TD INACTIVE 0 0 0.0 0 0 0.0 0 0 0 0.0 0 0 0 0	

2009 INDIVIDUAL GAME-BY-GAME STATISTICS — KICK RETURNS

		RO	DYAL			E	BUCK	HAL	ΓER				Mcl	(INL	ΕY			HI	LLIS		
Game	No.	Yds.	Avg.	LG	TD	No.	Yds.	Avg.	LG	TD		No.	Yds.	Avg.	LG	TD	No.	Yds.	Avg.	LG	TD
at Cin. (9/13)	1	17	17.0	17	0	0	0	0.0	_	0		0	0	0.0	_	0	0	0	0.0	_	0
vs. Cle. (9/20)	1	22	22.0	22	0	0	0	0.0	_	0			- 1	NACTI	/E		1	24	24.0	24	0
at Oak. (9/27)	1	25	25.0	25	0	0	0	0.0	_	0				NACTI	/E		0	0	0.0	_	0
vs. Dal. (10/4)	0	0	0.0	_	0	0	0	0.0	_	0		2	49	24.5	30	0	0	0	0.0	_	0
vs. N.E. (10/11)	0	0	0.0	_	0		IN	IACTIV	E			1	25	25.0	25	0	0	0	0.0	_	0
at S.D. (10/19)	5	158	31.6	93t	1	0	0	0.0	_	0				NACTI	/E		0	0	0.0	_	0
at Bal. (11/1)	6	112	18.7	25	0	0	0	0.0	_	0			- 1	NACTI	/E		0	0	0.0	_	0
vs. Pit. (11/9)	- 1	22	22.0	22	0	0	0	0.0	_	0		2	39	19.5	21	0		- 1	VACTIV	/E	
at Was. (11/15)	3	70	23.3	30	0	0	0	0.0	_	0		0	0	0.0	_	0		- 1	VACTIV	/E	
vs. S.D. (11/22)	3	87	29.0	38	0	0	0	0.0	_	0				NACTI	VΕ		0	0	0.0	_	0
vs. NYG (11/26)	0 (0	0.0	_	0	3	87	29.0	41	0			- 1	NACTI	lΕ		0	0	0.0	_	0
at K.C. (12/6)	3	66	22.0	26	0	1	14	14.0	14	0				NACTI	VΕ		0	0	0.0	_	0
at Ind. (12/13)	2	42	21.0	21	0	0	0	0.0	_	0		0	0	0.0	_	0	0	0	0.0	_	0
vs. Oak. (12/20)	0 (0	0.0	_	0		IN	IACTIV	E			1	23	23.0	23	0	0	0	0.0	_	0
at Phi. (12/27)		- 1	NACTIV	/E		3	63	21.0	25	0		1	22	22.0	22	0	0	0	0.0	_	0
vs. K.C. (1/3)		- 1	NACTIV	/E		1	20	20.0	200			PL	ACED	ON IR	12/29	9/09	5	110	22.0	24	0
TOTALS	26	621	23.9	93t	1	8	184	23.0	41	0		7	158	22.6	30	0	6	134	22.3	24	0

CB Alphonso Smith: 1-18 at S.D. (10/19), 1-18 at Phi. (12/27) and 2-39 (23 LG) vs. K.C. (1/3); TE Richard Quinn: 1-19 at Phi. (12/27); FB/LB Spencer Larsen: 1-13 vs. Pit. (11/9); G Russ Hochstein: 1-6 vs. N.E. (10/11); RB LaMont Jordan: 1-6 at Was. (11/15); DL Marcus Thomas: 1-1 at Phi. (12/27); T Tyler Polumbus: 1-0 at Cin. (9/13).

2009 INDIVIDUAL GAME-BY-GAME STATISTICS - PUNT RETURNS

		RO	YAL				A. S	SMIT	Н				McI	KINLE	Y			Н	ILL		
Game	No.	Yds.	Avg.	LG	TD	No.	Yds.	Avg.	LG	TD	ı	No	Yds.	Avg.	LG	TD	No.	Yds.	Avg.	LG	TD
at Cin. (9/13)	3	17	5.7	10	0	0	0	0.0	_	0	ı	(0	0.0	_	0	0	0	0.0	_	0
vs. Cle. (9/20)	0	0	0.0	0	0	3	10	3.3	10	0	ı		I	NACTIV	Έ		0	0	0.0	_	0
at Oak. (9/27)	2	21	10.5	17	0	0	0	0.0	_	0	ı		- 1	NACTIV	Έ		0	0	0.0	_	0
vs. Dal. (10/4)	4	46	11.5	15	0		IN	IACTIV	E		ı	(0	0.0	_	0	0	0	0.0	_	0
vs. N.E. (10/11) 1	11	11.0	11	0	1	-1	-1.0	-1	0	ı	(0	0.0	_	0	0	0	0.0	_	0
at S.D. (10/19)	3	77	25.7	71t	1	0	0	0.0	_	0	ı		- 1	NACTIV	Έ		0	0	0.0	_	0
at Bal. (11/1)	2	5	2.5	7	0	0	0	0.0	_	0	ı		I	NACTIV	Έ		0	0	0.0	_	0
vs. Pit. (11/9)	2	21	10.5	15	0	0	0	0.0	_	0	ı	(0	0.0	_	0	0	0	0.0	_	0
at Was. (11/15) 0	0	0.0	_	0	0	0	0.0	_	0	ı	(0	0.0	_	0	0	0	0.0	_	0
vs. S.D. (11/22	1	10	10.0	10	0	0	0	0.0	_	0	ı		I	NACTIV	Έ		0	0	0.0	_	0
vs. NYG (11/26	3)	28	9.3	15	0	1	-1	-1.0	-1	0	ı		I	NACTIV	Έ		0	0	0.0	_	0
at K.C. (12/6)	6	83	13.8	39	0	0	0	0.0	_	0	ı		I	NACTIV	Έ		0	0	0.0	_	0
at Ind. (12/13)	2	3	1.5	5	0	0	0	0.0	_	0	ı	(0	0.0	_	0	1	0	0.0	_	0
vs. Oak. (12/20)) 1	13	13.0	13	0	0	0	0.0	_	0	ı	3	32	10.7	14	0		- 1	NACTI	٧E	
at Phi. (12/27)		- 1	NACTIV	/E		3	35	11.7	21	0		(0	0.0	_	0	0	0	0.0	_	0
vs. K.C. (1/3)		- 1	NACTIV	/E		2	4	2.0	8	0		Р	LACED	ON IR 1	12/29	9/09	0	0	0.0	_	0
TOTALS	30	335	11.2	71t	1	10	47	4.7	21	0		3	32	10.7	14	0	1	0	0.0	0	0

S Josh Barrett: 0-5 vs. K.C. (1/3).

2009 PUNTING

				BERO	ER							KEF	RN			
Game	No.	Yds.	Avg.	Net	TB	In20	LG	В	No.	Yds.	Avg.	Net	TB	In20	LG	
at Cin. (9/13)			N	OT WITH	H TEAM				8	340	42.5	36.4	0	3	56	
vs. Cle. (9/20)		N	OT WITH	H TEAM				2	109	54.5	42.5	0	1	57	
at Oak. (9/27)			N	OT WITH	H TEAM				2	81	40.5	27.0	1	0	48	
vs. Dal. (10/4)		N	OT WITH	H TEAM				6	305	50.8	41.7	2	2	62	
vs. N.E. (10/1			N	OT WITH	1 TEAM				5	231	46.2	37.8	1	2	64	
at S.D. (10/19			N	OT WITH	1 TEAM				4	179	44.8	15.5	2	1	50	
at Bal. (11/1)	´ 8	307	38.4	36.3	0	1	53	0				NOT W	ITH TE	AM		
vs. Pit. (11/9)		270	38.6	33.4	Ĭ	2	50	Ō				NOT W	ITH TE	AM		
at Was. (11/1			44.3	42.3	Ó	1	65	Ō				NOT W	ITH TE	AM		
vs. S.D. (11/2		144	48.0	46.0	Ö	Ó	54	Ō				NOT W	ITH TE	AM		
vs. NYG (11/2			48.3	41.7	Ö	2	57	Ō				NOT W	ITH TE	AM		
at K.C. (12/6)			51.7	45.7	Ö	1	53	Ō				NOT W	ITH TE	AM		
at Ind. (12/13			46.3	41.5	ŏ	2	54	Õ				NOT W				
vs. Oak. (12/2			43.3	35.3	ŏ	ō	64	Õ				NOT W				
at Phi. (12/27			34.9	32.4	ő	ĭ	46	0				NOT W				
vs. K.C. (1/3)	6	255	42.5	39.2	ĭ	3	51	0				NOT W				
TOTALS	51		42.0	37.9	2	13	65	ŏ	27	1.245	46.1	34.5	6	9	64	

2009 FIELD GOALS / PAT ATTEMPTS

				PR/	ATER					
Game	1-19	20-29	30-39	40-49	50-59	60+	Total	Pct.	PATM/A	Pct.
at Cin. (9/13)	0-0	0-0	0-0	1-1	1-1	0-0	2-2	1.000	0-0	.000
vs. Cle. (9/20)	0-0	1-1	1-3	0-0	0-0	0-0	2-4	.500	3-3	1.000
at Oak. (9/27)	0-0	2-2	0-0	1-1	0-0	0-0	3-3	1.000	2-2	1.000
vs. Dal. (10/4)	0-0	1-1	0-0	0-0	0-0	0-0	1-1	1.000	2-2	1.000
vs. N.E. (10/11)	0-0	1-1	0-0	1-2	0-0	0-0	2-3	.667	2-2	1.000
at S.D. (10/19)	0-0	1-1	1-1	0-0	0-1	0-0	2-3	.667	4-4	1.000
at Bal. (11/1)	0-0	0-0	0-0	0-0	0-0	0-0	0-0	.000	1-1	1.000
vs. Pit. (11/9)	0-0	0-0	0-0	1-1	0-0	0-0	1-1	1.000	1-1	1.000
at Was. (11/15)	0-0	1-1	0-0	0-0	0-0	0-0	1-1	1.000	2-2	1.000
vs. S.D. (11/22)	0-0	1-1	0-0	0-0	0-0	0-0	1-1	1.000	0-0	.000
vs. NYG (11/26)	0-0	2-2	1-1	1-1	0-0	0-0	4-4	1.000	2-2	1.000
at K.C. (12/6)	0-0	0-0	2-2	1-1	0-0	0-0	3-3	1.000	5-5	1.000
at Ind. (12/13)	0-0	1-1	0-0	0-1	0-0	0-0	1-2	.500	1-1	1.000
vs. Oak. (12/20)	0-0	2-2	0-0	1-1	1-1	0-0	4-4	1.000	1-1	1.000
at Phi. (12/27)	0-0	0-0	1-1	1-1	0-0	0-0	2-2	1.000	3-3	1.000
vs. K.C. (1/3)	0-0	1-1	0-0	0-0	0-0	0-0	1-1	1.000	3-3	1.000
TOTALS	0-0	14-14	6-8	9-10	2-3	0-0	30-35	.857	32-32	1.000

2009 TAKEAWAY CHART

				BRO	NCOS			OPP0	NENTS	
Game	W/L	+/-	INT	Fum.	Total	Pts.	INT	Fum.	Total	Pts.
at Cin. (9/13)	W, 12-7	+2	2	0	2	0	0	0	0	0
vs. Cle. (9/20)	W, 27-6	+2	1	2	3	10	0	1	1	3
at Oak. (9/27)	W, 23-3	+2	2	1	3	13	0	1	1	0
vs. Dal. (10/4)	W, 17-10	+1	1	1	2	7	0	1	1	0
vs. N.E. (10/11)	W, 20-17 OT	-1	0	1	1	0	1	1	2	3
at S.D. (10/19)	W, 34-23	+1	0	1	1	3	0	0	0	0
at Bal. (11/1)	L, 7-30	-1	0	0	0	0	0	1	1	3
vs. Pit. (11/9)	L, 10-28	-1	1	1	2	7	3	0	3	14
at Was. (11/15)	L, 17-27	-2	0	0	0	0	1	1	2	7
vs. S.D. (11/22)	L, 3-32	-3	0	0	0	0	1	2	3	7
vs. NYG (11/26)	W, 26-6	+2	1	2	3	10	1	0	1	3
at K.C. (12/6)	W, 44-13	+/-0	2	1	3	17	1	2	3	10
at Ind. (12/13)	L, 16-28	+2	3	0	3	3	1	0	1	0
vs. Oak. (12/20)	L, 19-20	+2	1	1	2	10	0	0	0	0
at Phi. (12/27)	L, 27-30	+2	1	2	3	10	1	0	1	0
vs. K.C. (1/3)	L, 24-44	-1	2	0	2	14	3	0	3	14
TOTALS	8-8	+7	17	13	30	104	13	10	23	64

2009 SCORE BY PERIOD

		В	RONC	08			OP	PONE	NTS			
Game	1	2	3	4	OT	1	2	3	4	OT	Final	Record
at Cin. (9/13)	0	3	3	6	0	0	0	0	7	0	W, 12-7	1-0
vs. Cle. (9/20)	7	3	3	14	0	6	0	0	0	0	W, 27-6	2-0
at Oak. (9/27)	10	3	7	3	0	0	3	0	0	0	W, 23-3	3-0
vs. Dal. (10/4)	0	7	0	10	0	10	0	0	0	0	W, 17-10	4-0
vs. N.E. (10/11)	0	7	3	7	3	10	7	0	0	0	W, 20-17	5-0
at S.D. (10/19)	7	10	7	10	0	10	10	3	0	0	W, 34-23	6-0
at Bal. (11/1)	0	0	7	0	0	3	3	10	14	0	L, 7-30	6-1
vs. Pit. (11/9)	3	0	7	0	0	0	7	7	14	0	L, 10-28	6-2
at Was. (11/15)	14	3	0	0	0	7	7	0	13	0	L, 17-27	6-3
vs. S.D. (11/22)	0	0	3	0	0	7	6	7	12	0	L, 3-32	6-4
vs. NYG (11/26)	3	13	0	10	0	0	0	6	0	0	W, 26-6	7-4
at K.C. (12/6)	7	7	20	10	0	0	6	0	7	0	W, 44-13	8-4
at Ind. (12/13)	0	7	0	9	0	14	7	0	7	0	L, 16-28	8-5
vs. Oak. (12/20)	6	0	10	3	0	0	13	0	7	0	L, 19-20	8-6
at Phi. (12/27)	0	7	17	3	0	10	10	7	3	0	L, 27-30	8-7
vs. K.C. (1/3)	0	10	14	0	0	7	3	17	17	0	L, 24-44	8-8
TOTALS	57	80	101	85	3	84	82	57	101	0	326-324	8-8

2009 INDIVIDUAL GAME-BY-GAME STATISTICS — DEFENSE

	D.	WI	LLIAI	ИS		D	A۷	VKINS	S				DA	VIS				BAI	ILEY	
Game	TT U	ΤА	S-Yds	I-Yds	TT	UT	Α	S-Yds	I-Yds	"	TT	UT	Α	S-Yds	I-Yds	П	TUT	Α	S-Yds	I-Yds
at Cin. (9/13)	10	3 7	0-0	0-0	11	7	4	0-0	0-0		9	5	4	1-10	0-0	7	7 1	6	0-0	0-0
vs. Cle. (9/20)	5	5 0	0-0	0-0	6	4	2	0-0	0-0		9	7	2	0-0	0-0		5 5	0	0-0	0-0
at Oak. (9/27)	7	7 0	0-0	0-0	3	3	0	0-0	0-0		3	2	1	0-0	0-0	1	1 1	0	0-0	0-0
vs. Dal. (10/4)	9	9 0	1-1	0-0	7	6	1	0-0	0-0		9	7	2	0-0	0-0	8	8 8	0	0-0	1-3
vs. N.E. (10/11)	10	9 1	0-0	0-0	7	5	2	0-0	0-0		3	3	0	0-0	0-0	2	2 2	0	0-0	0-0
at S.D. (10/19)	5	4 1	1-11	0-0	4	4	0	0-0	0-0		5	5	0	0-0	0-0	7	7 7	0	0-0	0-0
at Bal. (11/1)	11	8 3	0-0	0-0	8	7	1	0-0	0-0		9	8	1	1-6	0-0	3	3	0	0-0	0-0
vs. Pit. (11/9)	6	4 2	0.5-4	0-0	7	5	2	0-0	0-0		2	1	1	0.5-4	0-0	12	10	2	0-0	0-0
at Was. (11/15)	10	7 3	0-0	0-0	14	12	2	0-0	0-0		11	7	4	1-7	0-0	4	1 2	2	0-0	0-0
vs. S.D. (11/22)	6	5 1	0-0	0-0	4	3	1	0-0	0-0		7	6	1	0-0	0-0	6	6	0	0-0	0-0
vs. NYG (11/26)	2	2 0	1-9	0-0	8	8	0	0-0	0-0		2	1	1	0-0	0-0	4	1 4	0	0-0	0-0
at K.C. (12/6)	8	8 0	0-0	0-0	3	3	0	0-0	0-0		3	2	1	0-0	0-0	1	1 1	0	0-0	0-0
at Ind. (12/13)	8	8 0	0-0	0-0	10	7	3	0-0	2-0		0	0	0	0-0	0-0	3	3	0	0-0	0-0
vs. Oak. (12/20)	8	5 3	0-0	0-0	8	7	1	0-0	0-0		6	4	2	0-0	0-0	4	1 4	0	0-0	1-11
at Phi. (12/27)	6	6 0	0-0	0-0	8	7	1	0-0	0-0		6	6	0	0-0	0-0	3	3	0	0-0	1-4
vs. K.C. (1/3)	11 1	0 1	0-0	0-0	8	7	1	0-0	0-0		6	3	3	0-0	0-0	2	2 2	0	0-0	0-0
TOTALS	122 10	0 22	3.5-25	0-0	116	95	21	0-0	2-0		90	67	23	3.5-27	0-0	72	62	10	0-0	3-18
								20.41		١.		-						00	2000	
Como	TT II	- **	C Vdo	I Vdo	TT	UT		GAN	I Vda	Н	TT	DU		S Vdo					OMAI	•
Game	TT U				II	UT	A	S-Yds	I-Yds		TT	UT	A	S-Yds		П			S-Yds	
at Cin. (9/13)		1 6	0-0	0-0	3	2	1	1-10 0-0	0-0		2	2	0	0-0 4-15	0-0	4		1	0-0	0-0
vs. Cle. (9/20)		5 1 1 1	0-0	0-0	1				0-0		7	7 5	0	4-15 2-15	0-0	(0	0-0	0-0 1-30
at Oak. (9/27)			0-0	1-18	2	1	1	0-0	0-0		5				0-0	(0-0	
vs. Dal. (10/4)		2 1	1-4 0-0	0-0	4	3	1	0-0 0-0	0-0		3	3	0	2-5 0-0	0-0 0-0	1 2		0	0-0	0-0 0-0
vs. N.E. (10/11)		1 1 1 2	0-0	0-0 0-0	1 3	2	1	0-0	0-0 0-0		1 5	1	1	2-7	0-0	- 5		0	0-0 1-7	0-0
at S.D. (10/19) at Bal. (11/1)		70	0-0	0-0	4	3	1	0-0	0-0		3	2	1	0-0	0-0			0	0-0	0-0
vs. Pit. (11/9)		21	0-0	0-0	5	4	1	0-0	0-0		1	0	1	0.5-5	0-0			1	0-0	1-21
at Was. (11/15)		4 1	0-0	0-0	0	0	0	0-0	0-0		4	2		1.5-4.5	0-0	3		1	0-0	0-0
vs. S.D. (11/22)		8 1	0-0	0-0	5	5	0	0-0	0-0		3	2	1	0-0	0-0	3		1	0-0	0-0
vs. NYG (11/26)		10	0-0	0-0	5	5	0	0-0	0-0		3	3	0	2-11	0-0	2		0	0-0	1-6
at K.C. (12/6)		2 0	0-0	1-0	4	4	0	0-0	0-0		6	6	0	1-3	0-0	3		0	0-0	1-8
at Ind. (12/13)		30	0-0	0-0	4	2	2	0-0	0-0		2	2	0	0-0	0-0			0	0-0	0-0
vs. Oak. (12/20)	0		ACTIVE	0 0	3	3	0	0-0	0-0		1	0	1	0-0	0-0	2		0	0-0	0-0
at Phi. (12/27)	2	2 0	1-4	0-0	7	6	1	0-0	0-0		2	2	0	2-23	0-0	2		0	0-0	0-0
vs. K.C. (1/3)		4 0	0-0	0-0	4	3	1	0-0	0-0		1	1	0	0-0	0-0	5		0	0-0	1-0
TOTALS	59 4		2-8	2-18	55	45	10	1-10	0-0		49	42		17-88.5	0-0	43		4	1-7	5-65
1011120												-	•			"	, 55	·	• •	0 00
			RSO					LDS			,			DYAR					LIDAY	
Game	TT U		S-Yds		IT	UT	Α	S-Yds	I-Yds		TT	UT		S-Yds		П			S-Yds	
at Cin. (9/13)		0 2	0-0	0-0	2	1	1	0-0	0-0		2	1	1	0-0	1-0	1		0	0-0	0-0
vs. Cle. (9/20)		1 1	0-0	0-0	0	0	0	0-0	0-0		1	1	0	0-0	0-0	(0	0-0	0-0
at Oak. (9/27)		2 1	0-0	0-0	1	1	0	0-0	0-0		2	0	2	0-0	0-0	2		1	0-0	0-0
vs. Dal. (10/4)		4 1	0-0	0-0	2	1	1	0-0	0-0		3	2	1	0-0	0-0	1		0	1-4	0-0
vs. N.E. (10/11)		2 1	0-0	0-0	3	1	2	0-0	0-0		5	3	2	0-0	0-0	3		0	1-6	0-0
at S.D. (10/19)		0 0	0-0	0-0	2	1	1	0-0	0-0		1	1	0	0-0	0-0	1		1	0-0	0-0
at Bal. (11/1)		4 2	0-0	0-0	2	2	0	0-0	0-0		2	1	1	0-0	0-0	(0	0-0	0-0
vs. Pit. (11/9)		3 1	1-13	0-0	2	0	2	0-0	0-0		7	6	1	0-0	0-0	1		0	0-0	0-0
at Was. (11/15)		2 1	0-0	0-0	5	3	2	0-0	0-0		3	3	0	0-0	0-0	5		2	0-0	0-0
vs. S.D. (11/22)		1 1	0-0	0-0	4	1	3	0-0	0-0		0	0	0	0-0	0-0	4		3	0-0	0-0
vs. NYG (11/26)		1 3	0-0	0-0	1	1	0	0-0	0-0		1	1	0	0-0	0-0	3		0	0-0	0-0
at K.C. (12/6)		1 0	0-0	0-0	4	4	0	0-0	0-0		1	1	0	0-0	0-0	2		0	1-3	0-0
at Ind. (12/13)		0 0	0-0	0-0	2	1	1	0-0	0-0		3	1	2	0-0	0-0	3		1	0-0	0-0
vs. Oak. (12/20)		2 0	0-0	0-0	4	3	1	0-0	0-0		2	2	0	0-0	0-0	4		1	1-13	0-0
at Phi. (12/27)		2 0	0-0	0-0	2	2	0	0-0	0-0		0	0	0	0-0	0-0	2		0	1-6	0-0
vs. K.C. (1/3)		1 0	0-0	0-0	1	0	1	0-0	0-0		2	2	0	0-0	0-0	1		0	0-0	0-0
TOTALS	40 2	6 14	1-13	0-0	37	22	15	0-0	0-0		35	25	10	0-0	1-0	33	3 24	9	5-32	0-0



2009 Individual Game-BY-Game Statistics — Defense

Came TI UT A S-Yds F-Yds STO TO TO TO TO TO TO T	McBEAN	AYERS	McBATH	M. THOMAS
S. DE 10 0 0 0 0 0 0 0 0	Game TT UT A S-Yds I-	IS TT UT A S-Yds I-Yds	TT UT A S-Yds I-Yds	TT UT A S-Yds I-Yds
A D	at Cin. (9/13) 2 1 1 0-0	-0 0 0 0 0-0 0-0	0 0 0 0-0 0-0	1 0 1 0-0 0-0
VS DE (10/4) 2 0 2 0 0 0 0 0 2 1 1 0 0 0 0 0 0 0 0 0		0 0 0 0-0 0-0	1 1 0 0-0 1-3	1 1 0 0-0 0-0
S.S. C. O'17				
AS D. (10/19) 2 2 0 0-0 0-0 0-0 2 2 0 0-0	()			
A	,			
VS PL (11/9) INACTIVE 1 0 0 0 0 0 0 0 0 0	' '			
at Was. (11/15) VR.S.D. (11/22) VR.S.D. (11/22				
NS. D. (11/122) 3 3 0 0 0 0 0 0 0 0 0 0 0 0 0 0 0 0 0				
VS. NPG (11/2E) 0 0 0 0 0 0 0 1 1 0 0	, ,			
at Ind. (12/13)	' '	0 1 1 0 0-0 0-0	1 1 0 0-0 0-0	
VS Oak (12½0) 3 3 0 0 0 0 0 0 0 0	at K.C. (12/6) 0 0 0 0-0	-0 1 1 0 0-0 0-0	1 1 0 0-0 0-0	0 0 0 0-0 0-0
At Phi. (1)227 3 3 3 0 0-0 0-0 0-0 2 2 0 0-0 0-0 0-0		0 1 1 0 0-0 0-0	1 1 0 0-0 1-25	1 1 0 0-0 0-0
V.S. K.C. (1/3) 1			PLACED ON IR 12/14/09	
TOTALS	. (. ,			
Came	,		45 40 0 00 000	
A S-Yds F-Yds at Cin. (9/13)	TOTALS 25 18 7 0-0	0 18 13 5 0-0 0-0	15 13 2 0-0 2-28	15 9 6 0-0 0-0
at Cin. (9/13)				
VS. CIe. (9/20)				
At Oak. (9/27) 3 3 0 1-4 0-0 0 3 3 0 0-0 0	()			
VS. Dal. (10/4) 0 0 0 0 0-0 0-0 0-0 2 2 2 0 0-0 0-0 0-0	()			
vs. N.E. (10/11) 0 0 0-0 0-0 7 7 0 0-0<				
at S.D. (10/19)	, ,			
VS. Pit. (11/9)	. , ,			
At Was (11/15)	at Bal. (11/1) 1 1 0 0-0	0 0 0 0-0 0-0	2 0 2 0-0 0-0	NOT WITH TEAM
VS. S.D. (11/22) 3 2 1 0-0 0-0 VS. NYG (11/26) 0 0 0 0 0-0 0-0 VS. NYG (11/26) 0 0 0 0 0-0 0-0 At K.C. (12/6) 0 0 0 0 0-0 0-0 NOT WITH TEAM	vs. Pit. (11/9) 1 0 1 0.5-5	-0 NOT WITH TEAM	0 0 0 0-0 0-0	1 1 0 0-0 0-0
VS. NYG (11/26)				
At K.C. (12/6) 0 0 0 0 0 0 0 0 0 0 0 0 0 0 0 0 0 0	(. ,			
At Ind. (12/3)				
VS. Oak. (12/20) O 0 0 0 0-0 0-0 NOT WITH TEAM O 0 0 0-0 0-0 INACTIVE				
Totals T				
VS. N.C. (1/3)	,			
CARTER TI UT A S-Yds I-Yds at Cin. (9/13)				
Game at Cin. (9/13) vs. Cie. (9/20) iNACTIVE vs. Dal. (10/19) 0 0 0 0-0 0 0 0 0-0 0 0 0 0 0-0 0 0 0 0		0 12 12 0 0-0 0-0	11 7 4 0-0 0-0	10 9 1 0-0 1-37
at Cin. (9/13) vs. Cie. (9/20) inactive 0 0 0 0 0-0 0-0 0 0 0 0 0-0 0-0 0 0 0 0	L. SMITH	BRUTON	BARRETT	CARTER
VS. Cle. (9/20)	Game TT UT A S-Yds I-	ls TT UT A S-Yds I-Yds	TT UT A S-Yds I-Yds	TT UT A S-Yds I-Yds
at Oak. (9/27) 0 0 0 0 0-0 0-0 0 0 0 0 0-0 0-0 0 0 0				PRACTICE SQUAD
VS. Dal. (10/4)	` ,			
VS. N.E. (10/11) 0 0 0 0 0-0 0-0 0 0 0 0 0-0 0-0 0-0 0-	()			
at S.D. (10/19) 0 0 0 0 0-0 0-0 0 0 0 0 0 0-0 0-0 0 0 0 0 0 0 0-0 0-0 0 0 0 0 0 0-0 0-0 0 0 0 0 0 0 0 0 0 0 0 0 0 0 0 0 0 0 0	` '			
at Bal. (11/1)	. (,			
vs. Pit. (11/9) 0 0 0 0 0-0 0-0 0-0 INACTIVE 0 0 0 0-0 0-0 PRACTICE SQUAD at Was. (11/15) 3 3 0 0-0 0-0 0-0 0 0 0 0-0 0-0 0-0 0-0	()			
at Was. (11/15) 3 3 3 0 0 0-0 0-0 0 0 0 0 0-0 0-0 0 0 0	, ,			
VS. S.D. (11/22) 1 1 1 0 0-0 0-0 0 0 0 0 0-0 0-0 0-0 0 0 0	. (,			
VS. NYG (11/26) 0 0 0 0 0-0 0-0 0 0 0 0 0-0 0-0 0 0 0				
at Ind. (12/13) INACTIVE INACTIVE 1 1 0 0-0 0-0 PRACTICE SQUAD vs. Oak. (12/20) 1 1 0 0-0 0-0 5 4 1 0-0 0-0 0-0 0 0 0 0-0 0-0 0-0 1 1 0 0-0 0-	. ,	0 0 0 0-0 0-0	0 0 0 0-0 0-0	PRACTICE SQUAD
vs. Oak. (12/20) 1 1 1 0 0-0 0-0 5 4 1 0-0 0-0 0-0 0-0 0-0 0-0 0-0 0-0 0-0 0				
at Phi. (12/27) 0 0 0 0 0-0 0-0 0 0 0 0 0-0 0-0 0 0 0				
vs. K.C. (1/3) 2 2 0 0-0 0-0 0 0 0 0-0 0-0 0 0 0 0-0 0-				
	() ,			
	, ,			

RB LaMont Jordan: 1 solo tackle at Cin. (9/13); TE Tony Scheffler: 1 INT (5 yds.) vs. Cin. (9/13)



THE LAST TIME IT HAPPENED ...

(Reflects the last time each individual statistic occurred) (2009 performances boldfaced; Super Bowl performances in Italics)

100 YARDS RUSHING:

Correll Buckhalter, 12-113, at Kansas City, 12/6/09 Broncos: Terrell Davis. 25-102. vs. Atlanta. 1/31/99

Playoffs: Jamaal Charles, 25-259, 2 TDs, vs. Kansas City, 1/3/10 Opponents:

Playoffs: Jamal Lewis, 30-110, 2 TDs, at Baltimore, 12/31/00

200 YARDS RUSHING:

Clinton Portis, 22-218, 5 TDs, vs. Kansas City, 12/7/03 Broncos:

Playoffs: Has never happened

Jamaal Charles, 25-259, 2 TDs, vs. Kansas City, 1/3/10 Opponents:

Playoffs: Tim Smith, 23-204, 2TDs, vs. Washington, 1/31/8

TWO 100-YARD RUSHERS:

Mike Anderson (126) and Tatum Bell (107), vs. Philadelphia, 10/30/05 Broncos: Terrell Davis (184) and Derek Loville (103), vs. Jacksonville, 12/27/97 Curt Warner (126) and John L. Williams (109), at Seattle, 12/11/88 Playoffs:

Opponents: Playoffs: Has never happened

100-YARD RUSHER AND 100-YARD RECEIVER:

Broncos:

Playoffs:

Selvin Young (156) and Brandon Marshall (115), vs. Kansas City, 12/9/07 Terrell Davis (102) and Rod Smith (152), vs. Atlanta, 1/31/99 Ryan Grant (104 rush), Greg Jennings (141 rec.) and James Jones (107 rec.), vs. G.B., 10/29/07 - OT Tim Smith (204) and Ricky Sanders (193), vs. Washington, 1/31/88 Opponents:

Playoffs:

100-YARD RUSHER AND TWO 100-YARD RECEIVERS:

Broncos: Mike Anderson (103), Rod Smith (111) and Ed McCaffrey (129), vs. Cleveland, 10/15/00

Playoffs

Opponents Ryan Grant (104), Greg Jennings (141) and James Jones (107) vs. Green Bay, 10/29/07 - OT

Playoffs:

100-YARD RUSHER, 300-YARD PASSER, 100-YARD RECEIVER:

Broncos: Playoffs:

, 300-1800 PRSSER, 100-1800 RECEIVER. Travis Henry (139), Jay Cutler (304), Javon Walker (119), at Buffalo, 9/9/07 Terrell Davis (102), John Elway (336), Rod Smith (152), vs. Atlanta, 1/31/99 Ryan Grant (104 rush), Brett Favre (331 pass), Greg Jennings (141 rec.), James Jones (107 rec.) vs. G.B., 10/29/07 - OT Tim Smith (204), Doug Williams (340), Ricky Sanders (193), vs. Washington, 1/31/88 Opponents: Playoffs:

100-YARD RUSHER, 300-YARD PASSER AND TWO 100-YARD RECEIVERS:

Mike Anderson (103), Brian Griese (336), Rod Smith (111) and Ed McCaffrey (129), vs. Cleveland, 10/15/00 Broncos:

Playoffs: Has never happened

Opponents: Ryan Grant (104 rush), Brett Favre (331 pass), Greg Jennings (141 rec.), James Jones (107 rec.) vs. G.B., 10/29/07 - OT

Playoffs: Has never happened

100-YARD RUSHER AND 300-YARD PASSER:

Peyton Hillis (129) and Jay Cutler (357), at N.Y. Jets, 11/30/08 Broncos: Playoffs: Terrell Davis (102) and John Elway (336), vs. Atlanta, 1/31/99 Ryan Grant (104) and Brett Favre (331), vs. Green Bay, 10/29/07 - OT Tim Smith (204) and Doug Williams (340), vs. Washington, 1/31/88 Opponents: Playoffs:

100-YARD RECEIVER AND 300-YARD PASSER:

R AND 30U-YARU PASSEN: Jabar Gaffney (213) and Kyle Orton (431), vs. Kansas City, 1/3/10 Rod Smith (152) and John Elway (336), vs. Atlanta, 1/31/99 Brent Celek (121) and Donovan McNabb (322), at Philadelphia, 12/27/09 Broncos: Playoffs:

Opponents: Playoffs: Deion Branch (153) and Tom Brady (341), vs. New England, 1/14/06

TWO 100-YARD RECEIVERS AND 300-YARD PASSER:

Broncos: Rod Smith (187), Ed McCaffrey (148) and Gus Frerotte (462), vs. San Diego, 11/19/00 Playoffs: Has never happened

Greg Jennings (141), James Jones (107) and Brett Favre (331), vs. Green Bay, 10/29/07 - OT Opponents: Playoffs: Reggie Wayne (221), Dallas Clark (112) and Peyton Manning (458), at Indianapolis, 1/9/05

THREE 100-YARD RECEIVERS AND 300-YARD PASSER:

Has never happened Broncos:

Playoffs: Has never happened

Opponents: Playoffs: Marshall Faulk (100), Torry Holt (103), Az-Zahir Hakim (116) and Kurt Warner (441), vs. St. Louis, 9/4/00

Has never happened

TWO RUSHING TOUCHDOWNS:

Knowshon Moreno, 14-50, 2 TDs, vs. Kansas City, 1/3/10 Mike Anderson, 19-69, 2 TDs, vs. New England, 1/14/06 Jamaal Charles, 25-259, 2 TDs, vs. Kansas City, 1/3/10 Jamal Lewis, 30-110, 2 TDs, at Baltimore, 12/31/00 Broncos: Playoffs: Opponents Playoffs:

THREE RUSHING TOUCHDOWNS:

Broncos: Tatum Bell, 17-52, 3 TDs, at San Diego, 12/31/05 Terrell Davis, 30-157, 3 TDs, vs. Green Bay, 1/25/98 Playoffs Opponents: LaDainian Tomlinson, 14-96, 3 TDs, at San Diego, 12/28/08 Playoffs: Napoleon McCallum, 13-81, 3 TDs, at L.A. Raiders, 1/9/94

FOUR RUSHING TOUCHDOWNS:

Clinton Portis, 22-218, 5 TDs, vs. Kansas City, 12/7/03 Broncos: Playoffs: Has never happened Curt Warner, 23-126, 4 TDs, at Seattle, 12/11/88 Opponents: Playoffs:

Has never happened





THE LAST TIME IT HAPPENED... (CONT.)

FIVE RUSHING TOUCHDOWNS:

Clinton Portis, 22-218, 5 TDs, vs. Kansas City, 12/7/03 Broncos:

Has never happened Playoffs: Has never happened Onnonents Plavoffs: Has never happened

300 YARDS PASSING:

Broncos: Kyle Orton, 32-56, 431 yds., 1 TD, 3 INTs, vs. Kansas City, 1/3/10 John Elway. 18-29. 336 yds., 1 TD, 1 INT. vs. Atlanta. 1/31/99

Plavoffs: Opponents:

Donovan McNabb, 20-35, 322 yds., 3 TDs, 1 INT, at Philadelphia, 12/27/09 Tom Brady, 20-36, 341 yds., 1 TD, 2 INTs, vs. New England, 1/14/06 Playoffs:

400 YARDS PASSING:

Broncos: Kyle Orton, 32-56, 431 yds., 1 TD, 3 INTs, vs. Kansas City, 1/3/10

Plavoffs: Has never happened

Drew Brees, 39-48, 421 yds., 1 TD, 0 INT, vs. New Orleans, 9/21/08 Peyton Manning, 27-33, 458 yds., 4 TDs, 1 INT, at Indianapolis, 1/9/05 Opponents: Playoffs:

THREE TOUCHDOWN PASSES:

MrASSS. Kyle Orton, 27-41, 189 yds., 3 TDs, 1 INT, at Philadelphia, 12/27/09 John Elway, 29-47, 302 yds., 3 TDs, 1 INT, at L.A. Raiders, 1/9/94 Donovan McNabb, 20-35, 322 yds., 3 TDs, 1 INT, at Philadelphia, 12/27/09 Broncos: Playoffs: Opponents: Playoffs:

Peyton Manning, 27-33, 458 vds., 4 TDs, 1 INT, at Indianapolis, 1/9/05

FOUR TOUCHDOWN PASSES:

Jay Cutler, 36-50, 350 yds., 4 TDs, 1 INT, vs. San Diego, 9/14/08 Broncos:

Plavoffs: Has never happened

Peyton Manning, 20-42, 220 yds., 4 TDs, 3 INTs, at Indianapolis 12/13/09 Opponents:

Playoffs: Peyton Manning, 27-33, 458 yds., 4 TDs, 1 INT, at Indianapolis, 1/9/05

FIVE TOUCHDOWN PASSES:

Gus Frerotte, 36-58, 462 yds., 5 TDs, 4 INTs, vs. San Diego, 11/19/00 Broncos:

Playoffs: Has never happened

John Hadl, 21-35, 325 yds., 5 TDs, vs. San Diego, 12/1/68 Peyton Manning, 22-26, 377 yds., 5 TDs, 0 INT, at Indianapolis, 1/4/04 Opponents:

Playoffs:

SIX TOUCHDOWN PASSES:

Broncos: Has never hannened Playoffs:

Opponents:

Has never happened Len Dawson, 23-38, 435 yds., 6 TDs, 0 INT, at Kansas City, 11/1/64 Playoffs: Has never happened

100 YARDS RECEIVING:

Broncos:

Jabar Gaffney, 14-213, vs. Kansas City, 1/3/10 Rod Smith, 5-152, 1 TD, vs. Atlanta, 1/31/99 Playoffs: Opponents: Brent Celek, 4-121, 1 TD, at Philadelphia, 12/27/09

Playoffs: Deion Branch, 8-153, vs. New England, 1/14/06

200 YARDS RECEIVING:

Broncos: Jabar Gaffney, 14-213, vs. Kansas City, 1/3/10

Playoffs:

Has never happened Torrance Small, 6-200, 2 TDs, vs. New Orleans, 12/24/94 Reggie Wayne, 10-221, 2 TDs, at Indianapolis, 1/9/05 Opponents: Playoffs:

TWO 100-YARD RECEIVERS:

Brandon Marshall (107) and Tony Scheffler (100), at Houston, 12/13/07 Broncos:

Playoffs: Has never happened

Greg Jennings (141) and James Jones (107), vs. Green Bay, 10/29/07 - OT Reggie Wayne (221) and Dallas Clark (112), at Indianapolis, 1/9/05 Opponents:

Playoffs:

TWO RECEIVING TOUCHDOWNS:

Jabar Gaffney, 7-69, 2 TDs, at Philadelphia, 12/27/09 Clarence Kay, 3-57, 2 TDs, vs. Houston, 1/10/88 Dallas Clark, 5-43, 3 TDs, at Indianapolis, 12/13/09 Broncos: Playoffs: Opponents:

Plavoffs: Reggie Wayne, 10-221, 2 TDs, at Indianapolis, 1/9/05

THREE RECEIVING TOUCHDOWNS:

Shannon Sharpe, 7-101, 3 TDs, vs. San Diego, 11/16/03 Broncos:

Playoffs:

Has never happened Dallas Clark, 5-43, 3 TDs, at Indianapolis, 12/13/09 Opponents: Playoffs:

Jerry Rice, 7-148, 3 TDs, vs. San Francisco, 1/28/90

FOUR RECEIVING TOUCHDOWNS:

Has never hannened Broncos: Plavoffs: Has never happened

Lance Alworth, 9-171, 4 TDs, vs. San Diego, 12/1/68 Opponents:

Playoffs: Has never happened

TWO INTERCEPTIONS:

Broncos: Brian Dawkins, 2, at Indianapolis, 12/13/09 Plavoffs: Darrien Gordon, 2, vs. Atlanta, 1/31/99 Derrick Johnson, 2, vs. Kansas City, 1/3/10 Opponents: Plavoffs: David Macklin, 2, at Indianapolis, 1/4/04



BRONCOS

THREE INTERCEPTIONS:

Deltha O'Neal, 4, vs. Kansas Citv. 10/7/01 Broncos: Playoffs: Has never happened Opponents: Mark Kelso, 3, at Buffalo, 12/12/92

Plavoffs: Has never happened

FOUR INTERCEPTIONS:

Broncos: Deltha O'Neal, 4, vs. Kansas City, 10/7/01

Playoffs: Has never happened Opponents: Playoffs: Has never happened Has never happened

TWO SACKS: Broncos:

Elvis Dumervil. 2. at Philadelphia. 12/27/09

Playoffs: Neil Smith (2) and Alfred Williams (2), at Kansas City, 1/4/98 Glenn Dorsey/Tamba Hali, 2, vs. Kansas City, 1/3/10 Opponents:

Brett Keisel, 2, vs. Pittsburgh, 1/22/06 Playoffs:

THREE SACKS:

Elvis Dumervil, 4, vs. Cleveland, 9/20/09 Broncos:

Playoffs: Has never happened

Tamba Hali, 3, at Kansas City, 12/6/09 Opponents: Plavoffs: Michael McCrary, 3, at Baltimore, 12/31/00

FOUR SACKS:

Broncos: Elvis Dumervil, 4, vs. Cleveland, 9/20/09

Playoffs:

Has never happened Michael Sinclair, 4, at Seattle, 9/8/96 Opponents: Playoffs:

Has never happened

TWO OPPONENT FUMBLE RECOVERIES:

Elvis Dumervil, 2, vs. Minnesota, 12/30/07 - OT Broncos:

Plavoffs: Has never happened

Glenn Dorsey, 2, at Kansas City, 12/6/09
Randy Hughes, 2, vs. Dallas, 1/15/78 Opponents: Playoffs:

SHUTOUT ON ROAD:

by Broncos: Denver 12, at Cleveland 0, 9/27/92

Has never happened by Opponents: at L.A. Raiders 24. Denver 0. 11/22/92

Playoffs: Has never happened

SHUTOUT AT HOME:

at Denver 27, N.Y. Jets 0, 11/20/05 by Broncos:

Plavoffs: Has never happened by Opponents: Has never happened Playoffs: Has never happened

OVERTIME WIN AWAY FROM DENVER:

Denver 24, at Dallas 21, 11/24/05 Broncos: Denver 23, at Cleveland 20, 1/11/87 Plavoffs: at Chicago 37. Denver 34. 11/25/07 Opponents: Playoffs: Has never happened

TIÉ: Denver 17, at Green Bay 17, 9/20/87

OVERTIME WIN IN DENVER:

Broncos: at Denver 20, New England 17, 10/11/09

Playoffs:

Has never happened Green Bay 19, at Denver 13, 10/29/07 Opponents: Playoffs: Has never happened TIE: at Denver 35, Pittsburgh 35, 9/22/74

40 POINTS:

Denver 44, at Kansas City 13, 12/6/09 at Denver 42. Jacksonville 17, 12/27/97 Broncos: Playoffs: Opponents: Kansas City 44. at Denver 24. 1/3/09 Playoffs: at Indianapolis 49. Denver 24, 1/9/05

50 POINTS:

at Denver 50, San Diego 34, 10/6/63 Broncos: Has never happened

Playoffs: Opponents: at San Diego 52, Denver 21, 12/28/08

Playoffs: San Francisco 55. Denver 10, 1/28/90

TWO-POINT CONVERSION:

Broncos: Jay Cutler run, at San Diego, 12/28/08 Playoffs: Terrell Davis run, vs. Jacksonville, 1/4/97

Opponents: Playoffs: Philip Rivers pass to Legedu Naanee, vs. San Diego, 9/14/08

Has never happened

THREE FIELD GOALS:

Matt Prater, 4, vs. Oakland, 12/20/09 Broncos: Playoffs: Jason Elam, 3, vs. N.Y. Jets. 1/17/99 Opponents: Ryan Succop, 3, vs. Kansas City, 1/3/10 Playoffs: Mike Hollis, vs. Jacksonville, 1/4/97

THE LAST TIME IT HAPPENED... (CONT.)

FOUR FIELD GOALS:

Matt Prater, 4, vs. Oakland 12/20/09 Broncos:

Playoffs:

Has never happened Nate Kaeding, 4, vs. San Diego, 11/22/09 Opponents: Playoffs:

Has never happened

FIVE FIELD GOALS:

Jason Elam, 5, vs. Miami, 10/13/02 Broncos: Playoffs: Has never happened Opponents: Jeff Wilkins, 6, at St. Louis, 9/10/06

Playoffs: Has never happened

SIX FIELD GOALS:

Broncos: Has never happened Playoffs: Has never happened

Jeff Wilkins, 6, at St. Louis, 9/10/06

Opponents: Playoffs: Has never happened

PUNT RETURN FOR A TOUCHDOWN:
Broncos: Eddie Royal, 71 yds., at San Diego, 10/19/09
Playoffs: Has never happened
Opponents: Darren Sproles, 77 yds., at San Diego, 10/19/09 Opponents: Playoffs:

Has never happened

KICKOFF RETURN FOR A TOUCHDOWN:

Eddie Royal, 93 yds., at San Diego, 10/19/09 Broncos:

Plavoffs: Has never happened

Opponents: Lardarius Webb, 95 yards, at Baltimore, 11/1/09

Playoffs: Tim Dwight, 94 yds., vs. Atlanta, 1/31/99

INTERCEPTION RETURN FOR A TOUCHDOWN:

Champ Bailey, 70 yds., vs. San Francisco, 12/31/06 Broncos:

Playoffs: Has never happened

Derrick Johnson, 2 TDs (45 yds., 60 yds.), vs. Kansas City, 1/3/10 Carlton Bailey, 11 yds., at Buffalo, 1/12/92 Opponents: Playoffs:

FUMBLE RETURN FOR A TOUCHDOWN:
Broncos: André Goodman, 30 yds., at Kansas City, 12/6/09
Playoffs: Opponents: Dewayne White, 3 yds., at Detroit, 11/4/07

Playoffs: Has never happened

MISSED FIELD GOAL RETURN FOR A TOUCHDOWN:

Broncos: Has never happened Playoffs: Has never happened

Opponents: Chris McAlister, 107 yds., at Baltimore, 9/30/02

Playoffs: Has never happened

BLOCKED PUNT:

Broncos: Tony Scheffler, vs. San Diego, 10/7/07

Playoffs: Has never happened Charles Tillman, at Chicago, 11/25/07

Opponents: Playoffs: Blake Spence, vs. N.Y. Jets, 1/17/99

BLOCKED PUNT RETURN FOR A TOUCHDOWN:

lan Gold, 12 yds., vs. Oakland, 11/13/00 Broncos:

Playoffs: Has never happened

Alex Bannister, 9 yds., at Seattle, 10/14/01 Opponents: Playoffs: Travis Davis, 29 yds., vs. Jacksonville, 12/27/97

BLOCKED FIELD GOAL:

Domonique Foxworth, at New England, 9/24/06 Broncos:

Playoffs: Has never happened

Rashean Mathis, at Jacksonville, 10/2/05 Opponents: Playoffs: Has never happened

BLOCKED FIELD GOAL RETURN FOR A TOUCHDOWN:

Broncos: Louis Wright, 60 yds., vs. San Diego, 11/17/85

Playoffs:

Has never happened Cornelius Bennett, 80 yds., at Buffalo, 9/30/90 Opponents: Playoffs:

Has never happened

MISSED POINT-AFTER-TOUCHDOWN ATTEMPT:

Broncos:

Matt Prater (Kick Failed, HLU), at San Diego, 12/28/08 Jason Elam (Blocked by Clyde Simmons), vs. Jacksonville, 1/4/97 Nate Kaeding (Blocked by Marcus Thomas), at San Diego, 11/22/09 Playoffs: Opponents:

Playoffs: Has never happened

SAFETY:

Broncos: Face mask penalty enforced in the end zone, vs. Minnesota, 12/30/07 Playoffs: Tony Eason sacked in the end zone by Rulon Jones, vs. New England, 1/4/87 Opponents: Andre Hall tackled in end zone by Charles Grant, vs. New Orleans, 9/21/08

Playoffs: Mike Horan runs out of end zone, vs. Cleveland, 1/17/88

2009 INDIVIDUAL LEADERS BY STATISTICAL CATEGORY

<u>Category</u>	<u>Player</u>	AFC <u>Rank</u>	AFC Leader	NFL <u>Rank</u>	NFL Leader
Scoring	Prater — 122	T-3rd	Kaeding, S.D. — 146	T-7th	Kaeding, S.D. — 146
Rushing Yards	Moreno — 947	10th	Johnson, Ten. — 2,006	16th	Johnson, Ten. — 2,006
Passing Yards	Orton — 3,802	6th	Schaub, Hou. — 4,770	11th	Schaub, Hou. — 4,770
Passer Rating	Orton — 86.8	7th	Rivers, S.D. — 104.4	14th	Brees, N.O. — 109.6
Receiving Yards	Marshall — 1,120	9th	Johnson, Hou. — 1,569	14th	Johnson, Hou. — 1,569
Receptions	Marshall — 101	T-2nd	Welker, N.E. — 123	T-3rd	Welker, N.E. — 123
Gross Punting Avg	Berger — 42.0	13th	Lechler, Oak. — 51.1	25th	Lechler, Oak. — 51.1
Net Punting Avg	Berger — 37.9	10th	Lechler, Oak. — 43.9	16th	Lechler, Oak. — 43.9
Interceptions	Goodman — 5	T-5th	Byrd, Buf. — 9	T-12th	Four Players — 9
Sacks	Dumervil — 17.0	1st	Dumervil, Den. — 17.0	1st	Dumervil, Den. — 17.0
Kickoff Ret. Avg	Royal — 23.9	10th	Cribbs, Cle. — 27.5	20th	Smith, T.B. — 29.1
Punt Ret. Avg	Royal — 11.2	4th	Welker, N.E. — 12.5	7th	Jackson, Phi. — 15.2

2009 TEAM AFC AND NFL RANKINGS

MEI

MEI

VEC

VEC

Category	Broncos <u>Total</u>	AFC <u>Rank</u>	AFC <u>Leader</u>	NFL <u>Rank</u>	NFL <u>Leader</u>
Points Per Game	20.4	10th	San Diego — 28.4	20th	New Orleans — 31.9
Total Yards Per Game	341.4	8th	New England — 397.3	15th	New Orleans — 403.8
Yards Per Play	5.3	9th	Indianapolis — 5.9	16th	Dallas — 6.3
Rushing Yards Per Game	114.8	11th	N.Y. Jets — 172.3	18th	N.Y. Jets — 172.3
Net Passing Yds. Per Game	226.7	6th	Houston — 290.9	13th	Houston — 290.9
Interceptions Thrown (fewest)	13	T-3rd	Jac./S.D. — 10	T-7th	Minnesota — 7
Sacks (fewest)	34	T-9th	Indianapolis — 13	T-15th	Indianapolis — 13
First Downs Per Game	19.1	8th	New England — 23.3	15th	New England — 23.3
Third-Down Efficiency	36.3%	12th	Indianapolis — 49.2%	22nd	Indianapolis — 49.2%
Fourth-Down Efficiency	38.9%	16th	N.Y. Jets — 75.0%	T-26th	N.Y. Jets — 75.0%
Kickoff Return Average	21.4	14th	Baltimore — 26.2	27th	Baltimore — 26.2
Punt Return Average	9.5	5th	Cincinnati — 11.9	11th	Philadelphia — 13.5
			DEFENSE		
Catagony	Broncos	AFC	AFC	NFL	NFL
Category Paints Pay Come	<u>Total</u>	Rank	<u>Leader</u>	<u>Rank</u>	<u>Leader</u>
Points Per Game	<u>Total</u> 26.4	Rank T-7th	<u>Leader</u> N.Y. Jets — 14.8	Rank T-12th	<u>Leader</u> Green Bay — 18.6
Points Per Game Total Yards Per Game	Total 26.4 315.0	Rank T-7th 5th	Leader N.Y. Jets — 14.8 N.Y. Jets — 252.3	Rank T-12th 7th	Leader Green Bay — 18.6 N.Y. Jets — 252.3
Points Per Game Total Yards Per Game Yards Per Play	Total 26.4 315.0 5.0	Rank T-7th 5th 4th	Leader N.Y. Jets — 14.8 N.Y. Jets — 252.3 N.Y. Jets — 4.2	Rank T-12th 7th 7th	Leader Green Bay — 18.6 N.Y. Jets — 252.3 N.Y. Jets — 4.2
Points Per Game Total Yards Per Game Yards Per Play Rushing Yards Per Game	Total 26.4 315.0 5.0 128.7	Rank T-7th 5th 4th 12th	Leader N.Y. Jets — 14.8 N.Y. Jets — 252.3 N.Y. Jets — 4.2 Pittsburgh — 89.9	Rank T-12th 7th 7th 26th	Leader Green Bay — 18.6 N.Y. Jets — 252.3 N.Y. Jets — 4.2 Green Bay — 83.3
Points Per Game Total Yards Per Game Yards Per Play Rushing Yards Per Game Net Passing Yds. Per Game	Total 26.4 315.0 5.0 128.7 186.3	Rank T-7th 5th 4th 12th 3rd	Leader N.Y. Jets — 14.8 N.Y. Jets — 252.3 N.Y. Jets — 4.2 Pittsburgh — 89.9 N.Y. Jets — 153.7	Rank T-12th 7th 7th 26th 3rd	Leader Green Bay — 18.6 N.Y. Jets — 252.3 N.Y. Jets — 4.2 Green Bay — 83.3 N.Y. Jets — 153.7
Points Per Game Total Yards Per Game Yards Per Play Rushing Yards Per Game Net Passing Yds. Per Game Interceptions (most)	Total 26.4 315.0 5.0 128.7 186.3	Rank T-7th 5th 4th 12th 3rd T-6th	Leader N.Y. Jets — 14.8 N.Y. Jets — 252.3 N.Y. Jets — 4.2 Pittsburgh — 89.9 N.Y. Jets — 153.7 Buffalo — 28	Rank T-12th 7th 7th 26th 3rd T-13th	Leader Green Bay — 18.6 N.Y. Jets — 252.3 N.Y. Jets — 4.2 Green Bay — 83.3 N.Y. Jets — 153.7 Green Bay — 30
Points Per Game Total Yards Per Game Yards Per Play Rushing Yards Per Game Net Passing Yds. Per Game Interceptions (most) Sacks (most)	Total 26.4 315.0 5.0 128.7 186.3 17 39	Rank T-7th 5th 4th 12th 3rd T-6th 4th	Leader N.Y. Jets — 14.8 N.Y. Jets — 252.3 N.Y. Jets — 4.2 Pittsburgh — 89.9 N.Y. Jets — 153.7 Buffalo — 28 Pittsburgh — 47	Rank T-12th 7th 7th 26th 3rd T-13th 10th	Leader Green Bay — 18.6 N.Y. Jets — 252.3 N.Y. Jets — 4.2 Green Bay — 83.3 N.Y. Jets — 153.7 Green Bay — 30 Minnesota — 48
Points Per Game Total Yards Per Game Yards Per Play Rushing Yards Per Game Net Passing Yds. Per Game Interceptions (most) Sacks (most) First Downs Per Game	Total 26.4 315.0 5.0 128.7 186.3 17 39 18.1	Rank T-7th 5th 4th 12th 3rd T-6th 4th 6th	Leader N.Y. Jets — 14.8 N.Y. Jets — 252.3 N.Y. Jets — 4.2 Pittsburgh — 89.9 N.Y. Jets — 153.7 Buffalo — 28 Pittsburgh — 47 N.Y. Jets — 14.8	Rank T-12th 7th 7th 26th 3rd T-13th 10th T-12th	Leader Green Bay — 18.6 N.Y. Jets — 252.3 N.Y. Jets — 4.2 Green Bay — 83.3 N.Y. Jets — 153.7 Green Bay — 30 Minnesota — 48 N.Y. Jets — 14.8
Points Per Game Total Yards Per Game Yards Per Play Rushing Yards Per Game Net Passing Yds. Per Game Interceptions (most) Sacks (most)	Total 26.4 315.0 5.0 128.7 186.3 17 39	Rank T-7th 5th 4th 12th 3rd T-6th 4th	Leader N.Y. Jets — 14.8 N.Y. Jets — 252.3 N.Y. Jets — 4.2 Pittsburgh — 89.9 N.Y. Jets — 153.7 Buffalo — 28 Pittsburgh — 47	Rank T-12th 7th 7th 26th 3rd T-13th 10th	Leader Green Bay — 18.6 N.Y. Jets — 252.3 N.Y. Jets — 4.2 Green Bay — 83.3 N.Y. Jets — 153.7 Green Bay — 30 Minnesota — 48
Points Per Game Total Yards Per Game Yards Per Play Rushing Yards Per Game Net Passing Yds. Per Game Interceptions (most) Sacks (most) First Downs Per Game	Total 26.4 315.0 5.0 128.7 186.3 17 39 18.1	Rank T-7th 5th 4th 12th 3rd T-6th 4th 6th	Leader N.Y. Jets — 14.8 N.Y. Jets — 252.3 N.Y. Jets — 4.2 Pittsburgh — 89.9 N.Y. Jets — 153.7 Buffalo — 28 Pittsburgh — 47 N.Y. Jets — 14.8	Rank T-12th 7th 7th 26th 3rd T-13th 10th T-12th	Leader Green Bay — 18.6 N.Y. Jets — 252.3 N.Y. Jets — 4.2 Green Bay — 83.3 N.Y. Jets — 153.7 Green Bay — 30 Minnesota — 48 N.Y. Jets — 14.8
Points Per Game Total Yards Per Game Yards Per Play Rushing Yards Per Game Net Passing Yds. Per Game Interceptions (most) Sacks (most) First Downs Per Game Third-Down Efficiency	Total 26.4 315.0 5.0 128.7 186.3 17 39 18.1 37.2%	Rank T-7th 5th 4th 12th 3rd T-6th 4th 6th	Leader N.Y. Jets — 14.8 N.Y. Jets — 252.3 N.Y. Jets — 4.2 Pittsburgh — 89.9 N.Y. Jets — 153.7 Buffalo — 28 Pittsburgh — 47 N.Y. Jets — 14.8 N.Y. Jets — 31.5%	Rank T-12th 7th 7th 26th 3rd T-13th 10th T-12th 13th	Leader Green Bay — 18.6 N.Y. Jets — 252.3 N.Y. Jets — 4.2 Green Bay — 83.3 N.Y. Jets — 153.7 Green Bay — 30 Minnesota — 48 N.Y. Jets — 14.8 N.Y. Jets — 31.5%
Points Per Game Total Yards Per Game Yards Per Play Rushing Yards Per Game Net Passing Yds. Per Game Interceptions (most) Sacks (most) First Downs Per Game Third-Down Efficiency Fourth-Down Efficiency	Total 26.4 315.0 5.0 128.7 186.3 17 39 18.1 37.2% 50.0%	Rank T-7th 5th 4th 12th 3rd T-6th 4th 6th 6th T-7th	Leader N.Y. Jets — 14.8 N.Y. Jets — 252.3 N.Y. Jets — 4.2 Pittsburgh — 89.9 N.Y. Jets — 153.7 Buffalo — 28 Pittsburgh — 47 N.Y. Jets — 14.8 N.Y. Jets — 31.5% Indianapolis — 31.6%	Rank T-12th 7th 7th 26th 3rd T-13th 10th T-12th 13th T-14th	Leader Green Bay — 18.6 N.Y. Jets — 252.3 N.Y. Jets — 4.2 Green Bay — 83.3 N.Y. Jets — 153.7 Green Bay — 30 Minnesota — 48 N.Y. Jets — 14.8 N.Y. Jets — 31.5% Washington — 23.5%

2009 BRONCOS HONORS AND AWARDS

BY AWARD:

PRO BOWL

CB Champ Bailey
T Ryan Clady (starter)
S Brian Dawkins (starter)
OLB Elvis Dumervil (starter)
WR Brandon Marshall

ASSOCIATED PRESS

First-Team All-Pro — T Ryan Clady First-Team All-Pro — OLB Elvis Dumervil Second-Team All-Pro — S Brian Dawkins

PRO FOOTBALL WEEKLY/PFWA

All-Pro — T Ryan Clady All-Pro — OLB Elvis Dumervil All-Rookie — RB Knowshon Moreno

The Sporting News

All-Pro — T Ryan Clady All-Pro — S Brian Dawkins All-Pro — OLB Elvis Dumervil All-Rookie — RB Knowshon Moreno

ESPN.COM (LEN PASQUARELLI)

All-Pro — T Ryan Clady All-Pro — OLB Elvis Dumervil

AFC SPECIAL TEAMS PLAYER OF THE MONTH

September — K Matt Prater October — WR Eddie Royal

AFC OFFENSIVE PLAYER OF THE WEEK

Wk. 5 (10/11) — QB Kyle Orton **Wk. 14 (12/13)** — WR Brandon Marshall

AFC DEFENSIVE PLAYER OF THE WEEK

Wk. 4 (10/4) — CB Champ Bailey

AFC SPECIAL TEAMS PLAYER OF THE WEEK

Wk. 6 (10/19) — WR Eddie Royal Wk. 12 (11/26) — K Matt Prater

PEPSI NFL ROOKIE OF THE WEEK

Wk. 4 (10/4) — RB Knowshon Moreno Wk. 5 (10/11) — RB Knowshon Moreno Wk. 12 (11/26) — RB Knowshon Moreno Wk. 13 (12/6) — RB Knowshon Moreno

FEDEX GROUND NFL PLAYER OF THE WEEK

Wk. 13 (12/6) — RB Correll Buckhalter

WALTER PAYTON NFL MAN OF THE YEAR NOMINEE

CB Champ Bailey

ED BLOCK COURAGE AWARD NOMINEE

S Brian Dawkins

NFL ALUMNI PASS RUSHER OF THE YEAR

OLB Elvis Dumervil

DARRENT WILLIAMS GOOD GUY AWARD

OLB Elvis Dumervil

USA FOOTBALL/NFLPA ALL-FUNDAMENTALS TEAM

T Ryan Clady

BY INDIVIDUAL:

CB CHAMP BAILEY

Pro Bowl

Walter Payton NFL Man of the Year nominee AFC Defensive Player of the Week — Wk. 4

RB CORRELL BUCKHALTER

FedEx Ground NFL Player of the Week - Wk. 13

T RYAN CLADY

Pro Bowl (starter)

All-Pro (Associated Press, 1st team)

All-Pro (Pro Football Weekly/PFWA)

All-Pro (The Sporting News)

All-Pro (ESPN.com)

USA Football/NFLPA All-Fundamentals Team

S BRIAN DAWKINS

Pro Bowl (starter)

All-Pro (Associated Press, 2nd team)

All-Pro (The Sporting News)

Ed Block Courage Award nominee

OLB ELVIS DUMERVIL

Pro Bowl (starter)

All-Pro (Associated Press, 1st team)

All-Pro (Pro Football Weekly/PFWA)

All-Pro (The Sporting News)

All-Pro (ESPN.com)

NFL Alumni Pass Rusher of the Year

Darrent Williams Good Guy Award

WR BRANDON MARSHALL

Pro Bowl

AFC Offensive Player of the Week - Wk. 14

RB KNOWSHON MORENO

All-Rookie (Pro Football Weekly/PFWA)

All-Rookie (The Sporting News)

Pepsi NFL Rookie of the Week - Wk. 4

Pepsi NFL Rookie of the Week — Wk. 5

Pepsi NFL Rookie of the Week — Wk. 12

Pepsi NFL Rookie of the Week — Wk. 13

QB KYLE ORTON

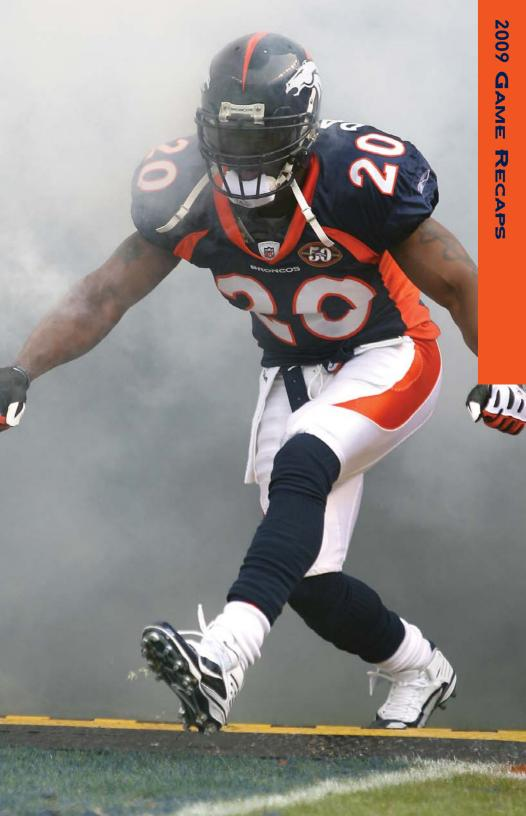
AFC Offensive Player of the Week - Wk. 5

K MATT PRATER

AFC Special Teams Player of the Month — September AFC Special Teams Player of the Week — Wk. 12

WR EDDIE ROYAL

AFC Special Teams Player of the Month — October AFC Special Teams Player of the Week — Wk. 6



Denver 12. Cincinnati 7

Sunday, Sept. 13, 2009 • 1:02 p.m. EDT • Paul Brown Stadium • Cincinnati

WEATHER: Sunny, 73°, Wind NE 7 mph • TIME: 3:02 • ATTENDANCE: 62.831

Propelled by the longest game-winning touchdown (87 yds.) from scrimmage in the fourth guarter of a game in NFL history, the Denver Broncos earned a 12-7 win against the Cincinnati Bengals in their season opener in front of 62,831 fans at Paul Brown Stadium. The victory marked Josh McDaniels' NFL regular-season head coaching debut as well as the start of the 50th year in team history.

Denver held Cincinnati scoreless for the first 59:22 before running back Cedric Benson's 1-vard touchdown run capped an 11play, 91-yard drive and gave the Bengals a 7-6 lead. The score left only 38 seconds on the game clock for the Broncos to generate a comeback.

Following the ensuing kickoff, the Broncos' offense held possession at their own 13-vard line. After quarterback Kyle Orton's first pass attempt fell incomplete, he hurled a deep pass to his left intended for wide receiver Brandon Marshall that was batted into the air by Cincinnati cornerback Leon Hall. Stokley caught the deflected pass and turned up field, racing 62 yards untouched for the 87-vard game-winning touchdown.

Orton finished the day completing 17-of-28 (60.7%) passes for 243 yards with one touchdown and no interceptions for a 100.7 passer rating. It marked his fifth career game with at least a 100.0

Denver kicker Matt Prater's long-distance success carried over from 2008 as he converted field goal attempts from 48 and 50 yards. His 48-yarder gave the Broncos as a 3-0 lead as time expired in the first half, and his 50-yard increased their lead to 6-0 with 14 seconds remaining in the third guarter.

Defensively, safety Brian Dawkins led Denver with 11 tackles (7 solo). The Broncos posted three sacks (26 yds.), two interceptions and seven pass breakups while limiting the Bengals to 4.9 yards per play (63-307).

Denver's two interceptions, including the first of linebacker Wesley Woodyard's career, marked its first multiple-interception game in more than a year (11/19/07 vs. Tennessee). Bengals guarterback Carson Palmer was limited to completing 21-of-33 passes for 247 yards with no touchdowns and two interceptions for a 61.0 passer rating.

The play of the Broncos' defense and special teams forced Cincinnati to start nine of its 11 drives inside its territory. The Bengals' average starting field position for the game was their 23-yard line.

The victory improved the Broncos' all-time record in season openers to 32-17-1 for a .650 winning percentage that is the second best in NFL annals. McDaniels, making a return to his home state of Ohio, improved the record of Denver head coaches in their first game (season openers) to 9-0 with the win

Referee — Jerome Boger (23); Umpire — Carl Paganelli (124); Head Linesman — John Schleyer (21); Line Judge — Mark Perlman (9); Side Judge — Joe Larrew (73); Field Judge — Doug Rosenbaum (67) Back Judge — Tony Steratore (112); Replay — Mark Burns.

		DENVER	BRON	CO	S
OFFE	NSE		DEFEN	ISE -	
WR	19	E. Royal	LE	98	R. McBean
LT	78	R. Clady	NT	91	R. Fields
LG	50	B. Hamilton	RE	90	K. Peterson
C	62	C. Wiegmann	OLB	57	M. Haggan
RG	73	R. Hochstein	ILB	55	D. Williams
RT	74	R. Harris	ILB	54	A. Davis
TE	89	D. Graham	OLB	92	E. Dumervil
FB	22	P. Hillis	LCB	24	C. Bailey
QB	6	K. Orton	RCB	21	A. Goodman
RB	28	C. Buckhalter	S	23	R. Hill
WR	10	J Gaffney	S	20	B Dawkins

BRONCOS SUBSTITUTIONS: P 1 B. Kern, K 5 M. Prater, WR 11 K. McKinley, WR 15 B. Marshall, RB 22 P. Hillis, CB 26 J. Williams, RB 27 K. Moreno, S 30 D. Bruton, S 31 D. McBath, RB 32 L. Jordan. CB 33 A. Smith, LB/DE 56 R. Ayers, ILB 59 W. Woodyard, LS 66 L. Paxton, G 70 S. Olsen, T 76 T. Polumbus, DL 79 M. Thomas, TE 81 R. Quinn, TE 88 T. Scheffler, LB/DE 95 D. Reid, DL 99 V. Holliday. DID NOT PLAY: QB 2 C. Simms, LB/FB S. Larsen. INACTIVE: 3QB 3 F. Brandstater, S 36 J. Barrett, G 73 C. Kuper, DL 75 C. Baker, T 77 B. Gorin, WR 84 B. Lloyd, LB/DE 94 J. Moss, DL 97 L. Smith

CINCINNATI BENGALS

OFFENSE **DEFENSE** WR 85 C. Ochocinco LE 91 R. Geathers LT 77 A. Whitworth DT 94 D. Peko

LG 62 N. Livings DT 99 T. Johnson C 64 K. Cook RE 98 A. Odom RG 63 B. Williams SLB 58 R. Maualuga RT 73 A. Collins MLB 57 Dh. Jones TE 86 D. Coats WLB 55 K. Rivers WR 11 L. Coles LCB 22 J. Joseph QB 9 C. Palmer RCB 29 L. Hall HB 32 C. Benson SS 31 R. Williams

FB 42 C. Crocker

BENGALS SUBSTITUTIONS: P 10 K. Huber, WR 12 Q. Cosby, WR 15 C. Henry, K 17 S. Graham, CB 24 G. Pope, CB 25 M. Trent, HB 28 B. Scott, S 34 K. Hebert, HB 40 B. Leonard, S 41 C. Ndukwe, LS/TE 48 B. St. Louis, LB 52 A. Hodge, LB 53 R. Jeanty, LB 59 B. Johnson, G 66 E. Mathis, DT 68 J. Fanene, OT 74 D. Roland, WR 87 A. Caldwell, TE 88 J. Foschi, DT 90 P. Sims, DE 93 M. Johnson. DID NOT PLAY: QB 4 J. O'Sullivan, C 50 J. Luigs. INACTIVE: 3QB 5 J. Palmer, CB 20 Da. Jones, HB 27 D. Dorsey, S 43 T. Nelson, OT 75 S. Kooistra, TE 80 C. Coffman, WR 89 J. Simpson, DE 92 F. Rucker.

FB 20 Je. Johnson

			1	2	3	4	OT	TOTAL	FIE	D GOAL	S (made () miss	ed)
/ISITOR	Denver B	roncos	0	3	3	6	_	12	M. I	Prater	(48) (50))	
HOME	Cincinnat	i Bengals	0	0	0	7	_	7					
Team	Qtr	Clock Time	PLAY DE	SCRIPTIO	l (Extra P	oint) (Driv	e Info)				,	SC(Visitor	ORE Home
BRONCO)S 2	0:00	M. Prate	48 yd. Fie	ld Goal (9	-52, 1:48)						3	(
BRONCO	OS 3	0:14	M. Prater	50 yd. Fie	ld Goal (5	-34, 2:15)						6	(
BENGAL	.S 4	0:38	C. Benso	n 1 yd. rur	(S. Graha	am kick) (1	11-91; 5:4	3)				6	
BRONCO	OS 4	0:11	B. Stokle	y 87 yd. pa	ass from K	. Orton (P	ass failed) (2-87; 0:27)			12	7



										'								
							FIN/	AL IN	DIVID	UAL STATISTICS	3							
		D	enver	Bron	cos							C	incini	nati Be	ngals			
RUSHING C. Buckhalter K. Moreno L. Jordan K. Orton P. Hillis		8 8 2 1	,	YDS 46 19 5 3 2	4	/G 5.8 2.4 2.5 3.0 2.0		LG 14 8 3 3 2	TD 0 0 0 0	RUSHING C. Benson C. Ochocinco B. Leonard C. Palmer K. Huber B. Scott		21 1 2 1 1 1	١	7 DS 76 8 6 2 0 -6	3.6 8.0 3.0 2.0 0.0 -6.0	;	. G 20 8 5 2 0	TD 1 0 0 0
TOTAL		20		75		8.8		14	0	TOTAL		27		86	3.2		20	1
PASSING K. Orton TOTAL	28 28	CMP 17 17	YDS 243 243	3/	KD / YD 1 16 1 6	TD 1	LG 87 87	IN 0 0	Rtg. 100.7 100.7	PASSING C. Palmer TOTAL	ATT 33 33	21 21	YD 24 24	S 1 7 3/3		24	IN 2 2	Rtg. 61.0
PASS RECEIVING B. Marshall D. Graham J. Gaffney E. Royal C. Buckhalter B. Stokley T. Scheffler P Hillis TOTAL			NO 4 3 2 2 1 1 1 17	3	DS 27 40 25 18 11 87 29 6	13 8 9 5 87 29	.8 .3 .3 .0 .5 .0	LG 9 20 21 11 7 87 29 6 87	TD 0 0 0 0 0 1 0 0	PASS RECEIVING A. Caldwell C. Ochocinco C. Benson B. Leonard C. Henry D. Coats L. Coles J. Foschi TOTAL				10 6 5 4 2 1 1 1 1	YDS 54 89 32 24 18 16 11 3 247	9.0 17.8 8.0 12.0 18.0 16.0 11.0 3.0	LG 14 34 19 18 18 16 11 3	0 0 0 0 0 0 0 0
INTERCEPTIONS T. Scheffler W. Woodyard		ı	NO 1	YDS	5	AVG 5.0 0.0		LG 5 0	TD 0 0	INTERCEPTIONS			NO	YDS	Α\	/G	LG	TD
TOTAL			2	ŧ	5	5.0		5	0	TOTAL			0	0	0	.0	_	0
PUNTING B. Kern TOTAL	NO 8 8	34	0	AVG 42.5 42.5	NE 36 36	.4	TB 0 0	IN20 3 3	LG 56 56	PUNTING K. Huber TOTAL	NO		YDS 278 278	AVG 39.7 39.7	37.	3 0	5	55
PUNT RETURNS E. Royal [DOWNED] [OUT OF BOUNDS RETURNS	5]	NO 3 1 2		7 0	5.7 0.0 0.0 5.7	(LG 10 — — 10	TD 0 0 0 0	PUNT RETURNS Q. Cosby [OUT OF BOUNDS RETURNS	6]	ı	10 Y 5 1	OS 49 0	9.8 0.0 9.8	FC 2 0	LG 14 —	TD 0 0
KICKOFF RETURN E. Royal T. Polumbus	IS		1 1	7DS 17 0	AVG 17.0	i I	FC 0 0	LG 17	TD 0 0	KICKOFF RETURN Q. Cosby	IS		NO 5	YDS 49	AVG 9.8	FC 2	LG 14	TD
RETURNS Denver Broncos FUMBLES Fum T. Polumbus 1 P. Hillis 0 TOTAL 1	0	0	Yds 0 0	17 TD 0 0		Opp. Rec. 0 0	7ds 0 0	0	Out Bnds 0 0	RETURNS Cincinnati Benga FUMBLES Fu K. Huber TOTAL	ls m Lost 1 0	1	7ds -34	TD 0	9.8 Op FF Re 0	ip. ec. Yd O	14 Is TD 0 0	Out Bnds

	FI	INAL TEAN	I STATISTICS		
	BRONCOS	BENGALS		BRONCOS	BENGAL
TOTAL FIRST DOWNS	10	16	FGs - PATs Had Blocked	0-0	0
By Rushing	3	4	Net Punting Average	36.4	37
By Passing	7	12	TOTAL RETURN YARDAGE (Not Including Kickoffs)	22	
By Penalty	0	0	No. and Yards Punt Returns	3-17	5-
THIRD DOWN EFFICIENCY	3-12-25%	5-15-33%	No. and Yards Kickoff Returns	2-17	2-
FOURTH DOWN EFFICIENCY	0-0-0%	1-2-50%	No. and Yards Interception Returns	2-5	(
TOTAL NET YARDS	302	307	PENALTIES Number and Yards	6-39	4-
Total Offensive Plays (inc. times thrown passing)	51	63	FUMBLES Number and Lost	1-0	
Average gain per offensive play	5.9	4.9	TOUCHDOWNS	1	
NET YARDS RUSHING	75	86	Rushing	0	
Total Rushing Plays	20	27	Passing	1	
Average gain per rushing play	3.8	3.2	EXTRA POINTS Made-Attempts	0-1	
Tackles for a loss-number and yards	2-5	3-14	Kicking Made-Attempts	0-0	
NET YARDS PASSING	227	221	Passing Made-Attempts	0-1	
Times thrown - yards lost attempting to pass	3-16	3-26	FIELD GOALS Made-Attempts	2-2	
Gross yards passing	243	247	RED ZONE EFFICIENCY	0-0-0%	1-2-5
PASS ATTEMPTS-COMPLETIONS-HAD INTERCEPTE	D 28-17-0	33-21-2	GOAL TO GO EFFICIENCY	0-0-0%	1-1-10
Avg gain per pass play (inc.# thrown passing)	7.3	6.1	SAFETIES	0	
KICKOFFS Number-In End Zone-Touchbacks	3-2-1	2-1-0	FINAL SCORE	12	
PUNTS Number and Average	8-42.5	7-39.7	TIME OF POSSESSION	26:33	33
Had Blocked	0	0			

					I	BRON	cos	DEFE	ISIVE STATIS	TICS							
								(Press E	Box Totals)								
PLAYER	UT	Α	TT	S-YDS	I-YDS	PD	FF	FR	PLAYER	UT	Α	TT	S-YDS	I-YDS	PD	FF	FR
B. Dawkins	7	4	11	0-0	0-0	0	0	0	R. McBean	1	1	2	0-0	0-0	0	0	0
D. Williams	3	7	10	0-0	0-0	1	0	0	K. Peterson	0	2	2	0-0	0-0	0	0	0
A. Davis	5	4	9	1-10	0-0	0	0	0	W. Woodyard	1	1	2	0-0	1-0	1	0	0
C. Bailey	- 1	6	/	0-0	0-0	ļ	0	0	V. Holliday	1	0	1	0-0	0-0	0	0	0
R. Hill A. Smith	1	b 1	/	0-0 0-0	0-0 0-0	1	Ü	Ü	L. Jordan	1	0	1	0-0	0-0	0	0	Ó
A. Goodman	3	- 1	4	0-0	0-0	1	ñ	ň	D. Reid	1	0	1	1-6	0-0	0	0	Ó
M. Haggan	2	i	3	1-10	0-0	'n	ñ	ň	M. Thomas	0	1	1	0-0	0-0	0	0	0
E. Dumervil	2	Ó	2	0-0	0-0	ĭ	ŏ	ŏ	T. Scheffler	0	0	0	0-0	1-5	1	0	0
R. Fields	Ī	Ĩ	2	0-0	0-0	Ó	Ō	Ō	TEAM TOTALS	34	36	70	3-26	2-5	7	0	0

Denver 27, Cleveland 6

Sunday, Sept. 20, 2009 • 2:15 p.m. MDT • INVESCO Field at Mile High • Denver

WEATHER: Partly Cloudy, 82°, Wind SW 9 mph • TIME: 2:55 • ATTENDANCE: 73,931

The Denver Broncos improved to 2-0 on the season with a 27-6 win over the Cleveland Browns in front of 73,931 fans at INVESCO Field at Mile High. The victory marked Denver's 10th consecutive win in home openers for a streak that ties for the third longest in NFL history.

Outside linebacker/defensive end Elvis Dumervil tied the Broncos' single-game franchise record with four sacks to lead a defensive effort that held the Browns to 200 yards of offense (3.6 yards per play). Dumervil's four sacks came in the second half, marking the most sacks in a half by an NFL linebacker in eight seasons.

Denver held Cleveland to only 2.6 yards per rush (21-54) and forced three turnovers (1 interception, 2 fumbles). The Broncos' defense posted five three-and-outs and limited the Browns to 3-of-14 (21.4%) success on third downs.

Offensively, the Broncos totaled 186 yards and two touchdowns on 37 rushes (5.0 avg.). Running back Correll Buckhalter had a game-high 76 rushing yards, including a 45-yard touchdown, on nine carries for an 8.4-vard average. Eight different Broncos caught passes from quarterback Kyle Orton, including wide receiver Brandon Stokley, who had a team-high five receptions for 70 yards (14.0 avg.).

After the Broncos' defense held the Browns to a field goal following a Denver fumble on the opening kickoff, Broncos outside linebacker/defensive end Darrell Reid recovered a failed quarterback-center exchange at the Cleveland 9-yard line to provide Denver a short field. Orton capitalized on the good field position, completing a 2-yard touchdown pass to tight end Tony Scheffler that gave the Broncos a 7-3 lead that they would not relinquish for the remainder of the contest.

Cleveland answered with a 47-yard field goal late in the first quarter to climb within one point, 7-6. The Browns could not overcome the deficit, however, as the Broncos' defense held Cleveland scoreless for the final three quarters.

Orton finished the day completing 19-of-37 attempts for 263 yards with one touchdown and no interceptions for an 83.5 passer rating. He completed five passes of at least 18 yards, including a 49-yard pass to wide receiver Jabar Gaffney that set up a 2-yard touchdown run by fullback Peyton Hillis early in the fourth quarter.

Guiding Denver to a victory in his first home game as head coach. Josh McDaniels became the fifth head coach in Broncos history to earn wins in his first two games. The victory also improved Denver's record in home openers to 23-3 in the Pat Bowlen era (since 1984). for an .885 winning percentage that is the best in the NFL.

OFFICIALS:

Referee - Peter Morelli (135); Umpire - Richard Hall (49); Head Linesman — Derick Bowers (74): Line Judge — Darryl Lewis (130): Side Judge — Laird Hayes (125); Field Judge — Rob Vernatchi (75); Back Judge — Bill Schmitz (122); Replay — Jim Lapetina.

			DENVER	BRON	CO	S
	0FFE	NSE		DEFEN	ISE -	
1	WR	19	E. Royal	LE	98	R. McBean
1	LT	78	R. Clady	NT	91	R. Fields
	LG	50	B. Hamilton	RE	90	K. Peterson
1	C	62	C. Wiegmann	OLB	57	M. Haggan
	RG	73	C. Kuper	ILB	55	D. Williams
1	RT	74	R. Harris	ILB	54	A. Davis
	TE	89	D. Graham	OLB	92	E. Dumervil
1	WR	15	B. Marshall	LCB	24	C. Bailey
1	WR	10	J. Gaffney	RCB	21	A. Goodman
1	RB	28	C. Buckhalter	S	23	R. Hill
1	QB	8	K. Orton	S	20	B. Dawkins

BRONCOS SUBSTITUTIONS: 1 B. Kern, K 5 M. Prater, WR 14 B. Stokley, RB 22 P. Hillis, CB 26 J. Williams, RB 27 K. Moreno, S 30 D. Bruton, S 31 D. McBath, RB 32 L. Jordan, CB 33 A. Smith, S 36 J. Barrett, LB/DE 56 R. Avers, ILB 59 W. Woodvard, LS 66 L. Paxton, OL 71 R. Hochstein, T 76 T. Polumbus, DL 79 M. Thomas, TE 81 R. Quinn, TE 88 T. Scheffler, LB/DE 94 J. Moss, LB/DE 95 D. Reid, DL 99 V. Holliday. DID NOT PLAY: QB 2 C. Simms. INACTIVE: 3QB 3 T. Brandstater, WR 11 K. McKinley, LB/FB 46 S. Larsen, G 70 S. Olsen, DL 75 C. Baker, T 77 B. Gorin, WR 84 B. Lloyd, DL 97 L. Smith.

OFFE	NCE		DEFEN	ISE -	
OIIL	NOL		DELLE	IOL	
WR	17	B. Edwards	LE	90	K. Coleman
LT	73	J. Thomas	NT	92	S. Rogers
LG	65	E. Steinbach	RE	98	R. Smith
C	55	A. Mack	OLB	95	K. Wimbley
RG	77	F. Womack	ILB	52	D. Jackson
RT	78	J. St. Clair	ILB	50	E. Barton
WR	87	M. Furrey	LCB	24	E. Wright
QB	10	B. Quinn	RCB	22	B. McDonald
RB	31	J. Lewis	S	21	B. Pool
TE	82	S. Heiden	S	26	A. Elam
TE	84	R. Royal	DB	23	H. Poteat

BROWNS SUBSTITUTIONS: K 4 P. Dawson, WR 11 M. Massaquoi, P 15 D. Zastudil, WR 16 J. Cribbs, DB 20 M. Adams, DB 25 C. Francies, DB 27 N. Sorensen, DB 30 G. Lawson, RB 35 J. Harrison, DB 41 R. Ventrone, FB 47 L. Vickers, LB 51 A. Hall, LB 54 B. Costanzo, LB 56 K. Maiava, LB 57 D. Veikune, OL 62 B. Yates, LS 64 R. Pontbriand, OL 66 H. Fraley, DL 69 C. Mosley, DL 71 A. Rubin, LB 96 D. Bowens, DL 99 . Williams. DID NOT PLAY: QB 3 D. Anderson. INACTIVE: 3QB 5 B. Ratliff, RB 28 J. Davis, DB 29 M. Floyd, RB 38 C. Peerman, OL 70 R. Hadnot, OL 74 P. Trautwein, WR 80 B. Robiskie, TE 86 M. Rucker.

			1	2	3	4	OT	TOTAL	FIELD GOAL	.S (made () miss	ed)
VISITOR	Cleveland	Browns	6	0	0	0	_	6	P. Dawson	(22) (47)	
HOME	Denver B	roncos	7	3	3	14	_	27	M. Prater	(23) 39WL (38)	37WL
Team	Qtr	Clock Time	PLAY DE	SCRIPTIO	N (Extra P	oint) (Drive	Info)			SC) Visitor	ORE Home
BROWN	S 1	12:22	P. Dawso	n 22 yd. F	ield Goal (7-18, 2:33)				3	0
BRONCO	OS 1	8:03	T. Scheff	ler 2 yd. pa	ass from k	C. Orton (M.	Prater k	ick) (3-9, 1:	11)	3	7
BROWN	S 1	1:49	P. Dawso	n 47 yd. F	ield Goal (11-51, 6:14	l)	, ,	,	6	7
BRONCO)S 2	11:42	M. Prate	23 yd. Fie	eld Goal (1	3-76, 5:07)				6	10
BRONCO	OS 3	10:39	M. Prater	38 yd. Fie	eld Goal (6	-18, 2:55)				6	13
BRONCO	OS 4	12:18	P. Hillis 2	yd. run (I	M. Prater k	(ick) (7-82,	3:45)			6	20
BRONCO	OS 4	8:24	C. Buckh	alter 45 yo	I. run (M.	Prater kick)	(3-67, 1	:31)		6	27

											1								
								FINA	AL IN	DIVID	JAL STATISTICS	;							
			Cle	evela	nd Br	owns								Den	ver Broi	1008			
RUSHING			ATT		YDS		VG		LG	TD	RUSHING		ATT		YDS	AVG		LG	TD
J. Lewis			14		38		2.7		12	0	C. Buckhalter		9		76	8.4		45	1
J. Harrison			3		8		2.7		5	0	K. Moreno		17		75	4.4		17	0
B. Quinn			3		4		1.3		5	0	L. Jordan		7		19	2.7		5	0
J. Cribbs			1		4		4.0		4	0	B. Marshall		1		14	14.0		14	0
											P. Hillis		1		2	2.0		2	1
TOTAL			21		54		2.6		12	0	K. Orton TOTAL		2 37		0 186	0.0 5.0		45	0 2
TOTAL						TKD/	L.U		12		TOTAL		01			KD/	,	40	
PASSING	,	ATT	CMP	YDS			TD	LG	IN	Rta.	PASSING	ATT	СМР	YI		κυ, /D T	D LG	IN	Rtg.
B. Quinn		31	18	16	1 4	/15	0	24	1	58.7	K. Orton	37	19	2	63 0	/0	1 49	0	83.5
TOTAL		31	18	161	1 4	/15	0	24	1	58.7	TOTAL	37	19	2	63 0	/0	1 49	0	83.5
PASS RECEIVIN	NG			NO) Y	DS	A۱	/G	LG	TD	PASS RECEIVING				NO	YDS	AVG	LG	TD
B. Edwards				(3	92	15	.3	24	0	B. Stokley				5	70	14.0	37	0
J. Cribbs					5	22	4	.4	7	0	J. Gaffney				3	82	27.3	49	0
J. Harrison				4	1	24	6	.0	15	0	B. Marshall				3	34	11.3	25	0
R. Royal					l	13	13		13	0	E. Royal				3	20	6.7	11	0
J. Lewis						8		.0	8	0	K. Moreno				2	22	11.0		0
M. Furrey					l	2	2	.0	2	0	C. Buckhalter				1	30	30.0		
											D. Graham				1	3	3.0		
							_	_		_	T. Scheffler				1	2	2.0		
TOTAL				18		161		.9	24	0	TOTAL				19	263	13.8		
INTERCEPTION	IS		1	NO	YD	S	AVG		LG	TD	INTERCEPTIONS D. McBath			NO 1	YDS 3	1	AVG 3.0	LG 3	TD 0
TOTAL				0		0	0.0		_	0	TOTAL			1	3		3.0	3	Ö
PUNTING		NO	YD	S	AVG	N	ET	TB	IN20	LG	PUNTING		00	YDS	AVG	N	ET TI	IN20) LG
D. Zastudil		6	27		45.3	40		1	3	56	B. Kern		2	109	54.5) 1	
TOTAL		6	27	2	45.3	40	.3	1	3	56	TOTAL		2	109	54.5	42	2.5	1	57
PUNT RETURN	S		NO	YD		AVG	F		LG	TD	PUNT RETURNS				YDS	AVG	FC	LG	
J. Cribbs			2	2	4	12.0		0	17	0	A. Smith			3	10	3.3	1	10	
											[OUT OF BOUNDS	[]		1	0	0.0	0	_	
DETUDUO						40.0		•	47		[TOUCHBACK]			1	0	0.0	0	_	
RETURNS			2	2	•	12.0		0	17	0	RETURNS			3	10	3.3	1	10	
KICKOFF RETU	RNS	3	N		YDS	AVO		FC	LG	TD	KICKOFF RETURN	IS		NO	YDS	AV		LG	
J. Cribbs				3	60 0	20.0		0	21	0	P. Hillis			1	24 22	24. 22.			
[TOUCHBACK]				3	U	0.0	J	U	_	U	E. Royal [TOUCHBACK]			1	- 22	0.			
RETURNS				3	60	20.	0	0	21	0	RETURNS			2	46	23.			
Cleveland Brov	vns		Own				Opp.			Out	Denver Broncos		Own				000.		Out
		Lost	Rec.	Yds	TD		Rec.	Yds	TD	Bnds		m Lo	st Rec.	Yds	TD			ds TD) Bnds
J. Cribbs	1	1	0	0	0	0	0	0	0	0	P. Hillis	1	1 0	0	0	0	0	0 0	0 0
		1	0	-3	0	0	0	0	0	0	E. Dumervil	0	0 0	0	0	1	0	0 0	
B. Quinn	1																		
B. Quinn B. Costanzo	0	Ó	0	0	Ö	1	1	0	0	0	B. Dawkins	0	0 0			0	1	0 0	
						1	1	0 n	0	0	B. Dawkins D. Reid TOTAL	0 0 1	0 0 0 0 1 0	0	0	0 0 1	1 1 2	0 0	0

	F	INAL TEAM	STATISTICS		
	BROWNS	BRONCOS		BROWNS	BRONCO
TOTAL FIRST DOWNS	11	25	FGs - PATs Had Blocked	0-0	0-0
By Rushing	1	9	Net Punting Average	40.3	42.
By Passing	9	13	TOTAL RETURN YARDAGE (Not Including Kickoffs)	24	1
By Penalty	1	3	No. and Yards Punt Returns	2-24	3-1
THIRD DOWN EFFICIENCY	3-14-21%	8-15-53%	No. and Yards Kickoff Returns	3-60	2-4
FOURTH DOWN EFFICIENCY	0-0-0%	0-1-0%	No. and Yards Interception Returns	0-0	1-
TOTAL NET YARDS	200	449	PENALTIES Number and Yards	4-43	5-5
Total Offensive Plays (inc. times thrown passing)	56	74	FUMBLES Number and Lost	2-2	1-
Average gain per offensive play	3.6	6.1	TOUCHDOWNS	0	
NET YARDS RUSHING	54	186	Rushing	0	
Total Rushing Plays	21	37	Passing	0	
Average gain per rushing play	2.6	5.0	EXTRA POINTS Made-Attempts	0-0	3-
Tackles for a loss-number and yards	1-1	1-2	Kicking Made-Attempts	0-0	3-
NET YARDS PASSING	146	263	FIELD GOALS Made-Attempts	2-2	2-
Times thrown - yards lost attempting to pass	4-15	0-0	RED ZONE EFFICIENCY	0-1-0%	2-4-509
Gross yards passing	161	263	GOAL TO GO EFFICIENCY	0-1-0%	2-3-679
PASS ATTEMPTS-COMPLETIONS-HAD INTERCEPTED		37-19-0	SAFETIES	0	
Avg gain per pass play (inc.# thrown passing)	4.2	7.1	FINAL SCORE	6	2
KICKOFFS Number-In End Zone-Touchbacks	3-3-1	6-5-3	TIME OF POSSESSION	27:16	32:4
PUNTS Number and Average	6-45.3	2-54.5			
Had Blocked	0	0			

						BRON	COS	DEFEN	ISIVE STATIST	TICS							
								(Press B	ox Totals)								
PLAYER	UT	Α	TT	S-YDS	I-YDS	PD	FF	FR	PLAYER	UT	Α	TT	S-YDS	I-YDS	PD	FF	FR
A. Davis	8	2	10	0-0	0-0	0	0	0	M. Haggan	1	0	1	0-0	0-0	0	0	0
E. Dumervil	7	0	7	4-15	0-0	1	1	0	D. McBath	1	0	1	0-0	1-3	1	0	0
B. Dawkins	4	2	6	0-0	0-0	2	0	1	R. McBean	1	0	1	0-0	0-0	0	0	0
R. Hill	5	1	6	0-0	0-0	0	0	0	M. Thomas	1	0	1	0-0	0-0	0	0	0
D. Williams	5	0	5	0-0	0-0	1	0	0	W. Woodyard	1	0	1	0-0	0-0	0	0	0
C. Bailey	4	0	4	0-0	0-0	i	0	0	D. Reid	0	0	0	0-0	0-0	0	0	1
K. Peterson	1	1	2	0-0	0-0	0	0	0	A. Smith TEAM TOTALS	0 39	0 6	0 45	0-0 4-15	0-0 1-3	1 7	0 1	0 2

Sunday, Sept. 27, 2009 • 1:15 p.m. PDT • Oakland-Alameda County Coliseum • Oakland, Calif. WEATHER: Sunny, 81°, Wind W 6 mph • TIME: 2:46 • ATTENDANCE: 45,602

The Denver Broncos improved to 3-0 for the second consecutive year and 11th time in club history with a 23-3 win against the Oakland Raiders in front of 45,602 fans at the Oakland-Alameda County Coliseum. The victory extended the Broncos' winning streak in divisional openers to 10 games dating back to the 2000 season.

Denver held the Raiders to only 137 net yards of total offense and forced three turnovers (2 interceptions, 1 fumble). By allowing only three points in Oakland, the Broncos tied for the third-fewest points allowed (16) through an NFL team's first three games of a season during the Super Bowl era (since 1966).

Outside linebacker/defensive end Elvis Dumervil led Denver's pass rush, posting multiple sacks (2) for the second consecutive week along with five tackles (all solo). His play helped Denver allow its second-fewest gross passing yards (61) by an opponent since 1990.

Running back Correll Buckhalter became the Broncos' first back to eclipse the 100-yard rushing mark in the 2009 campaign, carrying 14 times for a game-high 108 yards (7.7 avg.) to earn his fifth career 100-yard rushing game. He and rookie running back Knowshon Moreno (90 yds.) helped Denver total 215 yards on 45 carries (4.8 avg.).

Denver quarterback Kyle Orton remained interception-free for the 2009 season and threw one touchdown to wide receiver Brandon Marshall, who totaled game bests in receptions (5) and receiving yards (67).

The Broncos' defense allowed just one first down in the first quarter after forcing a three-and-out and posting two interceptions to open the game. Safety Renaldo Hill picked off a deep pass and returned it 18 yards to set up Orton's 2-yard touchdown pass to Marshall that opened the game's scoring and gave the Broncos a 7-0 lead with 2:07 left in the first guarter.

On the Raiders' next drive, Broncos cornerback André Goodman intercepted another pass and returned it 30 yards. Kicker Matt Prater capitalized on the solid field position by converting a 48-yard field goal to give the Broncos a 10-0 lead at the end of the first quarter.

Raiders kicker Sebastian Janikowski kicked a 48-yard field goal of his own in the second quarter, but the Broncos would record the game's final 13 points to claim the 20-point win. Prater converted field goal attempts of 21 and 24 yards while Moreno scored his first career touchdown on a 7-yard run in the third quarter.

With the win, Head Coach Josh McDaniels joined Red Miller (1977) as the only two coaches in Broncos history to open their first season with the club with a 3-0 record.

Referee — Ed Hochuli (85); Umpire — Chad Brown (31); Head Linesman — Mark Hittner (28); Line Judge — Tim Podraza (47); Side Judge - Barry Anderson (20); Field Judge - Craig Wrolstad (4); Back Judge — Kirk Dornan (6); Replay — Tom Sifferman.

		DENVER	BRON	CO	S
OFFE	NSE		DEFEN	ISE -	
WR	19	E. Royal	LE	98	R. McBean
		R. Clady	NT	91	R. Fields
		B. Hamilton	RE	90	K. Peterson
C	62	C. Wiegmann	OLB	57	M. Haggan
RG	73	C. Kuper	ILB	55	D. Williams
RT	74	R. Harris	ILB	54	A. Davis
TE	89	D. Graham	OLB	92	E. Dumervil
TE	88	T. Scheffler	LCB	24	C. Bailey
WR	10	J. Gaffney	RCB	21	A. Goodman
QB	8	K. Orton	S	23	R. Hill
RB	28	C. Buckhalter	S	20	B. Dawkins

BRONCOS SUBSTITUTIONS: P 1 B. Kern, K 5 M. Prater, WR 14 B. Stokley, WR 15 B. Marshall, RB 22 P. Hillis, CB 26 J. Williams, RB 27 K. Moreno, S 30 D. Bruton, S 31 D. McBath, RB 32 L. Jordan, CB 33 A. Smith, S 36 J. Barrett, LB/DE 56 R. Avers, ILB 59 W. Woodvard, LS 66 L. Paxton, OL 71 R. Hochstein, T 76 T. Polumbus, DL 79 M. Thomas, TE 81 R. Quinn, LB/DE 95 D. Reid, DL 97 L. Smith, DL 99 V. Holliday. DID NOT PLAY: QB 2 C. Simms. INACTIVE: 3QB 3 T. Brandstater, WR 11 K. McKinley, LB/FB 46 S. Larsen, G 70 S. Olsen, DL 75 C. Baker, T 77 B. Gorin, WR 84 B. Lloyd, LB/DE 94 J. Moss.

OAKLAND RAIDERS

OFFE	NSE		DEFEN	ISE -	
WR	12	D. Heyward-Bey	DE	92	R. Seymour
LT	75	M. Henderson	DT	93	T. Kelly
LG	72	E. Pears	DT	61	G. Warren
C	51	C. Morris	DE	99	G. Ellis
RG	66	C. Carlisle	OLB	57	R. Brown
RT	74	C. Green	MLB	52	K. Morrison
TE	80	Z. Miller	OLB	53	T. Howard
WR	18	L. Murphy	CB	37	C. Johnson
QB	2	J. Russell	CB	21	N. Asomugha
TE	86	T. Stewart	FS	24	M. Huff
RB	20	D. McFadden	SS	33	T. Branch

RAIDERS SUBSTITUTIONS: P 9 S. Lechler, K 11 S. Janikowski, WR 15 J. Higgins, WR 19 T. Watkins, DB 23 J. Holland, RB 25 J. Fargas, CB 26 S. Routt, RB 29 M. Bush, S 34 M. Mitchell, CB 35 J. Bowie, FB 44 L. Lawton, FB 46 O. O'Neal, LB 50 I. Ekejiuba, LB 54 S. Williams, LB 55 J. Alston, LS/LB 59 J. Condo, T 69 K. Barnes, DE 77 M. Shaughnessy, DT 90 D. Bryant, DE 91 T. Scott, DE 98 J. Richardson. DID NOT PLAY: QB 5 B. Gradkowski, C 64 S. Satele. INACTIVE: 3QB 3 C. Frye, S 31 H. Eugene, G 76 R. Gallery, G 79 P. McQuistan, WR 81 C. Schilens, TE 83 B. Myers, WR 84 J. Walker, WR 89 N. Miller.

BRONCOS 1 2:07 B. Marshall 2 yd. pass from K. Orton (M. Prater kick) (6-23, 2:46) 7 BRONCOS 1 0:00 M. Prater 48 yd. Field Goal (4-4, 0:48) 10 RAIDERS 2 6:37 S. Janikowski 48 yd. Field Goal (12-56, 8:23) 10 BRONCOS 2 1:09 M. Prater 21 yd. Field Goal (17-76, 5:28) 13 BRONCOS 3 10:57 K. Moreno 7 yd. run (M. Prater kick) (8-80, 4:03) 20				1	2	3	4	OT	TOTAL	FIELD GOALS (made	() miss	ed)
Team Otr Time Clock Time PLAY DESCRIPTION (Extra Point) (Drive Info) SCORE / Visitor Hon BRONCOS 1 2:07 B. Marshall 2 yd. pass from K. Orton (M. Prater kick) (6-23, 2:46) 7 BRONCOS 1 0:00 M. Prater 48 yd. Field Goal (4-4, 0:48) 10 RAIDERS 2 6:37 S. Janikowski 48 yd. Field Goal (12-56, 8:23) 10 BRONCOS 2 1:09 M. Prater 21 yd. Field Goal (11-76, 5:28) 13 BRONCOS 3 10:57 K. Moreno 7 yd. run (M. Prater kick) (8-80, 4:03) 20	VISITOR	Denver Br	oncos	10	3	7	3	_	23	M. Prater (48) (2	21) (24)	
BRONCOS 1 2:07 B. Marshall 2 yd. pass from K. Orton (M. Prater kick) (6-23, 2:46) 7 BRONCOS 1 0:00 M. Prater 48 yd. Field Goal (4-4, 0:48) 10 RAIDERS 2 6:37 S. Janikowski 48 yd. Field Goal (12-56, 8:23) 10 BRONCOS 2 1:09 M. Prater 21 yd. Field Goal (11-76, 5:28) 13 BRONCOS 3 10:57 K. Moreno 7 yd. run (M. Prater kick) (8-80, 4:03) 20	HOME	Oakland F	Raiders	0	3	0	0	_	3	S. Janikowski (48)		
BRONCOS 1 0:00 M. Prater 48 yd. Field Goal (4-4, 0:48) 10 RAIDERS 2 6:37 S. Janikowski 48 yd. Field Goal (12-56, 8:23) 10 BRONCOS 2 1:09 M. Prater 21 yd. Field Goal (11-76, 5:28) 13 BRONCOS 3 10:57 K. Moreno 7 yd. run (M. Prater kick) (8-80, 4:03) 20	Team	Qtr		PLAY DE	SCRIPTION	l (Extra Po	oint) (Driv	e Info)				ORE Home
RAIDERS 2 6:37 S. Janikowski 48 yd. Field Goal (12-56, 8:23) 10 BRONCOS 2 1:09 M. Prater 21 yd. Field Goal (11-76, 5:28) 13 BRONCOS 3 10:57 K. Moreno 7 yd. run (M. Prater kick) (8-80, 4:03) 20	BRONCO	S 1	2:07	B. Marsh	all 2 yd. pa	ass from K	. Orton (N	1. Prater k	ick) (6-23, 2	2:46)	7	0
BRONCOS 2 1:09 M. Prater 21 yd. Field Goal (11-76, 5:28) 13 BRONCOS 3 10:57 K. Moreno 7 yd. run (M. Prater kick) (8-80, 4:03) 20	BRONCO	S 1	0:00	M. Prate	r 48 yd. Fie	ld Goal (4	-4, 0:48)				10	0
BRONCOS 3 10:57 K. Moreno 7 yd. run (M. Prater kick) (8-80, 4:03) 20	RAIDERS	2	6:37	S. Janiko	wski 48 yc	I. Field Go	al (12-56,	8:23)			10	3
	BRONCO	S 2	1:09	M. Prate	r 21 yd. Fie	ld Goal (1	1-76, 5:28	3)			13	3
DDONCOC 4 11.57 M Drotor 04 vd Field Cool (16.00, 0.00)	BRONCO	S 3	10:57	K. Morer	no 7 yd. rur	n (M. Prate	er kick) (8	-80, 4:03)			20	3
BRUNUUS 4 11.57 IVI. PTALET 24 V.L. FIELU GUAI (10-00, 0.00)	BRONCO	S 4	11:57	M. Prate	r 24 yd. Fie	ld Goal (1	6-88, 8:Ò8	3)			23	3



						FIN	AI IN	וחועוח	JAL STATISTICS	3							
		De	enver E	ronco	e			DIVID	JAL OTATIOTIO			Nakla	nd Rai	dore			
RUSHING		ATT	Y		AVG		LG	TD	RUSHING		ATT		'DS	AVG	L		TI
C. Buckhalter		14		18	7.7		34	0	D. McFadden		12		45	3.8	1		(
K. Moreno		21		90	4.3		9	1	J. Russell		3		22	7.3	1		ľ
L. Jordan		6		12	2.0		5	0	M. Bush		6		20	3.3		9	ï
B. Marshall		1		5	5.0		5	0	J. Fargas		2		8	4.0		3 B	ì
P. Hillis		2		1	0.5		1	0	J. raiyas				U	4.0		J	
K. Orton		1		-1	-1.0		-1	Ö									
TOTAL		45	2	15	4.8		34	ĭ	TOTAL		23		95	4.1	1	5	
				TKD	/								TI	KD/			
PASSING	ATT	CMP	YDS	YD	, TD	LG	IN	Rtg.	PASSING	ATT	CMP	YD		D TD	LG	IN	Rtg
K. Orton	23	13	157	0/0	- 1	24	0	92.1	J. Russell	21	12	6	1 3/1	19 0	18	2	22.6
TOTAL	23	13	157	0/0	1	24	Ō	92.1	TOTAL	21					18	2	22.
PASS RECEIVING			NO	YDS		AVG	LG	TD	PASS RECEIVING			N	0	YDS	AVG	LG	TI
B. Marshall			5	67		13.4	23	1	M. Bush				4	20	5.0	-8	- 1
J. Gaffney			4	39		9.8	15	Ó	L. Murphy				2	25	12.5	18	
D. Graham			2	33		6.5	24	0	Z. Miller				2	17	8.5	12	
T. Scheffler			1	14		14.0	14	0	D. McFadden				2	3	1.5	7	
E. Royal			1	4		4.0	4	0	J. Fargas				2	-4	-2.0	0	
TOTAL			13	157	1	2.1	24	1	TOTAL			1	12	61	5.1	18	(
INTERCEPTIONS		N	10	YDS	AV	G	LG	TD	INTERCEPTIONS			NO	YDS	AV	G	LG	TE
A. Goodman			1	30	30		30	0									
R. Hill			1	18	18		18	0									
TOTAL			2	48	24.	0	30	0	TOTAL			0	0	0.	0	_	(
PUNTING	NO	YDS		VG	NET	TB	IN20	LG	PUNTING		NO	YDS	AVG	NET		IN20	
B. Kern	2	81		0.5	27.0	1	0	48	S. Lechler		4	190	47.5	42.3		1	53
TOTAL	2	81	1 40	0.5	27.0	1	0	48	TOTAL		4	190	47.5	42.3	0	1	53
PUNT RETURNS		NO	YDS			FC	LG	TD	PUNT RETURNS				DS	AVG	FC	LG	TE
E. Royal		2	21).5	0	17	0	J. Higgins			1	7	7.0	0	7	(
[DOWNED]		1	0		0.0	0	_	0	[TOUCHBACK]			1	0	0.0	0	_	(
[OUT OF BOUNDS RETURNS	6]	1 2	0 21	10	0.0	0	17	0	RETURNS			1	7	7.0	0	7	
KICKOFF RETUR	10	N			AVG	FC	LG	TD	KICKOFF RETURN	10		NO.	YDS	AVG	FC	LG	
E. Roval	NO.				25.0	0	25	0	J. Holland	NO		3	66	22.0	0	31	
[TOUCHBACK]			1 4		0.0	0		0	[TOUCHBACK]			3	00	0.0	0	_	
RETURNS					5.0	Ŏ	25	ŏ	RETURNS			3	66	22.0	Ŏ	31	
Denver Broncos		Own			Орј	1.		Out	Oakland Raiders		Own			Opp	1.		Ou
FUMBLES Fun	Lost	Rec.	Yds T	D F			TD	Bnds	FUMBLES Fu	m L	ost Rec.	Yds	TD	FF Re		TD	Bnds
C. Buckhalter	1 1	0	0	0 (0	0 0	0	0	D. McFadden	3	1 0	0	0	0	0 0	0	1
M. Haggan (0	0		1	0 0	0	0	Z. Miller	0	0 1	0	0		0 0		
	0	0	0	0	1	0 0	0	0	C. Morris	0	0 1	0	0	0	0 0	0	
B. Dawkins (0 (0	0	0 ()	1 0	0	0	R. Brown	0	0 0		0		0 0		
									M. Mitchell	0 3	0 0 1 2		0		1 0		
TOTAL 1	1 1	0	0	0 :	2	1 0	0	0	TOTAL		1 2		n	1	1 0	0	

	F	INAL TEAM	STATISTICS		
	BRONCOS	RAIDERS		BRONCOS	RAIDERS
TOTAL FIRST DOWNS	21	9	FGs - PATs Had Blocked	0-0	0-0
By Rushing	9	4	Net Punting Average	27.0	42.3
By Passing	10	4	TOTAL RETURN YARDAGE (Not Including Kickoffs)	69	
Bý Penalty	2	1	No. and Yards Punt Returns	2-21	1-7
THIRD DOWN EFFICIENCY	5-12-42%	3-10-30%	No. and Yards Kickoff Returns	1-25	3-66
FOURTH DOWN EFFICIENCY	1-2-50%	1-2-50%	No. and Yards Interception Returns	2-48	0-0
TOTAL NET YARDS	372	137	PENALTIES Number and Yards	5-30	6-53
Total Offensive Plays (inc. times thrown passing)	68	47	FUMBLES Number and Lost	1-1	3-1
Average gain per offensive play	5.5	2.9	TOUCHDOWNS	2	(
NET YARDS RUSHING	215	95	Rushing	1	(
Total Rushing Plays	45	23	Passing	1	(
Average gain per rushing play	4.8	4.1	EXTRA POINTS Made-Attempts	2-2	0-0
Tackles for a loss-number and yards	2-3	2-8	Kicking Made-Attempts	2-2	0-0
NET YARDS PASSING	157	42	FIELD GOALS Made-Attempts	3-3	1-1
Times thrown - yards lost attempting to pass	0-0	3-19	RED ZONE EFFICIENCY	2-6-33%	0-1-0%
Gross yards passing	157	61	GOAL TO GO EFFICIENCY	1-3-33%	0-0-0%
PASS ATTEMPTS-COMPLETIONS-HAD INTERCEPTE		21-12-2	SAFETIES	0	(
Avg gain per pass play (inc.# thrown passing)	6.8	1.8	FINAL SCORE	23	3
KICKOFFS Number-In End Zone-Touchbacks	6-6-3	2-2-1	TIME OF POSSESSION	36:15	23:45
PUNTS Number and Average	2-40.5	4-47.5			
Had Blocked	0	0			

						BRON	COS	DEFEI	ISIVE STATIST	TICS							
								(Press E	ox Totals)								
PLAYER	UT	Α	TT	S-YDS	I-YDS	PD	FF	FR	PLAYER	UT	Α	TT	S-YDS	I-YDS	PD	FF	FR
D. Williams	7	0	7	0-0	0-0	0	1	0	V. Holliday	1	1	2	0-0	0-0	0	0	0
E. Dumervil	5	0	5	2-15	0-0	0	0	0	R. McBean	0	2	2	0-0	0-0	0	0	0
A. Davis	2	1	3	0-0	0-0	0	0	0	W. Woodyard	0	2	2	0-0	0-0	0	0	0
B. Dawkins	3	0	3	0-0	0-0	0	0	1	R. Ayers	- 1	0	1	0-0	0-0	0	0	0
K. Peterson	2	1	3	0-0	0-0	0	0	0	C. Bailey	- 1	0	1	0-0	0-0	0	0	0
D. Reid	3	0	3	1-4	0-0	0	0	Ó	R. Fields	- 1	0	1	0-0	0-0	0	0	0
TEAM	3	Õ	3	0-0	0-0	ō	Õ	Ō	D. McBath	0	1	1	0-0	0-0	0	0	0
J. Williams	3	ō	3	0-0	0-0	ō	Ō	Ō	M. Thomas	0	1	1	0-0	0-0	0	0	0
M. Haggan	1	1	2	0-0	0-0	0	1	Ó	A. Goodman	0	0	0	0-0	1-30	1	0	0
R. Hill	1	1	2	0-0	1-18	Ť	Ó	Ō	TEAM TOTALS	34	11	45	3-19	2-48	2	2	1



WEATHER: Partly Cloudy, 55°, Wind N 6 mph • TIME: 3:05 • ATTENDANCE: 76,440

Wide receiver Brandon Marshall scored the game-winning touchdown on a 51-yard pass from Kyle Orton with 1:46 remaining in the fourth quarter to give the Denver Broncos a 17-10 victory over the Dallas Cowboys in front of 76,440 fans at INVESCO Field at Mile High. With the win, the Broncos posted their first 4-0 start since 2003

and only the sixth such opening to a year in club history.

The Broncos held the Cowboys scoreless for the game's final three quarters and kept Dallas out of the end zone on a goal-line stand at the 2-yard line with one second left to seal the victory.

Marshall's 51-yard score marked the third game-winning touchdown catch of his four-year career. He finished the game with four receptions for a team season-high 91 yards with one touchdown.

Orton led Denver to 17 unanswered points in the win and completed 20-of-29 (69.0%) passes for 243 yards with two touchdowns and no interceptions for a 117.5 passer rating that ranked as the second-highest figure of his career. He extended his streak without an interception to 151 consecutive passes.

Denver surrendered only 315 net yards and 74 rushing yards (3.0 avg.) to hold the Cowboys' top-rated rushing offense to season lows in all three categories. After allowing 10 points to Dallas, the Broncos have tied for the fifth-fewest points given up by a team through its first four games since the 1970 NFL merger.

During the final defensive stand, Broncos cornerback Champ Bailey posted back-to-back pass breakups on third and fourth down to prevent a game-tying score. Bailey finished the game with eight solo tackles, one interception (3 yds.) and a team season-high four pass breakups.

Broncos outside linebacker/defensive end Elvis Dumervil registered three solo stops and two sacks (5 yds.) to earn his third consecutive multiple-sack effort. Inside linebacker D.J. Williams tied for the team lead with nine tackles (all solo) and added one sack, two pass breakups and one fumble recovery that led to a touchdown.

After Dallas scored the game's first 10 points in the opening quarter, Broncos safety Renaldo Hill forced a fumble that was recovered by Williams. On the next play, Orton completed a 9-yard touchdown pass to running back Knowshon Moreno that cut Denyer's deficit to 10-7 with 10:04 left in the first half.

Kicker Matt Prater's 28-yard field goal at 5:58 of the fourth quarter tied the game at 10.

Denver then forced a Dallas punt that gave the Broncos possession of the ball at their 27-yard line with 2:47 remaining on the game clock. At the two-minute warning, Orton completed a pass down the right sideline to Marshall, who weaved down the field for the 51-yard, game-winning score.

OFFICIALS:

Referee — Walt Anderson (66); Umpire — Scott Dawson (70); Head Linesman — Phil McKinnely (110); Line Judge — Byron Boston (18); Side Judge — James Coleman (95); Field Judge — Rob Vernatchi (75); Back Judge — Billy Smith (2); Replay — Dale Hamer.

		DENVER	BRON	CO	S
OFFE	NSE		DEFEN	ISE -	
WR	19	E. Royal	LE	98	R. McBean
LT	78	R. Clady	NT	91	R. Fields
LG	71	R Hochstein	RE	90	K. Peterson
C	62	C. Wiegmann	OLB	57	M. Haggan
RG	73	C. Kuper	ILB	54	A. Davis
RT	74	R. Harris	ILB	55	D. Williams
TE	89	D. Graham	OLB	92	E. Dumervil
TE	88	T. Scheffler	LCB	24	C. Bailey
WR	15	B. Marshall	RCB	21	A. Goodman
QB	8	K. Orton	S	23	R. Hill
RB	28	C. Buckhalter	S	20	B. Dawkins

BRONCOS SUBSTITUTIONS: P 1 B. Kern, K 5 M. Prater, WR 10 J. Gaffney, WR 11 K. McKinley, WR 14 B. Stokley, RB 22 P. Hillis, CB 26 J. Williams, BB 27 K. Moreno, S 30 D. Bruton, S 31 D. McBath, RB 32 L. Jordan, S 36 J. Barrett, LB/DE 56 R. Ayers, LB 59 W. Woodyard, LS G. L. Paxton, G 70 S. Olsen, DL 79 M. Thomas, TE 81 R. Quinn, LB/DE 95 D. Reid, DL 97 L. Smith, DL 99 V. Holliday, DID NOT PLAY: OB 2 Chris. Simms, T 76 T. Polumbus. INACTIVE: 30B 3 T. Brandstater, CB 33 A. Smith, LB/FB 46 S. Larsen, G/C 50 B. Hamilton, DL 75 C. Baker, T 77 B. Gorin, WR 84 B. Lloyd, LB/DE 94 J. Moss.

DALLAS COWBOYS

OFFENSE DEFENSE WR 11 R. Williams LE 96 M. Spears LT 76 F. Adams NT 90 J. Ratliff LG 63 K. Kosier RE 99 J. Olshansk

RE 99 I. Olshansky C 65 A. Gurode SLB 93 A. Spencer RG 70 L. Davis MILB 56 B. James RT 75 M. Colombo MOLB 51 K. Brooking TE 82 J. Witten WLB 94 D. Ware TE 80 M. Bennett LCB 41 T. Newman QB 9 T. Romo RCB 21 M. Jenkins FB 34 D. Anderson FS 26 K. Hamlin RB 24 M. Barber SS 43 G. Sensabaugh

COWBOYS SUBSTITUTIONS: P 1 M. McBriar, K 6 N. Folk, WR 17 S. Hurd, K 18 D. Buehler, WR 19 M. Austin, CB 20 A. Ball, RB 23 T. Choice, S 25 P. Watkins, RB 31 C. Washington, CB 32 O. Scandrick, LB 53 S. Octavien, LB 54 B. Carpenter, LB 57 V. Butler, LB 58 J. Williams, T 68 D. Free, C 71 C. Procter, DE 72 S. Bowen, WR 84 P. Crayton, TR 89 J. Phillips, LS 91 L. Ladouceur, NT 95 J. Siavil, DE 97 J. Hatcher. DID NOT PLAY: OB 3 J. Kitna. INACTIVE: 30B 7 S. McGee, RB 28 F. Jones, S 36 M. Hamlin, G 64 M. Holland, C 69 D. Preston, T 77 P. McQuistan, WR 85 K. Ogletree, LB 98 C. Johnson.

			1	2	3	4	OT	TOTAL	FIELD GOALS (made	e () miss	ed)
ISITOR	Dallas Co Denver B		10 0	0 7	0	0 10	_	10 17	N. Folk (49) M. Prater (28)		
Team	Qtr	Clock Time	PLAY DE	SCRIPTIO	N (Extra P	oint) (Driv	re Info)			SC(Visitor	RE Home
COWBO	YS 1	5:56	N. Folk 4	9 yd. Field	Goal (8-3	8, 3:27)				3	0
COWBO	YS 1	0:43	M. Barbe	er 1 yd. rur	(N. Folk I	kick) (8-61	, 3:41)			10	0
BRONCO	OS 2	10:04						ick) (1-9, 0:0	06)	10	7
BRONCO	OS 4	5:58	M. Prate	r 28 yd. Fie	eld Goal (8	3-65, 3:37)				10	10
BRONCO	OS 4	1:46	B. Marsh	all 51 vd. i	pass from	K. Orton (M. Prater	kick) (3-73,	1:01)	10	17

							FIN	AL IN	DIVID	UAL STATISTICS								
		D	allas	Cowb	oys								Den	ver Bro	ncos			
RUSHING		ATT		YDS	- 1	AV G		LG	TD	RUSHING		AT	г	YDS	AVG	L	G	TD
M. Barber		11		41		3.7		9	1	K. Moreno		15		65	4.6		4	0
T. Choice		14		33		2.4		14	0	C. Buckhalter		6	3	37	6.2	1	0	0
										L. Jordan		2		14	7.0	1	1	0
										K. Orton		3		0	0.0		1	0
TOTAL		25		74		3.0		11	1	TOTAL		25	5	116	4.6	1	4	0
				1	KD/									T	KD/			
PASSING	ATT	CMP	YDS	3	YD	TD	LG	IN	Rtg.	PASSING	ATT	CMI	P YI	os	YD TD	LG	IN	Rtg.
T. Romo	42	25	25		14	0	53	1	77.1	K. Orton	29	21			/22 1	51		117.5
TOTAL	42	25	25	5 5,	14	0	53	1	77.1	TOTAL	29	21	0 2	43 3	/22 1	51	0 .	117.5
PASS RECEIVING			NO) Y	DS	Α	/G	LG	TD	PASS RECEIVING				NO	YDS	AVG	LG	TD
T. Choice					47		1.4	28	0	C. Buckhalter				5	55	11.0	23	0
J. Witten			4		31		.8	9	0	B. Marshall				4	91	22.8	51	1
S. Hurd					62	20		53	0	D. Graham				3	36	12.0	15	0
R. Williams			;		35	- 11		15	0	T. Scheffler				3	26	8.7	11	0
M. Austin			3		19 16		5.3	11 9	0	E. Royal K. Moreno				2	16 11	8.0 5.5	12 9	0
P. Crayton M. Barber			3		16 27	13	5.3	26	0	J. Gaffney				1	8	5.5 8.0	8	1 0
M. Bennett					13		i.0	13	0	J. Gailley				1	0	0.0	0	U
D. Anderson					5		i.0	50	0									
TOTAL			2		:55		.2	53	0	TOTAL				20	243	12.2	51	2
INTERCEPTIONS			NO	YDS	2	AVG		LG	TD	INTERCEPTIONS			NO	YDS	AV	C	LG	TD
INTERIORI FIONS			NO	100	,	AVU		Lu	10	C. Bailev			1	3		.0	3	0
TOTAL			0	- (0	0.0		_	0	TOTAL			1	3		.0	3	Ō
PUNTING	NO	YE	s	AVG	N	ET	ТВ	IN20	LG	PUNTING	N	n	YDS	AV	G NET	тв	IN20	LG
M. McBriar	6	29		49.3		1.7	0	3	60	B. Kern		6	305	50.			2	62
TOTAL	6	29	16	49.3		1.7	Ö	3	60	TOTAL		6	305	50.			2	62
PUNT RETURNS		NO	YD	S	AVG	F	С	LG	TD	PUNT RETURNS			NO	YDS	AVG	FC	LG	TD
P. Crayton		2	1		7.5		1	10	0	E. Royal			4	46	11.5	2	15	0
FOUT OF BOUNDS	3]	1		0	0.0		0	_	0									
[TOUCHBACK]	1	2		0	0.0		0	_	0									
RETURNS		2	1	5	7.5		1	10	0	RETURNS			4	46	11.5	2	15	0
KICKOFF RETURN	IS	1	10	YDS	AV	G	FC	LG	TD	KICKOFF RETURN	S		NO	YDS	AVG	FC	LG	TD
M. Austin			2	52	26.	0	0	28	0	K. McKinley			2	49	24.5	0	30	0
[TOUCHBACK]			2	0	0.		0	_	0	[TOUCHBACK]			1	0	0.0	0	_	. 0
RETURNS			2	52	26.	0	0	28	0	RETURNS			2	49	24.5	0	30	0
Dallas Cowboys		Own				Орр.			Out	Denver Broncos		0wn			Ор			Out
	Lost		Yds	TD		Rec.	Yds		Bnds	FUMBLES Fur		t Rec			FF Re			Bnds
T. Romo 2		1	0	0	0	0	0		0	11. 011011		0 .			0		0 0	0
D. Ware 0		0	0	0	1	0	0		0			1 (0		0 0	
B. James 0	0	0	0	0	0	1	0	0	0			0 (1		0 0	0
TOTAL 2	. 1	1	0	0	1	_	0	0	0			0 (1 ·			0 1		8 0 8 0	
TUTAL 2	: 1	- 1	U	U	- 1	1	U	U	U	IUIAL	۷.	1 1	1 -2	U	ı	1 1	o U	0

ONCOS COWBOYS 18 FGS - PATS Had Blocked 0-0 7 Net Punting Average 41,7 8 TOTAL RETURN YARDAGE (Not Including Kickoffs) 15 10-20% No. and Yards Fuckoff Returns 2-15 9-1-0% No. and Yards Kickoff Returns 2-5 9-1-0% No. and Yards Kickoff Returns 0-0 9-1-0% PRAILTES Number and Yards 7-70 15 FUMBLES Sumber and Lost 2-1 116 Rushing 1 125 Passing 0	0-0 41.7 49 4-46 2-49 1-3 10-81 2-1 2 0 2
7 Net Punting Average 41.7 8 TOTAL RETURN YARDAGE (Not Including Kickoffs) 15 10-20% No. and Yards Punt Returns 2-15 90-1-0% No. and Yards Kickoff Returns 0-0 337 PENALTIES Number and Yards 7-70 57 FUMBLES Number and Lost 2-1 5.9 TOUCHDOWNS 1 116 Rushing 1	41.7 49 4-46 2-49 1-3 10-81 2-1 2 0
8 TOTAL RETUÑN YAPÑABE (Not Including Kickoffs) 15 3 No. and Yards Punt Returns 2-15 10-20% No. and Yards Kickoff Returns 2-52 0-1-0% No. and Yards Interception Returns 0-0 7-70 FURALTIES Number and Yards 7-70 57 FUMBLES Number and Lost 2-1 5.9 TOUCHDOWNS 1 116 Rushing 1	49 4-46 2-49 1-3 10-81 2-1 2 0
3 No. and Vards Punt Returns 2-15 10-20% No. and Vards Kickoff Returns 2-52 0-1-0% No. and Vards Kickoff Returns 0-0 337 PENAL ITES Number and Vards 7-70 57 FUMBLES Number and Lost 2-1 5.9 TOUCHDOWNS 1 116 Rushing 1	4-46 2-49 1-3 10-81 2-1 2 0
10-20% No. and Yards Kickoff Returns 2-52 0-1-0% No. and Yards Interception Returns 0-0 337 PENALTIES Number and Yards 7-70 57 FUMBLES Number and Lost 2-1 100 TUDOWNS 1 Rushing 1	2-49 1-3 10-81 2-1 2 0
0-1-0% No. and Yards Interception Returns 0-0 9 PENALTIES Number and Yards 7-70 57 FUMBLES Number and Lost 2-1 5.9 TOUCHDOWNS 1 116 Rushing 1 1	1-3 10-81 2-1 2 0 2
337 PENALTIES Number and Yards 7-70 57 FUMBLES Number and Lost 2-1 5.9 TOUCHDOWNS 1 116 Rushing 1	10-81 2-1 2 0 2
57 FUMBLES Number and Lost 2-1 5.9 TOUCHDOWNS 1 116 Rushing 1	2-1 2 0 2
5.9 TOUCHDOWNS 1 116 Rushing 1	2 0 2
116 Rushing 1	2 0 2
	0 2
	2
4.6 EXTRA POINTS Made-Attempts 1-1	2-2
0-0 Kicking Made-Attempts 1-1	2-2
221 FIELD GOALS Made-Attempts 1-1	1-1
3-22 RED ZONE EFFICIENCY 1-3-33% 243 GOAL TO GO FFFICIENCY 1-2-50%	1-2-50%
	1-1-100%
	U
	26:53
	20.53
6 60 0	
	2-93 GORL TO GETTIGENOT 12-93 % 2-90-0 SAFFIES 9.0 6.9 FINAL SCORE 10 4-3-2 TIME OF POSSESSION 33:07 5-50.8

						BRON	COS	DEFE	ISIVE STATIST	TICS							
								(Press E	ox Totals)								
PLAYER	UT	Α	TT	S-YDS	I-YDS	PD	FF	FR	PLAYER	UT	Α	TT	S-YDS	I-YDS	PD	FF	FR
A. Davis	7	2	9	0-0	0-0	0	0	0	R. Avers	1	1	2	0-0	0-0	0	0	0
D. Williams	9	0	9	1-1	0-0	2	0	1	R. Fields	1	1	2	0-0	0-0	0	0	0
C. Bailey	8	0	8	0-0	1-3	4	0	0	R. McBean	0	2	2	0-0	0-0	ñ	0	ñ
B. Dawkins	6	1	7	0-0	0-0	1	0	0	L. Smith	4	-	2	0-0	0-0	0	0	0
K. Peterson	4	1	5	0-0	0-0	0	0	0			- !	_			U	-	U
M. Haggan	3	1	4	0-0	0-0	n	0	n	J. Williams	2	0	2	0-0	0-0	1	0	0
E. Dumervil	3	ò	3	2-5	0-0	ŏ	ŏ	ŏ	A. Goodman	1	0	1	0-0	0-0	0	0	0
R. Hill	2	Ĭ.	3	1-4	0-0	1	1	ō	V. Holliday	1	0	1	1-4	0-0	0	0	0
W. Woodyard	2	1	3	0-0	0-0	Ó	Ö	Ō	TEAM TOTALS	51	12	63	5-14	1-3	9	1	- 1

Sunday, Oct. 11, 2009 • 2:16 p.m. MDT • INVESCO Field at Mile High • Denver

WEATHER: Cloudy, 30°, Wind NW 4 mph • TIME: 3:19 • ATTENDANCE: 76,011

Kicker Matt Prater's game-winning 41-yard field goal in overtime clinched the Denver Broncos' 20-17 comeback victory against the New England Patriots in front of 76,011 fans at INVESCO Field at Mile High. The Broncos overcame a 10-point deficit in the second half to record their fifth 5-0 start in franchise history.

With the win, Head Coach Josh McDaniels became only the sixth rookie head coach in the Super Bowl era (since 1966) to start 5-0.

Broncos quarterback Kyle Orton directed two 90-vard drives (90, 98 yds.) that culminated in 11-yard passing touchdowns to wide receiver Brandon Marshall in the second and fourth quarters. respectively. The 98-yard drive was Denver's longest fourth-quarter game-winning or game-saving touchdown drive since "The Drive" during the 1986 AFC Championship Game.

Orton finished the game completing 35-of-48 (72.9%) passes for 330 yards with two touchdowns and one interception for a 96.7 passer rating. His 48 pass attempts and 72.9 completion percentage set career bests.

Marshall finished the game with eight receptions for 64 yards and two receiving touchdowns that marked the third multipletouchdown game of his career. Broncos wide receiver Eddie Royal posted game highs with 10 receptions for 90 yards.

Denver rookie running back Knowshon Moreno logged the first start of his NFL career and finished with a team-high 124 yards from scrimmage (88 rushing, 36 receiving).

The Broncos' defense shut out its opponent in the second half for the fourth consecutive week. Denver did not allow a third-down conversion in the final two quarters for the third game in a row.

Inside linebacker D.J. Williams led the Broncos in tackles for the third time this season with nine stops (8 solo). Denver cornerback Jack Williams registered seven solo tackles and two pass breakups.

The Broncos trailed by 10 points entering the third quarter until Prater's 24-yard field goal brought them within one score, 17-10, with 7:22 remaining in the period

After the Patriots pinned the Broncos inside their own 2-yard line midway through the fourth quarter, Orton completed 6-of-10 attempts for 76 yards to lead the 98-yard touchdown drive. It was capped by an 11-yard scoring pass to Marshall that tied the game at 17 with 5:21 left in the game.

On New England's next possession, defensive lineman Vonnie Holliday forced a fumble on a sack of Tom Brady that was recovered by outside linebacker/defensive end Elvis Dumervil to ultimately send the game into overtime.

Denver won the coin toss in overtime and took possession. Orton completed his first four pass attempts for 41 yards and Moreno contributed 20 rushing yards on three carries (6.7 avg.) to set up Prater's game-winning 41-yard field goal.

OFFICIALS:

Referee — Carl Cheffers (51); Umpire — Undrey Wash (96); Head Linesman — Kent Payne (79): Line Judge — Charles Stewart (62): Side Judge — Jeff Lamberth (103); Field Judge — Jon Lucivansky (89); Back Judge — Dino Paganelli (105); Replay — Larry Nemmers.

		DENVER	BRON	CO	S
OFFE	NSE		DEFEN	ISE -	
TE	88	T. Scheffler	LE	98	R. McBean
LT	78	R. Clady	NT	91	R. Fields
LG	50	B. Hamilton	RE	90	K. Peterson
C	62	C. Wiegmann	OLB	57	M. Haggan
RG	73	C. Kuper	ILB	54	A. Davis
RT	74	R. Harris	ILB	55	D. Williams
TE	89	D. Graham	OLB	92	E. Dumervil
WR	10	J. Gaffney	LCB	24	C. Bailey
WR	15	B. Marshall	RCB	21	A. Goodman
QB	8	K. Orton	S	23	R. Hill
RB	27	K. Moreno	S	20	B. Dawkins

BRONCOS SUBSTITUTIONS: P 1 B. Kern, K 5 M. Prater, WR 11 K. McKinley, WR 14 B. Stokley, WR 19 E. Royal, RB 22 P. Hillis, CB 26 l. Williams, S 30 D. Bruton, S 31 D. McBath, RB 32 L. Jordan, CB 33 A. Smith, S 36 J. Barrett, LB/DE 56 R. Avers, ILB 59 W. Woodvard LS 66 L. Paxton, OL 71 R. Hochstein, T 76 T. Polumbus, DL 79 M. Thomas, TE 81 R. Quinn, LB/DE 95 D. Reid, DL 97 L. Smith, DL 99 V. Holliday. DID NOT PLAY: QB 2 C. Simms. INACTIVE: 3QB 3 T. Brandstater, RB 28 C. Buckhalter, LB/FB 46 S. Larsen, G 70 S. Olsen, DL 75 C. Baker, T 77 B. Gorin, WR 84 B. Lloyd, LB/DE 94 J. Moss.

OFFE	NSF		 DEFEN 	ISF-	
WR	83	W. Welker	LE	94	T. Warren
LT	72	M. Light	DT	75	V. Wilfork
LG	70	L. Mankins	DT	99	M. Wright
C	67	D. Koppen	RE	97	J. Green
RG	61	S. Neal	OLB	58	P. Woods
RT	77	N. Kaczur	ILB	59	G. Guyton
TE	84	B. Watson	OLB	96	A. Thomas
TE	86	C. Baker	LCB	29	S. Springs
QB	12	T. Brady	RCB	23	L. Bodden
RB	34	S. Morris	SS	31	B. Meriweather
WR	81	R. Moss	FS	30	B. McGowan

PATRIOTS SUBSTITUTIONS: K 3 S. Gostkowski, P 6 C. Hanson, WR 11 J. Edelman, WR 18 M. Slater, CB 24 J. Wilhite, S 25 P. Chung, CB 28 D. Butler, RB 33 K. Faulk, DB 38 B. Lockett, RB 39 L. Maroney, RB 42 B. Green-Ellis, LS 47 J. Ingram, LB 50 R. Ninkovich, LB 51 J. Mayo, LB 52 E. Alexander, LB 55 D. Burgess, OL 63 D. Connolly, OL 76 S. Vollmer, TE 80 M. Matthews, WR 88 S. Aiken, DL 91 M. Pryor, LB 95 F. Banta-Cain. DID NOT PLAY: QB 8 B. Hoyer. INACTIVE: WR 13 J. Galloway, WR 21 F. Taylor, CB 22 T. Wheatley, S 36 J. Sanders, OL 60 R. Ohrnberger, G 71 K. Simmons, DL 74 T. Sands, DL 92 R. Brace.

			1	2	3	4	OT	TOTAL	F	IELD GOAL	S (made () miss	ed)
VISITOR	New Engl	and Patriots	10	7	0	0	0	17	5	6. Gostkows	ki (53) 40\	ΝL	
HOME	Denver B	roncos	0	7	3	7	3	20	Ν	 Prater 	48WR (24) (41)	
Team	Qtr	Clock Time	PLAY DE	SCRIPTION	(Extra P	oint) (Driv	e Info)						ORE Home
PATRIOT	S 1	6:44	W. Welke	er 8 yd. pas	s from T.	Brady (S.	Gostkows	ki kick) (7-6	2, 4:1	6)		7	0
PATRIOT	S 1	3:51	S. Gostk	owski 53 yo	I. Field G	oal (5-8, 1:	27)					10	0
BRONCO	S 2	4:31	B. Marsh	nall 11 yd. p	ass from	K. Orton (M. Prater	kick) (10-90	0, 5:03	3)		10	7
PATRIOT	S 2	0:05	B. Watso	n 7 yd. pas	s from T.	Brady (S.	Gostkows	ki kick) (10	-74, 4:	26)		17	7
BRONCO	S 3	7:22	M. Prate	r 24 yd. Fiel	ld Goal (1	12-66, 6:32	!)					17	10
BRONCO	S 4	5:21	B. Marsh	nall 11 yd. p	ass from	K. Orton (M. Prater	kick) (12-98	3, 4:38	3)		17	17
BRONCO	S OT	10:09	M. Prate	r 41 yd. Fiel	ld Goal (1	11-58, 4:51)					17	20

						FIN/	AL IN	DIVID	UAL STATISTICS									
		New	England	l Patri	ots							Denv	ver Bro	ncos				
RUSHING		ATT	YDS	3	AVG		LG	TD	RUSHING		ATT		YDS	AVG	ì	L	G	TD
S. Morris		17	68		4.0		19	0	K. Moreno		21		88	4.2		13	3	0
L. Maroney		5	21	ı	4.2		10	0	L. Jordan		3		9	3.0)		4	0
K. Faulk		4	8		2.0		4	0	B. Marshall		1		6	6.0)		6	0
T. Brady		1	-1		-1.0		-1	0										
TOTAL		27	96	ì	3.6		19	0	TOTAL		25		103	4.1	1	1	3	0
				TKD/									Т	KD/				
PASSING	ATT	CMP	YDS	YD	TD	LG	IN	Rtg.	PASSING	ATT	CMP	YE	os	YD 1	ΓD	LG	IN	Rtg.
T. Brady	33	19	215	1/6	2	36	0	97.4	K. Orton	48	35			2/9	2	27	1	96.7
TOTAL	33	19	215	1/6	2	36	0	97.4	TOTAL	48	35	3	30 2	2/9	2	27	1	96.7
PASS RECEIVING			NO	YDS	A۱	'G	LG	TD	PASS RECEIVING				NO	YDS	-	AVG	LG	TD
W. Welker			8	86	10	.8	17	1	E. Royal				10	90		9.0	15	0
K. Faulk			3	26	8	.7	16	0	B. Marshall				8	64		8.0	13	2
J. Edelman			3	15	5	.0	6	0	J. Gaffney				6	61	1	0.2	18	0
S. Morris			2	39	19	.5	35	0	T. Scheffler				4	45	1	1.3	14	0
B. Watson			2	13	6	.5	7	1	K. Moreno				4	36		9.0	27	0
R. Moss			1	36	36	.0	36	0	D. Graham				3	34	1	1.3	18	0
TOTAL			19	215	11	.3	36	2	TOTAL				35	330		9.4	27	2
INTERCEPTIONS			NO	YDS	A۱	'G	LG	TD	INTERCEPTIONS				NO	YDS	I	N G	LG	TD
R. Moss			1	0		.0	0	0										
TOTAL			1	0	0	.0	0	0	TOTAL				0	0		0.0	_	0
PUNTING	NO				NET	TB	IN20	LG	PUNTING	NO		YDS	AVO		ET	TB	IN20	LG
C. Hanson	5				12.4	0	2	49	B. Kern		5	231	46.2		7.8	1	2	64
TOTAL	5	22	2 44.	4 4	2.4	0	2	49	TOTAL	,	5	231	46.2	2 37	7.8	1	2	64
PUNT RETURNS		NO	YDS	AVO	G F	C	LG	TD	PUNT RETURNS			NO	YDS	AVG		FC	LG	TD
J. Edelman		2	22	11.0	0 (0	16	0	E. Royal			1	11	11.0		2	- 11	0
[DOWNED]		2	0	0.0		0	_	0	A. Smith			1	-1	-1.0		0	-1	0
[OUT OF BOUNDS	6]	1	0	0.0		0	_	0	[DOWNED]			1	0	0.0		0	_	0
RETURNS		2	22	11.	0 1	0	16	0	RETURNS			2	10	5.0		2	11	0
KICKOFF RETURN	IS	N				FC	LG	TD	KICKOFF RETURN	S		NO	YDS	AV		FC	LG	
J. Edelman			4 93	23	3.3	0	32	0	K. McKinley			1	25	25	.0	0	25	0
									R. Hochstein			1	6	6	.0	0	6	0
									[TOUCHBACK]			3	0		.0	0	_	
RETURNS			4 93	23	.3	0	32	0	RETURNS			2	31	15.	.5	0	25	0
New England Pat		Own			Opp.			Out	Denver Broncos		Own			(Opp.			Out
	Lost		Yds TD		Rec.	Yds		Bnds		n Los		Yds		FF I	Rec.	Yds		Bnds
T. Brady 1		0	0 0		0	0	0	0		1 1		0		0	0	C		
S. Morris 1		0	0 0		0	0	0	0		1 (0		0	0	C		
N. Kaczur C	0 (1	0 0	0	0	0	0	0	J. Williams	0 0) 1	8	0	0	0	0	0	0

BRONCOS

	F	INAL TEAM	STATISTICS		
	PATRIOTS	BRONCOS		PATRIOTS	BRONCOS
TOTAL FIRST DOWNS	18	27	FGs - PATs Had Blocked	0-0	0-0
By Rushing	5	4	Net Punting Average	42.4	37.8
By Passing	11	21	TOTAL RETURN YARDAGE (Not Including Kickoffs)		10
By Penalty	2	2	No. and Yards Punt Returns	2-22	2-10
THIRD DOWN EFFICIENCY	5-14-36%	6-14-43%	No. and Yards Kickoff Returns	4-93	2-31
FOURTH DOWN EFFICIENCY	0-0-0%	0-0-0%	No. and Yards Interception Returns	1-0	0-0
TOTAL NET YARDS	305	424	PENALTIES Number and Yards	4-46	3-20
Total Offensive Plays (inc. times thrown passing)	61	75	FUMBLES Number and Lost	2-1	2-1
Average gain per offensive play	5.0	5.7	TOUCHDOWNS	2	2
NET YARDS RUSHING	96	103	Rushing	0	0
Total Rushing Plays	27	25	Passing	2	2
Average gain per rushing play	3.6	4.1	EXTRA POINTS Made-Attempts	2-2	2-2
Tackles for a loss-number and yards	1-2	2-4	Kicking Made-Attempts	2-2	2-2
NET YARDS PASSING	209	321	FIELD GOALS Made-Attempts	1-2	2-3
Times thrown - yards lost attempting to pass	1-6 215	2-9 330	RED ZONE EFFICIENCY	2-2-100%	2-3-67%
Gross yards passing			GOAL TO GO EFFICIENCY	1-1-100%	0-0-0%
PASS ATTEMPTS-COMPLETIONS-HAD INTERCEPTE		48-35-1 6.4	SAFETIES FINAL COORE	0 17	U
Avg gain per pass play (inc.# thrown passing) KICKOFFS Number-In End Zone-Touchbacks	6.1 5-4-3	4-0-0	FINAL SCORE TIME OF POSSESSION	28:22	20 36:29
	5-44.4	5-46.2	TIME OF FUSSESSION	20.22	30.29
PUNTS Number and Average	5-44.4				
Had Blocked	0	0	l		

V. Holliday

W. Woodyard

E. Dumervil

0 0 0 0

0 0 0 0 0 0 0

0

						BRON	COS	DEFE	ISIVE STATIST	TICS							
								(Press E	ox Totals)								
PLAYER	UT	Α	TT	S-YDS	I-YDS	PD	FF	FR	PLAYER	UT	Α	TT	S-YDS	I-YDS	PD	FF	FR
D. Williams	8	1	9	0-0	0-0	0	0	0	K. Peterson	2	1	3	0-0	0-0	0	0	0
B. Dawkins	5	2	7	0-0	0-0	2	0	0	C. Bailey	2	0	2	0-0	0-0	1	0	0
J. Williams	7	0	7	0-0	0-0	2	0	0	A. Goodman	2	0	2	0-0	0-0	0	0	0
W. Woodyard	3	2	5	0-0	0-0	0	1	0	R. Hill	1	1	2	0-0	0-0	0	0	0
R. Ayers	3	0	3	0-0	0-0	0	0	0	E. Dumervil	1	0	1	0-0	0-0	0	0	1
A. Davis	3	0	3	0-0	0-0	1	0	0	M. Haggan	1	0	1	0-0	0-0	0	0	0
R. Fields	1	2	3	0-0	0-0	0	0	0	R. McBean	1	0	1	0-0	0-0	0	0	0
V. Holliday	3	0	3	1-6	0-0	0	1	0	TEAM TOTALS	43	9	52	1-6	0-0	6	2	1

246 247

J. Mayo

B. McGowan

0 0

0

Denver 34, San Diego 23

Monday, Oct. 19, 2009 • 5:40 p.m. PDT • Qualcomm Stadium • San Diego

WEATHER: Clear, 68°, Wind WSW 8 mph • TIME: 3:02 • ATTENDANCE: 68,615

Wide receiver Eddie Royal became the 11th player in NFL history to score on a kickoff return touchdown and a punt return touchdown in the same game to help the Denver Broncos defeat the San Diego Chargers 34-23 on *Monday Night Football* in front of 68,615 fans at Qualcomm Stadium.

With the victory, Head Coach Josh McDaniels became only the fourth rookie head coach in the Super Bowl era (since 1966) to start a season 6-0. Denver also improved to 6-0 for the first time since its 1998 Super Bowl-winning season.

Royal's 93-yard kickoff return touchdown and 71-yard punt return touchdown helped him finish with a team-record 235 special-teams return yards (158 kickoff return, 77 punt return). The touchdowns were the first of his career as a returner.

Offensively, Broncos quarterback Kyle Orton completed 20-of-29 (69.0%) passes for 229 yards with two touchdowns and no interceptions for a 1154 passer rating. His most productive target for the night was tight end Tony Scheffler, who notched his second career 100-yard receiving game with six catches for 101 yards, including a score and a 52-yard grab that set up Denver's final touchdown.

Denver's defense was exceptional in the second half, allowing only three points and not surrendering a third-down conversion in the final two quarters for the fourth consecutive game. The Broncos finished the final half allowing only 104 yards of offense.

The Broncos tied their season high with five sacks, including two by outside linebacker/defensive end Elvis Dumervil. His third-quarter sack also forced a fumble that led to a field goal.

Cornerback Champ Bailey had a strong outing for Denver in its secondary, posting a team-high seven solo tackles along with one pass breakup and one forced fumble.

Superb special teams play highlighted the first half with both teams accounting for three return scores. Royal's 93-yard kickoff return touchdown at 4:39 of the first quarter gave Denver a 7-3 lead, and his 71-yard punt return score put the Broncos ahead 17-10 with 5:53 left in the first half.

San Diego running back Darren Sproles' 77-yard punt return touchdown sent the Chargers into halftime with a 20-17 lead.

A 50-yard field goal by kicker Nate Kaeding in the third quarter extended San Diego's lead to 23-17 before Scheffler's 19-yard touchdown grab but Denver ahead 24-23 entering the final period.

A 29-yard field goal by kicker Matt Prater increased the Broncos' lead to 27-23 with 13:05 to play, and Denver put the game out of reach on a 5-yard touchdown catch by wide receiver Brandon Stokley with 2:55 remaining.

OFFICIALS:

Referee — Scott Green (19); Umpire — Butch Hannah (40); Head Linesman — Tom Stabile (24); Line Judge — Thomas Symonette (100); Side Judge — Larry Rose (128); Field Judge — Dyrol Prioleau (109); Back Judge — Scott Helverson (93); Replay — Dick Creed.

		DENVER	BRON	CO	S
OFFE	NSE		DEFEN	ISE -	
WR	19	E. Royal	LE	98	R. McBean
LT	78	R. Clady	NT	91	R. Fields
LG	50	B. Hamilton	RE	90	K. Peterson
C	62	C. Wiegmann	OLB	57	M. Haggan
RG	73	C. Kuper	ILB	54	A. Davis
RT	74	R. Harris	ILB	55	D. Williams
TE	89	D. Graham	OLB	92	E. Dumervil
TE	88	T. Scheffler	LCB	24	C. Bailey
WR	15	B. Marshall	RCB	21	A. Goodman
QB	8	K. Orton	S	23	R. Hill
RB	27	K. Moreno	S	20	B. Dawkins

BRONCOS SUBSTITUTIONS: P 1 B. Kern, K 5 M. Prater, WR 10 J. Gaffney, WR 14 B. Stokley, RB 22 P. Hillis, CB 26 J. Williams, RB 28 C. Buckhatter, S 30 D. Bruton, S 31 D. McBath, RB 32 L. Jordan, CB 33 A. Smith, S 36 J. Barrett, LB/DE 56 R. Ayers, ILB 59 W. Woodyard, LS 66 L. Paxton, OL 71 R. Hochstein, T 76 T. Polumbus, DL 79 M. Thomas, TE 31 R. Quinn, LB/DE 95 D. Reid, DL 97 L. Smith, DL 99 V. Holliday. DID NOT PLAY: OB 2 C. Simms. INACTIVE: 30B 3 T. Brandstater, WR 11 K. McKinley, LB/FB 46 S. Larsen, G 70 S. Olsen, DL 75 C. Baker, T 77 B. Gorin, WR 34 B. Lloyd, LB/DE 94 J. Moss.

SAN DIEGO CHARGERS

SEEENOE

OFFE			DEFEN	ISE	
WR	89	C. Chambers	DE	74	J. Cesaire
LT	73	M. McNeill	DT	91	O. Nwagbuo
LG	68	K. Dielman	DE	93	L. Castillo
C	63	S. Mruczkowski	OLB	95	S. Phillips
RG	65	L. Vasquez	ILB	54	S. Cooper
RT	66	J. Clary	ILB	99	K. Burnett
TE	85	A. Gates	OLB	56	S. Merriman
WR	83	V. Jackson	LCB	23	Q. Jammer
QB	17	P. Rivers	RCB	31	A. Cromartie
FB	22	J. Hester	SS	25	K. Ellison
RB	21	L. Tomlinson	FS	32	E. Weddle

CHARGERS SUBSTITUTIONS: P 5 M. Scifres, K 10 N. Kaeding, WR 11 L. Naanee, CB 20 A. Cason, FS 27 P. Oliver, SS 28 S. Gregory, FB 35 M. Tolbert, RB-KR 43 D. Sproles, L. S 50 D. Binn, ILB 51 T. Dobbins, OLB 52 L. English, ILB 59 B. Siler, G 62 B. Dombrowski, DE 70 A. Boone, WR 80 M. Floyd, WR 81 K. Osgood, FB-TE 86 B. Manumaleuna, TE 88 K. Wilson, OLB 94 J. Tucker, DE 96 T. Johnson, DT 98 I. Scott. DID NOT PLAY: QB 7 B. Volek, C/G 64 D. Norman. INACTIVE: 3QB 6 C. Whitehurst, RB 29 M. Bennett, FS 41 C. Spillman, C 61 N. Hardvick, G 69 T. Green, WR 84 C. Davis, OLB 90 A. Applewhite, DE 92 V. Martin.

				1	2	3	FIELD GOAL	S (made	() miss	LS (made () missed)				
VISITOR	Den	ver Br	oncos	7	10	7	10	_	34		M. Prater	(34) 5	4WR (29)	
HOME	San	Diego	Chargers	10	10	3	0	_	23		N. Kaeding	(20) (4	44) (50) 5	5WL
Team			Clock Time	PLAY D	ESCRIPTIO	l (Extra P	oint) (Driv	re Info)					SC(Visitor	ORE Home
CHARGE	-BS	1	4:51	N Kand	ing 20 yd. F	ield Goal	(11-02 5:	58)					VISILUI	3
BRONCO		1	4:39		l 93 vd. kick				0. 0:12)				7	3
CHARGE	RS	1	0:06						kick) (8-74	4:3	3)		7	10
BRONCO	OS	2	7:55	M. Prate	er 34 yd. Fie	ld Goal (1	13-62, 7:11	1)					10	10
BRONCO	os	2	5:53	E. Roya	l 71 yd. pun	t return (I	M. Prater k	kick)					17	10
CHARGE	ERS	2	2:19		ing 44 yd. F								17	13
CHARGE	ERS	2	1:03	D. Spro	les 77 yd. p	unt return	(N. Kaedi	ng kick)					17	20
CHARGE	ERS	3	7:57	N. Kaed	ing 50 yd. F	ield Goal	(9-48, 4:3)	7)					17	23
BRONCO	os	3	3:43	T. Schet	fler 19 yd. p	ass from	K. Orton (M. Prater	kick) (9-77	4:1	4)		24	23
BRONCO	os	4	13:05		er 29 yd. Fie								27	23
BRONCO	OS	4	2:55	B. Stokl	ey 5 yd. pas	s from K.	Orton (M.	. Prater ki	ck) (5-62, 2	:45)			34	23

DENVE



BRONCOS

								7	~s1								
FINAL INDIVIDUAL STATISTICS Denver Broncos San Diego Chargers																	
		De	enver Bı	roncos							S	an Die	jo Cha	argers			
RUSHING		ATT	YD	S	AVG		LG	TD	RUSHING		ATT	YI	os	AVG	L	G	TD
C. Buckhalter		10	4		4.6		15	0	L. Tomlinson		18		70	3.9	1		0
K. Moreno		18	4		2.4		6	0	J. Hester		1		2	2.0		2	0
K. Orton		5	1	1	2.2		8	0	P. Rivers		1		1	1.0		1	0
TOTAL		20	40		0.4		45	n	D. Sproles		1		0	0.0		0	0
TOTAL		33	10	-	3.1		15	U	TOTAL		21		73	3.5	1	/	0
				TKD/									TK				
PASSING	ATT	CMP	YDS	YD	TD	LG	IN	Rtg.	PASSING	ATT	CMP			D TD	LG	IN	Rtg.
K. Orton	29	20	229	1/2	2	52	0	115.4	P. Rivers	33	20				25	0	97.3
TOTAL	29	20	229	1/2	2	52	0	115.4	TOTAL	33	20	274	5/3	6 1	25	0	97.3
PASS RECEIVING			NO	YDS		/G	LG	TD	PASS RECEIVING			NO		YDS	AVG	LG	TD
T. Scheffler			6	101		8.6	52	1	A. Gates				5	70	14.0	21	0
B. Marshall			5	49		9.8	15	0	V. Jackson				4	46	11.5	18	1
C. Buckhalter			4	29		7.3	11	0	M. Floyd				3	51	17.0	20	0
B. Stokley			3	24		3.0	11	1	L. Tomlinson				3	30	10.0	25	0
J. Gaffney			1	27		7.0	27	0	M. Tolbert				2	40	20.0	22	0
K. Moreno			1	-1	-1	1.0	-1	0	C. Chambers				2	33	16.5	17	0
						_		_	D. Sproles				1	4	4.0	4	0
TOTAL			20	229	-	.5	52	2	TOTAL			21		274	13.7	25	1
INTERCEPTIONS			NO	YDS	A	/G	LG	TD	INTERCEPTIONS			NO) '	YDS	AVG	LG	TD
TOTAL			0	0	0	1.0	_	0	TOTAL			- 1	0	0	0.0	_	0
PUNTING	NO	YDS	S AV	G	NET	TB	IN20	LG	PUNTING	NO)	YDS	AVG	NET	TB	IN20	LG
B. Kern	4	179			15.5	2	1	50	M. Scifres		3	151	50.3	24.7	0	0	57
TOTAL	4	179	9 44	.8 1	5.5	2	1	50	TOTAL	;	3	151	50.3	24.7	0	0	57
PUNT RETURNS		NO	YDS	AV	G F	С	LG	TD	PUNT RETURNS			NO YE	os	AVG	FC	LG	TD
E. Royal		3	77	25.	7	0	71	1	D. Sproles			1 3	77	77.0	1	77	- 1
-									[TOUCHBACK]			2	0	0.0	0	_	0
RETURNS		3	77	25.	7	0	71	1	RETURNS			1 :	77	77.0	1	77	1
KICKOFF RETURN	IS	N	O YDS	S A	/G	FC	LG	TD	KICKOFF RETURN	IS		NO	YDS	AVG	FC	LG	TD
E. Royal			5 158	3 31	1.6	0	93	1	D. Sproles			7	149	21.3	0	30	0
A. Smith			1 18	3 18	3.0	0	18	0									
RETURNS			6 176	3 29	1.3	0	93	1	RETURNS			7	149	21.3	0	30	0
Denver Broncos		Own			Opp.			Out	San Diego Charg	ers	Own			Opr).		Out
FUMBLES Fum	Lost	Rec.	Yds TI) FF	Rec.	Yds	TD	Bnds	FUMBLES Fu	m Los	t Rec.	Yds	TD	FF Re	. Yds	: TD	Bnds
C. Buckhalter 1	0	0	0 (0	0	0	0	P. Rivers	3 1		0	0	0	0 (0	0
B. Hamilton 0		1	0 (0	0	0	0	M. Tolbert	1 (0		0 (
D. Hallilloll U	0	0	0 (0	0	0	0	L. Vasquez	0 0			0		0 0		
C. Bailey 0) 1	0	0	0	0	S. Cooper	0 0	0 (0	0	1	0 (0	0
C. Bailey 0 E. Dumervil 0		0															
C. Bailey 0 E. Dumervil 0 D. Reid 0	Ō	Ō	0 0	1	0	0	0	0									
C. Bailey 0 E. Dumervil 0 D. Reid 0 D. Williams 0	0	0	0 () 1	0	0	0	0									
C. Bailey 0 E. Dumervil 0 D. Reid 0	0 0	Ō	0 () 1					TOTAL	4 1	. 2	0	0	1	0 (1 0	1

		INAL TEAM	I STATISTICS		
	BRONCOS	CHARGERS		BRONCOS	CHARGERS
TOTAL FIRST DOWNS	19	20	FGs - PATs Had Blocked	0-0	0-0
By Rushing	4	4	Net Punting Average	15.5	24.7
By Passing	12	14	TOTAL RETURN YARDAGE (Not Including Kickoffs)	77	77
By Penalty	3	2	No. and Yards Punt Returns	3-77	1-77
	9-16-56%	2-11-18%	No. and Yards Kickoff Returns	6-176	7-149
FOURTH DOWN EFFICIENCY	0-0-0%	0-1-0%	No. and Yards Interception Returns	0-0	0-0
TOTAL NET YARDS	328	311	PENALTIES Number and Yards	4-48	4-44
Total Offensive Plays (inc. times thrown passing)	63	59	FUMBLES Number and Lost	1-0	4-1
Average gain per offensive play	5.2	5.3	TOUCHDOWNS	4	2
NET YARDS RUSHING	101	73	Rushing	0	0
Total Rushing Plays	33	21	Passing	2	1
Average gain per rushing play	3.1	3.5	Punt Returns	1	1
Tackles for a loss-number and yards	1-1	2-2	Kickoff Returns	1	0
NET YARDS PASSING	227	238	EXTRA POINTS Made-Attempts	4-4	2-2
Times thrown - yards lost attempting to pass	1-2	5-36	Kicking Made-Attempts	4-4	2-2
Gross yards passing	229	274	FIELD GOALS Made-Attempts	2-3	3-4
PASS ATTEMPTS-COMPLETIONS-HAD INTERCEPTED		33-20-0	RED ZONE EFFICIENCY	2-4-50%	1-2-50%
Avg gain per pass play (inc.# thrown passing)	7.6	6.3	GOAL TO GO EFFICIENCY	1-1-100%	1-2-50%
KICKOFFS Number-In End Zone-Touchbacks	7-1-0	6-0-0	SAFETIES	0	0
PUNTS Number and Average	4-44.8	3-50.3	FINAL SCORE	34	23
Had Blocked	0	0	TIME OF POSSESSION	30:43	29:17

						BRON	cos	DEFEN	ISIVE STATIST	TICS							
								(Press B	ox Totals)								
PLAYER	UT	Α	TT	S-YDS	I-YDS	PD	FF	FR	PLAYER	UT	Α	TT	S-YDS	I-YDS	PD	FF	FR
C. Bailey	7	0	7	0-0	0-0	1	1	0	R. Ayers	2	0	2	0-0	0-0	0	0	0
A. Davis	5	0	5	0-0	0-0	0	0	0	R. Fields	1	1	2	0-0	0-0	0	0	0
E. Dumervil	4	1	5	2-7	0-0	0	1	0	R. McBean	2	0	2	0-0	0-0	0	0	0
A. Goodman	5	0	5	1-7	0-0	0	0	0	D. Reid	1	1	2	1-11	0-0	0	1	0
D. Williams	4	1	5	1-11	0-0	0	1	0	J. Barrett	1	0	1	0-0	0-0	0	0	0
B. Dawkins	4	0	4	0-0	0-0	0	0	0	V. Holliday	0	1	1	0-0	0-0	0	0	1
M. Haggan	2	1	3	0-0	0-0	0	0	0	M. Thomas	1	0	1	0-0	0-0	0	0	0
R. Hill	1	2	3	0-0	0-0	0	0	0	W. Woodyard	1	0	1	0-0	0-0	1	0	0
D. McBath	3	0	3	0-0	0-0	0	0	0	TEAM TOTALS	44	8	52	5-36	0-0	2	4	1

Sunday, Nov. 1, 2009 • 1:02 p.m. EST • M&T Bank Stadium • Baltimore

WEATHER: Showers, 56°, Wind ENE 8 mph • TIME: 2:59 • ATTENDANCE: 71,132

The Denver Broncos' six-game winning streak, which tied for the sixth longest in club history, came to an end with their 30-7 loss to the Baltimore Ravens in front of 71,312 fans at M&T Bank Stadium.

A stingy Baltimore defense limited Denver to season lows in total yards (200) as well as yards per play (3.4). A 1-yard touchdown run by rookie running back Knowshon Moreno midway through the third quarter provided Denver's only points on the afternoon.

Broncos guarterback Kyle Orton completed 23-of-37 (62.2%) passes for 152 yards with no touchdowns and no interceptions for a 71.0 passer rating. He did not throw an interception for the sixth time this year while completing passes to eight different Broncos, including running back Correll Buckhalter, who finished with a game-high six receptions (30 yds.).

Defensively, the Broncos held the Ravens to only two field goals in the first half while allowing only 103 total yards. The Ravens were able to build on their 6-0 halftime lead by scoring on four of their five second-half possessions and converting 7-of-8 (87.5%) of their third-down attempts to put the game out of reach.

In the process, Baltimore snapped Denver's four-game streak of not allowing a third-down conversion in the second half that was the longest in the NFL since at least 1992.

Denver finished the game with 10 tackles for a loss, including two each from inside linebackers Andra Davis and D.J. Williams. Williams led the Broncos' defense in tackles for the fourth time this season with 11 stops while Davis posted a sack and nine tackles.

The first half proved to be a defensive battle as the two squads combined for only 182 yards of total offense through the first two quarters. Baltimore opened the game's scoring on kicker Steve Hauschka's 43-yard field goal with 0:56 left in the first guarter after capitalizing on a Broncos fumble deep in their own territory.

Hauschka's 46-yard field goal with 4:58 to play in the first half gave the Ravens a 6-0 lead at halftime.

On the opening kickoff of the second half, Ravens cornerback Lardarius Webb's 95-yard touchdown return extended Baltimore's lead to 13-0.

Denver responded with a 10-play, 86-yard scoring drive-the Broncos' eighth 70-yard touchdown drive of the 2009 campaignthat was capped by Moreno's 1-yard touchdown run. The score trimmed the Broncos' deficit to one possession, 13-7, with 9:46 remaining in the third quarter.

The Ravens held on for the win, however, adding a field goal and two touchdowns on their next four possessions to record 17 unanswered points and claim the 30-7 victory.

OFFICIALS:

Referee — James Coleman (95); Umpire — Jeff Rice (44); Head Linesman — Julian Mapp (52): Line Judge — Jeff Bergman (32): Side Judge — Rick Patterson (15); Field Judge — Scott Steenson(88); Back Judge — Billy Smith (2); Replay — Bill Spyksma.

		DENVER	BRON	CO	S
OFFE	NSE		DEFEN	ISE -	
WR	19	E. Royal	LE	98	R. McBean
LT	78	R. Clady	NT	91	R. Fields
LG	50	B. Hamilton	RE	90	K. Peterson
C	62	C. Wiegmann	OLB	57	M. Haggan
RG	73	C. Kuper	ILB	54	A. Davis
RT	74	R. Harris	ILB	55	D. Williams
WR	14	B. Stokley	OLB	92	E. Dumervil
WR	10	J. Gaffney	LCB	24	C. Bailey
WR	15	B. Marshall	RCB	21	A. Goodman
QB	8	K. Orton	S	23	R. Hill
RB	27	K. Moreno	S	20	B. Dawkins

BRONCOS SUBSTITUTIONS: K 5 M. Prater, P 17 M. Berger, RB 22 P. Hillis, CB 26 J. Williams, RB 28 C. Buckhalter, S 30 D. Bruton, S 31 D. McBath, CB 33 A. Smith, S 36 J. Barrett, LB/FB 46 S. Larsen, LB/DE 56 R. Ayers, ILB 59 W. Woodyard, LS 66 L. Paxton, OL 71 R. Hochstein. 76 T. Polumbus, DL 79 M. Thomas, TE 81 R. Quinn, TE 88 T. Scheffler, TE 89 D. Graham, LB/DE 95 D. Reid, DL 97 L. Smith, DL 99 V. Holliday. DID NOT PLAY: QB 2 C. Simms. INACTIVE: 3QB T. Brandstater, WR 11 K. McKinley, RB 32 L. Jordan, G 70 S. Olsen, DL 75 C. Baker, T 77 B. Gorin, WR 84 B. Lloyd, LB/DE 94 J. Moss.

		BALTIMO	DRE RA	VEN	NS
OFFE	NSE		_ DEFEN	ISE-	
WR	89	M. Clayton	DT	92	H. Ngata
WR	85	D. Mason	NT	97	K. Gregg
LT	71	J. Gaither	DE	93	D. Edwards
LG	66	B. Grubbs	RLB	55	T. Suggs
C	77	M. Birk	JACK	56	T. Gooden
RG	65	C. Chester	MIKE	52	R. Lewis
RT	74	M. Oher	SLB	95	J. Johnson
TE	86	T. Heap	LCB	31	F. Washington
QB	5	J. Flacco	SS	26	D. Landry
FB	33	L. McClain	FS	20	E. Reed
RB	27	R. Rice	RCB	24	D. Foxworth

RAVENS SUBSTITUTIONS: P 4 S. Koch, PK 6 S. Hauschka, WR 15 K. Washington, WR 17 D. Tyree, CB 21 L. Webb, RB 23 W. McGahee, S 25 C. Carr. S 28 T. Zbikowski. RB 32 M. Lawrence. S 43 H. Nakamura, LB 53 J. McClain, LB 54 P. Burgess, LB 59 D. Ellerbe, OG 62 D. Hale, LS 70 M. Katula, OG 73 M. Yanda, TE 82 L. Smith, TE 84 E. Jones, WR 87 D. Williams, DE 90 T. Pryce, NT 91 B. McKinney, DT 94 J. Bannan. **DID NOT PLAY:** QB 10 T. Smith. **INACTIVE:** 3QB 12 I. Beck, RB 34 J. Parmele, CB 41 F. Walker, LB 50 A. Barnes, OT 64 O. Cousins, OG 79 T. Moll, NT 98 K. Talavou, LB 99 P. Kruger.

			1	2	3	4	OT	TOTAL	FIELD GOALS (made	() miss	ed)
VISITOR	Denver B	roncos	0	0	7	0	_	7			
HOME	Baltimore	Ravens	3	3	10	14	_	30	S. Hauschka	(43)	(35) (31
Team	Qtr	Clock	DI AV DE	ecolotio	M (Evtro E	oint) (Driv	o Info)			SC	
IEdili		Time	FLAT DE	aunir IIu	N (EXII a F	יווונ) (טוווע	e iiiiu)			Visitor	Home
RAVENS	1	0:56	S. Hauso	hka 43 yd	. Field Goa	al (42), 1:	48)			0	3
RAVENS	2	4:58	S. Hauso	hka 35 yd	. Field Goa	al (11-46, 5	i:55)			0	6
RAVENS	3	14:46	L. Webb	95 yd. kic	koff return	(S. Hauso	hka kick)	(0-0, 0:14)		0	13
BRONCO	OS 3	9:46	K. Morei	no 1 yd. ru	n (M. Prat	ter kick) (1	0-86, 5:00	0)		7	13
RAVENS	3	4:55	S. Hauso	hka 31 yd	. Field Goa	al (10-69, 4	1:51)			7	16
RAVENS	4	13:07	D. Maso	n 20 yd. p	ass from J	I. Flacco (S	. Hauschl	ka kick) (9-7	3, 5:18)	7	23
RAVENS	4	1:59	R. Rice	7 yd. run (S. Hausch	ka kick) (9-	-53, 5:05)	, ,		7	30



BRONCOS

										Υ -										
							FINA	AL IN	DIVID	UAL STATIST	ICS									
		D	enver	Bron	cos								Е	Baltii	more I	Rave	ns			
RUSHING		ATT		YDS	A۱			LG	TD	RUSHING			ATT		YDS		VG	L	G	T
K. Moreno		10		39	3	.9		12	1	R. Rice			23		84		3.7	1	7	
C. Buckhalter		8		16	2	.0		5	0	L. McClain			5		31	- 1	0.3	2	0!	
K. Orton		1		11	11	.0		11	0	J. Flacco			5		5		1.0		2	
										M. Clayton			- 1		4		4.0		4	
										T. Heap			1		2		2.0		2	
										W. McGahee			2		-1	-	0.5		1	
TOTAL		19		66	3	.5		12	1	TOTAL			35		125	;	3.6	2	:0	
				1	ΓKD/											TKD/				
PASSING	ATT	CMP	YDS		YD T		LG	IN	Rtg.	PASSING	I	\TT	CMP	Y	DS	YD	TD	LG	IN	Rtg
K. Orton	37	23	152		/18	0	23	0	71.0	J. Flacco		25	20	- 1	75	2/8	1	21		109.
TOTAL	37	23	152	2 2	/18	0	23	0	71.0	TOTAL		25	20	1	75	2/8	1	21	0	109.
PASS RECEIVING	i		NO		DS	ΑV		LG	TD	PASS RECEIV	ING				NO	YDS		AVG	LG	TI
C. Buckhalter			6	3	30	5.	0	11	0	R. Rice					5	2	4	4.8	10	
B. Marshall			4		24	6.		9	0	K. Washingtor	1				4	5	В	14.5	21	
J. Gaffney			3		43	14.	3	17	0	D. Mason					4	41)	10.0	20	
D. Graham			3		30	10.	0	23	0	M. Clayton					3	3	3	11.0	18	
E. Royal			2		10	5.	0	7	0	T. Heap					3	10	6	5.3	7	
P. Hillis			2	2	10	5.	0	6	0	W. McGahee					1		4	4.0	4	
K. Moreno			2	2	-4	-2.	0	5	0											
T. Scheffler			1	l	9	9.	0	9	0											
TOTAL			23	3 1	52	6.	6	23	0	TOTAL					20	17	5	8.8	21	
INTERCEPTIONS			NO	Υ	DS	AV	G	LG	TD	INTERCEPTIO	NS				NO	YD	S	AVG	LG	T
TOTAL			0		0	0.	0	_	0	TOTAL					0		0	0.0	_	
PUNTING	NO	YD	S	AVG	NE	Т	ТВ	IN20	LG	PUNTING		NO		YDS	A۱	/G	NET	ТВ	IN20	L
M. Berger	8	30	7	38.4	36.	3	0	- 1	53	S. Koch		4		177	44	.3	38.0	- 1	0	5
TOTAL	8	30	7	38.4	36.	3	0	1	53	TOTAL		4		177	44	.3	38.0	1	0	5
PUNT RETURNS		NO	YDS	S	AVG	FC	;	LG	TD	PUNT RETUR	NS		-	00	YDS	A۱	/G	FC	LG	TI
E. Royal		2		5	2.5	0)	7	0	C. Carr				2	14	7	.0	4	14	
FOUT OF BOUNDS	31	1		0	0.0	0)	_	0	E. Reed				1	3	3	3.0	0	3	
[TOUCHBACK]	1	1		0	0.0	0)	_	0	[DOWNED]				1	0	(0.0	0	_	
RETURNS		2		5	2.5	0	1	7	0	RETURNS				3	17	5	.7	4	14	
KICKOFF RETURN	NS	N	۰ 0	YDS	AVG		FC	LG	TD	KICKOFF RET	URNS			NO	YDS		AVG	FC	LG	T
F. Royal			6	112	18.7		0	25	0	L. Webb				2	112		56.0	0	95	5
[TOUCHBACK]			1	0	0.0		Ō	_	Ō											
RETURNS			6	112	18.7		0	25	0	RETURNS				2	112	: :	56.0	0	95	j '
Denver Broncos		Own			(pp.			Out	Baltimore Ra	vens		0wn				Орр			0ι
FUMBLES Fun	n Lost	Rec.	Yds	TD	FF R		Yds	TD	Bnds	FUMBLES	Fum	Lost	Rec.	Yds	s TD	FF	Rec	. Yd	s TD	Bnd
K. Moreno	1 1	0	0	0	0	0	0	0	0	T. Heap	1	0	1	(0	0	1	0	0 0)
										E. Reed	0	0	0	0	0 (1		0 (0 0)
										T. Suggs	0	0	0	0	0	0			0 0	
TOTAL	1 1	0	0	0	0	0	0	0	0	TOTAL	1	0	1	(0 (1		1 1	0 0	1
												_								

	F	INAL TEAM	I STATISTICS		
	BRONCOS	RAVENS		BRONCOS	RAVENS
TOTAL FIRST DOWNS	17	16	FGs - PATs Had Blocked	0-0	0-0
By Rushing	6	7	Net Punting Average	36.3	38.0
By Passing	8	8	TOTAL RETURN YARDAGE (Not Including Kickoffs)	5	17
By Penalty	3	1	No. and Yards Punt Returns	2-5	3-17
THIRD DOWN EFFICIENCY	3-13-23%	11-18-61%	No. and Yards Kickoff Returns	6-112	2-112
FOURTH DOWN EFFICIENCY	1-1-100%	0-0-0%	No. and Yards Interception Returns	0-0	0-0
TOTAL NET YARDS	200	292	PENALTIES Number and Yards	6-35	8-94
Total Offensive Plays (inc. times thrown passing)	58	62	FUMBLES Number and Lost	1-1	1-0
Average gain per offensive play	3.4	4.7	TOUCHDOWNS	1	3
NET YARDS RUSHING	66	125	Rushing	1	1
Total Rushing Plays	19	35	Passing	0	1
Average gain per rushing play	3.5	3.6	Kickoff Returns	0	1
Tackles for a loss-number and yards	2-3	7-21	EXTRA POINTS Made-Attempts	1-1	3-3
NET YARDS PASSING	134	167	Kicking Made-Attempts	1-1	3-3
Times thrown - yards lost attempting to pass	2-18	2-8	FIELD GOALS Made-Attempts	0-0	3-3
Gross yards passing	152	175	RED ZONE EFFICIENCY	1-1-100%	1-3-33%
PASS ATTEMPTS-COMPLETIONS-HAD INTERCEPTE		25-20-0	GOAL TO GO EFFICIENCY	1-1-100%	1-1-100%
Avg gain per pass play (inc.# thrown passing)	3.4	6.2	SAFETIES	0	_0
KICKOFFS Number-In End Zone-Touchbacks	2-0-0	7-4-1	FINAL SCORE	7	30
PUNTS Number and Average	8-38.4	4-44.3	TIME OF POSSESSION	26:23	33:37
Had Blocked	0	0			

						BRON	COS	DEFE	NSIVE STATIST	TICS							
								(Press I	Box Totals)								
PLAYER	UT	Α	TT	S-YDS	I-YDS	PD	FF	FR	PLAYER	UT	Α	TT	S-YDS	I-YDS	PD	FF	FR
D. Williams	8	3	11	0-0	0-0	0	0	0	R. Fields	2	0	2	0-0	0-0	0	0	0
A. Davis	8	1	9	1-6	0-0	0	0	0	A. Smith	0	2	2	0-0	0-0	Ó	Ó	0
B. Dawkins	7	1	8	0-0	0-0	1	0	0	W. Woodyard	1	1	2	0-0	0-0	0	0	0
R. Hill	7	0	7	0-0	0-0	0	0	0	A. Goodman	1	0	1	0-0	0-0	1	0	0
K. Peterson	4	2	6	0-0	0-0	0	0	0	R. McBean	1	0	1	0-0	0-0	0	0	0
M. Haggan	3	1	4	0-0	0-0	Ó	0	0	D. Reid	1	0	1	0-0	0-0	0	0	0
C. Bailey	3	0	3	0-0	0-0	0	0	0	L. Smith	1	0	1	1-2	0-0	0	0	0
E. Dumervil	2	1	3	0-0	0-0	0	0	0	M. Thomas	0	1	1	0-0	0-0	0	0	0
R. Ayers	2	0	2	0-0	0-0	0	0	0	TEAM TOTALS	51	13	64	2-8	0-0	2	0	0

Pittsburgh 28, Denver 10

Monday, Nov. 9, 2009 • 6:41 p.m. MST • INVESCO Field at Mile High • Denver

WEATHER: Mostly Clear, 55°, Wind N 7 mph • TIME: 2:58 • ATTENDANCE: 76,716

The Denver Broncos could not overcome three turnovers as they dropped a 28-10 decision to the Pittsburgh Steelers in front of 76,716 fans—the 10th largest home crowd in Broncos history—at INVESCO Field at Mile High on Monday Night Football.

Denver took a 10-7 lead early in the third quarter on a 54-yard fumble recovery touchdown by rookie outside linebacker/defensive end Robert Ayers before the Steelers scored 21 unanswered points down the stretch. Pittsburgh, which was limited to only three first downs and 54 yards of total offense in the first half, totaled 321 yards in the final two quarters, including 150 on the ground.

Quarterback Kyle Orton posted completions to seven different Broncos during the game en route to totaling 221 yards on 23-of-38 (60.5%) passing. Denver's run game struggled, however, with Pittsburgh limiting the club to a season-low 27 rushing yards on 14 carries (1.9 avg.).

Broncos wide receiver Brandon Marshall set a franchise Monday Night Football record with a season-high 11 catches for 112 yards (10.2 avg.). He posted a double-digit reception total and 100 receiving yards for the the seventh and eighth time, respectively, in his four-year career.

Defensively, the Broncos totaled three sacks and were led in tackles by cornerback Champ Bailey's season-best 12 stops (10 solo). Cornerback André Goodman notched his second interception (21 yds.) of the year along with a season-high three pass breakups for the Broncos.

Ayers' 54-yard fumble recovery touchdown, which resulted from a forced fumble on a sack by defensive lineman Kenny Peterson, marked the longest fumble recovery score by a rookie in team history. It also represented the first score by the Broncos' defense this year.

On the game's opening possession, Orton completed 4-of-5 passes, including three to Broncos wide receiver Eddie Royal for 46 yards, to set up kicker Matt Prater's 40-yard field goal. The conversion gave Denver a 3-0 lead with 10:24 left in the first quarter.

It was a defensive battle for the remainder of the first half with both teams combining to allow only 181 yards and no offensive points following that scoring drive. The Steelers took a 7-3 lead into halftime after safety Tyrone Carter's 48-yard interception return touchdown at 12:50 of the second quarter.

Denver answered that defensive score with one of its own as Ayers returned a Ben Roethlisberger fumble 54 yards to give the Broncos a 10-7 lead with 11:16 to play in the third quarter.

The Steelers scored the game's final 21 points on three Roethlisberger passing touchdowns, including two to wide receiver Hines Ward.

OFFICIALS:

Referee — Don Carey (126); Umpire — Garth DeFelice (53); Head Linesman — Dana McKenzie (8); Line Judge — Carl Johnson (101); Side Judge — Greg Meyer (78); Field Judge — Mike Weir (50); Back Judge — Terrence Miles (111); Replay — Lloyd McPeters.

		DENVER	BRON	CO	S
OFF	NSE		DEFEN	ISE -	
WR	19	E. Royal	LE	97	L. Smith
LT	78	R. Clady	NT	91	R. Fields
LG	50	B. Hamilton	RE	90	K. Peterson
C	62	C. Wiegmann	OLB	57	M. Haggan
RG	73	C. Kuper	ILB	54	A. Davis
RT	76	T. Polumbus	ILB	55	D. Williams
TE	89	D. Graham	OLB	92	E. Dumervil
TE	71	R. Hochstein	LCB	24	C. Bailey
WR	15	B. Marshall	RCB	21	A. Goodman
QB	8	K. Orton	S	23	R. Hill
RB	28	C. Buckhalter	S	20	B. Dawkins

BRONCOS SUBSTITUTIONS: K 5 M. Prater, WR 10 J. Gaffney, WR 11 K. McKinley, WR 14 B. Stokley, P 17 M. Berger, CB 26 T. Law, RB 27 K. Moreno, S 31 D. McBath, RB 32 L. Jordan, CB 33 A. Smith, S 36 J. Barrett, LB/FB 46 S. Larsen, LB/DE 56 R. Ayers, ILB 59 W. Woodyard, LS 66 L. Paxton, DL 75 C. Baker, T 77 B. Gorin, DL 79 M. Thomas, TE 88 T. Scheffler, LB/DE 94 J. Moss, LB/DE 95 D. Reid, DL 99 V. Holliday, DID NOT PLAY: QB 2 C. Simms, INACTIVE: 3QB 3 T. Brandstater, RB 22 P. Hillis, S 30 D. Bruton, G 70 S. Olsen, T 74 R. Harris, T E81 R. Quinn, WR 84 B. LUOY, DL 98 R. McBean.

PITTSBURGH STEELERS

OFFE	NGE		DEFEN	ISF-	
FL	10	S. Holmes	DE	93	N. Eason
LT	78	M. Starks	NT	98	C, Hampton
LG	68	C, Kemoeatu	DE	99	B. Keisel
C	62	J. Hartwig	LOLB	56	L. Woodley
RG	79	T. Essex	LILB	51	J. Farrior
RT	74	W. Colon	RILB	57	K. Fox
TE	83	H. Miller	ROLB	92	J. Harrison
TE	89	M. Spaeth	LCB	24	I. Taylor
RB	34	R. Mendenhall	FS	23	T. Carter
QB	10	B. Roethlisberger	SS	43	T. Polamalu
SE	86	H. Ward	RCB	22	W. Gay

STEELERS SUBSTITUTIONS: K 3 J. Reed, P 9 D. Sepulveda, WR 11 S. Logan, WR 14 L. Sweed, WR 17 M. Wallace, CB 20 K. Lewis, RB 21 M. Moore, CB 26 D. Townsend, CB 27 J. Burnett, S 29 R. Mundy, CB 31 K. Ratliff, FB 38 C. Davis, RB 39 W. Parker, LB 54 A. Frazier, LB 55 P. Balley, LS 60 G. Warren, C 64 D. Legursky, OT 37 R. Foster, NT 76 C. Hoke, TE 85 D. Johnson, DE 96 E. Hood, LB 97 A. Harrison. DID NOT PLAY: OB 16 C. Batch. INACTIVE: 30B 2 D. Dixon, S 25 R. Clark, G 65 K. Urbik, OT 66 T. Hills, DE 77 R. Harris, WR 81 S. McDonald, DE 90 T. Kirschke, LB 94 L. Timmons.

			1	2	3	4	OT	TOTAL	FIELD GOAL	S (made	() miss	ed)
VISITOR	Pittsburg	h Steelers	0	7	7	14	_	28				
HOME	Denver B	roncos	3	0	7	0	_	10	M. Prater	(40)		
T	01	Clock	DL AV DE	CODIDTION	L (Festive D	-t-4) (Date					SCI	ORE
Team	Qtr	Time	PLAY DE	SCRIPTION	i (Extra P	oint) (Driv	e into)				Visitor	Home
BRONCO)S 1	10:24	M. Prate	r 40 yd. Fie	ld Goal (9	9-56, 4:36)					0	3
STEELER	RS 2	12:50	T. Carter	48 yd. inte	rception r	eturn (J. F	Reed kick)				7	3
BRONCO)S 3	11:16	R. Ayers	54 yd. fum	ble returr	(M. Prate	r kick)				7	10
STEELER	RS 3	9:09	H. Ward	3 yd. pass	from B. F	Roethlisber	ger (J. Re	ed kick) (4-8	30, 2:07)		14	10
STEELER	RS 4	7:03	M. Walla	ce 25 yd. p	ass from	B. Roethlis	sberger (J	. Reed kick)	(3-25, 1:28)		21	10
STEELER	RS 4	1:22	H. Ward	3 yd. pass	from B. F	Roethlisber	ger (J. Re	ed kick) (11	-74, 5:08)		28	10

DENVER



BRONCOS

					FIN	AL IN	DIVID	JAL STATISTICS	i							
		Pitts	burgh S	eelers							Denv	er Bro	ncos			
RUSHING R. Mendenhall M. Moore M. Wallace B. Roethlisberger		22 4 1 2	YDS 155 18 3 -3	AVI 7. 4. 3. -1.	5	LG 36 12 3 -1	TD 0 0 0 0 0	RUSHING C. Buckhalter K. Moreno		ATT 9 5	١	/DS 24 3	AVG 2.7 0.6		7 4	Т
TOTAL		29	173	6.	0	36	0	TOTAL		14		27	1.9		7	
PASSING B. Roethlisberger TOTAL	ATT 29 29	CMP 21 21		TKD/ YD TI 3/31 3 3/31 3	35	IN 1 1	Rtg. 116.0 116.0	PASSING K. Orton TOTAL	ATT 38 38	CMP 23 23	YD: 22 22	S	KD/ YD TD 2/6 0 2/6 0	20	IN 3 3	43. 43.
PASS RECEIVING H. Ward S. Holmes M. Wallace H. Miller R. Mendenhall			NO 7 6 4 3 1	YDS 44 93 69 18 9	6.3 15.5 17.3 6.0 9.0	18 35 25 14 9	7D 2 0 1 0	PASS RECEIVING B. Marshall E. Royal J. Gaffney C. Buckhalter D. Graham B. Stokley T. Scheffler				10 11 5 2 2 1 1	YDS 112 74 6 4 18 4	AVG 10.2 14.8 3.0 2.0 18.0 4.0 3.0	LG 18 20 3 5 18 4	Т
TOTAL			21	233	11.1	35	3	TOTAL			2	23	221	9.6	20	
INTERCEPTIONS T. Carter T. Polamalu TOTAL			NO 2 1	YDS 53 -2 51	AVG 26.5 -2.0 17.0	LG 48 -2 48	TD 1 0 1	INTERCEPTIONS A. Goodman TOTAL			N	10 1	YDS 21 21	AVG 21.0 21.0	LG 21 21	T
PUNTING D. Sepulveda TOTAL	NO 5 5	YDS 221 221	AVG 44.2	NET 40.0	TB 0	IN20 3 3	LG 55 55	PUNTING M. Berger TOTAL	NO 7 7	7	YDS 270 270	38.0 38.0	6 NE	T TB	IN20 2 2	L
PUNT RETURNS S. Logan M. Moore [DOWNED] [OUT OF BOUNDS] [TOUCHBACK] RETURNS	l	NO 1 1 2 1 1 2	YDS 14 2 0 0 0	AVG 14.0 2.0 0.0 0.0 0.0 8.0	FC 1 0 0 0 0	LG 14 2 — — — 14	TD 0 0 0 0 0 0 0 0 0	PUNT RETURNS E. Royal [DOWNED] RETURNS		ı	NO Y	DS 21 0	AVG 10.5 0.0	FC 2 0	15 —	Т
KICKOFF RETURN S. Logan Returns	S	NC 3	3 69	AVG 23.0	FC 0	LG 25	TD 0	KICKOFF RETURN K. McKinley E. Royal S. Larsen [TOUCHBACK] RETURNS	S		NO 2 1 1 1	YDS 39 22 13 0 74	AVG 19.5 22.0 13.0 0.0 18.5	0 0 0	21 22 13	!
Pittsburgh Steeler	s Lost 1	Own	/ds TD 0 0		op. ec. Yd		Out Bnds 0	Denver Broncos FUMBLES Fur K. Peterson R. Ayers	n Lost 0 0 0 0	0	Yds 0 0	TD 0 0 0	0 p FF Re 1 0	ıp.	TD 0	O Bno

	F	INAL TEAM	STATISTICS		
	STEELERS	BRONCOS		STEELERS	BRONCOS
TOTAL FIRST DOWNS	21	12	FGs - PATs Had Blocked	0-0	0-0
By Rushing	6	0	Net Punting Average	40.0	33.4
By Passing	15	12	TOTAL RETURN YARDAGE (Not Including Kickoffs)	67	42
By Penalty	0	0	No. and Yards Punt Returns	2-16	2-21
THIRD DOWN EFFICIENCY	7-12-58%	5-14-36%	No. and Yards Kickoff Returns	3-69	4-74
FOURTH DOWN EFFICIENCY	0-0-0%	0-0-0%	No. and Yards Interception Returns	3-51	1-21
TOTAL NET YARDS	375	242	PENALTIES Number and Yards	4-28	3-25
Total Offensive Plays (inc. times thrown passing)	61	54	FUMBLES Number and Lost	1-1	0-0
Average gain per offensive play	6.1	4.5	TOUCHDOWNS	4	1
NET YARDS RUSHING	173	27	Rushing	0	0
Total Rushing Plays	29	14	Passing	3	0
Average gain per rushing play	6.0	1.9	Interceptions	1	0
Tackles for a loss-number and yards	3-10	4-7	Fumbles	0	1
NET YARDS PASSING	202	215	EXTRA POINTS Made-Attempts	4-4	1-1
Times thrown - yards lost attempting to pass	3-31	2-6	Kicking Made-Attempts	4-4	1-1
Gross yards passing	233	221	FIELD GOALS Made-Attempts	0-0	1-1
PASS ATTEMPTS-COMPLETIONS-HAD INTERCEPTED		38-23-3	RED ZONE EFFICIENCY	3-4-75%	0-0-0%
Avg gain per pass play (inc.# thrown passing)	6.3	5.4	GOAL TO GO EFFICIENCY	2-2-100%	0-0-0%
KICKOFFS Number-In End Zone-Touchbacks	5-2-1	3-3-0	SAFETIES	0	0
PUNTS Number and Average	5-44.2	7-38.6	FINAL SCORE	28	10
Had Blocked	0	0	TIME OF POSSESSION	33:03	26:57

						BRON	COS	DEFE	ISIVE STATIST	TICS							
								(Press E	Rox Totals)								
PLAYER	UT	Α	TT	S-YDS	I-YDS	PD	FF	FR	PLAYER	UT	Α	TT	S-YDS	I-YDS	PD	FF	FR
C. Bailey	10	2	12	0-0	0-0	0	0	0	R. Ayers	0	2	2	0-0	0-0	0	0	- 1
B. Dawkins	5	2	7	0-0	0-0	0	0	0	A. Davis	1	1	2	0.5-4	0-0	0	0	0
W. Woodvard	6	1	7	0-0	0-0	0	0	0	R. Fields	0	2	2	0-0	0-0	0	0	0
D. Williams	4	2	6	0.5-4	0-0	0	0	0	E. Dumervil	0	1	1	0.5-5	0-0	0	0	0
A. Goodman	4	1	5	0-0	1-21	3	Õ	0	V. Holliday	1	0	1	0-0	0-0	0	0	0
M. Haggan	4	4	5	0-0	0-0	0	0	0	T. Law	1	0	1	0-0	0-0	0	0	0
		- 1	-			U	U		D. Reid	0	1	1	0.5-5	0-0	0	0	0
K. Peterson	3	1	4	1-13	0-0	0	1	0	M. Thomas	1	0	1	0-0	0-0	0	0	0
R. Hill	2	1	3	0-0	0-0	0	0	0	TEAM TOTALS	42	18	60	3-31	1-21	3	1	1

WEATHER: Sunny, 70°, Wind Calm 0 mph • TIME: 2:56 • ATTENDANCE: 85,247

Quarterback Kyle Orton's two 40-yard touchdown passes to wide receiver Brandon Marshall in the first quarter propelled Denver to a 17-14 halftime lead against the Washington Redskins. but the Broncos were unable to hold on in their 27-17 loss in front of 85,247 fans at FedExField.

Orton completed 11-of-18 (61.1%) passes for 193 yards with two touchdowns and no interceptions for a 134.7 passer rating before leaving the game at halftime with an ankle injury. He was replaced in the final two quarters by Chris Simms, who saw his first extended action in more than three seasons.

Marshall posted a 100-vard receiving effort for the second consecutive game, leading Denver with five catches for 134 yards (26.8 avg.). His touchdown catches of 40 and 75 vards in the first quarter made him only the 11th player in the NFL since 1940 to post two 40-vard scoring grabs in the opening guarter.

The wide receiver also joined Lionel Taylor (1961) and Steve Watson (1981) as one of three Broncos in club history to post two 40-vard touchdown catches in the same game.

In support of the passing game, Denver rookie running back Knowshon Moreno gained a career-best 97 vards on 18 carries (5.4 avg.) in his fourth start of the season. He had four runs of at least 10 yards, including a personal-best 28-varder on the game's first play to set up Denver's opening touchdown.

Three Broncos posted 10 or more tackles, including safety Brian Dawkins, who finished with a game-high 14 stops (12 solo). Inside linebackers Andra Davis (11 tackles) and D.J. Williams (10 tackles) also reached the 10-tackle mark for Denver.

Denver gained an early 7-0 lead on the game's opening possession with a four-play, 67-yard scoring drive that was capped by Orton's 40-yard touchdown pass to Marshall

The Redskins responded to tie the game on their ensuing possession, but Orton connected with Marshall again for a 75-yard touchdown on the only play of a drive that gave the Broncos a 14-7 advantage with 3:35 remaining in the first guarter.

Washington tied the game at 14 with 6:30 to play in the second quarter on a 35-yard touchdown pass after shifting out of a field goal formation.

Broncos kicker Matt Prater gave Denver the edge at halftime with his 24-vard conversion putting the Broncos ahead 17-14 as time expired

Aided by a steady rushing attack, the Redskins controlled possession for 21:09 in the second half and recorded 13 unanswered points to earn the victory. Washington running back Ladell Betts, who finished the game with 114 rushing yards, carried 18 times for 91 yards (5.1 avg.) with one touchdown in the final two quarters.

OFFICIALS:

Referee - Peter Morelli (135); Umpire - Richard Hall (49); Head Linesman — Derick Bowers (74): Line Judge — Darryll Lewis (130): Side Judge — Laird Hayes (125); Field Judge — Rob Vernatchi (75); Back Judge — Bill Schmitz (122); Replay — Jim Lapetina.

		DENVER	BRON	CO	S
OFFE	NSE		DEFEN	ISE -	
WR	15	B. Marshall	LE	97	L. Smith
LT	78	R. Clady	NT	91	R. Fields
LG	71	R. Hochstein	RE	90	K. Peterson
C	62	C. Wiegmann	OLB	57	M. Haggan
RG	73	C. Kuper	ILB	54	A. Davis
RT	76	T. Polumbus	ILB	55	D. Williams
TE	89	D. Graham	OLB	92	E. Dumervil
TE	88	T. Scheffler	LCB	24	C. Bailey
QB	8	K. Orton	RCB	21	A. Goodman
FB	46	S. Larsen	S	23	R. Hill
RR	27	K Moreno	S	20	R Dawkins

BRONCOS SUBSTITUTIONS: QB 2 C. Simms, K 5 M. Prater, WR 10 J. Gaffney, WR 11 K. McKinley, WR 14 B. Stokley, P 17 M. Berger. WR 19 E. Royal, CB 26 T. Law, RB 28 C. Buckhalter, S 30 D. Bruton, S 31 D. McBath, RB 32 L. Jordan, CB 33 A. Smith, G/C 50 B. Hamilton, LB/DE 56 R. Ayers, ILB 59 W. Woodyard, LS 66 L. Paxton, T 77 B. Gorin, DL 79 M. Thomas, TE 81 R. Quinn, LB/DE 94 J. Moss, LB/DE 95 D. Reid, DL 99 V. Holliday. INACTIVE: 3QB 3 T. Brandstater, RB 22 P. Hillis, S 36 J. Barrett, G 70 S. Olsen, T 74 R. Harris, DL 75 C. Baker, WR 84 B. Lloyd, DL 98 R. McBean.

	1	WASHINGT	ON RE	DSI	KINS
OFFE	NSE		DEFEN	ISE_	
WR	12	M. Kelly	DE	93	P. Daniels
LT	76	L. Jones	DT	96	C. Griffin
LG	66	D. Dockery	DT	92	A. Haynesworth
C	61	C. Rabach	DE	99	A. Carter
RG	75	C. Rinehart	LB/DE	98	B. Orakpo
RT	74	S. Heyer	MLB	59	L. Fletcher
TE	86	F. Davis	WLB	52	R. McIntosh
WR	11	D. Thomas	CB	22	C. Rogers
QB	17	J. Campbell	CB	23	D. Hall
RB	46	L. Betts	S	30	L. Landry
WR	89	S. Moss	S	37	R. Doughty

REDSKINS SUBSTITUTIONS: P 3 H. Smith, K 6 S. Suisham, CB 20 J. Tryon, CB 27 F, Smoot, S 29 L, Holmes, RB 31 R, Cartwright, CB 34 B. Westbrook, RB 35 Q. Ganther, S 41 K. Moore, FB 45 M. Sellers, LB 54 H. Blades, C/G 63 W. Montgomery, DT 64 K. Golston, LS 67 E. Albright, T 78 D. Batiste, DT 79 L. Alexander, WR 82 A. Randle El, WR 84 M. Mitchell, TE 87 T. Yoder, DE 90 J. Jarmon, LB/DE 95 C. Wilson. DID NOT PLAY: QB 15 T. Collins, C 50 E. Williams. INACTIVE: CB 25 K. Barnes, RB 26 C. Portis, RB 36 Ed. Williams, TE 47 C. Cooley, LB 51 R. Henson, T 71 M. Williams, DT 94 A. Montgomery, DE 97 R. Wynn.

			1	2	3	4	OT	TOTAL	FIELD GOALS (made () miss	ed)
VISITOR	Denver B	roncos	14	3	0	0	_	17	M. Prater ((24)	
HOME	Washingt	on Redskin	ıs 7	7	0	13	_	27	S. Suisham (30) (35)	
		Clock	DI AV DE	CODIDTION	(Forture D	(minut) (Duto	- 1-4-1			SC	ORE
Team	Qtr	Time	PLAY DE	SCRIPTION	(EXTra P	יסוחנ) (טווט	e into)			Visitor	Home
BRONCO	IS 1	12:47	B. Marsh	all 40 yd. p	ass from	K. Orton (M. Prater	kick) (4-67,	, 2:13)	7	0
REDSKIN	IS 1	6:32	T. Yoder	2 yd. pass t	rom J. C	ampbell (S	S. Suishan	n kick) (12-7	78, 6:15)	7	7
BRONCO	S 1	3:35	B. Marsh	all 75 yd. p	ass from	K. Orton (M. Prater	kick) (1-75,	0:11)	14	7
REDSKIN	IS 2	6:30	M. Seller	s 35 yd. pa	ss from I	H. Smith (S	S. Suishar	n kick) (7-5	9, 3:00)	14	14
BRONCO	S 2	0:05	M. Prate	r 24 yd. Fiel	d Goal (1	18-82, 6:25	5)			17	14
REDSKIN	IS 4	10:40	S. Suisha	am 30 yd. F	ield Goal	(13-79, 7:	15)			17	17
REDSKIN	IS 4	2:44	L. Betts	1 yd. run (S	. Suishar	n kick) (11	I-60, 6:13)		17	24
REDSKIN	IS 4	1:10	S. Suisha	am 35 yd. F	ield Goal	(4-9, 1:04	.)			17	27



BRONCOS

									γ								
						FII	NAL IN	DIVID	UAL STATISTICS								
		De	nver	Bronc	os						Wa	shing	ton Re	dskins			
RUSHING K. Moreno C. Buckhalter B. Marshall K. Orton TOTAL		18 2 1 1 2		97 11 9 3	5. 5. 9. 3.	4 5 0 0	LG 28 8 9 3	TD 0 0 0 0	RUSHING L. Betts R. Cartwright J. Campbell Q. Ganther TOTAL		26 9 2 3 40	1	114 41 15 4	4.4 4.6 7.5 1.3 4.4	Li 1 1 1	8 7 3 3	TI
PASSING K. Orton C. Simms TOTAL	18 13 13	CMP 11 3 14	YDS 193 13 206	7K Y 0/ 3/2 3/2	0 :	D LG 2 75 0 7 2 75	0	Rtg. 134.7 7.5 75.5	PASSING J. Campbell H. Smith TOTAL	ATT 26 1 27	CMP 17 1 18	YDS 193 35 228	3 3/1 5 0/	D TD 4 1 10 1	LG 27 35 35	0 -	Rtg 100.: 158.: 1 17 .:
PASS RECEIVING B. Marshall T. Scheffler E. Royal K. Moreno B. Stokley			NO 5 4 2 2 1	1	4 9 1 7 5	26.8 7.3 10.5 3.5 15.0	LG 75 12 13 7 15	TD 2 0 0 0 0 0	PASS RECEIVING F. Davis A. Randle El D. Thomas R. Cartwright S. Moss M. Sellers Q. Ganther M. Kelly L. Betts T. Yoder				4 3 2 2 2 1 1 1 1	/DS 50 45 37 9 8 35 18 18 6 2	AVG 12.5 15.0 18.5 4.5 4.0 35.0 18.0 6.0 2.0	24 26 27 8 5 35 18 18 6	Т
TOTAL			14	20	-	14.7	75	2	TOTAL				-	228	12.7	35	
INTERCEPTIONS TOTAL			NO 0	YD	0	AVG 0.0	LG —	TD O	INTERCEPTIONS D. Hall L. Landry TOTAL				0 1 0 1	7 DS 30 13 43	30.0 0.0 43.0	30 13 30	T
PUNTING M. Berger TOTAL	NO 4 4	YDS 177 177	,	AVG 44.3 14.3	NET 42.3 42.3	3 () 1	LG 65 65	Punting H. Smith Total	NC	1	YDS 152 152	AVG 38.0 38.0	NET 38.0 38.0	0	IN20 1 1	4 4
PUNT RETURNS E. Royal [DOWNED]		NO 0 1	YDS 0 0		0.0 0.0	FC 3 0	LG 0	TD 0 0	PUNT RETURNS S. Moss [DOWNED] [OUT OF BOUNDS]	ı	2 1 1	DS 8 0 0	4.0 0.0 0.0	FC 0 0 0	LG 8 —	Т
RETURNS Kickoff Return	IS	O NO		DS	O.O AVG	3 FC	LG	TD	RETURNS KICKOFF RETURN	S		NO NO	YDS	4.0 AVG	FC	LG	T
E. Royal L. Jordan [OUT OF BOUNDS]		2	70 6 0	23.3 6.0 0.0	0 0 0	30 6 —	0	R. Cartwright [TOUCHBACK]			3	69	23.0	0	28	
RETURNS			1	76	19.0	0	30	0	RETURNS			3	69	23.0	0	28	
C. Buckhalter 1	Lost 1	0	0	0	FF R	pp. ec. Yo O	0 0	Out Bnds 0	L. Alexander R. Doughty	n Los i 0 0	0	Yds 0 0	TD 0 0	Opp FF Re 1 0	c. Yds 0 (0	
TOTAL 1	- 1	0	0	0	0	0	0 0	0		0 0	0	0	0	1	1 (0	

	F	INAL TEAN	I STATISTICS		
	BRONCOS	REDSKINS		BRONCOS	REDSKINS
TOTAL FIRST DOWNS	14	22	FGs - PATs Had Blocked	0-0	0-0
By Rushing	6	9	Net Punting Average	42.3	38.0
By Passing	8	13	TOTAL RETURN YARDAGE (Not Including Kickoffs)	0	51
By Penalty	0	0	No. and Yards Punt Returns	0-0	2-8
THIRD DOWN EFFICIENCY	5-12-42%	8-16-50%	No. and Yards Kickoff Returns	4-76	3-69
FOURTH DOWN EFFICIENCY	0-2-0%	1-2-50%	No. and Yards Interception Returns	0-0	1-43
TOTAL NET YARDS	305	388	PENALTIES Number and Yards	4-45	2-19
Total Offensive Plays (inc. times thrown passing)	56	70	FUMBLES Number and Lost	1-1	0-0
Average gain per offensive play	5.4	5.5	TOUCHDOWNS	2	3
NET YARDS RUSHING	120	174	Rushing	0	1
Total Rushing Plays	22	40	Passing	2	2
Average gain per rushing play	5.5	4.4	EXTRA POINTS Made-Attempts	2-2	3-3
Tackles for a loss-number and yards	3-5	1-2	Kicking Made-Attempts	2-2	3-3
NET YARDS PASSING	185	214	FIELD GOALS Made-Attempts	1-1	2-2
Times thrown - yards lost attempting to pass	3-21	3-14	RED ZONE EFFICIENCY	0-1-0%	2-4-50%
Gross yards passing	206	228	GOAL TO GO EFFICIENCY	0-1-0%	2-2-100%
PASS ATTEMPTS-COMPLETIONS-HAD INTERCEPTED		27-18-0	SAFETIES	0	C
Avg gain per pass play (inc.# thrown passing)	5.4	7.1	FINAL SCORE	17	27
KICKOFFS Number-In End Zone-Touchbacks	4-3-1	6-1-0	TIME OF POSSESSION	24:17	35:43
PUNTS Number and Average	4-44.3	4-38.0			
Had Blocked	0	0			

						BRON	COS	DEFEN	ISIVE STATIST	TICS							
								(Press B	ox Totals)								
PLAYER	UT	Α	TT	S-YDS	I-YDS	PD	FF	FR	PLAYER	UT	Α	TT	S-YDS	I-YDS	PD	FF	FR
B. Dawkins	12	2	14	0-0	0-0	0	0	0	A. Goodman	2	1	3	0-0	0-0	0	0	0
A. Davis	7	4	11	1-7	0-0	0	0	0	K. Peterson	2	1	3	0-0	0-0	0	0	0
D. Williams	7	3	10	0-0	0-0	0	0	0	L. Smith	3	0	3	0-0	0-0	0	0	0
R. Fields	3	2	5	0-0	0-0	0	0	0	W. Woodvard	3	0	3	0-0	0-0	0	0	0
R. Hill	4	1	5	0-0	0-0	0	0	Ó	M. Thomas	2	0	2	0-0	0-0	0	Ó	0
V. Holliday	3	2	5	0-0	0-0	0	0	Ó	R. Ayers	0	1	1	0-0	0-0	1	0	0
C. Bailey	2	2	4	0-0	0-0	0	0	Ó	D. Reid	0	1	1	0.5-2.5	0-0	0	0	0
E. Dumervil	2	2	4	1.5-4.5	0-0	1	ō	ō	A. Smith	0	1	1	0-0	0-0	0	0	0
T. Law	4	0	4	0-0	0-0	Ó	Ō	Ö	TEAM TOTALS	56	23	79	3-14	0-0	2	0	0

255

San Diego 32. Denver 3

Sunday, Nov. 22, 2009 • 2:15 p.m. MST • INVESCO Field at Mile High • Denver

WEATHER: Sunny, 51°, Wind S 3 mph • TIME: 2:54 • ATTENDANCE: 74,707

The Denver Broncos were unable to overcome three turnovers and failed to score touchdowns on four trips inside the red zone as the San Diego Chargers moved into first place in the AFC West with a 32-3 victory in front of 74,707 fans at INVESCO Field at Mile High.

San Diego controlled possession for 37:52 on the strength of a rushing attack that posted 203 yards and two touchdowns on 43 attempts (4.7 avg.).

Denver guarterback Kyle Orton, playing with an injured ankle, entered the game in the second quarter in place of Chris Simms, who made his first start in more than three years. Orton finished the game completing 15-of-29 passes for 171 yards with one interception in his first career action coming off the bench.

The Broncos averaged a season-best 6.8 vards per rush, totaling 115 yards on 17 carries. Rookie running back Knowshon Moreno led Denver's ground game with 80 yards on 10 carries (8.0 avg.), including a career-long 36-yard run in the third quarter.

Wide receiver Jabar Gaffney was targeted nine times and led Denver with 55 yards on three catches, including a 38-yard grab.

Defensively, safety Renaldo Hill registered a team-high nine tackles (8 solo) along with one pass breakup for Denver. The Broncos. who posted five sacks in their first meeting with San Diego this vear, were held without a sack for the first time this season.

Denver's offense entered the red zone twice in the first half but did not score a point due to two fumbles, including one that was lost at the goal line and recovered by the Chargers in the end zone. That turnover occurred when San Diego was up 13-0 with 1:58 to play in the opening half.

On the game's opening drive, the Broncos rushed seven consecutive times for 42 yards to reach the Chargers' 17-vard line, but San Diego recovered a fumble on a sack that ended Denver's early scoring threat. The Chargers capitalized on the takeaway with a touchdown on a nine-play, 69-yard drive that gave them a 7-0 advantage with 5:58 left in the first guarter.

After forcing three-and-outs on Denver's next two drives, San Diego scored six points on two field goals by kicker Nate Kaeding to give it a 13-0 halftime lead.

Denver notched its only points of the game on its first drive of the second half when kicker Matt Prater converted a 23-vard field goal with 9:56 to play. The Broncos attempted an onside kick immediately after the field goal but could not convert.

San Diego proceeded to score the game's final 19 points, including 12 in the fourth quarter, to seal the victory. The Chargers rushed 17 times for 110 yards and maintained possession for 10:29 during the final guarter.

OFFICIALS:

Referee — Ron Winter (14); Umpire — Bill Schuster (129); Head Linesman — Jim Mello (48); Line Judge — Tom Stephan (68); Side Judge — Tom Hill (97); Field Judge — Jim Howey (37); Back Judge Richard Reels (83); Replay — Ken Baker.

		DENVER	BRON	CO	S
OFFE	NSE		DEFEN	ISE -	
WR	19	E. Royal	LE	98	R. McBean
LT	78	R. Clady	NT	91	R. Fields
LG	71	R. Hochstein	RE	90	K. Peterson
C	62	C. Wiegmann	OLB	57	M. Haggan
RG	73	C. Kuper	ILB	54	A. Davis
RT	76	T. Polumbus	ILB	55	D. Williams
TE	89	D. Graham	OLB	92	E. Dumervil
WR	10	J. Gaffney	LCB	24	C. Bailey
WR	15	B. Marshall	RCB	21	A. Goodman
QB	2	C. Simms	S	23	R. Hill
RB	27	K. Moreno	S	20	B. Dawkins

BRONCOS SUBSTITUTIONS: K 5 M. Prater, QB 8 K. Orton, WR 14 B. Stokley, P 17 M. Berger, RB 22 P. Hillis, CB 26 T. Law, RB 28 C. Buckhalter, S 30 D. Bruton, S 31 D. McBath, CB 33 A. Smith. S 36 J. Barrett, LB/FB 46 S. Larsen, G/C 50 B. Hamilton, ILB 59 W. Woodyard, LS 66 L. Paxton, T 77 B. Gorin, DL 79 M. Thomas, TE 81 R. Quinn, TE 88 T. Scheffler, LB/DE 94 J. Moss, LB/DE 95 D. Reid, DL 97 L. Smith, DL 99 V. Holliday. INACTIVE: 3QB 3 T. Brandstater, WR 11 K. McKinley, RB 32 L. Jordan, LB/DE 56 R. Ayers, G 70 S. Olsen, T 74 R. Harris, DL 75 C. Baker, WR 84 B. Lloyd.

		SAN DIEGO	CHAF	RGE	RS
OFFE	NSE		DEFEN	ISE -	
WR	80	M. Floyd	DE	74	J. Cesaire
LT	73	M. McNeill	DE	93	L. Castillo
		K. Dielman	OLB	95	S. Phillips
C	63	S. Mruczkowski	ILB	54	S. Cooper
RG	65	L. Vasquez	ILB	99	K. Burnett
RT	66	J. Clary	OLB	56	S. Merriman
TE	85	A. Gates	LCB	23	Q. Jammer
WR	83	V. Jackson	RCB	31	A. Cromartie
QB	17	P. Rivers	SS	27	P. Oliver
FB	22	J. Hester	FS	32	E. Weddle
RB	21	L. Tomlinson	CB	28	S. Gregory

CHARGERS SUBSTITUTIONS: P 5 M. Scifres, K 10 N. Kaeding, WR 11 L. Naanee, CB 20 A. Cason, SS 25 K. Ellison, FB 35 M. Tolbert, RB 43 D. Sproles, LS 50 D. Binn, ILB 51 T. Dobbins, OLB 52 L. English, LB 53 J. Holt II B 59 B Siler G/T 62 B Dombrowski C/G 64 D Norman DE 70 A. Boone, T 75 C. Clark, WR 81 K. Osgood, FB/TE 86 B. Manumaleuna, TE 88 K. Wilson, DE/DT 91 O. Nwagbuo, DE/DT 96 T. Johnson, DT 98 I. Scott. DID NOT PLAY: QB 7 B. Volek. INACTIVE: 3QB 6 C. Whitehurst, CB 24 D. Hughes, RB 29 M. Bennett, FS 41 C. Spillman, C 61 N. Hardwick, G 69 T. Green, WR 84 C. Davis, DE/DT 92 V. Martin.

				1	2	3	4	OT	TOTAL	Ī	FIELD GOAL	S (made	() miss	ed)
VISITOR Home			Chargers oncos	7 0	6 0	7 3	12 0	_	32 3		N. Kaeding M. Prater	(28) (4 (23)	7) (28) (19)
Team		Qtr	Clock Time	-			oint) (Driv	e Info)	0		W. T tutor	(LO)		ORE Home
CHARGE	ERS	1	5:58	L. Naane	2 yd. pas	ss from P.	Rivers (N.	Kaeding	kick) (9-69,	4:3	7)		7	C
CHARGE	ERS	2	10:54	N. Kaedir	g 28 yd. F	ield Goal	(11-46, 7:	14)	, ,				10	0
CHARGE	ERS	2	4:19	N. Kaedir	g 47 vd. F	ield Goal	(9-44, 5:33	3)					13	0
BRONCO	OS	3	9:56	M. Prater	23 yd. Fie	eld Goal (9	9-59, 3:58)						13	3
CHARGE	ERS	3	6:47	L. Tomlin	son 1 yd.	run (N. K	aeding kick	(6-41, 3	:09)				20	3
CHARGE	ERS	4	14:06	N. Kaedir	ıg 28 yd. F	ield Goal	(9-50, 4:45	5)`	,				23	3
CHARGE	ERS	4	10:28	N. Kaedir	ig 19 yd. F	ield Goal	(6-51, 2:54	1)					26	3
CHARGE	RS	4	0:34	M. Tolber	t 8 vd. rui	(kick blo	cked) (6-2	8. 2:55)					32	3



									Y									
						FIN	AL IN	DIVID	UAL STATISTICS									
		San I	Diego C	harge	ers							Den	ver Bı	onco	s			
RUSHING		ATT	YDS		AVG		LG	TD	RUSHING		ATT		YDS		NG	L		Т
L. Tomlinson		20	73		3.7		21	1	K. Moreno		10		80		8.0	3		
M. Tolbert		7	58		8.3		32	1	C. Buckhalter		7		35		5.0		9	
J. Hester		7	46		6.6		15	0										
D. Sproles		9	26		2.9		8	0										
TOTAL		43	203		4.7		32	2	TOTAL		17		115		6.8	3	6	
				TKD/	1									TKD/				
PASSING	ATT	CMP	YDS	YD	TD	LG	IN	Rtg.	PASSING	ATT	CMP	Y	DS	YD	TD	LG	IN	Rtg
P. Rivers	22	17	145	0/0	- 1	24	0	109.1	K. Orton	29	15	1	71	1/7	0	38	1	55.
									C. Simms	4	2		10	2/18	0	7	0	56.
TOTAL	22	17	145	0/0	1	24	0	109.1	TOTAL	33	17	' 1	81	3/25	0	38	1	55.
PASS RECEIVING			NO	YDS		AVG	LG	TD	PASS RECEIVING				NO	YD	S	AVG	LG	Т
V. Jackson			4	56		14.0	23	0	E. Roval				4	2	9	7.3	9	
M. Flovd			4	38		9.5	17	0	J. Gaffnev				3	5	5	18.3	38	
A. Gates			3	41		13.7	24	0	C. Buckhalter				3	4	6	15.3	25	
J. Hester			3	0		0.0	3	0	B. Marshall				3	2	6	8.7	22	
D. Sproles			1	7		7.0	7	0	T. Scheffler				1	1	2	12.0	12	
L. Naanee			1	2		2.0	2	1	K. Moreno				1		6	6.0	6	
M. Tolbert			1	1		1.0	1	0	D. Graham				1		4	4.0	4	
WI. TOIDOTE									P. Hillis				1		3	3.0	3	
TOTAL			17	145		8.5	24	1	TOTAL				17	18		10.6	38	i
INTERCEPTIONS			NO	YDS		AVG	LG	TD	INTERCEPTIONS				NO	YD	S	AVG	LG	TI
A. Cromartie			1	1		1.0	1	0	T0741						•			
TOTAL			1	1		1.0	1	0	TOTAL				0		0	0.0	_	
PUNTING	NO	YDS	AVO		NET	TB	IN20	LG	PUNTING	N	10	YDS		/G	NET	TB	IN20	
M. Scifres	3	132			34.0	1	0	52	M. Berger		3	144		3.0	46.0	0	0	
TOTAL	3	132	44.	0 3	34.0	1	0	52	TOTAL		3	144	48	.0	46.0	0	0	5
PUNT RETURNS		NO	YDS	AV		FC	LG	TD	PUNT RETURNS			NO	YDS		VG	FC	LG	T
D. Sproles		3	6	2	.0	0	6	0	E. Royal			1	10		0.0	0	10	
									[DOWNED]			1	0		0.0	0	_	
									[TOUCHBACK]			1	0	(0.0	0	_	
RETURNS		3	6	2.	.0	0	6	0	RETURNS			1	10	10	0.0	0	10	
KICKOFF RETURN	S	NO	YDS	А	VG	FC	LG	TD	KICKOFF RETURN	S		NO	YDS	3	AVG	FC	LG	T
[TOUCHBACK]		1	0		0.0	0	_	0	E. Roval			3	87	7	29.0	0	38	3
									ITOUCHBACKI			5)	0.0	0	_	-
RETURNS		0	0	(0.0	0	_	0	RETURNS			3	8	7	29.0	Ö	38	
San Diego Charge	rs	0wn			Ор).		Out	Denver Broncos		Own				Орр	١.		0ι
FUMBLES Fum	Lost	Rec. Y	'ds TD	FF	Red	. Yds	TD	Bnds	FUMBLES Fur	n Lo	st Rec.	Yds		FI	Red	. Yds	s TD	Bnd
D. Sproles 1	0	0	0 0	0		0 0		1		1	1 0			(0 (
J. Cesaire 0	0	0	0 0	1		0 0	0	0	C. Simms	1	1 0	(0 (()	0 (0)
S. Phillips 0	0	0	0 0	1		0 0	0	0										
S. Gregory 0	0	0	0 0	0)	2 3	0	0										
TOTAL 1	Ō	Õ	0 0	2		2 3		1	TOTAL	2	2 0		0 0	(1	0 (0	1

	F	INAL TEAM	STATISTICS		
1	CHARGERS	BRONCOS	(HARGERS	BRONCOS
TOTAL FIRST DOWNS	21	14	FGs - PATs Had Blocked	0-1	0-0
By Rushing	10	6	Net Punting Average	34.0	46.0
By Passing	9	7	TOTAL RETURN YARDAGE (Not Including Kickoffs)	7	10
By Penalty	2	1	No. and Yards Punt Returns	3-6	1-10
THIRD DOWN EFFICIENCY	5-13-38%	2-9-22%	No. and Yards Kickoff Returns	0-0	3-87
FOURTH DOWN EFFICIENCY	1-1-100%	0-3-0%	No. and Yards Interception Returns	1-1	0-0
TOTAL NET YARDS	348	271	PENALTIES Number and Yards	1-15	9-65
Total Offensive Plays (inc. times thrown passing)	65	53	FUMBLES Number and Lost	1-0	2-2
Average gain per offensive play	5.4	5.1	TOUCHDOWNS	3	C
NET YARDS RUSHING	203	115	Rushing	2	C
Total Rushing Plays	43	17	Passing	1	(
Average gain per rushing play	4.7	6.8	EXTRA POINTS Made-Attempts	2-3	0-0
Tackles for a loss-number and yards	4-7	1-1	Kicking Made-Attempts	2-3	0-0
NET YARDS PASSING	145	156	FIELD GOALS Made-Attempts	4-4	1-1
Times thrown - yards lost attempting to pass	0-0	3-25	RED ZONE EFFICIENCY	3-6-50%	0-4-0%
Gross yards passing	145	181	GOAL TO GO EFFICIENCY	2-3-67%	0-2-0%
PASS ATTEMPTS-COMPLETIONS-HAD INTERCEPTE		33-17-1	SAFETIES	0	C
Avg gain per pass play (inc.# thrown passing)	6.6	4.3	FINAL SCORE	32	3
KICKOFFS Number-In End Zone-Touchbacks	8-8-5	2-1-1	TIME OF POSSESSION	37:52	22:08
PUNTS Number and Average	3-44.0	3-48.0			
Had Blocked	0	0			

					ا	BRON	COS	DEFEI	ISIVE STATIST	TICS							
								(Press E	ox Totals)								
PLAYER	UT	Α	TT	S-YDS	I-YDS	PD	FF	FR	PLAYER	UT	Α	TT	S-YDS	I-YDS	PD	FF	FR
R. Hill	8	1	9	0-0	0-0	1	0	0	E. Dumervil	2	1	3	0-0	0-0	0	0	C
A. Davis	6	1	7	0-0	0-0	1	0	0	A. Goodman	2	1	3	0-0	0-0	0	0	(
D. McBath	6	1	7	0-0	0-0	0	0	0	M. Thomas	1	ż	3	0-0	0-0	ō	ō	Ċ
C. Bailey	6	0	6	0-0	0-0	0	0	0	K. Peterson	1	1	2	0-0	0-0	ñ	ō	i
D. Williams	5	1	6	0-0	0-0	0	0	0	D. Reid	- 1	- 1	2	0-0	0-0	ň	ň	ì
M. Haggan	5	0	5	0-0	0-0	0	0	0	T. Law	4	'n	1	0-0	0-0	0	ň	
B. Dawkins	3	1	4	0-0	0-0	0	0	0		- 1	0	- 1			0	0	
R. Fields	1	3	4	0-0	0-0	0	0	0	L. Smith	- 1	U	- 1	0-0	0-0	U	U	U
V. Holliday	1	3	4	0-0	0-0	0	0	0	J. Moss	0	0	0	0-0	0-0	- 1	0	(
R. McBean	4	ō	4	0-0	0-0	Ō	Ō	ō	TEAM TOTALS	54	17	71	0-0	0-0	3	0	(

Thursday, Nov. 26, 2009 • 6:21 p.m. MST • INVESCO Field at Mile High • Denver

WEATHER: Clear, 57°, Wind Calm 0 mph • TIME: 3:00 • ATTENDANCE: 74.896

Hosting their first Thanksgiving game since 1963, the Denver Broncos snapped their four-game losing streak with a 26-6 victory against the New York Giants in front of 74.896 fans at INVESCO Field at Mile High.

Broncos quarterback Kyle Orton, who was recovering from an ankle injury, returned to the starting lineup to complete 18-of-28 (64.3%) passes for 245 yards with one touchdown and one interception for an 89.1 passer rating.

Orton's key target was wide receiver Brandon Marshall, who registered a game-high 86 yards on six catches (14.3 avg.). Marshall had two acrobatic, one-handed catches of at least 25 yards, including a 28-yarder that set up a touchdown,

Rookie running back Knowshon Moreno finished with a gamehigh 88 yards on 19 carries (4.6 avg.) with one touchdown to lead Denver's ground game. He added 19 yards on two catches en route to posting his third game with 100 yards from scrimmage (107) this year.

Defensively, Denver posted three takeaways (1 INT, 2 FUM) and three sacks (20 yds.) in addition to tying a season high with nine pass breakups.

Safety Brian Dawkins recorded one forced fumble and one fumble recovery for the Broncos, setting up two drives that led to 10 points. The veteran finished with a team-high eight solo tackles.

With two sacks, outside linebacker Elvis Dumervil increased his sack total for the year to a league-high 14, marking a single-season personal best. His performance marked his sixth multiple-sack game this year and the 13th of his four-year NFL career.

Denver took a 16-0 lead into halftime, controlling possession for 19:47 in the first half and allowing only 38 yards and three first downs through the first two quarters.

Broncos kicker Matt Prater, who tied a career best with four field goals and added five touchbacks on kickoffs, gave Denver a 6-0 lead with two field goals in the first half. A fumble recovery by Dawkins midway through the second quarter led to a 1-yard Moreno touchdown run that gave Denver a 13-0 lead.

Prater converted a 47-vard field goal that extended the Broncos' lead to 16-0 at halftime.

The Giants answered with field goals on their opening two possessions of the second half, trimming their deficit to 16-6 with 31 seconds left in the third quarter.

Denver maintained possession for 9:48 during the final period and added 10 points to secure the victory. Wide receiver Brandon Stokley's 17-vard touchdown catch gave the Broncos a 23-6 advantage with 10:15 to play, and Prater converted a 24-yard field goal with 5:02 remaining that provided Denver's final points.

OFFICIALS:

Referee - Tony Corrente (99); Umpire - Fred Bryan (11); Head Linesman — John McGrath (5): Line Judge — John Hussey (35): Side Judge — Allen Baynes (56); Field Judge — Gary Cavaletto (60); Back Judge — Gregory Wilson (119); Replay — Howard Slavin.

		DENVER	BRON	CO	S
OFFE	NSE		DEFEN	ISE -	
WR	19	E. Royal	LE	99	V. Holliday
LT	78	R. Clady	DT	98	R. McBean
LG	71	R. Hochstein	DT	91	R. Fields
C	62	C. Wiegmann	RE	90	K. Peterson
RG	73	C. Kuper	ILB	57	M. Haggan
RT	76	T. Polumbus	ILB	55	D. Williams
TE	89	D. Graham	LCB	24	C. Bailey
TE	88	T. Scheffler	RCB	21	A. Goodman
WR	15	B. Marshall	S	23	R. Hill
QB	8	K. Orton	S	20	B. Dawkins
RB	27	K. Moreno	CB	26	T. Law

BRONCOS SUBSTITUTIONS: K 5 M. Prater, WR 10 J. Gaffney, WR 14 B. Stokley, P 17 M. Berger, RB 22 P. Hillis, RB 28 C. Buckhalter, S 30 D. Bruton, S 31 D. McBath, CB 33 A. Smith, S 36 J. Barrett, LB/FB 46 S. Larsen, G/C 50 B. Hamilton, ILB 54 A. Davis, LB/DE 56 R. Ayers, ILB 59 W. Woodyard, LS 66 L. Paxton, T 77 B. Gorin, DL 79 M. Thomas, TE 81 R. Quinn, LB/DE 92 E. Dumervil, LB/DE 95 D. Reid, DL 97 L. Smith. DID NOT PLAY: QB 2 C. Simms. INACTIVE: 3QB 3 T. Brandstater, WR 11 K. McKinley, RB 32 L. Jordan, G 70 S. Olsen, T 74 R. Harris, DL 75 C. Baker, WR 84 B. Lloyd, LB/DE 94 J. Moss.

OFFE	MCE		DEFEN	ICE-	
WR	82	M. Manningham	LE	91	J. Tuck
LT	66	D. Diehl	NT	96	B. Cofield
LG	69	R. Seubert	DT	98	F. Robbins
C	60	S. O'Hara	RE	72	O. Umenyiora
RG	76	C. Snee	SLB	55	D. Clark
RT	67	K. McKenzie	MLB	57	C. Blackburn
TE	89	K. Boss	WLB	52	M. Boley
WR	12	S. Smith	LCB	23	C. Webster
WR	88	H. Nicks	RCB	24	T. Thomas
QB	10	E. Manning	SS	20	M. Johnson
RB	27	B. Jacobs	FS	26	A. Rouse

GIANTS SUBSTITUTIONS: K 9 L. Tynes, P 18 J. Feagles, CB 25 B. Johnson, RB 28 D. Ware, CB 31 A. Ross, RB 33 G. Johnson, FB 39 M. Hedgecock, S 41 C. Brown, TE 47 T. Beckum, LB 51 Z. DeOssie, LB 53 B. Kehl, LB 54 J. Goff, T 65 W. Beatty, DE 71 D. Tollefson, G 77 K. Boothe, WR 80 D. Hagan, TE 84 D. Johnson, WR 87 D. Hixon, DE 94 M. Kiwanuka, DT 95 R. Bernard, LB 97 C. Sintim, DL 99 C. Canty. DID NOT PLAY: QB 8 D. Carr. INACTIVE: WR 13 R. Barden, DB 29 D.J. Johnson, CB 35 K. Dockery, RB 44 A. Bradshaw, LB 58 A. Pierce, T 61 A. Koets, T 79 G. Whimper, WR 83 S. Moss.

TOTAL FIELD GOALS (made () missed)

				_	•		٠.			-0 (·
VISITOR	New Yor		0	0	6	0	_	6	L. Tynes	(39) (52)	
HOME	Denver E	Broncos	3	13	0	10	_	26	M. Prater	(26) (32) (47) (2	24)
Team		Clock Time	PLAY DI	SCRIPTIO	N (Extra P	oint) (Driv	re Info)				ORE Home
BRONCO	OS 1	2:28	M. Prate	r 26 yd. Fie	eld Goal (1	3-76, 6:19	9)			0	3
BRONCO	OS 2	10:46	M. Prate	r 32 yd. Fie	eld Goal (1	2-57, 5:15	5)			0	6
BRONCO	OS 2	7:17	K. More	no 1 yd. ru	n (M. Prat	er kick) (4	-38, 2:00)			0	13
BRONCO	OS 2	3:28	M. Prate	r 47 yd. Fie	eld Goal (6	5-22, 2:42)				0	16
GIANTS	3	7:55	L. Tynes	39 yd. Fiel	ld Goal (9-	39, 4:18)				3	16
GIANTS	3	0:31	L. Tynes	52 yd. Fie	ld Goal (1	1-52, 4:47)			6	16
BRONCO	OS 4	10:15	B. Stokle	ey 17 yd. p	ass from I	K. Orton (N	1. Prater k	tick) (9-64, 5	5:16)	6	23
BRONCO	OS 4	5:02	M. Prate	r 24 yd. Fie	eld Goal (9	9-30, 3:59)				6	26

BRONCOS

									().									
						FINA	AL IN	DIVID	JAL STATISTICS	;								
		Ne	w York	Giants								Denv	er Bro	ncos				
RUSHING		ATT	YDS	3	AVG		LG	TD	RUSHING		ATT		YDS	AV	G	L	G	TD
B. Jacobs		11	27	7	2.5		7	0	K. Moreno		19		88	4.	6	13	2	1
D. Ware		4	27	7	6.8		14	0	C. Buckhalter		20		51	2.	6	1	0	0
E. Manning		1	3	3	3.0		3	0	K. Orton		1		-1	-1.	0	_	1	0
TOTAL		16	57	7	3.6		14	0	TOTAL		40		138	3.	5	1	2	1
				TKD/									Т	KD/				
PASSING	ATT	CMP	YDS	YD	TD	LG	IN	Rtg.	PASSING	ATT	CMP	YE	os	YD	TD	LG	IN	Rtg.
E. Manning	40	24	230	3/20	0	36	1	65.6	K. Orton	28	18	24	45 1,	/10	1	33	1	89.1
TOTAL	40	24	230	3/20	0	36	1	65.6	TOTAL	28	18	24	45 1,	/10	1	33	1	89.1
PASS RECEIVING			NO	YDS	A	VG	LG	TD	PASS RECEIVING				NO	YDS	1	AVG	LG	TD
S. Smith			7	71	10	0.1	30	0	B. Marshall				6	86		14.3	33	0
M. Manningham			5	48	(9.6	13	0	T. Scheffler				4	53		13.3	22	0
H. Nicks			4	66	16	3.5	36	0	J. Gaffney				3	48		16.0	28	0
B. Jacobs			3	30	10	0.0	13	0	K. Moreno				2	19		9.5	11	0
K. Boss			2	22	11	1.0	12	0	D. Graham				1	17		17.0	17	0
D. Hixon			1	5		5.0	5	0	B. Stokley				1	17		17.0	17	1
D. Ware			1	-4	-4	4.0	-4	0	C. Buckhalter				1	5		5.0	5	0
D. Johnson			1	-8	-8	3.0	-8	0										
TOTAL			24	230	ç	9.6	36	0	TOTAL				18	245	1	13.6	33	1
INTERCEPTIONS			NO	YDS	A	VG	LG	TD	INTERCEPTIONS				NO	YDS		AVG	LG	TD
T. Thomas			1	24	24	4.0	24	0	A. Goodman				1	6		6.0	6	0
TOTAL			1	24	24	1.0	24	0	TOTAL				1	6		6.0	6	0
PUNTING	NO	YDS	AV.	G M	IET	TB	IN20	LG	PUNTING	- 1	00	YDS	AVO	G 1	NET	TB	IN20	LG
J. Feagles	5	251	50.	2 4	4.8	0	3	55	M. Berger		3	145	48.	3 4	1.7	0	2	
TOTAL	5	251	50.	2 4	4.8	0	3	55	TOTAL		3	145	48.3	3 4	1.7	0	2	57
PUNT RETURNS		NO	YDS	AVC		C	LG	TD	PUNT RETURNS				YDS	AVG	-	FC	LG	TD
D. Hixon		2	20	10.0		0	14	0	E. Royal			3	28	9.3		0	15	0
[DOWNED]		1	0	0.0)	0	_	0	A. Smith			1	-1	-1.0		0	-1	0
DETUDUO		2		40.		n			[OUT OF BOUNDS	[]		1	0	0.0		0 n	15	0
RETURNS			20	10.0		•	14	0	RETURNS			4	27	6.8				0
KICKOFF RETURN	IS	NC				FC	LG	TD	KICKOFF RETURN	IS		NO	YDS		VG	FC O	LG 41	
D. Hixon		2				0	20	0	C. Buckhalter			3	87	25	9.0	U	41	U
[TOUCHBACK] RETURNS		5			.0 . 0	0 n	20	0 0	RETURNS			3	87	29	n n	0	41	0
			, ,				20				•		01				-71	
New York Giants FUMBLES Fum	Lost	Own	/ds TD	FF	Opp. Rec.	Yds	TD	Out Bnds	Denver Broncos FUMBLES Fu	m Io	Own st Rec.	Yds	TD		Opp. Rec.	Yds	T T N	Out Bnds
D. Johnson 1		0	1 us 1 D 0 0		nec.	1 us		Dilus 1	B. Dawkins	0	0 0	1 u s		1	nec. 1	TUS		
E. Manning 1	-	0	0 0	-	0	0	-	0	E. Dumervil	0	0 0	0	-	1	0	0	-	
D. Ware 1		0	0 0		0			0	M. Haggan	0	0 0			1	0	(
D. Walt I		U	0 0	U	U	U	U	U	D. Williams	0	0 0			0	1	0		
TOTAL 3	2	0	0 0	0	0	0	0	1	TOTAL	n	n n			3	2	ľ		
IOIAL C	, 2	U	0 0		U	U	J		JUNE	J	· U	U	U	U				U

	F	INAL TEAN	I STATISTICS		
	GIANTS	BRONCOS		GIANTS	BRONCO
TOTAL FIRST DOWNS	15	23	FGs - PATs Had Blocked	0-0	0
By Rushing	2	10	Net Punting Average	44.8	41
By Passing	12	11	TOTAL RETURN YARDAGE (Not Including Kickoffs)	44	3
By Penalty	1	2	No. and Yards Punt Returns	2-20	4-2
THIRD DOWN EFFICIENCY	3-12-25%	4-13-31%	No. and Yards Kickoff Returns	2-40	3-8
FOURTH DOWN EFFICIENCY	1-1-100%	1-1-100%	No. and Yards Interception Returns	1-24	1
TOTAL NET YARDS	267	373	PENALTIES Number and Yards	4-45	8-6
Total Offensive Plays (inc. times thrown passing)	59	69	FUMBLES Number and Lost	3-2	0
Average gain per offensive play	4.5	5.4	TOUCHDOWNS	0	
NET YARDS RUSHING	57	138	Rushing	0	
Total Rushing Plays	16	40	Passing	0	
Average gain per rushing play	3.6	3.5	EXTRA POINTS Made-Attempts	0-0	2
Tackles for a loss-number and yards	3-7	6-8	Kicking Made-Attempts	0-0	2
NET YARDS PASSING	210	235	FIELD GOALS Made-Attempts	2-2	4
Times thrown - yards lost attempting to pass	3-20	1-10	RED ZONE EFFICIENCY	0-1-0%	2-5-40
Gross yards passing	230	245	GOAL TO GO EFFICIENCY	0-0-0%	1-4-25
PASS ATTEMPTS-COMPLETIONS-HAD INTERCEPTE		28-18-1	SAFETIES	0	
Avg gain per pass play (inc.# thrown passing)	4.9	8.1	FINAL SCORE	6	
KICKOFFS Number-In End Zone-Touchbacks	3-3-0	7-7-5	TIME OF POSSESSION	24:30	35:
PUNTS Number and Average	5-50.2	3-48.3			
Had Blocked	0	0			

						BRON	COS	DEFE	ISIVE STATIST	TICS							
								(Press E	ox Totals)								
PLAYER	UT	Α	TT	S-YDS	I-YDS	PD	FF	FR	PLAYER	UT	Α	TT	S-YDS	I-YDS	PD	FF	FR
B. Dawkins	8	0	8	0-0	0-0	2	1	1	A. Smith	2	0	2	0-0	0-0	0	0	0
M. Haggan	5	0	5	0-0	0-0	0	1	0	D. Williams	2	0	2	1-9	0-0	2	0	1
C. Bailey	4	0	4	0-0	0-0	2	0	0	R. Avers	1	0	1	0-0	0-0	0	0	0
A. Goodman	4	0	4	0-0	1-6	3	0	0	R. Fields	1	0	1	0-0	0-0	0	Ó	0
K. Peterson	1	3	4	0-0	0-0	0	0	0	R. Hill	1	0	1	0-0	0-0	0	Ó	Ó
E. Dumervil	3	0	3	2-11	0-0	0	1	0	D. McBath	1	0	1	0-0	0-0	0	Ó	0
V. Holliday	3	0	3	0-0	0-0	0	0	0	M. Thomas	1	0	1	0-0	0-0	0	Ó	0
A. Davis	1	1	2	0-0	0-0	0	0	0	W. Woodvard	1	ō	1	0-0	0-0	ō	ō	ō
T. Law	1	1	2	0-0	0-0	0	0	0	TEAM TOTALS	40	5	45	3-20	1-6	9	3	2

WEATHER: Overcast, 37°, Wind SE 6 mph • TIME: 3:09 • ATTENDANCE: 68.912

The Denver Broncos won at Arrowhead Stadium in December for only the second time in club history with their 44-13 victory against the Kansas City Chiefs in front of 68.912 fans.

The Broncos, who scored their most points on the road in the history of their 50-year rivalry against the Chiefs, posted a seasonhigh 245 rushing yards and two touchdowns on 45 carries (5.4 avg.) en route to the victory. The club's 245 rushing yards were its most in a game in four seasons and included 113 from running back Correll Buckhalter on 12 carries (9.4 avg.) and 86 from rookie running back Knowshon Moreno on 21 attempts (4.1 avg.).

Moreno posted multiple rushing touchdowns for the first time in his career while registering his sixth 80-yard rushing performance of the year

Broncos quarterback Kyle Orton threw multiple touchdown passes for the fifth time this season, completing 15-of-25 attempts for 180 yards with two scores and one interception for a 92.1 rating. His effort against the Chiefs also marked his seventh game this year with a passer rating of at least 90.0.

Defensively, Denver limited Kansas City to four or fewer plays on 10-of-15 (66.7%) offensive possessions and forced three takeaways (1 FUM. 2 INT) in the game. Broncos cornerback André Goodman accounted for two takeaways that led to 14 points with an interception along with a 30-yard fumble recovery for a touchdown.

Orton opened the game's scoring with a 7-vard touchdown pass to tight end Daniel Graham that capped an eight-play, 63-yard scoring drive and gave Denver a 7-0 lead with 7:20 to play in the first quarter.

The Chiefs converted a field goal to cut the deficit to 7-3, but Buckhalter responded for the Broncos in the second guarter with 10-yard carries (26, 17, 13) on three consecutive touches. The effort fueled an eight-play, 80-yard touchdown drive that Moreno finished with a 2-vard scoring run, which provided Denver with a 14-3 advantage with 7:03 remaining in the second quarter.

Another Chiefs field goal cut their deficit to 14-6 at halftime before the Broncos totaled 20 unanswered points (2 TDs, 2 FGs) in the third quarter that put the contest out of reach. Goodman's 30vard fumble return touchdown closed the scoring streak and gave Denver a 34-6 lead with 2:41 to play in the third quarter.

In the final period, Kansas City scored its only touchdown of the game after a Denver fumble gave the Chiefs possession at the Broncos' 4-vard line.

Moreno then added his second touchdown of the day on an 18yard run with 12:05 to play before kicker Matt Prater converted his third field goal of the half with 8:49 remaining to close the game's scoring at 44-13.

OFFICIALS:

Referee — Jeff Triplette (42); Umpire — Bruce Stritesky (102); Head Linesman — Steve Stellies (22): Line Judge — Michale Spanier (90): Side Judge — David Wyant (16): Field Judge — Boris Cheek (41): Back Judge — Steve Freeman (133); Replay — B. Boylston/J. Oldham.

		DENVER	BRON	CO	S
OFFE	NSE		DEFEN	ISE -	
WR	19	E. Royal	LE	98	R. McBean
LT	78	R. Clady	NT	91	R. Fields
LG	71	R. Hochstein	RE	90	K. Peterson
C	62	C. Wiegmann	OLB	57	M. Haggan
RG	73	C. Kuper	ILB	54	A. Davis
RT	74	R. Harris	ILB	55	D. Williams
TE	89	D. Graham	OLB	92	E. Dumervil
TE	88	T. Scheffler	LCB	24	C. Bailey
WR	15	B. Marshall	RCB	21	A. Goodman
QB	8	K. Orton	S	23	R. Hill
RB	27	K. Moreno	S	20	B. Dawkins

BRONCOS SUBSTITUTIONS: QB 2 C. Simms, K 5 M. Prater, WR 10 J. Gaffney, WR 14 B. Stokley, P 17 M. Berger, RB 22 P. Hillis, CB 26 Law, RB 28 C. Buckhalter, S 30 D. Bruton, S 31 D. McBath, CB 33 A. Smith, S 36 J. Barrett, LB/FB 46 S. Larsen, G/C 50 B. Hamilton, LB/DE 56 R. Ayers, ILB 59 W. Woodyard, LS 66 L. Paxton, T 76 T. Polumbus, DL 79 M. Thomas, TE 81 R. Quinn, LB/DE 95 D. Reid, DL 97 L. Smith, DL 99 V. Holliday. INACTIVE: 3QB 3 T. Brandstater, WR 11 K. McKinley, RB 32 L. Jordan, G 70 S. Olsen, DL 75 C. Baker, T 77 B. Gorin, WR 84 B. Lloyd, LB/DE 94 J. Moss.

		KANSAS (CITY C	HIE	FS
OFFE	NSE		DEFEN	ISE_	
WR	80	B. Wade	LE	94	T. Jackson
LT	76	B. Albert	NT	95	R. Edwards
LG	54	B. Waters	RE	72	G. Dorsey
C	64	R. Niswanger	LOLB	50	M. Vrabel
RG	74	W. Smith	LILB	53	D. Williams
RT	75	R. O'Callaghan	RILB	51	C. Mays
TE	45	L. Pope	ROLB	91	T. Hali
TE	87	B. Cottam	LCB	24	B. Flowers
WR	11	C. Chambers	RCB	39	B. Carr
QB	7	M. Cassel	SS	30	M. Brown
RB	25	J. Charles	FS	47	J. McGraw

CHIEFS SUBSTITUTIONS: P 2 D. Colquitt, K 6 R. Succop, WR 10 T. Copper, QB 12 B, Croyle, WR 14 Q, Lawrence, WR 17 L, Long, CB 23 M. Richardson, CB 34 T. Daniels, S 38 D. Morgan, RB 40 J. Williams, FB 42 M. Cox, LS 43 T. Gafford, FB 46 T. Castille, LB 52 D. Herron, LB 56 D. Johnson, LB 59 J. Belcher, G/OT 60 I. Ndukwe, OT 67 B. Richardson, DE 71 A. Magee, TE 89 S. Ryan, DT 90 Ke. Smith, DE 92 W. Gilberry, LB 96 A. Studebaker. INACTIVE: 3QB 15 M. Gutierrez, CB 20 D. Washington, RB 29 D. Savage, LB 55 J. Rogers, C/G 62 A. Alleman, WR 83 M. Bradley, TE 85 J. O'Connell, LB 97 P. Walters.

			1	2	3	4	OT	TOTAL	T	FIELD GOAL	S (made	() miss	ed)
VISITOR	Denver	Broncos	7	7	20	10	_	44		M. Prater	(44) (38	3) (37)	
HOME	Kansas	City Chiefs	0	6	0	7	_	13		R. Succop	(22) (47	7)	
T	01	Clock	DI AV DI	CODUDTIO	M. (Fostore F	antina) (Duti	- I-f-\					SC	ORE
Team	Qti	Time	PLAY DE	SURIPIIU	N (EXTra F	Point) (Driv	e into)					Visitor	Home
BRONCO	OS 1	7:20	D. Graha	ım 7 yd. pa	ass from h	K. Orton (N	I. Prater k	ick) (8-63,	3:28)		7	0
CHIEFS	2	14:22	R. Succo	op 22 yd. F	ield Goal	(20-65, 7:5	i8)					7	3
BRONCO	OS 2	7:03	K. Morei	no 2 yd. ru	n (M. Pra	ter kick) (8	-80, 4:33)					14	3
CHIEFS	2	0:23	R. Succo	op 47 yd. F	ield Goal	(5-20, 0:37	')					14	6
BRONCO	OS 3	13:16	M. Prate	r 44 yd. Fi	eld Goal (4	4-1, 0:47)						17	6
BRONCO	OS 3	10:31	B. Marsh	nall 7 yd. p	ass from	K. Orton (N	 Prater I 	rick) (4-21,	1:50))		24	6
BRONCO	OS 3	5:53	M. Prate	r 38 yd. Fi	eld Goal (6-22, 2:41)						27	6
BRONCO	OS 3	2:41	A. Good	man 30 yd	. fumble r	eturn (M. F	rater kick	()				34	6
CHIEFS	4	14:57	J. Charle	es 4 yd. rui	ı (R. Succ	cop kick) (2	2-3, 0:05)					34	13
BRONCO	OS 4	12:05	K. Morei	no 18 yd. r	un (M. Pr	ater kick) (7-80, 2:52	2)				41	13
BRONCO	OS 4	8:49	M. Prate	r 37 yd. Fi	eld Goal (5-21, 2:37)						44	13

BRONCOS

)	, 51								
						FINA	AL IN	DIVIDL	IAL STATISTICS								
		De	enver B	roncos							-	Kansas	City C	hiefs			
RUSHING C. Buckhalter K. Moreno P. Hillis B. Marshall E. Royal C. Simms		12 21 7 1 1 3	4		9.4 4.1 6.7 2.0 1.0 -1.3		26 18 13 2 1	TD 0 2 0 0 0	RUSHING J. Charles T. Castille M. Cassel J. Williams		18 3 3 2		/ DS 56 26 17 -5	3.1 8.7 5.7 -2.5	11 16 13 -1	3	1 0 0 0
TOTAL		45	24	15	5.4		26	2	TOTAL		26	i	94	3.6	16	i	1
PASSING K. Orton	ATT 25 25	CMP 15	YDS 180	TKD, YD 3/12 3/12	TD 2	LG 49	IN 1	Rtg. 92.1	PASSING M. Cassel B. Croyle TOTAL	ATT 29 14 43	CMF 10 6	8	4 2/ 0 0/	D TD 6 0 0	LG 16 13 16	IN 2 0 2	Rtg. 14.6 52.7 26.7
PASS RECEIVING B. Marshall C. Buckhalter E. Royal D. Graham T. Scheffler	20	15	NO 7 3 2 2 1	YDS 94 15 32 20 19	1 1 1 1	VG 3.4 5.0 6.0 0.0 9.0	LG 49 6 18 13 19	TD 1 0 0 1 0	PASS RECEIVING B. Wade B. Cottam L. Long L. Pope C. Chambers Q. Lawrence T. Castille J. Charles	40		h	10 4 3 2 2 2 1 1	7DS 36 21 28 18 11 9 8 3	9.0 7.0 14.0 9.0 5.5 9.0 8.0 3.0	LG 15 13 16 11 6 9 8	TD 0 0 0 0 0 0 0 0 0 0 0 0 0 0 0 0 0 0 0
INTERCEPTIONS A. Goodman			15 NO	180 YDS 8	A	2.0 VG 8.0	49 LG 8	TD 0	INTERCEPTIONS					134 /DS	8.4 AVG 0.0	16 LG	TD
R. Hill TOTAL			1 1 2	0 8		8.0 0.0 4.0	8 0 8	0 0	M. Brown TOTAL				1	0	0.0	0	0
PUNTING M. Berger TOTAL	NO 3 3	YD: 15: 15 :	5 5		NET 45.7 45.7	TB 0 0	IN20 1 1	LG 53 53	PUNTING D. Colquitt TOTAL		0 7 7	YDS 376 376	AVG 53.7 53.7	NET 41.9 41.9	TB 0 0	IN20 1 1	63
PUNT RETURNS E. Royal		NO 6	YDS 83	AV 13	.8	1 1	LG 39	TD 0	PUNT RETURNS B. Wade [DOWNED]			2	DS 18 0	9.0 0.0	FC 0 0	13 —	TD 0
RETURNS		6	83	13		1	39	0	RETURNS	_		2	18	9.0	0	13	0
KICKOFF RETURN E. Royal C. Buckhalter RETURNS	ıs		3 6	6 2	VG 2.0 4.0	FC 0 0	26 14 26	TD 0 0	KICKOFF RETURN Q. Lawrence J. Charles T. Copper RETURNS	S		NO 6 2 1 9	YDS 126 44 18 188	21.0 22.0 18.0 20.9	FC 0 0 0	26 25 18 26	0 0
Denver Broncos FUMBLES Fum K. Orton 2 M. Haggan 0 A. Goodman 0	0	Own Rec. 0 0 0	0 0 0	D FF 0 0 0 1 0 0	(Yds 0 0 0 30	0 0 1	Out Bnds 0 0 0	M. Cassel T. Hali G. Dorsey	n Los 1 1 0 0	Own st Rec. 1 1 0 0 0 0 1 1	0) -3) 0	TD 0 0 0 0 0 0	0 2 0	. Yds 0 0 0 0 0 0 2 0 2 0	TD 0 0 0 0	0 0

	F	INAL TEAM	I STATISTICS		
	BRONCOS	CHIEFS		BRONCOS	CHIEFS
TOTAL FIRST DOWNS	24	14	FGs - PATs Had Blocked	0-0	0-0
By Rushing	13	7	Net Punting Average	45.7	41.9
By Passing	10	7	TOTAL RETURN YARDAGE (Not Including Kickoffs)	91	18
By Penalty	1	0	No. and Yards Punt Returns	6-83	2-18
THIRD DOWN EFFICIENCY	4-13-31%	6-17-35%	No. and Yards Kickoff Returns	4-80	9-18
FOURTH DOWN EFFICIENCY	1-1-100%	0-2-0%	No. and Yards Interception Returns	2-8	1-0
TOTAL NET YARDS	413	222	PENALTIES Number and Yards	3-20	3-2
Total Offensive Plays (inc. times thrown passing)	73	71	FUMBLES Number and Lost	2-2	2-
Average gain per offensive play	5.7	3.1	TOUCHDOWNS	5	
NET YARDS RUSHING	245	94	Rushing	2	
Total Rushing Plays	45	26	Passing	2	(
Average gain per rushing play	5.4	3.6	Fumbles	1	(
Tackles for a loss-number and yards	1-1	4-12	EXTRA POINTS Made-Attempts	5-5	1-1
NET YARDS PASSING	168	128	Kicking Made-Attempts	5-5	1-1
Times thrown - yards lost attempting to pass	3-12	2-6	FIELD GOALS Made-Attempts	3-3	2-
Gross yards passing	180	134	RED ZONE EFFICIENCY	4-6-67%	1-3-33%
PASS ATTEMPTS-COMPLETIONS-HAD INTERCEPTE	D 25-15-1	43-16-2	GOAL TO GO EFFICIENCY	2-2-100%	1-2-50%
Avg gain per pass play (inc.# thrown passing)	6.0	2.8	SAFETIES	0	(
KICKOFFS Number-In End Zone-Touchbacks	9-2-0	4-0-0	FINAL SCORE	44	13
PUNTS Number and Average	3-51.7	7-53.7	TIME OF POSSESSION	35:55	24:0
Had Blocked	0	0			

						BRON	cos	DEFE	ISIVE STATIST	TICS							
								(Press E	ox Totals)								
PLAYER	UT	Α	TT	S-YDS	I-YDS	PD	FF	FR	PLAYER	UT	Α	TT	S-YDS	I-YDS	PD	FF	FR
D. Williams	8	0	8	0-0	0-0	0	0	0	V. Holliday	2	0	2	1-3	0-0	0	0	0
E. Dumervil	6	0	6	1-3	0-0	0	0	0	R. Ayers	1	0	1	0-0	0-0	0	0	0
R. Fields	4	0	4	0-0	0-0	0	0	0	C. Bailey	1	0	1	0-0	0-0	0	0	0
M. Haggan	4	0	4	0-0	0-0	0	1	0	T. Law	1	0	1	0-0	0-0	0	0	0
A. Davis	2	1	3	0-0	0-0	0	0	0	D. McBath	1	0	1	0-0	0-0	0	0	0
B. Dawkins	3	0	3	0-0	0-0	0	0	0	K. Peterson	1	0	1	0-0	0-0	0	0	0
A. Goodman	3	0	3	0-0	1-8	1	0	1	W. Woodyard	1	0	1	0-0	0-0	0	0	0
R. Hill	2	0	2	0-0	1-0	3	0	0	TEAM TOTALS	40	1	41	2-6	2-8	4	1	1

Sunday, Dec. 13, 2009 • 1:02 p.m. EST • Lucas Oil Stadium • Indianapolis

WEATHER: Roof Closed • TIME: 3:06 • ATTENDANCE: 67,248

The Denver Broncos scored 16 unanswered points but could not overcome an early 21-point deficit during a 28-16 loss to the undefeated Indianapolis Colts in front of 67,248 fans at Lucas Oil Stadium.

Broncos wide receiver Brandon Marshall set an NFL singlegame record with 21 receptions for 200 yards with two touchdowns against the Colts. With the effort, he became the first player in league history with eight 10-catch games through his first four seasons.

Denver quarterback Kyle Orton completed 29-of-41 (70.7%) passes for 277 yards with two touchdowns and one interception for a 95.3 rating. He completed 88.8 percent (16-of-18) of his passes in the first half and finished the game with the second-best completion percentage and completion total of his NFL career.

Defensively, the Broncos allowed the Colts to gain only one first down in 22:39 spanning from the second through the fourth quarter. During the stretch, Denver forced four three-and-outs and intercepted Indianapolis quarterback Peyton Manning three times, including two from Broncos safety Brian Dawkins.

Dawkins, who notched the second multiple-interception game of his career, led the Broncos with 10 tackles (7 solo) while cornerback André Goodman added a game-high four pass breakups.

Indianapolis jumped out to an early 21-0 lead with 7:58 to play in the second quarter after Manning passed for touchdowns on three of the Colts' first four possessions.

The Broncos responded with an 80-yard scoring drive as Orton completed 8-of-9 passes for 67 yards and one touchdown. His 5vard scoring pass to Marshall at 2:23 of the second guarter cut the Colts' lead to 14 points, 21-7, at halftime.

Denver held Indianapolis to only 22 yards of total offense in the third quarter and maintained possession for 11:01 of the period. The Broncos' defense also forced two takeaways in the quarter. including rookie safety Darcel McBath's second career interception.

After McBath's interception set up a 28-yard field goal by kicker Matt Prater, the Broncos' defense forced its fifth three-and-out of the game and gave the offense possession facing an 11-point deficit, 21-10, with 14:28 to play.

On the ensuing drive, Orton completed 6-of-7 passes for 58 yards, including five passes for 38 yards to Marshall. He tied the NFL record for receptions in a game with his 5-yard touchdown.

After a failed two-point attempt on a rush, Denver's 16 consecutive points cut the Colts' lead to five points, 21-16, with 9:44 left in the game.

The Colts sealed the victory with a 14-play, 80-yard touchdown drive that closed the game's scoring at 28-16 with 2:25 remaining in the contest. Indianapolis converted on three third-down attempts to sustain its scoring drive that lasted 7:19.

OFFICIALS:

Referee — Bill Leavy (127); Umpire — Darrell Jenkins (76); Head Linesman — Mark Baltz (26): Line Judge — Mark Perlman (9): Side Judge — Greg Bradley (98); Field Judge — Clete Blakeman (34); Back Judge — Keith Ferguson (61); Replay — Al Jury.

		DENVER	BRON	CO	S
OFFE	NSE		DEFEN	ISE -	
WR	19	E. Royal	LE	92	E. Dumervil
LT	78	R. Clady	NT	91	R. Fields
LG	71	R. Hochstein	DT	98	R. McBean
C	62	C. Wiegmann	RE	99	V. Holliday
RG	73	C. Kuper	ILB	57	M. Haggan
RT	76	T. Polumbus	ILB	55	D. Williams
TE	89	D. Graham	LCB	24	C. Bailey
TE	88	T. Scheffler	RCB	21	A. Goodman
WR	15	B. Marshall	S	23	R. Hill
QB	8	K. Orton	S	20	B. Dawkins
RB	27	K. Moreno	CB	26	T. Law


BRONCOS SUBSTITUTIONS: K 5 M. Prater, WR 10 J. Gaffney, WR 11 K. McKinley, WR 14 B. Stokley, P 17 M. Berger, RB 22 P. Hillis, RB 28 C. Buckhalter, S 31 D. McBath, CB 33 A. Smith, S 36 J. Barrett, LB/FB 46 S. Larsen, G/C 50 B. Hamilton, ILB 54 A. Davis, LB/DE 56 R. Ayers, ILB 59 W. Woodyard, LS 66 L. Paxton, DL 79 M. Thomas, TE 81 R. Quinn, DL 90 K. Peterson, LB/DE 94 J. Moss, LB/DE 95 D. Reid. DID NOT PLAY: QB 2 C. Simms, T 77 B. Gorin. INACTIVE: 3QB 3 T. Brandstater, S 30 D. Bruton, RB 32 L. Jordan, G 70 S. Olsen, 1 72 H. Taylor, DL 75 C. Baker, WR 84 B. Lloyd, DL 97 L. Smith.

OFFENSE DEFENSE

WR	87	R. Wayne	LE	79	R. Brock
LT	74	Ch. Johnson	LT	99	A. Johnson
LG	65	R. Lilja	RT	90	D. Muir
C	63	J. Saturday	RE	93	D. Freeney
RG	66	K. DeVan	SLB	50	P. Wheeler
RT	71	R. Diem	MLB	58	G. Brackett
TE	44	D. Clark	WLB	55	C. Session
WR	85	P. Garcon	LCB	26	K. Hayden
QB	18	P. Manning	RCB	25	J. Powers
RB	29	J. Addai	SS	33	M. Bullitt
H-B	47	G. Robinson	FS	41	A. Bethea

COLTS SUBSTITUTIONS: P 1 P. McAfee, K 3 M. Stover, WR 17 A. Collie, DB 20 T. Rushing, DB 23 T. Jennings, DB 27 J. Lacey, RB 32 M. Hart, RB 35 C. Simpson, DB 40 J. Silva, TE 48 J. Snow, LB 52 C. Glenn, LB 54 F. Keiaho, LB 59 R. Humber, OG 61 J. Richard, OT 67 T. Ugoh, DT 68 E. Foster, OG 78 M. Pollak, TE 84 J. Tamme, DT 95 F. Moala, DE 96 K. Dawson, DE 98 R. Mathis. DID NOT PLAY: QB 7 C. Painter, WR 81 H. Baskett. INACTIVE: K 4 A. Vinatieri, WR 11 A. Gonzalez, RB 31 D. Brown, DB 43 A. Francisco, DB 45 D. Hall, OT 75 M. Toudouze, TE 86 T. Santi, DE 94 E. Baldwin.

			1	2	3	4	OT	TOTAL	FIELD GOAL	S (made () miss	ed)
VISITOR	Denver B	roncos	0	7	0	9	_	16	M. Prater	42WR (28)	
HOME	Indianapo	lis Colts	14	7	0	7	_	28		, ,	
Team	Qtr	Clock Time	PLAY DE	SCRIPTION	I (Extra P	oint) (Driv	re Info)				ORE Home
COLTS	1	9:06	A. Collie	5 yd. pass	from P. M	anning (N	1. Stover I	kick) (13-80,	5:54)	0	7
COLTS	1	5:04	D. Clark	10 yd. pass	from P. I	/lanning (I	M. Stover	kick) (7-56,	2:24)	0	14
COLTS	2	7:58	D. Clark	1 yd. pass	from P. M	anning (M	I. Stover k	cick) (11-71,	5:03)	0	21
BRONCO)S 2	2:23	B. Marsh	nall 5 yd. pa	iss from k	. Orton (N	A. Prater I	kick) (12-80,	5:35)	7	21
BRONCO	OS 4	14:50	M. Prate	r 28 yd. Fie	ld Goal (5	-14, 1:02)				10	21
BRONCO	OS 4	9:44	B. Marsh	nall 5 [°] yd. pa	iss from k	. Orton (r	un failed)	(11-68, 4:44	1)	16	21
COLTS	4	2:25	D. Clark	1 yd. pass	from P. M	anning (M	I. Stover k	(ick) (14-80,	7:19)	16	28



		D	enve	r Bro	ncos							I	ndia	napolis	Colts				
RUSHING		ATT		YDS		AVG		LG	TD	RUSHING		ATT		YDS	AVG	ì	L	G	TD
K. Moreno		23		63		2.7		11	0	J. Addai		16		67	4.2	2	13	2	(
C. Buckhalter		4		19		4.8		10	0	M. Hart		9		28	3.1			9	
K. Orton		2		11		5.5		9	0	P. Manning		3		-3	-1.0)	_	1	
P. Hillis		1		2		2.0		2	0	-									
TOTAL		30		95		3.2		11	0	TOTAL		28		92	3.3	3	1	2	
					TKD/									TH	(D/				
PASSING	ATT	CMP	YD	S	YD	TD	LG	IN	Rtg.	PASSING	ATT	CMP	Υ	DS 1	/D T	D	LG	IN	Rtg
K. Orton	41	29	27	7 3	3/15	2	23	1	95.3	P. Manning	42	20	2	20 0	/0	4	29	3	65.
TOTAL	41	29	27	7 3	3/15	2	23	1	95.3	TOTAL	42	20	2	20 0	/0	4	29	3	65.
PASS RECEIVING			N	D 1	/DS	А	VG	LG	TD	PASS RECEIVING	ì			NO	YDS	-	AVG	LG	Т
B. Marshall			2	1 :	200		9.5	23	2	J. Addai				5	49		9.8	25	
J. Gaffney				3	48	1	6.0	20	0	D. Clark				5	43		8.6	22	
K. Moreno				3	13		4.3	8	0	R. Wayne				4	43	1	10.8	20	
D. Graham				1	6		6.0	6	0	A. Collie				3	39	1	13.0	23	
E. Royal				1	3		3.0	3	0	P. Garcon				2	39	1	19.5	29	
C. Kuper				0	7		0.0	_	0	G. Robinson				1	7		7.0	7	
TOTAL			2	9 :	277	!	9.6	23	2	TOTAL				20	220	1	11.0	29	
INTERCEPTIONS			NO	,	YDS	А	VG	LG	TD	INTERCEPTIONS				NO	YDS	-	AVG	LG	TI
B. Dawkins			2		0		0.0	0	0	T. Jennings				1	13	1	13.0	13	
D. McBath			1		25	2	5.0	25	0										
TOTAL			3		25	1	3.3	25	0	TOTAL				1	13	1	3.0	13	
PUNTING	NO	YD	S	AVG	N	IET	ТВ	IN20	LG	PUNTING	N	0	YDS	AVG	N	ET	ТВ	IN20	L
M. Berger	4	18	5	46.3	4	1.5	0	2	54	P. McAfee		5	211	42.2	41	1.6	0	1	5
TOTAL	4	18	5	46.3	4	1.5	0	2	54	TOTAL		5	211	42.2	41	.6	0	1	5
PUNT RETURNS		NO	YD	S	AVG	ì F	C	LG	TD	PUNT RETURNS		- 1	00	YDS	AVG		FC	LG	Т
E. Royal		2		3	1.5	5	2	5	0	T. Rushing			2	19	9.5		2	12	
R. Hill		1		0	0.0)	0	0	0										
RETURNS		3		3	1.0)	2	5	0	RETURNS			2	19	9.5		2	12	
KICKOFF RETURN	IS	N	0	YDS	AV	G	FC	LG	TD	KICKOFF RETURN	NS		NO	YDS	AV	G	FC	LG	Т
E. Royal			2	42	21	.0	0	21	0	C. Simpson			2	37	18.	.5	0	20)
[TOUCHBACK]			3	0	0	.0	0	_	0	[TOUCHBACK]			2	0	0.	.0	0	_	
RETURNS			2	42	21	.0	0	21	0	RETURNS			2	37	18.	5	0	20	1
Denver Broncos		Own				Орр			Out	Indianapolis Colt	s	Own			0)pp.			01
	Lost	Rec.	Yds	TD	FF	Rec.		s TD	Bnds		ım Los		Yds	s TD	FF F		Yds	TD	Bnd
TOTAL (0	0	0	0	0	0	(0	0	TOTAL	0	0 0	(0	0	0	0	0	

	_	INIAL TEAM	OTATIOTION		
	F	INAL IEAW	STATISTICS		
	BRONCOS	COLTS		BRONCOS	COLT
TOTAL FIRST DOWNS	20	21	FGs - PATs Had Blocked	0-0	0-1
By Rushing	4	4	Net Punting Average	41.5	41.6
By Passing	16	16	TOTAL RETURN YARDAGE (Not Including Kickoffs)	28	32
By Penalty	0	1	No. and Yards Punt Returns	3-3	2-19
THIRD DOWN EFFICIENCY	6-17-35%	9-16-56%	No. and Yards Kickoff Returns	2-42	2-37
FOURTH DOWN EFFICIENCY	0-3-0%	1-1-100%	No. and Yards Interception Returns	3-25	1-13
TOTAL NET YARDS	357	312	PENALTIES Number and Yards	7-65	4-20
Total Offensive Plays (inc. times thrown passing)	74	70	FUMBLES Number and Lost	0-0	0-0
Average gain per offensive play	4.8	4.5	TOUCHDOWNS	2	4
NET YARDS RUSHING	95	92	Rushing	0	(
Total Rushing Plays	30	28	Passing	2	4
Average gain per rushing play	3.2	3.3	EXTRA POINTS Made-Attempts	1-2	4-4
Tackles for a loss-number and yards	3-6	1-1	Kicking Made-Attempts	1-1	4-4
NET YARDS PASSING	262	220	Rushing Made-Attempts	0-1	0-0
Times thrown - yards lost attempting to pass	3-15	0-0	FIELD GOALS Made-Attempts	1-2	0-0
Gross yards passing	277	220	RED ZONE EFFICIENCY	2-4-50%	4-4-100%
PASS ATTEMPTS-COMPLETIONS-HAD INTERCEPTE		42-20-3	GOAL TO GO EFFICIENCY	1-1-100%	3-3-100%
Avg gain per pass play (inc.# thrown passing)	6.0	5.2	SAFETIES	0	(
KICKOFFS Number-In End Zone-Touchbacks	4-3-2	5-5-3	FINAL SCORE	16	28
PUNTS Number and Average	4-46.3	5-42.2	TIME OF POSSESSION	31:27	28:33
Had Blocked	0	0			

						BRON	cos	DEFEI	NSIVE STATIST	TICS							
								(Press E	Box Totals)								
PLAYER	UT	Α	TT	S-YDS	I-YDS	PD	FF	FR	PLAYER	UT	Α	TT	S-YDS	I-YDS	PD	FF	FR
B. Dawkins	7	3	10	0-0	2-0	2	0	0	R. Avers	1	0	1	0-0	0-0	0	0	0
D. Williams	8	0	8	0-0	0-0	0	0	0	J. Barrett	1	0	1	0-0	0-0	0	Ó	0
M. Haggan	2	2	4	0-0	0-0	1	0	0	A. Goodman	1	ō	1	0-0	0-0	4	ō	ō
R. McBean	2	2	4	0-0	0-0	0	0	0	T. Law	1	ñ	1	0-0	0-0	ń	ō	ō
C. Bailey	3	0	3	0-0	0-0	0	0	0	D. McBath	- i	ñ	i	0-0	1-25	2	ő	Ö
R. Hill	3	Ų.	3	0-0	0-0	Ü	Ü	0	D. Reid	- i	ň	i	0-0	0-0	ī	ő	ő
V. Holliday W. Woodvard	2	1	3	0-0 0-0	0-0 0-0	Ü	Ü	0	A. Smith	- i	ñ	i	0-0	0-0	'n	ő	Ö
E. Dumervil	2	ñ	2	0-0	0-0	Ü	0	ő	M. Thomas	- i	ñ	i	0-0	0-0	ñ	ő	ő
R. Fields	1	1	2	0-0	0-0	ŏ	ŏ	ő	TEAM TOTALS	39	11	50	0-0	3-25	10	Ŏ	Ŏ



Sunday, Dec. 20, 2009 • 2:05 p.m. MST • INVESCO Field at Mile High • Denver

WEATHER: Sunny, 57°, Wind S 6 mph • TIME: 3:21 • ATTENDANCE: 74,502

The Denver Broncos were unable to hold on to a 19-13 lead with six minutes left to play as the Oakland Raiders scored on a 10-yard touchdown pass with 35 seconds remaining to earn a 20-19 win in front of 74,502 fans at INVESCO Field at Mile High.

Although Denver totaled 337 yards of offense and did not commit a turnover, it struggled in the red zone, posting one touchdown and two field goals in four possessions inside the 20-yard line.

Kicker Matt Prater accounted for 13 points for the Broncos, converting all four field-goal attempts and one extra point. He also posted four touchbacks on six kickoffs.

Broncos quarterback Kyle Orton completed 19-of-34 passes for 278 yards with one touchdown and no interceptions for a 92.5 rating Orton who completed seven passes for 73 yards with one touchdown to wide receiver Brandon Marshall, finished the game with a passer rating of at least 90 for the ninth time this year.

Defensively, the Broncos limited the Raiders to 115 passing yards and a 48.3 completion percentage (14-of-29). However, Oakland gained 241 yards on 34 rushing attempts (7.1 avg.), including four rushes that combined for 94 yards and a touchdown.

Inside linebacker D.J. Williams posted eight tackles (5 solo) to eclipse the 100-tackle mark for the fourth time in his career while adding one pass breakup and one forced fumble for Denver. Cornerback Champ Bailey added his 27th interception as a Bronco.

On the Broncos' first two possessions, Prater converted a pair of field goals (23, 43) that gave Denver a 6-0 advantage with 4:10 to play in the first quarter.

Oakland responded with 13 consecutive points—a 23-vard touchdown run by running back Michael Bush and two field goals (54, 28) by kicker Sebastian Janikowski- in the second quarter to take a 13-6 lead into halftime.

Denver cut its deficit to 13-9 with 10:07 to play in the third period after Prater made a season-long 51-vard field goal on the Broncos' opening drive of the second half.

On the Raiders' next possession, Williams forced a fumble that was recovered by rookie cornerback Tony Carter, giving the Broncos possession at midfield. Denver capitalized on the takeaway with a 6-yard touchdown reception by Marshall that established a 16-13 Broncos lead with 3:48 left in the third guarter.

The Broncos extended their lead to 19-13 with 5:54 remaining in the game when wide receiver Brandon Stokley's 63-yard reception set up Prater's fourth field goal of the contest.

After both teams' defenses forced three-and-outs, the Raiders drove 62 yards on 10 plays and scored the game-winning touchdown on backup quarterback JaMarcus Russell's 10-yard touchdown pass to wide receiver Chaz Schilens with 35 seconds left to play.

OFFICIALS

Referee — Alberto Riveron (57); Umpire — Ruben Fowler (71); Head Linesman — Ed Camp (134): Line Judge — Ron Phares (10): Side Judge — Jimmy DeBell (58); Field Judge — Steve Zimmer (33); Back Judge — Lee Dyer (27); Replay — Bob McGrath.

		DENVER	BRON	CO	S
OFFE	NSF		DEFEN	ISF -	
-		E. Royal			R. McBean
		R. Clady	NT		R. Fields
		R. Hochstein	RE		K. Peterson
C	62	C. Wiegmann	OLB	57	M. Haggan
		C. Kuper			A. Davis
1		T. Polumbus	ILB	55	D. Williams
TE	89	D. Graham	OLB	92	E. Dumervil
TE	88	T. Scheffler	LCB	24	C. Bailey
WR	15	B. Marshall	RCB	21	A. Goodman
QB	8	K. Orton	S	30	D. Bruton
RB	27	K. Moreno	S	20	B. Dawkins

BRONCOS SUBSTITUTIONS: K 5 M. Prater, WR 10 J. Gaffney, WR 11 K. McKinley, WR 14 B. Stokley, P 17 M. Berger, RB 22 P. Hillis, S 25 T. Carter, RB 32 L. Jordan, CB 33 A. Smith, S 36 J. Barrett, S 39 V. Fox. LB/FB 46 S. Larsen, G/C 50 B. Hamilton, LB/DE 56 R Ayers, ILB 59 W. Woodyard, LS 66 L. Paxton, DL 79 M. Thomas, TE 81 R. Quinn, LB/DE 95 D. Reid, DL 97 L. Smith, DL 99 V. Holliday. DID NOT PLAY: QB 2 C. Simms, T 77 B. Gorin. INACTIVE: 3QB 3 T. Brandstater, S 23 R. Hill, CB 26 T. Law, RB 28 C. Buckhalter, G 70 S. Olsen, DL 75 C. Baker, WR 84 B. Lloyd, LB/DE 94 J. Moss.

		OAKLAND	RAIL	ER	S
OFFE	NSE		DEFEN	ISE	
WR	15	J. Higgins	DE	92	R. Seymour
LT	75	M. Henderson	DT	93	T. Kelly
LG	70	L. Walker	DT	61	G. Warren
C	64	S. Satele	DE	99	G. Ellis
RG	66	C. Carlisle	OLB	91	T. Scott
RT	74	C. Green	MLB	52	K. Morrison
TE	86	T. Stewart	OLB	53	T. Howard
TE	83	B. Myers	CB	37	C. Johnson
WR	81	C. Schilens	CB	21	N. Asomugha
QB	3	C. Frye	FS	24	M. Huff
RB	25	J. Fargas	SS	33	T. Branch

RAIDERS SUBSTITUTIONS: QB 2 J. Russell, 3QB 7 J. Losman, P 9 S. Lechler, K 11 S. Janikowski, WR 18 L. Murphy, WR 19 T. Watkins. RB 20 D. McFadden, RB 22 G. Russell, CB 23 J. Holland, CB 26 S. Routt, RB 29 M. Bush, S 31 H. Eugene, S 34 M. Mitchell, FB 44 L. Lawton, LB 50 I. Ekejiuba, C 51 C. Morris, LB 54 S. Williams, LB 58 S. Norris, LS/LB 59 J. Condo, T 72 E. Pears, DE 77 M. Shaughnessy, DT 90 D. Bryant, DT 94 W. Joseph, DE 98 J. Richardson. INACTIVE: QB 5 B. Gradkowski, WR 12 D. Heyward-Bey, LB 56 D. Nixon, T 69 K. Barnes, TE 80 Z. Miller, WR 84 J. Walker, WR 89 N. Miller,

			1	2	3	4	OT	TOTAL	FIELD GOALS	S (made () miss	sed)
VISITOR	Oakland I	Raiders	0	13	0	7	_	20	S. Janikowsk	i (54) (28)	
HOME	Denver B	roncos	6	0	10	3	_	19	M. Prater	(23) (43) (51) (21)
Team		Clock Time	PLAY DE	SCRIPTIO	N (Extra P	oint) (Driv	e Info)			SC Visitor	ORE Home
BRONCO)S 1	8:40	M. Prate	23 yd. Fi	eld Goal (1	10-60, 4:42)			0	3
BRONCO	S 1	4:10	M. Prate	43 yd. Fi	eld Goal (5	5-16, 2:57)				0	6
RAIDER	S 2	13:01	M. Bush	23 yd. rui	(S. Janik	owski kick)	(5-66, 2	2:34)		7	6
RAIDER	S 2	6:40	S. Janiko	wski 54 y	d. Field Go	al (8-28, 4	:26)			10	6
RAIDER	3 2	0:32	S. Janiko	wski 28 y	d. Field Go	al (12-62,	4:47)			13	6
BRONCO	S 3	10:07	M. Prate	51 yd. Fi	eld Goal (1	12-47, 4:53)			13	9
BRONCO	S 3	3:48	B. Marsh	all 6 yd. p	ass from I	K. Orton (M	. Prater	kick) (8-50, 3	3:43)	13	16
BRONCO	S 4	5:54	M. Prate	21 yd. Fi	eld Goal (9	9-78, 3:41)				13	19
RAIDER	S 4	0:35	C. Schile	ns 10 yd.	pass from	J. Russell	(S. Janik	kowski kick) (10-62, 2:54)	20	19



1	BRONCOS

									γ –								
						FIN	AL IN	DIVID	UAL STATISTICS	;							
		0a	kland	Raid	ers							Denv	er Broi	icos			
RUSHING		ATT	YI	DS	AVC	ì	LG	TD	RUSHING		ATT	,	YDS	AVG	L	G	TD
M. Bush		18		33	7.4		40	1	K. Moreno		19		42	2.2		8	(
D. McFadden		12		74	6.2		28	0	L. Jordan		5		27	5.4		3	0
C. Frye		1		26	26.0		26	0	K. Orton		4		11	2.8		9	0
J. Fargas		3		8	2.7		6	0									
TOTAL		34	2	41	7.1	l	40	1	TOTAL		28		80	2.9	1	3	0
				TK										(D/			
PASSING	ATT	CMP	YDS	Y			IN	Rtg.	PASSING	ATT	CMP	YD		D TD	LG	IN	Rtg.
C. Frye	17	9	68	0/			1	38.4	K. Orton	34	19	27	78 3/2	21 1	63	0	92.5
J. Russell J. Losman	11	5 0	47 0	1/1			0	88.1 39.6									
TOTAL	29	14	115	1/1			1	39.6 56.0	TOTAL	34	19	27	8 3/2	21 1	63	0	92.5
		14		-, -	-					34	19		/-			_	
PASS RECEIVING	ì		NO	YD		AVG	LG	TD	PASS RECEIVING			1		YDS	AVG	LG	TD
C. Schilens			5	3		7.4	13	1	B. Marshall				7	73	10.4	24	1
T. Stewart			3	2		9.0	11	0	K. Moreno				3	39	13.0	21	0
L. Murphy			2	2		10.5	14	0	E. Royal				3	28	9.3	18	0
J. Higgins			1	1		12.0	12	0	B. Stokley				2	67	33.5	63	0
M. Bush			1	1	1 6	11.0	11 6	0	T. Scheffler D. Graham				2	48 15	24.0 15.0	39 15	
B. Myers																	0
L. Lawton TOTAL			1 14	11	1	1.0 8.2	1 14	0 1	J. Gaffney TOTAL				1 19	8 278	8.0 14.6	8 63	0 1
INTERCEPTIONS			NO	YD	S	AVG	LG	TD	INTERCEPTIONS C. Bailev			- 1	NO 1	YDS 11	AVG 11.0	LG 11	TD 0
TOTAL			0		0	0.0	_	0	TOTAL				1	11	11.0	11	Ō
PUNTING	NO	YDS	S A	VG	NET	TB	IN20	LG	PUNTING	N	0	YDS	AVG	NET	ТВ	IN20) LG
S. Lechler	4	215	5 5	3.8	42.5	0	1	65	M. Berger		6	260	43.3	35.3	0	0	
TOTAL	4	215	5 5	3.8	42.5	0	1	65	TOTAL		6	260	43.3	35.3	0	0	64
PUNT RETURNS		NO	YDS		AVG	FC	LG	TD	PUNT RETURNS		- 1		YDS	AVG	FC	LG	
J. Higgins		4	48		12.0	0	15	0	K. McKinley			3	32	10.7	0	14	
[DOWNED]		1	0		0.0	0	_	0	E. Royal			1	13	13.0	0	13	0
[OUT OF BOUND:	SJ	1	0 48	1	0.0 2.0	0 0	15	0 0	RETURNS			4	45	11.3	0	14	0
KICKOFF RETUR	NS	N	O YE	os	AVG	FC	LG	TD	KICKOFF RETURN	IS		NO	YDS	AVG	FC	LG	TD.
G. Russell			2 4	41	20.5	0	21	0	K. McKinley			1	23	23.0	0	23	3 0
[TOUCHBACK]			4	0	0.0	0	_	0	[TOUCHBACK]			4	0	0.0	0	_	- 0
RETURNS			2 4	41	20.5	0	21	0	RETURNS			1	23	23.0	0	23	3 0
Oakland Raiders		0wn				op.		Out	Denver Broncos		Own			Ор			Out
	n Lost				FF Re			Bnds			st Rec.	Yds	TD	FF Re) Bnds
D. Will addon	1 1	0	0	0	0		0 0	0	K. Orton		0 0	0	0	0	0 (
	1 0	0	0	0	0		0 0	0	T. Polumbus		0 1	0	0	0	0 (
	0 0	1 0	0	0	0		0 0	0	V. Holliday		0 0	0	0	1) (
G. Ellis	U U	U	U	U	1	U	U U	0	D. Williams T. Carter		0 0	0	0	0) (
TOTAL	2 1	1	0	0	1	0	0 0	0	TOTAL		0 U	0	0	2 2) (
IVIAL	- '		U	J	•	J		U	IJIAL	•	· I	0	U	-		, ,	, 0

	F	INAL TEAM	I STATISTICS		
	RAIDERS	BRONCOS		RAIDERS	BRONCOS
TOTAL FIRST DOWNS	22	19	FGs - PATs Had Blocked	0-0	0-0
By Rushing	11	5	Net Punting Average	42.5	35.3
By Passing	7	12	TOTAL RETURN YARDAGE (Not Including Kickoffs)	48	56
By Penalty	4	2	No. and Yards Punt Returns	4-48	4-45
THIRD DOWN EFFICIENCY	4-13-31%	4-15-27%	No. and Yards Kickoff Returns	2-41	1-23
FOURTH DOWN EFFICIENCY	1-2-50%	1-1-100%	No. and Yards Interception Returns	0-0	1-11
TOTAL NET YARDS	343	337	PENALTIES Number and Yards	9-62	6-67
Total Offensive Plays (inc. times thrown passing)	64	65	FUMBLES Number and Lost	2-1	1-0
Average gain per offensive play	5.4	5.2	TOUCHDOWNS	2	1
NET YARDS RUSHING	241	80	Rushing	1	C
Total Rushing Plays	34	28	Passing	1	1
Average gain per rushing play	7.1	2.9	EXTRA POINTS Made-Attempts	2-2	1-1
Tackles for a loss-number and yards	3-5	5-9	Kicking Made-Attempts	2-2	1-1
NET YARDS PASSING	102	257	FIELD GOALS Made-Attempts	2-2	4-4
Times thrown - yards lost attempting to pass	1-13	3-21	RED ZONE EFFICIENCY	1-3-33%	1-4-25%
Gross yards passing	115	278	GOAL TO GO EFFICIENCY	1-2-50%	1-2-50%
PASS ATTEMPTS-COMPLETIONS-HAD INTERCEPTE		34-19-0	SAFETIES	0	C
Avg gain per pass play (inc.# thrown passing)	3.4	6.9	FINAL SCORE	20	19
KICKOFFS Number-In End Zone-Touchbacks	5-5-4	6-5-4	TIME OF POSSESSION	31:26	28:34
PUNTS Number and Average	4-53.8	6-43.3			
Had Blocked	0	0			

					ا	BRON	COS	DEFEI	ISIVE STATIST	TICS						
								(Press E	ox Totals)							
PLAYER	UT	Α	TT	S-YDS	I-YDS	PD	FF	FR	PLAYER	UT	Α	TT	S-YDS	I-YDS	PD	
B. Dawkins	7	1	8	0-0	0-0	0	0	0	K. Peterson	2	0	2	0-0	0-0	0	
D. Williams	5	3	8	0-0	0-0	1	1	0	W. Woodyard	2	0	2	0-0	0-0	0	
A. Davis	4	2	6	0-0	0-0	1	0	0	T. Carter	1	ñ	1	0-0	0-0	1	
D. Bruton	4	- 1	5	0-0	0-0	1	0	0	E. Dumervil	'n	1	- 1	0-0	0-0	'n	
C. Bailey	4	0	4	0-0	1-11	2	0	0	L. Smith	1	'n	4	0-0	0-0	0	
R. Fields	3	1	4	0-0	0-0	0	0	0			4	- 1			0	
A. Goodman	4	0	4	0-0	0-0	0	0	0	M. Thomas	U	- 1	- 1	0-0	0-0	U	
V. Holliday	3	1	4	1-13	0-0	0	1	0	R. Ayers	0	0	0	0-0	0-0	- 1	
M. Haggan	3	ń	3	0-0	0-0	ñ	Ò	ō	A. Smith	0	0	0	0-0	0-0	1	
R. McBean	3	ŏ	3	0-0	0-0	ŏ	ŏ	ŏ	TEAM TOTALS	46	11	57	1-13	1-11	8	



Sunday, Dec. 27, 2009 • 4:16 p.m. EST • Lincoln Financial Field • Philadelphia

WEATHER: Sunny, 45°, Wind WSW 7 mph • TIME: 3:34 • ATTENDANCE: 69,144

Playing in their first game at Philadelphia since 1995, the Denver Broncos erased a 17-point second-half deficit before the Eagles kicked a game-winning field goal with four seconds remaining to earn a 30-27 victory in front of 69.144 fans at Lincoln Financial Field.

The game marked the return of Denver safety Brian Dawkins to Philadelphia, where he spent the first 13 years of his NFL career. Dawkins registered a game-high eight tackles for a Broncos team that finished the contest with a +2 turnover ratio.

Denver posted three takeaways, two of which resulted from plays by outside linebacker/defensive end Darrell Reid (forced fumble on special teams, fumble recovery on defense). Outside linebacker/defensive end Elvis Dumervil recorded two of Denver's four sacks to set a club single-season mark for sacks (17).

Offensively, the Broncos tied a season best by scoring three touchdowns in the red zone (on four opportunities). Quarterback Kyle Orton led the club's offense, completing 27-of-41 passes for 189 yards with three touchdowns and one interception for a 90.4 passer rating.

Orton matched a career high with three touchdown passes and threw two scores to wide receiver Jabar Gaffney, who posted a teamhigh 69 receiving yards on seven catches. Broncos wide receiver Brandon Marshall added eight grabs (39 vds.) to become the fifth player in NFL history with three consecutive 100-catch seasons.

The Eagles notched the game's first 10 points before Orton connected with Gaffney on an 11-yard touchdown pass that cut Denver's deficit to 10-7 with 9:16 to play in the second quarter.

Philadelphia then posted 10 unanswered points in the second period, scoring on a 47-yard touchdown pass and a field goal, to take a 20-7 lead into halftime.

In the third quarter, the Broncos forced two takeaways that led to 10 points en route to outscoring the Eagles 17-7. On the kickoff following Gaffney's second touchdown, Reid forced a fumble recovered by the Broncos that led to a 16-yard touchdown catch by rookie running back Knowshon Moreno. The score sent Denver into the final quarter trailing 27-24.

Kicker Matt Prater's 46-yard field goal with 6:05 left to play tied the game at 27. The Eagles' and Broncos' ensuing drives stalled. giving Philadelphia possession at Denver's 42-yard line with less than two minutes on the clock.

Eagles quarterback Donovan McNabb proceeded to direct a sixplay, 32-yard drive that culminated in kicker David Akers' gamewinning, 28-yard field goal with four seconds left. McNabb finished the game with 322 passing yards, becoming the first Broncos opponent to reach the 300-yard passing mark this year.

OFFICIALS:

Referee - Mike Carey (94); Umpire - Steve Wilson (29); Head Linesman — George Hayward (54): Line Judge — Tom Barnes (55): Side Judge — Don Carlsen (39): Field Judge — Buddy Horton (82): Back Judge — Todd Prukop (30); Replay — Tommy Moore.

		DENVER	BRON	CO	S
OFFE	NSE		DEFEN	ISE -	
WR	15	B. Marshall	LE	99	V. Holliday
LT	78	R. Clady	NT	91	R. Fields
LG	71	R. Hochstein	DT	98	R. McBean
C	62	C. Wiegmann	RE	56	R. Ayers
RG	73	C. Kuper	ILB	57	M. Haggan
RT	76	T. Polumbus	ILB	55	D. Williams
TE	89	D. Graham	LCB	24	C. Bailey
TE	77	B. Gorin	RCB	21	A. Goodman
QB	8	K. Orton	S	23	R. Hill
FB	22	P. Hillis	S	20	B. Dawkins
RB	28	C. Buckhalter	CB	25	T. Carter

BRONCOS SUBSTITUTIONS: K 5 M. Prater, WR 10 J. Gaffney, WR 11 K. McKinley, WR 14 B. Stokley, P 17 M. Berger, RB 27 K. Moreno, S 30 D. Bruton, CB 33 A. Smith, S 36 J. Barrett, G/C 50 B. Hamilton, ILB 54 A. Davis, ILB 59 W. Woodyard, LS 66 L. Paxton, DL 79 M. Thomas, TE 81 R. Quinn, WR 84 B. Lloyd, TE 88 T. Scheffler, DL 90 K. Peterson, LB/DE 92 E. Dumervil, LB/DE 94 J. Moss, LB/DE 95 D. Reid, DL 97 L. Smith. DID NOT PLAY: QB 2 C. Simms. INACTIVE: 3QB 3 T. Brandstater, WR 19 E. Royal, CB 26 T. Law, RB 32 L. Jordan, S 39 V. Fox, LB/FB 46 S. Larsen, G 70 S. Olsen, DL 75 C. Baker.

PHILADELPHIA EAGLES

OFFE	NSE		DEFEN	ISE-	
WR	81	J. Avant	LE	75	J. Parker
LT	71	J. Peters	DT	98	M. Patterson
LG	79	T. Herremans	DT	97	B. Bunkley
C	67	J. Jackson	RE	58	T. Cole
RG	59	N. Cole	WLB	50	W. Witherspoon
RT	74	W. Justice	MLB	54	J. Trotter
TE	87	B. Celek	SAM	53	M. Fokou
WR	10	D. Jackson	LCB	22	A. Samuel
WR	18	J. Maclin	RCB	24	S. Brown
QB	5	D. McNabb	SS	27	Q. Mikell
RB	36	B. Westbrook	FS	26	S. Jones

EAGLES SUBSTITUTIONS: K 2 D. Akers, P 6 S. Rocca, CB 21 J. Hanson, CB 23 D. Patterson, RB 29 L. McCoy, RB 34 E. Buckley, S 35 V. Harris, FB 43 L. Weaver, LS 46 J. Dorenbos, LB 51 J. Mays, LB 52 T. White, LB 56 A. Jordan, LB 57 C. Gocong, G 62 M. Jean-Gilles, DT 64 A. Dixon, T 65 K. Dunlap, TE 82 A. Smith, WR 86 R. Brown, DE 90 D. Howard, DE 91 C. Clemons, DE 94 J. Babin, DE 95 V. Abiamiri. DID NOT PLAY: QB 4 K. Kolb. INACTIVE: 3QB 7 M. Vick, CB 30 G. Pope, FS 39 Q. Demps, G/T 76 S. Andrews, G 77 M. McGlynn, WR 80 K. Curtis, TE 89 M. Rucker, DT 93 T. Laws.

			1	2	3	4	ОТ	TOTAL	FIE	LD GOAL	S (made () miss	ed)
VISITOR	Denver B	roncos	0	7	17	3	_	27	M.	Prater	(33) (46)		
HOME	Philadelp	hia Eagles	10	10	7	3	_	30	D. /	Akers	(39) (45)	(28)	
Team	Qtr	Clock Time	PLAY DI	SCRIPTIO	N (Extra P	oint) (Driv	re Info)				١		ORE Home
EAGLES	1	4:08	D. Jacks	on 2 yd. p	ass from D	. McNabb	(D. Akers	kick) (6-61	, 3:09)			0	7
EAGLES	1	0:00	D. Akers	39 yd. Fie	ld Goal (6-	39, 2:34)	,	, ,	. ,			0	10
BRONCO	OS 2	9:16	J. Gaffne	ey 11 yd. p	ass from K	C. Orton (N	A. Prater I	kick) (12-70	, 5:44)			7	10
EAGLES	2	7:51	B. Celek	47 yd. pas	s from D.	McNabb (D. Akers I	kick) (4-88,	1:25)			7	17
EAGLES	2	0:26	D. Akers	45 yd. Fie	ld Goal (12	2-49, 6:33)	, ,	,			7	20
BRONCO	OS 3	9:42	M. Prate	r 33 yd. Fi	eld Goal (9	-35, 4:21)						10	20
EAGLES	3	7:09	J. Avant	15 yd. pas	s from D.	McNabb (D. Akers I	rick) (6-80,	2:33)			10	27
BRONCO	OS 3	1:42	J. Gaffne	ev 7 vd. pa	ss from K.	Orton (M.	. Prater ki	ck) (5-25, 2	:15)			17	27
BRONCO	OS 3	0:53						kick) (2-16,				24	27
BRONCO	OS 4	6:05			eld Goal (7			, , , , ,	,			27	27
FAGLES	4	0.04	D Akers	28 vd Fie	ld Goal (6-	32 1:37)						27	30

BRONCOS

	FINAL INDIVIDUAL STATISTICS																
		De	nver Br	oncos							F	Philade	elphia l	Eagles			
RUSHING C. Buckhalter K. Moreno K. Orton B. Marshall P. Hillis		ATT 5 9 1 2	YDS 42 18 7	3	8.4 2.0 7.0 1.5 0.0		LG 33 6 7 7 0	TD 0 0 0 0 0 0	RUSHING B. Westbrook D. McNabb L. McCoy L. Weaver D. Jackson			r '955667	7DS 32 29 27 20 -3	3.6 5.8 4.5 2.9 -3.0	2	9 7 1 5	0 0 0 0 0
TOTAL		18	70)	3.9		33	0	TOTAL		2	В	105	3.8	2	7	0
PASSING K. Orton TOTAL	ATT 41 41	CMP 27 27	YDS 189 189	TKD/ YD 3/18 3/18	TD 3 3	LG 26 26	IN 1 1	Rtg. 90.4 90.4	PASSING D. McNabb TOTAL	ATT 35 35	2	0 32	S 1		LG 47 47		Rtg. 104.7 104.7
PASS RECEIVING B. Marshall J. Gaffney B. Lloyd K. Moreno C. Buckhalter D. Graham T. Scheffler TOTAL			NO 8 7 4 3 2 2 1 27	YDS 39 69 22 17 12 4 26 189	5 5 6 2 26	/G 1.9 0.9 5.5 5.7 5.0 2.0 5.0	18 15 16 7 4 26 26	TD 0 2 0 1 0 0 0 0	PASS RECEIVING J. Maclin B. Celek D. Jackson J. Avant B. Westbrook L McCoy R. Brown TOTAL				10 6 4 4 2 2 1 1	YDS 92 121 33 25 5 39 7 322	AVG 15.3 30.3 8.3 12.5 2.5 39.0 7.0 16.1	27 47 11 15 6 39 7	TD 0 1 1 1 0 0 0 3
INTERCEPTIONS C. Bailey TOTAL			NO 1 1	YDS 4 4	4	/ G I.O I. O	LG 4 4	TD 0 0	INTERCEPTIONS A. Samuel TOTAL			ı	10 1	YDS 0 0	0.0 0.0	L G 0 0	TD 0 0
PUNTING M. Berger TOTAL	NO 7 7	YDS 244 24 4	34.	9 3	IET 2.4 2.4	TB 0 0	IN20 1 1	LG 46 46	PUNTING S. Rocca TOTAL		NO 5 5	YDS 217 217	AVG 43.4 43.4	36.4	TB 0 0	IN20 1 1	60
PUNT RETURNS A. Smith [OUT OF BOUNDS]	NO 3 1	YDS 35 0	11.7 0.0)	1	LG 21 —	TD 0 0	PUNT RETURNS D. Jackson [DOWNED] [OUT OF BOUNDS	S]		3 1 1	/DS 17 0 0	5.7 0.0 0.0	FC 2 0 0	10 —	TD 0 0 0
RETURNS KICKOFF RETURN C. Buckhalter K. McKinley R. Quinn A. Smith M. Thomas	IS	NO.	3 63 1 22 1 19 1 18	21 22 19 18	.0 .0 .0 .0	FC 0 0 0 0 0 0 0 0	25 25 22 19 18 1	0 TD 0 0 0 0	RETURNS KICKOFF RETURN V. Harris [DOWNED]	NS		3 NO 3 3	YDS 46 0	5.7 AVG 15.3 0.0	FC 0 0	10 LG 16	6 0 - 0
Denver Broncos FUMBLES Fum D. Reid 0 D. Bruton 0		Own Rec.	7 123 Yds TD 0 0 0 0	FF 1	.6 Opp. Rec. 1	Yds 0 0	25 TD 0 0	Out Bnds 0 0	Philadelphia Eag Fumbles Fu D. McNabb V. Harris				TD 0 0) (Out Bnds
E. Dumervil 0 R. Ayers 0 TOTAL 0	0	0 0 0	0 0 0 0 0 0	0	0 1 2	0 0 0	0 0 0	0 0 0	V. Abiamiri TOTAL	0 5	•	1 0 3 -6	0 0	-	0 0 0 0		

	F	INAL TEAM	I STATISTICS		
	BRONCOS	EAGLES		BRONCOS	EAGLES
TOTAL FIRST DOWNS	13	22	FGs - PATs Had Blocked	0-0	0-0
By Rushing	2	6	Net Punting Average	32.4	36.4
By Passing	10	12	TOTAL RETURN YARDAGE (Not Including Kickoffs)	39	17
Bý Penalty	1	4	No. and Yards Punt Returns	3-35	3-17
THIRD DOWN EFFICIENCY	5-13-33%	4-13-31%	No. and Yards Kickoff Returns	7-123	3-46
FOURTH DOWN EFFICIENCY	1-1-100%	0-0-0%	No. and Yards Interception Returns	1-4	1-0
TOTAL NET YARDS	241	394	PENALTIES Number and Yards	9-95	9-59
Total Offensive Plays (inc. times thrown passing)	62	67	FUMBLES Number and Lost	0-0	5-2
Average gain per offensive play	3.9	5.9	TOUCHDOWNS	3	3
NET YARDS RUSHING	70	105	Rushing	0	0
Total Rushing Plays	18	28	Passing	3	3
Average gain per rushing play	3.9	3.8	EXTRA POINTS Made-Attempts	3-3	3-3
Tackles for a loss-number and yards	2-5	1-3	Kicking Made-Attempts	3-3	3-3
NET YARDS PASSING	171	289	FIELD GOALS Made-Attempts	2-2	3-3
Times thrown - yards lost attempting to pass	3-18	4-33	RED ZONE EFFICIENCY	3-4-75%	2-5-40%
Gross yards passing	189	322	GOAL TO GO EFFICIENCY	0-0-0%	1-1-100%
PASS ATTEMPTS-COMPLETIONS-HAD INTERCEPTE		35-20-1	SAFETIES	0	0
Avg gain per pass play (inc.# thrown passing)	3.9	7.4	FINAL SCORE	27	30
KICKOFFS Number-In End Zone-Touchbacks	6-4-3	7-1-0	TIME OF POSSESSION	29:17	30:43
PUNTS Number and Average	7-34.9	5-43.4			
Had Blocked	0	0			

						BRON	COS	DEFEN	ISIVE STATIST	TICS							
								(Press B	ox Totals)								
PLAYER	UT	Α	TT	S-YDS	I-YDS	PD	FF	FR	PLAYER	UT	Α	TT	S-YDS	I-YDS	PD	FF	FR
B. Dawkins	7	1	8	0-0	0-0	0	0	0	R. Fields	2	0	2	0-0	0-0	0	0	0
M. Haggan	6	1	7	0-0	0-0	0	0	0	A. Goodman	2	0	2	0-0	0-0	1	0	0
A. Davis	6	0	6	0-0	0-0	0	0	0	R. Hill	2	0	2	1-4	0-0	0	0	0
D. Williams	6	0	6	0-0	0-0	0	0	0	V. Holliday	2	0	2	1-6	0-0	0	0	0
C. Bailey	3	0	3	0-0	1-4	1	0	0	K. Peterson	2	0	2	0-0	0-0	0	0	0
R. McBean	3	0	3	0-0	0-0	0	0	0	D. Reid	0	0	0	0-0	0-0	1	0	1
R. Ayers	2	0	2	0-0	0-0	0	0	0	L. Smith	0	0	0	0-0	0-0	1	0	0
E. Dumervil	2	0	2	2-23	0-0	0	1	0	TEAM TOTALS	45	2	47	4-33	1-4	4	1	1

Kansas City 44. Denver 24

Sunday, Jan. 3, 2010 • 2:15 p.m. MST • INVESCO Field at Mile High • Denver

WEATHER: Mostly Cloudy, 36°, Wind E 6 mph • TIME: 3:07 • ATTENDANCE: 73,725

In the final game of their 50th season and fighting for a playoff berth, the Denver Broncos entered the fourth quarter trailing by only three points but fell 44-24 to the Kansas City Chiefs in front of 73,725 fans at INVESCO Field at Mile High.

Broncos wide receiver Jabar Gaffney set career highs with 14 receptions for 213 yards (15.2 avg.) in the contest, falling just one yard shy of the franchise's all-time single-game receiving record. Denver quarterback Kyle Orton completed 32-of-56 passes for a career-high 431 yards with one touchdown and three interceptions.

Orton finished the year with a personal-best 3.802 passing yards that ranked sixth in club annals for a season and represented the most by a player in his first year with the Broncos.

Rookie running back Knowshon Moreno led Denver with two touchdowns against the Chiefs and finished the game with 98 yards from scrimmage (50 rushing, 48 receiving). He became the 14th player since the 1970 NFL merger to lead all rookies in rushing yards (947), yards from scrimmage (1,160) and total touchdowns (9)

Defensively, Denver recorded two interceptions and allowed Kansas City to complete only 13-of-25 (52.0%) passes, but the Chiefs posted 317 rushing vards and three touchdowns on 35 carries. Inside linebacker D.J. Williams led the Broncos with 11 tackles and finished the year with a team-high 122 stops, which marked his fourth consecutive 100-tackle season.

The two squads entered halftime tied 10-10 after Broncos kicker Matt Prater evened the score on a 25-yard field goal with 27 seconds left in the second guarter. Denver's first-half touchdown came on a 1-yard run by Moreno that capped a 10-play, 95-yard scoring drive early in the second quarter.

After Kansas City scored a touchdown on its first possession of the second half, Moreno recorded his second touchdown of the game on a 1-yard scoring rush that tied the game at 17 with 8:25 to play in the third quarter

The Chiefs converted a field goal on their next possession, and on the Broncos' first play of the ensuing drive, Kansas City linebacker Derrick Johnson returned an interception 45 yards for a touchdown. The defensive score gave the Chiefs a 27-17 advantage with 5:16 remaining in the third period.

Denver cut the deficit to three points, 27-24, when cornerback Ty Law's first interception as a Bronco set up wide receiver Brandon Stokley's 3-yard touchdown reception with 12 seconds to play in the third quarter.

Kansas City responded with 17 consecutive points in the fourth quarter, sealing the win on Johnson's second interception return for a touchdown and running back Jamaal Charles' 56yard scoring run.

OFFICIALS:

Referee — Scott Green (19); Umpire — Butch Hannah (40); Head Linesman — Tom Stabile (24): Line Judge — Thomas Symonette (100); Side Judge — Larry Rose (128); Field Judge — Dyrol Prioleau (109); Back Judge — Scott Helverson (93); Replay — Dick Creed.

		DENVER	BRON	CO	S
OFFE	NSE		DEFEN	ISE -	
WR	14	B. Stokley	LE	98	R. McBean
LT	78	R. Clady	NT	91	R. Fields
LG	50	B. Hamilton	RE	90	K. Peterson
C	62	C. Wiegmann	OLB	57	M. Haggan
RG	73	C. Kuper	ILB	54	A. Davis
RT	76	T. Polumbus	ILB	55	D. Williams
WR	84	B. Lloyd	OLB	92	E. Dumervil
WR	12	M. Willis	LCB	24	C. Bailey
WR	10	J. Gaffney	RCB	21	A. Goodman
QB	8	K. Orton	S	23	R. Hill
RB	28	C. Buckhalter	S	20	B. Dawkins

BRONCOS SUBSTITUTIONS: K 5 M. Prater, P 17 M. Berger, RB 22 P. Hillis, CB 26 T. Law, RB 27 K. Moreno, S 30 D. Bruton, CB 33 A. Smith, S 36 J. Barrett, S 39 V. Fox, LB/FB 46 S. Larsen, LB/DE 56 R. Ayers, ILB 59 W. Woodyard, LS 66 L. Paxton, G 70 S. Olsen, T 77 B. Gorin, DL 79 M. Thomas, TE 81 R. Quinn, TE 89 D. Graham, LB/DE 94 J. Moss, LB/DE 95 D. Reid, DL 97 L. Smith, DL 99 V. Holliday. DID NOT PLAY: QB 2 C. Simms. INACTIVE: 3QB 3 T. Brandstater, P 4 B. Colquitt, WR 15 B. Marshall, WR 19 E. Royal, S 25 T. Carter, RB 32 L. Jordan, DL 75 C. Baker, TE 88 T. Scheffler.

		KANSAS (CITY CI	HIE	FS
OFFE	NSE		DEFEN	ISE_	
WR	11	C. Chambers	LE	94	T. Jackson
LT	76	B. Albert	NT	95	R. Edwards
LG	54	B. Waters	LOLB	50	M. Vrabel
C	64	R. Niswanger	LILB	56	D. Johnson
RG	74	W. Smith	RILB	59	J. Belcher
RT	75	R. O'Callaghan	ROLB	91	T. Hali
TE	45	L. Pope	LCB	24	B. Flowers
TE	85	J. O'Connell	RCB	39	B. Carr
WR	10	T. Copper	CB	34	T. Daniels
QB	7	M. Cassel	SS	30	M. Brown
RB	25	J. Charles	FS	47	J. McGraw

CHIEFS SUBSTITUTIONS: P 2 D. Colquitt, K 6 R. Succop, WR 14 Q. Lawrence, CB 20 D. Washington, CB 23 M. Richardson, S 35 R. Price. RB 40 J. Williams, FB 42 M. Cox, LS 43 T. Gafford, RB 46 T. Castille, LB 51 C. Mays, LB 52 D. Herron, LB 53 D. Williams, G/T 60 I. Ndukwe, OT 67 B. Richardson, DT 69 D. Lokey, DE 71 A. Magee, DE 72 G. Dorsey, WR 80 B. Wade, WR 82 D. Bowe, DE 92 W. Gilberry, LB 96 A. Studebaker. DID NOT PLAY: QB 12 B. Croyle. INACTIVE: 3QB 15 M. Gutierrez, WR 17 L. Long, S 48 R. Langford, C/G 62 A. Alleman, G 66 D. Harris, DE/DT 70 D. Gales, TE 89 S. Ryan, LB 97 P. Walters.

			1	2	3	4	OT	TOTAL		FIELD GOAL	S (made	() miss	ed)
VISITOR	Kansas	City Chiefs	7	3	17	17	_	44		R. Succop	(20) (3	6) (47)	
HOME	Denver	Broncos	0	10	14	0	_	24		M. Prater	(25)		
Team	Qtr	Clock Time	PLAY DE	SCRIPTIO	N (Extra F	oint) (Driv	re Info)					SC(Visitor	ORE Home
CHIEFS	1	11:17	M. Cox	l yd. run (R. Succop	kick) (4-8	6, 1:53)					7	0
BRONCO	OS 2	14:07				ter kick) (1		7)				7	7
CHIEFS	2	5:03				(10-78, 5:0)						10	7
BRONCO	OS 2	0:27				11-74, 4:36						10	10
CHIEFS	3	10:35				op kick) (1						17	10
BRONCO	OS 3	8:25	K. Morei	no 1 yd. ru	n (M. Pra	ter kick) (4	-73, 2:10)					17	17
CHIEFS	3	5:39	R. Succo	op 36 yd. F	ield Goal	(6-62, 2:46	3)					20	17
CHIEFS	3	5:16	D. Johns	son 45 yd.	interception	on return (Ŕ. Succor	kick)				27	17
BRONCO	OS 3	0:12	B. Stokle	ev 3 vd. pa	ss from K	. Orton (M)	. Prater ki	ck) (3-3, 0:5)	2)			27	24
CHIEFS	4	12:57	R. Succo	op 47 vd. F	ield Goal	(7-51, 2:15	5)	, (,	,			30	24
CHIEFS	4	9:52	D. Johns	son 60 vd.	interception	on return (Á. Succor 	kick)				37	24
CHIEFS	4	6:25				cop kick)						44	24



BRONCOS

									(Say								
						FIN	AL IN	DIVID	UAL STATISTICS								
		Kan	sas Cit	y Chie	fs						D	enve	er Bron	cos			
RUSHING J. Charles Q. Lawrence T. Castille J. Williams M. Cox M. Cassel		25 1 3 3 2 1		9 6 9 0 3	AVG 10.4 26.0 6.3 3.3 1.5 0.0		LG 56 26 13 5 2	TD 2 0 0 0 1 0 0	RUSHING K. Moreno C. Buckhalter K. Orton		14 6 2	Υ	DS 50 18 16	3.6 3.0 8.0	Li 1 1 1	8 1 3	TI 2
TOTAL		35	31	•	9.1		56	3	TOTAL		22		84	3.8	1	8	2
M. Cassel T. Castille	ATT 24	CMP 13 0	YDS 207 0	TKD/ YD 0/0 0/0	TD 0 0	LG 50	IN 1 1	Rtg. 65.8 0.0	PASSING K. Orton	ATT 56	CMP 32	YDS 431	1 2/	D TD	LG 44	IN 3	Rtg 65.4
PASS RECEIVING C. Chambers T. Copper L. Pope	25	13	NO 5 2	0/0 YDS 80 57 29		AVG 16.0 28.5 29.0	2 43 50 29	46.6 TD 0 0	PASS RECEIVING J. Gaffney B. Stokley B. Lloyd	56	32	1	0 Y 14 : 5	'DS 213 43 95	AVG 15.2 8.6 23.8	3 29 17 44	65.4 TE
B. Wade M. Cox D. Bowe J. Charles J. O'Connell			1 1 1 1	16 13 6 3		16.0 13.0 6.0 3.0 3.0	16 13 6 3	0 0 0 0	D. Graham K. Moreno C. Buckhalter				4 3 2	29 48 3	7.3 16.0 1.5	13 20 5	(
TOTAL			13	207		15.9	50	0	TOTAL				_	431	13.5	44	
INTERCEPTIONS D. Johnson B. Flowers TOTAL			NO 2 1 3	YDS 105 0 105		AVG 52.5 0.0 35.0	60 0 60	TD 2 0 2	INTERCEPTIONS T. Law A. Goodman TOTAL			-	1 1 2	7 DS 37 0 37	37.0 0.0 18.5	27 0 37	TD () ()
PUNTING D. Colquitt TOTAL	NO 3 3	159 159	53 53	.0 .0	NET 50.0 50.0	TB 0 0	IN20 2 2	LG 65 65	PUNTING M. Berger TOTAL	NO 6	2 2	DS 55 55	AVG 42.5 42.5	NET 39.2 39.2	1	IN20 3 3	51 5 1
PUNT RETURNS B. Wade [DOWNED] [TOUCHBACK]		NO 0 2 1	9 O O	0. 0. 0.	0	3 0 0	LG — —	0 0 0	A. Smith J. Barrett		NC 2 0)	DS 4 5	2.0 0.0	FC 1 0	LG 8 5	0
RETURNS KICKOFF RETURN Q. Lawrence [TOUCHBACK] RETURNS	S	O NC 2	2 4	5 22	VG 2.5 0.0	3 FC 0 0	LG 29 —	0 TD 0 0	RETURNS KICKOFF RETURN P. Hillis A. Smith C. Buckhalter [TOUCHBACK] RETURNS	S			9 YDS 110 39 20 0	4.5 22.0 19.5 20.0 0.0 21.1	1 FC 0 0 0	24 23 20 	TE 4 (3 (3 (4 (4 (4 (4 (4 (4 (4 (4 (4 (4 (4 (4 (4
Kansas City Chiefs		Own Rec.	rds TI		Op Re	р.	TD	Out Bnds	Denver Broncos	n Lost	Own	Yds	TD	Opp FF Re).		Ou Ou O Bnd:
TOTAL 1	Ŏ	1		Ď Ö		o o		Ŏ	TOTAL	0 0	0	0	0	0	0 () () (

	F	INAL TEAM	I STATISTICS		
	CHIEFS	BRONCOS	Cimilatica	CHIEFS	BRONCO
TOTAL FIRST DOWNS	22	30	FGs - PATs Had Blocked	0-0	0-
By Rushing	12	7	Net Punting Average	50.0	39.
By Passing	7	21	TOTAL RETURN YARDAGE (Not Including Kickoffs)	105	4
By Penalty	3	2	No. and Yards Punt Returns	0-0	2-
THIRD DOWN EFFICIENCY	3-10-30%	7-15-47%	No. and Yards Kickoff Returns	2-45	8-16
FOURTH DOWN EFFICIENCY	0-0-0%	1-1-100%	No. and Yards Interception Returns	3-105	2-3
TOTAL NET YARDS	524	512	PENALTIES Number and Yards	5-76	5-5
Total Offensive Plays (inc. times thrown passing)	60	80	FUMBLES Number and Lost	1-0	0-
Average gain per offensive play	8.7	6.4	TOUCHDOWNS	5	
NET YARDS RUSHING	317	84	Rushing	3	
Total Rushing Plays	35	22	Passing	0	
Average gain per rushing play	9.1	3.8	Interceptions	2	
Tackles for a loss-number and yards	4-7	1-1	EXTRA PÓINTS Made-Attempts	5-5	3-
NET YARDS PASSING	207	428	Kicking Made-Attempts	5-5	3-
Times thrown - yards lost attempting to pass	0-0	2-3	FIELD GOALS Made-Attempts	3-3	1-
Gross yards passing	207	431	RED ZONE EFFICIENCY	2-4-50%	3-4-75
PASS ATTEMPTS-COMPLETIONS-HAD INTERCEPTE	D 25-13-2	56-32-3	GOAL TO GO EFFICIENCY	2-3-67%	3-3-1009
Avg gain per pass play (inc.# thrown passing)	8.3	7.4	SAFETIES	0	
KICKOFFS Number-In End Zone-Touchbacks	9-5-1	5-3-3	FINAL SCORE	44	2
PUNTS Number and Average	3-53.0	6-42.5	TIME OF POSSESSION	26:57	33:0
Had Blocked	0	0			

						BRON	cos	DEFEN	ISIVE STATIST	TICS							
	(Press Box Totals)																
PLAYER	UT	Α	TT	S-YDS	I-YDS	PD	FF	FR	PLAYER	UT	Α	TT	S-YDS	I-YDS	PD	FF	FR
D. Williams	10	1	11	0-0	0-0	0	0	0	E. Dumervil	1	0	1	0-0	0-0	0	0	0
B. Dawkins	7	1	8	0-0	0-0	0	0	0	R. Fields	0	1	1	0-0	0-0	0	0	0
A. Davis	3	3	6	0-0	0-0	0	0	0	V. Holliday	1	0	1	0-0	0-0	0	0	0
A. Goodman M. Haggan	5	U	5	0-0 0-0	1-0 0-0	2	Ü	Ü	R. McBean	1	0	1	0-0	0-0	0	0	0
R. Hill	3	ı	4	0-0	0-0	U	U	U	K. Peterson	1	0	1	0-0	0-0	0	0	0
C. Bailev	9	Ü	4	0-0	0-0	2	ň	Ü	D. Reid	0	1	1	0-0	0-0	0	0	0
L. Smith	5	ñ	5	0-0	0-0	ń	ň	ñ	M. Thomas	1	0	1	0-0	0-0	0	0	0
W. Woodvard	2	ñ	5	0-0	0-0	ň	ň	ň	T. Law	0	0	0	0-0	1-37	1	0	0
R. Ayers	ō	ĭ	ī	0-0	0-0	ŏ	ŏ	ŏ	TEAM TOTALS	43	9	52	0-0	2-37	5	0	0

BRONCOS BREAKDOWN BY POSITION

Players listed alphabetically

OFFENSE

QUARTERBACK

Tom Brandstater Kyle Orton Brady Quinn *Tim Tebow*

RUNNING BACK

J.J. Arrington
Toney Baker
Lance Ball
Correll Buckhalter
Bruce Hall
Spencer Larsen
Knowshon Moreno

TIGHT END

Marquez Branson Riar Geer Daniel Graham Nathan Overbay Richard Quinn

WIDE RECEIVER

Alric Arnett
Eric Decker
Jabar Gaffney
Patrick Honeycutt
Brandon Lloyd
Dicky Lyons
Kenny McKinley
Eddie Royal
Brandon Stokley
Demaryius Thomas
Landis Williams
Matthew Willis

OFFENSIVE LINE

D'Anthony Batiste Zane Beadles Ryan Clady Stanley Daniels Paul Duncan Dustin Fry Ryan Harris Russ Hochstein Chris Kuper Chris Marinelli Eric Olsen Seth Olsen Tyler Polumbus J.D. Walton Maurice Williams

DEFENSE

DEFENSIVE LINE

Chris Baker Justin Bannan Jaron Baston Ronald Fields Ben Garland Jarvis Green Ryan McBean Le Kevin Smith Jeff Stehle Marcus Thomas Jamal Williams

LINEBACKER

Kevin Alexander Baraka Atkins Robert Ayers Akin Ayodele Devin Bishop Korey Bosworth Elvis Dumervil Nick Greisen Mario Haggan Braxton Kelley Jammie Kirlew Spencer Larsen Jarvis Moss Darrell Reid D.J. Williams Wesley Woodyard

CORNERBACK

Champ Bailey
Tony Carter
Perrish Cox
André Goodman
Nate Jones
Alphonso Smith
Syd'Quan Thompson
Cassius Vaughn

SAFETY

Josh Barrett David Bruton Brian Dawkins Renaldo Hill Darcel McBath Kyle McCarthy

SPECIAL TEAMS

PLACE KICKER

Matt Prater

PUNTER

Britton Colquitt A.J. Trapasso

SNAPPER

Nick Greisen Chris Kuper Lonie Paxton

HOLDER

Britton Colquitt Kyle Orton A.J. Trapasso

PUNT RETURNS

Perrish Cox
Kenny McKinley
Eddie Royal
Alphonso Smith
Syd'Quan Thompson

KICKOFF RETURNS

J.J. Arrington Perrish Cox Kenny McKinley Eddie Royal Alphonso Smith Syd'Quan Thompson Matthew Willis

Rookies and first-year players are displayed in italics Players may be listed at more than one position Position assignments are tentative as of May 31, 2010

PRONUNCIATION GUIDE

Akin Ayodele (AY-kin AY-dell) Tom Brandstater (BRAND-stay-ter) Marquez Branson (mar-KWEZ) David Bruton (BRUTE-in) Correll Buckhalter (cor-ELL) Ryan Clady (CLAY-dee) Elvis Dumervil (DOO-mehr-vill) Nick Greisen (GRYE-sen) Mario Haggan (HAY-gen) Russ Hochstein (HOKE-stine) Jammie Kirlew (JAY-mee) Chris Kuper (KOO-pehr) Knowshon Moreno (mor-AY-no) Matt Prater (PRAY-ter) Le Kevin Smith (LEE-KEE-vin) Jeff Stehle (STEEL)

Demaryius Thomas (duh-MARE-ee-us)

Syd'Quan Thompson (SID-KWAN)

A.J. Trapasso (truh-PASS-oh)

Wesley Woodyard (wood-YARD)

LB

DENVER BRONCOS 2010 ROSTER (AS OF MAY 31, 2010)

						NFL		High School		2009		
No.	Player	Pos.	Ht.	Wt.	Age	Exp.	College	Hometown	How Acq.	P-S-DNP-INA	100	Numerical Roster
48	Alexander, Kevin	LB	6-4	265	22	Ŕ	Clemson	Lake Butler, Fla.	CFA- '10	N/A	2	A.J. TrapassoP
82	Arnett, Alric	WR	6-2	189	22	R	West Virginia	Belle Glade, Fla.	CFA- '10	N/A	3	Tom BrandstaterQB
26	Arrington, J.J.	RB	5-9	212	27	5	California	Rocky Mount, N.C.	FA- '10	0-0-0-0^	4	Britton ColquittP
58	Atkins, Baraka	LB	6-4	268	25	4	Miami	Sarasota, Fla.	FA- '10	0-0-0-2^	5	Matt PraterK
56	Ayers, Robert	LB	6-3	274	24	2	Tennessee	Bennettsville, S.C.	D1b- '09	15-1-0-1	8	Kyle OrtonQB
51	Ayodele, Akin	LB	6-2	245	30	9	Purdue	Irving, Texas	FA- '10	16-15-0-0^	9	Brady QuinnQB
24	Bailey, Champ	CB	6-0	192	31	12	Georgia	Folkston, Ga.	T(Was)- '04	16-16-0-0	10	Jabar GaffneyWR
75	Baker, Chris	DL	6-2	329	22	2	Hampton	Windsor, Conn.	CFA- 'Ó9	1-0-0-15	11	Kenny McKinleyWR
35	Ball, Lance	RB	5-9	220	24	2	Maryland	Teaneck, N.J.	FA- '09	0-0-0-0	12	Matthew WillisWR
97	Bannan, Justin	DL	6-3	310	31	9	Colorado	Fair Oaks, Calif.	UFA(Bal)- '10	16-2-0-0^	13	Dicky LyonsWR
36	Barrett, Josh	S	6-2	225	25	3	Arizona State	Reno. Nev.	D7- ¹ 08	14-0-0-2	14	Brandon StokleyWR
96	Baston, Jaron	DL	6-1	305	23	Ř	Missouri	Blue Springs, Mo.	CFA- '10	N/A	15	Tim TebowQB
67	Batiste, D'Anthony	0L	6-4	314	28	5	Louisiana at Lafayette	Marksville, La.	FA- '09	8-0-0-0^	16	Landis WilliamsWR
68	Beadles, Zane	0L	6-4	305	23	Ř	Utah	Sandy, Utah	D2- '10	N/A	17	Patrick HoneycuttWR
49	Bishop, Devin	ĹB	6-1	239	23	R	California	Vacaville, Calif.	CFA- '10	N/A	19	Eddie RoyalWR
45	Bosworth, Korey	LB	6-1	242	23	R	UCLA	Plano, Texas	CFA- '10	N/A	20	Brian DawkinsS
3	Brandstater, Tom	QB	6-5	223	25	2	Fresno State	Turlock, Calif.	D6- '09	0-0-0-16	21	André GoodmanCB
85	Branson, Marquez	TE	6-3	247	23	1	Central Arkansas	Starkville, Miss.	CFA- '09	0-0-0-0	22	Alphonso SmithCB -
30	Bruton, David	S	6-2	211	22	2	Notre Dame	Miamisburg, Ohio	D4a- '09	14-1-0-2	23	Renaldo HillS
28	Buckhalter, Correll	RB	6-0	223	31	10	Nebraska	Collins, Miss.	UFA(Phi)- '09	14-7-0-2	24	Champ BaileyCB
25	Carter, Tony	CB	5-9	175	24	2	Florida State	Jacksonville, Fla.	CFA- '09	2-1-0-1	25	Tony CarterCB
78	Clady, Ryan	0L	6-6	325	23	3	Boise State	Rialto, Calif.	D1- '08	16-16-0-0	26	J.J. ArringtonRB
4	Colquitt, Britton	Р	6-3	205	25	2	Tennessee	Knoxville, Tenn.	FA- '09	0-0-0-1	27	Knowshon MorenoRB
32	Cox, Perrish	CB	6-0	198	23	R	Oklahoma State	Waco, Texas	D5- '10	N/A	28	Correll BuckhalterRB
64	Daniels, Stanley	0L	6-4	320	25	1	Washington	San Diego	W(G.B.)- '10	N/A	29	Bruce HallRB
20	Dawkins, Brian	S	6-0	210	36	15	Clemson	Jacksonville, Fla.	UFA(Phi)- '09	16-16-0-0	30	David BrutonS
87	Decker, Éric	WR	6-3	220	23	R	Minnesota	Cold Spring, Min.	D3b- '10	N/A	31	Darcel McBathS
92	Dumervil, Elvis	LB	5-11	248	26	5	Louisville	Miami	D4b- '06	16-14-0-0	32	Perrish CoxCB
61	Duncan, Paul	0L	6-7	315	22	R	Notre Dame	Dallas, Ga.	CFA- '10	N/A	33	Nate JonesCB
91	Fields, Ronald	ĎL	6-2	314	28	6	Mississippi State	Bogalusa, La.	UFA(SF)- '09	16-16-0-0	34	Kyle McCarthyS
62	Fry, Dustin	0L	6-3	326	26	2	Clemson	Summerville, S.C.	FA- '10 [′]	0-0-0-0^	35	Lance BallRB
10	Gaffney, Jabar	WR	6-2	200	29	9	Florida	Jacksonville, Fla.	UFA(NE)- '09	16-7-0-0	36	Josh BarrettS
90	Garland, Ben	DL	6-5	275	22	Ř	Air Force	Grand Junction, Colo.	CFA-` '1Ó	N/A	40	Toney BakerRB
83	Geer, Riar	TE	6-4	250	23	R	Colorado	Fruita, Colo.	CFA- '10	N/A	41	Cassius VaughnCB
21	Goodman, André	CB	5-10	184	31	9	South Carolina	Greenville, S.C.	UFA(Mia)- '09	16-16-0-0	43	Syd'Quan ThompsonCB
89	Graham, Daniel	ŤE	6-3	257	31	9	Colorado	Denver	UFA(NE)- '07	16-14-0-0	45	Korey BosworthLB
93	Green, Jarvis	DL	6-3	285	31	9	Louisiana State	Donaldson, La.	UFA(NE)- '10	13-12-0-3^	46	Spencer LarsenLB/FB
54	Greisen, Nick	LB	6-1	250	30	9	Wisconsin	Sturgeon Bay, Wisc.	UFA(Den)- '10	0-0-0-0	48	Kevin AlexanderLB
57	Haggan, Mario	LB	6-3	267	30	8	Mississippi State	Clarksdale, Miss.	FA- '08	16-16-0-0	49	Devin BishopLB
29	Hall Bruce	RR	5-11	205	25	2	Mississinni	Orlando, Ela	FΔ- '10	0-0-1-0^	50	J.D. WaltonOL

LaGrange, Ga.

74	Harris, Ryan	0L	6-5	300	25
23	Hill, Renaldo	S	5-11	205	31
71	Hochstein, Russ	0Ľ	6-4	305	32
17	Honeycutt, Patrick	WR	5-9	173	23
33	Jones, Nate	CB	5-10	185	27
52	Kelley, Braxton	LB	6-0	242	23
53	Kirlew, Jammie	LB	6-3	259	23
73 46	Kuper, Chris	OL LB/FB	6-4 6-2	303 243	27 26
46 84	Larsen, Spencer Lloyd, Brandon	WR	6-2 6-0	243 194	26 28
13	Lyons, Dicky	WR	5-11	190	24
63	Marinelli, Chris	OL.	6-7	300	23
31	McBath, Darcel	S	6-1	198	24
98	McBean, Ryan	DL	6-5	297	26
34	McCarthy, Kyle	S	6-1	210	23
11	McKinley, Kenny	WR	6-0	183	23
27 94	Moreno, Knowshon	RB LB	5-11	210 257	22 25
94 69	Moss, Jarvis Olsen, Eric	OL LB	6-7 6-3	305	25 21
70	Olsen, Seth	OL	6-5	308	24
8	Orton, Kyle	QB	6-4	225	27
86	Overbay, Nathan	ŤĔ	6-5	270	23
66	Paxton, Lonie	LS	6-2	281	32
77	Polumbus, Tyler	OL	6-8	300	25
5	Prater, Matt	K	5-10	187	25
9	Quinn, Brady	QB TE	6-3	235	25
81 95	Quinn, Richard Reid, Darrell	LB	6-4 6-2	255 270	23 27
19	Royal, Eddie	WR	5-10	180	24
22	Smith, Alphonso	CB	5-9	190	24
99	Smith, Le Kevin	DL	6-3	308	27
65	Stehle, Jeff	DL	6-6	310	23
14	Stokley, Brandon	WR	6-0	192	33
15	Tebow, Tim	QB	6-3	245	22
88	Thomas, Demaryius	WR	6-3	229	22
79 43	Thomas, Marcus Thompson, Syd'Quan	DL CB	6-3 5-9	316 191	24 23
2	Trapasso, A.J.	Р	6-0	229	24
41	Vaughn, Cassius	ĊB	5-11	195	22
50	Walton, J.D.	0L	6-3	305	23
55	Williams, D.J.	LB	6-1	242	27
76	Williams, Jamal	DL	6-3	348	34
16	Williams, Landis	WR	5-10	174	21
72	Williams, Maurice	OL.	6-5	302	31
12 59	Willis, Matthew	WR LB	6-0 6-0	190 222	26 23
22	Woodyard, Wesley	LD	0-0	222	20

272

Notre Dame	St. Paul, Minn.
Michigan State	Detroit
Nebraska	Hartington, Neb.
Middle Tennessee State	Hoover, Ala.
Rutgers	Scotch Plains, N.J.
Kentucky	LaGrange, Ga.
Indiana	Orlando, Fla.
North Dakota	Anchorage, Alaska
Arizona	Gilbert, Ariz.
Illinois	Blue Springs, Mo.
Kentucky	New Orleans
Stanford	Boston
Texas Tech	Gainesville, Texas
Oklahoma State	Euless, Texas
Notre Dame	Youngstown, Ohio
South Carolina	Austell, Ga.
Georgia	Middletown, N.J.
Florida	Denton, Texas
Notre Dame	Brooklyn, N.Y.
lowa	Omaha, Neb.
Purdue	Runnels, Iowa
Eastern Washington	Chehalis, Wash.
Sacramento State	Corona, Calif.
Colorado	Greenwood Village, Colo.
Central Florida	Estero, Fla.
Notre Dame	Dublin, Ohio
North Carolina	Maple Heights, Ohio
Minnesota	Freehold, N.J.
Virginia Tech	Chantilly, Va.
Wake Forest	Pahokee, Fla.
Nebraska	Macon, Ga.
Wisconsin	Staten Island, N.Y.
Southwestern Louisiana	Lafayette, La.
Florida	Jacksonville, Fla.
Georgia Tech	Montrose, Ga.
Florida	Jacksonville, Fla.
California	Sacramento, Calif.
Ohio State	Pickerington, Ohio
Mississippi	Memphis, Tenn.
Baylor	Allen, Texas
Miami	Concord, Calif.
Oklahoma State	Washington, D.C.
Maine	Pemberton, N.J.
Michigan	Detroit
UCLA	Anaheim, Calif.
Manager at the control of the contro	1 - 0 0 -

	D3- '07 UFA(Mia)- '09 T(NE)- '09 CFA- '10 UFA(Mia)- '10 CFA- '10 D5- '06 D6- '08 FA- '09 FA- '10 CFA- '10 D2b- '09 FA- '08 CFA- '10 D5- '09 D1- '07 D6- '10 D4b- '09 T(Chi)- '09 T(Chi)- '09 CFA- '10 UFA(NE)- '09 T(Chi)- '09 T(Chi)- '10 D2c- '09 UFA(NE)- '09 T(NE)- '10 D1- '10	8-8-0-4 15-15-0-1 15-10-0-0 N/A 16-2-0-0 0-0-0-0 N/A 15-15-0-1 9-1-1-6 2-1-0-14 0-0-0-0 N/A 3-0-0-0 14-14-0-2 N/A 8-0-0-7 16-9-0-0 N/A 16-15-0-0 N/A 16-15-0-0 15-8-1-0 16-0-0-0 15-8-1-0 16-0-0-0 15-8-1-0 16-0-0-0 N/A N/A N/A N/A N/A N/A 16-16-0-0 N/A N/A N/A 16-16-0-0 N/A N/A N/A 16-16-0-0 N/A N/A 16-16-0-0 N/A N/A 16-16-0-0 N/A N/A 16-16-0-0 16-0-0-0 16-0-0-0
--	---	--

Akili Ayoudid	· · · · · · · · · · ·
Braxton Kelley	L
Jammie Kirlew	
Nick Greisen	
D.J. Williams	
Robert Ayers	
Mario Haggan	
Baraka Atkins	
Wesley Woodyard	
Paul Duncan	L
Dustin Fry	0
Chris Marinelli	
Stanley Daniels	
Jeff Stehle	
Lonie Paxton	
D'Anthony Batiste	
Zane Beadles	
Eric Olsen	
Seth Olsen	0
Russ Hochstein	0
Maurice Williams	0
Chris Kuper	0
Ryan Harris	0
Chris Baker	
Jamal Williams	
Tyler Polumbus	0
Ryan Clady	
Marcus Thomas	
Richard Quinn	
Alric Arnett	W
Riar Geer	
Brandon Lloyd	۱۸/
Marquez Branson	т
Nathan Overbay	т
Eric Decker	۱۸/
Demaryius Thomas	۱۸/
Daniel Graham	
Ben Garland	
Ronald Fields Elvis Dumervil	b
Jarvis Green	
Jarvis Moss	
Darrell Reid	
Jaron Baston	
Justin Bannan	
Ryan McBean	
Le Kevin Smith	D

6-5 6-0 6-0

Kentucky

- DENVER BRONCOS -

275

BRONCOS TRANSACTIONS (JUNE 11, 2009-MAY 31, 2010)				2/8/10 2/24/10	Signed RB Bruce Hall Released RB LaMont Jordan	BY PLAYER ALEXANDER, Kevin - LB
DV DATE		I 0/E/00	Placed CB Joshua Bell on reserve/injured (knee)		Released C Casey Wiegmann	4/30/10 Signed (CFA)
BY DATE	Waived T Maraua Cardon	9/5/09	, , ,	3/5/10	Signed RB J.J. Arrington	ARNETT, Alric - WR
6/11/09	Waived T Marcus Gordon Waived LB Braxton Kelley		Waived TE Marquez Branson Waived CB Tony Carter		Signed DL Justin Bannan as an unrestricted free	4/30/10 Signed (CFA)
	Waived UR Travis Shelton		Waived DL Nic Clemons		agent (Baltimore)	ARRINGTON, J.J RB
6/12/09	Signed C Blake Schlueter (draft choice)		Waived DL Nic Gernons Waived OLB/DE Tim Crowder		Signed CB Nate Jones as an unrestricted free agent	3/5/10 Signed
6/15/09	Signed WR Brandon Lloyd		Waived G Mitch Erickson		(Miami)	9
6/18/09	Released LB Boss Bailey (failed physical)		Waived S Vernon Fox	3/9/10	Signed DL Jarvis Green as an unrestricted free agent	ASKEW, Matthias - DL
0/10/03	Released LB Louis Green		Signed DL Vonnie Holliday		(New England)	9/4/09 Waived
	Released S Herana-Daze Jones		Waived CB D.J. Johnson		Signed DL Jamal Williams as an unrestricted free	ATKINS, Baraka - LB
	Waived RB Kestahn Moore		Waived LB Braxton Kelley		agent (San Diego)	1/14/10 Signed to future contract
	Waived CB Rashod Moulton		Waived DL Everette Pedescleaux	3/10/10	Waived G Mitch Erickson	AYERS, Robert - LB
6/24/09	Awarded WR C.J. Jones off waivers (Kansas City)		Waived DB Antwain Spann		Released DL Kenny Peterson	8/3/09 Signed (draft choice)
7/23/09	Waived WR David Grimes		Waived BB Aritwani Spanii Waived RB Darius Walker	3/11/10	Released ILB Andra Davis	AYODELE, Akin - LB
1725/05	Signed WR Kenny McKinley (draft choice)		Waived WR Matthew Willis		Released DL J'Vonne Parker	4/26/10 Signed
	Signed G Seth Olsen (draft choice)	9/6/09	Signed TE Marquez Branson to practice squad	3/15/10	Acquired QB Brady Quinn from Cleveland in	BAILEY, Boss - ILB
	Signed TE Richard Quinn (draft choice)	3/0/03	Signed CB Tony Carter to practice squad		exchange for FB Peyton Hillis, a 2011 6th-round	6/18/09 Released (failed physical)
7/26/09	Signed CB Alphonso Smith (draft choice)		Signed CB D.J. Johnson to practice squad		draft selection and a conditional 2012 draft selection	BAKER, Toney - RB
7/27/09	Signed QB Tom Brandstater (draft choice)		Signed G Mitch Erickson to practice squad		Released QB Chris Simms	
1/21/05	Signed & David Bruton (draft choice)		Signed ILB Braxton Kelley to practice squad	3/31/10	Signed K Jason Elam	4/30/10 Signed (CFA)
	Signed S Darcel McBath (draft choice)		Lifted suspension on WR Brandon Marshall	4/1/10	Placed K Jason Elam on reserve/retired	BALL, Lance - RB
7/30/09	Signed CB Rashod Moulton		Signed DL Everette Pedescleaux to practice squad	4/15/10	Acquired a 2010 second-round draft selection and a	11/3/09 Signed to practice squad
	Signed WR Travis Shelton		Signed BB Darius Walker to practice squad		2011 second-round draft selection from Miami in	1/4/10 Signed to future contract
8/1/09	Waived WR Lucas Taylor (injury settlement)		Signed WR Matthew Willis to practice squad		exchange for WR Brandon Marshall	BANNAN, Justin - DL
8/3/09	Signed OLB/DE Robert Ayers (draft choice)	9/7/09	Released WR Chad Jackson	4/19/10	Acquired a 2010 fifth-round draft selection from	3/5/10 Signed as an unrestricted free agent (Baltimore)
8/4/09	Placed ILB Nick Greisen on reserve/injured (knee)	9/9/09	Waived/injured CB Joshua Bell		Philadelphia in a three-way trade that sent TE Tony	BASTON, Jaron - DL
0/4/05	Signed ILB Braxton Kelley	3/3/03	Released/injured G Matt McChesney		Scheffler and a 2010 seventh-round draft selection	4/30/10 Signed (CFA)
8/8/09	Signed RB Knowshon Moreno (draft choice)	10/26/09	Signed P Mitch Berger		to Detroit	BATISTE, D'Anthony - OL
8/12/09	Placed DL J'Vonne Parker on reserve/injured (knee)	10/20/03	Waived P Brett Kern	4/26/10	Signed ILB Akin Ayodele	12/23/09 Signed to practice squad
	Signed RB Marcus Thomas	11/3/09	Signed RB Lance Ball to practice squad	4/29/10	Signed ILB Nick Greisen as an unrestricted free	
	Waived/injured RB Ryan Torain	11/0/00	Placed DL Everette Pedescleaux on practice		agent (Denver)	2/2/10 Signed to future contract
8/17/09	Waived DL Rulon Davis		squad/Injured list	4/30/10	Signed OLB/DE Kevin Alexander (CFA)	BELL, Joshua - CB
	Waived G Pat Murray		Signed DL Carlton Powell to practice squad		Signed WR Alric Arnett (CFA)	9/5/09 Placed on reserve/injured (knee)
	Traded an undisclosed draft choice to New England		Waived RB Darius Walker		Signed RB Toney Baker (CFA)	9/9/09 Waived/injured
	in exchange for DL Le Kevin Smith and an	11/7/09	Signed CB Ty Law		Signed DL Jaron Baston (CFA)	BERGER, Mitch - P
	undisclosed draft choice	11/1/00	Waived CB Jack Williams		Signed ILB Devin Bishop (CFA)	10/26/09 Signed
	Signed RB Marcus Thigpen	11/11/09	CB D.J. Johnson signed to N.Y. Giants active roster		Signed OLB/DE Korey Bosworth (CFA)	BOWMAN, Marcellus - S
8/24/09	Waived WR Travis Shelton	11/11/03	Signed CB Rashod Moulton to practice squad		Signed S Marcellus Bowman (CFA)	4/30/10 Signed (CFA)
0/2 1/00	Awarded DB Antwain Spann off waivers (Buffalo)	12/9/09	Placed T Ryan Harris on reserve/injured (toe)		Signed RB Chris Brown (CFA)	5/6/10 Waived
8/25/09 8/26/09	Waived T Stanley Bryant	12/0/00	Signed T Herb Taylor		Signed T Paul Duncan (CFA)	BRANDSTATER, Tom - QB
	Acquired OL Russ Hochstein from New England in	12/14/09	Signed S Vernon Fox		Signed DL Ben Garland (CFA)	
	exchange for an undisclosed 2010 NFL Draft pick	12/11/00	Placed S Darcel McBath on reserve/injured (forearm)		Signed TE Riar Geer (CFA)	,
	Signed QB Ingle Martin	12/19/09	Signed CB Tony Carter to active roster		Signed WR Patrick Honeycutt (CFA)	BRANSON, Marquez - TE
	Waived RB Marcus Thigpen	12,10,00	Waived T Herb Taylor		Signed T Chris Marinelli (CFA)	9/5/09 Waived
8/28/09 9/1/09	Played WR Brandon Marshall on reserve/suspended	12/23/09	Signed T D'Anthony Batiste to practice squad		Signed S Kyle McCarthy (CFA)	9/6/09 Signed to practice squad
	(team)	12/29/09	Placed OL Russ Hochstein on reserve/injured (knee)		Signed TE Nathan Overbay (CFA)	1/4/10 Signed to future contract
	Waived P Britton Colquitt	12/20/00	Placed WR Kenny McKinley on reserve/injured (knee)		Signed G Michael Shumard (CFA)	BROWN, Chris - RB
0/1/00	Waived WR C.J. Jones		Signed T Herb Taylor		Signed DL Jeff Stehle (CFA)	4/30/10 Signed (CFA)
	Released TE Jeb Putzier	12/30/09	Signed P Britton Colquitt		Signed CB Cassius Vaughn (CFA)	5/3/10 Waived
	Waived C Blake Schlueter	1/2/10	Waived T Herb Taylor		Signed WR Landis Williams (CFA)	BRUTON, David - S
9/4/09	Waived DL Matthias Askew	1/2/10	Signed WR Matthew Willis to active roster	5/3/10	Waived RB Chris Brown	7/27/09 Signed (draft choice)
-, ., 00	Waived C Kory Lichtensteiger	1/4/10	Signed RB Lance Ball to future contract	E/0.40	Signed WR Dicky Lyons	- , , , ,
	Waived QB Ingle Martin	., ., .,	Signed TE Marquez Branson to future contract	5/6/10	Waived S Marcellus Bowman	BRYANT, Stanley - T
	Placed G Matt McChesney on reserve/injured (ankle)		Signed G Mitch Erickson to future contract		Waived G Michael Shumard	8/25/09 Waived
	Waived CB Rashod Moulton		Signed ILB Braxton Kelley to future contract	=	Signed OL Maurice Williams	CARTER, Tony - CB
	Waived T Clint Oldenburg	1/7/10	Signed C Dustin Fry to future contract	5/14/10	Awarded G Stanley Daniels off waivers (Green Bay)	9/5/09 Waived
	Waived DL Carlton Powell	1,,,,,,	Signed 6 Matt McChesney to future contract	5/19/10	Placed G Matt McChesney on reserve/retired	9/6/09 Signed to practice squad
	Waived ILB Lee Robinson		Signed P A.J. Trapasso to future contract			12/19/09 Signed to active roster
	Waived WR Nate Swift	1/14/10	Signed OLB/DE Baraka Atkins to future contract			
	Tricinate oniit	1/11/10	Signor Sebibe barana manio io fataro contract			

BRONCOS TRANSACTIONS (JUNE 11, 2009-MAY 31, 2010)

CLEMONS. Nic - DL 9/5/09 Waived

COLOUITT, Britton - P

9/1/09 Waived 12/30/09 Signed

CROWDER, Tim - OLB/DE

9/5/09 Waived

DANIELS, Stanley - OL

5/14/10 Awarded off waivers (Green Bay)

DAVIS, Andra - ILB

3/11/10 Released

DAVIS, Rulon - DL

8/17/09 Waived

DUNCAN. Paul - OL

4/30/10 Signed (CFA)

ELAM. Jason - K

3/31/10 Sianed

4/1/10 Placed on reserve/retired

ERICKSON, Mitch - G

9/5/09 Waived

9/6/09 Signed to practice squad

1/4/10 Signed to future contract

3/10/10 Waived

FOX. Vernon - S

9/5/09 Released

12/14/09 Signed

FRY, Dustin - OL

1/7/10 Signed to future contract

GARLAND, Ben - DI

4/30/10 Signed (CFA)

GEER. Riar - TE

4/30/10 Signed (CFA)

GORDON, Marcus - 1

6/11/09 Waived

GREEN. Jarvis - DL

3/9/10 Signed as an unrestricted free agent (New England)

GREEN, Louis - ILB

6/18/09 Released

GREISEN, Nick - LB

8/4/09 Placed on reserve/injured (knee)

4/29/10 Signed as an unrestricted free agent (Denver)

GRIMES, David - WR

7/23/09 Waived

HALL Bruce - RB

2/8/10 Signed

HARRIS. Rvan - OL

12/9/09 Placed on reserve/injured (toe)

QB Brady Quinn

HILLIS. Pevton - FB

Traded to Cleveland with a 2010 6th-round draft 3/15/10 selection and a conditional 2012 draft selection for HOCHSTEIN. Russ - OL

8/25/09 Acquired from New England in exchange for an undisclosed 2010 NFL Draft pick

Placed on reserve/injured (knee)

HOLLIDAY, Vonnie - DL

9/5/09 Signed

HONEYCUTT, Patrick - WR

4/30/10 Signed (CFA)

JACKSON, Chad - WR

9/7/09 Released

JOHNSON, D.J. - CB

9/5/09 Waived

9/6/09 Signed to practice squad

11/11/09 Signed to N.Y. Giants active roster

JONES, C.J. - WR

6/24/09 Awarded off waivers (Kansas City)

9/1/09 Waived

JONES, Herana-Daze - S

6/18/09 Released

JONES, Nate - CB

3/5/10 Signed as an unrestricted free agent (Miami)

JORDAN, LaMont - RB

Released 2/24/10

KELLEY. Braxton - LB

6/11/09 Waived

8/4/09 Signed

9/5/09 Waived

9/6/09 Signed to practice squad

1/4/10 Signed to future contract

KERN. Brett - P

10/26/09 Waived

LAW, Ty - CB

11/7/09 Signed

LICHTENSTEIGER. Kory - C

9/4/09 Waived

LLOYD, Brandon - WR

6/15/09 Signed

LYONS, Dicky - WR

5/3/10 Signed

MARINELLI, Chris - OL

4/30/10 Signed (CFA)

MARSHALL, Brandon - WR

8/28/09 Placed on reserve/suspended (team)

4/15/10 Traded to Miami for a 2010 second-round draft

selection and a 2011 second-round draft selection

MARTIN. Ingle - RB

8/26/09 Sianed

9/4/09 Waived

McBATH, Darcel - S

7/27/09 Signed (draft choice)

McCARTHY, Kyle - S

276

4/30/10 Signed (CFA)

McCHESNEY, Matt - OL

9/4/09 Placed on reserve/injured (ankle)

Released/injured 9/9/09

Signed to future contract

1/7/10

5/19/10 Placed on reserve/retired

McKINLEY. Kenny - WR

7/23/09 Signed (draft choice)

12/29/09 Placed on reserve/injured (knee)

MOORE, Kestahn - RB

6/18/09 Waived

MORENO. Knowshon - RB

8/8/09 Signed (draft choice)

MOULTON, Rashod - CB

6/18/09 Waived

7/30/09 Sianed

9/4/09 Waived

11/11/09 Signed to practice squad

MURRAY, Pat - G

8/17/09 Waived

OLDENBURG, Clint - T

9/4/09 Waived OLSEN, Seth - OL

7/23/09 Signed (draft choice)

OVERBAY. Nathan - TE

4/30/10 Signed (CFA)

PARKER, J'Vonne - DL

Placed on reserve/injured (knee)

PEDESCLEAUX. Everette - DL

9/5/09 Waived

9/6/09 Signed to practice squad

Placed on Practice Squad/Injured list 11/3/09

PETERSON. Kenny - DL

3/10/10 Released

POWELL, Carlton - DL

9/4/09 Waived

11/3/09 Signed to practice squad

PUTZIER, Jeb - TE

9/1/09 Released

QUINN. Brady - QB Acquired from Cleveland in exchange for FB Peyton

> Hillis, a 2011 6th-round draft selection and a conditional 2012 draft selection

OUINN. Richard - TE 7/23/09 Signed (draft choice)

ROBINSON. LEE - ILB

9/4/09 Waived

SCHEFFLER, Tony - TE 4/19/10 Traded to Detroit along with a 2010 seventh-round draft selection for a 2010 fifth-round draft selection

from Philadelphia in a three-way trade SCHLUETER, Blake - C

6/12/09 Signed (draft choice)

9/1/09 Waived

SHELTON, Travis - WR

Waived 6/11/09

7/30/09 Signed 8/24/09 Waived



SHUMARD, Michael - OL

4/30/10 Signed (CFA)

5/6/10 Waived

SIMMS, Chris - QB 3/15/10 Released

SMITH, Alphonso - CB

7/26/09 Signed (draft choice)

SMITH. Le Kevin - DL

8/17/09 Acquired from New England with an undisclosed draft choice in exchange for an undisclosed draft

SPANN. Antwain - DB

8/24/09 Claimed off waivers (Buffalo)

9/5/09 Waived

STEHLE, Jeff - DL

4/30/10 Signed (CFA)

SWIFT, Nate - WR

9/4/09 Waived

TAYLOR, Herb - T

12/9/09 Signed

12/19/09 Waived 12/29/09 Signed

1/2/10 Waived

TAYLOR, Lucas - WR 8/1/09 Waived (injury settlement)

THIGPEN. Marcus - RB

8/17/09 Signed

Waived 8/26/09 THOMAS. Marcus - RB

8/12/09 Signed

9/4/09 Waived

TORAIN, Ryan - RB 8/12/09 Waived/injured

TRAPASSO, A.J. - P

Signed to future contract 1/7/10

VAUGHN, Cassius - CB

Signed (CFA) 4/30/10

WALKER. Darius - RB 9/5/09 Waived

9/6/09 Signed to practice squad

11/3/09 Waived WIEGMANN. Casev - C

Released 2/24/10 WILLIAMS, Jack - CB

11/7/09 Waived

WILLIAMS, Jamal - DL Signed as an unrestricted free agent (San Diego)

WILLIAMS, Landis - WR

4/30/10 Signed (CFA)

WILLIAMS, Maurice - OL

WILLIS. Matthew - WR

5/6/10

9/5/09 Waived 9/6/09 Signed to practice squad


Signed

1/2/10 Signed to active roster

HOW THE FREE AGENTS/WAIVERS DRAFT/COLLEGE FREE AGENT YFAR TRADES 2004 LB D.J. Williams (1) Champ Bailey** (Was) 10-6 (2nd AFC West) 13-3 (1st AFC West) LB Elvis Dumervil (4b) 9-7 (3rd AFC West) Chris Kuper (5) 2007 LB Jarvis Moss (1) ΤE Daniel Graham*** (UFA-NE) 7-9 (2nd AFC West) 0L Ryan Harris (3) K Matt Prater* DL Marcus Thomas (4) WR Brandon Stokley** 2008 Ryan Clady (1) LB Mario Haggan * * WR Eddie Royal (2) 8-8 (2nd AFC West) Ryan McBean** DL LB/FB Spencer Larsen (6) WR Matthew Willis** Josh Barrett (7a) S Tyler Polumbus* (CFA) 0L Wesley Woodyard* (CFA) 2009 RB Knowshon Moreno (1a) Russ Hochstein** (NE) RB Lance Ball ** 0L Kyle Orton** (Chi) 8-8 (2nd AFC West) LB Robert Ayers (1b) QB 0L D'Anthony Batiste** Alphonso Smith (2a) Le Kevin Smith** (NE) Correll Buckhalter*** (UFA-Phi) CB Darcel McBath (2b) S Ρ Britton Colquitt** Brian Dawkins*** (UFA-Phi) TE Richard Quinn (2c) S Ronald Fields*** (UFA-SF) David Bruton (4a) S DL Jabar Gaffney*** (UFA-NÉ) 0L Seth Olsen (4b) WR André Goodman*** (UFA-Mia) WR Kenny McKinley (5) CB QB Tom Brandstater (6) S Renaldo Hill*** (UFA-Mia) Brandon Lloyd** DL Chris Baker* WR Lonie Paxton*** (UFA-NE) TE Marguez Branson^{*} LS Darrell Reid*** (UFA-Ind) CB Tony Carter* LB LB Braxton Kelley* 2010 WR Demaryius Thomas (1a) QB Brady Quinn** (Cle) RB J.J. Arrington ** Tim Tebow (1b) QB LB Baraka Atkins** Akin Ayodele** OL Zane Beadles (2) LB OL J.D. Walton (3a) DL Justin Bannan*** (UFA-Bal) Stanley Daniels ** (W-GB) WR Eric Decker (3b) 0L CB Perrish Cox (5) 0L Dustin Fry** Jarvis Green*** (UFA-NE) 0L Eric Olsen (6) DL Nick Greisen*** (UFA-Den) CB Syd'Quan Thompson (7a) LB Bruce Hall** LB Jammie Kirlew (7b) RB Nate Jones *** (UFA-Mia) LB Kevin Alexander* CB Dicky Lyons** WR Alric Arnett* WR A.J. Trapasso** RB Toney Baker* Р DL Jaron Baston* DL Jamal Williams** LB Devin Bishop* 0L Maurice Williams** Korey Bosworth* LB OL Paul Duncan* DL Ben Garland* TE Riar Geer* Patrick Honeycutt* WR 0L Chris Marinelli* Kyle McCarthy* S TE Nathan Overbay* DL Jeff Stehle* CB Cassius Vaughn* WR Landis Williams*

the Broncos indicates player was an unrestricted free agent who had not been released by previous team.

PUP – indicates player is on Physically Unable to Perform List.
NFI – indicates player is on Reserve/Non-Football Injury List.





ALL-TIME GAME RESULTS

(*indicates night game)

1960

HEAD COACH: Frank Filchock

PRESEASON (0-5	i)				
Day/Date	Score	W/L	Opponent	Location	Attend.
Fri., Aug. 5*	6-43	Ĺ	Boston Patriots	Providence, R.I.	4,706
Sat., Aug. 13*	14-31	L	Buffalo Bills	Rochester, N.Y.	6,200
Sat., Aug. 20*	3-42	L	Houston Oilers	Jeppesen Stadium	19,500
Sat., Aug. 27*	0-48	L	Dallas Texans	Little Rock, Ark.	5.500
Sat., Sept. 3*	30-36	L	Los Angeles Chargers	Los Angeles Coliseum	21,516
	53-192		0 0	•	57,422
DECIII AD CEACO	N /4 O 1	ONORO	II / 4th AFL West / 2-4-1 I	nome / 2 F away)	
Day/Date	Score	W/L	Opponent	Location	Attend.
Fri Sent 9*	13-10	W	Boston Patriots	Boston Univ Field	21 597

	53-192				57,422			
REGULAR SEAS	ON (4-9-1	overa	II / 4th AFL West / 2-4-1 I	nome / 2-5 away)				
Day/Date	Score	W/L	Opponent	Location	Attend.	Temp.	Den. QB	Opp. QB
Fri., Sept. 9*	13-10	W	Boston Patriots	Boston Univ. Field	21,597	78°	Tripucka	Songin
Sun., Sept. 18	27-21	W	Buffalo Bills	War Memorial Stadium	15,229	62°	Tripucka	O'Connell
Fri., Sept. 23*	24-28	L	New York Titans	Polo Grounds	20,462	70°	Tripucka	Dorow
Sun., Oct. 2	31-14	W	Oakland Raiders	Bears Stadium	18,372	71°	Tripucka	Flores
Sun., Oct. 16	19-23	L	Los Angeles Chargers	Bears Stadium	19,141	57°	Tripucka	Kemp
Sun., Oct. 23	31-24	W	Boston Patriots	Bears Stadium	12,683	69°	Tripucka	Songin
Sun., Oct. 30	14-17	L	Dallas Texans	Bears Stadium	13,002	45°	Tripucka	Davidson
Sun., Nov. 6	25-45	L	Houston Oilers	Bears Stadium	14,489	53°	Tripucka	Blanda
Sun., Nov. 13	7-34	L	Dallas Texans	Cotton Bowl	21,000	68°	Tripucka	Davidson
Sun., Nov. 20	10-20	L	Houston Oilers	Jeppesen Stadium	20,778	68°	Tripucka	Lee
Sun., Nov. 27	38-38	Τ	Buffalo Bills	Bears Stadium	7,785	37°	Tripucka	O'Connell
Sun., Dec. 4	27-30	L	New York Titans	Bears Stadium	5,861	33°	Tripucka	Dorow
Sat., Dec. 10	33-41	L	Los Angeles Chargers	Los Angeles Coliseum	9,928	62°	Tripucka	Kemp
Sat., Dec. 17	10-48	L	Oakland Raiders	Candlestick Park	7,000	50°	Tripucka	Flores
(Bye Oct. 9)	309-393				207,327			

1961

HEAD COACH: Frank Filchock

PRESEASON (1-	4)				
Day/Date `	Score	W/L	Opponent	Location	Attend.
Sat., Aug. 12*	13-31	L	Dallas Texans	Midland, Texas	10,000
Sat., Aug. 19*	48-21	W	Oakland Raiders	Spokane, Washington	6,500
Fri., Aug. 25*	27-29	L	Dallas Texans	Fort Worth, Texas	21,710
Fri., Sept. 1*	10-42	L	Houston Oilers	Mobile, Alabama	10,087
Mon., Sept. 4	12-49	L	Oakland Raiders	Candlestick Park	6,300
	110-172				54,597

Mon., Sept. 4	12-49 110-172	L	Oakland Raiders	Candlestick Park	6,300 54,597			
REGULAR SEAS Day/Date	ON (3-11 Score	overal W/L	l / 3rd AFL West / 2-5 h Opponent	ome / 1-6 away) Location	Attend.	Temp.	Den. QB	Opp. QB
Sun., Sept. 10	22-10	W	Buffalo Bills	War Memorial Stadium	16.636	85°	Tripucka	O'Connell
Sat., Sept. 16*	17-45	L	Boston Patriots	Boston Univ. Field	14,479	65°	Tripucka	Parilli
Sun., Sept. 24	28-35	L	New York Titans	Polo Grounds	14,381	80°	Tripucka	Dorow
Sun., Oct. 1	19-33	L	Oakland Raiders	Candlestick Park	8,361	73°	Herring	Flores
Sun., Oct. 8	12-19	L	Dallas Texans	Bears Stadium	14,500	44°	Tripucka	Davidson
Sun., Oct. 15	27-24	W	Oakland Raiders	Bears Stadium	11,129	75°	Tripucka	Flores
Sun., Oct. 22	27-10	W	New York Titans	Bears Stadium	12,508	57°	Tripucka	Dorow
Sun., Oct. 29	0-37	L	San Diego Chargers	Balboa Stadium	32,584	66°	Tripucka	Kemp
Sun., Nov. 5	14-55	L	Houston Oilers	Bears Stadium	11,564	35°	Tripucka	Blanda
Sun., Nov. 12	16-19	L	San Diego Chargers	Bears Stadium	7,859	30°	Tripucka	Kemp
Sun., Nov. 19	10-23	L	Buffalo Bills	Bears Stadium	7,645	29°	Tripucka	Green
Sun., Nov. 26	14-45	L	Houston Oilers	Jeppesen Stadium	27,874	80°	Herring	Blanda
Sun., Dec. 3	24-28	L	Boston Patriots	Bears Stadium	9,303	55°	Herring	Songin
Sun., Dec. 10	21-49	L	Dallas Texans	Cotton Bowl	8,000	50°	Herring	Davidson
(Bve Dec. 17)	251-432				196.823		-	

1962

280

HEAD COACH: Jack Faulkner

PRESEASON (2-2 Day/Date Fri., Aug. 10* Sat., Aug. 18* Fri., Aug. 24* Fri., Aug. 31*	Score 17-33 24-31 27-24 41-12 109-100	W/L L L W W	Opponent Houston Oilers San Diego Chargers Dallas Texans Oakland Raiders	Location Atlanta, Ga. Balboa Stadium Fort Worth, Texas Stockton, Calif.	Attend. 11,500 19,168 18,000 5,000 53,668		
			/ 2nd AFL West / 3-4 ho Opponent San Diego Chargers Buffalo Bills Boston Patriots New York Titans Oakland Raiders Oakland Raiders Houston Oilers	me / 4-3 away) Location Univ. of Denver Stadium War Memorial Stadium Boston Univ. Field Polo Grounds Bears Stadium Frank Youell Field Bears Stadium	53,668 Attend. 28,000 30,577 21,038 17,213 22,452 7,000 34,496	Temp. 70° 60° 50° 66° 56° 60° 72°	Den. QB Tripucka Tripucka Tripucka Tripucka Shaw Tripucka Tripucka

DENVER	

DENV	ER	BRONCOS -				_
ills	Bears Stadium	26,051	59°	Tripucka	Rabb	
o Chargers	Balboa Stadium	20,827	63°	Tripucka	Hadl	
atriots	Bears Stadium	28,187	57°	Tripucka	Parilli	
xans	Bears Stadium	23,523	26°	Tripucka	Dawson	

Sun., Oct. 28	38-45	L	Buffalo Bills	Bears Stadium	26,051	59°	Tripucka	Rabb
Sun., Nov. 4	23-20	W	San Diego Chargers	Balboa Stadium	20,827	63°	Tripucka	Hadl
Sun., Nov. 11	29-33	L	Boston Patriots	Bears Stadium	28,187	57°	Tripucka	Parilli
Sun., Nov. 18	3-24	L	Dallas Texans	Bears Stadium	23,523	26°	Tripucka	Dawson
Thu., Nov. 22	45-46	L	New York Titans	Bears Stadium	15,776	43°	Tripucka	Green
Sun., Dec. 2	17-34	L	Houston Oilers	Jeppesen Stadium	30,650	70°	Tripucka	Blanda
Sun., Dec. 9	10-17	L	Dallas Texans	Cotton Bowl	19,137	51°	Tripucka	Dawson
(Bye Dec. 16)	353-334				324,927			

1963

HEAD COACH: Ja	HEAD COACH: Jack Faulkner										
PRESEASON (2-1 Day/Date Sat., Aug. 3* Sun., Aug. 11 Sat., Aug. 17* Fri., Aug. 23* Sat., Aug. 31*	Score 27-10 19-35 31-25 16-30 14-21 107-121	W/L W L W L	Opponent Houston Oilers Oakland Raiders San Diego Chargers Kansas City Chiefs Buffalo Bills	Location Univ. of Denver Stadium Frank Youell Field Univ. of Denver Stadium Municipal Stadium Winston-Salem, N.C.	Attend. 11,445 9,655 11,135 6,865 7,000 46,100	Temp. 62° 68° 65° 92° 78°	Den. QB Slaughter Wood Tripucka Shaw Tripucka	Opp. QB Blanda Davidson Hadl Dawson Kemp			
REGULAR SEASO Day/Date Sat, Sept. 7* Sat, Sept. 14* Sun., Sept. 29 Sun., Oct. 6 Sun., Oct. 13 Fri, Oct. 18* Sat, Nov. 9* Sun., Nov. 9* Sun., Nov. 17 Thu., Nov. 28 Sun., Dec. 8 Sun., Dec. 8 Sun., Dec. 22 (Bye Sept. 22)	N (2-11- Score 7-59 14-20 14-10 50-34 24-33 21-40 35-35 28-30 17-27 9-14 10-26 21-52 31-35 20-58 301-473	1 over W/L L W W L L T L L L L L	rall / 4th AFL West / 2-5 h Opponent Kansas City Chiefs Houston Oilers Boston Patriots San Diego Chargers Houston Oilers Boston Patriots New York Jets Buffalo Bills New York Jets Buffalo Bills New York Jets Oakland Raiders Kansas City Chiefs Oakland Raiders San Diego Chargers	ome / 0-6-1 away) Location Univ of Denver Stadium Jeppesen Stadium Bears Stadium Bears Stadium Bears Stadium Fenway Park Polo Grounds Bears Stadium Bears Stadium Bears Stadium Mar Memorial Stadium Bears Stadium Frank Youell Field Balboa Stadium	Attend. 21,115 23,147 18,636 18,428 24,087 25,418 20,377 19,424 30,989 14,247 14,763 17,443 15,223 31,312 298,213	70° 78° 76° 80° 77° 64° 69° 51° 46° 36° 40° 36° 44° 69°	Den. QB Tripucka Slaughter McCormick McCormick Slaughter Slaughter Slaughter Breaux Slaughter McCormick Slaughter Breaux	Opp. QB Dawson Blanda Parilli Rote Blanda Parilli Wood Kemp Wood Kemp Wood Flores Dawson Flores Rote			

1964

HEAD COACH: Jack Faulkner (4 games) & Mac Speedie (10 games)

PRESEASON (2	-3)							
Day/Date Sat., Aug. 8*	Score 20-34	W/L	Opponent San Diego Chargers	Location Balboa Stadium	Attend. 26,293	Temp. 72°	Den. QB Slaughter	Opp. QB Rote
Fri., Aug. 14* Thu., Aug. 20*	7-20 32-20	L W	Oakland Raiders Houston Oilers	Bears Stadium Jeppesen Stadium	13,545 32,127	78° 80°	McCormick Lee	Davidson Blanda
Fri., Aug. 28*	10-14	L	Kansas City Chiefs	Farrington Field, Fort Worth, Texas	19,500	88°	Lee	Wilson
Sat., Sept. 5*	27-17 96-105	W	Boston Patriots	Univ. of Denver Stadium	20,568 112,033	76°	Lee	Parilli
REGULAR SEAS	ON (2-11-	1 ove	rall / 4th AFL West / 2-4-	1 home / 0-7 away)				
Day/Date	Score	W/L	Opponent	Location	Attend.	Temp.	Den. QB	Opp. QB
Sat., Sept. 12*	6-30	L	New York Jets	Shea Stadium	45,665	64°	Lee	Wood
Sun., Sept. 20	13-30	L	Buffalo Bills	War Memorial Stadium	28,501	65°	Lee	Kemp
Sun., Sept. 27	17-38	L	Houston Oilers	Bears Stadium	22,651	63°	Lee	Blanda
Sun., Oct. 4	10-39	L	Boston Patriots	Bears Stadium	15,485	59°	Lee	Parilli
	— Já	ack Fa	ulkner out, Mac Speedie ii	n as head coach —				
Sun., Oct. 11	33-27	W	Kansas City Chiefs	Bears Stadium	16,285	54°	Lee	Dawson
Sun., Oct. 18	14-42	L	San Diego Chargers	Balboa Stadium	23,332	73°	Lee	Hadl
Sun., Oct. 25	7-40	L	Oakland Raiders	Frank Youell Field	17,858	54°	Lee	Davidson
Sun., Nov. 1	39-49	L	Kansas City Chiefs	Municipal Stadium	15,053	73°	Slaughter	Dawson
Sun., Nov. 8	20-31	L	San Diego Chargers	Bears Stadium	19,670	73°	Lee	Hadl
Sun., Nov. 15	20-16	W	New York Jets	Bears Stadium	11,309	25°	Lee	Wood
Fri., Nov. 20*	7-12	L	Boston Patriots	Fenway Park	24,979	52°	Lee	Parilli
Sun., Nov. 29	20-20	Τ	Oakland Raiders	Bears Stadium	15,958	35°	Slaughter	Flores
Sun., Dec. 13	19-30	L	Buffalo Bills	Bears Stadium	14,431	38°	Slaughter	Lamonica
Sun., Dec. 20	15-34	L	Houston Oilers	Jeppesen Stadium	15,839	52°	Slaughter	Blanda
(Bve Dec. 6)	240-438				285.003		-	

1965

HEAD COACH: Mac Speedie

PRESEASON (1- Day/Date Sat., Aug. 7* Sat., Aug. 14* Sat., Aug. 21* Sat., Aug. 28* Sat., Sept. 4*	Score 24-30 27-17 6-21 3-25 20-30 80-123	W/L L W L L	Opponent Kansas City Chiefs Oakland Raiders San Diego Chargers Houston Oilers Oakland Raiders	Location Univ of Denver Stadium Univ of Utah Stadium, S.L.C., Utah Univ of Denver Stadium Alamo Stadium, San Antonio, Texas Hughes Stadium, Sacramento, Calif.	Attend. 17,707 18,000 18,913 12,666 14,550 81,836	Temp. 77° 68° 62° 88° 70°	Den. QB Slaughter McCormick Lee Slaughter McCormick	Opp. QB Dawson Flores Breaux Trull Flores
REGULAR SEASO Day/Date Sat., Sept. 11* Sun., Sept. 19 Fri., Sept. 24*	ON (4-10 Score 31-34 15-30 27-10	overal W/L L L W	II / 4th AFL West / 2-5 hor Opponent San Diego Chargers Buffalo Bills Boston Patriots	ne / 2-5 away) Location Balboa Stadium Bears Stadium Fenway Park	Attend. 27,022 30,682 26,782	Temp. 65° 46° 69°	Den. QB Slaughter Slaughter Slaughter	Opp. QB Hadl Kemp Parilli

Opp. QB Kemp

Dorow

Parilli

Grosscup

Davidson

Davidson

			—— DENV	ER BRO	NCOS -				_
Sun., Oct. 3 Sun., Oct. 10 Sun., Oct. 17 Sun., Oct. 24 Sun., Oct. 31 Sun., Nov. 7 Sun., Nov. 14 Sun., Nov. 21 Sun., Dec. 5 Sun., Dec. 12 Sun., Dec. 19 (Bye Nov. 28)	16-13 23-31 28-17 13-31 10-45 21-35 31-21 20-28 13-24 20-28 35-45 303-392	W L W L L L L L L	New York Jets Kansas City Chiefs Houston Oilers Buffalo Bills New York Jets San Diego Chargers Houston Oilers Oakland Raiders Oakland Raiders Boston Patriots Kansas City Chiefs	Bears Stadium Bears Stadium Bears Stadium War Memorial Stadium Shea Stadium Bears Stadium Bears Stadium Bears Stadium Frank Youell Field Bears Stadium Municipal Stadium	34,988 31,001 32,492 45,046 53,717 33,073 28,126 30,369 19,023 27,207 14,421 435,778	83° 79° 56° 40° 72° 63° 76° 52° 51° 48° 44°	McCormick Slaughter McCormick McCormick Slaughter Slaughter McCormick Slaughter Lee McCormick	Namath Beathard Blanda Kemp Taliaferro Hadl Blanda Flores Flores Parilli Dawson	
				1966					
HEAD COACH: I	Mac Speedi	e (2 g	ames) & Ray Malavasi (1	2 games)					
PRESEASON (1 Day/Date Sat., Aug. 6*	Score 30-32	W/L L	Opponent Kansas City Chiefs	Location Univ. of Denver Stadium	Attend. 17,771	Temp.	Den. QB Slaughter	Opp. QB Dawson	

HEND CONOIL.	vido opoda	10 (± g	annoo) a nay walavasi (12	garrios)				
PRESEASON (1 Day/Date Sat., Aug. 6* Fri., Aug. 12* Wed., Aug. 24* Sun., Aug. 28	Score 30-32 3-25 28-16 21-52 82-126	W/L L L W L	Opponent Kansas City Chiefs Buffalo Bills Miami Dolphins Oakland Raiders	Location Univ. of Denver Stadium War Memorial Stadium Memphis, Tenn. Bears Stadium	Attend. 17,771 30,476 18,442 14,074 80,763	Temp. 80° 63° 68° 84°	Den. QB Slaughter Slaughter McCormick McCormick	Opp. QB Dawson Lamonica Wilson, E. Davidson
REGIII AR SEAS	ON (4-10	overa	II / 4th AFL West / 3-4 hom	ne / 1-6 away)				
Day/Date		W/L	Opponent	Location	Attend.	Temp.	Den. QB	Opp. QB
Sat., Sept. 3*	7-45	L	Houston Oilers	Rice Stadium	30.156	85°	Slaughter	Blanda
	10-24	Ĺ	Boston Patriots	Bears Stadium	25,337	70°	McCormick	Parilli
Sun., Sept. 18	10-24	L			20,001	70	IVICCUITIICK	Fallill
C C+ OF	7.10			Malavasi in as head coach —	00.070	770	Manager	Manada
Sun., Sept. 25	7-16	L	New York Jets	Bears Stadium	29,878	77°	McCormick	Namath
Sun., Oct. 2	40-38	W	Houston Oilers	Bears Stadium	27,203	77°	McCormick	Blanda
Sat., Oct. 8*	10-37	L	Kansas City Chiefs	Municipal Stadium	33,929	71°	McCormick	Dawson
Sun., Oct. 16	7-24	L	Miami Dolphins	Orange Bowl	23,393	82°	McCormick	Wilson
Sun., Oct. 23	10-56	L	Kansas City Chiefs	Bears Stadium	26.196	58°	Choboian	Dawson
Sun., Oct. 30	17-24	L	San Diego Chargers	Balboa Stadium	25,819	71°	Choboian	Hadl
Sun., Nov. 6	17-10	W	Boston Patriots	Fenway Park	18.154	42°	Choboian	Parilli
Sun., Nov. 20	3-17	Ë	Oakland Raiders	Bears Stadium	26,703	65°	Choboian	Flores
Sun., Nov. 27	20-17	w	San Diego Chargers	Bears Stadium	24.860	45°	Choboian	Tensi
Sun., Dec. 4	17-7	W	Miami Dolphins	Bears Stadium	32.592	49°	Choboian	Wood
						55°		
Sun., Dec. 11	10-28	Ļ	Oakland Raiders	Oakland-Alameda County Coliseum	31,765		Choboian	Flores
Sun., Dec. 18	21-38	L	Buffalo Bills	War Memorial Stadium	40,538	39°	Glacken	Kemp
(Bye Sept. 11	196-381				395,997			
& Nov. 13)								

_	_	-	

				1707				
HEAD COACH: I	ou Saban							
PRESEASON (3 Day/Date Sat., July 29* Sat., Aug. 5* Fri., Aug. 18* Sun., Aug. 27	Score 2-19 13-7 14-3 21-17 50-46	W/L L W W	Opponent Miami Dolphins Detroit Lions (NFL) Minnesota Vikings (NFL) Oakland Raiders	Location Rubber Bowl, Akron, Ohio Univ. of Denver Stadium Univ. of Denver Stadium North Platte, Neb.	Attend. 7,000 21,228 31,850 6,500 66,578	Temp. 73° 75° 64° 88°	Den. QB Kent Glacken Choboian Tensi	Opp. QB Norton Sweetan VanderKellen Lamonica
REGULAR SEAS Day/Date Sun., Sept. 3 Sun., Sept. 17 Sun., Sept. 17 Sun., Sept. 17 Sun., Oct. 28 Sun., Oct. 28 Sun., Oct. 29 Sun., Nov. 12 Sun., Nov. 19 Thu., Nov. 23 Sun., Dec. 17 (Bye Oct. 15 & Dec. 10)	SON (3-11 Score 26-21 0-51 21-35 24-38 6-10 16-17 21-38 9-52 17-21 18-20 21-20 20-24 33-24 24-38 256-409	W/L W L L L L W L W L	I/ 4th AFL West / 1-6 hom Opponent Boston Patriots Oakland Raiders Miami Dolphins New York Jets Houston Oilers Buffalo Bills San Diego Chargers Kansas City Chiefs Oakland Raiders Houston Oilers Buffalo Bills San Diego Chargers New York Jets Kansas City Chiefs	e / 2-5 away) Location Bears Stadium Oakland-Alameda County Coliseum Orange Bowl Bears Stadium Rice Stadium Bears Stadium Bears Stadium Municipal Stadium Bears Stadium San Diego Stadium Shea Stadium Bears Stadium Bears Stadium	Attend. 35,488 25,423 29,381 35,365 35,188 34,464 44,002 30,392 30,891 34,586 61,615 31,660 479,497	782° 84° 84° 80° 64° 39° 61° 33° 70° 51° 41°	Den. QB Tensi	Opp. QB Parilli Lamonica Stofa Namath Davis Kemp Hadl Dawson Lamonica Beathard Kemp Hadl Namath

HEAD COACH: Lo	ou Saban							
PRESEASON (1-	4)							
Day/Date	Score	W/L	Opponent	Location	Attend.	Temp.	Den. QB	Opp. QB
Sat., Aug. 10*	15-13	W	Cincinnati Bengals	Univ. of Denver Stadium	13.841	55°	Tensi	Stofa
Sat., Aug. 17*	16-39	L	Minnesota Vikings (NFL)	Univ. of Denver Stadium	20,901	77°	Tensi	Cuozzo
Fri., Aug. 23*	6-22	L	San Francisco 49ers (NFL)	Univ. of Denver Stadium	22,254	72°	Tensi	Brodie
Fri., Aug. 30*	3-6	L	San Diego Chargers	Alamo Stadium, San Antonio, Texas	10.328	82°	Leclair	Hadl
Sat., Sept. 7*	7-23	Ē	Oakland Raiders	Portland, Ore.	18.031	74°	McCormick	Lamonica
,p	47-103				85,355			
REGULAR SEASO	ON (5-9 c	verall	/ 4th AFL West / 3-4 home	/ 2-5 away)				
Day/Date	Score	W/L	Opponent	Location	Attend.	Temp.	Den. QB	Opp. QB
Sun., Sept. 15	10-24	Ĺ	Cincinnati Bengals	Nippert Stadium	25,049	83°	McCormick	Stofa
Sun., Sept. 22	2-34	L	Kansas City Chiefs	Municipal Stadium	45,821	80°	Leclair	Dawson
Sun., Sept. 29	17-20	L	Boston Patriots	Bears Stadium	37,024	60°	Leclair	Taliaferro

— DENVER

B			

				1				
Sun., Oct. 6	10-7	W	Cincinnati Bengals	Bears Stadium	41,257	72°	Briscoe	Stofa
Sun., Oct. 13	21-13	W	New York Jets	Shea Stadium	62,052	70°	Tensi	Namath
Sun., Oct. 20	24-55	L	San Diego Chargers	San Diego Stadium	42,953	73°	Tensi	Hadl
Sun., Oct. 27	21-14	W	Miami Dolphins	Bears Stadium	44,115	56°	Tensi	Griese
Sun., Nov. 3	35-14	W	Boston Patriots	Fenway Park	18,304	58°	Tensi	Taliaferro
Sun., Nov. 10	7-43	L	Oakland Raiders	Bears Stadium	50,002	38°	Tensi	Blanda
Sun., Nov. 17	17-38	L	Houston Oilers	Astrodome	36,075	Ind.	Tensi	Beathard
Sun., Nov. 24	34-32	W	Buffalo Bills	Bears Stadium	35,201	50°	Briscoe	Rutkowski
Sun., Dec. 1	23-47	L	San Diego Chargers	Bears Stadium	35,212	40°	Briscoe	Hadl
Sun., Dec. 8	27-33	L	Oakland Raiders	Oakland-Alameda County Coliseum	47,754	54°	Briscoe	Lamonica
Sat., Dec. 14	7-30	L	Kansas City Chiefs	Bears Stadium	38,463	51°	Briscoe	Dawson
(Bye Sept. 8)	255-404				559,382			

HEAD COACH: Lou Sa	aban						
Sat., Aug. 9* 6 Sat., Aug. 16* 22 Sat., Aug. 23* 19 Sat., Aug. 30* 10 Sat., Sept. 6* 11	eore W/L -26 L -28 L -15 W -26 L -13 L -108	Opponent Minnesota Vikings (NFL) New Orleans Saints (NFL) San Francisco 49ers (NFL) Boston Patriots Cincinnati Bengals	Location Metropolitan Stadium Mile High Stadium Mile High Stadium Jacksonville, Fla. Nippert Stadium	Attend. 45,916 28,356 33,161 18,375 24,020 149,828	Temp. 81° 76° 75° 87° 80°	Den. QB Tensi Liske Tensi Tensi Tensi	Opp. QB Kapp Kilmer Brodie Taliaferro Cook
Day/Date Sept. 14 3 Sun., Sept. 14 2 Sun., Sept. 21 21 Sun., Sept. 28 3 Sun., Oct. 5 13 Sun., Oct. 5 13 Sun., Oct. 19 30 Sun., Oct. 26 21 Sun., Nov. 2 10 Sun., Nov. 9 10 Sun., Nov. 9 10 Sun., Nov. 23 24 Thu., Nov. 27 17 Sun., Dec. 7 2 Sun., Dec. 14 27	ore W/L 5-7 W -19 W -41 L -26 L -24 L -23 W -24 L 3-0 W	all / 4th AFL West / 4-2-1 ho Opponent Boston Patriots New York Jets Buffalo Bills Kansas City Chiefs Oakland Raiders Cincinnati Bengals Houston Oilers San Diego Chargers Oakland Raiders Houston Oilers San Diego Chargers San Diego Chargers Kansas City Chiefs Miami Dolphins Cincinnati Bengals	ome / 1-6 away) Location Mile High Stadium Astrodome Mile High Stadium Oakland-Alameda County Coliseum Mile High Stadium Oakland-Stadium Oarnge Bowl Mile High Stadium Municipal Stadium Orange Bowl Mile High Stadium	Attend. 43,482 50,583 40,302 50,564 49,511 27,920 45,348 45,511 54,416 45,002 42,198 603,606	79° 76° 57° 40° 22° 70° Ind. 32° 69° 57° 75° 37° 75° 64°	Den. QB Tensi Tensi Liske Tensi	Opp. QB Taliaterro Namath Kemp Livingston Lamonica Wyche Beathard Hadl Lamonica Trull Domres Dawson Norton Cook

HEAD COACH: L	ou Saban							
PRESEASON (3- Day/Date	Score	W/L	Opponent	Location	Attend.	Temp.	Den. QB	Opp. QB
Sat., Aug. 15* Sat., Aug. 22*	26-16 7-24	W	St. Louis Cardinals Baltimore Colts	Mile High Stadium Mile High Stadium	36,327 42,499	68° 76°	Liske Liske	Hart Unitas
Sat., Aug. 29*	7-23	Ĺ	San Francisco 49ers	Autzen Stadium, Eugene, Ore.	26,238	70°	Liske	Brodie
Sat., Sept. 5*	30-17	W	Chicago Bears	Mile High Stadium	42,373	71°	Liske	Douglas
Fri., Sept. 11*	16-14 86-94	W	Boston Patriots	Ute Stadium, Salt Lake City, Utah	17,832 165,269	79°	Liske	Taliaferro
REGULAR SEAS	ON (5-8-	1 overa	III / 4th AFC West (1-4-1	Div.) / 3-3-1 home / 2-5 away)				
Day/Date	Score	W/L	Opponent `	Location	Attend.	Temp.	Den. QB	Opp. QB
Cup Copt On	25 10	14/	Duffele Dille	Mar Mamarial Ctadium	24 000	750	Lielre	Dorrogh

Fri., Sept. 11*	16-14 86-94	W	Boston Patriots	Ute Stadium, Salt Lake City, Utah	17,832 165,269	79°	Liske	Taliaferro
Day/Date Sun., Sept. 20 Sun., Sept. 27 Sun., Oct. 4 Sun., Oct. 11 Sun., Oct. 11 Sun., Oct. 18 Sun., Nov. 1 Sun., Nov. 1 Sun., Nov. 20 Sun., Nov. 22 Sun., Nov. 29 Sun., Dec. 6 Sun., Dec. 13		overa W/L W W U U U U U U U U	Opponent Buffalo Bills Uritsburgh Steelers Kansas City Chiefs Oakland Raiders Atlanta Falcons San Francisco 49ers Washington Redskins San Diego Chargers Oakland Raiders New Orleans Saints Houston Oilers Kansas City Chiefs San Diego Chargers Oleyeland Browns	Div.) / 3-3-1 home / 2-5 away) Location War Memorial Stadium Mile High Stadium Mile High Stadium Oakland-Alameda County Coliseu Mile High Stadium Kezar Stadium Mile High Stadium San Diego Stadium Mile High Stadium Tulane Stadium Astrodome Municipal Stadium Mile High Stadium	Attend. 34,882 50,705 50,705	75° 64° 79° 62° 61° 58° 40° 72° 1nd. 38° 40°	Den. QB Liske Liske Liske Liske Liske Liske Tensi Tensi Liske Pastrana Pastrana	Opp. QB Darragh Bradshaw Dawson Lamonica Berry Brodie Jurgensen Hadl Lamonica Kilmer Johnson, C. Dawson Hadl Nelsen
Sun., Dec. 20	253-264	L	Gieveialiu biowiis	Wille High Stautum	685,923	40	rasiiaiia	MEISEII

HEAD COACH: Lou Saban	(9 games)) & Jerry Smith (5 game
-----------------------	-----------	-------------------	--------

		(- 5	(- 5	/				
PRESEASON (1-/ Day/Date	4) Score	W/L	Opponent	Location	Attend.	Temp.	Den. QB	Opp. QB
Sat., Aug. 14*	13-17	Ļ	Washington Redskins	Mile High Stadium	42,561	69°	Horn	Jurgensen
Sat., Aug. 21*	10-27	Ļ	Atlanta Falcons	Memorial Stadium, Memphis, Tenn.	22,474	85°	Horn	Berry
Sat., Aug. 28*	17-33	L	San Francisco 49ers	Joe Albi Stadium, Spokane, Wash.	33,184	80°	Horn	Spurrier
Sat., Sept. 4*	14-7	W	Minnesota Vikings	Mile High Stadium	43,000	63°	Horn	Snead
Sun., Sept. 12*	17-33	L	Chicago Bears	Soldier Field	47,215	64°	Horn	Concannon
, ,	71-117	•			188,434			
REGULAR SEASO	ON (4-9-	1 overa	all / 4th AFC West (1-5 Div	r.) / 2-4-1 home / 2-5 away)				
Day/Date	Score	W/L	Opponent	Location	Attend.	Temp.	Den. QB	Opp. QB
Sun., Sept. 19	10-10	Ť	Miami Dolphins	Mile High Stadium	51.228	49°	Horn	Griese
Sun., Sept. 26	13-34	L	Green Bay Packers	Milwaukee County Stadium	47.957	59°	Horn	Hunter
Sun., Oct. 3	3-16	Ī	Kansas City Chiefs	Mile High Stadium	51,200	64°	Horn	Dawson
Sun., Oct. 10	16-27	ī	Oakland Raiders	Mile High Stadium	51,200	82°	Horn	Lamonica
Juii., Jul. 10	10 21	_	Ouniana naidulio	mino riigii ottaaitilli	01,200	02	110111	Lamonioa

	— Denve	R BRONG	os -			
-0 W 17 L 24 L	San Diego Chargers Cleveland Browns Philadelphia Eagles Detroit Lions Cincinnati Bengals	Mile High Stadium Cleveland Stadium Veterans Stadium Mile High Stadium Mile High Stadium	51,200 75,674 65,358 51,200 51,200	62° 60° 63° 58° 56°	Horn Horn Horn Horn Horn	Hadl Nelsen Arrington Landry Carter
10 W -3 W 45 L 21 L	Kansas City Chiefs Pittsburgh Steelers Chicago Bears San Diego Chargers Oakland Raiders	Mind in as nead coach — Municipal Stadium Three Rivers Stadium Mile High Stadium San Diego Stadium Oakland-Alameda County Coliseum	49,945 39,710 51,200 44,347 54,651 736,042	41° 42° 50° 63° 48°	Ramsey Ramsey Ramsey Ramsey Ramsey	Dawson Bradshaw Douglass Hadl Lamonica
alston		1972				
				_		
41 Ĺ 17 L 24 W 24 W 20 L	Opponent Washington Redskins St. Louis Cardinals San Francisco 49ers New England Patriots Baltimore Colts	Location RFK Stadium Busch Stadium Candlestick Park Mile High Stadium Mile High Stadium	46,043 34,506 58,115 37,128 49,605 225,397	75° 87° 69° 64° 80°	Den. QB Horn Ramsey Johnson Ramsey Johnson	Opp. QB Kilmer Cuozzo Brodie Plunkett Unitas
re W/L 17 W 375 L 455 L 221 L 223 L 223 W 227 L 229 L 100 W 327 L 323 L 324 L 133 W 221 W	/ 3rd AFC West (2-4 Div.) / Opponent Houston Oilers San Diego Chargers Kansas City Chiefs Cincinnati Bengals Minnesota Vikings Oakland Raiders Cleveland Browns New York Giants Los Angeles Rams Oakland Raiders Atlanta Falcons Kansas City Chiefs San Diego Chargers New England Patriots	3-4 home / 2-5 away) Location Mile High Stadium Mile High Stadium Mile High Stadium Mile High Stadium Riverfront Stadium Mile High Stadium Mile High Stadium Oakland-Alameda County Coliseum Mile High Stadium L.A. Coliseum Mile High Stadium Atlanta Stadium Atlanta Stadium Arrowhead Stadium Mile High Stadium Mile High Stadium Mile High Stadium Mile High Stadium	Attend. 51,656 49,048 51,656 55,812 51,656 62,689 65,398 65,398 66,725 51,656 67,73,487	Temp. 84° 70° 80° 67° 79° 59° 44° 68° 43° 20° 9° 47°	Den. QB Ramsey Ramsey Ramsey Ramsey Ramsey Johnson	Opp. QB Pastorini Hadl Dawson Anderson Tarkenton Lamonica Phipps Snead Gabriel Lamonica Berry Dawson Hadl Plunkett
		1973				
re W/L 14 L 17 W 43 L 14 W 17 L	Opponent Washington Redskins St. Louis Cardinals San Francisco 49ers Buffalo Bills Baltimore Colts	Location RFK Stadium Mile High Stadium Candlestick Park Mile High Stadium Mile High Stadium	Attend. 38,923 39,088 59,097 42,336 41,860 221,315	Temp. 87° 82° 66° 71° 68°	Den. QB Johnson Ernst Ramsey Johnson Johnson	Opp. QB Kilmer Hart Spurrier Ferguson Domres
re W/L 10 W 36 L 33 L 16 L 20 W 23 T 28 W 17 T 19 W 13 W	all / 3rd AFC West (3-2-1 D) Opponent Cincinnati Bengals San Francisco 49ers Chicago Bears Chicago Bears Kansas City Chiefs Houston Oilers Oakland Raiders New York Jets St. Louis Cardinals San Diego Chargers Pittsburgh Steelers Kansas City Chiefs	iv.) / 3-3-1 home / 4-2-1 away) Location Mile High Stadium Mile High Stadium Mile High Stadium Mile High Stadium Arrowhead Stadium Astrodome Mile High Stadium Shea Stadium Busch Stadium Mile High Stadium Three Rivers Stadium Mile High Stadium Mile High Stadium	Attend. 49,059 51,706 51,159 71,414 32,801 51,270 55,108 46,565 51,034 48,580 51,331	Temp. 45° 82° 74° 72° Ind. 65° 54° 48° 73° 43° 45°	Den. QB Johnson	Opp. QB Anderson Brodie Douglass Dawson Pastorini Stabler Demory Hart Clark, W. Hanratty Livingston
10 W 22 L 28 W 21 L 296	Dallas Coẃboys San Diego Chargers Oakland Raiders	Mile High Stadium San Diego Stadium Oakland-Alameda County Coliseum	51,508 44,954 51,910 708,399	54° 78° 49°	Johnson Johnson Johnson	Staubach Fouts Stabler
22 L 28 W 21 L 296	Dallas Cowboys San Diego Chargers	Mile High Stadium San Diego Stadium	51,508 44,954 51,910	78°	Johnson	Fouts
22 L 28 W 21 L	Dallas Cowboys San Diego Chargers	Mile High Stadium San Diego Stadium Oakland-Alameda County Coliseum	51,508 44,954 51,910	78°	Johnson	Fouts
	-0 W 17 L 24 L 28 L 10 W -3 W 41 L 27 S alston W/L 41 L 27 S W/L 41 L 27 S W/L 41 L 21 W 22 U 21 W 22 U 21 W 22 U 21 W 22 U 23 W 27 L 23 W 27 L 23 W 27 L 23 W 27 L 24 W 20 L 37 W 37 L 21 U 38 W 37 L 22 U 38 W 37 U 48 S 29 L 30 W 37 U 20 U 37 U 38 S W/L 38 S W/L 39 U 30 U 31 U 32 U 33 U 33 U 34 U 35 U 36 U 37 U 38 U 38 U 39 U 30	16 W San Diego Chargers 2-0 W Cleveland Browns 2-17 L Philadelphia Eagles 2-24 L Detroit Lions 2-24 L Detroit Lions 2-25 Cincinnati Bengals 2-26 L Kansas City Chiefs 2-27 L Oakland Raiders 2-27 San Diego Chargers 2-27 Coakland Raiders 2-27 Coakland Raiders 2-27 Coakland Raiders 2-28 C Responsibility of the service of th	Cleveland Browns Cleveland Stadium Veterans	Cleveland Browns Cleveland Stadium 51,200	16	16

284



BRONCOS

				· · · · · · · · · · · · · · · · · · ·				
Sun., Oct. 6	17-14	W	Kansas City Chiefs	Arrowhead Stadium	67,298	52°	Johnson	Livingston
Sun., Oct. 13	33-17	W	New Orleans Saints	Mile High Stadium	50,751	66°	Ramsey	Manning, A.
Sun., Oct. 20	27-7	W	San Diego Chargers	Mile High Stadium	50,748	75°	Johnson	Fouts
Sun., Oct. 27	21-23	L	Cleveland Browns	Cleveland Stadium	60.478	61°	Johnson	Phipps
Sun., Nov. 3	17-28	L	Oakland Raiders	Mile High Stadium	45,766	33°	Johnson	Stabler
Sun., Nov. 10	17-6	W	Baltimore Colts	Memorial Stadium	32,244	58°	Johnson	Domres
Mon., Nov. 18*	34-42	L	Kansas City Chiefs	Mile High Stadium	50,236	50°	Johnson	Dawson
Sun., Nov. 24	20-17	W	Oakland Raiders	Oakland-Alameda County Coliseum	51.224	62°	Johnson	Stabler
Thu., Nov. 28	31-27	W	Detroit Lions	Tiger Stadium	51,157	34°	Johnson	Landry
Sun., Dec. 8	37-14	W	Houston Oilers	Mile High Stadium	46.942	36°	Johnson	Pastorini
Sun., Dec. 15	0-17	L	San Diego Chargers	San Diego Stadium	35,756	70°	Ramsey	Freitas
	302-294		0 0	· ·	704.834		,	

1975

HEAD COACH: John Ralston

PRESEASON (3- Day/Date Sat., Aug. 9* Sat., Aug. 16* Sat., Aug. 23* Sat., Aug. 30* Sun., Sept. 7 Sun., Sept. 14	Score 20-23 21-24 27-21 13-0 10-44 21-17 112-129	W/L L W W L	Opponent Baltimore Colts New Orleans Saints Houston Oilers Chicago Bears San Francisco 49ers St. Louis Cardinals	Location Mile High Stadium Superdome Mile High Stadium Soldier Field Candlestick Park Mile High Stadium	Attend. 35,269 40,089 33,813 30,128 45,686 45,631 230,616	Temp. 86° Ind. 83° 68° 62° 73°	Den. QB Hufnagel Ramsey Hufnagel Ramsey Johnson Johnson	Opp. QB Jones, B. Manning, A. Dickey Douglass Snead Hart
REGULAR SEASO	ON (6-8 o	verall	/ 2nd AFC West (3-3 Div.)	/ 5-2 home / 1-6 away)				
Day/Date Sun., Sept. 21 Mon., Sept. 29 * Sun., Oct. 5 Sun., Oct. 12 Sun., Oct. 12 Sun., Oct. 26 Sun., Nov. 2 Sun., Nov. 2 Sun., Nov. 30 Mon., Dec. 8 * Sun., Dec. 14 Sat., Dec. 20	Score 37-33 23-13 14-38 9-20 16-15 13-26 17-42 16-17 21-35 13-10 10-17 25-10 13-14 254-307	W/L W L L W L L W L W L W L W L W L W L W	Opponent Kansas City Chiefs Green Bay Packers Buffalo Bills Pittsburgh Steelers Cleveland Browns Kansas City Chiefs Oakland Raiders Cincinnati Bengals San Diego Chargers Atlanta Falcons San Diego Chargers (OT) Oakland Raiders Philadelphia Eagles Miami Dolphins	Location Mile High Stadium Mile High Stadium Rich Stadium Rich Stadium Mile High Stadium San Diego Stadium Atlanta-Fulton County Stadium Mile High Stadium Oakland-Alameda County Coliseum Mile High Stadium Orange Bowl	Attend. 51,858 52,491 79,798 49,164 52,540 70,043 52,330 49,702 26,048 28,686 44,982 51,075 36,860 43,064 688,641	58° 64° 70° 56° 77° 55° 62° 36° 70° 39° 33° 57° 18° 75°	Den. QB Johnson Johnson Johnson Johnson Johnson Ramsey Ramsey Ramsey Ramsey Ramsey Hufnagel Ramsey Ramsey Ramsey	Opp. OB Livingston Hadl Ferguson Bradshaw Phipps Livingston Stabler Anderson Fouts Bartkowski Freitas Stabler Boryla Strock

1976

HEAD COACH: John Ralston

PRESEASON (5- Day/Date	Score	W/L	Opponent	Location	Attend.	Temp.	Den. QB	Opp. QB
Sat., July 24	10-7	Ŵ	Detroit Lions	Fawcett Stadium	17.639	78°	Ramsev	Reed
,				(Canton, Ohio: Hall of Fam	e Game)			
Sat., July 31*	14-15	L	Chicago Bears	Mile High Stadium	22,495	73°	Hufnagel	Avellini
Sun., Aug. 8	7-17	L	San Francisco 49ers	Candlestick Park	40.052	65°	Ramsev	Bull
Sat., Aug. 14*	13-9	W	Dallas Cowboys	Texas Stadium	54,567	97°	Ramsev	Staubach
Sat., Aug. 21*	52-7	W	Seattle Seahawks	Mile High Stadium	22.887	84°	Ramsev	Zorn
at., Aug. 28*	21-17	W	St. Louis Cardinals	Busch Stadium	39,808	85°	Ramsey	Hart
Sun., Sept. 5	30-17	W	Minnesota Vikings	Mile High Stadium	52,129	87°	Ramsey	Tarkenton
,	146-89		9-		249,577			

REGULAR SEAS	REGULAR SEASON (9-5 overall / 2nd AFC West (5-2 Div.) / 6-1 home / 3-4 away)											
Day/Date	Score	W/L	Opponent `	Location	Attend.	Temp.	Den. QB	Opp. QB				
Sun., Sept. 12	7-17	L	Cincinnati Bengals	Riverfront Stadium	53,464	73°	Ramsey	Anderson				
Sun., Sept. 19	46-3	W	New York Jets	Mile High Stadium	62,519	58°	Ramsey	Namath				
Sun., Sept. 26	44-13	W	Cleveland Browns	Mile High Stadium	62,758	58°	Ramsey	Sipe				
Sun., Oct. 3	26-0	W	San Diego Chargers	Mile High Stadium	62,486	71°	Ramsey	Fouts				
Sun., Oct. 10	3-17	L	Houston Oilers	Astrodome	47,928	Ind.	Ramsey	Pastorini				
Sun., Oct. 17	10-17	L	Oakland Raiders	Mile High Stadium	63,241	69°	Ramsey	Stabler				
Sun., Oct. 24	35-26	W	Kansas City Chiefs	Arrowhead Stadium	57,961	43°	Ramsey	Livingston				
Sun., Oct. 31	6-19	L	Oakland Raiders	Oakland-Alameda County Coliseum	52,169	62°	Ramsey	Stabler				
Sun., Nov. 7	48-13	W	Tampa Bay Buccaneers	Mile High Stadium	62,503	57°	Ramsey	Spurrier				
Sun., Nov. 14	17-0	W	San Diego Chargers	San Diego Stadium	32,017	66°	Ramsey	Fouts				
Sun., Nov. 21	14-13	W	New York Giants	Mile High Stadium	62,961	40°	Ramsey	Morton				
Sun., Nov. 28	14-38	L	New England Patriots	Schaefer Stadium	61,128	56°	Ramsey	Grogan				
Sun., Dec. 5	17-16	W	Kansas City Chiefs	Mile High Stadium	57,995	34°	Penrose	Livingston				
Sun., Dec. 12	28-14	W	Chicago Bears	Soldier Field	44,459	30°	Penrose	Avellini				
	315-206				783,589							

BRONCOS IN THE HALL OF FAME GAME

The Broncos have played in three Hall of Fame Games in their history and own a 1-2 record in those preseason contests held at Fawcett Stadium in Canton, Ohio, as part of the Pro Football Hall of Fame induction ceremony weekend. In Hall of Fame Game action, Denver defeated Detroit 10-7 on July 24, 1976, lost to Detroit 14-3 on July 27, 1991, and lost to Washington 20-17 on Aug. 9, 2004.

285



1977 HEAD COACH: Red Miller PRESEASON (5-1) W/L Temp. Den OR Opp. QB Day/Date Score Opponent Location Attend Fri., Aug. 5* Sat., Aug. 13* Baltimore Colts Mile High Stadium Morton 14-8 40.059 Jones, B. w 79° Wells 15-St. Louis Cardinals Mile High Stadium 44.001 Weese Ŵ 78° Sat., Aug. 20' 10-2 Atlanta Falcons Atlanta-Fulton County Stadium 21,239 Penrose McQuilken Sun., Aug. 28* 24-28 Philadelphia Eagles Veterans Stadium 29,532 86° Jaworski Spurrier Fri., Sept. 2* 27-10 Seattle Seahawks 54,916 Ind. Morton Kinadome Zorn Sat., Sept. 10* W 36,441 66° Plunkett 20-0 San Francisco 49ers Candlestick Park Morton 110-55 226,188 REGULAR SEASON (12-2 overall / 1st AFC West (6-1 Div.) / 6-1 home / 6-1 away) Day/Date W/L Opponent Location Attend. Temp. 71° Den. QB Opp. QB Score Sun., Sept. 18 7-0 St. Louis Cardinals Mile High Stadium 75,002 Morton Sun., Sept. 25 26-6 Buffalo Bills Mile High Stadium 74,737 80° Morton Ferguson Sun., Oct. 2 24-13 W W W Seattle Seahawks Kinadome 53,108 Ind. Morton Mver 68° 62° 59° 67° Mile High Stadium 74 718 Sun., Oct. 9 23-7 Kansas City Chiefs Morton Livingston 30-7 Oakland-Alameda County Coliseum Sun., Oct. 16 Oakland Raiders 53,616 Morton Stabler W 24-13 54 395 Morton Sun Oct 23 Cincinnati Bengals Riverfront Stadium Reaves 14-24 Mile High Stadium 75 007 Sun Oct 30 Oakland Raiders Morton Stabler W 74.967 62° Sun Nov 6 21-7 Pittsburgh Steelers Mile High Stadium Morton Bradshaw 17-14 W San Diego Chargers San Diego Stadium 73° 52° Morton Sun Nov 13 45 211 Harris J Sun., Nov. 20 14-7 W Kansas City Chiefs Arrowhead Stadium 54,050 Morton Livingston 47° Sun., Nov. 27 27-13 Baltimore Colts Mile High Stadium 74,939 Morton Jones, B. 24-14 Sun., Dec. 4 Houston Oilers Astrodome 46.875 Ind. Morton Pastorini 17-9 W Mile High Stadium 64° Sun., Dec. 11 San Diego Chargers 74,905 Morton Fouts Sun., Dec. 18 6-14 Dallas Cowboys Texas Stadium 63.752 Morton Staubach 274-148 892,899 1977 AFC DIVISIONAL PLAYOFF GAME 34-21 W Pittsburgh Steelers Mile High Stadium 75.011 43° Morton Bradshaw 1977 AFC CHAMPIONSHIP GAME Oakland Raiders Mile High Stadium 74.982 18° Morton Stabler Sun., Jan. 1 SUPER BOWL XII Sun., Jan. 15 10-27 L Dallas Cowbovs Louisiana Superdome, New Orleans 75,583 Ind. Morton Staubach 1978 **HEAD COACH:** Red Miller PRESEASON (2-2) Den. QB Opp. QB Day/Date W/L Opponent Location Temp. Ind. Score ∆ttend Sat., Aug. 5* W Houston Oilers 48 027 Morton Astrodome Pastorini 919 Sat., Aug. 12* 14-21 Dallas Cowboys 74,619 Mile High Stadium Morton Staubach Sat., Aug. 19* W 829 23-13 Buffalo Bills Rich Stadium 18.301 Morton Johnson, K 13-24 75° Fri., Aug. 25* San Francisco 49ers Mile High Stadium 73,559 Morton Plunkett 67-70 214,506 REGULAR SEASON (10-6 overall / 1st AFC West (7-1 Div.) / 6-2 home / 4-4 away) Day/Date Score W/L Opponent Location Attend. Temp. Den. QB Opp. QB Sun., Sept. 3 Oakland Raiders Mile High Stadium 74.904 90° Morton Mon., Sept. 11* 9-12 Minnesota Vikings (OT) Metropolitan Stadium 46,508 79° Morton Tarkenton Sun., Sept. 17 27-14 W San Diego Chargers Mile High Stadium 74 983 70° Morton Fouts Sun., Sept. 24 23-17 W Kansas City Chiefs (OT) Arrowhead Stadium 60,593 83° Morton Livingston Sun., Oct. 1 28-7 Seattle Seahawks Mile High Stadium 74 989 839 Weese Zorn Sun., Oct. 8 0-23San Diego Chargers San Diego Stadium 50.077 73° 65° 75° Ind. Morton Fouts W 16-7 75,008 Mon., Oct. 16 Chicago Bears Mile High Stadium Penrose Avellini 54 057 Sun., Oct. 22 6-7 **Baltimore Colts** Memorial Stadium Morton Troup 20-17 w Sun., Oct. 29 Seattle Seahawks (OT) 62 948 Morton Kinadome 7orn Mile High Stadium 74.983 499 Robinson, M. 28-31 Sun Nov 5 New York Jets Penrose 70.856 489 Sun Nov 12 19-7 Cleveland Browns Cleveland Stadium Morton Sine W 35° Whitehurst Sun Nov 19 16-3 Green Bay Packers Mile High Stadium 74,965 Morton Thu., Nov. 23 14-17 Detroit Lions Silverdome 71.785 Ind. Morton Danielson W 52° 35° Sun., Dec. 3* 21-6 Oakland Raiders Oakland-Alameda County Coliseum 53.932 Morton Stabler 24-3 74,149 Sun., Dec. 10 Kansas City Chiefs Mile High Stadium Morton Livingston Sat., Dec. 16 17-21 Pittsburgh Steelers Mile High Stadium 74,104 35° Morton Bradshaw 1,067,693 1978 AFC DIVISIONAL PLAYOFF GAME Pittsburgh Steelers Three Rivers Stadium 48,921 33° Morton Bradshaw Sat., Dec. 30 10-33 1979 HEAD COACH: Red Miller PRESEASON (3-1) Day/Date W/L Opponent Location Attend. Temp. Den. QB Opp. QB Score Dallas Cowboys Texas Stadium 61,192 Sat., Aug. 4* 6-7 Weese Staubach Sat., Aug. 11* 13-6 W Washington Redskins Mile High Stadium 58,799 78° Morton Theismann Sat., Aug. 18* 21-0 San Francisco 49ers Candlestick Park 34,133 Penrose Montana Fri., Aug. 24* 20-17 W New England Patriots (OT) Mile High Stadium 75,103 69° Weese Grogan 229,227 60-30 REGULAR SEASON (10-6 overall / 2nd AFC West (4-4 Div.) / 6-2 home / 4-4 away) Day/Date Score W/L Opponent Location Attend. Temp. Den. QB Opp. QB Sun., Sept. 2 10-0 Cincinnati Bengals Mile High Stadium 74.788 85° Weese Anderson 839 Thu., Sept. 6* 9-13 Los Angeles Rams Mile High Stadium 74,884 Weese Haden Atlanta-Fulton County Stadium

Mile High Stadium

286

Oakland-Alameda County Coliseum

57,677

74,879

52 632

70°

819

72°

Weese

Weese

Weese

Bartkowski

Zorn

Stabler

Sun., Sept. 16

Sun., Sept. 23

Sun., Sept. 30

20-17

37-34 W

3-27 Atlanta Falcons (OT)

Seattle Seahawks

Oakland Raiders



REGULAR SEASON (8-8 overall / 4th AFC West (3-5 Div.) / 4-4 home / 4-4 away)

Dallas Cowboys

Philadelphia Eagles

San Diego Chargers

Cleveland Browns

Kansas City Chiefs

San Diego Chargers

New York Giants

Houston Oilers

New York Jets

Seattle Seahawks

Oakland Raiders

Oakland Raiders

Seattle Seahawks

Kansas City Chiefs

New England Patriots

Washington Redskins

W/I Onnonent

Day/Date

Sun., Sept. 7

Sun., Sept. 14

Sun., Sept. 21

Mon., Sept. 293

Mon., Oct. 13

Sun., Oct. 19

Sun Oct 26

Sun., Nov. 2

Sun., Nov. 9

Sun., Nov. 16

Sun., Nov. 23

Mon., Dec. 13

Sun., Dec. 7

Sun., Dec. 14

Sun., Dec. 21

HEAD COACH: Dan Reeves

Sun Oct 5

Score

6-27

41-20

13-30

14-23

19-16

20-17 W

17-23

14-9 W

16-20

20-13 W

31-24

36-20 W

14-31

21-24

25-17

310-323

3-9

W

Attend. Temn

70.307

74,919

74,970

59 602

81 065

74 657

74,459

67 598

74 717

51,435 72,114

73.274 34°

51,583

40.237

73.974

51,853

1,066,764

51°

699

63°

48°

689

69°

28

41°

65°

Ind.

Den. QB

Robinson

Robinson

Robinson

Robinson

Rohinson

Rohinson

Morton

Morton

Morton

Morton

Morton

Morton

Morton

Morton

Morton

Robinson

Opp. QB

Jaworski

White

Fouts

Sine

Fuller

Simms

Stabler

Fouts

Todd

Zorn

Zorn

Plunkett

Kenney

Plunkett

Grogan

Theismann

			DENV	ER 🤛 BR	ONCOS -			
Sun., Oct. 7 Sun., Oct. 14 Mon., Oct. 22* Sun., Oct. 28	7-0 24-10 7-42 20-3	W W L	San Diego Chargers Kansas City Chiefs Pittsburgh Steelers Kansas City Chiefs	Mile High Stadium Arrowhead Stadium Three Rivers Stadium Mile High Stadium	74,997 74,292 49,699 74,908	85° 59° 70° 62°	Weese Morton Morton Morton	Fouts Fuller Bradshaw Livingston
Sun., Nov. 4 Sun., Nov. 11 Sun., Nov. 18 Sun., Nov. 25	10-3 45-10 38-28 10-14	W W W L	New Orleans Saints New England Patriots San Francisco 49ers Oakland Raiders	Mile High Stadium Mile High Stadium Candlestick Park Mile High Stadium	74,482 74,379 42,910 74,186	48° 39° 62° 40°	Morton Morton Morton Morton	Manning, A. Grogan DeBerg Stabler
Sun., Dec. 2 Sat., Dec. 8 Mon., Dec. 17*	19-16 23-28 7-17 289-262	W L L	Buffalo Bills Seattle Seahawks San Diego Chargers	Rich Stadium Kingdome San Diego Stadium	37,886 60,038 51,906 1,024,543	24° Ind. 68°	Morton Morton Morton	Ferguson Zorn Fouts
1979 AFC WILD Sun., Dec. 23	CARD PL 7-13	AYOFF L	GAME Houston Oilers	Astrodome	48,776	Ind.	Morton	Pastorini
				1980				
HEAD COACH: R								
PRESEASON (2-Day/Date Sat., Aug. 9* Sat., Aug. 16* Sat., Aug. 23* Sat., Aug. 30*	Score 17-6 6-9 13-26 38-0 74-41	W/L W L L W	Opponent Cincinnati Bengals New York Giants Los Angeles Rams Green Bay Packers	Location Mile High Stadium Giants Stadium Mile High Stadium Lambeau Field	Attend. 67,532 30,904 73,946 53,060 225,442	Temp. 78° 73° 78° 72°	Den. QB Robinson Morton Robinson Robinson	Opp. QB Anderson Simms Haden Dickey

Location

Veterans Stadium

Mile High Stadium

Mile High Stadium

Schaefer Stadium

Cleveland Stadium

Mile High Stadium

Mile High Stadium

Mile High Stadium

San Diego Stadium

Mile High Stadium

Mile High Stadium

Arrowhead Stadium

Mile High Stadium

Kingdome

Oakland-Alameda County Coliseum

Giants Stadium

DDECEACON (O	0)							
PRESEASON (2 Day/Date Fri., Aug. 7*	Score 7-33	W/L L	Opponent New York Jets	Location Mile High Stadium	Attend. 63.644	Temp. 75°	Den. QB Robinson	Opp. QB Todd
Sat., Aug. 15*	14-24	Ĺ	Miami Dolphins	Orange Bowl	41.502	82°	Morton	Woodlev
Sat., Aug. 13	17-7	w	Green Bay Packers	Mile High Stadium	72.450	66°	Morton	Dickey
Sat., Aug. 22*	24-20	W	Cincinnati Bengals	Riverfront Stadium	41.713	74°	Morton	Anderson
5at., Aug. 25	62-84	vv	Omominati Dengais	THIVETHUM Staulam	219,309	74	WIGHTOH	Allucisuli
REGULAR SEAS	ON (10-6	overa	II / 2nd AFC West (5-3 Div	.) / 8-0 home / 2-6 away)				
Day/Date	Score	W/L	Opponent `	Location	Attend.	Temp.	Den. QB	Opp. QB
Sun., Sept. 6	9-7	W	Oakland Raiders	Mile High Stadium	74,796	74°	Morton	Plunkett
Sun., Sept. 13	10-13	L	Seattle Seahawks	Kingdome	58,513	Ind.	Morton	Zorn
Sun., Sept. 20	28-10	W	Baltimore Colts	Mile High Stadium	74,804	84°	Morton	Jones, B.
Sun., Sept. 27	42-24	W	San Diego Chargers	Mile High Stadium	74,844	82°	Morton	Fouts
Sun., Oct. 4	17-0	W	Oakland Raiders	Oakland-Alameda County Coliseum	51,035	60°	Morton	Plunkett
Sun., Oct. 11	27-21	W	Detroit Lions	Mile High Stadium	74,816	79°	Morton	Komlo
Sun., Oct. 18	14-28	L	Kansas City Chiefs	Arrowhead Stadium	74,672	55°	Morton	Kenney
Sun., Oct. 25	7-9	L	Buffalo BilÍs	Rich Stadium	77,757	56°	Morton	Ferguson
Mon., Nov. 2*	19-17	W	Minnesota Vikings	Mile High Stadium	74,834	48°	Morton	Kramer
Sun., Nov. 8	23-20	W	Cleveland Browns (OT)	Mile High Stadium	74,859	48°	Morton	Sipe
Sun., Nov. 15	24-7	W	Tampa Bay Buccaneers	Tampa Stadium	64,518	69°	Morton	Williams, D
Sun., Nov. 22	21-38	L	Cincinnati Bengals	Riverfront Stadium	57,207	32°	DeBerg	Anderson
Sun., Nov. 29	17-34	L	San Diego Chargers	Jack Murphy Stadium	51,533	66°	Morton	Fouts
Sun., Dec. 6	16-13	W	Kansas City Chiefs	Mile High Stadium	74,744	68°	Morton	Fuller
Sun., Dec. 13	23-13	W	Seattle Seahawks	Mile High Stadium	74,527	45°	Morton	Krieg
Sun., Dec. 20	24-35	L	Chicago Bears	Soldier Field	40,125	14°	Morton	Evans, V.
	321-289)	•	-	1.073.636			

DID YOU KNOW?

The Broncos own a 15-11 (.577) record when facing a team coming off its bye week since the 1990 season when the bye was first introduced by the NFL.





HEAD	OO AOII.	Dan Reeves	

PRESEASON (4	-0)							
Day/Date	Score	W/L	Opponent	Location	Attend.	Temp.	Den. QB	Opp. QB
Sat., Aug. 14*	33-20	W	Los Angeles Rams	Anaheim Stadium	57,482	69°	DeBerg	Jones, B.
Sat., Aug. 21*	17-14	W	Miami Dolphins	Mile High Stadium	74,465	79°	Morton	Strock
Sat., Aug. 28*	27-17	W	Minnesota Vikings	Mile High Stadium	73,371	85°	Morton	Wilson, W.
Sat., Sept. 4*	20-13	W	New York Jets	Giants Štadium	43,820	65°	Morton	Todd
	97-64				249,138			
REGULAR SEAS	ON (2-7 o	verall	/ 12th in Conference (0-6	vs. Div. Opp.) / 1-4 home / 1-3 aw	ay)			
Day/Date	Score	W/L	Opponent	Location	Attend.	Temp.	Den. QB	Opp. QB
Sun., Sept. 12	3-23	L	San Diego Chargers	Mile High Stadium	73,564	56°	Morton	Fouts
Sun., Sept. 19	24-21	W	San Francisco 49ers	Mile High Stadium	73,899	65°	Morton	Montana
	—57-day	player	strike cancels or postpon					
Sun., Sept. 26			ayers' strike	at New Orleans				
Sun., Oct. 3	cance	eled/pla	ayers' strike	Pittsburgh				
Sun., Oct. 10			ayers' strike	at N.Y. Jets				
Sun., Oct. 17			ayers' strike	at Houston				
Sun., Oct. 24			ayers' strike	Los Angeles Raiders				
Sun., Oct. 31			ayers' strike	Buffalo				
Sun., Nov. 7			players' strike	at Seattle (rescheduled for Jan. 2))			
Sun., Nov. 14		eled/pla	ayers' strike	at Kansas City				
Sun., Nov. 21	10-17	L	Seattle Seahawks	Mile High Stadium	73,916	48°	Morton	Zorn
Sun., Nov. 28	20-30	Ļ	San Diego Chargers	Jack Murphy Stadium	47,629	68°	DeBerg	Fouts
Sun., Dec. 5	27-34	L	Atlanta Falcons	Mile High Stadium	73,984	46°	DeBerg	Bartkowski
Sun., Dec. 12	27-24	W	Los Angeles Rams	Anaheim Stadium	48,112	77°	DeBerg	Ferragamo
Sun., Dec. 19	16-37	L	Kansas City Chiefs	Mile High Stadium	74,192	55°	DeBerg	Kenney
Sun., Dec. 26	10-27	L	Los Angeles Raiders	L.A. Coliseum	44,160	68°	DeBerg	Plunkett
Sun., Jan. 2	11-13	L	Seattle Seahawks	Kingdome	43,145	Ind.	Herrmann	Zorn
	148-226				552,601			

1983

HEAD COACH: Dan Reeves

PRESEASON (3- Day/Date Fri., Aug. 5* Sat., Aug. 13* Sat., Aug. 20* Fri., Aug. 26*	Score 10-7 21-10 19-10 3-34 53-61	W/L W W W L	Opponent Seattle Seahawks Atlanta Falcons Cleveland Browns Minnesota Vikings	Location Mile High Stadium Mile High Stadium Mile High Stadium Hubert H. Humphrey Metrodome	Attend. 53,887 73,199 73,244 59,435 259,765	Temp. 70° 66° 82° Ind.	Den. QB DeBerg DeBerg DeBerg Elway	Opp. QB Zorn Bartkowski McDonald Kramer
	ON (9-7 o	verall	/ 3rd AFC West (3-5 Div.)	/ 6-2 home / 3-5 away)				
Day/Date Sun., Sept. 4 Sun., Sept. 18 Sun., Sept. 18 Sun., Sept. 18 Sun., Sept. 25 Sun., Oct. 2 Sun., Oct. 9 Sun., Oct. 16 Sun., Oct. 30 Sun., Oct. 30 Sun., Nov. 6 Sun., Nov. 13 Sun., Nov. 20 Sun., Nov. 27 Sun., Dec. 4 Sun., Dec. 18	Score 14-10 17-10 10-13 7-22 14-31 26-14 24-17 14-6 27-24 19-27 20-22 38-27 7-31 27-6 21-19 17-48 302-327		Opponent Pittsburgh Steelers Baltimore Cotts Philadelphia Eagles Los Angeles Raiders Chicago Bears Houston Oilers Cincinnati Bengals San Diego Chargers Kanasa City Chiefs Seattle Seahawks Los Angeles Raiders Seattle Seahawks San Diego Chargers Cincinnati Bengals Seattle Seahawks Los Angeles Raiders Seattle Seahawks San Diego Chargers Cleveland Browns Baltimore Cotts Kansas City Chiefs	Location Three Rivers Stadium Memorial Stadium Mile High Stadium Mile High Stadium Mile High Stadium Soldier Field Astrodome Mile High Stadium Mile High Stadium Mile High Stadium Mile High Stadium Kingdome L.A. Coliseum Mile High Stadium Jack Murphy Stadium Mile High Stadium Mile High Stadium Mile High Stadium Mile High Stadium Arrowhead Stadium	Attend. 58,233 52,613 74,202 74,289 58,210 44,209 74,305 74,581 74,640 61,189 74,710 43,650 70,912 74,854 11,377 973,188	79° 79° 79° 73° 76° 73° Ind. 55° 76° 72° Ind. 71° 50° 68° 43° 44° 0°	Den. QB Elway Elway Elway Elway Elway DeBerg DeBerg DeBerg DeBerg DeBerg DeBerg Elway Kubiak Elway Elway Elway Elway Elway	Opp. QB Stoudt Pagel Jaworski Plunkett McMahon Nielsen Schoenert Luther Kenney Krieg Plunkett Krieg Fouts Sipe Pagel Kenney
1983 AFC WILD		AYOFF						
Sat., Dec. 24	7-31	L	Seattle Seahawks	Kingdome	64,275	Ind.	DeBerg	Krieg

1984

Location

HEAD COACH: Dan Reeves

PRESEASON	(3-1)	
Day/Date	Score	W/L
Sat Aun 4*	13-16	Ĺ

Sat., Aug. 4* Sat., Aug. 11* Sat., Aug. 18* Fri., Aug. 24*	13-16 21-20 31-0 24-13 89-49	W W W	Washington Redskins San Francisco 49ers Indianapolis Colts Atlanta Falcons	Mile High Stadium Mile High Stadium Mile High Stadium Atlanta-Fulton County Stadium	31,716 70,211 68,951 30,988 201,866	65° 85° 75° 80°	Elway Elway Elway Elway	Theismann Montana Pagel Moroski
REGULAR SEASO	N (13-3	overal	/ 1st AFC West (6-2 Div.)	/ 7-1 home / 6-2 away)				
Day/Date	Score	W/L	Opponent	Location	Attend.	Temp.	Den. QB	Opp. QB
Sun., Sept. 2	20-17	W	Cincinnati Bengals	Mile High Stadium	74,178	75°	Elway	Anderson
Sun., Sept. 9	0-27	L	Chicago Bears	Soldier Field	54,335	69°	Kubiak	McMahon
Sun., Sept. 16*	24-14	W	Cleveland Browns	Cleveland Stadium	61,980	52°	Elway	McDonald
Sun., Sept. 23	21-0	W	Kansas City Chiefs	Mile High Stadium	74,263	84°	Elway	Blackledge
Sun., Sept. 30	16-13	W	Los Angeles Raiders	Mile High Stadium	74,833	69°	Elway	Plunkett
Sun., Oct. 7	28-7	W	Detroit Lions	Silverdome	55,836	Ind.	Elway	Danielson
Mon., Oct. 15*	17-14	W	Green Bay Packers	Mile High Stadium	62,546	29°	Elway	Dickey
Sun., Oct. 21	37-7	W	Buffalo Bills	Rich Stadium	31,204	70°	Elway	Ferguson
Sun., Oct. 28	22-19	W	Los Angeles Raiders (OT)	L.A. Coliseum	91,020	68°	Kubiak	Wilson, M.

288

- DENVER



BRONCOS -

				Y				
Sun., Nov. 4 Sun., Nov. 11 Sun., Nov. 18 Sun., Nov. 25 Sun., Dec. 2 Sun., Dec. 9 Sat., Dec. 15	26-19 16-13 42-21 24-27 13-16 16-13 31-14 353-241	W W L L W	New England Patriots San Diego Chargers Minnesota Vikings Seattle Seahawks Kansas City Chiefs San Diego Chargers Seattle Seahawks	Mile High Stadium Jack Murphy Stadium Mile High Stadium Mile High Stadium Arrowhead Stadium Mile High Stadium Kingdome	74,908 53,162 74,716 74,922 38,494 74,867 64,411 1,032,737	54° 69° 52° 47° 28° 59° Ind.	Elway Elway Elway Elway Elway Elway	Eason Fouts Kramer Krieg Kenney Luther Krieg
1984 AFC DIVIS Sun., Dec. 30	17-24	YOFF L	GAME Pittsburgh Steelers	Mile High Stadium	74,981	52°	Elway	Malone

1985

HEAD COACH: D	an Reeve	S						
PRESEASON (2- Day/Date	-2) Score	W/L	Opponent	Location	Attend.	Temp.	Den. QB	Opp. QB
Sat., Aug. 10*	20-30	L	New York Giants	Mile High Stadium	49.374	81°	Elway	Rutledge
Mon., Aug. 19*	20-30	W	San Francisco 49ers	Candlestick Park	55.425	65°	Elway	Montana
Sat., Aug. 24*	20-3	W	Indianapolis Colts	Mile High Stadium	71.406	79°	Elway	Schlichter
Fri., Aug. 30*	9-13	Ľ	Minnesota Vikings	Mile High Stadium	69.373	88°	Stankavage	Kramer
111., Aug. 00	69-59	_	Willings Vikings	wille riigii otaalaiii	245,578	00	Otankavago	Maillei
REGULAR SEAS			II / 2nd AFC West (5-3 Div.					
Day/Date	Score	W/L	Opponent	Location	Attend.	Temp.	Den. QB	Opp. QB
Sun., Sept. 8	16-20	L	Los Angeles Rams	Anaheim Stadium	52,522	86°	Elway	Brock
Sun., Sept. 15	34-23	W	New Orleans Saints	Mile High Stadium	74,488	81°	Elway	Wilson, D.
Sun., Sept. 22	44-28	W	Atlanta Falcons	Atlanta-Fulton County Stadium	37,903	80°	Elway	Bartkowski
Sun., Sept. 29	26-30	L	Miami Dolphins	Mile High Stadium	73,614	29°	Elway	Marino
Sun., Oct. 6	31-20	W	Houston Oilers	Mile High Stadium	74,699	74°	Elway	Moon
Sun., Oct. 13	15-10	W	Indianapolis Colts	Hoosier Dome	60,128	Ind.	Elway	Pagel
Sun., Oct. 20	13-10	W	Seattle Seahawks (OT)	Mile High Stadium	74,899	67°	Elway	Krieg
Sun., Oct. 27	30-10	W	Kansas City Chiefs	Arrowhead Stadium	68,248	70°	Elway	Kenney
Sun., Nov. 3	10-30	L	San Diego Chargers	Jack Murphy Stadium	57,312	75°	Elway	Fouts
Mon., Nov. 11*	17-16	W	San Francisco 49ers	Mile High Stadium	73,173	20°	Elway	Montana
Sun., Nov. 17	30-24	W	San Diego Chargers (OT)	Mile High Stadium	74,376	41°	Elway	Fouts
Sun., Nov. 24	28-31	L	Los Angeles Raiders (OT)		63,161	63°	Elway	Wilson, M.
Sun., Dec. 1	31-23	W	Pittsburgh Steelers	Three Rivers Stadium	56,797	55°	Elway	Woodley
Sun., Dec. 8	14-17	L	Los Angeles Raiders (OT)		75,042	36°	Elway	Wilson, M.
Sat., Dec. 14	14-13	W	Kansas City Chiefs	Mile High Stadium	69,209	51°	Elway	Blackledge
Fri., Dec. 20*	27-24	W	Seattle Seahawks	Kingdome	56,283	Ind.	Elway	Krieg
	380-329	1			1,041,854			

1986

HFAD	CO	ACH:	Dan	Reeve

PRESEASON (2- Day/Date Sat., Aug. 9* Sat., Aug. 16* Sat., Aug. 23* Fri., Aug. 29*	Score 7-10 27-29 14-9 19-10 67-48	W/L L L W	Opponent New Orleans Saints Minnesota Vikings San Francisco 49ers Los Angeles Rams	Location Mile High Stadium Metrodome Mile High Stadium Mile High Stadium	Attend. 47,408 53,193 73,592 71,737 245,930	Temp. 73° Ind. 67° 84°	Den. QB Elway Elway Elway Elway	Opp. QB Hebert Kramer Kemp Dils
REGULAR SEAS(Day/Date Sun, Sept. 7 Mon, Sept. 15* Sun, Sept. 21 Sun, Sept. 28 Sun, Oct. 20* Sun, Oct. 20* Sun, Oct. 20 Sun, Nov. 2 Sun, Nov. 2 Sun, Nov. 3 Sun, Nov. 3 Sun, Nov. 3 Sun, Nov. 3 Sun, Nov. 3 Sun, Nov. 3 Sun, Sov. 23 Sun, Nov. 3 Sun, Sov. 23 Sun, Sov. 23 Sun, Nov. 3 Sun, Sov. 23 Sun, Sov. 24 Sun, Sov. 25 Sun, Sov. 25	N (11-5 Score 38-36 21-10 33-7 27-20 29-14 31-14 10-22 20-13 21-10 3-9 38-17 31-39 34-28 10-37 31-30 16-41 37-31-31	W/L W W W L W L W L W L	/ 1st AFC West (5-3 Div. Opponent Los Angeles Raiders Pittsburgh Steelers Philadelphia Eagles New England Patriots Dallas Cowboys San Diego Chargers New York Jets Seattle Seahawks Los Angeles Raiders San Diego Chargers Kansas City Chiefs New York Giants Cincinnati Bengals Kansas City Chiefs Washington Redskins Seattle Seahawks) / 7-1 home / 4-4 away) Location Mile High Stadium Three Rivers Stadium Veterans Stadium Wile High Stadium Mile High Stadium Mile High Stadium Giants Stadium Giants Stadium Mile High Stadium	Attend. 75,695 57,305 63,839 75,804 76,082 55,662 73,759 76,089 90,153 75,012 75,716 58,705 47,019 75,905 63,697 1,178,074	74° 74° 72° 65° 59° 70° 51° 66° 81° 44° 62° 50° 31° 45° 53° Ind.	Den. QB Elway	Opp. QB Wilson, M Malone Jaworski Eason Pelluer Fouts Ryan Krieg Wilson, W Flick Kenney Simms Esiason Blackledg Schroede Krieg
1986 AFC DIVISI Sun., Jan. 4	ONAL PL 22-17	AYOFF W	GAME New England Patriots	Mile High Stadium	75,262	65°	Elway	Eason
1986 AFC CHAM Sun., Jan. 11	PIONSHI 23-20	P GAMI W	E Cleveland Browns (OT)	Cleveland Stadium	79,973	30°	Elway	Kosar
SUPER BOWL XX Sun., Jan. 25	20-39	L	New York Giants	Rose Bowl, Pasadena, Calif.	101,063	76°	Elway	Simms

DID YOU KNOW?

The Broncos wrapped up their fifth decade of football in 2009, compiling a 93-67 (.581) record from 2000-09. Denver is the only team in the NFL to register at least 90 regular-season wins in each of the last three decades.





				1987				
HEAD COACH: Da	n Reeves							
PRESEASON (3-2 Day/Date	Score 27-28	W/L	Opponent Dans	Location	Attend.	Temp. 64°	Den. QB	Opp. QB
Sun., Aug. 9 Sat., Aug. 15*	20-14	L W	Los Angeles Rams Green Bay Packers	Wembley Stadium (London, England; American Bo Sun Devil Stadium	72,786 owl) 67,500	98°	Elway Elway	Everett Fusina
Mon., Aug. 24*	31-28	W	Miami Dolphins	(Tempe, Ariz.) Mile High Stadium	74,288	61°	Elway	Strock
Sat., Aug. 29* Thu., Sept. 3*	24-20 17-27 119-117	W L	Los Angeles Rams Minnesota Vikings	Anaheim Stadium Mile High Stadium	54,254 74,081 342,909	72° 83°	Elway Elway	Everett Wilson, W.
				.) / 7-1 home / 3-3-1 away)		Tomo	Don OB	Onn OB
Day/Date Sun., Sept. 13 Sun., Sept. 20 Mon., Sept. 28*	Score 40-17 17-17	W/L W T	Opponent Seattle Seahawks Green Bay Packers (OT)	Location Mile High Stadium Milwaukee County Stadium at Cleveland	Attend. 75,999 50,624	Temp. 85° 58°	Den. QB Elway Elway	Opp. QB Krieg Fusina
Sun., Oct. 4 Mon., Oct. 12*	10-40 30-14	L W	yers' strike †Houston Oilers †Los Angeles Raiders	Mile High Stadium Mile High Stadium	38,494 61,230	81° 67°	Karcher Karcher	Pease Evans, V.
Sun., Oct. 18	26-17	W	†Kansas City Chiefs †"Replacement Games"	Arrowhead Stadium	20,296	71°	Karcher	Hudson
Mon., Oct. 26* Sun., Nov. 1	27-34 34-0	L W	Minnesota Vikings Detroit Lions	Metrodome Mile High Stadium	51,011 75,172	Ind. 67°	Elway Elway	Wilson, W. Long
Sun., Nov. 8 Mon., Nov. 16*	14-21 31-29	L W	Buffalo Bills Chicago Bears	Rich Stadium Mile High Stadium	63,698 75,783	53° 22°	Elway Elway	Kelly McMahon
Sun., Nov. 22	23-17	W	Los Angeles Raiders	L.A. Coliseum	61,318	72°	Elway	Wilson, M.
Sun., Nov. 29 Sun., Dec. 6	31-17 31-20	W	San Diego Chargers New England Patriots	Jack Murphy Stadium Mile High Stadium	61,880 75,795	68° 58°	Elway Elway	Fouts Ramsey, T.
Sun., Dec. 13*	21-28	L	Seattle Seahawks	Kingdome	61,759	Ind.	Elway	Krieg
Sat., Dec. 19	20-17	W	Kansas City Chiefs	Mile High Stadium	75,053 37,500	35° 20°	Elway	Kenney
	24-0 379-288		San Diego Chargers	Mile High Stadium	869,301	20	Elway	Hermmann
Sun., Jan. 10	34-10	W	Houston Oilers	Mile High Stadium	75,440	45°	Elway	Moon
1987 AFC CHAMP Sun., Jan. 17 SUPER BOWL XX	38-33	W	Cleveland Browns	Mile High Stadium	76,197	44°	Elway	Kosar
Sun., Jan. 31	10-42	L	Washington Redskins	Jack Murphy Stadium, San Die	go 73,302	61°	Elway	Williams, D.
				1988				
HEAD COACH : Da	n Reeves							
PRESEASON (3-1)_					_		
Day/Date Wed., Aug. 3*	Score 40-31	W/L W	Opponent Los Angeles Rams	Location Anaheim Stadium	Attend. 43,978	Temp. 70°	Den. QB Elway	Opp. QB Everett
Sat., Aug. 13*	34-24	W	San Francisco 49ers	Mile High Stadium	75,067	87°	Elway	Young
Fri., Aug. 19* Thu., Aug. 25*	13-16 21-20	L W	Miami Dolphins (OT) Indianapolis Colts	Joe Robbie Stadium Mile High Stadium	49,795 73,957	81° 81°	Elway Elway	Marino Hogeboom
ma., nag. 20	108-91	••	maianapono cono	Willo riigii Ottalaili	242,797	01	Liway	riogoboom
	N (8-8 o Score	verall / W/L	/ 2nd AFC West (3-5 Div.) / Opponent	' 6-2 home / 2-6 away) Location	Attend.	Tomn	Den. QB	Onn OP
Day/Date Sun., Sept. 4	14-21	L	Seattle Seahawks	Mile High Stadium	75,986	Temp. 77°	Elway	Opp. QB Krieg
Sun., Sept. 11	34-3 13-20	W L	San Diego Chargers	Mile High Stadium	75,359	78° 73°	Elway	Laufenberg
Sun., Sept. 18 Mon., Sept. 26*	27-30	Ĺ	Kansas City Chiefs Los Angeles Raiders (OT)	Arrowhead Stadium Mile High Stadium	63,268 75,964	81°	Elway Elway	DeBerg Schroeder
Sun., Oct. 2	12-0	W	San Diego Chargers	Jack Murphy Stadium	55,763	71°	Elway	Laufenberg
Sun., Oct. 9 Sun., Oct. 16	16-13 30-14	W	San Francisco 49ers (OT) Atlanta Falcons	Candlestick Park Mile High Stadium	61,711 75,287	74° 77°	Elway Elway	Montana Dils
Sun., Oct. 23	21-39	Ļ	Pittsburgh Steelers	Three Rivers Stadium	49,811	50°	Kubiak	Blackledge
Mon., Oct. 31* Sun., Nov. 6	23-55 17-11	L W	Indianapolis Colts Kansas City Chiefs	Hoosier Dome Mile High Stadium	60,544 74,227	Ind. 63°	Elway Elway	Chandler Kenney
Sun., Nov. 13	30-7	W	Cleveland Browns	Mile High Stadium	75,806	68°	Elway	Kosar
Sun., Nov. 20 Sun., Nov. 27	0-42 35-24	L W	New Orleans Saints Los Angeles Rams	Superdome Mile High Stadium	68,075 74,141	Ind. 31°	Elway Elway	Hebert Everett
Sun., Dec. 4	20-21	L	Los Angeles Raiders	L.A. Coliseum	65,561	72°	Elway	Schroeder
Sun., Dec. 11* Sat., Dec. 17	14-42 21-10	L W	Seattle Seahawks New England Patriots	Kingdome Mile High Stadium	62,838 70,910	Ind. 50°	Elway Elway	Krieg Eason
	327-352		Now England Factors	willo riigii ottalaiii	1,085,251	00	Liway	Luoon
HEAD COACH: Da	n Reeves			1989				
PRESEASON (2-2 Day/Date	Score	W/L	Opponent	Location	Attend.	Temp.	Den. QB	Opp. QB
Sat., Aug. 12*	17-13	W	Los Angeles Rams	Mile High Stadium	70,049	65°	Elway	Everett
Sat., Aug. 19* Sat., Aug. 26*	17-35 24-21	L W	San Francisco 49ers Dallas Cowboys (OT)	Candlestick Park Mile High Stadium	58,641 74,076	68° 83°	Karcher Elway	Montana Aikman
Sat., Sept. 2*	34-38 92-107	L	Indianapolis Colts	Hoosier Dome	55,128 257,894	Ind.	Elway	Chandler
	N (11-5 o Score	verall W/L	/ 1st AFC West (6-2 Div.)		Attand	Torre	Don OB	Onn OP
Day/Date Sun., Sept. 10	34-20	W	Opponent Kansas City Chiefs	Location Mile High Stadium	Attend. 74,284	Temp. 64°	Den. QB Elway	Opp. QB DeBerg
Mon., Sept. 18*	28-14	144			70 170	000	Fluori	
Sun., Sept. 24	31-21	W	Buffalo Bills Los Angeles Raiders	Rich Stadium Mile High Stadium	78,176 75,754	60° 80°	Elway Elway	Kelly Schroeder

DENVER BRONCOS

				1 1 2 1 2 1 1 1 1 1 1 1 1 1 1 1 1 1 1 1				
Sun, Oct. 8 11 Sun, Oct. 15 Sun, Oct. 22 2: Sun, Oct. 29 2: Sun, Nov. 5 11 Mon, Nov. 20* 14 Sun, Nov. 26 15 Sun, Dec. 3 15 Sun, Dec. 10 5 Sun, Dec. 16 5 Sun, Dec. 24 11	6-10 \\ 14-3 \\ 4-21 \\ 4-28 \\ 34-7 \\ 6-13 \\ 4-10 \\ 1-14 \\ 3-16 \\ 7-14 \\ 37-0 \\	L W W L W W L L W L	Cleveland Browns San Diego Chargers Indianapolis Colts Seattle Seahawks (OT) Philadelphia Eagles Pittsburgh Steelers Kansas City Chiefs Washington Redskins Seattle Seahawks Los Angeles Raiders (OT) New York Giants Phoenix Cardinals San Diego Chargers	Cleveland Stadium Mile High Stadium Arrowhead Stadium RFK Stadium Mile High Stadium L.A. Coliseum Mile High Stadium Sun Devil Stadium Jack Murphy Stadium	78,637 75,222 74,680 62,353 75,065 74,739 76,245 52,975 75,117 87,560 63,283 56,071 50,524	70° 72° 50° Ind. 42° 55° 57° 66° 61° 78° 23° 59° 73°	Elway Elway Elway Elway Elway Elway Kubiak Elway Elway Elway Elway Elway	Kosar McMahon Trudeau Krieg Cunninghan Brister Pelluer Rypien Stouffer Beuerlein Simms Rosenbach Tolliver
1989 AFC DIVISION	AL PLAY	OFF (GAME Pittsburgh Steelers	Mile High Stadium	75,477	55°	Elwav	Brister
1989 AFC CHAMPIO		GAME	•	Mile High Stadium	76,046	53°	Elway	Kosar
SUPER BOWL XXIV		L	San Francisco 49ers	Louisiana Superdome, New Orlean		Ind.	Elway	Montana
Juli., Jali. 20	0-00	_	Jan Francisco 45615	1990	15 72,919	IIIu.	Liway	IVIUIIIaiia
HEAD COACH: Dan F	Reeves			1990				
Sun., Aug. 5 Sat., Aug. 11* Mon., Aug. 20* Sat., Aug. 25* 10	10-7 \ 16-7 \ 4-27 6-17	V/L W W L L	Opponent Seattle Seahawks Indianapolis Colts San Francisco 49ers Miami Dolphins	Location Tokyo Dome (Tokyo, Japan; American Bowl, Hossier Dome Mile High Stadium Joe Robbie Stadium	51,044 74,164 44,897	Ind. 78° 80°	Elway Elway Elway	Trudeau Montana Marino
9	1-72 (5-11 o v	W verall	Phoenix Cardinals / 5th AFC West (3-5 Div.)	Mile High Stadium / 4-4 home / 1-7 away)	71,082 290,014	71°	Elway	Rosenbach
Day/Date Sun, Sept. 9 Sun, Sept. 9 Sun, Sept. 17* 2 Sun, Sept. 30 3 Sun, Sept. 30 4 Sun, Oct. 14 1 Sun, Oct. 24 Sun, Nov. 4* 2 Sun, Nov. 14 Sun, Nov. 18 Sun, Nov. 18 Sun, Dec. 2 2 Sun, Dec. 30 Su	9-14 4-23 4-31	W U W U L L L L L L L L L L	Opponent Los Angeles Raiders Kansas City Chiefs Seattle Seahawks (OT) Buffalo Bills Cleveland Browns Pittsburgh Steelers Indianapolis Colts Minnesota Vikings San Diego Chargers Chicago Bears (OT) Detroit Lions Los Angeles Raiders Kansas City Chiefs San Diego Chargers Seattle Seahawks Green Bay Packers	Location L.A. Coliseum Mile High Stadium Hoosier Dome Metrodome Jack Murphy Stadium Mile High Stadium Silverdome Mile High Stadium Silverdome Mile High Stadium Mile High Stadium Mile High Stadium Kingdome Mile High Stadium Kingdome Mile High Stadium	Attend. 54,206 74,290 74,391 74,285 29,857 75,013 59,557 75,013 73,896 74,162 74,347 64,919 55,845 46,943 1,071,128	7emp. 94° 63° 72° 60° 35° 58° Ind. Ind. 85° 61° Ind. 35° 1nd. 35° 1nd. 35° 1nd.	Den. QB Elway	Opp. QB Schroeder DeBerg Krieg Kosar Brister Trudeau Gannon Tolliver Haggliano Schroeder DeBerg Tolliver Krieg Dilweg
HEAD COACH: Dan F	Reeves			1771				
PRESEASON (2-3) Day/Date S Sat., July 27 Fri., Aug. 2* Wed., Aug. 7* Mon., Aug. 19* 2: Fri., Aug. 23*	Score W 3-14 10-3 \ 6-24 1-13 \	V/L L W L W	Opponent Detroit Lions Indianapolis Colts San Francisco 49ers Miami Dolphins Phoenix Cardinals	Location Canton, Ohio (Hall of Fame) Mile High Stadium Candlestick Park Mile High Stadium Sun Devil Stadium	Attend. 23,815 75,375 54,170 72,555 38,372 264,287	Temp. 69° 62° 75° 66° 102°	Den. QB Elway Elway Elway Elway Elway	Opp. QB Peete George Young Marino Tupa
		erall V/L	/ 1st AFC West (5-3 Div.) / Opponent	/ 7-1 home / 5-3 away) Location	Attend.	Temp.	Den. QB	Opp. QB
Sun, Sept. 1 4 5 5 5 5 5 5 5 5 5 5 5 5 5 5 5 5 5 5	5-14 \\ 3-16 \\ 6-10 \\ 7-19 \\ 13-6 \\ 4-42 \\ 9-16 \\ 0-13 \\ 0-13 \\ 0-13 \\ 17-7 \\ 4-20 \\ 17-7 \\ 4-19 \\ 4-235	W L W W L W L W L W W W	Cincinnati Bengals Los Angeles Raiders Seattle Seahawks San Diego Chargers Minnesota Vikings Houston Oilers Kansas City Chiefs New England Patriots Pittsburgh Steelers Los Angeles Raiders Kansas City Chiefs Seattle Seahawks New England Patriots Cieveland Browns Phoenix Cardinals San Diego Chargers	Mile High Stadium L.A. Coliseum Mile High Stadium Mile High Stadium Mile High Stadium Metrodome Astrodome Mile High Stadium Foxboro Stadium Foxboro Stadium Mile High Stadium Mile High Stadium Mile High Stadium Arrowhead Stadium Kingdome Mile High Stadium	72,855 48,569 74,152 73,258 55,031 59,145 75,866 43,994 70,973 75,896 74,661 60,430 67,116 73,539 74,098 51,449 1,053,275	79° 64° 57° Ind. Ind. 64° 76° 23° 46° 59° Ind. 23° 46° 59°	Elway Elway Elway Elway Elway Elway Elway Elway Elway Elway Elway Elway Elway Elway Elway Elway Elway	Siason Schroeder Kemp Friesz Wilson, W. Moon DeBerg Millen O'Donnell Schroeder DeBerg Krieg Millen Kosar Chandler Friesz
	6-24	W	Houston Oilers	Mile High Stadium	75,301	36°	Elway	Moon
1991 AFC CHAMPIO Sun., Jan. 12		SAME L	Buffalo Bills	Rich Stadium	80,272	42°	Elway	Kelly



	Dan Reeves

PRESEASON	(1-4)
Day/Date	` '

Day/Date	Score	W/L	Opponent	Location	Attend.	Temp.	Den. QB	Opp. QB
Mon., Aug. 3*	7-13	Ĺ	San Francisco 49ers	Candlestick Park	50,435	64°	Pelluer	Young
Sat., Aug. 8*	31-10	W	Tampa Bay Buccaneers	Mile High Stadium	66,521	91°	Elway	Testaverde
Sat., Aug. 15*	27-31	L	Miami Dolphins	Olympic Stadium	60,813	64°	Elway	Marino
· -			·	(Berlin, Germany; American Bowl;	7 p.m. in	Berlin/11	a.m. in Denvi	er)
Sat., Aug. 22*	3-17	L	Dallas Cowboys	Texas Stadium	61,485	83°	Elway	Aikman
Fri., Aug. 28*	17-21	L	Phoenix Cardinals	Mile High Stadium	66,743	80°	Elway	Rosenbach
-	75.02			-	205 007		-	

	75-92				305,997			
	ON (8-8 o		/ 3rd AFC West (4-4 Div.)	/ 7-1 home / 1-7 away)				
Day/Date	Score	W/L	Opponent	Location	Attend.	Temp.	Den. QB	Opp. QB
Sun., Sept. 6*	17-13	W	Los Angeles Raiders	Mile High Stadium	75,418	78°	Elway	Schroeder
Sun., Sept. 13	21-13	W	San Diego Chargers	Mile High Stadium	74,367	84°	Elway	Humphries
Sun., Sept. 20	0-30	L	Philadelphia Eagles	Veterans Stadium	65,833	72°	Elway	Cunningham
Sun., Sept. 27	12-0	W	Cleveland Browns	Cleveland Stadium	78,064	69°	Elway	Tomczak
Sun., Oct. 4	20-19	W	Kansas City Chiefs	Mile High Stadium	75,629	76°	Elway	Krieg
Mon., Oct. 12*	3-34	L	Washington Redskins	RFK Stadium	56,371	60°	Elway	Rypien
Sun., Oct. 18	27-21	W	Houston Oilers	Mile High Stadium	74,827	72°	Elway	Moon
Sun., Oct. 25	21-24	L	San Diego Chargers	Jack Murphy Stadium	53,576	71°	Elway	Humphries
Sun., Nov. 8	27-16	W	New York Jets	Mile High Stadium	74,678	55°	Elway	Nagle
Sun., Nov. 15*	27-13	W	New York Giants	Mile High Stadium	75,269	56°	Elway	Hostetler
Sun., Nov. 22	0-24	L	Los Angeles Raiders	L.A. Coliseum	50,011	67°	Maddox	Schroeder
Mon., Nov. 30*	13-16	L	Seattle Seahawks (OT)	Kingdome	51,612	Ind.	Maddox	Stouffer
Sun., Dec. 6	27-31	L	Dallas Cowboys	Mile High Stadium	74,946	31°	Maddox	Aikman
Sat., Dec. 12	17-27	L	Buffalo Bills	Rich Stadium	71,740	37°	Maddox	Kelly
Sun., Dec. 20	10-6	W	Seattle Seahawks	Mile High Stadium	72,570	44°	Elway	Gelbaugh
Sun., Dec. 27	20-42	L	Kansas City Chiefs	Arrowhead Stadium	76,240	45°	Elway	Krieg
(Bye Nov. 1)	262-329				1,108,833			

HEAD COACH: Wade Phillips

PRESEASON	(2-2)
Day/Date	(,

PRESEASON (2-2))							
Day/Date Sat., Aug. 7* Mon., Aug. 16* Fri., Aug. 20* Fri., Aug. 27*	23-7 13-16 34-24 9-34 79-81	W/L W L W L	Opponent Tampa Bay Buccaneers San Francisco 49ers Miami Dolphins Phoenix Cardinals	Location Tampa Stadium Mile High Stadium Mile High Stadium Sun Devil Stadium	Attend. 38,020 71,921 59,383 44,207 213,531	90° 92° 78° 78°	Den. QB Elway Elway Elway Elway	Opp. QB Erickson, C. Bono Marino Beuerlein
REGULAR SEASO	N (9-7 o	verall	/ 3rd AFC West (4-4 Div.) /	5-3 home / 4-4 away)				
Day/Date Sun., Sept. 5 Sun., Sept. 5 Sun., Sept. 12 Mon., Sept. 20* Sun., Oct. 3 Sun., Oct. 10* Mon., Oct. 18 Sun., Nov. 7 Sun., Nov. 7 Sun., Nov. 14 Sun., Nov. 21 Sun., Dec. 5 Sun., Dec. 12 Sat., Dec. 18 Sun., Dec. 28 Sun., Dec. 38 Sun., Dec. 28 Sun., Dec. 28 Sun., Dec. 28 Sun., Dec. 28 Sun., Jan. 2	Score 26-20 34-17 7-15 35-13 27-30 20-23 28-17 10-13 10-13 27-21 13-3 10-17 30-33 373-284	W/L W L W W L W W L W W L	Opponent New York Jets San Diego Chargers Kansas City Chiefs Indianapolis Cotts Green Bay Packers Los Angeles Raiders Seattle Seahawks Cleveland Browns Minnesota Vikings Pittsburgh Steelers Seattle Seahawks San Diego Chargers Kansas City Chiefs Chicago Bears Tampa Bay Buccaneers Los Angeles Raiders (OT)	Location Giants Stadium Mile High Stadium Arrowhead Stadium Mile High Stadium Lambeau Field Mile High Stadium Mile High Stadium Mile High Stadium Gleveland Stadium Mile High Stadium Sadium Mile High Stadium Mile High Stadium Mile High Stadium Soldier Field Mile High Stadium L.A. Coliseum	Attend. 68,130 75,074 78,453 74,953 58,943 75,712 73,644 77,818 67,329 74,840 57,812 53,056 73,434 66,904 1,112,157	816 916 749 800 430 440 620 360 300 580 Ind. 720 510 390 576	Den. QB Elway Elway Elway Elway Elway Elway Elway Elway Elway Elway Elway Elway Elway Elway Elway Elway Elway Elway Elway	Opp. OB Esiason Humphries Montana Trudeau Favre Hostetler Mirer Kosar Salisbury O'Donnell Mirer Humphries Montana Willis Erickson, C. Hostetler

1993 AFC WILD CARD PLAYOFF GAME
Sun., Jan. 9 24-42 L Los Angeles Raiders L.A. Coliseum 65,314 73° Elway Hostetler

1994

HEAD COACH: Wade Phillips

PRESEASON (2-3 Day/Date Sun., July 31*	Score 22-25	W/L L	Opponent Los Angeles Raiders	Location Olympic Stadium (Barcelona, Spain; American Bowl;	Attend. 37,406 Sun. 7 n.r	Temp . 84° n in Barc	Den. QB Elway elona/Sun 1:	Opp. QB Hostetler			
Sat., Aug. 6* Fri., Aug. 12* Sun., Aug. 21 Thu., Aug. 25*	37-16 3-20 10-34 30-21 102-116	W L L W	Atlanta Falcons San Francisco 49ers Dallas Cowboys Arizona Cardinals	Mile High Stadium Candlestick Park Texas Stadium Mile High Stadium	72,231 52,429 63,923 70,075 258,695	92° 75° 84° 84°	Elway Elway Elway Millen	George Young Aikman Beuerlein			
	REGULAR SEASON (7-9 overall / 4th AFC West (4-4 Div.) / 4-4 home / 3-5 away)										
Day/Date Sun., Sept. 4* Sun., Sept. 11 Sun., Sept. 18 Mon., Sept. 26* Sun., Oct. 9 Mon., Oct. 17 Sun., Oct. 23 Sun., Oct. 30	34-37 22-25 16-48 20-27 16-9 28-31 20-15 26-14	W/L L L W L W	Opponent San Diego Chargers New York Jets (OT) Los Angeles Raiders Buffalo Bills Seattle Seahawks Kansas City Chiefs San Diego Chargers Cleveland Browns	Location Mile High Stadium Giants Stadium Mile High Stadium Rich Stadium Rich Stadium Husky Stadium High Stadium Jack Murphy Stadium Mile High Stadium Mile High Stadium	74,032 73,436 75,764 75,373 63,872 75,151 61,626 73,190	87° 69° 83° 62° 64° 42° 69° 40°	Den. QB Elway Elway Elway Elway Elway Elway Elway Elway Elway	Opp. QB Humphries Esiason Hostetler Kelly Mirer Montana Humphries Testaverde			

292



BRONCOS

Sun., Nov. 6 Sun., Nov. 13 Sun., Nov. 20 Sun., Nov. 27 Sun., Dec. 4 Sun., Dec. 11 Sat., Dec. 17 Sat., Dec. 24 (Bye Oct. 2)	21-27 17-10 32-28 15-13 20-17 13-23 19-42 28-30 347-386	L W W W L L	Los Angeles Rams Seattle Seahawks Atlanta Falcons Cincinnati Bengals Kansas City Chiefs (OT) Los Angeles Raiders San Francisco 49ers New Orleans Saints	Anaheim Stadium Mile High Stadium Mile High Stadium Mile High Stadium Arrowhead Stadium L.A. Coliseum Candlestick Park Mile High Stadium 1,099,121	(48,103 71,290 70,594 69,714 77,631 60,016 64,884 64,445	74° 52° 48° 30° 67° 65° 49° 59°	Elway Elway Elway Elway Elway Millen Elway Millen	Chandler Mirer George Blake Bono Hostetler Young Everett
--	---	----------------------------	--	--	---	--	--	--	---

1995

HEAD COACH: Mike Shanahan

PRESEASON (3-	2)							
Day/Date `	Score	W/L	Opponent	Location	Attend.	Temp.	Den. QB	Opp. QB
Sat., July 29*	9-7	W	San Francisco 49ers	Mile High Stadium	71,182	89°	Elway	Young
Sun., Aug. 6	24-10	W	San Francisco 49ers	Tokyo Ďome	48,526	Ind.	Elway	Young
, ,				(Tokyo, Japan; American Bowl; S	Sunday a.m	. in Toky	o/Sat. p.m	in Denver)
Sat., Aug. 12*	10-19	L	Carolina Panthers	Clemson Stadium	57,017	93°	Elway	Reich
Mon., Aug. 21*	20-17	W	Dallas Cowboys	Mile High Stadium	72,451	82°	Elway	Aikman
Fri., Aug. 25*	17-23	L	Jacksonville Jaguars	Jacksonville Municipal Stadium	66,023	82°	Millen	Beuerlein

, ,	80-76		·	•	315,199			
							Den. QB	Opp. QB
Sun., Sept. 3*	22-7	W			75,157	91°	Elway	Kelly
Sun., Sept. 10	21-31	L	Dallas Cowboys	Texas Stadium	64,578	84°	Elway	Aikman
Sun., Sept. 17	38-31	W	Washington Redskins	Mile High Stadium	71,930	80°	Elway	Frerotte
Sun., Sept. 24	6-17	L	San Diego Chargers	Jack Murphy Stadium	58,987	76°	Elway	Humphries
Sun., Oct. 1	10-27	L	Seattle Seahawks	Kingdome	49,914	Ind.	Elway	Mirer
Sun., Oct. 8*	37-3	W	New England Patriots	Foxboro Stadium	60,074	66°	Elway	Bledsoe
Mon., Oct. 16*	27-0	W	Oakland Raiders	Mile High Stadium	75,491	66°	Elway	Hostetler
Sun., Oct. 22	7-21	L	Kansas City Chiefs	Mile High Stadium	71,044	34°	Elway	Bono
Sun., Nov. 5	38-6	W	Arizona Cardinals	Mile High Stadium	71,488	65°	Elway	Krieg
Sun., Nov. 12*	13-31	L	Philadelphia Eagles	Veterans Stadium	60.842	34°	Elway	Peete
Sun., Nov. 19	30-27	W	San Diego Chargers	Mile High Stadium	74,681	55°	Elway	Humphries
Sun., Nov. 26	33-42	L	Houston Oilers	Astrodome	36,113	Ind.	Elway	Chandler
Sun., Dec. 3	31-23	W	Jacksonville Jaguars	Mile High Stadium	72,231	51°	Elway	Beuerlein
Sun., Dec. 10	27-31	L	Seattle Seahawks	Mile High Stadium	71,488	56°	Elway	Mirer
Sun., Dec. 17	17-20	L	Kansas City Chiefs	Arrowhead Stadium	75,061	37°	Elway	Bono
Sun., Dec. 24	31-28	W	Oakland Raiders	Oakland-Alameda County Coliseum	50.074	57°	Elway	Hobert
(Bye Oct. 29)	388-345				.039,153		,	
	Day/Date Sun, Sept. 3* Sun, Sept. 10 Sun, Sept. 10 Sun, Sept. 10 Sun, Sept. 24 Sun, Oct. 1 Sun, Oct. 18* Mon, Oct. 16* Sun, Oct. 25 Sun, Nov. 19 Sun, Nov. 19 Sun, Nov. 26 Sun, Dec. 3 Sun, Dec. 10 Sun, Dec. 10 Sun, Dec. 10 Sun, Dec. 24	REGULAR SEASOW (8-8 of Day/Date Score Score Sun., Sept. 3* 22-7 Sun., Sept. 10 21-31 Sun., Sept. 12 6-17 Sun., Oct. 16* 27-0 Sun., Oct. 22 7-21 Sun., Oct. 22 7-21 Sun., Nov. 12 38-6 Sun., Nov. 12 30-27 Sun., Nov. 12 30-27 Sun., Nov. 26 33-42 Sun., Dec. 3 31-23 Sun., Dec. 17 17-20 Sun., Dec. 17 17-20 Sun., Dec. 17 17-20 Sun., Dec. 17 17-20 Sun., Dec. 24 31-28	REGULAR SEASON (8-8 Volume Volume	REGULAR SEASON (8-8 overall / 4th AFC West (3-5 Div.) / Day/Date Score W/L Day/Date Day/Day/Date Day/Day/Day/Day/Day/Day/Day/Day/Day/Day/	REGULAR SEASON (8-8 overall / 4th AFC West (3-5 Div.) / 6-2 home / 2-6 away) Day/Date Score W/L Opponent Word Opponent Mile High Stadium Sun., Sept. 10 21-31 L Dallas Cowboys Mile High Stadium Sun., Sept. 17 38-31 W Washington Redskins Mile High Stadium Sun., Sept. 24 6-17 L San Diego Chargers Mile High Stadium Sun., Oct. 8* 37-3 W New England Patriots Kingdome Sun., Oct. 16* 27-0 W Oakland Raiders Mile High Stadium Mon., Oct. 22 7-21 L Kansas City Chiefs Mile High Stadium Sun., Nov. 12* 33-31 L Philadelphia Eagles Veterans Stadium Sun., Nov. 19 30-27 W San Diego Chargers Mile High Stadium Sun., Nov. 29 33-42 L Houston Oilers Mile High Stadium Sun., Dec. 3 31-23 L Seattle Seahawks Mile High Stadium Sun., Dec. 17 17-20 Kansas City Chiefs Mile High Stadium Sun., Dec. 17 17-20 Kansas City Chiefs Mile High Stadium Astrodome	REGULAR SEASON (8-8 overall / 4th AFC West (3-5 Div.) / 6-2 home / 2-6 away) Day/Date Score WI. WI. Opponent Location Attend. Sun., Sept. 10 22-3 W W Buffalo Bills Mile High Stadium 75, 157 Sun., Sept. 17 38-31 W Washington Redskins Mile High Stadium 71, 330 Sun., Sept. 24 6-17 L San Diego Chargers Jack Murphy Stadium 59, 987 Sun., Oct. 18 37-3 W New England Patriots Kingdome 49,914 Sun., Oct. 22 7-21 L Kansas City Chiefs Mile High Stadium 75,491 Sun., Nov. 12 13-31 L Philadelphia Eagles Veterans Stadium 60,842 Sun., Nov. 26 33-42 L Houston Oilers Mile High Stadium 71,483 Sun., Dec. 3 31-23 W Jacksonville Jaguars Mile High Stadium 74,681 Sun, Dec. 10 27-31 L Seattle Seahawks Mile High Stadium 71,488 Sun, Dec. 17	REGULAR SEASON (8-8 overall / 4th AFC West (3-5 Div.) / 6-2 home / 2-6 away) Day/Date Score WI. Opponent Location Location Cation Cation	REGULAR SEASON (8-8 overall / 4th AFC West (3-5 Div.) / 6-2 home / 2-6 away) Day/Date Score W/L Opponent Location Attend. Temp. Den. 08 Sun., Sept. 3* 22-7 W Buffalo Bills Mile High Stadium 75,157 91° Elway Sun., Sept. 10 21-31 L Dallas Cowboys Texas Stadium 64,578 84° Elway Sun., Sept. 17 38-31 W W Washington Redskins Mile High Stadium 71,930 80° Elway Sun., Oct. 1 10-27 L Seattle Seahawks Kingdome 49,914 Ind. Elway Mon., Oct. 16* 27-0 W Oakland Raiders Mile High Stadium 75,491 66° Elway Sun., Nov. 5 38-6 W Arizona Cardinals Mile High Stadium 71,488 65° Elway Sun., Nov. 12* 13-31 L Philadelphia Eagles Veterans Stadium 60,842 34° Elway Sun., Dec. 3 31-23 U Sacksonville Jaguars

1996

HEAD COACH: Mike Shanahan

PRESEASON (3-1)							
Sat., Aug. 3	20-17	W	San Francisco 49ers	3Com Park	48,577	65°	Elway	Young
Sat., Aug. 10*	40-28	W	Carolina Panthers	Mile High Stadium	70,649	87°	Elway	Collins, K.
Sat., Aug. 17*	20-3	W	Dallas Cowboys	Texas Štadium	56,115	78°	Elway	Aikman
Fri., Aug. 23*	24-31	L	Jacksonville Jaguars	Mile High Stadium	57,665	64°	Elway	Brunell
. 3	104-79			5	233,006		.,	

REGULAR SEASON (13-3 overall / 1st AFC West (6-2 Div.) / 8-0 home / 5-3 away)

Day/Date	Score	W/L	Opponent	Location	Attend.	Temp.	Den. QB	Opp. QB
Sun., Sept. 1	31-6	W	New York Jets	Mile High Stadium	70,595	90°	Elway	O'Donnell
Sun., Sept. 8*	30-20	W	Seattle Seahawks	Kingdome	43,671	Ind.	Elway	Mirer
Sun., Sept. 15*	27-23	W	Tampa Bay Buccaneers	Mile High Stadium	71,535	70°	Elway	Dilfer
Sun., Sept. 22	14-17	L	Kansas City Chiefs	Arrowhead Stadium	79,439	75°	Elway	Bono
Sun., Sept. 29	14-10	W	Cincinnati Bengals	Cinergy Field	51,798	70°	Elway	Blake
Sun., Oct. 6	28-17	W	San Diego Chargers	Mile High Stadium	75,058	68°	Elway	Humphries
Sun., Oct. 20	45-34	W	Baltimore Ravens	Mile High Stadium	70,453	36°	Elway	Testaverde
Sun., Oct. 27	34-7	W	Kansas City Chiefs	Mile High Stadium	75,652	44°	Elway	Bono
Mon., Nov. 4*	22-21	W	Oakland Raiders	Oakland-Alameda County Coliseum	61,179	63°	Elway	Hostetler
Sun., Nov. 10	17-12	W	Chicago Bears	Mile High Stadium	75,555	66°	Elway	Krieg
Sun., Nov. 17	34-8	W	New England Patriots	Foxboro Stadium	59,452	55°	Elway	Bledsoe
Sun., Nov. 24	21-17	W	Minnesota Vikings	Hubert H. Humphrey Metrodome	59,142	Ind.	Elway	Johnson, B.
Sun., Dec. 1	34-7	W	Seattle Seahawks	Mile High Stadium	74,982	50°	Elway	Mirer
Sun., Dec. 8	6-41	L	Green Bay Packers	Lambeau Field	60,712	31°	Musgrave	Favre
Sun., Dec. 15	24-19	W	Oakland Raiders	Mile High Stadium	75,466	40°	Elway	Hostetler
Sun., Dec. 22*	10-16	L	San Diego Chargers	Jack Murphy Stadium	46,801	56°	Elway	Humphries
(Bve Oct. 13)	391-275			1	.051.490			

1996 AFC DIVISIONAL PLAYOFF GAMESat., Jan. 4 27-30 L Jacksonville Jaguars Mile High Stadium 75,678 46° Elway Brunell

HEAD COACH: Mike Shanahan

PRESEASON (3-2)

Day/Date `	Score	W/L	Opponent	Location	Attend.	Temp.	Den. QB	Opp. QB
Sat., Jul. 26*	31-10	W	Buffalo Bills	Mile High Stadium	69,739	81°	Elway	Collins, T.
Mon., Aug. 4*	19-38	L	Miami Dolphins	Estadio Guillermo Canedo	104,629	70°	Elway	Marino
, ,			•	(Mexico City, American Bowl)			,	
Sat., Aug. 9*	23-13	W	Carolina Panthers	Éricsson Stadium	68.296	78°	Lewis	Collins, K.
Sun., Aug. 17	21-31	L	New England Patriots	Foxboro Stadium	55.354	88°	Lewis	Bledsoe
Sat., Aug. 23*	31-17	W	San Francisco 49ers	Mile High Stadium	69.874	89°	Elway	Young
, ,	125-109				367.892		.,	

293

		DENVE	R CO	BRONG	os -			
DECIII AD CEACON (12	A overal	I / 2nd AEC Woot (6.2 Div.)	'	uou)				
	W/L	I / 2nd AFC West (6-2 Div.) Opponent	Location	vay)	Attend.	Temp.	Den. QB	Opp. QB
Sun., Aug. 31 19-3		Kansas City Chiefs	Mile High Stadium		75,600	82°	Elway	Grbac
Sun., Sept. 7 35-14	l W	Seattle Seahawks	Kingdome		55,859	Ind.	Elway	Moon
Sun., Sept. 14 35-14		St. Louis Rams	Mile High Stadium		74,338	82°	Elway	Banks
Sun., Sept. 21 38-20 Sun., Sept. 28 29-21		Cincinnati Bengals Atlanta Falcons	Mile High Stadium Georgia Dome		73,871 48,211	54° Ind.	Elway Elway	Blake Chandler
Mon., Oct. 6* 34-13		New England Patriots	Mile High Stadium		75.821	55°	Elway	Bledsoe
Sun., Oct. 19 25-28		Oakland Raiders	Oakland-Alameda Coi	unty Coliseum	57,006	64°	Elway	George
Sun., Oct. 26 23-20		Buffalo Bills (OT)	Rich Stadium		78,458	43°	Elway	Collins, T.
Sun., Nov. 2 30-27 Sun., Nov. 9 34-0		Seattle Seahawks	Mile High Stadium		74,212 71,408	46°	Elway	Moon
Sun., Nov. 9 34-0 Sun., Nov. 16 22-24		Carolina Panthers Kansas City Chiefs	Mile High Stadium Arrowhead Stadium		77,963	28° 31°	Elway Elway	Collins, K. Gannon
Mon., Nov. 24* 31-3		Oakland Raiders	Mile High Stadium	'	75,307	38°	Elway	George
Sun., Nov. 30* 38-28	3 W	San Diego Chargers	Qualcomm Stadium	ı	54,245	56°	Elway	Whelihan
Sun., Dec. 7 24-35		Pittsburgh Steelers	Three Rivers Stadiu	m	59,739	33°	Elway	Stewart
Mon., Dec. 15* 17-34 Sun., Dec. 21 38-3		San Francisco 49ers	3Com Park Mile High Stadium		68,461 69,632	50° 33°	Elway	Young Whelihan
(Bye Oct. 12) 472-28		San Diego Chargers	wille riigii Staululli	1	,090,131	33	Elway	vviieiiiaii
1997 AFC WILD CARD F		GAME			,000,101			
Sat., Dec. 27 42-17		Jacksonville Jaguars	Mile High Stadium		74,481	44°	Elway	Brunell
1997 AFC DIVISIONAL F								
Sun., Jan. 4 14-10		Kansas City Chiefs	Arrowhead Stadium		76,965	32°	Elway	Grbac
1997 AFC CHAMPIONSH Sun., Jan. 11 24-21		E Pittsburgh Steelers	Three Rivers Stadiu	m	61 392	38°	Elway	Stewart
	I VV	Pillsburgii Steelers	Tillee Rivers Stautu	111	61,382	30	Elway	Stewart
SUPER BOWL XXXII Sun., Jan. 25 31-24	1 W	Green Bay Packers	Qualcomm Stadium, S	an Diego	68,912	67°	Elway	Favre
			1998					
HEAD COACH: Mike Sha	nahan		.,,,					
PRESEASON (3-1)								
Day/Date ` Score		Opponent	Location		Attend.	Temp.	Den. QB	Opp. QB
Sat., Aug. 8* 20-13		St. Louis Rams	Trans World Dome		53,842	Ind.	Brister	Banks
Fri., Aug. 14* 17-10 Mon., Aug. 24* 34-3		New Orleans Saints	Mile High Stadium Mile High Stadium		70,937	82° 73°	Elway	Hobert
Sat., Aug. 29 13-16		Green Bay Packers Tennessee Oilers	Vanderbilt Stadium		73,183 33,194	89°	Elway Elway	Favre McNair
84-70		TOTHIOGOGO CHOTO	variourbiit Otadiaiii		231,156	00	Liway	www
		I / 1st AFC West (8-0 Div.)	/ 8-0 home / 6-2 aw	ay)				
Day/Date Score		Opponent	Location		Attend.	Temp.	Den. QB	Opp. QB
Mon., Sept. 7* 27-21		New England Patriots	Mile High Stadium		74,745	84°	Elway	Bledsoe
Sun., Sept. 13 42-23 Sun., Sept. 20 34-17		Dallas Cowboys Oakland Raiders	Mile High Stadium Oakland-Alameda Co	unty Colicaum	75,013 56,578	76° 65°	Elway Elway	Aikman George
Sun., Sept. 27 38-16		Washington Redskins	Jack Kent Cooke St		71,880	90°	Brister	Green
Sun., Oct. 4 41-16		Philadelphia Eagles	Mile High Stadium	aararr	73,218	57°	Brister	Hoying
Sun., Oct. 11 21-16		Seattle Seahawks	Kingdome		66,258	Ind.	Elway	Moon
Sun., Oct. 25 37-24		Jacksonville Jaguars	Mile High Stadium		75,217	63°	Elway	Brunell
Sun., Nov. 1 33-26 Sun., Nov. 8 27-10		Cincinnati Bengals San Diego Chargers	Cinergy Field Mile High Stadium		59,974 74,925	60° 37°	Elway Brister	O'Donnell Leaf
Mon., Nov. 16* 30-7		Kansas City Chiefs	Arrowhead Stadium	ı	78,100	54°	Brister	Gannon
Sun., Nov. 22 40-14		Oakland Raiders	Mile High Stadium		75,325	73°	Elway	Hollas
Sun., Nov. 29* 31-16		San Diego Chargers	Qualcomm Stadium	ı	66,532	63°	Elway	Whelihan
Sun., Dec. 6 35-31		Kansas City Chiefs	Mile High Stadium		74,962	35°	Elway	Gannon
Sun., Dec. 13 16-20		New York Giants	Giants Stadium		72,336	41°	Elway	Graham
Mon., Dec. 21* 21-31 Sun., Dec. 27 28-21		Miami Dolphins Seattle Seahawks	Pro Player Stadium Mile High Stadium		74,363 74,057	76° 46°	Elway	Marino Kitna
Sun., Dec. 27 28-21 (<i>Bye Oct. 18</i>) 501-30		Ocallic OcalidWNS	wine riigii oldululli	1	,143,213	40	Elway	MILIA
1998 AFC DIVISIONAL F		GAME						
Sat., Jan. 9 38-3	B W	Miami Dolphins	Mile High Stadium		75,729	49°	Elway	Marino
1998 AFC CHAMPIONS			Mile I link Ote diver		75 400	440	El	Tantauranda
Sun., Jan. 17 23-10) W	New York Jets	Mile High Stadium		75,482	41°	Elway	Testaverde
SUPER BOWL XXXIII Sun., Jan. 31* 34-19) W	Atlanta Falcons	Pro Player Stadium	, Miami	74,803	73°	Elway	Chandler
·			1999					
HEAD COACH: Mike Sha	nahan		1777					
PRESEASON (3-2)								
Day/Date Score	W/L	Opponent	Location		Attend.	Temp.	Den. QB	Opp. QB
Sun., Aug. 8 20-17		San Diego Chargers	Stadium Australia		73,811	60°	Brister	Harbaugh
0-1 4 14* 00 =	7 147	Autoria Oradia de	(Sydney, Australia;	American Bov				
Sat., Aug. 14* 38-7 Mon., Aug. 23* 12-27		Arizona Cardinals Green Bay Packers	Mile High Stadium Camp Randall Stad., N	Andicon Wice	67,941 78,184	80° 66°	Brister Brister	Plummer Favre
Sun., Aug. 29* 12-22		Dallas Cowboys	Texas Stadium	nauisoii, vvisc.	61,893	98°	Brister	Aikman
Fri., Sept. 3* 34-3	3 W	San Francisco 49ers	Mile High Stadium		68,421	67°	Griese	Garcia
116-76					350,250			
		I / 5th AFC West (4-4 Div.)		ray)			B 25	0
Day/Date Score		Opponent Mismi Delphine	Location		Attend.	Temp.	Den. QB	Opp. QB
Mon., Sept. 13* 21-38 Sun., Sept. 19 10-26		Miami Dolphins Kansas City Chiefs	Mile High Stadium Arrowhead Stadium		75,623 78,683	60° 69°	Griese Griese	Marino Grbac
Sun., Sept. 19 10-20 Sun., Sept. 26 10-13		Tampa Bay Buccaneers	Raymond James St		65,297	82°	Griese	Dilfer
Sun., Oct. 3 13-21	L	New York Jets	Mile High Stadium		74,181	54°	Griese	Mirer
Sun., Oct. 10 16-13	3 W	Oakland Raiders	Network Associates	Coliseum	55,704	79°	Griese	Gannon
Sun., Oct. 17 31-10) W	Green Bay Packers	Mile High Stadium		73,352	50°	Griese	Favre



				•				
Sun., Oct. 24	23-24	L	New England Patriots	Foxboro Stadium	60,011	53°	Griese	Bledsoe
Sun., Oct. 31	20-23	L	Minnesota Vikings	Mile High Stadium	75,021	75°	Griese	George
Sun., Nov. 7	33-17	W	San Diego Chargers	Qualcomm Stadium	61,204	69°	Miller	Harbaugh
Sun., Nov. 14*	17-20	L	Seattle Seahawks	Kingdome	66,314	Ind.	Miller	Kitna
Mon., Nov. 22*	27-21	W	Oakland Raiders (OT)	Mile High Stadium	70,012	26°	Miller	Gannon
Sun., Dec. 5	10-16	L	Kansas City Chiefs	Mile High Stadium	73,855	45°	Griese	Grbac
Mon., Dec. 13*	24-27	L	Jacksonville Jaquars	ALLTEL Stadium	71,357	68°	Griese	Brunell
Sun., Dec. 19	36-30*	W	Seattle Seahawks	Mile High Stadium	65,987	27°	Griese	Kitna
Sat., Dec. 25	17-7	W	Detroit Lions	Silverdome	73,158	Ind.	Griese	Batch
Sun., Jan. 2	6-12	L	San Diego Chargers	Mile High Stadium	69.278	41°	Griese	Harbaugh
(Bye Nov. 28)	314-318		0 0	<u> </u>	1,109,037			
, ,								

HEAD COACH: Mike Shanahan

PRESEASON (4 Day/Date Sat., Aug. 5* Sun., Aug. 13 Sat., Aug. 19* Fri., Aug. 25*	Score 31-17 26-20 36-23 28-24 121-84	W/L W W W	Opponent Arizona Cardinals Green Bay Packers Dallas Cowboys San Francisco 49ers	Location Sun Devil Stadium Mile High Stadium Mile High Stadium 3COM Park	Attend. 37,781 75,367 76,632 65,016 254,796	Temp. 101° 89° 85° 70°	Den. QB Griese Griese Griese Griese	Opp. QB Plummer Hasselbeck, M. Aikman Garcia
REGULAR SEAS	SON (11-5	overa	II / 2nd AFC West (6-2 D	iv.) / 6-2 home / 5-3 away)				

REGULAR SEASON (11-5 overall / 2nd AFC West (6-2 Div.) / 6-2 home / 5-3 away)									
Day/Date	Score	W/L	Opponent	Location	Attend.	Temp.	Den. QB	Opp. QB	
Mon., Sept. 4*	36-41	L	St. Louis Rams	Trans World Dome	65,956	Ind.	Griese	Warner	
Sun., Sept. 10	42-14	W	Atlanta Falcons	Mile High Stadium	75,466	84°	Griese	Chandler	
Sun., Sept. 17	33-24	W	Oakland Raiders	Network Associates Coliseum	62,078	79°	Griese	Gannon	
Sun., Sept. 24	22-23	L	Kansas City Chiefs	Mile High Stadium	74,596	36°	Frerotte	Grbac	
Sun., Oct. 1	19-28	L	New England Patriots	Mile High Stadium	75,684	80°	Griese	Bledsoe	
Sun., Oct. 8	21-7	W	San Diego Chargers	Qualcomm Stadium	56,079	68°	Griese	Harbaugh	
Sun., Oct. 15	44-10	W	Cleveland Browns	Mile High Stadium	75,811	59°	Griese	Couch	
Sun., Oct. 22	21-31	L	Cincinnati Bengals	Paul Brown Stadium	61,603	73°	Griese	Smith	
Sun., Nov. 5	30-23	W	New York Jets	Giants Stadium	78,305	51°	Griese	Testaverde	
Mon., Nov. 13*	27-24	W	Oakland Raiders	Mile High Stadium	75,951	20°	Griese	Gannon	
Sun., Nov. 19	38-37	W	San Diego Chargers	Mile High Stadium	75,218	39°	Frerotte	Leaf	
Sun., Nov. 26	38-31	W	Seattle Seahawks	Husky Štadium	68,661	48°	Frerotte	Huard, B.	
Sun., Dec. 3	38-23	W	New Orleans Saints	Louisiana Superdome	64,900	Ind.	Frerotte	Brooks	
Sun., Dec. 10	31-24	W	Seattle Seahawks	Mile High Stadium	75,218	22°	Frerotte	Kitna	
Sun., Dec. 17	7-20	L	Kansas City Chiefs	Arrowhead Stadium	78,406	9°	Frerotte	Grbac	
Sat., Dec. 23	38-9	W	San Francisco 49ers	Mile High Stadium	76,098	45°	Griese	Garcia	
(Bye Oct. 29)	485-369				1,140,030				

PSINet Stadium

2000 AFC WILD CARD PLAYOFF GAME Sun., Dec. 31 3-21 L Baltimore Ravens

HEAD COACH: Mike Shanahan

2001

PRESEASON (3-	1)							
Day/Date (Score	W/L	Opponent	Location	Attend.	Temp.	Den. QB	Opp. QB
Sat., Aug. 11*	20-6	W	Dallas Cowboys	Texas Stadium	46,883	86°	Griese	Banks
Mon., Aug. 20*	7-22	L	Green Bay Packers	Lambeau Field	59,177	77°	Griese	Favre
Sat., Aug. 25*	31-24	W	New Orleans Saints	INVESCO Field at Mile High	74,063	81°	Griese	Brooks
Fri., Aug. 31*	35-7 93-59	W	San Francisco 49ers	INVESCO Field at Mile High	73,855 253,928	72°	Frerotte	Rattay

Sat., Aug. 25* Fri., Aug. 31*	31-24 35-7 93-59	W	New Orleans Saints San Francisco 49ers	INVESCO Field at Mile High INVESCO Field at Mile High	74,063 73,855 253,928	81° 72°	Griese Frerotte	Brooks Rattay
			/ 3rd AFC West (4-4 Div.)				D OD	000
Day/Date	Score	W/L	Opponent	Location	Attend.	Temp.	Den. QB	Opp. QB
Mon., Sept. 10*	31-20	W	New York Giants	INVESCO Field at Mile High	75,735	75°	Griese	Collins
Sun., Sept. 16				due to terrorist attacks on U.S.*				
Sun., Sept. 23*	38-17	W	Arizona Cardinals	Sun Devil Stadium	50,913	103°	Griese	Plummer
Sun., Sept. 30	13-20	L	Baltimore Ravens	INVESCO Field at Mile High	75,082	71°	Griese	Grbac
Sun., Oct. 7	20-6	W	Kansas City Chiefs	INVESCO Field at Mile High	75,037	74°	Griese	Green
Sun., Oct. 14	21-34	L	Seattle Seahawks	Husky Stadium	61,837	54°	Griese	Dilfer
Sun., Oct. 21	10-27	L	San Diego Chargers	Qualcomm Stadium	67,521	66°	Griese	Flutie
Sun., Oct. 28	31-20	W	New England Patriots	INVESCO Field at Mile High	74,750	72°	Griese	Brady
Mon., Nov. 5*	28-38	L	Oakland Raiders	Network Associates Coliseum	62,637	62°	Griese	Gannon
Sun., Nov. 11	26-16	W	San Diego Chargers	INVESCO Field at Mile High	74.951	62°	Griese	Flutie
Sun., Nov. 18	10-17	L	Washington Redskins	INVESCO Field at Mile High	74,622	44°	Griese	Banks
Thu., Nov. 22	26-24	W	Dallas Cowbovs	Texas Stadium	64.104	72°	Griese	Leaf
Sun., Dec. 2	10-21	L	Miami Dolphins	Pro Player Stadium	73,938	76°	Griese	Fiedler
Sun., Dec. 9*	20-7	W	Seattle Seahawks	INVESCO Field at Mile High	74.524	38°	Griese	Hasselbeck, N
Sun., Dec. 16	23-26	L	Kansas City Chiefs (OT)	Arrowhead Stadium	77,778	49°	Frerotte	Green
Sun., Dec. 30	23-17	W	Oakland Raiders	INVESCO Field at Mile High	75,582	24°	Griese	Gannon
Sun., Jan. 6	10-29	Ë	Indianapolis Colts	RCA Dome	56,192	Ind.	Griese	Manning, P.
(D . D 00)	0.40.000				4 445 000			

2002

(Bye Dec. 23) 340-339 HEAD COACH: Mike Shanahan

PRESEASON (3-	1)			
Day/Date `	Score	W/L	Opponent	Locatio
Sat., Aug. 10*	27-3	Ŵ	Chicago Bears	Memori
Mon., Aug. 19*	7-12	L	San Francisco 49ers	INVESO
Sat., Aug. 24*	19-13	W	Arizona Cardinals	Sun De
Thu., Aug. 29*	31-0 84-28	W	Seattle Seahawks	INVESC

Location Memorial Stadium, Champaign, III. INVESCO Field at Mile High Sun Devil Stadium INVESCO Field at Mile High	Attend. 52,168 73,071 26,736 71,755 223,730	Temp. 85° 85° 105° 65°	Den. QB Griese Griese Griese Jackson	Opp. QB Miller Garcia Plummer Hasselbeck, N
--	--	------------------------------------	--	---

1,115,203

Hasselbeck, M.

69,638 22° Frerotte

Dilfer

REGULAR SEASON (9-7 overall / 2nd AFC West (3-3 Div.) / 5-3 home / 4-4 away)											
Day/Date	Score	W/L	Opponent	Location	Attend.	Temp.	Den. QB	Opp. QB			
Sun., Sept. 8	23-16	W	St. Louis Rams	INVESCO Field at Mile High	75,710	83°	Griese	Warner			
Sun., Sept. 15	24-14	W	San Francisco 49ers	3COM Park	67,685	67°	Griese	Garcia			
Sun., Sept. 22	28-23	W	Buffalo Bills	INVESCO Field at Mile High	75,359	59°	Griese	Bledsoe			
Mon., Sept. 30*	23-34	L	Baltimore Ravens	Ravens Stadium	69,538	71°	Griese	Redman			
Sun., Oct. 6	26-9	W	San Diego Chargers	INVESCO Field at Mile High	75,065	57°	Griese	Brees			
Sun., Oct. 13*	22-24	L	Miami Dolphins	INVESCO Field at Mile High	75,941	58°	Griese	Fiedler			
Sun., Oct. 20	37-34	W	Kansas City Chiefs (OT)	Arrowhead Stadium	78,446	51°	Griese	Green			
Sun., Oct. 27	24-16	W	New England Patriots	Gillette Stadium	68,436	60°	Griese	Brady			
Mon., Nov. 11*	10-34	L	Oakland Raiders	INVESCO Field at Mile High	76,643	32°	Griese	Gannon			
Sun., Nov. 17	31-9	W	Seattle Seahawks	Seahawks Stadium	65,495	53°	Griese	Hasselbeck, M.			
Sun., Nov. 24*	20-23	L	Indianapolis Colts (OT)	INVESCO Field at Mile High	75,075	25°	Beuerlein	Manning, P.			
Sun., Dec. 1	27-30	L	San Diego Chargers (OT)	Qualcomm Stadium	66,357	64°	Beuerlein	Brees			
Sun., Dec. 8	13-19	L	New York Jets	Giants Stadium	78,521	42°	Griese	Pennington			
Sun., Dec. 15	31-24	W	Kansas City Chiefs	INVESCO Field at Mile High	75,947	54°	Griese	Green			
Sun., Dec. 22	16-28	L	Oakland Raiders	Network Associates Coliseum	62,592	56°	Griese	Gannon			
Sun., Dec. 29	37-7	W	Arizona Cardinals	INVESCO Field at Mile High	75,164	57°	Beuerlein	Plummer			
(Bye Nov. 2)	392-344				1,161,974						

HEAD COACH: Mike Shanahan

HEAD CUACH:	ivlike Shar	nanan						
PRESEASON (3 Day/Date Sat., Aug. 9* Sat., Aug. 16* Mon., Aug. 25* Fri., Aug. 29*	Score 20-12 15-10 23-28 20-3 78-53	W/L W W L	Opponent Houston Texans Chicago Bears Indianapolis Colts Seattle Seahawks	Location Reliant Stadium Memorial Stadium, Champaign, III INVESCO Field at Mile High INVESCO Field at Mile High	Attend. 70,021 52,861 72,510 73,038 268,430	Temp. Ind. 85° 82° 70°	Den. QB Plummer Plummer Plummer Jackson	Opp. QB Carr Stewart Manning, P. Hasselbeck, M.
REGIII AR SEAS	ON (10-6	overa	II / 2nd AFC West (5-1 Div) / 6-2 home / 4-4 away)				
Day/Date	Score	W/L	Opponent	Location	Attend.	Temp.	Den. QB	Opp. QB
Sun., Sept. 7 Sun., Sept. 14	30-10 37-13	W	Cincinnati Bengals San Diego Chargers	Paul Brown Stadium Qualcomm Stadium	63,820 65,445	72° 73°	Plummer Plummer	Kitna Brees
Mon., Sept. 14	31-10	W	Oakland Raiders	INVESCO Field at Mile High	76,753	73°	Plummer	Gannon
Sun., Sept. 22	20-16	W	Detroit Lions	INVESCO Field at Mile High	75,719	66°	Plummer	Harrington
Sun., Oct. 5	23-24	ï	Kansas City Chiefs	Arrowhead Stadium	78,903	69°	Plummer	Green
Sun., Oct. 12	17-14	W	Pittsburgh Steelers	INVESCO Field at Mile High	75,974	73°	Beuerlein	Maddox
Sun., Oct. 19	20-28	L	Minnesota Vikings	Hubert H. Humphrey Metrodome		Ind.	Beuerlein	Culpepper
Sun., Oct. 26	6-26	L	Baltimore Ravens	M&T Bank Stadium	69,721	67°	Kanell	Boller
Mon., Nov. 3*	26-30	L	New England Patriots	INVESCO Field at Mile High	76,203	35°	Kanell	Brady
Sun., Nov. 16	37-8	W	San Diego Chargers	INVESCO Field at Mile High	75,217	52°	Plummer	Flutie
Sun., Nov. 23	10-19	L	Chicago Bears	INVESCO Field at Mile High	75,540	18°	Plummer	Chandler
Sun., Nov. 30	22-8	W	Oakland Raiders	Network Associates Coliseum	57,201	55°	Plummer	Mirer
Sun., Dec. 7	45-27	W	Kansas City Chiefs	INVESCO Field at Mile High	76,403	63°	Plummer	Green
Sun., Dec. 14	23-20	W	Cleveland Browns (OT)	INVESCO Field at Mile High	75,358	52°	Plummer	Couch
Sun., Dec. 21*	31-17	W	Indianapolis Colts	RCA Dome	57,149	Ind.	Plummer	Manning, P.
Sun., Dec. 28 (Bye Nov. 9)	3-31 381-301	L	Green Bay Packers	Lambeau Field	70,299 1,134,086	45°	Jackson	Favre
, .					1,104,000			
2003 AFC WILD		AYOFF		B04 B				
Sun., Jan. 4	10-41	L	Indianapolis Colts	RCA Dome	56,586	Ind.	Plummer	Manning, P

HEAD COACH: Mike Shanahan

PRESEASON (2- Day/Date Mon., Aug. 9*	-3) Score 17-20	W/L	Opponent Washington Redskins	Location Fawcett Stadium	Attend. 22,177	Temp . 75	Den. QB Plummer	Opp. QB Brunell
Sun., Aug. 15* Sat., Aug. 21* Fri., Aug. 27* Thu., Sept. 2*	6-16 19-3 31-17 21-33 94-89	L W W L	Buffalo Bills Seattle Seahawks Houston Texans Arizona Cardinals	(Canton, Ohio; Hall of Fame Ga Ralph Wilson Stadium Qwest Field INVESCO Field at Mile High INVESCO Field at Mile High	49,645 47,641 71,256 71,986 262,705	70° 66° 54° 79°	Plummer Plummer Plummer Kanell	Bledsoe Hasselbeck, M. Carr McCown
REGULAR SEAS	ON (10-6	overal	II / 2nd AFC West (3-3 Div) / 6-2 home / 4-4 away)	,			
Day/Date	Score	W/L	Opponent	Location	Attend.	Temp.	Den. QB	Opp. QB
Sun., Sept. 12*	34-24	W	Kansas City Chiefs	INVESCO Field at Mile High	75,939	82°	Plummer	Green
Sun., Sept. 19	6-7	ï	Jacksonville Jaquars	ALLTEL Stadium	69.127	78°	Plummer	Leftwich
Sun., Sept. 26	23-13	w	San Diego Chargers	INVESCO Field at Mile High	74.533	73°	Plummer	Brees
Sun., Oct. 3	16-13	W	Tampa Bay Buccaneers	Raymond James Stadium	65.341	86°	Plummer	Johnson
Sun., Oct. 10	20-17	W	Carolina Panthers	INVESCO Field at Mile High	75,072	72°	Plummer	Delhomme
Sun., Oct. 17	31-3	W	Oakland Raiders	Network Associates Coliseum	57,293	67°	Plummer	Collins
Mon., Oct. 25*	10-23	Ľ	Cincinnati Bengals	Paul Brown Stadium	65,806	61°	Plummer	Palmer
Sun., Oct. 31	28-41	Ĺ	Atlanta Falcons	INVESCO Field at Mile High	75.083	54°	Plummer	Vick
Sun., Nov. 7	31-13	w	Houston Texans	INVESCO Field at Mile High	74,292	69°	Plummer	Carr
Sun., Nov. 21	34-13	W	New Orleans Saints	Louisiana Superdome	64,900	Ind.	Plummer	Brooks
Sun., Nov. 28*	24-25	Ľ	Oakland Raiders	INVESCO Field at Mile High	75,936	18°	Plummer	Collins
Sun., Dec. 5	17-20	Ĺ	San Diego Chargers	Qualcomm Stadium	65,395	58°	Plummer	Brees
Sun., Dec. 12	20-17	W	Miami Dolphins	INVESCO Field at Mile High	75,027	37°	Plummer	Feeley
Sun., Dec. 19	17-45	Ë	Kansas City Chiefs	Arrowhead Stadium	77,702	15°	Plummer	Green
Sat., Dec. 25*	37-16	w	Tennessee Titans	The Coliseum	68,809	29°	Plummer	Volek
Sun., Jan. 2	33-14	W	Indianapolis Colts	INVESCO Field at Mile High	75,149	32°	Plummer	Manning, P.
(Bye Nov. 14)	381-304		malanapono cono	neveous riola at mile riigi	1,135,404	02		g,
2004 AFC WILD	CARD PL	ΔΥΛFF	GAME					
Sun Jan 9	24-49	1	Indianapolis Colts	RCA Dome	56 609	Ind	Plummer	Manning P

296

2004





2005

HEAD	COACH:	Mike	Shanal	har
------	--------	------	--------	-----

Sat., Aug. 13* 2 Sat., Aug. 20* 2 Sat., Aug. 27* 3 Fr., Sept. 2* 3	Score W/ 10-14 W 16-21 W 17-24 W 10-21 W 3-80	V Houston Texans V San Francisco 49ers V Indianapolis Colts	Location Reliant Stadium INVESCO Field at Mile High INVESCO Field at Mile High Sun Devil Stadium	Attend. 70,016 70,794 74,152 40,888 255,850	Temp. Ind. 70° 77° 99°	Den. QB Plummer Plummer Plummer Van Pelt	Opp. QB Carr Smith Manning, P. Warner
Day/Date S Sun., Sept. 11 2 Sun., Sept. 18 2 Sun., Sept. 18 2 Sun., Oct. 9 2 Sun., Oct. 9 2 Sun., Oct. 23 2 Sun., Oct. 23 2 Sun., Oct. 30 4 Sun., Nov. 13 3 Sun., Nov. 20 Thu., Nov. 24 2 Sun., Dec. 4 Sun., Dec. 11 Sat., Dec. 17 2 Sat., Dec. 31	(13-3 over borner) (13-3 over bo	Milami Dolphins V San Diego Chargers V Kansas City Chiefs V Aacksonville Jaguars V Washington Redskins V New England Patriots New York Glants V Philadelphia Eagles V Oakland Raiders V Dallas Cowboys (OT) Kansas City Chiefs V Baltimore Ravens V Buffalo Bills V Buffalo Bills V Buffalo Bills V Oakland Raiders) / 8-0 home / 5-3 away) Location Dolphins Stadium INVESCO Field at Mile High INVESCO Field at Mile High Alltel Stadium INVESCO Field at Mile High INVESCO Field at Mile High INVESCO Field at Mile High Giants Stadium INVESCO Field at Mile High McAfee Coliseum INVESCO Field at Mile High Texas Stadium Arrowhead Stadium INVESCO Field at Mile High Ralph Wilson Stadium INVESCO Field at Mile High Qualcomm Stadium	Attend. 72,324 75,310 76,381 66,045 75,880 76,571 78,516 76,530 62,779 76,255 63,273 78,261 75,661 71,887 76,212 65,513	7emp. 89° 77° 72° 82° 50° 75° 54° 61° 68° 28° 41° 28° 61°	Den. QB Plummer Plummer Plummer Plummer Plummer Plummer Plummer Plummer Plummer Plummer Plummer Plummer Plummer Plummer Plummer	Opp. QB Frerotte Brees Green Leftwich Brunell Brady Manning, E. McNabb Collins Bollinger Bledsoe Green Boller Holcomb Collins Brees
2005 AFC DIVISION Sat., Jan. 14 2	AL PLAYO 7-13 W		INVESCO Field at Mile High	76,238	54°	Plummer	Brady
2005 AFC CHAMPIO Sun., Jan. 22 1	NSHIP G<i>I</i> 7-34 L		INVESCO Field at Mile High	76,775	34°	Plummer	Roethlisberge

HEAD COACH: Mike Shanahan

PRESEASON (3-	1)							
Day/Date (Score	W/L	Opponent	Location	Attend.	Temp.	Den. QB	Opp. QB
Fri., Aug. 11*	13-20	Ĺ	Detroit Lions	Ford Field	56,915	Ind.	Plummer	Kitna
Sat., Aug. 19*	35-10	W	Tennessee Titans	INVESCO Field at Mile High	73,180	63°	Plummer	Volek
Sun., Aug. 27*	17-14	W	Houston Texans	INVESCO Field at Mile High	73.689	70°	Plummer	Carr
Thu., Aug. 31*	29-23	W	Arizona Cardinals	Cardinals Stadium	62,937	Ind.	Cutler	Warner
	94-67				266,721			

2006

					,			
			/ 3rd AFC West (3-3 Div.)			_		
Day/Date	Score	W/L	Opponent	Location	Attend.	Temp.	Den. QB	Opp. QB
Sun., Sept. 10	10-18	L	St. Louis Rams	Edward Jones Dome	65,577	Ind.	Plummer	Bulger
Sun., Sept. 17	9-6	W	Kansas City Chiefs (OT)	INVESCO Field at Mile High	76,786	61°	Plummer	Huard, D.
Sun., Sept. 24*	17-7	W	New England Patriots	Gillette Stadium	68,756	68°	Plummer	Brady
Mon., Oct. 9*	13-3	W	Baltimore Ravens	INVESCO Field at Mile High	76,355	39°	Plummer	McNáir
Sun., Oct. 15*	13-3	W	Oakland Raiders	INVESCO Field at Mile High	76,691	64°	Plummer	Walter
Sun., Oct. 22	17-7	W	Cleveland Browns	Cleveland Browns Stadium	73,024	48°	Plummer	Frve
Sun., Oct. 29	31-34	L	Indianapolis Colts	INVESCO Field at Mile High	76,767	70°	Plummer	Manning, P.
Sun., Nov. 5	31-20	W	Pittsburgh Steelers	Heinz Field	64,661	53°	Plummer	Roethlisberger
Sun., Nov. 12	17-13	W	Oakland Raiders	McAfee Coliseum	62,094	56°	Plummer	Walter
Sun., Nov. 19*	27-35	L	San Diego Chargers	INVESCO Field at Mile High	76,723	34°	Plummer	Rivers
Thu., Nov. 23*	10-19	L	Kansas City Chiefs	Arrowhead Stadium	79,484	65°	Plummer	Green
Sun., Dec. 3*	20-23	Ē	Seattle Seahawks	INVESCO Field at Mile High	76,146	16°	Cutler	Hasselbeck, M.
Sun., Dec. 10	20-48	Ē	San Diego Chargers	Qualcomm Stadium	67,514	57°	Cutler	Rivers
Sun., Dec. 17	37-20	W	Arizona Cardinals	Cardinals Stadium	63,845	60°	Cutler	Leinart
Sun., Dec. 24	24-23	W	Cincinnati Bengals	INVESCO Field at Mile High	75,759	32°	Cutler	Palmer
Sun., Dec. 31	23-26	Ë	San Francisco 49ers (OT)	INVESCO Field at Mile High	75,555	32°	Cutler	Smith
(Bye Oct. 1)	319-305		54	ut willo riigii	1.155.737	OL.	00001	J

2007

HEAD COACH: Mike Shanahan

Score 17-13 20-31 16-17 21-3 74-64	W/L W L L W	Opponent San Francisco 49ers Dallas Cowboys Cleveland Browns Arizona Cardinals	Location Monster Park Texas Stadium INVESCO Field at Mile High INVESCO Field at Mile High	Attend. 66,764 61,034 75,361 73,282 276,441	Temp. 66° 91° 84° 82°	Den. QB Cutler Cutler Cutler Hackney	Opp. QB Smith Romo Frye Leinart
N (7-9 d	verall	/ 2nd AFC West (3-3 Div.)	/ 5-3 home / 2-6 away)				
Score	W/L	Opponent	Location	Attend.	Temp.	Den. QB	Opp. QB
15-14	Ŵ	Buffalo Bills	Ralph Wilson Stadium	71,132	70°	Cutler	Losman
23-20	W	Oakland Raiders (OT)	INVESCO Field at Mile High	76,784	87°	Cutler	McCown
14-23	L	Jacksonville Jaguars	INVESCO Field at Mile High	76,463	75°	Cutler	Garrard
20-38	L	Indianapolis Colts	RCA Dome	57,274	Ind.	Cutler	Manning, P.
3-41	L	San Diego Chargers	INVESCO Field at Mile High	76,879	54°	Cutler	Rivers
31-28	W	Pittsburgh Steelers	INVESCO Field at Mile High	77,038	37°	Cutler	Roethlisberger
13-19	- 1	Green Bay Packers (OT)	INVESCO Field at Mile High	77.160	67°	Cutler	Favre
	17-13 20-31 16-17 21-3 74-64 N (7-9 o Score 15-14 23-20 14-23 20-38 3-41 31-28	Score W/L 17-13 W 20-31 L 16-17 L 21-3 W 74-64 N (7-9 overall Score W/L 15-14 W 23-20 W 14-23 L 20-38 L 3-41 L 31-28 W	Score W/L	Score W/L Opponent Location	Score W/L Opponent Location Attend. 17-13 W San Francisco 49ers Monster Park 66,764 20-31 L Dallas Cowboys Texas Stadium 61,034 16-17 L Cleveland Browns INVESCO Field at Mile High 75,361 21-3 W Arizona Cardinals INVESCO Field at Mile High 73,282 74-64 W Core W/L Opponent Location Attend. 15-14 W Buffalo Bills Ralph Wilson Stadium 71,132 23-20 W Oakland Raiders (OT) INVESCO Field at Mile High 76,784 14-23 L Jacksonville Jaguars INVESCO Field at Mile High 76,463 3-41 L San Diego Chargers INVESCO Field at Mile High 76,873 3-41 L San Diego Chargers INVESCO Field at Mile High 77,038	Score W/L	Score W/L Opponent Cocation Attend. Temp. Den. QB

Sun., Nov. 4 7-44 Detroit Lions Ford Field 60.783 Ind. Cutler Kitna Sun., Nov. 11 27-11 Kansas City Chiefs Arrowhead Stadium 77.368 69° Cutler Huard Mon., Nov. 19* 34-20 INVESCO Field at Mile High 76,590 63° Cutler Tennessee Titans Young 62.148 39° Cutler Sun Nov 25 34-37 Chicago Bears (OT) Soldier Field Grossman 20-34 McAfee Coliseum 61.990 60° Sun Dec 2 Oakland Baiders Cutler McCown 41-7 W Kansas City Chiefs INVESCO Field at Mile High 75,895 70,747 21° 59° Cutle Sun., Dec. 9 Croyle Thu., Dec. 13* 13-31 Houston Texans Reliant Stadium Cutlei Rosenfels Mon., Dec. 24* 62° San Diego Chargers Qualcomm Stadium 65.477 Cutlei 3-23 Rivers w 22-19 Minnesota Vikings (OT) INVESCO Field at Mile High 76 084 Cutler Sun., Dec. 30 .lackson 320-409 (Bye Oct. 14) 1,139,812

2008

HEAD COACH: Mike Shanahan

PRESEASON (2 Day/Date Sat., Aug. 9* Sat., Aug. 16* Fri., Aug. 22* Fri., Aug. 29*	Score 16-19 23-13 24-27 28-14 91-73	W/L L W L W	Opponent Houston Texans Dallas Cowboys Green Bay Packers Arizona Cardinals	Location Reliant Stadium INVESCO Field at Mile High INVESCO Field at Mile High University of Phoenix Stadium	Attend. 70,020 74,484 74,213 63,215 281,932	Temp. Ind. 57° 73° Ind.	Den. QB Cutler Cutler Cutler Hackney	Opp. QB Schaub Romo Rodgers Warner
REGULAR SEAS	ON (8-8 o		/ 2nd AFC West (3-3 Div.)	/ 4-4 home / 4-4 away)				
Day/Date	Score	W/L	Opponent	Location	Attend.	Temp.	Den. QB	Opp. QB
Mon., Sept. 8*	41-14	W	Oakland Raiders	McAfee Coliseum	62,762	60°	Cutler	Russell
Sun., Sept. 14	39-38	W	San Diego Chargers	INVESCO Field at Mile High	75,915	59°	Cutler	Rivers
Sun., Sept. 21	34-32	W	New Orleans Saints	INVESCO Field at Mile High	75,713	75°	Cutler	Brees
Sun., Sept. 28	19-33	L	Kansas City Chiefs	Arrowhead Stadium	74,623	74°	Cutler	Huard
Sun., Oct. 5	16-13	W	Tampa Bay Buccaneers	INVESCO Field at Mile High	75,480	70°	Cutler	Griese
Sun., Oct. 12	17-24	Ļ	Jacksonville Jaguars	INVESCO Field at Mile High	75,674	43° 40°	Cutler	Garrard
Mon., Oct. 20*	7-41	L	New England Patriots	Gillette Stadium	68,756	77°	Cutler	Cassel
Sun., Nov. 2 Thu., Nov. 6*	17-26 34-30	L W	Miami Dolphins Cleveland Browns	INVESCO Field at Mile High Cleveland Browns Stadium	75,499 73,141	56°	Cutler Cutler	Penningto Quinn
Sun., Nov. 16	24-20	W	Atlanta Falcons	Georgia Dome	54.644	Ind.	Cutler	Ryan
Sun., Nov. 23	10-31	Ľ	Oakland Raiders	INVESCO Field at Mile High	76.067	47°	Cutler	Russell
Sun., Nov. 20	34-17	w	New York Jets	The Meadowlands	78,809	36°	Cutler	Favre
Sun., Dec. 7	24-17	W	Kansas City Chiefs	INVESCO Field at Mile High	75,187	64°	Cutler	Thigpen
Sun., Dec. 14	10-30	ï	Carolina Panthers	Bank of America Stadium	73,690	46°	Cutler	Delhomme
Sun., Dec. 21	23-30	Ĺ	Buffalo Bills	INVESCO Field at Mile High	74,539	17°	Cutler	Edwards
Sun., Dec. 28*	21-52	Ē	San Diego Chargers	Qualcomm Stadium	69,131	58°	Cutler	Rivers
(Bye Oct. 26)	370-448	-			1,159,630			

2009

HEAD COACH: Josh McDaniels

DDE05400N (4 0)

Opp. QB Hill Hasselbeck Cutler Warner
Opp. QB
Palmer
Quinn
Russell
Romo
Brady
Rivers
Flacco
Roethlisberge
Campbell
Rivers
Manning, E.
Cassel
Manning. P.
Frye
McNabb
Cassel

BRONCOS IN THE AMERICAN BOWL

The Broncos have participated in the American Bowl seven times in their history and own a 3-4 record in those preseason contests. Denver played in the American Bowl in 1987 (London, England), 1990 (Tokyo, Japan), 1992 (Berlin, Germany), 1994 (Barcelona, Spain), 1995 (Tokyo, Japan), 1997 (Mexico City, Mexico) and 1999 (Sydney, Australia).

SERIES RECORDS VS. OPPONENTS

ARIZONA CARDINALS Reg. Season: (7-0-1 / .938)

Home (4-0) / Away (3-0-1) 1973 (11/4)—Denver 17, @St. Louis 17 (T) 1977 (9/18)—@Denver 7, St. Louis 0 1989 (12/16)—Denver 37, @Phoenix 0 1991 (12/15)-@Denver 24, Phoenix 19 1995 (11/5)—@Denver 38, Arizona 6 2001 (9/23)—Denver 38, @Arizona 17 2002 (12/29)—@Denver 37, Arizona 7 2006 (12/17)—Denver 37, @Arizona 20 RS Pts.-DEN 235, ARI 86 Franchise known as Phoenix before 1994

and in St. Louis before 1988

ATLANTA FALCONS Reg. Season: (8-4-0 / .667) Home (4-2) / Away (4-2) Postseason: (1-0 / 1.000)

Home (0-0) / Away (0-0) / S.B. (1-0) 1970 (10/18)-@Denver 24, Atlanta 10 1972 (11/26)—@Atlanta 23, Denver 20 1975 (11/23)—@Atlanta 35, Denver 21

1979 (9/16)—Denver 20, @Atlanta 17 (OT) 1982 (12/5)—Atlanta 34, @Denver 27 1985 (9/22)—Denver 44, @Atlanta 28 1988 (10/16)—@Denver 30, Atlanta 14 1994 (11/20)—@Denver 32, Atlanta 28 1997 (9/28)—Denver 29, @Atlanta 21

1998 (1/31)—Denver 34, Atlanta 19* 2000 (9/10)—@Denver 42, Atlanta 14 2004 (10/31)-Atlanta 41, @Denver 28 2008 (11/16)—Denver 24, @Atlanta 20 RS Pts.—DÉN 341, ATL 285

PS Pts.—DEN 34, ATL 19 *Super Bowl XXXIII in Miami

BALTIMORE RAVENS Reg. Season: (3-4-0 / .429) Home (3-1) / Away (0-3) Postseason: (0-1 / .000) Home (0-0) / Away (0-1) / S.B. (0-0)

1996 (10/20)-@Denver 45, Baltimore 34 2000 (12/31)-@Baltimore 21, Denver 3* 2001 (9/30)—Baltimore 20, @Denver 13 2002 (9/30)—@Baltimore 34. Denver 23 2003 (10/26)—@Baltimore 26 Denver 6

2005 (12/11)—@Denver 12, Baltimore 10 2006 (10/9)—@Denver 13. Baltimore 3 2009 (11/1)—@Baltimore 30. Denver 7 RS Pts.—DEN 119. BAL 157

PS Pts.—DEN 3, BAL 21 *AFC Wild Card Playoff Game

BUFFALO BILLS Reg. Season: (15-18-1 / .456) Home (4-7-1) / Away (11-11) Postseason: (0-1 / .000) Home (0-0) / Away (0-1) / S.B. (0-0)

1960 (9/18)-Denver 27, @Buffalo 21 1960 (11/27)—@Denver 38, Buffalo 38 (T) 1961 (9/10)—Denver 22, @Buffalo 10 1961 (11/19)—Buffalo 23, @Denver 10 1962 (9/15)—Denver 23, @Buffalo 20 1962 (10/28)—Buffalo 45, @Denver 38 1963 (11/3)—Buffalo 30, @Denver 28 1963 (11/9)-@Buffalo 27, Denver 17 1964 (9/20)-@Buffalo 30, Denver 13 1964 (12/13)-Buffalo 30, @Denver 19 1965 (9/19)-Buffalo 30, @Denver 15 1965 (10/24)-@Buffalo 31, Denver 13 1966 (12/18)-@Buffalo 38, Denver 21 1967 (10/8)—Buffalo 17. @Denver 16 1967 (11/19)—Denver 21, @Buffalo 20 1968 (11/24)-@Denver 34, Buffalo 32 1969 (9/28)—@Buffalo 41, Denver 28

1970 (9/20)—Denver 25, @Buffalo 10 1975 (10/5)—@Buffalo 38, Denver 14

1977 (9/25)—@Denver 26, Buffalo 6 1979 (12/2)—Denver 19. @Buffalo 16 1981 (10/25)—@Buffalo 9, Denver 7

1984 (10/21)—Denver 37, @Buffalo 7 1987 (11/8)—@Buffalo 21, Denver 14 1989 (9/18)—Denver 28, @Buffalo 14

1990 (9/30)-@Buffalo 29. Denver 28 1991 (1/12)—@Buffalo 10, Denver 7* 1992 (12/12)-@Buffalo 27, Denver 17 1994 (9/26)—@Buffalo 27, Denver 20 1995 (9/3)—@Denver 22. Buffalo 7 1997 (10/26)—Denver 23, @Buffalo 20 (OT) 2002 (9/22)—@Denver 28, Buffalo 23 2005 (12/17)—Denver 28, @Buffalo 17 2007 (9/9)—Denver 15. @Buffalo 14 2008 (12/21)—Buffalo 30. @Denver 23 RS Pts.—DEN 757, BUF 798 PS Pts - DFN 7. BUF 10.

*AFC Championship Game CAROLINA PANTHERS Reg. Season: (2-1-0 / .667) Home (2-0) / Away (0-1)

1997 (11/9)—@Denver 34, Carolina 0 2004 (10/10)—@Denver 20, Carolina 17 2008 (12/14)-@Carolina 30, Denver 10 RS Pts.—DEN 64, CAR 47

CHICAGO BEARS Reg. Season: (6-7-0 / .462)

Home (4-3) / Away (2-4) 1971 (12/5)—@Denver 6, Chicago 3 1973 (9/30)—Chicago 33, @Denver 14 1976 (12/12)—Denver 28, @Chicago 14 1978 (10/16)—@Denver 16, Chicago 7 1981 (12/20)-@Chicago 35, Denver 24 1983 (10/2)—@Chicago 31, Denver 14 1984 (9/9)—@Chicago 27, Denver 0 1987 (11/16)—@Denver 31. Chicago 29 1990 (11/18)—Chicago 16, @Denver 13 (OT) 1993 (12/18)—Denver 13, @Chicago 3 1996 (11/10)—@Denver 17, Chicago 12 2003 (11/23)—Chicago 19, @Denver 10 2007 (11/25)—@Chicago 37, Denver 34 (OT)

RS Pts.—DEN 220, CHI 266 CINCINNATI BENGALS Reg. Season: (17-8-0 / .680) Home (11-2) / Away (6-6)

1968 (9/15)—@Cincinnati 24, Denver 10 1968 (10/6)—@Denver 10, Cincinnati 7 1969 (10/19)—Denver 30, @Cincinnati 23 1969 (12/14)—@Denver 27, Cincinnati 16 1971 (11/14)—Cincinnati 24, @Denver 10 1972 (10/8)—@Cincinnati 21. Denver 10 1973 (9/16)—@Denver 28. Cincinnati 10 1975 (11/9)—Cincinnati 17. @Denver 16 1976 (9/12)—@Cincinnati 17, Denver 7 1977 (10/23)—Denver 24. @Cincinnati 13 1979 (9/2)—@Denver 10, Cincinnati 0 1981 (11/22)-@Cincinnati 38, Denver 21 1983 (10/16)-@Denver 24, Cincinnati 17 1984 (9/2)—@Denver 20, Cincinnati 17 1986 (11/30)-@Denver 34, Cincinnati 28 1991 (9/1)-@Denver 45, Cincinnati 14 1994 (11/27)—@Denver 15, Cincinnati 13 1996 (9/29)—Denver 14, @Cincinnati 10 1997 (9/21)—@Denver 38, Cincinnati 20 1998 (11/1)—Denver 33, @Cincinnati 26 2000 (10/22)-@Cincinnati 31, Denver 21 2003 (9/7)—Denver 30, @Cincinnati 10 2004 (10/25)—@Cincinnati 23, Denver 10 2006 (12/24)—@Denver 24, Cincinnati 23

CLEVELAND BROWNS Reg. Season: (18-5-0 / .783) Home (9-3) / Away (9-2) Postseason: (3-0 / 1.000) Home (2-0) / Away (1-0) / S.B. (0-0)

2009 (9/13)—Denver 12, @Cincinnati 7

RS Pts.—DEN 523. CIN 449

1970 (12/20)—Cleveland 27, @Denver 13 1971 (10/24)—Denver 27, @Cleveland 0 1972 (10/29)—Cleveland 27, @Denver 20 1974 (10/27)—@Cleveland 23, Denver 21 1975 (10/19)—@Denver 16, Cleveland 15 1976 (9/26)—@Denver 44, Cleveland 13 1978 (11/12)—Denver 19. @Cleveland 7 1980 (10/5)—Denver 19, @Cleveland 16

1981 (11/1)-@Denver 23, Cleveland 20 (OT) 1983 (12/4)—@Denver 27, Cleveland 6 1984 (9/16)—Denver 24, @Cleveland 14 1986 (1/11)—Denver 23, @Cleveland 20 (OT)* 1987 (1/17)-@Denver 38, Cleveland 33 1988 (11/13)—@Denver 30, Cleveland 7 1989 (10/1)—@Cleveland 16. Denver 13 **1989 (1/14)—@Denver 37, Cleveland 21*** 1990 (10/8)—Cleveland 30, @Denver 29 1991 (12/8)—Denver 17, @Cleveland 7 1992 (9/27)—Denver 12, @Cleveland 0 1993 (11/7)—Denver 29, @Cleveland 14 1994 (10/30)—@Denver 26, Cleveland 14 2000 (10/15)—@Denver 44. Cleveland 10 2003 (12/14)—@Denver 23, Cleveland 20 (OT) 2006 (10/22)—Denver 17. @Cleveland 7 2008 (11/6)—Denver 34. @Cleveland 30 2009 (9/20)—@Denver 27 Cleveland 6

*AFC Championship Game **DALLAS COWBOYS** Reg. Season: (6-4-0 / .600) Home (4-2) / Away (2-2) Postseason: (0-1 / .000)

RS Pts.—DEN 554, CLE 329

PS Pts.—DEN 98, CLE 74

Home (0-0) / Away (0-0) / S.B. (0-1) 1973 (12/2)-Dallas 22, @Denver 10 1977 (12/18)-@Dallas 14, Denver 6 1977 (1/15)—Dallas 27, Denver 10* 1980 (9/14)-@Denver 41, Dallas 20 1986 (10/5)—@Denver 29, Dallas 14 1992 (12/6)—Dallas 31, @Denver 27 1995 (9/10)-@Dallas 31, Denver 21 1998 (9/13)-@Denver 42, Dallas 23 2001 (11/22)—Denver 26, @Dallas 24 2005 (11/24)—Denver 24, @Dallas 21 (OT)

2009 (10/4)—@Denver 17, Dallas 10 RS Pts.—DEN 243, DAL 210 PS Pts.—DEN 10, DAL 27 *Super Bowl XII in New Orleans

DETROIT LIONS Reg. Season: (6-4-0 / .600)

Home (3-1) / Away (3-3) 1971 (11/7)-Detroit 24, @Denver 20 1974 (11/28)—Denver 31, @Detroit 27 1978 (11/23)—@Detroit 17, Denver 14 1981 (10/11)—@Denver 27, Detroit 21 1984 (10/7)—Denver 28, @Detroit 7 1987 (11/1)-@Denver 34, Detroit 0 1990 (11/22)—@Detroit 40, Denver 27 1999 (12/25)—Denver 17, @Detroit 7 2003 (9/28)—@Denver 20, Detroit 16 2007 (11/4)—@Detroit 44, Denver 7 RS Pts.—DEN 225. DET 203

GREEN BAY PACKERS Reg. Season: (5-5-1 / .500) Home (5-1) / Away (0-4-1) Postseason: (1-0 / 1.000)

Home (0-0) / Away (0-0) / S.B. (1-0) 1971 (9/26)-@Green Bay 34, Denver 13 (Milw.) 1975 (9/29)—@Denver 23. Green Bay 13 1978 (11/19)—@Denver 16, Green Bay 3 1984 (10/15)—@Denver 17, Green Bay 14 1987 (9/20)—@Green Bay 17, Derver 17 (Milw.) (T) 1987 (9/20)—@Green Bay 17, Derver 17 (Milw.) (T) 1990 (12/30)—@Derver 22, Green Bay 13 1993 (10/10)—@Green Bay 30, Derver 27 1996 (12/8)—@Green Bay 41, Derver 6 1997 (1/25)—Denver 31, Green Bay 24* 1999 (10/17)—@Denver 31, Green Bay 10 2003 (12/28)—@Green Bay 31, Denver 3 2007 (10/29)—Green Bay 19, @Denver 13 (OT) RS Pts.—DEN 188. GB 225 PS Pts.—DEN 31. GB 24

HOUSTON TEXANS Reg. Season: (1-1-0 / .500) Home (1-0) / Away (0-1)

*Super Bowl XXXII in San Diego

2004 (11/7)—@Denver 31, Houston 13 2007 (12/13)—@Houston 31, Denver 13 RS Pts.—DEN 44, HOU 44

INDIANAPOLIS COLTS

Reg. Season: (11-7-0 / .611) Home (6-2) / Away (5-5) Postseason: (0-2 / .000) Home (0-0) / Away (0-2) / S.B. (0-0)

1974 (11/10)—Denver 17, @Baltimore 6 1977 (11/27)—@Denver 27, Baltimore 13 1978 (10/22)—@Baltimore 7, Denver 6 1981 (9/20)—@Denver 28, Baltimore 10 1983 (9/11)—Denver 17, @Baltimore 10 1983 (12/11)—@Denver 21, Baltimore 19 1985 (10/13)—Denver 15, @Indianapolis 10

(10/31)—@Indianapolis 55, Denver 23 (10/15)—@Denver 14, Indianapolis 3 1990 (10/21)—Denver 27, @Indianapolis 17 1993 (10/3)—@Denver 35, Indianapolis 13 2001 (1/6)—@Indianapolis 29, Denver 10 2002 (11/24)—Indianapolis 23, @Denver 20 (OT) 2003 (12/21)—Denver 31, @Indianapolis 17

2003 (1/4)—@Indianapolis 41, Denver 10* 2004 (1/2)—@Denver 33, Indianapolis 14 2004 (1/9)-@Indianapolis 49, Denver 24* (10/29)—Indianapolis 34, @Denver 31 2007 (9/30)—@Indianapolis 38, Denver 20 2009 (12/13)—@Indianapolis 28, Denver 16 RS Pts.—DEN 391, IND 346

PS Pts.—DEN 34, IND 90 *AFC Wild Card Playoff Game Franchise in Baltimore before 1984

JACKSONVILLE JAGUARS Reg. Season: (3-4-0 / .429)

Home (2-2) / Away (1-2) Postseason: (1-1 / .500) Home (1-1) / Away (0-0) / S.B. (0-0)

1995 (12/3)-@Denver 31, Jacksonville 23 1996 (12/4)—Jacksonville 30, @Denver 27*
1997 (12/27)—@Denver 42, Jacksonville 17**
1998 (10/25)—@Denver 37, Jacksonville 24 1999 (12/13)—@Jacksonville 27, Denver 24

1999 (12/13)—@adcksonville 7, Deniver 24 2004 (9/19)—@Jacksonville 7, Denver 6 2005 (10/2)—Denver 20. @Jacksonville 7 2007 (9/23)—Jacksonville 23, @Denver 14 2008 (10/12)—Jacksonville 24, @Denver 17 RS Pts.—DEN 149, JAC 135

PS Pts.—DEN 69, JAC 47 *AFC Divisional Playoff Game **AFC Wild Card Playoff Game

KANSAS CITY CHIEFS Reg. Season: (45-54-0 / .455) Home (31-19) / Away (14-35) Postseason: (1-0 / 1.000) Home (0-0) / Away (1-0) / S.B. (0-0)

1960 (10/30)—Dallas 17, @Denver 14 1960 (11/13)—@Dallas 34, Denver 7 1961 (10/8)—Dallas 19, @Denver 12 1961 (12/10)—@Dallas 49, Denver 21 (11/18)—Dallas 24, @Denver 3 1962 (12/9)—@Dallas 17, Denver 10

1963 (9/7)—Kansas City 59, @Denver 7 1963 (12/8)—@Kansas City 52, Denver 21 1964 (10/11)—@Denver 33, Kansas City 27 1964 (11/1)—@Kansas City 49, Denver 39 1965 (10/10)—Kansas City 31, @Denver 23 1965 (12/19)—@Kansas City 45, Denver 35 10/8)—@Kansas City 37, Denver 10

1966 (10/23)—Kansas City 56, @Denver 10 1967 (10/29)—@Kansas Ćity 52, Denver 9 1967 (12/17)—Kansas City 38, @Denver 24 1968 (9/22)—@Kansas City 34, Denver 2 1968 (12/14)—Kansas City 30, @Denver 7

1969 (10/5)—Kansas City 26, @Denver 13 1969 (11/27)—Railsas City 21, Benver 17 1969 (11/27)—@Kansas City 31, Denver 17 1970 (10/4)—@Denver 26, Kansas City 13 1970 (12/6)—@Kansas City 16, Denver 0 1971 (10/3)—Kansas City 16, @Denver 3

1971 (11/21)—@Kansas City 28, Denver 10 1972 (10/1)—Kansas City 45, @Denver 24

1972 (12/3)—@Kansas City 24, Denver 21 1973 (10/7)—@Kansas City 16, Denver 14 1973 (11/25)—@Denver 14, Kansas City 10 1974 (10/6)—Denver 17, @Kansas City 14 1974 (11/18)—Kansas City 42, @Denver 34 1975 (9/21)—@Denver 37, Kansas City 33

1975 (10/26)—@Kansas City 26, Denver 13 1976 (10/24)—Denver 35, @Kansas City 26

1976 (12/5)—@Denver 17, Kansas City 16 1976 (12/5)—@Denver 17, Kansas City 16 1977 (10/9)—@Denver 23, Kansas City 7 1977 (11/20)—Denver 14, @Kansas City 7 1978 (9/24)—Denver 23, @Kansas City 17 (OT) 1978 (12/10)—@Denver 24, Kansas City 3

1979 (10/14)—Denver 24. @Kansas City 10

1981 (12/6)—@Denver 16, Kansas City 13 1982 (12/19)—Kansas City 37, @Denver 16 1983 (10/30)—@Denver 27, Kansas City 24

1984 (9/23)—@Denver 21, Kansas City 0

1985 (10/27)—Denver 30, @Kansas City 10 1985 (12/14)—@Denver 14, Kansas City 13

1986 (11/16)—@Denver 38. Kansas City 17

1986 (12/7)—@Kansas City 37, Denver 10

1987 (10/18)—Denver 26, @Kansas City 17 1987 (12/19)—@Denver 20, Kansas City 17

1988 (9/18)—@Kansas City 20, Denver 13

1988 (11/6)—@Denver 17, Kansas City 11 1989 (9/10)—@Denver 34, Kansas City 20

1989 (11/12)—Denver 16, @Kansas City 13 1990 (9/17)—@Denver 24, Kansas City 23

1990 (12/9)—@Kansas City 31, Denver 20 1991 (10/20)—@Denver 19, Kansas City 16 1991 (11/17)—Denver 24, @Kansas City 20 1992 (10/4)—@Denver 20, Kansas City 19

1992 (12/27)—@Kansas City 42, Denver 20 1993 (9/20)—@Kansas City 15, Denver 2 1993 (12/12)—@Denver 27, Kansas City 21 1994 (10/17)—Kansas City 31, @Denver 28

1994 (12/4)—Denver 20, @Kansas City 17 (OT)

1995 (10/22)—Kansas City 21, @Denver 7 1995 (12/17)—@Kansas City 20, Denver 17 1996 (9/22)—@Kansas City 17, Denver 14

1996 (10/27)—@Denver 34. Kansas City 7

1997 (1/4)—Denver 14, @Kansas City 10*

1998 (11/16)—Denver 30, @Kansas City 7 1998 (12/6)—@Denver 35, Kansas City 31

1999 (9/19)—@Kansas City 26, Denver 10 1999 (12/5)—Kansas City 16, @Denver 10

2000 (9/24)—Kansas City 23, @Denver 22

2000 (12/17)—@Kansas City 20, Denver 7 2001 (10/7)—@Kansas City 20, Denver 7 2001 (10/7)—@Denver 20, Kansas City 6 2001 (12/16)—@Kansas City 26, Denver 23 (0T) 2002 (10/20)—Denver 37, @Kansas City 34 (0T)

2002 (12/15)—@Denver 31. Kansas City 24

2003 (12/15)—@Benver 31, Kansas Gity 2-2003 (10/5)—@Kansas City 24, Denver 23 2003 (12/7)—@Denver 45, Kansas City 27 2004 (9/12)—@Denver 34, Kansas City 24

2004 (12/19)—@Kansas City 45, Denver 17 2005 (9/26)—@Denver 30, Kansas City 10 2005 (12/4)—@Kansas City 31, Denver 27 2006 (9/17)—@Denver 9, Kansas City 6 (OT)

2006 (11/23)—@Kansas City 19, Denver 10 2007 (11/11)—Denver 27, @Kansas City 11

2007 (12/9)—@Denver 41, Kansas City 7 2008 (9/28)—@Kansas City 33, Denver 19 2008 (12/7)—@Denver 24, Kansas City 17 2009 (12/6)—Denver 44, @Kansas City 13

2009 (1/3)—Kansas City 44, @Denver 24

Franchise in Dallas before 1963 and

RS Pts.—DEN 2,004, KC 2,345

*AFC Divisional Playoff Game

PS Pts.—DEN 14. KC 10

Reg. Season: (3-11-1 / .233)

Home (1-0) / Away (0-0) / S.B. (0-0)

1966 (10/16)—@Miami 24, Denver 7 1966 (12/4)—@Denver 17, Miami 7

1967 (9/17)—@Miami 35, Denver 21

1968 (10/27)-@Denver 21, Miami 14

1969 (12/7)—@Miami 27, Denver 24 1971 (9/19)—@Denver 10, Miami 10 (T)

1975 (12/20)—@Miami 14, Denver 13

1985 (9/29) - Miami 30, @Denver 26

1998 (12/21)—@Miami 31, Denver 21 1998 (1/9)—@Denver 38, Miami 3* 1999 (9/13)—Miami 38, @Denver 21

2001 (12/2)—@Miami 21, Denver 10

2002 (10/13)—Miami 24, @Denver 22

2004 (12/12)—@Denver 20, Miami 17

2005 (9/11)—@Miami 34, Denver 10 2008 (11/2)—Miami 26, @Denver 17 RS Pts.—DEN 260, MIA 352

*AFC Divisional Playoff Game

PS Pts.-DEN 38, MIA 3

known as the Texans

Home (3-4-1) / Away (0-7)

Postseason: (1-0 / 1.000)

MIAMI DOLPHINS

(8/31)—@Denver 19, Kansas City 3

11/16)—@Kansas City 24, Denver 22

12/18)-@Kansas City 48, Denver 17

12/2)—@Kansas City 16, Denver 13

MINNESOTA VIKINGS 1979 (10/28)—@Denver 20, Kansas City 3 1980 (10/19)—Kansas City 23, @Denver 17 Reg. Season: (5-7-0 / .417) Home (3-3) / Away (2-4) 12/7)—@Kansas City 31, Denver 14 1981 (10/18)—@Kansas City 28, Denver 14

1972 (10/15)-Minnesota 23, @Denver 20 1978 (9/11)—@Minnesota 12, Denver 9 (OT) 1981 (11/2)—@Denver 19. Minnesota 17 1984 (11/18)—@Denver 42, Minnesota 21

1987 (10/26)—@Minnesota 34, Denver 27 1990 (11/4)—@Minnesota 27, Denver 22 1991 (9/29)—Denver 13, @Minnesota 6 1993 (11/14)-Minnesota 26, @Denver 23 1996 (11/24)—Denver 21. @Minnesota 17

1999 (10/31)—Minnesota 23, @Denver 20 2003 (10/19)—@Minnesota 28, Denver 20 2007 (12/30)—@Denver 22, Minnesota 19 (OT)

RS Pts.—DEN 258, MIN 253

NEW ENGLAND PATRIOTS Reg. Season: (25-16-0 / .610) Home (16-8) / Away (9-8) Postseason: (2-0 / 1.000) Home (2-0) / Away (0-0) / S.B. (0-0)

1960 (9/9)-Denver 13, @Boston 10 1960 (10/23)-@Denver 31, Boston 24 1961 (9/16)—@Boston 45, Denver 17 1961 (12/3)—Boston 28, @Denver 24 1962 (9/21)—@Boston 41, Denver 16

1962 (11/11)—Boston 33, @Denver 29 1963 (9/29)—@Denver 14, Boston 10 1963 (10/18)-@Boston 40, Denver 21 1964 (10/4)—Boston 39. @Denver 10 1964 (11/20)-@Boston 12, Denver 7

1965 (9/24)—Denver 27, @Boston 10 1965 (12/12)—Boston 28, @Denver 20 1966 (9/18)—Boston 24, @Denver 10 1966 (11/6)—Denver 17, @Boston 10

1967 (9/3)—@Denver 26, Boston 21 1968 (9/29)—Boston 20, @Denver 17 1968 (11/3)-Denver 35, @Boston 14

1969 (9/14)—@Denver 35, Boston 7 1972 (12/17)-@Denver 45, New England 21 1976 (11/28)—@New England 38, Denver 14

1979 (11/11)—@Denver 45, New England 10 1980 (9/29)-@New England 23, Denver 14 1984 (11/4)—@Denver 26, New England 19

1986 (9/28)—@Denver 27, New England 20 1986 (1/4)—@Denver 22, New England 17* 1987 (12/6)-@Denver 31, New England 20 1988 (12/17)—@Denver 21, New England 10

1991 (10/27)—Denver 9, @New England 6 1991 (12/1)—@Denver 20, New England 3 1995 (10/8)—Denver 37. @New England 3

1996 (11/17)—Denver 34, @New England 8 1997 (10/6)—@Denver 34, New England 13 1998 (9/7)—@Denver 27, New England 21

1999 (10/24)—@New England 24, Denver 23 2000 (10/1)—New England 28, @Denver 19 2001 (10/28)—@Denver 31, New England 20 2002 (10/27)-Denver 24, @New England 16

2003 (11/3)-New England 30, @Denver 26 2005 (10/16)—@Denver 28, New England 20 2005 (1/14)-@Denver 27, New England 13*

2006 (9/24)—Denver 17. @New England 7 2008 (10/20)—@New England 41, Denver 7 2009 (10/11)—@Denver 20, New England 17 (OT)

RS Pts.—DEN 948, NE 834 PS Pts.-DEN 49, NE 30 *AFC Divisional Playoff Game

Franchise in Boston before 1971 **NEW ORLEANS SAINTS** Reg. Season: (7-2-0 / .778) Home (4-1) / Away (3-1)



1970 (11/22)-Denver 31, @New Orleans 6 1974 (10/13)—@Denver 33. New Orleans 17 1979 (11/4)—@Denver 10, New Orleans 3 1985 (9/15)—@Denver 34, New Orleans 23 1988 (11/20)-@New Orleans 42, Denver 0 1994 (12/24)-New Orleans 30, @Denver 28 2000 (12/3)—Denver 38, @New Orleans 23 2004 (11/21)—Denver 34, @New Orleans 13 2008 (9/21)—@Denver 34, New Orleans 32 RS Pts.—DEN 242, NO 189

NEW YORK GIANTS

Reg. Season: (5-5-0 / .500) Home (4-1) / Away (1-4) Postseason: (0-1 / .000) Home (0-0) / Away (0-0) / S.B. (0-1)

1976 (11/21)—@Denver 14, New York 13 1980 (10/26)-Denver 14, @New York 9 1986 (11/23)—@New York 19. Denver 16 **1986 (1/25)—New York 39, Denver 20*** 1989 (12/10)—New York 14, @Denver 7

1992 (11/15)—@Denver 27, New York 13 1998 (12/13)-@New York 20, Denver 16 2001 (9/10)—@Denver 31, New York 20

NEW YORK JETS Reg. Season: (16-14-1 / .532) Home (9-7) / Away (7-7-1) Postseason: (1-0 / 1.000) Home (1-0) / Away (0-0) / S.B. (0-0)

1960 (9/23)-@New York 28. Denver 24 1960 (12/4)—New York 30, @Denver 27 1961 (9/24)—@New York 35, Denver 28 1961 (10/22)—@Denver 27, New York 10 1962 (9/30)-Denver 32, @New York 10 1962 (11/22)—New York 46, @Denver 45 1963 (10/26)-Denver 35, @New York 35 (T) 1963 (11/17)-New York 14, @Denver 9 1964 (9/12)—@New York 30, Denver 6 1964 (11/15)—@Denver 20, New York 16 1965 (10/3)—@Denver 16, New York 13 1965 (10/31)—@New York 45, Denver 10 1966 (9/25)—New York 16, @Denver 7

1967 (9/24)-New York 38, @Denver 24 1967 (12/3)—Denver 33, @New York 24 1968 (10/13)-Denver 21, @New York 13 1969 (9/21)-@Denver 21, New York 19 1973 (10/28)-Denver 40, @New York 28 1976 (9/19)—@Denver 46. New York 3

1978 (11/5)—New York 31. @Denver 28. 1980 (11/16)-@Denver 31, New York 24 1986 (10/20)—@New York 22, Denver 10 1992 (11/8)—@Denver 27, New York 16

1993 (9/5)—Denver 26. @New York 20 1994 (9/11)—@New York 25, Denver 22 (OT) 1996 (9/1)—@Denver 31. New York 6

1998 (1/17)—@Denver 23, New York 10* 1999 (10/3)—New York 21, @Denver 13 2000 (11/5)-Denver 30, @New York 23 2002 (12/8)-@New York 19, Denver 13

2005 (11/20)-@Denver 27, New York 0 2008 (11/30)—Denver 34, @New York 17 RS Pts.—DEN 763, NYJ 677

PS Pts.-DEN 23. NYJ 10 *AFC Championship Game Franchise known as Titans before 1963

OAKLAND RAIDERS Reg. Season: (41-56-2 / .424) Home (21-26-2) / Away (20-30) Postseason: (1-1 / .500)

Home (1-0) / Away (0-1) / S.B. (0-0) 1960 (10/2)-@Denver 31, Oakland 14 1960 (12/17)—@Oakland 48, Denver 10 1961 (10/1)—@Oakland 33, Denver 19 1961 (10/15)—@Denver 27, Oakland 24 1962 (10/5)—@Denver 44, Oakland 7 1962 (10/14)—Denver 23, @Oakland 6

1963 (11/28)—Oakland 26. @Denver 10 1963 (12/15)-@Oakland 35, Denver 31 1964 (10/25)—@Oakland 40, Denver 7

1964 (11/29)—@Denver 20, Oakland 20 (T) 1965 (11/21)—Oakland 28, @Denver 20 1965 (12/5)—@Oakland 24, Denver 13 1966 (11/20)—Oakland 17, @Denver 3 1966 (12/11)—@Oakland 28, Denver 10

1967 (9/10)—@Oakland 51, Denver 0 1967 (11/5)—Oakland 21, @Denver 17 1968 (11/10)—Oakland 43, @Denver 7

1968 (12/8)—@Oakland 33, Denver 27 1969 (10/12)—Oakland 24, @Denver 14

1969 (11/9)—@Oakland 41. Denver 10

1972 (11/5)-@New York 29, Denver 17

2005 (10/23)—@New York 24, Denver 23 2009 (11/26)—@Denver 26, New York 6

RS Pts.-DEN 191, NYG 167 PS Pts.-DEN 20, NYG 39

*Super Bowl XXI in Pasadena, Calif.

1970 (10/11)—@Oakland 35, Denver 23 1970 (11/15)—Oakland 24, @Denver 19 1971 (10/10)—Oakland 27, @Denver 16 1971 (12/19)-@Oakland 21. Denver 13 1972 (10/22)—Denver 30. @Oakland 23 1972 (11/19)—Oakland 37, @Denver 20 1973 (10/22)—@Denver 23, Oakland 23 (T) 1973 (12/16)—@Oakland 21, Denver 17 1974 (11/3)—Oakland 28. @Denver 17 1974 (11/24)—Denver 20, @Oakland 17 1975 (11/2)—Oakland 42, @Denver 17 1975 (12/8)—@Oakland 17, Denver 10 1976 (10/17)—Oakland 17, @Denver 10 1976 (10/31)—@Oakland 19, Denver 6 1977 (10/16)—Denver 30, @Oakland 7 1977 (10/30)—Oakland 24, @Denver 14 **1977 (1/1)—@Denver 20, Oakland 17*** 1978 (9/3)—@Denver 14, Oakland 6 1978 (12/3)—Denver 21, @Oakland 6 1979 (9/30)—@Oakland 27, Denver 3 1979 (11/25)—Oakland 14, @Denver 10 1980 (12/1)—@Oakland 9, Denver 3 1980 (12/14)—Oakland 24, @Denver 21 1981 (9/6)—@Denver 9, Oakland 7

1981 (10/4)—Denver 17, @Oakland 0

1982 (12/26)—@Los Angeles 27, Denver 10 1983 (9/25)—Los Angeles 22, @Denver 7 1983 (11/13)—@Los Angeles 22, Denver 20 1984 (9/30)—@Denver 16, Los Angeles 13

1984 (10/28)—Denver 22, @Los Angeles 19 (OT) 1985 (11/24)-@Los Angeles 31, Denver 28 (OT) 1985 (12/8)—Los Angeles 17, @Denver 14 (OT) 1986 (9/7)—@Denver 38, Los Angeles 36 1986 (11/2)—Denver 21, @Los Angeles 10

1987 (10/12)—@Denver 30, Los Angeles 14 1987 (11/22)—Denver 23, @Los Angeles 17 1988 (9/26)—Los Angeles 30, @Denver 27 (OT) 1988 (12/4)—@Los Angeles 21, Denver 20 1989 (9/24)—@Denver 31, Los Angeles 21

1989 (12/3)—@Los Angeles 16. Denver 13 (OT) 1990 (9/9)—@Los Angeles 14, Denver 9 1990 (12/2)—Los Angeles 23, @Denver 20 1991 (9/8)—@Los Angeles 16. Denver 13

1991 (11/10)—Los Angeles 17, @Denver 16 1992 (9/6)—@Denver 17, Los Angeles 13 1992 (11/22)—@Los Angeles 24, Denver 0 1993 (10/18)—Los Angeles 23, @Denver 20

1993 (1/2)-@Los Angeles 33, Denver 30 (OT) 1993 (1/9)-@Los Angeles 42, Denver 24** 1994 (9/18)—Los Angeles 48, @Denver 16 1994 (12/11)—@Los Angeles 23, Denver 13

1995 (10/16)—@Denver 27, Oakland 0 1995 (12/24)—Denver 31. @Oakland 28 1996 (11/4)—Denver 22, @Oakland 21

1996 (12/15)—@Denver 24, Oakland 19 1997 (10/19)—@Oakland 28, Denver 25 1997 (11/24)—@Denver 31, Oakland 3 1998 (9/20)—Denver 34, @Oakland 17

1998 (11/22)-@Denver 40, Oakland 14 1999 (10/10)—Denver 16, @Oakland 13 1999 (11/22)—@Denver 27, Oakland 21 (OT)

2000 (9/17)—Denver 33, @Oakland 24 2000 (11/13)-@Denver 27, Oakland 24 2001 (11/5)—@Oakland 38, Denver 28 2001 (12/30)—@Denver 23, Oakland 17 2002 (11/11)—Oakland 34, @Denver 10

2002 (12/22)-@Oakland 28, Denver 16 2003 (9/22)—@Denver 31, Oakland 10 2003 (11/30)—Denver 22, @Oakland 8

2004 (10/17)—Denver 31, @Oakland 3 2004 (11/28)—Oakland 25, @Denver 24 2005 (11/13)-Denver 31, @Oakland 17 2005 (12/24)-@Denver 22, Oakland 3

2006 (10/15)—@Denver 13, Oakland 3 2006 (11/12)-Denver 17, @Oakland 13 2007 (9/16)—@Denver 23, Oakland 20 (OT) 2007 (12/2)—@Oakland 34, Denver 20

2008 (9/8)—Denver 41, @Oakland 14 2008 (11/23)—Oakland 31, @Denver 10 2009 (9/27)—Denver 23. @Oakland 3 2009 (12/20)-Oakland 20, @Denver 19

RS Pts.—DEN 1,941, OAK 2,121 PS Pts.—DEN 44. OAK 59 *AFC Championship Game **AFC Wild Card Playoff Game

Franchise in Los Angeles from 1982-94

PHILADELPHIA EAGLES Reg. Season: (4-7-0 / .364) Home (3-2) / Away (1-5)

1971 (10/31)-@Philadelphia 17, Denver 16 1975 (12/14)-@Denver 25, Philadelphia 10 1980 (9/7)—@Philadelphia 27, Denver 6 1983 (9/18)-Philadelphia 13, @Denver 10 1986 (9/21)—Denver 33. @Philadelphia 7 1989 (10/29)—Philadelphia 28, @Denver 24 1992 (9/20)—@Philadelphia 30. Denver 0 1995 (11/12)—@Philadelphia 31, Denver 13 1998 (10/4)—@Denver 41, Philadelphia 16 2005 (10/30)—@Denver 49, Philadelphia 21 2009 (12/27)—@Philadelphia 30, Denver 27

PITTSBURGH STEELERS Reg. Season: (13-7-1 / .643) Home (7-3-1) / Away (6-4) Postseason: (3-3 / .500) Home (2-2) / Away (1-1) / S.B. (0-0)

RS Pts.—DEN 244. PHI 230

1970 (9/27)-@Denver 16. Pittsburgh 13 1971 (11/28)—Denver 22, @Pittsburgh 10 1973 (11/18)—Denver 23, @Pittsburgh 13 1974 (9/22)—@Denver 35, Pittsburgh 35 (T) 1975 (10/12)—@Pittsburgh 20, Denver 9 1977 (11/6)—@Denver 21, Pittsburgh 7 **1977 (12/24)—@Denver 34, Pittsburgh 21*** 1978 (12/16)—Pittsburgh 21, @Denver 17 1978 (12/30)-@Pittsburgh 33, Denver 10* 1979 (10/22)—@Pittsburgh 42, Denver 7 1983 (9/4)—Denver 14, @Pittsburgh 10 1984 (12/30)—Pittsburgh 24, @Denver 17*
1985 (12/1)—Denver 31, @Pittsburgh 23 1986 (9/15)—Denver 21, @Pittsburgh 10

1988 (10/23)—@Pittsburgh 39, Denver 21 1989 (11/5)—@Denver 34, Pittsburgh 7 1989 (1/7)—@Denver 24, Pittsburgh 23*

1990 (10/14)-Pittsburgh 34, @Denver 17 1991 (11/3)—@Denver 20, Pittsburgh 13 1993 (11/21)—@Denver 37, Pittsburgh 13 1997 (12/7)—@Pittsburgh 35. Denver 24

1997 (1/17)—Deriver 24, @Pittsburgh 21**
2003 (1/12)—@Denver 17, Pittsburgh 14
2005 (1/22)—Pittsburgh 34, @Denver 17**
2006 (11/5)—Denver 31, @Pittsburgh 20

2007 (10/21)—@Denver 31, Pittsburgh 28 2009 (11/9)—Pittsburgh 28, @Denver 10 RS Pts.—DEN 458, PIT 435

PS Pts.-DEN 126, PIT 156 *AFC Divisional Playoff Game **AFC Championship Game



Home (3-2) / Away (2-4) 1972 (11/12)-Denver 16, @Los Angeles 10 1974 (9/15)—Los Angeles 17, @Denver 10 1979 (9/6)—Los Angeles 13, @Denver 9 1982 (12/12)—Denver 27, @Los Angeles 24 1985 (9/8)—@Los Angeles 20, Denver 16 1988 (11/27)-@Denver 35, Los Angeles 24 1994 (11/6)—@Los Angeles 27, Denver 21 1997 (9/14)-@Denver 35, St. Louis 14 2000 (9/4)—@St. Louis 41, Denver 36 2002 (9/8)—@Denver 23, St. Louis 16 2006 (9/10)-@St. Louis 18, Denver 10

RS Pts.—DEN 238, STL 224 Franchise in Los Angeles before 1995 SAN DIEGO CHARGERS



Home (35-14-1) / Away (19-31) 1960 (10/16)-Los Angeles 23, @Denver 19 1960 (12/10)—@Los Angeles 41, Denver 33 1961 (10/29)—@San Diego 37, Denver 0 1961 (11/12)—San Diego 19, @Denver 16 1962 (9/7)—@Denver 30, San Diego 21 1962 (11/4)—Denver 23, @San Diego 20 1963 (10/6)—@Denver 50, San Diego 34 1963 (12/22)—@San Diego 58, Denver 20 1993 (12/22)—@San Diego 42, Derwer 14 1964 (10/18)—@San Diego 42, Derwer 14 1964 (11/8)—San Diego 31, @Derver 20 1965 (9/11)—@San Diego 34, Derwer 31 1965 (11/7)—San Diego 35, @Derver 21 1966 (10/30)—@San Diego 24, Derwer 17

Home (0-0) / Away (0-0) / S.B. (0-1)

1970 (10/25)-@San Francisco 19, Denver 14

1973 (9/23)—San Francisco 36, @Denver 34

1979 (11/18)—Denver 38, @San Francisco 28

1982 (9/19)—@Denver 24, San Francisco 21

1985 (11/11)-@Denver 17, San Francisco 16

1988 (10/9)—Denver 16, @San Fran. 13 (OT)

1989 (1/28)—San Francisco 55. Denver 10*

1994 (12/17)—@San Francisco 42, Denver 19

1997 (12/15)-@San Francisco 34, Denver 17

2000 (12/23)—@Denver 38. San Francisco 9

2002 (9/15)—Denver 24, @San Francisco 14

2006 (12/31)—San Fran. 26, @Denver 23 (OT)

*Super Bowl XXIV in New Orleans

RS Pts.-DEN 264, SF 258

Reg. Season: (33-18-0 / .647)

Home (0-0) / Away (0-1) / S.B. (0-0)

1977 (10/2)-Denver 24, @Seattle 13

1979 (9/23)-@Denver 37, Seattle 34

1979 (12/8)—@Seattle 28, Denver 23

1980 (11/23)—@Denver 36, Seattle 20

1980 (12/21)—Denver 25, @Seattle 17

1981 (12/13)—@Denver 23, Seattle 13

1982 (11/21)—Seattle 17, @Denver 10

1982 (1/2)—@Seattle 13, Denver 11

1983 (11/6)—@Seattle 27, Denver 19

1983 (11/20)-@Denver 38, Seattle 27

1983 (12/24)-@Seattle 31. Denver 7*

1984 (11/25)—Seattle 27, @Denver 24

1984 (12/15)—Denver 31, @Seattle 14

1985 (12/20)—Denver 27, @Seattle 24

1986 (10/26)—@Denver 20, Seattle 13

1986 (12/20)-@Seattle 41, Denver 16

1987 (9/13)—@Denver 40, Seattle 17

1987 (12/13)-@Seattle 28, Denver 21

1988 (12/11)-@Seattle 42, Denver 14

1989 (11/26)—@Denver 41. Seattle 14

1990 (12/23)-@Seattle 17, Denver 12

1991 (11/24)-@Seattle 13, Denver 10

1992 (12/20)-@Denver 10, Seattle 6

1993 (10/31)—@Denver 28, Seattle 17

1993 (11/28)—Denver 17, @Seattle 9

1994 (10/9)—Denver 16. @Seattle 9

1994 (11/13)-@Denver 17, Seattle 10

1995 (12/10)—Seattle 31, @Denver 27

1995 (10/1)-@Seattle 27, Denver 10

1996 (9/8)—Denver 30, @Seattle 20

1996 (12/1)-@Denver 34, Seattle 7

1997 (9/7)—Denver 35, @Seattle 14

1997 (11/2)—@Denver 30, Seattle 27

1998 (10/11)—Denver 21, @Seattle 16

1998 (12/27)-@Denver 28, Seattle 21

1999 (11/14)-@Seattle 20, Denver 17

2000 (11/26)—Denver 38, @Seattle 31

2000 (12/10)—@Denver 31, Seattle 24

2001 (10/14)-@Seattle 34, Denver 21

2001 (12/9)—@Denver 20. Seattle 7

2002 (11/17)—Denver 31, @Seattle 9

2006 (12/3)—Seattle 23. @Denver 20.

RS Pts.—DEN 1.191. SEA 997

*AFC Wild Card Playoff Game

PS Pts -- DFN 7, SFA 31

1999 (12/19)-@Denver 36, Seattle 30 (OT)

1992 (11/30)-@Seattle 16, Denver 13 (OT)

1991 (9/15)—@Denver 16, Seattle 10

1989 (10/22)—Denver 24, @Seattle 21 (OT)

1990 (9/23)-@Denver 34, Seattle 31 (OT)

1988 (9/4)—Seattle 21, @Denver 14

1985 (10/20)-@Denver 13, Seattle 10 (OT)

1981 (9/13)—@Seattle 13, Denver 10

1978 (10/1)—@Denver 28, Seattle 7 1978 (10/29)—Denver 20, @Seattle 17 (OT)

PS Pts.—DEN 10. SF 55

SEATTLE SEAHAWKS

Home (20-5) / Away (13-13)

Postseason: (0-1 / .000)

1966 (11/27)-@Denver 20, San Diego 17 1967 (11/22)—San Diego 38, @Denver 21 1967 (11/23)—@San Diego 24, Denver 20 1968 (10/20)—@San Diego 55, Denver 24 1968 (12/1)—San Diego 47, @Denver 23 1969 (11/2)—@Denver 13, San Diego 0 1969 (11/23)-@San Diego 45, Denver 24 1970 (11/8)—@San Diego 24, Denver 21 1970 (12/13)—@Denver 17, San Diego 17 (T) 1971 (10/17)—@Denver 20, San Diego 16 1971 (12/12)—@San Diego 45, Denver 17 1972 (9/24)—@San Diego 37. Denver 14 1972 (12/10)—@Denver 38, San Diego 13 1973 (11/11)—@Denver 30, San Diego 19 1973 (12/9)—Denver 42, @San Diego 28 1974 (10/20)—@Denver 27, San Diego 7 1974 (12/15)—@San Diego 17. Denver 0 1975 (11/16)—Denver 27, @San Diego 17 1975 (11/30)—@Denver 13, San Diego 10 (OT) 1976 (10/3)—@Denver 26, San Diego 0 1976 (11/14)—Denver 17, @San Diego 0 1977 (11/13)—Denver 17, @San Diego 14 1977 (12/11)—@Denver 17. San Diego 9 1978 (9/17)—@Denver 27, San Diego 14 1978 (10/8)—@San Diego 23, Denver 0 1979 (10/7)—@Denver 7, San Diego 0 1979 (12/17)—@San Diego 17, Denver 7 1980 (9/21)—San Diego 30, @Denver 13 1980 (1/19)—Denver 20, @San Diego 13 1981 (9/27)—@Denver 42, San Diego 24 1981 (11/29)—@San Diego 34, Denver 17 1982 (9/12)—San Diego 23, @Denver 3 1982 (11/28)—@San Diego 30 Denver 20 1983 (10/23)—@Denver 14, San Diego 6 1983 (11/27)-@San Diego 31, Denver 7 1984 (11/11)—@Denver 16, San Diego 13 1984 (12/9)—Denver 16, @San Diego 13 1985 (11/3)—@San Diego 30, Denver 10 1985 (11/17)—@Denver 30, San Diego 24 (OT) 1986 (10/12)—Denver 31, @San Diego 14 1986 (11/9)—San Diego 9, @Denver 3 1987 (11/29)—Denver 31, @San Diego 17 1987 (12/27)—@Denver 24, San Diego 0 1988 (9/11)—@Denver 34, San Diego 3 1988 (10/2)—Denver 12, @San Diego 0 1989 (10/8)—@Denver 16, San Diego 10 1989 (12/24)—@San Diego 19, Denver 16 1990 (11/11)—@San Diego 19, Denver 7 1990 (12/16)—@Denver 20, San Diego 10 1991 (9/22)—@Denver 27, San Diego 19 1991 (12/22)—Denver 17, @San Diego 14 1992 (9/13)—@Denver 21, San Diego 13 1992 (10/25)-@San Diego 24, Denver 21 1993 (9/12)—@Denver 34, San Diego 17 1993 (12/5)-@San Diego 13, Denver 10 1994 (9/4)—San Diego 37, @Denver 34 1994 (10/23)—Denver 20, @San Diego 15 1995 (9/24)—@San Diego 17, Denver 6 1995 (11/19)-@Denver 30, San Diego 27 1996 (10/6)—@Denver 28, San Diego 17 1996 (12/22)—@San Diego 16, Denver 10 1997 (11/30)—Denver 38, @San Diego 28 1997 (12/21)—@Denver 38, San Diego 3 1998 (11/8)—@Denver 27, San Diego 10 1998 (11/29)—Denver 31, @San Diego 16 1999 (11/7)—Denver 33, @San Diego 17 1999 (1/2)—San Diego 12, @Denver 6 2000 (10/8)—Denver 21, @San Diego 7 2000 (11/19)—@Denver 38, San Diego 37 2001 (10/21)—@San Diego 27, Denver 10 (11/11)—@Denver 26, San Diego 16 2002 (10/6)-@Denver 26, San Diego 9 2002 (12/1)—@San Diego 30, Denver 27 (OT) 2003 (9/14)—Denver 37, @San Diego 13 2003 (11/16)-@Denver 37, San Diego 8 2004 (9/26)—@Denver 23, San Diego 13 2004 (12/5)—@San Diego 20, Denver 17 2005 (9/18)-@Denver 20, San Diego 17 2005 (12/31)—Denver 23, @San Diego 7 2006 (11/19)—San Diego 35, @Denver 27 2006 (12/10)—@San Diego 48, Denver 20 2007 (10/7)—San Diego 41, @Denver 3 (12/24)—@San Diego 23, Denver 3 2008 (9/14)—@Denver 39, San Diego 38 2008 (12/28)-@San Diego 52, Denver 21 2009 (10/19)—Denver 34, @San Diego 23 2009 (11/22)—San Diego 32, @Denver 3 RS Pts.—DEN 2,111, SD 2,155

Franchise in Los Angeles before 1961

SAN FRANCISCO 49ERS TAMPA BAY BUCCANEERS Reg. Season: (6-5-0 / .545) Reg. Season: (5-2-0 / .714) Home (3-2) / Away (3-3) Home (3-1) / Away (2-1) Postseason: (0-1 / .000)

1976 (11/7)-@Denver 48, Tampa Bay 13 1981 (11/15)—Denver 24, @Tampa Bay 7 1993 (12/26)—Tampa Bay 17, @Denver 10 1996 (9/15)—@Denver 27, Tampa Bay 23 1999 (9/26)—@Tampa Bay 13, Denver 10 2004 (10/3)—Denver 16, @Tampa Bay 13 2008 (10/5)-@Denver 16, Tampa Bay 13 RS Pts.—DEN 151. TB 99

TENNESSEE TITANS Reg. Season: (13-20-1 / .397) Home (8-7-1) / Away (5-13) Postseason: (2-1 / .667) Home (2-0) / Away (0-1) / S.B. (0-0)

1960 (11/6)-Houston 45, @Denver 25 1960 (11/20)—@Houston 20, Denver 10 1961 (11/5)—Houston 55, @Denver 14 1961 (11/26)-@Houston 45, Denver 14 1962 (10/21)—@Denver 20, Houston 10 1962 (12/2)—@Houston 34, Denver 17 1963 (9/14)-@Houston 20, Denver 14 1963 (10/13)—Houston 33. @Denver 24 1964 (9/27)—Houston 38. @Denver 17 1964 (12/20)—@Houston 34, Denver 15 1965 (10/17)—@Denver 28, Houston 17 1965 (11/14)—Denver 31, @Houston 21 1966 (9/3)—@Houston 45, Denver 7 1966 (10/2)—@Denver 40, Houston 38 1967 (10/1)—@Houston 10, Denver 6 1967 (11/12)—Houston 20, @Denver 18 1968 (11/17)—@Houston 38, Denver 17 1969 (10/26)-@Houston 24, Denver 21 1969 (11/16)—@Denver 20, Houston 20 (T) 1970 (11/29)—@Houston 31. Denver 21 1972 (9/17)—@Denver 30, Houston 17 1973 (10/14)—Denver 48, @Houston 20 1974 (12/8)—@Denver 37, Houston 14 1976 (10/10)—@Houston 17, Denver 3 1977 (12/4)—Denver 24. @Houston 14 1979 (12/23)-@Houston 13, Denver 7' 1980 (11/2)—Houston 20, @Denver 16 1983 (10/9)—Denver 26, @Houston 14 1985 (10/6)—@Denver 31, Houston 20 1987 (10/4)—Houston 40, @Denver 10 1987 (1/10)-@Denver 34, Houston 10** 1991 (10/6)—@Houston 42, Denver 14 1991 (1/4)—@Denver 26, Houston 24** 1992 (10/18)—@Denver 27, Houston 21 1995 (11/26)—@Houston 42. Denver 33 2004 (12/25)-Denver 37, @Tennessee 16 2007 (11/19)—@Denver 34, Tennessee 20 RS Pts.—DEN 749, TEN 915 PS Pts.—DEN 67, TEN 47 *AFC Wild Card Playoff Game

known as the Oilers before 1999 **WASHINGTON REDSKINS** Reg. Season: (6-5-0 / .545) Home (4-2) / Away (2-3) Postseason: (0-1 / .000) Home (0-0) / Away (0-0) / S.B. (0-1)

**AFC Divisional Playoff Game

Franchise in Houston before 1997 and

1970 (11/1)-Washington 19, @Denver 3 1974 (9/30)—@Washington 30, Denver 3 1980 (10/13)—@Denver 20, Washington 17 1986 (12/13)—@Denver 31, Washington 30 1987 (1/31)—Washington 42, Denver 10* 1989 (11/20)—Denver 14, @Washington 10 1992 (10/12)—@Washington 34, Denver 3 1995 (9/17)—@Denver 38, Washington 31 1998 (9/27)—Denver 38. @Washington 16 2001 (11/18)—Washington 17, @Denver 10 2005 (10/9)—@Denver 21, Washington 19 2009 (11/15)—@Washington 27, Denver 17 RS Pts.—DEN 198, WAS 250

PS Pts.—DEN 10, WAS 42 *Super Bowl XXII in San Diego



BRONCOS VS. THE NFL (REGULAR SEASON / POSTSEASON / PRESEASON)

REGULAR SEASON								POSTSEASON			PRESEASON			
Franchise	W	L	T	Pct.	PF	PA	W	L	Pct.	W	L	T	Pct.	
Arizona Cardinals	7	0	1	.938	235	86	0	0	.000	15	5	0	.750	
Atlanta Falcons	8	4	0	.667	341	285	1	0	1.000	4	2	0	.667	
Baltimore Ravens	3	4	0	.429	119	157	0	1	.000	0	0	0	.000	
Buffalo Bills	15	18	1	.456	757	798	0	1	.000	3	4	0	.429	
Carolina Panthers	2	1	0	.667	64	47	0	0	.000	2	1	0	.667	
Chicago Bears	6	7	0	.462	220	266	0	0	.000	4	3	0	.571	
Cincinnati Bengals	17	8	0	.680	523	449	0	0	.000	3	1	0	.750	
Cleveland Browns	18	5	0	.783	554	329	3	0	1.000	1	1	0	.500	
Dallas Cowboys	6	4	0	.600	243	210	0	1	.000	7	6	0	.538	
Detroit Lions	6	4	0	.600	225	203	0	0	.000	2	2	0	.500	
Green Bay Packers	5	5	1	.500	188	225	1	0	1.000	6	3	0	.667	
Houston Texans	1	1	0	.500	44	44	0	0	.000	4	1	0	.800	
Indianapolis Colts	11	7	0	.611	391	346	0	2	.000	7	6	0	.538	
Jacksonville Jaguars	3	4	0	.429	149	135	1	1	.500	0	2	0	.000	
Kansas City Chiefs	45	54	0	.455	2,004	2,345	1	0	1.000	1	7	0	.125	
Miami Dolphins	3	11	1	.233	260	352	1	0	1.000	5	6	0	.455	
Minnesota Vikings	5	7	0	.417	258	253	0	0	.000	5	6	0	.455	
New England Patriots	25	16	0	.610	948	834	2	0	1.000	5	3	0	.625	
New Orleans Saints	7	2	0	.778	242	189	0	0	.000	2	3	0	.400	
New York Giants	5	5	0	.500	191	167	0	1	.000	0	2	0	.000	
New York Jets	16	14	1	.532	763	677	1	0	1.000	1	2	0	.333	
Oakland Raiders	41	56	2	.424	1,941	2,121	1	1	.500	4	7	0	.364	
Philadelphia Eagles	4	7	0	.364	244	230	0	0	.000	0	1	0	.000	
Pittsburgh Steelers	13	7	1	.643	458	435	3	3	.500	0	0	0	.000	
St. Louis Rams	5	6	0	.455	238	224	0	0	.000	6	2	0	.750	
San Diego Chargers	54	45	1	.545	2,111	2,155	0	0	.000	2	5	0	.286	
San Francisco 49ers	6	5	0	.545	264	258	0	1	.000	18	15	0	.545	
Seattle Seahawks	33	18	0	.647	1,191	997	0	1	.000	7	1	0	.875	
Tampa Bay Buccaneers	5	2	0	.714	151	99	0	0	.000	2	0	0	1.000	
Tennessee Titans	13	20	1	.397	749	915	2	1	.667	5	5	0	.500	
Washington Redskins	6	5	0	.545	198	250	0	1	.000	1	5	0	.167	
TOTALS	394	352	10	.528	16,264	16,081	17	15	.531	122	107	0	.533	

	BRONCOS VS.	AFC	WEST	(REGULAR	SEAS	ON / SINCE AFL	-NFL M	ERGER)
Year		OAK	SD	SEA	TB*	Home	Away	Overall
1970		0-2	0-1-1	_	_	1-1-1	0-3	1-4-1
1971		0-2	1-1	_	_	1-2	0-3	1-5
1972	0-2	1-1	1-1	_	_	1-2	1-2	2-4
1973	1-1	0-1-1	2-0	_	_	2-0-1	1-2	3-2-1
1974	1-1	1-1	1-1	_	_	1-2	2-1	3-3
1975	i 1-1	0-2	2-0	_	_	2-1	1-2	3-3
1976		0-2	2-0	_	1-0	3-1	2-1	5-2
1977	2-0	1-1	2-0	1-0	_	2-1	4-0	6-1
1978	2-0	2-0	1-1	2-0	_	4-0	3-1	7-1
1979	2-0	0-2	1-1	1-1	_	3-1	1-3	4-4
1980	0-2	0-2	1-1	2-0	_	1-3	2-2	3-5
1981	1-1	2-0	1-1	1-1	_	4-0	1-3	5-3
1982	. 0-1	0-1	0-2	0-2	_	0-3	0-3	0-6
1983	1-1	0-2	1-1	1-1	_	3-1	0-4	3-5
1984		2-0	2-0	1-1	_	3-1	3-1	6-2
1985	2-0	0-2	1-1	2-0	_	3-1	2-2	5-3
1986		2-0	1-1	1-1	_	3-1	2-2	5-3
1987		2-0	2-0	1-1	_	4-0	3-1	7-1
1988		0-2	2-0	0-2	_	2-2	1-3	3-5
1989		1-1	1-1	2-0	_	4-0	2-2	6-2
1990		0-2	1-1	1-1	_	3-1	0-4	3-5
1991	2-0	0-2	2-0	1-1	_	3-1	2-2	5-3
1992		1-1	1-1	1-1	_	4-0	0-4	4-4
1993		0-2	1-1	2-0	_	3-1	1-3	4-4
1994		0-2	1-1	2-0	_	1-3	3-1	4-4
1995		2-0	1-1	0-2	_	2-2	1-3	3-5
1996		2-0	1-1	2-0	_	4-0	2-2	6-2
1997		1-1	2-0	2-0	_	4-0	2-2	6-2
1998		2-0	2-0	2-0	_	4-0	4-0	8-0
1999		2-0	1-1	1-1	_	2-2	2-2	4-4
2000		2-0	2-0	2-0	_	3-1	3-1	6-2
2001		1-1	1-1	1-1	_	4-0	0-4	4-4
2002		0-2	1-1		_	2-1	1-2	3-3
2003		2-0	2-0	_	_	3-0	2-1	5-1
2004		1-1	1-1	_	_	2-1	1-2	3-3
2005		2-0	2-0	_	_	3-0	2-1	5-1
2006		2-0	0-2	_	_	2-1	1-2	3-3
2007		1-1	0-2	_	_	2-1	1-2	3-3
2008		1-1	1-1	_	_	2-1	1-2	3-3
2009		1-1	1-1	_	_	0-3	3-0	3-3
TOTA		37-41-1	49-30-1	32-17	1-0	100-42-2	63-81	163-123-2
						ar of evictence In 1977 th		

*Tampa Bay was a member of the AFC Western Division during the franchise's first year of existence. In 1977, the Buccaneers moved to the NFC Central and the Seattle Seahawks moved from the NFC West to the AFC West. Seattle moved back to the NFC West in 2002.





BRONCOS

BRONCOS RECORD IN PRIMETIME / OVERTIME GAMES

MONDAY NIGHT FOOTBALL

Overall record: 27-33-1 / Home: 20-10-1 / Road: 7-23 (Home team in caps)

Pittsburgh 28, DENVER 10, Nov. 9, 2009 Denver 34, SAN DIEGO 23, Oct. 19, 2009 NEW ENGLAND 41, Denver 7, Oct. 20, 2008 Denver 41, OAKLAND 14, Sept. 8, 2008 SAN DIEGO 23, Denver 3, Dec. 24, 2007 DENVER 34, Tennessee 20, Nov. 19, 2007 Green Bay 19, DENVER 13, Oct. 29, 2007 (OT) DENVER 13, Baltimore 3, Oct. 9, 2006 DENVER 30, Kansas City 10, Sept. 26, 2005 CINCINNATI 23. Denver 10. Oct. 25. 2004 New England 30, DENVER 26, Nov. 3, 2003 DENVER 31, Oakland 10, Sept. 22, 2003 Oakland 34. DENVER 10. Nov. 11. 2002 BALTIMORE 34. Denver 23. Sept. 30. 2002 BALTIMORE 34, Denver 23, Sept. 30, 2002
OAKLAND 38, Denver 28, Nov. 5, 2001
DENVER 31, New York Giants 20, Sept. 10, 2001
DENVER 27, Oakland 24, Nov. 13, 2000
ST. LOUIS 41, Denver 36, Sept. 4, 2000
JACKSONVILLE 27, Denver 24, Dec. 13, 1999
DENVER 27, Oakland 21, Nov. 22, 1999
Miami 38, DENVER 21, Sept. 13, 1999
MIAMI 31, Denver 21, Dec. 21, 1998
MIAMI 31, Denver 21, Dec. 21, 1998 MIAMI 31, Denver 21, Dec. 21, 1998 Denver 30, KANSAS CITY 7, Nov. 16, 1998 DENVER 27, New England 21, Sept. 7, 1998 SAN FRANCISCO 34, Denver 17, Dec. 15, 1997 DENVER 31, Oakland 3, Nov. 24, 1997 DENVER 34, New England 13, Oct. 6, 1997 Denver 22, OAKLAND 21, Nov. 4, 1996 DENVER 27, Oakland 0, Oct. 16, 1995 Kansas City 31, DENVER 28, Oct. 17, 1994 BUFFALO 27, Denver 20, Sept. 26, 1994 BUFFALU 27, DEIIVEL 20, OED. 20, 1997 L.A. Raiders 23, DENVER 20, Oct. 18, 1993 KANSAS CITY 15, Denver 7, Sept. 20, 1993 SEATTLE 16, Denver 13 (OT), Nov. 30, 1992 SEATTLE 16, Denver 13 (OT), Nov. 30, 1992
WASHINGTON 34, Denver 3, Oct. 12, 1992
Cleveland 30, DENVER 29, Oct. 8, 1990
DENVER 24, Kansas City 23, Sept. 17, 1990
Denver 14, WASHINGTON 10, Nov. 20, 1989
Denver 28, BUFFALD 14, Sept. 18, 1989
INDIANAPOLIS 55, Denver 23, Oct. 31, 1988
L.A. Raiders 30, DENVER 27, Sept. 26, 1988 (OT)
DENVER 31, Chicago 20, Nov. 16, 1985 DENVER 31, Chicago 29, Nov. 16, 1987 MINNESOTA 34, Denver 27, Oct. 27, 1987 DENVER 30, L.A. Raiders 14, Oct. 12, 1987 NEW YORK JETS 22, Denver 10, Oct. 20, 1986 Denver 21, PITTSBURGH 10, Sept. 15, 1986 DENVER 17. San Francisco 16. Nov. 11. 1985 DENVER 17, Green Bay 14, Oct. 15, 1984 DENVER 19, Minnesota 17, Nov. 2, 1981 OAKLAND 9, Denver 3, Dec. 1, 1980 DENVER 20, Washington 17, Oct. 13, 1980 NEW ENGLAND 23, Denver 14, Sept. 29, 1980 SAN DIEGO 17, Denver 7, Dec. 17, 1979 PITTSBURGH 42, Denver 7, Oct. 22, 1979 PTITSBURGH 42, DEIIVET 7, OCI. 22, 1975
DENVER 16, Chicago 7, Oct. 16, 1978
MINNESOTA 12, Denver 9 0T, Sept. 11, 1978
OAKLAND 17, Denver 10, Dec. 8, 1975 DENVER 23, Green Bay 13, Sept. 29, 1975 Kansas City 42, DENVER 34, Nov. 18, 1974 WASHINGTON 30, Denver 3, Sept. 30, 1974 DENVER 23, Oakland 23, Oct. 22, 1973 (T)



MONDAY NIGHT REGULARS

The Broncos have appeared on Monday Night Football at least once in each of the last 18 sea-FOOTBALL sons and are set to play one Monday night game in 2010.

Including its Nov. 22, 2010, game at San Diego, Denver's 19-year streak of making at least one appearance on Monday Night Football is the longest active streak in the NFL and is the fourth longest of its kind all-time since the first Monday Night Football game was played in 1970.

SUNDAY NIGHT GAMES

Overall record: 18-15-0 / Home: 10-6 / Road 8-9 (Home team in caps)

SAN DIEGO 52, Denver 21, Dec. 28, 2008 DENVER 31. Pittsburgh 28. Oct. 21. 2007 Seattle 23, DENVER 20, Dec. 3, 2006 San Diego 35. DENVER 27. Nov. 19. 2006 DENVER 13, Oakland 3, Oct. 15, 2006 Denver 17, NEW ENGLAND 7, Sept. 24, 2006 Oakland 25, DENVER 24, Nov. 28, 2004 DENVER 34, Kansas City 24, Sept. 12, 2004 Denver 31, INDIANAPOLIS 17, Dec. 21, 2003 Indianapolis 23. DENVER 20 (OT), Nov. 24, 2002 Miami 24. DENVER 22. Oct. 13. 2002 DENVER 20, Seattle 7, Dec. 9, 2001 Denver 38, ARIZONA 17, Sept. 23, 2001 SEATTLE 20, Denver 17, Nov. 14, 1999 Denver 31, SAN DIEGO 16, Nov. 29, 1998 Denver 38, SAN DIEGO 28, Nov. 30, 1997 SAN DIEGO 16. Denver 10. Dec. 22. 1996 DENVER 27, Tampa Bay 23, Sept. 15, 1996 PHILADELPHIA 31, Denver 13, Nov. 12, 1995 Denver 37, NEW ENGLAND 3, Oct. 8, 1995 DENVER 22, Buffalo 7, Sept. 3, 1995 San Diego 37, DENVER 34, Sept. 4, 1994 GREEN BAY 30. Denver 27. Oct. 10. 1993 DENVER 27, N.Y. Giants 13, Nov. 15, 1992 DENVER 17, L.A. Raiders 13, Sept. 6, 1992 DENVER 20, Pittsburgh 13, Nov. 3, 1991 Denver 13, MINNESOTA 6, Sept. 29, 1991 SEATTLE 17, Denver 12, Dec. 23, 1990 MINNESOTA 27. Denver 22. Nov. 4, 1990 SEATTLE 42, Denver 14, Dec. 11, 1988 SEATTLE 28, Denver 21, Dec. 13, 1987 Denver 24, CLEVELAND 14, Sept. 16, 1984 DENVER 21, Oakland 6, Dec. 3, 1978



OVERTIME GAMES

Overall record: 23-15-2 / Home: 12-6-1 / Road: 11-9-1 (Home team in caps)

DENVER 20, New England 17, Oct. 11, 2009 DENVER 22, Minnesota 19, Dec. 30, 2007 CHICAGO 37, Denver 34, Nov. 25, 2007 Green Bay 19, DENVER 13, Oct. 29, 2007 DENVER 23, Oakland 20, Sept. 16, 2007 San Francisco 26, DENVER 23, Dec. 31, 2006 DENVER 9, Kansas City 6, Sept. 17, 2006 Denver 24, DALLAS 21, Nov. 24, 2005 DENVER 23, Cleveland 20, Dec. 14, 2003 SAN DIEGO 30. Denver 27. Dec. 1, 2002 Indianapolis 23, DENVER 20, Nov. 24, 2002 Denver 37, KANSAS CITY 34, Oct. 20, 2002 KANSAS CITY, 26, Denver 23, Dec. 16, 2001 DENVER 36, Seattle 30, Dec. 19, 1999 DENVER 27, Oakland 21, Nov. 22, 1999 Denver 23, BUFFALO 20, Oct. 26, 1997 Denver 20, KANSAS CITY 17, Dec. 4, 1994 N.Y. JETS 25, Denver 22, Sept. 11, 1994 LOS ANGELES RAIDERS 33, Denver 30, Jan. 2, 1994 EGS ANGELES ANDERS 33, Devil 30, 3ali. 2, 1394 SEATTLE 16, Denver 13, Nov. 30, 1992 Chicago 16, DENVER 13, Nov. 18, 1990 DENVER 34, Seattle 31, Sept. 23, 1990 LOS ANGELES RAIDERS 16, Denver 13, Dec. 3, 1989 Denver 24, SEATTLE 21, Oct. 22, 1989 Denver 16, SAN FRANCISCO 13, Oct. 9, 1988 L.A. Raiders 30. DENVER 27. Sept. 26. 1988 Denver 17, GREEN BAY (Milw.) 17, Sept. 20, 1987 (T) Denver 23, CLEVELAND 20, Jan. 11, 1987 Los Angeles Raiders 17, DENVER 14, Dec. 8, 1985 LOS ANGELES RAIDERS 31, Denver 28, Nov. 24, 1985 DENVER 30, San Diego 24, Nov. 17, 1985 DENVER 13, Seattle 10, Oct. 20, 1985 Denver 22, LOS ANGELES RAIDERS 19, Oct. 28, 1984 DENVER 23, Cleveland 20, Nov. 8, 1981 Denver 20, ATLANTA 17, Sept. 16, 1979 Denver 20, SEATTLE 17, Oct. 29, 1978 Denver 23, KANSAS CITY 17, Sept. 24, 1978 MINNESOTA 12, Denver 9, Sept. 11,1978 DENVER 13, San Diego 10, Nov. 30, 1975 DENVER 35. Pittsburgh 35. Sept. 22, 1974 (T) *1986 AFC Championship Game

BRONCOS RECORD ON HOLIDAYS / AFTER BYE WEEKS

THANKSGIVING GAMES

Overall record: 4-7-0 / Home: 1-2 / Road: 3-5 (Home team in caps)

DENVER 26, N.Y. Giants 6, Nov. 26, 2009 KANSAS CITY 19, Denver 10, Nov. 23, 2006 Denver 24, DALLAS 21, Nov. 24, 2005 (OT) Denver 26, DALLAS 24, Nov. 22, 2001 DETROIT 40, Denver 27, Nov. 22, 1990 DETROIT 17, Denver 14, Nov. 23, 1978 Denver 31, DETROIT 27, Nov. 28, 1974 KANSAS CITY 31, Denver 17, Nov. 27, 1969 SAN DIEGO 24. Denver 20. Nov. 23. 1967 Oakland 26, DENVER 10, Nov. 28, 1963 New York Titans 46, DENVER 45, Nov. 22, 1962

CHRISTMAS GAMES

Overall record: 2-0-0 / Home: 0-0 / Road: 2-0 (Home team in caps)

Denver 37, TENNESSEE 16, Sat., Dec. 25, 2004 Denver 17, DETROIT 7, Sat., Dec. 25, 1999

AFTER THE BYE WEEK

Overall record: 15-6-0 / Home: 11-3 / Road: 4-3 (Home team in caps)

BALTIMORE 30. Denver 7. Nov. 1, 2009 Miami 26. DENVER 17. Nov. 2. 2008 DENVER 31, Pittsburgh 28, Oct. 21, 2007 DENVER 13. Baltimore 3. Oct. 9. 2006 Denver 31, OAKLAND 17, Nov. 13, 2005 Denver 34, NEW ORLEANS 13, Nov. 21, 2004 DENVER 37, San Diego 8, Nov. 16, 2003 Oakland 34, DENVER 10, Nov. 11, 2002 DENVER 23, Oakland 17, Dec. 30, 2001 Denver 30, NEW YORK JETS 23, Nov. 5, 2000 Kansas City 16, DENVER 10, Dec. 5, 1999 DENVER 37, Jacksonville 24, Oct. 25, 1998 OAKLAND 28, Denver 25, Oct. 19, 1997 DENVER 45, Baltimore 34, Oct. 20, 1996 DENVER 38, Arizona 6, Nov. 5, 1995 Denver 16, SEATTLE 9, Oct. 9, 1994 DENVER 28. Seattle 17. Oct. 31. 1993 DENVER 35. Indianapolis 13. Oct. 3. 1993 DENVER 27. New York Jets 16. Nov. 8, 1992 DENVER 19, Kansas City 16, Oct. 20, 1991 MINNESOTA 27, Denver 22, Nov. 4, 1990

Note: The bye week was introduced by the NFL in 1990. In 1993, the league adjusted the schedule to include two bye weeks per team, but the schedule changed back to one bye per club in 1994.

Broncos Miscellaneous Won-Lost Statistics

MOST SUCCESSFUL SEASONS (BY CATEGORY)

BEST WINNING PERCENTAGE

1998 — .875 (14-2) 1977 — .857 (12-2) 2005 — .813 (13-3) 1996 — .813 (13-3) 1984 — .813 (13-3) 1997 - .750(12-4)

1991 - .750(12-4)1987 - .700(10-4-1)2000 - .688 (11-5)

1989 - .688 (11-5)1986 — .688 (11-5)

1985 - .688 (11-5)

MOST REGULAR SEASON WINS

1998 — 14 wins (2 losses) 2005 — 13 wins (3 losses) 1996 — 13 wins (3 losses) 1984 — 13 wins (3 losses) 1997 — 12 wins (4 losses) 1991 — 12 wins (4 losses) 1977 — 12 wins (2 losses) 2000 — 11 wins (5 losses) 1989 — 11 wins (5 losses) 1986 — 11 wins (5 losses) 1985 — 11 wins (5 losses)

MILESTONE GAMES IN BRONCOS HISTORY (REGULAR SEASON ONLY)

IST GAME

September 9, 1960, at Boston Patriots (W) 13-10

50TH GAME

November 3, 1963, vs. Buffalo Bills (L) 28-30

100TH GAME

September 10, 1967, at Oakland Raiders (L) 51-0

200TH GAME

October 6, 1974, at Kansas City Chiefs (W) 17-14

300TH GAME

December 21, 1980, at Seattle Seahawks (W) 25-17

400TH GAME

November 29, 1987, at San Diego Chargers (W) 31-17

500TH GAME

January 2, 1994, at Los Angeles Raiders (L) 33-30 OT

600TH GAME

September 24, 2000, vs. Kansas City Chiefs (L) 23-22

700TH GAME

November 5, 2006, at Pittsburgh Steelers (W) 31-20

800TH GAME

Denver's 800th regular-season game will occur in its 12th contest of the 2012 season.

BRONCOS ALL-TIME RECORD BY THE DAY

	REC	ULAR SEAS	ON	POSTSEASON						
	Home	Road	Total	Home	Road	Neutral	Total			
Thu.	1-3-0 (.000)	4-6-0 (.400)	5-9-0 (.357)	_	_	_	_			
Fri.	2-0-0 (1.000)	3-4-0 (.429)	5-4-0 (.556)	_	_	_	_			
Sat.	6-4-0 (.600)	8-14-1 (.370)	14-18-1 (.439)	5-1 (.833)	0-2 (.000)	_	5-3 (.625)			
Sun.	210-116-6 (.642)	133-172-2 (.436)	343-288-8 (.543)	7-2 (.778)	3-6 (.333)	2-4 (.333)	12-12 (.500)			
Mon.	20-10-1 (.661)	7-23-0 (.233)	27-33-1 (.451)	_	_	_	_			
TOTAL	239-133-7 (.640)	155-219-3 (.415)	394-352-10 (.528)	12-3 (.800)	3-8 (.273)	2-4 (.333)	17-15 (.531)			

BRONCOS ALL-TIME RECORD BY THE MONTH

	REC	ULAR SEAS	ON	POSTSEASON						
	Home	Road	Total	Home	Road	Neutral	Total			
Aug.	1-0-0 (1.000)	0-0-0 (.000)	1-0-0 (1.000)	_	_	_	_			
Sept.	64-24-2 (.722)	35-45-1 (.438)	99-69-3 (.588)	_	_	_	_			
Oct.	68-36-1 (.652)	44-52-1 (.459)	112-88-2 (.559)	_	_	_	_			
Nov.	56-46-3 (.548)	51-47-1 (.520)	107-93-4 (.534)	_	_	_	_			
Dec.	49-25-1 (.660)	25-72-0 (.258)	74-97-1 (.433)	2-1 (.667)	0-4 (.000)	_	2-5 (.286)			
Jan.	1-2-0 (.333)	0-3-0 (.000)	1-5-0 (.167)	10-2 (.833)	3-4 (.429)	2-4 (.333)	15-10 (.600)			
TOTAL	239-133-7 (.640)	155-219-3 (.415)	394-352-10 (.528)	12-3 (.800)	3-8 (.273)	2-4 (.333)	17-15 (.531)			

BRONCOS ALL-TIME RECORD BY THE DECADE

		REGULAR	SEASON	POSTSEASON						
	Home	Road	Total	Home	Road	Neutral	Total			
1960s	24-43-3 (.364)	15-54-1 (.221)	39-97-4 (.293)	_	_	_	_			
1970s	43-25-4 (.625)	32-39-1 (.451)	75-64-5 (.538)	2-0 (1.000)	0-2 (.000)	0-1 (.000)	2-3 (.400)			
1980s	58-19-0 (.753)	35-39-1 (.473)	93-58-1 (.615)	5-1 (.833)	1-1 (.500)	0-3 (.000)	6-5 (.545)			
1990s	60-20-0 (.750)	34-46-0 (.425)	94-66-0 (.588)	4-1 (.800)	2-2 (.500)	2-0 (1.000)	8-3 (.727)			
2000s	54-26-0 (.675)	39-41-0 (.488)	93-67-0 (.581)	1-1 (.500)	0-3 (.000)	0-0 (.000)	1-4 (.200)			
TOTAL	239-133-7 (.640)	155-219-3 (.415)	394-352-10 (.528)	12-3 (.800)	3-8 (.273)	2-4 (.333)	17-15 (.531)			

BRONCOS ALL-TIME SEASON OPENERS

Overall record: 32-17-1 / Home: 23-6-1 / Road: 9-11

FINAL STATISTICS

		Head	Coa	:h: Jos	sh Mo	Daniel	s AFC	W	est	: 2n	d	Home Stadiu	m: IN	VESCO	Field a	t Mile F	ligh		
Date Sept 13 Sept 20 Sept 27 Oct 4 Oct 11 Oct 19 Nov 1 Nov 9 Nov 15 Nov 22 Nov 26	W-L W W W W L L L	23 17- 20- 34- 7- 10- 17- 3- 26	2-7 7-6 3-3 10 17 23 30 28 27 32 3-6	Oppoor at Cin Clevel at Oal Dallas New E at Sar at Bal Pittsb at Wa San D	cinnat land kland Englan Dieg timore urgh shingt liego York G	d (OT) o on iants	Ai	7: 4: 7: 6: 7: 7: 8: 7:	2,8 3,9 5,6 6,4 6,0 8,6 1,1 6,7 5,2 4,7	31 31 02 40 11 15 32 16 47 07		RUSHING Moreno Buckhalter Jordan Orton Hillis Marshall Royal Simms BRONCOS OPPONENTS RECEIVING			No. 247 120 25 24 13 7 1 3 440 458	Yds. 947 642 86 71 54 39 1 -4 1836 2059 Yds.	Avg. 3.8 5.4 3.4 3.0 4.2 5.6 1.0 -1.3 4.2 4.5	Long 36 45t 13 13 13 14 1 -1 45t 56t Long	TD 7 1 0 0 1 0 0 0 9 11 TD
Dec 6 Dec 13 Dec 20 Dec 27 Jan 3	W L L L	44- 16- 19- 27- 24-	28 20 30	at Kar at Ind Oakla at Phi Kansa	ianapo nd ladelp	olís		6 7 6	8,9 7,2 4,5 9,1 3,7	48 02 44		Marshall Gaffney Royal Scheffler Buckhalter Graham			101 54 37 31 31 28	1120 732 345 416 240 289	11.1 13.6 9.3 13.4 7.7 10.3	75t 49 20 52 30 24	10 2 0 2 0
TOTAL FIRS Rushing Passing Penalty 3RD DOWN 3rd Down 4TH DOWN 4th Down	ST DO\ I: MAD n Pct. : MAD	WNS DE/ATT				30/ 9: 18/ 2: 78/21: 36.: 7/1: 38.:	6 5 6 5 5 5 8	8	1 1/2 37 8/	90 99 67 24		Moreno Stokley Lloyd Hillis Kuper BRONCOS OPPONENTS *receiving yarda	ge gai	ned by i	28 19 8 4 0 341 298 ateral	213 327 117 19 *7 3825 3222	7.6 17.2 14.6 4.8 — 11.2 10.8	27 87t 44 6 7 87t 53	2 4 0 0 0 21 18
POSSESSIO TOTAL NET Avg. Per Total Play Avg. Per NET YARDS Avg. Per Total Rus NET YARDS Avg. Per Sacked/Y	ON AVO YARD Game ys Play B RUSH Game shes B PASS Game	S HING SING				30:0: 546: 341. 103: 5.: 183: 114.: 44: 362: 226.: 34/19:	3 3 4 2 3 6 8 0 7 7		29: 50 31: 10 20 128	57 40 5.0 07 5.0 5.9 8.7 58 81 6.3		INTERCEPTIONS Goodman Bailey McBath Hill Dawkins Law Scheffler Woodyard BRONCOS OPPONENTS			No. 5 3 2 2 2 1 1 1 1 1 17 13	Yds. 65 18 28 18 0 37 5 0 171 237	Avg. 13.0 6.0 14.0 9.0 0.0 37.0 5.0 0.0 10.1 18.2	Long 30 11 25 18 0 37 5 0 37 60t	TD 0 0 0 0 0 0 0 0 0 0 0 0 0 0 0 0 3
Gross Ya Att./Com Completi Had Inter PUNTS/AVE NET PUNTII PENALTIES/ FUMBLES/B TOUCHDOW	ords pletion con Pct rcepted RAGE NG AV YARD	ns t. d G.				382: 558/34 61. 1: 78/43. 78/36. 93/80 15/1	5 1 1 3 4 7 0	51 76 76 7	32 0/2 58 6/40 6/40 78/7 30/	98 3.4 17 6.3 0.0		PUNTING Berger Kern TM BRONCOS OPPONENTS PUNT RETURNS Royal A. Smith	No. 51 27 78 76	Yds. 2142 1245 3387 3520 No	46.1 43.4 46.3 . F(335	2 6 8 3 . Av	.2 71t .7 21	0 0 0 0 0 TD 1 0
Rushing Passing Returns SCORE BY I BRONCOS	PERIO	DS	1 57	2 80	10	2 3 01	9 1 4 4 (35)T 3	P 3	11 18 5 TS		McKinley Hill Barrett BRONCOS OPPONENTS KICKOFF RETUR	NS	4-31	1 () (1 1 () 0) 9	.0 0 - 5 . 5 71t	0 0 0 1 1
OPPONENT: SCORING Prater Marshall Moreno Stokley Gaffney Royal Scheffler Ayers Buckhalter Goodman	S	TD 0 10 9 4 2 2 2 1 1 1 1	84 Ru 0 0 7 0 0 0 0 0 1 0	82 Pa 0 10 2 4 2 0 2 0 0	Ret 0 0 0 0 0 2 0 1	67 10 PAT 32/32	01 FG 30/35	0 0 0 0 0 0 0 0	P P 1	75 22 60 54 24 12 12 6 6 6		Royal Buckhalter McKinley Hillis A. Smith Hochstein Jordan Larsen Polumbus Quinn Thomas BRONCOS OPPONENTS			26 8 7 6 4 1 1 1 1 57 49	621 184 158 134 75 6 6 13 0 19 1 1217 1115	23.9 23.0 22.6 22.3 18.8 6.0 6.0 13.0 0.0 19.0 21.4 22.8	93t 41 30 24 23 6 6 13 0 19 1 93t 95t	1 0 0 0 0 0 0 0 0 0 0 0
Graham Hillis BRONCOS OPPONENT	S	1 34 34	0 1 9 11	1 0 21 18	0 0 4 5	32/32 33/34	30/35 29/31	0 0 0	3	6 2 6 2 4		FIELD GOALS Prater BRONCOS OPPONENTS		1-19 0/0 0/0 1/1	20-2 14/1 14/1 8/	4 4	-39 6/8 6/8 7/7	40-49 8/10 8/10 9/10	50+ 2/3 2/3 4/5

2-PT. CONVERSIONS: BRONCOS 0-2, OPPONENTS 0-0

SACKS: Dumervil 17, Holliday 5, Reid 4, Davis 3.5, D. Williams 3.5, Hill 2, Goodman 1, Haggan 1, Peterson 1, L. Smith 1, BRONCOS 39.0. OPPONENTS 34.0

FUM/Lost: Moreno 4/4, Orton 4/2, Buckhalter 3/2, Hillis 1/1, Polumbus 1/0, Royal 1/0, Simms 1/1

PASSING	Att.	Comp.	Yds.	Comp.%	Yds/Att.	TD	TD%	Int	Int%	Long	Sack/Lost	Rating
Orton	541	336	3802	62.1	7.03	21	3.9	12	2.2	87t	29/159	86.8
Simms	17	5	23	29.4	1.35	0	0.0	1	5.9	7	5/39	15.1
BRONCOS	558	341	3825	61.1	6.85	21	3.8	13	2.3	87t	34/198	84.4
OPPONENTS	510	208	3222	58 4	6 32	18	3.5	17	2 2	53	30/2/11	75 N

PRATER: (486,506)(236,39N,386,37N)(486,216,246) (286) (48N,246,416)(346,54N,296)()(40G)(24G)(23G) (26G,32G,47G,24G) (44G,38G,37G)(42N,28G)(23G,43G,51G,21G)(33G,46G)(25G)

 $\begin{array}{l} \textbf{OPPONENTS:} \; ()(22G,47G)(48G)(49G)(53G,40N)(20G,44G,50G,55N) \\ (43G,35G,31G)()(30G,35G)(28G,47G,28G,19G) \; (39G,52G) \; (22G,47G) \; () \\ (54G,28G)(39G,45G,28G)(20G,36G,47G) \end{array}$

2009				SIVE			S	
				I press box				
	TT	UT	Α	S-YDS	I-YDS	PD	FF	FR
1 D. Williams	122	100	22	3.5-25	0-0	7	3	2
2 Dawkins 3 Davis	116 90	95 67	21 23	0-0 3.5-27	2-0 0-0	10	1	J N
4 Bailey	72	62	10	0-0	3-18	15	ĭ	ŏ
5 Hill	59 55	44 45	15	2-8	2-18	6	1	0
6 Haggan 7 Dumervil	55 49	45 42	10 7	1-10 17-88.5	0-0 0-0	1	3	0
8 Goodman	43	39	4	17-00.5	5-65	17	0	i
9 Peterson	40	39 26	14	1-13	0-0	0	1	Ó
10 Fields	37	22	15	0-0	0-0	0 2 0 0 2 3 0 2 3 1	0	0
11 Woodyard 12 Holliday	35 33	25 24	10	0-0 5-32	1-0 0-0	2	1	1
13 McBean	25	18	7	0-0	0-0	ő	ō	ó
14 Ayers	18	13	9 7 5 2 6 5 0	0-0	0-0	2	0	1
15 McBath Thomas	15 15	13	2	0-0 0-0	2-28 0-0	3	0	0
17 Reid	14	9 9 12	5	4-28.5	0-0	2	1	2
18 J. Williams	12	12	ŏ	0-0	0-0	3	0	ō
19 A. Smith	11	7	4	0-0	0-0	3	0	0
20 Law L. Smith	10 10	g a	- 1	0-0 1-2	1-37 0-0	+	0	U
22 Bruton		9 9 4 3 2	i	0-0	0-0	i	ŏ	ŏ
23 Team	5 3 2	3	0	0-0	0-0	0	0	0
24 Barrett 25 Carter	2	2	0	0-0 0-0	0-0 0-0	0	0	0
Jordan	i	i	0	0-0	0-0	Ó	0	230000110001002000000100
27 Moss	Ó	Ó	0	0-0	0-0	- 1	0	ŏ
Scheffler	0	0	0	0-0	1-5	1	0	0
TOTALS	893	701	192	39-241	17-171	84	17	12

1011120 000 10			
2009 GAI	ME	S STARTE	D
OFFENSE -		DEFENSE -	
QB Orton, Kyle	15	DE Ayers, Robert	1
QB Simms, Chris	1	DE Holliday, Vonnie	3
RB Buckhalter, Correll	7		
RB Moreno, Knowshon	9	DE Peterson, Kenny	14
FB Hillis, Peyton	2	DE Smith, Le Kevin	2
FB Larsen, Spencer	9 2 1 7	DL McBean, Ryan	14
WR Gaffney, Jabar WR Lloyd, Brandon	1	NT Fields, Ronald	16
WR Marshall, Brandon	13	LB Davis, Andra	13
WR Royal, Eddie	12	LB/DE Dumervil, Elvis	14
WR Stokley, Brandon			
WR Willis, Matthew	2	LB Haggan, Mario	16
TE Gorin, Brandon	1	LB Williams, D.J.	16
TE Graham, Daniel	14	CB Bailey, Champ	16
TE Scheffler, Tony	9	CB Carter, Tony	1
C Wiegmann, Casey	16	CB Goodman, André	16
T Clady, Ryan T Harris, Ryan	16 8	CB Law, Ty	2
T Polumbus, Tyler	8		
G Hamilton, Ben	8	S Bruton, David	1
G/TE Hochstein, Russ	10	S Dawkins, Brian	16
G Kuner Chris	15	S Hill. Renaldo	15

2009 COACHES

Josh McDaniels (Head Coach), Mark Thewes (Assistant to Head Coach), Mike McCoy Offensive Coordinator/Quarterbacks), Mike Nolan (Defensive Coordinator), Mike Priefer (Special Teams Coordinator), Clancy Barone (Tight Ends), Rick Dennison (Offensive Line), Ed Donatell (Secondary), Adam Gase (Wide Receivers), Don Martindale (Linebackers), Wayne Nunnely (Defensive Line), Greg Saporta (Assistant Strength & Conditioning), Bobby Turner (Running Backs), Rich Tuten (Strength & Conditioning), Roman Phifer (Assistant Linebackers), Keith Burns (Coaching Assistant), Ben McDaniels (Coaching Assistant), Jay Rodgers (Coaching Assistant), Kristi Nichols (Assistant Coaches Secretary).

INDIVIDUAL

PLAYERNO. RANK RANK NFL LEADERNO.

Points Rushing Yards	Moreno	3t 10	/t 16	Johnson (TEN)
Passing Yards	Orton3,802	6	11	Schaub (HOU) 4,770
Passer Rating	Orton86.8	7	14	Brees (NO)
Receiving Yards	Marshall 1,120	9	14	Johnson (HOU) 1,569
Receptions	Marshall 101	2t	3t	Welker (NE)123
Interceptions	Goodman 5	5t	12t	Four Players9
Sacks	Dumervil17	1	1	Dumervil (DEN) 17
		AFC	NFL	
		RANK	RANK	NFL LEADERNO.
	20.4	10	20	New Orleans31.9
	ame	8	15	New Orleans403.8
		9	16	Dallas
	r Game114.8	11	18	New York Jets172.3
Net Passing Yards	s Per Game226.7	6	13	Houston
		AFC	NFL	
DEFENSE		RANK	RANK	NFL LEADERNO.
Points Per Game		7t	12t	New York Jets14.8
Total Yards Per Ga	ame	5	7	New York Jets 252.3
		4	7	New York Jets4.2
Rushing Yards Pe	r Game128.7	12	26	Green Bay83.3
Net Passing Yards	s Per Game186.3	3	3	New York Jets153.7

Pro Bowl (5): CB Champ Bailey, T Ryan Clady, S Brian Dawkins, LB Elvis Dumervil, WR Brandon Marshall. AP All-Pro (3): T Ryan Clady (first team), S Brian Dawkins (second team), LB Elvis Dumervil (first team). NFL Alumni Pass Rusher of the Year: LB Elvis Dumervil.

NFL	<u>.</u> s	TA	NDII	NGS	
W 10 9 7 6	L 6 7 9	T 0 0 0	Pct .625 .563 .438 .375	PF 427 348 360 258	PA 285 236 390 326
W 10 9 9	L 6 7 7	T 0 0 0	Pct .625 .563 .563 .313	PF 305 391 368 245	PA 291 261 324 375
W 14 9 8 7	L 2 7 8 9	T 0 0 0	Pct .875 .563 .500 .438	PF 416 388 354 290	PA 307 333 402 380
W 13 8 5 4	L 3 8 11 12	T 0 0 0	Pct .813 .500 .313 .250	PF 454 326 197 294	PA 320 324 379 424
W 11 11 8 4	L 5 5 8 12	T 0 0 0	Pct .688 .688 .500 .250	PF 361 429 402 266	PA 250 337 427 336
W 12 11 7 2	L 4 5 9	T 0 0 0	Pct .750 .688 .438 .125	PF 470 461 327 262	PA 312 297 375 494
W 13 9 8 3	L 3 7 8 13	T 0 0 0	Pct .813 .563 .500 .188	PF 510 363 315 244	PA 341 325 308 400
W 10 8 5	L 6 8 11 15	T 0 0 0	Pct .625 .500 .313 .063	PF 375 330 280 175	PA 325 281 390 436
	W 10 99 5 W 144 98 8 7 W 113 8 5 4 W 112 117 7 2 W 13 9 8 3 W 10 8 5	## L 13 3 8 8 11 12 ## W L 13 3 8 8 11 12 ## W L 13 3 8 8 8 11 12 ## W L 13 3 7 9 9 ## W L 13 3 8 8 8 11 12 ## W L 14 17 5 9 2 14 ## W L 18 8 8 13 13 ## W L 18 8 8 8 11 13 ## W L 18 8 8 8 8 11 13 ## W L 18 8 8 8 8 8 8 8 8 8 8 8 8 8 8 8 8 8	W L T 10 6 0 9 7 7 0 6 10 0 W L T 10 6 0 9 9 7 7 0 5 11 0 W L T 14 2 0 W L T 13 3 3 0 8 8 0 7 9 0 W L T 11 5 0	W L T Pct 10 6 0 .625 9 7 0 .563 7 9 0 .438 6 10 0 .375 W L T Pct 10 6 0 .625 9 7 0 .563 9 7 0 .563 5 11 0 .313 W L T Pct 14 2 0 .875 9 7 0 .563 8 8 0 .500 7 9 0 .438 W L T Pct 13 3 0 .813 8 8 0 .500 5 11 5 0 .688 11 5 0 .688 8 0 .	W

x - Playoffs: v - Division Title: z - First-round Bye: * - Home-field Advantage

WILD CARD PLAYOFF GAMES

1/9 - New York Jets 24, at Cincinnati 14 1/9 - at Dallas 34, Philadelphia 14 1/10 - Baltimore 33, at New England 14 1/10 - at Arizona 51, Green Bay 45 (OT)

DIVISIONAL PLAYOFF GAMES

1/16 - at New Orleans 45, Arizona 14 1/16 - at Indianapolis 20, Baltimore 3 1/17 - at Minnesota 34, Dallas 3 1/17 - New York Jets 17, at San Diego 14

CONFERENCE CHAMPIONSHIPS

1/24 - at Indianapolis 30, New York Jets 17 1/24 - at New Orleans 31, Minnesota 28 (OT)

SUPER BOWL XLIV (SOUTH FLORIDA) 2/7 - New Orleans 31, Indianapolis 17

2008 EINAL STATISTICS

				UU	0	- 11	1AI	_	5 1	ATISTIC	==	> (5 -6	5)			
		Head	l Coa	ch: M	ike S	hanahan	AFC	We	est: 2nd	Home Stadium:	INVE	SCO F	ield at	Mile H	igh		
Sept 8 Sept 14 Sept 21 Sept 21 Sept 28 Oct 5 Oct 12 Oct 20 Nov 2 Nov 6 Nov 16 Nov 23 Nov 30	W-L W W L W L L U W W W	\$cc 41- 39- 34- 19- 16- 17- 7- 17- 34- 24- 10- 34- 24-	14 38 32 33 13 24 41 26 30 20 31	at Ka Tamp Jacks at Ne Miam at Cle at Atl Oakla at Ne	kland Diego Orlear nsas (a Bay sonvill w Eng ii evelan anta nd w Yor	city e iland d k Jets	Ati	6: 7: 7: 7: 7: 7: 6: 7: 7: 6: 7: 7:	1ance 2,762 5,915 5,713 4,623 5,480 5,674 8,756 5,499 3,141 4,358 6,067 8,809	RUSHING Hillis Pittman Young T. Beil Cutler Hall Pooya Torain Scheffler Marshall BRONCOS DPPONENTS		3	10. 68 76 61 44 44 35 17 11 15 1 2	Yds. 343 320 303 249 200 144 130 109 69 -1 -4 1862 2337	Avg. 5.0 4.2 5.0 5.7 3.5 4.1 7.6 9.9 4.6 -1.0 -2.0 4.8 5.0	Long 19 20 49 37t 18 16 24 71 19 -1 7	TD 5 4 1 2 2 0 0 0 1 1 0 0 15 26
Dec 7 Dec 14 Dec 21 Dec 28 TEAM STA TOTAL FIR Rushing Passing Penalty	L L TISTICS IST DOW	10- 23- 21-	30 30	at Ca Buffa			1 3 3	7	5,187 3,690 4,539 9,131 Opp 327 122 186 19	RECEIVING Marshall Royal Stokley Scheffler Graham Hillis D. Jackson		N 1	lo. 04 91 49 40 32 14	Yds. 1265 980 528 645 389 179 190	Avg. 12.2 10.8 10.8 16.1 12.2 12.8 15.8	Long 47 93t 36t 72 28t 47 48t	TD 6 5 3 4 1 1
3RD DOW 3rd Dov 4rh DoWl 4th Dow POSSESSI TOTAL NE Avg. Pe Total Pl: Avg. Pe NET YARD	vn Pct. N: MADE vn Pct. ION AVG. T YARDS r Game ays r Play	ATT				95/200 47.5 4/10 40.0 28:44 6333 395.8 1019 6.2))) 1 1 3 3 3		9/202 44.1 10/18 55.6 31:16 5993 374.6 990 6.1 2337	N. Jackson Pittman T. Bell Martinez Hall Pope Young C. Jackson BRONCOS OPPONENTS		3	11 10 10 3 3 3 1 866	84 112 57 32 25 24 16 19 4545 3797	7.6 11.2 5.7 10.7 8.3 8.0 5.3 19.0 11.8	19 40 12 12 11 16 8 19 93t 74	1 0 0 0 1 0 25 20
Avg. Pe Total Ru NET YARD Avg. Pe Sacked/ Gross Y Att./Cor Comple	r Game ushes ushes r Game r Game r Gards cards mpletions tion Pct. ercepted	NG ost				116.4 387 447 279.4 12/74 4545 620/386 62.3 18 46/46.7	1 7 1 1 1 1 5 6 6 8 8 8	2	2557 146.1 469 3656 228.5 6/141 3797 5/333 67.3 6	INTERCEPTIONS Bly Barrett Paymah Thomas C. Bailey BRONCOS OPPONENTS		N	lo. 2 1 1 1 6 18	Yds. 5 34 13 11 0 63 153	Avg. 2.5 34.0 13.0 11.0 0.0 10.5 8.5	Long 5 34 13 11 0 34 32t	TD 0 0 0 0 0 0 0 0
NET PUNT PENALTIES FUMBLES/ TOUCHDO Rushing Passing	TING AVG S/YARDS /BALL LC WNS J	3				46/37.8 77/739 18/12 42 15	3	52	2/39.6 3/738 15/7 50 26 20	BRONCOS 4 OPPONENTS 5 PUNT RETURNS Royal	o. 46 46 52	Yds. 2150 2150 2413 No. 14	Avg. 46.7 46.7 46.4 FC	140	4 4 8 Av (.0 36	0 0 0 TD
SCORE BY BRONCOS OPPONEN	PERIOD	os	1 106 84	2 86 145		3 70 10 88 13	4 0	0	4 PTS 370 448	Martinez Haggan BRONCOS OPPONENTS		5 1 20 28	0 0 10 6	196 330	11. 0. 9 . 11 .	.0 0 .8 36	0 0 0 1
SCORING Prater Hillis Marshall Royal Graham Pittman Scheffler Stokley Cutler T. Bell Fox D. Jackson N. Jackson Pope		TD 0 6 6 5 4 4 3 3 2 2 1 1 1 1 1	Ru 0 5 0 0 0 4 0 0 0 0 0 0 0 0 0 0 0 0 0 0	Pa 0 1 6 5 4 0 3 3 0 0 0 1 1 1 0	Ret 0 0 0 0 0 0 0 0 0 0 0 0 0 0 0 0 0 0 0	PAT 39/40	FG 25/34	\$ 0 0 0 0 0 0 0 0 0 0 0 0 0 0 0 0 0 0 0	114 36 36 32 24 24 18 18 14 12 6 6 6 6	KICKOFF RETURNS Royal Hall C. Jackson Young Hillis Russell T. Bell Engelberger Martinez Mustard Putzier LG Putzier TM BRONCOS OPPONENTS			8 8 4 2 1 1 1 1 1 1 71 63	Yds. 600 469 162 176 65 44 8 9 0 17 0 1550	Avg. 26.1 22.3 20.3 22.0 16.3 22.0 8.0 9.0 0.0 17.0 0.0 21.8 24.7	28 24 31 25 25 8 9 0 17 0 9 95 103t	TD 0 0 0 0 0 0 0 0 0 0 0 0 0 0 0 0 0 0 0
Torain Webster Young BRONCOS OPPONEN	TS	1 1 42 50	1 0 1 15 26	0 0 2 5 20	0 1 0 2 4	39/40 48/48	25/34 32/35	0 0 0 0 1	6 6 370	FIELD GOALS Prater BRONCOS OPPONENTS		1-19 0/0 0/0 0/0	20-29 7/8 7/8 10/10	8 8	3/9 3/9	5/11 5/11 11/13	5/6 5/6 5/6 1/2

2-PT. CONVERSIONS: Cutler, Royal, BRONCOS 2-2, OPPONENTS 1-2

SACKS: Dumervil 5, Ekuban 5, Peterson 3, Moss 2.5, D. Williams 2.5, Webster 2, Robertson 1.5, C. Bailey 1, Engelberger 1, Haggan 1, (group) 1, Winborn 0.5, BRONCOS 26.0, OPPONENTS 12.0

FUM/Lost: Cutler 5/2, Marshall 4/3, Hall 2/2, Royal 2/1, C. Jackson 1/0, Ramsey 1/1, Scheffler 1/1, Thomas 1/1, Young 1/1

PASSING	Att.	Comp.	Yds.	Comp.%	Yds/Att.	TD	TD%	Int	Int%	Long	Sack/Lost	Rating
Cutler	616	384	4526	62.3	7.35	25	4.1	18	2.9	93t	11/69	86.0
Ramsey	3	2	19	66.7	6.33	0	0.0	0	0.0	10	1/5	84.0
Royal	1	0	0	0.0	0.00	0	0.0	0	0.0	_	0/0	39.6
BRONCOS	620	386	4545	62.3	7.33	25	4.0	18	2.9	93t	12/74	85.9
OPPONENTS	495	333	3797	67.3	7.67	20	4.0	6	1.2	74	26/141	98.5

PRATER: (26G,43G)(52G)(27G,34G)(28N,56G,51G,22G,33G) (55G,40G,27G)(39G)()(50G,49N)(38N,35G,30G)(49N,20G) (47N,44G,43N)(25G,35G)(33G,48N)(43G,47N)(23G,30G,54N,43G)()

OPPONENTS: ()(34G,21G,28G)(43G,51N,43N)(23G,21G,48N,43G,33G) (33G,31G)(48G)(31G,40G)(45G,47G,23G,41G)(24G,52G,33G) (46G,36G)(26G)(30G)(26G)(39G,44G,42G)(37G,49G,28G)(28G)

2008	DE	FE	EN	SIVE	ST	AT	S				
(based on coaches' film review)											
	П	UT	Α	S-YDS	I-YDS	PD	FF	FR			
Winborn D. Williams	117	84 83	33 20	0.5-2.5 2.5-13	0-0	10	0	0			
Webster	103 90 87	71	19	2.5-13	0-0	5	1	ł			
Manuel	87	68 63 35	19	0-0	0-0	7	9	Ŏ.			
Thomas	57	35	22	0-0	1-11	1	Ó	ŏ			
C. Bailey Woodvard	57 56 54	45	11	1-5	1-0	4	3	Ŏ.			
vvoouyaru	JH	47	- 1	0-0	0-0			U			

8 Woodyard 9 Engelberger 10 Engelberger 12 B. Balley 12 B. Balley 14 J. Belley 15 Peterson 16 McCree 17 Paymah 18 Moss 19 Clemons 20 Barrett 21 Lowry 22 Fox 24 Larsen 349 243 306 322 266 105 114 116 116 116 1-1 5-34 1.5-3-5 0-0 5-35 0-0 3-14 0-0 0-0 0-0 0-0 0-0 0-0 0-0 0-0 0-0 24 Larsen 25 J. Williams 26 Green Rogers 28 Shaw 29 Crowder 30 Koutouvides 31 Abdullah

1203 891 312 6-63 58

2008 GA	IVIES	SIARIED
OFFENSE -		DEFENSE -
QB Cutler, Jay	16	DE Dumervil, Elvis
RB Bell, Tatum	3	DE Ekuban, Ébenezer
RB Pittman, Michael	3	DE Engelberger, John
RB Pope, P.J.		DT Peterson, Kenny
RB Torain, Ryan	1	DT Robertson, Dewayne
RB Young, Selvin	5	DT Thomas, Marcus
FB/RB Hillis, Peyton	6	LB Bailey, Boss LB Larsen, Spencer
FB Larsen, Spencer	1 1 5 6 1 2	LB Webster, Nate
WR Jackson, Darrell	2	LB Williams, D.J.
WR Marshall, Brandon	15	LB Winborn, Jamie
WR Royal, Eddie	15	LB Woodyard, Wesley
WR Stokley, Brandon	2	CB Bailey, Champ
TE Graham, Daniel	16	CB Bell, Joshua
TE Jackson, Nate	3 7	CB Bly, Dré
TE Scheffler, Tony	7	CB Paymah, Karl S Barrett, Josh
C Wiegmann, Casey	16	S Fox. Vernon
T Clady, Ryan	16	S Lowry, Calvin
T Harris, Ryan	16	S Manuel, Marguand
G Hamilton, Ben	16	S McCree, Marlon
G Kuper, Chris	16	S Rogers, Roderick

COACHES

Mike Shanahan (Head Coach), Rick Dennison (Offensive Coordinator/Offensive Line), Bob Slowik (Defensive Coordinator/Defensive Backs), Scott O'Brien (Special Teams Coordinator), Steve Watson (Associate Head Coach), Joe Baker (Offensive Assistant), Jeremy Bates (Quarterbacks), Ronnie Bradford (Defensive Backs), Jacob Burney (Defensive Line), Keith Burns (Special Teams Assistant), Dwayne Chandler (Assistant Strength & Conditioning), Jedd Fisch (Wide Receivers), Charlie Jackson (Defensive Assistant), Bill Johnson (Defensive Line), Pat McPherson (Tight Ends), Jim Ryan (Linebackers), Greg Saporta (Assistant Strength & Conditioning), Ryan Slowik (Assistant Defensive Backs), Bobby Turner (Running Backs), Rich Tuten (Strength & Conditioning).

2008 LEADERS / RANKINGS

AEC NEI

		ALC	NLL	
INDIVIDUAL	PLAYERNO.	RANK	RANK	NFL LEADERNO.
Points	Prater	8	19	Gostkowski (NE) 148
Rushing Yards	Hillis	31	59	Peterson (MIN) 1,760
Passing Yards	Cutler4,526	1	3	Brees (NO) 5,069
Passer Rating	Cutler86.0	6	16	Rivers (SD)105.5
Receiving Yards	Marshall 1,265	2	7	Johnson (HOU) 1,575
Receptions	Marshall 104	3	3	Johnson (HOU) 115
Interceptions	Bly2	34t	60t	Reed (BAL) 9
Sacks	Dumervil/Ekuban 5	17t	43t	Ware (DAL)20.0
		AFC	NFL	
OFFENSE		RANK	RANK	NFL LEADERNO.
Points Per Game		7	16	New Orleans 28.9
Total Yards Per G	ame	1	2	New Orleans410.7
Yards Per Play .		1	2	New Orleans6.3
Rushing Yards Pe	er Game116.4	7	12	New York Giants157.4
Net Passing Yard	s Per Game279.4	1	3	New Orleans311.1
		AFC	NFL	
DEFENSE	NO.	RANK	RANK	NFL LEADERNO.
Points Per Game		16	30	Pittsburgh13.9
Total Yards Per G	ame	15	29	Pittsburgh
		16	30	Pittsburgh3.9
	er Game146.1	13	27	Minnesota76.9
Net Passing Yard	s Per Game228.5	13	26	Pittsburgh156.9

Pro Bowl (3): QB Jay Cutler, WR Brandon Marshall, C Casey Wiegmann. AP All-Pro (1): T Ryan Clady (second team).

2008	NFL	<u>.</u> S	TA	NDI	NGS	
AFC EAST Team y-Miami New England New York Jets Buffalo	W 11 11 9 7	L 5 7 9	T 0 0 0	Pct .688 .688 .563 .438	PF 345 410 405 336	PA 317 309 356 342
AFC NORTH eam z-Pittsburgh t-Baltimore cincinnati cleveland	W 12 11 4 4	L 4 5 11 12	T 0 0 1	Pct .750 .688 .281 .250	PF 347 385 204 232	PA 223 244 364 350
AFC SOUTH eam yz-Tennessee -Indianapolis douston acksonville	W 13 12 8 5	L 3 4 8 11	T 0 0 0	Pct .813 .750 .500 .313	PF 375 377 366 302	PA 234 298 394 367
AFC WEST eam -San Diego Denver Dakland Kansas City	W 8 8 5	L 8 8 11 14	T 0 0 0	Pct .500 .500 .313 .125	PF 439 370 263 291	PA 347 448 388 440
IFC EAST eam yz-New York Gian -Philadelphia ballas Vashington	w ts 12 9 9	L 4 6 7 8	T 0 1 0	Pct .750 .594 .563 .500	PF 427 416 362 265	PA 294 289 365 296
FC NORTH eam -Minnesota hicago reen Bay etroit	W 10 9 6	L 6 7 10 16	T 0 0 0	Pct .625 .563 .375 .000	PF 379 375 419 268	PA 333 350 380 517
NFC SOUTH Feam rz-Carolina c-Atlanta Fampa Bay New Orleans	W 12 11 9	L 4 5 7 8	T 0 0 0	Pct .750 .688 .563 .500	PF 414 391 361 463	PA 329 325 323 393
NFC WEST Team y-Arizona San Francisco Seattle St. Louis	W 9 7 4 2	L 7 9 12 14	T 0 0 0	Pct .563 .438 .250 .125	PF 427 339 294 232	PA 426 381 392 465

x - Playoffs; y - Division Title; z - First-round Bye; * - Home-field Advantage

WILD CARD PLAYOFF GAMES

1/3 - at Arizona 30, Atlanta 24 1/3 – at San Diego 23, Indianapolis 17 (OT) 1/4 – Baltimore 27, at Miami 9 1/4 - Philadelphia 26, at Minnesota 14

DIVISIONAL PLAYOFF GAMES

1/10 - Baltimore 13, at Tennessee 10 1/10 - Arizona 33, at Carolina 13 1/11 - Philadelphia 23, at New York Giants 11 1/11 - at Pittsburgh 35, San Diego 24

CONFERENCE CHAMPIONSHIPS

1/18 - at Arizona 32, Philadelphia 25 1/18 - at Pittsburgh 23, Baltimore 14

SUPER BOWL XLIII (TAMPA, FLA.) 2/1 – Pittsburgh 27, Arizona 23

FINAL **STATISTICS**

Head Coach: Mike Shanahan AFC West: 2nd Home Stadium: INVESCO Field at Mile High												
Date Sept 9 Sept 16 Sept 23 Sept 30 Oct 7 Oct 21 Oct 29 Nov 4 Nov 11 Nov 19 Nov 25 Dec 2 Dec 9	W-L W W L L W L W W U	Score 15-14 23-20 14-23 20-38 3-41 31-28 13-19 7-44 27-11 34-20 34-37 20-34 41-7	Opponent at Buffalo Oakland (OT) Jacksonville at Indianapolis San Diego Pittsburgh Green Bay (OT) at Detroit at Kansas City Ennessee at Chicago (OT) at Oakland Kansas City	Attendance 71,132 76,784 76,463 57,274 76,879 77,038 77,160 60,783 77,368 76,590 62,148 61,990 75,895	RUSHING Young Henry Hall Cutler Sapp Marshall Ramsey Bell Walker Stokley Jacobs LG BRONCOS OPPONENTS			No. 140 167 44 44 18 5 2 6 2 1 1 1 429	Yds. 729 691 216 205 59 57 6 3 -3 -6 -8 1957 2282	Avg. 5.2 4.1 4.9 4.7 3.3 11.4 3.0 0.5 -1.5 -6.0 -8.0 4.6	Long 50 33 62t 31 12 24 4 3 -1 -6 -8 62t 74t	1 4 2 1 2 0 0 0 0 0 0 10 14
Dec 13 Dec 24 Dec 20 Dec 30 TEAM STA TOTAL FIR Rushing Passing Penalty 3RD DOW! 3rd Dow 4TH DOW! 4th Dow POSSESSI TOTAL NE Avg. Pe Total Pia Avg. Pe	RST DOW g N: MADE wn Pct. N: MADE wn Pct. ION AVG T YARDS er Game ays	13-31 3-23 22-19 /NS	at Houston at San Diego Minnesota (OT) Den 305 96 187 22 80/198 40.4 7/22 31.8 29:09 5541 346.3 976 5.7	70,747 65,477 76,084 Opp 306 119 168 19 91/213 42.7 10/13 76,9 30.51 5376 336.0 992 5.4	RECEIVING Marshall Scheffler Stokley Young Walker Graham Martinez Sapp Henry Musstard Clark TM Jacobs LG Jackson Hall BRONCOS OPPONENTS		;	No. 102 49 40 35 26 24 14 7 5 4 3 2 1 326 279	Yds. 1325 549 635 231 287 246 175 51 65 62 23 40 34 69 7 3759 3297	13.0 11.2 15.9 6.6 11.0 10.3 12.5 3.6 9.3 12.4 5.8 13.3 11.3 34.5 7.0 11.5	Long 68t 41 58 24 24 28 23 16 21 15 7 21t 24 65 7 68t 82t	TD 7 5 5 0 0 2 0 1 0 0 1 1 0 21 25
Gross Y Att./Con Comple	er Game ushes US PASSI Er Game V/ards Lo Vards Enpletion Etion Pct. Ercepted VERAGE ING AVG S/YARDS V/BALL LO WWNS g	NG pst	1957 122.3 429 3584 224.0 32/175 3759 515/326 63.3 15 60/43.8 60/36.3 90/610 30/14 34 10 21	2282 142.6 501 3094 193.4 33/203 3297 458/279 60.9 14 60/43.9 60/38.7 82/628 34/16 46 14 25 7	INTERCEPTIONS Bly Bailey Paymah Dumervil Gold Williams Thomas BRONCOS OPPONENTS PUNTING Sauerbrun Ernster TM Paulescu Elam BRONCOS OPPONENTS	No. 47 12 5 1 60	Yds. 2200 434 178 221 31 2630 2633	No. 5 3 2 1 1 1 1 14 15 Avg. 46.8 36.2 35.6 44.2 31.0 43.8 43.9	Yds. 71 3 0 27 6 0 -2 105 229 Net 36.1 35.6 40.0 31.0 316.3 38.7	Avg. 14.2 1.0 0.0 27.0 6.0 0.0 -2.0 7.5 15.3 TB 1 6 0 0 6 5	Long 37 3 0 27 66 0 -2 37 66t n20 Long 14 65 3 59 1 51 1 1 3 1 51 1 1 7 6 6 6 6 6 6 6 7 1 1 1 1 1 1 1 1	0 0 0 0 2

PUNT RETURNS

Martinez

Hixon TM

BRONCOS

Martinez

Hixon TM

Clark TM

Jacobs LG

Jacobs TM

Bly Broncos

BRONCOS

OPPONENTS

FIELD GOALS

Young

Sapp

Flam

OPPONENTS

KICKOFF RETURNS

SCORE BY PERIODS BRONCOS OPPONENTS	S	1 75 68	89 103	3 94 114	4 56 115	OT 6 9	PTS 320 409
SCORING	TD	Ru	Pa	Ret	PAT	FG S	PTS

OLLOWENIO		00	100		17 11	J	9	400
SCORING	TD	Ru	Pa	Ret	PAT	FG	S	PTS
Elam	0	0	0	0	33/33	27/31	0	114
Marshall	7	0	7	0			0	42
Scheffler	5	0	5	0			0	30
Stokley	5	0	5	0			0	30
Henry	4	4	0	0			0	24
Sapp	3	2	1	0			0	18
Graham	2	0	2	0			0	12
Hall	2	2	0	0			0	12
Crowder	1	0	0	1			0	6
Cutler	1	1	0	0			0	6
Jackson	1	0	1	0			0	6
Jacobs LG	1	0	1	0			0	6
Martinez	1	0	0	1			0	6
Webster	1	0	0	1			0	6
Young	1	1	0	0			0	6
Prater LG	0	0	0	0	1/1	1/4	0	4

10 14 2-PT. CONVERSIONS: BRONCOS 0-1, OPPONENTS 3-3

34 46

BRONCOS

OPPONENTS

SACKS: Dumervil 12.5, Crowder 4, Mallard LG 3.5, Mallard TM 3.5, McKinley 2.5, Gold 2, (Group) 2, Bly 1, Engelberger 1, Lynch 1, Moss 1, Peterson 1, Williams 1, Winborn 0.5, BRONCOS 33.0, OPPONENTS 32.0

21 3 7

25

33/33 42/42 27/31

2 409

FUM/Lost: Cutler 11/4, Henry 3/1, Marshall 3/1, Martinez 3/1, Clark (TM) 2/2, Ramsey 2/1, Young 2/1, Bell 1/1, Hall 1/0, Hixon (TM) 1/1, Scheffler 1/1

OPPONENTS 3/3 8/8 8/9 6/7 2/6 **ELAM:** (21G,48G,50N,43N,42G)(23G,45N,20G,23G)()(35G,22G)(30G) (49G)(45G,21G)(48N)(44G,50G)(21G,39G)(23G,22G)(29G,44G) (37G,37G)(41G,47G)(23G)(43G,30G)

OPPONENTS: (45N)(38G,52N)(19G,27G,18G)(22G)(26G,45G)(65N) (19G,26G)(43G,53G,38G)(38G,36G,39G,55N)(56G,37G)(24G,44G,39G) (58N,38G,35N,44G)()(41G)(40G,23G,29G)(22G)

FC

14

23 17 209 9.1

31

No.

12

62 1424

20-29

11/11

11/11

1-19

0/0

0/0

12 5 157 32

20 10.0

334 10.8 75t

Yds.

30 23

1293

11.2 4.6 80t 14

Ava.

22.0 22.8 23.3 11.7

18.7

15.0 23.0 **22.3**

23.0

30-39

Long TD

35

26 15

25

22 23 **35**

88t

50+

40-49

9/12

9/12 1/2

PASSING	Att.	Comp.	Yds.	Comp.%	Yds/Att.	TD	TD%	Int	Int%	Long	Sack/Lost	Rating
Cutler	467	297	3497	63.6	7.49	20	4.3	14	3.0	68t	27/153	88.1
Ramsey	48	29	262	60.4	5.46	1	2.1	1	2.1	21	3/13	73.4
Marshall	0	0	0	_	_	0	_	0	_	_	2/9	_
BRONCOS	515	326	3759	63.3	7.30	21	4.1	15	2.9	68t	32/175	86.7
OPPONENTS	458	279	3297	60.9	7.20	25	5.5	14	3.1	82t	33/203	88.3

	(ba	(based on coaches' film review)										
	TT	UT	Α	S-YDS	I-YDS	PD	FF	FR				
1 William 2 Webste 3 Bailey Gold 5 Lynch 6 Engelb 7 Bly Fergus 9 Abdulla 11 Foxwor 12 Thoma: 13 McKinl 14 Winba 15 Crowde 16 J. Malla 17 Adams 18 Gordon 19 Paymal 20 Moss	TT 170 170 170 170 170 170 170 170 170 170	121 777 68 62 48 40 42 45 43 40 32 17 16 21 18 15 8 9	49 23 13 19 14 19 15 12 13 8 10 13 12 3 4 5 9 7 7	8-YDS 1-14 0-0 0-0 2-8 1-11 1-8 1-11 0-0 12.5-62.5 0-0 0-0 2.5-12.5 0.5-4.39 3.5-7.5 0-0 0-0 0-0 0-0 0-0 0-0 0-0 0-0 0-0 0-	1-YDS 1-0 0-0 3-3 3-3 1-6 0-0 0-0 5-71 0-0 1-27 0-0 0-0 1-2 0-0 0-0 0-0 0-0 0-0 0-0	4 14 8 3 2 16 1 7 7 4 1 0 3 0 1 1	3 1 0 1 0 1 0 1 0 1 1 1 1 0 0 0 0 1 1 1 0 0 1	2 1 0 2 0 0 0 0 0 3 1 0 0 0 0 0 0 0 0 0 0 0 0 0				
21 Peterso 22 Rice 23 Shoate	on 13 11 9	10	7 3 5 2	1-8 0-0 0-0	0-0 0-0 0-0	6 0 2 2 0	0	0				
24 Burton 25 S. Harr 26 Cox 27 Team	4 2	6 7 5 2 2 2	3 5 2 3 4 2 0	0-0 0-0 0-0 2-10	0-0 0-0 0-0 0-0	0 0 0 0	0 0 0	0 1 1 0				
TOTALS	3 1052	777	275	33-203	14-105	83	17	14				

OFFENSE -		DEFENSE -	
QB Cutler, Jay	16	DE Crowder, Tim	1
RB Hall, Andre	1	DE Dumervil, Elvis	16
RB Henry, Travis	7	DE Engelberger, John	15
RB Young, Selvin	8	DE Moss, Jarvis	- 1
FB Sapp, Cecil	8	DE Rice, Simeon	- 1
WR Marshall, Brandon	16	DT Adams, Sam	- 11
WR Martinez, Glenn	1	DT Gordon, Amon	4
WR Stokley, Brandon	9	DT McKinley, Alvin	10
WR Walker, Javon	5	DT Thomas, Marcus	5
TE Graham, Daniel	15	LB Gold, lan	14
TE Jackson, Nate	1	LB Webster, Nate	13
TE Mustard, Chad	,	LB Williams, D.J.	16
TE Scheffler, Tony	2 7	LB Winborn, Jamie	2
C/G Myers, Chris	16	CB Bailey, Champ	15
C Nalen, Tom	5	CB Bly, Dré	16
T Lepsis, Matt	16	CB Paymah, Karl	3
T Pears, Erik	16	DB Foxworth, Domonique	6
G Holland, Montrae	16	S Abdullah, Hamza	8
G Kuper, Chris	11	S Ferguson, Nick	12
u Kupei, Giilis	- 11	S Lynch John	12

Mike Shanahan (Head Coach), Jim Bates (Asst. Head Coach/Defense), Mike Heimerdinger (Asst. Head Coach/OBs), Rick Dennison (Offensive Coordinator/OL), Bob Slowik (Defensive Coordinator/DBs). Scott O'Brien (Special Teams Coordinator). Steve Watson (Associate Head Coach), Joe Baker (Linebackers), Jeremy Bates (Wide Receivers/Quarterbacks), Ronnie Bradford (Asst. Def. Backs), Jacob Burney (Defensive Line), Keith Burns (Spec. Tms. Asst.), Dwayne Chandler (Asst. Strength & Conditioning), Charlie Jackson (Defensive Asst.), Bill Johnson (Defensive Line), Pat McPherson (Tight Ends), Jim Ryan (Offensive Asst.), Greg Saporta (Asst. Strength & Conditioning), Ryan Slowik (Spec. Tms. Asst.), Bobby Turner (Running Backs), Rich Tuten (Strength & Conditioning).

AFC NFL

INDIVIDUAL	PLAYERNO.	RANK	RANK	NFL LEADERNO.
Points	Elam	9	16	Crosby (GB) 141
Rushing Yards	Young	15	27	Tomlinson (SD) 1,474
Passing Yards	Cutler3,497	5	10	Brady (NE) 4,806
Passer Rating	Cutler	5	12	Brady (NE)
Receiving Yards	Marshall 1,325	4	6	Wayne (IND)1,510
Receptions	Marshall 102	5	5	Houshmandzadeh (CIN)/Welker (NE) .112
Interceptions	Bly5	6t	9t	Cromartie (SD)10
Sacks	Dumervil	3t	6t	Allen (KC)
		AFC	NFL	
OFFENSE	NO.	RANK	RANK	NFL LEADERNO.
Points Per Game		9	21	New England36.8
Total Yards Per G	iame	6	11	New England411.3
Yards Per Play .		2	4	New England6.2
Rushing Yards P	er Game	6	9	Minnesota164.6
Net Passing Yard	ls Per Game224.0	6	13	New England295.7
		AFC	NFL	
DEFENSE	NO.	RANK	RANK	NFL LEADERNO.
Points Per Game		15	28	Indianapolis 16.4
Total Yards Per G	iame	10	19	Pittsburgh266.4
Yards Per Play .		11	22	Tampa Bay 4.6
Rushing Yards P	er Game	14	30	Minnesota74.1
Net Passing Yard	ls Per Game193.4	6	7	Tampa Bay 170.5

Pro Bowl (2): CB Champ Bailey, S John Lynch. AP All-Pro (1): CB Champ Bailey (second team).

2007	NFL	. s	TA	NDIN	1GS	
AFC EAST Team	w	L	Т	Pct	PF	PA
*yz-New England Buffalo	16 7	0 9	0	1.000	589 252	274 354
New York Jets Miami	4 1	12 15	0	.250 .063	268 267	355 437
AFC NORTH Team	w	L	Т	Pct	PF	PA
y-Pittsburgh Cleveland	10 10	6	0	.625 .625	393 402	269 382
Cincinnati Baltimore	7 5	9 11	0	.438 .313	380 275	385 384
AFC SOUTH Team	W	L	Т	Pct	PF	PA
yz-Indianapolis x-Jacksonville	13 11 10	3 5 6	0	.813 .688	450 411	262 304
x-Tennessee Houston	8	8	0	.625 .500	301 379	297 384
AFC WEST Team	w	Ļ	Ţ	Pct	PF	PA
y-San Diego Denver Kansas City	11 7 4	5 9 12	0 0 0	.688 . 438 .250	412 320 226	284 409 335
Oakland	4	12	Ŏ	.250	283	398
NFC EAST Team	W	Ļ	Ţ	Pct	PF	PA
*yz-Dallas x-New York Giants x-Washington	13 10 9	3 6 7	0 0 0	.813 .625 .563	455 373 334	325 351 310
Philadelphia	8	8	Ŏ	.500	336	300
NFC NORTH Team yz-Green Bay	W 13	L	T 0	Pct .813	PF 435	PA 291
Minnesota Detroit	8 7 7	3 8 9	0	.500 .438	365 346	311 444
Chicago NFC SOUTH	7	9	0	.438	334	348
Team y-Tampa Bay	W	L 7	T 0	Pct .563	PF 334	PA 270
Carolina New Orleans	9 7 7	9	0	.438 .438	267 379	347 388
Atlanta NFC WEST	4	12	0	.250	259	414
Team y-Seattle	W 10	L 6	T 0	Pct .625	PF 393	PA 291
Árizona San Francisco	8 5 3	8 11	0	.500 .313	404 219	399 364
St. Louis	3	13	0	.188	263	438

x - Playoffs; y - Division Title; z - First-round Bye; * - Home-field Advantage

WILD CARD PLAYOFF GAMES

1/5 - at Seattle 35, Washington 14 1/5 – Jacksonville 31, at Pittsburgh 29 1/6 - New York Giants 24, at Tampa Bay 14 1/6 - at San Diego 17, Tennessee 6

DIVISIONAL PLAYOFF GAMES

1/12 - at Green Bay 42, Seattle 20 1/12 - at New England 31, Jacksonville 20 1/13 - San Diego 28, at Indianapolis 24 1/13 - New York Giants 21, at Dallas 17

CONFERENCE CHAMPIONSHIPS

1/20 - at New England 21, San Diego 12 1/20 - New York Giants 23, at Green Bay 20 (OT)

SUPER BOWL XLII (GLENDALE, ARIZ.) 2/3 - New York Giants 17, New England 14

2006 FINAL STATISTICS (9-7

			2	UU	0	- 11	NA	L		2	T,	ATIST		5 (Y -1	"					
		Head	l Coa	ch: M	ike S	hanaha	n Al	C W	le:	st : 3rd	d	Home Stadiun	ı: INV	'ESCO I	ield a	t M	ile Hi	gh			
Date Sept 10 Sept 17 Sept 24 Oct 9 Oct 15 Oct 22 Oct 29 Nov 5 Nov 12 Nov 12 Nov 19 Nov 23 Dec 3 Dec 10 Dec 17 Dec 24	W-L W W W W L W W L L L L	17 13 13	118 13-6 17-7 13-3 13-3 17-7 134 20 13 15 19 23 48 20	oppo at St. Kansa at Nev Baltin Oakla at Cle Indiar at Pitt at Oal San E at Kan Seattl at San at Ari; Cincin	Louis as City w Eng nore nd evelan apoli tsburg kland Diego nsas (le n Dieg zona	y (OT) pland d s gh City		77 77 77 77 77 77 77	65, 76, 76, 76, 76, 64, 62, 76, 76, 76, 76, 76, 76, 76, 76, 76, 76	ance ,577 ,786 ,756 ,355 ,691 ,024 ,767 ,661 ,094 ,723 ,484 ,146 ,514 ,845 ,759		RUSHING T. Bell M. Bell Walker Plummer Sapp Nash Johnson Cutler Cutler Cobbs Scheffler Elam Smith BRONCOS OPPONENTS			No. 233 157 9 36 10 18 5 12 2 3 1 1 1 1 1888 447	12	25 77 23 12 80 66 30 18 12 9 3 2 -5	Avg. 4.4 4.3 13.7 3.1 8.0 3.7 6.0 1.5 6.0 3.0 2.0 -5.0 4.4 4.1	7	19 51 51 48 22 19 28 26 15 9 6 5 3 2 2-5 21	TD 2 8 1 1 0 0 0 0 0 0 0 0 0 12 13
Dec 31 TEAM STA TOTAL FIR Rushing Passing Penalty 3RD DOWI 3rd Dow 4TH DOWN 4th DOWN POSSESSI TOTAL NET Avg. Pei Total Pla Avg. Pei	ST DOW N: MADE ON PCt. N: MADE ON AVG T YARDS T Game ays T Play	/NS E/ATT E/ATT	26	San F	Francis	78/2: 37 7/: 53 29: 49: 309 9: 5	35 36 31 28 31 31 32 33 34 35 36 36 37 37 37 37 37 37 37 37 37 37		3 5 3 1	,555 Opp 291 97 183 11 /221 36.7 5/14 35.7 :0:10 5223 :26.4 1020 5.1		RECEIVING Walker Smith T. Bell Marshall M. Bell Scheffler Alexander Kircus Sapp Johnson Jackson Nash Mustard BRONCOS OPPONENTS		,	No. 69 52 24 20 20 18 18 9 8 7 5 4 2 256	1: 3(1) 2(1) 1(1)	84 112 115 09 58 86 60 87 34 34 41 223 95	Avg. 15.7 9.8 4.8 15.5 7.9 15.9 20.8 4.3 5.3 9.8 10.3 11.5 11.7	77	19 3t 20 16 11t 24 29 24 45 9 20 24 13 14	TD 8 3 0 2 0 4 2 0 0 1 0 0 2 0 2 0 1 0 0 1 1 0 0 1 1 0 0 0 0
NET YARD Avg. Pei Total Ru NET YARD Avg. Pei Sacked/ Gross Y. Att./Con Complet Had Inte PUNTS/AV NET PUNT PENALTIES	r Game ushes S PASSI r Game Yards Lo ards npletion tion Pct. ercepted ERAGE ING AVO S/YARDS	ING ost s				80/41 80/36 67/47	.5 38 99 .9 .9 66 .5 .6 .7 .7	53 7 7	1 2 35, 38, 38, 4/4/97,	1813 13.3 447 3410 13.1 /202 3612 /327 60.8 17 43.8 '37.9 '/785		INTERCEPTIONS Bailey Da. Williams Foxworth Cox Ferguson BRONCOS OPPONENTS PUNTING Ernster BRONCOS OPPONENTS	No. 80 80 74	Yds. 3338 3338 3240	No. 10 4 1 1 17 18 Avg. 41.7 43.8	24	s. 62 37 45 0 0 44 92 Net 36.6 36.6 37.9	Avg. 16.2 9.3 45.0 0.0 14.4 16.2 TB 7 7	3	0t 1t 45 0 0 0t	TD 1 1 0 0 2 2 B 0 0 0
FUMBLES/ TOUCHDO' Rushing Passing Returns	WNS		1	2		3	34 12 20 2	ОТ	2	8/13 29 13 13 3 PTS		PUNT RETURNS Da. Williams Kircus Smith BRONCOS OPPONENTS		No. 25 6 1 32 39	F(12 4 (10 10	2 4 0 6	Yds. 206 86 2 294 268	14 2 9	.2	34 42 2 42 2 42	TD 0 0 0 0
BRONCOS OPPONENT SCORING Elam Walker M. Bell Scheffler Smith Alexander T. Bell Marshall Bailey	īS	TD 0 9 8 4 3 2 2 2 1	44 47 Ru 0 1 8 0 0 0 2 0	Pa 0 8 0 4 3 2 0 2 0		75 64 1 PAT 34/34	87 09 F 27/2	9 (S 0 0 0 0 0 0 0 0 0 0 0 0 0 0 0 0 0 0 0	319 305 PTS 115 54 48 24 18 12 12 12 6		KICKOFF RETURI Clark Morgan M. Bell Sapp Kircus Cobbs Johnson Mustard Da. Williams BRONCOS OPPONENTS	NS .	1	No. 23 17 5 4 2 1 1 1 0 54 55	42	12 23 97 95 38 0 14 2 6	Avg. 22.3 24.9 19.4 23.8 19.0 0.0 14.0 2.0 22.0 26.9		ng 36 34 22 53 20 0 14 2 6 6 64	TD 0 0 0 0 0 0 0 0 0
Johnson Plummer Da. Willian BRONCOS OPPONENT		1 1 1 34 29	0 1 0 12 13	1 0 0 20 13	0 0 1 2 3	34/34 27/27	27/2 34/4	(((9 (0	6 6 319 305		FIELD GOALS Elam BRONCOS OPPONENTS ELAM: (49G)(44N	,23G,2	1-19 0/0 0/0 0/0 2G,39G)	20-2 10/1 10/1 12/1 (23G)(4	10 10 12		10 10 /9	40-49 6/8 6/8 11/14 G)(320	3 1	50+ 1/1 1/1 3/7

2-PT. CONVERSIONS: BRONCOS 0-0, OPPONENTS 1-2

SACKS: Dumervil 8.5, Ekuban 7, Lang 6, Chukwurah 4.5, Warren 2.5, M. Myers 2, Veal 1.5, Engelberger 1, D.J. Williams 1, Wilson 1, BRONCOS 35.0, OPPONENTS 31.0

(496)(32G)(24G)(42G,38G)(31G)(37G,41G)(34G,33G)(30G,22G,30G) (24G)(22G, 21G,22G)

OPPONENTS: (266,44N,386,296,51G,48G,24G)(29G, 45G)(37B)(24G) (54N,47G)()(42G,30G,48G,37G) (40N,46G,29G) (55G,20G,51N)() (24G,34G,29G,21G)(40N,53N,44G,23G,50G)(34G,35G)(49G,50N,38G) (46G)(46G,29G,46G,36G)

PASSING	Att.	Comp.	Yds.	Comp.%	Yds/Att.	TD	TD%	Int	Int%	Long	Sack/Lost	Rating
Plummer	317	175	1994	55.2	6.29	11	3.5	13	4.1	83t	18/111	68.8
Cutler	137	81	1001	59.1	7.31	9	6.6	5	3.6	71t	13/85	88.5
BRONCOS	454	256	2995	56.4	6.60	20	4.4	18	4.0	83t	31/196	74.7
OPPONENTS	538	327	3612	60.8	6 71	13	2.4	17	3 2	63	35/202	75.6

2006 DEFENSIVE STATS

(based on coaches' film review)

	П	UT	Α	S-YDS	I-YDS	PD	FF	FR
1 Wilson	113	88	25	1-5	0-0	6	- 1	0
2 Gold	101	77	24	0-0	0-0	4	1	0
3 Bailey	98	84	14	0-0	10-162	30	0	1
4 Lynch	97	64	33	0-0	0-0	5	2	- 1
5 Da. Williams	89	79	10	0-0	4-37	16	1	- 1
6 D.J. Williams	86	69	17	1-8	0-0	3	2	0
7 Myers	80	51	29	2-3	0-0	2	1	2
8 Ekuban	78	61	17	7-45.5	0-0		1	0
9 Foxworth	58	47	11	0-0	1-45	12	- 1	0
10 Engelberger	55	37	18	1-4	0-0	4	2	1
11 Lang	51	39	12	6-34	0-0	1	1	0
Warren	51	32	19	2.5-12	0-0	2	0	0
13 Veal	39	25	14	1.5-14	0-0	2 2 5	0	0
14 Ferguson	36	28	8	0-0	1-0		1	0
15 Chukwurah	20	11	9	4.5-20	0-0	1	0	0
16 Dumervil	19	15	4	8.5-56.5	0-0	0	2	3
17 Brandon	15	9	6	0-0	0-0	1	1	0
18 Paymah	14	14	0	0-0	0-0	2	0	0
19 Webster	13	7	6	0-0	0-0	0	0	0
20 Cox	11	10	1	0-0	1-0	5	0	1
21 Abdullah	4	3	1	0-0	0-0	0	0	0
22 Burns	2	1	1	0-0	0-0	0	0	0
Peterson	2	1	1	0-0	0-0	0	0	0
24 Burton	1	0	1	0-0	0-0	0	0	0
Green	1	1	0	0-0	0-0	0	0	0
TOTALS	1134	853	281	35-202	17-244	103	17	10

2006 GAMES STARTED

_>	SIARIED	
— [DEFENSE	
5	DE Ekuban, Ebenezer	18
11	DE Engelberger, John	-
3	DE Lang, Kenard	16
	DT Myers, Michael	16
	DT Veal, Demetrin	
	DT Warren, Gerard	15
		15
	LB Webster, Nate	2
	LB Williams, D.J.	18
		15
		16
		1
6		
3		10
10		16
16	5 Lynon, 55mi	
16		
	5 11 3 13 7 1 1 16 16 16 14 4 5 16 13 6 3 10 16	11 DE Engelberger, John 3 DE Lang, Kenard 13 DT Wyers, Michael 7 DT Veal, Demetrin 1 DT Warren, Gerard 16 LB Gold, Ian 16 LB Webster, Nate 14 LB Williams, D.J. 4 LB Wilson, Al 5 CB Bailey, Champ 16 CB Williams, Darrent 18 DB Foxworth, Domonique 3 S Ferguson, Nick 5 Cynch, John 16

2006 COACHES

Mike Shanahan (Head Coach), Mike Heimerdinger (Asst. Head Coach), Rick Dennison (Offensive Coordinator), Larry Coyer (Defensive Coordinator), Jeremy Bales (Offensive Asst.), Chip Beake (Quality Control), Ronnie Bradford (Special Taems), Tim Brewster (Tight Ends), Jacob Burney (Defensive Line/Ends), Kirk Doll (Linebackers), Thomas McGaughey (Special Teams Asst.), Part McPherson (Quarterbacks), Andre Patterson (Defensive Line/Endakes), Jim Ryan (Defensive Heast), Greg Saporta (Asst. Strength & Conditioning), Bob Slowik (Defensive Backs), Ryan Slowik (Defensive Backs), Cedric Smith (Asst. Strength & Conditioning), Jimmy Spencer (Asst. Defensive Backs), Bobby Turner (Running Backs), Rich Tuten (Strength & Conditioning), Stew Watson (Wide Receivers).

2006 LEADERS / RANKINGS

INDIVIDUAL PLAYERNO. RANK RANK NFL LEADERNO.

Points	Elam	5t	10t	Tomlinson (SD) 186
Rushing Yards	T. Bell1,025	9	22	Tomlinson (SD)1,815
Passing Yards	Plummer 1,994	13	27	Brees (NO) 4,418
Passer Rating	Plummer	13	28	Manning (IND) 101.0
Receiving Yards	Walker 1,084	7	15	C. Johnson (CIN) 1,369
Receptions	Walker	14	28t	A. Johnson (HOU)103
Interceptions	Bailey	1t	1t	Bailey (DEN)/Samuel (NE) 10
Sacks	Dumervil 8.5	15t	22t	Merriman (SD) 17.0
		AFC	NFL	
OFFENSE	NO.	RANK	RANK	NFL LEADERNO.
Points Per Game		10	17	San Diego30.8
Total Yards Per G	ame	10	21	New Orleans391.5
Yards Per Play .		9	18	Philadelphia6.2
Rushing Yards P	er Game	4	8	Atlanta
Net Passing Yard	s Per Game174.9	12	25	New Orleans281.4
		AFC	NFL	
DEFENSE	NO.	RANK	RANK	NFL LEADERNO.
Points Per Game		7	8t	Baltimore
Total Yards Per G	ame	8	14	Baltimore
Yards Per Play .		8	12	Baltimore 4.5
	er Game	7	12	Minnesota61.6
	s Per Game213.1	13	21	Oakland

2006 KEY AWARD

Pro Bowl (3): CB Champ Bailey, S John Lynch, LB Al Wilson. AP All-Pro (2): CB Champ Bailey (first team), LB Al Wilson (second team).

2006	NFL	<u>.</u> s	TA	NDII	1GS	
AFC EAST Team y-New England x-New York Jets Buffalo Miami	W 12 10 7 6	L 4 6 9	T 0 0 0	Pct .750 .625 .438 .375	PF 385 316 300 260	PA 237 295 311 283
AFC NORTH Team yz-Baltimore Cincinnati Pittsburgh Cleveland	W 13 8 8	L 3 8 8 12	T 0 0 0	Pct .813 .500 .500 .250	PF 353 373 353 238	PA 201 331 315 356
AFC SOUTH Team y-Indianapolis Tennessee Jacksonville Houston	W 12 8 8 8	L 4 8 8 10	T 0 0 0	Pct .750 .500 .500 .375	PF 427 324 371 267	PA 360 400 274 366
AFC WEST Team *yz-San Diego x-Kansas City Denver Oakland	W 14 9 9 2	L 2 7 7 14	T 0 0 0	Pct .875 .563 . 563 .125	PF 492 331 319 168	PA 303 315 305 332
NFC EAST Team y-Philadelphia x-Dallas x-New York Giants Washington	W 10 9 8 5	L 6 7 8 11	T 0 0 0	Pct .625 .563 .500 .313	PF 398 425 355 307	PA 328 350 362 376
NFC NORTH Team *yz-Chicago Green Bay Minnesota Detroit	W 13 8 6 3	L 3 8 10 13	T 0 0 0	Pct .813 .500 .375 .188	PF 427 301 282 305	PA 255 366 327 398
NFC SOUTH Team yz-New Orleans Carolina Atlanta Tampa Bay	W 10 8 7 4	L 6 8 9 12	T 0 0 0	Pct .625 .500 .438 .250	PF 413 270 292 211	PA 322 305 328 353
NFC WEST Team y-Seattle St. Louis San Francisco Arizona	W 9 8 7 5	L 7 8 9 11	T 0 0 0	Pct .563 .500 .438 .313	PF 335 367 298 314	PA 341 381 412 389

x - Playoffs; y - Division Title; z - First-round Bye; * - Home-field Advantage

WILD CARD PLAYOFF GAMES

1/6 – at Indianapolis 23, Kansas City 8 1/6 – at Seattle 21, Dallas 20 1/7 – at New England 37, New York Jets 16 1/7 – at Philadelphia 23, New York Giants 20

DIVISIONAL PLAYOFF GAMES

1/13 – Indianapolis 15, at Baltimore 6 1/13 – at New Orleans 27, Philadelphia 24 1/14 – at Chicago 27, Seattle 24 (OT) 1/14 – New England 24, at San Diego 21

CONFERENCE CHAMPIONSHIPS

1/21 – at Chicago 39, New Orleans 14 1/21 – at Indianapolis 38, New England 34

SUPER BOWL XLI (SOUTH FLORIDA) 2/4 – Indianapolis 29, Chicago 17

2005 FINIAL STATISTICS (17-7

			20	00!	5 I	Fir	1AI	_	ST	ATIST	IC:	5 (13-	3)		_	
		Head	l Coa	ch: M	ike S	hanaha	ın AF (C W	'est : 1st	Home Stadiu	m: IN	VESC0	Field at	Mile Hi	gh		
Date Sept 11 Sept 18 Sept 26 Oct 2 Oct 9 Oct 16 Oct 23 Oct 30 Nov 13 Nov 20 Nov 24 Dec 4 Dec 11 Dec 17	W-L L W W W W L W W W W	\$00 10- 20- 30- 20 21- 28- 23- 49- 31- 27- 24- 27- 12- 28-	34 17 10 1-7 19 20 24 21 17 '-0 21 31	at Jac Wash New at Ne Phila at Oa New at Da	ami Diego as City ckson ingto Englar w Yor delphi kland York Ilas (Consas (, ville n nd k Giants a Jets DT)	А	77 77 77 77 77 77 77 77 77 77 77 77 77	dance '2,324 '5,310 '6,381 :66,045 :5,880 :6,571 :8,516 :6,530 :2,779 :6,255 :3,273 :8,261 :5,651 :1,887	RUSHING M. Anderson Bell Dayne Plummer Lelie Van Pelt Sapp Adams Johnson Smith BRONCOS OPPONENTS			No. 239 173 53 46 5 11 5 4 1 5 4 1 5	Yds. 1014 921 270 151 84 48 21 14 9 7 2539 1363	Avg. 4.2 5.3 5.1 3.3 16.8 4.4 4.2 2.8 2.3 7.0 4.7 4.0	44t 68 55 22 39 11 10 13 4 7 68 61	12 8 1 2 0 1 0 0 1 0 2 5 10
Dec 24 Dec 31 TEAM STA TOTAL FIR Rushing	W W TISTICS ST DOW	22 23	-3	Oakla		90 De 33 14	30	7	76,212 65,513 Opp 295 82	RECEIVING Smith Lelie Putzier Adams S. Alexander			No. 85 42 37 21	Yds. 1105 770 481 203 170	Avg. 13.0 18.3 13.0 9.7 8.1	72 56 32 21 15	TD 6 1 0 1
Passing Penalty 3RD DOWI 3rd Dow 4TH DOWI 4th Dow POSSESSI TOTAL NET Avg. Pei Total Avg. Pei NET YARD	N: MADE vn Pct. N: MADE vn Pct. ON AVG F YARDS r Game ays r Play S RUSH	E/ATT				76/21 36 14/1 73 32:3 576 360 103 5 253	23 10 .2 .2 .7 .7 .66 .4 .80 .6	7	183 30 76/207 36.7 10/19 52.6 27:23 5006 312.9 985 5.1 1363	M. Anderson Bell Johnson Devoe Dayne Duke Watts Sapp Carswell BRONCOS OPPONENTS			18 18 17 9 3 2 2 2 2 2 2 279	212 104 160 87 17 22 22 17 3 3373 3833	11.8 5.8 9.4 9.7 5.7 11.0 11.0 8.5 1.5	66t 14 33 44t 7 21 12 12 2t 72 91t	1 0 5 1 0 1 0 2 18 20
Avg. Pei Total Ru NET YARD Avg. Pei Sacked/ Gross Y Att./Con Complei Had Inte PUNTS/AV NET PUNT	ishes S PASSI r Game Yards Lo ards npletions tion Pct. ercepted ERAGE	ost				158 54 322 201 23/14 337 465/27 60 73/43 73/38	12 27 .7 16 73 79 .0 7	61	85.2 344 3643 227.7 28/190 3833 13/344 56.1 20 1/44.9 1/38.2	INTERCEPTIONS Bailey Ferguson Da. Williams Foxworth Lynch Cox BRONCOS OPPONENTS	S		No. 8 5 2 2 2 1 20 7	Yds. 139 59 108 23 2 48 379 43	Avg. 17.4 11.8 54.0 11.5 1.0 48.0 19.0 6.1	65t 30 80t 23 1 48 80t 25	TD 2 0 1 0 0 0 0 3 0
PENALTIES FUMBLES/ TOUCHDO' Rushing Passing Returns	BALL LO WNS J					2		13	39/989 29/16 31 10 20	PUNTING Sauerbrun BRONCOS OPPONENTS PUNT RETURNS	No. 72 73 81	Yds. 3157 3157 3633 No.	Avg. 43.8 43.2 44.9	Net 38.0 38.0 38.2 Yds.	TB II 6 6 13	n20 Long 24 66 24 66 25 64 1. Long	5 1 6 1
SCORE BY BRONCOS OPPONENT SCORING		DS TD	1 81 44 Ru	143 61 Pa			4 (85 16 FG	OT 3 0	PTS 395 258 PTS	Da. Williams Adams Broncos Opponents		17 16 33 36	12 5 17	148 133 281	8 8 8.	.7 52 .3 32 . 5 52	0 0 0
Elam M. Anderso Bell Johnson Smith Bailey Carswell Plummer S. Alexand Dayne Devoe Duke Lelie Van Pelt		13 8 6 6 2 2 2 1 1 1 1	0 12 8 1 0 0 0 2 0 1 0 0	0 1 0 5 6 0 2 0 1 0 1 1	0 0 0 0 0 0 0 0 0 0 0 0 0	43/44	24/32		115 78 48 36 36 12 12 12 12 6 6 6 6 6 6 6	KICKOFF RETUR Da. Williams R. Alexander Adams Sapp M. Anderson Carswell Engelberger Johnson Veal BRONCOS OPPONENTS	RNS		No. 18 12 10 2 1 1 1 1 47 67	Yds. 431 261 218 28 18 0 5 8 6 975	Avg. 23.9 21.8 21.8 14.0 18.0 0.0 5.0 8.0 6.0 20.7 25.3	200 18 0 5 8 6 6 36 87	TD 0 0 0 0 0 0 0 0 0
Van Pert Da. William Putzier Veal BRONCOS OPPONEN		1 0 0 46 31	0 0 0 25 10	0 0 0 18 20	0 1 0 0 3 1	43/44 30/30	24/32 14/18	() 6) 2 2 395	FIELD GOALS Elam BRONCOS OPPONENTS ELAM: (28G)(45	5G 53N	1-19 0/0 0/0 0/0 0/0	20-2 9/1 9/1 3/ 3/30G 51	0 :	5/5 5 /5 5 /8	40-49 9/13 9/13 4/5 46B 33G	50+ 1/4 1/4 1/2 42G)

2-PT. CONVERSIONS: Putzier, BRONCOS 1-2, OPPONENTS 0-1

SACKS: Ekuban 4.0, Lynch 4.0, Pryce 4.0, Gold 3.0, Warren 3.0, Wilson 3.0, Brown 2.0, Coleman 1.0, M. Myers 1.0, Veal 1.0, Da. Williams 1.0, (group) 1.0, **BRONCOS 28.0, OPPONENTS 23.0**

ELAM: (28G)(45G,53N,53N,41G)(30G,51G,25G,46N)(41N,46B,33G,42G) ()()(49G,42G,27G,49N)()(22G,38G,25G)(26G,47G)(24G)(22G,40G)(47G,48G)()(29G,33G,34G,52N)(28N)

OPPONENTS: (29G,44G)(42G)(28G)()(34G,38B,36G) (39G,53N,38G) (52G)()(45N,40G)()(34N)(34G)(29G) (31G)(43G)()

PASSING	Att.	Comp.	Yds.	Comp.%	Yds/Att.	TD	TD%	Int	Int%	Long	Sack/Lost	Rating
Plummer	456	277	3366	60.7	7.38	18	3.9	7	1.5	72	22/135	90.2
Van Pelt	8	2	7	25.0	0.88	0	0.0	0	0.0	5	0/0	39.6
Smith	1	0	0	0.0	0.00	0	0.0	0	0.0	0	1/11	39.6
BRONCOS	465	279	3373	60.0	7.25	18	3.9	7	1.5	72	23/146	88.9
UDDUNENTS	613	3///	3833	56 1	6 25	20	2 2	20	2 2	01+	28/100	72 2

								_						
	(based on coaches' film review)													
		TT	UT	Α	S-YDS	I-YDS	PD	FF	FR					
1	Gold	106	81	25	3-17	0-0	5	4	2					
2	Wilson	90	72	18	3-12	0-0	9	2	- 1					
3	Ferguson	81	62	19	0-0	5-59	12	2	1					
4	Bailey	72	62	10	0-0	8-139	28	2	0					
5	Lynch	69	47	22	4-41	2-2	8	4	0					
6	D.J. Williams	68	44	24	0-0	0-0	5	- 1	0					
7	Foxworth	66	59	7	0-0	2-23	18	1	1					
8	Da. Williams	58	52	6	1-8	2-108	12	- 1	1					
	Myers	50	28	22	1-10	0-0	2	0	1					
10	Warren	42	22	20	3-25	0-0	3	1	0					
11	Ekuban	41	28	13	4-21	0-0	2	0	- 1					
	Pryce	41	35	6	4-22	0-0	- 1	- 1	0					
	Brown	38	30	8	2-14	0-0	- 1	0	2					
14	Veal	33	23	10	1-14	0-0	0	0	1					
	Engelberger	24	17	7	0-0	0-0	0	0	0					
16	Brandon	20	13	7	0-0	0-0	3	0	- 1					
	Walls	16	16	0	0-0	0-0	6	1	0					
	Cox	11	9	2	0-0	1-48	5	0	0					
	Coleman	10	6	4	1-6	0-0	- 1	0	0					
	Paymah	3	2	1	0-0	0-0	0	0	0					
21		2	0	2	0-0	0-0	0	0	0					
	Chukwurah	2	1	1	0-0	0-0	0	0	0					
	Pope	2	2	0	0-0	0-0	0	0	0					

2005 DEFENSIVE STATS

2005 GAMES STARTED

1-0

945 711 234 28-190 20-379 121 20 12

0-0 0 0

0 0

24 Team

TOTALS

2005 GAI	VIE	SIARTED	
OFFENSE -		DEFENSE -	
QB Plummer, Jake	16	DE Brown, Courtney	13
RB Anderson, Mike	15	DE Ekuban, Ebenezer	4
RB Bell, Tatum	1	DE Pryce, Trevor	16
FB Johnson, Kyle	14	DT Myers, Michael	15
WR Adams, Charlie	2	DT Warren, Gerard	16
WR Lelie, Ashley	13	LB Burns, Keith	1
WR Smith, Rod	16	LB Gold, lan	16
TE Alexander, Stephen	15	LB Williams, D.J.	14
TE Putzier, Jeb	4	LB Wilson, Al	15
C Nalen, Tom	16	CB Bailey, Champ	14
T Foster, George	16	CB Foxworth, Domonique	7
T Lepsis, Matt	16	CB Walls, Lenny	3
G Carlisle, Cooper	16	CB Williams, Darrent	9
G Hamilton, Ben	16	S Cox, Curome	1
		S Ferguson, Nick	16
		S Lynch, John	16

2005 COACHES

Mike Shanahan (Head Coach), Gary Kubiak (Offensive Coordinator), Larry Coyer (Defensive Coordinator), Romie Braddint (Special Tearns), Time Prevalent (Tight Ends.), Jacob Burney (Defensive Line/Ends.), Tiny Calboun (Asst. to Head Coach), Rick Demision (Offensive Line), Klirk Doll (Linebackers), Thomas McGaughey (Special Tearns Asst.), Pat McPherson (Quarterbacks), Andre Patterson (Defensive LineTackles), Jim (Ryn (Defensive Asst.), Greg Sport desst.) Strength & Conditioning), Bob Slowik (Defensive Backs), Ryan Slowik (Defensive Asst.), Cedric Smith (Asst. Strength & Conditioning), Jimmy Spencer (Asst. Defensive Backs), Bobby Turner (Running Backs), Rich Tuten (Strength & Conditioning), Strew Watson (Wide Receivers).

2005 LEADERS / RANKING

AFC NFL

INDIVIDUAL	PLAYERNO.	RANK	RANK	NFL LEADERNO.
Points	Elam	7	12	Alexander (SEA)168
Rushing Yards	Anderson1,014	9	16	Alexander (SEA) 1,880
Passing Yards	Plummer 3,366	7	12	Brady (NE) 4,110
Passer Rating	Plummer	5	7	Manning (IND) 104.1
Receiving Yards	Smith1,105	4	13	Smith (CAR)1,563
Receptions	Smith	4	9	Smith (CAR)/Fitzgerald (ARI) .103
Interceptions	Bailey 8	3	4t	Law (NYJ)/O'Neal (CIN) 10
Sacks	Three Players 4	40t	78t	Burgess (OAK) 16.0
		AFC	NFL	
OFFENSE		RANK	RANK	NFL LEADERNO.
Points Per Game	24.7	5	7	Seattle
Total Yards Per G	ame	3	5	Kansas City 387.0
Yards Per Play .		4	5	Kansas City5.8
	r Game	1	2	Atlanta
Net Passing Yard	Per Game201.7	9	18	Arizona
		AFC	NFL	
DEEENGE		RANK	RANK	NFL LEADERNO.
DLILHOE				
	16.1	2t	3t	Chicago12.6
Points Per Game	16.1 ame	2t 7	3t 15	Chicago12.6 Tampa Bay277.8
Points Per Game Total Yards Per G Yards Per Play .	ame	7		Tampa Bay
Points Per Game Total Yards Per G Yards Per Play .	ame	7	15	Tampa Bay277.8

2005 KEY AWARD

Pro Bowl (4): CB Champ Bailey, S John Lynch, WR Rod Smith, LB Al Wilson. **AP All-Pro (2):** CB Champ Bailey (first team), LB Al Wilson (first team).

2005	NF	L S	TA	NDI	NGS	
AFC EAST Team y-New England Miami Buffalo New York Jets	W 10 9 5 4	L 6 7 11 12	T 0 0 0	Pct .625 .563 .313 .250	PF 379 318 271 240	PA 338 317 367 355
AFC NORTH Team y-Cincinnati x-Pittsburgh Baltimore Cleveland	W 11 11 6 6	L 5 5 10 10	T 0 0 0	Pct .688 .688 .375 .375	PF 421 389 265 232	PA 350 258 299 301
AFC SOUTH Team *yz-Indianapolis x-Jacksonville Tennessee Houston	W 14 12 4 2	L 2 4 12 14	T 0 0 0	Pct .875 .750 .250 .125	PF 439 361 299 260	PF 247 269 421 431
AFC WEST Team yz-Denver Kansas City San Diego Oakland	W 13 10 9 4	L 3 6 7 12	T 0 0 0 0	Pct .813 .625 .563 .250	PF 395 403 418 290	PA 258 325 312 383
NFC EAST Team y-New York Giants x-Washington Dallas Philadelphia	W 11 10 9 6	L 5 6 7 10	T 0 0 0	Pct .688 .625 .563 .375	PF 422 359 325 310	PA 314 293 308 388
NFC NORTH Team yz-Chicago Minnesota Detroit Green Bay	W 11 9 5 4	L 5 7 11 12	T 0 0 0	Pct .688 .563 .313 .250	PF 260 306 254 298	PA 202 344 345 344
NFC SOUTH Team y-Tampa Bay x-Carolina Atlanta New Orleans	W 11 11 8 3	L 5 5 8 13	T 0 0 0	Pct .688 .688 .500 .188	PF 300 391 351 235	PA 274 259 341 398
NFC WEST Team *yz-Seattle St. Louis Arizona San Francisco	W 13 6 5 4	L 3 10 11 12	T 0 0 0	Pct .813 .375 .313 .250	PF 452 363 311 239	PA 271 429 387 428

x - Playoffs; y - Division Title; z - First-round Bye; * - Home-field Advantage

WILD CARD PLAYOFF GAMES

1/7 – Washington 17, at Tampa Bay 10 1/7 – at New England 28, Jacksonville 3 1/8 – Carolina 23, at New York Giants 0 1/8 – Pittsburgh 31, at Cincinnati 17

DIVISIONAL PLAYOFF GAMES

1/14 – at Seattle 20, Washington 10
1/14 – at Denver 27, New England 13
1/15 – Pittsburgh 21, at Indianapolis 18
1/15 – Carolina 29, at Chicago 21

CONFERENCE CHAMPIONSHIPS

1/22 - Pittsburgh 34, at Denver 17 1/22 - at Seattle 34, Carolina 14

SUPER BOWL XL (DETROIT) 2/5 – Pittsburgh 21, Seattle 10

16

15

2004 FINAL STATISTICS

			21	יטע	4 1		IAL	-	5 T	ATIST		5 (10-	6)			
	Не	ead	Coad	ch: M	ike S	hanahar	n AFC	We	est: 2nd	Home Stadiu	m: IN\	/ESCO	Field a	t Mile H	igh		
Date Sept 12 Sept 19 Sept 19 Sept 26 Oct 3 Oct 10 Oct 17 Oct 25 Oct 31 Nov 7 Nov 21 Nov 28 Dec 5	W L W W W L L W	Scor 34-2 6- 23-1 16-1 20-1 31- 28-4 31-1 34-1 24-2	4 7 3 3 7 3 3 1 3 3 5	at Ja San I at Ta Carol at Oa at Ci Atlan Hous at Ne Oakla	as Cit ckson Diego mpa E lina kland ncinna ta ton w Orl	ville day ti eans	At	7: 6: 7: 6: 7: 6: 7: 7: 6: 7:	lance 5,939 9,127 4,533 5,341 5,072 2,507 5,806 5,083 4,292 4,900 5,936 5,936	RUSHING Droughns Bell Griffin Plummer Hearst Smith Watts Sapp Lelie BRONCOS OPPONENTS		:	No. 275 75 85 62 20 5 4 3 534 396	Yds. 1240 396 311 202 81 33 32 5 2333 1512	4.5 5.3 3.7 3.3 4.1 6.6 6.6 8.0 1.7 4.4 3.8	51t 29 47t 22 11 14 10 18 8 51t 44	TD 6 3 2 1 1 0 0 0 0 13 16
Dec 12 Dec 19 Dec 25 Jan 2	W W	20-1 17-4 37-1 33-1	5 6	Miam at Ka at Te		City ee	n	7 6	5,027 7,702 8,809 5,149 Opp	RECEIVING Smith Lelie Putzier Droughns Watts Carswell			No. 79 54 36 32 31 22	Yds. 1144 1084 572 241 385 198	Avg. 14.5 20.1 15.9 7.5 12.4 9.0	85t 58 39 23t 28 20	7 7 2 2 1
TOTAL FIRST Rushing Passing Penalty 3RD DOWN: 3rd Down 4TH DOWN: 4th Down POSSESSION TOTAL NET Y Avg. Per G	MADE/A Pct. MADE/AT Pct. V AVG. /ARDS	ΙТ				35 12 18 4 78/20 37. 7/1. 50. 32:3 633 395.	1 7 4 0 6 9 4 0 8		235 83 130 22 5/209 31.1 5/14 35.7 27:23 4459 278.7	Griffin K. Johnson Jackson Hape Luke Bell Hearst Bailey BRONCOS OPPONENTS			10 9 8 8 6 5 2 1 303 272	68 126 73 35 52 80 20 11 4089 3213	6.8 14.0 9.1 4.4 8.7 16.0 10.0 11.0 13.5 11.8	22 31 20 11 12 58 15 11 85t 71t	1 2 0 4 0 0 0 0 0 27
Avg. Per G Total Plays Avg. Per F NET YARDS I Avg. Per G Total Rush NET YARDS I Avg. Per G Sacked/Ya Gross Yard Att./Comp Completio	s Play RUSHING Game nes PASSING Game Irds Lost ds letions					107 5. 233 145. 53 399 249. 15/9 408 521/30 58.	0 9 3 8 4 9 9 0 9	3	918 4.9 1512 94.5 396 2947 184.2 8/266 3213 4/272 56.2	INTERCEPTIONS Bailey Herndon Wilson Hayward E. Johnson K. Kennedy Williams Lynch BRONCOS OPPONENTS	3		No. 3 2 2 1 1 1 1 1 1 1 1 2 2 2 2 2 1 1 1 1	Yds. 0 17 17 76 32 21 10 2 175 344	Avg. 0.0 8.5 8.5 76.0 32.0 21.0 10.0 2.0 14.6 17.2	Long 0 15 10 76 32t 21 10 2 76 97	TD 0 0 1 0 1 0 0 0 2 1
Had Interc PUNTS/AVER NET PUNTIN PENALTIES/Y FUMBLES/BA TOUCHDOWI Rushing Passing	RÅGE G AVG. /ARDS ALL LOST	-				2 70/40. 70/34. 93/88 23/ 4 1	5 3 0 9 2 3	95	12 5/44.7 5/38.2 /1062 24/8 35 16 17	PUNTING Knorr Baker LG Baker TM BRONCOS OPPONENTS PUNT RETURNS	No. 54 24 15 70 95	Yds. 2243 931 591 2834 4250 No.	Avg. 41.5 38.8 39.4 40.5 44.7	Net 34.2 31.6 34.4 34.3 38.2 Yds.	TB II 6 1 7 11	12 Long 12 66 10 52 7 48 19 66 36 65 1. Long	0 0 0 1
Returns SCORE BY P BRONCOS OPPONENTS		1	1 02 68	2 138 121		3 50		T 0	2 PTS 381 304	Smith Luke Adams BRONCOS OPPONENTS		22 19 2 43 32		135 42 400	7. 21. 9 .	1 21 0 39 3 39	0 0 0 0
SCORING Elam Droughns Lelie Smith Hape Bell Griffin	1	0 8 7 7 4 3	Ru 0 6 0 0 0 3 2	Pa 0 2 7 7 4 0	Ret 0 0 0 0 0 0	PAT 42/42	FG 29/34	\$ 0 0 0 0 0	129 48 42 42 42 24 18	KICKOFF RETUR R. Alexander Luke Droughns Griffin Sapp BRONCOS OPPONENTS	RNS		No. 19 15 14 4 1 53 68	Yds. 386 306 344 52 34 1122 1635	Avg. 20.3 20.4 24.6 13.0 34.0 21.2 24.0	32 32 48 21 34 48 97t	TD 0 0 0 0 0 0 0
K. Johnson Putzier Carswell Hearst E. Johnson Plummer		2 1 1 1 1	0 0 0 1 0	2 2 1 0 0	0 0 0 0 1			0 0 0 0 0	12 12 6 6 6	FIELD GOALS Elam BRONCOS OPPONENTS ELAM: (43G,45G				0 0 6 (G,43G)(4	7/8 7/8 7/8 9G,50G		
Watts Wilson BRONCOS OPPONENTS		1 1 12 35	0 13 16	1 0 27 17	0 1 2 2	42/42 31/32	29/34 21/26	0 0 0	6 381	33G)(33G)(49N,2 (27G)(22G,34N, OPPONENTS: (5	29G)()(22G,30	52G)(486 G)(45G,2	G,34G)(3 23G,40G	(40G)	43N,310	G)(20G,50	0G)

2-PT. CONVERSIONS: BRONCOS 0-0, OPPONENTS 0-3

SACKS: Hayward 10.5, E. Johnson 3.0, Palepoi LG 3.0, Palepoi TM 3.0, Coleman 2.5, Fatafehi 2.5, Wilson 2.5, Elliss 2.0, K. Kennedy 2.0, Lynch 2.0, Williams 2.0, Chukwurah 1.0, Herndon 1.0, R. Johnson 1.0, Middlebrooks 1.0, Pope 1.0, Spragan 1.0, BRONCOS 38.0, OPPONENTS 15.0

PASSING	Att.	Comp.	Yds.	Comp.%	Yds/Att.	TD	TD%	Int	Int%	Long	Sack/Lost	Rating
Plummer	521	303	4089	58.2	7.85	27	5.2	20	3.8	85t	15/90	84.5
BRONCOS	521	303	4089	58.2	7.85	27	5.2	20	3.8	85t	15/90	84.5
OPPONENTS	484	272	3213	56.2	6.64	17	3.5	12	2.5	71t	38/266	78.0

(44G,43G,50G)()

OPPONENTS: (58N,50G)()(23G,51G)(28G,30G)(53G, 52N)(35G)(53G, 34G,35G)(24G,43G,49N)(37N)(24G,36G)(48N)(23G,23G)(32G)(39G)

	(based on coaches' film review)												
		TT	UT	I-YDS	PD	FF	FR						
1	Williams	114	82	32	2-13	1-10	9	1	0				
2	Wilson	109	73	36	2.5-20	2-17	4	2	0				
3	Kennedy	90	73	17	2-15	1-21	6	2	1				
4	Bailey	84	74	10	0-0	3-0	13	0	0				
5	Herndon	77	64	13	1-5	2-17	20	3	1				
6	Lynch	76	56	20	2-17	1-2	10	3	0				
7	Spragan	65	40	25	1-1	0-0	3	1	1				
8	Hayward	60	45	15	10.5-73.5	1-76	5	1	1				
9	Coleman	46	29	17	2.5-14.5	0-0	1	- 1	1				
10	Fatafehi	31	20	11	2.5-22	0-0	1	0	1				
11	Pope	30	22	8	1-2	0-0	1	0	0				
12	Palepoi	25	17	8	3-19	0-0	3	0	0				
13	E. Johnson	24	16	8	3-26	1-32	1	0	0				
	Walls	21	18	3	0-0	0-0	2	1	0				
	R. Johnson	18	11	7	1-12	0-0	2	1	0				
16	Middlebrooks	17	16	1	1-3	0-0	10	0	1				
	Ferguson	16	15	1	0-0	0-0	1	0	0				
18	Elliss	6	6	0	2-11	0-0	0	0	0				
	R. Alexander	6	5	1	0-0	0-0	0	0	0				
20	Chukwurah	4	3	1	1-12	0-0	1	1	0				
21	Holland	2	2	0	0-0	0-0	1	0	0				
	Pryce	2	2	0	0-0	0-0	1	0	0				
	Pierce	2	0	2	0-0	0-0	0	0	0				
	TOTALS	925	689	236	38-266	12-175	95	17	7				

004 GAMES STARTED

OFFE	NSF ————		DEFENSE -
	Plummer, Jake	16	DE Coleman, Marco
RB	Droughns, Reuben	15	DE Hayward, Reggie
RB	Griffin, Quentin	4	DE Johnson, Raylee
FB	Johnson, Kyle	3	DE Pryce, Trevor
WR	Lelie, Ashley	16	DT Fatafehi, Mario
WR	Smith, Rod	16	DT Pope, Monsanto
WR	Watts, Darius	2	LB Spragan, Donnie
TE	Carswell, Dwayne	14	LB Williams, D.J.
TE	Hape, Patrick	5	LB Wilson, Al
TE	Putzier, Jeb	5	CB Alexander, Roc
C	Nalen, Tom	16	CB Bailey, Champ
T	Foster, George	16	CB Herndon, Kelly
T	Lepsis, Matt	16	CB Middlebrooks, Willie
G	Neil, Dan	12	CB Walls, Lenny
	Hamilton, Ben	16	S Ferguson, Nick
G	Carlisle, Cooper	3	S Kennedy, Kenoy
			S Lynch, John

Mike Shanahan (Head Coach), Gary Kubiak (Offensive Coordinator), Larry Coyer (Defensive Coordinator), Ronnie Bradford (Special Teams), Jacob Burney (Defensive Line), Troy Calhoun (Offensive Asst./Special Teams), Rick Dennison (Offensive Line), Kirk Doll (Assistant Defensive Backs), David Gibbs (Defensive Backs - through 11/10), Pat McPherson (Quarterbacks), Keith Millard (Asst. Defensive Line/Pass Rush Specialist), Brian Pariani (Tight Ends), Greg Saporta (Asst. Strength & Conditioning), Cedric Smith (Asst. Strength & Conditioning), Jimmy Spencer (Defensive Backs), Bobby Turner (Running Backs), Rich Tuten (Strength & Conditioning), Steve Watson (Wide Receivers).

AFC NFL

INDIVIDUAL	PLAYERNO.	RANK	RANK	NFL LEADERNO.
Points	Elam	2	2	Vinatieri (NE)141
Rushing Yards	Droughns 1,240	6	9	Martin (NYJ) 1,679
Passing Yards	Plummer 4,089	3	4	Culpepper (MIN)4,717
Passer Rating	Plummer	8	15	Manning (IND) 121.1
Receiving Yards	Smith1,144	7	16	Muhammad (CAR)1,405
Receptions	Smith	9	20t	Mason (TEN)
Interceptions	Bailey	26t	48t	Reed (BAL)
Sacks	Hayward 10.5	3t	13t	Freeney (IND)16.0
		AFC	NFL	
OFFENSE	NO.	RANK	RANK	NFL LEADERNO.
Points Per Game		6	9	Indianapolis 32.6
Total Yards Per G	iame	3	5	Kansas City418.4
Yards Per Play .		3	5t	Indianapolis6.7
Rushing Yards Pi	er Game 145.8	3	4	Atlanta
Net Passing Yard	ls Per Game249.8	3	6	Indianapolis 288.9
		AFC	NFL	
DEFENSE	NO.	RANK	RANK	NFL LEADERNO.
Points Per Game		7	10	Pittsburgh 14.6
Total Yards Per G	lame	3	4	Pittsburgh
Yards Per Play .	4.9	5	7	Buffalo
Rushing Yards Pi	er Game	3	4	Pittsburgh 81.2
Net Passing Yard	s Per Game 184.2	5	6	Miami

Pro Bowl (2): CB Champ Bailey, S John Lynch. AP All-Pro (1): CB Champ Bailey (first team).

2004	NFL	<u>.</u> s	TA	NDII	NGS	
AFC EAST Team yz-New England x-New York Jets Buffalo Miami	W 14 10 9 4	L 2 6 7 12	T 0 0 0	Pct .875 .625 .563 .250	PF 437 333 395 275	PA 260 261 284 354
AFC NORTH Team *yz-Pittsburgh Baltimore Cincinnati Cleveland	W 15 9 8 4	L 1 7 8 12	T 0 0 0	Pct .938 .563 .500 .250	PF 372 317 374 276	PA 251 268 372 390
AFC SOUTH Team y-Indianapolis Jacksonville Houston Tennessee	W 12 9 7 5	L 4 7 9	T 0 0 0	Pct .750 .563 .438 .313	PF 522 261 309 344	PA 351 280 339 439
AFC WEST Team y-San Diego x-Denver Kansas City Oakland	W 12 10 7 5	L 4 6 9	T 0 0 0	Pct .750 .625 .438 .313	PF 446 381 483 320	PA 313 304 435 442
NFC EAST Team *yz-Philadelphia Dallas New York Giants Washington	W 13 6 6 6	L 3 10 10	T 0 0 0	Pct .813 .375 .375 .375	PF 386 293 303 240	PA 260 405 347 265
NFC NORTH Team y-Green Bay x-Minnesota Detroit Chicago	W 10 8 6 5	L 6 8 10	T 0 0 0	Pct .625 .500 .375 .313	PF 424 405 296 231	PA 380 395 350 331
NFC SOUTH Team yz-Atlanta New Orleans Carolina Tampa Bay	W 11 8 7 5	L 5 8 9	T 0 0 0	Pct .688 .500 .438 .313	PF 340 348 355 301	PA 337 405 339 304
NFC WEST Team y-Seattle x-St. Louis Arizona San Francisco	W 9 8 6 2	L 7 8 10 14	T 0 0 0	Pct .563 .500 .375 .125	PF 371 319 284 259	PA 373 392 322 452

x - Playoffs; y - Division Title; z - First-round Bye; * - Home-field Advantage

WILD CARD PLAYOFF GAMES

1/8 - St. Louis 27, at Seattle 20 1/8 - New York Jets 20, at San Diego 17 1/9 - at Indianapolis 49, Denver 24 1/9 - Minnesota 31, at Green Bay 17

DIVISIONAL PLAYOFF GAMES

1/15 - at Pittsburgh 20, New York Jets 17 1/15 - at Atlanta 47, St. Louis 17 1/16 – at Philadelphia 27, Minnesota 14 1/16 – at New England 20, Indianapolis 3

CONFERENCE CHAMPIONSHIPS

1/23 - at Philadelphia 27, Atlanta 10 1/23 - New England 41, at Pittsburgh 27

SUPER BOWL XXXIX (JACKSONVILLE, FLA.) 2/6 - New England 24, Philadelphia 21

2003 FINAL STATISTICS

			41	יטע) 1	- 11	A	L	D	TA	TIST		5 (I	0-0	5)			
	ead	Coa	ch: M	ike S	hanaha	n AF	C W	est: 2	nd F	Home Stadiu	m: IN\	/ESCO F	ield at	Mile H	igh			
Sept 7 Sept 14 Sept 14 Sept 22 Sept 28 Oct 5 Cot 12 Oct 19 Oct 26 Nov 3 Nov 16 Nov 30 Nov 30 Dec 7 Dec 14 Sept 21 Sept 21 Sept 26 Sept	V-L W W W U U U U U U U W W W U	\$col 30-1 37-1 31-1 20-1 23-2-2 6-2 26-3 37- 10-1 22- 45-2-2 31-1 3-3	10 13 10 16 24 14 28 26 30 8 19 8 27 20	at Sa Oakla Detro at Ka Pittst at Mi at Ba New San I Chica at Oa Kans Cleve at Inc	ncinna n Dieg nd it nsas (ourgh nneso ltimor Englar Diego go	city ta e nd ' OT) oolis		66 77 77 77 77 77 77 77	dance 33,820 55,445 76,753 75,719 78,903 75,974 64,381 69,721 76,203 75,217 75,540 77,201 76,403 75,358 77,149 70,299	P G A P S L S D B M J C C K	TOTAL		2	10. 190 994 70 37 10 8 12 6 5 1 2 6 1 2 6 1	Yds. 1591 345 257 205 98 43 31 14 13 10 9 8 5 0 2629 1605	5.5 3.7 5.5 9.8 5.4 2.6 2.3 2.6 10.0 9.0 4.0 0.8 0.0 4.8 4.2	Long 65t 23 44 40 26 13 5 12 7 7 10 9 8 8 9 0 65t	TD 14 0 3 3 0 0 0 0 0 0 0 20 11
TEAM STATIS TOTAL FIRST Rushing Passing Penalty 3RD DOWN: N 3rd Down I 4TH DOWN: N 4th Down F 4TH DOWN: N 4th Down F 4TH DOWN: N 4TH DOWN:	MADE/APCt. MADE/APCt. AVG. ARDS ame lay RUSHIN ame es rds Losi Is etions 1 Pct. epted AGE AVG.	ATT ATT G				16 82/2 ⁻ 388 3/- 23 33:: 559 349 10- 5 26: 164 5- 29; 185 25/1! 31: 479/28 58	34 33 33 52 33 11 .9 .1 .1 .3 .3 .3 .3 .3 .3 .3 .3 .3 .3 .3 .3 .3	3 49 8 8 8	0pp 241 777 141 23 51/207 29.5 48.0 26:07 4433 277.1 100.3 379 2828 176.8 2636/221 3049 905/265 53.5 5	S S S P. LI. W A D D G D D P P C C H N O C C B B O II N K G O O B K W	IECELVING imith iharpe fortis elie elie flie flocaffrey inderson froughns iriffin i). Carswell utzier ole lape fladise iPheal arriisle iRONCOS iPPONENTS NTERCEPTIONS I. Herndon iold irandon iennedy Valls iRONCOS iRONCOS iRONCOS irandon	3	2 2 2	lo. 74 74 75 76 77 77 77 78 78 78 78 78 78 78 78 78 78	Yds. 845 770 314 628 195 53 87 61 53 34 36 310 4 6 3126 3049 Yds. 19 14 6 0 0 39	Avg. 11.4 12.4 8.3 17.0 10.3 4.4 9.7 7.6 8.8 8.5 12.0 10.0 5.0 2.0 6.0 6.0 6.3 7.0 6.0 0.0 0.0 0.4 4.3	Long 38 28 27 60 23 18 15 24 19 13 18 12 5 3 66t Long 16 0 0 0 16	TD 3 8 8 0 2 2 0 0 0 0 1 1 19 17 TD 0 0 0 0 0 0 0 1 1 1 1 1 1 1 1 1 1 1 1
PENALTIES/Y/ FUMBLES/BAI TOUCHDOWN Rushing Passing Returns	LL LOS	Т				2		131	7/1031 27/11 32 11 17 4	0 P K B	PPONENTS PUNTING Inorr RONCOS PPONENTS	No. 68 70 85	Yds. 2937 2937 3663	Avg. 43.2 42.0 43.1	319 Net 32.2 32.2 35.5	17.7	41 n20 Long 14 62 14 62 19 64	2 B 2 2
SCORE BY PE BRONCOS OPPONENTS SCORING Elam		TD	1 110 63 Ru 0	122 87 Pa 0		3 74 45 1 PAT 39/39	4 72 106 F(27/3			0 S B	PUNT RETURNS D'Neal Smith Broncos IPPONENTS	:	No. 33 6 39 46	FC 10 8 18 5	127	Av 9 21 11 12	.5 57t .2 65t .3 65t	TD 1 1 2 1
Portis Sharpe Anderson Smith Plummer Droughns Lelie Carlisle Carswell Gold O'Neal		14 8 5 4 3 2 2 1 1	14 0 3 0 3 0 0 0 0 0	0 8 2 3 0 2 2 1 1 0 0	0 0 0 1 0 0 0 0 0				86 48 30 24 18 12 12 12 16 16 16 16 16 16 16 16 16 16	C D O M A Fa B	CICKOFF RETUF cole proughns p'Neal Aadise underson atafehi utzier IRONCOS IPPONENTS	RNS		8 5 2 1 1 59 73	Yds. 714 293 128 137 14 0 16 1302 1679	Avg. 23.8 24.4 16.0 27.4 7.0 0.0 16.0 22.1 23.0	24 83 14 0 16 83 63	TD 0 0 0 0 0 0 0 0 0 0 0
Knorr TEAM BRONCOS OPPONENTS 2-PT. CONVEI		0 0 42 32	0 0 20 11	0 19 17	0 0 3 4	2/2 0/0 41/41 28/29 I, OPPO	1/ 0/ 28/3: 25/2: NENTS	1 (0 f 2 1 8 1) 5 l 2 l 381	EI K B	IELD GOALS Ilam Inorr Broncos IPPONENTS		1-19 0/0 0/0 0/0 0/0 1/1	20-29 10/1 1/1 11/12 10/10	1 6 1 (2	39 6/6 0/0 6/6 1/5	40-49 9/11 0/0 9/11 8/10	50+ 2/3 0/0 2/3 2/2

2-PT. CONVERSIONS: Portis, BRONCOS 1-1, OPPONENTS 2-3

SACKS: Berry 11.5, Hayward 8.5, Pryce 8.5, Fatafehi 2.5, Ferguson 1.0, Kennedy 1.0, Pope 1.0, Wilson 1.0, Team 1.0, BRONCOS 36.0, OPPONENTS 25.0

 $\begin{array}{l} \textbf{ELAM:} \ (516,276,396)(306,456,346)(206)(376,416)(486,296,216,\\ 53N)(47G)(466,466)(286,226)(44N,436)(426,226,29N)(40N,256)()\\ (47G)(516,366,256)(24G)(31G) \ \textbf{KNORR:} \ ()()()()()()()()(27G)()()()()()() \end{array}$

 $\begin{array}{l} \textbf{OPPONENTS:} \ (266)(196,256)(416)(536)(236)(246,266)()(45N,25G,\\ 396,226,296)(406,466,28G)()(336,236,54G,47G)(46G,48G)()(38N,\\ 396,48G)(40G)(33G,40N) \end{array}$

PASSING	Att.	Comp.	Yds.	Comp.%	Yds/Att.	TD	TD%	Int	Int%	Long	Sack/Lost	Rating	
Plummer	302	189	2182	62.6	7.23	15	5.0	7	2.3	60	14/73	91.2	
Kanell	103	53	442	51.5	4.29	2	1.9	5	4.9	26	2/24	49.1	
Beuerlein	63	33	389	52.4	6.17	2	3.2	5	7.9	38	9/60	49.0	
J. Jackson	9	4	41	44.4	4.56	0	0.0	1	11.1	16	0/0	18.5	
Knorr	1	0	0	0.0	0.00	0	0.0	0	0.0	0	0/0	39.6	
Smith	1	1	72	100.0	72.00	0	0.0	0	0.0	72	0/0	118.8	
BRONCOS	479	280	3126	58.5	6.53	19	4.0	18	3.8	72	25/157	75.6	
OPPONENTS	495	265	3049	53.5	6 16	17	3 4	9	1.8	66t	36/221	76.2	

		(ba	sed o	п соа	ches' film r	eview)			
		TT	UT	Α	S-YDS	I-YDS	PD	FF	FR
	Wilson	128	99	29	1-5	0-0	7	0	2
	K. Herndon	78	65	13	0-0	3-19	14	2	0
3	Spragan	76	56	20	0-0	0-0	6	0	1
4	Ferguson	72	58	14	1-13	0-0	3	2	0
	Walls	68	58	10	0-0	1-0	20	1	1
b	Kennedy	65	51	14	1-0	1-0	11	1	2
	Berry	65	40	25	11.5-52	0-0	4	3	
	Sykes Brandon	64 57	49 44	15 13	0-0 0-0	0-0 1-0	6	0	0
		51	41	10	8.5-58.5	0-0	0	2	1
	Pryce Mobley	46	32	14	0.0-00.0	0-0		0	0
11	Hayward	40 44	32	12	8.5-47	0-0	3 5	2	2
12	Fatafehi	44	29	15	2.5-14.5	0-0	2	1	0
1/	Holland	42	22	20	0-0	0-0	2	ó	0
	Gold	39	34	5	0-0	2-14	6	ő	0
	Pope	26	16	10	1-14	0-0	1	1	Ö
	O'Neal	22	19	3	0-0	1-6	ż	ò	Õ
	Davis	19	11	8	0-0	0-0	ī	ĭ	Õ
	Gardener	15	10	5	0-0	0-0	Ó	Ó	ŏ
20	Spencer	- 11	10	1	0-0	0-0	4	0	0
21	Burns	4	4	0	0-0	0-0	0	0	0
22	Pierce	3	2	1	0-0	0-0	0	0	0
	Middlebrooks		3	0	0-0	0-0	1	0	0
24	McNeil	1	1	0	0-0	0-0	0	0	0
	Young	1	1	0	0-0	0-0	0	0	0
	Rutledge	1	0	1	0-0	0-0	0	0	0
27	Team	0	0	0	1-0	0-0	0	0	0
		1.045	787	258	36-204	9-39	99	17	10

003 GAMES STARTED

DFFENSE		DEFENSE -	
QB Beuerlein, Steve	2	DE Berry, Bertrand	16
QB Jackson, Jarious	1	DE Hayward, Reggie	2
QB Kanell, Danny	2	DE Pryce, Trevor	16
QB Plummer, Jake	11	DT Fatafehi, Mario	9
RB Anderson, Mike	5	DT Gardener, Daryl	2
RB Droughns, Reuben	4	DT Holland, Darius	14
RB Griffin, Quentin	1	DT Pope, Monsanto	5
RB Portis, Clinton	13	LB Gold, Ian	6
WR Lelie, Ashley	10	LB Mobley, John	7
WR McCaffrey, Ed	7	LB Spragan, Donnie	8
WR Smith, Rod	15	LB Sykes, Jashon	8
TE Carswell, Dwayne	10	LB Wilson, Al	16
TE Sharpe, Shannon	15	CB Herndon, Kelly	11
C Nalen, Tom	16	CB O'Neal, Deltha	6
T Brockermeyer, Blake	2	CB Spencer, Jimmy	2
T Lepsis, Matt	16	CB Walls, Lenny	16
T Salaam, Ephraim	14	S Brandon, Sam	10
G Carlisle, Cooper	2	S Ferguson, Nick	10
G Hamilton, Ben	16	S Kennedy, Kenoy	12
G Neil, Dan	14		

2003 COACHES

Mike Shanahan (Head Coach), Gary Kubiak (Offensive Coordinator), Larry Coyer (Defensive Coordinator), Ronnie Bradford (Special Teams Asst.), Jacob Burney (Defensive Line), Frank Bush (Special Teams), Troy Calhoun (Defensive Asst.), Rick Dennison (Offensive Line), Alex Gibbs (Asst. Head Coach/Offensive Line), David Gibbs (Secondary), Pat McPherson (Quarterbacks), Keith Millard (Asst. Defensive Line/Pass Rush Specialist), Brian Pariani (Tight Ends), Greg Saporta (Asst. Strength & Conditioning), Cedric Smith (Asst. Strength & Conditioning), Jimmy Spencer (Player/Asst. Defensive Backs), Bobby Turner (Running Backs), Rich Tuten (Strength & Conditioning), Steve Watson (Wide Receivers).

		AFC	NFL	
INDIVIDUAL	PLAYERNO.	RANK	RANK	NFL LEADERNO.
Points	Elam	5	7t	Wilkins (STL) 163
Rushing Yards	Portis 1.591	3	5	Lewis (BAL) 2,066
Passing Yards	Plummer 2,182	9	26	Manning (IND) 4,047
Passer Rating	Plummer	4	5	McNair (TEN) 100.4
Receiving Yards	Smith	13	25	Holt (STL)
Receptions	Smith	7t	16t	Holt (STL)
Interceptions	Herndon	19t	40t	Parrish (SF)/Russell (MIN)9
Sacks	Berry	5t	9t	Strahan (NYG)18
		AFC	NFL	
OFFENSE		RANK	RANK	NFL LEADERNO.
		5	10	Kansas City30.3
Total Yards Per G	ame	3	7	Minnesota393.4
		4	8	Minnesota6.2
Rushing Yards Pe	r Game 164.3	2	2	Baltimore 166.8
Net Passing Yard	Per Game 185.6	10	22	Indianapolis 261.2
		AFC	NFL	
DEFENSE		RANK	RANK	NFL LEADERNO.
Points Per Game		6	9	New England14.9
Total Varde Dar C	ame	3	4	Dallas
IUIAI TATUS FEI U				
Yards Per Play .		6	9	Baltimore 4.4
Yards Per Play . Rushing Yards Pe		6 6 4	9 7 6	Baltimore

Pro Bowl (3): C Tom Nalen, RB Clinton Portis, LB Al Wilson. AP All-Pro (1): C Tom Nalen (first team). NFL Alumni Offensive Lineman of the Year: C Tom Nalen.

2003	NFI	L S	TA	NDII	VGS	
AFC EAST Team *yz-New England Miami Buffalo New York Jets	W 14 10 6 6	L 2 6 10 10	T 0 0 0	Pct .875 .625 .375 .375	PF 348 311 243 283	PA 238 261 279 299
AFC NORTH Team y-Baltimore Cincinnati Pittsburgh Cleveland	W 10 8 6 5	L 6 8 10	T 0 0 0	Pct .625 .500 .375 .313	PF 391 346 300 254	PA 281 384 327 322
AFC SOUTH Team y-Indianapolis x-Tennessee Houston Jacksonville	W 12 12 5 5	L 4 4 11	T 0 0 0	Pct .750 .750 .313 .313	PF 447 435 255 276	PA 336 324 380 331
AFC WEST Team yz-Kansas City x-Denver Oakland San Diego	W 13 10 4 4	L 3 6 12 12	T 0 0 0	Pct .813 .625 .250 .250	PF 484 381 270 313	PA 332 301 379 441
NFC EAST Team *yz-Philadelphia x-Dallas Washington New York Giants	W 12 10 5 4	L 4 6 11 12	T 0 0 0	Pct .750 .625 .313 .250	PF 374 289 287 243	PA 287 260 372 387
NFC NORTH Team y-Green Bay Minnesota Chicago Detroit	W 10 9 7 5	L 6 7 9	T 0 0 0	Pct .625 .563 .438 .313	PF 442 416 283 270	PA 307 353 346 379
NFC SOUTH Team y-Carolina New Orleans Tampa Bay Atlanta	W 11 8 7 5	L 5 8 9 11	T 0 0 0	Pct .688 .500 .438 .313	PF 325 340 301 299	PA 304 326 264 422
NFC WEST Team yz-St. Louis x-Seattle San Francisco Arizona	W 12 10 7 4	L 4 6 9	T 0 0 0	Pct .750 .625 .438 .250	PF 447 404 384 225	PA 328 327 337 452

x - Playoffs; y - Division Title; z - First-round Bye; * - Home-field Advantage

WILD CARD PLAYOFF GAMES

1/3 - Tennessee 20, Baltimore 17 1/3 – Carolina 29, Dallas 10 1/4 - Green Bay 33, Seattle 27 (OT) 1/4 - Indianapolis 41, Denver 10

DIVISIONAL PLAYOFF GAMES

1/10 - Carolina 29, St. Louis 23 (2 OT) 1/10 - New England 17, Tennessee 14 1/11 – Indianapolis 38, Kansas City 31 1/11 - Philadelphia 20, Green Bay 17 (OT)

CONFERENCE CHAMPIONSHIPS

1/18 - Carolina 14, Philadelphia 3 1/18 - New England 24, Indianapolis 14

SUPER BOWL XXXVIII (HOUSTON) 2/1 - New England 32, Carolina 29

FINAL STATISTICS (9-7

Head Coach: Mike Shanahan	AFC West: 2nd	Home Stadium:	INVESCO Field	at Mile Hid	ıh

	iicau co	acn: iviike Shahahah	AFC West: 2nd	Home Stadium: IIV	VL300 Helu	at wille ii	igii	
Date	Score 23-16 24-14 28-23 23-34 26-9 22-24 37-34 24-16 10-34 31-9 20-23 27-30 13-19 31-24 16-28	Opponent St. Louis at San Francisco Buffalo at San Bitimore San Diego Miami at Kansas City (OT) at New England Oakland at Seattle Indianapolis (OT) at New York Jets Kansas City at Oakland	75,710 67,685 75,359 69,538 75,065 75,941 78,446 68,436 76,643 65,495 75,075 66,357 78,521 75,947 62,592	RUSHING Portis Anderson Gary Griese Lelie Montgomery McCaffrey Droughns Beuerlein R. Smith Rouen TM Knorr LG BRONCOS OPPONENTS	No. 273 84 37 37 4 4 2 4 5 6 1 1 457 379	Yds. 1508 386 147 107 40 27 22 11 9 0 -10 2266 1489	4.6 4.0 2.9 10.0 6.8 11.0 2.8 1.8 1.5 0.0 -10.0 5.0	59 15 32 22 26 1 13 1 24 0 228 0 17 0 9 1 8 1 9 0 0 0 0 0 10 0 59 21 76 21
Dec 29 W TEAM STATIST! TOTAL FIRST D Rushing Passing Penalty 3RD DOWN: M/ 4th DOWN: M/ 4th DOWN PC POSSESSION A TOTAL NET YAR Avg. Per Gan Total Plays	37-7 ICS OWNS ADE/ATT t. ADE/ATT t. VG.	Arizona Den 357 125 199 33 77/202 38.1 16/23 69.6 30:29 6090 380.6 11057	75,164 Opp 298 100 176 22 97/220 44.1 3/6 50.0 29:31 4826 301.6 985	RECEIVING R. Smith McCaffrey Sharpe Lelie Portis Carswell Anderson Gary Hape Droughns Montgomery BRONCOS OPPONENTS	No. 89 61 35 33 21 18 18 6 5 4 359 360	Yds. 1027 903 686 525 364 189 167 148 26 53 51 4139 3588	11.5 13.1 11.2 15.0 9.0 9.3 8.2 4.3 10.6 2 12.8 11.5	Ing TD 46 5 59t 2 32t 3 48 2 55c 2 19 1 55c 2 19 0 7 2 22t 1 21 1 75t 15
Avg. Per Play NET YARDS RU Avg. Per Gan Total Rushes NET YARDS PA Avg. Per Gan Sacked/Vards Gross Yards Att/Completion Had Intercep PUNTS/AVERAC FUMBLES/BALT FUMBLES/BALT FUMBLES/BALT FUNDOWNS	ISHING ne SSING ne s Lost ons ect. ted GE AVG. RDS	5.8 2266 141.6 457 3824 239.0 46/315 4139 554/359 64.8 20 55/39.0 55/32.8 104/877 21/7	4.9 1489 93.1 379 3337 208.6 40/251 3588 566/360 63.6 9 77//49.8 99/829 23/13	INTERCEPTIONS O'Neal Reagor Walker K. Herndon Washington BRONCOS OPPONENTS PUNTING Knorr LG Knorr TM ROUEN TM 24 ROUEN TM 29 BRONCOS OPPONENTS 77	No. 5 1 1 1 9 20 Yds. Avg 2834 39.9 906 37.1 1239 42. 2145 39.1 3153 40.4	9 34.8 8 34.1 7 31.7 0 32.8 9 34.8	31.0 8.0 0.0 -2.0 11.9 15.5 TB In20 I 6 19 2 8 4 6 6 14 10 23	28t 2 31 0 8 0 0 0 0 -2 0 31 2 98t 2 Long B 59 0 63 2 70 2
Rushing Passing Returns SCORE BY PER BRONCOS	I ODS 1	21 21 3 2 3 4 93 93 1333	21 15 3 1 OT PTS 3 3 392	PUNT RETURNS O'Neal Poole BRONCOS OPPONENTS	30 4 34 23 1	7 251 0 24 7 275 0 24	8.4 6.0 8.1 9.7	53 0 16 0 53 0 40 0
SCORING Elam Portis R. Smith Anderson Sharpe Droughns Hape Lelie McCaffrey O'Neal Beuerlein	34 TD Ru 0 0 17 15 5 0 4 2 3 0 2 1 2 0 2 0 2 0 1 1 1	0 0 42/43 2 0 0/0 5 0 0/0 2 0 0/0 3 0 0/0 2 0 0/0	FG S PTS 26/36 0 120 0/0 0 102 0/0 0 30 0/0 0 24 0/0 0 12 0/0 0 12 0/0 0 12 0/0 0 12 0/0 0 12 0/0 0 12 0/0 0 12 0/0 0 12 0/0 0 12 0/0 0 12 0/0 0 6	KICKOFF RETURNS Droughns Kasper TM Montgomery Reagor Anderson Carswell Coleman Gary Hape O'Neal BRONCOS OPPONENTS	No. 20 15 15 4 2 2 1 1 1 62 81	Yds. 516 393 370 74 39 14 6 13 16 15 1456	26.2 24.7 18.5 19.5 7.0 6.0 13.0 16.0 15.0 23.5	7D 53 0 0 56 0 0 0 0 0 0 0 0 0 0 0 0 0 0 0 0
Garswell Gary Griese McGlockton Montgomery TEAM BRONCOS OPPONENTS	1 0 1 1 1 1 1 0 1 0 45 21 39 21	1 0 0/0 0 0 0/0 0 0 0/0 0 1 0/0 1 0 0/0 0 0 0/0 21 3 42/43	0/0 0 6 0/0 0 6 0/0 0 6 0/0 0 6 0/0 0 6 0/0 1 2 26/36 1 392 25/32 0 344	FIELD GOALS Elam BRONCOS OPPONENTS ELAM: (41G,34G,32((33G,52G,23G,40G,5 (40N,45G))(54G,240 (44G,54G,21G)	1/1 9 0/0 8 G)(28G)(49N)(4 5G)(32G,33G,33G,33G,33G,33G,33G,33G,33G,33G,	9/9 9 /9 3 /8 40G,57N,4 25G)(48N	7/9 5/1 7/9 5/1 5/7 8/1 44N)(36G,4 ,19G,39N)(1 4/6 1 4/6 3 4/4 3B) 27G)
2 DT CONVEDO	SIUNG: DDU	NCOC 0 2 ODDONENT	TQ 1 E	,,-				

2-PT. CONVERSIONS: BRONCOS 0-2, OPPONENTS 1-5

SACKS: Pryce 9.0, Berry, 6.5, Gold, 6.5, Wilson 5.0, Pope 4.0, McGlockton 2.5, Dalton 1.0, Mobley 1.0, Poole 1.0, Reagor 1.0, Reese 0.5, **BRONCOS 40.0, OPPONENTS 46.0**

PASSING Griese	Att. 436	Comp. 291	Yds . 3214	Comp.% 66.7	Yds/Att. 7.37	TD 15	TD% 3.4	Int 15	Int% 3.4	Long 82t	Sack/Lost 34/237	Rating 85.6
Beuerlein	117	68	925	58.1	7.91	6	5.1	5	4.3	52	12/78	82.7
Smith	1	0	0	0.0	0.0	0	0.0	0	0.0	0	0/0	39.6
BRONCOS	554	359	4139	64.8	7.47	21	3.8	20	3.6	82t	46/315	84.8
OPPONENTS	566	360	3588	63.6	6.34	15	2.7	9	1.6	75t	40/251	83.7

OPPONENTS: (416,436,39N,39G)()(38G) (23G,41G)(24G) (48N,53G)(41G,32G,43N)(26G)(47G,32G)(52G,37G,29G) (41G,54G,51G)(42N,20G,40G,49N,38B,27G)(43G,21G) (43N,21G)()()

2002 DEFENSIVE STATS

	(based on coaches' film review)													
	TT UT A S-YDS I-YDS PD FF FR													
1	Wilson	199	158	41	5-35	0-0	4	1	2					
2	Gold	166	130	36	6.5-34	0-0	5	3	1					
3	Mobley	142	106	36	1-9	0-0	7	1	2					
4	Kennedy	98	72	26	0-0	0-0	8	0	0					
5	Walker	69	60	9	0-0	1-8	14	0	0					
6	O'Neal	68	59	9	0-0	5-70	15	0	0					
7	McGlockton	63	42	21	2.5-12	0-0	3	0	1					
8	Pryce	61	51	10	9-68.0	0-0	- 1	1	- 1					
9	Reese	58	48	10	0.5-6	0-0	5	1	0					
10	Poole	55	51	4	1-6	0-0	10	1	0					
	Pittman	50	39	11	0-0	0-0	0	1	0					
12	Dalton	39	33	6	1-13.0	0-0	1	1	0					
	Reagor	24	16	8	1-9.0	1-31	1	0	0					
14	Pope	22	19	3	4-16.0	0-0	- 1	0	0					
15	Brandon	18	16	2	0-0	0-0	2	1	1					
	Berry	14	12	2	6.5-30.0	0-0	2	0	2					
	Washington	13	9	4	0-0	12	1	0	0					
	Hayward	10	7	3	0-0	0-0	0	0	0					
19	Spencer	4	4	0	0-0	0-0	1	0	0					
20	Team	2	2	0	2-13.0	0-0	0	0	0					
21	Burns	1	1	0	0-0	0-0	0	0	0					
22	K. Herndon	0	0	0	0-0	1-0	1	0	0					
	TOTALS	1,176	935	241	40-251	9-107	82	11	10					

2002 GAMES STARTED

ZUUZ GAI	VIES	SIARIED	
OFFENSE -		DEFENSE -	
QB Beuerlein, Steve	3	DE Berry, Bertrand	
QB Griese, Brian	13	DE Pittman, Kavika	1
RB Anderson, Mike	12	DE Pryce, Trevor	1
RB Gary, Olandis	2	DT Dalton, Lional	1
RB Portis, Clinton	12	DT McGlockton, Chester	1
WR Lelie, Ashley	1	DT Pope, Monsanto	
WR McCaffrey, Ed	16	DT Reagor, Montae	
WR Smith, Rod	16	LB Burns, Keith	
TE Carswell, Dwayne	7	LB Gold, lan	1
TE Putzier, Jeb	1	LB Mobley, John	- 1
TE Sharpe, Shannon	13	LB Wilson, Al	1
C Nalen, Tom	7	CB O'Neal, Deltha	1
G/C Hamilton, Ben	16	CB Poole, Tyrone	
T Brockermeyer, Blake	1	CB Walker, Denard	1
T Lepsis, Matt	15	S Brandon, Sam	
T Salaam, Ephraim	16	S Kennedy, Kenoy	1
G Herndon, Steve	9	S Reese, Izell	1
G Neil, Dan	16		

2002 COACHES

Mike Shanahan (Head Coach), Jacob Burney (Defensive Line), Frank Bush (Special Teams), Larry Coper (Linebackers), Rick Dennison (Offensive Line), Karl Dorrell (Wide Receivers), George Dyer (Asst. to Head Coach), Alex Gibbs, (Assistant Head Coach)Off. Line), Budd Gibbs (Secondary), Gary Kubiak (Off. Coord./OBs), Anthony Lynn (Special Teams Assistant), Pat MiPePreson (Off. Asst.), Kelth Millard (Asst. Def. LinePass Riush Spec.), Ron Millus (Nickel Backs), Brian Pariani (Tight Ends), Ray Rhodes (Def. Coordinator), Greg Saporta (Asst. Strength & Cond.), Defice Smith (Asst. Strength & Cond.), Dobby Turner (Running Backs), Rich Tufen (Strength & Conditioning), Stew Walson (Def. Asst.)

2002 LEADERS / RANKINGS

INDIVIDUAL PLAYER Points Elam Rushing Yards Portis Passing Yards Griese Passer Rating Griese Receiving Yards R. Smith Receptions R. Smith Interceptions O'Neal Sacks Pyce	120 1,508 3,214 85.6 1,027 89	8 8 9t 8t 7t 7t	7 4 12 15 19t 12t 10 18t	NFL LEADER .NO. Holmes (KC)
OFFENSE Points Per Game Total Yards Per Game Yards Per Play Rushing Yards Per Game Net Passing Yards Per Game	24.5 380.6 5.8 141.6	AFC RANK 3 2 3 3 5	NFL RANK 7 3 3 5 8	NFL LEADER .NO. Kansas City .29.2 Oakland .389.8 Kansas City .6.2 Minnesota .156.7 Oakland .279.7
DEFENSE Points Per Game Total Yards Per Game Yards Per Play Rushing Yards Per Game	21.5 301.6 4.9	AFC RANK 8 2 2	NFL RANK 15 6 7 4	NFL LEADER .NO. Tampa Bay .12.3 Tampa Bay .252.8 Tampa Bay .4.2 Pittsburgh .85.9

2002 KEY AWARD

Pro Bowl (2): DE Trevor Pryce, LB Al Wilson. AP NFL Offensive Rookie of the Year: RB Clinton Portis.

2002	NF	L S	TA	NDII	NGS	
AFC EAST Team y-New York Jets New England Miami Buffalo	W 9 9 9	L 7 7 7 8	T 0 0 0	Pct .562 .562 .562 .500	PF 359 381 378 379	PA 336 346 301 397
AFC NORTH Team y-Pittsburgh x-Cleveland Baltimore Cincinnati	W 10 9 7 2	L 5 7 9	T 1 0 0	Pct .656 .562 .438 .125	PF 390 344 316 279	PA 345 320 354 456
AFC SOUTH Team yz-Tennessee x-Indianapolis Jacksonville Houston	W 11 10 6 4	L 5 6 10 12	T 0 0 0	Pct .688 .625 .375 .250	PF 367 349 328 213	PA 324 313 315 356
AFC WEST Team *yz-Oakland Denver San Diego Kansas Čity	W 11 9 8 8	L 5 7 8	T 0 0 0	Pct .688 . 562 .500	PF 450 392 333 467	PA 304 344 367 399
NFC EAST Team *yz-Philadelphia x-New York Giants Washington Dallas	W 12 10 7 5	L 4 6 9	T 0 0 0	Pct .750 .625 .438 .312	PF 415 320 307 217	PA 241 279 365 329
NFC NORTH Team y-Green Bay Minnesota Chicago Detroit	W 12 6 4 3	L 4 10 12 13	T 0 0 0	Pct .750 .375 .250 .188	PF 398 390 281 306	PA 328 442 379 451
NFC SOUTH Team yz-Tampa Bay x-Atlanta New Orleans Carolina	W 12 9 9	L 4 6 7 9	T 0 1 0	Pct .750 .594 .562 .438	PF 346 402 432 258	PA 196 314 388 302
NFC WEST Team y-San Francisco St. Louis Seattle Arizona	W 10 7 7 5	L 6 9 9	T 0 0 0	Pct .625 .438 .438 .312	PF 367 316 355 262	PA 351 369 369 417

x – Playoffs; y – Division Title; z – First-round Bye; * – Home-field Advantage

WILD CARD PLAYOFF GAMES

1/4 – at New York Jets 41, Indianapolis 0 1/4 – Atlanta 27, at Green Bay 7 1/5 – at Pittsburgh 36, Cleveland 33 1/5 – at San Francisco 39, New York Giants 38

DIVISIONAL PLAYOFF GAMES

1/11 – at Philadelphia 20, Atlanta 6 1/11 – at Tennessee 34, Pittsburgh 31 1/12 – at Tampa Bay 31, San Francisco 6 1/12 – at Oakland 30, New York Jets 10

CONFERENCE CHAMPIONSHIPS

1/19 – Tampa Bay 27, at Philadelphia 10 1/19 – at Oakland 41, Tennessee 24

SUPER BOWL XXXVII (SAN DIEGO) 1/26 – Tampa Bay 48, Oakland 21

			2	200	Н	FI	N	AL	-	5	T/	ATIST		5 (8-8	3)			
		Head	l Coa	ch: M	ike S	hanal	nan	AFC	We	st : 3r	d	Home Stadiu	m: IN	VESCO F	ield a	t Mile H	igh		
Date Sept 10 Sept 23 Sept 30 Oct 7 Oct 14 Oct 21 Oct 28 Nov 5 Nov 11 Nov 18 Nov 22 Dec 2 Dec 2 Dec 9 Dec 16 Dec 30	W-L W L W L W L W L W L W	21- 10- 31- 28- 26- 10- 26- 10- 20- 23- 23-	20 17 20 0-6 34 27 20 38 16 17 24 21 0-7 26	at Ari Baltir Kansa at Se at Sa New at Oa San I Wash at Da at Mi Seatt at Ka Oakla	York (izona more as City attle n Dieg Englai kland Diego ningtoi llas ami le nsas (and	go nd n	Т)	Att	78 50 78 78 61 62 74 64 73 74 77 77	ance 5,735 5,913 5,082 5,037 1,837 7,521 4,750 2,637 1,951 1,622 1,104 8,938 4,524 7,778 5,582		RUSHING T. Davis Anderson Gary Griese R. Smith Kasper Coleman Frerotte Kennison TM Jackson Montgomery Carter Hape BRONCOS OPPONENTS		1	No. 167 175 57 50 3 4 10 3 5 1 1 2 181 196	Yds. 701 678 228 173 27 19 17 9 7 5 4 0 1877	4.2 3.9 4.0 3.5 9.0 6.3 4.3 0.9 3.0 1.4 5.0 4.0 0.0 3.9 3.7	Long 57 62t 29 24 17 27 8 4t 10 4 5 4 0 62t 60t	TD 0 4 1 1 0 0 0 0 1 0 0 0 0 7 9
Jan 6 TEAM STAI TOTAL FIR: Rushing Passing Penalty 3rd Down 3rd Down 4th Down 4th Down POSSESSI TOTAL NET Avg. Per Total Pla Avg. Per Total Ru ET VARDS	N: MAD I/I Pct. II: MADI I/I Pct. ON AVG T YARD: T YARD: T Play S RUSH T Game IIISHES	VNS E/ATT E/ATT i. S	29	at Inc	dianap	83/ 31 4 30 1 1	Den 304 106 174 24 219 37.9 4/10 40.0 1:23 817 01.1 034 4.7 877 17.3 481 940		63	0pp 292 86 176 30 3/191 33.0 4/10 40.0 40.0 28:37 4774 298.4 960 5.0 1492 93.3 406 3282		RECEIVING R. Smith De. Clark Carswell Kennison TM Hape T. Davis Montgomery Carter Cole Kasper Anderson McCaffrey Coleman Poole Gary Dominiguez Griese BRONCOS OPPONENTS		i	No. 113 51 34 15 15 12 11 11 9 8 6 6 5 4 3 1 3 1 3 1 1 1 1 1 1 1 1 1 1 1 1 1	Yds. 1343 566 299 169 96 69 99 83 128 84 46 94 45 38 29 26 6 3208 3561	11.9 11.1 8.8 11.3 6.4 5.8 9.0 7.5 14.2 10.5 5.8 15.7 7.6 7.3 8.7 -60.3 11.6	Long 65t 39 25 36 25 16 23 17 21 16 28 9 10 11 12 -65t 72t	11 6 4 1 3 0 0 0 0 0 0 0 0 0 0 0 0 0 0 0 0 0 0
NET YARDS Avg. Per Sacked/ Gross Ya Att./Com Complet Had Inte PUNTS/AVI NET PUNTI PENALTIES FUMBLES/I TOUCHDOV Rushing Passing Returns	r Game Yards L ards npletion Pct ercepted ERAGE ING AVI S/YARD: BALL L WNS	ost s i				18 42/ 3 511/ 6 82/2 82/3 95/	33.8 268 208 312 31.1 19 44.7 36.5		515 515 77 77 100	3282 205.1 9/279 3561 5/308 59.8 22 /47.0 /38.1 0/853 26/15 38 9 23 6		INTERCEPTIONS O'Neal Walker Spencer McGlockton Brown Mobley Kennedy Coghill BRONCOS OPPONENTS PUNTING ROUEN BRONCOS	No. 81 82	Yds. 3668 3668	No. 9 3 2 2 1 1 1 22 19 Avg. 45.3		Avg. 12.8 20.0 8.3 8.5 0.0 17.0 6.0 0.0 10.9 13.5	Long 42 39t 18 17 0 17 6 0 42 56t n20 Long 25 64 25 64	- 1
SCORE BY BRONCOS OPPONENT		DS TD	1 50 65	128 94		3 89 58	73 119	;	0 3	PTS 340 339		OPPONENTS PUNT RETURNS O'Neal BRONCOS	77	3618 No. 31 31	47.0 F	38.1 C Yds 9 405 9 405	14 . Av. 5 13 5 13.	26 90 g. Long .1 86t .1 86t	TD 1 1
SCORING Elam R. Smith De. Clark Anderson Carswell Hape Frerotte Gary Griese Kennison T	TM.	0 11 6 4 4 3 1 1 1	Ru 0 0 0 4 0 0 1 1 1 0	Pa 0 11 6 0 4 3 0 0 0	Ret 0 0 0 0 0 0 0 0 0 0 0 0 0 0 0 0 0 0 0	PA 31/3		FG 31/36	\$ 0 0 0 0 0 0 0 0 0	PTS 124 68 36 26 26 18 6 6 6		OPPONENTS KICKOFF RETUR Cole Kasper Carter De. Clark Gary D. Smith BRONCOS OPPONENTS	INS	48 I	No. 48 14 2 1 1 1 67 69	Yds. 1127 372 44 11 18 4 1576	Avg. 23.5 26.6 22.0 11.0 18.0 4.0 23.5 22.1	.8 65t Long 52 37 24 11 18 4 52 88t	1 TD 0 0 0 0 0 0 0 0
McCaffrey O'Neal Walker BRONCOS OPPONENT	гs	1 1 35 38	0 0 7 9	0 0 26 23	1 1 2 6	31/3 36/3		31/36 25/29	0 0	6 6 340 339		FIELD GOALS Elam BRONCOS OPPONENTS		1-19 0/0 0/0 0/0	20-2 11/ 11/ 12/	11 11	-39 8/8 8/8 3/3	40-49 10/13 10/13 8/10	50+ 2/4 2/4 2/3

2-PT. CONVERSIONS: Anderson, Carswell, R. Smith, BRONCOS 3-4. OPPONENTS 0-1

SACKS: Pryce 7.0, Romanowski 7.0, Washington 4.0, Brown 3.0, Gold 3.0, Hayward 3.0, Wilson 3.0, Berry 2.0, Kennedy 2.0, McGlockton 1.0, Mobley 1.0, Pittman 1.0, Reagor 1.0, Woodall 1.0, BRONCOS 39.0, OPPONENTS 42.0

OPPONENTS: (63N)(28G)(29G,26G)(23G,35G)(44G, 23G) (21G,51G)(24G,44G)(31G)(29G)(48G)(43G)() (41N) (51G,43G,28N,41G,41N,32G)(28G)(22G,40G,45G,22G,25G)

(27G,25G,42G)(54N,25G)

ELAM: (65N,37G)(49G,31G,35G)(43G,49G)(48G,24G) ()

(45G,42N)(50G)(39G,21G,48B)(25G,29G,26G,33G) (33G) (24G,50G,46G,28G)(45G)(42G,20G)(34G,45N,36G,49G)

PASSING	Att.	Comp.	Yds.	Comp.%	Yds/Att.	TD	TD%	Int	Int%	Long	Sack/Lost	Rating
Griese	451	275	2827	61.0	6.27	23	5.1	19	4.2	65t	38/241	78.5
Frerotte	48	30	308	62.5	6.42	3	6.3	0	0.0	26t	3/21	101.7
Jackson	12	7	73	58.3	6.08	0	0.0	0	0.0	19	1/6	76.0
BRONCOS	511	312	3208	61.1	6.28	26	5.1	19	3.7	65t	42/268	80.6
UDDUNENTS	515	200	2561	E0 9	6.01	22	4.5	22	12	72+	20/270	77 0



	(based	оп сог	aches' film	review)			
	T	T U	ГΑ	S-YDS	I-YDS	PD	FF	FR
1 Mob	ley 13	3 10	1 32	1-6	1-17	3	2	3
2 Wils	on 12	8 98		3-25	0-0	7	1	0
3 Rom	nanowski 11			7-44	0-0	2	1	0
4 Brov	vn 9	8 78	3 20	3-26	2-0	8	- 1	1
5 Kenr		2 70		2-18	1-6	6	0	0
6 O'Ne		0 53		0-0	9-115	18	0	0
Was	hington 6	0 44	1 16	4-29	0-0	0	- 1	1
8 Pryc	e 5	5 42		7-50	0-0	3	2	0
9 Wall		2 4		0-0	3-60	3	0	0
10 Pittn	nan 5	0 43	3 7	1-14	0-0	- 1	- 1	1
11 McG		3 39		1-8	2-17	3	1	0
12 Gold	1 2	8 22		3-14	0-0	2	1	0
13 Sper		3 2		0-0	3-25	9	0	1
14 Hay		2 16		3-21	0-0	0	0	0
15 Berr	y 1	7 13		2-12	0-0	- 1	0	2
16 Lett	1	5 14		0-0	0-0	- 1	0	0
17 E. D.		1 6		0-0	0-0	- 1	0	1
18 Cogl	hill	6 5		0-0	1-0	0	0	0
Reag		6 6		1-6	0-0	0	0	0
20 Johr		5		0-0	0-0	0	0	0
21 Woo		4 3		1-6	0-0	0	0	0
22 Burr		3 2	2 1	0-0	0-0	0	0	0
23 Jenk		1 '	1 0	0-0	0-0	0	0	0
TOT	AL 1,02	8 809	219	39-279	22-240	68	11	10

2001 GAMES STARTED

	2001	GAM	ES	2	TARTED							
OFFI	NSE -		— D	DEFENSE -								
QB	Frerotte, Gus		1	DE	Hayward, Reggie	2						
QB	Griese, Brian		15	DE	Pittman, Kavika	14						
RB	Anderson, Mi	ke	7	DE	Washington, Keith	16						
RB	Davis, Terrell		8	DT	McGlockton, Chester	16						
RB	Gary, Olandis		1	DT	Pryce, Trevor	16						
FB	Carter, Tony		6	LB	Mobley, John	16						
FB	Hape, Patrick		8		Romanowski, Bill	16						
WR	Cole, Chris		1	LB	Wilson, Al	16						
WR	Kasper, Kevin		5	CB	O'Neal, Deltha	16						
WR	McCaffrey, Ed		1	CB	Spencer, Jimmy	1						
WR	Smith, Rod		14	CB	Walker, Denard	15						
TE	Carswell, Dwa	ayne	16	S	Brown, Eric	16						
TE	Clark, Desmo	nd	4	S	Kennedy, Kenoy	16						
C	Nalen, Tom		16									
T	Lepsis, Matt		16									
T	Teague, Trey		16									
G	Friedman, Ler	nnie	14									
G	Herndon, Stev	/e	3									
G	Neil, Dan		15									

2001 COACHES

Mike Shanahan (Head Coach), Frank Bush (Special Teams), Larry Coyer (Linebackers), Rick Dennison (Offensive Line), Karl Dorrell (Wide Receivers), George Dyer (Def. Line), Alex Gibbs (Asst. Head Coach/Off. Line), David Gibbs (Saclies), Gary Kubids (Off. Coord/DBs), Anthony Lynn (Special Teams Asst.), Pat McPherson (Off. Asst.), Rom Millus (Def. Backs), Brian Pariani (Tipht Ends), Bary Rhodes (Off. Coord.), Greg Saparta (Asst. Strength & Cond.), Cedric Smith (Asst. Strength & Cond.), John Teerlinck (Pass Rush Specialist), Bolby Turner (Plunning Backs), Rich Turder (Strength & Cond.), Stew Watson (Def. Asst.), Zwen Yarailan (Head Coach's Asst.).

2001 LEADERS / RANKINGS AFC NFL

INDIVIDUAL	PLAYERNO.	RANK	RANK	NFL LEADERNO.
Points	Elam	2t	3t	Wilkins (STL)127
Rushing Yards	Davis701	14	24	Holmes (KC)1,555
Passing Yards	Griese 2,827	13	23	Warner (STL) 4,830
Passer Rating	Griese	8	15	Warner (STL) 101.4
Receiving Yards	R. Smith 1,343	3	6	Boston (ARI) 1,598
Receptions	R. Smith	1	1	Smith (DEN)
Interceptions	O'Neal9	2t	3t	Barber (TB)/Henry (CLE)10
Sacks	Pryce/Romanowski7	21t	37t	Strahan (NYG)22.5
		AFC	NFL	
OFFENSE		RANK	RANK	NFL LEADERNO.
Points Per Game	21.3	6t	9t	St. Louis
Total Yards Per G	ame	12	22	St. Louis 418.1
		12	23t	St. Louis
	er Game	6	10	Pittsburgh 173.4
Net Passing Yard	s Per Game183.8	13	25	St. Louis291.4
Net Passing Yard	s Per Game183.8	13 AFC	25 NFL	
	s Per Game183.8			
DEFENSE		AFC	NFL	St. Louis291.4
DEFENSE Points Per Game		AFC Rank	NFL RANK	St. Louis291.4 NFL LEADERNO.
DEFENSE Points Per Game Total Yards Per G Yards Per Play .		AFC RANK 12	NFL RANK 21	St. Louis
DEFENSE Points Per Game Total Yards Per G Yards Per Play .		AFC RANK 12 4	NFL RANK 21 8	St. Louis .291.4 NFL LEADER .NO. Chicago .12.7 Pittsburgh .258.6

2001 KEY AWARD

Pro Bowl (7): TE Dwayne Carswell, K Jason Elam, LB Ian Gold, CB Deltha O'Neal, DT Trevor Pryce, WR Rod Smith, LB AI Wilson. AP All-Pro (3): K Jason Elam (second team), DT Trevor Pryce (second team), WR Rod Smith (second team). NFL Alumni Special Teams Player of the Year: K Jason Elam.

2001	NFL	. S	TAI	NDIN	1GS	
AFC EAST Team yz-New England x-Miami x-New York Jets Indianapolis Buffalo	W 11 11 10 6 3	L 5 5 6 10	T 0 0 0 0	Pct .688 .688 .625 .375 .188	PF 371 344 308 413 265	PA 272 290 295 486 420
AFC CENTRAL Team *yz-Pittsburgh x-Baltimore Cleveland Tennessee Jacksonville Cincinnati	W 13 10 7 7 6 6	L 3 6 9 10	T 0 0 0 0 0	Pct .812 .625 .438 .438 .375 .375	PF 352 303 285 336 294 226	PA 212 265 319 388 286 309
AFC WEST Team y-Oakland Seattle Denver Kansas City San Diego	W 10 9 8 6 5	L 6 7 8 10	T 0 0 0 0	Pct .625 .562 .500 .375 .312	PF 399 301 340 320 332	PA 327 324 339 344 321
NFC EAST Team y-Philadelphia Washington New York Giants Arizona Dallas	W 11 8 7 7 5	L 5 8 9 11	T 0 0 0 0	Pct .688 .500 .438 .438 .312	PF 343 256 294 295 246	PA 208 303 321 343 338
NFC CENTRAL Team yz-Chicago x-Green Bay x-Tampa Bay Minnesota Detroit	W 13 12 9 5	L 3 4 7 11 14	T 0 0 0 0	Pct .812 .750 .562 .312 .125	PF 338 390 324 290 270	PA 203 266 280 390 424
NFC WEST Team *yz-St. Louis x-San Francisco New Orleans Atlanta Carolina	W 14 12 7 7 1	L 2 4 9 9	T 0 0 0 0	Pct .875 .750 .438 .438 .062	PF 503 409 333 291 253	PA 273 282 409 377 410

x - Playoffs; y - Division Title; z - First-round Bye; * - Home-field Advantage

WILD CARD PLAYOFF GAMES

1/12 – at Philadelphia 31, Tampa Bay 9 1/12 – at Oakland 38, New York Jets 24 1/13 – at Green Bay 25, San Francisco 15 1/13 – Baltimore 20, at Miami 3

DIVISIONAL PLAYOFF GAMES

1/19 – Philadelphia 33, at Chicago 19 1/19 – at New England 16, Oakland 13 (OT) 1/20 – at St. Louis 45, Green Bay 17 1/20 – at Pittsburgh 27, Baltimore 10

CONFERENCE CHAMPIONSHIPS

1/27 – at St. Louis 29, Philadelphia 24 1/27 – New England 24, at Pittsburgh 17

SUPER BOWL XXXVI (New ORLEANS)

2/3 - New England 20, St. Louis 17

2000 FINAL STATISTICS

•		AL DIA		(11 0)	
	d Coach: Mike Shanahar		Home Stadium: N		
Date W-L Score Sept 4 L 36-41 Sept 10 W 42-14 Sept 17 W 32-24 Sept 17 W 32-23 Oct 1 L 19-28 Oct 1 L 19-28 Oct 22 L 21-31 Nov 13 W 27-24 Nov 13 W 27-24 Nov 26 W 38-37 Dec 3 W 38-31 Dec 10 W 31-24	Opponent at St. Louis Atlanta at Oakland Kansas City New England at San Diego Cleveland at Cincinnati at New York Jets Oakland San Diego at Seattle at New Orleans Seattle	65,956 An 75,466 Dn 74,596 Gri 74,596 Gri 75,684 R. 56,079 Gar 75,811 Fer 61,603 Hal 78,305 Gri 75,951 Jac 75,218 Ro 68,661 BR 64,900 OP	leman eses Smith y r tritt rris TM ffith kson uen OMCOS PONENTS	No. Yds. 297 1487 78 282 54 183 29 102 6 99 13 80 22 64 10 22 5 4 1 -1 1 -11 516 2311 344 1598	Avg. Long TD 5.0 80t 15 3.6 24 24 3.4 24t 1 3.5 18 1 16.5 50t 1 6.2 25 0 2.9 13t 1 2.2 6 0 0.8 3 0 -1.0 -1 0 -11.0 -1 0 4.5 80t 21 4.6 77t 13
Dec 17 L 7-20 Dec 23 W 38-9 TEAM STATISTICS TOTAL FIRST DOWNS Rushing Passing Penalty 3RD DOWN: MADE/ATT 3rd Down Pct. 4TH DOWN: MADE/ATT 4th Down Pct. POSSESSION AVG. TOTAL NET YARDS Avg. Per Game Total Plays Avg. Per Game Total Plays Avg. Per Game Total Plays Avg. Per Game Total Rushes NET YARDS RUSHING Avg. Per Game Total Rushes NET YARDS PASSING Avg. Per Game Staked/Yards Lost	at Kansas City San Francisco Den 383 124 223 36 97/218 44.5 9/17 52.9 33.15 6554 409.6 1115 5.9 2311 144.4 516 4243 265.2 30/221	76,098 Mc R. Opp Cat 294 De 80 An 189 Ch 66/191 Br 34.6 Ga 6/18 Mc 33.3 Ha 26:45 Dav 5544 Mc 346.5 Mil 962 Co 962 Co 962 Mc 1598 B 1598 B 1598 B 1598 B 1598 B 146.6 B 18746.6 B	Griff rris TM vis ntgomery ler eman Smith ONCOS PONENTS EERCEPTIONS ckley kins	No. Yds. 1011 1317 100 1602 49 495 27 339 23 169 22 283 16 101 3 51 3 101 2 19 2 4 1 1 7 7 1 55 4464 310 4197 No. Yds. 6 1100 4 6 61	12.9 38 1 6.3 16 2 17.0 25 0 3.3 7 0 25.5 43t 1 9.5 16 0 2.0 5 0 10.0 10 0 7.0 7 0 5.0 5 0 1.0 1t 1 12.6 61 28 13.5 83t 26 Avg. Long TD 18.3 33 1 15.3 36t 1
Gross Yards Att./Completions Completion Pct. Had Intercepted PUNTS/AVERAGE NET PUNTING AVIG. PENALTIES/YARDS FUMBLES/BALL LOST TOUCHDOWNS Rushing Passing Returns SCORE BY PERIODS BRONCOS OPPONENTS 57	4464 569,354 62.2 12 62,39.6 62,732.3 89,779.2 26,133 21 28 9 2 3 4 156 121 120 120 96 96	574/310 Wind State of the Control of	uen 61 2 dsey LG 3 ONCOS 62 2	2455 40.2 32 117 39.0 32 2455 39.6 32 3196 43.8 37	12.0 75t 1 let TB In20 Long B 2.3 9 18 62 1 1.3 1 0 46 0 3.3 9 18 62 1
SCORING TD Rr Elam 0 1 Anderson 15 1 McCaffrey 9 1	0 0 49/49 18/ 5 0 0	724 0 103 But 0 92 BR	leal ckley ONCOS PONENTS	34 11 3 2 1 36 12 3	354 10.4 64 0 10 5.0 11 0 364 10.1 64 0 270 11.7 86t 1
R. Smith 9 Nedney TM 0 Lindsey LG 0 Carswell 3 De. Clark 3 Davis 2 Griffith 2 Spencer 2 Buckley 1 Chamberlain 1	1 8 0 0 0 0 4/4 8/ 0 0 0 5/5 9 0 3 0	0 54 /10 0 28 KIC 5/7 0 20 0'N 0 18 Col 0 12 Ch: 0 12 Car 0 12 Mil 0 6 BR	CKOFF RETURNS leal le Smith amberlain rswell	No. Yds. 46 1102 11 264 5 73 2 25 1 0 0 1 133 66 1477 90 1934	Avg. Long TD 24.0 87t 1 24.0 37 0 14.6 17 0 12.5 13 0 0.0 0 0
Crockett 1	0 0 1 0 0 0 0 0 1 1 0 0 0 0 1 0 1 0	0 6 FIE 0 6 Ela 0 6 Ne 0 6 Ne 0 6 BR	m (dney TM (dney LG (2) (dney L	20-29 0/0 7/7 0/0 6/6 2/2 0/0 0/0 13/13 3/3 5/5	30-39 40-49 50+ 6/7 4/9 1/1 1/1 1/2 0/1 1/3 2/2 0/0 7/8 5/11 1/2 3/4 8/11 0/0
Oliveal 1 1 1 1 1 1 1 1 1	0 0 1 0 1 0 0 0 1 0 0 0 1 28 9 53/53 26/ 3 26 6 42/43 19/	0 6 EL/ 0 6 (31 0 6 LIN 1 2 LIN /34 1 485 OP /23 0 369	AM: (32G,38G,36G)(29G G, 41G,23G)(23G,41G)(IDSEY, Jac-Den.: ()()()(IDSEY, Den.: ()()()()()() PONENTS: (19G,49N)(42G)()(34N) G,31G,33G)(42G) (43N,	(26G,42N)(35G)(22 (30G,33N,19G)()(19 ()()()()()()()()()	G) (38G)(37N)(41N,20G) 9G,48G)(49G,31N)

SACKS: Pryce 12.0, Pittman 7.0, Wilson 5.0, Tanuvasa 4.0, Romanowski 3.5, Hasselbach 2.5, Gold 2.0, Mobley 2.0, Reagor 2.0, E. Brown 1.0, Crockett 1.0. Spencer 1.0. Traylor 1.0. BRONCOS 44.0. OPPONENTS 30.0

OTOGREEL 1.0, OPEN	JOI 1.U, 11C	19101 1.0, Dit i	UNUUU 44.	O, OI I ONLIN	0.00.0							
PASSING	Att.	Comp.	Yds.	Comp.%	Yds/Att.	TD	TD%	Int	Int%	Long	Sack/Lost	Rating
Griese	336	216	2688	64.3	8.00	19	5.7	4	1.2	61	17/139	102.9
Frerotte	232	138	1776	59.5	7.66	9	3.9	8	3.4	44	12/77	82.1
Jackson	1	0	0	0.0	0.00	0	0.0	0	0.0	0	1/5	39.6
BRONCOS	569	354	4464	62.2	7.85	28	4.9	12	2.1	61	30/221	94.2
OPPONENTS	574	310	4197	54.0	7 31	26	4.5	27	47	831	44/251	73 1

0 DEFENSIVE STATS

	(based on coaches' film review)													
		TT	UT	Α	S-YDS	I-YDS	PD	FF	FR					
1	Mobley	133	92	41	2-16	1-9	10	2	0					
2	Romanowski	121	88	33	3.5-17	2-0	3	2	2					
3	Jenkins	109	87	22	0-0	4-61	7	3	0					
4	Wilson	104	73	31	5-31	3-21	6	1	0					
5	E. Brown	102	86	16	1-8	3-9	7	0	3					
6	Traylor	53	44	9	1-0	0-0	2	2	1					
7	Pryce	44	36	8	12-76.5	0-0	0	2	1					
8	Spencer	40	35	5	1-1	3-102	6	- 1	0					
9	Pittman	39	33	6	7-43	0-0	- 1	1	1					
10	Buckley	33	32	1	0-0	6-110	8	0	0					
11	Crockett	32	29	3	1-6	4-31	7	- 1	0					
	Tanuvasa	32	28	4	4-19	0-0	0	0	4					
13	Gold	21	20	1	2-4	0-0	0	1	0					
14	Cadrez	14	7	7	0-0	0-0	- 1	0	0					
15	Reagor	13	13	0	2-19	0-0	- 1	0	0					
	Lodish	13	10	3	0-0	0-0	0	0	0					
	Hasselbach	13	8	5	2.5-10.5	0-0	0	1	0					
18	Kennedy	6	6	0	0-0	1-0	0	0	0					
19	Archambeau	2	2	0	0-0	0-0	0	0	0					
	O'Neal	2	2	0	0-0	0-0	5	1	1					
	Suttle	2	2	0	0-0	0-0	0	0	0					
	Burns	2	1	1	0-0	0-0	- 1	0	0					
23	Coghill	1	1	0	0-0	0-0	0	1	0					
	TOTAL	931	735	196	44-251	27-343	65	19	13					

2000 GA	MES	STARTED	
OFFENSE	D	EFENSE -	
QB Frerotte, Gus	6	DE Hasselbach, Harald	1
QB Griese, Brian	10	DE Pittman, Kavika	15
RB Anderson, Mike	12	DE Tanuvasa, Maa	16
RB Davis, Terrell	4	DT Pryce, Trevor	16
FB Griffith, Howard	14	DT Traylor, Keith	16
WR McCaffrey, Ed	16	LB Cadrez, Glenn	3
WR Smith, Rod	16	LB Mobley, John	14
TE Carswell, Dwayne	16	LB Romanowski, Bill	16
TE Clark, Desmond	2	LB Wilson, Al	14
C Nalen, Tom	16	CB Buckley, Terrell	16
T Jones, Tony	16	CB Crockett, Ray	11
T Lepsis, Matt	16	CB Spencer, Jimmy	6
G Friedman, Lennie	8	S Brown, Eric	16
G Neil, Dan	16	S Jenkins, Billy	16
G Schlereth, Mark	8		

2000 COACHES

Mike Shanahan (Head Coach), Frank Bush (Nickel Package/Secondary), Larry Coyer (Linebackers), Rick Dennison (Special Teams), Karl Dorrell (Wide Receivers), George Dyer (Defensive Line), Alex Gibbs (Assistant Head Coach/Offensive Line), Gary Kubiak (Offensive Coordinator/Quarterbacks), Anthony Lynn (Special Teams Assistant), Pat McPherson (Offensive Assistant), Ron Milus (Defensive Backs), Brian Pariani (Tight Ends), Greg Robinson (Defensive Coordinator), Greg Saporta (Assistant Strength & Conditioning), John Teerlinck (Pass Rush Specialist), Terry Tumey (Defensive Assistant), Bobby Turner (Running Backs), Rich Tuten (Strength & Conditioning).

AFC NFL

INDIVIDUAL	PLAYERNO.	RANK	RANK	NFL LEADERNO.
Points	Elam	10	17	Stover (BAL)
Rushing Yards	Anderson 1,487	3	4	James (IND)1,709
Passing Yards	Griese 2,688	8	17	Manning (IND) 4,413
Passer Rating	Griese 102.9	1	1	Griese (DEN)102.9
Receiving Yards	R. Smith 1,602	1	2	Holt (STL)1,635
Receptions	McCaffrey101	2	3	Harrison (IND)102
Interceptions	Buckley6	3t	7t	Sharper (GB) 9
Sacks	Pryce12	5	9t	Glover (NO)
		AFC	NFL	
OFFENSE		RANK	RANK	NFL LEADERNO.
Points Per Game		1	2	St. Louis
Total Yards Per Ga	ame	1	2	St. Louis
Yards Per Play		2	5	St. Louis
Rushing Yards Pe	r Game 144.4	3	3	Oakland
Net Passing Yards	s Per Game265.2	2	3	St. Louis327.0
		AFC	NFL	
DECEMBE	NO.	RANK	RANK	NFL LEADERNO.
	23.1	13	23	Baltimore10.3
	ame	14	24	Tennessee238.4
		15	30	Tennessee 4.2
Rushing Yards Pe	r Game	6	7	Baltimore 60.6
	Per Game246.6	16	31	Tennessee

Pro Bowl (4): QB Brian Griese, C Tom Nalen, DT Trevor Pryce, WR Rod Smith. AP All-Pro (2): C Tom Nalen (first team), WR Rod Smith (second team). AP NFL Offensive Rookie of the Year: RB Mike Anderson.

2000 NEL STANDINGS

2000	NF	L S	TA	NDI	NGS	
AFC EAST Team y-Miami x-Indianapolis New York Jets Buffalo New England	W 11 10 9 8 5	L 5 6 7 8 11	T 0 0 0 0	Pct .688 .625 .563 .500 .313	PF 323 429 321 315 276	PA 226 326 321 350 338
AFC CENTRAL - Team *yz-Tennessee x-Baltimore Pittsburgh Jacksonville Cincinnati Cleveland	W 13 12 9 7 4 3	L 3 4 7 9 12 13	T 0 0 0 0 0	Pct .813 .750 .563 .438 .250 .188	PF 346 333 321 367 185 161	PA 191 165 255 327 359 419
AFC WEST Team yz-Oakland x-Denver Kansas City Seattle San Diego	W 12 11 7 6	L 4 5 9 10 15	T 0 0 0	Pct .750 .688 .438 .375 .063	PF 479 485 355 320 269	PA 299 369 354 405 440
NFC EAST Team *yz-New York Giant x-Philadelphia Washington Dallas Arizona	W s 12 11 8 5 3	L 4 5 8 11 13	T 0 0 0 0	Pct .750 .688 .500 .313 .188	PF 328 351 281 294 210	PA 246 245 269 361 443
NFC CENTRAL - Team yz-Minnesota x-Tampa Bay Detroit Green Bay Chicago	W 11 10 9 9	L 5 6 7 7	T 0 0 0 0	Pct .688 .625 .563 .313	PF 397 388 307 353 216	PA 371 269 307 323 355
NFC WEST Team y-St. Louis x-New Orleans Carolina San Francisco Atlanta	W 10 10 7 6 4	L 6 6 9 10 12	T 0 0 0 0	Pct .625 .625 .438 .375 .250	PF 540 354 310 388 252	PA 471 305 310 422 413

x - Playoffs; y - Division Title; z - First-round Bye; * - Home-field Advantage

WILD CARD PLAYOFF GAMES

12/30 - at Miami 23, Indianapolis 17 (OT) 12/30 – at New Orleans 31, St. Louis 28 12/31 - at Baltimore 21, Denver 3 12/31 - at Philadelphia 21, Tampa Bay 3

DIVISIONAL PLAYOFF GAMES

1/6 - at Oakland 27, Miami 0 1/6 - at Minnesota 34, New Orleans 16 1/7 - Baltimore 24, at Tennessee 10 1/7 - at New York 20, Philadelphia 10

CONFERENCE CHAMPIONSHIPS

1/14 - Baltimore 16, at Oakland 3 1/14 - at New York Giants 41, Minnesota 0

SUPER BOWL XXXV (TAMPA, FLA.) 1/28 - Baltimore 34, New York Giants 7

1999 FINAL STATISTICS

		F	lead	Coac	h: M	ke Sh	ana	han	ΑF	C \	West	: 5th	Home	S	tadiur	n: N	/lile H	ligh S	Stad	ium				
Date Sept 13 Sept 19 Sept 26 Oct 3 Oct 10 Oct 17 Oct 24 Oct 31 Nov 7 Nov 14 Nov 22 Dec 5 Dec 13 Dec 19 Dec 25	W-L L L W W L W L W L W	Scor 21-3 10-2 10-1 13-2 16-1 31-1 23-2 20-2 33-1 17-2 27-2 10-1 24-2 36-3 17-	88 86 31 30 24 23 7 20 21 67 80	Oppo Miam at Ka at Tan New at Oa Greet at Ne Minn at Sa at Se Oakla Kans at Jan Seatt at De	ni nsas mpa York kland n Bay w En esota n Die attle and (i cksoi le (0	Bay Jets Jets gland go OT) by		At	7 6 7 5 7 6 6 7 7 7 7	tan 5,6 8,6 5,2 4,1 5,7 3,3 0,0 1,2 6,3 0,0 3,8 1,3 5,9	23 83 97 81 04 52 11 21 04 14 12 55 57	Ga Da Ca Gr Ca Av Av Br Da Ly Ro Br	JSHING ary vivis ville iese iffith Miller ery LG ery TM ister Smith nn ouen RONCOS PPONENT				4 4	No. 276 67 40 46 17 8 5 2 1 2 1 165	111 2 2 1 1	ds. 211 203 388 66 40 21 21 17 7 2 0	4.2 3.1 5.1 3.0 3.9 5.0 4.2 4.2 8.5 7.0 0.0 4.0 3.9		71 26 36t 23 13 13 11 11 17 7 1 0 71	70 7 2 1 2 1 0 0 0 0 0 0 0 0 13 15
Jan 2 TEAM ST/ TOTAL FIF Rushin Passing Penality 3RD DOW 3rd Doo 4TH DOW 4th DOW 4th DOW POSSESS TOTAL NE Avg. Pe Total PI Avg. Pe Total PI Avg. Pe Sacked Gross \ Att./Coi Comple Had Int PUNTS/A\ NET PUNT PENALTIE	L ATISTICS RST DOV g //N: MAD wn Pct. 'N: MAD wn Pct. ION AVC T YARD er Game ays er Play Sos PASS er Game ushes OS PASS er Game ushes trans frage where the control frage frag	6-13 S WNS E/ATT E/ATT G. S S IING ost s G. S	2	San I		84/2 3 3 6 4 4 31 522 333 10 18 111 2 21 34/2 36 554/2 5 54/4 114/8	6.7 /14 2.9 2.06 283 0.2 0.53 5.0 364 465 319 7.6 18 6.5 5.6 8.7		69 6 47 92 91	9,2' 0 2 1 4/2 31 5/45 28: 47 297 17 108 4 30 188 0/2 32 1/2 5/40 2/40 2/40 2/40 2/40 1/20 1/20 1/20 1/20 1/20 1/20 1/20 1/2	78 pp 788 4 5201.115.543 1.115.543 1.115.543 1.115.543 1.115.543 1.115.53	R.A. MM CPG GIA CCC CCC CCC CCC B.A. AW D.C CI B.B. B. AW D.C CI B.B. CCC CCC CCC CCC CCC CCC CCC CCC CC	CELIVING Smith CCaffrey Imberial Imberi	in 110	INS		32	No. 79 73 26 24 23 1 1 9 5 4 4 4 4 3 3 3 3 1 1 9 1 1 1 5 1 1 5	36 32 Y	ds. 120 120 1218 188 192 101 122 125 150 169 128 129 129 130 141 151 169 169	Avg. 12.9 14.3 15.3 7.4 8.7 7.6 4.5 10.9 11.8 6.0 6.0 6.0 11.4 12.1 Avg. 11.8 7.0 0.0 0.0 0.0 0.0		.ong 71 78t 88 20 24 21 15 21 26 11 11 15 9 5 867 .ong 45 18t 13 0 0 45	70 4 7 2 1 2 2 0 0 0 0 0 0 0 0 0 0 0 0 0 0 0 0
FUMBLES TOUCHDO Rushing Passing Returns SCORE BY BRONCOS	OWNS g g s y Perio		1 79	2 58		3 77	/10 32 13 16 3 4 88)T	P	35 15 17 3 TS	OI PU Ro Bi	PPONENT JNTING Duen RONCOS PPONENT		No. 84 84 92	3	Yds. 8908 8 908 1 011	18 Avg 46. 46. 43.]. 5 5	Net 35.6 35.6 36.5	12.8	n20 19 19 27	60 Long 65 65	1 B 0 0
OPPONEN SCORING Elam Gary McCaffrey	ITS	TD 0 7 7	34 Ru 0 7 0	115 Pa 0 0 7	Ret 0 0 0	62 PA 29/2	107 T		0 8	3 P) 1	18 16 44 42	M Cc BF	JNT RETU atson cGriff oghill RONCOS PPONENT		NS		No. 44 7 3 54 43	1	8 1 1 10 13	7ds. 334 50 25 409 600	1 7) 7 5 8) 7	.6 .1 .3	81t 20 10 81t 80t	1 0 0 1 1 1
R. Smith Carswell Chamberli Davis Griese Griffith Cadrez Loville Romanow Watson Pryce		4 2 2 2 2 2 1 1 1 0	0 0 0 2 2 1 0 1 0 0	4 2 2 0 0 1 0 0 0 0 0	0 0 0 0 0 0 1 0 1				000000000000000000000000000000000000000		24 12 12 12 12 12 6 6 6 6	W Av B. Lo D. R. BF	CKOFF R atson erry LG erry TM Miller vville Smith SONCOS PPONENT	rs				No. 48 9 7 4 2 1 1 63 70	11 1 1 13 14	ds. 38 92 37 79 22 12 10 398 57	Avg. 23.7 21.3 19.6 19.8 11.0 12.0 10.0 22.2 20.8		71 33 25 30 12 11 10 71	TD 0 0 0 0 0 0 0 0
TEAM BRONCOS OPPONEN 2-PT. CON	ITS	32 35	0 13 15	0 16 17 RRON	0 3 3	29/2 31/3	2	29/36 25/29	1 2 0	3	2 14 18	El: BF	ELD GOA am Roncos Pronent		•		-19 1/1 1/1 2/2	8	29 8/8 8/8 6/6		- 39 7/8 7/8 6/7		/11 / 11	5/8 5/8 5/8 1/2

2-PT. CONVERSIONS: Gary, BRONCOS 1-1, OPPONENTS 1-3

SACKS: Pryce 13.0, Cadrez 7.0, Tanuvasa 7.0, N. Smith 6.5, Williams 4.0, Hasselbach 2.5, Crockett 2.0, Wayne 2.0, E. Brown 1.5, Traylor 1.5, Bowens 1.0, Braxton 1.0, Wilson 1.0, BRONCOS 50 0 OPPONENTS 34 0

Williams 4.0, H 1.5, Traylor 1.5, BRONCOS 50.0	asselbach Bowens	38G,53G OPPONE)(39G)(40G NTS : (39N,)(28G,64I 37B)(30G	V,46G,33 ,54G,26G	G,45N)(3)(44G)(4	4G)(25G)(30 32G)(37G,500 4N,37G)()(23 ,19G)(28N,42	G) GG)				
PASSING	Att.	Comp.	Yds.	Comp.%	Yds/Att.	TD	TD%	Int	Int%	Long	Sack/Lost	Rating
Griese	452	261	3032	57.7	6.71	14	3.1	14	3.1	88	27/176	75.6
C. Miller	81	46	527	56.8	6.51	2	2.5	1	1.2	42	7/51	79.6
Brister	20	12	87	60.0	4.35	0	0.0	3	15.0	11	0/0	30.6
R. Smith	1	0	0	0.0	0.00	0	0.0	0	0.0	0	0/0	39.6
BRONCOS	554	319	3646	57.6	6.58	16	2.9	18	3.2	88	34/227	73.6
OPPONENTS	471	273	3299	58.0	7.00	17	3.6	15	3.2	67	50/283	78.3

ELAM: (44B,41N)(50G)(44G)(26G,51G)(48G,47G,26G)(20G,53N)

(40G,28G,30G, 59N)(19G,37N)(44G,55G,41G,24G)(25G)(30G,24G,

99 DEFENSIVE STATS (hased on coaches' film review) TT UT A S-YDS I-YDS PD FF FR 1 Cadrez 73 69 7-24 0-0 2 Romanowski 25 0 3 Wilson 88 70 18 0-0 4 E. Brown 80 62 18 1.5-8 1-13 0 73 57 12 5 Carter 16 0-0 2-48 0 6 Crockett 71 64 2-24 2-14 10 7 Braxton 61 45 16 1-10 0-0 0 0 36 36 14 1-0 8 Pryce 50 43 42 38 36 34 13-75 0 3 0-0 2 9 Tanuvasa 7-30 Ω 36 32 28 28 1.5-10.5 0-0 2 0 10 Traylor 6 6 11 James 0-0 5-59 11 0 0-0 0-0 0 12 Johnson 13 Coghill 0-0 1-0 34 26 0-0 0 Õ N. Smith 6.5-42 15 Hasselbach 25 19 17 2.5-14.5 0-0 16 Williams 15 4-28 0-0 17 Lodish 13 10 0-0 Mobley 13 10 0-0 0-0 0 19 Reagor 11 0-0 20 Wayne 2-15 0-0 Bowens 10 1-1 0-0 0 0 C. Brown 10 0-0 0-0 0 0

1999 GAMES STARTED

0

964 751 213

0-0

0-0

50-283

0-0

0-0

0-0

15-169 75 18 9

0 0

0 0 n

23 Grasmanis

24 Watson

TOTAL

25 Ulmer

OFFENSE		DEFENSE -	
QB Griese, Brian	13	DE Hasselbach, Harald	2
QB Miller, Chris	3	DE Smith, Neil	2
RB Davis, Terrell	4	DE Tanuvasa, Maa	16
RB Gary, Olandis	12	DE Williams, Alfred	6
FB Griffith, Howard	16	DT Lodish, Mike	2
WR Cooper, Andre	1	DT Pryce, Trevor	15
WR McCaffrey, Ed	15	DT Traylor, Keith	15
WR Nash, Marcus	1	LB Cadrez, Glenn	15
WR Smith, Rod	15	LB Mobley, John	2
TE Carswell, Dwayne	11	LB Romanowski, Bill	16
TE Sharpe, Shannon	5	LB Wilson, Al	12
C Nalen, Tom	16	CB Carter, Dale	14
T Jones, Tony	12	CB Crockett, Ray	16
T Lepsis, Matt	16	CB James, Tory	4
T Teague, Trey	4	CB Watson, Chris	1
G Banks, Chris	1	S Braxton, Tyrone	15
G Neil, Dan	15	S Brown, Eric	10
G Schlereth, Mark	16	S Coghill, George	5
		S Johnson, Darrius	2

Mike Shanahan (Head Coach), Frank Bush (Linebackers), Barney Chavous (Asst. Off. Line/Asst. Strength & Cond.), Rick Dennison (Special Teams), Ed Donatell (Def. Backs), George Dyer (Def. Line), Alex Gibbs (Asst. Head Coach/Offensive Line), Mike Heimerdinger (Wide Receivers), Gary Kubiak (Off. Coordinator/QBs), Pat McPherson (Off. Asst.), Brian Pariani (Tight Ends), Ricky Porter (Strength & Conditioning Asst.), Grey Robinson (Def. Coordinator), Grey Saporta (Asst. Strength & Cond.), Rick Smith (Def. Assistant), John Teerlinck (Pass Rush Specialist), Terry Tumey (Def. Assistant), Bobby Turner (Running Backs), Rich Tuten (Strength & Conditioning)

1999 LEADERS / RANKINGS

INDIVIDUAL Points Rushing Yards Passing Yards Passer Rating Receiving Yards Receptions Interceptions Sacks	PLAYER NO. Elam 116 Gary 1,159 Griese 3,032 Griese 75.6 R. Smith 1,020 R. Smith 79 James 5.5 Pryce 13	AFC RANK 5t 6 8 11t 9 5 5t 2	NFL RANK 6t 11 12 22t 24 15t 13t 5	NFL LEADER N.O. Vanderjagt (IND)145 James (IND)1,53 Beuerlein (CAR)4,436 Warner (STL)109.2 Harrison (IND)1,663 Smith (JAC)116 Five Players
Points Per Game Total Yards Per G Yards Per Play Rushing Yards Pe		AFC RANK 11 7 7t 8 7	NFL RANK 18 14 14t 12 15	NFL LEADER NO. St. Louis .32.9 St. Louis .400.8 Louis .6.5 Jacksonville .130.7 St. Louis .272.1
Points Per Game Total Yards Per G Yards Per Play . Rushing Yards Pe		AFC RANK 8 5 7t 12 7	NFL RANK 11 7 9t 19 8	NFL LEADER NO. Jacksonville 13.6 Buffalo 252.3 Baltimore 4.1 St. Louis 74.3 Buffalo 167.2

Pro Bowl (3): C Tom Nalen, DT Trevor Pryce, RB Detron Smith (special teams). AP All-Pro (2): DT Trevor Pryce (first team), C Tom Nalen (second team).

1999	NFL	<u>.</u> s	TA	NDI	NGS	
AFC EAST Team yz-Indianapolis x-Buffalo x-Miami New England New York Jets	W 13 11 9 8	L 3 5 7 8	T 0 0 0 0	Pct .813 .688 .563 .500	PF 423 320 326 299 308	PA 333 229 336 284 309
AFC CENTRAL Team *yz-Jacksonville x-Tennessee Baltimore Pittsburgh Cincinnati Cleveland	W 14 13 8 6 4 2	L 2 3 8 10 12 14	T 0 0 0 0 0	Pct .875 .813 .500 .375 .250 .125	PF 396 392 324 317 283 217	PA 217 324 277 320 460 437
AFC WEST Team y-Seattle Kansas City San Diego Oakland Denver	W 9 9 8 8 6	L 7 7 8 8 10	T 0 0 0 0 0 0	Pct .563 .563 .500 .500	PF 338 390 269 390 314	PA 298 322 316 329 318
NFC EAST Team y-Washington x-Dallas New York Giants Arizona Philadelphia	W 10 8 7 6	L 6 8 9 10 11	T 0 0 0 0	Pct .625 .500 .438 .375 .313	PF 443 352 299 245 272	PA 377 276 358 382 357
NFC CENTRAL Team yz-Tampa Bay x-Minnesota x-Detroit Green Bay Chicago	W 11 10 8 8 6	L 5 6 8 8	T 0 0 0 0	Pct .688 .625 .500 .500	PF 270 399 322 357 272	PA 235 335 323 341 341
NFC WEST Team *yz-St. Louis Carolina Atlanta San Francisco New Orleans	W 13 8 5 4 3	L 3 8 11 12 13	T 0 0 0 0	Pct .813 .500 .313 .250 .188	PF 526 421 285 295 260	PA 242 381 380 453 434

x - Playoffs; y - Division Title; z - First-round Bye; * - Home-field Advantage

WILD CARD PLAYOFF GAMES

1/8 - at Tennessee 22, Buffalo 16 1/8 - at Washington 27, Detroit 13 1/9 - Miami 20, at Seattle 17 1/9 - at Minnesota 27, Dallas 10

DIVISIONAL PLAYOFF GAMES

1/15 - at Jacksonville 62, Miami 7 1/15 – at Tampa Bay 14, Washington 13 1/16 - Tennessee 19, at Indianapolis 16 1/16 - at St. Louis 49, Minnesota 37

CONFERENCE CHAMPIONSHIPS

1/23 – Tennessee 33, at Jacksonville 14 1/23 - at St. Louis 11, Tampa Bay 6

SUPER BOWL XXXIV (ATLANTA) 1/30 - St. Louis 23, Tennessee 16

FINAL TATISTICS

Head Coach: Mike Shanahan AFC West: 1st Home Stadium: Mile High Stadium

		Head	Coacn:	Mike Sha	nanan	AF	C West:	1st	Home St	tadıuı	m: IVIII	e Hig	h Sta	ldium			
Sept 7 Sept 13 Sept 20 Sept 27 Oct 4 Oct 11 Oct 25 Nov 1 Nov 8 Nov 16 Nov 22 Nov 29	W-L W W W W W W W W	27-21 42-23 34-17 38-16 41-16 21-16 37-24 33-26 27-10 30-7 40-14 31-16	Oppone New Endonesia to Oakla at Wash Philadel at Seatt Jackson at Cincin San Die at Kansi Oakland at San I	gland and nington lphia de nville nnati go as City	А	75 56 71 73 66 75 59 74 78 75	ance ,745 ,013 ,578 ,880 ,218 ,258 ,217 ,974 ,925 ,100 ,325	Dav Lov Bris Elw R. S Heb Grif Rou Grie BRO	ille ster ay Smith Iron fith			No 392 53 19 37 69 2 4 528 356	2 3 7 6 9 1 1 1	Yds. 2008 161 102 94 63 31 13 0 -4 2468 1287	5.1 3.0 5.4 2.5 10.5 3.4 3.3 0.0 -1.0 4.7 3.6	70 12 38t 16 37 8 16 0 70 45	TD 21 2 1 1 0 0 0 0 26 8
Dec 6 Dec 13 Dec 21 Dec 27	W L L W ATISTIC:	35-31 16-20 21-31 28-21	Kansas	City York Giani ni De	en	74 72 74	,962 ,336 ,363 ,057 Opp	R. S	is			86 64 64 25	6 1 1 5	Yds. 1222 1053 768 217 194	Avg. 14.2 16.5 12.0 8.7 12.1	58 48 38t 35 50	TD 6 10 10 2
Total PI	g /N: MAD wn Pct. 'N: MAD wn Pct. ION AV(ET YARD er Game	DE/ATT DE/ATT G. DS		90/20 43 4/1 40 32:0 609 380 104	35 36 26 37 .5 .0 .0 .0 8 92 .8	1	283 80 183 20 3/225 39.1 0/19 52.6 27:52 4935 808.4 999	Grif Nas Cars Cha D. S Lov Heb Arm Elwa BRO	fith h swell mberlain Smith ille iron nour			290 345	5 1 1 1 3 3 3 1 1	97 76 51 35 24 29 5 23 14 3808 3983	6.5 19.0 12.8 11.7 8.0 14.5 2.5 23.0 14.0 13.1	15 31 15 16 16 17 3 23 14 58 75t	3 0 0 0 0 0 0 0 32 28
Total Ri NET YARI Avg. Pe Sacked, Gross \\ Att./Cor Comple Had Int PUNTS/A\\ NET PUNT PENALTIE FUMBLES	DS RÜSI er Game ushes DS PASS er Game /Yards L /ards mpletion Pcf ercepted /ERAGE FING AV /SS/YARD	SING Lost is t. d is		246 154 52 362 226 25/18 380 491/29 59 1 67/46 67/37 115/102	.3 25 24 .5 .5 34 90 .1 14 .2 .6 6	2 47 596 88/ 88/	4.9 1287 80.4 356 3648 228.0 7335 3983 5345 57.9 19 42.4 42.4 87865 18/11	Gor Cro Joh Ror Cad Bra Cog Atw N. S Pry Mol BR(xton hill ater Smith ce	NS		No. 2	1 3 2 2 1 1 1 1 1	Yds. 125 105 79 22 11 72 20 4 2 1 -2 439 270	Avg. 31.3 35.0 39.5 11.0 5.5 72.0 20.0 4.0 2.0 1.0 -2.0 23.1 19.3	55t 80t 45 18 6 72 20 4 2 1 -2 80t 94t	TD 1 1 0 0 0 0 0 0 0 0 0 0 2 2
TOUCHDO Rushing Passing Returns	g J S			3	52 26 32 4		38 8 28 2	Rou BR(NTING Den DNCOS Ponents	No. 67 88	309 7 30 9)7 4	Avg. 46.9 16.2 12.4	Net 37.6 37.6 36.1	TB Ir 10 10 8	14 76 14 76 14 76 22 69	1 1
SCORE BY BRONCOS OPPONEN SCORING Davis Elam McCaffrey	S ITS	TD Ru 23 21 0 0 10 0	0	58 1	4 37 10 FG 23/27	0	PTS 501 309 PTS 138 127 62	Gor Cog Pau BR (NS		34 3 1 38 43	FC 6 2 0 8 2	Yds. 379 20 0 399 381	11. 6. 0. 10.	7 8 0 0 5 44	TD 0 0 0 0 0
Sharpe R. Smith Griffith Hebron Loville Brister Crockett Elway Gordon		10 0 7 0 3 0 2 1 2 2 1 1 1 0 1 1	10 6 3 0 0 0 0	0 1 0 1 0 0 0 1 0		0 0 0 0 0 0 0	60 42 18 12 12 6 6 6	Heb Lov D. S Bur Tan BRO	Smith	URNS		No 46 58 58	3	Yds. 1216 105 51 17 13 1402 2006	Avg. 26.4 17.5 17.0 8.5 13.0 24.2 22.5	95t 25 21 17 13 95t 91	TD 1 0 0 0 0 1 0
Green Rouen BRONCOS OPPONEN	ITS	1 0 0 0 62 26 38 8	1 0 32 28	0 0/1 4 58/59 2 31/31	0/0 23/2 7 14/2 0	0 0 7 0 1 2	6 0 501 309	Elar BR(OPF	ONCOS PONENTS		1-19 0/0 0/0 1/1))	20-29 3/3 3/3 6/7	13/ 13/	14 14 3/5	40-49 4/6 4/6 3/4	50+ 3/4 3/4 1/3
		NS: McCat						(31)	M: (53G,4	2G)()	(35G,3	5G)(3	7G)()	()(31G,	63G,32	G)(33G,3	37G)

SACKS: Pryce 8.5, Tanuvasa 8.5, Romanowski 7.5, Cadrez 4.0, N. Smith 4.0, Hasselbach 3.0, Williams 3.0, Lodish 2.0, Traylor 2.0, Washington 2.0, Johnson 1.0, Mobley 1.0, Crockett 0.5,

BRONCOS 47.0. OPPONENTS 25.0

PASSING Elway	Att. 356	Comp. 210	Yds. 2806	Comp.% 59.0	Yds/Att. 7.88	TD 22	TD% 6.2	int 10	Int% 2.8	Long 58	Sack/Lost 18/135	Rating 93.0
Brister	131	78	986	59.5	7.53	10	7.6	3	2.3	48	7/49	99.0
Griese	3	1	2	33.3	0.67	0	0.0	1	33.3	2	0/0	2.8
R. Smith	1	1	14	100.0	14.00	0	0.0	0	0.0	14	0/0	118.8
BRONCOS Opponents	491 596	290 345	3808 3983	59.1 57.9	7.76 6.68	32 28	6.5 4.7	14 19	2.9 3.2	58 75t	25/184 47/335	93.5 80.5

2G,44G,43N)(42N,55N)

(31G,26G)(42G,46G,35G)(33G,23G)(34G)(37B)(24G,38G,30G)(5

OPPONENTS: (39N,37B)(30G,54G,26G)(44G)(44N,37G)()(23G) (45G,51N)(25G,23G,52N)()()()(27G) (20G)(36G,19G)(28N,42G)()

98 DEFENSIVE STATS

1000 CANGE CTARTER

Λ

1,036 801 235

22 Paul

TEAM

0-0

47-335

n-n

19-439 88 12 9

Λ 0

1770 UA	IVIES	SIARIED	
OFFENSE		DEFENSE	
QB Brister, Bubby	4	DE Hasselbach, Harald	3
QB Elway, John	12	DE Smith, Neil	14
RB Davis, Terrell	16	DE Tanuvasa, Maa	16
FB Griffith, Howard	14	DT Lodish, Mike	1
FB Smith, Detron	2	DT Pryce, Trevor	15
WR Green, Willie	1	DT Traylor, Keith	14
WR McCaffrey, Ed	15	LB Cadrez, Glenn	15
WR Smith, Rod	16	LB Joyner, Seth	1
TE Carswell, Dwayne	1	LB Mobley, John	15
TE Sharpe, Shannon	16	LB Romanowski, Bill	16
C Nalen, Tom	16	CB Crockett, Ray	16
T Jones, Tony	16	CB Gordon, Darrien	16
T Swayne, Harry	16	CB Johnson, Darrius	2
G Neil, Dan	16	S Atwater, Steve	16
G Schlereth, Mark	16	S Braxton, Tyrone	6
		S Brown, Fric	10

1998 COACHES

Mike Shanahan (Head Coach), Frank Bush (Linebackers), Barnev Chavous (Asst. Offensive Line/Asst. Strength & Conditioning), Rick Dennison (Special Teams), Ed Donatell (Defensive Backs), George Dyer (Defensive Line), Alex Gibbs (Asst. Head Coach/Offensive Line), Mike Heimerdinger (Wide Receivers), Gary Kubiak (Offensive Coordinator/QBs), Pat McPherson (Defensive Asst.), Brian Pariani (Tight Ends), Ricky Porter (Offensive Asst.), Greg Robinson (Defensive Coordinator), Greg Saporta (Asst. Strength & Conditioning), Rick Smith (Defensive Asst.), John Teerlinck (Pass Rush Specialist), Bobby Turner (Running Backs), Rich Tuten (Strength & Conditioning).

Points			AFU	NFL	
Rushing Yards	INDIVIDUAL	PLAYERNO.	RANK	RANK	NFL LEADERNO.
Passing Yards Elway 2,806 6 12 Favre (GB) 4,21 Passer Rating Birister 99.0 2 5 Cunningham (MIN) .105 Receiving R. Smith 1,222 2 4 Freeman (GB) 1,42 Receptions R. Smith 86 2 3 Sanders (ARI) 6 Interceptions Gordon 4 44 24 Law (HE) 5 Sacks PryceTanuvasa 5 101 271 Sinclair (SEA) 6	Points	Davis		3	Anderson (MIN)164
Passer Rating	Rushing Yards	Davis 2,008		1	Davis (DEN) 2,008
Receiving R. Smith 1.222 2 4 Freeman (GB) 1.44 Receptions R. Smith .86 2 3 Sanders (ARI) .8 Interceptions Gordon .4 14t 24t Law (NE) .8 Sacks Pryce/Tanuvasa .8.5 10t 27t Sinclair (SEA) .16	Passing Yards	Elway2,806			Favre (GB) 4,212
Receptions R. Smith .86 2 3 Sanders (ARI) .5	Passer Rating				Cunningham (MIN) .106.0
Interceptions	Receiving	R. Smith 1,222	2		Freeman (GB)1,424
Sacks	Receptions	R. Smith	2	3	Sanders (ARI)
OFFENSE	Interceptions	Gordon 4	14t		Law (NE)
OFFENSE .NO RANK RANK RIL EADER .N Points Per Game .380.8 1 2 Minnesota .34 Total Yards Per Game .380.8 1 3 San Francisco .425 Yards Per Pary .5.9 1 3 Minn S.F. .6 Rushing Yards Per Game .226.5 4 7 Minnesota .270 Port Passing Yards Per Game .10.0 RANK RANK NR	Sacks	Pryce/Tanuvasa8.5	10t	27t	Sinclair (SEA)16.5
Points Per Game			AFC	NFL	
Total Yards Per Game 380 8 1 3 San Francisco 425 Yards Per Play 5.9 1 3 Min/S.F. 6.6 Rushing Yards Per Game 154.3 1 2 San Francisco 159 Net Passing Yards Per Game 226.5 4 7 Minnesota 270 M	OFFENSE		RANK	RANK	NFL LEADERNO.
Yards Per Play 5.9 1 3 Min/S.F. 6. Rushing Yards Per Game .154.3 1 2 San Francisco .159 Net Passing Yards Per Game .226.5 4 7 Minnesota .270 AFC NR RAIK RAIK NR NFL LEADER .N Points Per Game .308.4 7 11 San Diego .263 Yards Per Pary .4.9 61 9t San Diego .4 Rushing Yards Per Game .80.4 2 3 San Diego .4	Points Per Game		1		Minnesota34.8
Rushing Yards Per Game 154.3 1 2 San Francisco .159 Net Passing Yards Per Game 226.5 4 7 Minnesota .270 DEFENSE .NO RAIK RAIK MFL LEADER .N Points Per Game .19.3 4 8t Miami .16 Total Yards Per Game .30.4 7 71 San Diego .263 Yards Per Play .4.9 6t 9t San Diego .4 Rushing Yards Per Game .80.4 2 3 San Diego .74	Total Yards Per G	ame	1		San Francisco425.0
Net Passing Yards Per Game 226.5 4 7 Minnesota .270			1		Min./S.F
DEFENSE NO RAIK RAIK NFL LEADER NR	Rushing Yards Pe	r Game 154.3			San Francisco159.0
DEFENS NO. RANK RAWK NFL LEADER .N Points Per Game .19.3 4 8t Miami .16 Total Yards Per Game .30.4 7 71 San Diego .263 Yards Per Play .4.9 6t 9t San Diego .4 Rushing Yards Per Game .80.4 2 3 San Diego .7	Net Passing Yards	s Per Game226.5	4	7	Minnesota270.5
DEFENS NO. RANK RAWK NFL LEADER .N Points Per Game .19.3 4 8t Miami .16 Total Yards Per Game .30.4 7 71 San Diego .263 Yards Per Play .4.9 6t 9t San Diego .4 Rushing Yards Per Game .80.4 2 3 San Diego .7			AFC	NFL	
Total Yards Per Game .308.4 7 11 San Diego .263 Yards Per Play .4.9 6t 9t San Diego .4 Rushing Yards Per Game .80.4 2 3 San Diego .71	DEFENSE				NFL LEADERNO.
Yards Per Play 4.9 6t 9t San Diego 4 Rushing Yards Per Game 80.4 2 3 San Diego .71	Points Per Game		4	8t	Miami
Rushing Yards Per Game	Total Yards Per G	ame	7	11	San Diego263.0
Rushing Yards Per Game	Yards Per Play .		6t	9t	San Diego 4.3
			2	3	San Diego71.3
			14	26	Philadelphia170.0

Pro Bowl (10): S Steve Atwater, RB Terrell Davis, K Jason Elam, QB John Elway, T Tony Jones, WR Ed McCaffrey, C Tom Nalen, LB Bill Romanowski, G Mark Schlereth, TE Shannon Sharpe. AP All-Pro (4): RB Terrell Davis (first team), K Jason Elam (second team), WR Ed McCaffrey (second team), TE Shannon Sharpe (first team). AP NFL MVP: RB Terrell Davis. AP NFL Offensive Player of the Year: RB Terrell Davis. Super Bowl XXXIII MVP: QB John Elway.

1998	NFL	S	1AT	IIDI	NGS	
AFC EAST Team yz-New York Jets x-Miami x-Buffalo x-New England Indianapolis	W 12 10 10 9 3	L 4 6 6 7	T 0 0 0 0	Pct .750 .625 .625 .563 .188	PF 416 321 400 337 310	PA 266 265 333 329 444
AFC CENTRAL Team y-Jacksonville Tennessee Pittsburgh Baltimore Cincinnati	W 111 8 7 6	L 5 8 9 10	T 0 0 0 0	Pct .688 .500 .438 .375 .188	PF 392 330 263 269 268	PA 338 320 303 335 452
AFC WEST Team *yz-Denver Oakland Seattle Kansas City San Diego	W 14 8 8 7 5	L 2 8 8 9 11	T 0 0 0 0 0	Pct .875 .500 .500 .438 .313	PF 501 288 372 327 241	PA 309 356 310 363 342
NFC EAST Team y-Dallas x-Arizona New York Giants Washington Philadelphia	W 10 9 8 6	L 6 7 8 10	T 0 0 0 0	Pct .625 .563 .500 .375 .188	PF 381 325 287 319 161	PA 275 378 309 421 344
NFC CENTRAL Team *yz-Minnesota x-Green Bay Tampa Bay Detroit Chicago	W 15 11 8 5	L 1 5 8 11	T 0 0 0 0	Pct .938 .688 .500 .313 .250	PF 556 408 314 306 276	PA 296 319 295 378 368
NFC WEST Team yz-Atlanta x-San Francisco New Orleans St. Louis Carolina	W 14 12 6 4 4	L 2 4 10 12 12	T 0 0 0 0	Pct .875 .750 .375 .250	PF 442 479 305 285 336	PA 289 328 359 378 413

x - Playoffs; y - Division Title; z - First-round Bye; * - Home-field Advantage

WILD CARD PLAYOFF GAMES

1/2 - at Miami 24. Buffalo 17 1/2 - Arizona 20, at Dallas 7

1/3 - at Jacksonville 25. New England 10 1/3 - at San Francisco 30, Green Bay 27

DIVISIONAL PLAYOFF GAMES 1/9 - at Denver 38, Miami 3

1/9 - at Atlanta 20. San Francisco 18 1/10 - at New York Jets 34, Jacksonville 24 1/10 - at Minnesota 41, Arizona 21

CONFERENCE CHAMPIONSHIPS

1/17 – at Denver 23, New York Jets 10 1/17 - Atlanta 30, at Minnesota 27 (OT)

> SUPER BOWL XXXIII (MIAMI) 1/31 - Denver 34, Atlanta 19

1997 FINAL STATISTICS

		H	lead	Coacl	h: Mi	ke Shan	ahan	AFC	West	2nd Home St	tadium	Mile	High S	tadium			
Date Aug 31 Sept 7 Sept 14 Sept 21 Sept 28 Oct 6 Oct 19 Oct 26 Nov 2 Nov 9 Nov 16 Nov 24	W-L W W W W W L W	\$co 19 35- 35- 38- 29- 34- 25- 30- 34 22- 31	-3 14 14 20 21 13 28 20 27 -0 24	Oppo Kans at Se St. L Cinci at Atl New at Oa at Bu Seatt Carol at Ka Oakla	attle ouis nnati lanta Engla kland iffalo le lina nsas	and (OT)	Att	55, 74, 73, 48, 75, 57, 78, 71, 77,	600 859 338 871 211	RUSHING Davis Hebron Elway Loville Griffith R. Smith D. Smith Brister Lewis BRONCOS OPPONENTS			No. 369 49 50 25 9 5 4 4 5 520 381	Yds. 1750 222 218 124 34 16 10 2 2 2378 1803	Avg. 4.7 4.5 4.4 5.0 3.8 3.2 2.5 0.4 4.6 4.7	Long 50t 46 23 17 9 21 11 2 5 5 50t 83t	TD 15 1 1 1 0 0 0 0 0 18 10
Nov 30 Dec 7 Dec 15 Dec 21	W L L W	38-2 24-3 17-3 38	28 35 34	at Sa at Pit	n Die ttsbur n Fra	gh ncisco		54, 59, 68,	245 739 461 632	RECEIVING Sharpe R. Smith McCaffrey Davis			No. 72 70 45 42	Yds. 1107 1180 590 287	Avg. 15.4 16.9 13.1 6.8	68t 78 35 25	3 12 8 0 2
TEAM STA TOTAL FIR Rushing Passing Penalty 3RD DOW 4TH DOW 4th DOW POSSESSI TOTAL NE Avg. Pe Total Pk	RST DOW N: MADE VN Pct. N: MADE VN Pct. ION AVG T YARDS r Game	E/ATT E/ATT				92/21 42 7/11 43.3 32:0 587: 367.1	0 8 2 0 7 4 6 8 7 2	65/ 2 4	Opp 258 83 145 30 /207 31.4 8/19 42.1 7:53 1671 91.9 951	Green Carswell Griffith D. Smith Hebron Jeffers Chamberlain Loville Lynn Nalen BRONCOS OPPONENTS			19 12 11 4 3 2 2 1 1 287 290	240 96 55 41 36 24 18 10 21 -1 3704 3166	12.6 8.0 5.0 10.3 12.0 8.0 9.0 5.0 21.0 -1.0 12.9	31 24t 20 17t 21 10 9 7 21 -1 78 69t	2 1 0 1 0 0 0 0 0 0 27 20
Avg. Pe NET YARD Avg. Pe Total Ri NET YARD Avg. Pe Sacked/ Gross Y Att./Con Comple	r Play S RUSH r Game ushes IS PASSI r Game Yards Lo 'ards npletions tion Pct. ercepted 'ERAGE 'ING AVG S/YDS. /LOST	ING ost				55. 237; 148. 52! 349; 218. 35/21! 370: 513/28; 55. 1: 60/43. 60/38. 116/100! 25/1!	5 8 6 0 4 4 7 7 9 1 1 3 1 6 0	1 1 44/ 3 526/ 94/ 94/ 130/1	4.9 803 12.7 381 2868 79.3 /298 8166 /290 55.1 18 43.5 35.7	INTERCEPTION Braxton Gordon Crockett Atwater Traylor Mobley Romanowski McKyer BRONCOS OPPONENTS PUNTING ROUEN BRONCOS	No. 60 60	Yds. 2598 2598	No. 4 4 2 1 1 1 18 11 Avg. 43.3 43.3	Yds. 113 64 18 42 62 13 7 0 319 193 Net 38.1	Avg. 28.3 16.0 4.5 21.0 62.0 13.0 7.0 0.0 17.7 17.5 TB In 4	Long 43 32t 10 22t 62t 13t 7 0 62t 55t 120 Long 22 57 22 57	0
Rushing Passing Returns SCORE BY BRONCOS OPPONEN	PERIOL	os	1 107 34	2 140 100	1	1: 2: 1: 3 37 8	8 7 0) T T 3	10 20 5 Total 472 287	OPPONENTS PUNT RETURN Gordon R. Smith BRONCOS OPPONENTS	94 S	4091 No. 40 1 41 26	2	C Yds. 2 543 0 12 2 555	13. 12. 13.	6 94t 0 12 5 94t	0 TD 3 0 3
SCORING Elam Davis R. Smith McCaffrey Gordon Sharpe Green Bentley TN		TD 0 15 12 8 4 3 2 0	Ru 0 15 0 0 0 0 0 0 0 0	Pa 0 0 12 8 0 3 2 0	Ret 0 0 0 0 0 4 0 0	PAT 46/46	FG 26/36		PTS 124 96 72 48 24 20 12 10	KICKOFF RETU Hebron Loville Burns Chamberlain D. Smith BRONCOS OPPONENTS	IRNS		No. 43 5 4 1 1 54 89	Yds. 1009 136 45 13 0 1203 1827	Avg. 23.5 27.2 11.3 13.0 0.0 22.3 20.5	Long 46 61 18 13 0 61 77	TD 0 0 0 0 0
Atwater Braxton Carswell Elway Hebron Johnson	Л	1 1 1 1 1 1	0 0 0 1 1	0 0 1 0 0	1 1 0 0 0	4/4	2/3	0 0 0 0 0	6 6 6 6 6	FIELD GOALS Elam Bentley TM BRONCOS OPPONENTS		1-19 0/0 0/0 0/0 0/0 0/0	11/	11 10, 1/1 12 11 ,	-39 40 /12 1/1 /13 3/5	3/8 0/1 3/9 4/4	50+ 3/5 0/0 3/5 3/6
Loville Mobley D. Smith Traylor Williams BRONCOS OPPONEN	TS	1 1 1 1 55 35	1 0 0 0 0 18 10	0 0 1 0 0 27 20	0 1 0 1 1 1 10 5	50/50 35/35	28/39 14/19	0 0 0 0 0	6 6 6 6 472 287	ELAM: (35G,36 (38N,23G,22G, 38G,28G,34G)(BRONCOS: (35 48N,33G)(40N, (42N,25G,50G) 32G)(35G,53N) OPPONENTS: (33G)(23 36G) (3 G,36G,2 44G 43I	3G,48G 5B,32G 25G,530	,22G) ()(35G, 3)(38G, 23G 22	42N,25G, 53N)(490 51G)(43E) 53G) (, 50G)(2 6,44N,29 3)(25G)(23G,480	:1G,38G,5 9N)(25G) () (21G, 5 22G)	43N) 59N,
2-PT. CON	VERSION	IS : Da	vis 3,	Sharpe	, BRO	NCOS 4-5		NENTS	S 0-0	496)()(306,550	G)(52G,4	37N)(5i 41G)()(5N,38G 54G)(4	,43G)(52 1G)()(51I	N)(26G, N)		
SACKS: N.	Smith 8	.5, Ta	nuvas	a 8.5, \	Nilliar	ns 8.5, N	lobley 4.	0, Go	rdon	(35N,32G,20G)	(26G)	, , ,	, ,				

SACKS: N. Smith 8.5, Tanuvasa 8.5, Williams 8.5, Mobley 4.0, Gordon 2.0, Pryce 2.0, Romanowski 2.0, Traylor 2.0, Hasselbach 1.5, Atwater 1.0, Lodish 1.0, McKyer 1.0, Braxton 0.5, Richie 0.5, RRDNCOS 44.0 OPPONENTS 3.5.0

DRUNGUS 44.0,	RUNGUS 44.0, UPPUNEN 13 35.0													
PASSING	Att.	Comp.	Yds.	Comp.%	Yds/Att.	TD	TD%	Int	Int%	LG	Sack/Lost	Rating		
Elway	502	280	3635	55.8	7.24	27	5.4	11	2.2	78	34/203	87.5		
Brister	9	6	48	66.7	5.33	0	0.0	0	0.0	15	0/0	79.9		
Lewis	2	1	21	50.0	10.50	0	0.0	0	0.0	21	1/7	87.5		
BRONCOS	513	287	3704	55.9	7.22	27	5.3	11	2.1	78	35/210	87.4		
OPPONENTS	526	290	3166	55.1	6.02	20	3.8	18	3.4	69t	44/298	71.5		

97 DEFENSIVE STATS

	(ba	sed o	п соас	ches' film r	eview)			
	TT	UT	Α	S-YDS	I-YDS	PD	FF	FF
1 Mobley	162	113	49	4-23	1-13	8	3	- 1
2 Romanowski	117	77	40	2-18	1-7	2	2	(
3 Braxton	90	74	16	0.5-0.5	4-113	9	1	3
4 Crockett	83	69	14	0-0	4-18	21	1	(
Atwater	83	61	22	1-18	2-42	8	0	2
6 Aldridge	80	55	25	0-0	0-0	6	1	(
7 Gordon	62	50	12	2-2	4-64	11	1	- 1
8 Traylor	51	39	12	2-20	1-62	2	0	(
9 Williams	48	39	9	8.5-74	0-0	1	1	- 1
10 N. Smith	46	38	8	8.5-39.5	0-0	4	1	(
11 Pryce	28	20	8	2-9.5	0-0	0	0	(
12 Hasselbach	23	19	4	1.5-14.5	0-0	1	0	(
13 Tanuvasa	21	20	1	8.5-44.5	0-0	0	0	(
14 Johnson	17	17	0	0-0	0-0	7	0	(
McKyer	17	12	5	1-13	1-0	5	1	(
16 Lodish	14	9	5	1-7.5	0-0	0	0	1
17 Perry	11	9	2	0-0	0-0	3	1	(
18 Cadrez	8	7	1	0-0	0-0	0	0	(
19 Dodge	7	6	1	0-0	0-0	0	0	(
20 Hilliard	5	2	3	0-0	0-0	2	0	(
21 Burns	3	2	1	0-0	0-0	0	0	(
22 E. Jones	1	1	0	0-0	0-0	0	0	(
Veland	1	1	0	0-0	0-0	1	0	(
Richie	1	0	. 1	0.5-2	0-0	0	0	(
TEAM	979	740	239	44-298	18-319	91	13	ç

1997 GAMES STARTED

OFFENSE		DEFENSE	
QB Elway, John	16	DE Hasselbach, Harald	3
RB Davis, Terrell	15	DE Smith, Neil	13
RB Hebron, Vaughn	1	DE Williams, Alfred	16
FB Griffith, Howard	13	DT Perry, Michael Dean	8
WR Green, Willie	1	DT Pryce, Trevor	3
WR McCaffrey, Ed	15	DT Tanuvasa, Maa	
WR Smith, Rod	16	DT Traylor, Keith	16
TE Carswell, Dwayne	3	LB Aldridge, Allen	15
TE Sharpe, Shannon	16	LB Mobley, John	16
C Nalen, Tom	16	LB Romanowski, Bill	16
T Brown, Jamie	2	CB Crockett, Ray	16
T Jones, Tony	16	CB Gordon, Darrien	16
T Zimmerman, Gary	14	CB McKyer, Tim	1
G Diaz-Infante, David	7	S Atwater, Steve	15
G Habib, Brian	14	S Braxton, Tyrone	16
G Schlereth, Mark	11	S Dodge, Dedrick	1

Mike Shanahan (Head Coach), Frank Bush (Linebackers), Barney Chavous (Asst. Offensive Line/Asst. Strength & Conditioning), Rick Dennison (Special Teams), Ed Donatell (Defensive Backs), George Dyer (Defensive Line), Alex Gibbs (Asst. Head Coach/Offensive Line), Mike Heimerdinger (Wide Receivers), Gary Kubiak (Offensive Coordinator/Quarterbacks), Brian Pariani (Tight Ends), Ricky Porter (Offensive Asst.), Greg Robinson (Defensive Coordinator), Greg Saporta (Asst. Strength & Conditioning), Rick Smith (Defensive Asst.), John Teerlinck (Pass Rush Specialist), **Bobby Turner** (Running Backs), **Rich Tuten** (Strength & Conditioning).

1997 LEADERS / RANKINGS

INDIVIDUAL Points Rushing Yards Passing Yards Passer Rating Receiving Yards Receptions Interceptions Sacks	PLAYER NO. Elam 124 Davis 1,750 Elway 3,635 Elway 87.5 R. Smith 1,180 Sharpe 72 Three Players .4 A Three Players .8.5	AFC RANK 2 1 4 4 4 7 7 8 1 10t	NFL RANK 4 2 5 7 8t 15t 23t 25t	NFL LEADER NO. Hollis (JAC)
Points Per Game Total Yards Per G Yards Per Play . Rushing Yards Pe		AFC RANK 1 1 1 1t 3 7	NFL RANK 1 1 3t 4 9	NFL LEADER NO. Denver .29.5 Denver .367.6 Detroit .5.6 Pittsburgh .154.9 Seattle .247.4
Points Per Game Total Yards Per G Yards Per Play . Rushing Yards Pe		AFC RANK 2t 1 4t 10 2	NFL RANK 6t 5 12t 16 5	NFL LEADER NO Kansas City .14.5 San Francisco .250.8 San Francisco .4.2 Pittsburgh .82.4 Dallas .157.6

Pro Bowl (5): RB Terrell Davis, QB John Elway, C Tom Nalen, TE Shannon Sharpe, DE Neil Smith. AP All-Pro (3): RB Terrell Davis (first team), LB John Mobley (first team), TE Shannon Sharpe (first team).

Super Bowl XXXII MVP: RB Terrell Davis.

1997	NFL	<u>.</u> s	TA	NDII	NGS	
AFC EAST Team y-New England x-Miami New York Jets Buffalo Indianapolis	W 10 9 9 6	L 6 7 7 10 13	T 0 0 0 0	Pct .625 .563 .563 .375 .188	PF 369 339 348 255 313	PA 289 327 287 367 401
AFC CENTRAL Team yz-Pittsburgh x-Jacksonville Tennessee Cincinnati Baltimore	W 11 11 8 7 6	L 5 5 8 9 9	T 0 0 0 0	Pct .688 .688 .500 .438 .406	PF 372 394 333 355 326	PA 307 318 310 405 345
AFC WEST Team *yz-Kansas City x-Denver Seattle Oakland San Diego	W 13 12 8 4 4	L 3 4 8 12 12	T 0 0 0 0	Pct .813 . 750 .500 .250 .250	PF 375 472 365 324 266	PA 232 287 362 419 425
NFC EAST Team y-New York Giants Washington Philadelphia Dallas Arizona	W 8 10 8 6 6 6 4	L 5 7 9 10	T 1 1 1 0 0	Pct .656 .531 .406 .375 .250	PF 307 327 317 304 283	PA 265 289 372 314 379
NFC CENTRAL Team yz-Green Bay x-Tampa Bay x-Detroit x-Minnesota Chicago	W 13 10 9 9	L 3 6 7 7	T 0 0 0 0	Pct .813 .625 .563 .563 .250	PF 422 299 379 354 263	PA 282 263 306 359 421
NFC WEST Team *yz-San Francisco Carolina Atlanta New Orleans St. Louis	W 13 7 7 6 5	L 3 9 9 10	T 0 0 0 0	Pct .813 .438 .438 .375 .313	PF 375 265 320 237 299	PA 265 314 361 327 359

x - Playoffs: y - Division Title: z - First-round Bye: * - Home-field Advantage

WILD CARD PLAYOFF GAMES 12/27 - at Denver 42, Jacksonville 17

12/27 - Minnesota 23, at New York Giants 22 12/28 - at New England 17, Miami 3 12/28 - at Tampa Bay 20, Detroit 10

DIVISIONAL PLAYOFF GAMES

1/3 - at Pittsburgh 7, New England 6 1/3 - at San Francisco 38, Minnesota 22 1/4 - Denver 14, at Kansas City 10 1/4 - at Green Bay 21, Tampa Bay 7

CONFERENCE CHAMPIONSHIPS 1/11 - Denver 24, at Pittsburgh 21

1/11 - Green Bay 23, at San Francisco 10

SUPER BOWL XXXII (SAN DIEGO) 1/25 - Denver 31, Green Bay 24

FINAL STATISTICS

Head Coach: Mike Shanahan	AHI: West: 1st	Home Stadium: Mile High Stadium

			пеаи	Guac	II. IVII	ke Sha	1114114	11 1	AFU	, we	st: 1	IST	Home 3	Stat	iiuiii.	IVIIIE F	ııyıı ə	tauiuii	1			
Sept 1 Sept 8 Sept 15 Sept 22 Sept 29 Oct 6 Oct 20 Oct 27 Nov 4 Nov 10 Nov 17 Nov 24	W-L W W W L W W W W W	31 30- 27- 14- 14- 28- 45- 34 22- 17- 34 21-	-6 20 23 17 10 17 34 1-7 21 12	Oppo New at Se Tamp at Ka at Cir San I Baltir Kans at Oa Chica at Ne at Mi	York attle as Bay nsas ncinn Diego nore as Cir kland igo w En	y City ati ty I gland		Atte	70 43 71 79 51 75 70 75 61 75 59	,595 ,671 ,535 ,439 ,798 ,058 ,453 ,652 ,179 ,555 ,452		Davi Hebi Elwa Crav Lewi Mille Rive R. S Mus BRO	ron y er s er rs	1		;	No. 345 49 50 59 4 3 2 1 12 525 345	Yds. 1538 262 249 232 39 6 1 -4 2362 1331		4.5 5.3 5.0 3.9 9.8 13.0 3.0 1.0 -0.3 4.5 3.9	71t 47 22 28 18 26t 3 1 6 71t 56	TD 13 0 4 2 0 1 0 0 20 5
Dec 1 Dec 8 Dec 15 Dec 22	W L W L	34 6- 24- 10-	I-7 41 19	Seatt at Gr Oakla at Sa	le een E ınd	lay			74 60 75	,982 ,712 ,466 ,801		Shar	r affrey			ı	No. 80 56 48 39	Yds. 1062 735 553 297		Avg. 13.3 13.1 11.5 7.6	51 46 39t 39t	TD 10 3 7
TEAM STA TOTAL FIF Rushing Passing Penalty 3RD DOW 3rd Dow 4TH DOW 4th Dow POSSESS	RST DO' g /N: MAE wn Pct. 'N: MAD wn Pct. ION AV	WNS DE/AT DE/AT G.				3: 1: 112/2: 48 6/ 54 33:	8.9 11 1.5 17		2	0pp 261 67 165 29 7/217 35.9 7/16 43.8 6:43		Davi R. S Sher Cars Char Hebr Kinc Rive BRO	s mith rard well nberlain on hen				36 16 16 15 12 7 1 1 327	310 237 185 85 129 43 27 -1 3662 3413		8.6 14.8 11.6 5.7 10.8 6.1 27.0 -1.0 11.2	23 49t 25t 11 17 11 27 -1 51	2 2 1 0 0 0 0 0 26 22
Total PI Avg. Pe NET YARI Avg. Pe Total Ri NET YARI Avg. Pe Sacked, Gross \ Att./Coi Comple	er Game lays er Play OS RUSI er Game ushes OS PASS er Game /Yards L fards mpletion Poi erceptee	HING SING Lost ns t. d				23 147 5 34 214 31/2 36 536/3 61	.9 92 5.3 62 7.6 25 29 1.3 33 62 7 17		2 1 1 40 3 566	4470 79.4 951 4.7 1331 83.2 345 3139 96.2 //274 3413 //302 53.4 23 //46.1 //37.4		Brax Atwa Rom Croc Was Jam Hillia Mob BRO OPP	ater lanowski kett hington es ley NCOS ONENTS	i	No. 65 65	Yds. 2714 2714	No. 9 3 3 2 2 2 1 1 23 17 Avg 41.8	36	et .2	Avg. 14.2 3.7 0.3 17.0 8.5 7.5 27.0 8.0 10.5 10.1 TB In	Long 69t 11 1 34 23 15 27 8 69t 34 20 Long 16 57	0
PENALTIE FUMBLES TOUCHDO Rushing Passing Returns	J/BALL L DWNS g J	_OST	1	2				ОТ		/834 26/9 31 5 22 4 Total		PUN Kinc R. S BRO		RNS	83	3825 No. 26 23 49 23	46.1 F 1 1 2	C Y 4 3 5 2 9 5	.4 ds. 300 883 883 861	7 Avg 11. 12. 11. 11.	3 36 9 40	TD 0 0 0 0 1
BRONCOS OPPONEN SCORING Elam Davis Sharpe McCaffrey	ITS	TD 0 15 10 7	131 52 Ru 0 13 0	132 77 Pa 0 2 10 7		65 78 PAT 46/46		0 0 FG 2 /28	1	391 275 PTS 109 90 60 42		Hebi Char Jeffe R. S BRO	nberlain ers		NS	l	No. 45 3 1 1 50 76	Yds. 1099 49 18 29 1195 1602		Avg. 24.4 16.3 18.0 29.0 23.9 21.1	59 21 18 29 59 97t	TD 0 0 0 0 0 0 0 1
Elway Miller Craver R. Smith Braxton Sherrard		4 4 3 2 1	4 1 2 0 0	0 3 1 2 0	0 0 0 0 0 1				0 0 0 0 0 0	24 24 18 12 6		OPP ELAI	ONENTS VI: (28G)	;) (18	G, 28	1-19 2/2 0/0	(450)	8/8 8/8 6, 20G)	30-3 4/ 7/ (52	5 (8 8 N, 341	0-49 6/10 4/5 N)_()_()_(50+ 1/3 1/2 34G)
BRONCOS OPPONEN 2-PT. COM	ITS	47 31	20 5	26 22	1	46/46 25/25 PPONE	20	/28 /23 2-6	Ö	391 275		(440 OPP (450	i, 47N, 2 i, 18G) (ONENTS i, 33G) (i, 35G) (40G : () 54N	, 39G (27G,) (30l) (38G, 40G) (N) (35G	40N) 24G, 3	(51G, 355G, 2	45N 28G)). (37G	(44G)	(27G)

2-PT. CONVERSIONS: BRONCOS 0-1, OPPONENTS 2-6

SACKS: A. Williams 13.0, Geathers 5.0, Tanuvasa 5.0, Crockett 4.0, Perry 3.5, Romanowski 3.0, Hasselbach 2.0, Lodish 1.5, Mobley 1.5, D. Williams 1.0, Robinson 0.5,

BRONCOS 40.0, OPPONENTS 31.0

PASSING Elway	Att. 466	Comp. 287	Yds. 3328	Comp.% 61.6	Yd./Att. 7.14	TD 26	TD % 5.6	Int 14	Int% 3.0	LG 51	Sack/Lost 26/194	Rating 89.2
						20		14	3.0	JI		
Musgrave	52	31	276	59.6	5.31	0	0.0	2	3.8	46	4/32	57.9
Lewis	17	9	58	52.9	3.41	0	0.0	1	5.9	11	1/7	35.9
Craver	1	0	0	0.0	0.00	0	0.0	0	0.0	0	0/0	39.6
BRONCOS	536	327	3662	61.0	6.83	26	4.9	17	3.2	51	31/233	84.3
OPPONENTS	566	302	3/113	53 /	6 03	22	3 9	23	41	51+	40/274	67.7

(28G, 35G) (50G, 21G, 22G).

% DEFENSIVE STATS

	(ba	sed o	п соа	ches' film r	eview)			
	TT	UT	Α	S-YDS	I-YDS	PD	FF	FR
1 Romanowski	128	94	34	3-15	3-1	12	0	3
2 Aldridge	121	74	47	0-0	0-0	6	1	(
3 Atwater	116	89	27	0-0	3-11	9	1	(
4 Braxton	102	78	24	0-0	9-128	19	3	- 1
5 Mobley	93	67	26	1.5-2	1-8	4	0	(
6 Crockett	68	56	12	4-29	2-34	15	3	(
7 A. Williams	65	55	10	13-103	0-0	4	5	1
8 Washington	44	33	11	0-0	2-17	10	0	(
9 Perry	39	33	6	3.5-22	0-0	4	2	- 1
10 Hilliard	30	26	4	0-0	1-27	5	0	(
Lodish	30	19	11	1.5-8.5	0-0	0	0	(
12 Tanuvasa	24	15	9	5-39	0-0	1	0	1
13 James	22	17	5	0-0	2-15	7	1	1
D. Williams	22	14	8	1-3	0-0	0	0	- 1
15 Geathers	18	13	5	5-34	0-0	0	0	(
16 Hasselbach	17	14	3	2-16	0-0	2	2	(
17 Hauck	16	10	6	0-0	0-0	0	0	(
18 Cadrez	15	7	8	0-0	0-0	0	0	(
19 Johnson	9	8	1	0-0	0-0	2	1	(
20 Burns	5	2	3	0-0	0-0	0	0	(
21 R. Jones	3	2	1	0-0	0-0	1	0	(
E. Jones	3	2	- 1	0-0	0-0	0	0	(
23 Robinson	2	- 1	- 1	0.5-2.5	0-0	0	0	(
TOTALS	992	729	263	40-274	23-241	101	19	ç

1996 GAMES STARTED

	1770 CIA			
OFF	ENSE -		DEFENSE	
QE	B Elway, John	15	DE Hasselbach, Harald	
QE	Musgrave, Bill	1	DE Williams, Alfred	10
RE	B Davis, Terrell	16	DE Williams, Dan	15
FE	3 Craver, Aaron	15	DT Lodish, Mike	10
WF	McCaffrey, Ed	15	DT Perry, Michael Dean	1
WF	Miller, Anthony	16	DT Tanuvasa, Maa	
WF	Smith, Rod	1	LB Aldridge, Allen	10
TE	Carswell, Dwayne	2	LB Mobley, John	10
TE	Sharpe, Shannon	15	LB Romanowski, Bill	10
(Nalen, Tom	16	CB Crockett, Ray	1
1	Brown, Jamie	2	CB Hilliard, Randy	
1	Thompson, Broderick	16	CB James, Tory	:
1	Zimmerman, Gary	14	CB Washington, Lionel	12
G	Diaz-Infante, David	2	S Atwater, Steve	10
G	Habib, Brian	16	S Braxton, Tyrone	10
G	Schlereth, Mark	14		

1996 COACHES

Mike Shanahan (Head Coach), Frank Bush (Linebackers), Barnev Chavous (Asst. Offensive Line/Asst. Strength and Conditioning), **Rick Dennison** (Offensive Asst.), Ed Donatell (Defensive Backs), George Dyer (Defensive Line), Alex Gibbs (Asst. Head Coach/Offensive Line), Mike Heimerdinger (Wide Receivers), Gary Kubiak (Offensive Coordinator/QBs), Brian Pariani (Tight Ends), Greg Robinson (Defensive Coordinator), Greg Saporta (Administrative Asst./Strength and Conditioning), Richard Smith (Special Teams), Rick Smith (Defensive Asst.), Bobby Turner (Running Backs), Rich Tuten (Strength and Conditioning).

AEC NEI

INDIVIDUAL Points Rushing Yards Passing Yards Passer Rating Receiving Yards	PLAYER NO. Elam .109 Davis .1,538 Elway .3,328 Elway .89.2 Sharpe .1,062	8 1 5 1 9	RANK 14 2 7 4 15	NFL LEADER NO. Kasay (CAR) .145 Sanders (DET) .1,553 Brunell (JAC) .4,367 Young (SF) .97.2 Bruce (STL) .1,338
Receptions Interceptions Sacks	Sharpe Braxton A. Williams	8t 1 3t	16 1t 5t	Rice (SF)
Points Per Game Total Yards Per G Yards Per Play . Rushing Yards P		AFC RANK 2 1 3 1 7	NFL RANK 4 1 4t 1 13	NFL LEADER .NO. Green Bay .28.5 Denver .361.9 Baltimore .5.6 Denver .147.6 Baltimore .248.6
		AFC RANK 3	NFL RANK 7	NFL LEADERNO. Green Bay13.1

Pro Bowl (9): S Steve Atwater, S Tyrone Braxton, RB Terrell Davis, QB John Elway, DE Michael Dean Perry, LB Bill Romanowski, TE Shannon Sharpe, DE Alfred Williams, T Gary Zimmerman. AP All-Pro (6): S Steve Atwater (second team), RB Terrell Davis (first team), QB John Elway (second team), TE Shannon Sharpe (first team), DE Alfred Williams (first team), T Gary Zimmerman (first team). AP NFL Offensive Player of the Year: RB Terrell Davis. Sports Illustrated NFL MVP: RB Terrell Davis. K.C. 101 Club AFC Coach of the Year: Mike Shanahan.

1996	NFL	<u>.</u> 5	TAI	NDII	1GS	
AFC EAST Team yz-New England x-Buffalo x-Indianapolis Miami New York Jets	W 11 10 9 8	L 5 6 7 8 15	T 0 0 0 0	Pct .688 .625 .563 .500	PF 418 319 317 339 279	PA 313 266 334 325 454
AFC CENTRAL Team y-Pittsburgh x-Jacksonville Houston Cincinnati Baltimore	W 10 9 8 8 4	L 6 7 8 8 12	T 0 0 0 0	Pct .625 .563 .500 .500	PF 344 325 345 372 371	PA 257 335 319 369 441
AFC WEST Team *yz-Denver Kansas City San Diego Oakland Seattle	W 13 9 8 7 7	L 3 7 8 9 9	T 0 0 0 0 0 0	Pct .813 .563 .500 .438 .438	PF 391 297 310 340 317	PA 275 300 376 293 376
NFC EAST Team y-Dallas x-Philadelphia Washington Arizona New York Giants	W 10 10 9 7 6	L 6 6 7 9	T 0 0 0 0	Pct .625 .625 .563 .438 .375	PF 286 363 364 300 242	PA 250 341 312 397 297
NFC CENTRAL Team *yz-Green Bay x-Minnesota Chicago Tampa Bay Detroit	W 13 9 7 6 5	L 3 7 9 10	T 0 0 0 0	Pct .813 .563 .438 .375 .313	PF 456 298 283 221 302	PA 210 315 305 293 368
NFC WEST Team yz-Carolina x-San Francisco St. Louis Atlanta New Orleans	W 12 12 6 3	L 4 4 10 13 13	T 0 0 0 0	Pct .750 .750 .375 .188 .188	PF 367 398 303 309 229	PA 218 257 409 461 339

x - Playoffs; y - Division Title; z - First-round Bye; * - Home-field Advantage

WILD CARD PLAYOFF GAMES

12/28 - Jacksonville 30, at Buffalo 27 12/28 - at Dallas 40, Minnesota 15 12/29 - at Pittsburgh 42, Indianapolis 14 12/29 - at San Francisco 14, Philadelphia 0

DIVISIONAL PLAYOFF GAMES 1/4 - Jacksonville 30, at Denver 27

1/4 - at Green Bay 35, San Francisco 14 1/5 - at New England 28, Pittsburgh 3 1/5 - at Carolina 26, Dallas 17

CONFERENCE CHAMPIONSHIPS

1/12 - at New England 20, Jacksonville 6 1/12 - at Green Bay 30, Carolina 13

SUPER BOWL XXXI (NEW ORLEANS)

1/26 - Green Bay 35, New England 21

0-0

0-0

0-0

7-114

0 0

0 n

81 19 10

Õ

BRONCOS

STATISTICS

Head Coach: Mike Shanahan AFC West: 4th Home Stadium: Mile High Stadium

Date W-L Score Opponent Sept 13 W 22-7 Buffalo Sept 17 W 38-31 Washington Sept 24 L 6-17 at San Diego Oct 1 L 10-27 at Seattle Oct 8 W 37-3 at New England Oct 16 W 27-0 Oakland Nov 22 L 7-21 Kansas City Nov 5 W 38-6 Arizona Nov 19 W 30-27 San Diego Nov 26 L 33-42 at Houston Dec 3 W 31-23 Jacksonville Dec 10 L 27-31 Seattle	Attendance 75.157 64,578 71,930 58,978 49,914 60,074 75,491 71,044 71,488 60,842 74,681 36,113 72,231 71,488	RUSHING Davis Craver Milburn Elway Bernstine Pritchard Millen Miller Rivers McCaffrey Musgrave BRONCOS OPPONENTS	No. Yds. 237 1117 73 333 49 266 41 176 23 76 6 17 3 8 1 1 5 2 2 2 1 -1 4 440 1995 451 1895	Avg. Long TD 4.7 60t 7 4.6 23 5 5.4 29 0 4.3 25 1 3.3 18 1 2.7 7 0 5.0 5 0 1.0 1 0 -1.0 -1 0 -1.0 0 0 4.5 60t 14 4.2 74t 19
Dec 17 L 17-20 at Kansas City	75,061	RECEIVING	No. Yds.	Avg. Long TD
Dec 24	50,074 Opp 322 114 186 22 92/212 43.4 10/21 47.6 29.51 5193 324.6 1010 5.1 1895 118.4 451 3298 206.1 30/220	Sharpe Miller Davis Craver MicCaffrey Pritchard Milburn Johnson Evans Smith Bernstine Carswell Rivers Chamberlain BRONCOS OPPONENTS INTERCEPTIONS Atwater Braxton Alexander Hager	63 756 59 1079 49 367 43 369 39 477 33 441 22 191 12 170 12 124 6 152 5 5 54 3 3 32 1 350 4260 297 3518 No. Yds. 3 3 54 2 36 2 5 1 19	12.0 49 4 18.3 62t 14 7.5 31 1 8.6 32 1 12.2 35 2 13.4 45t 3 8.7 23 0 14.2 23 0 14.2 23 0 10.3 22 1 25.3 43t 1 10.8 38 0 12.3 5 0 11.0 11 0 11 0 12.2 62t 27 11.8 57 20 Avg. Long TD 18.0 25 0 18.0 36 0 2.5 4 0 19.0 19 0
Gross Yards 4260 Att./Completions 594/350 Completion Pct. 58.9 Had Intercepted 14 PUNTS/AVERAGE 54/40.9 NET PUNTING AVG. 54/37.3 PENALTIES/YARDS 109/851 FUMBLES/BALL LOST 25/16 TOUCHDOWNS 42 Rushing 14 Passing 27	3518 529/297 56.1 8 76/42.8 76/34.9 103/848 20/13 44 19	BRÔNCOS OPPONENTS PUNTING ROUEN No. ROUEN 52 Elam 1 BRONCOS 54 OPPONENTS 76 PUNT RETURNS Milburn	8 114 14 103 Yds. Avg. Ne 2192 42.2 37.1 17 17.0 17.0 37.3 2209 40.9 37.3 3253 42.8 34.9 No. FC Yd 31 17 35	14.3 36 0 7.4 29 0 tt TB In20 Long B 6 3 22 61 1 0 0 1 17 0 3 3 23 61 1 9 12 18 62 0 s. Avg. Long TD 34 11.4 44 0
Returns 1 SCORE BY PERIODS 1 2 3 4	5 OT Tota l	Crockett Smith BRONCOS	0 0 0 1 31 18 3 5	4 — 4 0 0 — — 0 58 11.5 44 0
BRONCOS 96 137 64 91 OPPONENTS 72 103 68 102	0 388 0 345	OPPONENTS	25 12 13	
SCORING TD Ru Pa Rt PAT	FG S PTS 11/38 0 132 0/0 0 84 0/0 0 48 0/0 0 36 0/0 0 24 0/0 0 18	KICKOFF RETURNS Milburn Craver Smith Robinson Burns BRONCOS OPPONENTS	No. Yds. 47 1269 7 50 4 54 1 14 1 5 60 1392 77 1671	Avg. Long TD 27.0 86 0 7.1 13 0 13.5 17 0 14.0 14 0 5.0 5 0 23.2 86 0 21.7 94t 2
Elway 1 1 0 0 0/0 Bernstine 1 1 0 0 0/0	0/0 0 14 0/0 0 6	Elam	0/0 7/9 14	0-39 40-49 50+ 4/15 5/7 5/7
Evans 1 0 1 0 0/0 Smith 1 0 1 0 0/0	0/0 0 6 0/0 0 6	OPPONENTS	0/0 4/4	4/7 4/5 1/3
OPPONENTS 44 19 20 5 42/42 1	0/0 0 6 11/38 0 388 3/19 0 345	ELAM: (22G,52G,20G,3 (23N,52N,30G) (37G,30 (44G,48G) (20G,35G, 4 (29G,46G,66N) (49G) (0G,51G) (30G, 32G,3 6N,32G) (56G,48N,3 45G,28N,27G,37G)	33G,37G) () (53G) 35G) (38G)
2-PT. CONVERSIONS: Elway, McCaffrey, BRONCOS 2-3, I		OPPONENTS: () (45G) (35N) (31G,20G,54N) (37N)	(20N 21C) (45C) (4:	NN 45C 20C) (51C) ()

SACKS: Perry 6.0, Fletcher 5.0, Hasselbach 4.0, Crockett 3.0, Cadrez 2.0, Dronett 2.0, Williams 2.0, Aldridge 1.5, Burns 1.5, Jones 1.0, Robinson 1.0, Alexander 0.5, Wilson 0.5, BRONCOS 30.0, OPPONENTS 26.0

PASSING	Att.	Comp.	Yds.	Comp.%	Yd./Att.	TD	TD%	Int	Int%	LG	Sack/Lost	Rating
Elway	542	316	3970	58.3	7.32	26	4.8	14	2.6	62t	22/180	86.4
Millen	40	26	197	65.0	4.93	1	2.5	0	0.0	18	4/32	85.1
Musgrave	12	8	93	66.7	7.75	0	0.0	0	0.0	23	0/0	89.9
BRONCOS	594	350	4260	58.9	7.17	27	4.5	14	2.4	62t	26/215	86.4
OPPONENTS	529	297	3518	56.1	6.65	20	3.8	8	1.5	57	30/220	82.9

95 DEFENSIVE STATS

(based on coaches' film review) TT UT S-YDS I-YDS PD FF FR 1 Atwater 148 107 0-0 3-54 8 2 Aldridge 110 77 33 1.5-10.5 0-0 Braxton 110 78 74 61 36 17 0-0 2-36 10 Ó 4 Crockett 3-32 0-0 16 0-0 0-0 1-8 0-0 54 46 19 5 Wyman 6 Washington 26 35 22 38 7 J. Jones 49 48 23 13 0-0 8 Hager 1-19 0 9 Cadrez 44 42 22 2-3 0-0 10 Perry 6-52 0-0 11 Fletcher 40 34 5-42 0-0 2 12 Alexander 36 28 17 0.5-1 2-5 0-0 13 D. Jones 25 24 0-0 0 4-23 1.5-9 0-0 15 14 16 14 Hasselbach 0-0 0 22 20 17 0-0 15 Burns 0-0 16 Hilliard 12 0-0 0-0 17 Thomas 18 Hauck 16 10 10 0-0 0-0 2-12 2-19 1-4 0-0 0-0 0-0 0-0 0 19 R. Jones 0-0 0 0-0 0-0 20 Dronett 0 21 Williams 0 0-0 Robinson 0 23 Lodish

1995 GAMES STARTED

30-220

n 0.5-4.5

1,003 716 287

24 Garnett

25 Bradford

Wilson TOTALS

1770 GA		DIANTED	
OFFENSE		DEFENSE -	
QB Elway, John	16	DE Dronett, Shane	2
RB Bernstein, Rod	3	DE Hasselbach, Harald	10
RB Craver, Aaron	12	DE Williams, Dan	6
RB Davis, Terrell	14	DT Jones, James	16
RB Milburn, Glyn	1	DT Perry, Michael Dean	14
WR Johnson, Vance	1	LB Aldridge, Allen	12
WR McCaffrey, Ed	4	LB Alexander, Elijah	8
WR Miller, Anthony	14	LB Cadrez, Glenn	7
WR Pritchard, Mike	13	LB Fletcher, Simon	16
WR Smith, Rod	1	LB Hager, Britt	
TE Carswell, Dwayne	2	LB Jones, Dante	16
TE Evans, Jerry	2	LB Wyman, Dave	- 11
TE Sharpe, Shannon	12	CB Crockett, Ray	16
C Nalen, Tom	15	CB Washington, Lionel	16
C Tamm, Ralph	1	S Atwater, Steve	16
T Thompson, Broderick	16	S Braxton, Tyrone	16
T Zimmerman, Gary	16		
G Habib, Brian	16		
G Schlereth Mark	16		

1995 COACHES

Mike Shanahan (Head Coach), Frank Bush (Linebackers), Barnev Chayous (Asst. Offensive Line/Asst. Strength and Conditioning), Rick Dennison (Offensive Asst.), Ed Donatell (Defensive Backs), George Dyer (Defensive Line), Alex Gibbs (Asst. Head Coach/Offensive Line), Mike Heimerdinger (Wide Receivers), Gary Kubiak (Offensive Coordinator/QBs), Brian Pariani (Tight Ends), Al Reynolds (Defensive Asst./Asst. Defensive Backs), Greg Robinson (Defensive Coordinator), Greg Saporta (Administrative Asst./Strength and Conditioning), Richard Smith (Special Teams), Bobby Turner (Running Backs), Rich Tuten (Strength and Conditioning).

AFC NFL

INDIVIDUAL	PLAYERNO.	RANK	RANK	NFL LEADERNO.
Points	Elam	2	3t	Smith (DAL) 150
Rushing Yards	Davis 1,117	3	9	Smith (DAL) 1,773
Passing Yards	Elway3,970	1	5t	Favre (GB) 4,413
Passer Rating	Elway86.4	6	14	Harbaugh (IND) 100.7
Receiving Yards	Miller1,079	5	16	Rice (SF)1,848
Receptions	Sharpe63	12t	29t	Moore (DET)
Interceptions	Atwater	16t	37t	Thomas (MIN)9
Sacks	Perry6	25t	48t	Paup (BUF)17.5
		AFC	NFL	
OFFENSE		RANK	RANK	NFL LEADERNO.
	24.3	3	9	San Francisco28.6
	ame	1	3	Detroit
		1	3t	Detroit
	r Game	3	5	Kansas City138.9
Net Passing Yards	Per Game252.8	2	7	San Francisco288.0
		AFC	NFL	
DEFENSE	NO.	RANK	RANK	NFL LEADERNO.
Points Per Game		9	17	Kansas City15.1
Total Varde Dar C	ame	9	15	San Francisco274.9
iotal latus i ti u				
Yards Per Play .		9	14t	Kansas City4.3
Yards Per Play . Rushing Yards Pe		9 11 5	14t 23 9	Kansas City

Pro Bowl (6): S Steve Atwater, K Jason Elam, KR Glyn Milburn, WR Anthony Miller, TE Shannon Sharpe, T Gary Zimmerman. AP All-Pro (4): K Jason Elam (second team), KR Glyn Milburn (second team), TE Shannon Sharpe (second team), T Gary Zimmerman (second team). Football Digest NFL Rookie of the Year: RB Terrell Davis.

Toolban Bigoot iii				110 1011011	Davio.	
1995	NFL	<u>.</u> S	TAI	NDIN	1GS	
AFC EAST Team y-Buffalo x-Indianapolis x-Miami New England New York Jets	W 10 9 9 6	L 6 7 7 10 13	T 0 0 0 0	Pct .625 .563 .563 .375 .188	PF 350 331 398 294 233	PA 335 316 332 377 384
AFC CENTRAL Team yz-Pittsburgh Cincinnati Houston Cleveland Jacksonville	W 11 7 7 5 4	L 5 9 11 12	T 0 0 0 0	Pct .688 .438 .438 .313 .250	PF 407 349 348 289 275	PA 327 374 324 356 404
AFC WEST Team *yz-Kansas City x-San Diego Seattle Denver Oakland	W 13 9 8 8	L 3 7 8 8	T 0 0 0 0	Pct .813 .563 .500 .500	PF 358 321 363 388 348	PA 241 323 366 345 332
NFC EAST Team *yz-Dallas x-Philadelphia Washington New York Giants Arizona	W 12 10 6 5 4	L 4 6 10 11 12	T 0 0 0 0	Pct .750 .625 .375 .313 .250	PF 435 318 326 290 275	PA 291 338 359 340 422
NFC CENTRAL Team y-Green Bay x-Detroit Chicago Minnesota Tampa Bay	W 11 10 9 8 7	L 5 6 7 8	T 0 0 0 0	Pct .688 .625 .563 .500 .438	PF 404 436 392 412 238	PA 314 336 360 385 335
NFC WEST Team yz-San Francisco x-Atlanta St. Louis Carolina New Orleans	W 11 9 7 7	L 5 7 9 9 9	T 0 0 0 0	Pct .688 .563 .438 .438 .438	PF 457 362 309 289 319	PA 258 349 418 325 348

x - Playoffs; y - Division Title; z - First-round Bye; * - Home-field Advantage

WILD CARD PLAYOFF GAMES

12/30 - at Buffalo 37, Miami 22 12/30 - at Philadelphia 58, Detroit 37 12/31 - Indianapolis 35, at San Diego 20 12/31 - at Green Bay 37, Atlanta 20

DIVISIONAL PLAYOFF GAMES

1/6 - at Pittsburgh 40, Buffalo 21 1/6 - Green Bay 27, at San Francisco 17 1/7 - Indianapolis 10, at Kansas City 7 1/7 - at Dallas 30, Philadelphia 11

CONFERENCE CHAMPIONSHIPS

1/14 - at Pittsburgh 20, Indianapolis 16 1/14 - at Dallas 38, Green Bay 27

SUPER BOWL XXX (TEMPE, ARIZ.)

1/28 - Dallas 27, Pittsburgh 17

(based on coaches' film review)										
	Π	UT	Α	S-YDS	I-YDS	PD	FF	FR		
1 Alexander	172	105	67	1-10	1-2	7	0	- 1		
2 Atwater	125	72	53	0-0	1-24	8	1	2		
3 Mecklenburg		52	33	1.5-11	0-0	3	2	2		
4 Washington	82	49	33	2.5-13	1-5	3	2	0		
5 Fletcher	76	42	34	7-41	1-4	5	1	2		
6 Crockett	70	48	22	0-0	2-6	20	0	2 2 0		
7 B. Smith	68	54	14	0-0	1-0	14	0			
8 Hasselbach	66	40	26	2-13	0-0	1	1	0		
9 Dronett	63	39	24	6-35	0-0	5	1	0		
10 R. Jones	55	37	18	0-0	2-9	5 1	0	1		
11 Croel 12 Hilliard	52 51	29 46	23 5	0-0 0-0	0-0		2			
13 D. Smith	42	25	17	1-9	2-8 0-0	14 5	0	0		
13 D. Silliui 14 D. Hall	34	18	16	0-0	0-0	1	0	0		
15 Bradford	27	18	9	1-8	0-0	5	0	0		
16 Fuller	22	17	5	0-0	0-0	3	0	0		
Williams	22	11	11	0-0	13	2	Ö	0		
18 Harvey	21	9	12	0-0	0-0	2	ő	Õ		
19 Burns	18	14	4	0-0	0-0	Ō	ő	Ö		
20 J. Robinson	14	8	6	1-1	0-0	ĭ	Õ	ŏ		
21 Wyman	11	7	4	0-0	0-0	Ó	Ō	Ō		
22 Aldridge	8	1	7	0-0	0-0	Õ	Õ	Õ		
23 Oshodin	5	5	0	0-0	0-0	0	0	0		
24 Sanders	3	1	2	0-0	0-0	0	0	0		
25 By'not'e	1	- 1	0	0-0	0-0	0	0	0		
Donahue	1	0	1	0-0	0-0	0	0	0		
TOTAL	1,194	748	446	23-141	12-55	105	11	11		

1994 GA	MES	SIARIED	
OFFENSE -		EFENSE -	
QB Elway, John	14	DE Dronett, Shane	1
QB Millen, Hugh	2	DE Fletcher, Simon	16
RB Bernstein, Rod	2 3	DE Hasselbach, Harald	-
RB Clark, Derrick	4	DE Williams, Dan	18
RB Milburn, Glyn	4 6 1	NT Washington, Ted	
RB Rivers, Reggie	1	LB Aldridge, Allen	16
RB Russell, Leonard	14	LB Alexander, Elijah	16
WR Campbell, Jeff	1	LB Burns, Keith	-
WR Miller, Anthony	14	LB Croel, Mike	12
WR Russell, Derek	12	LB Fuller, Randy	
WR Tillman, Cedric	3 9	LB Harvey, Richard	
TE Evans, Jerry		LB Mecklenburg, Karl	15
TE Sharpe, Shannon	13	CB Bradford, Ronnie	-
C Widell, Dave	16	CB Crockett, Ray	14
T Freeman, Russell	7	CB Hilliard, Randy	
T Maggs, Don	1	CB Smith, Ben	14
T Scrafford, Kirk	8	S Atwater, Steve	14
T Zimmerman, Gary	16	S Hall, Darryl	3
G Habib, Brian	16	S Jones, Rondell	2
G Melander, Jon	15	S Smith, Dennis	12
G Nalen, Tom	1		

1994 COACHES

Wade Phillips (Head Coach), Vernon Banks (Strength & Conditioning), Barney Chavous (Defensive Line Asst./Strength & Conditioning Asst.), Jim Fassel (Asst. Head Coach/Offensive Coordinator), Mo Forte (Wide Receivers), Leon Fuller (Defensive Backs), Bishop Harris (Running Backs), John Levra (Offensive Line), Rex Norris (Defensive Line), Al Reynolds (Asst. Defensive Backs/Quality Control), Harold Richardson (Special Asst. to the Head Coach/Offense), Richard Smith (Special Teams/Linebackers), Les Steckel (Tight Ends), Charlie Waters (Defensive Coordinator), John Paul Young (Linebackers).

1994 LEADERS / RANKINGS

INDIVIDUAL Points Rushing Yards Passing Yards Passer Rating Receiving Yards Receptions Interceptions Sacks	PLAYER NO. Elam	AFC RANK 2 15 3 2 6 4 33t 16t	NFL RANK 3 27 8 4 15 8 69t 31t	NFL LEADER NO. Carney (SD) 135 Sanders (DET) 1,883 Bledsoe (NE) 4,555 Young (SF) 112.8 Rice (SF) 1,499 Carter (MIN) 122 Williams (ARI) 9 Greene (PIT) 1,44
Points Per Game Total Yards Per G Yards Per Play . Rushing Yards Pe		AFC RANK 4 4 5t 13 3	NFL RANK 10 6 14t 23 4	NFL LEADER NO. San Francisco .31.6 Miami .379.9 San Francisco 5.8 Pittsburgh .136.3 New England .286.4
Points Per Game Total Yards Per G Yards Per Play . Rushing Yards Pe		AFC RANK 13 14 14 8 14	NFL RANK 26 28 28 16 28	NFL LEADER NO. Cleveland 12.8 Dallas 269.6 Dallas 4.3 Minnesota 68.1 Dallas 172.0

Pro Bowl (4): S Steve Atwater, QB John Elway, TE Shannon Sharpe, 7 Gary Zimmerman.

1994	NFL	<u>.</u> s	TA	NDII	NGS	
AFC EAST Team y-Miami x-New England Indianapolis Buffalo New York Jets	W 10 10 8 7	L 6 8 9	T 0 0 0 0	Pct .625 .625 .500 .438 .375	PF 389 351 307 340 264	PA 327 312 320 356 320
AFC CENTRAL Team *yz-Pittsburgh x-Cleveland Cincinnati Houston	W 12 11 3 2	L 4 5 13	T 0 0 0 0 0	Pct .750 .688 .188 .125	PF 316 340 276 226	PA 234 204 406 352
AFC WEST Team yz-San Diego x-Kansas City L.A. Raiders Denver Seattle	W 11 9 7 6	L 5 7 7 9 10	T 0 0 0 0	Pct .688 .563 .563 .438 .375	PF 381 319 303 347 287	PA 306 298 327 396 323
NFC EAST Team yz-Dallas New York Giants Arizona Philadelphia Washington	W 12 9 8 7 3	L 4 7 8 9	T 0 0 0 0	Pct .750 .563 .500 .438 .188	PF 414 279 235 308 320	PA 248 305 267 308 412
NFC CENTRAL Team y-Minnesota x-Green Bay x-Detroit x-Chicago Tampa Bay	W 10 9 9	L 6 7 7 7 10	T 0 0 0 0	Pct .625 .563 .563 .563 .375	PF 356 382 357 271 251	PA 314 287 342 307 351
NFC WEST Team *yz-San Francisco New Orleans Atlanta L.A. Rams x - Playoffs: y -	W 13 7 7 4	L 3 9 9	T 0 0 0	Pct .813 .438 .438 .250	PF 505 348 317 286	PA 296 407 385 365

x - Playoffs: y - Division Title: z - First-round Bye: * - Home-field Advantage

WILD CARD PLAYOFF GAMES

12/31 - at Miami 27, Kansas City 17 12/31 - at Green Bay 16, Detroit 12 1/1 - at Cleveland 20, New England 13 1/1 - Chicago 35, at Minnesota 18

DIVISIONAL PLAYOFF GAMES

1/7 - at Pittsburgh 29, Cleveland 9 1/7 - at San Francisco 44, Chicago 15 1/8 - at San Diego 22, Miami 21 1/8 - at Dallas 35, Green Bay 9

CONFERENCE CHAMPIONSHIPS

1/15 - San Diego 17, at Pittsburgh 13 1/15 - at San Francisco 38, Dallas 28

SUPER BOWL XXIX (MIAMI)

1/29 - San Francisco 49, San Diego 26

1994	FINAL	STATISTICS	(7-9

			Head	l Coad	ch: W	/ade P	hillips	s A	FC	West:	4th Hom	e Sta	dium	Mile F	ligh S	tadiu	m			
Date Sept 4 Sept 14 Sept 11 Sept 18 Sept 26 Oct 9 Oct 17 Oct 23 Oct 23 Oct 30 Nov 6 Nov 13 Nov 20 Nov 27 Dec 4	W-L L L L W W W W W W W	\$co 34- 22- 16- 20- 26- 21- 17- 32- 15- 20-	37 25 48 27 3-9 31 15 14 27 10 28 13	L.A. I at Bu at Se Kans at Sa Cleve at L./ Seatt Atlan Cinci	Diego Raide Iffalo attle as Cii In Die Iland A. Rai Ile ta nnati	rk Jets rs :y go		Atte	74, 73, 75, 75, 63, 75, 61, 73, 48, 71, 70, 69, 77,	032 436 764 373 872 151 626 190 103 290 594 714 631	RUSHINI L. Russe Elway Milburn Clark Bernstine Rivers Millen Campbel D. Russe Miller BRONCO OPPONE	II II S NTS			No. 190 58 58 56 17 43 5 2 1 1 431 432	20 10 10 147 179	20 35 01 68 91 83 57 6 6 3 70	Avg. 3.3 4.1 3.5 3.0 5.4 1.9 11.4 3.0 6.0 3.0 3.4 4.1	22t 22 20 12 24 11 24 6 6 3 3 24 36	TD 9 4 1 3 0 2 0 0 0 0 19 12
4TH DOW 4th Dov POSSESS TOTAL NE	RST DO' g g VN: MAI wn Pct. VN: MAI wn Pct. SION AV ET YARI er Game	WNS DE/ATT DE/ATT G. DS	42 30	at L.	A. Rai n Fra	ders ncisco ns D 3 1 2 87/2 37	en 46 01 02 43 31 7.7 117 1.2 58 87 2.9		86/ 22/ 30	016 884 445 Opp 303 103 182 18 /217 39.6 39.0 30.0 9:02 9907 69.2	RECEIVII Sharpe Milburn Miller L. Russe Tillman D. Russe Rivers Pritcharc Evans Bernstine Clark Clark Gampbel BRONCO OPPONE	II II S			No. 87 77 60 38 28 25 20 19 13 9 9 2 1 388 322	110 22 45 34 10 27	10 49 07 27 55 42 36 71 27 70 47 20 22	Avg. 11.6 7.1 18.5 6.0 16.3 13.7 6.8 14.3 9.8 7.8 5.2 10.0 22.0 11.3 13.3	22t 75t	TD 4 3 5 0 1 1 0 1 2 0 0 0 1 18 28
Total R NET YARI Avg. Pe Sacked Gross \ Att./Co Comple	DS RÜS er Game ushes DS PAS; er Game l/Yards I Yards mpletion etion Pc tercepte VERAGE TING AV ES/YARE JOWNS g	SING Lost ns t. d				144 97 44 40 25 55/3 43 626/3 62 76/42 76/33 101/8 27/	1.9 31 17 1.1 66 83 88 2.0 13 2.9 7.1		76/3 34/1	5.8 752 09.5 432 1155 59.7 7141 1296 7322 56.7 12 43.5 35.8 031 4/14 43 12 28 3	INTERCE Jones Hilliard Crockett Atwater Washing Fletcher Alexande B. Smith Williams BRONCO OPPONE PUNTINC ROUEN TEAM OPPONE	ton r S NTS	No. 76 76 76	Yds. 3258 3258 3303 No	42. 43.	28 J. 9	8. 9 8 6 24 5 4 2 0 -3 55 88 Net 37.1 35.8 Yds.	Avg. 4.5 4.0 3.0 24.0 5.0 4.0 2.0 0.0 -3.0 4.6 22.2 TB Ir 8 10	Long 9 8 6 24 5 4 2 0 -3 24 99t 120 Long 23 59 21 62	0 0
SCORE BY BRONCOS OPPONEN	Y PERIO	DS	1 53 64	2 96 148		3 02 77	4 93 104	0 T	3	Total 347 396	Milburn BRONCO OPPONE	S NTS		4 4 3	1 1 9 ·	4 4 13	379 379 275	9. 9. 7 .	2 44 2 44 1 29	0 0 0
SCORING Elam L. Russell Miller Sharpe Elway Milburn Clark Evans Rivers Campbell Pritchard	I	TD 0 9 5 4 4 4 3 2 2 1 1	Ru 0 9 0 0 4 1 3 0 2 0 0	Pa 0 0 5 4 0 3 0 2 0 1 1	Rt 0 0 0 0 0 0 0 0 0 0 0 0 0 0 0 0 0 0 0	PAT 29/29 0/0 0/0 0/0 0/0 0/0 0/0 0/0 0/0	30)))))))	FG //37 0/0 0/0 0/0 0/0 0/0 0/0 0/0 0/0 0/0 0/	S 0 0 0 0 0 0 0 0 0 0 0 0 0	PTS 119 54 32 28 24 24 18 12 12 6 6	KICKOFF Milburn By'not'e D. Russe Campbel Clark Carswell Evans Swann BRONCO OPPONE	III S NTS	JKNS	1-19		54 10 152 139 1-29	93 45 05 24 34 0 6 16 23 96		40 41 34 11 20 0 6 16 41 62	TD 0 0 0 0 0 0 0 0 0 0
D. Russel Tillman Broncos Opponen 2-pt. Con	S NTS	1 37 43	0 0 19 12	1 1 18 28	0 0 0 3	0/0 0/0 29/29 35/3))) 30 j 31	0/0 0/0 / 37 / 37	0 0 0	6 6 347 396	Elam OPPONE ELAM: (2 (26G,330 (42G) (3 (28G,450	25G, 4 6,37G, 5G,50	,43Ñ) B) (34	() (49N, G,33G,4	,29G) 54G,2	5G) (27G,3	13 N, 28G 32G) (4		1/3 0/2 29G)
04000.		7.0	<u> </u>	щ с о	14/		- 0.5			h h	OPPONE	NTS:	(27G)	, (39G) (4	42G,33	3G) (3	36G. 2	28G) (3	37G.	

SACKS: Fletcher 7.0, Dronett 6.0, Washington 2.5, Hasselbach 2.0, Mecklenburg 1.5, Alexander 1.0, Bradford 1.0, Robinson 1.0, D. Smith 1.0, BRONCOS 23.0, OPPONENTS 55.0

PASSING Elway Millen	Att. 494 131	Comp. 307 81	Yds. 3490 893	Comp.% 62.1 61.8	Yd./Att. 7.06 6.82	TD 16	TD% 3.2 1.5	Int 10 3	Int% 2.0 2.3	LG 63 76	Sack/Lost 46/303 9/63	Rating 85.7 77.6
Rivers Broncos Opponents	626 568	388 322	4383 4296	0.0 62.0 56.7	0.00 7.00 7.56	0 18 28	0.0 2.9 4.9	0 13 12	0.0 2.1 2.1	76 75t	0/0 55/366 23/141	39.6 83.8 88.5

(266,436) (326,336) (366, 286) (376, 366,426) (27N,196) (226,336,376, 266,446) (436,456) (356,186) (56N,196) (1436,326,51N) (226,376,266,476,306,286) () (266,484,328,376,406)

1993 FINAL STATISTICS (9-7)											
Hea	d Coach: Wade Phillips	AFC West: 3	Brd Home Stadium: I	Mile High Stadium	1						
Date	Opponent at New York Jets San Diego at Kansas City Indianapolis at Green Bay L.A. Raiders Seattle at Cleveland Minnesota Pittsburch	Attendance 68,130 75,074 78,453 74,953 58,943 75,712 73,644 77,818 67,329 74,840	RUSHING Bernstine Delpino Milburn Elway Rivers Rouen Maddox BRONCOS OPPONENTS	No. Yds. 223 816 131 445 52 231 44 153 15 50 1 0 2 -2 468 1693 397 1418	3.7 24 4 3.4 18 8 4.4 26 0 3.5 18 0 3.3 14 1 0.0 0 0 0 -1.0 -1 0 3.6 26 13						
Nov 28 W 17-9 Dec 5 L 10-13 Dec 12 W 27-21 Dec 18 W 13-3 Dec 26 L 10-17 Jan 2 L 30-33 TEAM STATISTICS	at Seattle at San Diego Kansas City at Chicago Tampa Bay at L.A. Raiders (OT)	74,840 57,812 60,233 75,822 53,056 73,434 66,904	RECEIVING Sharpe Russell Bernstine Milburn V. Johnson Marshall Delpino	No. Yds. 81 995 44 719 44 372 38 300 36 517 28 360 26 195	12.3 63 9 16.3 43 3 18.5 41 0 7.9 50 3 14.4 56 5 12.9 40 2 7.5 25 0						
TOTAL FIRST DOWNS Rushing Passing Penalty 3RD DOWN: MADE/ATT 3rd Down Pct. 4TH DOWN: MADE/ATT 4th Down Pct.	327 105 187 35 98/225 43.6 2/11 18.2	280 86 181 13 71/215 33.0 8/17 47.1 28:37	R. Johnson Tillman Kimbrough Rivers K. Taylor Wyman BRONCOS OPPONENTS	20 243 17 193 8 79 6 59 1 28 1 1 350 4061 314 3969	3 11.4 30 2 9.9 16 0 9.8 17 1 8 28.0 28 0 1.0 1t 1 11.6 63 27						
POSSESSION AVG. TOTAL NET YARDS AVg. Per Game Total Plays Avg. Per Play NET YARDS RUSHING AVg. Per Game Total Rushes NET YARDS PASSING Avg. Per Game Sacked/Yards Lost Gross Yards Att./Completions Completion Pct. Had Intercepted PUNTS/AVERAGE	31:23 5461 341.3 1060 5.2 1693 105.8 468 3768 235.5 39/293 4061 553/350 63.3 10	26.37 5149 321.8 1005 5.1 1418 88.6 397 3731 233.2 46/238 3969 562/314 55.9 18	INTERCEPTIONS Smith Braxton Atwater Dronett Lang Croel F. Robinson Wyman Bradford Dimry Hall BRONCOS OPPONENTS	No. Yds. 3 57 3 37 2 81 2 13 2 4 1 22 1 19 1 00 1 00 18 236 10 79	190 36 0 123 25 0 40.5 68 0 6.5 7 0 2.0 4 0 2.2.0 22t 1 13.0 13 0 9.0 9 0 0.0 0 0 0.0 0 0						
NET PUNTING AVG. PENALTIES/YARDS FUMBLES/BALL LOST TOUCHDOWNS Rushing Passing Returns	68/37.1 112/822 29/18 42 13 27 2	81/36.0 128/1019 27/13 27 6 21	PUNTING NO. Rouen 67 TEAM 68 OPPONENTS 81 PUNT RETURNS Milburn Bradford	3017 45.0 37 3017 44.4 37 3541 43.7 36 No. FC Y	'.1 8 17 62 1						
SCORE BY PERIODS 1 BRONCOS 66 OPPONENTS 53	2 3 4 147 91 69 82 62 84	OT Total 0 373 3 284	BRONCOS OPPONENTS	41 11 4 33 8 3	425 10.4 54 0 337 10.2 37 0						
SCORING TD Ru Elam 0 0 Sharpe 9 0 Delpino 8 8 V. Johnson 5 0 Bernstine 4 4 Russell 4 0 Milburn 3 0	0 0 41/42 26/ 9 0 0/0 0 0 0 0/0 0 5 0 0/0 0 0 0 0/0 0 3 1 0/0 0	FG S PTS /35 0 119 0/0 0 54 0/0 0 48 0/0 0 30 0/0 0 24 0/0 0 24 0/0 0 18	RUCKOFF RETURNS RUSSEII Milburn Delpino Meeks Sharpe BRONCOS OPPONENTS	No. Yds. 18 374 12 188 7 146 1 0 39 717 63 1119	20.8 49 0 3 15.7 26 0 5 20.9 49 0 9.0 9 0 0 0.0 0 0						
Rivers 2 1 Marshall 2 0 Tillman 2 0 Croel 1 0 R. Johnson 1 0 Wyman 1 0 BRONCOS 42 13	1 0 0/0 0 2 0 0/0 0 2 0 0/0 0 0 1 0/0 0 1 0 0/0 0 1 0 0/0 0 27 2 41/42 26/	0/0 1 14 0/0 0 12 0/0 0 12 0/0 0 12 0/0 0 6 0/0 0 6 0/0 0 6 /35 1 373	FIELD GOALS Elam OPPONENTS ELAM: (28G,30G,30G,40G,42N) (25G,40N) (30G,42N) (30G,42N) (52G,40N) (52G,42N) (52G,24G,27G,40N)	0/0 11/12 1/1 8/8 41G) (20G,54G) () ((22G,38G) (26B,530	G) (48G,27G,28G)						
OPPONENTS 27 6	21 0 27/27 31/	/36 1 284	(52G,24G,27G,40N)		,						

SACKS: Fletcher 13.5, Mecklenburg 9.0, Dronett 7.0, Croel 5.0, J. Robinson 3.5, Kragen 3.0, Wyman 2.0, Atwater 1.0, Oshodin 1.0, Williams 1.0, BRONCOS 46.0, OPPONENTS 39.0

OPPONENTS: (22G,43G) (30G) (34G,41,52G, 44G,20G) (28G,28G) (28G,32G,21G) (32G,49G, 53G) (53G) (49N) (25G,19G,35G,43G) (37G, 38G) () (56N,47N,27G,34G) (44N) (31G) (48G,41N) (43G,50G,39G,47G)

PASSING	Att.	Comp.	Yds.	Comp.%	Yd./Att.	TD	TD%	Int	Int%	LG	Sack/Lost	Rating
Elway	551	348	4030	63.2	7.31	25	4.5	10	1.8	63	39/293	92.8
Maddox	1	1	1	100.0	1.00	1	100.0	0	0.0	1t	0/0	118.8
Marshall	1	1	30	100.0	30.00	1	100.0	0	0.0	30t	0/0	158.3
BRONCOS	553	350	4061	63.3	7.34	27	4.9	10	1.8	63	39/293	94.2
ODDONENTS	562	31/	3060	55.0	7.06	21	3 7	19	3 2	7/11	46/238	77.2

93 DEFENSIVE STATS

	(based on coaches' film review)											
	TΤ	UT	Α	S-YDS	I-YDS	PD	FF	FR				
1 Atwater	141	80	61	1-1	2-81	12	2	0				
2 Wyman	133	91	42	2-9	1-0	4	0	1				
3 Braxton	111	79	32	0-0	3-37	19	2	2				
4 Croel	110	79	31	5-30	1-22	6	1	2				
5 Mecklenburg		82	17	9-60	0-0	4	1	2				
Fletcher	99	62	37	13.5-75.5	0-0	3	3	1				
7 D. Smith	96	54	42	0-0	3-57	15	1	0				
8 Hall	70	34	36	0-0	1-0	5	0	0				
9 Kragen	65	43	22	3-10	0-0	3	0	1				
10 Lang	64	42	22	0-0	2-4	12	0	0				
11 Dimry	51	30	21	0-0	1-0	11	0	0				
12 Dronett	49	32	17	7-24	2-13	5	1	0				
13 F. Robinson	40	26	14	0-0	1-13	8	0	0				
14 D. Williams	37	18	19	1-6	0-0	2	0	1				
15 Oshodin	36	21	15	1-5	0-0	2	1	0				
16 Bradford	13	10	3	0-0	1-0	6	0	0				
J. Robinson	13	7	6	3.5-17.5	0-0	1	1	0				
18 Alexander	10	8	2	0-0	0-0	0	0	0				
19 R. Jones	6	4	2	0-0	0-0	2	0	0				
Drozdov	6	3	3	0-0	0-0	0	0	0				
21 Taylor	3	3	0	0-0	0-0	. 1	0	0				
TOTAL	1,252	808	444	46-238	18-227	121	13	10				

1993 GAI	VIES	SIARIED	
OFFENSE -	—— I	DEFENSE	
QB Elway, John	16	DE Dronett, Shane	16
RB Bernstein, Rod	14	DE Oshodin, Willie	5
RB Delpino, Robert	5	DE Williams, Dan	11
RB Milburn, Glyn	1	NT Drozdov, Darren	2
RB Rivers, Reggie	2	NT Kragan, Greg	14
WR Johnson, Vance	8	LB Croel, Mike	16
WR Marshall, Arthur	9	LB Fletcher, Simon	16
WR Russell, Derek	12	LB Mecklenburg, Karl	16
WR Tillman, Cedric	3	LB Wyman, Dave	16
TE Evans, Jerry	2	CB Bradford, Ronnie	3
TE Johnson, Reggie	12	CB Braxton, Tyrone	16
TE Sharpe, Shannon	12	CB Dimry, Charles	11
C Kartz, Keith	11	CB Robinson, Frank	2
T Freeman, Russell	14	S Atwater, Steve	16
T Maggs, Don	2	S Hall, Darryl	2
T Zimmerman, Gary	16	S Smith, Dennis	14
G Habib, Brian	16		
G Melander, Jon	6		
G/C Widell, Dave	15		

1993 COACHES

Wade Phillips (Head Coach), Vernon Banks (Strength & Conditioning), Barney Chavous (Defensive Line Asst./Strength & Conditioning Asst.), Jim Fassel (Asst. Head Coach/Offensive Coordinator), Mo Forte (Wide Receivers), Bishop Harris (Running Backs), John Levra (Offensive Line), Al Reynolds (Asst. Defensive Backs/Quality Control), Harold Richardson (Special Asst. to the Head Coach/Offense), Richard Smith (Special Teams/Linebackers), Ernie Stautner (Defensive Line), Les Steckel (Tight Ends), Charlie Waters (Defensive Coordinator/Defensive Backs), John Paul Young (Linebackers).

1993 LEADERS / RANKINGS

AFC NFL

INDIVIDUAL	PLAYERNO.	RANK	RANK	NFL LEADERNO.
Points	Elam	4	7	Jaeger (LAR) 132
Rushing Yards	Bernstine 816	6	14	Smith (DAL) 1,486
Passing Yards	Elway4,030	1	1	Elway (DEN) 4,030
Passer Rating	Elway92.8	- 1	3	Young (SF) 101.5
Receiving Yards	Sharpe	5	10	Rice (SF)1,503
Receptions	Sharpe	3	8	Sharpe (GB)112
Interceptions	Braxton/Smith 3	7t	7t	Odomes (BUF)9
Sacks	Fletcher	3	3	Smith (KC)
		AFC	NFL	
OFFENSE		RANK	RANK	NFL LEADERNO.
Points Per Game		1	3	San Francisco29.6
Total Yards Per G	ame	3	5	San Francisco402.2
Yards Per Play .		3	5t	San Francisco 6.3
Rushing Yards Pe	er Game	9	18	New York Giants138.1
Net Passing Yard	s Per Game235.5	3	4	San Francisco268.9
		AFC	NFL	
DEFENSE		RANK	RANK	NFL LEADERNO.
	17.8	5	10	New York Giants12.8
Total Yards Per G	ame	10	19	Minnesota
Varde Dar Dlay		12t	20t	Green Bay 4.5
raius i ti i iay .				
	er Game	4	4	Houston

Pro Bowl (5): S Steve Atwater, QB John Elway, LB Karl Mecklenburg, TE Shannon Sharpe, S Dennis Smith. AP All-Pro (3): QB John Elway (second team), TE Shannon Sharpe (first team), T Gary Zimmerman (second team). NFLPA AFC MVP: QB John Elway.

1993	NFL	<u>.</u> S	TAI	NDIN	1GS	
AFC EAST Team *yz-Buffalo Miami New York Jets New England Indianapolis	W 12 9 8 5 4	L 4 7 8 11	T 0 0 0 0	Pct .750 .563 .500 .313 .250	PF 329 349 270 238 189	PA 242 351 247 286 378
AFC CENTRAL Team yz-Houston x-Pittsburgh Cleveland Cincinnati	W 12 9 7 3	L 4 7 9 13	T 0 0 0	Pct .750 .563 .438 .188	PF 368 308 304 187	PA 238 281 307 319
AFC WEST Team y-Kansas City x-L.A. Raiders x-Denver San Diego Seattle	W 11 10 9 8 6	L 5 6 7 8 10	T 0 0 0	Pct .688 .625 .563 .500 .375	PF 328 306 373 322 280	PA 291 326 284 290 314
NFC EAST Team *yz-Dallas x-New York Giants Philadelphia Phoenix Washington	W 12 11 8 7 4	L 4 5 8 9 12	T 0 0 0 0	Pct .750 .688 .500 .438 .250	PF 376 288 293 326 230	PA 229 205 315 269 345
NFC CENTRAL Team y-Detroit x-Minnesota x-Green Bay Chicago Tampa Bay	W 10 9 9 7 5	L 6 7 7 9	T 0 0 0 0	Pct .625 .563 .563 .438 .313	PF 298 277 340 234 237	PA 292 290 282 230 376
NFC WEST Team yz-San Francisco New Orleans Atlanta L.A. Rams x-Playoffs; y-	W 10 8 6 5	L 6 8 10 11	T 0 0 0	Pct .625 .500 .375 .313	PF 473 317 316 221	PA 295 343 385 367

WILD CARD PLAYOFF GAMES

1/8 - at Kansas City 27, Pittsburgh 24 (OT) 1/8 - Green Bay 28, at Detroit 24

1/9 - at Los Angeles Raiders 42, Denver 24

1/9 - at New York Giants 17, Minnesota 10

DIVISIONAL PLAYOFF GAMES

1/15 – at Buffalo 29, Los Angeles Raiders 23 1/15 - at San Francisco 44, New York Giants 3 1/16 - Kansas City 28, at Houston 20 1/16 - at Dallas 27, Green Bay 17

CONFERENCE CHAMPIONSHIPS

1/23 - at Buffalo 30, Kansas City 13 1/23 - at Dallas 38, San Francisco 21

SUPER BOWL XXVIII (ATLANTA)

1/30 - Dallas 30, Buffalo 13

11 10 TD

16 21 TD

TD

0

TD

50+ 0/0

0/1 3/5

BRONCOS

92 DEFENSIVE STATS

0-0 0 0

0-0 0 0 0

0-0 0 0 0

0-0

0-0

1.354 826 528 48.5-337 15-210 105 20 16

	(based on coaches' film review)												
		TT	UT	Α	S-YDS	I-YDS	PD	FF	FR				
1	Brooks	167	106	61	0-0	1-17	2	3	2				
2	Atwater	152	76	76	1-10	2-22	12	2	3				
3	D. Smith	127	72	55	0-0	4-10	12	0	2				
4	Mecklenburg	115	80	35	7.5-46	0-0	4	2	0				
5	Croel	101	70	31	5-42	0-0	4	2	1				
	Kragen	101	65	36	5.5-41	0-0	3	2	0				
7	Fletcher	100	64	36	16-97	0-0	9	5	0				
8	Braxton	97	53	44	0-0	2-54	16	0	0				
9	Dimry	56	43	13	0-0	1-2	13	0	0				
	Henderson	56	43	13	0-0	4-79	10	1	0				
11	Lang	49	31	18	1-10	1-26	8	1	1				
	Dronett	49	27	22	6.5-32	0-0	5	1	2				
	Walker	49	20	29	1.5-15	0-0	1	0	2				
14	Sochia	39	24	15	1.5-11	0-0	0	0	0				
	Traylor	39	21	18	1-14	0-0	1	1	0				
16	Montgomery	29	13	16	0-0	0-0	2	0	1				
17	Mills	22	14	8	2-19	0-0	3	0	2				

3 2

2

2 0

0

18 Granby

20 Geater

19 Robinson

TOTAL

1992 G#	MES	STARTED	
OFFENSE -	D	EFENSE —	
QB Elway, John	12	DE Dronett, Shane	2
QB Maddox, Tommy	4	DE Sochia, Brian	13 15
RB Green, Gaston	13	DE Walker, Kenny	15
RB Lewis, Greg	2	NT Kragen, Greg	16
RB Smith, Sammy	1	LB Brooks, Michael	14
FB Jones, Victor	1	LB Croel, Mike	16
FB Perryman, Robert	1	LB Fletcher, Simon	16
FB Rivers, Reggie	3	LB Mecklenburg, Karl	16
WR Jackson, Mark	13	LB Traylor, Keith	
WR Johnson, Vance	7	CB Braxton, Tyrone	16 3 13
WR Marshall, Arthur	1	CB Dimry, Charles	
WR Russell, Derek	6	CB Henderson, Wymon	11
WR Tillman, Cedric	1	CB Lang, Le-Lo	
TE Johnson, Reggie	7	S Atwater, Steve	15
TE Kay, Clarence	13	S Granby, John	
TE Sharpe, Shannon	11	S Montgomery, Alton	47
C Kartz, Keith	15	S Smith, Dennis	16
C Widell, Dave	1		
T Freeman, Russell	16 16		
T Lanier, Ken G Davidson, Jeff	16		
G Widell, Doug	16		
a wideli, Doug	10		

1992 COACHES

Dan Reeves (Head Coach), Marvin Bass (Special Assistant), Raymond Berry (Quarterbacks), Barney Chavous (Defensive Assistant), Joe DeCamillis (Defensive Quality Control), Mo Forte (Running Backs), George Henshaw (Offensive Coordinator/Wide Receivers), Pete Mangurian (Offensive Line), Al Miller (Strength/Conditioning), Mike Nolan (Linebackers), Wade Phillips (Defensive Coordinator), Harold Richardson (Tight Ends/Special Teams), Ernie Stautner (Defensive Line). Charlie Waters (Defensive Backs).

1992 LEADERS / RANKINGS

INDIVIDUAL Points Rushing Yards Passing Yards Passer Rating Receiving Yards Receptions Interceptions	PLAYER .NO. Treadwell .88 Green .648 Elway 2,242 Elway .65.7 Jackson .745 Sharpe .53 Henderson/Smith .4	8t 10 8 8 14 14 5t	NFL RANK 17t 20 18 20 26 34t 10t	NFL LEADER NO Stoyanovich (MIA) 12: Smith (DAL) 1,71: Marino (MIA) 4,11! Young (SF) 107: Sharpe (GB) 1,46: Sharpe (GB) 100:
Sacks	Fletcher16	2	4	Jones (BUF)
Points Per Game Total Yards Per G Yards Per Play . Rushing Yards Pe		AFC RANK 9 8 7t 13 6	NFL RANK 22 21 17t 25 19	NFL LEADER .NO San Francisco .26.4 San Francisco .387.4 San Francisco .6.5 Buffalo .152.4 San Francisco .253.4
Points Per Game Total Yards Per G Yards Per Play . Rushing Yards Pe		AFC RANK 12 13 11t 12 11	NFL RANK 19 22 16t 23 14	NFL LEADER .NO New Orleans .12.1 Dallas .245. New Orleans .4.3 Dallas .77.3 Kansas City .158.4

Pro Bowl (3): S Steve Atwater, LB Michael Brooks, TE Shannon Sharpe. AP All-Pro (2): S Steve Atwater (first team), DT Greg Kragen (second

1992	NF	L S	TA	NDI	NGS	
AFC EAST Team yz-Miami x-Buffalo Indianapolis New York Jets New England	W 11 11 9 4 2	L 5 5 7 12 14	T 0 0 0 0	Pct .688 .688 .563 .250 .125	PF 340 381 216 220 205	PA 281 283 302 315 363
AFC CENTRAL Team *yz-Pittsburgh x-Houston Cleveland Cincinnati	W 11 10 7 5	L 5 6 9	T 0 0 0	Pct .688 .625 .438 .313	PF 299 352 272 274	PA 225 258 275 364
AFC WEST Team y-San Diego x-Kansas City Denver L.A. Raiders Seattle	W 11 10 8 7 2	L 5 6 8 9	T 0 0 0	Pct .688 .625 .500 .438 .125	PF 335 348 262 249 140	PA 241 282 329 281 312
NFC EAST Team yz-Dallas x-Philadelphia x-Washington New York Giants Phoenix	W 13 11 9 6	L 3 5 7 10 12	T 0 0 0 0	Pct .813 .688 .563 .375 .250	PF 409 354 300 306 243	PA 243 245 255 367 332
NFC CENTRAL Team y-Minnesota Green Bay Tampa Bay Chicago Detroit	W 11 9 5 5	L 5 7 11 11	T 0 0 0 0	Pct .688 .563 .313 .313	PF 374 276 267 295 273	PA 249 296 365 361 332
NFC WEST Team *yz-San Francisco x-New Orleans Atlanta L.A. Rams	12 6 6	L 2 4 10 10	T 0 0 0	Pct .875 .750 .375 .375	PF 431 330 327 313	PA 236 202 414 383

x - Playoffs; y - Division Title; z - First-round Bye; * - Home-field Advantage

WILD CARD PLAYOFF GAMES

1/2 - at San Diego 17, Kansas City 0 1/2 - Washington 24, at Minnesota 7 1/3 - at Buffalo 41, Houston 38 (OT) 1/3 - Philadelphia 36, at New Orleans 20

DIVISIONAL PLAYOFF GAMES

1/9 - Buffalo 24, at Pittsburgh 3 1/9 - at San Francisco 20, Washington 13 1/10 - at Miami 31, San Diego 0 1/10 - at Dallas 34, Philadelphia 10

CONFERENCE CHAMPIONSHIPS

1/17 - Buffalo 29, at Miami 10 1/17 - Dallas 30, at San Francisco 20

SUPER BOWL XXVII (PASADENA, CALIF.)

1/31 - Dallas 52, Buffalo 17

FINAL **TATISTICS**

	Head Coach: Dan Reeves							s A	AFC West: 3rd Home Stadium:				lium: 1	Mile High Stadium					_
Date Sept 6 Sept 13 Sept 20 Sept 27 Oct 4 Oct 12 Oct 18 Oct 25 Nov 8 Nov 15 Nov 22 Nov 30 Dec 6 Dec 12 Dec 20	W-L W W U W U W U U W	Scori 17-1: 21-1: 0-3: 12-1: 3-3: 27-2: 21-2- 27-1: 0-2: 13-1: 27-3: 17-2: 10-1	3 3 0 9 4 1 1 4 6 3 1 7	Oppoi L.A. F San D at Phi at Cle Kansa at Wa Houst at Sar New \ New \ at L.A at Sea Dallass Seattl	laider lego ladel velan s City shing on Dieg ork C ork C tork C	phia d y yton jo Jets Giants ders		Att	75 72 65 75 75 50 74 71 71	lance 5,418 4,367 5,833 8,064 5,629 6,371 4,827 3,576 4,678 0,011 1,612 4,946 1,740 2,570	GR LESS N N N R J S B O	IUSHING ireen ivers ewis lway loore flarshall floore fladdox i. Johnson ackson erryman harpe RONCOS IPPONENTS			No. 161 74 73 34 23 11 8 9 2 3 3 2 403 489 No.	Yds. 648 282 268 94 94 56 39 20 7 -1 -1 -6 1500 1963 Yds.	Avg. 4.0 3.8 3.7 2.8 4.1 5.1 4.9 2.2 3.5 -0.3 -0.3 -3.0 Avg.	Long 67t 48 22 9 15 16 11 11 8 1 1 -3 67 37 Long	
Gross Y Att./Cor Comple	N: MADE VI PCI. N: MADE VI PCI. N: MADE VI PCI. ON AVG. T YARDS T YARDS T Play S RUSHI F Game USHES S PASSI F Game Yards Lo Yards Lo Yards T GENE VARDS WALL TO THE TO THE TO THE	ING NG St	2	at Kar	sas (67// 3 5 5 4 4 27 11 5 2 18 552/3 3 473/5 5 85/4 85/5 98/98/	32.2 5/11 45.5 3:14 430 76.9 928 4.8 500 933.8 403 930 33.1 382 312 2258 54.5 29 43.6		8: 50 462 78 78 96	0pp 283 105 22 1/222 5/13 38.5 5 3317.7 1001 5 5/13 3120 195.0 (7317 3437 2/268 5/43.3 3/6/71	SJAMVTRAGKLJPYDBO IIHDBALBDBO PHR	harpe ackson ivers larshall Johnson illman illman illman illman illmsell Johnson ireen ay ewis oones erryman oung o. Widell RONCOS PPONENTS VIERCEPTIONS lenderson I. Smith raxton twater ang rooks ilmry RONCOS PPONENTS UTING loran ilmry loran twater ang twater ang traxton twater ang twater arater	No. 377 255 12		348 445 26 24 12 11 10 10 7 4 3 2 1 1 1 258 8 No. 4 4 2 2 1 1 1 1 1 5 2 9 4 1 1 1 1 1 1 1 1 1 1 1 1 1 1 1 1 1 1	640 745 7449 493 294 211 140 295 630 17 15 11 17 73 312 23 437 79 10 54 22 210 557 840 22 210 533,343 73 740 840 840 840 840 840 840 840 840 840 8	12.1 15.5 19.0 19.0 12.3 17.6 11.7 13.9 7.5 5.7 7.5 11.0 12.8 8.0 7.5 7.5 11.0 12.8 8.0 12.8 8.0 12.8 12.8 12.8 12.8 12.6 11.0 12.8 12.8 12.8 12.8 12.8 12.8 13.8 14.0 14.0 15.0 16.0 16.0 17.0 17.0 17.0 17.0 17.0 17.0 17.0 17	555 51t7 37 80t0 81t1 22 48 33 15 16 9 9 11 -7 87 46t 69 17 22 26 46 17 22 46t 69 17 24 45 55 45 55 46 55 46 56 57 46 57 46 57 46 57 46 57 46 57 47 48 57 48 57 48 57 57 57 57 57 57 57 57 57 57 57 57 57	
Passing Returns			1	2		3	16 2 4	0.	Т	21 4 Total	D B 0	aluiso Roncos Pponents	10 85 78	467 3705 3380	46.7 43.6 43.3	40.7 37.7 36.2	1 6 10	2 67 14 67 19 73	
BRONCOS OPPONEN	TS		61 51	40 121		63 74	98 80 -	;	0	262 329	N D	UNT RETURNS Marshall Jimry RONCOS	•	No. 33 1 34	0	4	Avg 10. 4. 10.	6 47 0 4	
SCORING Treadwell Jackson Lewis Rivers Elway Green V. Johnson Sharpe Brooks Hendersor R. Johnso Marshall Tillman Daluiso	1	TD 0 8 4 4 2 2 2 1 1 1 1 1 0 0 0 0 0 0 0 0 0 0 0 0	Ru 0 0 4 3 2 2 0 0 0 0 0 0 0 0 0 0 0 0 0 0 0 0 0	Pa 0 8 0 1 0 0 2 2 0 0 1 1 1 1 0 0 0 0 0 0 0 0	Rt 0 0 0 0 0 0 0 1 1 0 0 0 0 0 0 0 0 0 0	PA 28/2 0/ 0/ 0/ 0/ 0/ 0/ 0/ 0/ 0/		FG 20/24 0/0 0/0 0/0 0/0 0/0 0/0 0/0 0/0 0/0 0/	\$ 0 0 0 0 0 0 0 0 0 0 0 0 0 0 0 0 0 0 0	88 48 24 24 12 12 12 12 6 6 6 6	0 K N N R G R R S O T B	PPONENTS ICKOFF RETUI Ontgomery Iarshall ussell ireen Iobinson I. Johnson I. Smith liver raylor RONCOS IPPONENTS IELD GOALS	RNS	39		382 Yds. 466 132 154 76 89 47 31 20 13 1028 254	9. Avg. 22.2 16.5 22.0 15.2 22.3 23.5 15.5 20.0 13.0 20.2 19.5		
SACKS: Flo 5.0, Mills	etcher 16	29 35 6.0, Med hia 1.5	11 10 kler Wa	16 21 aburg 7. alker 1.5	2 4 5, Dr	28/2 35/3 onett 6	6.5, K	20/25 28/38 (ragen lang 1.)	0 0 5.5, 0, T	329 Croel	T D B	readwell Paluiso PRONCOS PPPONENTS		1/1 0/0 1/1 1/1 1/1	9/1 9/1 0, 9/1 7 ,	0 6 0 6	5/8)/0 5/8	4/5 0/0 4/5 3/8	•

SACKS: Fletcher 16.0, Mecklenburg 7.5, Dronett 6.5, Kragen 5.5, Croel 5.0, Mills 2.0, Sochia 1.5, Walker 1.5, Atwater 1.0, Lang 1.0, Traylor 1.0, Holmes 0.5, BRONCOS 50.0, OPPONENTS 52.0

55.1 54.5 50.0 0.0 PASSING Comp. Yd./Att. TD Int% LG Sack/Lost Rating 174 66 17 0 Elway Maddox 316 121 34 2242 757 232 0 7.09 6.26 10 3.2 80t 38 40 36/272 10/60 65.7 56.4 4.1 35.4 39.6 Moore 6.82 6/50 Lewis 0.0 0.0 0.0 Marshall 100.0 **54.5** 81.00 **7.00** 100.0 0.0 **6.1** 81t **81t** 0/0 **52/382** 158.3 **62.4** BRONCOS 473 258 3312 16 29 3 4 OPPONENTS 462 268 3437 58.0 7.44 21 4.5 3.2 72

TREADWELL: (39G) () (49N,33N) 23G,32G,20G) (41G, 22G,31B) (38G) (45G,28G) () (37G,23G) (25G,46G) (23B) (28G,36G) () (26G) (30G) (27G,19G)

(27G,19G,52N,40B,36G) (30G,38G) (51G,46N) (30G,33G,33N,32G) (53G,32N) (29G,25G) (34G,36G), ()

TATISTICS FINAL

Head Coach: Dan Reeves AFC West: 1st Home Stadium: Mile High Stadium

Sept W				Hea	d Coa	ch: [Dan R	eeves	AF	C	West:	1st	Home Star	dium: I	VIIIe Hi	gh Sta	dium			
Dec 2	Sept 1 Sept 8 Sept 15 Sept 22 Sept 29 Oct 6 Oct 20 Oct 27 Nov 3 Nov 10 Nov 17 Nov 24 Dec 1	W L W W L W W L W	45- 13- 16- 27- 13 14- 19- 9 20- 16- 24- 10- 20	14 16 10 19 3-6 42 16 3-6 13 17 20 13	Cincinat L.A. Seattl San E at Minat Ho Kansa at Ne Pittsb L.A. F at Kan at Sea New I	nnati A. Rai Ie Diego nneso ustor as Cit w En Durgh Raide nsas attle Engla	ota n by gland rs City		Atte	72 48 74 73 55 59 75 43 70 75 74 60 67	,855 ,569 ,152 ,258 ,031 ,145 ,866 ,994 ,973 ,896 ,661 ,430		Green Lewis Elway Sewell Perryman Humphrey Jackson Sharpe Kubiak Horan Rivers BRONCOS		;	261 99 555 50 21 11 2 1 3 2 2 505	1037 376 255 211 45 33 18 15 11 9	4.0 3.8 4.6 4.2 2.1 3.0 9.0 15.0 3.7 4.5 2.5 4.0	63t 27 17t 26 6 7 21 15 12 9 3 63t	4 4 6 2 0 0 0 0 0 0 0 0
Total Rushes	Dec 15 Dec 22 TEAM STA TOTAL FIF Rushing Passing Penalty 3RD DOW 3rd Dov 4TH DOW 4th Dow POSSESS TOTAL NE Avg. Pe Total PI Avg. Pe NET YARE	W W W ATISTICS RST DOV G IV: MAD WN PCt. IV: MAD WN PCt. ION AV(IT YARD FOR Game lays FOR GAME ST GAME	24- 17- S WNS DE/ATT E/ATT G.	19 14 T	Phoe	nix	92/2 4 8, 5 31 50 31 10	284 117 150 17 223 1.3 /14 7.1 :36)12 3.3)12 5.0)15		74 51 64	,098 ,449 Opp 242 81 147 14 1/206 31.1 7/17 41.2 28:24 4549 939 4.8 1794		Young Sewell Jackson Sharpe Russell V. Johnson Perryman Nattiel Green Kay R. Johnson Lewis Elway B. Johnson BRONCOS OPPONENTS			44 38 33 22 21 21 17 16 13 11 6 2 1 1 246 246	629 436 603 322 317 208 171 288 78 139 73 9 24 13 3310 3101	14.3 11.5 18.3 14.6 15.1 9.9 10.1 18.0 6.0 12.6 12.2 4.5 24.0 13.0 13.5 12.6	52t 60 71 37 40 22 24 70t 13 32 31 7 24 13 71 63	2 1 1 1 3 0 2 0 0 1 0 0 0 1 1 1 1 1 2 1 1 1 1 1 1
BRONCOS	Total Ri NET YARE Avg. Pe Sacked, Gross Y Att./Cor Comple Had Int PUNTS/AV NET PUNTS FENALTIE FUMBLES TOUCHDO Rushing Passing	ushes OS PASS OF Game /Yards L /ards mpletion etion Pct erceptec /ERAGE FING AV S/YARD J WNS G	ost is i.				29 18 46/3 33 459/2 5 74/4 3 94/7	505 997 7.3 313 310 246 3.6 12 1.2 6.4 715 /13		1 52 476 79/	411 2755 72.2 2/346 3101 6/246 51.7 23 /44.5 39.1 6/848 26/10 22 8		Atwater D. Smith Braxton Dimry Henderson Brooks Robbins Lang BRONCOS OPPONENTS PUNTING Horan Elway BRONCOS	No. 72 1 74	Yds. 3012 34 3046	5 4 3 2 2 1 1 23 12 Avg. 41.8 34.0 41.2	104 60 55 35 35 7 35 30 379 101 Net 36.7 4.0 36.4	20.8 12.0 13.8 11.7 26.5 3.5 35.0 30.0 16.5 8.4 TB In	49 39 52t 26t 53 9 35 30 53 43 120 Long 24 71 0 34 24 71	0 0 1 1 0 0 0 0 2 0 B 1
Elway 6	BRONCOS OPPONEN SCORING	S ITS	TD	42 43 Ru	111 77 Pa	Rt	71 49 PA '	80 66 T	6 F G	S	304 235 PTS		V. Johnson Nattiel Clark BRONCOS	NS	24 10 7 41	14 2 17	1 174 2 43 1 67 7 28 4	7. 4. 9.	3 20 3 17 6 18 9 20	0 0 0 0
R. Johnson 1 0 1 0 0/0 0/0 0/6 FIELD GOALS 1-19 20-29 30-39 40-49 50+ Powers 1 0 0 1 0/0 0/0 0/6 FIELD GOALS 1-19 20-29 30-39 40-49 50+ Treadwell 5/5 10/10 9/12 3/9 0/0 Russell 1 0 1 0 0/0 0/0 0/6 6 POPONENTS 2/2 11/13 7/10 7/7 0/1 Sharpe 1 0 1 0 0/0 0/0 0/6 BRONCOS 32 16 13 3 31/32 27/36 0 304 FIELD GOALS 1-19 20-29 30-39 40-49 50+ Treadwell 5/5 10/10 9/12 3/9 0/0 POPONENTS 2/2 11/13 7/10 7/7 0/1 Sharpe 1 0 1 0 0/0 0/0 0/6 BRONCOS 32 16 13 3 31/32 27/36 0 304 FIELD GOALS 1-19 20-29 30-39 40-49 50+ OPPONENTS 2/2 11/13 7/10 7/7 0/1 0/1 0/10 0/10 0/10 0/10 0/	Elway Green Lewis Sewell V. Johnso Nattiel Young Braxton Dimry	n	6 4 4 3 2 2 1 1	6 4 2 0 0 0 0	0 0 0 2 3 2 2 0	0 0 0 0 0 0 1	0// 0// 0// 0// 0// 0// 0//	0 0 0 0 0 0 0	0/0 0/0 0/0 0/0 0/0 0/0 0/0 0/0 0/0 0/0	0 0 0 0 0 0 0 0	36 24 24 24 18 12 12 6 6		KICKOFF RETU Montgomery Russell Clark Lewis Sewell BRONCOS	JRNS		No. 26 7 2 1 1 37	Yds. 488 120 45 20 14 687	Avg. 18.8 17.1 22.5 20.0 14.0 18.6	55 30 29 20 14 55	TD 0 0 0 0 0 0 0 0
	R. Johnso Powers Russell Sharpe BRONCOS OPPONEN SACKS: FI	S ITS letcher	1 1 1 32 22	0 0 0 16 8	1 0 1 1 13 12	0 1 0 0 3 2 Meck	0/0 0/0 0/0 31/3 3 22/2 3	0 0 0 2 2 27 2 27 rg 9.0	0/0 0/0 0/0 0/0 7/36 7/33	0 0 0 0 0 0	6 6 6 304 235		Treadwell OPPONENTS TREADWELL: (34G,23G) (37 18G,47N,34G)	(28G.2)	5/5 2/2 2N,19G) (31 N) 21G, 45ľ	10/ 11/ (22G, (39G, 3	10 9, 13 7, 47G) (17, 30G, 250, 6,48N) (3	(12 (10 G, 25G, G,27G) (G7G.35N	3/9 7/7 35G) 35G,) (47N.2	0/0 0/1 3G)

Kragen 3.5, Mills 3.0, Walker 3.0, Powers 2.0, Atwater 1.0, Sochia 1.0, BRONCOS 52.0, OPPONENTS 46.0

OPPONENTS: (29G,23G,34G,32N) (28G) (41G, 43G,43G, 36G) (49G,25G) (32N) (32G,48G,25G) (20G,17G,25N) (26G,39G,24N) (20G,37N) (19G, 27G)(36G,42G) (23G) (52N,33G,45G,28G,38G)

PASSING	Att.	Comp.	Yds.	Comp.%	Yd./Att.	TD	TD%	Int	Int%	LG	Sack/Lost	Rating
Elway	451	242	3253	53.7	7.21	13	2.9	12	2.7	71	45/305	75.4
Kubiák	5	3	33	60.0	6.60	0	0.0	0	0.0	14	1/8	79.6
Sewell	3	1	24	33.3	8.00	0	0.0	0	0.0	24	0/0	63.2
BRONCOS	459	246	3310	53.6	7.21	13	2.8	12	2.6	71	46/313	75.3
OPPONENTS	476	246	3101	51.7	6.51	12	2.5	23	4.8	63	52/346	60.6

(based on coaches' film review)

						,			
		П	UT	Α	S-YDS	I-YDS	PD	FF	FR
1	Brooks	153	96	57	0-0	2-7	6	0	0
2	Atwater	150	83	67	1-5	5-104	11	1	- 1
3	Mecklenburg		73	57	9-68	0-0	3	1	0
4	D. Smith	110	67	43	0-0	5-60	12	1	- 1
5	Kragen	92	61	31	3.5-16	0-0	2	0	0
	Braxton	92	57	35	1-8	4-55	12	1	- 1
7	Fletcher	89	46	43	13.5-92	0-0	3	2	- 1
8	Croel	84	55	29	10-65	0-0	2	4	0
9	Henderson	82	53	29	0-0	2-53	8	0	0
10	Holmes	44	21	23	5-32	0-0	4	0	0
11	Powers	42	25	17	2-22	0-0	2	0	2
	Dimry	38	21	17	0-0	3-35	17	0	- 1
13	Traylor	31	16	15	0-0	0-0	0	0	0
	Walker	31	16	15	3-23	0-0	0	1	0
	Robbins	29	24	5	0-0	1-35	11	0	0
16	Mills	23	16	7	3-26	0-0	1	1	0
17	Lucas	15	8	7	0-0	0-0	1	0	0
	Sochia	12	10	2	1-6	0-0	0	0	- 1
	Lang	10	4	6	0-0	1-30	4	0	0
	Carreker	6	0	6	0-0	0-0	0	0	0
21	Montgomery	5	3	2	0-0	0-0	0	1	- 1
22	Haliburton	2	0	2	0-0	0-0	0	0	0
23	Kartz	0	0	0	0-0	0-0	0	0	- 1
	Szymanski	0	0	0	0-0	0-0	1	0	0
	TOTALS	1,270	755	515	52-363	23-379	100	13	10

	I//I GAI	VI	SIAKILD	
i	OFFENSE -		EFENSE -	
	QB Elway, John	16	DE Carreker, Alphonso	
	RB Green, Gaston	12	DE Holmes, Ron	14
	RB Lewis, Greg	4	DE Powers, Warren	11
	FB Perryman, Robert	7	DE Sochia, Brian	3
	WR Jackson, Mark	10	DE Walker, Kenny	
	WR Russell, Derek	5	NT Kragen, Greg	16
	WR Sewell, Steve	1	LB Brooks, Michael	14
	WR Young, Michael	13	LB Croel, Mike	1(
	TE Johnson, Reggie	3	LB Fletcher, Simon	16
	TE Kay, Clarence	16	LB Lucas, Tim	3
	TE Sharpe, Shannon	9	LB Mecklenburg, Karl	16
	C Kartz, Keith	16	LB Mills, Jeff	3
	T Davidson, Jeff	14	LB Traylor, Keith	2
	T Hamilton, Darrell	2	CB Braxton, Tyrone	15
	T Lanier, Ken	16	CB Dimry, Charles	
	G Farrell, Sean	4	CB Henderson, Wymon	16
	G Ker, Crawford	10	CB Robbins, Randy	2
	G Widell, Dave	2	S Atwater, Steve	16
	G Widell, Doug	16	S Smith, Dennis	16

1991 COACHES

Dan Reeves (Head Coach), Marvin Bass (Special Assistant), Barney Chavous (Defensive Assistant), Mo Forte (Running Backs), Chan Gailey (Offensive Coordinator/Wide Receivers), George Henshaw (Offensive Line), Earl Leggett (Defensive Line), Pete Mangurian (Tight Ends/Asst. Offensive Line), Al Miller (Strength/Conditioning), Mike Nolan (Linebackers), Wade Phillips (Defensive Coordinator), Harold Richardson (Special Teams), Mike Shanahan (Quarterbacks), Charlie Waters (Defensive Backs),

1991 LEADERS / RANKING

AFC NFL

INDIVIDUAL	PLAYERNO.	RANK	RANK	NFL LEADERNO.
Points	Treadwell112	3	6	Lohmiller (WAS) 149
Rushing Yards	Green1,037	2	6	Smith (DAL) 1,563
Passing Yards	Elway3,253	6	8	Moon (HOU)4,690
Passer Rating	Elway	9	19	Young (SF) 101.8
Receiving Yards	Young629	24	47	Irvin (DAL) 1,523
Receptions	Young44	29t	63t	Jeffries (HOU) 100
Interceptions	Atwater/D. Smith 5	4t	8t	Lott (LAR)
Sacks	Fletcher	2t	4t	Swilling (NO) 17.0
		AFC	NFL	
OFFENSE		RANK	RANK	NFL LEADERNO.
Points Per Game		6	12	Washington30.3
Total Yards Per G	ame	6	12	Buffalo
Yards Per Play .		5t	12t	San Francisco5.9
Rushing Yards Pe	r Game125.9	5	8	Buffalo148.8
Net Passing Yards	s Per Game 187.3	10	17	Houston
		AFC	NFL	
DEFENSE		RANK	RANK	NFL LEADERNO.
	14.7	1	3	New Orleans13.2
Total Yards Per G	ame	1	5	Philadelphia 221.8
Yards Per Play .		1t	4t	Philadelphia3.9
Duching Vordo De	r Game112.1	9	19	Philadelphia
nusilling tarus Pe	11 Gaille 112.1	1	3	Philadelphia150.8

Pro Bowl (5): S Steve Atwater, QB John Elway, RB Gaston Green, LB Karl Mecklenburg, S Dennis Smith. AP All-Pro (1): S Steve Atwater (first team). AP NFL Defensive Rookie of the Year: LB Mike Croel. K.C. 101 Club AFC Coach of the Year: Dan Reeves.

1991	NFL	. s	TAI	NDIN	IGS	
AFC EAST						
Team	W	L	T	Pct	PF	PA
*yz-Buffalo	13	3	0	.813	458	318
x-New York Jets Miami	8 8	8	0	.500 .500	314 343	293 349
New England	6	0 10	0	.375	211	305
Indianapolis	1	15	0	.063	143	381
AFC CENTRAL						
Team	W	L	Ţ	Pct	PF	PA
y-Houston	11	5	0	.688	386	251
Pittsburgh	7 6	9	0	.438 .375	292 293	344 298
Cleveland Cincinnati	3	10 13	0	.375	293	435
	3	10	U	.100	203	400
AFC WEST Team	w	L	т	Pct	PF	PA
vz-Denver	12	4	Ö	.750	304	235
x-Kansas City	10	6	0	.625	322	252
x-L.A. Raiders	9	7	0	.563	298	297
Seattle	7	9	0	.438	276	261
San Diego	4	12	0	.250	274	342
NFC EAST			_			
Team *yz-Washington	W 14	L 2	T 0	Pct .875	PF 485	PA 224
x-Dallas	11	5	0	.688	342	310
Philadelphia	10	6	0	.625	285	244
New York Giants	8	8	Õ	.500	281	297
Phoenix	4	12	0	.250	196	344
NFC CENTRAL						
Team	W	Ļ	Ţ	Pct	PF	PA
yz-Detroit	12	4	0	.750	339	295
x-Chicago	11	5	0	.688	299	269
Minnesota Green Bay	8 4	8 12	0	.500 .250	301 273	306 313
Tampa Bay	3	13	0	.188	199	365
. ,	Ü	10	Ü	.100	155	000
NFC WEST Team	w	L	Т	Pct	PF	PA
v-New Orleans	11	5	0	.688	341	211
x-Atlanta	10	6	Ö	.625	361	338
San Francisco	10	6	Ō	.625	393	239
	3	13	0	.188	234	390

WILD CARD PLAYOFF GAMES

12/28 - at Kansas City 10, L.A. Raiders 6 12/28 - Atlanta 27, at New Orleans 20 12/29 - at Houston 17, New York Jets 10 12/29 - Dallas 17, at Chicago 13

DIVISIONAL PLAYOFF GAMES

1/4 – at Denver 26, Houston 24 1/4 - at Washington 24, Atlanta 7

1/5 - at Buffalo 37, Kansas City 14 1/5 - at Detroit 38, Dallas 6

CONFERENCE CHAMPIONSHIPS

1/12 - at Buffalo 10, Denver 7 1/12 - at Washington 41, Detroit 10

SUPER BOWL XXVI (MINNEAPOLIS)

1/26 - Washington 37, Buffalo 24

Head Coach: Dan Reeves	AFC West: 5th	Home Stadium: Mile High Stadium

			Hea	d Coa	ch: [Dan Re	eves	AF	C V	Vest: 5	5th	Home Sta	adiu	ım: N	/lile Hi	gh Sta	dium				
Date Sept 9 Sept 17 Sept 23 Sept 30 Oct 8 Oct 14 Oct 21 Nov 4 Nov 11 Nov 18 Nov 22 Dec 2	W-L	\$co 9- 24-34-34-3 28-29-17-22-17-22-13- 27-20-12-20-1	14 23 31 29 30 34 17 27 19 16	Oppo at L.A Kansa Seattl at Bu Cleve Pittst at Ind at Mil at Sal Chica at De L.A. F	A. Rai as Cit le (O ffalo land lianaj nneso n Die go (C troit	iders ty T) polis ota go OT)	I		54, 75, 75, 74, 74, 57, 59, 75,	206 277 290 393 814 285 850 331	H N E H S J	RUSHING Humphrey Elway Winder Fratton Ezor Kubiak Gewell Backson Porter BRONCOS DPPONENTS				No. 288 50 42 27 23 9 17 5 1 462 456	187 196	2 8 0 2 1 2 6 8 8 3 2 2	4.2 5.2 2.9 3.0 3.5 5.8 2.7 5.6 3.0 4.1 4.3	37t 21 19 10 15 18 8 16t 3 37t 62t	TD 7 3 2 3 0 0 3 1 0 19 16
Dec 9 Dec 16 Dec 23 Dec 30	U W L W	20- 20- 12- 22-	31 10 17	at Kar San I at Ser Greer	nsas Diego attle	City			74, 64, 55,		J K E	RECEIVING lackson lohnson Kay Bratton				No. 57 54 39 29	92 74 28 27	6 7 2 6	Avg. 16.2 13.8 9.7 9.5	66 49 22 63	TD 4 3 0 1
TEAM STATOTAL FIFT RUSHIN PASSING PENAITY STATE DOWN AT DOWN 4th DOWN POSSESS TOTAL NE	RST DO' g / /N: MAE wn Pct. /N: MAD wn Pct. iION AV	WNS DE/ATT DE/ATT G. DS				3: 1: 1:	.5 14 .0 50 13		84/ 7 5 29	Opp 306 110 181 15 195 43.1 7/12 58.3 9:10 345 34.1	5 N N S F L	Coung Sewell Jumphrey Jattiel Vinder Mobley Sharpe Porter Verhulst Janier JERONCOS DPPONENTS				28 26 24 18 17 8 7 4 3 1 305 284	38 26 15 29 14 4 9 4 1 367	8 2 7 5 1 9 4 3 4	13.8 10.3 6.3 16.5 8.5 5.1 14.1 11.0 4.3 -4.0 12.0 12.9	42 36 26 52t 17 9 33 16 6 -4 66 90	4 0 0 2 0 0 1 0 0 0 15 22
Total PI Avg. Pe NET YARI Avg. Pe Total R NET YARI Avg. Pe Sacked Gross \ Att./Coi Comple	lays er Play DS RUSI er Game ushes DS PASS er Game /Yards L Yards mpletion tercepte	HING SING Lost ns t.				103 5 181 117 44 334 208 46/33 363 527/30 57	35 6.0 72 6.0 6.5 6.5 6.8 8.8 8.8 7.1 9.5 9.5 9.6 9.6 9.6 9.6 9.6 9.6 9.6 9.6 9.6 9.6	4	1 12 3 21 34/ 3 79/	969 5.5 963 22.7 456 382 11.4 289 671 284 59.3 10	H M H H H	NTERCEPTIO Henderson Montgomery Atwater Plummer D. Smith Braxton ang BRONCOS PPONENTS PUNTING Horan		No. 58	Yds. 2575	No. 2 2 2 1 1 1 1 10 18 Avg. 44.4	19 16	1 3 2 6 3 0 5 0 0 0 0 0 0 0 0 0 0	6	49t 24 27 16 13 10 5 49t 39t 120 Long	1
NET PUN PENALTIE FUMBLES TOUCHDO Rushin Passing Returns	TING AV S/YARD S/BALL I DWNS g g S	/G. OS LOST				38 108/7 30/	5.5 75 14 36 19 15	1	05/ 36	35.6 824 5/15 43 16 22 5	6 6 7 8	Elway BRONCOS DPPONENTS PUNT RETUR Clark Johnson Jattiel BRONCOS	INS	1 60 62	37 2612 2565 No. 21 11 1		3 3	7.0 8.5 5.6 /ds. 159 92 5 256	1 7 5 Avç 7. 8. 5. 7.	6 32 4 29 0 5 8 32	1 1 TD 0 0 0
SCORE BY BRONCOS OPPONEN	S	DDS	1 87 60	120 85		3 46 96 1	75 31	OT 3 3		otal 331 374	ı	OPPONENTS (ICKOFF RET	ΓUR	NS	22	No.	Yds		7. Avg.	Long	O TD
SCORING Treadwell Humphrey Jackson Bratton Young Elway Johnson Sewell Nattiel Wattiel Mecklenb	y	TD 0 7 5 4 4 3 3 3 2 2 1	Ru 0 7 1 3 0 3 0 2 0	Pa 0 0 4 1 4 0 3 0 2 0 0 0	Rt 0 0 0 0 0 0 0 0 0 1	PAT 34/36 0/0 0/0 0/0 0/0 0/0 0/0 0/0 0/0 0/0 0/	Ff 25/3	G 4 0 0 0 0 0 0 0 0 0	\$ 0 0 0 0 0 0 0 0 0 0	PTS 109 42 30 24 18 18 18 12 12 8	N E V E H J N N	Clark Montgomery Zor Johnson Winder Bratton Kay Atwater Jackson Mobley Jattiel BRONCOS JPPONENTS				20 14 13 6 4 3 2 1 1 1 66 69	1 126 131	6 4 6 5 7 0 0 8 9 9	25.3 20.4 16.5 21.0 13.8 12.3 5.0 0.0 18.0 9.0 0.0 19.1	75 59 50 39 24 18 7 0 18 9 0 75	0 0 0 0 0 0 0 0
Henderso Sharpe Fletcher TEAM		1 1 0 0	0 0 0 0	0 1 0 0	1 0 0 0	0/0 0/0 0/0 0/0	0/ 0/ 0/ 0/	0 0 0	0 0 1 1	6 6 2 2	(TELD GOALS Teadwell DPPONENTS			1-19 0/0 1/1		14 / 5	30-3 4/ 14/1	6 6	0-49 8/13 6/10	50+ 0/1 0/1
BRONCOS OPPONEN	ITS	36 43	19 16	15 22	5	34/36 38/43	25/3 26/3	3	3 0	331 374	(READWELL: 49N,24N) (20 27G,24G) (24 49G,50N,45N	0G,: 4G.:	25G) 32G)	(24G) (45G,2 31G)	(39G,32	2N,42 I) ()	2G) (3 (46N,	31G,46	6G,46G)	()

SACKS: Fletcher 11.0, Mecklenburg 5.0, Powers 4.0, Holmes 3.0, Brooks 2.0, Galloway 2.0, Kragen 2.0, Atwater 1.0, Dennison 1.0, Lucas 1.0, Townsend 1.0, BRONCOS 34.0, OPPONENTS 46.0

(49G,50N,45N) (22G,316) **OPPONENTS**: () (39G,29G,31G,52N) (39G,38N, 44N) (37N, 37G,48N) (30G,) () (32G,43N) (38G, 41G) (19G,23G,43G, 32G) (37G,32G,41N,44G) (24G,32G,43G,45G) (46G) (33G) (30G) (21G) (37G,24G)

PASSING	Att.	Comp.	Yds.	Comp.%	Yd./Att.	TD	TD%	Int	Int%	LG	Sack/Lost	Rating
Elway	502	294	3526	58.6	7.02	15	3.0	14	2.8	66	43/311	78.5
Kubiak	22	11	145	50.0	6.59	0	0.0	4	18.2	36	3/19	31.6
Humphrey	2	0	0	0.0	0.00	0	0.0	0	0.0	0	0/0	39.6
Sewell	1	0	0	0.0	0.00	0	0.0	0	0.0	0	0/0	39.6
BRONCOS	527	305	3671	57.9	6.97	15	2.8	18	3.4	66	46/330	74.6
UDDUNENTS	470	28/	3671	50.3	7 66	22	4.6	10	2 1	on	3//280	on n

(based on coaches' film review)

	π	UT	Α	S-YDS	I-YDS	PD	FF	FR
1 Brooks	175	102	73	2-17	0-0	2	2	0
2 Atwater	173	112	61	1-5	2-32	4	2	0
3 Mecklenburg	116	67	49	5-45	0-0	- 1	0	2
4 D. Smith	110	63	47	0-0	1-13	8	1	2
5 Fletcher	97	55	42	11-90	0-0	1	4	1
6 Henderson	88	57	31	0-0	2-71	5	0	1
7 Kragen	81	46	35	2-9	0-0	5	3	2
8 Powers	77	43	34	4-31	0-0	Ĩ	3	0
9 Munford	70	39	31	0-0	0-0	Ó	0	Ō
10 Robbins	68	43	25	0-0	0-0	5	Ō	2
11 Montgomery		37	16	0-0	2-43	6	Ō	0
12 Corrington	43	23	20	0-0	0-0	5	1	1
13 Holmes	40	27	13	3-23	0-0	6	1	Ó
14 Lucas	32	16	16	1-7	0-0	Õ	i	1
15 Szymanski	30	13	17	0-0	0-0	Ō	Ó	Ó
16 Curtis	24	14	10	0-0	0-0	Ō	Ō	Ō
17 E. Smith	23	15	8	0-0	0-0	3	1	1
18 Braxton	17	11	6	0-0	1-10	2	Ó	Ó
19 Galloway	15	- 11	4	2-12	0-0	1	Ō	Ō
Townsend	15	8	7	1-12	0-0	1	Ō	Ō
21 Clark	9	6		0-0	0-0	0	Ō	Ō
22 Lang	8	6	3	0-0	1-5	3	1	1
23 Dennison	7	7	ō	1-10	0-0	Õ	Ó	Ó
Haliburton	7	3	4	0-0	0-0	Õ	Õ	Õ
25 Team	Ö	Õ	ó	1-28	0-0	Õ	Õ	Õ
Plummer	Õ	Õ	Õ	0-0	1-16	ĭ	Õ	Õ
TOTALS	1,378	824	554	34-289	10-190	60	19	14

90 GAMES STARTED

OFFENSE	DEFENSE
QB Elway, John 16	DE Holmes, Ron 10
RB Humphrey, Bobby 14	
RB Winder, Sammy 2	
FB Bratton, Melvin 3	
FB Porter, Kerry 3	
FB Sewell, Steve 1	LB Curtis, Scott 1
WR Jackson, Mark 15	
WR Johnson, Vance 13	
WR Nattiel, Ricky 3	
WR Sharpe, Shannon 2	
WR Young, Michael 1	
TE Kay, Clarence 14	
TE Mobley, Orson 8	
TE Verhulst, Chris 1	
C Kartz, Keith 16	
T Hamilton, Darrell 8	
T Lanier, Ken 16	
T Perry, Gerald 8	
G Juriga, Jim 11	
G Widell, Dave 5	
G Widell, Doug 16	

1990 COACHES

Dan Reeves (Head Coach), Marvin Bass (Special Assistant), Barney Chavous (Defensive Assistant), Mo Forte (Running Backs), Chan Gailey (Offensive Coordinator/Wide Receivers), George Henshaw (Offensive Line), Earl Leggett (Defensive Line), Pete Mangurian (Tight Ends/Asst. Offensive Line), Al Miller (Strength/Conditioning), Mike Nolan (Linebackers), Wade Phillips (Defensive Coordinator), Harold Richardson (Special Teams), Mike Shanahan (Quarterbacks), Charlie Waters (Defensive Backs).

1990 LEADERS / RANKINGS

INDIVIDUAL Points Rushing Yards Passing Yards Passer Rating Receiving Yards Receptions	PLAYER NO. Treadwell 109 Humphrey 1,202 Elway 3,526 Elway 78.5 Jackson 926 Jackson 57	RANK 3 3 3 7 8 12t	RANK 6 5 5 14 15 24t	NFL LEADER NO. Lowery (KC) 139 Sanders (DET) 1,304 Moon (HOU) 4,689 Kelly (BUF) 1012 Rice (SF) 1,502 Rice (SF) 100
Interceptions Sacks	Henderson/Mont./Atwater	33 10	75t 14t	Carrier (CHI)
Points Per Game Total Yards Per G Yards Per Play . Rushing Yards Pe		AFC RANK 7 4 9t 8 3	NFL RANK 16 8 16t 14 7	NFL LEADER .NO. Buffalo .26.8 Houston .88.9 Houston .6.2 Philadelphia .159.8 Houston .300.3
Points Per Game Total Yards Per G Yards Per Play . Rushing Yards Pe		AFC RANK 12 10 11t 9 11	NFL RANK 23 20 22t 17 21	NFL LEADER NO. New York Giants .13.2 Pittsburgh .257.2 Pittsburgh .4.4 Philadelphia .73.1 Pittsburgh .156.3

Pro Bowl (3): S Steve Atwater, RB Bobby Humphrey, S Dennis Smith.

1990 I	<u> VFL</u>	<u>.</u> s	TAI	NDIN	1GS	
AFC EAST Team *yz-Buffalo x-Miami Indianapolis New York Jets New England	W 13 12 7 6	L 3 4 9 10 15	T 0 0 0 0	Pct .813 .750 .438 .375 .063	PF 428 336 281 295 181	PA 263 242 353 345 446
AFC CENTRAL - Team y-Cincinnati x-Houston Pittsburgh Cleveland	W 9 9 9	L 7 7 7 13	T 0 0 0	Pct .563 .563 .563 .188	PF 360 405 292 228	PA 352 307 240 462
AFC WEST Team yz-L.A. Raiders x-Kansas City Seattle San Diego Denver	W 12 11 9 6 5	L 4 5 7 10 11	T 0 0 0 0	Pct .750 .688 .563 .375	PF 337 369 306 315 331	PA 268 257 286 281 374
NFC EAST Team yz-New York Giants x-Philadelphia x-Washington Dallas Phoenix	W 13 10 10 7 5	L 3 6 6 9	T 0 0 0 0	Pct .813 .625 .625 .438 .313	PF 335 396 381 244 268	PA 211 299 301 308 396
NFC CENTRAL - Team y-Chicago Tampa Bay Detroit Green Bay Minnesota	W 11 6 6 6 6	L 5 10 10 10	T 0 0 0 0	Pct .688 .375 .375 .375 .375	PF 348 264 373 271 351	PA 280 367 413 347 326
NFC WEST Team *yz-San Francisco x-New Orleans Atlanta L.A. Rams	W 14 8 5 5	L 2 8 11	T 0 0 0	Pct .875 .500 .313 .313	PF 353 274 348 345	PA 239 275 365 412

x - Playoffs; y - Division Title; z - First-round Bye; * - Home-field Advantage

WILD CARD PLAYOFF GAMES

1/5 - at Miami 17, Kansas City 16 1/5 - Washington 20, at Philadelphia 6 1/6 - at Cincinnati 41, Houston 14 1/6 - at Chicago 16, New Orleans 6

DIVISIONAL PLAYOFF GAMES

1/12 - at Buffalo 44, Miami 34 1/12 - at San Francisco 28, Washington 10 1/13 - at L.A. Raiders 20, Cincinnati 10 1/13 - at New York Giants 31, Chicago 3

CONFERENCE CHAMPIONSHIPS

1/20 - at Buffalo 51, L.A. Raiders 3 1/20 - New York Giants 15, at San Francisco 13

SUPER BOWL XXV (TAMPA, FLA.)

1/27 - New York Giants 20, Buffalo 19

BRONCOS

FINAL **STATISTICS**

Hoad Coa	ch. Dan Dagyac	AEC Weet: 1ct	Homo Stadium	Mile High Stadium

			Hea	d Coa	ich: [Dan Re	eves	Al	FC	West	: 1st	Home S	tadiı	ım: N	∕lile Hi	gh Stac	dium				
Sept 10 Sept 18 Sept 24 Oct 1 Oct 8 Oct 15 Oct 22 Oct 29 Nov 5 Nov 12 Nov 20	W-L W W L W W W L W	\$coi 34-2 28-1 31-2 13-1 16-1 24-2 24-2 34-1 16-1 14-1	20 81 6 0 -3 21 28 -7 3 0	Oppo Kansa at But L.A. at Cle San D Indiar at Sea Philad Pittsb at Kan at Wa	as Cit ffalo Raide evelar Diego napol attle (delph ourgh nsas ashing	ers id is (OT) ia City		Atte	74 78 75 78 75 74 62 75 74 76 52	,284 ,176 ,754 ,637 ,222 ,680 ,353 ,065 ,739 ,245 ,975		RUSHING Humphrey Winder Elway Alexander Bratton Sewell Kubiak Jackson BRONCOS OPPONENTS	s			No. 294 110 48 45 30 7 15 5 554 426	Yds. 1151 351 244 146 108 44 35 13 2092 1580	Avg 3. 3. 5. 3. 6. 2. 2. 3.	9 2 1 2 6 3 3 6 8 7	40 40 16 31 11 9 10 10 8 40 24	70 7 2 3 2 1 0 0 0 15 10
Nov 26 Dec 3 Dec 10 Dec 16 Dec 24	W L L W L	41-1 13-1 7-1 37- 16-1	6 4 -0	Seattl at L.A New ' at Pho at Sai	A. Rai York oenix	go	,		87 63 56	,117 ,560 ,283 ,071 ,524		RECEIVING Johnson Jackson Sewell Young Humphrey				No. 76 28 25 22 22	Yds. 1095 446 416 402 156	Avg 14. 15. 16. 18. 7.	4 9 6 3	69 49 56 47 13	7 2 3 2 1 2
TEAM STAT TOTAL FIRS Rushing Passing Penalty 3RD DOWN 3rd DOWN 4TH DOWN 4th Down POSSESSIO	ST DOW N: MADE n Pct. I: MADE n Pct.	E/ATT				12 16 2 111/2 46	08 25 33 20 40 .3 /9		1	Opp 246 90 142 14 5/216 33.8 2/24 50.0 27:43		Kay Mobley Winder Nattiel Bratton Alexander Kelly BRONCOS OPPONENTS	S			21 17 14 10 10 8 3 256 268	197 200 91 183 69 84 13 3352 3201	9. 11. 6. 18. 6. 10. 4. 13.	4 8 5 3 9 5 3 1	20t 36 19 43 17t 28 6 69 75t	2 0 0 1 3 0 0 21 13
TOTAL NET Avg. Per Total Pla Avg. Per NET YARDS Avg. Per Total Ru: NET YARDS Avg. Per Sacked/\ Gross Ya Att./Com	YARDS Game Lys Play S RUSH Game shes S PASSI Game Yards Loards	ING ING ost				509 318 107	93 .3 .71 .8 .92 .8 .54 .01 .6 .51 .52		2 1 47 504	4407 175.4 977 4.5 1580 98.8 426 2827 76.7 7374 3201 1/268 53.2		INTERCEPTI Braxton Henderson Atwater D. Smith Robbins Munford Corrington Carrington Dennison BRONCOS OPPONENTS				No. 6 3 3 2 2 2 2 1 1 1 1 21 20	Yds. 103 58 34 78 18 16 8 2 1 318 194	Avg 17. 19. 11. 39. 8. 8. 2. 1. 15. 9.	2 3 3 0 0 0 0 0 0 0	25 30 50 18t 10 8 2 1 50 32t	TD 1 0 0 0 1 0 0 0 0 0 0 0 0 2 1
Had Inte PUNTS/AVI NET PUNTI PENALTIES FUMBLES/I TOUCHDOV Rushing Passing Returns	rcepted ERAGE ING AVG S/YARDS BALL LO WNS	3				80/39 33 83/59 26/	20 .8 .7 94		84/ 102	21 /41.0 35.0 2/823 3/22 25 10 13 2		PUNTING Horan Elway Kubiak BRONCOS OPPONENTS PUNT RETU Bell	S	No. 77 1 2 80 84	Yds. 3111 34 43 3188 3440 No	41.0 . FO	3 1	3 5 0 1 5 0 7 6 0 8 Is. 43	24 (25 18 Avg. 6.8	34 1 29 5 63 64 Long 24	B 0 0 0 0 0 TD
SCORE BY BRONCOS OPPONENT SCORING		DS TD	1 84 44 Ru	2 114 53 Pa	Rt	3 57 1 50 PAT	4 104 76	01 3 FG	3	Total 362 226 PTS		Johnson Nattiel Woods Carrington BRONCOS OPPONENT:	s			2 (2 1 (5 5 (9))) 3	18 77 6 0 44 70	9.8 8.6 3.0 0.0 7.6	34 38 11 0 38 52	0 0 0 0 0
Treadwell Humphrey Johnson Bratton Elway Sewell Alexander Jackson Kay Winder		0 8 7 4 3 2 2 2 2	0 7 0 1 3 0 2 0 0 2	1 7 3 0 3 0 2 2	0 0 0 0 0 0 0 0 0	39/40 0/0 0/0 0/0 0/0 0/0 0/0 0/0 0/0	27/		000000000000000000000000000000000000000	120 48 42 24 18 18 12 12 12		KICKOFF RE Bell Carrington Humphrey Bratton Woods BRONCOS OPPONENTS	ETUR	NS		No. 30 6 4 2 1 43 72	Yds. 602 152 86 19 17 876 1256	Avg 20. 25. 21. 9. 17. 20.	j. I 1 3 5 5 0 4	33 68 29 10 17 68 36	TD 0 0 0 0 0 0 0 0 0
Young Braxton Kragen Mecklenbui Nattiel	rg	2 1 1 1	0 0 0 0	2 0 0 0	0 1 1 1 0	0/0 0/0 0/0 0/0 0/0		0/0 0/0 0/0 0/0 0/0 0/0	0 0 0	12 6 6 6		FIELD GOAL Treadwell OPPONENT: TREADWEL	S	1G.29	1-19 3/3 0/0 G) (22		14 / 3	8/8 8/8 5/6 G) (380	7/1	/7 14	50+ 0/1 2/4
Robbins Brooks BRONCOS OPPONENT		1 0 40 25	0 0 15 10	0 0 21 13	1 0 4 2	0/0 0/0 39/40 25/25	27, 17,	0/0 0/0 / 33 / 27	0 1 1 0	6 2 362 226		TREADWEL (46G,18G,54 (18G,27G,26 (43N,24G) OPPONENT:									
SACKS: Fle Powers 3, McCullough	etcher 1 Kragen h 1, Mu	12, H 2, Lu nford	olmes cas 2 1, BF	9, N Town	leckle send S 47	enburg 2, Bro . 0, OPF	7.5, oks 1, PONE	Carre Der NTS	eker nnis 43 .0	5.5, on 1, 0		OPPONENT (39G) (49N, (37G,46G,20	55G) 6G) (4	(40N 47N)	() (41N () (52N) () (390 1,22G,41	G,42G) IG,53G	(38N,3 i,45G)	32G)	()	~ <i>)</i>

PASSING	Att.	Comp.	Yds.	Comp.%	Yd./Att.	TD	TD%	Int	Int%	LG	Sack/Lost	Rating
Elway	416	223	3051	53.6	7.33	18	4.3	18	4.3	69	35/298	73.7
Kubiak	55	32	284	58.2	5.16	2	3.6	2	3.6	22	8/53	69.1
Humphrey	2	1	17	50.0	8.50	1	50.0	0	0.0	17t	0/0	118.8
Johnson '	1	0	0	0.0	0.00	0	0.0	0	0.0	0	0/0	39.6
BRONCOS	474	256	3352	54.0	7.07	21	4.4	20	4.2	69	43/351	73.7
OPPONENTS	504	268	3201	53.2	6.35	13	2.6	21	4.2	75t	47/374	64.1



	(based on coaches' film review)										
		TT	UT	Α	S-YDS	I-YDS	PD	FF	FR		
1	Mecklenburg		83	60	7.5-79	0-0	3	2	4		
2	Atwater	129	86	43	0-0	3-34	10	0	1		
3	Brooks	123	66	57	1-9	0-0	2	1	2		
4	Braxton	111	77	34	0-0	6-103	14	2	2		
5	Dennison	106	45	61	1-6	1-1	1	2	- 1		
6	Fletcher	105	61	44	12-79	0-0	2	3	1		
7	Munford	98	54	44	1-5	2-16	2	0	1		
8	Smith	82	47	35	0-0	2-78	11	6	3		
9	Henderson	76	47	29	0-0	3-58	13	0	0		
	Kragen	72	43	29	2-13	0-0	2	0	4		
11	Carreker	65	36	29	5.5-34	0-0	1	3	0		
12	Holmes	48	32	16	9-87	0-0	4	2	0		
13	Townsend	40	26	14	2-13	0-0	0	2	2		
	Robbins	37	25	12	0-0	2-18	8	0	- 1		
15	Corrington	26	17	9	0-0	1-8	5	1	0		
16	Curtis	23	12	11	0-0	0-0	0	0	0		
	Powers	19	7	12	3-30	0-0	0	- 1	0		
	Haynes	18	13	5	0-0	0-0	3	0	0		
19	Carrington	16	- 11	5	0-0	1-2	1	0	0		
20	Lucas	6	5	- 1	2-22	0-0	1	0	0		
21	Klosterman	3	1	2	0-0	0-0	0	0	0		
22	McCullough	2	2	0	1-0	0-0	0	0	0		
	Henke	2	0	2	0-0	0-0	0	0	0		
	TOTALS	1,350	796	554	47-377	21-318	83	25	22		

1707 GAI	VIES	SIARIED	
OFFENSE -		DEFENSE -	
QB Elway, John	15	DE Carreker, Alphonso	10
QB Kubiak, Gary	1	DE Holmes, Ron	
RB Humphrey, Bobby	12	DE Powers, Warren	
RB Sewell, Steve	3	DE Townsend, Andre	10
RB Winder, Sammy	2	NT Kragen, Greg	14
FB Alexander, Jeff	6	LB Brooks, Michael	10
FB Bratton, Melvin	3	LB Dennison, Rick	13
FB Kelly, Pat	1	LB Fletcher, Simon	10
WR Jackson, Mark	16	LB Mecklenburg, Karl	1
WR Johnson, Vance	16	LB Munford, Marc	
TE Kay, Clarence	16	CB Braxton, Tyrone	10
TE Mobley, Orson	5	CB Henderson, Wymon	1
C Kartz, Keith	16	S Atwater, Steve	10
T Lanier, Ken	16	S Robbins, Randy	1
T Perry, Gerald	15	S Smith, Dennis	14
G Bishop, Keith	7		
G Juriga, Jim	16		
G Widell, Doug	10		

1989 COACHES

Dan Reeves (Head Coach), Marvin Bass (Special Assistant), Barnev Chavous (Asst. Strength and Conditioning), Mo Forte (Running Backs), Chan Gailey (Offensive Coordinator/Wide Receivers), George Henshaw (Offensive Line), Earl Leggett (Defensive Line), Pete Mangurian (Tight Ends/Asst. Offensive Line), Al Miller (Strength/Conditioning), Mike Nolan (Linebackers), Wade Phillips (Defensive Coordinator), Harold Richardson (Special Teams), Charlie Waters (Defensive Backs).

AFC NFL

Points Rushing Yards Passing Yards Passer Rating	PLAYERNO. Treadwell120 Humphrey1,151 Elway3,051 Elway73,7	1 5 8 9	3t 8 16 17	NFL LEADERNO. Cofer (SF)
Receiving Yards Receptions Interceptions Sacks	Johnson . 1,095 Johnson	5 9 5t 4	15 17 7t 11	Rice (SF)
Points Per Game Total Yards Per G Yards Per Play . Rushing Yards Pe		AFC RANK 4 7 11t 4 11	NFL RANK 7t 15 19t 6 23	NFL LEADER .NO. San Francisco .27.6 San Francisco .391.8 San Francisco .6.1 Cincinnati .155.2 Washington .271.8
Points Per Game Total Yards Per G Yards Per Play . Rushing Yards Pe		AFC RANK 1 2 1t 1 2	NFL RANK 1 3 2t 6 3	NFL LEADER .NO. Denver .14.1 Minnesota .261.5 Minnesota .4.1 New Orleans .82.9 Kansas City .176.3

Pro Bowl (5): QB John Elway, DT Greg Kragen, LB Karl Mecklenburg, S Dennis Smith, K David Treadwell. AP All-Pro (2): LB Karl Mecklenburg (first team), S Dennis Smith (second team). NFLPA Offensive Rookie of the Year: RB Bobby Humphrey. Football Digest NFL Defensive Rookie of the Year: S Steve Atwater.

1989 NFL STANDINGS

AFC EAST Team y-Buffalo Indianapolis Miami New England New York Jets	W 9 8 8 5 4	L 7 8 8 11 12	T 0 0 0 0	Pct .563 .500 .500 .313 .250	PF 409 298 331 297 253	PA 317 301 379 391 411
AFC CENTRAL - Team y-Cleveland x-Houston x-Pittsburgh Cincinnati	W 9 9 9	L 6 7 7 8	T 1 0 0	Pct .594 .563 .563 .500	PF 334 365 265 404	PA 254 412 326 285
AFC WEST Team *y-Denver Kansas City L.A. Raiders Seattle San Diego	W 11 8 8 7 6	L 5 7 8 9 10	T 0 1 0 0 0	Pct .688 .531 .500 .438 .375	PF 362 318 315 241 266	PA 226 286 297 327 290
NFC EAST Team y-New York Giants x-Philadelphia Washington Phoenix Dallas	W 12 11 10 5	L 4 5 6 11	T 0 0 0 0	Pct .750 .688 .625 .313 .063	PF 348 342 386 258 204	PA 252 274 308 377 393
NFC CENTRAL Team y-Minnesota Green Bay Detroit Chicago Tampa Bay	W 10 10 7 6 5	L 6 6 9 10	T 0 0 0 0	Pct .625 .625 .438 .375 .313	PF 351 362 312 358 320	PA 275 356 364 377 419
NFC WEST Team *y-San Francisco x-L.A. Rams New Orleans Atlanta	W 14 11 9 3	L 2 5 7 13	T 0 0 0 0	Pct .875 .688 .563 .188	PF 442 426 386 279	PA 253 344 301 437

x - Wild Card Qualifier; y - Division Title; * - Home-field Advantage

WILD CARD PLAYOFF GAMES

12/31 - Pittsburgh 26, at Houston 23 (OT) 12/31 - L.A. Rams 21, at Philadelphia 7

DIVISIONAL PLAYOFF GAMES

1/6 - at Cleveland 34, Buffalo 30 1/6 - at San Francisco 41, Minnesota 13

1/7 - at Denver 24, Pittsburgh 23 1/7 - L.A. Rams 19, at New York Giants 13 (OT)

CONFERENCE CHAMPIONSHIPS

1/14 - at Denver 37. Cleveland 21

1/14 - at San Francisco 30, L.A. Rams 3

SUPER BOWL XXIV (New ORLEANS)

1/28 - San Francisco 55, Denver 10

1988 FINAL STATISTICS

Head Coach: Dan Reeves AFC West: 2nd Home Stadium: Mile High Stadium

Date Sept 4 L Sept 1 L Sept 18 L Sept 26 L Oct 2 W Oct 9 W Oct 23 L Oct 31 L Nov 6 W Nov 13 W Nov 27 W Dec 4 L Dec 17 W	Score 14-21 34-3 13-20 27-30 12-0 16-13 30-14 21-39 23-55 17-11 30-7 0-42 35-24 20-21 14-42 21-10	L.A. R at San at San Atlanta at Pitts at Indi Kansa Clevels at Nev L.A. R at L.A. at Sea	eiego sas City aiders (OT) Diego Fancisco (Ca asburgh anapolis s City and v Orleans ams Raiders		endance 75,986 75,986 75,359 63,268 75,964 55,763 61,711 75,287 49,811 60,544 74,227 75,806 68,075 74,141 62,838 70,910	RUSHING Dorsett Winder Elway Sewell Kubiak Nattiel Willhite Bell Jackson J. Johnson Thomas BRONCOS OPPOMENTS RECEIVING V. Johnson		No. 181 149 54 32 17 5 13 9 1 1 1 1 464 552 No. 688 46	Yds. 703 543 234 135 65 51 39 36 5 2538 Yds. 896 852	Avg. 3.9 3.6 4.3 4.2 3.8 10.2 3.0 4.0 5.0 3.0 1.0 0.0 3.9 4.6 Avg. 13.2 18.5	Long 26 35 26 26 26 13 29 7 6 5 3 1 0 35 5 64 Long 86 63	TD 5 4 1 1 0 0 2 0 0 0 0 13 21 TD 5 6
TEAM STATISTIC TOTAL FIRST DO Rushing Passing	DE/ATT DE/ATT DS E SHING E SHING E Lost DOS Ct. E E VG YARDAGE VARDAGE		De 333 331 101 19 3 85/21 40. 4/1/1 30. 550 344. 171 107 5. 181 113. 369 230. 32/25 55. 56. 66/43. 37. 184 53/8. 53/8.	8666605338661711544491170114482089225	Opp 316 140 161 15 81/214 37.9 9/18 50.0 5471 341.9 1055 5.2 2538 158.6 552 4.6 2933 36/235 33(6)235 36/25 166 5.8 46/262 56.1 166 58.4 36.3 1673 33(11.0	Nattiel Sewell Kay Willinite Mobley Willinite Mobley Winder Dorsett Massie Graddy J. Johnson Kelly BRONCOS OPPOMENTS INTERCEPTIONS Harden Castille Robbins Braxton Dennison Wilson Fletcher Bowyer Haynes BRONCOS OPPOMENTS PUNTING HOTAN Elway BRONCOS	No. 65 3 68	46 38 34 32 21 17 16 3 1 1 1 324 262 No. 4 4 3 2 2 1 1 1 1 1 1 1 1 2 2 2 2 7 8 8 9 9 9 9 9 9 9 9 9 9 9 9 9 9 9 9 9	574 507 352 238 103 122 39 30 6 4 3941 3168 Yds. 36 6 6 29 7 4 1 0 200 344	12.5 13.3 10.4 7.4 10.4 10.4 10.6 13.0 30.0 4.0 12.2 12.1 Avg. 9.0 17.0 33.0 29.0 7.0 10.0 12.5 15.6 TB ln2	74t 68t 727 15 28 14 16 21 23 30 6 4 866 55 5 28 86 29 7 7 4 4 1 0 9 86 60 Long 9 9 70 20 4 1 70 7 7 7 7 7 7 7 7 7 7 7 7 7 7 7 7 7	1 5 4 0 0 2 1 0 0 0 0 0 0 0 0 0 0 0 0 0 0 0 0
Kickoff Return Intercept. Ret PENALTIES/YAR FUMBLES/BALL TOUCHDOWNS Rushing Passing Returns Extra Points Mar Field Goals Mad TOTAL POINTS SCORE BY PERI	./Average DS LOST de/Attempts e/Attempts	2 127	36/3 23/2 32 3	5 7 2 7 3 4 0 7 6 7 4 0 1		OPPONENTS PUNT RETURNS Nattiel Clark Willhite Harden Massey J. Johnson Bell V. Johnson BRONCOS OPPONENTS KICKOFF RETURNS		No. 22 13 13 2 1 1 1 0 533 33 No.	FC Yds 0 213 0 113 2 99 2 14 0 6	. Avg 8 9.9 6 8.8 7 7.6 5 5.6 5 4 4.6 0 0.6 1 8.8 1 11.6 Avg.	Long 24 3 16 12 14 5 5 6 4 6 0 6 24	1 TD 0 0 0 0 0 0 0 0 0 0 0 0 0 0 0 0 0 0
BRONCOS OPPONENTS SCORING Karlis Sewell Jackson Dorsett Winder V. Johnson Kay Willhite Mobley Elway Nattiel BRONCOS OPPONENTS	6 5 5 4 2 2	112 Pa 0 0 1 5 0 6 0 4 1 0 5 0 4 1 0 0 1 8 24		90 3 FG 23/36 0/0 0/0 0/0 0/0 0/0 0/0 0/0 0/0	3 327 352 S PTS 0 105 0 36 0 36 0 30 0 30 0 30 0 24 0 12 0 12 0 12 0 6 0 327 1 352	Bell J. Johnson Nattiel Winder Harden BRONCOS OPPONENTS FIELD GOAL BREA Distance 11 (OPPONENTS 1/0 (276) (426) (366) (52N,37N) (276) (426) (366) (52N,37N) (760) (520) (KDOWN 9 20- 1 9/ 0 9/ 3G) (23G, 28G,21N (18G,22d)), Townsi 2, Meckl	36 14 6 1 1 58 52 29 3 10 10 (27G,27 G,32G,42 end 5.5, lenburg 1	762 292 124 11 9 1198 1,035 0-39 40 6/13 9/12 0G,25G) (30 7G,34N, 22(N,36N) (35 Jones 5, , D. Smith	21.2 20.9 20.7 11.0 9.0 20.7 19.9 -49 5/8 2/4 IG, (35N,4 N,50N) (-	38 34 25 11 9 38 40 50+ 2/4 2/4 2 1/1 2 7G,41G, 46N) (29	0 0 0 0 0 0 0 0 Total 23/36 21/27 50G)
PASSING Elway Kubiak Karcher Dorsett Sewell Nattiel BRONCOS OPPONENTS	Att. 496 69 12 2 1 1 581 467	Comp. 274 43 6 1 0 0 324 262	Yds. 3309 497 128 7 0 0 3941 3168	Comp.% 55.2 62.3 50.0 50.0 0.0 0.0 55.8 56.1	6.67 7.20 10.67 10.67 0.00 0.00 6.78	7 17 3.4 0 5 7.2 1 8.3 0 1 50.0 0 0 0.0 0 0 0.0 3 24 4.1	Int 19 3 0 0 0 0 22 16	3 4 0 0 0 0 0 0 3	% LG .8 86 .3 68t .0 74t .0 7t .0 0 .0 0 .8 86 .4 55	32/	237 2/13	Rtg. 71.3 90.1 115.8 97.8 39.5 39.5 74.6 75.8

000	\mathbf{p}	1011	CT	NTC

	(based on coaches' film review)										
		П	UT	Α	S-YDS	I-YDS	PD	FF	FR		
	Kragen	140	101	39	2.5-21	0-0	4	0	- 1		
2	Dennison	133	86	47	0.5-1	1-29	2	1	2		
3	Harden	132	93	39	0-0	4-36	10	0	0		
4	Ryan	130	87	43	3.5-13	0-0	- 1	1	2		
5	Fletcher	115	79	36	9-43	1-4	6	1	- 1		
6	Townsend	113	64	49	5-35	0-0	2	0	- 1		
7	Smith	106	83	23	1-7	0-0	3	2	3		
8	Mecklenburg	102	78	24	1.5-8	0-0	- 1	0	0		
9	Haynes	84	71	13	1-6	1-0	8	1	0		
10	Bowyer	82	50	32	1-4	1-1	2	3	0		
11	Robbins	76	67	9	2-19	2-66	6	0	- 1		
12	Jones	67	35	32	5-37	0-0	1	1	0		
13	Castille	61	57	4	0-0	3-51	9	0	0		
14	Brooks	49	39	10	0-0	0-0	1	0	- 1		
15	Gilbert	42	30	12	1-11	0-0	2	0	0		
16	Braxton	39	28	11	1-7	2-6	5	0	0		
17	Wilson	37	29	8	2-12	1-7	4	0	2		
18	Klostermann	27	17	10	0-0	0-0	1	0	0		
19	Knight	15	11	4	0-0	0-0	0	0	0		
	Guidry	5	3	2	0-0	0-0	1	0	0		
21	Plummer	3	3	0	0-0	0-0	0	0	0		
22	Lucas	1	1	0	0-0	0-0	0	0	0		
23		0	0	0	0-0	0-0	0	0	1		
	TOTALS	1,559	1,112	447	36-224	16-200	69	10	15		

1988 GAMES STARTED

	DEFENSE	
15	DE Bowyer, Walt	10
1	DE Gilbert, Freddie	6
12	DE Townsend, Andre	16
3	NT Kragen, Greg	16
1	LB Brooks, Michael	4
12	LB Dennison, Rick	16
4	LB Fletcher, Simon	16
13	LB Klosterman, Bruce	4
11	LB Mecklenburg, Karl	10
14	LB Ryan, Jim	14
10	CB Castille, Jeremiah	15
16	CB Haynes, Mark	15
15	CB Wilson, Steve	2
16	S Harden, Mike	16
4	S Robbins, Randy	6
10	S Smith, Dennis	10
1		
12		
6		
	15 1 12 3 1 12 4 13 11 14 10 16 15 16 4 10 1	1 DE Gilbert, Freddie 12 DE Townsend, Andre 3 NT Kragen, Greg 1 LB Brooks, Michael 12 LB Dennison, Rick 4 LB Fletcher, Simon 13 LB Klosterman, Bruce 11 LB Mecklenburg, Karl 14 LB Ryan, Jim 10 GB Castille, Jeremiah 16 CB Haynes, Mark 15 CB Wilson, Steve 16 S Harden, Mike 4 S Robbins, Randy 10 S Smith, Dennis 1

1988 COACHES

Dan Reeves (Head Coach), Marvin Bass (Special Assistant), Rubin Carter (Asst. Defensive Line), Joe Collier (Asst. Head Coach/Defense), Mo Forte (Running Backs), Chan Gailey (Quarterbacks), George Henshaw (Offensive Line), Stan Jones (Defensive Line), Larry Kennan (Wide Receivers), Pete Mangurian (Tight Ends/Asst. Offensive Line), Al Miller (Strength/Conditioning), Myrel Moore (Linebackers), Mike Nolan (Spec. Team/Asst. LBs), Charlie Waters (Spec. Teams/Asst. Defensive Backs), Charlie West (Defensive Backs).

AFC NFL

INDIVIDUAL	PLAYERNO.	RANK	RANK	NFL LEADERNO.
Points	Karlis105	6t	10t	Norwood (BUF) 129
Rushing Yards	Dorsett	13	22	Dickerson (IND) 1,659
Passing Yards	Elway3,309	4	8	Marino (MIA) 4,434
Passer Rating	Elway71.4	9	18	Esiason (CIN)
Receiving Yards	V. Johnson 896	9	15t	Ellard (LAR) 1,414
Receptions	V. Johnson	6	15t	Toon (NYJ)
nterceptions	Harden 4	11t	23t	Case (ATL)10
Sacks	Fletcher9	6t	17t	White (PHI)
		AFC	NFL	
OFFENSE	NO.	RANK	RANK	NFL LEADERNO.
Points Per Game		8	15	Cincinnati
Total Yards Per G	ame	3	8	Cincinnati
		5t	11t	Cincinnati 6.2
	er Game	11	19	Cincinnati 169.4
	s Per Game 230.7	2	6	Miami
ivel massing yard	0 1 01 0am 0	2		
ivet rassing Yard	0 1 01 0am0	AFC	NFL	
		_	NFL Rank	NFL LEADERNO.
DEFENSE		AFC		NFL LEADER
DEFENSE Points Per Game		AFC Rank	RANK	
DEFENSE Points Per Game Total Yards Per G Yards Per Play .		AFC RANK 9	RANK 20	Chicago
DEFENSE Points Per Game Total Yards Per G Yards Per Play .		AFC RANK 9 10	20 22	Chicago

Pro Bowl (1): P Mike Horan. AP All-Pro (1): P Mike Horan (first team).

988 N H		

AFC EAST						
Team	W	L	Т	Pct	PF	PA
y-Buffalo	12	4	0	.750	329	237
Indianapolis	9	7	0	.563	354	315
New England	9	7	0	.563	250	284
New York Jets	8	7	1	.531	372	354
Miami	6	10	0	.375	319	380
AFC CENTRAL						
Team	W	L	T	Pct	PF	PA
*y-Cincinnati	12	4	0	.750	448	329
x-Cleveland	10	6	0	.625	304	288
x-Houston	10	6	0	.625	424	365
Pittsburgh	5	11	0	.313	336	421
AFC WEST				_		
Team	W	L	Ţ	Pct	PF	PA
y-Seattle	9	7	0	.563	339	329
Denver	8	8	0	.500	327	352
L.A. Raiders	7	9	0	.438	325	369 332
San Diego	6 4	10	0 1	.375	231	
Kansas City	4	11	ı	.281	254	320
NFC EAST						
Team	W	L	T	Pct	PF	PA
y-Philadelphia	10	6	0	.625	379	319
New York Giants	10	6	0	.625	359	304
Washington	7	9	0	.438	345	387
Phoenix	7	9	0	.438	344	398
Dallas	3	13	0	.188	265	381
NFC CENTRAL						
Team	W	L	T	Pct	PF	PA
*y-Chicago	12	4	0	.750	312	215
x-Minnesota	11	5	0	.688	406	233
Tampa Bay	5	11	0	.313	261	350
Detroit	4	12	0	.250	220	313
Green Bay	4	12	0	.250	240	315
NFC WEST						
Team	W	L	T	Pct	PF	PA
y-San Francisco	10	6	0	.625	369	294
x-L.A. Rams	10	6	0	.625	407	293
New Orleans	10	6	0	.625	312	283
Atlanta	5	11	0	.313	244	315
x – Wild Car	d Qualifier:	v – Divis	ion Title:	* – Home-fie	ld Advantage	

x - Wild Card Qualifier; y - Division Title; * - Home-field Advantage

WILD CARD PLAYOFF GAMES

12/26 - Houston 24, at Cleveland 23 12/26 - at Minnesota 28, L.A. Rams 17

DIVISIONAL PLAYOFF GAMES

12/31 - at Cincinnati 21, Seattle 13 12/31 - at Chicago 20, Philadelphia 12 1/1 - at Buffalo 17, Houston 10 1/1 - at San Francisco 34, Minnesota 9

CONFERENCE CHAMPIONSHIPS

1/8 - at Cincinnati 21, Buffalo 10 1/8 - San Francisco 28, at Chicago 3

SUPER BOWL XXIII (MIAMI)

1/22 - San Francisco 20, Cincinnati 16

Head Coach: Dan Reeves AFC West: 1st Home Stadium: Mile High Stadium

	Head Coach:	Dan Reeves	AFC West: 1st	Home Stadium:	Mile High St	adium		
Date	7 Seattle 7 at Green Ba at Cleveland 8 "Houston 10 "at Kansas 10 Detroit 11 at Buffalo 12 Chicago 14 LA. Raide 17 at LA. Raid 16 Chicago 17 at LA. Raid 18 Degree 18 Assass City 18 Assass City 19 Assass City	rs City a	Attendance 75,999 67,500 (Strike) 38,494 61,230 20,296 51,011 75,172 63,698 75,783 61,318 61,880 75,795 61,759 75,053 37,500	RUSHING Winder Elway Lang Dudek Willhite Poole Sewell Caldwell Bell Nattiel Micho Boddie Kursher Kursh	No. 1966 899 35 266 28 19 16 13 2 4 4 3 9 1 1 2 1	Yds. 741 304 303 154 141 126 83 53 43 13 8 7 3 -4 -4 -8 1970	Avg. Long 3.8 19 3.9 19 3.4 28 3.4 4 16 5.4 29 3.4 17 3.3 17 3.3 11 0.2 0 10 2.0 3 4 0.3 8 3 2.0 -2 8 3.9 29 29	TD 64 4 2 2 2 0 1 1 2 2 0 0 0 0 0 1 0 0 0 0 1 186
TEAM STATISTICS TOTAL FIRST DOWNS Rushing Passing Pass		Den 331 132 132 132 132 132 132 132 132 132	Opp. 2077 203 148 488 64/183 35.0 5/1/2 41.7 41.7 320.9 941 5.1 2017 134.5 4.4 2796 186.4 31/244 3040 456/261 57.2 81 34/19.1 96/785 35/19 16 15 4 32/35 11/21 4 32/35 11/21	UPPOMENTS RECEIVING V. Johnson Nattiel Kay M. Jackson Micho Lang Mobley Winder Massie Sewell Watson Boddie Willhite Undek Swanson Andrews Brown Caldiwell Poole Bell Payne BRONCOS OPPOMENTS Weekenburg Ryan Hunley D. Smith Lucas Dennisoos OPPOMENTS OPPOMENTS	454 No. 42 311 26 257 16 13 13 11 9 9 7 6 4 4 4 1 1 285 261 No. 4 3 3 3 3 3 3 2 2 1 1 28 No. Vds.	2017 Yds. 684 684 684 684 684 684 684 684 684 684	4.4. 72 Long 16.3 54 14.2 55 14.2 55 14.3 55 14.3 55 14.3 18.8 391 16.1 721 15.2 49 19.4 26 2.8 6 2.8 6 19.4 26 2.8 19.4 26 11.5 351 11.3 320 11.3 320 11.3 88.0 88.0 88.0 88.0 88.0 88.0 88.0 88	16 TD 7 7 2 2 2 2 2 2 2 1 1 1 1 4 4 1 1 1 1 1 1 1
TOTAL POINTS SCORE BY PERIODS BRONCOS OPPONENTS	1 2 92 110 70 110	379 3 4 79 98 64 44	288 OT Total 0 379 0 288	Giacommaro Horan Elway BRONCOS	18 757 44 1807 1 31 65 2595	42.1 1 41.1 5 31.0 0 39.9 6	4 50 11 61 1 31 16 61	0 2 0 2
SCORING	Ru Pa Rt 0 0 0 0 0 0 6 1 0 4 0 0 2 2 0 0 2 2 0 0 0 0 0 0 0 0 0 0 0 0 0 0 0 1 0 0 0 1 0 0 1 0 0 1 0 0 0 1 0 0 1 0 0 1 0 0 1 0 0 1 0 0 1 0 0 1 0 0 1 0 0 1 0 0 1 0 0 0	37/37 18/ 0/0 0 0/	1/10	OPPONENTS PUNT RETURNS Clark Mattiel Swanson Willhite Harden Lilly V. Johnson BRONCOS OPPONENTS KICKOFF RETURNS Bell Swanson V. Johnson Lang Nattiel Brown Clark Ryan BRONCOS OPPONENTS FIELD GOAL BREAKDOV	18 12 9 4 2 1 1 48 34 No. 15 9 7 7 4 4 4 3 2 2 46 61	42.1 8 FC Yas 1 233 1 73 1 132 0 11 1 0 6 0 9 4 486 7 424 Yds. 323 234 140 78 48 57 38 9 952 1168	Avg. Long 12.5 4.5 25 4.5 9 9 19.1 50 19.1	TD 1 0 0 0 0 0 0 0 0 0 0 0 0 0 0 0 0 0 0
OPPONENTS 35 SACKS: Jones 7, Mecklenbi Tupper 1.5, Brooks 1, Hunley Woodard 0.5, TOTAL 31.0	16 15 4 urg 7. Fletcher 4.	32/35 14/. Kragen 2. Lucas	21 2 288 s. 2. Rvan 1.5.	Distance 1-19 Karlis 0/0 Clendenen 0/0 BRONCOS 0/0 OPPONENTS 0/0	20-29 3 9/9 1/1 10/10 4/5	0-39 40-4 4/6 4/ 2/2 0/ 6/8 4/ 7/8 3/	7 1/3 1 1 0/0 8 1/3	Total 18/25 3/4 21/29 4/221
PASSING	56 3 0 2 0 0	3198 628 25 0 23 0 0 0 0	p.% Yd./Att. 54.6 7.80 54.9 6.16 42.9 3.57 0.0 0.00 66.7 7.67 0.0 0.00 0.0 0.00 0.0 0.00 0.0 0.00 53.8 7.31 57.2 6.67	TD TD% 19 4.6 5 4.9 0 0.0 0 0.0 0 0.0 0 0.0 0 0.0 0 0.0 0 0.0 0 0.0 24 4.5 15 3.3	Int	9 72t 9 49 6 17 0 0 0 13 0 0 0 0 0 0 0 0 0 72t	Sack/Lost 20/138 5/45 2/14 1/7 0/0 0/0 1/7 0/0 1/9 30/220 31/224	Rtg. 83.4 73.5 13.1 0.0 89.6 39.6 39.6 77.5 62.9

					DEN	IVE	ĸ	_
1987	DE	FE	N:	SIVE	STA	YT?	5	
	(ba	ised o	n coacl	hes' film revi	iew)			
	TT	UT	Α	S-YDS	I-YDS	PD	FF	FR
Ryan Hunley	125 104	96 67	29 37	1.5-7 1-3	3-7 2-64	2	0	1
Mecklenburg	97	81	16	7-47	3-23	4	2	1
Lilly R. Jones	95 88	64 45	31 43	0-0 7-59	3-29 0-0	3	1	2
Harden	87	63	24	0-0	4-85	8	1	ŏ

		(Di	aseu c	III COat	ales IIIIII levi	iew)			
		TT	UT	Α	S-YDS	I-YDS	PD	FF	FR
- 1	Ryan	125	96	29	1.5-7	3-7	2	0	- 1
2	Hunley	104	67	37	1-3	2-64	4	1	0
3		97	81	16	7-47	3-23	4	2	1
4	Lilly	95	64	31	_0-0	3-29	3		2
5 6	R. Jones Harden	88 87	45 63	43 24	7-59 0-0	0-0 4-85	8	0	0
7		87 78	48	30	0-0 2-3	4-85 0-0	1	0	0
8	Kragen Fletcher	70	49	21	4-30	0-0	Ó	0	1
9		61	41	20	0.5-1	0-0	2	ő	ó
10	Townsend	57	42	15	1-9	0-0	ō	ő	ŏ
11	Robbins	51	45	6	1-14	3-9	5	0	0
	Winn	40	28	12	0-0	0-0	1	- 1	- 1
	Castille	38	35	3	0-0	0-0	1	0	0
	Wilson	36	32	4	1-8	0-0	1	0	ō
	D. Smith	35	25	10	0-0	2-21	2	0	2
	Dennison Clark	30 28	22 15	8 13	0-0 0-0	1-10 3-105	3	1	0
18	Joiner	28 26	15	11	0-0	3-105 0-0	1	0	0
19	Tupper	22	18	4	1.5-0	0-0	Ó	0	0
	E. Johnson	21	14	7	0-0	0-0	ĭ	ŏ	ŏ
21	S. Bryan	20	14	6	0-0	0-0	ó	0	0
	R. Jackson	20	14	6	0-0	0-0	1	0	0
23	Lucas	15	11	4	2-18	1-11	1	0	- 1
	Gilbert	14	6	8	0-0	0-0	- 1	1	1
25	Fitzhugh	12 11	11	1	0-0 0-0	0-0	1	0	0
26 27	Dodge Woodard	10	9	2	0.5-10	0-0 0-0	0	0	0
	Brooks	8		3	1-16	0-0	0	0	1
29	Rudolph	6	5 5	1	0-0	0-0	ñ	Ô	ó
	L. Jones	6	4	ż	0-0	0-0	ñ	ŏ	ŏ
31	Knox	5	4	- 1	0-0	0-0	0	0	0
	McLean	5	2	3	0-0	0-0	0	0	0
	Lobenstein	3	3	0	0-0	0-0	0	0	0
34	Russell	5 5 3 2 2	4 2 3 2	Ō	0-0	0-0	0	0	0
26	M. Smith	2	1	1	0-0 0-0	0-0 0-0	0	0	0
36	D. Jones MacDonald	1	0	1	0-0	0-0	0	0	0
38	Haynes	ó	0	0	0-0	3-39	3	0	0
30	Munford	ő	Ô	ŏ	0-0	0-0	ñ	1	2
	Plummer	ő	0	ŏ	0-0	0-0	ñ	i	ñ
	TOTALS	1,330	943	387	31-225	28-403	51	10	13

1987 GA	MES	STARTED	
OFFENSE -		DEFENSE -	
QB Elway, John QB Karcher, Ken RB Caldwell, Scott RB Dudek, Joe RB Lang, Gene RB Willhite, Gerald RB Winder, Sammy	12 3 1 2 8 3	DE Bowyer, Walt DE Bryan, Steve DE Gilbert, Freddie DE Jones, Rulon DE Woodard, Ray NT Townsend, Andre NT Tupper, Jeff	1
FB Bell, Ken B Micho, Bobby WR Brown, Laron WR Judskon, Marke WR Mates, Marke WR Mates, Rick WR Nattiel, Ricky WR Swanson, Shane WR Watson, Steve TE Andrews, Mitch TE Kay, Clarence TE Mobley, Orson C Lee, Larry C Peavey, Jack T Betcher, Kevin T Kartz, Keith T Lanier, Loave G Blebop, Keith G Hood, Winford G Blebop, Keith G Hood, Winford G Humphries, Stefan	1 3 3 1 1 9 3 3 3 2 1 3 3 4 4 4 4 4 4 4 1 1 3 2 14 4 5 2 2 7	NT/LB Krágen, Greg LB Dodge, Kink LB Fletcher, Simon LB Huniey, Flicky LB Jolner, Tim LB Jolner, Tim LB Johner, Tim LB Westenburg, Karl LB Ryan, Jim LB Winn, Bryant CB Clark, Kevin CB Harden, Mike CB Haynes, Mark CB Haynes, Mark CB Johnson, Karl CB Rudolph, Martin CB Rudolph, Martin CB Rudolph, Slave S Jackson, Roger S Jones, Daryil S Jones, Leonard S Rubbins, Ranyil S Robbins, Ranyil S Robbins, Ranyil S Robbins, Sanyil S Smith, Dennis	11 11 11 11 11 11 11 11 11 11 11 11 11

1987 COACHES

Dan Reeves (Head Coach), Marvin Bass (Special Assistant), Rubin Carter (Asst. Defensive Line), Joe Collier (Asst. Head Coach/Defense), Chan Galley (Wide Receiver/Singlin Ends), Alex Gibbs (Offensive Line), Stan Jones (Defensive Line), Al Miller (Strength/Conditioning), Myrel Moore (Linebackers), Nick Nicolau (Running Backs), Mikk Nolan (Special Teams), Mikk Shanahan (Off. Coordinator/OBs), Charlie West (Def. Backs).

INDIVIDUAL Points Rushing Yards Passing Yards Passer Rating Receptions Interceptions Sacks	PLAYER NO. Karlis 9.1 Winder .741 Elway 3.198 Elway 8.3.4 V. Johnson .684 V. Johnson .42 Harden .4 R. Jones .7	AFC RANK 4 5 3 7 13 23t 6t 10t	NFL RANK 6 11 4 12 25 38t 15t 25t	NFL LEADER NO. Andersen (NO) 121 White (LAR) 1,374 Lomax (STL) 3,387 Montana (SF) 102.1 Smith (STL) 1,117 Smith (STL) 91 Wilburn (WAS) 9 White (PHI) 21
Points Per Game Total Yards Per G Yards Per Play . Rushing Yards Pe		AFC RANK 2 1 2t 6 2	NFL RANK 4t 2 4t 12 3	NFL LEADER NO. San Francisco .30.6 San Francisco .399.1 San Francisco .5.7 San Francisco .139.8 Miami .258.4
Points Per Game Total Yards Per G Yards Per Play . Rushing Yards Pe		AFC RANK 3 5 9t 9 4	NFL RANK 7 9 19t 20 5	NFL LEADER NO. Indianapolis 15.9 San Francisco 273.0 Chicago 4.3 Chicago 94.2 San Francisco 165.6

Pro Bowl (3): G Keith Bishop, QB John Elway, LB Karl Mecklenburg. AP All-Pro (2): QB John Elway (second team), LB Karl Mecklenburg (second team). AP NFL MVP: QB John Elway.

1987	NFL	. S	TAI	NDIN	IGS	
AFC EAST Team y-Indianapolis New England Miami Buffalo New York Jets	W 9 8 8 7 6	L 6 7 7 8 9	T 0 0 0 0	Pct .600 .533 .533 .467 .400	PF 300 320 362 270 334	PA 238 293 335 305 360
AFC CENTRAL Team y-Cleveland x-Houston Pittsburgh Cincinnati	W 10 9 8 4	L 5 6 7	T 0 0 0	Pct .667 .600 .533 .267	PF 390 345 285 285	PA 239 349 299 370
AFC WEST Team *y-Denver x-Seattle San Diego L.A. Raiders Kansas City	W 10 9 8 5 4	L 4 6 7 10	T 1 0 0 0	Pct .700 .600 .533 .333 .267	PF 379 371 253 301 273	PA 288 314 317 289 388
NFC EAST Team y-Washington Dallas St. Louis Philadelphia New York Giants	W 11 7 7 7 6	L 4 8 8 8	T 0 0 0 0	Pct .733 .467 .467 .467 .400	PF 379 340 362 337 280	PA 285 348 368 380 312
NFC CENTRAL Team y-Chicago x-Minnesota Green Bay Tampa Bay Detroit	W 11 8 5 4	L 4 7 9 11	T 0 0 1 0	Pct .733 .533 .367 .267	PF 356 336 255 286 269	PA 282 335 300 360 384
NFC WEST Team *y-San Francisco x-New Orleans L.A. Rams	W 13 12 6	L 2 3 9	T 0 0	Pct .867 .800 .400	PF 459 422 317	PA 253 283 361

0 x - Playoffs; y - Division Title; * - Home-field Advantage

.200

205

436

12

WILD CARD PLAYOFF GAMES

1/3 - at Houston 23, Seattle 20 (OT) 1/3 - Minnesota 44, at New Orleans 10

DIVISIONAL PLAYOFF GAMES

1/9 - at Cleveland 38, Indianapolis 21 1/9 - Minnesota 36, at San Francisco 24 1/10 - at Denver 34, Houston 10 1/10 - Washington 21, at Chicago 17

CONFERENCE CHAMPIONSHIPS

1/17 - at Denver 38, Cleveland 33 1/17 - at Washington 17, Minnesota 10

SUPER BOWL XXII (SAN DIEGO) 1/31 - Washington 42, Denver 10

Atlanta

TATISTICS

Head Coach: Dan Reeves AFC West: 1st Home Stadium: Mile High Stadium

	не	ad Coach	: Dan Reeve	S AFC	West: 1s	t Home S	taaium	iville	High 5	tadium			
Date	Score 38-36 21-10 33-7 27-20 29-14 31-14 10-22 20-13 21-10 3-9 38-17 16-19 34-28 10-37 31-30 16-41	Opponer L.A. Raid at Pitisb at Philsb at Philsb at Seattle at San Dies Kansas (at New \) Cincinna at Kansa	Jers urgh elphia land iego fork Jets laiders to city fork Giants ti s City ton	5 6 7 7 7 7 7 7 7 5 4 4	tance 5,695 7,305 3,839 5,804 6,082 5,662 3,759 6,153 5,012 5,715 5,716 8,705 7,199 5,905 3,697	RUSHING Winder Willhite Elway Sewell Lang Kubiak Bell Johnson M. Jackson Boddie Horan Mobley Norman BRONCOS OPPONENTS	S		No. 240 85 52 23 29 6 9 5 2 1 1 1 455 432	Yds. 789 365 257 123 94 22 17 15 6 2 0 -1 -11 1678 1651	Avg. 3.3 4.3 4.3 5.3 3.2 3.7 1.9 3.0 2.0 0.1 0.1 1.0 -11.0 3.7 3.8	Long 31 42 24 15 14 10 12 6 5 2 0 -1 -11 42 60t	TD 9 5 1 1 1 0 0 0 0 0 0 0 0 17 13
TEAM STATISTICS TOTAL FIRST DOV Rushing Passing Penalty 3RD DOWN: MADI 3rd Down Pct. 4TH Down: Made/ 4th Down Pct. TOTAL NET YARD: Avg. Per Game Total Plays Avg. Per Game Total Rushes Avg. Per Rush NET YARDS PASS Avg. Per Rush CT YARDS PASS Avg. Per Game Cost-reforded.	VNS E/ATT Att S HING		Den 319 94 184 41 92/222 41.4 2/5 40.0 5216 326.0 1042 5.0 1678 104.9 455 3.7 3538 221.1		Opp 291 33 177 21 5/222 33.8 7/15 5/222 33.8 7/15 1026 4.8 1651 103.2 432 3.8 8 296 206.0 00/450	RECEIVING Willhite Watson M. Jackson Johnson Winder Sewell Mobley Sampson Kay Lang Hackett Bell Wilson Elway Studdard BRONCOS OPPONENTS	S		No. 64 45 38 31 26 23 22 21 15 13 3 2 1 1 1 1 3 306 301	Yds. 529 699 738 363 171 294 332 259 195 105 48 10 43 23 3811 3755	8.3 15.5 19.4 11.7 6.6 12.8 15.1 12.3 13.0 8.1 16.0 5.0 43.0 23.0 22.0 12.5 12.5	Long 34 46 53 34t 20t 40 32 43 34 26 19 7 43t 23t 23t 53 57t	TDD 33 33 11 22 55 11 11 00 11 12 22 21
Sacked/Yards L Gross Yards Att/Completion Completion Pct Had Intercepted Avg. Per Pass P PUNTS/AVERAGE NET PUNTING AV TOTAL RETURN Y, Punt Returns/A Kickoff Returns, Intercept. Ret./ PENALTIES/YAGLIL LI TOUCHDOWNS Rushing Rushing Rushing	i Play G ARDAGE verage /Average /Average S		38/273 3811 549/306 55.7 16 6.0 86/39.3 33.0 1964 48/11.5 53/20.6 18/17.7 104/910 24/13 45 17 22 26	54 86 65 16 127	9/459 3755 5/301 55.2 18 5.5 6/42.9 34.2 2024 40/9.1 5/20.0 6/22.7 7/1034 32/17 36 13 21	INTERCEPTI Harden Wright Lilly Foley Hunley Dennison Smith Wilson BRONCOS OPPONENTS PUNTING Weil Norman Horan		No. 34 30 21	No. 63 3 2 1 1 1 1 18 16 Yds. 1344 1168 864	Yds. 179 56 22 39 22 5 0 -5 318 363 Avg. 39.5 39.5 41.1	4	5 55 2 57 8 50	TD 2 0 0 0 0 0 0 0 2 2 8 0
Returns Extra Points Made Field Goals Made// TOTAL POINTS SCORE BY PERIOI BRONCOS OPPONENTS	Attempts	2 131 92	6 44/45 20/28 378 3 4 89 89 61 116	OT 0 0	2 35/36 24/32 327 Total 378 327	BRONCOS OPPONENTS PUNT RETU Willhite Johnson M. Jackson Harden		86 86	3376 3689 lo. 42 3 2 1	39.3 42.9 FC Yds 8 46 0 3 0 0 4	8 11. ⁻ 6 12.0 7 3.5	7 59 Long 70t 19 6 6	1 0 TD 1 0 0
SCORING Karlis Winder Willhite Lang Harden Watson Elway Sewell Johnson Townsend Studdard M. Jackson Wilson Woodard Kay Mobley Jones	TD Ru 0 0 0 14 9 9 3 1 1 3 0 0 2 1 1 2 1 0 1 0 0 1 0 0 0 0 0	5 3 2 0 3 1 1 2 0 1 1 1 0 1		FG S 0/28 0 0/0 0 0 0/0 0 0/0 0 0 0	1 104 84 1 54 1 18 1 18 1 12 1 12 1 12 6 6 6 6 6 6	BRONCOS OPPONENTS KICKOFF RE Bell Lang Willhite Johnson Hunley M. Jackson Ryan BRONCOS OPPONENTS FIELD GOAL Distance Karlis OPPONENTS	S BREAKI 1-19 0/0	20-2		8 55 16 36 Yds. 531 480 35 21 11 16 0 1094 1299	2 11.5 2 9.5 Avg. 23.1 22.9 11.7 10.5 5.5 16.0 0.0 20.6 20.0	70t 30 Long 42 42 23 21 6 16 0 42 51	2 0 TD 0 0 0 0 0 0 0 0 0 0 0 0 0 0 0 0 0
TEAM BRONCOS OPPONENTS PASSING	0 0 45 17 36 13	0 22	0 0/0 6 44/45 2 2 35/36 2	0/0 1 0/28 2 4/32 0	2 2 378	SACKS: Jon 4, Woodard Comeaux 1,	es 13.5, I 3, Tow Lilly 1, T	Meckler nsend Jacks	nburg 9 2.5, D. on 0.5,	Hunley 0.5	, Team 1,	TOTAL 4	bbins on 1, 49.0 Rtg.
Elway Kubiak Willhite Norman Sewell Johnson BRONCOS OPPONENTS	504 38 4 1 1 549 545	280 23 1 1 1 0 306 301	3485 249 111 43 23 0 3811 3755	55.6 60.5 25.0 100.0 100.0 0.0 55.7 55.2	6.91 6.55 2.75 43.00 23.00 0.00 6.94 6.89	19 1 0 1 1	3.8 2.6 0.0 100.0 100.0 4.0 3.9	13 3 0 0 0 16 18	2 7 0 0 0 0 0	2.6 53 2.9 26 1.0 11 1.0 43t 1.0 23t 1.0 0 2.9 53 3 57t	32/ 3 38/	233 8/23 0/0 0/0	79.0 55.7 39.6 158.3 158.3 39.5 78.7 75.9



(based on coaches' film review)									
	TT	UT	Α	S-YDS	I-YDS	PD	FF	FR	
1 Hunley	164	99	65	0.5-0	1-22	2	2	1	
2 Mecklenburg	127	83	44	9.5-96	0-0	3	1	1	
3 Jones	96	52	44	13.5-152	0-0	5	1	1	
4 Woodard	93	63	30	3-23	0-0	2	3	1	
5 Foley	92	56	36	0-0	2-39	4	0	1	
6 Ryan	91	58	33	1-5	0-0	0	1	0	
7 Smith	88	66	22	1-9	1-0	12	2	1	
8 Lilly	82	45	37	1-16	3-22	10	0	0	
9 Wright	77	59	18	0-0	3-56	9	0	1	
10 Harden	75	64	- 11	0-0	6-179	9	1	0	
11 Townsend	70	42	28	2.5-33	0-0	0	0	- 1	
12 Kragen	60	29	31	0-0	0-0	1	0	1	
13 T. Jackson	58	45	13	0.5-0	0-0	1	1	0	
14 Wilson	56	44	12	0-0	15	8	0	0	
15 Robbins	48	40	8	4-51	0-0	6	1	2	
16 Fletcher	43	26	17	5.5-41	0-0	2	0	2	
17 Dennison	30	21	9	1-8	1-5	1	1	0	
18 Haynes	26	16	10	0-0	0-0	1	1	0	
19 Colorito	18	- 11	7	0-0	0-0	0	0	2	
20 Gilbert	17	13	4	4-45	0-0	0	0	0	
Carter	17	11	6	0-0	0-0	0	0	0	
22 Hunter	3	2	- 1	0-0	0-0	1	0	0	
23 Comeaux	1	- 1	0	1-9	0-0	0	2	1	
TOTALS	1,432	946	486	48-488	18-318	77	17	16	

1986 G	IAMES	5 5	TARTE)			
OFFENSE -		DEFE	DEFENSE				
QB Elway, John	16	DE	Jones, Rulon	16			
RB Lang, Gene	2	DE	Townsend, Andre	16			
RB Sewell, Steve	2	NT	Carter, Rubin	2			
RB Willhite, Gerald	12	NT	Kragen, Greg	14			
RB Winder, Sammy	15	LB	Dennison, Rick	2			
WR Jackson, Mark	1	LB	Fletcher, Simon	2			
WR Johnson, Vance	7	LB	Hunley, Ricky	15			
WR Sampson, Clint	5	LB	Jackson, Tom	14			
WR Watson, Steve	16	LB	Mecklenburg, Karl	16			
TE Hackett, Joey	4	LB	Ryan, Jim	14			
TE Kay, Clarence	12	LB	Woodard, Ken	1			
TE Mobley, Orson	3	CB	Harden, Mike	16			
C Bryan, Billy	16	CB	Wright, Louis	16			
T Lanier, Ken	16	S	Foley, Steve	15			
T Studdard, Dave	15	S	Lilly, Tony	1			
G Bishop, Keith	14	S	Robbins, Randy	2			
G Cooper, Mark	5	S	Smith, Dennis	14			
G Hood, Winford	2						

13

G Howard, Paul

Dan Reeves (Head Coach), Marvin Bass (Special Assistant), Joe Collier (Asst. Head Coach/Defense), Chan Gailey (Special Teams/Tight Ends), Alex Gibbs (Offensive Line), Stan Jones (Defensive Line), Al Miller (Strength/Conditioning), Myrel Moore (Linebackers), Nick Nicolau (Running Backs), Mike Shanahan (Off. Coordinator/Quarterbacks and Wide Receivers), Charlie West (Def. Backs).

1986 LEADERS / RANKINGS

.,, 00 =		- /		
INDIVIDUAL Points Rushing Yards Passing Yards Passer Rating Receiving Yards Receptions Interceptions Sacks	PLAYER .NO. Karlis .104 Winder .789 Elway .3,485 Elway .79.0 M. Jackson .738 Willhite .64 Harden .6 R. Jones .13.5	AFC RANK 3 7 7 9 20 12t 5t 4	NFL RANK 8 17 9 11 35 19t 11t 8	NFL LEADER NO. Franklin (NE) 140 Dickerson (Rams) .1,821 Marino (MIA) 4,746 Kramer (MIN) 92.6 Rice (SF) 1,570 Christensen (Raid.) 95 Lott (SF) 10 Taylor (NYG) 20,5
Points Per Game Total Yards Per G Yards Per Play . Rushing Yards Pe		AFC RANK 5 9 6t 7	NFL RANK 6 15 11t 20 10	NFL LEADER .NO. Miami .26.9 Cincinnati .405.6 Miami .6.3 Chicago .168.8 Miami .298.7
Points Per Game Total Yards Per G Yards Per Play . Rushing Yards Pe		AFC RANK 5 3 1t 1 7	NFL RANK 15 9 5t 5 16	NFL LEADER .NO. Chicago .11.7 Chicago .258.1 Chicago .4.1 New York Giants .80.3 St. Louis .164.8

Pro Bowl (6): G Keith Bishop, QB John Elway, DE Rulon Jones, LB Karl Mecklenburg, S Dennis Smith, RB Sammy Winder. AP All-Pro (2): DE Rulon Jones (first team), LB Karl Mecklenburg (first team). Football News AFC Player of the Year: LB Karl Mecklenburg. UPI AFC Defensive Player of the Year: DE Rulon Jones.

1986	NFL	. s	TAI	NDIN	1GS	
AFC EAST -	W	L	Т	Pct	PF	PA
v-New England	11	5	0	.688	412	307
x-New York Jets	10	6	Ö	.625	364	386
Miami	8	8	0	.500	430	405
Buffalo	4	12	0	.250	287	348
Indianapolis	3	13	0	.188	229	400
AFC CENTRAL -						
Team	W	L	T	Pct	PF	PA
*y-Cleveland	12	4	0	.750	391	310
Cincinnati	10	6	0	.625	409	394
Pittsburgh	6	10	0	.375	307	336
Houston	5	11	0	.313	274	329
AFC WEST -						
Team	W	L	Ţ	Pct	PF	PA
y-Denver	11	5	0 0	.688	378	327
x-Kansas City Seattle	10 10	6 6	0	.625 .625	358 366	326 293
L.A. Raiders	8	8	0	.500	323	346
San Diego	4	12	0	.250	335	396
NFC EAST	w		т	Dat	DE	PA
Team *v-New York Giants	•••	L 2	0	Pct .875	PF 371	236
x-Washington	12	4	0	.750	368	296
Dallas	7	9	0	.438	346	337
Philadelphia	5	10	1	.344	256	312
St. Louis	4	11	1	.281	218	351
NFC CENTRAL -						
Team	w	L	т	Pct	PF	PA
y-Chicago	14	2	0	.875	352	187
Minnesota	9	7	Ö	.563	398	273
Detroit	5	11	0	.313	277	326
Green Bay	4	12	0	.250	254	418
Tampa Bay	2	14	0	.125	239	473
NFC WEST -						
Team	W	L	T	Pct	PF	PA
y-San Francisco	10	5	1	.656	374	247
x-L.A. Rams	10	6	0	.625	309	267
Atlanta	7	8	1	.469	280	280
New Orleans	7	9	0	.438	288	287
x – Play	offs; y – D	ivision T	îtle; * – l	Home-field Ad	vantage	

WILD CARD PLAYOFF GAMES

12/28 - at New York Jets 35, Kansas City 15 12/28 - at Washington 19, L.A Rams 7

DIVISIONAL PLAYOFF GAMES

1/3 - at Cleveland 23, New York Jets 20 (OT) 1/3 - Washington 27, at Chicago 13

1/4 - at Denver 22, New England 17

1/4 - at New York Giants 49, San Francisco 3

CONFERENCE CHAMPIONSHIPS

1/11 - Denver 23, at Cleveland 20 (OT) 1/11 - at New York Giants 17, Washington 0

SUPER BOWL XXI (PASADENA, CALIF.) 1/25 - New York Giants 39, Denver 20

STATISTICS

Head Coach: Dan Reeves AFC West: 2nd Home Stadium: Mile High Stadium

		Hea	d Coad	ch: [Dan Ree	ves Al	C	West: 2n	d Home	Stadium	: Mil	e High S	Stadium				
Date	Scor 16-2 34-2 44-2 26-3 31-2 15-1 13-1 30-1 10-3 17-1 30-2 28-3 31-2	0 3 8 0 0 0 0 0 0 6 4 1	Oppor at L.A New C at Atla Miami Houst at Ind Seattle at Kar at Sar San F San D at L.A at Pitt	. Rai Orlea anta i con ianaj e (O isas i Die ranci liego . Rai	oolis T) City go isco (OT) ders (OT		5.7 3.7 7.6 6.5 7.7 6.5 7.7	lance 2,522 4,488 7,903 3,614 4,699 0,128 4,899 8,248 7,312 3,173 4,376 3,161 6,797	RUSHING Winder Lang Sewell Elway Willhite V. Johnso Poole Kubiak Norman BRONCOS OPPONEN RECEIVIN	n B ITS		No. 199 84 82 50 66 10 4 1 1 497 475	12 6	4 8 7 8 9 9 9 1	vg. 3.6 3.8 3.4 5.1 3.6 3.6 3.0 6.0 0.0 3.7 4.2	Long 42 26 16 22 14 14 6 6 0 42 61t Long	TD 8 5 4 0 0 0 0 0 0 0 20 10 TD
Dec 8 L Dec 14 W Dec 20 W TEAM STATISTIC: TOTAL FIRST DO' Rushing Passing Penalty 3rd Down Pct. 4TH DOWN: MAD 4th DOWN PCT TOTAL NET YARD Avg. Per Game Total Plays	14-1 14-1 27-2 S WNS DE/ATT DE/ATT	7 3		laide is Cit	rs (OT)	9 3 2 4 2 5 0 0 6 5	7 6 5 7	5,042 9,209 6,283 Opp 290 103 168 19 4/230 32.2 8/20 40.0 5179 323.7 1069	Watson V. Johnso Willhite Winder Kay J. Wright Sampson Sewell Lang B. Johnso Cooper Barber BRONCOS OPPONEN	n on Sits		61 51 35 31 29 28 26 24 23 19 1 1 329 277	918 727 297 197 339 246 432 224 180 380	5 1 1 1 7 7 7 7 7 7 9 1 1 5 5 1 1 1 1 1 1 1 1 1 1 1 1 1 1 1	5.0 4.1 8.5 6.4 1.7 8.8 6.6 9.3 7.8 0.0 3.0 8.0 2.0	60 63t 21 24 27 30 46 54t 24 65t 13 8 65t 73	5 3 1 0 3 1 4 1 2 3 0 0 23 22
Avg. Per Play NET YARDS RUSI Avg. Per Game Total Rushes Avg. Per Rush NET YARDS PASS Avg. Per Game Sacked/Yards I Gross Yards Att./Completion Pct Had Intercepte Avg. Per Pass	SING Lost ns t.				4. 185 115. 49 3. 364 227. 38/30 395. 617/32 53.	8 1 7 7 7 5 5 8 7 2 9 3 3	4	4.8 1973 123.3 47.5 4.2 3206 200.4 7/378 3584 7/277 50.6 24 5.4	INTERCEP Harden L. Wright Foley D. Smith Wilson Lilly Hunter Woodard Robbins BRONCOS OPPONEN	3		No. 5 5 3 3 3 2 1 1 1 1 24 23	20 18 290 332	2 2 4 7 1 6 1 1 3 1 1 3 1 1 1 1 1 1 1 1 1 1 1 1	0.0 8.8 5.7 5.3 2.7 2.0 0.0 8.0 3.0 2.1	42t 24 29 39 8 4 20 18 3 42t 69t	TD 1 0 0 0 0 0 0 0 1 2
PUNTÍS/AVERAGE NET PUNTING AV TOTAL RETURN \ PUNT RETURN \ PUNT RETURN \ PUNT RETURN \ PENALTIES/YARD FUMBLES/BALL RUSHING RUSHING PASSING RETURN RETURN RUSHING PASSING RETURN RETURN RUSHING RETURN	/G YARDAG Average s/Average 'Average)S	ne.			94/40. 34. 192 46/9. 52/23. 24/12. 85/67 24/ 4	0 0 3 1 1 7 8 5	6 ² 23 9	1/41.1 34.3 2003 18/8.6 1/21.0 3/14.4 1/953 22/12 35 10 22 3	PUNTING Norman Team BRONCOS OPPONEN V. Johnso Willhite BRONCOS OPPONEN	ITS Furns n	No. 92 2 94 94	Yds. 3764 0 3764 3868 No. 30 16 46 38	40.9 0.0 40.0 41.1 FC Y	7B 12 0 12 11 (ds. 260 169 429 325	1 1	0 0 6 61 9 68 Long 38 5 18	B — 2 2 2 TD 0 0 0 0 0
Extra Points Made Field Goals Made/ TOTAL POINTS SCORE BY PERIO BRONCOS OPPONENTS	/Attemp IDS		2 142 89		41/4- 23/2- 38- 3 39 10	4 8 0 4 0 08		35/36 26/33 329 Total 380 329	KICKOFF V. Johnso Lang Willhite Hunter Sewell BRONCOS	n S		No. 30 17 2 2 1 52	1203	0 2 1 2 0 2 3 1 9 2 3 2	4.7 1.2 0.0 6.5 9.0 3.1	39 33 20 18 29 39	TD 0 0 0 0
SCORING Karlis Winder Lang Sewell Watson Willhite Sampson V. Johnson B. Johnson Kay Harden J. Wright L. Wright BRONCOS OPPONENTS	TD 0 8 7 5 5 4 4 3 3 3 3 1 1 1 4 5 3 6	Ru 0 8 5 4 0 3 0 0 0 0 0 0 20 10	Pa 0 0 2 1 5 1 4 3 3 3 0 1 0 23 22	Rt 0 0 0 0 0 0 0 0 0 1 0 1 2 4	PAT 41/44 0/0 0/0 0/0 0/0 0/0 0/0 0/0 0/0 0/0	FG 23/38 0/0 0/0 0/0 0/0 0/0 0/0 0/0 0/0 0/0 0/		110 48 42 30 30 24 24 18 18 18 18 6 6 6 18	FIELD GO. Distance Karlis OPPONEN KARLIS: ((37G,51N) (24G,23G) (42G,39N) SACKS: M	AL BREAK 1-19 2/2 ITS 1/1 24G) (43G (51N) (43N (19G) (38N) (35N) () Mecklenbur Woodard 3	,48G 1,32G 1,32G 1,50N (25G	64 7/9 7/9 //11) (42G,2: ,30G,18i ,36G) (4 ,34N,43G	1346 30-39 6/11 10/10 5G,47G) G,28N) (3 8N,24G) G)	40-49 8/11 3/8 (43G, 33N,52 (28N,	34G) 2N,56 34G) 3, Tov	98t	1 Total :3/38 :6/33 4G)
PASSING Elway Kubiak Willhite Norman Winder Sewell V. Johnson BRONCOS OPPONENTS	Att. 605 5 3 1 1 1 617 547	C	327 2 0 0 0 0 0 329 277		Yds. 3891 61 0 0 0 3952 3584	Comp.% 54.0 40.0 0.0 0.0 0.0 0.0 53.3 50.6		Yd./Att. 6.43 12.20 0.00 0.00 0.00 0.00 0.00 6.41 6.55	TD 222 1 0 0 0 0 0 0 23 22	TD% 3.6 20.0 0.0 0.0 0.0 0.0 0.0 4.0	2	3 0 0 0 0 0 0 0 0 0 0 0 0 0 0 0 0 0 0 0	3.8 6 0.0 5 0.0 0.0 0.0 0.0 0.0 0.0 3.7 6	LG 555t 54t 0 0 0 0 0 0 0 0 0 0 0 0 0 0 0 0 0 0 0	38/	307	Rtg. 70.0 125.7 39.5 39.5 39.5 39.5 39.5 70.0 66.5

1985 DEFENSIVE STATS

(based on unofficial press box statistics) UT A S-YDS I-YDS PD FF FR 5-100 18 2 1 Harden 82 72 64 1-11 0 81 0-0 0-0 0 2 Busick 17 79 0 70 1-18 3 Woodard 3-32 3 9 4 Jones 68 58 10-84 0-0 10 5 Lilly 54 13 0-0 2-4 4 6 Smith 66 54 12 4-27 3-46 17 7 Mecklenburg 65 60 13-103 0-0 5 52 38 8 Rvan 58 1-8 0-0 0 0 48 9 Foley 3-47 0-0 10 10 Carter 47 39 1-7 0-0 0 11 L. Wright 44 41 0-0 5-44 15 0 12 Townsend 27 5-46 0-0 0 13 Chavous 29 23 6-34 0-0 0 14 T. Jackson 28 19 0-0 0-0 Ō 15 Dennison 25 22 0-0 0-0 Λ Ω 22 0-0 3-8 Wilson 25 12 0 17 Hunter 23 19 0-0 1-20 0 0 18 Hunley 19 18 0-0 0-0 19 Fletcher 17 12 1-11 20 Robbins 16 16 0-0 0 0 1-3 2-15 21 Kragen 13 11 0-0 0 0 0

Λ 797 139 47-378 1985 GAMES STARTED

6

936

22 Comeaux

TOTALS

0-0

0-0 Ω Ω Ω

98 10 12

24-290

1700 CIAIN		JIAKILD	
OFFENSE		DEFENSE -	
QB Elway, John	16	DE Chavous, Barney	1
RB Lang, Gene	2	DE Jones, Rulon	1
RB Sewell, Steve	2	DE Townsend, Andre	
RB Willhite, Gerald	4	NT Carter, Rubin	1
RB Winder, Sammy	12	NT Kragen, Greg	
WR Johnson, Butch	7	LB Busick, Steve	1
WR Johnson, Vance	8	LB Dennison, Rick	
WR Watson, Steve	15	LB Fletcher, Simon	
TE Barber, Mike	1	LB Hunley, Ricky	
TE Kay, Clarence	16	LB Jackson, Tom	
TE Wright, James	12	LB Mecklenburg, Karl	
C Bryan, Billy	16	LB Ryan, Jim	1-
T/TE Cooper, Mark	2	LB Woodard, Ken	
T Lanier, Ken	16	CB/S Harden, Mike	1
T Studdard, Dave	15	CB Wilson, Steve	
G Bishop, Keith	14	CB Wright, Louis	1
G Hood, Winford	3	S Foley, Steve	1
G Howard, Paul	15	S Lilly, Tony	
		S Robbins, Randy	
		S Smith, Dennis	1

1985 COACHES

Dan Reeves (Head Coach), Marvin Bass (Special Assistant), Joe Collier (Asst. Head Coach/Defense), Chan Gailey (Special Teams/Defensive Asst.), Alex Gibbs (Head Offensive Line), Stan Jones (Defensive Line), Al Miller (Strength/Conditioning), Myrel Moore (Linebackers), Nick Nicolau (Running Backs), Mike Shanahan (Offensive Coordinator/Quarterbacks and Wide Receivers), Doc Urich (Tight Ends/Asst. Offensive

AFC NFL

		AI U	MI L	
INDIVIDUAL	PLAYERNO.	RANK	RANK	NFL LEADERNO.
Points	Karlis110	6	8	Butler (CHI)
Rushing Yards	Winder	14	27	Allen (Raid.) 1,759
Passing Yards	Elway3,891	2	2	Marino (MIA) 4,137
Passer Rating	Elway70.2	8	17t	O'Brien (NYJ) 96.2
Receiving Yards	Watson915	14	22	Largent (SEA)1,287
Receptions	Watson61	14	24	Craig (SF)92
Interceptions	Harden/L. Wright 5	12t	21t	Walls (DAL)9
Sacks	Mecklenburg13	4	8t	Dent (CHI)
		AFC	NFL	
OFFENSE		RANK	RANK	NFL LEADERNO.
Points Per Game		4	7	San Diego29.2
Total Yards Per Ga	ame	6	10	San Diego408.4
Yards Per Play		11	20	San Diego 5.9
Rushing Yards Pe	r Game115.7	8	16	Chicago
Net Passing Yards	s Per Game227.8	4	6	San Diego304.4
		AFC	NFL	
DEFENSE		RANK	RANK	NFL LEADERNO.
Points Per Game		7	13	Chicago12.4
	ame	7	13	Chicago258.4
	4.8	5t	9t	New York Giants 4.2
	r Game123.3	7	13	Chicago82.4
	s Per Game 200.4	6	14	Washington 171.6

Pro Bowl (4): DE Rulon Jones, LB Karl Mecklenburg, S Dennis Smith. CB Louis Wright. AP All-Pro (2): DE Rulon Jones (second team), LB Karl Mecklenburg (first team).

1985 NEL STANDINGS

1700	NFL	_ >	IA	NDIL	CDV	
AFC EAST						
Team	W	Ļ	Ţ	Pct	PF	PA
y-Miami	12	4	0	.750	428	320
x-New York Jets	11	5	0	.688	393	264
x-New England	11	5 11	0	.688	362	290
Indianapolis Buffalo	5 2	14	0	.313 .125	320 200	386 381
Bullalo	2	14	U	.120	200	301
AFC CENTRAL						
Team	W	L	Т	Pct	PF	PA
y-Cleveland	8	8	0	.500	287	294
Cincinnati	7	9	0	.438	441	437
Pittsburgh	7	9	0	.438	379	355
Houston	5	11	0	.313	284	412
AFC WEST			_			
Team	W	L	T	Pct	PF	PA
*y-L.A. Raiders	12 11	4 5	0 0	.750 .688	354 380	308 329
Denver Seattle	8	3 8	0	.500	3 60 349	303
San Diego	8	8	0	.500	349 467	435
Kansas City	6	10	0	.375	317	360
Nansas Ony	U	10	U	.010	017	300
NFC EAST						
Team	W	L	T	Pct	PF	PA
y-Dallas	10	6	0	.625	357	333
x-New York Giants	10	6	0	.625	399	283
Washington	10	6	0	.625	297	312
Philadelphia	7	9	0	.438	286	310
St. Louis	5	11	0	.313	278	414
NFC CENTRAL						
Team	w	L	Т	Pct	PF	PA
*y-Chicago	15	ī	0	.938	456	198
Green Bay	8	8	0	.500	337	355
Minnesota	7	9	Ō	.438	346	359
Detroit	7	9	Ō	.438	307	366
Tampa Bay	2	14	0	.125	294	448
NEO WEOT						
NFC WEST	w		_	Det	DE	D4
Team	W	Ļ	T	Pct	PF	PA
y-L.A. Rams x-San Francisco	11 10	5 6	0	.688 .625	340 411	277 263
New Orleans	5	บ 11	0	.823	294	401
INCM OHEAHS	0	1.1	U	.313	294	401

0 x - Wild Card Qualifier; y - Division Title; * - Home-field Advantage

.250

282

452

12

WILD CARD PLAYOFF GAMES

12/28 - New England 26, at New York Jets 14 12/29 - at New York Giants 17, San Francisco 3

DIVISIONAL PLAYOFF GAMES

1/4 - at Miami 24, Cleveland 21 1/4 - at L.A. Rams 20, Dallas 0 1/5 - New England 27, at L.A. Raiders 20 1/5 - at Chicago 21, New York Giants 0

CONFERENCE CHAMPIONSHIPS

1/12 - New England 31, at Miami 14 1/12 - at Chicago 24, L.A. Rams 0

SUPER BOWL XX (New ORLEANS)

1/26 - Chicago 46, New England 10

Atlanta

STATISTICS

Head Coach: Dan Reeves AFC West: 1st Home Stadium: Mile High Stadium

		Hea	id Coa	ch: I	Dan Re	eves	AF	C V	Vest: 1s	t Home S	Stadium:	Mile	e High S	tadium				
Date W-L Sept 2 W Sept 2 W Sept 9 L Sept 16 L Sept 16 L Sept 16 W Sept 23 W Sept 30 W Oct 15 W Oct 25 W Oct 28 W Nov 11 W Nov 25 L Dec 9 W TEAM STATISTI TOTAL FIRST D Rushing Passing Penalty 3rd Down Pc 4TH DOWN: MA 4th Down Pc TOTAL NET YAR Avg. Per Gar TOTAL NET YAR Avg. Per Gar TOTAL SET TOTAL SET STATES TOTAL PLAY Avg. Per Gar TOTAL NET YAR Avg. Per Play SAY RET YARDS RU:	20- 0- 24- 21 16- 28 17- 37 22- 26- 16- 42- 24- 13- 16- 31- CS DWNS ADE/ATT t. DE/ATT t. DE/ATT t. DS DE SHING	17 17 27 14 -0 13 -7 14 -7 19 13 21 27 16	Oppor Cincin at Chic at Clev Kansa L.A. R at Det Green at Buf	nent inati cago velan s City aider roit Bay falo . Raid in Dieg sota e isas (dd / / s dders (OT dd dd / s dders (OT dd dd dd dd dd dd dd	en 999 21 52 26 07 5.7 5.7 3.5 18 8.8	Atter	nda 74, 54, 61, 74, 755, 631, 91, 74, 738, 74, 64,	nce 178 178 980 263 833 836 546 204 020 908 162 7162 7162 7494 494	RUSHING Winder Wilhite Elway Parros Lang Brewer Kubiak Myles OPPONENT: RECEIVING Watson Wilhite Sawyer Kay J. Wright Sampson Alexander Parros Lang Summers Myles Summers Kubiak Logan		Mile	No. 2966 46 48 100 2966 46 46 46 46 46 46 46 46 46 47 10 10 10 10 10 10 10 10 10 10 10 10 10	Yds 11533 377 233 2206 4426 277 277 277 277 277 277 277 277 277 2	3 3 4 4 4 5 5 5 3 3 3 4 4 4 5 5 5 3 3 3 6 6 4 6 6 6 6 6 6 6 6 6 6 6 6 6 6	982538040 18 . 0500257752070000	Long 244 521 255 15 8 17 72 3	TD 4 2 2 1 1 2 2 2 0 1 1 0 0 1 1 1 1 0 0 0 0
Avg. Per Gam	SHING ne				129	9.8		1(04.0	Studdard BRONCOS			263	3116	1 -4 11.	.0 . 8	-4 73	0 22
Total Rushes Avg. Per Rusi NET YARDS PAS Avg. Per Gan Sacked/Yards Gross Yards Att./Completin Completion P Had Intercept Avg. Per Pass PUNTS/AVERAG NET PUNTING A TOTAL RETURN Intercept. Ret PENALTIES/YAR TOUGHDOWNS RUSHINGS/BALL TOUCHDOWNS RUSHINGS/BALL TOUCHDOWNS RUSHINGS/BALL TOUCHDOWNS	SSING ne Lost ons cct. ed s Play iE VARDAG /Average /AVerage iDS	ge			28 178 35/2 31 475/2 55 96/40 35/ 17: 41/7 45/19 31/16 78/6	3.7 57 116 63 5.4 117 5.6 0.1 5.4 225 7.8 0.9 6.5	6	44 25 57/ 4 632/ 1 144 55/2 17/	435 3.8 3.8 51.4 4430 4453 346 54.7 31.5 5.8 41.5 21.5 21.5 21.5 21.5 21.5	OPPONENT: INTERCEPT Foley Harden Wilson Smith Mecklenbur Robbins Busick Woodard Jackson Ryan Comeaux Lilly L. Wright BRONCOS OPPONENT:	r ions		346 No. 6 6 6 4 3 2 2 2 1 1 1 1 1 1 1 1 1 1	4453 Yds 97 79 59 13 105 21 27 23 13 510 189	3 12 Av., 166 130 144 145 152 167 177 177 178 178 178 178 178 17	9 1.2228350050000000000000000000000000000000	80t Long 40t 45t 22 10 63 62t 16 27t 23 13 5 1 63 35	16 TD 1 1 0 0 0 1 1 0 0 0 0 1 0 0 0 0 0 0 0
Rushing Passing Returns						12 22 8			10 16 0	PUNTING Norman		No. 96	Yds. 3850	Avg. 40.1	TB 6	16	83	_B
Extra Points Ma Field Goals Mad					38/- 21/	41 28		19	6/26 9/33	OPPONENT		81	3361 No.	41.5 FC Y	10 'ds.	20 Avg.	62 Long	TD.
SCORE BY PERI BRONCOS OPPONENTS		1 75 49	2 125 74		3 68 45	53 4 82 73	OT 3 0	T	241 otal 353 241	Willhite Thomas Wilson BRONCOS OPPONENT	s		20 20 1 41 44	4 0 13		10.0 9.9 0.0 7.8 7.5	35 15 0 35 24	0 0 0 0
SCORING Karlis Watson Winder Johnson Lang Kay Parros Foley Willhite Kubiak	TD 0 7 6 6 3 2 2 1	Ru 0 0 4 0 2 0 2 0 2	Pa 0 7 2 6 1 3 0 0	Rt 0 0 0 0 0 0 0 0 0 0 0 0 1	9AT 38/41 0/0 0/0 0/0 0/0 0/0 0/0 0/0 0/0	21/2 0, 0, 0, 0, 0, 0, 0, 0, 0,	28 /0 /0 /0 /0 /0 /0 /0 /0 /0	S 000000000000000000000000000000000000	PTS 101 42 36 36 18 18 12 12 12 6 6	KICKOFF RI Lang Thomas Willhite Dennison Harden Smith BRONCOS OPPONENT	ETURNS	now.	No. 19 18 4 2 1 1 45 55	Yds. 404 351 109 27 2 897 1181	Av. 21 19 27 13 4 4 2 2 7 19]. .3 .5 .3 .5 .0 .0	Long 38 33 40 16 4 2 40 62	TD 0 0 0 0 0 0 0 0 0 0
Robbins Smith Woodard Jones Alexander	1 1 1 1	0 0 0 0	0 0 0 1	1 1 1 1 0	0/0 0/0 0/0 0/0 0/0	0, 0, 0, 0,	/0 /0 /0 /0	0 0 0	6 6 6	FIELD GOAL Distance Karlis OPPONENT	1-19 1/1 S 1/1	20	- 29 3 6/7 4/7	7/8 3/8	40-49 6/9 10/13	1	/3 2 / 4 1	Total 1/28 9/33
Harden Sampson L. Wright J. Wright Elway BRONCOS	1 1 1 1 1 42	0 0 0 0 1 1 12	0 1 0 1 0 22	1 0 1 0 0 8	0/0 0/0 0/0 0/0 0/0 38/41	0, 0, 0, 0,	/0 /0 /0 /0 /0 /0	0 0 0 0	6 6 6 6 353	KARLIS: () ((45G,40G,45 (27G,25N) (SACKS: Jone 5, Carter 3,	5G) (41G, (22G,37G, es 11, Cha	24G,4 (42N) avous	42N,35G) (30G,50 7.5, Mec	() (44G; IG,28G) (klenburg	,45G,34I (34G) 7, T. Jac	kson	i) () 6, Towr	nsend ick 1.
OPPONENTS	26	10	16	Ŏ	26/26	19/3	33		241	5, Carter 3, Comeaux 1,	Garnett 1					0.5, ck/L		
PASSING Elway Kubiak Stankavage Willhite BRONCOS OPPONENTS	Att 380 75 18 475 632	5 8 2 5	214 44 4 1 263 346		Yds. 2598 440 58 20 3116 4453		56.3 58.7 22.2 50.0 5 5.4 5 4.7		Yd./Att. 6.84 5.87 3.22 10.00 6.56 7.05	18 4 0 0 22 16	4.7 5.3 0.0 0.0 4.6 2.5		5 3 1 1 1 5 0 0 7 3	3.9 3.6 3.0 3. 6	LG Sa 73 41 16 20 73 80t	24/1 10/ 1/	58 86 13 0/0 57	Rtg. 76.8 87.6 17.1 85.3 75.8 64.9



84 DEFENSIVE STATS

		(bas	sed on co	aches'	film revie	ew)		
		TT	UT	Α	S-YDS	I-YDS	PD	FR
1		195	112	83	1-9	2-21	4	1
	Foley	167	108	59	0-0	6-97	10	2
	Dennison	164	104	60	3-11	0-0	3	0
4	T. Jackson	141	89	52	6-45	0-0	13	1
5	Wright	113	98	15	0-0	1-1	14	2
6	Ryan	106	59	47	3-25	1-13	2	1
	Jones	105	50	55	11-83	0-0	1	2
	Harden	97	70	27	0-0	6-79	18	2
	D. Smith	92	68	24	1-9	3-13	9	1
	Carter	84	53	31	3-20	0-0	0	3
	Chavous	66	40	26	7.5-42	0-0	1	0
	Bowyer	58	35	23	3-21	0-0	0	1
13	Townsend	51	32	19	5-36	0-0	0	1
	Woodard	49	30	19	3-32	1-27	3	0
	Wilson	46	38	8	0.5-0	4-59	2	1
	Mecklenburg		35	6	7-80	2-105		1
	Garnett	41	24	17	1-6	0-0	4	1
	Robbins	28	19	9	1-9	2-62	9	1
	R. Jackson	17	12	5	0-0	1-23	2	0
	Comeaux	10	7	3	1-12	1-5	0	1
	Manor	5	2	3	0-0	0-0	0	0
	Lilly	3	2	1	0-0	1-5	0	1
	Hunley	1	1	0	0-0	0-0	0	0
24	A. Smith	1	1	0	0-0	0-0	0	0
	TOTALS	1,681	1,089	592	57-440	31-510	97	23

EEENGE		DEEENSE	
OFFENSE		DEFENSE	
QB Elway, John	14	DE Bowyer, Walt	1
QB Kubiak, Gary	2	DE Chavous, Barney	15
RB Parros, Rick	2	DE Jones, Rulon	16
RB Summers, Don	1	NT Carter, Rubin	15
RB Willhite, Gerald	1	NT Garnett, Scott	1
RB Winder, Sammy	15	LB Busick, Steve	16
WR Johnson, Butch	11	LB Dennison, Rick	15
WR Sampson, Clint	3	LB Jackson, Tom	16
WR Watson, Steve	15	LB Mecklenburg, Karl	1
WR Wilson, Steve	1	LB Ryan, Jim	14
TE Kay, Clarence	13	LB Woodard, Ken	2
TE Sawyer, John	8	CB Harden, Mike	16
TE Wright, Jim	9	CB Wilson Steve	1
C Bryan, Billy	16	CB Wright, Louis	15
T Hood, Winford	2	S Foley, Steve	16
T Lanier, Ken	15	S Robbins, Randy	1
T Studdard, Dave	16	S Smith, Dennis	15
G Bishop, Keith	14		
G Cooper, Mark	4		
G Howard, Paul	14		

Dan Reeves (Head Coach), Marvin Bass (Head Offensive Line), Joe Collier (Asst. Head Coach/Defense), Alex Gibbs (Offensive Line), I.J. Gorman (Strength/Conditioning), Stan Jones (Defensive Line), Myrel Moore (Linebackers), Nick Nicolau (Running Backs), Fran Polstoot (Tight Ends/Special Teams), Mike Shanahan (Wide Receivers), Charlie West (Defensive Backs).

1984 LEADERS / RANKINGS

		AFC	NFL	
INDIVIDUAL	PLAYERNO.	RANK	RANK	NFL LEADERNO.
Points	Karlis	6	12t	Wersching (SF) 131
Rushing Yards	Winder 1,153	3	11	Dickerson (Rams)1,808
Passing Yards	Elway2,598	7	15	Marino (MIA) 5,084
Passer Rating	Elway76.8	8	16	Marino (MIA) 108.9
Receiving Yards	Watson 1,170	4	7	Green (STL) 1,555
Receptions	Watson69	6t	14t	Monk (WAS) 106
Interceptions	Foley/Harden6	5t	11t	Easley (SEA)10
Sacks	Jones	14t	24t	Gastineau (NYJ)22
		AFC	NFL	
OFFENSE	NO.	RANK	RANK	NFL LEADERNO.
Points Per Game	22.1	7	11	Miami
Total Yards Per G	ame	10	22	Miami
		11	20t	Miami
	r Game	4	10	Chicago185.9
Net Passing Yards	Per Game 178.7	13	24	Miami
		AFC	NFL	
DEFENSE	NO.	RANK	RANK	NFL LEADERNO.
Points Per Game		1	2	San Francisco14.2
	ame	12	25	Chicago241.4
Yards Per Play .		8t	16t	L.A. Raiders
			5	01-1
Rushing Yards Pe	r Game 104.0	2	5	Chicago86.1

Pro Bowl (1): RB Sammy Winder. Sports Illustrated NFL Coach of the Year: Dan Reeves. K.C. 101 Club AFC Coach of the Year: Dan Reeves.

984	NFL	STANDINGS	

AFC EAST -						
Team	w	L	т	Pct	PF	PA
*y-Miami	14	2	0	.875	513	298
New England	9	7	0	.563	362	352
New York Jets	7	9	0	.438	332	364
Indianapolis	4	12	0	.250	239	414
Buffalo	2	14	0	.125	250	454
AFC CENTRAL						
Team	W	L	T	Pct	PF	PA
y-Pittsburgh	9	7	0	.563	387	310
Cincinnati	8	8	0	.500	339	339
Cleveland	5	11	0	.313	250	297
Houston	3	13	0	.188	240	437
AFC WEST						
Team	W	L	T	Pct	PF	PA
y-Denver	13	3	0	.813	353	241
x-Seattle	12	4	0	.750	418	282
x-L.A. Raiders	11	5	0	.688	368	278
Kansas City	8	8	0	.500	314	324
San Diego	7	9	0	.438	394	413
NFC EAST -						
Team	W	L	T	Pct	PF	PA
y-Washington	11	5	0	.688	426	310
x-New York Giants	9	7	0	.563	299	301
St. Louis	9	7	0	.563	423	345
Dallas	9	7	0	.563	308	308
Philadelphia	6	9	1	.406	278	320
NFC CENTRAL -						
Team	W	L	T	Pct	PF	PA
y-Chicago	10	6	0	.625	325	248
Green Bay	8	8	0	.500	390	309
Tampa Bay	6	10	0	.375	335	380
Detroit	4	11	1	.281	283	408
Minnesota	3	13	0	.188	276	484
NFC WEST -						
Team	W	L	T	Pct	PF	PA
*y-San Francisco	15	1	0	.938	475	227
x-L.A. Rams	10	6	0	.625	346	316
New Orleans	7	9	0	.438	298	361
Atlanta	4	12	0	.250	281	382
x – Wild Card	Oualifier:	v – Divis	ion Title:	* – Home-fie	ld Advantage	

x - Wild Card Qualifier; y - Division Title; * - Home-field Advantage

WILD CARD PLAYOFF GAMES

12/22 - at Seattle 13, L.A. Raiders 7 12/23 - New York Giants 16, at L.A. Rams 13

DIVISIONAL PLAYOFF GAMES

12/29 - at Miami 31, Seattle 10 12/29 - at San Francisco 21, New York Giants 10 12/30 - Pittsburgh 24, at Denver 17 12/30 - Chicago 23, at Washington 19

CONFERENCE CHAMPIONSHIPS

1/6 - at Miami 45, Pittsburgh 28 1/6 - at San Francisco 23, Chicago 0

SUPER BOWL XIX (STANFORD, CALIF.)

1/20 - San Francisco 38, Miami 16

			DEN	VER <	BRONCO	s —				
			1983 FINA	AL ST	TATISTICS	s (9 -	7)			
		Не	ad Coach: Dan Reeves	AFC West: 3	Brd Home Stadium : M	Vile High St	adium			
Sept 4 Sept 14 Sept 118 Sept 18 Sept 25 Oct 2 Oct 2 Oct 30 Oct 30 Nov 6 Nov 13 Nov 20 Nov 27 Dec 4 Dec 18	W-L W W L L W W W L W L	Score 14-10 17-10 10-13 7-22 14-31 26-14 24-17 14-6 27-24 19-27 20-22 38-27 7-31 27-6 21-19 17-48	Opponent at Pittsburgh at Baltimore Philadelphia L.A. Raiders at Chicago at Houston Cincinnati San Diego Kansas City at Seattle at L.A. Raiders Seattle at San Diego Cleveland Baltimore at Kansas City	Attendance 58.233 52.613 74.202 74.289 58.210 58.210 74.305 74,581 74,640 61,189 51,945 74,710 43,650 70,912 74,854 11,377	RUSHING Winder Poole Preston Willhite Elway Parros Myles DeBerg Upchurch Kubiak Watson Prestridge J. Wright BRONCOS OPPONENTS	No. 196 81 57 43 28 30 8 13 6 4 3 1 1 1 471 509	Yds. 757 246 222 188 146 96 52 28 19 17 17 7 -11 1784 1938	Avg. 3.9 3.0 3.9 4.4 5.2 3.2 6.5 2.2 3.2 4.3 5.7 7.0 -11.0 3.8 3.8	52 19 28 24t 23 13 16 11 9 8 10 7 -11 52 29	TD 3 4 1 3 1 1 0 1 0 1 0 1 1 1 1 1 1 1 1 1 1 1
TOTAL FI Rushir Passin Penalt 3RD DOV 3rd Do TOTAL N Avg. P Total F Avg. P Total F Avg. P Total F Avg. P NET YAR Avg. P NET YAR Avg. P Sacket	ng y y WN: MADI Der YARDS Per Game Plays Per Game Rushes Per Rush DS PASS Per Game d/Yards Li	e/att s iing	Den 292 99 155 38 68/213 31.9 4811 300.7 1025 4,7 1784 111.5 471 3.8 3027 1892 555/439	0pp 321 119 185 17 92/235 39.1 5609 350.6 1099 5.1 1938 121.1 509 3.8 3671 229.4 38/317	RECEIVING Watson Upchurch Winder Egloff Poole Preston Willhite J. Wright Thomas Parros Sampson Myles Odoms Sawyer BRONCOS OPPONENTS	No. 59 40 23 20 20 17 14 13 12 12 10 7 4 3 254	Yds. 1133 639 150 205 184 137 153 134 182 126 200 119 62 42 3466 3988	Avg. 19.2 16.0 6.5 10.3 9.2 8.1 10.9 10.3 15.2 20.0 17.0 15.5 14.0 13.6 13.0	23 25 26t 23 44t 33t 49t 32 117 78t 72t	TD 5 2 0 2 0 1 1 0 0 2 3 1 0 0 1 7 1 1 0 1 1 0 1 1 1 1 1 1 1 1 1
Compl Had In Avg. P PUNTS/A NET PUN TOTAL R Punt F Kickof Interce PENALTII	ompletion letion Pct. itercepted Per Pass P	Play ARDAGE verage /Average Average S	3466 499/254 50.9 2 2 5.5 87/41.6 34.0 1852 38/11.1 56/19.2 27/13.1 100/804	3988 552/307 55.6 27 6.2 77/44.2 36.2 1629 55/9.5 46/17.9 22/12.8 138/1097	INTERCEPTIONS L. Wright Wilson Foley Harden Smith R. Jackson Gradishar T. Jackson BRONCOS OPPONENTS	No. 6 5 5 4 4 1 1 1 27 22	Yds. 50 91 28 127 39 15 5 0 355 281	8.3 18.2 5.6 31.8 9.8 15.0 5.0 0.0 13.1 12.8	23 15 5 0 48 58t	TD 0 0 0 0 0 0 0 0 0 0 0 0 0 0 0 0 0 0 0

PUNTING

Thomas

Upchurch L. Wright BRONCOS

Thomas

Studdard Harden T. Jackson

BRONCOS

OPPONENTS

Karlis 0/0 OPPONENTS 2/2

FIELD GOAL BREAKDOWN

Distance 1-19 20-29Karlis 0/0 7/8

3.4

Wilson

OPPONENTS

KICKOFF RETURNS

Prestridge OPPONENTS

PUNT RETURNS

Yds.

3406

33 4

38 55 10 8 42**0** 11.1 9.5 70t 34

7/8 **8/9**

22 27

No.

28 24

87 **77**

Avg. TB

44.2

Yds.

368 52 0

524

Yds.

573 485

1077

824

30-39 40-49

LG 49t 54 78t

7/9 **6/8**

SACKS: T. Jackson 5.5, D. Smith 5, Chavous 4.5, Jones 4, Manor 3, Gradishar 2.5, Mecklenburg 2, Bowyer 2, Busick 2, Woodard 2, Carter 1, R. Jackson 1, Wright 1, Latimer 0.5, TOTAL 36.0

Int%

5.4 3.3 4.5 0.0

0.0

4.4 4.9 78t 72t

FC

Λ

In20 Long B

68

70t 17 13.0

32

42 42

1/1 21/25 2/6 25/33

Total

Rtg. 54.9 79.7

78.9

39.5 39.5

69.0

50+

Sack/Lost

28/218 25/201

55/439

38/317

2/20

TD

19 **18**

Avg. Long

20.2

2.0

19.2

17.9

6/7 **7/8**

	PENALTIES/YARD FUMBLES/BALL L TOUCHDOWNS Rushing Passing		,-			100/80- 34/19 34/19 19	9 4 5		1097 16/20 36 14 18	
Returns Extra Points Made/Attempts Field Goals Made/Attempts TOTAL POINTS						2 4 33/34 34/35 21/25 25/33 302 327				
	SCORE BY PERIO BRONCOS OPPONENTS	DS	1 41 85	2 80 87			12	T T (0 0	302 327	
	SCORING Karlis	TD 0	Ru 0	Pa 0	Rt 0	PAT 33/34	FG 21/25	S 0	PTS 96	

BRONCOS	34	15	17	2	33/34	21/25	1	302	
Jones	_0	.0	.0	0	0/0	0/0	1	2	
Thomas	1	0	0	1	0/0	0/0	0	6	
Myles	1	0	1	0	0/0	0/0	0	6	
Kubiak	1	1	0	0	0/0	0/0	0	6	
Elway	1	1	Ŏ	Õ	0/0	0/0	Õ	6	
DeBerg	1	Ĩ	Õ	Ó	0/0	0/0	Ō	6	
Chavous	ī	Õ	ō	Ĭ	0/0	0/0	Õ	6	
Upchurch	2	Ò	2	Õ	0/0	0/0	Ō	12	
Preston	2	ĭ	ī	ŏ	0/0	0/0	ŏ	12	
Egloff	2	Õ	2	Ō	0/0	0/0	Ō	12	
Winder	3	3	ŏ	Õ	0/0	0/0	ŏ	18	
Sampson	3	ò	3	Ŏ	0/0	0/0	Õ	18	
Parros	3	ĭ	ż	ŏ	0/0	0/0	ŏ	18	
Willhite	4	3	1	ŏ	0/0	0/0	Õ	24	
Poole	4	4	ő	ŏ	0/0	0/0	ŏ	24	
Watson	5	ŏ	5	ŏ	0/0	0/0	ŏ	30	

254 307

552

3466 3988

BRONCOS

OPPONENTS

R. Jackso	n i, wrig
TD%	Int
2.7	14
4.2	7
4.5	1
0.0	0
0.0	0
	TD% 2.7 4.2 4.5 0.0

50.9 55.6

1983 DEFENSIVE STATS

1700						
	(bas	ed on coa	ches' fili	m review)		
	TT	UT	Α	S-YDS	I-YDS	FF
1 Gradishar	224	133	91	2.5-20	1-5	3
2 Busick	130	71	59	2-16	0-0	(
3 Foley	124	85	39	0-0	5-28	1
T. Jackson	124	77	47	5.5-59	1-0	2
D. Smith	114	79	35	5-32	0-0	(
L. Wright	113	81	32	1-1	6-50	1
7 Ryan	102	64	38	0-0	0-0	- 1
8 Chavous	99	62	37	4.5-25	0-0	- 1
9 Harden	98	64	34	0-0	4-27	3
Carter	98	47	51	1-12	0-0	3
11 Jones	72	42	30	4-22	0-0	2
12 Manor	56	36	20	3-18	0-0	- 1
R. Jackson	56	29	27	1-10	1-15	(
14 Wilson	55	45	10	0-0	5-91	(
15 Latimer	51	33	18	0.5-4	0-0	(
16 Bowyer	45	27	18	2-19	0-0	- 1
17 Mecklenburg		12	12	2-20	0-0	(
18 Stachowski	21	9	12	0-0	4-39	(
19 Dennison	19	9	10	0-0	0-0	(
20 Woodard	18	15	3	2-12	0-0	2
21 Myers	11	9	2	0-0	0-0	(
22 Swenson	8	1	7	0-0	0-0	(
23 Dupree	1	1	0	0-0	0-0	(
TOTALS	1,663	1,031	632	36-270	27-355	21

1983 GA	MES	STARTED	
OFFENSE -		DEFENSE -	
QB DeBerg, Steve	5	DE Bowyer, Walt	3
QB Elway, John	10	DE Chavous, Barney	13
QB Kubiak, Gary	1	DE Jones, Rulon	12
RB Parros, Rick	5	DE Manor, Brison	4
RB Poole, Nathan	10	NT Carter, Rubin	15
RB Preston, Dave	3	NT Latimer, Don	3
RB Winder, Sammy	13	LB Busick, Steve	15
WR Sampson, Clint	2	LB Dennison, Rick	1
WR Upchurch, Rick	11	LB Gradishar, Randy	16
WR Watson, Steve	16	LB Jackson, Tom	15
TE Egloff, Ron	10	LB Ryan, Jim	12
TE Sawyer, John	4	LB Swenson, Bob	2
TE Wright, Jim	6	LB Woodard, Ken	1
C Bryan, Billy	16	CB Harden, Mike	15
T Lanier, Ken	16	CB Wilson, Steve	3
T Studdard, Dave	16	CB Wright, Louis	16
G Bishop, Keith	16	S Foley, Steve	13
G Cooper, Mark	2	S Jackson, Roger	3
G Howard Paul	14	S Smith, Dennis	13

S Trimble, Steve

Dan Reeves (Head Coach), Marvin Bass (Special Assistant), Joe Collier (Asst. Head Coach/Defense), I.J. Gorman (Strength/Conditioning), John Hadl (Quarterbacks/Wide Receivers), Stan Jones (Defensive Line), Myrel Moore (Linebackers), Nick Nicolau (Running Backs), Fran Polsfoot (Tight Ends/Special Teams), Dan Radakovich (Offensive Line), Charlie West (Defensive Backs). 1983 I FADERS / RANKINGS

1703 L	EADER	> /	KA	CDMINN
INDIVIDUAL Points Rushing Yards Passing Yards Passer Rating Receiving Yards Receptions Interceptions Sacks	PLAYER .NO. Karlis .96 Winder .757 Elway .1,663 DeBerg .79.9 Watson .1,133 Watson .59 L Wright .6 T. Jackson .5.5	AFC RANK 8 12 15 8 5 11 8t 26t	NFL RANK 15 23 28 14 10 18t 15t 62t	NFL LEADER NO Moseley (WAS) 16 Dickerson (Rams) 1,900 Dickey (GB) 4,45 Bartkowski (ATL) 97.1 Quick (PHI) 1,400 Christensen (Raid) 9,7 Murphy (WAS) 5 Gastineau (NYJ) 15
OFFENSE Points Per Game Total Yards Per G Yards Per Play . Rushing Yards Pe		AFC RANK 10 14 11t 11 9	NFL RANK 21 26 21t 23 20	NFL LEADER NO Washington .33.1 San Diego .387. Green Bay .6. Chicago .170. San Diego .291.3
Points Per Game Total Yards Per G Yards Per Play . Rushing Yards Pe		AFC RANK 5 9 7t 4 12	NFL RANK 9 21 17t 10 23	NFL LEADER .NO Miami .15.1 Cincinnati .270. Cincinnati .4 Washington .80.1 New Orleans .168.3

Pro Bowl (2): LB Randy Gradishar, CB Louis Wright. AP All-Pro (1): LB Randy Gradishar (second team).

1983	NFL	. s	1AT	NDIN	IGS	
AFC EAST Team y-Miami New England Buffalo Baltimore New York Jets	W 12 8 8 7 7	L 4 8 8 9	T 0 0 0 0	Pct .750 .500 .500 .438 .438	PF 389 274 283 264 313	PA 250 289 351 354 331
AFC CENTRAL Team y-Pittsburgh Cleveland Cincinnati Houston	W 10 9 7 2	L 6 7 9	T 0 0 0	Pct .625 .563 .438 .125	PF 355 356 346 288	PA 303 342 302 460
AFC WEST Team *y-L.A. Raiders x-Seattle x-Denver San Diego Kansas City	W 12 9 9 6	L 4 7 7 10	T 0 0 0 0 0 0 0 0	Pct .750 .563 .563 .375 .375	PF 442 403 302 358 386	PA 338 397 327 462 367
NFC EAST Team *y-Washington x-Dallas St. Louis Philadelphia New York Giants	W 14 12 8 5 3	L 2 4 7 11 12	T 0 0 1 0	Pct .875 .750 .531 .313 .219	PF 541 479 374 233 267	PA 332 360 428 322 347
NFC CENTRAL Team y-Detroit Green Bay Chicago Minnesota Tampa Bay	W 9 8 8 8 2	L 7 8 8 8 14	T 0 0 0 0	Pct .563 .500 .500 .500	PF 347 429 311 316 241	PA 286 439 301 348 380
NFC WEST Team y-San Francisco x-L.A. Rams New Orleans Atlanta	W 10 9 8 7	L 6 7 8 9	T 0 0 0 0 0 0 0 0 0 0 0 0 0 0 0 0 0 0 0	Pct .625 .563 .500 .438	PF 432 361 319 370	PA 293 344 337 389

WILD CARD PLAYOFF GAMES 12/24 - at Seattle 31, Denver 7

12/26 - L.A. Rams 24, at Dallas 17

DIVISIONAL PLAYOFF GAMES

12/31 - Seattle 27, at Miami 20 12/31 - at San Francisco 24, Detroit 23 1/1 – at L.A. Raiders 38, Pittsburgh 10 1/1 - at Washington 51, L.A. Rams 7

CONFERENCE CHAMPIONSHIPS

1/8 - at L.A. Raiders 30, Seattle 14 1/8 - at Washington 24, San Francisco 21

SUPER BOWL XVIII (TAMPA, FLA.)

1/22 - L.A. Raiders 38, Washington 9

Head Coach: Dan Reeves AFC West: 5th Home Stadium: Mile High Stadium

	Не	ad Coad	h : Dan Ree	ves AF (C West: 5t	h Home	Stadium	: Mile H	igh Stad	lium			
Date W-L Sept 12 L Sept 19 W Sept 26 Oct 3 Oct 10 Oct 17 Oct 24	Score 3-23 24-21	at Nev Pittsbu	iego rancisco v Orleans urgh v York Jets iston	Ca Ca Ca Ca	dance 73,564 73,899 nceled nceled nceled nceled nceled	RUSHING Willhite Parros Winder Preston Poole DeBerg Herrmann			No. 70 77 67 19 7 8	Yds. 347 277 259 81 36 27 7	5.0 3.6 3.9 4.3 5.1 3.4 2.3	23 14 18 13 20 6t 6t	TD 2 1 1 0 0 1 1 1
Oct 31 Nov 7 Nov 14 Nov 21 L Nov 28 L Dec 5 L Dec 12 W	10-17 20-30 27-34 27-24	Buffald at Sea at Kan Seattle at San Atlanta at L.A.	o ttle sas City e Diego a . Rams	Ca Resched. Ca	nceled Jan. 2 nceled 73,916 17,629 73,984 18,112	Lytle Watson Wright Upchurch BRONCOS OPPONEN	S		2 1 1 2	-4 -4 -10 1018 935	1.0 -4.0 -4.0 -5.0 4.0 3.2	2 -4 -4 -3 23	0 0 0 0 6 8
Dec 19 L Dec 26 L Jan 2 L	16-37 10-27 11-13	Kansa: at L.A. at Sea	Raiders	4	74,192 14,160 13,145	RECEIVIN Parros Watson Upchurch			No. 37 36 26	Yds. 259 555 407	Avg. 7.0 15.4 15.7	24 41 51t	TD 2 2 3
TEAM STATISTIC TOTAL FIRST DO Rushing Passing Penalty			De 17 5: 10: 1:) <u>2</u> 3	Opp 176 53 104 19	Willhite Preston Winder Egloff			26 14 11 10 9	227 134 83 96 120	8.7 9.6 7.5 9.6	27 20 22 17 39	0 0 0 0
3RD DOWN: MAI 3rd Down Pct. TOTAL NET YARI Avg. Per Game Total Plays)S		43/12 35. 283 315. 59	1 4 5 7 2	48/132 36.4 3169 352.1 616	Wright Odoms Manning Lytle BRONCOS			8 3 1 181	82 46 10 2019 2350	13.3 10.3 15.3 10.0 11.2 13.7	18 30 10 51t 86t	0 0 0 8 14
Avg. Per Play NET YARDS RUS Avg. Per Game Total Rushes	HING		4. 101 113. 25	3 1 7	5.1 935 103.9 293	OPPONEN INTERCEF Kyle Wilson			No. 3 2	Yds. 26 22	Avg. 8.7 11.0	Long 14 16	TD 0 0
Avg. Per Rush NET YARDS PASS Avg. Per Game Sacked/Yards I Gross Yards Att./Completion Completion Pc	t Lost ns t.		4. 181 202. 24/20 201 311/18 58.	9 1 0 9 1 30 2	3.2 2234 248.2 16/116 2350 07/172 56.0	Wright Harden Smith Jackson Thomas BRONCOS OPPONEN			2 1 1 1 1 12	18 3 29 8 0 106 431	9.0 1.5 29.0 8.0 0.0 8.8 22.7	18 3 29 8 0 29 60	0 0 0 0 0 0 0
Had Intercepte Average per Pa PUNTS/AVERAGE NET PUNTING AV TOTAL RETURN V	ass Play E /G YARDAGE		1: 5. 45/45. 37. 122	4) 4 3 9	12 6.9 2/39.4 31.1 1199	PUNTING Prestridge OPPONEN)	45	2026		B In2 5 1	O Long 4 65 9 80	B
Punt Returns/A Kickoff Returns Intercept. Ret./ PENALTIES/YARD FUMBLES/BALL I TOUCHDOWNS	s/Average 'Average)S		21/14. 40/20. 12/8. 54/51 24/1	5 2 3 1 6 (25/9.1 :6/20.8 9/22.7 :63/571 17/7 25	PUNT RETUPE Upchurch Willhite BRONCOS OPPONEN	3	No 1 2 2	5 3 6 4 1 7	242 63 305	16. 10. 14. !	5 23 5 78t	TD 2 0 2 0
Rushing Passing Returns Extra Points Mad- Field Goals Made, TOTAL POINTS		S		3	8 14 3 25/25 17/24 226	KICKOFF Willhite Manning Wilson Uecker	RETURNS		No. 17 15 6	Yds. 337 346 123 12	Avg. 19.8 23.1 20.5 12.0	26 34 30 12	TD 0 0 0 0
SCORE BY PERIC BRONCOS OPPONENTS	DDS 1 26 40	2 47 79	3 33	4 0T 12 0 0 0 7 0	Total 148 226	Poole BRONCOS OPPONEN			1 40 26	0 818 541	0.0 20.5 20.8	0 34 68	0 0 0
SCORING Karlis Upchurch	TD Ru 0 0 5 0	0	Rt PAT 0 15/16 2 0/0	11/13 0/0	S PTS 0 48 0 30	FIELD GO Distance Karlis Opponen	1-19 2/2	(DOWN 20-29 3/3 4/6	3/	4 3	49 3/4 1/5	0/0 1	Total 1/13 7/24
Parros Willhite Watson DeBerg Winder Herrmann Wright Boyd Chavous BRONCOS OPPONENTS	5 0 3 1 2 2 2 0 1 1 1 1 1 0 0 0 16 6 25 8	2 0 2 0 0 0 0 1 0 0 8	0 0/0 0 0/0 0 0/0 0 0/0 0 0/0 0 0/0 0 0/0 0 0/0 2 15/16	0/0 0/0 0/0 0/0 0/0 0/0 0/0 0/0 0/0 0/0	0 18 0 12 0 12 0 6 0 6 0 6 0 6 1 2 1 2 2 148 0 226	SACKS: C Jackson 1					anor 2, I	D. Smith	2, T.
PASSING DeBerg Herrmann Morton Willhite Upchurch BRONCOS OPPONENTS		Comp. 131 32 18 0 0 181 172	3 25/25 Yds. 1405 421 193 0 0 2019 2350	17/24 Comp.% 58.7 53.3 69.2 0.0 0.0 58.2 56.0	Yd./Att. 6.30 7.02 7.42 0.00 0.00 6.49 7.65	7 1 0 0 0 8	TD% 3.1 1.7 0.0 0.0 0.0 2.6 4.6	Int 11 4 3 1 0 19	Int% 4.9 6.7 11.5 50.0 0.0 6.1 3.9	51t 39 20 0 51t 86t	24/	Lost 130 4/48 3/19 0/0 1/3 200	Rtg. 67.1 53.4 51.0 0.0 39.5 60.8 79.6

1982 DEFENSIVE STATS

	(base	ed on coa	ches' fill	m review)		
	TT	UT	Α	S-YDS	I-YDS	FR
1 Gradishar	151	80	71	2-16	0-0	1
2 T. Jackson	86	47	39	1-1	1-8	0
3 Ryan	84	54	30	0-0	0-0	0
4 Evans	80	55	25	0-0	0-0	0
5 Smith	65	53	12	2-11	1-29	0
6 Jones	64	34	30	2-11	0-0	0
7 Chavous	62	35	27	5-42	0-0	0
8 L. Wright	54	44	10	1-11	2-18	1
9 Kyle	52	36	16	0-0	3-26	1
10 Harden	51	35	16	0-0	2-3	1
Carter	51	23	28	0-0	0-0	0
12 Wilson	48	33	15	0-0	2-22	1
Latimer	48	31	17	1-9	0-0	0
14 Trimble	20	12	8	0-0	0-0	0
Manor	20	10	10	2-11	0-0	0
16 Boyd	16	8	8	0-0	0-0	0
17 Thomas	14	9	5	0-0	1-0	0
18 Swenson	11	2	9	0-0	0-0	0
19 R. Jackson	5	2	3	0-0	0-0	0
Foley	5	1	4	0-0	0-0	0
21 Busick	4	1	3	0-0	0-0	0
TOTALS	991	605	386	16-112	12-106	5

1982 GAMES STARTED

1702 CA	· · · · ·	DIAKILD	
OFFENSE	c	DEFENSE	
QB DeBerg, Steve	5	DE Chavous, Barney	9
QB Herrmann, Mark	1	DE Jones, Rulon	9
QB Morton, Craig	3	NT Carter, Rubin	6
RB Parros, Rick	9	NT Latimer, Don	3
RB Preston, Dave	5	LB Evans, Larry	9
RB Willhite, Gerald	2	LB Gradishar, Randy	9
RB Winder, Sammy	2	LB Jackson, Tom	9
WR Upchurch, Rick	8	LB Ryan, Jim	9
WR Watson, Steve	9	CB Kyle, Aaron	9
TE Egloff, Ron	1	CB Wilson, Steve	3
TE Odoms, Riley	6	CB Wright, Louis	9
TE Wright, Jim	3	S Foley, Steve	1
C Bryan, Billy	9	S Harden, Mike	4
T Lanier, Ken	9	S Smith, Dennis	9
T Minor, Claudie	7	S Trimble, Steve	1
T Uecker, Keith	2		
G Glassic, Tom	9		
G Studdard, Dave	9		

Dan Reeves (Head Coach), Marvin Bass (Special Assistant), Joe Collier (Asst. Head Coach/Defense), Rod Dowhower (Offensive Coordinator/Wide Receivers), Jerry Frei (Offensive Line), Stan Jones (Defensive Line), Richie McCabe (Defensive Backs), Nick Nicolau (Running Backs), Fran Polsfoot (Tight Ends/Special Teams), Bob Zeman

1982 LEADERS / RANKINGS

INDIVIDUAL Points Rushing Yards Passing Yards Passer Rating Receiving Yards Receptions Interceptions Sacks	PLAYER NO. Karlis 48 Willhite .347 DeBerg 1,405 DeBerg 6,555 Parros .37 Kyle .3 Chavous 5	8 15 8 7 9 10 3t	NFL RANK 16 28 19 20 12 15t 4t 26t	NFL LEADER NO. Benirschke (SD) .80 McNeil (NYJ) .786 Fouts (SD) .2,883 Anderson (cIN) .95.3 Chandler (SD) .1,032 D. Clark (SF) .60 Walls (DAL) .7
OFFENSE Points Per Game Total Yards Per Glay Rushing Yards Pe	NO. 16.4 ame 315.2 4.8 or Game 113.1 s Per Game 202.1	AFC RANK 9 7 7t 9 6	NFL RANK 20 15 16t 17 15	Martin (MIN) .11.5 NFL LEADER .NO. San Diego .32.0 San Diego .449.8 San Diego .6.6 Buffalo .152.3 San Diego .325.2
Points Per Game Total Yards Per G Yards Per Play . Rushing Yards Pe		AFC RANK 12 11 9 4 12	NFL RANK 25 24 20t 7 26	NFL LEADER .NO. Washington .14.2 Miami .256.9 Miami .4.2 Pittsburgh .84.7 Miami .114.1

Pro Bowl (3): LB Randy Gradishar, P Luke Prestridge, WR Rick Upchurch. AP All-Pro (2): P Luke Prestridge (first team), WR Rick Upchurch (first team).

1982 NFL STANDINGS

(As a result of a 57-day players' strike, the 1982 NFL regular-season schedule was reduced from 16 weeks to nine. At the conclusion of the regular season, the NFL conducted a 16-team postseason Super Bowl tournament. Eight teams from each conference were seeded 1-8 based on their records during the season.)

AFC -						
Team	W	L	T	Pct	PF	P/A
1-L.A. Raiders	8	1	0	.889	260	200
2-Miami	7	2	0	.778	198	131
3-Cincinnati	7	2 2 3	0	.778	232	177
4-Pittsburgh	6	3	0	.667	204	146
5-San Diego	6	3	0	.667	288	221
6-New York Jets	6	3	0	.667	245	166
7-New England	5	4	0	.556	143	157
8-Cleveland	4	5	0	.444	140	182
Buffalo	4	5	0	.444	150	154
Seattle	4	5	0	.444	127	147
Kansas City	3	6	0	.333	176	184
Denver	2	7	Ó	.222	148	226
Houston	1	8	0	.111	136	245
Baltimore	0	8	1	.056	113	236
NFC						
Team	W	L	T	Pct	PF	PA
1-Washington	8	1	0	.889	190	128
2-Dallas	6	3	0	.667	226	145
3-Green Bay	5	3	1	.611	226	169
4-Minnesota	5	4	0	.556	187	198
5-Atlanta	5	4	0	.556	183	199
6-St. Louis	5	4	0	.556	135	170
7-Tampa Bay	5	4	0	.556	158	178
8-Detroit	4	5	0	.444	181	176
New Orleans	4	5	0	.444	129	160
New York Giants	4	5	0	.444	164	160
San Francisco	3	6	0	.333	209	206
Chicago	3	6	0	.333	141	174
Philadelphia	3	6	0	.333	191	195
L.A. Rams	2	7	0	.222	200	250

FIRST ROUND PLAYOFF GAMES

1/8 - at Miami 28, New England 13 1/8 - at L.A. Raiders 27, Cleveland 10 1/8 - at Washington 31, Detroit 7 1/8 - at Green Bay 41, St. Louis 16 1/9 - New York Jets 44, at Cincinnati 17 1/9 - San Diego 31, at Pittsburgh 28 1/9 - at Minnesota 30, Atlanta 24 1/9 - at Dallas 30, Tampa Bay 17

SECOND ROUND PLAYOFF GAMES

1/15 - New York Jets 17, at L.A. Raiders 14 1/15 - at Washington 21, Minnesota 7 1/16 - at Miami 34, San Diego 13 1/16 - at Dallas 37, Green Bay 26

CONFERENCE CHAMPIONSHIPS


1/22 - at Washington 31, Dallas 17 1/23 - at Miami 14, New York Jets 0

SUPER BOWL XVII (PASADENA, CALIF.)

1/30 - Washington 27, Miami 17

Head Coach: Dan Reeves	AFC West: 2nd	Home Stadium: Mi	le Hiah	Stadium

		неа	ia coai	cn: Dan	Reev	es Ar	-ს	west: 2n	a Home	e Stadium	: iville	High S	taaiur	n			
Sept 6 V Sept 13 L Sept 20 V Sept 27 V Oct 4 V Oct 11 V Oct 18 L Oct 25 V Nov 2 V Nov 15 V Nov 22 L Nov 29 L	N 10 10 10 10 10 10 10 10 10 10 10 10 10	9-7 -13 -10 -24 7-0 -21 -28 7-9 -17 -20 4-7 -38 -34	at But Minne Cleve at Tar at Cin at Sar	nd attle nore Diego kland it nsas Cit ffalo esota land (O ⁻ npa Bay cinnati n Diego	Γ)	Atte	74 58 74 74 51 74 74 74 74 64 57 51	ance 1,796 3,513 1,804 1,844 1,035 1,816 1,672 7,757 1,834 1,859 1,518 1,207 1,533	RUSHING Parros Preston Reed Canada Lytle Upchurch DeBerg Morton Wright Watson BRONCO OPPONE	S NTS		No. 176 183 68 33 30 5 9 8 1 2 515 467	189 200	19 10 56 13 56 56 10 18 11 6	Avg. 4.3 3.5 2.3 3.4 3.5 11.2 4.4 2.3 11.0 3.0 3.7 4.3	25 23 10 11 18 37 11 5 11 6 37 82t	TD 2 3 0 3 4 0 0 0 0 12 17
Dec 13 V	M 23- L 24- STICS T DOWNS MADE/AT Pct. /ARDS tame tame tame	Т	Kansa Seattl at Chi	cago	Den 306 91 181 34 36/230 37.4 5426 339.1 1062 5.1		74 40	1,744 1,527 1,125 Opp 268 103 142 23 4/219 33.8 4878 804.9 1000 4.9 2005	RECEIVIN Watson Preston Odoms Reed Upchurch Parros Egloff Moses Lyttle Manning Canada Wright Studdand BRONCO OPPONE	n S		No. 60 52 38 34 32 25 17 15 6 3 3 1 289 267	3	14 17 16 17 50 16 31 46 47 49 37 22	Avg. 20.7 9.8 13.6 9.3 17.2 8.6 13.6 16.4 7.8 16.3 12.3 7.3 10.0 13.8 11.9	95t 37 28 33 63 26 40 30 14t 34 20 14 10 95t 65t	13 0 5 0 3 1 1 1 1 0 27 13
Avg. Per G Total Rush Avg. Per R NET YARDS F Avg. Per G Sacked/Yar Gross Yard Att./Compl Completior Had Intero Average pe PUNTS/AVER NET PUNTINI	ame les lush PASSING lame rds Lost ds letions n Pct. epted er Pass P RAGE G AVG	lay		48	118.4 515 3.7 3531 220.7 61/461 3992 35/289 59.6 21 6.5 6/40.4		1 36 497	125.3 467 4.3 2873 179.6 5/295 3168 7/267 53.7 23 5.4 /43.1 36.0	INTERCE Foley Gradisha Thompso Swenson Kyle Harden Smith Manor Evans BRONCO OPPONE	PTIONS r		No. 5 4 4 3 2 1 1 23 21	Yd 8 3 1 5 2	s . 31 38 14 53 40 34 55 16 1	Avg. 16.2 9.5 3.5 17.7 20.0 17.0 65.0 16.0 1.0 14.9 19.3	Long 24 16 14 32 40 38 65 16 1 65 69t	TD 0 0 0 0 0 0 0 0 0 0 0 0 0 0 0 0 0 0 0
TOTAL RETUI Punt Retur Kickoff Ret Intercept. F PENALTIES/Y FUMBLES/A TOUCHDOWN Rushing Passing Returns Extra Points I Field Goals M	rns/Avera turns/Ave Ret./Avera /ARDS ALL LOST NS	ge rrage age		4	1584 51/8.6 7/17.0 3/14.9 99/832 26/18 39 12 27 0 36/38 17/30		47, 21, 104	1800 6/8.4 /21.4 /19.3 4/949 36/23 35 17 13 5 84/35	PUNTING Prestridg OPPONE PUNT RE Manning Upchurch Kyle BRONCO OPPONE	e NTS TURNS	No. 86 88	Yds. 3478 3789 No. 41 9 1 51	Avg 40.43. FC 4 1 0 5	4 :	B In2l 5 21 9 16 Avg. 9.2 7.0 0.0 8.6	Long 39 15 0 39	0
TOTAL POINT SCORE BY PI BRONCOS OPPONENTS SCORING	TS	1 67 63 Ru	2 91 80 Pa	3 74 71 Rt	321 8 7 PAT	4 0 1 6 3	3	289 Total 321 289 PTS	KICKOFF Manning Harden Lytle Canada Egloff Ryan	RETURNS		No. 26 11 5 2 1		14	Avg. 19.8 16.2 16.0 9.5 7.0 2.0	31 23 24 13 7 2	TD 0 0 0 0 0
Steinfort Watson Lytle Odoms Canada Upchurch Parros Preston Egloff Wright Moses Prestridge BRONCOS OPPONENTS	0 13 5 5 4 3 3 3 1 1 1 0 39 35	0 0 4 0 3 0 2 3 0 0 0 0 0 12 17	0 13 1 5 1 3 1 0 1 1 1 0 27 13	0 30 0 0 0 0 0 0 0 0 0 0 0 33 5 34	6/37 0/0 0/0 0/0 0/0 0/0 0/0 0/0 0/	17/30 0/0 0/0 0/0 0/0 0/0 0/0 0/0 0/0 0/0	000000000000000000000000000000000000000	87 78 30 30 24 18 18 18 6 6 6 0 321 289	Preston BRONCO OPPONEI FIELD GO Distance Steinfort OPPONEI SACKS: Latimer 2 TOTAL 32	NTS DAL BREAK 1-19 0/0 NTS 0/0 NTS 0/0 Jones 9.5, 2.5, Evans 2	20-2 6 5 Chavo 2, Boyo	1 47 47 47 129 3/9 66 Dus 4, 1	dishar	1 01 07 40-4 6, 5/1 4, Ca 1, The	1.0 17.0 21.4 19 (8 11 arter 3,	1 31 46 50+ 0/2 1 1/4 1 Swens	0 0 0 17/30 15/27 son 3, ght 1,
PASSING Morton DeBerg Reed BRONCOS OPPONENTS	At 37 10 48 49	76)8 1 35	225 64 0 289 267	Yd 31: 7: 39: 31:	95 97 0 92	59.8 59.3 59.3 0.0 59.6 53.7	} } i	Yd./Att. 8.50 7.38 0.00 8.23 6.37	TD 21 6 0 227 13	TD% 5.6 5.6 0.0 5.6 2.6	Int 14 6 0 21 23	5 0 4	% 3.7 5.6 0.0 3	95t 44 0 95t 65t		394 767 0/0 461	Rtg. 90.5 77.5 0.0 86.7 62.8



1701	DE		31 V	E 31	A13	
	(bas	sed on coa	ches' fill	m review)		
	TT	UT	Α	S-YDS	I-YDS	FR
1 Gradishar	258	168	90	1-8	4-38	0
2 Swenson	145	103	42	3-27	3-53	3
3 Jackson	144	95	49	4-33	0-0	1
4 Evans	126	81	45	2-10	1-1	1
5 Carter	101	67	34	3-18	0-0	1
6 Chavous	93	58	35	4-29	0-0	1
7 Thompson	91	59	32	1-9	4-14	2
8 Foley	87	53	34	0-0	5-81	1
9 Latimer	71	51	20	2.5-30	0-0	1
Jones	71	37	34	9.5-86	0-0	1
11 Kyle	68	62	6	0-0	2-40	4
12 D. Smith	45	42	3	0-0	1-65	2
13 Manor	39	27	12	4-35	1-16	0
14 Harden	37	23	14	0-0	2-34	1
15 P. Smith	35	32	3	0-0	0-0	0
16 Boyd	34	19	15	1-10	0-0	1
17 L. Wright	32	25	7	1-11	0-0	1
18 Ryan	22	15	7	0-0	0-0	0
19 Busick	1	1	0	0-0	0-0	2
Merrill	1	1	0	0-0	0-0	0
TOTALS	1,501	1,019	482	36-306	23-342	23

1981	GAMES	S	TARTED	
OFFENSE -		EFI	NSE —	
QB Morton, Craig	16	DE	Chavous, Barney	16
RB Parros, Rick	16	DE	Jones, Rulon	16
RB Preston, Dave	15	NT	Carter, Rubin	16
WR Moses, Haven	6	LB	Evans, Larry	16
WR Upchurch, Ric	k 10	LB	Gradishar, Randy	16
WR Watson, Steve	12	LB	Jackson, Tom	16
WR Wilson, Steve	1	LB	Swenson, Bob	16
TE Egloff, Ron	5	CB	Kyle, Aaron	16
TE Odoms, Riley	15	CB	Smith, Dennis	5
C Bryan, Billy	13	CB	Smith, Perry	3
C Hyde, Glenn	3	CB	Wright, Louis	8
T Clark, Kelvin	3	S	Foley, Steve	12
T Lanier, Ken	1	S	Harden, Mike	4
T Minor, Claudie	13	S	Thompson, Billy	16
T Studdard, Dav	e 16			
G Glassic, Tom	16			
G Howard, Paul	15			

Dan Reeves (Head Coach), Joe Collier (Defensive Coordinator), Rod Dowhower (Wide Receivers), Jerry Frei (Offensive Line), Reed Johnson (Special Teams), Stan Jones (Defensive Line), Charlie Lee (Running Backs), Richie McCabe (Defensive Backs), Nick Nicolau (Special Assistant), Fran Polsfoot (Tight Ends), Bob Zeman (Linebackers). 1981 LEADERS / RANKINGS

INDIVIDUAL	PLAYERNO.	AFC Rank	NFL Rank	NFL LEADERNO.
Points	Steinfort	6	15t	Murray (DET)/Septien (DAL)121
Rushing Yards	Parros749	12	24	Rogers (NO)1,674
Passing Yards	Morton3,195	6	11	Fouts (SD) 4,802
Passer Rating	Morton90.6	2t	2t	Anderson (CIN) 98.4
Receiving Yards	Watson 1,244	1t	3t	Jenkins (ATL) 1,358
Receptions	Watson60	13	24	Winslow (SD) 88
Interceptions	Foley5	6t	21t	Walls (DAL)11
OFFENSE	NO.	AFC RANK	NFL BANK	NFL LEADERNO.

	AFC	NFL	
OFFENSENO.	RANK	RANK	NFL LEADERNO.
Points Per Game20.1	9	17	San Diego29.9
Total Yards Per Game	7	14	San Diego421.5
Yards Per Play	7t	14t	San Diego 6.0
Rushing Yards Per Game	11	21	Detroit
Net Passing Yards Per Game220.7	5	8	San Diego296.2
	AFC	NFL	
DEFENSENO.	RANK	RANK	NFL LEADERNO.

DEFENOE	DAIN	UNINU	NFL LEADERNU.
Points Per Game18.1	4	9	Philadelphia13.8
Total Yards Per Game	2	6	Philadelphia 277.9
Yards Per Play	3t	9t	New York Giants 4.2
Rushing Yards Per Game	7	13	Detroit101.4
Net Passing Yards Per Game 179.6	2	5	Philadelphia 168.5

Pro Bowl (4): LB Randy Gradishar, LB Bob Swenson, S Billy Thompson, WR Steve Watson. **AP All-Pro (2)**: LB Randy Gradishar (second team), LB Bob Swenson (first team).

1981	1FL	. s	TAI	NDIN	IGS	
AFC EAST -						
Team	W	L	Т	Pct	PF	PA
y-Miami	11	4	1	.719	345	275
x-New York Jets	10	5	1	.656	355	287
x-Buffalo	10	6	0	.625	311	276
New England	2	14	0	.125	322	370
Baltimore	2	14	0	.125	259	533
AFC CENTRAL -						
Team	W	L	T	Pct	PF	PA
*y-Cincinnati	12	4	0	.750	421	304
Pittsburgh	8	8	0	.500	356	297
Houston	7	9	0	.438	281	355
Cleveland	5	11	0	.313	276	375
AFC WEST -						
Team	W	L	Т	Pct	PF	PA
y-San Diego	10	6	0	.625	478	390
Denver	10	6	0	.625	321	289
Kansas City	9	7	0	.563	343	290
Oakland	7	9	0	.438	273	343
Seattle	6	10	0	.375	322	388
NFC EAST -						
Team	W	L	T	Pct	PF	PA
y-Dallas	12	4	0	.750	367	277
x-Philadelphia	10	6	0	.625	368	221
x-New York Giants	9	7	0	.563	295	257
Washington	8	8	0	.500	347	349
St. Louis	7	9	0	.438	315	408
NFC CENTRAL -						
Team	W	L	T	Pct	PF	PA
y-Tampa Bay	9	7	0	.563	315	268
Detroit	8	8	0	.500	397	322
Green Bay	8	8	0	.500	324	361
Minnesota	7	9	0	.438	325	369
Chicago	6	10	0	.375	253	324
NFC WEST -						
Team	W	L	T	Pct	PF	PA
*y-San Francisco	13	3	0	.813	357	250
Atlanta	7	9	0	.438	426	355
Los Angeles New Orleans	6 4	10 12	0	.375 .250	303 207	351 378

x – Wild Card Qualifier; y – Division Title; * – Home-field Advantage

WILD CARD PLAYOFF GAMES

12/27 - Buffalo 31, at New York Jets 27 12/27 - New York Giants 27, at Philadelphia 21

DIVISIONAL PLAYOFF GAMES

1/2 - San Diego 41, at Miami 38 (OT) 1/2 - at Dallas 38, Tampa Bay 0

1/3 - at Cincinnati 28, Buffalo 21

1/3 - at San Francisco 38, New York Giants 24

CONFERENCE CHAMPIONSHIPS

1/10 - at Cincinnati 27, San Diego 7 1/10 - at San Francisco 28, Dallas 27

SUPER BOWL XVI (PONTIAC, MICH.)

1/24 - San Francisco 26, Cincinnati 21

1980 FINAL

			E	980	J 1		IAN	ᆫ	D		ATIS	TIC	5	(8 -	B)				
			He	ad Coa	ach:	Red M	liller <i>I</i>	AFC	West	t: 4th	Home	Stadium:	Mile	High	1 Sta	dium				
Date Sept 7 Sept 14 Sept 21 Sept 29 Oct 5 Oct 13 Oct 19 Oct 26 Nov 2 Nov 9 Nov 16 Nov 23 Dec 1 Dec 7	W-L W L W W L W W L	14-3	27 20 30 23 16 17 23 -9 20 13 24 20 -9	Houst at Sar New ' Seattl at Oal at Kar	llade Siego W En velai ingto is Ci W Yo ton on Die York e klano	lphia gland nd on ty rk Gian ego Jets		7 7 7 5 8 7 7 6 7 5 7 7 5	dance (0,307 (4,919 (4,970) (9,602) (1,065 (4,459) (4,717) (1,435 (2,114 (3,274) (1,583) (0,237		RUSHING Jensen Armstrong Preston Lytle Keyworth McCutche Upchurch Robinson Morton Moorehea Knapple BRONCOS OPPONEN	on d its		1 1 1 4 5	10. 01 06 11 57 38 12 5 21 21 2 6	Yds 476 476 385 223 127 52 49 47 29 1865 2117	7	4.7 4.4 3.5 3.9 3.3 4.3 9.8 2.2 1.4 3.5 0.0 3.9	32 20 19 35 14 12 21 22 9 4 9 35 55	TD 2 4 4 4 1 1 1 0 0 0 3 1 1 0 0 0 1 1 1 0 0 0 1 1 1 0 0 0 0
Total Pl Avg. Pe NET YARI	RST DOV g //N: MAD wn Pct. ET YARD er Game lays er Play OS RUSI	WNS DE/ATT DS HING	17	Oakla at Sea		24 11 84/23 37 46/ 290 91 4	'.7 42).1 92 !.7 65	5	(3,974 (1,853) Opp (303) 125 158 (201/228) 39.9 5242 327.6 1043 5.0 2117	3 3 3 3 3 3 3 3 3 3 3 3 7	RECEIVIN Jensen Upchurch Odoms Moses Preston Lytle Keyworth Armstrong Watson Egloff Brunson McCutche Larson BRONCOS	9 on		2	49 46 39 38 35 18 15 7 6 6 1	Yds 377 605 590 674 309 177 87 23 146 85 15	7	7.7 13.2 15.1 17.7 8.8 9.8 5.8 3.3 24.3 14.2 15.0 7.0	28 35 30 33 36 37 22 8 52 24 15 12 7	1 3 6 4 0 0 0 0 0 0 0 0 0 0 0 0 0 0 0 0 0 0
Total R NET YARI Avg. Pe Sacked Gross \ Att./Coi Comple Had Int Averagi PUNTS/A\ NET PUN' TOTAL RE Punt R Kickoff	OS PASS Programs Program	SING Lost is t. d ss Plant G /ARDA verag S/Avera Avera S/S	GE e age			27 173 44/3: 31(467/2) 56	80 777 8.6 30 007 662 5.1 225 5.4 8.9 9.7 0.7	70 51 21 10	132.3 554 3125 195.3 39/324 3449 19/270 60.1 6.4 0/41.6 34.1 2021 52/8.5 5/15.6 01/850 26/12	1 1 1 1 1 1 1 1 1 1 1 1 1 1 1 1 1 1 1 1	OPPONEN INTERCEF Foley Gradishar Thompson Smith Ryan Harvey Latimer Evans Jackson Nairne BRONCOS OPPONEN PUNTING Prestridge	PTIONS	No. 70	Y	70 lo. 4 2 2 1 1 1 1 1 16 25 ds.	3449 Yds 115 96 49 3 21 18 15 13 343 390 Avg. 43.9	3	Avg. 28.8 48.0 24.5 1.5 21.0 18.0 15.0 13.0 2.0 21.4 15.6	56t Long 36 93t 36 93t 18 15t 13 11 2 93t 68t	
TOUCHDO Rushin Passing Returns Extra Poir Field Goal TOTAL PO SCORE B' BRONCOS	OWNS g g s nts Made/ oINTS Y PERIO	e/Atter ⁄Attem	pts 1 63	2 90		32/3 26/3 3 3 86	33 16 14 3 33 34 10 4 71	0T	34 10 20 4 32/34 29/40 323 Tota 310	1)) 1 1 1) 3	PUNT RETUPCHURCH Harden Brunson Preston BRONCOS OPPONEN	ITS FURNS S ITS	70	No. 37 2 2 1 42 52)14 F	41.6 C Y 6 0 0 0 6 4	7ds. 353 36 12 7 408 443	Avg 9.18.1 6.7.1 9.1	3 64 5 34 0 23 0 12 0 12 7 34	4 0 1 0 1 0 3 0 2 0 7 0 1 0 1 1
SCORING Steinfort Odoms Moses Preston Armstron Robinson Upchurch Jensen Lytle	g	TD 0 6 4 4 3 3 3 1	39 Ru 0 0 0 4 4 3 0 2 1	158 Pa 0 6 4 0 0 3 1 0	Rt 0 0 0 0 0 0 0 0 0 0 0 0	98 PAT 32/33 0/0 0/0 0/0 0/0 0/0 0/0 0/0	26/34 0/0 0/0 0/0 0/0 0/0 0/0 0/0	(i) (i) (i) (i) (ii) (ii) (ii) (ii) (ii	0 110 0 36 0 24 0 24 0 24	3 3 4 4 4 3 3 3	KICKOFF Brunson Harden Preston Lytle Moorehea Jensen Watson Ryan BRONCOS OPPONEN	d S		N	lo. 40 12 5 1 1 1 1 62 55	Yds 923 214 106 18 18 (1290 1188	3	Avg. 23.1 17.8 21.2 19.0 18.0 5.0 0.0 20.8 21.6	53 35 26 19 18 5 0 53 38	TD 0 0 0 0 0 0 0 0 0 0 0 0
Morton Gradishar Latimer Keyworth Thompsol Jones BRONCOS OPPONEN	n S	1 1 1 1 0 33 34	1 0 0 1 0 0 16 10	0 0 0 0 0 0 14 20	0 1 1 0 1 0 3 4	0/0 0/0 0/0 0/0 0/0 0/0 32/33 32/34	0/0 0/0 0/0 0/0 0/0 0/0 0/0) (() (() () () () () () () () () () ()	0 6 0 6 0 6		PIELD GO Distance Steinfort OPPONEN SACKS: J 3.5, Mano	1-19 2/2 ITS 2/2 ones 11.5	20 9 , Boy	- 29 5/5 / 11 d 9,	10 T. Jac	4/5 /14 ckson :		4 9 Chavoi	us 4.5,	
PASSING Morton Robinson Knapple McCutche BRONCOS OPPONEN	eon	Att. 301 162 4 4 4 449	. C	omp. 183 78 1 0 262 270		Yds. 2150 942 15 0 3107 3449	Comp. 60 48 25 0		Yd	./Att. 7.14 5.81 3.75 0.00 6.65 7.68	TD 12 2 0 0 14 20	TD% 4.0 1.2 0.0 0.0 3.0 4.5		3 2 0 0 5	Int% 4.3 7.4 0.0 0.0 5.4 3.0	3 4 0 0	LG 41 52 15 0 52 56	17 <i>/</i>	Lost /190 /136 0/0 1/4 /330 /324	Rtg. 77.8 39.5 42.7 39.5 64.0 84.1

1980 DEFENSIVE STATS

1700						
	(basi	ed on coa	ches' fil	m review)		
	TT	UT	Α	S-YDS	I-YDS	FR
1 Gradishar	250	150	100	1-6	2-96	0
2 Evans	170	112	58	1-9	1-13	0
3 T. Jackson	169	106	63	5.5-53	0-0	0
4 Nairne	150	109	41	0-0	1-2	2
5 Thompson	122	81	41	0-0	2-49	0
6 Carter	111	76	35	3.5-36	0-0	2
7 Foley	106	77	29	0-0	4-115	0
8 Chavous	101	55	46	4.5-40	0-0	1
9 Jones	82	47	35	11.5-98	0-0	1
10 Wright	76	59	17	0-0	0-0	2
11 Kyle	72	53	19	0-0	0-0	1
12 Latimer	71	50	21	1-8	1-15	0
13 Manor	64	40	24	2-18	0-0	1
14 Boyd	42	27	15	9-87	0-0	1
15 Rizzo	35	22	13	0-0	0-0	0
16 Ryan	29	18	11	0-0	1-21	0
17 Harvey	27	20	7	0-0	1-18	0
18 Short	24	15	9	0-0	0-0	0
19 B. Jackson	23	17	6	0-0	1-11	0
20 P. Smith	7	5	2	0-0	2-3	0
21 Harden	3	3	0	0-0	0-0	0
TOTALS	1,734	1,142	592	39-355	16-343	11

1980 GAMES STARTED

	1700 4	UVIES	SIARIED	
OFF	NSE -	D	DEFENSE -	
QB	Morton, Craig	9	DE Chavous, Barney	16
QB	Robinson, Matt	7	DE Jones, Rulon	1
RB	Armstrong, Otis	6	DE Manor, Brison	1
RB	Jensen, Jim	13	NT Carter, Rubin	16
RB	Keyworth, Jon	3	LB Evans, Larry	12
RB	Preston, Dave	10	LB Gradishar, Randy	1
WR	Moses, Haven	14	LB Jackson, Tom	10
WR	Upchurch, Rick	14	LB Nairne, Rob	10
WR	Watson, Steve	1	LB Rizzo, Joe	4
TE	Egloff, Ron	4	CB Kyle, Aaron	
TE	Odoms, Riley	15	CB Smith, Perry	
C	Bryan, Billy	16	CB Wright, Louis	1
T	Clark, Kelvin	5	S Foley, Steve	10
T	Minor, Claudie	15	S Harvey, Maurice	;
T	Studdard, Dave	12	S Jackson, Bernard	4
G	Glassic, Tom	14	S Thompson, Billy	11
G	Howard, Paul	13		
G	Hyde, Glenn	5		

1980 COACHES

Red Miller (Head Coach), Marv Braden (Special Teams), Joe Collier (Defensive Coordinator), Whitey Dovell (Offensive Line), Rod Dowhower (Offensive Coordinator), Stan Jones (Defensive Line), Richie McCabe (Defensive Backs), Fran Polsfoot (Wide Receivers), Paul Roach (Offensive Backfield), Bob Zeman (Linebackers).

1980 LEADERS / RANKINGS

INDIVIDUAL Points Rushing Yards Passing Yards Passer Rating Receiving Yards Receptions Interceptions	PLAYER NO. Steinfort .110 Jensen .476 Morton .2,150 Morton .77.8 Moses .674 Jensen .49 Foley .4	AFC RANK 3 20 12 3 21 14t 7t	NFL RANK 4 39 24 10 37 23t 7t	NFL LEADER NO. Smith (NE)
Points Per Game Total Yards Per G Yards Per Play Rushing Yards Pe		AFC RANK 9 12 10 12 10	NFL RANK 16 25 21t 20 18	NFL LEADER NO. Dallas .28.4 San Diego .400.6 San Diego .5.6 Los Angeles .174.9 San Diego .283.2
Points Per Game Total Yards Per G Yards Per Play Rushing Yards Pe		8 10 9t 12 9	NFL RANK 16 15 15t 20 15	NFL LEADER NO. Philadelphia 13.9 Buffalo 256.3 Philadelphia 4.3 Philadelphia 101.1 Washington 156.5

All-Pro (2): LB Randy Gradishar (The Sporting News), K Fred Steinfort (Pro Football Weekly, The Sporting News). Pro Football Weekly Golden Toe Award: K Fred Steinfort.

NEL.		

AFC EAST						
Team	W	L	Т	Pct	PF	PA
y-Buffalo	11	5	0	.688	320	260
New England Miami	10 8	6 8	0	.625 .500	441 266	325 305
Baltimore	o 7	9	0	.438	355	387
New York Jets	4	12	Ö	.250	302	395
AFC CENTRAL						
Team	W	L	T	Pct	PF	PA
y-Cleveland x-Houston	11 11	5 5	0	.688 .688	357 295	310 251
Pittsburgh	9	7	0	.563	352	313
Cincinnati	6	10	0	.375	244	312
AFC WEST						
Team	W	Ĺ	T	Pct	PF	PA
*y-San Diego x-Oakland	11 11	5 5	0	.688 .688	418 364	327 306
Kansas City	8	8	0	.500	319	336
Denver	8	8	0	.500	310	323
Seattle	4	12	0	.250	291	408
NFC EAST						
Team	W	Ļ	T	Pct	PF	PA
y-Philadelphia x-Dallas	12 12	4	0	.750 .750	384 454	222 311
Washington	6	10	0	.375	261	293
St. Louis	5	11	0	.313	299	350
New York Giants	4	12	0	.250	249	425
NFC CENTRAL			_			
Team v-Minnesota	W 9	L 7	T 0	Pct .563	PF 317	PA 308
Detroit	9	7	0	.563	334	272
Chicago	7	9	0	.438	304	264
Tampa Bay	5 5	10	1	.344	271	341
Green Bay	5	10	1	.344	231	371
NFC WEST Team	w	L	т	Pct	PF	PA
*y-Atlanta	w 12	4	0	.750	405	272
x-Los Angeles	11	5	0	.688	424	289
San Francisco	6	10	0	.375	320	415
New Orleans	1	15	0	.063	291	487

x – Wild Card Qualifier; y – Division Title; * – Home-field Advantage

WILD CARD PLAYOFF GAMES

12/28 - at Oakland 27, Houston 7 12/28 - at Dallas 34, Los Angeles 13

DIVISIONAL PLAYOFF GAMES

1/3 - at San Diego 20, Buffalo 14 1/3 - at Philadelphia 31, Minnesota 16 1/4 - Oakland 14, at Cleveland 12 1/4 - Dallas 30, at Atlanta 27

CONFERENCE CHAMPIONSHIPS

1/11 - Oakland 34, at San Diego 27 1/11 - at Philadelphia 20, Dallas 7

SUPER BOWL XV (New ORLEANS)

1/25 - Oakland 27, Philadelphia 10

Head Coach: Red Miller	AFC West: 2nd	Home Stadium: Mile High Stadium

	Не	ad Coac	h : Red Miller	AFC West:	2nd Home Stadium :	Mile High Sta	dium			
Date W-L Sept 2 W Sept 6 L Sept 16 W Sept 23 W Sept 30 L Oct 7 W Oct 14 W Oct 22 L Oct 24 W Nov 11 W Nov 18 W Nov 25 L Dec 2 W Dec 8 L	Score 10-0 9-13 20-17 37-34 3-27 7-0 24-10 7-42 20-3 10-3 45-10 38-28 10-14 19-16 23-28	Oppone Cincinn Los Any at Atlan Seattle at Oakla San Die at Kansa Kansas New Or New En at San I Oakland at San I Oakland at San	ati geles geles ta (OT) and ego as City burgh City leans gland Francisco dl	74,788 74,788 74,884 57,677 74,879 52,632 74,997 74,292 49,699 74,908 74,482 74,379 42,910 74,186 37,886 60,038	RUSHING Armstrong Jensen Lytle Keyworth Preston Canada Weese Prestridge Morton Upchurch Dixon Odoms BRONCOS OPPONENTS RECEIVING	No. 108 106 102 81 43 36 18 1 23 3 3 1 525 502 No.	Yds. 453 400 371 323 169 143 116 29 13 17 9 7 2036 1693 Yds.	4.2 3.8 3.6 4.0 3.9 4.0 6.4 29.0 0.6 5.7 3.0 -7.0 3.8 3.4	Long 26 30 19 17 18 17 20 29 7 18 7 -7 30 72 Long	TD 2 1 4 1 1 0 3 0 0 0 0 13 16 TD
Dec 17 L TEAM STATISTIC: TOTAL FIRST DO' Rushing Passing Penalty 3RD DOWN: MAL 3rd Down Pct. TOTAL NET YARD Avg. Per Game Total Plays Avg. Per Play NET YARDS RUS. Avg. Per Game	7-17 S WNS DE/ATT DS HING	at San I	Diego Den 306 130 149 27 77/222 34.7 5142 321.4 1044 4.9 2040 127.5	51,906 Opp 273 100 146 27 95/248 38.3 4852 303.3 1033 4.7 1693 105.8	Upchurch Moses Odoms Jensen Preston Keyworth Armstrong Lytle Watson Egloff Dolbin Canada Turner Studdard BRONCOS OPPONENTS	64 40 19 19 18 14 13 6 5 3 3 1 1 260 296	937 943 638 144 137 132 138 93 83 70 74 36 6 2 3433 3321	14.6 17.5 16.0 7.6 7.2 7.3 9.9 7.2 13.8 14.0 24.7 12.0 6.0 2.0	47 64t 45 25t 19 18 17 12 22 22 45 15 6 2t 64t	7 6 1 1 0 0 0 0 0 0 1 18 18
Total Rushes NET YARDS PASS Avg. Per Game Sacked/Yards I Gross Yards Att./Completion Pci Had Intercepte PUNTS/AVERAGE NET PUNTING AV PENALTIES/YARD FUMBLES/BALL I TOUCHDOWNS Rushing	SING Lost ns t. d E		524 3102 193,9 44/331 3433 476/260 23 89/39,9 116/1006 35/18 36	502 3159 197.4 19/162 3321 512/296 57.8 19 88/42.1 34.1 118/1033 30/19 31	INTERCEPTIONS Foley Thompson Swenson Rizzo Wright T. Jackson West B. Jackson BRONCOS OPPONENTS *return yardage gaine PUNTING Prestridge	No. 6 4 3 2 2 2 1 1 1 0 19 23 ed by lateral No. Yds. 89 3555		Avg. 2.3 14.3 0.0 12.5 10.0 34.0 26.0 — 9.9 12.7	28 0 25 15 34 26 13 34 50t D Long 7	TD 0 0 0 0 0 0 0 0 0 1 B 0 0
Passing Returns TOTAL POINTS SCORE BY PERIO BRONCOS OPPONENTS	64 37	2 83 107	18 5 289 3 4 99 40 44 74	11 4 262 OT Total 3 289 0 262	OPPONENTS PUNT RETURNS Upchurch Preston Pane West BRONCOS OPPONENTS	88 3705 No. 1 30 7 5 1 43		Avg. 10.1 11.1 4.0 -1.0 9.3	Long 44 22 10 -1 44	TD 0 0 0 0 0 0 0 0 0 0 0 0 0 0 0 0 0 0 0
SCORING Turner Upchurch Moses Lytle Weese Armstrong Preston Jensen Morton Keyworth Odoms Studdard Swenson Nairne Thompson Wright Carter TEAM BRONCOS	TD Ru 0 0 0 0 7 0 6 0 0 4 4 4 3 3 3 2 2 1 1 1 1 1 1 1 1 1 1 1 1 1 1 1	0 7 6 0	0 0/0 0 0/0 1 0/0 1 0/0 1 0/0 1 0/0 1 0/0 1 0/0 1 0/0	FG S PTS 3/21 0 71 1 289	KICKOFF RETURNS Pane Preston Upchurch B. Jackson Dixon Canada Grant Armstrong Kinney Egloff BRONCOS OPPONENTS FIELD GOAL BREAKD Distance 1-19 Turner 1/1 OPPONENTS 0/0 TURNER: (37N,37G) () () (27G,37N) (49G)	No. 188 13 5 4 3 3 1 1 1 50 57 DOWN 20-29 7/9 9/10	Yds. 354 336 79 53 53 31 25 21 14 0 966 1173	Avg. 19.7 25.8 15.8 17.7 10.3 25.0 21.0 0.0 19.3 20.6	24 18 25 21 14 0 37 85t 50+ 0/0 1 10/1 1	TD 0 0 0 0 0 0 0 0 0 0 0 0 1 Total 13/21
OPPONENTS	31 16	11		5/26 0 262	SACKS: Manor 6.5, (Radford 1, Thompson	Chavous 4, T. Ja	ckson 3.5,			
PASSING Morton Weese Penrose Keyworth Preston Upchurch Prestridge BRONCOS OPPONENTS	Att. 370 97 5 1 1 1 476 512	204 53 2 1 0 0 260	Yds. Co 2626 731 44 32 0 0 3433 3321	54.6 7 40.0 8 100.0 32 0.0 0 0.0 0 54.6 7	Att. TD TD% 1.10 16 4.3 5.54 1 1.00.0 8.80 0 0.0 0.00 1 100.0 0.00 0 0.0 0.00 0 0.0 0.00 0 0.0 21 18 3.8 44 1 2.1	Int Int% 19 5.3 3 3.1 1 20.1 0 0.1 0 0.0 0 0.0 23 4.1	1 64t 1 50 0 29 0 32t 0 0 0 0 0 0 8 64t		245 5/86 0/0 0/0 0/0 1 0/0 0/0 0/0 331	Rtg. 70.6 69.4 70.3 158.3 39.5 39.5 39.5 70.3

1979	DEF	EN!	SIVE	E ST	AT:

(bas	sed on coa	aches' fill	m review)		
TT	UT	Α	S-YDS	I-YDS	FF
235	146	89	0-0	0-0	
163	110	53	0-0	3-0	4
122	82	40	4-31	0-0	(
121	85	36	0-0	2-25	
107	71	36	3.5-25	1-34	:
102	72	30	6.5-59	0-0	
101	74	27	1-9	4-57	
91	46	45	0-0	0-0	:
90	73	17	0-0	2-20	(
79	62	17	0-0	6-14	
66	43	23	0.5-7	0-0	
64	44	20	1-9	0-0	
59	46	13	1.5-15	0-0	(
59	37	22	0-0	1-26	
56	34	22	0-0	0-0	(
46	32	14	0-0	0-0	(
17	9	8	1-6	0-0	
6	4	2	0-0	0-0	(
5	4	1	0-0	0-0	
1	1	0	0-0	0-0	(
1,590	1,075	515	19-161	19-189	18
	235 163 122 121 107 102 101 91 90 79 66 64 59 59 56 46 46 55	7T UT 235 146 163 110 122 82 121 85 107 71 102 72 101 74 91 46 90 73 79 62 66 43 64 44 59 46 59 37 76 66 34 46 32 17 9 6 4 5 4 1 1	TT UT A 235 146 89 163 110 53 122 82 40 121 85 36 107 71 36 102 72 30 101 74 27 91 46 45 90 73 17 79 62 17 66 43 23 64 44 20 59 46 13 59 37 22 56 34 22 46 32 14 17 9 8 6 4 2 5 4 1 1 0	235	TT UT A S-YDS I-YDS 235 146 89 0-0 0-0 163 110 53 0-0 3-0 122 82 40 4-31 0-0 121 85 36 0-0 2-25 107 71 36 3.5-25 1-34 102 72 30 6.5-59 0-0 101 74 27 1-9 4-57 91 46 45 0-0 0-0 90 73 17 0-0 6-14 66 43 23 0.5-7 0-0 64 44 20 1-9 0-0 59 36 13 1.5-15 0-0 59 37 22 0-0 1-26 56 34 22 0-0 0-0 46 32 14 0-0 0-0 46 32 14 <t< td=""></t<>

979 GAMES STARTED

OFFENSE	DEFENSE -
QB Morton, Craig 10	DE Chavous, Barney 16
QB Weese, Norris 6	DE Manor, Brison 16
RB Armstrong, Otis 1	NT Carter, Rubin 15
RB Jensen, Jim 7	NT Latimer, Don 1
RB Keyworth, Jon 9	LB Evans, Larry 4
RB Lytle, Rob 12	LB Gradishar, Randy 15
RB Preston, Dave 3	LB Jackson, Tom 13
WR Moses, Haven 16	LB Nairne, Rob 4
WR Upchurch, Rick 16	LB Rizzo, Joe 12
TE Egloff, Ron 4	LB Swenson, Bob 16
TE Odoms, Riley 12	CB Foley, Steve 16
C Bryan, Billy 16	CB Wright, Louis 16
T Minor, Claudie 16	S Jackson, Bernard 9
T Studdard, Dave 16	S Thompson, Billy 16
G Glassic, Tom 16	S West, Charlie 7
G Howard, Paul 16	

Red Miller (Head Coach), Marv Braden (Special Teams), Joe Collier (Defensive Coordinator), Whitey Dovell (Offensive Line), Stan Jones (Defensive Line), Richie McCabe (Defensive Backs), Babe Parilli (Quarterbacks), Fran Polsfoot (Wide Receivers), Paul Roach (Offensive Backfield), Bob Zeman (Linebackers).

1979 LEADERS / RANKINGS

INDIVIDUAL Points Rushing Yards Passing Yards Passer Rating Receiving Yards	PLAYER NO. Turner .71 Armstrong .453 Morton .70.7 Moses .943 Horburn 64	AFC RANK 11 22 10 11 9	NFL RANK 18 44 16 16	NFL LEADER NO. Smith (NE) .115 Campbell (HOU) .1,697 Fouts (SD) .4,082 Staubach (DAL) .92.3 Largent (SEA) .1,237 Maphipater (PAL) .92
Receptions Interceptions	Upchurch	5 4t	9 6t	Washington (BAL)82 Reinfeldt (HOU)12
		AFC	NFL	
OFFENSE		RANK	RANK	NFL LEADERNO.
		11	20	Pittsburgh 26.0
	lame	8	12	Pittsburgh391.1
Yards Per Play .	4.9	6	9	Pittsburgh
	er Game	9	18	New York Jets 165.4
Net Passing Yard	ls Per Game193.9	9	13	San Diego244.7
		AFC	NFL	
		RANK	RANK	NFL LEADERNO.
	16.4	3t	5t	Tampa Bay
Total Yards Per G	lame	5	10	Tampa Bay

.105.8

Net Passing Yards Per Game 197.4 11 23 Tampa Bay

Rushing Yards Per Game

Pro Bowl (4): LB Randy Gradishar, LB Tom Jackson, WR Rick Upchurch, CB Louis Wright. AP All-Pro (3): LB Randy Gradishar (second team), WR Rick Upchurch (second team), CB Louis Wright (first team).

1979 NFL STANDINGS

AFC EAST						
Team	W	L	T	Pct	PF	PA
y-Miami New England	10 9	6 7	0	.625 .563	341 411	257 326
New York Jets	8	8	0	.500	337	383
Buffalo	7	9	0	.438	268	279
Baltimore	5	11	Ö	.313	271	351
AFC CENTRAL						
Team	W	L	Ţ	Pct	PF	PA
y-Pittsburgh	12	4	0	.750	416	262
x-Houston Cleveland	11 9	5 7	0	.688 .563	362 359	331 352
Cincinnati	4	12	0	.250	337	352 421
AFC WEST						
Team	w	L	т	Pct	PF	PA
*y-San Diego	12	4	0	.750	411	246
x-Denver	10	6	0	.625	289	262
Seattle	9	7	0	.563	378	372
Oakland	9	7	0	.563	365	337
Kansas City	7	9	0	.438	238	262
NFC EAST						
Team	W	L	T	Pct	PF	PA
*y-Dallas	11	5	0	.688	371	313
x-Philadelphia	11	5 6	0	.688	339	282 295
Washington New York Giants	10 6	10	0	.625 .375	348 237	323
St. Louis	5	11	0	.313	307	358
NEO OENTDAI						
NFC CENTRAL Team	w	L	т	Pct	PF	PA
y-Tampa Bay	10	6	0	.625	273	237
x-Chicago	10	6	0	.625	306	249
Minnesota	7	9	0	.438	259	337
Green Bay Detroit	5 2	11 14	0	.313 .125	246 219	316 365
Detroit	2	14	U	.125	219	300
NFC WEST	w	_	-	Det	PF	PA
Team v-Los Angeles	w	L 7	T 0	Pct .563	323	309
New Orleans	8	8	0	.500	370	360
Atlanta	6	10	0	.375	300	388
San Francisco	2	14	0	.125	308	416

x - Wild Card Qualifier; y - Division Title; * - Home-field Advantage

WILD CARD PLAYOFF GAMES 12/23 - at Houston 13, Denver 7

12/23 - at Philadelphia 27, Chicago 17

DIVISIONAL PLAYOFF GAMES

12/29 - Houston 17, at San Diego 14 12/29 - at Tampa Bay 24, Philadelphia 17 12/30 - at Pittsburgh 34, Miami 14 12/30 - Los Angeles 21, at Dallas 19

CONFERENCE CHAMPIONSHIPS

1/6 - at Pittsburgh 27, Houston 13 1/6 - Los Angeles 9, at Tampa Bay 0

SUPER BOWL XIV (PASADENA, CALIF.)

1/20 - Pittsburgh 31, Los Angeles 19

4.8 3.7

44/331 19/162

3321

296

OPPONENTS

54.6 57.8

.3.9

105.8

Tampa Bay .

BRONCOS

FINAL **STATISTICS**

Head Coach: Red Miller	AFC West: 1st	Home Stadium: Mile High Stadium

	Н	ead Coa	ch: Red Mi	ller AFC	West: 1st	Home Stadium	: Mile	High S	tadium			
Date W-L	Score 14-6 9-12 27-14 23-17 28-7 0-23 16-7 6-7 20-17 28-31 19-7 16-3 14-17 21-6 24-3 17-21	San D at Kan Seattle at San Chicag at Balt at Sea	nd inesota (OT) iego isas City (OT) isas City (OT) in Diego jo itimore ttle (OT) 'ork Jets veland Bay roit dland s City	7)	ndance 74,904 46,508 74,983 60,593 74,989 50,077 75,008 54,057 662,948 74,983 70,856 71,785 53,932 74,104	RUSHING Perrin Keyworth Armstrong Canada Lytle Preston Morton Weese Upchurch Foley Odoms Penrose BRONCOS OPPONENTS RECEIVING		No. 108 112 112 79 81 66 17 17 5 1 2 1 601 549	444 388 366 344 299 77 44 33 11. 245 1979 Yds	5 4.24 4 4.01 5 4.65 1 4.25 6 4.51 1 4.23 8 2.88 2.88 2.88 1 6.24 1 4.00 5 0.00 1 4.00 1 4.00	28 30 20 47 25 16 12 8 11 14 7 0 47 76 Long	TD 4 3 1 1 3 2 1 0 0 0 0 0 15 12
TEAM STATISTIC: TOTAL FIRST DO' Rushing Passing Penalty SRD DOWN: MAE 3rd DOWN Pct. TOTAL NET YAR Avg. Per Game Total Plays Avg. Per Play NET YARDS RUSI Avg. Per Game Total Rushes	WNS DE/ATT DS HING		De 29 12 13 2 2 81/22 35. 482 301. 103 4. 245 143. 60	4 9 7 8 6 8 9 8 9 6 1 1 2	Opp 251 106 120 25 88/249 35.3 4448 278.0 1016 4.4 1979 123.7 549	Odoms Moses Dolbin Preston Keyworth Upchurch Armstrong Perrin Canada Lytle Egloff Kinney Turner BRONCOS OPPONENTS		54 37 24 24 21 17 12 10 6 6 4 1 1 217 246		4 20.1 4 11.8 9 8.3 7.9 0 12.4 8 8.2 4 5.4 7 6.2 7 6.2 3 8.3 3 23.0 0 12.4	42t 42 21 20 29t 19 13 12 10 15 23 -4 42t 75t	6 5 0 1 1 1 1 0 0 1 0 1 7 7
NET YARDS PASS Ayg. Per Game Sacked/Yards I Gross Yards Att./Completion Pci Had Intercepte PUNTIS/AVERAGE NET PUNTING AV PENALTIES/YARD FUMBLES/BALL I TOUCHDOWNS Rushing Passing Returns	Lost ns t. d E /G			6 2 5 5 5 5 5 7 4 8 8 2 1 7 6 6 5 5 7 4	2469 154.3 30/243 2712 38/246 56.2 31 38/39.9 29.9 14/894 28/13 21 12 9	INTERCEPTIONS B. Jackson Foley Gradishar Thompson T. Jackson Rizzo Turk Wright Swenson BRONCOS OPPONENTS PUNTING Dilts OPPONENTS	No. 96	No. 6 6 4 4 3 3 2 2 1 31 17 Yds. 3494 3510	1: 2: 1: 3: 30 19: Avg. 36.4	8 21.2 4 14.0 9 4.8 0 0.0 8 9.3 0 3.3 6 18.0 2 1.0 0 0.0 7 9.9 5 11.5	Long 38 30 8 0 28t 10 22 2 0 38 61 20 Long 23 73 14 60	3 0
TOTAL POINTS SCORE BY PERIO BRONCOS OPPONENTS SCORING	DDS 1 58 44 TD Ru	2 55 75 Pa		4 OT 89 9 26 3	198 Total 282 198 S PTS	PUNT RETURNS Upchurch Preston West Thompson	00	No. 36 10 3	FC 1	/ds. Av 493 13 68 6 20 6 3 3	g. Long .7 75t .8 23 .7 12	TD 1 0 0 0 0
Turner Odoms Perrin Moses Keyworth Canada Armstrong Upchurch Lytle Preston Weese Thompson Gradishar T. Jackson Egloff Alzado	0 0 0 0 0 0 0 0 0 0 0 0 0 0 0 0 0 0 0	0 6 1 5 1 0 1 0 0 0 0 0	0 31/35 0 0/0 0 0/0 0 0/0 0 0/0 0 0/0 0 0/0 1 0/0 0 0/0 0 0/0 1 0/0 1 0/0 1 0/0 1 0/0 0 0/0 0 0/0	11/22 0/0 0/0 0/0 0/0 0/0 0/0 0/0 0/0 0/0	0 64 0 36 0 36 0 30 0 24 0 18 0 12 0 12 0 12 0 12 0 6 0 6 0 6 0 6	Pane BRONCOS OPPONENTS KICKOFF RETURNS Perrin B. Jackson Upchurch Preston Keyworth Pane West Schultz Turk BRONCOS OPPONENTS		1 51 47 No. 12 9 8 7 2 1 1 1 1 42 52	Yds 25i 20i 22i 15- 2i 2i 21 95	582 11 226 4 Avg. 6 21.3 9 23.2 2 27.8 4 22.0 4 12.0 9 29.0 4 24.0 0 20.0 4 14.0 2 22.6	.0 1 .4 75t .8 55 Long 33 40 41 32 13 29 24 20 14 41 51	1
BRONCOS OPPONENTS	36 15 21 12		4 31/35 0 21/21	11/22 17/27	1 282 0 198	FIELD GOAL BREA Distance 1-19 Turner 1/1 OPPONENTS 2/3 SACKS: Alzado 9, (20	3/4 8/9	3/7 4/7	40-49 4/8 3/8	0/2 0/0	Total 11/22 17/27
						Rizzo 2, Swenson 1						
PASSING Morton Weese Penrose BRONCOS OPPONENTS	Att. 267 87 37 391 438	Comp. 146 55 16 217 246	Yds. 1802 723 185 2710 2712	Comp.% 54.7 63.2 43.2 55.5 56.2	Yd./Att. 6.75 8.31 5.00 6.93 6.19	TD TD% 11 4.1 4 4.6 2 5.4 17 4.3 9 2.1	1	8 5 4 1 7	3.0 5.7 0.8 4.3	42t 36 31 - 29 42t 4 8	/Lost 5/238 12/94 0/0 3/332 0/243	Rtg. 76.9 80.9 37.3 73.6 52.1



	(based on coaches' film review)								
		TΤ	UT	Α	S-YDS	I-YDS	FR		
1	Gradishar	286	196	90	0-0	4-19	2		
2	Swenson	174	104	70	1.5-8	1-0	1		
3	Carter	142	83	59	6.5-43	0-0	1		
	Rizzo	142	78	64	2-0	3-10	1		
5	T. Jackson	126	67	59	3-23	3-28	0		
6	Chavous	121	66	55	4-35.5	0-0	0		
7	Alzado	118	77	41	9-68.5	0-0	0		
8	Thompson	107	75	32	0-0	4-0	2		
9	B. Jackson	91	60	31	0-0	6-128	0		
10	Wright	77	59	18	0-0	2-2	2		
11	Foley	56	47	9	0-0	6-84	0		
12	Manor	47	29	18	0.5-9	0-0	0		
13	Latimer	42	32	10	2-21	0-0	0		
14	Nairne	35	19	16	1-8	0-0	0		
15	Turk	29	17	12	0-0	2-36	0		
	Grant	29	16	13	1.5-18	0-0	2		
17	Smith	25	11	14	0-0	0-0	1		
18	Evans	18	10	8	0-0	0-0	0		
19	West	17	6	11	0-0	0-0	0		
	TOTALS	1,682	1,052	630	31-234	31-307	12		

1978 GAMES STARTED

OFFENSE -	DEFENSE -	
QB Morton, Craig 13	DE Alzado, Lyle	16
QB Penrose, Craig 2	DE Chavous, Barney	16
QB Weese, Norris 1	NT Carter, Rubin	16
RB Armstrong, Otis 9	LB Gradishar, Randy	16
RB Keyworth, Jon 16	LB Jackson, Tom	16
RB Lytle, Rob 7	LB Nairne, Rob	1
WR Dolbin, Jack 14	LB Rizzo, Joe	15
WR Moses, Haven 16	LB Swenson, Bob	15
TE Moore, Bob 2	LB Turk, Godwin	1
TE Odoms, Riley 16	CB Foley, Steve	16
C Bryan, Billy 12	CB Wright, Louis	16
C Maples, Bobby 5	S Jackson, Bernard	16
T Bain, Bill 1	S Thompson, Billy	16
T Minor, Claudie 16		
T Neville, Tom 15		
G Glassic, Tom 10		
G Howard, Paul 13		
G Hyde, Glenn 5		
G Schindler, Steve 3		

Red Miller (Head Coach), Marv Braden (Special Teams), Joe Collier (Defensive Coordinator), Ken Gray (Offensive Line), Stan Jones (Defensive Line), Richie McCabe (Defensive Backs), Babe Parilli (Quarterbacks), Fran Polsfoot (Wide Receivers), Paul Roach (Offensive Backfield), Bob Zeman (Linebackers).

NDIVIDUAL PLAYER NO.	AFC RANK 14 28 12 5 6 6 2t	NFL RANK 24t 55 23 7 10 12 5t	NFL LEADER .NO. Corral (LA) .118 Campbell (HOU) .1,450 Tarkenton (MIN) .3,468 Staubach (DAL) .84,9 Largent (SEA) .1,168 Voung (MIN) .88 Darden (CLE) .10
OFFENSE NO. Points Per Game 17.6 Total Yards Per Game 301.8 Yards Per Play 4.6 Rushing Yards Per Game 143.2 Net Passing Yards Per Game 148.6	AFC RANK 11 10 12t 5 9	NFL RANK 15 14 16t 8 17	NFL LEADER NO. Dallas .24.0 New England .372.8 New England .5.5 New England .197.8 San Diego .222.9
DEFENSE NO. Points Per Game 12.4 Total Yards Per Game 278.0 Yards Per Play 4.4 Rushing Yards Per Game 123.7 Net Passing Yards Per Game 154.3	AFC RANK 2 2 2 2 3 2	NFL RANK 2 6 6t 6 8	NFL LEADER NO. Pittsburgh .12.2 Los Angeles .243.3 Los Angeles .4.1 Dallas .107.6 Buffalo .134.8

Pro Bowl (7): DE Lyle Alzado, LB Randy Gradishar, LB Tom Jackson, TE Riley Odoms, S Billy Thompson, WR Rick Upchurch, CB Louis Wright.

AP All-Pro (5): DE Lyle Alzado (first team), LB Randy Gradishar (first team), LB Tom Jackson (first team), WR Rick Upchurch (first team), CB Louis Wright (first team). AP NFL Defensive Player of the Year: LB Randy Gradishar. UPI AFC Defensive Player of the Year: LB Randy

1978	NFL	<u>.</u> s	TAI	NDIN	IGS	
AFC EAST Team y-New England x-Miami New York Jets Buffalo Baltimore	W 11 11 8 5	L 5 5 8 11	T 0 0 0 0	Pct .688 .688 .500 .313 .313	PF 358 372 359 302 239	PA 286 254 364 354 421
AFC CENTRAL Team *y-Pittsburgh x-Houston Cleveland Cincinnati	W 14 10 8 4	L 2 6 8 12	T 0 0 0	Pct .875 .625 .500 .250	PF 356 283 334 252	PA 195 298 356 284
AFC WEST Team y-Denver Oakland Seattle San Diego Kansas City	W 10 9 9 9 4	L 6 7 7 7 12	T 0 0 0 0 0	Pct .625 .563 .563 .563 .250	PF 282 311 345 355 243	PA 198 283 358 309 327
NFC EAST Team y-Dallas x-Philadelphia Washington New York Giants St. Louis	W 12 9 8 6	L 4 7 8 10 10	T 0 0 0 0	Pct .750 .563 .500 .375	PF 384 270 273 264 248	PA 208 250 283 298 296
NFC CENTRAL Team y-Minnesota Green Bay Detroit Chicago Tampa Bay	W 8 8 7 7 5	L 7 7 9 9	T 1 1 0 0	Pct .531 .531 .438 .438 .313	PF 294 249 290 253 241	PA 306 269 300 274 259
NFC WEST Team *y-Los Angeles x-Atlanta New Orleans San Francisco	W 12 9 7 2	L 4 7 9 14	T 0 0 0	Pct .750 .563 .438 .125	PF 316 240 281 219	PA 245 290 298 350

x - Wild Card Qualifier; y - Division Title; * - Home-field Advantage

WILD CARD PLAYOFF GAMES

12/24 - Houston 17, at Miami 9 12/24 – at Atlanta 14, Philadelphia 13

DIVISIONAL PLAYOFF GAMES

12/30 - at Pittsburgh 33, Denver 10 12/30 - at Dallas 27, Atlanta 20 12/31 - Houston 31, at New England 14

12/31 - at Los Angeles 34, Minnesota 10

CONFERENCE CHAMPIONSHIPS

1/7 - at Pittsburgh 34, Houston 5 1/7 - Dallas 28, at Los Angeles 0

SUPER BOWL XIII (MIAMI)

1/21 - Pittsburgh 35, Dallas 31

			I'	977		-11	V A	L		ST	Α	TISTICS	5 (12-2	2)			
			He	ad Co	ach:	Red I	Viller	AF	C V	Nest: 1	st	Home Stadium: N	√lile Hiç	jh Stad	um			
Date Sept 18 Sept 18 Sept 25 Oct 2 Oct 9 Oct 16 Oct 23 Oct 30 Nov 6 Nov 13 Nov 20 Nov 27 Dec 4 Dec 11 Dec 18	W-L W W W W W W W W W W	24- 23- 30- 24- 14- 21- 17- 14- 27- 24- 17- 6-	'-0 5-6 13 3-7 1-7 13 24 1-7 14 1-7 13	Oppo St. Lo Buffa at Se Kans: at Oa at Cir Oakla Pittst at Sa at Ka Baltir at Ho San I at Da	ouis lo attle as Ci kland ncinn nd ourgl nsas nore usto Diego	ity d nati h ego : City		Atte	75 74 53 74 53 54 75 74 45 54 74 46 74	ance ,002 ,737 ,108 ,718 ,616 ,395 ,007 ,967 ,211 ,050 ,939 ,875 ,905		RUSHING Armstrong Perrin Lytle Keyworth Jensen Morton Weese Penrose Upchurch Dolbin Kiick Dilts Moses BRONCOS DPPONENTS		No. 130 110 104 83 40 31 11 4 1 2 1 5 523 470	Yds. 489 456 408 311 143 125 56 24 19 12 1 0 -1 2043 1531	Avg. 3.8 4.1 3.9 3.7 3.6 4.0 5.1 6.0 19.0 0.0 -0.2 3.9 3.3	Lon, 33 66 22 11 11 12 17 19 14 66 66	55 42 31 11 11 15 15 16 16 16 16 16 16 16 16 16 16 16 16 16
TEAM STA TOTAL FIF Rushing Penalty 3RD DOW 3rd Dov TOTAL NE AVG. Pe Total PI AVG. Pe Total RI AVG. Pe Total RI AVG. Pe	RST DO g J VN: MAI wn Pct. T YARI er Game ays er Play DS RUS er Game ushes er Rush	DE/AT DS SHING	Т			72/2 3 39 27 8 20 14	4.3 906 9.0 886 4.4 043 95.9 523 3.9		1	0pp 217 77 123 17 /221 32.1 3775 269.6 931 4.1 1531 09.4 470 3.3		RECEIVING Odoms Moses Dolbin Armstrong Lytle Upchurch Keyworth Perrin Jensen Egloff Klick Turner BRONCOS DPPONENTS		No. 37 27 26 18 17 12 11 6 4 2 2 1 163 235	Yds. 429 539 443 128 198 245 48 106 63 27 14 25 2265 2556	Avg. 11.6 20.0 17.0 7.1 11.6 20.4 4.4 17.8 15.8 13.5 7.0 25.0 13.9	Lon, 3; 81 20 47 4; 1, 41 3, 20 1; 25 81	33 35 44 35 44 44 44 44 44 44 44 44 44 44 44 44 44
JET YARE Avg. Pe Sacked, Gross \ Att./Cor Comple Had Int PUNTS/A\ JET PUNT UNT RET (ICKOFF I NTERCEF PUNBLES OUCHDO	er Game /Yards I /ards mpletion Pc ercepte /ERAGE FING AV FURNS/ RETURI PTIONS, S/YARE /BALL I	e Lost ns et. ed E //G //AVG NS/AV /RET. OS	G			13 50/4 22 314/ 5 91/3 3 58/1 34/2 25/1 91/8	265 163 1.9 12 9.2 3.7 2.3 1.5 9.6		1 35 426 95/ 54/ 50/ 12/ 97	2244 60.3 5/312 2556 5/235 55.2 25 /40.7 31.3 4/7.4 //14.3 //7.18 //7.14		INTERCEPTIONS Thompson T. Jackson Wright Gradishar Rizzo Foley B. Jackson Smith Evans Swenson BRONCOS OPPONENTS		No. 5 4 3 3 3 1 1 1 1 25 12	Yds. 122 95 128 56 49 22 13 6 0 0 491 172	Avg. 24.4 23.8 42.7 18.7 16.3 7.3 13.0 6.0 0.0 19.6 14.3	Lon, 3i 73 5: 2i 3i 1: 1; ((73	TE
Rushing Passing Returns EXTRA PO TELD GO	g J S DINTS/A ALS/AT					13	16 15 3 /34 /19			5 11 2 6/18 8/22		PUNTING Dilts Weese BRONCOS OPPONENTS	No. 90 1 91 95	Yds. 3525 38 3563 3868	Av 39 38 39 40	.2 .0 . 2	3 In2 5 2 6 2 5 2 7 1) 63) 38) 63
TOTAL PO Score BY Broncos Opponen	PERIO		1 68 45	2 72 46		3 60 40	274 4 74 17	OT)	148 Total 274 148		PUNT RETURNS Upchurch Schultz Pane BRONCOS OPPONENTS	No 51 1 6 58 54	6 0 2	65 1 2 71	i3 12 1 13 18 8 2 12	1.0 3.0 2.3 8	ng TC 7t 1 11 (1 14 (1 7t 1
SCORING Furner Armstrong Moses Morton Perrin Jpchurch Dolbin Odoms Lytle Wright Keyworth Jensen Veese)	TD 1 4 4 4 4 3 3 2 1 1	Ru 0 4 0 4 3 1 0 0 1 1 1 1 1	Pa 1 0 4 0 1 2 3 3 1 0 0 0	Rt 0 0 0 0 0 0 0 0 0 0 0 0 0 0 0 0 0 0 0	PA 31/3 0/ 0/ 0/ 0/ 0/ 0/ 0/ 0/ 0/ 0/	4 13 0 0 0 0 0 0 0 0 0 0 0 0 0 0 0 0	FG 3/19 0/0 0/0 0/0 0/0 0/0 0/0 0/0 0/0 0/0 0/	\$ 0 0 0 0 0 0 0 0 0 0 0 0 0 0 0 0 0 0 0	PTS 76 24 24 24 24 18 18 12 6 6 6 6 6		KICKOFF RETURNS Perrin Upchurch Schultz Pane Keyworth Hyde Grant Nairne Dolbin BRONCOS OPPOMENTS		No. 3 20 6 1 1 1 1 3 4 50	Yds. 72 456 135 16 15 15 8 1 *14 732 1084	Avg. 24.0 22.8 22.5 16.0 15.0 8.0 1.0 21.5 21.7	Long 33 33 33 10 11 11 14 33 4	TE (22 (22 (33 (65 (65 (65 (65 (65 (65 (65 (65 (65 (65
Jackson BRONCOS	3	1 34	0 16	0 15	1	0/ 0/ 31/3	0	0/0 0/0 8 /19	0	6 274		*return yardage gained FIELD GOAL BREAKD Distance 1-19	OWN	rar 30-3	19 AI	1-49	50.	Tota

17//	DEI	- E 14	31 V	E 31	A13	
	(basi	ed on coa	ches' fili	m review)		
	TT	UT	Α	SACKS	I-YDS	FR
1 Gradishar	219	145	74	3	3-56	4
2 Swenson	135	89	46	2	1-0	0
3 Rizzo	123	72	51	1	3-49	1
4 Alzado	119	80	39	8	0-0	2
5 T. Jackson	116	77	39	4	4-95	0
6 Carter	113	71	42	6	0-0	0
7 Thompson	95	69	26	1	5-122	2
8 Chavous	82	51	31	8	0-0	0
9 Wright	77	57	20	0	3-128	0
10 B. Jackson	72	42	30	0	1-13	0
11 Foley	71	58	13	0	3-22	0
12 Grant	51	39	12	0	0-0	1
13 Manor	38	25	13	4	0-0	0
14 Smith	26	19	7	0	1-6	1
15 Turk	22	16	6	0	0-0	0
16 Poltl	16	12	4	0	0-0	0
17 Evans	6	4	2	0	1-0	1
18 Pane	5	1	4	0	0-0	0
19 Nairne	2	1	1	0	0-0	0
20 Baska	1	1	0	0	0-0	0
21 Howard	0	0	0	0	0-0	1

1977 DEFENSIVE STATS

1977	GAMES S	TARTED
OFFENSE -	DEFE	INSE
QB Morton, Craig	14 DE	Alzado, Lyle 1-
RB Armstrong, Ot	s 10 DE	Chavous, Barney 1
RB Keyworth, Jon	9 DE	Manor, Brison
RB Lytle, Rob	4 DE	Smith, Paul
RB Perrin, Lonnie	5 NT	Carter, Rubin 1-
WR Dolbin, Jack	13 LB	Gradishar, Randy 1-
WR Moses, Haven	14 LB	Jackson, Tom 13
WR Upchurch, Rich	t 1 LB	Rizzo, Joe 1:
TE Odoms, Riley	14 LB	Swenson, Bob 1-
C Montler, Mike	14 LB	Turk, Godwin
T Maurer, Andy	13 CB	Foley, Steve 13
T Minor, Claudie	14 CB	Pane, Chris
T Schindler, Stev	e 1 CB	Wright, Louis 1-
G Glassic, Tom	14 S	Jackson, Bernard 13
G Howard, Paul	14 S	Poltl, Randy
	S	Thompson, Billy 1-

TOTALS

1,389

929 460 37

25-491

13

Red Miller (Head Coach), Marv Braden (Special Teams), Joe Collier (Defensive Coordinator), Bob Gambold (Defensive Backs), Ken Gray (Offensive Line), Stan Jones (Defensive Line), Myrel Moore (Linebackers), Babe Parilli (Quarterbacks), Fran Polsfoot (Wide Receivers), Paul Roach (Offensive Backfield). 1077 LEADERS / PANKINGS

17// L	EADERS	> / 1	KA.	CDMINN
INDIVIDUAL Points Rushing Yards Passing Yards Passer Rating Receiving Yards Receptions Interceptions	PLAYER NO. Turner .76 Armstrong .489 Morton 1,929 Morton .82.1 Moses .539 Odoms .37 Thompson .5	AFC RANK 7 22 9 2 19 18t 10t	NFL RANK 12 40 13 4 32 31t 16t	NFL LEADER
OFFENSE Points Per Game Total Yards Per G Yards Per Play . Rushing Yards Pe		AFC RANK 8 12 12t 7 11	NFL RANK 10 17 17t 11 15	NFL LEADER NO. Oakland 25.1 Dallas 343.7 St. Louis 5.1 Chicago 200.8 Buffalo 200.2
Points Per Game Total Yards Per G Yards Per Play . Rushing Yards Pe		AFC RANK 1 4 1 1 1	NFL RANK 3 9 3t 1 25	NFL LEADER NO. Atlanta 9.2 Dallas 229.5 Dallas 3.7 Denver 109.4 Atlanta 98.9

Pro Bowl (5): DE Lyle Alzado, LB Randy Gradishar, LB Tom Jackson, S Billy Thompson, CB Louis Wright. AP All-Pro (4): DE Lyle Alzado (first team), LB Randy Gradishar (first team), LB Tom Jackson (first team), S Billy Thompson (first team). AP NFL Coach of the Year: Red Miller. K.C. 101 Club NFL Coach of the Year: Red Miller.

1977	NFL	S	1AT	JDIN	IGS	
AFC EAST						
Team	W	L	Т	Pct	PF	P/
v-Baltimore	10	4	0	.714	295	221
Miami	10	4	Ō	.714	313	197
New England	9	5	0	.643	278	217
Buffalo	3	11	0	.214	160	313
New York Jets	3	11	0	.214	191	300
AFC CENTRAL						
Team	W	L	T	Pct	PF	P/
y-Pittsburgh	9	5	0	.643	283	243
Cincinnati	8	6	0	.571	238	235
Houston	8	6	0	.571	299	230
Cleveland	6	8	0	.429	269	267
AFC WEST						
Team	W	L	T	Pct	PF	P/
*y-Denver	12	2	0	.857	274	148
x-Oakland	11	3	0	.786	351	230
San Diego	7	7	0	.500	222	205
Seattle	5	9	0	.357	282	373
Kansas City	2	12	0	.143	225	349
NFC EAST						
Team	W	L	T	Pct	PF	P/
*y-Dallas	12	2	0	.857	345	212
Washington	9	5	0	.643	196	189
St. Louis	7	7	0	.500	272	287
Philadelphia	5	9	0	.357	220	207
New York Giants	5	9	0	.357	181	265
NFC CENTRAL						
Team	W	L	T	Pct	PF	P/
y-Minnesota	9	5	0	.643	231	227
x-Chicago	9	5	0	.643	255	253
Detroit	6	8	0	.429	183	252
Green Bay	4	10	0	.286	134	219
Tampa Bay	2	12	0	.143	103	223
NFC WEST						
Team	W	L	T	Pct	PF	P/
y-Los Angeles	10	4	0	.174	302	146
Atlanta	7	7	0	.500	179	129
San Francisco	5	9	0	.357	220	260
New Orleans	3	11	0	.214	232	336

x - Wild Card Qualifier; y - Division Title; * - Home-field Advantage

DIVISIONAL PLAYOFF GAMES

12/24 - Oakland 37, at Baltimore 31 (OT) 12/24 - at Denver 34, Pittsburgh 21

12/26 - at Dallas 37, Chicago 7

12/26 - Minnesota 14, at Los Angeles 7

CONFERENCE CHAMPIONSHIPS

1/1 - at Denver 20, Oakland 17

1/1 - at Dallas 23, Minnesota 6

SUPER BOWL XII (NEW ORLEANS) 1/15 - Dallas 27, Denver 10

Yd./Att.

7.59 5.43

5.95 **7.21 6.00**

Distance

14

0

15 11

OPPONENTS 1/1

5.5 0.0

5.0

4.8

1-19 20-29

2/3

Ω

12 25

30-39 40-49

LG 81t 35 31 **81t 51**

7/10

SACKS: Alzado 8, Chavous 8, Carter 6, T. Jackson 4, Manor 4, Gradishar 3, Swenson 2, Rizzo 1, Thompson 1, TOTAL 37.0

Int%

3.1

0.0

3.8

5.9

50+ Total

82.1 28.9

89 4

75.6 57.2

Sack/Lost

43/338

50/402 35/312

5/49

2/15

PASSING

Morton

Penrose

Weese BRONCOS

OPPONENTS

OPPONENTS

34 16 18 5

254 40

20

314 426

163 235

15 3 31/34 13/19 0 274 11 2 16/18 8/22 0 148

Yds.

1929 217 119

2265

2556

Comp.% 51.6 52.5 55.0 51.9 55.2

1976 FINAL **STATISTICS**

Head Coach: John Ralston	AFC West: 2nd	Home Stadium: Mile High Stadium

Sept 12	Opponent Attendance at Cincinnati 53,464 New York Jets 62,519 Cleveland 62,758 San Diego 62,486 at Houston 47,928 Oakland 63,241 at Cakland 52,169 Tampa Bay 62,503 at San Diego 32,017 New York Giants 62,961 at New England 61,128 Kansas City 57,995 at Chicago 44,459	RUSHING No. Yds. Avg. Long TD Armstrong 247 1008 4.1 31 5 Keyworth 122 349 2.9 13 3 Weese 23 142 6.2 20 0 Perrin 37 118 3.2 14 2 2 Klick 31 114 3.7 19 1 Upchurch 6 71 11.8 25 1 Ramsey 13 51 3.9 15 0 Odoms 3 36 12.0 15t 2 Franckowiak 12 25 2.1 7 0 Van Heusen 1 20 20.0 20 0 Dolbin 2 5 2.5 8 0 Dolbin 2 5 2.5 8 0 Perriose 2 7 3 1.5 0 0 BRONCOS 500 1932 3.9 31 14 OPPONENTS 496 1709 3.4 26 14
TEAM STATISTICS TOTAL FIRST DOWNS Rushing Passing Penatly 3RD DOWN: MADE/ATT 3rd Down Pct. TOTAL NET YARDS Avg. Per Game Total Plays Avg. Per Play NET YARDS RUSHING Avg. Per Game Total Rushes Avg. Per Game	Den Opp 239 222 106 90 114 104 19 28 69/193 73/222 35.8 32.9 4136 3734 295.4 266.7 901 919 4.6 4.1 1932 1709 138.0 122.1 500 496 3.9 3.4	RECEIVING No. Yds. Avg. Long TD
NET YARDS PASSING Avg. Per Game Sacked/Yards Lost Gross Yards Att/Completions Completion Pct. Had Intercepted PUNTS/AVERAGE NET PUNTING AVG PUNT RETURNS/AVG KICKOFF RETURNS/AVG MISC. RETURNS/A	2204 2025 157.4 144.6 48/306 32/240 2510 2265 353/168 391/214 47.6 54.7 22 24 84/35.1 91/37.3 29.9 28.5 51/12.5 43/8.7 46/23.4 50/24.1 12/5.7 8/0.9 24/19.0 22/11.8 105/986 88/715 23/12 23/13 23/12 23/13 39 25 14 14 14 15 8 10 3 36/39 20/25 15/21 12/27 315 206	INTERCEPTIONS
SCORE BY PERIODS 1 BRONCOS 70 OPPONENTS 30	2 3 4 0T Total 71 88 86 0 315 87 36 83 0 206	September Sept
SCORING	Pa Rt PAT FG S PTS 0 0 36/39 15/21 0 81 7 0 0/0 0/0 0/0 42 1 0 0/0 0/0 0/0 36 1 4 0/0 0/0 0 36 3 0 0/0 0/0 0 30 1 0 0/0 0/0 0 24 1 0 0/0 0/0 0 12 0 0 0/0 0/0 0 12 0 0 0/0 0/0 0 12 1 0 0/0 0/0 0 12 1 0 0/0 0/0 0 12 1 0 0/0 0/0 0 6 0 1 0/0 0/0 0 6 0 1 0/0 0/0 0 6	No. Yds. Avg. Long TD
PASSING Att. Ramsey 270 Weese 47 Penrose 36 BRONCOS 353 OPPONENTS 391	Comp. Yds. Comp.% Yd./Att. 128 1931 47.4 7.15 24 314 51.1 6.68 16 265 44.4 7.36 168 2510 47.6 7.11 214 2265 54.7 5.79	5 11 4.1 13 4.8 71t 39/261 65.1 6 3 8.3 3 8.3 41 0/0 62.8 1 15 4.2 22 6.2 71t 48/306 59.6

976 DEFENSIVE STATS

	(based on unofficial press box statistics)							
		π	UT	Α	SACKS	I-YDS	FR	
1	Gradishar	137	101	36	7	3-44	1	
2	Thompson	83	60	23	0	0-0	0	
3	Jackson	77	58	19	4	7-136	2	
4	Rizzo	76	59	17	1	1-8	0	
5	Swenson	75	55	20	1	2-31	1	
6	Carter	70	51	19	4	0-0	1	
7	Chavous	60	44	16	8	0-0	0	
8	Wright	50	39	11	0	0-0	0	
9	Rowser	43	34	9	0	4-104	1	
10	Foley	42	33	9	0	4-95	0	
	Turk	37	26	11	0	0-0	1	
	Smith	31	21	10	3	0-0	0	
13	Jones	29	27	2	1	2-7	1	
	Grant	29	22	7	0	0-0	0	
15	Baska	18	12	6	0	0-0	1	
16	Evans	16	13	3	0	0-0	1	
	White	10	9	1	0	0-0	1	
18	Moore	6	6	0	1	0-0	0	
	Poltl	6	4	2	0	1-0	0	
	Pane	6	3	3	0	0-0	0	
21	Hammond	5	4	1	1	0-0	0	
22	Hardee	1	1	0	0	0-0	0	
	Dolbin	1	1	0	1	0-0	0	
	TOTALS	908	683	225	32	24-425	11	

1976 GAMES STARTED

OFFI	ENSE -		DEFENSE -	
QB	Penrose, Craig	2	DE Chavous, Barney	14
QB	Ramsey, Steve	12	DE Smith, Paul	10
RB	Armstrong, Otis	14	DE Turk, Godwin	2
RB	Franckowiak, Mike	1	DE White, Jim	
RB	Keyworth, Jon	13	DT Alzado, Lyle	
WR	Dolbin, Jack	5	DT Carter, Rubin	14
WR	Moses, Haven	14	DT Grant, John	10
WR	Upchurch, Rick	9	LB Gradishar, Randy	14
TE	Odoms, Riley	14	LB Jackson, Tom	14
C	Maples, Bobby	10	LB Rizzo, Joe	12
C	Olson, Phil	4	LB Swenson, Bob	6
T	Bain, Bill	13	CB Foley, Steve	6
T	Minor, Claudie	14	CB Jones, Calvin	8
T	Montgomery, Marv	1	CB Wright, Louis	14
G	Glassic, Tom	14	S Rowser, John	14
G	Lyons, Tommy	14	S Thompson, Billy	14

John Ralston (Head Coach), Max Coley (Offensive Coordinator/Backfield), Joe Collier (Defensive Coordinator), Kay Dalton (Wide Receivers), Bob Gambold (Defensive Backs), Mike Giddings (Asst. Offensive Line), Charley Johnson (Quarterbacks), Stan Jones (Defensive Line), Myrel Moore (Linebackers), Doc Urich (Offensive Line) .

1976 LEADERS / RANKINGS

AFC NFL

INDIVIDUAL Points Rushing Yards	PLAYER	RANK 6t 6	13 11	NFL LEADER NO Linhart (BAL) 10! Simpson (BUF) 1,50:
Passing Yards Passer Rating	Ramsey 1,931 Ramsey	8	13 14	Jones (BAL) 3,104 Stabler (OAK)
Receiving Yards	Moses	18	36	Carr (BAL)1,11
Receptions	Armstrong39	19	33	Lane (KC)
Interceptions	Jackson	3t	6t	Jackson, M. (LA)10
		AFC	NFL	
	NO.	RANK	RANK	NFL LEADERNO
		6	7	Baltimore26.
	ame	11	16	Baltimore374.
Yards Per Play .		10t	14t	Oakland
	r Game	10	19	Pittsburgh212.
Net Passing Yards	s Per Game 157.4	7	12	Baltimore209.
		AFC	NFL	
DEFENSE		RANK	RANK	NFL LEADERNO
	14.7	2	6	Pittsburgh
	ame	3	8	Pittsburgh237.4
		2	5t	Pittsburgh
	r Game122.1	2	3	Pittsburgh104.
Net Passing Yard	s Per Game 144.6	4	12	Minnesota112.

Pro Bowl (2): RB Otis Armstrong, WR Rick Upchurch. AP All-Pro (1): KR Rick Upchurch (first team).

1976 NFL STANDINGS

AFC EAST						
Team	W	L	Т	Pct	PF	PA
y-Baltimore	11	3	0	.786	417	246
x-New England	11	3	Ō	.786	376	236
Miami	6	8	0	.429	263	264
New York Jets	3	11	0	.214	169	383
Buffalo	2	12	0	.143	245	363
AFC CENTRAL						
Team	W	L	Т	Pct	PF	PA
y-Pittsburgh	10	4	0	.714	342	138
Cincinnati	10	4	0	.714	335	210
Cleveland	9	5	0	.643	267	287
Houston	5	9	0	.357	222	273
AFC WEST						
Team	W	L	T	Pct	PF	PA
*y-Oakland	13	1	0	.929	350	237
Denver	9	5	0	.643	315	206
San Diego	6	8	0	.429	248	285
Kansas City	5	9	0	.357	290	376
Tampa Bay	0	14	0	.000	125	412
NFC EAST						
Team	W	L	T	Pct	PF	PA
y-Dallas	11	3	0	.786	296	194
x-Washington	10	4	0	.714	291	217
St. Louis	10	4	0	.714	309	267
Philadelphia	4	10	0	.286	165	286
New York Giants	3	11	0	.214	170	250
NFC CENTRAL						
Team	W	L	T	Pct	PF	PA
*y-Minnesota	11	2	1	.821	305	176
Chicago	7	7	0	.500	253	216
Detroit	6	8	0	.429	262	220
Green Bay	5	9	0	.357	218	299
NFC WEST						
Team	W	L	T	Pct	PF	PA
y-Los Angeles	10	3	1	.750	351	190
San Francisco	8	6	0	.571	270	190
Atlanta	4	10	0	.286	172	312
New Orleans	4	10	0	.286	253	346
Seattle	2	12	0	.143	229	429
x – Wild Car	d Qualifier:	v – Divis	ion Title:	* – Home-fie	ld Advantage	

x - Wild Card Qualifier; y - Division Title; * - Home-field Advantage

DIVISIONAL PLAYOFF GAMES

12/18 - at Oakland 24, New England 21 12/18 - at Minnesota 35, Washington 20 12/19 - Pittsburgh 40, at Baltimore 14 12/19 - Los Angeles 14, at Dallas 12

CONFERENCE CHAMPIONSHIPS

12/26 - at Oakland 24, Pittsburgh 7 12/26 - at Minnesota 24, Los Angeles 13

SUPER BOWL XI (PASADENA, CALIF.)

1/9 - Oakland 32, Minnesota 14

BRONCOS

1975 FINAL STATISTICS

	Head Coac	h : John Rals	ston AF	C West: 2r	d Home Stadium:	Mile High S	Stadium			
Date W-L Sco Sept 21 W 37-5 Sept 29 W 23-1 Oct 5 L 14-5 Oct 12 L 9-2 Oct 26 L 13-2 Nov 26 L 17-4 Nov 9 L 16-1 Nov 16 W 27-1 Nov 30 W 13-1 Dec 8 L 10-1 Dec 14 W 25-1 Dec 20 L 13-1	33 Kansa 13 Green 88 at Buf 120 at Pitt 15 Clevel 16 at Kan 17 Cincin 17 at San 18 San D 17 at Oak 10 San D 17 at Oak 10 Philad	is City Bay ffalo ssburgh land isas City nnd in Diego anta diand lelgo (OT) delgo lelghia		dance 51,858 52,491 79,798 49,164 52,540 70,043 52,330 49,702 26,048 28,686 44,982 51,075 36,860 43,064	RUSHING Keyworth Little Lynch Armstrong Ross Upchurch Dolbin Hufnagel Ramsey Odoms Van Heusen Johnson Franckowiak BRONCOS OPPONENTS	No. 1822 1255 57 31 42 16 5 8 6 5 2 10 1 1 490 526	Yds. 725 445 218 155 121 97 72 47 38 27 26 21 1993	Avg. 4.0 3.6 3.8 5.0 2.9 6.1 14.4 5.9 6.3 5.4 13.0 2.1 1.0 4.1 3.8	Long 34 19 20 33 21 15 25 13 17 12 24 13 1 34 6.5	TD 3 2 3 0 0 1 0 0 0 0 0 0 9 19
TEAM STATISTICS TOTAL FIRST DOWNS Rushing Passing Penalty SRD DOWN: MADE/ATT 3rd Down Pct. TOTAL NET YARDS Avg. Per Game Total Plays Avg. Per Play NET YARDS RUSHING Avg. Per Game Total Rushes Avg. Per Game Total Rushes Avg. Per Rush	ī	Der 266 109 133 22 84/212 39.6 453 323.9 96 4.1 1993 142.4 490 4.1	8 9 7 2 2 3 4 4 9 4 4 7 7 3 3 4	Opp 247 121 104 22 76/209 36.4 4006 286.1 901 4.4 1974 141.0 526 3.8	RECEIVING Keyworth Odoms Moses Little Dolbin Upchurch Van Heusen Ross Lynch Brown Armstrong BRONCOS OPPONENTS	No. 42 40 29 29 22 18 15 7 6 1 1 210	Yds. 314 544 505 308 421 436 246 69 33 14 10 2900 2245	7.5 13.6 17.4 10.6 19.1 24.2 16.4 9.9 5.5 14.0 10.0 13.8 12.4	19t 43 33 66t 41 90t 28 30 19 14 10 90t 69	TD 1 3 2 2 3 2 1 0 1 0 15 14
NET ÝARDS PASSING AVg. Per Game Sacked/Yards Lost Gross Yards Att./Completions Completion Pct. Had Intercepted PUNTS/AVERAGE PUNT RETURNS/AVG KICKOFF RETURNS/AVG MISC. RETURNS/AVG INTERCEPTIONS/RET. PENALTIES/YARDS FUMBLES/BALL LOST TOTAL POINTS AVg. Points per Gam		254 181.1 47/355 2900 427/211 49.2 3/ 63/39.9 41/11.1 59/24.1 4/61 16/18.3 92/78 28/1- 25/1	1 5 5 5 5 5 5 5 5 5 5 5 5 5 5 5 5 5 5 5	2032 145.1 27/213 2245 48/181 52.5 16/42.1 19/13.7 67/22.3 1/6 44/13.1 88/779 37/16 307 21.9	INTERCEPTIONS Gradishar Thompson Thomas Wright Jackson O'Malley Swenson Rowser May Jones BRONCOS OPPONENTS PUNTING Van Heusen	No. 3 2 2 2 2 1 1 1 1 1 1 16 34 No.	Yds. 77 97 66 9 0 38 4 2 0 293 447 Yds. 2515	Avg. 25.7 48.5 33.0 4.5 0.0 38.0 4.0 2.0 0.0 18.3 13.1 Avg. 39.9	Long 44 49 36 9 0 44 2 0 0 49 41 Long 64	TD 1 0 0 0 0 0 0 0 0 0 1 1 1 B 0
Touchdowns By Rushing By Passing By Passing Field Goals Conversions SCORE BY PERIODS BRONCOS	1 2 36 86	21/29 23/28 3	8 9 5 4 9	35 19 14 2 21/28 34/35 Total 254	OPPONENTS PUNT RETURNS Upchurch Thompson Lynch BRONCOS OPPONENTS	76 No. 1 27 13 1 41 39	3200 FC Yds. 4 312 1 158 0 0 5 470 4 534	11.0 12.1 0.0 11. 1	2 24 0 0 5 51	0 TD 0 0 0 0
OPPONENTS SCORING TD Turner 0 Keyworth 4 Dolbin 4 Little 4 Lynch 4	54 81 Ru Pa 0 0 3 1 0 3 2 2 3 1		FG 21/28 0/0 0/0 0/0	307 S PTS 0 86 0 24 0 24 0 24 0 24	KICKOFF RETURNS Upchurch Little Ross Severson Maples BRONCOS OPPONENTS	No. 40 16 1 1 1 59 57	Yds. 1084 307 20 20 15 1446 1273	Avg. 27.1 19.2 20.0 20.0 15.0 24.5 22.3	58 32 20 20 15 58 39	TD 0 0 0 0 0 0
Ódoms 4 Upchurch 3 Moses 2 Van Heusen 1 Gradishar 1 Smith 1 BRONCOS 28 OPPONENTS 35	0 3 1 2 0 2 0 1 0 0 0 0 9 15 19 14	1 0/0 0 0/0 0 0/0 0 0/0 1 0/0 1 0/0 4 23/28 2 34/35	0/0 0/0 0/0 0/0 0/0 0/0 21/28	0 24 0 18 0 12 0 6 0 6 0 6 0 254 0 307	FIELD GOAL BREAKD Distance Turner OPPONENTS TURNER: (23G) (35G (41N) (22N,53G) (38G (40N,18G) (47G,29G)	1-19 20- 1/1 2/2 ,39G,32G) (2 6) (22G, 46G	8/9 4 2G,39G,36) (52N,32N	10 I/6	10-49 3/6 1/3 3,48G,53 23N,250	50+ 2/3 1/4 3G)
					SACKS: Alzado 7, P. Jackson 3, Carter 2, G				adishar	3, T.
PASSING Att Ramsey 233 Johnson 142 Hufnagel 51 Van Heusen 1 BRONCOS 427 OPPONENTS 348	3 128 2 65 1 16 1 1	Yds. 1562 1021 287 30 2900 2245	Comp.% 54.9 45.8 31.4 100.0 49.2 52.5	Yd./Att. 6.70 7.19 5.62 30.00 6.79 6.45	23/187 9 10/79 5 13/84 1 0/0 0 47/359 15	TD% 3.8 3.5 2.0 0.0 3.5 4.0	14 12 8 1 0 34	8.5 5.7 0.0	90t	Rtg. 63.4 45.4 18.8 19.0 49.9 66.6



(based on unofficial press box statistics)

		(Daseu I	וווטוווו	siai piesi	S DUX SIALIS	1165)	
		TT	UT	Α	SACKS	I-YDS	FR
1	Gradishar	132	106	26	3	3-77	0
2	T. Jackson	92	67	25	3	2-0	0
3	Alzado	79	55	24	7	0-0	2
4	Thompson	59	51	8	0	2-97	0
5	Grant	57	44	13	2	0-0	3
6	Rizzo	54	38	16	0	0-0	0
7	Carter	52	28	24	2	0-0	0
8	P. Smith	47	34	13	4.5	0-0	1
9	Wright	43	36	7	0	2-9	0
10	Chavous	42	28	14	4.5	0-0	0
11	Rowser	37	32	5	0	1-2	1
12	Swenson	31	26	5	0	1-4	0
13	O'Malley	29	25	4	0	1-38	0
	May	29	20	9	0	1-0	0
15	Jones	26	24	2	0	1-0	0
16	E. Thomas	19	14	5	0	2-66	1
17	Severson	18	11	7	0	0-0	2
18	Poltl	15	7	8	0	0-0	0
19	Olsen	14	12	2	1	0-0	0
20	Maples	6	6	0	0	0-0	0
	TOTALS	881	664	217	27	16-293	10

OFF	NSE -		DEFE	NSE -	
QB	Hufnagel, John	1	DE	Carter, Rubin	
QB	Johnson, Charley	6	DE	Chavous, Barney	
QB	Ramsey, Steve	7	DE	Grant, John	10
RB	Armstrong, Otis	3	DE	Olsen, Phil	
RB	Keyworth, Jon	14	DT	Alzado, Lyle	14
RB	Little, Floyd	10	DT	Smith, Paul	13
RB	Lynch, Fran	1	LB	Gradishar, Randy	14
WR	Dolbin, Jack	1	LB	Jackson, Tom	14
WR	Moses, Haven	14	LB	May, Ray	
WR	Van Heusen, Bill	13	LB	Rizzo, Joe	
TE	Odoms, Riley	14	CB	Jones, Calvin	
C	Maples, Bobby	14	CB/S	Rowser, John	10
T	Current, Mike	7	CB	Thomas, Earlie	
T	Minor, Claudie	14	CB	Wright, Louis	11
T	Montgomery, Marv	7	S	Poltl, Randy	
T	Rogers, Stan	2	S	Severson, Jeff	:
G	Howard, Paul	14	S	Thompson, Billy	14
G	Lyons, Tom	10			
G	Schaukowitch, Carl	2			

John Ralston (Head Coach), Max Coley (Offensive Coordinator/Backfield), Joe Collier (Defensive Coordinator), Kay Dalton (Wide Receivers), Jerry Frei (Offensive Line), Bob Gambold (Defensive Backs), Myrel Moore (Linebackers/Special Teams), Doc Urich (Defensive Line).

Points Rushing Yards Passing Yards Passer Rating Receiving Yards Receptions	PLAYER NO. Turner .86 Keyworth .725 Ramsey 1,562 Ramsey 63.4 Odoms .544 Keyworth .42 Gradishar .3	AFC RANK 6 9 11 6 19t 13t 29t	NFL RANK 10 16 21 12 34t 26t 54t	NFL LEADER NO Simpson (BUF) 1.38 Simpson (BUF) 1.81 Simpson (BUF) 1.81 Anderson (CIN) 3.16 Anderson (CIN) 93.8 Burrough (HOU) 1.063 Foreman (MIN) 7.7 Blount (PIT) 1.1
Points Per Game Total Yards Per Play Rushing Yards Per		AFC RANK 11 5 7t 8 2	NFL RANK 17 10 12t 13 7	NFL LEADER .NO Buffalo .30.0 Buffalo .39.1 Buffalo .5.7 Buffalo .212.4 Cincinnati .231.5
Points Per Game . Total Yards Per Gar Yards Per Play Rushing Yards Per		AFC RANK 7 5 4t 6 5	NFL RANK 18 9 8t 13 7	NFL LEADER .NO Los Angeles .9.6 Minnesota .2252. Los Angeles .3.3 Minnesota .109.4 Minnesota .115.8

Pro Bowl (2): LB Randy Gradishar, TE Riley Odoms. All-Pro (1): TE Riley Odoms.

1975 N	EI	CTA	NDI	NICE

450 5407						
AFC EAST Team	w	L	т	Pct	PF	PA
y-Baltimore	10	4	0	.714	395	269
Miami	10	4	0	.714	357	222
Buffalo	8	6	0	.571	420	355
New York Jets	3	11	0	.214	258	433
New England	3	11	0	.214	258	358
AFC CENTRAL						
Team	W	L	Т	Pct	PF	PA
*y-Pittsburgh	12	2	0	.857	373	162
x-Cincinnati	11	3	0	.786	340	246
Houston	10	4	0	.714	293	226
Cleveland	3	11	0	.214	218	372
AFC WEST						
Team	W	L	T	Pct	PF	PA
y-Oakland	11	3	0	.786	375	255
Denver	6	8	0	.429	254	307
Kansas City	5	9	0	.357	282	341
San Diego	2	12	0	.143	189	345
NFC EAST						
Team	W	L	T	Pct	PF	PA
y-St. Louis	11	3	0	.786	356	276
x-Dallas	10	4	0	.714	350	268
Washington	8	6	0	.571	325	276
New York Giants Philadelphia	5 4	9 10	0	.357 .286	216 225	306 302
rillaucipilla	4	10	U	.200	223	302
NFC CENTRAL						
Team	W	L	Ţ	Pct	PF	PA
*y-Minnesota	12	2	0	.857	377	180
Detroit Chicago	7 4	7 10	0	.500 .286	245 191	262 379
Green Bay	4	10	0	.286	226	285
Green Day	4	10	U	.200	220	200
NFC WEST						
Team	W	L	Ţ	Pct	PF	PA
y-Los Angeles	12	2	0	.857	312	135
San Francisco Atlanta	5 4	9 10	0	.357 .286	255 240	286 289
New Orleans	2	12	0	.280	240 165	360
			-	* Homo fin		000

 $x-Wild\ Card\ Qualifier;\ y-Division\ Title;\ ^*-Home-field\ Advantage$

DIVISIONAL PLAYOFF GAMES

12/27 - at Pittsburgh 28, Baltimore 10 12/27 - at Los Angeles 35, St. Louis 23 12/28 - at Oakland 31, Cincinnati 28 12/28 - Dallas 17, at Minnesota 14

CONFERENCE CHAMPIONSHIPS

1/4 - at Pittsburgh 16, Oakland 10 1/4 - Dallas 37, at Los Angeles 7

SUPER BOWL X (MIAMI)

1/18 - Pittsburgh 21, Dallas 17

1974 FINAL STATISTICS (7-6-1)

			לו	74	t	-IN	AL		5T/	AT	ISTI		\	-6.	/			
			Head	l Coad	ch: J	ohn Ra	ston A	FC	West: 2	nd	Home Sta	dium: N	/lile Hiç	gh Sta	adium			
Date Sept 15 Sept 22 Sept 30 Oct 6 Oct 13 Oct 20 Oct 27 Nov 3 Nov 10 Nov 18 Nov 24 Nov 28 Dec 8 Dec 15	W-L L T L W W L L W L W W	Sco 10- 35- 37- 33- 27- 21- 17- 17- 34- 20- 31- 37- 0-	17 35 30 14 17 -7 23 28 -6 42 17 27	Oppo Los A Pittsl at Wa at Ka New San I at Cle Oakla at Ba Kans at Oa at De Hous at Sa	Angel burgh ashin nsas Orlea Diego evela and Itimo as Ci kland etroit	les n (OT) ngton City ans nd ore	Att	56 50 50 50 50 60 45 50 51 51	ance 5,981 1,858 1,798 7,298 7,748 1,7	Arr Keg Liti Od Hu Mo Ro Sto Va Lyr Ra Jol BR	oms fnagel ises ss owe n Heusen		21	63 81 17 4 2 2 3 1 1 3 5 4 86	Yds. 1407 374 312 25 22 16 8 1 -1 -2 -2 -3 2157 1808	Avg. 5.3 4.6 2.7 6.3 11.0 8.0 2.7 1.0 -1.0 -0.7 -0.4 4.4 3.7	Long 43 30t 22 31 18 11 7 1 -1 1 43 27	10 10 10 00 00 00 00 00 00 00 00 17
TEAM STA						De			Opp		CEIVING			0 .	Yds.	Avg.	Long	TD
Total PI Avg. Pe NET YARD	g /N: MAD wn Pct. T YARD er Game lays er Play OS RUSI	DE/ATT	Г			63/17 35 448 320 86 5 215	0 8 9 6 8 8 8 5 4 1 2	;	265 109 135 21 3/218 40.4 4391 313.6 945 4.6 1808	Arr Mo Lit Va Ke Sir Sto Ro BR	n Heusen yworth nmons owe		1	42 38 34 29 16 12 10 2 1 84	639 405 559 344 421 109 161 9 13 2660 2805	15.2 10.7 16.4 11.8 26.3 9.1 16.1 4.5 13.0 14.5 11.8	41 48t 42 72 73t 18 36 5 13 73t 61t	6 3 2 0 4 0 2 1 0 18 1 4
Total Ru Avg. Pe NET YARD Avg. Pe Sacked, Gross Y Att./Cor Comple	er Rush OS PASS er Game /Yards L /ards mpletion Pct erceptee /ERAGE FURNS/ RETURN TURNS/ PTIONS/	SING Lost Is t. d SAVG IS/AV VAVG	G			154 48 4 232 166 45/33 266 329/18 55, 1 75/40 43/11 54/22 1/- 22/14 76/63	64 48 83 22 60 44 9 7 7 3 0 0 0 2	70 426 70 45 57	129.1 487 3.7 2583 184.5 2/222 2805 5/237 55.6 22 /42.6 /11.8 /24.0 3/57 3/585	The Join Ro Ma T. Green Las Pit E. Tyl He BR OP	wser ly Jackson eer skey ts Smith			0. 5 4 2 1 1 1 1 1 0 22 17	Yds. 105 19 56 40 39 23 3 2 0 *22 309 304	Avg. 21.0 3.8 14.0 20.0 39.0 23.0 0.0 0.0 14.0 17.9	23 38 11 33 25 39 23 3 2 0 0 22 39 55t	TD 1 0 0 0 0 0 0 0 0 0 0 0 0 0 0 0 0 0 0
FUMBLES TOTAL PO Avg. Po Touchd By Rusi	OINTS pints per owns		е			23/1 30 21 3	2	2	22/11 294 21.0 35 17	Va OP	NTING 1 Heusen Ponents NT Return	s		0. 75 70 F(Yds. 3024 2985 C Yds	Avg. 40.3 42.6	Long 61 66 q. Long	B C C TD
By Pass By Retu Field Go Convers	sing urns oals						8 1 :1		14 4 16/42 34/35	Th Lit Gre BR	ompson tle		26 4 13 43 45		1 350 1 34 5 90	13 8 6 1 11	.5 60 .5 17 .9 12 . 0 60	0 0 0
SCORE BY BRONCOS OPPONEN	3	DS	1 80 65	2 80 88				T 0 0	Total 302 294	KI(CKOFF RETU	IRNS	N	o. 13	Yds. 325	Avg. 25.0 24.1	Long 37 41	TD C
SCORING Armstrong Turner Keyworth Odoms Van Heuse Simmons		TD 12 0 10 6 4 2	Ru 9 0 10 0 0	Pa 3 0 0 6 4 2	Rt 0 0 0 0 0	PAT 0/0 35/38 0/0 0/0 0/0 0/0	FG 0/0 11/21 0/0 0/0 0/0 0/0	\$ 0 0 0 0	72 68 60 36 24	Lit Bro Ro Cri BR	own ss		,	16 4 8 3 7 3 54	386 85 171 56 117 48 1188 1369	24.1 22.3 21.4 18.7 16.7 16.0 22.0 24.0	26 31 22 31 20 41 84t	0 0 0 0 0 0 0 0
Moses Thompsor Little Stowe BRONCOS OPPONEN	3	2 1 1 39 35	0 0 1 0 20 17	2 0 0 1 18 14	0 1 0 0 1 4	0/0 0/0 0/0 0/0 3 5/39 34/35	0/0 0/0 0/0 0/0 11/21 16/42	0 0 0 0 0 1	6 6 302	Dis Tur OP TU	ELD GOAL B Stance Ther PONENTS RNER: (39G) (G) (37G) () ((41N) (3	0/1 0/1 2/2 34G) (41	G,191	/4 /9 N) (24N)	6/7 4/6 (34G, 20		
											CKS: Alzado y 1, E. Smit						ko 1, Gr	ant 1
PASSING Johnson Ramsey Hufnagel Van Heuse	en	Att 244 74 10	4 4 0	omp. 136 41 6		Yds. 1969 580 70 41	55.4 60.0 100.0	7 4 0	Yd./At 8.0 7.8 7.0 41.0)7 34)0	35/270 9/55 1/7 0/0	TD 13 5 0	TD% 5.3 6.8 0.0 0.0		9 7	1 t% 3.7 9.5 4.3 0.0	LG 73t 43t 28 41	Rtg. 84.3 64.0 41.7 120.0

1974 DEFENSIVE STATS

	(based on unofficial press box statistics)								
	TT	UT	Α	SACKS	I-YDS	FR			
Jackson	121	80	41	4	1-39	0			
May	103	68	35	1	2-40	1			
Thompson	86	63	23	0	5-105	2			
Alzado	84	58	26	13	0-0	2			
Chavous	82	53	29	9	0-0	2			
Grant	54	38		1	0-0	0			
Gradishar	53	42	11	0	0-0	0			
O'Malley	53	36	17	0	0-0	0			
Jones	47	41	6	0	5-19	0			
Laskey	45	32		0	1-3	1			
Greer		27	16	0		1			
	42	36	6	0	4-56	0			
	29	21	8	1	0-0	1			
Duranko	28	17	11	1	0-0	0			
Criter	23	18	5	0	0-0	0			
Hepburn	23	17	6	0		0			
Pitts		14	4	1	1-2	0			
P. Smith	13	4	9	0	0-0	1			
Rizzo	10	10	0	0	0-0	0			
Tyler	8		1	0	1-0	0			
Graham	-		0	0	0-0	0			
Kampa	5	3	2	0	0-0	0			
	4	2	2	1	1-0	0			
TOTALS	979	692	287	32	22-309	11			
	May Thompson Alzado Chavous Grant Gradishar O'Malley Jones Laskey Greer Rowser Simone Duranko Criter Hepburn Pitts P. Smith Rizzo Tyler Graham Kampa E. Smith	TT Jackson 121 May 103 Thompson 86 Alzado 84 Chavous 82 Grant 54 Gradishar 53 O'Malley 53 Jones 47 Laskey 45 Greer 43 Kanya 45 Greer 42 Simone 29 Duranko 28 Criter 23 Pitts 18 P. Smith 13 Rizzo 10 Tyler 8 Graham 5 E. Smith 4 4	TT	TT	TT	Jackson 121 80 41 4 1-39 May 103 68 35 1 2-40 Thompson 86 63 23 0 5-105 Alzado 84 58 26 13 0-0 Chavous 82 53 29 9 0-0 Grant 54 38 16 1 0-0 Gradishar 53 42 11 0 0-0 O'Malley 53 36 17 0 0-0 Jones 47 41 6 0 5-19 Laskey 45 32 13 0 1-3 Greer 43 27 16 0 1-23 Rowser 42 36 6 0 4-56 Simone 29 21 8 1 0-0 Duranko 28 17 11 1 0-0 Criter			

1974 GAMES STARTED

17/4 GA	IVIES	SIARTED	
OFFENSE	—— I	DEFENSE	
QB Johnson, Charley	13	DE Alzado, Lyle	14
QB Ramsey, Steve	1	DE Chavous, Barney	14
RB Armstrong, Otis	14	DT Duranko, Pete	9
RB Keyworth, Jon	5	DT Grant, John	13
RB Little Floyd	9	DT Kampa, Bob	1
WR Masters, Billy	1	DT Smith, Ed	3
WR Moses, Haven	13	DT Smith, Paul	2
WR Simmons, Jerry	2	LB Gradishar, Randy	3
WR Van Heusen, Bill	12	LB Jackson, Tom	12
TE Odoms, Riley	14	LB Laskey, Bil	10
C Maples, Bobby	14	LB May, Ray	12
T Current, Mike	14	LB O'Malley, Jim	5
T Minor, Claudie	14	CB Hepburn, Lonnie	4
G Howard, Paul	5	CB Jones, Calvin	14
G Jackson, Larron	9	CB Rowser, John	10
G Lyons, Tom	14	S Greer, Charles	10
		S Pitts, John	4
		S Thompson, Billy	14

1974 COACHES

John Ralston (Head Coach), Max Coley (Offensive Coordinator/Backfield), Joe Collier (Defensive Coordinator), Kay Dalton (Wide Receivers), Jerry Frei (Offensive Line), Bob Gambold (Defensive Backs), Myrel Moore (Linebackers/Special Teams), Doc Urich (Defensive Line).

Points	Armstrong72	7t	11t	Marcol (GB)
Rushing Yards	Armstrong1,407	1	1	Armstrong (DEN) 1,407
Passing Yards	Johnson 1,969	5	8	Anderson (CIN)2,667
Passer Rating	Johnson84.3	3	4	Anderson (CIN)95.7
Receiving Yards	Odoms	4	12	Branch (OAK) 1,092
Receptions	Odoms	4t	15t	Mitchell (BAL) 72
Interceptions	Thompson/Jones 5	8t	13t	Thomas (KC)
		AFC	NFL	
OFFENSE		RANK	RANK	NFL LEADERNO.
Points Per Game	21.6	5	8	Oakland25.4
Total Yards Per G	ame	3	5	Dallas
Yards Per Play .		2	2	Cincinnati
Rushing Yards Pe	r Game 154.1	4	5	Dallas
Net Passing Yards	Per Game166.3	5	9	Washington200.1
		AFC	NFL	
DEFENSE		RANK	RANK	NFL LEADERNO.
Points Per Game	21.0	10	22	Los Angeles
Total Yards Per G	ame	9	21	Pittsburgh219.6
		4t	12t	Pittsburgh3.6
Rushing Yards Pe	r Game	5	13	Los Angeles
Net Passing Yards	Per Game184.5	11	24	Pittsburgh104.7

1974 KEY AWARD

Pro Bowl (2): RB Otis Armstrong, TE Riley Odoms. **All-Pro (2):** RB Otis Armstrong, TE Riley Odoms.

1974 NFL STANDINGS

AFC EAST						
Team	W	L	Т	Pct	PF	PA
v-Miami	11	3	0	.786	327	216
x-Buffalo	9	5	0	.643	264	244
New England	7	7	0	.500	348	289
New York Jets	7	7	0	.500	279	300
Baltimore	2	12	0	.143	190	329
AFC CENTRAL						
Team	W	L	T	Pct	PF	PA
y-Pittsburgh	10	3	1	.750	305	189
Houston	7	7	0	.500	236	282
Cincinnati	7	7	0	.500	283	259
Cleveland	4	10	0	.286	251	344
AFC WEST						
Team	W	L	T	Pct	PF	PA
y-Oakland	12	2	0	.857	355	228
Denver	7	6	1	.563	302	294
Kansas City	5	9	0	.357	233	293
San Diego	5	9	0	.357	212	285
NFC EAST						
Team	W	L	T	Pct	PF	PA
y-St. Louis	10	4	0	.714	285	218
x-Washington	10	4	0	.714	320	196
Dallas	8	6	0	.571	297	235
Philadelphia	7	7	0	.500	242	217
New York Giants	2	12	0	.143	195	299
NFC CENTRAL						
Team	W	L	T	Pct	PF	PA
y-Minnesota	10	4	0	.714	310	195
Detroit	7	7	0	.500	256	270
Green Bay	6	8	0	.429	210	206
Chicago	4	10	0	.286	152	279
NFC WEST						
Team	W	L	T	Pct	PF	PA
y-Los Angeles	10	4	0	.714	263	181
San Francisco	6	8	0	.429	226	236
New Orleans	5	9	0	.357	166	263
Atlanta	3	11	0	.214	111	271
	x – Wild (Card Qual	ifier; y –	Division Title		

 $x-Wild\ Card\ Qualifier;\ y-Division\ Title$

DIVISIONAL PLAYOFF GAMES

12/21 – at Oakland 28, Miami 26 12/21 – at Minnesota 30, St. Louis 14 12/22 – at Pittsburgh 32, Buffalo 14 12/22 – at Los Angeles 19, Washington 10

CONFERENCE CHAMPIONSHIPS

12/29 – Pittsburgh 24, at Oakland 13 12/29 – at Minnesota 14, Los Angeles 10

SUPER BOWL IX (New ORLEANS)

1/12 - Pittsburgh 16, Minnesota 6

8.09

18 14

45/332

32/222

5.5 3.3 17 22 5.2 5.2 73t

61t

79.1

55.9

55.6

BRONCOS

OPPONENTS

329

426

184

237

2660

1973 EINIAI

		19	73	F	-IN	AL	9	БТА	TIS	TIC	S	(7	-5	-2)			
		Hea	d Coad	ch: J	ohn Ral	ston /	١FC	West: 3r		ne Stad	dium: N	/lile Hi	gh S	tadium			
Date W-	28- 34- 14- 14- 48- 23- 40- 17- 30- 23- 41- 40- 11- 11- 11- 11- 11- 11- 11- 11- 11- 1	-10 -36 -33 -16 -20 -23 -28 -17 -19 -13 -10 -22 -28	Oppo Cincin San F Chica at Ka at Ho Oakla at Ne at St. San I at Pit Kans Dalla: at Sa at Oa	nnati ranc go nsas usto und W Yo Lou Diego tsbu as Ci s	city n ork is orgh ty	Att	49 51 51 71 32 51 55 46 51 48 51 44	ance 0,059 1,706 1,414 2,801 1,270 1,108 0,565 0,565 0,034 0,565 0,331 1,508 1,508 1,954 1,910	RUSHIN Little Dawkins Armstro Anderso Odoms Ross Van Hei Moses Johnson Simmon Masters BRONC OPPON	s ong on usen n ns s ;		1 1 4 4	10. 256 60 26 19 5 4 3 7 1 187	Yds. 979 706 90 61 53 21 34 25 -2 -4 -9 1954 1775	Avg. 3.8 4.4 3.5 3.2 10.6 4.2 8.5 8.3 -0.3 -4.0 -9.0 4.0	47 72t 24 11 21 8 32 22t 0 -4 -9 72t 30	12 2 0 1 0 0 0 1 0 0 1 0 1 0 1
TEAM STATIS' TOTAL FIRST Rushing Passing Penalty 3RD DOWN: M 3rd Down P TOTAL NET YA Avg. Per Ga Total Plays Avg. Per Pla NET YARDS R	TICS DOWNS MADE/AT Pct. ARDS me				De 25 111 12 1 179/20 38. 447 319. 89 5195 139.	3 1 7 5 3 9 3 5 3 0 4	77	Opp 239 97 121 21 7/203 37.9 4235 302.5 872 4.9 1795	RECEIV Odoms Little Dawkins Moses Anderso Simmon Washin Van Hei Masters Armstrc L. Jacks BRONC OPPON	s on ns gton usen s ong son		1	43 41 30 28 15 13 10 8 5 2 1	Yds. 629 423 329 518 153 249 150 149 65 43 -2 2706 2766	Avg. 14.6 10.3 11.0 18.5 10.2 19.2 15.0 18.6 21.5 -2.0 13.8 13.7	47t 50t 42 76t 29 53 28 62t 28 36t -2 76t 80	77 1 0 8 0 1 3 1 0 22 15
Avg. Per Ga Total Rushe Avg. Per Ru NET YARDS P. Avg. Per Ga Sacked/Yarr Gross Yards Att./Comple Completion Had Interce PUNTS/AVERAP PUNT RETURI	s ish ASSING ime dis Lost stions Pct. pted				139. 48 4. 251 179. 27/18 270 378/19 51. 2 69/45. 40/10.	7 0 9 9 7 6 6 9 0	36 417 69	128.2 455 4.0 2440 174.3 6/326 2766 7/202 48.4 14 /43.3 1/8.3	INTERC Jones Thomps Mitchell Laskey Forsber May Greer BRONC OPPON PUNTIN	g OS ENTS	S		10. 4 3 2 2 1 1 1 14 20	Yds. 69 96 43 3 7 1 220 331 Yds.	Avg. 17.3 32.0 21.5 1.5 7.0 1.0 1.0 15.7 16.6 Avg.	31 59 40 3 7 1 1 59 80 Long	TD 0 1 1 0 0 0 0 0 2 1 B
KICKOFF RETU MISC. RETUR INTERCEPTIOI PENALTIES/YA FUMBLES/BAL TOTAL POINTS Avg. Points Touchdown: By Rushing By Passing By Returns Field Goals	JRNS/AV NS/AVG NS/RET. ARDS LL LOST S per Gan				36/22. 4/2 14/15. 83/74 21/ 35 25. 4 1 2	0 5 7 5 9 4 2 1 6 2 3 3	61 20 84 2	/20.4 6/57 /16.6 4/837 26/15 29.6 21.1 31 14 15 2 28/35	Van Hei OPPON PUNT R Thomps Tyler Greer Little Mitchell Criter BRONC OPPON	ETURNS SOON OS ENTS		No. 30 4 3 1 1 4 40 31	69 69	3114 2988 FC Yo 6 3 0 3 0 0 0 0 9 4 12 2	45.1 43.3 Is. Avg 66 12. 20 5. 11 3. 7 7. 0 0. 0 0. 0 0. 0 10.	78 68 j. Long 2 53 0 6 7 11 0 7 0 0 0 0 1 53 3 44	0 1 TD 0 0 0 0 0 0
Conversions SCORE BY PE BRONCOS OPPONENTS SCORING Turner		1 79 57 Ru 0	2 83 98 Pa 0		72 PAT 40/40	4 0 12 - 59 - FG 22/33	T -		Armstro Dawkins Thomps Tyler R. Mont Lynch Forsber	s son tgomery		,	10. 20 10 1 1 1 1	Yds. 472 222 25 23 22 14 12	Avg. 23.6 22.2 25.0 23.0 22.0 14.0 12.0	50 31 25 23 22 14 12	TD 0 0 0 0 0
Little Moses Odoms Washington Thompson Dawkins Anderson Armstrong Simmons Van Heusen	13 9 7 3 2 2 1 1 1	12 1 0 0 0 2 1 0 0	0 8 7 3 0 0 1 1	0 0 0 0 2 0 0 0	0/0 0/0 0/0 0/0 0/0 0/0 0/0 0/0 0/0 0/0	0/0 0/0 0/0 0/0 0/0 0/0 0/0 0/0 0/0 0/0	0 0 0 0 0 0 0 0 0	54 42 18 12 12 6 6 6	Turner OPPON TURNEI 37G,350	ENTS Goal Bf e Ents R: () (34 G) (21G)	G,28G) 47G,19	1-19 5/5 8/8 () (49 (G,33G)	N,51I (45)	5/5 6/8 N) (32G, N,44N,4	8/9 6/7 12G) (47	396, 38	JIV)
Mitchell Criter BRONCOS OPPONENTS	1 0 41 31	0 16 14	0 0 22 15	1 0 3 2	0/0 0/0 40/41 30/31	0/0 0/0 22/33 28/35	0 1 1	6 2	(50G) SACKS:	P. Smi	th 11,	Alzado	9, 0		6, Duran		
PASSING Johnson Ramsey Anderson Van Heusen Turner		6 7 3 1	Comp. 184 10 2 0 0		Yds. 2465 194 47 0 0	Comp. 9 53. 37. 66. 0.	2 0 6 0	Yd./Att. 7.12 7.18 15.73 0.00 0.00	2 26 3 3)	5/Lost 6/177 0/0 0/0 1/10 0/0	TD 20 2 0 0 0	TD% 5.8 7.4 0.0 0.0 0.0	 - - 	Int 17 2 0 0 1	Int% 4.9 7.4 0.0 0.0 100.0	LG 62t 76t 0 0 76t	Rtg. 75.3 56.7 150.0 0.0 0.0

(1			al press	box statistii	′	
	TT	UT	Α	SACKS	I-YDS	FI
1 Graham	95	72	23	1	0-0	
2 P. Smith	94	70	24	11	0-0	
3 Alzado	66	46	20	9	0-0	
4 Duranko	59	44	15	6	0-0	
5 May	57	48	9	3	1-1	
6 Thompson	52	35	17	1	3-96	
7 Greer	46	38	8	0	1-1	
8 Chavous	43	28	15	6	0-0	
9 Jones	41	37	4	0	4-69	
10 Laskey	37	25	12	0	2-3	
11 Simone	34	28	6	0	0-0	
12 Jackson	31	26	5	0	0-0	
13 Tyler	30	26	4	0	0-0	
14 Mitchell	28	28	0	0	2-43	
15 Criter	15	10	5	0	0-0	
16 Montgomery	13	10	3	0	0-0	
17 O'Malley	10	7	3	0	0-0	
18 Grant	9	7	2	0	0-0	
19 Forsberg	8	7	1	1	1-7	
20 Hackbert	7	4	3	0	0-0	
21 Pitts	6	3	3	0	0-0	
22 E. Smith	2	2	0	0	0-0	
TOTALS	783	601	182	38	14-220	1

973 GAMES STARTED

	DEFENSE -	
14	DE Alzado, Lyle	14
1	DE Chavous, Barney	14
14	DT Duranko, Pete	14
13	DT Smith, Paul	14
14	LB Graham, Tom	14
13	LB Jackson, Tom	4
1	LB Laskey, Bil	11
14	LB May, Ray	10
14	LB Simone, Mike	3
14	CB Jones, Calvin	14
10	CB Mitchell, Leroy	12
12	CB Montgomery, Randy	2
14	S Greer, Charles	10
6	S Hackbart, Dale	2
	S Thompson, Billy	14
	S Tyler, Maurice	2
	1 14 13 14 13 1 14 14 14 10 12	1 DE Chavous, Barney 14 DT Duranko, Pete 13 DT Smith, Paul 14 LB Graham, Tom 13 LB Jackson, Tom 1 LB Laskey, Bil 14 LB May, Ray 14 LB Simone, Mike 14 CB Jones, Calvin 10 CB Mitchell, Leroy 12 CB Montgomery, Randy 14 S Greer, Charles 6 S Hackbart, Dale 5 Thompson, Billy

John Ralston (Head Coach), Max Coley (Offensive Coordinator/Backfield), Joe Collier (Defensive Coordinator/Defensive Backs), Dick Coury (Wide Receivers), Jerry Frei (Offensive Line), Bob Gambold (Linebackers), Myrel Moore (Special Teams), Doc Urich (Defensive Line).

INDIVIDUAL

Points	Turner106	3	δt	Ray (LA)130
Rushing Yards	Little	5	9	Simpson (BUF)2,003
Passing Yards	Johnson 2,465	2	3	Gabriel (PHI) 3,219
Passer Rating	Johnson	4	11	Staubach (DAL)94.6
Receiving Yards	Odoms	7	14	Carmichael (PHI)1,116
Receptions	Odoms	10t	15t	Carmichael (PHI)67
Interceptions	Jones 4	9t	22t	Anderson (MIA) Wagner (PIT)8
		AFC	NFL	
OFFENSE		RANK	RANK	NFL LEADERNO.
Points Per Game		1	3	Los Angeles 27.7
Total Yards Per G	ame	3	6	Los Angeles 350.4
Yards Per Play .		4	7	Miami
Rushing Yards Pe	r Game	8	14	Buffalo
Net Passing Yards	Per Game 179.9	1	3	Philadelphia231.1
		AFC	NFL	
DEFENSE		RANK	RANK	NFL LEADERNO.
Points Per Game	21.1	8	15	Miami
Total Yards Per G	ame	10	19	Los Angeles 210.8
		8t	17t	Miami
Yards Per Play .	r Game	3	6	Los Angeles

1973 KEY AWARDS

Pro Bowl (4): RB Floyd Little, WR Haven Moses, TE Riley Odoms, DT Paul Smith. All-Pro (2): TE Riley Odoms, DT Paul Smith. NFLPA Rookie of the Year: DE Barney Chavous. AP AFC Coach of the Year: John Ralston.

1973 NFL STANDINGS

AFC EAST						
Team	W	L	T	Pct	PF	PA
y-Miami	12	2	0	.857	343	150
Buffalo	9	5	0	.643	259	230
New England	5	9	0	.357	258	300
New York Jets	4	10	0	.286	240	306
Baltimore	4	10	0	.286	226	341
AFC CENTRAL						
Team	W	L	T	Pct	PF	PA
y-Cincinnati	10	4	0	.714	286	231
x-Pittsburgh	10	4	0	.714	347	210
Cleveland	7	5	2	.571	234	255
Houston	1	13	0	.071	199	447
AFC WEST						
Team	W	L	T	Pct	PF	PA
y-Oakland	9	4	1	.679	292	175
Kansas City	7	5	2	.571	231	192
Denver	7	5	2	.571	354	296
San Diego	2	11	1	.179	188	386
NFC EAST						
Team	W	L	Ţ	Pct	PF	PA
y-Dallas	10	4	0	.714	382	203
x-Washington	10	4	0	.714	325	198
Philadelphia	5	8	1	.393	310	393
St. Louis	4	9	1	.321	286	365
New York Giants	2	11	1	.179	226	362
NFC CENTRAL						
Team	W	L	T	Pct	PF	PA
y-Minnesota	12	2	0	.857	296	168
Detroit	6	7 7	1 2	.464	271	247
Green Bay	5		0	.429	202	259
Chicago	3	11	U	.214	195	334
NFC WEST						
Team	W	L	T	Pct	PF	PA
y-Los Angeles	12	2	0	.857	388	178
Atlanta	9	5	0	.643	318	224
San Francisco	5	9	0	.357	262 163	319 312
New Orleans	5	9	0	.357	103	312
	v Mild I	Pard Oual	ifiar: u	Divinion Title		

x - Wild Card Qualifier; y - Division Title

DIVISIONAL PLAYOFF GAMES

12/22 - at Oakland 33, Pittsburgh 14 12/22 - at Minnesota 27, Washington 20 12/23 - at Miami 34, Cincinnati 16 12/23 - at Dallas 27, Los Angeles 16

CONFERENCE CHAMPIONSHIPS

12/30 - at Miami 27, Oakland 10 12/30 - Minnesota 27, at Dallas 10

SUPER BOWL VIII (HOUSTON)

1/13 - Miami 24, Minnesota 7

7.16

36/326

3.8

BRONCOS

OPPONENTS

417

202

2766

48.4

			-1	972	2 1	Fir	IA L	_	S	T,	TIST	109	5 ([5-	9)				
			Hea	d Coac	h: J	ohn Ra	Iston	AFC	West	t: 3r	d Home St	adium: I	Mile H	ligh S	Stadi	um			
Date Sept 17 Sept 24 Oct 1 Oct 8 Oct 15 Oct 22 Oct 29 Nov 5 Nov 12 Nov 19 Nov 26 Dec 3 Dec 10 Dec 17	W-L W L L W L W L W	Sco 30-1 14-3 24-4 10-2 20-2 30-2 20-2 17-2 16-1 20-3 20-2 21-2 38-1 45-2	17 17 15 15 21 23 27 29 10 37 24 13	Oppo Hous at Sai Kansa at Cir Minno at Oa Cleve at Ne at Los Oakla at Atla at Kai San E New	ton n Die as Ci icinn esota kland land w Yo s An nd anta Diego	ego ty ati a d d rk Giant geles City		51 49 51 55 51 53 51 62 65 51	ance 1,656 9,048 1,656 5,812 1,656 3,551 1,656 2,689 5,398 1,656 8,850 6,725 1,478 1,656		RUSHING Little Anderson Dawkins Lynch Van Heusen Odoms Krieg Ramsey Moses Harrison OTHERS BRONCOS OPPONENTS			No. 216 72 56 34 3 5 1 5 2 1 44 409 439	18	ds. 359 319 243 164 76 72 63 15 11 9 7	4.0 4.4 4.4 4.8 25.3 14.4 63.0 5.5 9.0 0.5 4.5 3.8	55t 40 19 28 66t 27 63 8t 14 9 0 66t 51	7D 9 1 2 2 1 0 0 2 0 0 17 15
TEAM S TOTAL I Rush Passi Pena 3RD DC 3rd E TOTAL I Avg. Total Avg. NET YA Avg. Total	STATISTIC FIRST DO ing ing Ity DWN: MAI Down Pct. NET YARI Per Game Plays Per Play Per Game Rushes	S WNS DE/ATT DS HING			9"	23 8 13 1 75/17 42. 447 319. 83 5. 183 131.	17 17 12 18 17 14 11 14 18 3	74	Opp 251 102 123 26 4/190 38.9 3851 275.1 876 4.4 1668 119.1 439		RECEIVING SHEPMAN Little Masters Anderson Odoms Dawkins Simmons Moses Lynch Krieg Van Heusen C. Turner BRONCOS OPPONENTS			No. 38 28 25 23 21 18 17 15 7 4 4 1 201 206	29	ds. 661 866 893 216 820 242 235 224 75 99 10 900 540	Avg. 17.4 13.1 15.7 9.3 15.2 13.4 13.8 15.0 10.7 24.8 10.0 14.9 12.3	55 40 27 40 48 60 35t 33 17 37 25 10 60 57t	7D 3 4 3 1 1 0 2 5 0 0 0 19 19
NET YA Avg. Sacki Gross Att./C Comp Had I PUNTS/ PUNT R	Per Rush RDS PAS: Per Game ed/Yards I s Yards Completion pletion Pc Intercepte AVERAGE RETURNS/	Lost ns t. d				60/40. 28/11.	14 16 16 10 11 13 13 11	397 66 2	3.8 2183 155.9 1/357 2540 7/206 51.9 10 /45.2 8/8.9		INTERCEPTIO Mitchell Greer Graham Preece R. Montgome Thompson BRONCOS OPPONENTS			No. 3 2 2 1 1 1 1 10 23	1	ds. 27 18 10 30 20 4 109	9.0 9.0 5.0 30.0 20.0 4.0 10.9 19.2	27 17 7 30 20 4 30 61t	TD 0 0 0 0 0 0 0 0
MISC. FINTERC PENALT FUMBLI TOTAL Avg. Toucl By Ri By Ri By Ri Field	F RETURI RETURNS, EPTIONS, TIES/YARE ES/BALL I POINTS Points pe hodowns ushing assing eturns Goals ersions	/AVG /RET.)S LOST				1 1 20/2	99 97 15 28 7 9	23 83 2	/23.1 15/81 /19.2 3/784 27/12 350 25.0 41 15 19 7 21/33		PUNTING Van Heusen OPPONENTS PUNT RETUR Thompson Greer Sherman Little OTHERS BRONCOS OPPONENTS KICKOFF RET		10 8	3 3 3 4 3	22 29 FC 1 0 5 2 0 8 19	ds. 408 980 Yds. 84 66 89 64 7 310 249	22. 8. 8. 1. 11.	0 59 0 65t 9 18 0 29 8 5 1 65t	0 0 0 1
BRONC OPPON SCORIN	ENTS	TD	1 85 35 Ru	92 120 Pa	Rt	81 1 PAT	94 - 14 - FG	_ _ s			R. Montgome C. Turner Dawkins Krieg Little Lynch			29 1 15 1 3 3	7	756 25 357 18 48 45	26.1 25.0 23.8 18.0 16.0 15.0	94t 25 28 18 22 17	1 0 0 0 0
Turner Little Moses Masters Sherma Anderso	ın	0 13 5 3 3 2	0 9 0 0 0	0 4 5 3 1	0 0 0 0 0	37/37 0/0 0/0 0/0 0/0 0/0	20/29 0/0 0/0 0/0 0/0 0/0	0 0 0 0 0	78 30 18 18		Anderson OTHERS BRONCOS OPPONENTS FIELD GOAL I	RRFAKDI	OWN	1 2 55 54		13 -6 256 246	13.0 -3.0 22.8 23.1	13 -6 94t 43	0 0 1 0
Ramsey Simmon Dawkins Lynch Van Hen Montgo Odoms Greer	ns s usen imery	2 2 2 1 1 1	2 0 2 2 1 0 0	0 2 0 0 0 0 1	0 0 0 0 0 1	0/0 0/0 0/0 0/0 0/0 0/0 0/0 0/0	0/0 0/0 0/0 0/0 0/0 0/0 0/0 0/0	0 0 0 0 0 0	12 12 12 6 6 6		Distance Turner OPPONENTS TURNER: (15 44G,8G,27G) (49G,45G,41N SACKS: Alzac	G,29G,40 (32G,27I V) (13G,3	1-19 6/6 4/4 0G) () N,43G) 88G, 49	(16G) (400 9N) (51N)	3,47N) SN,380 (12G)	6/8 1/7 (37N, G,12G,3 (35G)		
BRONC OPPON		38 41	17 15	19 19	7	37/37 39/39	20/29 21/33	0 1			McKoy 3, Myr 1, Domres 1,	tle 2.5, Ř	. Jack	son 2	, Fors				
PASSINI Johnsor Ramsey Little Anderso Ernst BRONCO OPPONI	on OS	Att. 238 137 238 384 397	3	132 65 2 1 1 201 206		Yds. 1783 1050 43 14 10 2900 2540	55 47 100 33 25 52 51	.5 .4 .0 .3 .0	2	/Att. 7.49 7.66 1.50 4.67 2.50 7.55 6.40	Sack/Lost 12/82 26/184 0/0 0/0 0/0 38/266 41/357	TD 14 3 1 1 0 19 19	50 3	.9 .2 .0 .3 .0	Int 14 9 0 0 23 10		1t% 5.9 6.6 0.0 0.0 0.0 6.0 2.5	LG 60 55 35t 14t 10 60 57t	74.6 53.5 158.3 88.9 39.6 68.7 77.4

(based on unofficial press box statistics)								
		TT	UT	Α	SACKS	I-YDS	FR	
1	Graham	73	55	18	3	2-10	1	
	Alzado	72	54	18	10.5	0-0	5	
3	P. Smith	70	53	17	10.5	0-0	0	
4	Greer	56	44	12	0	2-18	1	
	Preece	47	37	10	0	1-30	2	
6	Mitchell	46	40	6	0	3-27	0	
7	Duranko	43	32	11	4.5	0-0	0	
8	Myrtle	40	32	8	2.5	0-0	0	
9	Geddes	39	32	7	1	0-0	0	
10	Voss	36	26	10	0	0-0	0	
11	Forsberg	35	22	13	1	0-0	1	
12	McKoy	31	27	4	3	0-0	0	
	Montgomery	31	26	5	0	1-20	1	
14	Thompson	27	24	3	0	1-4	0	
15	Simone	18	13	5	0	0-0	1	
16	Saimes	17	11	6	0	0-0	0	
	Domres	11	10	1	1	0-0	0	
	R. Jackson	10	8	2	2	0-0	0	
19	Parish	8	6	2	0	0-0	0	
	Criter	6	5	1	0	0-0	0	
21	Hoffman	3	1	2	1	0-0	0	
22	West	1	1	0	0	0-0	0	
23	Team	0	0	0	1	0-0	0	
	TOTALS	720	559	161	41	10-109	12	

1972 GAMES STARTED

OFFENSE -		DEFENSE -	
QB Johnson, Charley	9	DE Alzado, Lyle	14
QB Ramsey, Steve	5	DE Domres, Tom	3
RB Anderson, Bobby	9	DE Hoffman, John	1
RB Dawkins, Joe	5	DE Jackson, Rich	4
RB Little, Floyd	14	DE Voss, Lloyd	7
WR Harrison, Dwight	1	DT Duranko, Pete	13
WR Moses, Haven	6	DT Smith, Paul	14
WR Sherman, Rod	13	LB Forsberg, Fred	6
WR Simmons, Jerry	8	LB Geddes, Bob	3
TE Masters, Billy	14	LB Graham, Tom	9
C Goeddeke, George	1	LB McKoy, Bill	9
C Kaminski, Larry	9	LB Myrtle, Chip	14
C Mapples, Bobby	4	LB Parish, Don	1
T Current, Mike	14	CB Mitchell, Leroy	14
T Montgomery, Marv	14	CB Montgomery, Randy	8
G Jackson, Larron	14	S Greer, Charles	14
G Lyons, Tommy	9	S Preece, Steve	9
G Schnitker, Mike	5	S Saimes, George	3
		S/CB Thompson, Billy	8

John Ralston (Head Coach), Max Coley (Offensive Coordinator/Backfield), Joe Collier (Defensive Coordinator/Defensive Backs), Dick Coury (Wide Receivers), Jerry Frei (Offensive Line), Bob Gambold (Linebackers), Myrel Moore (Special Teams), Doc Urich (Defensive Line).

AFC NFL INDIVIDUAL PLAYERNO. RANK RANK NFL LEADERNO.

Delete	T	TA CA	Ot	Marrat (OD) 400
Points	Turner97	5t	9t	Marcol (GB)
Rushing Yards	Little	8	14	Simpson (BUF)1,251
Passing Yards	Johnson 1,783	8	17	Namath (NYJ)2,816
Passer Rating	Johnson74.6	3	8	Kilmer (WAS) 84.8
Receiving Yards	Sherman661	9	16	Jackson (PHI) 1,048
Receptions	Sherman38	14t	25t	Jackson (PHI) 62
Interceptions	Mitchell	26t	45t	Bradley (PHI)9
		AFC	NFL	
OFFENSE		RANK	RANK	NFL LEADERNO.
Points Per Game		5	9	Miami
Total Yards Per G	ame	4	5	Miami
Yards Per Play .		3	2	New York Jets5.8
	r Game	10	18	Miami
	s Per Game188.1	2	3	New York Jets198.4
		AFC	NFL	
DEFENSE		RANK	RANK	NFL LEADERNO.
Points Per Game	25.0	10	21	Miami
	ame	4	9	Miami
		3	5	Pittsburgh 4.2
			- 7	
	r Game	2	4	Dallas

Pro Bowl (1): DT Paul Smith.

1972 N	JEL	STAN	DIN	GS

AFC EAST						
Team	W	L	Т	Pct	PF	PA
y-Miami	14	0	0	1.000	385	171
New York Jets	7	7	0	.500	367	324
Baltimore	5	9	0	.357	235	252
Buffalo	4	9	1	.321	257	377
New England	3	11	0	.214	192	446
AFC CENTRAL						
Team	W	L	T	Pct	PF	P/
y-Pittsburgh	11	3	0	.786	343	175
x-Cleveland	10	4	0	.714	268	249
Cincinnati	8	6	0	.571	299	229
Houston	1	13	0	.071	164	380
AFC WEST						
Team	W	L	T	Pct	PF	PA
y-Oakland	10	3	1	.750	365	248
Kansas City	8	6	0	.571	287	254
Denver	5	9	0	.357	325	350
San Diego	4	9	1	.321	264	344
NFC EAST						
Team	W	L	Ţ	Pct	PF	PA
y-Washington	11	3	0	.786	336	218
x-Dallas	10	4	0	.714	319	240
New York Giants	8	6	0	.571	331	247
St. Louis	4	9	1	.321	193	303
Philadelphia	2	11	1	.179	145	352
NFC CENTRAL		_	_			
Team	W	L	T	Pct	PF	PA
y-Green Bay	10 8	4 5	0	.714 .607	304 339	226
Detroit	8 7	5 7				290
Minnesota	4	9	0	.500 .321	301 225	252 275
Chicago	4	9	ı	.321	220	2/0
NFC WEST		_	_	D-4	DE.	
Team	W	Ĺ	Ţ	Pct	PF	PA
y-San Francisco	8	5	1	.607	353	249
Atlanta	7	7 7	0 1	.500	269	274
Los Angeles New Orleans	6	/ 11	1	.464 .179	291 215	286 361
New Orieans	2	11	ı	.1/9	210	301

 $x-Wild\ Card\ Qualifier;\ y-Division\ Title$

DIVISIONAL PLAYOFF GAMES

12/23 - at Pittsburgh 13, Oakland 7 12/23 - Dallas 30, at San Francisco 28 12/24 - at Miami 20, Cleveland 14 12/24 – at Washington 16, Green Bay 3

CONFERENCE CHAMPIONSHIPS

12/31 - Miami 21, at Pittsburgh 17 12/31 - at Washington 26, Dallas 3

SUPER BOWL VII (Los ANGELES)

1/14 - Miami 14, Washington 7

1971 FINAL STATISTICS (4-9-1)

	Hea	ıd Coa	ch: l	_ou Sa	aban	(9) / Je	rry Sm	ith ((5)	AFC	West: 4th	Home	Stadi	um: N	/lile H	ligh S	Stadium		
Date Sept 19 Sept 26 Oct 3 Oct 10 Oct 17 Oct 24 Oct 31 Nov 7 Nov 14 Nov 21 Nov 28 Dec 5 Dec 12 Dec 19	W-L T L L W W L L L W	Score 10-10 13-34 3-16 16-27 20-16 27-(16-17 20-24 10-24 10-24 12-21 13-2	0 4 6 7 6 7 7 4 4 8 0 3 5	Oppo Miam at Gre Kansa Oakla San E at Cle at Phi Detro Cincir at Kar at Pitl Chica at Sar at Oal	ii een B as Cit nd Diego evelan iladel it nnati nsas tsbur go n Die	y d phia City gh		51 47 51 51 75 65 51 49 39	ance ,228 ,957 ,200 ,200 ,200 ,674 ,358 ,200 ,200 ,945),710 ,200 ,347 ,651		RUSHING Little Anderson Lynch Masters Post C. Turner Harrison Mosier Horn Van Heusen Simmons Ramsey Gehrke BRONCOS OPPONENTS			No. 284 139 26 7 18 17 5 4 6 1 1 512 426	2	7ds. 133 533 162 71 44 43 36 31 15 10 7 6 2 093	Avg. 4.0 3.8 6.2 10.1 2.4 2.5 7.2 7.8 2.5 10.0 7.0 2.0 2.0 4.1 4.3	Long 40 36 23 37 16 9 16 29 10 10 7 6 2 40 54	TD 6 3 0 0 0 0 0 0 0 0 0 0 0 0 0 0 0 0 0 0
Total PI Avg. Pe NET YARI Avg. Pe Total R Avg. Pe NET YARI Avg. Pe Sacked Gross \ Att./Coi	RST DON G G T YARD Er Game lays Er Play DS RUSI Er Game ushes Er Rush DS PASS Er Game /Yards L	WNS S HING SING .ost				De 21 10: 10: 11: 415: 297. 89: 4.: 209: 149.! 51: 4.: 22/17: 22/17: 22/17: 49.!	7 2 5 5 5 5 5 5 5 5 5 5 5 5 5 5 5 5 5 5	1 1 44	900 91 25 3819 272.9 825 4.6 11834 131.0 426 4.3 1985 141.8 8/435 2420 42.1		RECEIVING Anderson Masters Little Simmons Harrison Gehrke Whalen C. Turner Post Mosier Lynch Bowdell Van Heusen Washington Schnitker BRONCOS OPPONENTS			No. 37 27 26 25 19 14 7 7 4 3 2 1 1 1 1 1 75	2	ds. 353 382 255 403 265 254 124 65 46 36 42 19 10 0 -11 243	Avg. 9.5 14.1 9.8 16.1 13.9 18.1 17.7 9.3 11.5 12.0 21.0 19.0 0.0 -11.0 12.8 16.1	25 74 47 43t 48 35 17 15 19 40t 19 10 0 -11 74	TD 1 1 0 1 2 0 0 1 1 0 0 1 1 0 0 0 8 18
Had İnt Avg. Ga Avg. Ga PUNTS/AI Had Blo PUNT RE Avg. Pe KICKOFF! Avg. Pe INTERCEF PENALTIE FUMBLES TOUCHDO Rushin Passing	tercepted in per A in per A in per A in per Coverage ocked TURNS or Return PTIONS/CS/YARD CS/YARD CS/Y	d Attempt Comple IS I RET. S .OST	tion			2' 5 12.! 76/41.! 41/320 7.! 44/960 20/28 67/78 25/1:	7 4 3 3 3 3 3 3 3 3 3 3 3 3 3 3 3 3 3 3	45 43/ 27 78	20 5.0 16.1 /45.7 0 5/468 10.4 1059 24.6 7/432 3/771 36/20 32 11 18		INTERCEPTION Thompson Forsberg Myrtle Greer Gordon Mitchell Washington Underwood BRONCOS OPPONENTS PUNTING Van Heusen OPPONENTS	ONS		No. 5 3 3 2 2 1 1 20 27 No. 76	Υ 3 3	7ds. 83 75 64 32 21 0 8 5 288 432 7ds.	Avg. 16.6 25.0 21.3 10.7 10.5 0.0 8.0 5.0 14.4 16.0 Avg. 41.8 45.7	Long 42 40 30 30 21 0 8 5 42 69 Long 62 73	TD 0 1 0 0 0 0 0 0 0 1 2 B 2
POINTS A FIELD GO Distance Turner OPPONEN	ALS 1-1 9 8/9	OUCHD 9 20-2 9 3/	OWN 9 3		40-5 9 6/12 2/1	25/38 25/38 9 50+ 2 0/1		1	3 32 17/34		PUNT RETUF Thompson Greer Mitchell BRONCOS OPPONENTS	RNS	1	0. 29 11 0 11 15	FC 4 0 1 4 14	7ds 274 46 321 468	4 9.4 6 4.2 0 0.0 0 7.8	4 28 2 14 0 0 3 28	TD 0 0 0 0 0
SCORE B'S BRONCOS OPPONEN SCORING TUrner Little Anderson Lynch Post Simmons Masters Forsberg C. Turner BRONCOS OPPONEN	Y PERIO S ITS	DS	1 39 54 Ru 0 6 3 0 0 0 0 0 0 0 0 0 0 0 0 0 0 0 0 0	2 62 74 Pa 0 0 1 2 1 1 1 1 0 8 18	3	3 32 7	4 0 70 - 51 - 55/38 0/0 0/0 0/0 0/0 0/0 0/0 0/0 0/0 0/0 0/0		Total 203 275 PTS 93 366 24 12 8 6 6 6 6 6 6 6 6 203 275		KICKOFF RE' Little Anderson Post Thompson C. Turner R. Montgome Lynch Forsberg Dawkins Criter Bachman BRONCOS OPPONENTS SACKS: P. Si 3.5, Campbe Washington	ery mith 12 II 2.5, [Domres	2, U	1 Costa	(ds. 199 187 1116 105 100 80 19 19 34 81 20 960 059	Avg. 28.3 23.4 23.2 21.0 20.0 20.0 19.0 17.0 16.2 10.0 21.8 24.6 orsberg 42, Inman	Long 48 33 37 24 41 34 19 17 28 13 48 51 48 51 2, Myr	TD 0 0 0 0 0 0 0 0 0 0 0 0 0 0 0 0 0 0 0
PASSING Ramsey Horn Anderson Gehrke Little Van Heuse BRONCOS OPPONEN	;	Att. 178 173 3 2 1 1 358 356	C	omp. 84 89 1 1 0 0 175 150		Yds. 1120 1056 48 19 0 0 2243 2420	Comp. 9 47, 51, 33, 50, 0, 48, 42,	2 4 3 0 0 0 9		./Att. 6.29 6.10 16.00 9.50 0.00 0.00 6.27 6.80	Sack/Lost 13/105 8/67 1/6 0/0 0/0 0/0 22/178 44/435	TD 53 00 00 00 8		0% 2.8 1.7 0.0 0.0 0.0 0.0 2.2 5.1	Int 13 14 0 0 0 0 27 20		7.3 8.1 0.0 0.0 0.0 7.5 5.6	LG 47 74 48 19 — 74 77	Rtg. 46.6 42.4 81.9 83.3 39.6 39.6 44.9 59.0



(based on unofficial press box statistics)

		TT	UT	Α	SACKS	I-YDS	FR
1	Forsberg	73	54	19	4	3-75	0
2	Saimes	56	46	10	0	0-0	1
3	Alzado	55	42	13	8	0-0	0
4	P. Smith	52	34	18	12	0-0	1
5	Myrtl	40	30	10	1	3-64	4
6	Thompson	38	31	7	0	5-83	1
	Costa	38	25	13	6	0-0	3
8	Greer	37	28	9	0	3-32	0
9	Washington	35	29	6	1	1-8	1
10	Underwood	32	25	7	2	1-5	0
11	Mitchell	27	25	2	0	2-0	1
12	Jackson	22	14	8	3.5	0-0	1
13	Domres	19	12	7	2	0-0	0
14	Inman	15	10	5	2	0-0	1
15	Campbell	14	10	4	2.5	0-0	0
16	McKoy	8	7	1	0	0-0	0
	Montgomery	8	6	2	0	0-0	0
18	Gordon	7	7	0	0	2-21	0
19	Criter	3	2	1	0	0-0	0
	Byrd	3	1	2	0	0-0	0
21	Barnes	1	1	0	0	0-0	0
	TOTALS	583	439	144	44	20-288	14

1971 GAMES STARTED

OFFENSE		DEFENSE -	
QB Horn, Don	9	DE Alzado, Lyle	11
QB Ramsey, Steve	5	DE Campbell, Carter	2
RB Anderson, Bobby	13	DE Jackson, Rich	8
RB Little, Floyd	13	DT Costa, Dave	14
RB Lynch, Fran	1	DT Domres, Tom	5
RB Post, Dickie	1	DT Inman, Jerry	3
WR Gehrke, Jack	10	DT Smith, Paul	13
WR Harrison, Dwight	5	LB Forsberg, Fred	14
WR Mosier, John	1	LB Myrtle, Chip	14
WR Simmons, Jerry	12	LB Underwood, Olen	4
TE Masters, Billy	12	LB Washington, Dave	10
TE Whalen, Jim	2	CB Mitchell, Leroy	14
C/G Goeddeke, George	12	CB Thompson, Billy	14
C Kaminski, Larry	3	S Greer, Charles	14
T Current, Mike	14	S Saimes, George	14
T Shoals, Roger	14		
G Brunelli, Sam	4		
G Jackson, Larron	9		
G Lyons, Tommy	1		
G Schnitker, Mike	13		

Lou Saban (Head Coach - First 9 Gms.), Joe Collier (Defensive Secondary), Whitey Dovell (Special Teams/Tight Ends), Hunter Enis (Offensive Backfield), Stan Jones (Defensive Line), Jerry Smith (Offensive Line / Head Coach - Final

AFC NEI

 	INDIVIDUAL Points Rushing Yards Passing Yards Passer Rating Receiving Yards Receptions Interceptions	PLAYER NO. Turner 93 Little 1,133 Ramsey 1,120 Ramsey 46.6 Simmons 403 Anderson 37 Thompson 5	RANK 4 1 12 9 26 17 8t	7 1 26 19 53 29t 19t	NFL LEADER NO. Yepremian (MIA)
	Points Per Game Total Yards Per Ga Yards Per Play Rushing Yards Pe		AFC RANK 12 6 6 5 8	NFL RANK 24 11 9t 10 17	NFL LEADER .NO. Dallas .29.0 Dallas .359.6 Three Teams .5.5 Miami .173.5 San Diego .223.9
1	Points Per Game Total Yards Per Ga Yards Per Play Rushing Yards Pe		AFC RANK 6 5 3t 8 3	NFL RANK 12 10 6t 14 5	NFL LEADER NO. Minnesota 9.9 Baltimore 203.7 Baltimore 3.8 Baltimore 79.5 Atlanta 117.0

Pro Bowl (2): DE Rich Jackson, RB Floyd Little. All-Pro (1): RB Floyd

1971 P	MEL	STA	NIDII	NGS

AFC EAST						
Team	w	L	т	Pct	PF	PA
v-Miami	10	3	1	.769	315	174
x-Baltimore	10	4	0	.714	313	140
New England	6	8	0	.429	238	325
New York Jets	6	8	0	.429	212	299
Buffalo	1	13	0	.071	184	394
AFC CENTRAL						
Team	W	L	T	Pct	PF	PA
y-Cleveland	9	5	0	.643	285	273
Pittsburgh	6	8	0	.429	246	292
Houston	4	9	1	.308	251	330
Cincinnati	4	10	0	.286	284	265
AFC WEST						
Team	W	L	Т	Pct	PF	PA
v-Kansas City	10	3	1	.769	302	208
Oakland	8	4	2	.667	344	278
San Diego	6	8	0	.429	311	341
Denver	4	9	1	.308	203	275
NFC EAST						
Team	W	L	T	Pct	PF	PA
y-Dallas	11	3	0	.786	406	222
x-Washington	9	4	1	.692	276	190
Philadelphia	6	7	1	.462	221	302
St. Louis	4	9	1	.308	231	279
New York Giants	4	10	0	.286	228	362
NFC CENTRAL						
Team	W	L	T	Pct	PF	PA
y-Minnesota	11	3	0	.786	245	139
Detroit	7	6	1	.538	341	286
Chicago	6	8	0	.429	185	276
Green Bay	4	8	2	.333	274	298
NFC WEST						
Team	W	L	T	Pct	PF	PA
y-San Francisco	9	5	0	.643	300	216
Los Angeles	8	5	1	.615	313	260
Atlanta	7	6	1	.538	274	277
New Orleans	4	8	2	.333	266	347

x - Wild Card Qualifier; y - Division Title (NOTE - in 1971 tie games were not included in winning percentage)

DIVISIONAL PLAYOFF GAMES

12/25 - Miami 27, at Kansas City 24 (OT) 12/25 - Dallas 20, at Minnesota 12 12/26 - Baltimore 20, at Cleveland 3 12/26 - at San Francisco 24, Washington 20

CONFERENCE CHAMPIONSHIPS

1/2 - at Miami 21, Baltimore 0 1/2 - at Dallas 14, San Francisco 3

SUPER BOWL VI (NEW ORLEANS)

1/16 - Dallas 24, Miami 3

	17	70 F	INA	\L	5 1	A	TISTIC	:s	(5-6	3-1)			
	Hea	d Coach:	Lou Sabai	n AFC	West	4th	Home Stadiu	m: Mile	High St	adium			
Sept 20 W 2: Sept 27 W 11: Oct 4 W 2: Oct 11 L 2: Oct 25 L 1: Nov 1 L 2: Nov 8 L 2: Nov 15 L 1: Nov 22 W 3: Nov 29 L 2: Dec 6 L 6	6-13 6-13 3-35 4-10 4-19 3-19 1-24 9-24 31-6 1-31 0-16	Opponent at Buffalo Pittsburgh Kansas Cit at Oakland Atlanta at San Fra Washingto at San Die Oakland at New Orl at Houstor at Kansas	y ncisco n go eans		1dance 34,882 50,705 50,705 54,436 50,705 39,515 50,705 48,327 50,959 66,837 35,733 50,454		RUSHING Little Anderson Crenshaw Turner Pastrana Lynch Liske Tensi Haffner BRONCOS OPPONENTS		No. 209 83 69 29 14 20 7 4 1 436 409	Yds. 901 368 200 106 89 81 42 14 1 1802 1351	4.3 4.4 2.9 3.7 6.4 4.1 6.0 3.5 1.0 4.1 3.3	80t 27t 25 12 14 19 14 15 1 80t 65t	TD 3 4 5 2 1 1 0 0 17 7
	3-27	San Diego Cleveland	Den 217 87 112 18 3827 273.4 883 4.3 1802 128.7 4.6 4.1 2025 144.6 44/333 2358 403/183 45.4 28 5.0		50,959 51,001 Opp 199 67 118 14 3705 264.6 838 4.4 1351 96.5 409 3.3 2354 168.1 50/456 2810 79/191 50.4 6.2		RECEIVING Denson Whalen Crenshaw Little Van Heusen Haffner Anderson Masters Turner Lynch Embree BRONCOS OPPONENTS Martha Greer Gordon Thompson Wade BRONCOS BRONCOS BRONCOS OFFICE BRONCOS		No. 477 366 188 177 166 122 99 98 87 44 183 191 No. 64 32 21 166	Yds. 646 503 105 161 382 196 140 83 23 69 2358 2810 Yds. 99 20 26 65 10 220	Avg. 13.7 14.0 5.8 9.5 23.9 16.3 15.6 9.2 2.9 9.9 12.5 12.5 14.7 Avg. 16.5 5.0 8.7 32.5 10.0 13.8	Long 42 34 35 39 74 28t 37 18 11 36 20 74 63t Long 50 15 24 33 10 506	TD 2 3 3 1 1 0 0 2 2 1 1 0 0 0 0 0 0 0 0 0 0 0 0
Avg. Galin per Comp Avg. Galin per Comp Avg. Galin per Comp PUNTS/AVERAGE Had Blocked PUNT RETURNS Avg. Per Return KICKOFF RETURNS Avg. Per Return MITERCEPTIONS/RET. PENALTIES/YARDS FUMBLES/BALL LOST TOUCHDOWNS Rushing Passing Others (see individe) POINTS AFTER TOUCI FIELD GOALS Distance 1-19 2 Howfield 2/3	pletion uals) HDOWN	0-39 40-5 5/7 6,	12.9 87/42.9 0 63/556 8.8 49/1114 22.7 16/220 94/887 23/13 28 17 11 0 27 18/32 9 50+		0.2 14.7 39/44.9 0 56/416 7.4 24/544 22.7 28/213 82/802 35/16 28 7 20 1 27 23/36		OPPONENTS PUNTING VAN HEUSEN OPPONENTS PUNT RETURNS Thompson Greer Little JAQUESS BRONCOS OPPONENTS KICKOFF RETUR ANDERSON HENDROS HEN	NS	28 No. 87 89 No. 23 14 22 4 63 56	213 Yds. 3732 3998 FC Yds 1 23 4 12 3 18 5 1 13 55 16 41 Yds. 520 188 197	3 10. 3 8. 7 8. 3 3. 6 8. 6 7. Avg. 24.8 20.9 24.6	8 38 5 24 3 7 8 45 4 60 Long 39 29 30	0 B 0 TD 0 0 0 TD
SCORE BY PERIODS BRONCOS OPPONENTS TE Howfield (C Crenshaw Anderson 4 Little 3 Whalen Denson 2 Denson 4 Masters 1 Turner 2 Van Heusen 4 Haffner 1 Liske 1 Lynch 2 Washington 1 TEAM (C BRONCOS 22 OPPONENTS 22	1 44 74	2 60 93 Pa Rt 0 0 0 0 0 0 0 0 0 0 0 0 0 0 0 0 0 0	3 4 45 104 57 27/28 - 0/0 0/0 0/0 0/0 0/0 0/0 0/0 0/0 0/0 0/0 0/0 0/0 0/0	18/32 0/0 0/0 0/0 0/0 0/0 0/0 0/0 0/	Total 253 264 S PTS 0 81 18 0 12 0 12 0 12 0 6 0 6 0 6 0 6 1 2 2 253 0 264		Little Criter Turner Washington Myrtle Lynch BRONCOS OPPONENTS 'return yardage g. SACKS: P. Smi Washington 5.5, Roche 0.5, Team	ith 11.5 Myrtle 1, TOT /	6 2 1 1 1 0 49 24 lateral 5, Jacksr 3, Cunni AL 50.0	126 20 31 20 1 11 1114 544 on 10, C	21.0 10.0 31.0 20.0 1.0 22.7 22.7 22.7 6osta 9,	28 100 31 20 1 1 11 39 51 Durank	0 0 0 0 0 0 0 0 0 0 0 0 0 0 0 0 0 0 0
Liske 2 Tensi Pastrana Anderson Van Heusen Little BRONCOS 4	Att. Co 238 80 75 7 1 2 103 879	omp. 112 38 29 4 0 0 193 191	Yds. C 1340 539 420 59 0 0 2358 2810	omp.% 47.1 47.5 38.7 57.1 0.0 0.0 45.4 50.4	Yd	./Att. 5.63 6.74 5.60 8.43 0.00 0.00 5.85 7.41	Sack/Lost 28/228 6/35 8/60 1/5 0/0 1/5 44/333 50/456	77 3 1 0 0 0 11 20	TD% 2.9 3.8 1.3 0.0 0.0 0.0 2.7 5.3	11 8	1nt% 4.6 10.0 12.0 0.0 0.0 0.0 6.9 4.2	25 	Rtg. 55.3 42.7 22.5 84.8 39.6 44.5 75.0

	1970	DEF	ENSI	VF S	TATS
--	------	-----	------	------	------

	(based on unofficial press box statistics)										
		TT	UT	Α	SACKS	I-YDS	FR				
1	Jackson	88	64	24	10	0-0	0				
2	Forsberg	85	65	20	0	0-0	1				
3	P. Smith	79	59	20	11.5	0-0	0				
4	Costa	68	44	24	9	0-0	3				
5	Martha	64	41	23	0	6-99	0				
6	Greer	63	51	12	1	4-20	3				
7	Washington	48	36	12	5.5	0-0	1				
8	Duranko	47	41	6	7	0-0	0				
	Cunningham	39	23	16	1	0-0	2				
	Gordon	38	33	5	0	3-26	0				
11	Thompson	30	25	5	0	2-65	1				
12	Saimes	23	17	6	0	0-0	0				
13	Jaquess	22	18	4	0	0-0	0				
	Myrtle	22	13	9	3	0-0	1				
	Inman	16	7	9	0.5	0-0	0				
	Roche	13	10	3	0.5	0-0	0				
	Butler	10	9	1	0	0-0	0				
	Criter	8	5	3	0	0-0	1				
	Wade	7	5	2	0	1-10	0				
	Edgerson	6	5	1	0	0-0	0				
	Garrett	2	2	0	0	0-0	0				
	Barnes	1	1	0	0	0-0	0				
23	Team	0	0	0	0.5	0-0	0				
	TOTALS	779	574	205	49.5	16-220	13				

1970 GAMES STARTED

1770			
OFFENSE		DEFENSE	
QB Liske, Pete	9	DE Duranko, Pete	14
QB Pastrana, Al	3	DE Jackson, Rich	14
QB Tensi, Steve	2	DT Costa, Dave	14
RB Crenshaw, Willis	12	DT Smith, Paul	14
RB Little, Floyd	14	LB Criter, Ken	1
RB Lynch, Fran	2	LB Cunningham, Carl	14
WR Denson, Al	14	LB Forsberg, Fred	13
WR Embree, John	1	LB Inman, Jerry	1
WR Haffner, Mike	7	LB Myrtle, Chip	2
WR Van Heusen, Bill	5	LB Washington, Dave	11
TE Masters, Billy	2	CB Gordon, Cornell	14
TE Whalen, Jim	13	CB Jaquess, Pete	2
C Kaminski, Larry	14	CB Mitchell, Alvin	1
T Alexakos, Steve	1	CB Thompson, Billy	9
T Bachman, Jay	1	CB Wade, Bob	2
T Brunelli, Sam	12	S Greer, Charles	14
T Current, Mike	14	S Martha, Paul	12
G Goeddeke, George	14	S Saimes, George	2
G Schnitker, Mike	2	-	
G Young, Bob	12		

1970 COACHES

Lou Saban (Head Coach), Joe Collier (Defensive Backfield), Whitey Dovell (Offensive Line), Hunter Enis (Offensive Backfield), Stan Jones (Defensive Line), Dick MacPherson (Linebackers), Sam Rutigliano (Wide Receivers).

NDIVIDUAL PLAYER NO. Points Howfield .81 Rushing Yards Little .901 Passing Yards Liske .1,340 Passer Rating Liske .55.3 Receiptions Denson .646 Receptions Denson .646 Receptions Martha .66	AFC RANK 7 1 11 10 10 2t 4t	NFL RANK 16 4 23 22 21 10t 9t	NFL LEADER
OFFENSE NO. Points Per Game .18.1 Total Yards Per Game .273.4 Yards Per Play 4.3 Rushing Yards Per Game .128.7 Net Passing Yards Per Game .144.6	9 10 12 5 9	NFL RANK 18 18 21t 9 19	NFL LEADER .NO. San Francisco .25.1 Oakland .344.9 Oakland/St. Louis .5.3 Dallas .164.3 San Francisco .208.8
DEFENSE NO. Points Per Game 18.9 Total Yards Per Game .264.6 Yards Per Play 4.4 Rushing Yards Per Game .96.5 Net Passing Yards Per Game .168.1	AFC RANK 5 3 2t 2 8	NFL RANK 12 7 6t 3 18	NFL LEADER NO. Minnesota .10.2 Minnesota .200.2 Minnesota .3.4 Detroit .82.3 Minnesota .102.7

Pro Bowl (2): DE Rich Jackson, RB Floyd Little. All-Pro (2): DE Rich Jackson, RB Floyd Little.

1970 NFL STANDINGS

AFC EAST						
Team	W	L	Т	Pct	PF	PA
v-Baltimore	11	2	1	.846	321	234
x-Miami	10	4	0	.714	297	228
New York Jets	4	10	0	.286	255	286
Buffalo	3	10	1	.231	204	337
Boston	2	12	0	.143	149	361
AFC CENTRAL						
Team	W	L	T	Pct	PF	PA
y-Cincinnati	8	6	0	.571	312	255
Cleveland	7	7	0	.500	286	265
Pittsburgh	5	9	0	.357	210	272
Houston	3	10	1	.321	217	352
AFC WEST			_			
Team	W	L	T	Pct	PF	PA
y-Oakland	8	4	2	.667	300	293
Kansas City	7	5	2	.583	272	244
San Diego	5	6	3	.455	282	278
Denver	5	8	1	.385	253	264
NFC EAST						
Team	W	L	T	Pct	PF	PA
y-Dallas	10	4	0	.714	299	221
New York Giants	9	5	0	.643	301	270
New York Giants St. Louis	9	5	0	.643 .615	301 325	270 228
New York Giants St. Louis Washington	9 8 6	5 5 8	0 1 0	.643 .615 .429	301 325 297	270 228 314
New York Giants St. Louis	9	5	0	.643 .615	301 325	270 228
New York Giants St. Louis Washington Philadelphia	9 8 6 3	5 5 8 10	0 1 0 1	.643 .615 .429 .231	301 325 297 241	270 228 314 332
New York Giants St. Louis Washington Philadelphia NFC CENTRAL Team	9 8 6 3	5 5 8 10	0 1 0 1	.643 .615 .429 .231	301 325 297 241	270 228 314 332
New York Giants St. Louis Washington Philadelphia NFC CENTRAL Team y-Minnesota	9 8 6 3 W 12	5 5 8 10 L 2	0 1 0 1	.643 .615 .429 .231 Pct .857	301 325 297 241 PF 335	270 228 314 332 PA 143
New York Giants St. Louis Washington Philadelphia NFC CENTRAL Team y-Minnesota x-Detroit	9 8 6 3 W 12 10	5 5 8 10 L 2 4	0 1 0 1 T 0 0	.643 .615 .429 .231 Pct .857 .714	301 325 297 241 PF 335 347	270 228 314 332 PA 143 202
New York Giants St. Louis Washington Philadelphia NFC CENTRAL Team y-Minnesota x-Detroit Green Bay	9 8 6 3 W 12 10 6	5 5 8 10 L 2 4 8	0 1 0 1 T 0 0 0	.643 .615 .429 .231 Pct .857 .714 .429	301 325 297 241 PF 335 347 196	270 228 314 332 PA 143 202 293
New York Giants St. Louis Washington Philadelphia NFC CENTRAL Team y-Minnesota x-Detroit	9 8 6 3 W 12 10	5 5 8 10 L 2 4	0 1 0 1 T 0 0	.643 .615 .429 .231 Pct .857 .714	301 325 297 241 PF 335 347	270 228 314 332 PA 143 202
New York Giants St. Louis Washington Philadelphia NFC CENTRAL Team y-Minnesota x-Detroit Green Bay Chicago	9 8 6 3 W 12 10 6 6	5 5 8 10 L 2 4 8 8	0 1 0 1 1 T 0 0 0	643 615 .429 .231 Pct .857 .714 .429 .429	301 325 297 241 PF 335 347 196 256	270 228 314 332 PA 143 202 293 261
New York Giants St. Louis Washington Philadelphia NFC CENTRAL Team y-Minnesota x-Detroit Green Bay Chicago NFC WEST Team	9 8 6 3 W 12 10 6 6	5 5 8 10 L 2 4 8 8	0 1 0 1 T 0 0 0 0	.643 .615 .429 .231 Pct .857 .714 .429 .429	301 325 297 241 PF 335 347 196 256	270 228 314 332 PA 143 202 293 261
New York Giants St. Louis Washington Philadelphia NFC CENTRAL Team y-Minnesota x-Detroit Green Bay Chicago NFC WEST Team y-San Francisco	9 8 6 3 W 12 10 6 6	5 5 8 10 L 2 4 8 8	0 1 0 1 T 0 0 0 0	.643 .615 .429 .231 Pct .857 .714 .429 .429	301 325 297 241 PF 335 347 196 256	270 228 314 332 PA 143 202 293 261 PA 267
New York Giants St. Louis Washington Philadelphia NFC CENTRAL Team y-Minnesota x-Detroit Green Bay Chicago NFC WEST Team y-San Francisco Los Angeles	9 8 6 3 12 10 6 6 6	5 5 8 10 L 2 4 8 8	0 1 0 1 T 0 0 0 0	.643 .615 .429 .231 Pct .857 .714 .429 .429	301 325 297 241 PF 335 347 196 256 PF 352 325	270 228 314 332 PA 143 202 293 261 PA 267 202
New York Giants St. Louis Washington Philadelphia NFC CENTRAL Team y-Minnesota x-Detroit Green Bay Chicago NFC WEST Team y-San Francisco	9 8 6 3 W 12 10 6 6	5 5 8 10 L 2 4 8 8	0 1 0 1 T 0 0 0 0	.643 .615 .429 .231 Pct .857 .714 .429 .429	301 325 297 241 PF 335 347 196 256	270 228 314 332 PA 143 202 293 261 PA 267

x - Wild Card Qualifier; y - Division Title (NOTE - in 1970 tie games were not included in winning percentage)

DIVISIONAL PLAYOFF GAMES

12/26 - at Baltimore 17, Cincinnati 0 12/26 - at Dallas 5, Detroit 0 12/27 - at Oakland 21, Miami 14 12/27 - San Francisco 17, at Minnesota 14

CONFERENCE CHAMPIONSHIPS

1/3 - at Baltimore 27, Oakland 17 1/3 - Dallas 17, at San Francisco 10

SUPER BOWL V (MIAMI)

1/17 - Baltimore 16, Dallas 13

Head Coach: Lou Saban AFL West: 4th Home Stadium: Mile High S	HEAU COACH : LOU SAOAH	ville High Stadium
---	-------------------------------	--------------------

		He	ad Coa	ach: L	ou Sal	oan AF	LV	Vest: 4th	Home	Stadiu	ım: Mi	le High S	tadi	um			
Date W-L Sept 14 W Sept 21 W Sept 28 L Oct 5 L Oct 12 L Oct 19 W Oct 26 L Nov 29 L Nov 16 T Nov 23 L Nov 27 L Dec 7 L Dec 14 W	35-21-1 28-2 13-2 14-2 30-2 21-2 13-1 10-2 20-2 24-2 17-3 24-2 27-1	-7 19 41 26 24 23 24 -0 41 20 45 31	at Bu Kansa Oakla at Cir at Ho San I at Oa Hous at Sa	on York J Iffalo as City and ncinna buston Diego Ikland iton in Dieg nsas (ami	ti 10	Atte	43 50 40 50 49 27 45 45 54 45 34 48 25	,482 ,583 ,302 ,564 ,511 ,920 ,511 ,416 ,002 ,664 ,773 ,332	RUSHINI Little Lynch Quayle Smiley Tensi Liske Williams Denson Burnett Jones BRONCO OPPONE	S NTS		No. 146 96 57 56 12 10 10 1 5 1 394 436		Yds. 729 407 183 166 63 50 18 9 9 3 1637 1709 Yds.	5.0 4.2 3.2 3.0 5.3 5.0 1.8 9.0 1.8 3.0 4.2 3.9	48t 54 17 266 177 199 88 99 55 33 544 43t	TD 6 2 0 3 0 0 1 0 0 12 15
TEAM STATISTICS TOTAL FIRST DOV Rushing Passing Penalty TOTAL NET YARD: Avg. Per Game Total Plays Avg. Per Play NET YARDS RUSH Avg. Per Game Total Rushes Avg. Per Rush NET YARDS PASS Avg. Per Game	S WNS S	Ib	Cincil	nnati	24 8 13 2 416 297. 84 4. 163 39 4. 252 180.	3 7 0 6 1 2 1 9 7 7 9 4 4 2	3	0pp 95 151 30 4641 31.5 95.1 1709 22.1 436 3.9 2932 09.4	RECEIVII Denson Haffner Embree Little Quayle Beer Pivec Lynch Williams Smiley Buckmar Van Heus Pastrana BRONCO OPPONE	i Gen S		NO. 533 29 19 11 9 9 5 5 4 4 1 192 223	:	905. 809 563 469 218 167 200 117 86 56 23 48 64 1 2835 3295	Avg. 15.3 16.1 16.2 11.5 15.2 22.2 13.0 9.6 11.2 4.6 12.0 31.3 15.0 14.8	62t 46 79t 67t 71 48 18 19 14 17t 20 36 15 79t	10 5 5 1 0 0 0 0 1 1 0 23 19
Avg. Fer daime Sacked/Yards L. Att./Completion Pct. Had Intercepted Touchdowns Avg. Gain per A Avg. Gain per C PUNTS/AVERAGE Had Blocked PUNT RETURNS Avg. Per Return	s I Ittemp ompl				44/31 403/19 47. 2 2 6. 13. 72/40.	1 2 6 3 3 3 1 1 1 1	45, 437, 71/	/363 /223 51.0 14 19 6.7 13.1 '43.1 0 /246 7.0	INTERCE Thompso Burrell Cavness Huard Greer Cunningl Hollomoo BRONCO OPPONE	nam n S	3	No. 3 2 2 2 2 2 1 14 23		92 65 30 18 13 10 0 228 421	Avg. 30.7 32.5 15.0 9.0 6.5 5.0 0.0 16.3 18.3	57t 38t 29 18 13 5 0 57t 66	TD 1 1 0 0 0 0 2 4
KICKOFF RETURN AVg. Per Return INTERCEPTIONS/F PENALTIES/YARD FUMBLES/BALL L' TOUCHDOWNS	S N RET. S				56/132 23. 14/22 79/73 15/	3 6 8 8	23	/471 22.4 /421 /901 4/14 40	PUNTINO Van Heus Hollomos BRONCO OPPONE	sen 1 S		No. 25 47 72 71		Yds. 1021 1868 2889 3059	Avg. 40.8 39.7 40.1 43.1	61 57 61 98	B 0 1 1 0
Rushing Passing Others (Safety) PAT (Kicking) PAT (Passing) PAT (Rushing) FIELD GOALS					1:	2 3 2 7 0		15 19 6 8/39 0/1 0/0 2/32	PUNT RE Thompso Little Burrell Greer BRONCO OPPONE	on S		No. 25 6 5 1 37 35	FC 5 2 2 0 9 20	Yds. 288 70 56 36 450 246	11. 11. 11. 36. 12.	7 52 2 42 0 36 2 52	TD 0 0 0 0 0 0
SCORE BY PERIOD BRONCOS OPPONENTS SCORING Howfield Denson Little Haffner Embree Smiley Lynch	TD 0 10 7 5 4 2	1 72 67 Ru 0 0 6 0 0 3 2	2 89 86 Pa 0 10 15 5 1 0	6 8 Rt		FG 13/29 0/0 0/0 0/0 0/0 0/0 0/0 0/0	-	75 60 42 30 30 24 12 6	KICKOFF Thompso Williams Burrell Little Criter Barnes Hollomon Myrtle BRONCO OPPONE	on n S	RNS	No. 18 23 6 3 3 1 1 1 56 21		Yds. 513 574 108 81 31 16 0 0 1323 471	Avg. 28.5 25.0 18.0 27.0 10.3 16.0 0.0 23.6 22.4	63 38 30 30 14 16 — 63 53t	TD 0 0 0 0 0 0 0 0 0 0 0
Thompson Burrell Buckman Williams BRONCOS OPPONENTS	1 1 1 37 40	0 0 1 12 15	0 1 0 23 19	1 0 0 2	0/0 0/0 0/0 0/0 36/37 38/39	0/0 0/0 0/0 0/0 13/29 22/32	0 0 0	6 6 297 344				Costa 11. ch 2, Myr					
PASSING Tensi Liske Little BRONCOS OPPONENTS	Att. 286 115 403 437	3	31 61 0 192 223	1	Yds. 1990 845 0 2835 3295	Comp.% 45.8 53.0 0.0 47.6 51.0		Yd./Att 6.9 7.3 0.0 7.0 7.5	6 29/ 5 15/ 0 44 /	Lost 208 103 0/0 311	TD 14 9 0 23 19	TD% 4.9 7.8 0.0 5.7 4.3	Ir 1 1 2 1	2 1 0 3	4.2 9.6 0.0 5.7 3.2	79t 71 — 79t 86t	Rtg. 68.1 63.4 39.6 66.3 77.2

OFFENSE	— DEFENSE —
SE Denson, Al	LE Jackson, Rich
SE Haffner, Mike	LT Smith, Paul
LT Brunelli, Sam	LT Inman, Jerry
LG Goeddeke, George	RT Costa, Dave
C Kaminski, Larry	RE Duranko, Pete
RG Young, Bob	LLB Cunningham, Carl
RT Current, Mike	MLB Huard, John
TE Beer, Tom	RLB Myrtle, Chip
TE Pivec, Dave	LC Cavness, Grady
WR Embree, John	RC Thompson, Billy
QB Tensi, Steve	FS Jaquess, Pete
QB Liske, Peter	FS Burrell, George
HB Little, Floyd	SS Greer, Charles
HB Quayle, Frank	
FB Lynch, Fran	
FB Smiley. Tom	

Lou Saban (Head Coach), Joe Collier (Defensive Backfield), Whitey Dovell (Offensive Line), Hunter Enis (Offensive Backfield), Stan Jones (Defensive Line), Dick MacPherson (Linebackers), Sam Rutigliano (Wide Receivers).

1969 LEADERS / RANKINGS AFL

		ALL	
INDIVIDUAL	PLAYERNO.	RANK	AFL LEADERNO.
Points	Howfield	8	Turner (NYJ)
Rushing Yards	Little	5	Post (SD)873
Passing Yards	Tensi 1,990	6	Lamonica (OAK)3,302
Passer Rating	Tensi	4	Cook (CIN)
Receiving Yards	Denson809	7	Wells (OAK)1,260
Receptions	Denson53	3	Alworth (SD) 64
Interceptions	Thompson3	28t	Thomas (KC) 9
		AFL	
OFFENSE	NO.	RANK	AFL LEADERNO.
Points Per Game	21.2	4	Oakland26.9
Total Yards Per G	iame	6	Oakland
Yards Per Play .		5	Oakland
Rushing Yards P	er Game116.9	6	Kansas City158.6
Net Passing Yard	s Per Game180.3	5	Oakland233.6
		AFL	
DEFENSE	NO.	RANK	AFL LEADERNO.
Points Per Game	24.6	8	Kansas City12.6
Total Yards Per G	iame	8	Kansas City225.9
Yards Per Play .		6	Kansas City4.0
		-	V 0'+
Rushing Yards P	er Game	7	Kansas City77.9

All-Pro (2): DE Rich Jackson (second team), RB Floyd Little (first team). AP All-AFL (2): DE Rich Jackson, RB Floyd Little. AFL All-Star Game (6): DT Dave Costa, T Mike Current, WR Al Denson, G George Goeddeke, DE Rich Jackson, RB Floyd Little.

AFL EAST Team y-New York Jets x-Houston Boston Buffalo Miami	W 10 6 4 4 3	L 4 6 10 10	T 0 2 0 0	Pct .714 .500 .286 .286 .231	PF 353 278 266 230 233	PA 269 279 316 359 332
AFL WEST Team y-Oakland x-Kansas City San Diego Denver Cincinnati	W 12 11 8 5 4	L 1 3 6 8 9	T 1 0 0 1	Pct .923 .786 .571 .385 .308	PF 377 359 288 297 280	PA 242 177 276 344 367

x - Made Playoffs; y - Division Title

DIVISIONAL PLAYOFF GAMES

12/20 - Kansas City 13, at New York Jets 6 12/21 - at Oakland 56, Houston 7

AFL CHAMPIONSHIP

1/4 - Kansas City 17, at Oakland 7

1969 NFL STANDINGS

EAST-CAPITOL -						
Team	w	L	Т	Pct	PF	PA
v-Dallas	11	2	1	.846	369	223
Washington	7	5	2	.583	307	319
New Orleans	5	9	0	.357	311	393
Philadelphia	4	9	1	.308	279	377
EAST-CENTURY						
Team	W	L	T	Pct	PF	PA
y-Cleveland	10	3	1	.769	351	300
New York Giants	6	8	0	.429	264	298
St. Louis	4	9	1	.308	314	389
Pittsburgh	1	13	0	.071	218	404
WEST-CENTRAL						
Team	W	L	T	Pct	PF	PA
y-Minnesota	12	2	0	.857	379	133
Detroit	9	4	1	.692	259	188
Green Bay	8	6	0	.571	269	221
Chicago	1	13	0	.071	210	339
WEST-COASTAL-						
Team	W	L	T	Pct	PF	PA
y-Los Angeles	11	3	0	.786	320	243
Baltimore	8	5	1	.615	279	268
Atlanta	6	8	0	.429	276	268
San Francisco	4	8	2	.333	277	319

y – Division Title

CONFERENCE CHAMPIONSHIPS

12/27 - at Minnesota 23, Los Angeles 20 12/28 - Cleveland 38, at Dallas 14

NFL CHAMPIONSHIP

1/4 - at Minnesota 27, Cleveland 7

SUPER BOWL IV (NEW ORLEANS)

1/11 - Kansas City (AFL) 23, Minnesota (NFL) 7

Head Coach: Lou Saban AFL West: 4th Home Stadius	n: Mile High Stadium	
--	----------------------	--

	He	ad Coach:	Lou Saban	AFL West:	4th Home	Stadium	: Mile High	Stad	ium			
Sept 15	-24 -34 -32 -0-7 -13 -55 -14 -43 -32 -47 -33	opponent at Cincinna at Kansas (Boston Cincinnati at New Yor at San Dieg Miami at Boston Oakland at Houston Buffalo San Diego at Oakland Kansas Cith	City k Jets go	Attendance 25,049 45,821 37,024 41,257 62,052 42,953 44,115 18,304 50,002 36,075 35,142 35,312 47,754 38,463	RUSHING Leclair Moore Lindsey Van Heuse Haffner Tensi Jones DiVito BRONCOS OPPONEN RECEIVIN Crabtree Denson	en TS	4 4 N	0. 12 4 4 1 2 6 1 1 1 1 57 0. 35	Yds. 40 22 17 6 2 2 -1 -1 1614 1861 Yds. 601 586	Avg. 3.3 5.5 4.3 6.0 1.0 0.3 -1.0 -1.0 4.1 Avg. 17.2 17.2	Long 12 10 7 6 1 2 -1 -1 t55 t65 Long 72t 44t	TD 00 00 00 00 01 11 20 TD
TEAM STATISTICS TOTAL FIRST DOWNS Rushing Passing Penalty TOTAL NET YARDS Avg. Per Game Total Plays Avg. Per Play NET YARDS RUSHING Avg. Per Game Total Rushes Avg. Per Rush NET YARDS PASSING Avg. Per Game	-30	Kansas Gir	Den 217 75 124 18 3971 283.6 889 4.5 1614 115.3 411 3.9 2357 168.4	Opp 251 94 145 12 5024 388.9 917 5.5 1861 132.9 457 4.1 3163 225.9	Beer Van Heuse Little Jones Haffner McCarthy Ford Lynch Moore Lamb Erwin Myrtle Washingto BRONCOS OPPONEN	on ; TS	1 2	20 19 19 13 12 7 6 4 3 3 2 1 1 79	276 353 331 190 232 69 40 52 35 10 21 18 2826 3419	13.8 18.6 17.4 14.6 19.3 9.9 6.7 13.0 11.7 3.3 10.5 18.0 12.0 15.8	31 50t 66t 60t 52 40t 12 22 16 — 17 18 12 72t 94t	11 22 11 22 00 00 00 00 20 20
Sačked/Vards Lost Att./Completions Completion Pct. Had Intercepted PUNTS/AVETAGE HAD Blocked PUNT RETURNS Avg. Per Return KICKOFF RETURNS Avg. Per Return INTERCEPTIONS/RET. PENALTIES/VARDS FUMBLES/BALL LOST TOUCHDOWNS			51/469 427/179 41.9 27 96/42.7 1 38/332 60/1361 22.7 20/165 73/772 28/13 32	31/256 429/217 50.6 20 76/43.0 1 46/282 6.1 29/704 24.3 27/328 64/750 24/12 48	JAQUESS Greer Oberg Huard Garrett Hollomon Forsberg Cunningha Lentz BRONCOS OPPONEN PUNTING	am		0. 5 4 3 2 2 1 1 1 20 27	Yds. 64 18 17 35 6 16 6 3 0 165 328 Yds.	12.8 4.5 5.6 17.5 3.0 16.0 6.0 0.0 8.3 12.1	28 14 16 26 6 16 6 28 28 Long	TD 0 0 0 0 0 0 0
Rushing Passing Others (Ret.) Others (Safety) PAT (Kicking) PAT (Passing) PAT (Rushing) FIELD GOALS			11 20 1 1 31/31 0/1 0/0 10/23	20 25 3 2 47/47 1/1 0/0 21/34	Van Heuse DiVito BRONCOS OPPONEN PUNT RET Little Greer Luke	TS		96 76 FC 5	3853 242 4095 3271 Yds.	43.8 30.2 42.7 43.0 Avg. 10.9 5.9 4.3	68 47 68 87 Long 67 12	
SCORING TD Howfield 0 Crabtree 5 Little 5 Denson 5 Lynch 4 Briscoe 3	Ru 0 0 3 0 4 3	Pa Rt 0 0 5 0 1 1 5 0 0 0 0 0	0/0 0/0 0/0 0/0 0/0 0/0	FG S PTS 9/18 0 57 0/0 0 30 0/0 0 30 0/0 0 30 0/0 0 24 0/0 0 18	Jaquess Hollomon Van Heuse BRONCOS OPPONEN KICKOFF	TS	2 0 0 38 46	7 2 1 17 —	5 0 0	2.5 0.0 0.0 8.7 6.1 Avg.	5 0 0 67 —	0 0 1 —
Van Heusen 3 Jones 2 McCarthy 2 Haffner 1 Beer 1 Ford 1 Humphreys 0 Myrtle 0 BRONCOS 32 OPPONENTS 48	0 0 0 0 1 0 0 11 20	3 0 2 0 1 0 1 0 0 0 0 0 20 1 25 3	0/0 0/0 0/0 0/0 0/0 0/0 0/0 1/1 31/31 1 47/47 2	0/0 0 18 0/0 0 12 0/0 0 12 0/0 0 6 0/0 0 6 0/0 0 6 1/5 0 4 0/0 1 2 0/23 1 255 1/34 0 404	Little Hollomon Stokes Moore Garrett Lindsey Erwin Greer Luke Forsberg			26 7 5 4 3 3 3 2 2	649 194 106 74 77 72 55 41 34	25.0 27.7 21.2 18.5 25.7 24.0 18.3 20.5 17.0 8.0	89 67 30 28 30 29 25 32 20	
RUSHING Little Briscoe Lynch Ford McCarthy Erwin Lamb		24 7	34 3.7 08 7.5 21 3.3	Long TD 55t 3 34 3 19 4 23 1 12 0 9 0 17 0	Crabtree Dickey Jaquess BRONCOS OPPONEN SACKS: R. QB Fell 1,	TS . Jackson ¹		1 1 60 29 6.5, Du	30 13 0 1361 704 Iranko 6,	30.0 13.0 0.0 22.7 24.3 Inman 3	30 13 0 89 —	0 0 0 0 h 1.5
PASSING Briscoe Tensi LeClair McCormick Haffner DiVito Lynch Little BRONCOS OPPONENTS	Att. 224 119 54 19 1 6 2 2 427 429	Comp. 93 48 27 8 1 1 1 0 179 217	Yds. 1589 709 401 89 18 16 4 0 2826 3419	Comp.% 41.5 40.3 50.0 42.1 100.0 16.6 50.0 0.0 41.9 50.6	Yd./Att. 7.09 5.96 7.43 4.68 18.00 2.67 2.00 0.00 6.62 7.97	TD 14 5 1 0 0 0 20 25	TD% 6.3 4.2 1.9 0.0 0.0 0.0 4.7 5.8	Int 13 8 5 1 0 0 0 27 20	1nt% 5.8 6.7 9.3 5.3 0.0 0.0 0.0 0.0 6.3 4.7	6 7 5 1 1 1	.G 6t 2t 50 18 8 8 6 4 — 2t	Rtg. 62.9 46.5 42.3 34.8 39.6 56.3 39.6 53.9

1968 PRIMARY STARTERS

DEFENSE
DELENOE
LE Duranko, Pete
LE Smith, Paul
LT Inman, Jerry
LT Mirich, Rex
RT Costa, Dave
RE Jackson, Rich
LLB Cunningham, Carl
MLB Huard, John
RLB Forsberg, Fred
RLB Myrtle, Chip
LC Greer, Charlie
RC Garrett, Drake
FS Lentz, Jack
SS Jaquess, Pete

Lou Saban (Head Coach), Whitey Dovell (Offensive Line), Hunter Enis (Offensive Backfield), Stan Jones (Defensive Line), Dick MacPherson (Defensive Backfield), Sam Rutigliano (Wide Receivers).

1968 LEADERS / RANKINGS AFL

RANK

AFL LEADERNO.

New York Jets240.2

New York Jets85.4

INDIVIDUAL

PLAYER

Yards Per Play5.5

Rushing Yards Per Game132.9

Net Passing Yards Per Game225.9

Howfield 57 Turner (NYJ) 145 Kelly (CIN)1,239 Passing Yards Briscoe 1,589 Hadl (SD) 3,473 Dawson (KC)98.6 Receiving Yards Crabtree 601 Alworth (SD)1.312 15 Alworth (SD) 68 Grayson (OAK)10 Interceptions Jaquess5 AFL AFL LEADERNO. OFFENSENO. RANK 7 Oakland32.4 Oakland406.9 Oakland5.9 Kansas City159.1 Net Passing Yards Per Game168.4 San Diego258.8 DEFENSENO. AFL LEADERNO. RANK Points Per Game28.9 Kansas City12.1 9

7

10

AP All-AFL (1): DE Rich Jackson. AFL All-Star Game (3): DT Dave Costa, DE Rich Jackson, RB Floyd Little.

AFL EAST -			_	_		_
Team	W	L	T	Pct	PF	P/
y-New York Jets	11	3	0	.786	419	28
Houston	7	7	0	.500	303	24
Miami	5	8	1	.385	276	35
Boston	4	10	0	.286	229	40
Buffalo	1	12	1	.077	199	36
AFL WEST -						
Team	W	L	T	Pct	PF	P
x-Kansas City	12	2	0	.857	371	17
x-Oakland	12	2	0	.857	453	23
San Diego	9	5	0	.643	382	31
Denver	5	9	Ó	.357	255	40

x - Made Playoffs; y - Division Title **WESTERN DIVISIONAL PLAYOFF GAME**

12/22 - at Oakland 41, Kansas City 6

AFL CHAMPIONSHIP

12/29 - at New York Jets 27, Oakland 23

1040	NIEL	CTA	NITSIR	JCC

1968	NFL	_ 5	TA	NDIL	1G5	
EAST-CAPITOL						
Team	W	L	T	Pct	PF	PA
y-Dallas	12	2 7	0	.857	431	186
New York Giants	7		0	.500	294	325
Washington	5	9	0	.357	249	358
Philadelphia	2	12	0	.143	202	351
EAST-CENTURY						
Team	W	L	T	Pct	PF	PA
y-Cleveland	10	4	0	.714	394	273
St. Louis	9	4	1	.692	325	289
New Orleans	4	9	1	.308	246	327
Pittsburgh	2	11	1	.154	244	397
WEST-CENTRAL						
Team	W	L	T	Pct	PF	PA
y-Minnesota	8	6	0	.571	282	242
Chicago	7	7	0	.500	250	333
Green Bay	6	7	1	.462	281	227
Detroit	4	8	2	.333	207	241
WEST-COASTAL						
Team	W	L	Т	Pct	PF	PA
y-Baltimore	13	1	0	.929	402	144
Los Angeles	10	3	1	.769	312	200
San Francisco	7	6	1	.538	303	310
Atlanta	2	12	0	.143	170	389
		y – Di	vision Titl	le		

CONFERENCE CHAMPIONSHIPS

12/21 - at Cleveland 31, Dallas 20 12/22 - at Baltimore 24, Minnesota 14

NFL CHAMPIONSHIP

12/29 - Baltimore 34, at Cleveland 0

SUPER BOWL III (MIAMI)

1/12 - New York Jets (AFL) 16, Baltimore (NFL) 7

Hood Cooch: Lou Cohon	AEL Woot: 4th	Home Stadium: Bears Stadium
HEAD CONCULT ON SHORD	AFL West: 4111	nume Stautum: Bears Stautum

		lead Co	oach	: Lou S	aban	AFL	. Wes	t: 4th	Hom	e Stadiu	m: Bea	ars	Stadiu	ım			
Sept 3 W 2 Sept 10 L 2 Sept 17 L 2 Sept 24 L 2 Oct 1 L 1 Oct 22 L 2 Nov 22 L 2 Nov 5 L 1 Nov 12 L 1 Nov 19 W 2 Nov 23 L 2 Dec 3 W 3	6-21 0-51 1-35 4-38 6-10 6-17 1-38 9-52 7-21 8-20 0-24 3-24 4-38	Oppor Bostor at Oak at Mia New Y at Hou Buffald San D at Kan Oaklar Houst at Buff at San at New Kansa	n kland Imi York Juston O iego isas (nd on falo v Yor	City go k Jets	At	25 29 35 21 35 34 44 29 30 30 34 61	,488 ,423 ,381 ,365 ,798 ,188 ,464 ,002 ,043 ,392 ,891 ,586 ,615 ,660	Lit Mi Ha Gil Ly Le Cr. Gla Sc De BF	JSHING tle tchell ckey tyes christ nch Clair nsi abtree acken ssese arpitto enson BONCOS PPONEN			1	No. 130 82 73 85 10 2 8 24 2 1 1 1 1 120	Yds. 381 308 263 255 21 7 6 4 2 10 5 -2 1265 2076	Avg. 2.9 3.8 3.6 3.0 2.1 3.5 0.8 0.2 1.0 10.0 5.0 5.0 -2.0 3.0 4.7	Long 14 35 20 18 6 7 10 13 6 10 5 -2 35 65	TD 1 0 4 4 4 0 0 0 0 0 0 0 0 0 0 10 21
TEAM STATISTICS TOTAL FIRST DOWN Rushing Passing Penalty TOTAL NET YARDS Avg. Per Game Total Plays Avg. Per Play NET YARDS RUSHIN Avg. Per Game Total Rushes Avg. Per Rush NET YARDS PASSIN Avg. Per Game	IG			Der 172 65 91 16 2947 210.5 852 3.5 1265 90.4 420 3.6 1682 120.1	5 5 5 5 5 5 5 5 5 5 5 5 5 5 5 5 5 5 5 5	3 1	Opp 276 115 143 18 5201 71.5 921 5.6 2076 48.3 444 4.7 3125	De Cr. Ha Be Lit WI Hii Sv Sc Gil		i.		1	No. 46 46 13 11 7 5 7 7 6 1 1 150	Yds. 899 716 125 155 11 87 36 15 136 14 -4 2190 3289	Avg. 19.5 15.6 9.6 14.1 1.6 17.4 5.1 22.7 14.0 -4.0 14.6 15.3	Long 68t 76t 24 29 15 40 22t 15 48 14 0 76t	TD 11 5 0 0 0 0 11 0 0 17 27
Sacked/Yards Los Att./Completions Completion Pct Had Intercepted PUNTS/AVERAGE Had Blocked PUNT RETURNS Avg. Per Return KICKOFF RETURNS Avg. Per Return MITERCEPTIONS/RE PENALTIES/YARDS FUMBLES/BALL LOS FUMBLES/BALL LOS FUNC	Т.		120.1 58/508 374/150 40.1 18 105/44.9 1 27/357 13.2 60/1518 25.3 28/413 48/512 30/12		333333333333333333333333333333333333333	18/164 459/214 46.6 28 65/41.5 1 61/718 11.8 42/1046 24.9 18/262 58/628 23/13 52		Se Wi Le Wi Sy Hu Rii Ca Cu My	TERCEP Illers ilson ntz right kes iard chter ssese mningha rtle BONCOS PONEN	am		ı	No. 7 4 4 4 2 2 1 1 1 28 18	Yds. 78 153 72 22 29 12 6 24 16 1 413 262	Avg. 11.1 38.3 18.0 5.5 14.5 6.0 3.0 24.0 16.0 1.0 14.8 14.6	47 70 47 8 29 9 6 24 16 1 70	TD 1 2 0 0 0 0 0 0 0 0 3 2
Rushing Passing Others PAT (Kicking)				10 17 2 28/30) 7 !)	4	21 27 4 8/49	Sc OF	INTING arpitto PPONEN			1	No. 105 65	Yds. 4713 2699	Avg. 44.9 41.5	73 60	1 1
		Pa 11 0 1	Rt 0 0 0 0	1/1 0/0 12/27 PAT 0/0 18/19 0/0)		1/2 1/1 5/31 PTS 66 39 30	Lit Se Ca Cr Hu BF	INT RET tle llers ssese abtree lard RONCOS	S		16 4 3 2 1 27	FC 6 0 7 0 0 13	Yds. 270 24 14 24 19 357 718	Avg. 16.9 6.0 4.7 12.0 19.0 13.2 11.8	72 17 9 21 19 72	1 0 0 0 0 1
Crabtree Hayes Little Wilson Kroner Duncan Sellers LeClair LeClerc Jackson	5 0 4 4 2 1 2 0 0 0 0 0 1 1 1 1 0 0 0 0 0 0 0 0 0 0 0	5 0 0 0 0 0 0 0 0 0 0 0 0 0 7 7	0 0 1 2 0 0 0 1 0 0 0 0 4 4	0/0 0/0 0/0 0/0 5/6 3/3 0/0 0/0 2/2 0/0 0/0 28/30 48/49	0/0 0/0 0/0 0/0 2/2 2/5 0/0 0/0 1/6 0/0 12/28 15/31	0 0 0 0 0 0 0 0 1 1 2	30 26 12 12 11 9 6 6 5 2 2 256 409	Lit Mi Se Wi Ha Ly Cr Ca Be BF OF	ttle tchell llers ilson lyes nch abtree ssese er BONCOS	ITS			No. 35 8 6 4 3 1 1 1 60 42	Yds. 942 164 120 106 104 27 26 19 10 1518 1046	Avg. 26.9 20.5 20.0 26.5 34.7 27.0 26.0 19.0 10.0 25.3 24.9	Long 60 32 32 37 39 27 26 19 10 60	TD 0 0 0 0 0 0 0 0 0 0 1
										R. Jackso , Duranko							
PASSING Tensi LeClair Glacken BRONCOS OPPONENTS	Att. 325 45 4 374 459	1	ip. 31 19 0 50 14	Yds 191 27 219 328	5 5 0 0	4 4	0.3 2.2 0.0 0.1 6.6	6. 0. 5 .	89 11 00 86 17	TD 16 1 0 17 27	TD% 4.9 6.1 0.0 4.5 5.9		Int 17 1 0 18 28	5.2 2.2 0.0 4.8 6.1	7 2	. G 6t 48 0 6t 79	Rtg. 54.8 60.9 39.6 55.0 65.0

392

1967 PRIMARY STARTERS

OFFENSE -	- DEFENSE -
SE Crabtree, Eric	LE Mirich, Rex
LT Brunelli, Sam	LT Inman, Jerry
LG Goeddeke, George	RT Costa, Dave
C Kaminski, Larry	RE Jackson, Rich
RG Mattson, Pat	LLB Cunningham, Carl
RT Cichowski, Tom	MLB Huard, John
TE Beer, Tom	MLB Duranko, Pete
FL Denson, Al	RLB Myrtle, Chip
QB Tensi, Steve	RLB Richter, Frank
HB Little, Floyd	LC Sellers, Goldie
HB Mitchell, Charlie	RC Wilson, Nemiah
FB Hickey, Bo	FS Lentz, Jack
FB Hayes, Wendell	SS Jaquess, Pete
	SS Cassese, Tom

1967 COACHES

Lou Saban (Head Coach), Whitey Dovell (Offensive Line), Hunter Enis (Offensive Backfield), Stan Jones (Defensive Line), Dick MacPherson (Linebackers), Sam Rutigliano (Wide Receivers).

1967 LEADERS / RANKINGS

.,, 0,, =		- /	
		AFL	
INDIVIDUAL	PLAYER NO.	RANK	AFL LEADERNO
Points	Denson66	10	Blanda (OAK)116
Rushing Yards	Little	13	Nance (BOS)1,216
Passing Yards	Tensi 1,915	8	Namath (NYJ)4,007
Passer Rating	Tensi	7	Dawson (KC) 83.7
Receiving Yards	Denson899	6	Maynard (NYJ1,434
Receptions	Crabtree/Denson46	8t	Sauer (NYJ)75
Interceptions	Sellers	5t	Three Players10
		AFL	
OFFENSE	NO.	RANK	AFL LEADERNO
Points Per Game	18.3	7	Oakland
Total Yards Per G	ame	9	New York Jets 368.
Yards Per Play .		9	San Diego5.8
Rushing Yards P	er Game90.4	9	Houston
Net Passing Yard	s Per Game120.1	8	New York Jets 274.6
		AFL	
DEFENSE		RANK	AFL LEADERNO
Points Per Game	29.2	9	Houston
Total Yards Per G	ame	9	Oakland235.
Yards Per Play .		8	Oakland3.8
Rushing Yards P	er Game	8	Oakland80.
Net Passing Yard	s Per Game223.2	8	Buffalo

AFL All-Star Game (4): DT Dave Costa, WR Al Denson, C Larry Kaminski, CB Nemiah Wilson.

1967	AFL	. s	TAI	NDIN	IGS	
AFL EAST						
Team	W	L	T	Pct	PF	PA
y-Houston	9	4	1	.692	258	199
New York Jets	8	5	1	.615	371	329
Buffalo	4	10	0	.286	237	285
Miami	4	10	0	.286	219	407
Boston	3	10	1	.231	280	389
AFL WEST						
Team	W	L	T	Pct	PF	PA
y-Oakland	13	1	0	.929	468	233
Kansas City	9	5	0	.643	408	254
San Diego	8	5	1	.615	360	352
Denver	3	11	0	.214	256	409

y – Division Title

AFL CHAMPIONSHIP

12/31 - at Oakland 40, Houston 7

1967 1	NFL	<u>.</u> 5	TAI	NDIN	IGS_	
EAST-CAPITOL	Ť			Ť		
Team	W	L	Т	Pct	PF	PA
y-Dallas	9	5	0	.643	342	268
Philadelphia	6	7	ĭ	.462	351	409
Washington	5	6	3	.455	347	353
New Orleans	3	11	0	.214	233	379
EAST-CENTURY						
Team	W	L	T	Pct	PF	PA
y-Cleveland	9	5	0	.643	334	297
New York Giants	7	7	0	.500	369	379
St. Louis	6	7	1	.462	333	356
Pittsburgh	4	9	1	.308	281	320
WEST-CENTRAL						
Team	W	L	T	Pct	PF	PA
y-Green Bay	9	4	1	.692	332	209
Chicago	7	6	1	.538	239	218
Detroit	5	7	2	.417	260	259
Minnesota	3	8	3	.273	233	294
WEST-COASTAL						
Team	W	L	T	Pct	PF	PA
y-Los Angeles	11	1	2	.917	398	196
Baltimore	11	1		.917	394	198
San Francisco	7	7	0	.500	273	337
Atlanta	1	12	1	.077	175	422
		y – Di	vision Titl	е		

CONFERENCE CHAMPIONSHIPS

12/23 - at Green Bay 28, Los Angeles 7 12/24 - at Dallas 52, Cleveland 14

NFL CHAMPIONSHIP

12/31 - at Green Bay 21, Dallas 17

SUPER BOWL II (MIAMI)

1/14 - Green Bay (NFL) 33, Oakland (AFL) 14

_			- 12	700) <u>T</u>	- 112	AL		FATIS	116	:s_	(4-1	U) _		_	
	He	ad Co	ach:	Mac S	peed	ie (2) / I	Ray Ma	lavasi (12	AFL We	st : 4th	Home S	tadium	: Bears :	Stadium		
ate ept 3	W-L L		45		onent ousto	1	Att	endance 30,156	RUSHINI Hayes	3		No. 105	Yds . 417	Avg. 4.0	Long 56	TD 1
ept 18	Ļ	10-		Bosto				25,337	Haynes			129	304	2.4	20	2
ept 25	L		16		York	Jets		29,878	Mitchell			70	199	2.8	21	(
ct 2 ct 8	W	40- 10-		Hous	insas	City		27,203 33,929	Scarpitto Lester			4 34	110 84	27.5 2.5	63 10	1
ct 16	Ĺ		3 <i>1</i> 24	at Mi		Gity		23,393	Choboiar	1		21	45	2.1	12	2
t 23	Ĺ	10-			as Ci	V		26,196	Slaughte			1	10	10.0	10	(
ct 30	L	17-			n Die			25,819	Kellogg			6	3	0.5	5	(
ov 6	W	17-		at Bo				18,154	McCorm	ick		4	2	0.5	3 5	
ov 20	L		17	Oakla				26,703	Glacken BRONCO	c		2 376	-1 1173	-0.5 3.1	63	
ov 27 ec 4	W	20- 17		Mian	Diego			24,860 32,592	OPPONE			441	2029	4.6	61	1
ec 11	L	10-			ıkland			31,765								
ec 18	Ĺ	21-		at Bu				40,538	RECEIVII Haynes	NG		No. 46	Yds . 480	Avg. 10.4	Long 52	TI
AM STA	TISTIC					Der		Орр	Denson			36	725	20.1	65	
TAL FIF						17		251	Taylor			35	448	12.8	32	
Rushin		VVIVO				6-		101	Scarpitto			21	335	16.0	62	
Passing						95		122	Mitchell			14	239	17.1	79	
Penalty						14	1	28	Hayes Lester			8 2	49 26	6.1 13.0	29 21	
TAL NE						3168		4544	Crabtree			1	38	38.0	38	
Avg. Pe		е				226.3		324.6	Franci			i	8	8.0	8	
Total Pl						815		871	Kellogg			i	5	5.0	5	
Avg. Pe		סואום				3.9		5.2	Wright			1	-2	-2.0	-2	
T YARD Avg. Pe						1173 83.8		2029 144.9	BRONCO			166	2351	14.2	79	1
Total Ri		5				376		441	OPPONE	NTS		192	2819	14.7	79	2
	r Rush					3.		4.6	INTERCE	PTIONS		No.	Yds.	Avg.	Long	Т
T YARD						1998		2515	Brown			3	37	12.3	31	
Avg. Pe						142.5		179.6	Sellers			3	24	8.0	24	
Sacked						37/356 402/166		33/304 396/192	Matsos			2	10	5.0	5	
Att./Cor Comple						402/100		48.5	Hopkins Wright			1	9 15	4.5 15.0	9 15	
Had Int						30		13	Bramlett			i	12	12.0	12t	
JNTS/A\						77/45.2		60/42.7	Wilson			i	2	2.0	2	
Had Blo								0	BRONCO	S		13	109	8.4	31	
NT RET						26/235		38/296	OPPONE	NTS		30	545	18.2	_	
Avg. Pe						9.0		7.8	PUNTING			No.	Yds.	Ava	Long	
CKOFF F						58/1558		43/1000	Scarpitto			76	3480	Avg. 45.8	70	
Avg. Pe TERCEF						26.9 13/109		23.3 30/545	BRONCO			77	2878	45.2	70	
NALTIE						66/773		75/571	OPPONE			60	2564	42.7	68	
MBLES						36/17		35/18	DUNT DE	TUDNO			V.1.			_
UCHDO						22		47	PUNT RE Haynes	TURNS		No. 10	Yds . 119	Avg. 11.9	Long 42	Т
Rushing						(17	Scott			7	56	8.0	21	
Passing)					12		26	Sellers			6	49	8.2	17	
Others						20.00		4	Wilson			2	10	5.0	10	
T (Kicki						20/20		46/46	Lester			1	1	1.0	1	
T (Pass T (Rush						1/2		1/1 0	BRONCO			26	235	9.0	42	
ELD GO						14/25		17/40	OPPONE	NTS		38	296	7.8	_	
ODINO		TD	р	р.	D.	DAT		0.000	KICKOFF	RETURI	NS	No.	Yds.	Avg.	Long	Т
ORING oner		TD 0	Ru O	Pa 0	Rt 0	PAT 20/20	FG 14/25	S PTS 0 62	Sellers			19	541	28.5	100t	
arpitto		5	1	4	0	0/0	0/0	0 32	Wilson Scott			10 9	309 282	30.9 31.3	100t 77	
ynes		3	2	1	Ö	0/0	0/0	0 18	Havnes			9	229	25.4	43	
nson		3	0	3	Ō	0/0	0/0	0 18	Crabtree			5	129	25.8	32	
tchell		2	0	2	0	0/0	0/0	0 12	Mitchell			3	55	18.3	26	
llers		2	0	0	2	0/0	0/0	0 12	Lester			1	11	11.0	11	
ioboian		2	2	0	0	0/0	0/0	0 12	Sturm			1	2	2.0	2	
ylor		1	0	1	0	0/0	0/0	0 6	Inman			1	0	0.0	0	
iyes amlett		1	1	0	0	0/0 0/0	0/0 0/0	0 6 0 6	BRONCO OPPONE			58 43	1558 1000	26.9 23.3	100t	
ster		i	0	1	Ó	0/0	0/0	0 6								
lson		i	Ö	ò	1	0/0	0/0	0 6			9.5, LaRo					
ONCOS		22	6	12	4	20/20	14/25	0 196	2, Hopkii 5, TOTAL		eter 1.5, G	ionsoulii	1, Taras	sovic 1, (Cox 0.5,	Tea
PONEN	119	47	17	26	4	46/46	17/40	0 381	o, ioini	. 50.0						
			Att.	Cor	mp.	Yds		omp.%	Yd./Att.	TD	TD%	Int	Int%		.G	Rt
			163		82	111		50.3	6.81	4	2.5	12	7.4		79	49
oboian			193		68	99 12		35.2	5.15	6	3.1	15	7.8		54	30
ioboian cCormic	ck		0.5				4	28.0	4.96	1	4.0	0	0.0	f	37	61
ioboian cCormic aughter	ck		25		7					4						100
ioboian cCormic aughter acken	ck		11		6	8	4	54.5	7.64	1	9.1	0	0.0	2	22	
noboian cCormic aughter acken ote	ck		11 8		6 3	8 4	4 0	54.5 37.5	7.64 5.00	0	9.1 0.0	0	0.0 12.5		22 20	14.
ASSING noboian cCormic aughter acken ote aynes RONCOS	ck		11		6	8 4	4 0 0	54.5	7.64		9.1	0	0.0	4	22	109. 14. 0. 39.

1966 PRIMARY STARTERS

OFFENSE	DEFENSE
SE Taylor, Lionel	LE Leetzow, Max
LT Breitenstein, Bob	LE La Rose, Don
LG Sturm, Jerry	LT Jacobs, Ray
C Kubala, Ray	RT Cox, Larry
C Kaminski, Larry	RT Keating, Bill
RG Gonzaga, John	RE Young, Bob
RG Homan, Jon	LLB Hopkins, Jerry
RT Burnet, Lee	LLB Jeter, Eugene
TE Denson, Al	MLB Matsos, Archie
FL Scarpitto, Bob	RLB Bramlett, John
QB McCormick, John	LC Brown, Willie
QB Choboian, Max	LC Sellers, Goldie
HB Haynes, Abner	RC Wilson, Nemiah
HB Mitchell, Charlie	LS Wright, Lonnie
FB Hayes, Wendell	RS Gonsoulin, Goose

Mac Speedie (Head Coach - First 2 Gms.), Dale Dodrill (Defensive Line), Ray Malavasi (Offensive Line / Head Coach - Final 12 Gms.), Marv Matuszak (Defensive Backfield), Bus Mertes (Offensive Backfield).

AFL INDIVIDUAL NO. RANK AFL LEADERNO.

Cappelletti (BOS)119

Oakland151.3

Rushing Yards	Hayes	11	Nance (BOS)1,458
Passing Yards	Choboian1,110	9	Namath (NYJ)3,379
Passer Rating	Choboian49.9	9	Dawson (KC)101.7
Receiving Yards	Denson725	9	Alworth (SD)1,383
Receptions	Haynes	11t	Alworth (SD)
Interceptions	Brown/Sellers3	24t	Hunt/Robinson (KC)10
		AFL	
OFFENSE	NO.	RANK	AFL LEADERNO.
Points Per Game	14.0	9	Kansas City32.0
Total Yards Per G	iame	9	Kansas City365.3
Yards Per Play .		9	Kansas City6.0
Rushing Yards P	er Game	9	Kansas City162.4
Net Passing Yard	s Per Game142.5	9	New York Jets 247.4
		AFL	
DEFENSE	NO.	RANK	AFL LEADERNO.
Points Per Game	27.2	8	Buffalo
Total Yards Per G	iame	6	Oakland279.3
Yards Per Play .		7	Oakland4.6

3

Net Passing Yards Per Game 179.6

All-AFL (1): P Bob Scarpitto. AFL All-Star Game (4): LB John Bramlett, S Goose Gonsoulin, P Bob Scarpitto, G Jerry Sturm.

1966	AFL	<u>.</u> S	TAI	NDIN	IGS	
AFL EAST						
Team	W	L	T	Pct	PF	PA
y-Buffalo	9	4	1	.692	358	255
Boston	8	4	2	.667	315	283
New York Jets	6	6	2	.500	322	312
Houston	3	11	0	.214	335	396
Miami	3	11	0	.214	213	362
AFL WEST						
Team	W	L	Т	Pct	PF	PA
y-Kansas City	11	2	1	.846	448	276
Oakland	8	5	1	.615	315	288
San Diego	7	6	1	.538	335	284
Denver	4	10	0	.286	196	381
		y – Dir	rision Titl	е		

AFL CHAMPIONSHIP

1/1 - Kansas City 31, at Buffalo 7

1966 NFL STANDINGS

NFL EAST						
Team	W	L	Т	Pct	PF	PA
y-Dallas	10	3	1	.769	445	239
Cleveland	9	5	0	.643	403	259
Philadelphia	9	5	0	.643	326	340
St. Louis	8	5	1	.615	264	265
Washington	7	7	0	.500	351	355
Pittsburgh	5	8	1	.385	316	347
Atlanta	3	11	0	.214	204	437
New York Giants	1	12	1	.077	263	501
NFL WEST						
Team	W	L	T	Pct	PF	PA
y-Green Bay	12	2	0	.857	335	163
Baltimore	9	5	0	.643	314	226
Los Angeles	8	6	0	.571	289	212
San Francisco	6	6	2	.500	320	325
Chicago	5	7	2	.417	234	272
Detroit	4	9	1	.308	206	317
Minnesota	4	9	1	.308	292	304
		v – Div				

NFL CHAMPIONSHIP

1/1 - Green Bay 34, at Dallas 27

SUPER BOWL I (Los Angeles)

1/15 - Green Bay (NFL) 35, Kansas City (AFL) 10

1965 FINAL STATISTICS (4-10)

			Не	ead Co	oach	: Mac Sp	eedie	AFL We	st : 4th	Home Sta	dium: Be	ars Stac	dium			
Date	W-L	Sc		Oppo			Att	endance	RUSH			No.	Yds.	Avg.	Long	TD
Sept 11	L	31-			ın Die	go		27,022	Gilchi			252	954	3.8	44	6
Sept 19	L	15-		Buffa				30,682	Hayes			130	526	4.1	43	5
Sept 24	W	27-		at Bo		1-4-		26,782	Hayne			41	166	4.1	47	3
Oct 3	W L	16- 23-			York as Ci			34,988	Scarp			4 20	94 75	23.5 3.8	44 13	0
Oct 10 Oct 17	W	28		Hous		ιy		31,001 32,492	Slaug Barrv			20	75 19	9.5	11	0
Oct 24	L	13-		at Bu				45,046	Lee			2	19	0.5	2	0
Oct 31	Ĺ	10-				rk Jets		53,717		rmick		1	-2	-2.0	-2	0
Nov 7	Ĺ	21-		San I				33,073	Dense			1	-4	-4.0	-4	Ö
Nov 14	W	31-			ousto			28,126	BRON			453	1829	4.0	47	14
Nov 21	L	20-	-28	0akla	and			30,369	OPPO	NENTS		384	1337	3.5	41	24
Dec 5	L	13-		at 0a		i		19,023								
Dec 12	L	20-		Bosto				27,207		IVING		No.	Yds.	Avg.	Long	TD
Dec 19	L	35-	-45	at Ka	ınsas	City		14,421	Taylo			85	1131	13.3	63	6
TEAM ST	ATIOTIO					D		0	Scarp			32	585	18.3	90t	5 2
TOTAL FI						De i 25		Opp 244	Hayne Dixon			26 25	216 354	8.3 14.2	71 59	2
Rushin		VVIVO				111		87	Haves			24	294	12.3	66	2
Passin						117		138	Gilchi			18	154	8.6	29	1
Penalty						2		19	Dens			9	102	11.3	20	Ó
TOTAL N)S				4469		4297	Barry			2	11	5.5	9	Ö
	er Game					319.2		306.9		llough		1	1	1.0	1	Ō
Total P						959	9	850	BRON			222	2848	12.8	90t	18
Avg. Po						4.7	7	5.1	OPPO	NENTS		202	3265	16.2	78	23
NET YARI						1829		1337								
	er Game)				130.6		95.5		RCEPTIONS		No.	Yds.	Avg.	Long	TD
Total R						453		384	Gons			6	91	15.2	32	0
	er Rush					4.0		3.5	Griffin			4	109	27.3	44	1
NET YARI						2640		2960	Wilso			3	118	39.3	65	1
	er Game					188.6		211.4 26/305	Cook	е		3	36 22	12.0	28 17	0
	/Yards mpletio					24/208 482/222		440/202	Farr Brow	n		2	18	11.0 9.0	18	0
	etion Po					46.1		45.9	McGe			1	36	36.0	36	0
	tercepte					30		25	Bram			i	25	25.0	25t	1
PUNTS/A						68/42.3		73/45.8	Hopk			1	7	7.0	7	0
PENALTIE						69/750		86/836	Erland			1	3	3.0	3	0
FUMBLES	S/BALL	LOST				29/16	3	27/14	Janer	ette		1	0	0.0	0	0
TOUCHDO	OWNS					38	3	50	BRON	ICOS		25	465	18.6	65	3
Rushin						14		24	OPPO	NENTS		30	426	14.2	_	2
Passin						18		23						_		_
Punt R								1	PUNT			No.	Yds.	Avg.	Long	В
	tercept					3		2	Scarp			67	2833	42.3	67	
	Return	IS				(2	0	BRON	rmick		1 68	45 2878	45.0 42.3	45 67	0
Safety PAT (Tota	I)					34		50		INENTS		73	3347	45.8	73	1
Kicking						32/32		50/50	UFFU	INENIS		13	3341	45.0	13	٠,
Runnin						1/2		0/0	PLINT	RETURNS		No.	Yds.	Avg.	Long	TD
Passin						1/4		0/0	Barry			21	210	10.0	38	0
FIELD GO						13/29		14/23	Hayne	es		14	121	8.6	57t	1
									Busse			2	24	12.0	21	0
SCORING	i	TD	Ru	Pa	Rt	PAT	FG	S PTS	BRON	ICOS		37	355	9.6	57t	1
Kroner		0	0	0	0	32/32	13/29	0 71	OPPO	NENTS		26	343	13.2	_	1
Hayes		7	5	2	0	0/0	0/0	0 44								
Gilchrist		7	6	1	0	0/0	0/0	0 42		OFF RETUR	NS	No.	Yds.	Avg.	Long	TD
Haynes		6	3	2	1	0/0	0/0	0 36	Hayne			34	901	26.5	60	0
Taylor		6	0	6	0	0/0	0/0	0 36	Barry			26	611	23.5	64	0
Scarpitto		5	0	5	0	0/0	0/0	0 30	Busse			5	103	20.6	32	0
Griffin		2	0	0	2	0/0	0/0	0 12	Hayes			4	93	23.3	30	0
Bramlett Dixon		2	0	0	2	0/0 0/0	0/0 0/0	0 12 0 12	Dixon	ichael		1	15 8	15.0 8.0	15 8	0
Wilson		1	0	0	1	0/0	0/0	0 12	BRON			71	1731	24.4	64	0
Gonsoulir	1	Ó	0	0	Ó	0/0	0/0	0 0		NENTS		58	1197	20.6		Ö
Slaughter		0	0	0	0	0/0	0/0	0 2	0110	MENTO		00	1137	20.0		٥
BRONCO		38	14	18	6	32/32	13/29	0 303	SACK	S: Bramlett	6. Moore	3.5. Jac	obs 3.5. F	Frlandso	n 3. Jan	erette
OPPONE		50	24	23	3	50/50	14/23	0 392	3, Le	eztow 2, Bro TAL 26.0						
PASSING			Att.	Cor	mp.	Yds		omp.%	Yd./Att.	TD	TD%	Int	Int%	1	LG	Rtg.
McCormi			253		103	129		40.7	5.11	7	2.8	14	5.5		90t	43.5
Slaughter			147		75	86		51.0	5.88	6	4.1	12	8.2		51	48.7
Lee			80		44	69	2	55.0	8.65	5	6.3	3	3.8		66	89.2
Haynes			1		0		0	0.0	0.00	0	0.0	0	0.0		_	39.6
Hayes			1		0		0	0.0	0.00	0	0.0	1	100.0			0.0
BRONCO			482		222	284		46.1	5.91	18	3.7	30	6.2		90t 78	51.6

OPPONENTS

1965 PRIMARY STARTERS

OFFE	NSE —	DEF	NSE -
SE	Taylor, Lionel	LE	Cooke, Ed
LT	Breitenstein, Bob	LT	Jacobs, Ray
LG	Sturm, Jerry	RT	Janerette, Charlie
LG	Nomina, Tom	RE	Leetzow, Max
C	Kubala, Ray	RE	Moore, Leroy
RG	McCullough, Bob	LLB	Erlandson, Tom
RT	Danenhauer, Elden	MLB	Hopkins, Jerry
TE	Dixon, Hewritt	MLB	Cummings, Ed
TE	Denson, Al	RLB	Bramlett, John
FL	Scarpitto, Bob	LC	Brown, Willie
QB	Slaughter, Mickey	LC	McMillan, Jim
QB	McCormick, John	RC	McGeever, John
HB	Haynes, Abner	LS	Farr, Miller
НВ	Mitchell, Charlie	LS	Griffin, John
FB	Gilchrist, Cookie	RS	Gonsoulin, Goose

FB Hayes, Wendell

Mac Speedie (Head Coach), George Dickson (Defensive Backfield), Bus Mertes (Offensive Backfield), Red Miller (Offensive Line), Ray Malavasi (Defensive Line).

1965 LEADERS / RANKINGS

INDIVIDUAL	PLAYER	NO.	RANK	AFL LEADERNO
Points	Kroner	71	10	Cappelletti (BOS)13
Rushing Yards	Gilchrist	.954	2	Lowe (SD)1,12
Passing Yards	McCormick1	292	8	Hadl (SD) 2,79
Passer Rating	McCormick	43.5	9	Dawson (KC)81
Receiving Yards	Taylor1	131	3	Alworth (SD)1,60
Receptions	Taylor	.85	1	Taylor (DEN)8
Interceptions	Gonsoulin	6	6t	Hicks (HOU)
			AFL	
OFFENSE		NO.	RANK	AFL LEADERNO
Points Per Game		21.6	4	San Diego24
Total Yards Per G	ame	19.2	2	San Diego364
Yards Per Play .		.4.7	4	Kansas City5
Rushing Yards Pe	er Game1	30.6	2	San Diego142
Net Passing Yard	s Per Game1	88.6	3	San Diego221
			AFL	
DEFENSE		NO.	RANK	AFL LEADERN
		28 N	7	Buffalo
Points Per Game		LU.U	,	Dullaio
	ame		7	
		06.9	-	San Diego233
Total Yards Per G Yards Per Play .	ame	06.9 .5.1	7	San Diego

All-AFL (3): T Eldon Danenhauer, FB Cookie Gilchrist, WR Lionel Taylor. AFL All-Star Game (2): T Eldon Danenhauer, FB Cookie Gilchrist.

1965	AFL	<u>.</u> S	TAI	NDIN	IGS	
AFL EAST						
Team	W	L	Т	Pct	PF	PA
y-Buffalo	10	3	1	.769	313	226
New York Jets	5	8	1	.385	285	303
Boston	4	8	2	.333	244	302
Houston	4	10	0	.286	298	429
AFL WEST						
Team	W	L	Т	Pct	PF	PA
y-San Diego	9	2	3	.818	340	227
Oakland	8	5	1	.615	298	239
Kansas City	7	5	2	.583	322	285
Denver	4	10	0	.286	303	392
		y – Di	rision Titl	е		

AFL CHAMPIONSHIP

12/26 - Buffalo 23, at San Diego 0

1965 NFL STANDINGS

NFL EAST -									
Team	W	L	Т	Pct	PF	PA			
y-Cleveland	11	3	0	.786	363	325			
Dallas	7	7	0	.500	325	280			
New York Giants	7	7	0	.500	270	338			
Washington	6	8	0	.429	257	301			
Philadelphia	5	9	0	.357	363	359			
St. Louis	5	9	0	.357	296	309			
Pittsburgh	2	12	0	.143	202	397			
NFL WEST									
Team	W	L	T	Pct	PF	PA			
x-Baltimore	10	3	1	.769	389	284			
x-Green Bay	10	3	1	.769	316	224			
Chicago	9	5	0	.643	409	275			
San Francisco	7	6	1	.538	421	402			
Minnesota	7	7	0	.500	383	403			
Detroit	6	7	1	.462	257	295			
Los Angeles	4	10	0	.286	269	328			
x – Made Playoffs; y – Division Title									

WESTERN CONFERENCE PLAYOFF GAME

12/26 - at Green Bay 13, Baltimore 10 (OT)

NFL CHAMPIONSHIP

1/2 - at Green Bay 23, Cleveland 12

396 397

65.0

104% ETATAL

			19	64	F		AL	5	TATIS	TIC	s ((2-11	I-I)			
	Hea	d Co	ach: .	lack F	aulkr	ier (4) / f	Mac Sp	eedie (*	0) AFL We	st : 4th	Home \$	Stadium	ı: Bears S	Stadium	1	
Date	W-L	Sco			nent	1. 1.1.	Atte	endance	RUSHING	ì		No.	Yds.	Avg.	Long	T
Sept 12 Sept 20	L L	13-	30	at Ne		rk Jets		45,665 28,501	Mitchell Joe			177 112	590 415	3.3 3.7	33 51	
Sept 20	Ĺ	17-	38	Hous				22,651	l ee			42	163	3.8	16	
Oct 4	ī	10-		Bosto				15,485	Slaughter			20	54	2.7	18	
Oct 11	W	33-			as Ci			16,285	Mingo			6	26	4.3	9	
Oct 18	L	14-		at Sa				23,332	Stone			12	26	2.2	5	
Oct 25	Ļ		40	at Oa				17,858	Dixon			18	25	1.4	17	
lov 1 lov 8	L L	39- 20-		at Ka	nsas Diego	Gity		15,053 19,670	Barry Scarpitto			3 1	7 5	2.3 5.0	11 5	
lov 5	W	20-		New		Jets		11,309	BRONCO	s		391	1311	3.4	51	1
lov 20	Ë		12	at Bo		0010		24.979	OPPONE			424	2064	4.9	58	2
lov 29	Т	20-		0akla				15,958								
Dec 13	L	19-		Buffa				14,431	RECEIVIN	IG		No.	Yds.	Avg.	Long	T
Dec 20	L	15-	34	at Ho	ustoi	1		15,839	Taylor Dixon			76 38	873 585	11.5 15.4	57 62	
EAM STA	ATISTIC	S				Den		Opp	Scarpitto			35	375	10.7	37	
OTAL FI						207		271	Mitchell			33	225	6.8	58	
Rushin						78		100	Denson			25	383	15.3	82t	
Passing						116		148	Joe			12	16	1.3	15	
Penalty						13		23	Stone			4	38	9.5	16	
OTAL NE						3332		4970	Barry			4 3	31	7.8 5.0	13 8	
Total Pl	er Game	;				238.0 908		355.0 908	Mingo BRONCO	c		230	15 2541	5.0 11.0	82t	1
Avg. Pe	ays er Plav					3.7		5.5	OPPONE			230 215	3353	15.6	66	2
ET YARI		HING				1311		2064	OI I OILE			-10	0000	10.0	00	•
Avg. Pe	er Game					93.6		147.4	INTERCE	PTIONS		No.	Yds.	Avg.	Long	T
Total R						391		424	Brown			9	140	15.6	45	
Avg. Pe		01810				3.4		4.9	Gonsouli			7	125	17.9	36	
	OS PASS					2021 144.4		2906	McGeeve			6 2	60	10.0	19 8	
	er Game /Yards l					61/520		207.6	Matuszak Hopkins			2	16 11	8.0 5.5	9	
	mpletio					456/230		440/215	Moore			1	70	70.0	70	
	tion Pc					50.4		48.9	Janik			i	22	22.0	22t	
	ercepte					32		32	Wright			1	11	11.0	11	
	/ERAGE					83/43.4		59/41.4	McMillin			1	3	3.0	3	
NALTIE						76/774		63/573	Fraser			1	1	1.0	1	
JMBLES		LUS I				27/8		40/21	West			1	0 450	0.0	0	
OUCHDO Rushin						28 10		52 21	BRONCO OPPONE			32 32	459 441	14.3 13.8	70	
Passing						14		29	OITONE	NIO		J2	441	10.0		
Punt R						1		1	PUNTING	i		No.	Yds.	Avg.	Long	
	tercepti	ons				1		1	Fraser			72	3225	44.7	67	
	Return	S				2		C	Janik			10	374	37.4	49	
Safety	D.					1		4	BRONCO			83	3559	43.4	67	
T (Tota						25 22/25		52/52	OPPONE	NIS		59	2441	41.4	71	
Kicking Runnin						22/23		32/32	PUNT RE	THRMS		No.	Yds.	Avg.	Long	1
Passing						2		Č	Barry	1011110		16	149	9.3	52t	
LD GO						14/34		22/25	Mitchell			9	110	12.2	54	
									BRONCO			25	259	10.4	54	
ORING		TD 7	Ru	Pa 7	Rt	PAT	FG 0/0	S PTS	OPPONE	NTS		40	526	13.2	_	
/lor ngo		0	0	0	0	0/0 9/10	8/12	0 42	KICKUEE	RETURN	e	No.	Yds.	Avg.	Long	
chell		6	5	1	Ö	0/0	0/0	0 36	Barry	ILLIOIN		47	1245	26.5	60	
esman		Õ	Õ	Ö	Õ	13/15	6/22	0 31	Mitchell			10	221	22.1	28	
arpitto		4	0	4	0	0/0	0/0	0 24	Mingo			8	163	20.4	42	
9		3	3	0	0	0/0	0/0	0 18	Dixon			6	89	14.8	24	
9		2	2	0	0	0/0	0/0	0 14	Olson			2	27	13.5	15	
nson		1	0	1	0	0/0	0/0	0 8	Shacklefo	ord		1	13	13.0	13	
rry		1	0	1	0 1	0/0 0/0	0/0 0/0	0 6	Jordan Sturm			1 1	0	0.0	0	
oke		i	0	0	i	0/0	0/0	0 6	BRONCO	s		76	1758	23.1	60	
nik		i	0	0	i	0/0	0/0	0 6	OPPONE			44	1166	26.5	_	
Millin		- 1	0	0	1	0/0	0/0	0 6								
aughter		0	0	0	0	0/0	0/0	0 2		Hopkins 8						
AM		0	0	0	0	0/0	0/0	1 2		.5, Moore	3.5, Erl	andson (B, McGee	ver 1, Jo	ordan 1,	Te
PONEN		28 52	10 21	14 29	4 2		14/34 22/25	1 240 4 438	2.5, TOT/	AL 44.U						
SSING			Att.	Coi	np.	Yds.	. Cr	mp.%	Yd./Att.	TD	TD%	Int	Int%	ı	LG	R
е			265		133	1611		50.2	6.08	11	4.2	20	7.5	8	32t	5
aughter			189		97	930)	51.3	4.92	3	1.6	11	5.8		39	4
tchell			1		0	Ç		0.0	0.00	0	0.0	0	0.0		0	39
ylor CONCO			1 456		530	25/1		0.0	0.00	0	0.0	1 22	100.0		0	19

BRONCOS

OPPONENTS

456

440

230

215

2541

3353

50.4

48.9

5.57 7.62

14 29

3.1

32 32

7.0 7.3

82t 66

48.3

66.2

1964 PRIMARY STARTERS

DECEMOR

OLLENSE	DELENSE
SE Taylor, Lionel	LE Jacobs, Ray
LT Olson, Harold	LT Guesman, Dick
LG Perkins, Jim	RT Janerette, Charlie
LG Nomina, Tom	RE Cooke, Ed
C Sturm, Jerry	RE Moore, Leroy
RG McCullough, Bob	LLB Hopkins, Jerry
RT Danenhauer, Eldon	LLB Erlandson, Tom
TE Dixon, Hewritt	MLB Matuszak, Marv
FL Scarpitto, Bob	RLB Fraser, Jim
FL Denson, Al	LC Brown, Willie
QB Lee, Jacky	RC West, Willie
QB Slaughter, Mickey	RC Griffin, John
HB Mitchell, Charley	LS McGeever, John
HB Haynes, Abner	RS Gonsoulin, Goose
FB Joe, Billy	

1964 COACHES

Jack Faulkner (Head Coach - First 4 Gms.), George Dickson (Defensive Backfield), Ray Malavasi (Defensive Line), Bill Meek (Offensive Backfield), Red Miller (Offensive Line), Mac Speedie (Offensive End / Head Coach - Final 10 Gms.).

1964 LEADERS / RANKINGS

INDIVIDUAL

PLAYER

DEFENSENO.

Points Per Game31.3

Yards Per Play5.5

Net Passing Yards Per Game207.6

AFL

RANK

AFL LEADERNO.

AFL LEADERNO.

Buffalo17.3

Buffalo277.0

San Diego4.4

Buffalo65.2

San Diego179.9

Cappelletti (BOS)155 Rushing Yards Mitchell 590 Gilchrist (BUF)981 Passing Yards Lee1,611 Parilli (BOS) 3,465 Passer Rating Lee51.6 Dawson (KC)89.9 Hennigan (HOU) ...1,546 Hennigan (HOU)101 Interceptions Brown9 3 Paulson (NYJ) 12 AFL AFL LEADERNO. OFFENSENO. RANK Buffalo28.6 Points Per Game17.1 8 Buffalo371.9 8 Buffalo 5.6 8 Buffalo145.7 Net Passing Yards Per Game 144.4

RANK

8

8

3

All-AFL (1): CB Willie Brown. AFL All-Star Game (4): CB Willie Brown, LB Jim Fraser, S Goose Gonsoulin, C Jerry Sturm.

1964	AFL	. S	TAI	NDIN	IGS	
AFL EAST						
Team	W	L	T	Pct	PF	PA
y-Buffalo	12	2	0	.857	400	242
Boston	10	3	1	.769	365	297
New York Jets	5	8	1	.385	278	315
Houston	4	10	0	.286	310	355
AFL WEST						
Team	W	L	Т	Pct	PF	PA
y-San Diego	8	5	1	.615	341	300
Kansas City	7	7	0	.500	366	306
Oakland	5	7	2	.417	303	350
Denver	2	11	1	.154	240	438
		v – Dir	rision Titl	le .		

AFL CHAMPIONSHIP

12/26 - at Buffalo 20, San Diego 7

1964 NFL STANDINGS

NFL EAST

NFL WEST -						
New York Giants	2	10	2	.167	241	399
Pittsburgh	5	9	0	.357	253	315
Dallas	5	8	1	.385	250	289
Washington	6	8	0	.429	307	305
Philadelphia	6	8	0	.429	312	313
St. Louis	9	3	2	.750	357	331
y-Cleveland	10	3	1	.769	415	293
Team	W	L	T	Pct	PF	PA

NFL Tean .857 428 225 y-Baltimore .615 342 245 Green Bay Minnesota .615 355 296 .583 260 Detroit 5 280 2 .417 283 339 5 7 Los Angeles Chicago 5 9 0 .357 260 379 San Francisco 4 10 0 .286 236 330

y - Division Title NFL CHAMPIONSHIP

12/27 - at Cleveland 27, Baltimore 0

Hoad Coach: Jack Faulkner AEI Wost: 4th Home Stadium: Bears Stadium

	He	ad Coach:	Jack Faulk	ner AFL W	est: 4th	Home Stadi	um : Bears St	adium			
Sept 7	ore -59 -20 -10 -34 -33 -40 -35 -30 -27 -14 -26 -52 -35 -58	Opponent Kansas Citt at Houston Boston San Diego Houston at New Yor Buffalo at Buffalo New York Oakland at Kansas I at Oakland at San Diego	k Jets Jets City	Attendance 21,115 23,147 18,636 18,428 24,087 25,418 20,377 19,424 30,989 14,247 14,763 15,223 31,312	Joe Ston Slau Dixo Ming Brea Mitc Dick Gaite Walk Barn McC TEAI	ghter n po ux hell inson ers eer es ormick	No. 154 966 32 23 24 10 23 5 9 2 2 0 3 3 3 3 4 4 4 2 4 4 2 4 4 4 4 4 4 4 4 4	Yds. 649 382 124 105 90 51 45 31 20 14 2 -5 0 1508	Avg. 4.2 4.0 3.9 4.6 3.8 5.1 2.0 6.2 2.2 7.0 -1.7 0.0 3.9 4.0	18 17 13 8 9 2 -2 0 68	10 4 22 11 22 00 00 00 00 00 00 00 00 00 00 00 00
TEAM STATISTICS TOTAL FIRST DOWNS RUSHING PASSING PENDATE PENDATE TOTAL NET YARDS AVG. PET GAME NET YARDS RUSHING AVG. PET GAME TOTAL RUSHES AVG. PET RUSH NET YARDS PASSING AVG. PET GAME Sacked/Yards Lost Att./Completions	ì		Den 230 84 133 13 3995 285.4 1508 107.7 384 3.9 2487 177.6 63/590 453/217	Opp 254 92 145 17 5081 362.9 1687 120.5 420 4.0 3394 242.4 19/178 408/204	Taylo Preb Gror Ston Scar Joe Dixo Mitc Ming Gaite Dick Rych	ola nan e pitto n hell go ers inson	No. 78 30 27 22 21 15 10 8 3 1 1 1 217	Yds. 1101 471 437 208 463 90 130 71 11 74 9 7 3072 3572	Avg. 14.1 15.7 16.2 9.4 22.0 6.0 13.0 8.8 3.7 74.0 9.0 7.0 14.2 17.5	72 57 74 55 66 34 30 20 27 74t 9 7	10 22 3 22 5 1 0 0 0 2 4 4 4 4
Completion Pct. Had Intercepted PUNTS/AVERAGE PENALTIES/YARDS FUMBLES/BALL LOST TOUCHDOWNS Rushing Passing Kickoff Returns Pass Interceptions Fumble Returns Safety PAT (Total) Kicking			47.9 28 81/44.4 65/548 34/15 36 9 24 1 1 0 36 35	50.0 143.7 61/516 33/20 61 15 40 1 2 2 3 2 57 55	Gons Janil McD Zem. Hopl Brow Holz Mitc McG BRO OPP	aniel an kins vn	No. 6 2 2 1 1 1 1 1 1 1 2 1 5 28 ned by lateral No.	Yds. 64 32 12 23 21 0 0 *18 170	Avg. 10.6 16.0 6.0 23.0 21.0 0.0 0.0 — 11.3 — Avg.	Long 42t 31 10 23 21 0 0 18 42t —	TD 1 0 0 0 0 0 0 0 0 0 0 0 0 0 0 0 0 0 0
Running Passing FIELD GOALS			0 1 16/30	0 2 15/32	0PP	NCOS ONENTS	78 81 61	3595 3595 2664	46.1 44.3 43.7	66 66	3
Score By Periods BRONCOS OPPONENTS SCORING TD Mingo 0 Taylor 10 Joe 5	1 40 121 Ru 0 0 4	Pa Rt 0 0 10 0 1 0 0 1 0	PAT 35/35 16 0/0 0/0	OT Total — 301 — 473 FG S PTS 6/30 0 83 0/0 0 60 0/0 0 30	Mitc Ming Dixo Frazi Zem Brov BRO	jo n er an	No. 12 7 3 2 3 30 43	Yds. 141 85 58 42 32 29 387 466	Avg. 11.7 12.1 19.3 14.0 16.0 9.6 12.9 10.8	28 45 47 19 18 17 47	TE () () () () ()
Scarpitto 5	0 2 0 0 2 0 0 1 0 9 15	5 0 2 0 3 0 2 0 0 0 0 1 0 1 0 1 0 0 1 0 24 3 40 6	0/0 0/0 0/0 0/0 0/0 0/0 0/0 0/0 0/0 35/35 16	0/0 0 30 0/0 0 24 0/0 0 18 0/0 0 14 0/0 0 12 0/0 0 6 0/0 0 6 0/0 0 6 5/30 0 301 5/32 2 473	KICK Mitc Gaite Dixo Frazi Ming Brow Olso Scar Gror Gons BRO OPP	COFF RETURNS hell ors n er go yn n pitto	No. 37. 11. 9. 7. 7. 7. 7. 3. 2. 1. 1. 0. 0. 7.8 5.1	Yds. 954 225 195 185 151 70 0 8 *9 *4 1801 1310	Avg. 25.7 20.4 21.6 23.6 21.6 23.3 0.0 8.0 — 23.1 25.7	Long 90t 29 37 49 31 54 0 8 9 4 90t	TE 1
					SAC	KS: Gavin 4.5, er 1.5, Erlandso	McFadin 3.5,				
PASSING Slaughter Breaux McCormick Tripucka Stone Taylor Mingo BRONCOS OPPONENTS	Att. 223 138 72 15 3 1 1 453 408	Comp. 112 70 28 7 0 0 2 217 204	Yds. 1689 935 417 31 0 0 0 3072 3572	Comp.% 50.2 50.7 38.9 46.7 0.0 0.0 47.9 50.0	Yd./Att 7.57 6.78 5.79 2.07 0.00 0.00 6.78 8.78	7 13 7 9 4 9 9 9 9 9 9 9 9 9 9 9 9 9 9 9 9 9	TD% In 5.8 15 5.1 6 6 6 6 6 6 6 6 6 6 6 6 6 6 6 6 6 6 6	6.7 6.4.3 8.4.2 5.33.3 0.0 0.0 0.0 0.0 0.0 6.4		-G 74 71 72 14 74	Rtg. 66.9 71.4 59.8 13.9 39.6 39.6 61.2 97.6

1963 PRIMARY STARTERS

OFFENSE -	- DEFENSE
SE Taylor, Lionel	LE Jacobe Pay
* '	LE Jacobs, Ray
LT Olson, Harold	LE Nery, Ron
LT Perkins, Jim	LT McFadin, Bud
LG McCullough, Bob	RT Holz, Gordy
C Sturm, Jerry	RE Gavin, Chuck
RG Barnes, Ernie	LLB Nocera, John
RT Danenhauer, Eldon	LLB Erlandson, Tom
TE Prebola, Gene	MLB McDaniel, Wahoo
FL Scarpitto, Bob	RLB Fraser, Jim
FL Groman, Bill	LC McGeever, John
QB Slaughter, Mickey	LC Brown, Willie
QB Breaux, Don	RC Mitchell, Charlie
HB Stone, Don	LS Zeman, Bob
HB Dixon, Hewritt	RS Gonsoulin, Goose

FB Joe, Billy

1963 COACHES

Jack Faulkner (Head Coach), Dale Dodrill (Defensive Line), Ed Hughes (Defensive Backfield), Red Miller (Offensive Line), Mac Speedie (Offensive End).

INDIVIDUAL	PLAYER	NO.	RANK	AFL LEADERNO.
Points	Mingo	.83	5	Cappelletti (BOS)113
Rushing Yards	Joe	646	7	Daniels (OAK)1,099
Passing Yards	Slaughter1,	689	8	Blanda (HOU) 3,003
Passer Rating	Slaughter	66.9	5	Rote (SD)
Receiving Yards	Taylor1,	101	3	Powell (OAK) 1,304
Receptions	Taylor	.78	1	Taylor (DEN)
Interceptions	Gonsoulin	6	6t	Glick (HOU)
			AFL	
OFFENSE		NO.	RANK	AFL LEADERNO.
Points Per Game		21.5	7	San Diego28.5
Total Yards Per G	iame	35.4	7	San Diego367.6
Rushing Yards Pe	er Game10	07.7	6	San Diego157.4
Net Passing Yard	s Per Game17	77.6	8	Houston
			AFI	

RANK

8

6

AFL LEADERNO.

San Diego18.2

San Diego180.1

DEFENSENO.

Points Per Game33.8

Net Passing Yards Per Game242.4

1963 LEADERS / RANKINGS AFL

All-AFL (1): S Goose Gonsoulin. AFL All-Star Game (2): S Goose Gonsoulin, DT Bud McFadin. AFL Rookie of the Year (*The Sporting News*): FB Billy Joe.

1963	AFL	<u>.</u> 5	TAI	NDIN	IGS	
AFL EAST						
Team	W	L	T	Pct	PF	PA
x-Boston	7	6	1	.538	327	257
x-Buffalo	7	6	1	.538	304	291
Houston	6	8	0	.429	302	372
New York Jets	5	8	1	.385	249	399
AFL WEST						
Team	W	L	T	Pct	PF	PA
y-San Diego	11	3	0	.786	399	255
Oakland	10	4	0	.714	363	282
Kansas City	5	7	2	.417	347	263
Denver	2	11	1	.154	301	473

x - Made Playoffs; y - Division Title

EASTERN DIVISION PLAYOFF GAME

12/28 - Boston 26, at Buffalo 8

AFL CHAMPIONSHIP

1/5 - at San Diego 51, Boston 10

1963 NFL STANDINGS

NFL EAST -						
Team	W	L	Т	Pct	PF	PA
y-New York Giants	11	3	0	.786	448	280
Cleveland	10	4	0	.714	343	262
St. Louis	9	5	0	.643	341	283
Pittsburgh	7	4	3	.636	321	295
Dallas	4	10	0	.286	305	378
Washington	3	11	0	.214	279	398
Philadelphia	2	10	2	.167	242	381
NFL WEST -						
Team	W	L	T	Pct	PF	PA
y-Chicago	11	1	2	.917	301	144
Green Bay	11	2	1	.846	369	206
Baltimore	8	6	0	.571	316	285
Detroit	5	8	1	.385	326	265
Minnesota	5	8	1	.385	309	390
Los Angeles	5	9	0	.357	210	350
San Francisco	2	12	0	.143	198	391
			ision Titl			

NFL CHAMPIONSHIP

12/29 - at Chicago 14, New York Giants 10

	Hea	ad Coach: J	lack Faulk	ner AFL V	Vest: 2nd	Home Stad	ium: Bea	ırs Sta	dium			
Sept 7 W 30 Sept 15 W 23 Sept 21 L 16 Sept 30 W 32 Oct 5 W 4 Oct 14 W 2 Oct 21 W 20 Oct 28 L 38 Nov 4 W 23 Nov 11 L 29 Nov 18 L 3	ore -21 -20 -41 -10 4-7 3-6 -10 -45 -20 -33 -24 -46	Opponent San Diego at Buffalo at Boston at N.Y. Tital at Oakland Houston Buffalo at San Dieg Boston Dallas N.Y. Titans		Attendanc 28,00 30,57 21,03 17,21: 22,45: 7,00 34,49 26,05 20,82 28,18 23,52: 15,77:	Ston Dick Ming Fraz Olsz OStini Shav Tripu Tayle Tayle OPP	inson go ier ewski nette <i>N</i> ucka or incos onents		No. 94 73 54 39 33 21 4 2 2 322 439	Yds. 360 247 287 168 114 87 10 -1 26 1298 1868	Avg. 3.8 3.4 5.3 4.3 3.4 4.1 2.5 -0.5 13.0 4.0 4.3	27 42 82t 35 46 14 9 1 18 82	TD 3 0 4 2 0 1 1 1 1 0 12
Dec 9 L 10 TEAM STATISTICS TOTAL FIRST DOWNS Rushing Passing Penalty TOTAL NET YARDS Avg. Per Game NET YARDS RUSHING Avg. Per Game Total Rushes		at Houston at Dallas	Den 270 72 177 21 4702 335.9 1298 92.7 322	30,65 19,13 Op 23 8 13 1 453 324. 186 133.	7 Taylo Dick Preb 4 Scar 8 Ston Ming 5 Olsz 8 Stin 1 Frazi 8 Tarr 4 BRO OPP	inson pola rpitto ne go ewski nette		No. 77 60 41 35 20 14 13 11 8 292 202	Yds. 908 554 599 667 223 107 150 109 211 211 3739 2894	11.8 9.2 14.6 19.1 11.2 7.6 11.6 8.4 19.2 26.3 12.8	45 33 55 67 56 34 22 32 96t 97t 97t	TD 4 4 1 6 2 0 1 2 21 24
Avg. Per Rush NET YARDS PASSING Avg. Per Game Sacked/Yards Lost Att./Completions Completion Pct. Had intercepted PUNTS/AVERAGE PENALTIES/YARDS FUMBLES/BALL LOST TOUCHDOWNS Rushing Passing			4.0 3404 243.1 30/335 559/292 52.2 40 60/42.9 64/613 28/14 39 12 21	4. 267 190. 25/22 423/20 47. 2 65/41. 76/67 34/1 4 1	0 INTE 7 Gon: 4 Zem 2 McN 8 McD 7 McG 9 Gavi 8 Cash 9 Erlar 1 BRO 0PP	Millin Daniel Geever In Indson		No. 7 6 4 4 2 1 1 1 27 40	Yds. 88 133 117 37 63 35 5 2 483 421	Avg. 12.6 22.2 29.3 9.3 31.5 35.0 5.0 2.0 17.9 10.5	64t 555 48 18 48 35 5 3 2 64t	TD 1 1 1 0 1 0 0 0 0 0 4 5
Defense/Returns PAT (Total) Kicking Passing Running FIELD GOALS			6 32 27 4 2 27/39	5 5	Fras 0 McD 0 BRO 2 OPP	ITING er Daniel INCOS ONENTS		No. 54 5 60 65	Yds. 2400 173 2573 2724	Avg. 44.4 34.6 42.9 41.9	75 39 75	B — 1 0
Score By Periods BRONCOS OPPONENTS SCORING TD Mingo 4	1 48 64 Ru	94 6 105 5 Pa Rt 0 0	8 107 PAT 32/34 2	OT Tota - 35 - 33 FG S PT 7/39 0 13	Ming 3 Zem 4 Frazi OTH 8 BRO 7 OPP	an ier		No. 7 5 5 2 19 27	Yds. 36 59 32 1 128 245	Avg. 5.1 11.8 6.4 0.5 6.7 9.1	12 47 16 1 47	TD 0 0 0 0 0
Scarpitto Scarpitto Stone 5	0 3 0 0 2 0 0 0 1 1 0 0 0 0 0	6 0 2 0 0 4 0 1 0 0 2 0 2 1 0 0 0 0 1 0 0 0 1 0 1 0 1 0 1	0/0 0/0 0/0 0/0 0/0 0/0 0/0 0/0 0/0 0/0	0/0 0 0/0 0 0/0 0 0/0 0 0/0 0 0/0 0 0/0 0 0/0 0	0	der go deever ewski nette inson enhauer		No. 19 10 8 6 5 3 2 2 1 1 57 67	Yds. 388 227 217 99 143 66 27 26 11 6 1210 1401 3. McFadi	Avg. 20.4 22.7 27.1 16.5 28.6 22.0 13.5 13.0 6.0 21.2 21.9	Long 35 50 50 31 52 24 21 14 11 6 52 —	TD 0 0 0 0 0 0 0 0 0 0 0 0 0 0 0 0 0 0 0
BRONCOS 39 OPPONENTS 41		21 6	34/36 2	7/39 0 35 6/27 0 33	3 Rola	and 2, Lassiter AL 25.0						
PASSING Tripucka Shaw Mingo Stone Enis Taylor BRONCOS OPPONENTS	Att. 440 110 2 3 2 2 559 423	Comp. 240 49 1 1 0 292 202	Yds. 2917 783 18 13 8 0 3739 2894	Comp.% 54.5 44.5 50.0 33.3 50.0 0.0 52.2 47.8	Yd./Att 6.63 7.12 9.00 4.33 4.00 0.6 6.69 6.84	3 17 2 4 0 0 3 0 0 0 0 0 9 21	TD% 3.9 3.6 0.0 0.0 0.0 3.8 5.7	Int 25 14 1 0 0 0 40 27	Int% 5.7 12.7 50.0 0.0 0.0 7.2 6.4	9	L G 196t 177t 18 13 8 0 1 7t	Rtg. 64.4 41.4 41.7 47.9 60.4 39.6 56.2 62.7

1962 PRIMARY STARTERS

OFFENSE	DEFENSE
LE Taylor, Lionel	DE Gavin, Chuck
LT Sturmn, Jerry	DT McFadin, Bud
LT Perkins, Jim	DT Lassiter, Ike
LG Adamson, Ken	DT Holz, Gordon
C Barton, Jim	DT Cash, John
RG McCullough, Bob	LLB Fraser, Jim
RT Danenhauer, Eldon	MLB McDaniel, Wahoo
TE Prebola, Gene	LLB Roehnelt, Bill
FL Scarpitto, Bob	LLB Stallcup, Jerry
FL Frazier, Al	LCB McGeever, John
QB Tripucka, Frank	RCB McMillin, Jim
QB Shaw, George	LS Zeman, Bob
HB Stone, Don	RS Gonsoulin, Goose
HR Mingo Gene	

FB Dickinson, Bo

Jack Faulkner (Head Coach), Dale Dodrill (Defensive Line), Gary Glick (Defensive Backfield), Jim Martin (Offensive Line), Mac Speedie (Offensive End).

AFL INDIVIDUAL PLAYER RANK AFL LEADERNO. Mingo137 Mingo (DEN) 137

1 011113	wiiigo		mingo (DEIV)
Rushing Yards	Stone	15	Gilchrist (BUF)1,096
Passing Yards	Tripucka2,917	1	Tripucka (DEN) 2,917
Passer Rating	Tripucka64.4	3	Dawson (DLT)98.3
Receiving Yards	Taylor	3	Powell (NYT)1,130
Receptions	Taylor	1	Taylor (DEN)77
Interceptions	Gonsoulin7	7t	Riley (NYT)
		AFL	
OFFENSE		RANK	AFL LEADERNO.
Points Per Game	25.2	3	Dallas Texans
Total Yards Per G	ame	4	Houston
Rushing Yards Pe	er Game92.7	7	Buffalo177.1
Net Passing Yard	s Per Game243.1	1	Denver
		AFL	
DEFENSE		RANK	AFL LEADERNO.
Points Per Game	23.9	5	Dallas Texans 16.6
Total Yards Per G	ame	6	Dallas Texans 282.2
Rushing Yards Pe	er Game133.4	5	Dallas Texans 89.3

Oakland164.7

403

Net Passing Yards Per Game190.7

All-AFL (4): T Eldon Danenhauer, S Goose Gonsoulin, DT Bud McFadin, S Bob Zeman. AFL All-Star Game (8): T Eldon Danenhauer, LB Jim Fraser, S Goose Gonsoulin, DT Bud McFadin, HB Gene Mingo, WR Lionel Taylor, QB Frank Tripucka, S Bob Zeman. AP AFL Coach of the

1962	AFL	<u>.</u> S	TAI	NDIN	IGS	
AFL EAST						
Team	W	L	T	Pct	PF	PA
y-Houston	11	3	0	.786	387	270
Boston	9	4	1	.692	346	295
Buffalo	7	6	1	.538	309	272
New York Titans	5	9	0	.357	278	423
AFL WEST						
Team	W	L	Т	Pct	PF	PA
y-Dallas Texans	11	3	0	.786	389	233
Denver	7	7	0	.500	353	334
San Diego	4	10	0	.286	314	392
Oakland	1	13	0	.071	213	370
		y – Dir	vision Titl	e		

AFL CHAMPIONSHIP

12/23 - Dallas Texans 20, at Houston 17 (20T)

1962 NFL STANDINGS

NFL EAST -									
Team	W	L	Т	Pct	PF	PA			
y-New York Giants	12	2	0	.857	398	283			
Pittsburgh	9	5	0	.643	312	363			
Cleveland	7	6	1	.538	291	257			
Washington	5	7	2	.417	305	376			
Dallas Cowboys	5	8	1	.385	398	402			
St. Louis	4	9	1	.308	287	361			
Philadelphia	3	10	1	.231	282	356			
NFL WEST -									
Team	W	L	Т	Pct	PF	PA			
y-Green Bay	13	1	0	.929	415	148			
Detroit	11	3	0	.786	315	177			
Chicago	9	5	0	.643	321	287			
Baltimore	7	7	0	.500	293	288			
San Francisco	6	8	0	.429	282	331			
Minnesota	2	11	1	.154	254	410			
Los Angeles	1	12	1	.077	220	334			
y – Division Title									

NFL CHAMPIONSHIP

12/30 - Green Bay 16, at New York Giants 7

Head Coach: Frank Filchock AFI West: 3rd Home Stadium: Bears Stadium

	He	ad Coach: Frank	Filchock	AFL We	est: 3rd H	ome Stad	ium: Be	ars Sta	dium			
Sept 10 W 22- Sept 16 L 17- Sept 24 L 28- Oct 1 L 19- Oct 8 L 12- Oct 15 W 27- Oct 29 L 0- Nov 5 L 14- Nov 19 L 10- Nov 26 L 14- Dec 3 L 24-	ore -10 -45 -35 -33 -19 -24 -10 -37 -55 -19 -23 -45 -49	Opponent at Buffalo at Boston at N.Y. Titans at Oakland Dallas Oakland N.Y. Titans at San Diego Houston San Diego Buffalo at Houston Boston at Dallas	Atte	endance 16,636 14,479 14,381 8,361 14,500 11,129 12,508 32,584 11,569 7,645 27,874 9,303 8,000	RUSHIN Stone Bukaty Ames Frazier Herring Mingo Sturm Carmich Traynhar Stinnette Allen Tripucka TEAM BRONCC OPPONE	ael m e		No. 127 76 19 23 15 18 8 15 6 19 3 4 0 333 435	Yds. 505 187 114 110 74 51 31 124 12 8 -4 -8 -13 1091 1633	Avg. 4.0 2.5 6.0 4.8 4.9 2.8 3.9 1.6 2.0 0.4 -1.3 -2.0 -13.0 3.3 3.8	20 15 9 8 8 9 20 0 43	T[[
TEAM STATISTICS TOTAL FIRST DOWNS Rushing Passing Penally TOTAL NET YARDS Avg. Per Game NET YARDS RUSHING Avg. Per Game Total Rushes Avg. Per Rush NET YARDS PASSING Avg. Per Game Sacked/Yards Lost Att/Completions		3i 27 1i 7 ; 2 19 33/ 568/	265	Opp 233 83 127 23 4418 315.6 1633 116.6 435 3.7 2785 198.9 33/275 433/194	RECEIVI Taylor Frazier Stone Prebola Mingo Bukaty Stinnette Mingo Ames Hill Sturm Traynhar BRONCO OPPONE	m JS		No. 100 47 38 29 8 14 11 8 6 4 2 1 1 265	Yds. 1176 799 344 349 110 94 58 110 20 33 -1 -1 3004 3060	Avg. 12.7 17.0 9.1 12.0 13.8 6.7 5.3 13.8 3.3 -0.5 -1.0 11.3	52 87t 37 54 69 13 15 69 9 15 0 -1	TIC 2
Completion Pct. Had Intercepted PUNTS/AVERAGE PENALTIES/YARDS FUMBLES/BALL LOST TOUCHDOWNS Rushing Passing Defense/Returns PAT (Total) Kicking		80/3 60/3 33	560 //20 32 11 18 3 28 //27	44.8 26 77/40.5 98/799 25/14 56 17 30 9 37 36/38	Nugent Gonsoul McMillin McNama Hudson Stinnette Lambert BRONCC OPPONE	ara e i DS ENTS		No. 7 6 5 3 3 1 1 26 45	Yds. 77 76 56 85 16 40 5 355 818	Avg. 11.0 12.7 11.2 28.3 5.3 40.0 5.0 13.7 18.2	30 38 26 34 13 40 5 40	TI (
Running Passing FIELD GOALS			0/1 1/1 //25	1/1 0/1 13/26	PUNTING Herring OPPONE			No. 80 77	Yds. 3149 3120	Avg. 39.4 40.5	63 —	[(
Score By Periods BRONCOS OPPONENTS SCORING TD Frazier 8 Stone 8 Bukaty 5 Mingro 2	1 52 75 Ru 1 4 5 0	2 3 34 37 143 95 Pa Rt PA 6 1 0/ 4 — 0/ 0 — 0/ 2 — 11/(1)	0 0/0 0 0/0 0 0/0	- 251 - 432 S PTS 0 50 0 48 1 32	PUNT RI Frazier Carmich McNama Ames Gavin Mingo BRONCO OPPONE	ael ara		No. 18 7 4 2 1 1 33 26	Yds. 231 58 17 17 45 1 369 368	Avg. 12.8 8.3 4.3 8.5 45.0 1.0 11.2 14.2	55 29 9 13 45t 1 55	TI (
Mingo	0 0 2 0 0 0 11 17	2 — 11/1 0 — 16/1 4 — 0/ 0 — 0/ 1 — 0/ 1 — 0/ 11 — 0/ 18 3 27/2 30 9 52/5	6 5/15 0 0/0 0 0/0 0 0/0 0 0/0 0 0/0 7 8/25	0 32 0 31 0 24 0 12 0 8 0 6 0 6 1 251 0 432	KICKOFF Frazier Carmich Ames Stone Mingo Bukaty Gonsoul Hill Prebola Stinnette BRONCC OPPONE	in e)S	S	No. 18 16 12 9 4 3 1 1 1 66 42	Yds. 504 310 240 215 120 41 34 23 8 6 1501 720	Avg. 28.0 19.4 20.0 23.9 30.0 13.7 34.0 23.0 6.0 22.7 17.1	90t 31 30 76 30 20 34 23 8 6	TE 1
						Cash 7, F el 2, Konov						
PASSING Tripucka Herring Mingo Stone Taylor Frazier BRONCOS OPPONENTS	Att. 344 211 8 2 2 1 568 433	167 1 93 1 4 1 0 0	/ds. Co 690 160 136 18 0 0 0004	50mp.% 48.5 44.1 50.0 50.0 0.0 0.0 46.7 44.8	Yd./Att. 4.91 5.50 17.0 9.0 0.00 0.00 5.29 7.07	TD 10 5 2 1 0 0 18 30	TD% 2.9 2.4 25.0 50.0 0.0 0.0 3.2 6.9	Int 21 22 0 0 1 1 45 26	Int% 6.1 10.4 0.0 50.0 100.0 7.9 6.0	1		Rtg 47.3 30.0 135.4 120.8 0.0 40.0 66.9

1961 PRIMARY STARTERS

OFFF	ENSE —	DEFENSE -					
• • • •							
LE	Taylor, Lionel	LE	Cash, John				
LT	Mattox, Jack	LT	McFadin, Bud				
LG	Adamson, Ken	RT	Holz, Gordon				
C	Nichols, Mike	RE	Gavin, Chuck				
C	Barton, Jim	LLB	Hudson, Bob				
RG	Larpenter, Carl	MLB	McDaniel, Wahoo				
RT	Danenhauer, Eldon	RLB	Roehnelt, Bill				
TE	Prebola, Gene	RLB	Stalcup, Jerry				
FL	Frazier, Al	LC	McNamara, Bob				
QB	Tripucka, Frank	RC	McMillan, Jim				
QB	Herring, George	LS	Nugent, Phil				
НВ	Stone, Don	RS	Gonsoulin, Goose				
FB	Bukaty, Fred						

1961 COACHES

Frank Filchock (Head Coach), Ken Carpenter (Assistant), Dale Dodrill (Line).

1961 LEADERS / RANKINGS

			AFL	
NDIVIDUAL	PLAYER	NO.	RANK	AFL LEADERNO.
Points	Frazier	50	13	Cappelletti (BOS)147
Rushing Yards	Stone	505	6	Cannon (HOU)948
Passing Yards	Tripucka	1,690	6	Blanda (HOU) 3,330
Passer Rating	Tripucka	47.3	8	Blanda (HOU) 91.3
Receiving Yards	Taylor	1,176	2	Hennigan (HOU)1,746
Receptions	Taylor	100	1	Taylor (DEN)
Interceptions	Nugent	7	6t	Atkins (BUF)10
			AFL	
OFFENSE		NO.	RANK	AFL LEADERNO.
Points Per Game		17.9	7	Houston
Total Yards Per G	ame	272.2	7	Houston
Rushing Yards Pe	er Game	77.9	8	Dallas Texans 155.9
Net Passing Yard	s Per Game	194.3	3	Houston
			AFL	
DEFENSE		NO.	RANK	AFL LEADERNO.
Points Per Game		30.9	7	San Diego15.6
Total Yards Per G	ame	315.6	6	San Diego265.7
			_	
Rushing Yards Pe	er Game	116.6	5	Boston

All-AFL (2): DT Bud McFadin, WR Lionel Taylor. AFL All-Star Game (4): G Ken Adamson, S Goose Gonsoulin, DT Bud McFadin, HB Don Stone.

1961	AFL	. s	TAI	NDIN	IGS	
AFL EAST						
Team	W	L	T	Pct	PF	PA
y-Houston	10	3	1	.769	513	242
Boston	9	4	1	.692	413	313
New York Titans	7	7	0	.500	301	390
Buffalo	6	8	0	.429	294	342
AFL WEST						
Team	W	L	T	Pct	PF	PA
y-San Diego	12	2	0	.857	396	219
Dallas Texans	6	8	0	.429	334	343
Denver	3	11	0	.214	251	432
Oakland	2	12	0	.143	237	458
		y – Di	vision Titl	le		

AFL CHAMPIONSHIP

12/24 - Houston 10, at San Diego 3

1961 NFL STANDINGS

NFL EAST -						
Team	w	L	т	Pct	PF	PA
y-New York Giants	10	3	1	.769	368	220
Philadelphia	10	4	0	.714	361	297
Cleveland	8	5	1	.615	319	270
St. Louis	7	7	0	.500	279	267
Pittsburgh	6	8	0	.429	295	287
Dallas Cowboys	4	9	1	.308	236	380
Washington	1	12	1	.077	174	392
NFL WEST -						
Team	W	L	T	Pct	PF	PA
y-Green Bay	11	3	0	.786	391	223
Detroit	8	5	1	.615	270	258
Baltimore	8	6	0	.571	302	307
Chicago	8	6	0	.571	326	302
San Francisco	7	6	1	.538	346	272
Los Angeles	4	10	0	.286	263	333
Minnesota	3	11	0	.214	285	407
		v – Div	rision Titl	e		

NFL CHAMPIONSHIP

12/31 - at Green Bay 37, New York Giants 0

1960 FINAL STATISTICS (4-9-1)

	He	ad Coach: l	Frank Filchoo	ck AFL We	est : 4th	Home Sta	dium: Be	ars Sta	dium			
Date W-L	Score 13-10 27-21 24-28 31-14 19-23 31-24 14-17 25-45 7-34 10-20 38-38 27-30 33-41 10-48	at Boston at Buffalo at N.Y. Tita Oakland L.A. Charg Boston Dallas Texa Houston at Dallas Ti at Houston Buffalo N.Y. Titans at L.A. Cha at Oakland	ns ers ins exans	Attendance 21,597 15,229 20,462 18,372 19,141 12,683 13,002 14,489 21,000 20,778 7,785 5,861 9,928 7,000	RUSH Rolle Minogo Bell Carmi Strans Wegei Carpei McNai Brodai Allen Taylor Herrin Tripuc BRON OPPO	chael sky t nter mara ax g ka		No. 130 83 43 41 28 5 4 17 15 30 2 5 37 440 541	Yds. 501 323 238 211 78 37 13 33 18 -6 -46 -226 1195 2145	Avg. 3.9 3.9 5.5 5.1 2.8 7.4 3.3 1.9 0.6 -3.0 -9.2 -6.1 2.7 4.0	57 39 68 47 16 32 9 7 7 4 — — 68	TD 2 4 0 0 2 0 0 0 1 0 0 0 0 10 23
TEAM STATISTIC TOTAL FIRST DO Rushing Passing Penalty TOTAL NET YARL AVg. Per Game NET YARDS RUS AVg. Per Game Total Rushes NET YARDS PASS AVg. Per Game Att./Completion Completion Pc Had Intercepte PUNTS/AVERAGE FUMBLES/BALL I	OS HING HING HING HIS HING HIS HING HING HING HING HING HING HING HING		Den 248 84 141 23 4442 317.3 1195 85.4 440 3247 231.9 508/259 51.0 35 70/37.3 54/501 32/17	Opp 254 112 123 366.6 2145 153.2 541 2987 213.4 387/189 48.7 27 67/39.0 62/633 26/17	RECEI Taylor Carmi Carpel Rolle Greer Mingo Jessul Epper McNaı Allen Brodn Strans Carott Bell BRON OPPO	chael nter p son mara ax sky ners		No. 92 32 29 21 22 19 9 11 7 5 3 2 2 259 188	Yds. 1235 616 350 122 284 156 120 99 143 34 39 11 25 13 3247 2987	Avg. 13.4 19.3 12.1 5.8 12.9 8.2 13.3 9.0 20.4 6.8 3.7 12.5 6.5 12.5 15.8	80 59 36 33 33 18 26 16 55 17 19 11 20 11 80	TD 12 5 1 1 1 1 0 1 0 0 0 24 25
TOUCHDOWNS Rushing Passing Defense/Return Score By Periods BRONCOS OPPONENTS SCORING Mingo Taylor Carmichael Rolle McNamara Allen	5 1 42 96 TD Ru 6 4 12 0 7 2 3 2 2 1 1 1 1	93 8 108 9 Pa Rt 1 1 12 0 5 0 1 0 1 0 0 0	33/36 18/2 0/0 0/ 0/0 0/ 0/0 0/ 0/0 0/ 0/0 0/	/0 0 72 /0 0 42 /0 0 18 /0 0 12 /0 0 6	Gonso McNai Pyeatt Romir King Allisto Doyle Yelver BRON OPPO PUNTI Herrin	mara ne n ton COS NENTS		No. 11 4 4 3 2 1 1 1 27 35 No. 70 67	Yds. 98 63 60 69 18 65 24 20 417 340 Yds. 2610 2611	Avg. 8.9 15.8 15.0 23.0 9.0 65.0 24.0 20.0 15.4 9.7 Avg. 37.3 39.0	Long — — — — 65 24 20t 65 — Long 70	TD 0 0 1 0 0 0 0 1 2 3 B 0 0
Brodnax Carpenter Greer Pyeatt Yelverton Jessup BRONCOS OPPONENTS	1 0 1 0 1 0 1 0 1 0 1 0 37 10 49 19	1 0 1 0 1 0 0 1 0 1 1 0 24 3 25 5	0/0 0/0 0/0 0/0 0/0 0/0 0/0 0/0 0/0 0/0 0/0 0/0 33/36 18/2 44/47 17/2	70 0 6 70 0 6 70 0 6 70 0 6 70 0 6 70 0 6	Carmi McNa Mingo BRON	mara		No. 15 11 3 29 20	Yds. 101 68 92 261 149	Avg. 6.7 6.2 30.7 9.0 7.5	Long — 76t 76t —	TD 0 0 1 1 1
SACKS: Yelvertor 1, Nichols 1, Dav	n 6, Day 2, I	King 2, McFa	din 1.5, Hatle	y 1.5, Gavin	Carmi Mingo McNa Weger Strans Brodn Allen Bell Greer Strickl BRON	mara t t sky ax	IS	No. 22 9 6 7 5 2 1 1 67 54	Yds. 581 209 192 143 153 117 72 60 11 9 1547	Avg. 26.4 23.2 21.3 23.8 21.9 23.4 14.4 30.0 11.0 9.0 23.1 20.1	58 — — — — — — — — — — — — — — — — — 58 — —	TD 0 0 0 0 0 0 0 0 0 0 0 0 0 0 0 0 0 0 0
PASSING Tripucka Herring Mingo Carmichael BRONCOS OPPONENTS	Att. 478 22 7 1 508 387	Comp. 248 9 1 259 189	Yds. 3038 137 46 26 3247 2987	Comp.% 51.9 40.9 14.3 100.0 51.0 48.8	Yd./Att. 6.36 6.23 6.57 26.00 6.39 7.72	TD 24 0 0 0 24 25	5.0 0.0 0.0 0.0 4.7 6.5	Int 34 1 0 0 35 27	7.1 4.5 0.0 0.0 6.9 7.0		LG 80 21 46 26 80	Rtg. 58.9 43.2 54.5 118.8 58.2 67.4

1960 PRIMARY STARTERS

OFFENSE	DEFENSE -
LE Taylor, Lionel	LE Young, Joe
LE Greer, Jim	LE King, Don
LT Holz, Gordon	LT McFadin, Bud
LT Larpenter, Carl	RT Hatley, John
LG Adamson, Ken	RE Gavin, Chuck
C Nichols, Mike	RE Yelverton, Bill
RG Smith, Willie	LLB Mangum, Pete
RT Danenhauer, Eldon	LLB Hudson, Bob
RE Jessup, Bill	MLB Brown, Hardy
RE Epperson, Pat	MLB Kutchta, Frank
FL McNamara, Bob	RLB Day, Albert
FL Carpenter, Ken	LC Bernardi, Frank
QB Tripucka, Frank	LC McNamara, Bob
HB Bell, Henry	RC Pyeatt, John
HB Mingo, Gene	LS Romine, Al
FB Rolle, Dave	RS Gonsoulin, Goose

Frank Filchock (Head Coach), Jim Cason (Backfield), Dale Dodrill (Line).

1960 LEADERS / RANKINGS

	AFL	
PLAYER NO.	RANK	AFL LEADERNO.
Mingo123	1	Mingo (DEN)
Rolle501	8	Haynes (DLT)875
Tripucka3,038	1	Tripucka (DEN) 3,038
Tripucka58.9	7	Flores (OAK)71.8
Taylor1,235	3	Groman (HOU) 1,473
Taylor	1	Taylor (DEN)92
Gonsoulin11	1	Gonsoulin (DEN)
	AFL	
	RANK	AFL LEADERNO.
22.1	6	New York Titans27.3
ame	6	Houston
r Game	8	Dallas Texans 129.6
s Per Game231.9	3	Houston
	AFL	
NO.	RANK	AFL LEADERNO.
28.1	7	Dallas Texans 18.1
ame	8	Buffalo275.3
r Game	8	Dallas Texans
s Per Game213.4	5	Buffalo175.8
	Mingo	PLAYER NO. RANK Mingo .123 1 Rolle .501 8 Tripucka .3,038 1 Tripucka .58.9 7 Taylor .1,235 3 Taylor .92 1 Gonsoulin .11 1 AFL .NO. RANK .22.1 6 are .317.3 6 r Game .85.4 8 Per Game .231.9 3 AFL .NO. RANK .28.1 7 ame .366.6 8 r Game .153.2 8

All-AFL (3): S Goose Gonsoulin, DT Bud McFadin, WR Lionel Taylor.

1960	AFL	. s	TAI	NDIN	IGS	
AFL EAST						
Team	W	L	T	Pct	PF	PA
y-Houston	10	4	0	.714	379	285
New York Titans	7	7	0	.500	382	399
Buffalo	5	8	1	.385	296	303
Boston	5	9	0	.357	286	349
AFL WEST						
Team	W	L	T	Pct	PF	PA
y-L.A. Chargers	10	4	0	.714	373	336
Dallas Texans	8	6	0	.571	362	253
Oakland	6	8	0	.429	319	388
Denver	4	9	1	.308	309	393

y – Division Title

AFL CHAMPIONSHIP

1/1 - at Houston 24, L.A. Chargers 16

1960 NFL STANDINGS

NFL EAST -						
Team	W	L	Т	Pct	PF	PA
y-Philadelphia	10	2	0	.833	321	246
Cleveland	8	3	1	.727	362	217
New York Giants	6	4	2	.600	271	261
St. Louis	6	5	1	.545	288	230
Pittsburgh	5	6	1	.455	240	275
Washington	1	9	2	.100	178	309
NFL WEST -						
Team	W	L	Т	Pct	PF	PA
y-Green Bay	8	4	0	.667	332	209
Detroit	7	5	0	.583	239	212
San Francisco	7	5	0	.583	208	205
Baltimore	6	6	0	.500	288	234
Chicago	5	6	1	.455	194	299
L.A. Rams	4	7	1	.364	265	297
Dallas Cowboys	0	11	1	.000	177	369
		y – Di	vision Titl	е		

NFL CHAMPIONSHIP

12/26 – at Philadelphia 17, Green Bay 13





DENVER BRONCOS STARTERS, 1960-2009

Listed below are the usual starters, by position, for the Denver Broncos on a season-by-season basis from 1960-2009. A player must have been the starter for the majority of the games that season to be designated as the starter. If the number of starting assignments at a position were virtually equal, two players have been listed with the player who had the greater playing time listed first. The term "Ret" is used to designate a player

WIIU Wd	equal, two players have been as a kick return specialist.					•			uocu	to designate a player
	1960			1961			1962			1963
LE	OFFENSE 87 Lionel Taylor	LE	87	OFFENSE Lionel Taylor	LE	87	OFFENSE Lionel Taylor	SE	87	OFFENSE Lionel Taylor
LT	85 Jim Greer 74 Gordon Holz	LT	77	Jack Mattox	LT	72	Jerry Sturmn Jim Perkins	LT	76	Harold Olson
LG C	77 Carl Larpenter 60 Ken Adamson 51 Mike Nichols	LG C	60 51 52	Ken Adamson Mike Nichols Jim Barton	LG C	71 60 52	Jim Perkins Ken Adamson Jim Barton	LG C	71 67 72	Jim Perkins Bob McCullough Jerry Sturm
RG RT RE	71 Willie Smith 75 Eldon Danenhauer 81 Bill Jessup	RG RT TE	77 75 88	Carl Larpenter Eldon Danenhauer Gene Prebola	RG RT TE	67 75 88	Bob McCullough Eldon Danenhauer Gene Prebola	RG RT TE	62 75 88	Ernie Barnes Eldon Danenhauer Gene Prebola
FL	88 Pat Epperson 41 Bob McNamara	FL	42	Al Frazier (Ret)	FL	82	Bob Scarpitto	FL	82	Bob Scarpitto
QB	81 Ken Carpenter 18 Frank Tripucka	QB	18 16	Frank Tripucka	QB	42 18 17	Al Frazier (Ret) Frank Tripucka	QB	83 7 19	Bill Groman Mickey Slaughter Don Breaux
НВ	20 Henry Bell 21 Gene Mingo	НВ	34	George Herring Don Stone	HB	34 21	George Shaw Don Stone Gene Mingo	НВ	34 24	Don Stone Hewritt Dixon
FB P	35 Dave Rolle 16 George Herring 21 Gene Mingo	FB P	33 16	Fred Bukaty George Herring	FB P	35 55	Bo Dickinson Jim Fraser	FB P	3 51	Billy Joe Jim Fraser
PK Ret	21 Gene Mingo 40 Al Carmichael	PK	21	G. Mingo/84 J. Hill	PK	21	Gene Mingo	PK Ret	21 27	Gene Mingo Charley Mitchell
LE	DEFENSE 65 Joe Young	LE	66	DEFENSE John Cash	DE	61	DEFENSE Chuck Gavin	LE	83	DEFENSE
LT	65 Joe Young 70 Don King 64 Bud McFadin	LT	64	Bud McFadin	DT	64	Bud McFadin	LT	80 64	Ray Jacobs Ron Nery Bud McFadin
RT	67 John Hatley	RT	74	Gordon Holz	DT	73 74	Ike Lassiter Gordon Holz	RT	74	Gordy Holz
RE	61 Chuck Gavin 76 Bill Yelverton	RE	61	Chuck Gavin	DT	66	John Cash	RE	61	Chuck Gavin
LLB	33 Pete Mangum 53 Bob Hudson	LLB	53	Bob Hudson	LLB	55	Jim Fraser	LLB	33 53	John Nocera Tom Erlandson
MLB RLB	34 Hardy Brown 52 Frank Kutchta 84 Albert Day	MLB RLB	55 68	Wahoo McDaniel Bill Roehnelt	MLB LLB	55 68	Wahoo McDaniel Bill Roehnelt	MLB RLB	54 55	Wahoo McDaniel Jim Fraser
LC	43 Frank Bernardi	LC	62 41	Jerry Stalcup Bob McNamara	LCB	62 47	Jerry Stallcup John McGeever	LC	47	John McGeever
RC	41 Bob McNamara 83 John Pyeatt	RC	45	Jim McMillan	RCB	45	Jim McMillin	RC	24 27	Willie Brown Charlie Mitchell
LS RS	42 Al Romine 23 Goose Gonsoulin	LS RS	23	Phil Nugent Goose Gonsoulin	LS RS	46 23	Bob Zeman Goose Gonsoulin	LS RS	46 23	Bob Zeman Goose Gonsoulin
	1964			1965			1966			1967
SE	OFFENSE 87 Lionel Taylor 73 Harold Olson	SE LT	87	DFFENSE Lionel Taylor	SE	87	OFFENSE Lionel Taylor	SE	41	OFFENSE Eric Crabtree
LT LG	71 Jim Perkins	LT LG	77 72	Bob Breitenstein Jerry Sturm	LT LG	76 72	Bob Breitenstein	LT	64	Sam Brunelli
						12	Jerry Sturm	LG	67	George Goeddeke
С	68 Tom Nomina 72 Jerry Sturm	С	68 52	Tom Nomina Ray Kubala	C			C	67 59	George Goeddeke Larry Kaminski
C RG	72 Jerry Sturm 67 Bob McCullough	C RG	68	Tom Nomina		52 59 79	Ray Kubala Larry Kaminski John Gonzaga			
RG RT	72 Jerry Sturm 67 Bob McCullough 75 Eldon Danenhauer	RG RT	68 52 67 75	Tom Nomina Ray Kubala Bob McCullough Elden Danenhauer	C RG RT	52 59 79 64 74	Ray Kubala Larry Kaminski John Gonzaga Jon Homan Lee Burnet	C RG RT	59 73 78	Larry Kaminski Pat Mattson Tom Cichowski
RG	72 Jerry Sturm 67 Bob McCullough 75 Eldon Danenhauer 30 Hewritt Dixon 82 Bob Scarpitto	RG	68 52 67	Tom Nomina Ray Kubala Bob McCullough Elden Danenhauer Hewritt Dixon Al Denson	C RG	52 59 79 64	Ray Kubala Larry Kaminski John Gonzaga Jon Homan	C RG	59 73	Larry Kaminski Pat Mattson
RG RT TE	72 Jerry Sturm 67 Bob McCullough 75 Eldon Danenhauer 30 Hewritt Dixon 82 Bob Scarpitto 88 Al Denson 15 Jacky Jee	RG RT TE	68 52 67 75 30 88 82 7	Tom Nomina Ray Kubala Bob McCullough Elden Danenhauer Hewritt Dixon Al Denson Bob Scarpitto	C RG RT TE	52 59 79 64 74 88 82	Ray Kubala Larry Kaminski John Gonzaga Jon Homan Lee Burnet Al Denson Bob Scarpitto	C RG RT TE	59 73 78 85	Larry Kaminski Pat Mattson Tom Cichowski Tom Beer
RG RT TE FL	72 Jerry Sturm 67 Bob McCullough 75 Eldon Danenhauer 30 Hewritt Dixon 82 Bob Scarpitto 88 Al Denson 15 Jacky Jee	RG RT TE FL	68 52 67 75 30 88 82 7 10 28	Tom Nomina Ray Kubala Bob McCullough Elden Danenhauer Hewritt Dixon Al Denson Bob Scarpitto Mickey Slaughter John McCornick	C RG RT TE FL	52 59 79 64 74 88 82 10 15 28	Ray Kubala Larry Kaminski John Gonzaga Jon Homan Lee Burnet Al Denson Bob Scarpitto John McCormick Max Chohoian	C RG RT TE FL	59 73 78 85 88 13 44	Larry Kaminski Pat Mattson Tom Cichowski Tom Beer Al Denson Steve Tensi
RG RT TE FL QB	72 Jerry Sturm 67 Bob McCullough 75 Eldon Danenhauer 30 Hewritt Dixon 82 Bob Scarpitto 84 Al Denson 15 Jacky Lee 7 Mickey Slauchter	RG RT TE FL QB	68 52 67 75 30 88 82 7 10 28 27 2	Tom Nomina Ray Kubala Bob McCullough Elden Danenhauer Hewritt Dixon Al Denson Bob Scarpitto Mickey Slaughter John McCormick Abner Haynes (Ret) Charlie Mitchell	C RG RT TE FL QB	52 59 79 64 74 88 82 10	Ray Kubala Larry Kaminski John Gonzaga Jon Homan Lee Burnet Al Denson Bob Scarpitto	C RG RT TE FL QB	59 73 78 85 88 13 44 27 31	Larry Kaminski Pat Mattson Tom Cichowski Tom Beer Al Denson Steve Tensi Floyd Little (Ret) Charlie Mitchell Bo Hickey
RG RT TE FL QB HB	72 Jerry Sturm 67 Bob McCullough 75 Eldon Danenhauer 30 Hewritt Dixon 82 Bob Scarpitto 83 Al Denson 15 Jacky Lee 7 Mickey Slaughter 27 Charley Mitchell 84 Alner Haynes 85 Billy Joe	RG RT TE FL QB HB	68 52 67 75 30 88 82 7 10 28 27	Tom Nomina Ray Kubala Bob McCullough Elden Danenhauer Hewritt Dixon Al Denson Bob Scarpitto Mickey Slaughter John McCormick Abner Haynes (Ret) Charlie Mitchell Cookie Gilchrist Wendell Haves	C RG RT TE FL QB HB	52 59 79 64 74 88 82 10 15 28 27 33	Ray Kubala Larry Kaminski John Gonzaga Jon Homan Lee Burnet Al Denson Bob Scarpitto John McCormick Max Chobolan Abner Haynes (Ret) Charlie Mitchell Wendell Hayes	C RG RT TE FL QB HB	59 73 78 85 88 13 44 27 31 33	Larry Kaminski Pat Mattson Tom Cichowski Tom Beer Al Denson Steve Tensi Floyd Little (Ret) Charlie Mitchell Bo Hickey Wendell Haves
RG RT TE FL QB HB FB	72 Jerry Sturm 67 Bob McCullough 75 Eldon Danenhauer 30 Hewritt Dixon 82 Bob Scarpitto 88 Al Denson 15 Jacky Lee 7 Mickey Slaughter 27 Charley Mitchell 28 Abner Haynes 3 Billy Joe	RG RT TE FL QB HB FB	68 52 67 75 30 88 82 7 10 28 27 2 29 82	Tom Nomina Ray Kubala Bob McCullough Elden Danenhauer Hewritt Dixon Al Denson Bob Scarpitto Mickey Slaughter John McCormick Abner Haynes (Ret) Charlie Mitchell	C RG RT TE FL QB HB	52 59 79 64 74 88 82 10 15 28 27 33	Ray Kubala Larry Kaminski John Gonzaga Jon Homan Lee Burnet Al Denson Bob Scarpitto John McCormick Max Choboian Abner Haynes (Ret) Charlie Mitchell Wendell Hayes	C RG RT TE FL QB HB FB	59 73 78 85 88 13 44 27 31	Larry Kaminski Pat Mattson Tom Cichowski Tom Beer Al Denson Steve Tensi Floyd Little (Ret) Charlie Mitchell Bo Hickey
RG RT TE FL QB HB FB PK Ret	72 Jerry Sturm 67 Bob McCullough 75 Eldon Danenhauer 30 Hewritt Dixon 82 Bob Scarpitto 88 Al Denson 15 Jacky Lee 7 Mickey Slaughter 27 Charley Mitchell 28 Abner Haynes 3 Billy Joe 51 Jim Fraser 1 Gene Mingo 77 Dick Guesman 40 Odell Barry DEFENSE	RG RT TE FL QB HB FB PK Ret	68 52 67 75 30 88 82 7 10 28 27 2 29 82 12 42	Tom Nomina Ray Kubala Bob McCullough Elden Danenhauer Hewritt Dixon Al Denson Bob Scarpitto Mickey Slaughter John McCormick Abner Haynes (Ret) Charlie Mitchell Cookie Gilchrist Wendell Hayes Bob Scarpitto Gary Kroner	C RG RT TE FL QB HB FB	52 59 79 64 74 88 82 10 15 28 27 33 82 12	Ray Kubala Larry Kaminski John Gonzaga Jon Homan Lee Burnet Al Denson Bob Scarpitto John McCormick Max Choboian Abner Haynes (Ret) Charlie Mitchell Wendell Hayes Bob Scarpitto Gary Kroner	C RG RT TE FL QB HB FB P PK	59 73 78 85 88 13 44 27 31 33 82 2	Larry Kaminski Pat Mattson Tom Cichowski Tom Beer Al Denson Steve Tensi Floyd Little (Ret) Charlie Mitchell Bo Hickey Wendell Hayes Bob Scarpitto Bob Humphreys DEFENSE
RG RT TE FL OB HB FB PK Ret	72 Jerry Sturm 67 Bob McCullough 75 Eldon Danenhauer 30 Hewritt Dixon 82 Bob Scarpitto 88 Al Denson 15 Jacky Lee 7 Mickey Slaughter 27 Charley Mitchell 28 Abner Haynes 3 Billy Joe 51 Jim Fraser 2 Gene Mingo 77 Dick Guesman 42 Odell Barry DEFENSE 83 Ray Jacobs	RG RT TE FL QB HB FB PC Ret	68 52 67 75 30 88 82 7 10 28 27 2 2 29 82 12 42	Tom Nomina Ray Kubala Bob McCullough Elden Danenhauer Hewritt Dixon Al Denson Bob Scarpitto Mickey Slaughter John McCormick Abner Haynes (Ret) Corkie Gilchrist Wendell Hayes Bob Scarpitto Gary Kroner Odell Barry	C RG RT TE FL QB HB FB PK	52 59 79 64 74 88 82 10 15 28 27 33 82 12	Ray Kubala Larry Kaminski John Gonzaga Jon Homan Lee Burnet Al Denson Bob Scarpitto John McCormick Max Choboian Abner Haynes (Ret) Charlie Mitchell Wendell Hayes Bob Scarpitto Gary Kroner	C RG RT TE FL QB HB FB	59 73 78 85 88 13 44 27 31 33 82 2	Larry Kaminski Pat Mattson Tom Cichowski Tom Beer Al Denson Steve Tensi Floyd Little (Ret) Charlie Mitchell Bo Hickey Wendell Hayes Bob Scarpitto Bob Humphreys DEFENSE Rex Mirich
RG RT TE FL QB HB FB PK Ret	72 Jerry Sturm 67 Bob McCullough 75 Eldon Danenhauer 30 Hewritt Dixon 82 Bob Scarpitto 88 Al Denson 15 Jacky Lee 7 Mickey Slaughter 27 Charley Mitchell 28 Abner Haynes 3 Billy Joe 51 Jim Fraser 1 Gene Mingo 77 Dick Guesman 40 Odell Barry DEFENSE	RG RT TE FL QB HB FB PK Ret	68 52 67 75 30 88 82 7 10 28 27 2 29 82 12 42	Tom Nomina Ray Kubala Bob McCullough Elden Danenhauer Hewritt Dixon Al Denson Bob Scarpitto Mickey Slaughter John McCormick Abner Haynes (Ret) Charlie Mitchell Cookie Gilchrist Wendell Hayes Bob Scarpitto Gary Kroner	C RG RT TE FL QB HB FB	52 59 79 64 74 88 82 10 15 28 27 33 82 12	Ray Kubala Larry Kaminski John Gonzaga Jon Homan Lee Burnet Al Denson Bob Scarpitto John McCormick Max Chobolan Abner Haynes (Ret) Charlie Mitchell Wendell Hayes Bob Scarpitto Gary Kroner DEFENSE Max Leetzow Don La Rose Bay Jerobs	C RG RT TE FL QB HB FB P PK	59 73 78 85 88 13 44 27 31 33 82 2	Larry Kaminski Pat Mattson Tom Cichowski Tom Beer Al Denson Steve Tensi Floyd Little (Ret) Charlie Mitchell Bo Hickey Wendell Hayes Bob Scarpitto Bob Humphreys DEFENSE
RG RT TE FL QB HB FB PK Ret LE LT RT	72 Jerry Sturm 67 Bob McCullough 75 Eldon Danenhauer 30 Hewritt Dixon 82 Bob Scarpitto 88 Al Denson 15 Jacky Lee 7 Mickey Slaughter 27 Charley Mitchell 28 Abner Haynes 3 Billy Joe 51 Jim Fraser 1 Gene Mingo 77 Dick Guesman 40 Odell Barry DEFENSE 83 Ray Jacobs 77 Dick Guesman 77 Dick Guesman 78 Dick Guesman 79 Dick Guesman 70 Charlie Janerette 80 Ed Cooke	RG RT TE FL QB HB FB PK Ret LE LT RT	68 52 67 75 30 88 82 7 10 28 27 29 82 12 42 80 83 70 81 78	Tom Nomina Ray Kubala Bob McCullough Elden Danenhauer Hewritt Dixon Al Denson Bob Scarpitto Mickey Slaughter John McCornick Abner Haynes (Ret) Charlie Mitche Cookie Gilchrist Wendell Hayes Bob Scarpitto Garpitto Gell Barry Deller Service Ed Cooke Ray Jacobs Charlie Janerette Max Leetznw	C RG RT TE FL OB HB FB PK	52 59 79 64 74 88 82 10 15 28 27 33 82 12	Ray Kubala Larry Kaminski John Gonzaga Jon Homan Lee Burnet Al Denson Bob Scarpitto John McCormick Max Choboian Abner Haynes (Ret) Charlie Mitchell Wendell Hayes Bob Scarpitto Gary Kroner DEFENSE Max Leetzow Don La Rose Ray Jacobs Larry Cox Bill Keating Bob Young	C RG RT TE FL QB HB FB FR CLE LT RT RE	59 73 78 85 88 13 44 27 31 33 32 2 75 62 63 87	Larry Kaminski Pat Mattson Tom Cichowski Tom Beer Al Denson Steve Tensi Floyd Little (Ret) Charlie Mitchell Bob Hickey Wendell Hayes Bob Scarpitto Bob Humphreys DEFENSE Rex Mirich Jerry Inman Dave Costa Richard Jackson
RG RT TE FL QB HB FB PK Ret LE LT RT RE LLB	72 Jerry Sturm 67 Bob McCullough 75 Eldon Danenhauer 88 Al Denson 10 Jacky Lee 7 Mickey Slaughter 7 Charley Mitchell 28 Abner Haynes 3 Billy Joe 51 Jim Fraser 6 Gene Mingo 7 Dick Guesman 70 Charlie Janerette 80 Ed Cooke 80 Leroy Moore 50 Jerry Hopkins 51 Tom Erlandson	RG RT TE FL QB HB FB PK Ret LE LT RT RE	68 52 67 75 30 88 82 7 10 28 27 2 29 82 12 42 80 83 70 81 78 53	Tom Nomina Ray Kubala Bob McCullough Elden Danenhauer Hewritt Dixon Al Denson Bob Scarpitto Mickey Slaughter John McCornick Abner Haynes (Ret) Charle Mitchel Cookie Glichrist Wendell Hayes Bob Scarpitto Gary Kroner Odell Barry DEFENSE Ed Cooke Ray Jacobs Charlie Janerette Max Leetzow Tom Erlandson	C RG RT TE FL OB HB FB PK LE LT RE LLB	52 59 79 64 74 88 82 10 15 28 27 33 82 12 81 80 83 66 61 60 50 50 50 50 50 50 50 60 60 60 60 60 60 60 60 60 60 60 60 60	Ray Kubala Larry Kaminski John Gonzaga Jon Homan Lee Burnet Al Denson Bob Scarpitto John McCormick Max Choboian Abner Haynes (Ret) Charlie Mitchell Wendell Hayes Bob Scarpitto Gary Kroner DEFENSE Max Leetzow Don La Rose Ray Jacobs Larry Cox Bill Keating Bob Young Jerry Hopkins Eugene Jeter	C RG RT TE FL QB HB FB PK LE LT RT RE LLB	59 73 78 85 88 13 444 27 31 33 82 2 75 62 63 87 50	Larry Kaminski Pat Mattson Tom Cichowski Tom Beer Al Denson Steve Tensi Floyd Little (Ret) Charlie Mitchell Bo Hickey Wendell Hayes Bob Scarpitto Bob Humphreys DEFENSE Rex Mirich Jerry Inman Dave Costa Richard Jackson Carl Cunningham
RG RT TE FL OB HB FB PK Ret LE LT RT RE LLB	72 Jerry Sturm 67 Bob McCullough 75 Eldon Danenhauer 88 Al Denson 10 Jacky Lee 7 Mickey Slaughter 7 Charley Mitchell 28 Abner Haynes 3 Billy Joe 51 Jim Fraser 21 Gene Mingo 7 Dick Guesman 42 Odell Barry DEFENSE 83 Ray Jacobs 77 Dick Guesman 70 Charlie Janerette 80 Ed Cooke 80 Leroy Moore 51 Jerry Hopkins 72 Direction Charlie Janerette 80 Ed Cooke 80 Leroy Moore 81 Jerry Hopkins 82 Jerry Hopkins 83 Tom Erlandson 84 Jerry Hopkins 85 Jerry Hopkins 86 Jerry Hopkins 87 Jerri Frandson 88 Jerry Hopkins 88 Jerri Frandson 89 Jerry Hopkins 80 Jerry Hopkins 81 Jerry Hopkins 82 Jerry Hopkins 83 Jerry Handson	RG RT TE FL QB HB FB PK Ret LE LT RT RE LLB MLB	68 52 67 75 30 88 82 7 10 22 29 82 27 2 29 82 12 42 80 83 70 81 78 53	Tom Nomina Ray Kubala Bob McCullough Elden Danenhauer Hewritt Dixon Al Denson Bob Scarpitto Mickey Slaughter John McCornick Abner Haynes (Ret) Charlie Mitchel Charlie Mitchel Bob Scarpitto Gary Kroner Odell Barry DEFENSE Ed Cooke Ray Jacobs Charlie Janerette Max Leetzow Leroy Moore Tom Erlandson Jerfandson	C RG RT TE FL QB HB FB PK LE LT RT RE LLB MLB	52 59 79 64 74 88 82 10 15 28 27 33 82 12 81 80 66 61 60 55 55	Ray Kubala Larry Kaminski John Gonzaga Jon Homan Lee Burnet Al Denson Bob Scarpitto John McCormick Max Choboian Abner Haynes (Ret) Charlie Mitchell Wendell Hayes Bob Scarpitto Gary Kroner DEFENSE Max Leetzow Don La Rose Ray Jacobs Larry Cox Bill Keating Bob Young Jery Hopkins Eugene Jeter Archie Matsos	C RG RT TE FL OB HB FB PK LE LT RT RE LLB MLB	59 73 78 85 88 13 44 27 31 33 82 2 75 62 63 87 50 57 55	Larry Kaminski Pat Mattson Tom Cichowski Tom Beer Al Denson Steve Tensi Floyd Little (Ret) Charlie Mitchell Bo Hickey Wendell Hayes Bob Scarpitto Bob Humphreys DEFENSE Rex Mirich Jerry Inman Dave Costa Richard Jackson Carl Cunningham John Huard Pete Duranko
RG RT TE FL OB HB FB PK Ret LE LT RT RE LLB MLB RLB	72 Jerry Sturm 67 Bob McCullough 75 Eldon Danenhauer 88 Al Denson 15 Jacky Lee 7 Mickey Slaughter 7 Charley Mitchell 28 Abner Haynes 38 Billy Joe 51 Jim Fraser 21 Gene Mingo 77 Dick Guesman 42 Odell Barry DEFENSE 83 Ray Jacobs 77 Dick Guesman 70 Charlie Janerette 80 Ed Cooke 80 Leroy Moore 51 Jerry Hopkins 75 Jom Frandron 80 Ed Cooke 80 Leroy Moore 81 Jerry Hopkins 82 Tom Frlandson 83 Tom Erlandson 84 Jim Fraser	RG RT TE FL QB HB FB PK Ret LE LT RT RE LLB MLB RLB	68 52 67 75 30 88 82 7 10 28 29 82 12 42 42 83 70 81 77 83 53 50 54 56	Tom Nomina Ray Kubala Bob McCullough Elden Danenhauer Hewritt Dixon Al Denson Bob Scarpitto Mickey Slaughter John McCornick Abner Haynes (Ret) Charlie Mitchel Charlie Mitchel Bob Scarpitto Gary Kroner Odell Barry DEFENSE Ed Cooke Ray Jacobs Charlie Janerette Max Leetzow Leroy Moore Tom Erlandson Janerette Max Leetzow Leroy Hopkins Ed Cummings John Bramlett	C RG RG RT TE FL OB HB FB PPK	52 59 79 64 74 88 82 10 15 28 27 33 82 12 81 80 66 61 60 50 51 55 56	Ray Kubala Larry Kaminski John Gonzaga Jon Homan Lee Burnet Al Denson Bob Scarpitto John McCormick Max Choboian Abner Haynes (Ret) Charlie Mitchell Wendell Hayes Bob Scarpitto Gary Kroner DEFENSE Max Leetzow Don La Rose Ray Jacobs Larry Cox Bill Keating Bob Young Jery Hopkins Eugene Jeter Archie Matsos John Bramlett	C RG RT TE FL OB HB FB PK LE LT RE LLB MLB RLB	59 73 78 85 88 13 44 27 31 33 82 2 75 62 63 87 50 57 55 54 58	Larry Kaminski Pat Mattson Tom Cichowski Tom Beer Al Denson Steve Tensi Floyd Little (Ret) Charlie Mitchell Bo Hickey Wendell Hayes Bob Scarpitto Bob Humphreys DEFENSE Rex Mirich Jerry Inman Dave Costa Richard Jackson Carl Cunningham John Huard Pete Duranko Chip Myrtle Frank Richter
RG RT TE FL OB HB FB PK Ret LE LT RT RE LLB MLB RLB	72 Jerry Sturm 67 Bob McCullough 75 Eldon Danenhauer 88 Al Denson 15 Jacky Lee 7 Mickey Slaughter 7 Charley Mitchell 28 Abner Haynes 3 Billy Joe 51 Jim Fraser 21 Gene Mingo 7 Dick Guesman 42 Odell Barry DEFENSE 83 Ray Jacobs 77 Dick Guesman 70 Charlie Janerette 80 Ed Cooke 80 Leroy Moore 51 Jim Fraser 81 Gene Mingo 91 Dick Guesman 92 Odell Barry 93 Jacobs 94 Jacobs 95 John Starbey Hopkins 95 John Frandson 95 Jarry Hopkins 95 John Frandson 95 Jim Fraser 94 Willie Brown	RG RT TE FL QB HB FB PK Ret LE LT RT RE LLB MLB RLB	68 52 67 75 30 88 82 7 10 28 27 22 9 82 12 42 80 83 70 81 78 53 50 54 56 56 56 57 57 58 58 58 58 58 58 58 58 58 58 58 58 58	Tom Nomina Ray Kubala Bob McCullough Elden Danenhauer Hewritt Dixon Al Denson Bob Scarpitto Mickey Slaughter John McCornick Abner Haynes (Ret) Charlie Mitchel Cookie Gilchrist Wendell Hayes Bob Scarpitto Gary Kroner Odell Barry DEFENSE Ed Cooke Ray Jacobs Charlie Janerette Max Leetzow Leroy Moore Tom Erlandson Janerette Max Leetzow Leroy Moore Tom Erlandson John Bramlett Willie Brown Jim McMillan	CCRGGRTTE	52 59 79 64 74 88 88 82 10 15 28 27 33 82 12 81 80 66 61 60 50 55 55 56 24 21	Ray Kubala Larry Kaminski John Gonzaga John Homan Lee Burnet Al Denson Bob Scarpitto John McCormick Max Choboian Abner Haynes (Ret) Charlie Mitchell Wendell Hayes Bob Scarpitto Gary Kroner DEFENSE Max Leetzow Don La Rose Ray Jacobs Larry Cox Bill Keating Bob Young Jerry Hopkins Eugene Jeter Archie Matsos John Bramlett Willie Brown Goldie Sellers (Ret)	C RG RT TE FL OB HB FB LT RT RE LLB MLB RLB LC	59 73 78 85 88 13 44 27 75 62 63 87 50 57 55 54 58 21	Larry Kaminski Pat Mattson Tom Cichowski Tom Beer Al Denson Steve Tensi Floyd Little (Ret) Charlie Mitchell Bo Hickey Wendell Hayes Bob Scarpitto Bob Humphreys DEFENSE Rex Mirich Jerry Inman Dave Costa Richard Jackson Carl Cunningham John Huard Pete Duranko Chip Myrtle Frank Richter Goldie Sellers (Ret)
RG RT TE FL OB HB FB PK Ret LE LT RT RE LLB MLB RLB	72 Jerry Sturm 67 Bob McCullough 75 Eldon Danenhauer 88 Al Denson 15 Jacky Lee 7 Mickey Slaughter 7 Charley Mitchell 28 Abner Haynes 38 Billy Joe 51 Jim Fraser 21 Gene Mingo 77 Dick Guesman 42 Odell Barry DEFENSE 83 Ray Jacobs 77 Dick Guesman 70 Charlie Janerette 80 Ed Cooke 80 Leroy Moore 51 Jerry Hopkins 75 Jom Frandron 80 Ed Cooke 80 Leroy Moore 81 Jerry Hopkins 82 Tom Frlandson 83 Tom Erlandson 84 Jim Fraser	RG RT TE FL QB HB FB PK Ret LE LT RT RE LLB MLB RLB	68 52 67 75 300 88 88 27 7 10 28 22 29 82 12 42 80 83 70 81 77 83 53 54 54 54 54 54 54 54 54 54 54 54 54 54	Tom Nomina Ray Kubala Bob McCullough Elden Danenhauer Hewritt Dixon Al Denson Bob Scarpitto Mickey Slaughter John McCormick Abner Haynes (Ret) Charlie Mitchel Cookie Gilchrist Wendell Hayes Bob Scarpitto Gary Kroner Odell Barry DEFENSE Ed Cooke Ray Jacobs Charlie Agochs Charlie Jacobs Charlie Jacobs Charlie Jacobs Charlie Janerette Max Leetzow Lercy Moore Tom Erlandson Jerry Hopkins Ed Cummings John Bramlett Willie Brown Jim McMillan John McGeever Miller Farr	C RG RG RT TE FL OB HB FB PPK	52 59 79 64 74 88 82 10 15 28 27 33 82 12 81 80 83 66 61 60 50 51 55 56 24	Ray Kubala Larry Kaminski John Gonzaga John Homan Lee Burnet Al Denson Bob Scarpitto John McCormick Max Choboian Abner Haynes (Ret) Charlie Mitchell Wendell Hayes Bob Scarpitto Gary Kroner DEFENSE Max Leetzow Don La Rose Ray Jacobs Larry Cox Bill Keating Bob Young Jerry Hopkins Eugene Jeter Archie Matsos John Bramlett Willie Brown	C RG RT TE FL OB HB FB PK LE LT RE LLB MLB RLB	59 73 78 85 88 13 44 27 31 33 82 2 75 62 63 87 50 57 55 54 58	Larry Kaminski Pat Mattson Tom Cichowski Tom Beer Al Denson Steve Tensi Floyd Little (Ret) Charlie Mitchell Bo Hickey Wendell Hayes Bob Scarpitto Bob Humphreys DEFENSE Rex Mirich Jerry Inman Dave Costa Richard Jackson Carl Cunningham John Huard Pete Duranko Chip Myrtle Frank Richter
RG RT TE FL OB HB FB PK Ret LE LT RT RE LLB MLB RLB LC RC	72 Jerry Sturm 67 Bob McCullough 75 Eldon Danenhauer 88 Al Denson 15 Jacky Lee 7 Mickey Slaughter 7 Charley Mitchell 28 Abner Haynes 3 Billy Joe 51 Jim Fraser 21 Gene Mingo 77 Dick Guesman 42 Odell Barry DEFENSE 83 Ray Jacobs 77 Dick Guesman 70 Charlie Janerette 80 Ed Cooke 80 Leroy Moore 51 Jim Fraser 81 Gene Mingo 72 Dick Guesman 74 Odell Barry DEFENSE 83 Ray Jacobs 75 Dick Guesman 76 Charlie Janerette 80 Ed Cooke 80 Leroy Moore 51 Jim Fraser 52 Willie Brown 53 Tom Erlandson 54 Willie Brown 55 Willie Brown 56 Willie Brown 57 Willie Brown 58 Willie Brown 59 Willie West 60 John Griffin	RG RT TE FL OB HB FB PP K Ret LE LT RT RE LLB RLB RLB RLB RC RC	68 52 67 75 30 88 82 7 10 28 27 22 9 82 12 42 80 83 70 81 70 83 70 85 54 56 47 56 56 56 56 56 56 56 56 56 56 56 56 56	Tom Nomina Ray Kubala Bob McCullough Elden Danenhauer Hewritt Dixon Al Denson Bob Scarpitto Mickey Slaughter John McCornick Abner Haynes (Ret) Charlie Mitchel Cookie Gilchrist Wendell Hayes Bob Scarpitto Gary Kroner Odell Hayes Ed Cooke Ray Jacobs Charlie Janerette Max Leetzow Leroy Moore Tom Erlandson Janerette Wax Leetzow Leroy Moore Tom Erlandson John Bramlett Willie Brown Willie Brown Jim McMillan John McGeever	CCRGRTTE	52 59 79 64 88 82 10 15 28 27 33 82 12 81 80 83 66 61 60 50 51 55 56 24 21 48	Ray Kubala Larry Kaminski John Gonzaga John Homan Lee Burnet Al Denson Bob Scarpitto John McCormick Max Choboian Abner Haynes (Ret) Charlie Mitchell Wendell Hayes Bob Scarpitto Gary Kroner DEFENSE Max Leetzow Don La Rose Ray Jacobs Larry Gox Bill Keating Bob Young Jerry Hopkins Eugene Jeter Archie Matsos John Bramlett Willie Brown Goldie Sellers (Ret) Nemiah Wilson	C RG RT TE FL OB HB FB PPK	59 73 78 85 88 13 44 27 31 33 82 2 75 62 63 87 50 55 54 58 21 48	Larry Kaminski Pat Mattson Tom Cichowski Tom Beer Al Denson Steve Tensi Floyd Little (Ret) Charlie Mitchell Bo Hickey Wendell Hayes Bob Scarpitto Bob Humphreys DEFENSE Rex Mirich Jerry Inman Dave Costa Richard Jackson Carl Cunningham John Huard Pete Duranko Chip Myrtle Frank Richter Goldie Sellers (Ret) Nemiah Wilson





					1	ii		
		1968			969			1970
		FFENSE	0.5		ENSE	0.5		OFFENSE
SE	88 42	Al Denson Billy Van Heusen	SE	88 84	Al Denson Mike Haffner	SE	88 42	Al Denson Bill Van Heusen
LT	72	Sam Brunelli	LT	72	Sam Brunelli	LT	72	Sam Brunelli
LG C	67 59	George Goeddeke Larry Kaminski	LG C	67 59	George Goeddeke Larry Kaminski	LG C	67 59	George Goeddeke Larry Kaminski
		-			-			•
RG	60 64	Bob Young Jon Homan	RG	60	Bob Young	RG	60	Bob Young
RT	74 85	Mike Current Tom Beer	RT	74 85	Mike Current Tom Beer	RT	74 83	Mike Current Jim Whalen
TE		TOTAL DEEL	TE	82	Dave Pivec	TE	81	Billy Masters
WR	41 80	Eric Crabtree Jimmy Jones	WR	89	John Embree	WR	84	Mike Haffner
QB	15	Marlin Briscoe	QB	13	Steve Tensi	QB	14	Peter Liske
НВ	13 44	Steve Tensi Floyd Little (Ret)	НВ	14 44	Peter Liske Floyd Little	НВ	13 44	Steve Tensi Floyd Little
	22	Fran Lynch		26	Frank Quayle		11	Bobby Anderson (Ret)
FB	32 40	Garrett Ford Brendan McCarthy	FB	22 39	Fran Lynch Tom Smilev	FB	33 35	Willis Crenshaw Clem Turner
Р	42	Billy Van Heusen	P	42	Bill Van Heusen	Р	42	Bill Van Heusen
PK	3	Bobby Howfield	PK	34 3	Gus Hollomon Bob Howfield	PK	3	Bob Howfield
			Ret	29	Wandy Williams			
		EFENSE			ENSE			DEFENSE
LE	55 70	Pete Duranko Paul Smith	LE	87	Rich Jackson	LE	87	Rich Jackson
LT	62	Jerry Inman	LT	70	Paul Smith	LT	70	Paul Smith
RT	75 63	Rex Mirich Dave Costa	RT	62 63	Jerry Inman Dave Costa	RT	63	Dave Costa
RE	87	Richard Jackson	RE	55	Pete Duranko	RE	55	Pete Duranko
LLB MLB	50 57	Carl Cunningham John Huard	LLB MLB	50 57	Carl Cunningham John Huard	LLB MLB	50 52	Carl Cunningham Fred Forsberg
							57	John Huard
RLB	52 54	Fred Forsberg Chip Myrtle	RLB	54	Chip Myrtle	RLB	54	Chip Myrtle
LC RC	20 23	Charlie Greer Drake Garrett	LC RC	40 36	Grady Cavness Billy Thompson (Ret)	LC RC	28 36	Cornell Gordon Billy Thompson (Ret)
FS	28	Jack Lentz	FS	43	Pete Jaquess	FS	43	Pete Jaquess
SS	43	Pete Jaquess	SS	41 20	George Burrell Charles Greer	SS	47 20	Paul Martha Charles Greer
00	34	Gus Hollomon			onarios dissi	00		Charles disci
		1971		10	972			1973
	0	FFENSE		OFF	ENSE			OFFENSE
SE	0 1 42	FFENSE Bill Van Heusen	WR	OFF 84	ENSE Rod Sherman	WR	25	
LT	42 80 75	FFENSE Bill Van Heusen Jerry Simmons Roger Shoals	WR LT	OFF	ENSE	WR LT	25 78	OFFENSE Haven Moses Marv Montgomery
	42 80 75 68	FFENSE Bill Van Heusen Jerry Simmons Roger Shoals Larron Jackson		OFF 84 25	Rod Sherman Haven Moses Marv Montgomery		25	OFFENSE Haven Moses
LT LG C	42 80 75 68 59 67	FFENSE Bill Van Heusen Jerry Simmons Roger Shoals Larron Jackson Larry Kaminski George Goeddeke	LT LG	0FF 84 25 78 68	Rod Sherman Haven Moses Marv Montgomery Larron Jackson	LT LG	25 78 68 64	OFFENSE Haven Moses Marv Montgomery Larron Jackson Mike Schnitker
LT LG C RG	42 80 75 68 59 67 64 61	FFENSE Bill Van Heusen Jerry Simmons Roger Shoals Larron Jackson Larry Kaminski George Goeddeke Mike Schnitker Tom Lyons	LT LG C	0FF 84 25 78 68 59	Rod Sherman Haven Moses Marv Montgomery Larron Jackson Larry Kaminski	LT LG C	25 78 68 64 50 59	OFFENSE Haven Moses Marv Montgomery Larron Jackson Mike Schnitker Bobby Maples Larry Kaminski
LT LG C RG RT	42 80 75 68 59 67 64 61 74	FFENSE Bill Van Heusen Jerry Simmons Roger Shoals Larron Jackson Larry Kaminski George Goeddeke Mike Schnitker Tom Lyons Mike Current	LT LG	0FF 84 25 78 68 59	Rod Sherman Haven Moses Marv Montgomery Larron Jackson Larry Kaminski Mike Schnitker	LT LG	25 78 68 64 50	OFFENSE Haven Moses Marv Montgomery Larron Jackson Mike Schnitker Bobby Maples
LT LG C RG RT TE	42 80 75 68 59 67 64 61 74 81	FFENSE Bill Van Heusen Jerry Simmons Roger Shoals Larron Jackson Larry Kaminski George Goeddeke Mike Schnitker Tom Lyons Mike Current Billy Masters	LT LG C	0FF 84 25 78 68 59	Rod Sherman Haven Moses Marv Montgomery Larron Jackson Larry Kaminski	LT LG C	25 78 68 64 50 59	OFFENSE Haven Moses Marv Montgomery Larron Jackson Mike Schnitker Bobby Maples Larry Kaminski
LT LG C RG RT	42 80 75 68 59 67 64 61 74 81	FFENSE Bill Van Heusen Jerry Simmons Roger Shoals Larron Jackson Larry Kaminski George Goeddeke Mike Schnitker Tom Lyons Mike Current Billy Masters Jack Gehrke	LT LG C RG RT	0FF 84 25 78 68 59 64 61 74	Rod Sherman Haven Moses Mary Montgomery Larron Jackson Larry Kaminski Mike Schnitker Tom Lyons Mike Current	LT LG C RG RT	25 78 68 64 50 59 61 74	DFFENSE Haven Moses Marv Montgomery Larron Jackson Mike Schnitker Bobby Maples Larry Kaminski Tom Lyons Mike Current
LT LG C RG RT TE	42 80 75 68 59 67 64 61 74 81	Bill Van Heusen Jerry Simmons Roger Shoals Larron Jackson Larry Kaminski George Goeddeke Mike Schnitker Tom Lyons Mike Current Billy Masters Jack Gehrke Dwight Harrison Steve Ramsey	LT LG C RG RT TE	0FF 84 25 78 68 59 64 61 74 81 88	Rod Sherman Haven Moses Marv Montgomery Larron Jackson Larry Kaminski Mike Schnitker Tom Lyons Mike Current Billy Masters Riley Odoms	LT LG C RG RT TE	25 78 68 64 50 59 61 74 88 88	DFFENSE Haven Moses Marv Montgomery Larron Jackson Mike Schnitker Bobby Maples Larry Kaminski Tom Lyons Mike Current Riley Odoms Billy Masters
LT LG C RG RT TE WR	42 80 75 68 59 67 64 61 74 81	FFENSE Bill Van Heusen Jerry Simmons Roger Shoals Larron Jackson Larry kaminski George Goeddeke Mike Schnitker Tom Lyons Mike Current Billy Masters Jack Gehrke Dwight Harrison	LT LG C RG RT	0FF 84 25 78 68 59 64 61 74	Rod Sherman Haven Moses Marv Montgomery Larron Jackson Larry Kaminski Mike Schnitker Tom Lyons Mike Current Billy Masters	LT LG C RG RT	25 78 68 64 50 59 61 74 88	DFFENSE Haven Moses Marv Montgomery Larron Jackson Mike Schnitker Bobby Maples Larry Kaminski Tom Lyons Mike Current Riley Odoms
LT LG C RG RT TE WR QB	42 80 75 68 59 67 64 61 74 81 40 82 10 13 44 22	Bill Van Heusen Jerry Simmons Roger Shoals Larron Jackson Larry kaminski George Goeddeke Mike Schnitker Tom Lyons Mike Current Billy Masters Jack Gehrke Dwight Harrison Steve Ramsey Don Horn Floyd Little Fran Lynch	LT LG C RG RT TE	0FF 84 25 78 68 59 64 61 74 81 88 80	Rod Sherman Haven Moses Mary Montgomery Larron Jackson Larry Kaminski Mike Schnitker Tom Lyons Mike Current Billy Masters Riley Odoms Jerry Simmons Charley Johnson	LT LG C RG RT TE	25 78 68 64 50 59 61 74 88 88 88	DFFENSE Haven Moses Marv Montgomery Larron Jackson Mike Schnitker Bobby Maples Larry Kaminski Tom Lyons Mike Current Riley Odoms Billy Masters Gene Washington
LT LG C RG RT TE WR QB HB	42 80 75 68 59 67 64 61 74 81 40 82 10 13 44 22 11	FFENSE Bill Van Heusen Jerry Simmons Roger Shoals Larron Jackson Larry Kaminski George Goeddeke Mike Schnitker Tom Lyons Mike Current Billy Masters Jack Gehrke Dwight Harrison Steve Ramsey Don Horn Floyd Little Fran Lynch Bobby Anderson	LT LG C RG RT TE WR	0FF 84 25 78 68 59 64 61 74 81 88 80 12 10 44	Rod Sherman Haven Moses Mary Montgomery Larron Jackson Larry Kaminski Mike Schnitker Tom Lyons Mike Current Billy Masters Riley Odoms Jerry Simmons Charley Johnson Steve Ramsey Floyd Little	LT LG C RG RT TE WR	78 68 64 50 59 61 74 88 88 84 80 12	DFFENSE Haven Moses Marv Montgomery Larron Jackson Mike Schnitker Bobby Maples Larry Kaminski Tom Lyons Mike Current Riley Odoms Billy Masters Gene Washington Jerry Simmons Charley Johnson
LT LG C RG RT TE WR QB	42 80 75 68 59 67 64 61 74 81 40 82 10 13 44 22	Bill Van Heusen Jerry Simmons Roger Shoals Larron Jackson Larry kaminski George Goeddeke Mike Schnitker Tom Lyons Mike Current Billy Masters Jack Gehrke Dwight Harrison Steve Ramsey Don Horn Floyd Little Fran Lynch	LT LG C RG RT TE WR QB	OFF 84 25 78 68 59 64 61 74 81 88 80 12 10 44 22	Rod Sherman Haven Moses Marv Montgomery Larron Jackson Larry Kaminski Mike Schnitker Tom Lyons Mike Current Billy Masters Riley Odoms Jerry Simmons Charley Johnson Steve Ramsey Floyd Little Fran Lynch	LT LG C RG RT TE WR QB HB	78 68 64 50 59 61 74 88 88 84 80 12	DFFENSE Haven Moses Marv Montgomery Larron Jackson Mike Schnitker Bobby Maples Larry Kaminski Tom Lyons Mike Current Riley Odoms Billy Masters Gene Washington Jerry Simmons Charley Johnson Floyd Little Otis Armstrong (Ret)
LT LG C RG RT TE WR QB HB	42 80 75 68 59 67 64 61 74 81 40 82 10 13 44 22 11	FFENSE Bill Van Heusen Jerry Simmons Roger Shoals Larron Jackson Larry Kaminski George Goeddeke Mike Schnitker Tom Lyons Mike Current Billy Masters Jack Gehrke Dwight Harrison Steve Ramsey Don Horn Floyd Little Fran Lynch Bobby Anderson	LT LG C RG RT TE WR QB HB	0FF 84 25 78 68 59 64 61 74 81 88 80 12 10 44 22 11 33	Rod Sherman Haven Moses Mary Montgomery Larron Jackson Larry Kaminski Mike Schnitker Tom Lyons Mike Current Billy Masters Riley Odoms Jerry Simmons Charley Johnson Steve Ramsey Floyd Little Fran Lynch Bobby Anderson Joe Dawkins (Ret)	LT LG C RG RT TE WR QB HB	78 68 64 50 59 61 74 88 88 84 80 12 44 24 33 11	DFFENSE Haven Moses Marv Montgomery Larron Jackson Mike Schnitker Bobby Maples Larry Kaminski Tom Lyons Mike Current Riley Odoms Billy Masters Gene Washington Jerry Simmons Charley Johnson Floyd Little Otis Armstrong (Ret) Joe Dawkins Bobby Anderson
LT LG C RG RT TE WR OB HB FB	42 80 75 68 59 67 64 61 74 81 40 82 10 13 44 22 11	FFENSE Bill Van Heusen Jerry Simmons Roger Shoals Larron Jackson Larry Kaminski George Goeddeke Mike Schnitker Tom Lyons Mike Current Billy Masters Jack Gehrke Dwight Harrison Steve Ramsey Don Horn Floyd Little Fran Lynch Bobby Anderson	LT LG C RG RT TE WR QB HB	0FF 84 25 78 68 59 64 61 74 81 88 80 12 10 44 22 11 33 42	Rod Sherman Haven Moses Marv Montgomery Larron Jackson Larry Kaminski Mike Schnitker Tom Lyons Mike Current Billy Masters Riley Odoms Jerry Simmons Charley Johnson Steve Ramsey Floyd Little Fran Lynch Bobby Anderson Joe Dawkins (Ret) Bill Van Heusen	LT LG C RG RT TE WR OB HB	25 78 68 64 50 59 61 74 88 88 84 80 12 44 24 33 11 42	Haven Moses Marv Montgomery Larron Jackson Mike Schnitker Bobby Maples Larry Kaminski Tom Lyons Mike Current Riley Odoms Billy Masters Gene Washington Jerry Simmons Charley Johnson Floyd Little Oits Armstrong (Ret) Joe Dawkins Bobby Anderson Bill Van Heusen
LT LG C RG RT TE WR OB HB FB	42 80 75 68 59 67 64 61 74 81 40 82 11 42 15	FFENSE Bill Van Heusen Jerry Simmons Roger Shoals Larron Jackson Larry Kaminski George Goeddeke Mike Schnitker Tom Lyons Mike Current Billy Masters Jack Gehrke Dwight Harrison Steve Ramsey Don Horn Floyd Little Fran Lynch Bobby Anderson	LT LG C RG RT TE WR QB HB	0FF 84 25 78 68 59 64 61 74 81 88 80 12 110 44 22 111 33 42 15	Rod Sherman Haven Moses Mary Montgomery Larron Jackson Larry Kaminski Mike Schnitker Tom Lyons Mike Current Billy Masters Riley Odoms Jerry Simmons Charley Johnson Steve Ramsey Floyd Little Fran Lynch Bobby Anderson Joe Dawkins (Ret)	LT LG C RG RT TE WR QB HB	25 78 68 64 50 59 61 74 88 88 84 80 12 44 24 33 11 42 15	DFFENSE Haven Moses Marv Montgomery Larron Jackson Mike Schnitker Bobby Maples Larry Kaminski Tom Lyons Mike Current Riley Odoms Billy Masters Gene Washington Jerry Simmons Charley Johnson Floyd Little Otis Armstrong (Ret) Joe Dawkins Bobby Anderson
LT LG C RG RT TE WR OB HB FB	42 80 75 68 59 67 64 61 74 81 40 82 11 42 15	FFENSE Bill Van Heusen Jerry Simmons Roger Shoals Larron Jackson Larry Kaminski George Goeddeke Mike Schnitker Tom Lyons Mike Current Billy Masters Jack Gehrke Dwight Harrison Steve Ramsey Don Horn Floyd Little Fran Lynch Bobby Anderson Bill Van Heusen Jim Turner	LT LG C RG RT TE WR QB HB FB PK	0FF 84 25 78 68 59 64 61 74 81 88 80 12 110 44 22 111 33 42 15	Rod Sherman Haven Moses Marv Montgomery Larron Jackson Larry Kaminski Mike Schnitker Tom Lyons Mike Current Billy Masters Riley Odoms Jerry Simmons Charley Johnson Steve Ramsey Floyd Little Fran Lynch Bobby Anderson Joe Dawkins (Ret) Bill Van Heusen Jim Turner ENSE Lyle Alzado	LT LG C RG RT TE WR QB HB FB P PK	25 78 68 64 50 61 74 88 88 84 80 12 44 24 33 11 42 15 77	Haven Moses Marv Montgomery Larron Jackson Mike Schnitker Bobby Maples Larry Kaminski Tom Lyons Mike Current Riley Odoms Billy Masters Gene Washington Jerry Simmons Charley Johnson Floyd Little Otis Armstrong (Ret) Joe Dawkins Bobby Anderson Bill Van Heusen Jim Turner DEFENSE Lyle Alzado
LT LG C RG RT TE WR QB HB FB P PK	42 80 75 68 69 67 64 61 74 81 40 82 10 13 44 22 11 15	Bill Van Heusen Jerry Simmons Roger Shoals Larron Jackson Larry Kaminski George Goeddeke Mike Schnitker Tom Lyons Mike Current Billy Masters Jack Gehrke Dwight Harrison Steve Ramsey Don Horn Floyd Little Fran Lynch Bobby Anderson Bill Van Heusen Jim Turner	LT LG C RG RT TE WR QB HB	0FF 84 25 78 68 59 64 61 74 81 88 80 12 10 44 22 15 15 DEF	Rod Sherman Haven Moses Mary Montgomery Larron Jackson Larry Kaminski Mike Schnitker Tom Lyons Mike Current Billy Masters Riley Odoms Jerry Simmons Charley Johnson Steve Ramsey Floyd Little Fran Lynch Bobby Anderson Joe Dawkins (Ret) Bill Van Heusen Jim Turner	LT LG C RG RT TE WR OB HB FB	78 68 64 50 59 61 74 88 88 84 80 12 44 24 33 11 42 15	Haven Moses Marv Montgomery Larron Jackson Mike Schnitker Bobby Maples Larry Kaminski Tom Lyons Mike Current Riley Odoms Billy Masters Gene Washington Jerry Simmons Charley Johnson Floyd Little Otis Armstrong (Ret) Joe Dawkins Bobby Anderson Bill Van Heusen Jim Turner
LT LG C RG RT TE WR QB HB P PK	42 80 75 68 59 67 64 61 74 81 40 82 10 13 44 22 11 15	Bill Van Heusen Jerry Simmons Roger Shoals Larron Jackson Larry Kaminski George Goeddeke Mike Schnitker Tom Lyons Mike Current Billy Masters Jack Gehrke Dwight Harrison Steve Ramsey Don Horn Floyd Little Fran Lynch Bobby Anderson Bill Van Heusen Jim Turner EFENSE Rich Jackson Dave Costa	LT LG C RG RT TE WR QB HB FB PK	0FF 84 25 78 68 59 64 61 74 81 88 80 12 10 44 22 11 33 42 15 DEF 77	Rod Sherman Haven Moses Marv Montgomery Larron Jackson Larry Kaminski Mike Schnitker Tom Lyons Mike Current Billy Masters Riley Odoms Jerry Simmons Charley Johnson Steve Ramsey Floyd Little Fran Lynch Bobby Anderson Joe Dawkins (Ret) Bill Van Heusen Jim Turner ENSE Lyle Alzado	LT LG C RG RT TE WR QB HB FB P PK	25 78 68 64 50 61 74 88 88 84 80 12 44 24 33 11 42 15 77	Haven Moses Marv Montgomery Larron Jackson Mike Schnitker Bobby Maples Larry Kaminski Tom Lyons Mike Current Riley Odoms Billy Masters Gene Washington Jerry Simmons Charley Johnson Floyd Little Otis Armstrong (Ret) Joe Dawkins Bobby Anderson Bill Van Heusen Jim Turner DEFENSE Lyle Alzado
LT LG C RG RT TE WR QB HB FB P PK	42 80 75 68 69 67 64 61 74 81 40 82 10 13 44 22 11 15	Bill Van Heusen Jerry Simmons Roger Shoals Larron Jackson Larry Kaminski George Goeddeke Mike Schnitker Tom Lyons Mike Current Billy Masters Jack Gehrke Dwight Harrison Steve Ramsey Don Horn Floyd Little Fran Lynch Bobby Anderson Bill Van Heusen Jim Turner	LT LG C RG RT TE WR QB HB FB PK RE RT LT LE	0FF 84 25 78 68 59 64 61 74 81 88 80 12 10 44 42 22 11 33 34 22 15 DEF 77 76 70	Rod Sherman Haven Moses Marv Montgomery Larron Jackson Larry Kaminski Mike Schnitker Tom Lyons Mike Current Billy Masters Riley Odoms Jerry Simmons Charley Johnson Steve Ramsey Floyd Little Fran Lynch Bobby Anderson Joe Dawkins (Ret) Bill Van Heusen Jim Turner ENSE Lyle Alzado Tom Domres Paul Smith Pete Duranko	LT LG C RG RT TE WR QB HB FB PK RE RT	25 78 68 64 50 59 61 74 88 88 84 80 12 44 24 33 11 42 15 77 79	Haven Moses Marv Montgomery Larron Jackson Mike Schnitker Bobby Maples Larry Kaminski Tom Lyons Mike Current Riley Odoms Billy Masters Gene Washington Jerry Simmons Charley Johnson Floyd Little Otis Armstrong (Ret) Joe Dawkins Bobby Anderson Bill Van Heusen Jim Turner DEFENSE Lyle Alzado Barney Chavous Paul Smith Pete Duranko
LT LG C RG RT TE WR OB HB FB P PK LE LT RE ELB	42 80 75 68 59 67 64 61 74 81 40 82 10 13 44 22 11 42 15	Bill Van Heusen Jerry Simmons Roger Shoals Larron Jackson Larry Kaminski George Goeddeke Mike Schnitker Tom Lyons Mike Current Billy Masters Jack Gehrke Dwight Harrison Steve Ramsey Don Horn Floyd Little Fran Lynch Bobby Anderson Bill Van Heusen Jim Turner EFENSE Rich Jackson Dave Costa Paul Smith Lyfe Alzado Olen Underwood	LT LG C RG RT TE WR QB HB FB PPK RE RT LT LE RLB	0FF 84 255 78 68 59 64 61 74 81 88 80 12 110 44 42 22 111 33 42 51 77 76 70 55 54	Rod Sherman Haven Moses Mary Montgomery Larron Jackson Larry Kaminski Mike Schnitker Tom Lyons Mike Current Billy Masters Riley Odoms Jerry Simmons Charley Johnson Steve Ramsey Floyd Little Fran Lynch Bobby Anderson Joe Dawkins (Ret) Bill Van Heusen Jim Turner ENSE Lyle Alzado Tom Domres Paul Smith Pete Duranko Chip Myrtle	LT LG C RG RT TE WR OB HB FB PPK RE RT LT LE RLB	25 78 684 50 59 61 74 88 88 84 80 12 44 24 24 33 11 42 15 77 79 70 55 56	Haven Moses Marv Montgomery Larron Jackson Mike Schnitker Bobby Maples Larry Kaminski Tom Lyons Mike Current Riley Odoms Billy Masters Gene Washington Jerry Simmons Charley Johnson Floyd Little Otis Armstrong (Ret) Joe Dawkins Bobby Anderson Bill Van Heusen Jim Turner DEFENSE Lyle Alzado Barney Chavous Paul Smith Pete Duranko Ray May
LT LG C RG RT TE WR QB HB FB P PK LE LT RT RE LLB MLB	42 80 75 68 59 67 64 61 74 81 40 82 10 11 42 21 15 87 63 70 77 50 52	Bill Van Heusen Jerry Simmons Roger Shoals Larron Jackson Larry Kaminski George Goeddeke Mike Schnitker Tom Lyons Mike Current Billy Masters Jack Gehrke Dwight Harrison Steve Ramsey Don Horn Floyd Little Fran Lynch Bobby Anderson Bill Van Heusen Jim Turner EFENSE Rich Jackson Dave Costa Paul Smith Lyle Alzado Olen Underwood Fred Forsberg	LT LG C RG RT TE WR QB HB FB PPK RE RT LT LE RLB MLB	0FF 84 255 78 68 59 64 61 74 81 88 80 12 110 44 22 211 33 42 42 57 76 76 70 55 54 58	Rod Sherman Haven Moses Mary Montgomery Larron Jackson Larry Kaminski Mike Schnitker Tom Lyons Mike Current Billy Masters Riley Odoms Jerry Simmons Charley Johnson Steve Ramsey Floyd Little Fran Lynch Bobby Anderson Joe Dawkins (Ret) Bill Van Heusen Jim Turner ENSE Lyle Alzado Tom Domres Paul Smith Pete Duranko Chip Myrtle Tom Graham	LT LG C RG RT TE WR OB HB FB PPK RE RT LT LE RLB MLB	25 78 68 64 50 59 61 74 88 88 84 12 44 24 33 11 42 77 79 70 55 56 58	Haven Moses Marv Montgomery Larron Jackson Mike Schnitker Bobby Maples Larry Kaminski Tom Lyons Mike Current Riley Odoms Billy Masters Gene Washington Jerry Simmons Charley Johnson Floyd Little Otis Armstrong (Ret) Joe Dawkins Bobby Anderson Bill Van Heusen Jim Turner DEFENSE Lyle Alzado Barney Chavous Paul Smith Pete Duranko Ray May Tom Graham
LT LG C RG RT TE WR QB HB FB P PK LE LT RT RE LLB MLB RLB	42 80 75 68 59 67 64 61 74 81 40 82 11 42 15 87 63 77 50 52 54	Bill Van Heusen Jerry Simmons Roger Shoals Larron Jackson Larry Kaminski George Goeddeke Mike Schnitker Tom Lyons Mike Current Billy Masters Jack Gehrke Dwight Harrison Steve Ramsey Don Horn Floyd Little Fran Lynch Bobby Anderson Bill Van Heusen Jim Turner EFENSE Rich Jackson Dave Costa Paul Smith Lyle Alzado Olen Underwood Fred Forsberg Chip Myrtle	LT LG C RG RT TE WR OB HB FB PC RE RT LT LE RLB MLB LLB	0FF 84 255 78 68 59 64 61 74 81 88 80 12 10 44 42 22 11 77 76 70 55 54 58 59	Rod Sherman Haven Moses Mary Montgomery Larron Jackson Larry Kaminski Mike Schnitker Tom Lyons Mike Current Billy Masters Riiey Odoms Jerry Simmons Charley Johnson Steve Ramsey Floyd Little Fran Lynch Bobby Anderson Joe Dawkins (Ret) Bill Van Heusen Jim Turner ENSE Lyle Alzado Tom Domres Paul Smith Pete Duranko Chip Myrtle Tom Graham Fred Forsberg	LT LG C RG RT TE WR QB HB PPK RE RT LT LE RLB MLB LLB	25 78 68 64 50 59 61 74 88 88 84 42 43 31 142 15 77 79 70 55 56 58 56	Haven Moses Marv Montgomery Larron Jackson Mike Schnitker Bobby Maples Larry Kaminski Tom Lyons Mike Current Riley Odoms Billy Masters Gene Washington Jerry Simmons Charley Johnson Floyd Little Otis Armstrong (Ret) Joe Dawkins Bobby Anderson Bill Van Heusen Jim Turner DEFENSE Lyle Alzado Barney Chavous Paul Smith Pete Duranko Ray May Tom Graham Dan Parish
LT LG C RG RT TE WR OB HB FB P C LE LT RT RE LLB MLB RLB RLB RLB LC	42 80 75 68 59 67 64 61 74 81 40 82 11 42 11 42 15 87 63 70 77 50 52	Bill Van Heusen Jerry Simmons Roger Shoals Larron Jackson Larry Kaminski George Goeddeke Mike Schnitker Tom Lyons Mike Current Billy Masters Jack Gehrke Dwight Harrison Steve Ramsey Don Horn Floyd Little Fran Lynch Bobby Anderson Bill Van Heusen Jim Turner EFENSE Rich Jackson Dave Costa Paul Smith Lyle Alzado Olen Underwood Fred Forsberg Chip Myrtle Leroy Mitchell	LT LG C RG RT TE WR QB HB FB PC RE RT LT LE RLB MLB LLB RC	0FF 84 255 78 68 59 64 61 74 81 88 80 12 10 44 42 22 11 55 77 76 70 55 54 58 52 36	Rod Sherman Haven Moses Mary Montgomery Larron Jackson Larry Kaminski Mike Schnitker Tom Lyons Mike Current Billy Masters Riley Odoms Jerry Simmons Charley Johnson Steve Ramsey Floyd Little Fran Lynch Bobby Anderson Joe Dawkins (Ret) Bill Van Heusen Jim Turner ENSE Lyle Alzado Tom Domres Paul Smith Pete Duranko Chip Myrtle Tom Graham Fred Forsberg Billy Thompson	LT LG C RG RT TE WR OB HB FB P PK RE RT LT LE RLB MLB LLB	25 78 68 64 50 61 74 88 88 84 80 12 44 42 43 31 11 42 45 77 79 70 55 56 56 56 56 56 56 56 56 56	Haven Moses Marv Montgomery Larron Jackson Mike Schnitker Bobby Maples Larry Kaminski Tom Lyons Mike Current Riley Odoms Billy Masters Gene Washington Jerry Simmons Charley Johnson Floyd Little Otts Armstrong (Ret) Joe Dawkins Bobby Anderson Bill Van Heusen Jim Turner DEFENSE Lyle Alzado Barney Chavous Paul Smith Pete Duranko Ray May Tom Graham Dan Parish Calvin Jones
LT LG C RG RT TE WR QB HB FB P PK LE LT RT RE LLB MLB RLB	42 80 75 68 59 67 64 61 74 81 40 82 11 42 15 87 63 77 50 52 54	Bill Van Heusen Jerry Simmons Roger Shoals Larron Jackson Larry Kaminski George Goeddeke Mike Schnitker Tom Lyons Mike Current Billy Masters Jack Gehrke Dwight Harrison Steve Ramsey Don Horn Floyd Little Fran Lynch Bobby Anderson Bill Van Heusen Jim Turner EFENSE Rich Jackson Dave Costa Paul Smith Lyle Alzado Olen Underwood Fred Forsberg Chip Myrtle	LT LG C RG RT TE WR QB HB FB P PK RE RT LT LE RLB MLB LLB RC LC	0FF 84 25 78 68 59 64 61 74 81 88 80 12 110 44 22 11 33 42 15 77 76 70 55 54 58 59	Rod Sherman Haven Moses Mary Montgomery Larron Jackson Larry Kaminski Mike Schnitker Tom Lyons Mike Current Billy Masters Riley Odoms Jerry Simmons Charley Johnson Steve Ramsey Floyd Little Fran Lynch Bobby Anderson Joe Dawkins (Ret) Bill Van Heusen Jim Turner ENSE Lyle Alzado Tom Domres Paul Smith Pete Duranko Chip Myrtle Tom Graham Fred Forsberg Billy Thompson Leroy Mitchell	LT LG C RG RT TE WR OB HB FB P C RT LT LE RLB MLB LLB RC LC	25 78 68 64 50 59 61 74 88 88 84 80 12 44 42 44 42 43 33 11 77 79 70 55 56 56 68 68 68 68 68 68 68 68 68 6	Haven Moses Marv Montgomery Larron Jackson Mike Schnitker Bobby Maples Larry Kaminski Tom Lyons Mike Current Riley Odoms Billy Masters Gene Washington Jerry Simmons Charley Johnson Floyd Little Otis Armstrong (Ret) Joe Dawkins Bobby Anderson Bill Van Heusen Jim Turner DEFENSE Lyle Alzado Barney Chavous Paul Smith Pete Duranko Ray May Tom Graham Dan Parish Calvin Jones Leroy Mitchell
LT LG C C RG RT TE WR QB HB FB P PK LE LT RE LLB MLB RLB RLB RLB RC RC	42 80 75 68 67 64 61 74 81 40 82 11 42 15 87 63 70 77 50 63 44 42 15	Bill Van Heusen Jerry Simmons Roger Shoals Larron Jackson Larry Kaminski George Goeddeke Mike Schnitker Tom Lyons Mike Current Billy Masters Jack Gehrke Dwight Harrison Steve Ramsey Don Horn Floyd Little Fran Lynch Bobby Anderson Bill Van Heusen Jim Turner EFENSE Rich Jackson Dave Costa Paul Smith Lyle Alzado Olen Underwood Fred Forsberg Chip Myrtle Leroy Mitchell Billy Thompson (Ret)	LT LG C RG RT TE WR QB HB FB PC RE RT LT LE RLB MLB LLB RC	0FF 84 255 78 68 59 64 61 74 81 88 80 12 10 44 42 22 11 55 77 76 70 55 54 58 52 36	Rod Sherman Haven Moses Mary Montgomery Larron Jackson Larry Kaminski Mike Schnitker Tom Lyons Mike Current Billy Masters Riley Odoms Jerry Simmons Charley Johnson Steve Ramsey Floyd Little Fran Lynch Bobby Anderson Joe Dawkins (Ret) Bill Van Heusen Jim Turner ENSE Lyle Alzado Tom Domres Paul Smith Pete Duranko Chip Myrtle Tom Graham Fred Forsberg Billy Thompson	LT LG C RG RT TE WR OB HB FB P PK RE RT LT LE RLB MLB LLB	25 78 68 64 50 61 74 88 88 84 80 12 44 42 43 31 11 42 45 77 79 70 55 56 56 56 56 56 56 56 56 56	Haven Moses Marv Montgomery Larron Jackson Mike Schnitker Bobby Maples Larry Kaminski Tom Lyons Mike Current Riley Odoms Billy Masters Gene Washington Jerry Simmons Charley Johnson Floyd Little Otts Armstrong (Ret) Joe Dawkins Bobby Anderson Bill Van Heusen Jim Turner DEFENSE Lyle Alzado Barney Chavous Paul Smith Pete Duranko Ray May Tom Graham Dan Parish Calvin Jones





1974	1975	1976	1980	1981	1982
OFFENSE	OFFENSE	OFFENSE	OFFENSE	OFFENSE	OFFENSE
WR 25 Haven Moses 42 Bill Van Heusen LT 71 Claudie Minor	WR 80 Rick Upchurch (Ret) 42 Bill Van Heusen LT 71 Claudie Minor	WR 80 Rick Upchurch (Ret) 82 Jack Dolbin LT 75 Bill Bain	WR 80 Rick Upchurch (Ret) LT 71 Claudie Minor LG 62 Tom Glassic	WR 80 Rick Upchurch LT 71 Claudie Minor LG 62 Tom Glassic	WR 80 Rick Upchurch (Ret) LT 71 Claudie Minor LG 62 Tom Glassic
LG 68 Larron Jackson 61 Tom Lyons C 50 Bobby Maples	LG 61 Tom Lyons C 50 Bobby Maples	LG 62 Tom Glassic C 50 Bobby Maples RG 61 Tom Lyons	C 64 Bill Bryan RG 60 Paul Howard	C 64 Bill Bryan RG 60 Paul Howard	C 64 Bill Bryan RG 70 Dave Studdard 60 Paul Howard
RG 60 Paul Howard	RG 60 Paul Howard	RT 71 Claudié Minor TE 88 Riley Odoms	RT 70 Dave Studdard TE 88 Riley Odoms	RT 70 Dave Studdard TE 88 Riley Odoms 85 Ron Egloff	RT 76 Ken Lanier TE 88 Riley Odoms 87 Jim Wright
RT 74 Mike Current	RT 74 Mike Current 78 Mary Montgomery	WR 25 Haven Moses	WR 25 Haven Moses	WR 81 Steve Watson 25 Haven Moses	WR 81 Steve Watson
TE 88 Riley Odoms 82 Billy Masters	TE 88 Riley Odoms	QB 10 Steve Ramsey	QB 7 Craig Morton 17 Matt Robinson	QB 7 Craig Morton 17 Steve DeBerg	QB 17 Steve DeBerg
WR 80 Jerry Simmons QB 12 Charley Johnson	WR 25 Haven Moses 82 Jack Dolbin QB 10 Steve Ramsey	HB 24 Otis Armstrong 35 Lonnie Perrin (Ret) FB 32 Jon Keyworth	HB 24 Otis Armstrong 46 Dave Preston FB 30 Jim Jensen	HB 46 Dave Preston 32 Tony Reed FB 24 Rick Parros	HB 47 Gerald Willhite 23 Sammy Winder FB 24 Rick Parros
10 Steve Ramsey HB 24 Otis Armstrong (Ret)	12 Charlie Johnson HB 44 Floyd Little (Ret)	33 Jim Kiick P 42 Bill Van Heusen	32 Jon Keyworth P 11 Luke Prestridge	35 Larry Canada P 11 Luke Prestridge	46 Dave Preston P 11 Luke Prestridge
44 Floyd Little FB 32 Jon Keyworth	24 Otis Armstrong FB 32 Jon Keyworth	14 Norris Weese PK 15 Jim Turner	PK 19 Fred Steinfort KR 82 Larry Brunson	PK 19 Fred Steinfort Ret 83 Wade Manning	PK 3 Rich Karlis Ret 83 Wade Manning
P 42 Bill Van Heusen PK 15 Jim Turner	22 Fran Lynch P 42 Bill Van Heusen PK 15 Jim Turner		DEFENSE	DEFENSE	DEFENSE
DEFENSE	DEFENSE	DEFENSE	LE 79 Barney Chavous NT 68 Rubin Carter	LE 79 Barney Chavous NT 68 Rubin Carter	LE 79 Barney Chavous NT 68 Rubin Carter
RE 77 Lyle Alzado RT 55 Pete Duranko	LE 79 Barney Chavous LT 63 John Grant 68 Rubin Carter	LE 79 Barney Chavous NT 63 John Grant 68 Rubin Carter	RE 66 Brison Manor 73 Rulon Jones	RE 75 Rulon Jones	72 Don Latimer RE 75 Rulon Jones
LT 63 John Grant 75 Ed Smith	RT 70 Paul Smith	RE 70 Paul Smith LOLB 51 Bob Swenson	LO 58 Rob Nairne LI 56 Larry Evans	LO 51 Bob Swenson LI 56 Larry Evans	LO 50 Jim Ryan LI 56 Larry Evans
LE 79 Barney Chavous RLB 66 Jim O'Malley MLB 56 Ray May	RE 77 Lyle Alzado LLB 57 Tom Jackson	LILB 59 Joe Rizzo	RI 53 Randy Gradishar RO 57 Tom Jackson LC 20 Louis Wright	RI 52 Randy Gradishar RO 57 Tom Jackson	RI 53 Randy Gradishar RO 57 Tom Jackson
MLB 56 Ray May 52 Randy Gradishar LLB 45 Bill Laskey	MLB 52 Randy Gradishar RLB 59 Joe Rizzo	MILB 52 Randy Gradishar ROLB 57 Tom Jackson LC 20 Louis Wright	LC 20 Louis Wright RC 22 Aaron Kyle	LC 20 Louis Wright 45 Perry Smith RC 22 Aaron Kyle	LC 20 Louis Wright RC 22 Aaron Kyle
57 Tom Jackson RC 26 Calvin Jones	51 Bob Swenson LC 20 Louis Wright	RC 26 Calvin Jones 43 Steve Foley	45 Perry Smith WS 43 Steve Foley	WS 43 Steve Foley	45 Steve Wilson WS 31 Mike Harden
LC 46 John Rowser WS 20 Charles Greer	RC 26 Calvin Jones 48 Earlie Thomas WS 46 John Rowser	WS 46 John Rowser SS 36 Billy Thompson	SS 36 Billy Thompson	31 Mike Harden (Ret) SS 36 Billy Thompson	43 Steve Foley SS 49 Dennis Smith
48 John Pitts SS 36 Billy Thompson (Ret)	SS 36 Billy Thompson	33 30 billy Hompson			
(33 30 billy Hibilipson		1007	1007	1005
	, ,	1979	1983 Offense	1984 Offense	1985 Offense
1977 OFFENSE	1978 OFFENSE	1979 OFFENSE	OFFENSE WR 80 Rick Upchurch LT 70 Dave Studdard	OFFENSE WR 86 Butch Johnson 84 Clint Sampson	OFFENSE WR 86 Butch Johnson 82 Vance Johnson (Ret)
1977 OFFENSE WR 82 Jack Dolbin 80 Rick Upchurch (Ret)	1978 OFFENSE WR 82 Jack Dolbin 80 Rick Upchurch (Ret)	OFFENSE WR 80 Rick Upchurch (Ret)	OFFENSE WR 80 Rick Upchurch LT 70 Dave Studdard LG 62 Tom Glassic	OFFENSE WR 86 Butch Johnson 84 Clint Sampson LT 70 Dave Studdard LG 54 Keith Bishop	OFFENSE WR 86 Butch Johnson 82 Vance Johnson (Ret) LT 70 Dave Studdard
1977 OFFENSE WR 82 Jack Dolbin 80 Rick Upchurch (Ret) LT 74 Andy Maurer	1978 OFFENSE WR 82 Jack Dolbin 80 Rick Upchurch (Ret) LT 71 Claudie Minor	OFFENSE WR 80 Rick Upchurch (Ret) LT 71 Claudie Minor	OFFENSE WR 80 Rick Upchurch LT 70 Dave Studdard LG 62 Tom Glassic	OFFENSE WR 86 Butch Johnson 84 Clint Sampson LT 70 Dave Studdard LG 54 Keith Bishop C 64 Bill Bryan	WR 86 Butch Johnson 82 Vance Johnson (Ret) LT 70 Dave Studdard LG 54 Keith Bishop C 64 Bill Bryan
1977	1978 OFFENSE WR 82 Jack Dolbin 80 Rick Upchurch (Ret) LT 71 Claudie Minor LG 62 Tom Glassic C 64 Bill Bryan RG 60 Paul Howard	OFFENSE WR 80 Rick Upchurch (Ret) LT 71 Claudie Minor LG 62 Tom Glassic C 64 Bill Bryan RG 60 Paul Howard	OFFENSE WR 80 Rick Upchurch LT 70 Dave Studdard LG 62 Tom Glassic 54 Keith Bishop C 64 Bill Bryan RG 60 Paul Howard RT 76 Ken Lanier TE 85 Ron Egloff	OFFENSE WR 86 Butch Johnson 84 Clint Sampson LT 70 Dave Studdard LG 54 Keith Bishop C 64 Bill Bryan RG 60 Paul Howard RT 76 Ken Lanier	OFFENSE
1977	1978 OFFENSE WR 82 Jack Dolbin 80 Rick Upchurch (Ret) LT 71 Claudie Minor LG 62 Tom Glassic C 64 Bill Bryan RG 60 Paul Howard RT 76 Tom Neville G5 Glenn Hyde	OFFENSE WR 80 Rick Upchurch (Ret) LT 71 Claudie Minor LG 62 Tom Glassic C 64 Bill Bryan RG 60 Paul Howard RT 70 Dave Studdard	OFFENSE WR 80 Rick Upchurch LT 70 Dave Studdard LG 62 Tom Glassic 54 Keith Bishop C 64 Bill Bryan RG 60 Paul Howard	OFFENSE WR 86 Butch Johnson 84 Clint Sampson LT 70 Dave Studdard LG 54 Keith Bishop C 64 Bill Bryan RG 60 Paul Howard RT 76 Ken Lanier TE 88 Clarence Kay 87 Jim Wright	UFFENSE WR 86 Butch Johnson 82 Vance Johnson (Ret) LT 70 Dave Studdard LG 54 Keith Bishop C 64 Bill Bryan RG 60 Paul Howard RT 76 Ken Lanier TE 88 Clarence Kay 87 Jim Wright
1977	1978 OFFENSE WR 82 Jack Dolbin 80 Rick Upchurch (Ret) LT 71 Claudie Minor LG 62 Tom Glassic C 64 Bill Bryan RG 60 Paul Howard RT 76 Tom Neville 65 Glenn Hyde TE 88 Rilley Odoms 85 Ron Egloff	OFFENSE WR 80 Rick Upchurch (Ret) LT 71 Claudie Minor LG 62 Tom Glassic C 64 Bill Bryan RG 60 Paul Howard RT 70 Dave Studdard TE 88 Riley Odoms	OFFENSE	OFFENSE WR 86 Butch Johnson 84 Clint Sampson LT 70 Dave Studdard LG 54 Keith Bishop C 64 Bill Bryan RG 60 Paul Howard RT 76 Ken Lanier TE 88 Clarence Kay 37 Jim Wright WR 81 Steve Watson	UFFENSE WR 86 Butch Johnson 82 Vance Johnson (Ret) LT 70 Dave Studdard LG 54 Keith Bishop C 64 Bill Bryan RG 60 Paul Howard RT 76 Ken Lanier TE 88 Clarence Kay Jim Wright WR 81 Steve Watson 84 Clint Sampson
1977	1978 OFFENSE WR 82 Jack Dolbin 80 Rick Upchurch (Ret) LT 71 Claudie Minor LG 62 Tom Glassic C 64 Bill Bryan RG 60 Paul Howard RT 76 Tom Neville 65 Glenn Hyde TE 88 Riley Odoms 85 Ron Egloff WR 25 Haven Moses OB 7 Craig Morton 14 Norris Weese	OFFENSE WR 80 Rick Upchurch (Ret) LT 71 Claudie Minor LG 62 Tom Glassic	UFFENSE WR 80 Rick Upchurch LT 70 Dave Studdard LG 62 Tom Glassic 54 Keith Bishop C 64 Bill Bryan RG 60 Paul Howard RT 76 Ken Lanier TE 85 Ron Egloff 87 Jim Wright WR 81 Steve Watson QB 17 Steve DeBerg 7 John Elway HB 23 Sammy Winder 47 Gerald Willhite	OFFENSE WR 86 Butch Johnson 84 Clint Sampson LT 70 Dave Studdard LG 54 Keith Bishop C 64 Bill Bryan RG 60 Paul Howard RT 76 Ken Lanier TE 88 Clarence Kay 87 Jim Wright WR 81 Steve Watson QB 7 John Elway 8 Gary Kublak RB 47 Gerald Willhirk (Ret)	UFFENSE WR 86 Butch Johnson 82 Vance Johnson (Ret) Vance Johnson (Ret) LT 70 Dave Studdard LG 54 Keith Bishop C 64 Bill Bryan RG 60 Paul Howard RT 76 Ken Lanier Clarence Kay 37 Jim Wright WR 81 Steve Watson CB 7 John Elway RB 23 Sammy Winder
1977	1978 OFFENSE WR 82 Jack Dolbin 80 Rick Upchurch (Ret) LT 71 Claudie Minor LG 62 Tom Glassic C 64 Bill Bryan RG 60 Paul Howard RT 76 Tom Neville 65 Glenn Hyde TE 88 Riley Odoms 85 Ron Egloff WR 25 Haven Moses OB 7 Craig Morton 14 Norris Weese HB 24 Otis Armstrong Lonnie Perrin (Ret)	OFFENSE WR 80 Rick Upchurch (Ret) LT 71 Claudie Minor LG 62 Tom Glassic	Steve DeBerg	OFFENSE WR 86 Butch Johnson 84 Clint Sampson LT 70 Dave Studdard LG 54 Keith Bishop C 64 Bill Bryan RG 60 Paul Howard RT 76 Ken Lanier TE 88 Clarence Kay 37 Jim Wright WR 81 Steve Watson QB 7 John Elway 8 Gary Kubiak RB 47 Gerald Willhite (Ret) 3 Gene Lang (Ret) RB 23 Sammy Winder	WR 86 Butch Johnson 82 Vance Johnson (Ret) LT 70 Dave Studdard LG 54 Keith Bishop C 64 Bill Bryan RG 60 Paul Howard RT 76 Ken Lanier TE 88 Clarence Kay Jim Wright WR 81 Steve Watson 84 Clint Sampson QB 7 John Elway RB 23 Sammy Winder Gene Lang RB 30 Steve Swell
1977	1978 OFFENSE WR 82 Jack Dolbin 80 Rick Upchurch (Ret) LT 71 Claudie Minor LG 62 Tom Glassic C 64 Bill Bryan RG 60 Paul Howard RT 76 Tom Neville 65 Glenn Hyde TE 88 Riley Odoms 85 Ron Egloff WR 25 Haven Moses OB 7 Craig Morton 14 Norris Weese HB 24 Otis Armstrong 35 Lonnie Perrin (Ret) FB 32 Jon Keyworth Larry Canada	OFFENSE WR 80 Rick Upchurch (Ret) LT 71 Claudie Minor LG 62 Torn Glassic	New York Steve DeBerg	OFFENSE WR 86 Butch Johnson 84 Clint Sampson 1770 Dave Studdard LG 54 Keith Bishop C 64 Bill Bryan RG 60 Paul Howard RT 76 Ken Lanier TE 88 Clarence Kay 87 Jim Wright WR 81 Steve Watson QB 7 John Elway 8 Gary Kubiak RB 47 Gerald Willhite (Ret) 33 Gene Lang (Ret)	UFFENSE WR 86 Butch Johnson 82 Vance Johnson (Ret) Vance Johnson (Ret) LT 70 Dave Studdard LG 54 Keith Bishop C 64 Bill Bryan RG 60 Paul Howard RT 76 Ken Lanier TE 88 Clarence Kay 87 Jim Wright WR 81 Steve Watson 84 Clint Sampson OB 7 John Elway RB 23 Sammy Winder 33 Gene Lang
1977	1978 OFFENSE WR 82 Jack Dolbin 80 Rick Upchurch (Ret) LT 71 Claudie Minor LG 62 Tom Glassic C 64 Bill Bryan RG 60 Paul Howard RT 76 Tom Neville 65 Glenn Hyde TE 88 Riley Odoms 85 Ron Egloff WR 25 Haven Moses OB 7 Craig Morton 14 Norris Weese HB 24 Otis Armstrong 35 Lonnie Perrin (Ret) FB 32 Jon Keyworth Larry Canada	OFFENSE WR 80 Rick Upchurch (Ret) LT 71 Claudie Minor LG 62 Tom Glassic	New York Steve DeBerg	OFFENSE WR 86 Butch Johnson 84 Clint Sampson 1 LT 70 Dave Studdard LG 54 Keith Bishop C 64 Bill Bryan RG 60 Paul Howard RT 76 Ken Lanier TE 88 Clarence Kay 87 Jim Wright WR 81 Steve Watson QB 7 John Elway 8 Gary Kubiak 47 Gerald Wilhite (Ret) 33 Gene Lang (Ret) RB 23 Sammy Winder 24 Rick Parros	OFFENSE WR 86 Butch Johnson 82 Vance Johnson (Ret) LT 70 Dave Studdard LG 54 Keith Bishop C 64 Bill Bryan RG 60 Paul Howard RT 76 Ken Lanier TE 88 Clarence Kay 87 Jim Wright WR 81 Steve Watson Clint Sampson OB 7 John Elway RB 23 Sammy Winder Gene Lang RB 30 Steve Sewell Edwell Gerald Willhiel
1977	IP78 OFFENSE WR 82 Jack Dolbin 80 Rick Upchurch (Ret) LT 71 Claudie Minor LG 62 Tom Glassic C 64 Bill Bryan RG 60 Paul Howard RT 76 Tom Neville 65 Glenn Hyde TE 88 Riley Odoms 85 Ron Egloff WR 25 Haven Moses OB 7 Craig Morton 14 Norris Weese HB 24 Otis Armstrong ST Jon Keyworth Larry Canada P 10 Bucky Dilts	OFFENSE WR 80 Rick Upchurch (Ret) LT 71 Claudie Minor LG 62 Torn Glassic C 64 Bill Bryan RG 60 Paul Howard RT 70 Dave Studdard TE 88 Riley Odoms WR 25 Haven Moses QB 7 Craig Morton 14 Norris Weese HB 24 Otts Armstrong 41 Rob Lytle FB 30 Jim Jensen 32 Jon Keyworth P 11 Luke Prestridge	Name	OFFENSE WR 86 Butch Johnson 84 Clint Sampson LT 70 Dave Studdard LG 54 Keith Bishop C 64 Bill Bryan RG 60 Paul Howard RT 76 Ken Lanier TE 88 Clarence Kay 87 Jim Wright WR 81 Steve Watson OB 7 John Elway 8 Gary Kubiak RB 47 Gerald Willhite (Ret) 3 Gene Lang (Ret) RB 23 Sammy Winder 24 Rick Parros P 1 Chris Norman PK 3 Rich Karlis Ret 82 Zack Thomas DEFENSE	WR 86 Butch Johnson 82 Vance Johnson (Ret) Vance Johnson (Ret) LT 70 Dave Studdard LG 54 Keith Bishop C 64 Bill Bryan RG 60 Paul Howard RT 76 Ken Lanier TE 88 Clarence Kay Jim Wright WR 81 Steve Watson 84 Clint Sampson OB 7 John Elway RB 23 Sammy Winder Gene Lang RB 30 Steve Sewell 47 Gerald Willhite (Ret) P 1 Chris Norman PK 3 Rich Karlis
1977	1978 OFFENSE WR 82 Jack Dolbin 80 Rick Upchurch (Ret) LT 71 Claudie Minor LG 62 Tom Glassic C 64 Bill Bryan RG 60 Paul Howard RT 76 Tom Neville 65 Glenn Hyde TE 88 Riley Odoms 85 Ron Egloff WR 25 Haven Moses OB 7 Craig Morton 14 Norris Weese HB 24 Otis Armstrong St Lonnie Perrin (Ret) Jon Keyworth 35 Larry Canada P 10 Bucky Dilts PK 15 Jim Turner	OFFENSE WR 80 Rick Upchurch (Ret) LT 71 Claudie Minor LG 62 Tom Glassic C 64 Bill Bryan RG 60 Paul Howard RT 70 Dave Studdard TE 88 Riley Odoms WR 25 Haven Moses QB 7 Craig Morton 14 Norris Weese HB 24 Otis Armstrong 41 Rob Lytle FB 30 Jim Jensen 32 Jon Keyworth P 11 Luke Prestridge PK 15 Jim Turner	UFFENSE WR 80 Rick Upchurch LT 70 Dave Studdard LG 62 Tom Glassic 54 Keith Bishop C 64 Bill Bryan RG 60 Paul Howard RT 76 Ken Lanier TE 85 Ron Egloff 87 Jim Wright WR 81 Steve Watson QB 17 Steve DeBerg John Elway HB 23 Sammy Winder 47 Gerald Willhite FB 34 Nathan Poole 46 Dave Preston P 11 Luke Prestridge PK 3 Rich Karlis Ret 82 Zack Thomas DEFENSE LE 79 Barney Chavous NT 68 Rubin Carter	OFFENSE	Section
1977	1978	OFFENSE	OFFENSE	OFFENSE	WR 86 Butch Johnson 82 Vance Johnson (Ret) LT 70 Dave Studdard LG 54 Keith Bishop C 64 Bill Bryan RG 60 Paul Howard RT 76 Ken Lanier TE 88 Clarence Kay 37 Jim Wright WR 81 Steve Watson Clint Sampson Clint Sampson RB 23 Sammy Winder 33 Gene Lang RB 300 Steve Sewell 47 Gerald Willhite (Ret) P 1 Chris Norman PK 3 Rich Karlis DEFENSE LE 79 Barney Chavous MG 68 Rubin Carter RE 75 Rulon Jones LO 50 Jim Ryan
1977	1978	OFFENSE WR 80 Rick Upchurch (Ret) LT 71 Claudie Minor LG 62 Tom Glassic	OFFENSE	WR 86 Butch Johnson 84 Clint Sampson LT 70 Dave Studdard LG 54 Keith Bishop C 64 Bill Bryan RG 60 Paul Howard RT 76 Ken Lanier TE 88 Clarence Kay 87 Jim Wright WR 81 Steve Watson OB 7 John Elway 8 Gary Kubiak RB 47 Gerald Willhite (Ret) 33 Gene Lang (Ret) RB 23 Sammy Winder 24 Rick Parros P 1 Chris Norman PK 3 Rich Karlis Ret 82 Zack Thomas DEFENSE LE 79 Barney Chavous MG 68 Rubin Carter RE 75 Rulon Jones LO 52 Jim Ryan 52 Ken Woodard LI 55 Rick Darnos NE	Section
1977	1978 OFFENSE WR 82 Jack Dolbin 80 Rick Upchurch (Ret) LT 71 Claudie Minor LG 62 Tom Glassic C 64 Bill Bryan RG 60 Paul Howard RT 76 Tom Neville 65 Glenn Hyde TE 88 Riley Odoms 85 Ron Egloff WR 25 Haven Moses OB 7 Craig Morton 14 Norris Weese HB 24 Otis Armstrong 35 Lonnie Perrin (Ret) FB 32 Jon Keyworth 35 Larry Canada P 10 Bucky Dilts PK 15 Jim Turner DEFENSE LE 79 Barney Chavous NT 68 Rubin Carter RE 77 Lyle Alzado LO 51 Bob Swenson LI 59 Joe Rizzo RI 53 Randy Gradishar RO 57 Tom Jackson	OFFENSE	OFFENSE	WR 86 Butch Johnson 84 Clint Sampson 1 T70 Dave Studdard LG 54 Keith Bishop C 64 Bill Bryan RG 60 Paul Howard RT 76 Ken Lanier TE 88 Clarence Kay 87 Jim Wright WR 81 Steve Watson QB 7 John Elway 8 Gary Kubiak RB 47 Gerald Willhite (Ret) 33 Gene Lang (Ret) RB 23 Sammy Winder 24 Rick Parros P 1 Chris Norman PK 3 Rick Karlis Ret 82 Zack Thomas DEFENSE LE 79 Barney Chavous MG 68 Rubin Carter RE 75 Rulon Jones LO 52 Jim Ryan 52 Ken Woodard LI 55 Rick Dennison RI 58 Steve Busick RO 57 Tom Jackson	WR 86 Butch Johnson 82 Vance Johnson (Ret) LT 70 Dave Studdard LG 54 Keith Bishop C 64 Bill Bryan RG 60 Paul Howard HT 76 Ken Lanier TE 88 Clarence Kay 37 Jim Wright WR 81 Steve Watson 84 Clint Sampson OB 7 John Elway RB 23 Sammy Winder 33 Gene Lang RB 30 Steve Sewell 47 Gerald Willhite (Ret) P 1 Chris Norman PK 3 Rich Karlis DEFENSE LE 79 Barney Chavous MG 68 Rubin Carter RE 75 Rulon Jones LO 50 Jim Ryan LI 77 Karl Mecklenburg 158 Rick Dennison RI 58 Steve Busick RO 57 Tom Jackson Steve Bus
1977	1978	OFFENSE	Steven S	OFFENSE WR 86 Butch Johnson 84 Clint Sampson 11 70 Dave Studdard 16 54 Keith Bishop 16 64 Bill Bryan 170 Dave Studdard 16 54 Keith Bishop 170 Dave Studdard	WR 86 Butch Johnson 82 Vance Johnson (Ret) Vance Johnson (Ret) C 64 Bill Bryan RG 60 Paul Howard RT 76 Ken Lanier TE 88 Clarence Kay Jim Wright S 15 Eve Watson Clint Sampson QB 7 John Elway RB 23 Sammy Winder 33 Gene Lang RB 30 Steve Sewell 47 Gerald Willhile (Ret) P 1 Chris Norman PK 3 Rich Karlis DEFENSE LE 79 Barney Chavous RG 68 Rubin Carter RE 75 Rulon Jones LO 50 Jim Ryan LI 77 Karl Mecklenburg 55 Rick Dennison RI 58 Steve Busick RO 57 Tom Jackson RC 20 Louis Wright LI Ware Steve Busick RC 21 Mike Harden
1977	IP78 OFFENSE WR 82 Jack Dolbin 80 Rick Upchurch (Ret) LT 71 Claudie Minor LG 62 Tom Glassic C 64 Bill Bryan RG 60 Paul Howard RT 76 Tom Neville 65 Glenn Hyde TE 88 Riley Odoms 85 Ron Egloff WR 25 Haven Moses OB 7 Craig Morton 14 Norris Weese HB 24 Otis Armstrong 35 Lonnie Perrin (Ret) FB 32 Jon Keyworth 35 Lonnie Perrin (Ret) FB 32 Jon Keyworth 35 Larry Canada P 10 Bucky Dilts PK 15 Jim Turner DEFENSE LE 79 Barney Chavous NT 68 Rubin Carter RE 77 Lyle Alzado LO 51 Bob Swenson LI 59 Joe Rizzo RI 53 Randy Gradishar RO 57 Tom Jackson LC 20 Louis Wright	OFFENSE	Name	OFFENSE WR 86 Butch Johnson 84 Clint Sampson LT 70 Dave Studdard LG 54 Keith Bishop C 64 Bill Bryan RG 60 Paul Howard RT 76 Ken Lanier TE 88 Clarence Kay 87 Jim Wright WR 81 Steve Watson OB 7 John Elway 8 Gary Kubiak RB 47 Gerald Willhite (Ret) 33 Gene Lang (Ret) RB 23 Sammy Winder 24 Rick Parros P 1 Chris Norman PK 3 Rich Karlis Ret 82 Zack Thomas DEFENSE LE 79 Barney Chavous MG 68 Rubin Carter RE 75 Rulon Jones LO 52 Jim Ryan 52 Ken Woodard LI 55 Rick Dennison RC 20 Louis Wright	WR 86 Butch Johnson 82 Vance Johnson (Ret) Vance Johnson (Ret) LT 70 Dave Studdard LG 54 Keith Bishop C 64 Bill Bryan RG 60 Paul Howard RT 76 Ken Lanier TEE 88 Clarence Kay 37 Jim Wright WR 81 Steve Watson 64 Clint Sampson John Elway RB 23 Sammy Winder 63 Gene Lang RB 30 Steve Sewell 64 Gerald Willhite (Ret) P 1 Chris Morman PK 3 Rich Karlis DEFENSE LE 79 Barney Chavous MG 68 Rubin Carter RE 75 Rulon Jones LO 50 Jim Ryan LL 177 Karl Mecklenburg 55 Rick Dennison RI 58 Steve Busick RO 57 Tom Jackson 52 Ken Woodard RC 20 Louis Wright
1977	1978	OFFENSE	OFFENSE	OFFENSE WR 86 Butch Johnson 84 Clint Sampson 17 70 Dave Studdard 16 54 Keith Bishop 16 60 Paul Howard RG 60 Paul Howard RT 76 Ken Lanier 18 88 Clarence Kay 87 Jim Wright 18 Steve Watson 19 General Willhite (Ret) 33 Gene Lang (Ret) 19 General Willhite (Ret) 33 Gene Lang (Ret) 10 Chris Norman 19 Chri	Section

	DENVER BRONCOS	.		Denver BRONCOS	.
1986 Offense	1987 OFFENSE	1988 OFFENSE	1992 OFFENSE	1993 OFFENSE	1994 Offense
WR 82 Vance Johnson 80 Mark Jackson LT 70 Dave Studdard CG 54 Keith Bishop CG 64 Bill Bryan RG 60 Paul Howard RT 76 Ken Lanier TE 88 Clarence Kay 89 Orson Mobley WR 81 Steve Watson 84 Clint Sampson OB 7 John Elway RB 23 Sammy Winder 30 Steve Sewell RB 47 Gerald Willhite (Ret) 35 Gene Lang P 1 Chris Norman Jack Weil PK 3 Rich Karlis Ret 35 Ken Bell DEFENSE LE 61 Andre Townsend MG 71 Greg Kragan RE 75 Rulon Jones LI 77 Karl Mecklenburg RI 98 Ricky Hunley RC 57 Tom Jackson RC 20 Louis Wright Mike Harden FS 43 Steve Foley SS 49 Dennis Smith	WR 82 Vance Johnson 80 Mark Jackson LT 70 Dave Studdard LG 54 Keith Bishop C 64 Bill Bryan 68 Larry Lee RG 62 Mike Freeman 79 Stephan Humphries RT 76 Ken Lanier TE 88 Clarence Kay 89 Orson Mobley WR 84 Ricky Nattiel 85 Rick Massie DB 7 John Elway 12 Ken Karcher HB 23 Sammy Winder 47 Gerald Wilhitte FB 33 Gene Lang 46 Bobby Micho P 2 Mike Horan PK 35 Ken Bell DEFENSE LE 61 Andre Townsend NT 71 Greg Kragen RE 75 Rulon Jones LO 73 Simon Fletcher LI 77 Karl Mecklenburg RO 50 Jim Ryan LC 36 Mark Haynes RC 31 Mike Harden WS 21 Mike Harden WS 21 Mike Harden WS 21 Mike Harden RC 31 Mike Harden WS 21 Tony Lilly SS 49 Dennis Smith Randy Robbins	WR 82	WR 82 Vance Johnson 86 Arthur Marshall (Ret) LT 68 Russell Freeman LG 62 Jeff Davidson C 72 Keith Kartz RG 67 Doug Widell RT 76 Ken Lanier TE 84 Shannon Sharpe 89 Reggie Johnson WR 80 Mark Jackson 85 Derek Russell OB 7 John Elway 8 Tommy Maddox HB 28 Gaston Green 20 Greg Lewis FB 38 Reggie Rivers P 2 Mike Horan 4 Ruben Rodriguez PK 9 David Treadwell Ret 22 Alton Montgomery DEFENSE LE 70 Brian Sochia 99 Shane Dronett NT 71 Greg Kragen RE 96 Kenny Walker LO 51 Mike Croel LI 77 Karl Mecklenburg RI 56 Michael Brooks RO 73 Simon Fletcher LC 34 Tyrone Braxton RC 24 Wymon Henderson RS 27 Steve Atwater SS 49 Dennis Smith	WR 82 Vance Johnson 86 Arthur Marshall LT 65 Gary Zimmerman LG 79 Dave Widell C 72 Keith Kartz RG 75 Brian Habib RT 68 Russell Freeman TE 84 Shannon Sharpe 89 Reggie Johnson WR 85 Derek Russell (Ret) OB 7 John Elway RB 33 Rod Bernstine P 16 Tom Rouen PK 1 Jason Elam Ret 22 Glyn Milburn DEFENSE LE 90 Dan Williams NT 71 Greg Kragen RE 99 Shane Dronett LOLB 51 Mike Croel LILB 77 Karl Mecklenburg RILB 73 Simon Fletcher LCB 34 Tyrone Braxton RCB 29 Charles Dimry FS 27 Steve Atwater SS 49 Dennis Smith	WR 83 Anthony Miller LT 65 Gary Zimmerman LG 64 Jon Melander C 79 Dave Widell RG 75 Brian Habib RT 76 Kirk Scrafford 68 Russell Freeman TE 84 Shannon Sharpe WR 85 Derek Russell QB 7 John Elway RB 42 Leonard Russell RB 22 Glyn Milburn P 16 Tom Rouen PK 1 Jason Elam Ret 22 Glyn Milburn DEFENSE LE 99 Shane Dronett LT 98 Ted Washington RT 96 Harald Hasselbach 90 Dan Williams RE 73 Simon Fletcher LLB 51 Mike Croel MLB 77 Karl Mecklenburg RLB 58 Elijah Alexander LCB 26 Ben Smith RCB 39 Ray Crockett FS 49 Dennis Smith SS 27 Steve Atwater
1989 Offense	1990 OFFENSE	1991 OFFENSE	1995 OFFENSE	1996 Offense	1997 OFFENSE
WR 82 Vance Johnson (Ret) 83 Michael Young LT 60 Gerald Perry LG 54 Keith Bishop 67 Doug Widell C 72 Keith Kartz RG 66 Jim Juriga RT 76 Ken Lanier TE 88 Clarence Kay 89 Orson Mobiley WR 80 Mark Jackson 30 Steve Sewell QB 7 John Elway 8 Gary Kublak HB 26 Bobby Humphrey 23 Sammy Winder FB 40 Jeff Alexander	WR 82 Vance Johnson 84 Ricky Nattitel LT 60 Gerald Perry 69 Darrell Hamilton LG 67 Doug Widell C 72 Keith Kartz RG 66 Jim Juriga RT 76 Ken Lanier TE 88 Clarence Kay WR 80 Mark Jackson 83 Michael Young QB 7 John Elway HB 26 Bobby Humphrey 30 Steve Sewell FB 23 Sammy Winder	WR	WR 83 Anthony Miller LT 65 Gary Zimmerman LG 69 Mark Schlereth C 66 Tom Nalen RG 75 Brian Habib RT 76 Broderick Thompson TE 84 Shannon Sharpe WR 81 Mike Pritchard QB 7 John Elway RB 30 Terrell Davis FB 29 Aaron Craver P 16 Tom Rouen PK 1 Jason Elam Ret 22 Glyn Milburn	WR	WR 80 Rod Smith LT 65 Gary Zimmerman LG 69 Mark Schlereth C 66 Tom Nalen RG 75 Brian Habib RT 77 Tony Jones TE 84 Shannon Sharpe WR 87 Ed McCaffrey OB 7 John Elway RB 30 Terrell Davis FB 29 Howard Griffith P 16 Tom Rouen PK 1 Jason Elam KRet 22 Vaughn Hebron
32 Melvin Bratton P 2 Mike Horan PK 9 David Treadwell Ret 35 Ken Bell	32 Melvin Bratton P 2 Mike Horan PK 9 David Treadwell Ret 20 Kevin Clark	30 Steve Sewell P 2 Mike Horan PK 9 David Treadwell Ret 22 Alton Montgomery	DEFENSE LE 96 Harald Hasselbach LT 93 James Jones RT 95 Michael Dean Perry	DEFENSE LE 90 Dan Williams LT 97 Mike Lodish RT 95 Michael Dean Perry	DEFENSE LE 90 Neil Smith LT 94 Keith Traylor RT 98 Maa Tanuvasa
DEFENSE	DEFENSE	LE 91 Warren Powers NT 71 Greg Kragen RE 90 Ron Holmes LO 73 Simon Fletcher LI 77 Karl Mecklenburg RI 51 Mike Croel RO 56 Michael Brooks LC 34 Tyrone Braxton RC 24 Wymon Henderson FS 27 Steve Atwater SS 49 Dennis Smith	RE 73 Simon Fletcher LLB 58 Elijah Alexander 59 Glenn Cadrez MLB 92 Dave Wyman RLB 57 Allen Aldridge LCB 39 Ray Crockett RCB 48 Lionel Washington FS 27 Steve Atwater SS 34 Tyrone Braxton	RE 91 Alfred Williams SLB 53 Bill Romanowski MLB 57 Allen Aldridge WLB 51 John Mobley LCB 39 Ray Crockett RCB 48 Lionel Washington FS 27 Steve Atwater SS 34 Tyrone Braxton	95 Michael Dean Perry RE 91 Alfred Williams SLB 53 Bill Romanowski MLB 57 Allen Aldridge WLB 51 John Mobley LCB 39 Ray Crockett RCB 23 Darrien Gordon (PRet) FS 27 Steve Atwater SS 34 Tyrone Braxton





	DENVER BRONCOS	.		Denver Broncos	
1998 Offense	1999 OFFENSE	2000 OFFENSE	2004 OFFENSE	2005 OFFENSE	2006 OFFENSE
WR 80 Rod Smith LT 77 Tony Jones LG 69 Mark Schlereth C 66 Tom Nalen RG 62 Dan Neil RT 74 Harry Swayne TE 84 Shannon Sharpe	WR 80 Rod Smith LT 77 Tony Jones LG 69 Mark Schlereth C 66 Tom Nalen RG 62 Dan Neil RT 78 Matt Lepsis TE 89 Dwayne Carswell	WR 80 Rod Smith LT 77 Tony Jones LG 69 Mark Schlereth 64 Lennie Friedman C 66 Tom Nalen RG 62 Dan Neil	WR 80 Rod Smith LT 78 Matt Lepsis LG 50 Ben Hamilton C 66 Tom Nalen RG 62 Dan Neil (first 12) 65 Cooper Carlisle (last 4)	WR 80 Rod Smith LT 78 Matt Lepsis LG 50 Ben Hamilton C 66 Tom Nalen RG 65 Cooper Carlisle	WR 80 Rod Smith LT 64 Erik Pears (last 10) 78 Matt Lepsis (first 6) LG 50 Ben Hamilton C 66 Tom Nalen RG 65 Cooper Carlisle
WR 87 Ed McCaffrey QB 7 John Elway RB 30 Terrell Davis FB 29 Howard Griffith	84 Shannon Sharpe WR 87 Ed McCaffrey OB 14 Brian Griese RB 22 Olandis Gary 30 Terrell Davis FB 29 Howard Griffith	RT 78 Matt Lepsis TE 89 Dwayne Carswell WR 87 Ed McCaffrey	RT 72 George Foster TE 89 Dwayne Carswell (14) WR 85 Ashley Lelle QB 16 Jake Plummer RB 34 Reuben Droughns (last 12)	RT 72 George Foster TE 82 Stephen Alexander WR 85 Ashley Lelie QB 16 Jake Plummer RB 38 Mike Anderson	RT 72 George Foster TE 82 Stephen Alexander WR 84 Javon Walker QB 16 Jake Plummer (first 11) 6 Jay Cutler (last 5) RB 26 Tatum Bell
P 16 Tom Rouen PK 1 Jason Elam KRet 22 Vaughn Hebron	P 16 Tom Rouen PK 1 Jason Elam KRet 21 Chris Watson PRet 21 Chris Watson	OB 14 Brian Griese RB 38 Mike Anderson (12) 30 Terrell Davis (4) FB 29 Howard Griffith P 16 Tom Rouen PK 1 Jason Elam KRet 24 Deltha O'Neal PRet 24 Deltha O'Neal DEFENSE	2	FB 39 Kyle Johnson	FB 39 Kyle Johnson P 3 Paul Ernster PK 1 Jason Elam KRet 19 Brian Clark 11 Quincy Morgan PRet 27 Darrent Williams
LE 90 Neil Smith LT 94 Keith Traylor RT 93 Trevor Pryce RE 98 Maa Tanuvasa SLB 53 Bill Romanowski MLB 59 Glenn Cadrez WLB 51 John Mobley LCB 39 Ray Crockett RCB 21 Darrien Gordon (PRet) FS 27 Steve Atwater SS 34 Tyrone Braxton 26 Eric Brown	LE 90 Neil Smith 98 Maa Tanuvasa	LE 98 Maa Tanuvasa LT 94 Keith Traylor RT 93 Trevor Pryce RE 95 Kavika Pittman SLB 53 Bill Romanowski MLB 56 Al Wilson WLB 51 John Mobley LCB 39 Ray Crockett RCB 27 Terrell Buckley FS 26 Eric Brown SS 32 Billy Jenkins	DEFENSE LE 92 Marco Coleman LT 68 Mario Fatafehi RT 75 Monsanto Pope RE 98 Reggie Hayward SLB 59 Donnie Spragan MLB 56 Al Wilson WLB 52 D.J. Williams LCB 24 Champ Bailey RCB 31 Kelly Herndon FS 47 John Lynch SS 28 Kenoy Kennedy	DEFENSE S	DEFENSE LE 76 Kenard Lang LT 96 Michael Myers RT 61 Gerard Warren RE 91 Ebenezer Ekuban SLB 55 D.J. Williams MLB 56 Al Wilson WLB 52 lan Gold LCB 24 Champ Bailey RCB 27 Darrent Williams FS 47 John Lynch SS 25 Nick Ferguson
2001 Offense	2002 OFFENSE	2003 OFFENSE	2007 OFFENSE	2008 OFFENSE	2009 OFFENSE
WR 80	WR	WR 80 Rod Smith LT 74 Ephraim Salaam Ephraim Salaam Ben Hamilton C 66 Tom Nalen RG 62 Dan Neil RT 78 Matt Lepsis TE 84 Shannon Sharpe WR 87 Ed McCaffrey (8) 85 Ashley Lelie (8) OB 16 Jake Plummer	WR 15 Brandon Marshall LT 78 Matt Lepsis LG 73 Chris Kuper (last 11) 62 Chris Myers (first 5) C 62 Chris Myers (last 11) 65 Tom Nalen (first 5) RG 70 Montrae Holland RT 64 Erik Pears TE 89 Daniel Graham WR 14 Brandon Stokley QB 6 Jay Cutler RB 35 Selvin Young (8) 20 Travis Henry (7)	WR 15 Brandon Marshall LT 78 Ryan Clady LG 50 Ben Hamilton C 62 Casey Wiegmann RG 73 Chris Kuper RT 74 Ryan Harris TE 89 Daniel Graham WR 19 Eddie Royal OB 6 Jay Cutler RB 35 Selvin Young (first 5) 28 Michael Pittman (3) 22 Peyton Hillis (3)	WR 15 Brandon Marshall LT 78 Ryan Clady LG 50 Ben Hamilton (8) 71 Russ Hochstein (8) C 62 Casey Wiegmann RG 73 Chris Kuper RT 74 Ryan Harris (8) 76 Tyler Polumbus (8) TE 89 Daniel Graham WR 19 Eddie Royal QB 8 Kyle Orton RB 27 Knowshon Moreno (9) 28 Correll Buckhalter (7)
RB 30 Terrell Davis (8) 38 Mike Anderson (7) FB 86 Patrick Hape (8) 37 Tony Carter (6) P 16 Tom Rouen PK 1 Jason Elam KRet 84 Chris Cole PRet 24 Deltha O'Neal	RB	RB 26 Clinton Portis FB 38 Mike Anderson (10) 34 Reuben Droughns (6) P 4 Micah Knorr PK 1 Jason Elam KRet 81 Chris Cole 34 Reuben Droughns 24 Deltha O'Neal	FB 37 Cecil Sapp P 10 Todd Sauerbrun PK 1 Jason Elam KRet 23 Andre Hall 17 Glenn Martinez PRet 17 Glenn Martinez DEFENSE	21 Tatum Bell (3) FB 22 Peyton Hillis P 1 Brett Kern PK 5 Matt Prater KRet 19 Eddie Royal 23 Andre Hall PRet 19 Eddie Royal DEFENSE	TE
LE 97 Keith Washington LT 91 Chester McGlockton RT 93 Trevor Pryce RE 95 Kavika Pittman SLB 53 Bill Romanowski	DEFENSE LE 93 Trevor Pryce LT 94 Lional Dalton RT 91 Chester McGlockton RE 95 Kavika Pittman SLB 51 John Mobley	DEFENSE LE 93 Trevor Pryce LT 68 Mario Fatafehi RT 90 Darius Holland RE 92 Bertrand Berry SLB 57 Jashon Sykes (9) 51 John Mobley (7)	LE 60 John Engelberger LT 95 Sam Adams (11) 79 Marcus Thomas (5) RT 99 Alvin McKinley RE 92 Elvis Dumervil SLB 58 Nate Webster MLB 55 D.J. Williams WLB 52 lan Gold	LE 60 John Engelberger (first 6) 91 Ebenezer Ekuban (last 10) LT 63 Dewayne Robertson RT 79 Marcus Thomas RE 92 Elvis Dumervil SLB 51 Jamie Winborn (10) 97 Boss Bailey (6) MLB 58 Nate Webster WLB 55 D.J. Williams	LE 98 Ryan McBean NT 91 Ronald Fields RE 90 Kenny Peterson OLB 57 Mario Haggan ILB 55 D.J. Williams ILB 54 Andra Davis OLB 92 Elvis Dumervil
MLB 56 Al Wilson WLB 51 John Mobley LCB 24 Deltha O'Neal RCB 27 Denard Walker	MLB 56 AI Wilson WLB 52 Ian Gold LCB 24 Deltha O'Neal RCB 27 Denard Walker	MLB 56 Al Wilson WLB 59 Donnie Spragan (8) 52 Ian Gold (6) LCB 35 Lenny Walls RCB 31 Kelly Herndon (11) 24 Deltha O'Neal	LCB 24 Champ Bailey RCB 32 Dré Bly FS 47 John Lynch	LCB 24 Champ Bailey (9) 34 Joshua Bell (5) RCB 32 Dré Bly FS 20 Marlon McCree (7) 37 Calvin Lowry (3) 39 Vernon Fox (2)	CB 24 Champ Bailey RCB 21 André Goodman FS 23 Renaldo Hill
FS 26 Eric Brown SS 28 Kenoy Kennedy	FS 43 Izell Reese SS 28 Kenoy Kennedy	FS 42 Sam Brandon (10) 25 Nick Ferguson (6) SS 28 Kenoy Kennedy	SS 21 Hamza Abdullah (8) 25 Nick Ferguson (7)	36 Josh Barrett (2) SS 33 Marquand Manuel	SS 20 Brian Dawkins

YEAR-BY-YEAR FINAL RECORDS


Year	W	L	Т	Div. Finish	Coach	Postseason (record)
1960	4	9	1	Fourth	Frank Filchock	
1961	3	11	0	Third	Frank Filchock	
1962	7	7	0	Second	Jack Faulkner	
1963	2	11	1	Fourth	Jack Faulkner	
1964	2	11	1	Fourth	Jack Faulkner (0-4)	/ Mac Speedie (2-7-1)
1965	4	10	0	Fourth	Mac Speedie ` ´	,
1966	4	10	0	Fourth		/ Ray Malavasi (4-8)
1967	3	11	0	Fourth	Lou Saban	,
1968	5	9	0	Fourth	Lou Saban	
1969	5	8	Ĭ	Fourth	Lou Saban	
1970	5	8	1	Fourth	Lou Saban	
1971	4	9	i	Fourth		/ Jerry Smith (2-3)
1972	5	9	Ö	Third	John Ralston	, 30.1.) 3 (= 3)
1973	7	5	2	Second	John Ralston	
1974	7	6	ī	Second	John Ralston	
1975	6	8	Ö	Second	John Ralston	
1976	9	5	0	Second	John Ralston	
1977	12	2	0	First	Red Miller	Super Bowl (2-1)
1978	10	6	0	First	Red Miller	Playoffs (0-1)
1979	10	6	0	Second	Red Miller	Playoffs (0-1)
1980	8	8	0	Fourth	Red Miller	riayons (0-1)
1981	10	6	0	Second	Dan Reeves	
	2	7				
1982	9	7	0	Fifth	Dan Reeves	Dlayoffa (0.1)
1983	-		0	Third	Dan Reeves	Playoffs (0-1)
1984	13	3	0	First	Dan Reeves	Playoffs (0-1)
1985	11	5	0	Second	Dan Reeves	C
1986	11	5	0	First	Dan Reeves	Super Bowl (2-1)
1987	10	4	1	First	Dan Reeves	Super Bowl (2-1)
1988	8	8	0	Second	Dan Reeves	0 D. 1 (0 4)
1989	11	5	0	First	Dan Reeves	Super Bowl (2-1)
1990	5	11	0	Fifth	Dan Reeves	AFO Observational (4.4)
1991	12	4	0	First	Dan Reeves	AFC Championship (1-1)
1992	8	8	0	Third	Dan Reeves	DI (((0.4)
1993	9	7	0	Third	Wade Phillips	Playoffs (0-1)
1994	7	9	0	Fourth	Wade Phillips	
1995	8	8	0	Fourth	Mike Shanahan	5
1996	13	3	0	First	Mike Shanahan	Playoffs (0-1)
1997	12	4	0	Second	Mike Shanahan	Super Bowl Champion (4-0)
1998	14	2	0	First	Mike Shanahan	Super Bowl Champion (3-0)
1999	6	10	0	Fifth	Mike Shanahan	
2000	11	5	0	Second	Mike Shanahan	Playoffs (0-1)
2001	8	8	0	Third	Mike Shanahan	
2002	9	7	0	Second	Mike Shanahan	
2003	10	6	0	Second	Mike Shanahan	Playoffs (0-1)
2004	10	6	0	Second	Mike Shanahan	Playoffs (0-1)
2005	13	3	0	First	Mike Shanahan	AFC Championship (1-1)
2006	9	7	0	Third	Mike Shanahan	
2007	7	9	0	Second	Mike Shanahan	
2008	8	8	0	Second	Mike Shanahan	
2009	8	8	0	Second	Josh McDaniels	
Total	394	352	10	(.528)		(Total Playoff Record: 17-15)

2 World Championships: (1997-98)

6 Super Bowl Appearances: (1977, '86-87, '89, '97-98)

8 AFC Championship Games: (1977, '86-87, '89, '91, '97-98, 2005) **10 Division Titles:** (1977-78, '84, '86-87, '89, '91, '96, '98, 2005)

17 Playoff Appearances: (1977-79, '83-84, '86-87, '89, '91, '93, '96-98, 2000, '03-05) **24 Winning Seasons:** (1973-74, '76-79, '81, '83-87, '89, '91, '93, '96-98, 2000, '02-06)





Pittsburgh 34, Denver 17

Sunday, Jan. 22, 2006 • 1:08 p.m. MST • INVESCO Field at Mile High • Denver

WEATHER: Sunny, 34° (wind chill 18°), Wind SE 11 mph • TIME: 3:03 • ATTENDANCE: 76,775

2005 AFC Championship Game

The Denver Broncos' 2005 season ended one game short of Super Bowl XL with a 34-17 loss to the Pittsburgh Steelers in the AFC Championship Game at INVESCO Field at Mile High in front of 76.775 fans.

The Broncos' defeat was their first ever at home in an AFC title game as the team entered its contest against Pittsburgh 4-0 in those situations. The loss snapped Denver's 11-game overall home winning streak and was only the Broncos' third defeat in their 15 all-time home postseason playoff games.

A week after forcing five turnovers to beat the Patriots in the Divisional Round, Denver recorded four giveaways against the Steelers. Pittsburgh scored 24 points off two interceptions and two fumbles by the Broncos, who surrendered only 27 points off giveaways during the entire 2005 regular season.

Pittsburgh converted 10-of-16 third-down attempts (62.5%), including eight of its first nine such attempts, to take control of the game. Quarterback Ben Roethlisberger compiled a 124.9 passer rating, throwing for 275 yards with two touchdowns and no interceptions to lead Pittsburgh to its sixth Super Bowl.

Broncos quarterback Jake Plummer completed 18-of-30 passes (60.0%) for 223 yards with one touchdown and two interceptions. Denver wide receiver Rod Smith caught four passes for 61 yards (15.3 avg.), becoming the Broncos' all-time leader in career postseason receptions (49).

The Steelers scored the game's first points on a 47-yard field goal by Jeff Reed at 4:11 of the first quarter. Pittsburgh extended its lead to 10-0 on a 12-yard touchdown grab by wide receiver Cedric Wilson at 14:54 of the second quarter.

Jason Elam's 23-yard field goal on Denver's next drive trimmed the Broncos' deficit, but the Steelers went ahead 17-3 on a 3-yard touchdown run by Jerome Bettis with 1:55 left in the first half.

Plummer was intercepted on the first play of Denver's ensuing series. The turnover proved costly as wide receiver Hines Ward caught a 17-yard touchdown pass with seven seconds remaining in the first half to put Denver behind 24-3.

Plummer moved the Broncos within 14, 24-10, on a 30-yard touchdown pass to wide receiver Ashley Lelie with 3:36 left in the third quarter. Denver also closed its deficit to 10, 27-17, on a 3-yard touchdown run by Mike Anderson with 7:52 left in the game.

The Steelers sealed the win on Roethlisberger's 4-yard touchdown run at 2:59 of the fourth quarter.

OFFICIAL

Referee — Terry McAulay (77); Umpire — Scott Dawson (70); Head Linesman — Derick Bowers (74); Line Judge — Mark Steinkerchner (84); Side Judge — Doug Toole (4); Field Judge — Gene Steratore (114); Back Judge — Keith Ferguson (61); Replay — Bob McGrath/Dean Blandino.

			DENVER	BRON	CO	S
0)FFE	NSE		DEFEN	ISE-	
١	WR	80	R. Smith	LE	98	C. Brown
	LT	78	M. Lepsis	LT	96	M. Myers
	LG	50	B. Hamilton	RT	61	G. Warren
	C	66	T. Nalen	RE	93	T. Pryce
	RG	65	C. Carlisle	WLB	52	I. Gold
	RT	72	G. Foster	MLB	56	A. Wilson
	TE	82	S. Alexander	SLB	55	DJ. Williams
	TE	84	W. Duke	LCB	24	C. Bailey
	QB	16	J. Plummer	RCB	22	D. Foxworth
	RB	38	M. Anderson	SS	25	N. Ferguson
	FB	39	K. Johnson	FS	47	J. Lynch

BRONCOS SUBSTITUTIONS: K 1 J. Elam, P 10 T. Sauerbrun, WR 14 T. Devoe, RB 26 T. Bell, CB 27 Da. Williams, RB 33 R. Dayne, RB 37 C. Sapp, S 40 C. Cox, CB 41 K. Paymah, S 42 S. Brandon, LB 51 K. Burns, LB 53 L. Green, LB 54 P. Chukwurah, C/G 62 C. Myers, T 74 C. Green, WR 81 C. Adams, TE/LS 83 M. Leach, WR 85 A. Lelle, TE 88 J. Putzier, DF 91 E. Ekuban, DE 95 M. Coleman, DT 97 D. Veal. DID NOT PLAY: QB 11 B. Van Pelt. INACTIVE: WR 13 D. Terrell, WR 17 D. Watts, S 21 H. Abdullah, CB 45 R. Alexander, G 59 T. Whitley, DE 60 J. Enqelberger, DT 75 M. Pope, TE 89 N. Jackson.

PITTSBURGH STEELERS

OFFE	NSE		DEFEN	ISE	
SE	82	A. Randle El	DE	91	A. Smith
LT	77	M. Smith	NT	98	C. Hampton
LG	66	A. Faneca	DE	67	K. von Oelhoffen
C	64	J. Hartings	LOLB	53	C. Haggans
RG	73	K. Simmons	LILB	51	J. Farrior
RT	78	M. Starks	RILB	50	L. Foote
TE	83	H. Miller	ROLB	55	J. Porter
HB	39	W. Parker	LCB	24	I. Taylor
FB	35	D. Kreider	FS	28	C. Hope
QB	7	B. Roethlisberger	SS	43	T. Polamalu
WR	86	H. Ward	RCB	26	D. Townsend

STEELERS SUBSTITUTIONS: K 3 J. Reed, P 17 C. Gardocki, CB 20 B. McFadden, CB 21 R. Colclough, S 23 T. Carter, CB 29 C. Iwuoma, S 31 M. Logan, RB 34 V. Haynes, RB 36 J. Bettis, LB 54 R. Wallace, C 56 C. Okobi, LB 57 C. Kriewaldt, LS 60 G. Warren, T 72 B. Brooks, DT 76 C. Hoke, WR 80 C. Wilson, WR 81 S. Morey, TE 84 J. Tuman, WR 85 N. Washington, WR 90 T. Kirschke, LB 94 A. Frazier, DE 99 B. Keisel, DID NOT PLAY: OB 16 C. Batch, IMACTIVE: 30B 8 T. Maddox, RB 22 D. Staley, CB 27 W. Williams, G 68 C. Kemoeatu, T 79 T. Essex, WR 89 L. Mays, LB 92 J. Harrison, DE 96 S. Nua.

			1	2	3	4	OT	TOTAL	FIELD GOA	LS (made () & r	nissed)
VISITOR HOME	Pittsburg Denver F	gh Steelers Broncos	3	21 3	0 7	10 7	_	34 17	J. Reed J. Elam	(47) (42) (23)	
Team	Qtr	Clock Time		SCRIPTION	l (Extra P	oint) (Driv	e Info)	.,	o. Lium	. ,	CORE Home
STEELE		4:11		47 yd. Field				5	(5.00.0.50)	3	0
STEELE		14:54 9:23		n 12 yd. pa 23 vd. Field			erger (J.	нееа, кіск)	(5-39, 2:53)	10	
STEELE		1:55		3 yd. run (), 7:28)			17	
STEELE	RS 2	0:07	H. Ward	17 yd. pas	s from B.	Roethlisbe	rger (J. F	Reed, kick) (4	1:38, 1:41)	24	3
BRONCO	OS 3	3:36	A. Lelie	30 yd. pass	from J. F	Plummer (J	l. Elam, k	ick) (5-80, 2	:24)	24	10
STEELE	RS 4	13:38	J. Reed	42 yd. Field	Goal (8-4	47, 4:58)				27	10
BRONCO	OS 4	7:52	M. Ande	rson 3 yd. i	run (J. Ela	am, kick) (7	7-85, 3:47	7)		27	17
STEELE	RS 4	2:59	B. Roeth	lisberger 4	yd. run (J. Reed, kid	ck) (5-17,	1:53)		34	17

DENVER BRONCOS

								١									
						FINA	AL IN	DIVIDL	IAL STATISTICS								
		Pitts	burgh	Steele	rs							Denve	r Bron	cos			
RUSHING J. Bettis W. Parker B. Roethlisberger H. Ward		15 14 3	3	98 39 35 12 4	2.6 2.5 4.0 4.0		LG 7 14 6 4	TD 1 0 1 0	RUSHING M. Anderson T. Bell J. Plummer		9 5 7		36 31 30	4.0 6.2 4.3	LG 7 11 8	7	TD 1 0 0
TOTAL		33	ç	90	2.7		14	2	TOTAL		21		97	4.6	11	l	1
PASSING B. Roethlisberger TOTAL	ATT 29 29	CMP 21 21	YDS 275 275	TKD/ YD 2/7 2/7	TD 2 2	LG 30 30	IN 0 0	Rtg. 124.9 124.9	PASSING J. Plummer TOTAL	ATT 30 30	CMP 18 18	YDS 223 223	TKI YI 3/1 3/1	D TD 2 1	LG 38 38	IN 2 2	Rtg. 66.4 66.4
PASS RECEIVING C. Wilson H. Ward A. Randle EI W. Parker H. Miller N. Washington V. Haynes TOTAL			NO 5 5 4 3 2 1 1 21	YDS 92 59 52 20 31 13 8 275	18 11 13 6 15 15	NG 3.4 1.8 3.0 5.7 5.5 3.0 3.0	LG 30 21 20 8 24 13 8	TD 1 1 0 0 0 0 0 2	PASS RECEIVING T. Bell R. Smith J. Putzier M. Anderson A. Lelie			NC 5	14 14 13 22	28 61 55 11 68	AVG 5.6 15.3 13.8 3.7 34.0	LG 9 32 19 13 38	TD 0 0 0 0 1
INTERCEPTIONS L. Foote I. Taylor TOTAL			0 1 1 2	YDS 14 1 15	14.0 1.0 7.5		LG 14 1 14	TD 0 0	INTERCEPTIONS		ı	0	YDS 0	AV0	-	LG —	TD 0
PUNTING C. Gardocki TOTAL	NO 4 4	YDS 148 148	37	7.0	NET 32.0 32.0	TB 1	IN20 2 2	LG 41 41	PUNTING T. Sauerbrun TOTAL	NO 2 2		YDS 87 87	AVG 43.5 43.5	NET 37.0 37.0	TB 0 0	IN20 1 1	LG 51 51
PUNT RETURNS A. Randle EI RETURNS	NO 1	YDS 13	13	VG 3.0 3.0	FC 1	LG 13	TD 0		PUNT RETURNS C. Adams [DOWNED] [TOUCHBACK] RETURNS	NO 0 1 1 0		YDS 0 0 0 0	AVG 0.0 0.0 0.0 0.0	FC 2 0 0 2	LG — —	TD 0 0 0 0	
KICKOFF RETURN: I. Taylor [OUT OF BOUNDS] [TOUCHBACK] RETURNS		NO 2 1 1	4	2 2 0 0	VG 1.0 0 0	FC 0 0 0	LG 22 0 0	TD 0 0 0	KICKOFF RETURNS C. Adams C. Sapp [OUT OF BOUNDS] [TOUCHBACK] RETURNS			NO 4 1 1 1 5	YDS 110 11 0 0	AVG 27.5 11.0 0.0 0.0 24.2	FC 0 0 0 0	47 11 0 0 47	Ō
Pittsburgh Steeler FUMBLES Fum W. Parker 1 B. Keisel 0 J. Porter 0 C. Hampton 0 T. Kirschke 0	S Lost 0 0 0 0	Own Rec. Y 0 0 0 0	0 0 0 0	D FF 0 0 0 1 0 1 0 0 0 0	0 0 0 1	Yds 0 0 0 0	TD 0 0 0 0 0 0 0 0 0 0 0 0 0 0 0 0 0 0 0	Out Bnds 1 0 0 0 0 0 0 1	Denver Broncos FUMBLES Fum J. Plummer 2 N. Ferguson (Lost 2 2 2 0 0	Own Rec. 0 0	Yds 0 0	TD 0 0	1		TD 0 0	Out Bnds 0 0

	F	INAI TEAN	I STATISTICS		
	STEELERS	BRONCOS	I STATISTICS	STEELERS	BRONCO
TOTAL FIRST DOWNS	20	16	FGs – PATs Had Blocked	0-0	0
By Rushing	5	5	Net punting average	32.0	37
By Passing	15	8	TOTAL RETURN YARDAGE (Not Including Kickoffs)	28	
By Penalty	0	3	No. and Yards Punt Returns	1-13	(
THIRD DOWN EFFICIENCY	10-16-63%	5-11-45%	No. and Yards Kickoff Returns	2-42	5-1
FOURTH DOWN EFFICIENCY	0-0-0%	2-3-67%	No. and Yards Interception Returns	2-15	. (
TOTAL NET YARDS	358	308	PENALTIES Number and Yards	8-61	4-
Total Offensive Plays (inc. times thrown passing)	64	54	FUMBLES Number and Lost	1-0	
Average gain per offensive play	5.6	5.7	TOUCHDOWNS	4	
NET YAŘDŠ RUSHING	90	97	Rushing	2	
Total Rushing Plays	33	21	Passing	2	
Average gain per rushing play	2.7	4.6	Interceptions	0	
Tackles for a loss – number and yards	5-7	0-0	EXTRA POINTS Made-Attempts	4-4	
NET YARDS PASSING	268	211	Kicking Made-Attempts	4-4	
Times thrown - yards lost attempting to pass	2-7	3-12	FIELD GOALS Made-Attempts	2-2	
Gross yards passing	275	223	RED ZONE EFFICIENCY	4-5-80%	1-2-5
PASS ATTEMPTS-COMPLETIONS-HAD INTERCEPTE	D 29-21-0	30-18-2	GOAL TO GO EFFICIENCY	2-2-100%	1-1-10
Average gain per pass play (inc. # thrown passing		6.4	SAFETIES	0	
KICKOFFS Number-İn End Zone-Touchbacks	7-2-1	4-1-1	FINAL SCORE	34	
PUNTS Number and Average	4-37.0	2-43.5	TIME OF POSSESSION	36:07	23
Had Blocked	0	0			

					ا	BRON	COS	DEFEI	NSIVE STATIST	TICS							
							(based	on coac	hes' film review)								
PLAYER	UT	Α	TT	S-YDS	I-YDS	PD	FF	FR	PLAYER	UT	Α	TT	S-YDS	I-YDS	PD	FF	FR
D. Foxworth DJ. Williams N. Ferguson M. Myers M. Coleman A. Wilson G. Warren C. Brown E. Ekuban I. Gold	8 5 7 6 5 2 4 2 2	3 5 4 1 0 1 3 0 2 2	11 10 9 8 6 6 5 4 4	0-0 0.5-3.5 0-0 1-0 0-0 0-0 0-0 0-0 0-0	0-0 0-0 0-0 0-0 0-0 0-0 0-0 0-0 0-0	1 0 1 0 0 0 0 0	0 0 1 0 0 0 0	0 0 0 0 0 0	J. Lynch S. Brandon C. Bailey T. Pryce D. Veal Da. Williams TEAM TOTALS	3 2 1 1 1 55	1 1 2 2 0 0 0 27	4 3 3 3 1 1 82	0-0 0-0 0-0 0.5-3.5 0-0 0-0 2-7	0-0 0-0 0-0 0-0 0-0 0-0 0-0	1 0 1 0 0 0 4	0 0 0 0 0 0 1	0 0 0 0 0 0



Saturday, Jan. 14, 2006 • 6:16 p.m. MST • INVESCO Field at Mile High • Denver

WEATHER: Partly Cloudy, 54°, Wind SE 3 mph • TIME: 3:15 • ATTENDANCE: 76,238

2005 AFC Divisional Playoff Game

The Denver Broncos ended the New England Patriots' NFLrecord 10-game postseason winning streak with a 27-13 victory in an AFC Divisional Playoff Game in front of 76,238 fans at INVESCO Field at Mile High.

The Broncos' win against the two-time defending Super Bowl champions was their first playoff victory since the 1998 season and first ever at INVESCO Field at Mile High. Denver forced five turnovers against the Patriots, totaling two interceptions and three fumble recoveries that led to their first 24 points scored.

Broncos cornerback Champ Bailey recorded the longest nonscoring interception return and second-longest overall interception return in NFL postseason history with a key 100-yard return late in the third quarter. Bailey's play ended a potential go-ahead scoring drive by the Patriots and set up a touchdown to give the Broncos a 17-6 lead entering the final period.

Denver quarterback Jake Plummer completed 15-of-26 passes (57.7%) for 197 yards with one touchdown and one interception. Wide receiver Rod Smith (96 yds., 1 TD) became Denver's all-time playoff leader in receiving yards and kicker Jason Elam (2 FGs, 9 pts.) became its all-time leading scorer in the postseason with their performances against the Patriots.

The game was scoreless for the first quarter-and-a-half before Adam Vinatieri's 40-yard field goal put the Patriots ahead 3-0 at 3:48 of the second quarter. A 40-yard pass interference penalty drawn by Broncos wide receiver Ashley Lelie in the end zone with less than two minutes remaining in the first half led to a 1vard scoring run by Mike Anderson to give Denver a 7-3 lead.

On the ensuing kickoff, Broncos punter Todd Sauerbrun forced a fumble that Denver recovered to set up a 50-vard field goal by Elam to put the Broncos ahead 10-3 at halftime.

Vinatieri's 32-yard field goal at 7:49 of the third guarter narrowed Denver's lead to 10-6, but a costly turnover by the Patriots halted their comeback attempt. Bailey intercepted Tom Brady in the end zone with 1:03 left in the third quarter to end a potential go-ahead touchdown drive. After Bailey was forced out of bounds at the 1-yard line following his 100-yard return, Anderson scored on a run to put Denver up 17-6.

Plummer's 4-yard touchdown pass to Smith at 8:38 of the fourth guarter extended the Broncos' lead to 24-6. A Patriots touchdown moved the team to within 11, 24-13, with 8:05 left to play, but Elam's 34-yard field goal on Denver's next drive sealed the Broncos' victory.

OFFICIALS:											
Referee — Jeff Triplette (42); Umpire — Jeff Rice (44); Head											
Linesman — Tony Veteri (36); Line Judge — Jeff Seeman (45); Side											
Judge — Greg Meyer (78); Field Judge — Duke Carroll (11); Back											
Judge — Gregory Steed (12): Replay — Bob Boylston.											

		DENVER	BRON	CO	S
OFFE	NSE		DEFEN	ISE -	
WR	80	R. Smith	LE	98	C. Brown
LT	78	M. Lepsis	LT	96	M. Myers
LG	50	B. Hamilton	RT	61	G. Warren
C	66	T. Nalen	RE	93	T. Pryce
RG	65	C. Carlisle	WLB	52	I. Gold
RT	72	G. Foster	MLB	56	A. Wilson
TE	82	S. Alexander	SLB	55	DJ. Williams
WR	85	A. Lelie	LCB	24	C. Bailey
QB	16	J. Plummer	RCB	22	D. Foxworth
RB	38	M. Anderson	SS	25	N. Ferguson
FB	39	K. Johnson	FS	47	J. Lynch

Denver 27. New England 13

BRONCOS SUBSTITUTIONS: K 1 J. Elam, P 10 T. Sauerbrun, WR 14 T. Devoe, RB 26 T. Bell, CB 27 Da. Williams, RB 33 R. Dayne, RB 37 C. Sapp, S 40 C. Cox, CB 41 K. Paymah, S 42 S. Brandon, LB 51 K. Burns, LB 53 L. Green, LB 54 P. Chukwurah, C/G 62 C. Myers, T 74 C. Green, WR 81 C. Adams, TE/LS 83 M. Leach, TE 84 W. Duke, TE 88 J. Putzier, DE 91 E. Ekuban, DE 95 M. Coleman, DT 97 D. Veal. DID NOT PLAY: QB 11 B. Van Pelt. INACTIVE: WR 13 D. Terrell, WR 17 D. Watts, S 21 H. Abdullah, CB 45 R. Alexander, G 59 T. Whitley, DE 60 J. Engelberger, DT 75 M. Pope, TE 89 N. Jackson.

	ı	NEW ENGLA	ND PA	TR	IOTS
OFFE	NSE		DEFEN	ISE	
WR	83	D. Branch	LE	94	T. Warren
LT	68	T. Ashworth	NT	75	V. Wilfork
LG	70	L. Mankins	RE	93	R. Seymour
C	71	R. Hochstein			W. McGinest
G	61	S. Neal	ILB	54	T. Bruschi
RT	76	B. Gorin	ILB	50	M. Vrabel
TE	82	D. Graham	OLB	59	R. Colvin
WR	87	D. Givens	LCB	22	A. Samuel
QB	12	T. Brady	RCB	27	E. Hobbs
RB	28	C. Dillon	SS	25	A. Hawkins
TE	84	B. Watson	FS	26	E. Wilson

PATRIOTS SUBSTITUTIONS: K 4 A. Vinatieri, P 8 J. Miller, WR 18 A. Davis, S 24 M. Stone, CB 32 H. Poteat, RB 33 K. Faulk, S 36 J. Sanders, FB 44 H. Evans, LB 51 D. Davis, LB 52 M. Beisel, LB 53 L Izzo, LB 58 M. Chatham, LS 66 L. Paxton, OL 69 R. Tucker, G 74 B. Yates, WR 80 T. Brown, WR 86 T. Dwight, TE 88 C. Fauria, DE 91 M. Hill, LB 95 T. Banta-Cain, DL 97 J. Green, LB 98 C. Brown. DID NOT PLAY: QB 2 D. Flutie. INACTIVE: 3QB 16 M. Cassel, WR 13 B. Childress, FB 35 P. Pass, G/C 64 G. Mruczkowski, T 77 N. Kaczur, WR 81 B. Johnson, DL 90 D. Klecko, DL 92 S. Thomas.

OT TOTAL FIELD GOALS (made () & misse	OT	4	3	2	1									
— 13 A. Vinatieri (40) (32) 43WR — 27 J. Elam (50) (34)	_	7 10	3 7	3 10	0		New England Patrio Denver Broncos							
SCORI	e Info)		DN (Extra I	DESCRIPTION		Clock	Qtr	HOME Team						
3	.)	(7-67, 2:2	Field Goal	tieri 40 yd.	A. Vinat	3:48	3 2	PATRIOT						
, 0:09) 3	-40, 0:09)	m, kick) (. run (J. El	lerson 1 yd	M. And	1:42	3 2	BRONCO						
3		7, 0:50)	ld Goal (4	1 50 yd. Fie	J. Elam	0:43	3 2	BRONCO						
6	2)	(11-58, 5:	Field Goal	tieri 32 yd.	A. Vinat	7:49	3	PATRIOT						
0:04) 6	-1, 0:04)	im, kick) (. run (J. El	lerson 1 yd	M. And	0:43	3	BRONCO						
am, kick) (3-15, 1:32) 6	. Elam. kick	Plummer (ss from J.	th 4 vd. pa	R. Smit	8:38	3 4	BRONCO						
tieri, kick) (2-77, 0:33) 13							5 4	PATRIOT						
13		31. 4:45)	ld Goal (8-	34 vd. Fie	J. Elam	3:20	3 4	BRONCO						
13		61, 4:45)	ld Goal (8-	n 34 yd. Fie	J. Elam	3:20	5 4	BRONCO						



										A SI								
							FINA	AL IN	DIVID	UAL STATISTICS								
		New	Eng	land P	atrio	ts							Denve	er Bron	cos			
RUSHING C. Dillon K. Faulk T. Brady TOTAL		13 7 1 21		YDS 57 23 -1 79	-	4.4 3.3 -1 3.8		LG 17 5 -1 17	TD 0 0 0 0	RUSHING M. Anderson T. Bell J. Plummer TOTAL		19 6 7 32		DS 69 19 8 96	3.6 3.2 1.1 3.0	1	G 8 8 6 8	TD 2 0 0 2
PASSING T. Brady TOTAL	ATT 36 36	CMP 20 20	YD 34 34	S	TKD/ YD 0/0 0/0	TD 1	LG 73 73	IN 2 2	Rtg. 74.0 74.0	PASSING J. Plummer TOTAL	ATT 26 26	CMP 15 15	YDS 197 197	7 2	D/ D TD 7 1 7 1	42	IN 1 1	Rtg. 78.5 78.5
PASS RECEIVING D. Branch D. Givens K. Faulk A. Davis T. Brown D. Graham C. Dillon H. Evans			NO 8 5 2 1 1 1 1	. 1	DS 153 54 20 51 33 18 9	51 33 18).1	LG 73 21 14 51 33 18 9	TD 0 1 0 0 0 0	PASS RECEIVING R. Smith A. Lelie J. Putzier M. Anderson				0 6 5 3 1	96 50 37 14	AVG 16.0 10.0 12.3 14.0	42 17 24 14	1 0 0 0
TOTAL			20	3	341	17	.1	73	1	TOTAL			1	5	197	13.1	42	1
A. Samuel TOTAL		1	NO 1	`	3 0 0	0.0 0.0		0 0	TD 0	INTERCEPTIONS C. Bailey J. Lynch TOTAL			NO 1 1 2	YDS 100 5 105	100 5 52	.0	100 5 100	TD 0 0
PUNTING J. Miller TOTAL	NO 3 3	YD: 14 14	6	AVG 48.7 48.7	45	ET 5.3 5.3	TB 0 0	IN20 0 0	LG 50 50	PUNTING T. Sauerbrun TOTAL	NO 6		YDS 274 274	AVG 45.7 45.7	NET 39.5 39 .5	5 0	IN20	58
PUNT RETURNS T. Dwight T. Brown [DOWNED] RETURNS	NO 3 1 1		7 0 0	AVG 12.3 0.0 0.0 9.3		FC 1 0 0	14 0 —	TD 0 0 0		PUNT RETURNS C. Adams RETURNS	NO 1		YDS 10	AVG 10.0	FC 2	10	0	
KICKOFF RETURN E. Hobbs A. Davis RETURNS	IS		3 3 6	YDS 89 61 150	29. 20. 25 .	7	FC 0 0	LG 32 21 32	TD 0 0 0 0	KICKOFF RETURN C. Adams Da. Williams RETURNS	S		NO 3 1 4	YDS 54 19 73	AVG 18.0 19.0 18.3	FC 0 0	LG 29 19 29	0
New England Pat FUMBLES Fum T. Brown 1 K. Faulk 1 E. Hobbs 1 B. Watson 0	1 Lost 1 1 1 1 1 0	Own Rec. 0 0 0 0	Yds 0 0 0 0	TD 0 0 0 0	FF 0 0 0 1 1	Opp. Rec. 0 0 0 0	Yds 0 0 0 0	0 0 0	Out Bnds 0 0 0 0	C. Bailey C. Brown T. Sauerbrun I. Gold M. Leach C. Sapp	m Lost 1 0 0 0 0 0 0 0 0 0 0 0 1 0	0 0 0 0 0	Yds 0 0 0 0 0 0 0	TD 0 0 0 0 0 0	0p FF Re 0 1 1 0 0 0 0 2	c. Yd 0 0 0 1 1	s TD 0 0 0 0 0 0 0 0 0 0 0 0	0 0 0 0

	F	INAL TEAM	STATISTICS		
	PATRIOTS	BRONCOS		PATRIOTS	BRONCO
TOTAL FIRST DOWNS	15	16	FGs – PATs Had Blocked	0-0	0-0
By Rushing	3	6	Net punting average	45.3	39.5
By Passing	12	9	TOTAL RETURN YARDAGE (Not Including Kickoffs)		115
By Penalty	0	1	No. and Yards Punt Returns	4-37	1-10
THIRD DOWN EFFICIENCY	3-11-27%	4-14-29%	No. and Yards Kickoff Returns	6-150	4-73
FOURTH DOWN EFFICIENCY	0-1-0%	0-1-0%	No. and Yards Interception Returns	1-0	2-10
TOTAL NET YARDS	420	286	PENALTIES Number and Yards	8-82	4-24
Total Offensive Plays (inc. times thrown passing)	57	60	FUMBLES Number and Lost	3-3	1-
Average gain per offensive play	7.4	4.8	TOUCHDOWNS	1	
NET YARDS RUSHING	79	96	Rushing	0	2
Total Rushing Plays	21	32	Passing	1	
Average gain per rushing play	3.8	3.0	Interceptions	0	(
Tackles for a loss – number and yards	1-1	0-0	EXTRA POINTS Made-Attempts	1-1	3-3
NET YARDS PASSING	341	190	Kicking Made-Attempts	1-1	3-3
Times thrown – yards lost attempting to pass	0-0	2-7	FIELD GOALS Made-Attempts	2-3	2-2
Gross yards passing	341	197	RED ZONE EFFICIENCY	1-3-33%	3-5-60%
PASS ATTEMPTS-COMPLETIONS-HAD INTERCEPTED		26-15-1	GOAL TO GO EFFICIENCY	1-2-50%	3-3-100%
Average gain per pass play (inc. # thrown passing)		6.8	SAFETIES	0	(
KICKOFFS Number-In End Zone-Touchbacks	4-0-0	6-3-0	FINAL SCORE	13	27
PUNTS Number and Average	3-48.7	6-45.7	TIME OF POSSESSION	28:12	31:48
Had Blocked	0	0			

							(based	on coac	hes' film review)								
PLAYER	UT	Α	TT	S-YDS	I-YDS	PD	FF	FR	PLAYER	UT	Α	TT	S-YDS	I-YDS	PD	FF	F
A. Wilson	6	3	9	0-0	0-0	2	0	0	C. Brown	4	0	4	0-0	0-0	1	1	
D. Foxworth	5	4	9	0-0	0-0	0	0	0	C. Bailey	2	0	2	0-0	1-100	3	0	
I. Gold	6	1	7	0-0	0-0	0	0	1	Da. Williams	2	0	2	0-0	0-0	0	0	
DJ. Williams	5	2	7	0-0	0-0	0	0	0	T. Pryce	1	0	1	0-0	0-0	0	0	
N. Ferguson	4	1	5	0-0	0-0	0	0	0	G. Warren	0	1	1	0-0	0-0	0	0	
J. Lynch	4	1	5	0-0	1-5	2	0	0	TEAM TOTALS	39	13	52	0-0	2-105	8	1	

FB 86 P. Hape

Indianapolis 49. Denver 24

Sunday, Jan. 9, 2005 • 1:07 p.m. EDT • RCA Dome • Indianapolis

WEATHER: Indoors • ATTENDANCE: 56.609 • TIME: 3:06

2004 AFC Wild Card Playoff Game

Peyton Manning threw for 458 yards with four touchdowns while also running for a score to lead the Indianapolis Colts over the Denver Broncos 49-24 in an AFC Wild Card Playoff Game at the RCA Dome in front of 56,609 fans.

The Colts jumped out to a 14-0 first-quarter lead after Manning found James Mungro for a 2-vard touchdown pass and running back Edgerrin James scored on a 1-yard run.

After Manning's second touchdown of the day, a 19-yard strike to tight end Dallas Clark, the Broncos' Jason Elam put Denver on the scoreboard with a 33-yard field goal.

The Colts' offense responded quickly, however, as Manning increased the lead to 35-3 with a 35-yard touchdown pass to Reggie Wayne and a 1-yard quarterback sneak in the closing seconds of the half.

The Broncos fought back in the third quarter when quarterback Jake Plummer capped off a 10-play, 71-yard drive with a 9-yard touchdown pass to Rod Smith.

After forcing the Colts to punt for just the second time all day. Plummer led Denver downfield once again and hit tight end Jeb Putzier for a 35-vard score. The touchdown concluded an 85vard drive, cutting the Broncos' deficit to 35-17.

Indianapolis denied Denver any thoughts of coming back when Manning connected with Wayne for the second time in the game for a 43-yard touchdown pass early in the fourth quarter.

The Broncos scored their final points on a 1-vard touchdown run by Tatum Bell at 7:45 of the fourth guarter, but it was not enough to catch up to the potent Colts offense, which posted 530 total vards for the game.

Smith paced the Denver receivers with seven catches for 99 vards with one touchdown to give him 39 career postseason catches and move him past Ed McCaffrey (36) for third on the Broncos' all-time playoff list, Putzier finished the contest with 67 vards on three receptions, including the 35-vard touchdown.

Plummer completed 24-of-34 passes for 284 yards with two touchdowns while posting a passer rating of 103.1.

For the Colts, Manning's 458 passing yards were the most the Broncos ever yielded in a game and ranked as the secondmost passing yards in a playoff game in NFL history. Wayne also posted an impressive day, catching 10 passes for 221 yards with two scores, while Clark added 112 yards on six receptions with one touchdown

OFFICIALS:

Referee - Mike Carey (94); Umpire - Jim Quirk (5); Head Linesman — Ron Marinucci (107): Line Judge — Mark Periman (9): Field Judge — Scott Steenson (88); Side Judge — Larry Rose (128); Back Judge — Keith Ferguson (61); Replay — Tommy Moore.

		DENVER	BRON	CO	S
OFFE	NSE		DEFEN	ISE -	
WR	80	R. Smith	LE	92	M. Coleman
LT	78	M. Lepsis	LT	68	M. Fatafehi
LG	50	B. Hamilton	RT	75	M. Pope
C	66	T. Nalen	RE	98	R. Hayward
RG	65	C. Carlisle	WLB	52	D. Williams
RT	72	G. Foster	MLB	56	A. Wilson
TE	89	D. Carswell	SLB	59	D. Spragan
WR	85	A. Lelie	LCB	24	C. Bailey
QB	16	J. Plummer	RCB	31	K. Herndon
RB	34	R. Droughns	SS	28	K. Kennedy

BRONCOS SUBSTITUTIONS: K 1 J. Elam, P/K 6 J. Baker, WR 10 T Luke, WR 17 D. Watts, S 25 N. Ferguson, RB 26 T. Bell, S 32 C. Young, RB 37 C. Sapp, CB 40 J. Shoate, S 42 S. Brandon, CB 45 R. Alexander, LB 53 L. Green, LB 55 P. Chukwurah, LB 58 T. Pierce, DT 61 E. Johnson, G 69 PJ. Alexander, WR 81 C. Adams, TE/LS 83 M. Leach, TE 88 J. Putzier, DE 95 A. Palepoi, DE 99 R. Johnson. DID NOT PLAY: QB 13 D. Kanell, T 74 C. Green. INACTIVE: 3QB 8 M. Mauck, FB 39 K. Johnson, LB 57 J. Sykes, G 62 D. Neil, G 63 T. Stuber, G 70 T. Clabo, DE 93 T. Pryce, DT/DE 67 D. Veal.

FS 47 J. Lynch

INDIANAPOLIS COLTS

OFFE	NCE		DEFEN	ICE-	
			DELLE	IOL	
WR	87	R. Wayne	LE	79	R. Brock
LT	78	T. Glenn	LT	90	M. Reagor
LG	64	R. DeMulling	RT	96	J. Williams
C	63	J. Saturday	RE	93	D. Freeney
RG	73	J. Scott	LOLB	50	D. Thornton
RT	71	R. Diem	MLB	94	R. Morris
TE	81	M. Pollard	ROLB	59	C. June
WR	88	M. Harrison	LCB	25	N. Harper
QB	18	P. Manning	RCB	42	J. David
RB	32	E. James	SS	21	B. Sanders
TE	44	D. Clark	FS	28	I. Bashir

COLTS SUBSTITUTIONS: K 10 M. Gramatica, K 13 M. Vanderjagt, P 17 H. Smith, SS 20 M. Doss, RB 23 J. Mungro, CB 26 W. Bacon, CB 27 V. Hutchins, CB 29 J. Jefferson, RB 33 D. Rhodes, SS 38 G. Sapp, SS 41 C. Bird, TE 48 J. Snow, C/G 56 T. Peko, LB 58 G. Brackett, DT 75 L. Tripplett, OT 76 M. Freitas, TE 80 B. Hartsock, WR 83 B. Stokley, WR 86 T. Walters, LB 97 N. Rogers, DE 98 R. Mathis, DE 99 B. Scioli DID NOT PLAY: QB 12 J. Sorgi. INACTIVE: 3QB 5 T. Brown, FS 39 A. Floyd, LB 51 G. Gardner, LB 55 K. Pope, G/C 61 T. Hutton, OG 65 R Lilja, WR 84 B. Pyatt, WR 85 A. Moorehead.

			1	2	3	4	OT.	TOTAL	FIELD GOALS (m	ade () & mi	issed)
VISITOR HOME	Denver E	Broncos olis Colts	0 14	3 21	14 0	7 14	_	24 49	J. Elam (33	3)	
Team	Qtr	Clock Time	PLAY DI	ESCRIPTIO	N (Extra P	oint) (Driv	re Info)				ORE Home
COLTS	1	7:23	J. Mung	ro 2 yd. pa	ss from P.	Manning	(M. Vande	erjagt, kick)	(9-76, 3:43)	0	7
COLTS	1	0:38		s 1 yd. run						0	14
COLTS	2	8:11	D. Clark	19 yd. pas	s from P.	Manning (I	M. Vander	jagt, kick) (4-52, 1:42)	0	21
BRONC	OS 2	5:19		33 yd. Fiel						3	21
COLTS	2	4:29							(2-40, 0:50)	3	28
COLTS	2	0:06	P. Mann	ing 1 yd. r	un (M. Var	nderjagt, ki	ck) (8-75,	3:07)		3	35
BRONCO	OS 3	9:01	R. Smith	n 9 yd. pas	s from J. I	Plummer (J. Elam, k	ick) (10-71,	5:59)	10	35
BRONC	OS 3	1:10	J. Putzie	er 35 yd. pa	ass from J	. Plummer	(J. Elam,	kick) (9-85	, 5:39)	17	35
COLTS	4	12:48	R. Wayr	ie 43 yd. p	ass from F	P. Manning	(M. Vand	erjagt, kick)	(6-80, 3:22)	17	42
BRONC	OS 4	7:45		yd. run (J						24	42
COLTS	4	2:02	D. Rhod	es 2 yd. ru	n (M. Van	derjagt, kid	ck) (9-45,	5:43)		24	49



										(
							FIN	AL IN	DIVID	JAL STATIST	CS									
			Denv	er Bro	ncos								In	dian	apolis	Col	ts			
RUSHING		AT	Т	YDS		AVG		LG	TD	RUSHING			ATT	١	/DS	Α۱	/G	L	G	TD
T. Bell		1	2	49		4.1		15	1	E. James			18		63	3	.5	1	1	1
R. Droughns			8	29		3.6		6	0	D. Rhodes			5		12	2	.4		6	1
J. Plummer			1	0		0.0		0	0	P. Manning			1		1	1	.0		1	1
TOTAL		2	1	78		3.7		15	1	TOTAL			24		76	3	.2	- 1	1	3
					TKD/										TK	D/				
PASSING	ATT	CMI	P Y	DS	YD	TD	LG	IN	Rtg.	PASSING	I	ATT (CMP	YD	s '	YD	TD	LG	IN	Rtg.
J. Plummer	34	2	4 2	284	3/24	2	35	1	103.1	P. Manning		33	27	45	8 1	/4	4	49	1	145.7
TOTAL	34	2	4 2	284	3/24	2	35	1	103.1	TOTAL		33	27	45	8 1	/4	4	49	1	145.7
PASS RECEIVING			N	10	YDS		AVG	LG	TD	PASS RECEIV	ING			N	10	YDS		AVG	LG	TD
R. Smith				7	99		14.1	30	1	R. Wayne					10	221		22.1	49	2
T. Bell				4	32		8.0	14	0	D. Clark					6	112		18.7	31	1
R. Droughns				4	28		7.0	9	0	M. Harrison					4	51		12.5	24	0
J. Putzier				3	67		22.3	35	1	B. Stokley					2	33		16.5	21	0
A. Lelie				2	27		13.5	21	0	M. Pollard					2	28		14.0	25	0
P. Hape				2	8		4.0	6	0	E. James					2	11		5.5	6	0
D. Carswell				1	15		15.0	15	0	J. Mungro					1	2		2.0	2	. 1
D. Watts				1	8		8.0	8	0											
TOTAL			2	24	284		11.8	35	2	TOTAL				2	27	458		16.9	49	4
INTERCEPTIONS			NO	YI	os	A۷	'G	LG	TD	INTERCEPTIO	NS		N	10	YDS		AVG		LG	TD
K. Herndon			1		0	0	.0	0	0	M. Doss				1	0		0.0		0	0
TOTAL			1		0	0	.0	0	0	TOTAL				1	0		0.0		0	0
PUNTING	NO) \	/DS	AVG	i	NET	ТВ	IN20	LG	PUNTING		NO	١	YDS	AVG	i	NET	ТВ	IN20) LG
J. Baker		1	150	37.5	; ;	35.3	0	1	46	H. Smith		2		76	38.0) :	38.5	0	2	39
TOTAL		1	150	37.5	i 3	5.3	0	1	46	TOTAL		2		76	38.0	1 :	38.5	0	2	39
PUNT RETURNS		NC) \	/DS	AV	G	FC	LG	TD	PUNT RETURI	NS		N	0 Y	'DS	AV	G	FC	LG	TD
C. Adams		1	ı	-1	-1.	0	0	-1	0	T. Walters				1	9	9.	0	2	9	0
T. Luke		()	0	0.	0	1	_	0	(DOWNED)				1	0	0.	0	0	_	. 0
RETURNS		•	1	-1	-1.	0	0	-1	0	RETURNS				1	9	9.	0	2	9	0
KICKOFF RETURI	NS.		NO	YDS	Α	/G	FC	LG	TD	KICKOFF RET	URNS		1	00	YDS	A	VG	FC	LG	a TD
C. Sapp			4	86	21	1.5	0	25	0	D. Rhodes				1	36	3	6.0	0	36	6 0
R. Droughns			2	36	18	3.0	0	26	0	J. Mungro				1	18	1	8.0	0	18	3 0
T. Luke			1	41	41	1.0	0	41	0	(TOUCHBACK))			1	0		0.0	0	_	- 0
C. Adams			1	25	25	5.0	0	25	0											
RETURNS			8	188	23	1.5	0	41	0	RETURNS				2	54	2	7.0	0	36	6 0
Denver Broncos		Own				Ор	p.		Out	Indianapolis (Colts	0	wn				Opp.			Out
FUMBLES Fun	ı Los	t Rec.	Yds	s TD	FF	Red	. Yds	TD	Bnds	FUMBLES	Fum	Lost F	Rec.	Yds	TD	FF	Rec.	Yds	TE) Bnds
C. Adams	1 (0	(0 0	0		0 0	0	1	J. Snow	0	0	0	0	0	1	0	0) (0 (

	F	INAL TEAN	I STATISTICS		
	BRONCOS	COLTS		BRONCOS	COLTS
TOTAL FIRST DOWNS	18	27	FGs – PATs Had Blocked	0-0	0-0
By Rushing	4	7	Net punting average	35.3	38.5
By Passing	14	18	TOTAL RETURN YARDAGE (Not Including Kickoffs)	-1	9
By Penalty	0	2	No. and Yards Punt Returns	11	1-9
THIRD DOWN EFFICIENCY	3-12-25%	7-10-70%	No. and Yards Kickoff Returns	8-188	2-54
	2-2-100%	0-0-0%	No. and Yards Interception Returns	1-0	1-0
TOTAL NET YARDS	338	530	PENALTIES Number and Yards	5-24	4-26
Total Offensive Plays (inc. times thrown passing)	58	58	FUMBLES Number and Lost	1-0	0-0
Average gain per offensive play	5.8	9.1	TOUCHDOWNS	3	7
NET YARDS RUSHING	78	76	Rushing	1	3
Total Rushing Plays	21	24	Passing	2	4
Average gain per rushing play	3.7	3.2	Interceptions	0	0
Tackles for a loss – number and yards	2-3	0-0	EXTRA POINTS Made-Attempts	3-3	7-7
NET YARDS PASSING	260	454	Kicking Made-Attempts	3-3	7-7
Times thrown – yards lost attempting to pass	3-24	1-4	FIELD GOALS Made-Attempts	1-1	0-0
Gross yards passing	284	458	RED ZONE EFFICIENCY	2-3-67%	5-6-83%
PASS ATTEMPTS-COMPLETIONS-HAD INTERCEPTED		33-27-1	GOAL TO GO EFFICIENCY	1-1-100%	4-5-80%
Average gain per pass play (inc. # thrown passing)		13.3	SAFETIES	0	0
KICKOFFS Number-In End Zone-Touchbacks	5-1-1	8-0-0	FINAL SCORE	24	49
PUNTS Number and Average Had Blocked	4-37.5 0	2-38.0 0	TIME OF POSSESSION	30:42	29:18

						BRON	ICOS	DEFEN	ISIVE STATIST	TICS							
							(based	on coac	hes' film review)								
PLAYER	UT	Α	TT	S-YDS	I-YDS	PD	FF	FR	PLAYER	UT	Α	TT	S-YDS	I-YDS	PD	FF	FR
K. Herndon	8	0	8	0-0	1-0	2	0	0	J. Lynch	3	1	4	0-0	0-0	0	0	0
C. Bailey	7	0	7	0-0	0-0	0	0	0	A. Palepoi	2	1	3	0-0	0-0	0	0	0
D. Williams	5	2	7	0-0	0-0	1	0	0	R. Hayward	2	0	2	1-4	0-0	0	0	0
R. Alexander	6	0	6	0-0	0-0	1	0	0	M. Pope	2	0	2	0-0	0-0	0	0	0
M. Coleman	5	1	6	0-0	0-0	0	0	0	R. Johnson	1	1	2	0-0	0-0	0	0	0
A. Wilson	4	2	6	0-0	0-0	0	0	0	M. Fatafehi	1	0	1	0-0	0-0	0	0	0
D. Spragan	2	3	5	0-0	0-0	0	0	0	TEAM TOTALS	51	12	63	1-4	1-0	4	0	0
K. Kennedy	3	1	4	0-0	0-0	0	0	0									



Indianapolis 41. Denver 10

Sunday, Jan. 4, 2004 • 4:35 p.m. EST • RCA Dome • Indianapolis

WEATHER: Indoors • ATTENDANCE: 56.586 • TIME: 2:39

2003 AFC Wild Card Playoff Game

Denver's 2003 season came to an end with a 41-10 loss to Indianapolis in an AFC Wild Card Playoff Game in front of 56,586 fans at the RCA Dome.

On the game's opening possession, Peyton Manning led the Colts 70 yards and capped the drive when he found Brandon Stokley for a 31-vard touchdown and an early lead. Denver answered on its first drive with a 49-yard Jason Elam field goal after penalties caused the drive to stall.

Late in the first quarter. Manning completed a pass to Marvin Harrison, who fell near the Colts' 29-yard line and after not being touched by a Broncos defender got up and ran the ball in for a touchdown and a 14-3 lead. With Denver unable to sustain a drive after picking up two holding penalties. Indianapolis took possession on its 20-vard-line after a Broncos punt. Manning engineered another successful touchdown drive (8 plays, 80 vards), culminating in a 23-yard touchdown pass to Harrison.

After another Denver punt, Manning hit Stokley in stride, and he raced 87 yards for a touchdown to give the Colts a 28-3 lead with less than two minutes remaining in the half. Denver began to mount a drive, but Plummer's pass intended for Rod Smith was intercepted by David Macklin and returned 21 vards to the Colts' 42-yard-line. Mike Vanderjagt's 27-yard field goal extended the Colts' lead to 31-3 at the half.

On Denver's first possession of the third quarter, Plummer connected with Rod Smith for a 34-vard reception, moving the Broncos to the Colts' 27-yard line before Elam's 46-yard field goal attempt was blocked. Indianapolis was able to add to its lead by capping a 64-vard drive with a 7-vard touchdown pass from Manning to Reggie Wayne.

Plummer—when hit from behind by Colts defensive end Dwight Freeney-fumbled on Denver's next possession, and the ball was recovered by Rob Morris on Denver's 20-yard line. Indianapolis settled for a 20-vard field goal that put it ahead 41-3. Midway through the fourth quarter after recovering a Colts fumble on its 38-vard-line. Denver finally found the end zone for the game's final score when Plummer connected with Smith for a 7-vard touchdown.

Plummer completed 23-of-30 passes for 181 yards with one touchdown but had a pair of interceptions. Clinton Portis led the Broncos with 68 rushing vards while Smith, Shannon Sharpe and Reuben Droughns each had five receptions.

OFFICIALS:

Referee — Johnny Grier (23); Umpire — Ed Coukart (71); Head Linesman — James Wilson (43): Line Judge — Jeff Bergman (32): Field Judge — Jim Saracino (58): Side Judge — Doug Rosenbaum (67); Back Judge — Scott Green (19); Replay — Dean Blandino.

		DENVER	RKUN	CU	8
OFFE	NSE		DEFEN	ISE-	
WR	80	R. Smith	LE	93	T. Pryce
LT	74	E. Salaam	LT	68	M. Fatafehi
LG	50	B. Hamilton	RT	90	D. Holland
C	66	T. Nalen	RE	92	B. Berry
RG	62	D. Neil	WLB	59	D. Spragan
RT	78	M. Lepsis	MLB	56	A. Wilson
TE	84	S. Sharpe	SLB	33	J. Spencer
WR	85	A. Lelie	LCB	35	L. Walls
QB	16	J. Plummer	RCB	31	K. Herndon
RB	26	C. Portis	SS	28	K. Kennedy
FB	34	R. Droughns	FS	42	S. Brandon

BRONCOS SUBSTITUTIONS: K 1 J. Elam, P/K 4 M. Knorr, WR 12 C. Adams, CB 21 S. Turner, RB 22 Q. Griffin, CB 23 W. Middlebrooks, S 32 C. Young, CB 33 J. Spencer, RB 38 M. Anderson, CB 47 R. McNeil. LB 53 J. Rutledge, LB 55 K. Burns, G/T 65 C. Carlisle, T 71 B. Brockermever. DT 75 M. Pope, WR 82 A. Madise, TE/LS 83 M. Leach, TE 86 P. Hape, TE 89 D. Carswell, DE 98 R. Hayward. DID NOT PLAY: QB 13 D. Kanell, WR 14 N. Jackson, DT 96 D. Davis. INACTIVE: 3QB 17 J. Jackson, CB/WR 24 D. O'Neal, RB 37 C. Sapp, T 69 P. Alexander, T 72 G. Foster, G 79 S. Herndon, WR 87 E. McCaffrey, TE 88 J. Putzier.

OFFE	NSE		DEFEN	ISE-	
		R. Wayne	LE	79	R. Brock
		T. Glenn	LT	75	L. Tripplett
LG	64	R. DeMulling	RT	90	M. Reagor
C	56	T. Peko	RE	93	D. Freeney
RG	63	J. Saturday	SLB	53	M. Washington
RT	71	R. Diem	MLB	94	R. Morris
TE	81	M. Pollard	WLB	50	D. Thornton
WR	88	M. Harrison	LCB	21	W. Harris
QB	18	P. Manning	RCB	27	D. Macklin
RB	32	E. James	SS	30	D. Strickland
TE	80	J. Davenport	FS	28	I. Bashir

COLTS SUBSTITUTIONS: QB 7 B. Huard, K 13 M. Vanderjagt, P 17 H. Smith, DB 25 N. Harper, DB 31 C. Crosby, RB 33 D. Rhodes, DB 34 J. Doering, RB 35 R. Williams, DB 41 C. Bird, TE 48 J. Snow, LB 52 K. Whiteside, LB 57 J. Nelson, LB 58 G. Brackett, LB 59 C. June, OG 74 S. Sciullo, T 76 M. Freitas, WR 83 B. Stokley, WR 86 T. Walters, DE 92 C. Bratzke, DT 96 J. Williams, DE 98 R. Mathis, DE 99 B. Scioli. DID NOT PLAY: RB 36 T. Lopienski. INACTIVE: WR 10 T. Wilkins, WR 11 J. Dawson, 3QB 16 C. Sauter, DB 20 M. Doss, DB 39 A. Floyd, TE 44 D. Clark, TE 49 P. Mitchell, WR 85 A. Moorehead.

			1	2	3	4	OT	TOTAL	FIELD GOALS (mad	le () & mi	ssed)
VISITOR D	Denver Br	oncos	3	0	0	7	_	10	J. Elam (49)	46B	
HOME I	ndianapo	lis Colts	14	17	10	0	_	41	M. Vanderjagt (27)	(20)	
Team		Clock Time	PLAY DE	SCRIPTIO	N (Extra P	oint) (Driv	re Info)			SC(Visitor	ORE Home
COLTS	1	12:02	B. Stokle	y 31 yd. p	ass from P	. Manning	(M. Vano	lerjagt, kick)	(6-70, 3:05)	0	7
BRONCOS	3 1	3:48	J. Elam	49 yd. Field	d Goal (12-	47, 8:14)				3	7
COLTS	1	0:36	M. Harri	son 46 yd.	pass from	P. Mannir	ng (M. Va	nderjagt, kic	k) (8-81, 3:17)	3	14
COLTS	2	7:28	M. Harri	son 23 yd.	pass from	P. Mannir	ng (M. Va	nderjagt, kic	k) (8-80, 3:49)	3	2
COLTS	2	1:51	B. Stokle	ey 87 yd. p	ass from P	. Manning	(M. Vano	lerjagt, kick)	(1-87, 0:10)	3	28
COLTS	2	0:00	M. Vand	erjagt 27 y	d. Field Go	al (6-49, 0	0:55)	, , ,	, ,	3	3
COLTS	3	5:19	R. Wayn	e 7 yd. pas	ss from P. I	Manning (M. Vande	rjagt, kick) (12-64, 5:45)	3	38
COLTS	3	0:55	M. Vand	erjagt 20 v	d. Field Go	al (6-17, 3	3:38)	, , , ,	. ,	3	4
BRONCOS	3 4	7:04	R Smith	7 vd nas	s from .L.P	lummer (.	I Flam k	ick) (12-62,	6:18)	10	41

BRONCOS

							,									
					FIN	AL IN	DIVID	JAL STATISTICS	3							
	D	enver	Broncos	s						In	dianapo	olis Co	lts			
	ATT	Υ		AVG		LG	TD	RUSHING		ATT						TD
			68	4.0		11	0						4.6	11	1	0
			60	10.0		19	0	D. Rhodes								0
	3		18	6.0		10	0	P. Manning		1						0
								R. Williams								0
	26	1	146	5.6		19	0	TOTAL		23	85	i ;	3.7	1	1	0
			TKD/									TKD/				
ATT	CMP	YDS	YD	TD	LG	IN	Rta.	PASSING	ATT	CMP	YDS	YD	TD	LG	IN	Rtg.
30	23	181	2/5	1	34	2	74.4	P. Manning	26	22	377	0/0	5	87		158.3
								B. Huard	5	4	17	0/0	0	16	0	80.8
30	23	181	2/5	1	34	2	74.4	TOTAL	31	26	394	0/0	5	87	0	158.3
		NO	YDS	ı	AVG	LG	TD	PASS RECEIVING			NO	Yn:	S	AVG	LG	TD
			66			34	1	M. Harrison			7			19.0	46	2
			31		6.2	9	n	B Wayne			5	4	3	8.6	16	1
		5	19		3.8	10	Õ	F. James						7.4	13	0
		2	18		9.0	11	Ō	B. Stokley			4	14	4	36.0	87	2
		2	18		9.0	14	Ō	T. Walters			3		1	0.3	3	0
		2	12		6.0	7	0	M. Pollard			1	2	5	25.0	25	0
		1	10			10	Ō				1	1	1	11.0	11	0
		1	7		7.0	7	Ō									
		23	181		7.9	34	1	TOTAL			26	394	4	15.2	87	5
		NO	YDS	AV	G	LG	TD	INTERCEPTIONS							LG	TD
		0	0	0.	0	_	0	D. Macklin TOTAL				52 52			31 31	0
NO	УГ	ns i	AVG	NFT	TR	IN20	LG	PLINTING	NC) Y	'ns	AVG	NFT	TR	IN20	LG
					1	1	44				-					
2	. 8	34 4	12.0	32.0	1	1	44	TOTAL	()	0	0.0	0.0	0	0	_
	NO	YDS	A۱	/G	FC	LG	TD	PUNT RETURNS		N	D YDS	- A	/G	FC	LG	TD
								(DOWNED)			1 0		0.0	0	_	0
								(TOUCHBACK)			0 0		0.0	0	_	0
	0	0	0	.0	0	_	0	RETURNS			0 0	0	.0	0	_	0
IS	1	10 Y	DS A	WG	FC	LG	TD	KICKOFF RETURN	VS	N	0 Y	DS	AVG	FC	LG	TD
	•															
		1			0	_								0		
		6 1			Ō	33	Ö	RETURNS						Ö	18	
	Own			Onr			Out	Indiananolis Colt	e	Ωwn			Onn			Out
Lost		Yds	TD FF			TD	Bnds				Yds T	D FF			Tn	Bnds
1	0	0					0									
		Ö					ĭ	E. James								
0		0	0 1		0 0		0	M. Pollard	1 0	-		0 0				
					0		Ö	D. Freeney	0 0			0 1				
0		0	0 1						U U	U	U	U I	- 1	0 0	ı u	
	0	0	0 1		1 0		0	W. Harris	0 0		0	0 1) (
0	0									Ō				0	0	0
	NO 2 2 2 2 1 Lost 1	ATT 176 6 3 3 26	ATT 17 17 6 3 3 26 17 6 18 18 1	ATT VDS 17 68 68 60 60 3 18 26 146 ATT CMP VDS VD 30 23 181 2/5 30 23 181 2/5 5 66 5 31 5 92 18 2 18 2 2 12 1 1 10 10 10 10 10 10 10 10 10 10 10 10	177 688 4.0 6	No	No	No	NO	ATT	No	NO	No	Note Note	No	No

	F	INAL TEAM	STATISTICS		
	BRONCOS	COLTS		BRONCOS	COLT
TOTAL FIRST DOWNS	20	23	FGs – PATs Had Blocked	1-0	0-
By Rushing	10	6	Net punting average	32.0	0.
By Passing	9	17	TOTAL RETURN YARDAGE (Not Including Kickoffs)	0	5
By Penalty	1	0	No. and Yards Punt Returns	0-0	0-
THIRD DOWN EFFICIENCY	4-11-36%	6-8-75%	No. and Yards Kickoff Returns	6-133	2-3
	2-2-100%	0-1-0%	No. and Yards Interception Returns	0-0	2-5
TOTAL NET YARDS	322	479	PENALTIES Number and Yards	5-55	5-4
Total Offensive Plays (inc. times thrown passing)	58	54	FUMBLES Number and Lost	2-1	3
Average gain per offensive play	5.6	8.9	TOUCHDOWNS	1	
NET YARDS RUSHING	146	85	Rushing	0	
Total Rushing Plays	26	23	Passing	1	
Average gain per rushing play	5.6	3.7	Interceptions	0	
Tackles for a loss – number and yards	2-4	2-5	EXTRA POINTS Made-Attempts	1-1	5
NET YARDS PASSING	176	394	Kicking Made-Attempts	1-1	5
Times thrown – yards lost attempting to pass	2-5	0-0	FIELD GOALS Made-Attempts	1-2	2
Gross yards passing	181	394	RED ZONE EFFICIENCY	1-1-100%	1-3-33
PASS ATTEMPTS-COMPLETIONS-HAD INTERCEPTED		31-26-0	GOAL TO GO EFFICIENCY	0-0-0%	1-3-33
Average gain per pass play (inc. # thrown passing)		12.7	SAFETIES	0	
KICKOFFS Number-In End Zone-Touchbacks	3-0-0	7-1-1	FINAL SCORE	10	
PUNTS Number and Average Had Blocked	2-42.0 0	0-0.0 0	TIME OF POSSESSION	34:38	25:

					I	BRON	cos	DEFEI	ISIVE STATIS	TICS							
						(bas	ed on u	nofficia	press box statistic	cs)							
PLAYER	UT	Α	TT	S-YDS	I-YDS	PD	FF	FR	PLAYER	UT	Α	TT	S-YDS	I-YDS	PD	FF	FR
S. Brandon	10	0	10	0-0	0-0	0	0	0	K. Herndon	2	0	2	0-0	0-0	0	0	0
K. Kennedy	6	2	8	0-0	0-0	0	0	0	B. Berry	1	1	2	0-0	0-0	0	0	0
A. Wilson	6	1	7	0-0	0-0	0	0	0	M. Pope	1	0	1	0-0	0-0	0	Ó	0
D. Spragan	3	2	5	0-0	0-0	0	0	0	W. Middlebrook	s 1	0	1	0-0	0-0	0	0	0
J. Sykes	2	2	4	0-0	0-0	1	0	0	J. Spencer	1	0	1	0-0	0-0	0	0	0
R. Hayward	3	0	3	0-0	0-0	0	0	1	D. Holland	0	1	1	0-0	0-0	0	Ó	0
M. Fatafehi	3	0	3	0-0	0-0	0	1	0	C. Young	Ó	0	0	0-0	0-0	0	Ó	Ó
L. Walls	3	0	3	0-0	0-0	0	1	0	K. Burns	Ó	0	0	0-0	0-0	0	Ó	0
T. Pryce	2	0	2	0-0	0-0	0	0	0	TEAM TOTALS	44	9	53	0-0	0-0	1	2	1



Baltimore 21. Denver 3

Sunday, Dec. 31, 2000 • 12:35 p.m. EST • PSINet Stadium • Baltimore

WEATHER: Mostly Sunny, 22° (wind chill 5°), Wind NNW 20-25 mph • ATTENDANCE: 69.638 • TIME: 2:54

2000 AFC Wild Card Playoff Game

The Denver Broncos' 2000 season ended with a 21-3 defeat at the hands of the Baltimore Ravens in an AFC Wild Card Playoff Game at PSINet Stadium in Baltimore on a blustery New Year's Eve day in front of 69,638 fans.

Denver's offense managed just 177 yards—the club's thirdlowest output in 28 postseason games—and nine first downs against a record-setting Ravens defense, which put an end to the Broncos' seven-game postseason winning streak.

After a scoreless first quarter. Baltimore put up the first points when Jamal Lewis reached the end zone from one yard out early in the second guarter to cap a 10-play, 75-yard drive.

The Broncos answered with a 31-yard Jason Elam field goal to narrow the deficit to 7-3 when a promising 12-play, 68-yard drive stalled after a third-and-1 opportunity at the Rayens' 12yard line. What followed would prove to be the play of the game, if not one of the more bizarre plays of the year.

The Ravens' Corey Harris returned the ensuing kickoff 15 vards to the Baltimore 42-vard line. On first-and-10. Baltimore's Trent Dilfer attempted a screen pass to Lewis, who tipped the ball into and out of the hands of Denver cornerback Terrell Buckley. The loose ball was grabbed out of the air by former Broncos tight end Shannon Sharpe, who dashed 58 yards for a touchdown, boosting the lead to 14-3 at the half.

Baltimore increased its lead to 21-3 late in the third quarter when Lewis ran 27 yards for his second touchdown of the day to cap the scoring.

Denver managed just 83 yards on its eight second-half possessions and was held scoreless to preserve the lowest scoring output (3) in franchise postseason history. The Broncos penetrated Ravens territory just once all day and ran only seven plays on the Baltimore side of the field.

Broncos quarterback Gus Frerotte, subbing for the injured Brian Griese, completed 13-of-28 passes for 124 yards with one interception. Denver's Ed McCaffrey led all receivers with eight catches for 75 yards (9.4 avg.).

Mike Anderson led the Broncos in rushing with 40 yards on 15 carries. Safety Billy Jenkins and defensive end Maa Tanuvasa each had sacks for the Broncos' defense, which held Baltimore to 240 net vards of total offense and forced 10 punts. Denver also allowed the Ravens to convert just 4-of-14 (28.6%) of their third-down attempts.

OFFICIALS:

Referee - Larry Nemmers (20); Umpire - Bob Wagner (100); Head Linesman — Tony Veteri (36): Line Judge — Ron Phares (10): Field Judge — Steve Zimmer (33); Side Judge — Doug Toole (4); Back Judge — Richard Reels (83); Replay — Bob Boylston.

		DENVER	BRON	CO	S
0FFE	NSE		DEFEN	ISE-	
WR	80	R. Smith	LE	98	M. Tanuvasa
LT	77	T. Jones	LT	94	K. Traylor
LG	64	L. Friedman	RT	93	T. Pryce
C	66	T. Nalen	RE	95	K. Pittman
RG	62	D. Neil	WLB	51	J. Mobley
RT	78	M. Lepsis	MLB	56	A. Wilson
TE	89	D. Carswell	SLB	53	B. Romanowski
WR	87	E. McCaffrey	LCB	39	R. Crockett
QB	12	G. Frerotte	RCB	27	T. Buckley
RB	38	M. Anderson	SS	32	B. Jenkins
FB	29	H. Griffith	FS	26	E. Brown

BRONCOS SUBSTITUTIONS: K 1 J. Elam, K 2 S. Lindsey, P 16 T. Rouen, QB 17 J. Jackson, CB 24 D. O'Neal, S 28 K. Kennedy, CB 33 J. Spencer, CB 35 J. Suttle, FB 42 D. Smith, RB 46 K. Coleman, S 48 G. Conhill, LB 52 L Gold, LB 55 K, Burns, LB 59 G, Cadrez, C 60 K,C Jones, G/T 65 C. Carlisle, WR 81 S. Montgomery, WR 83 T. McGriff, TE 86 B. Chamberlain, TE 88 De. Clark, DE 92 L. Archambeau, DE 96 H. Hasselbach, DT 97 M. Lodish. DID NOT PLAY: QB 14 B. Griese. INACTIVE: RB 30 T. Davis, S 47 Da. Clark, TE 82 B. Miller, WR 84 C. Cole, WR 85 C. Fields, DT 90 J. Johnson, DE 99 M. Reagor.

BALTIMORE RAVENS

OFFE	NSE		DEFEN	ISF-	
		Q. Ismail			R. Burnett
WI	07	Q. ISIIIaii	LE	90	n. Duillett
LT	75	J. Ogden	LT	95	S. Adams
LG	64	E. Mulitalo	RT	98	T. Siragusa
C	60	J. Mitchell	RE	99	M. McCrary
RG	62	M. Flynn	LLB	58	P. Boulware
		H. Swayne	MLB	52	R. Lewis
TE	82	S. Sharpe	RLB	55	J. Sharper
TE	81	B. Coates	LCB	22	D. Starks
QB	8	T. Dilfer	RCB	21	C. McAlister
RB	31	Ja. Lewis	SS	20	K. Herring
FB	32	S. Gash	FS	26	R. Woodson

RAVENS SUBSTITUTIONS: K 3 M. Stover, P 5 K. Richardson, QB 12 T. Banks, FB 29 C. Evans, RB 33 P. Holmes, CB 35 R. Bailey, CB 38 J. Trapp, S 42 A. Mitchell, S 45 C. Harris, LB 50 B. Jackson, LB 51 C. Brown, LB 56 A. Davis, LB 57 O. Brigance, C 66 J. Hudson, OL 77 K. Vickers, DT 79 L. Webster, WR 80 B. Stokley, WR 83 P. Johnson, WR 84 Je. Lewis, WR 86 B. Davis, DT 91 L. Dalton, DE 93 K. Washington. DID NOT PLAY: OT 71 S. Folau. INACTIVE: 3QB 7 C. Redman, WR 11 M. Nash, CB 25 C. Love, S 43 A. Poindexter, OT 72 S. Williams, OG 74 O. Bobo, TE 85 J. Jones, DE 96 A. Thomas.

			1	2	3	4	OT	TOTAL	FIELD GOALS (ma	de () & mi	ssed)
VISITOR Home	Denver Bo Baltimore		0	3 14	0 7	0	_	3 21	J. Elam (31)		
Team	Qtr	Clock Time	PLAY DI	SCRIPTIO	N (Extra P	oint) (Driv	re Info)			SC Visitor	ORE Home
RAVENS	2	11:43	Ja. Lewi	s 1 yd. run	(M. Stove	r, kick) (10	0-75, 5:51	1)		0	7
BRONCO	OS 2	4:31	J. Elam	31 yd. Field	Goal (12-	68, 7:12)				3	7
RAVENS	2	4:06	S. Sharp	e 58 yd. pa	ass from T.	Dilfer (M	. Stover, I	kick) (1-58, (0:25)	3	14
RAVENS	3	3:19	Ja. Lewi	s 27 yd. ru	n (M. Stov	er, kick) (2-28, 0:42	2)	,	3	21

				FIN	AL IN	DIVID	UAL STATISTICS								
	De	nver Bron	cos						Ва	ltimor	e Rav	vens			
RUSHING M. Anderson R. Smith G. Frerotte	ATT 15 2 1	YDS 40 3 -1	2.7 1.5 -1.0		LG 13 7 -1	TD 0 0 0	RUSHING Ja. Lewis P. Holmes Je. Lewis T. Dilfer T. Banks TOTAL		30 5 1 1 1 38		0 6 5 2	3.7 1.2 5.0 2.0 -1.0		7 4 5 2	TD 2 0 0 0 0
PASSING ATT G. Frerotte 28 J. Jackson 10 TOTAL 38	CMP 13 5 18	YDS 124 4/54 1	(D/ YD TD 34 0 1/9 0	LG 24 19 24	IN 1 0 1	Rtg. 44.3 66.3 50.1	PASSING T. Dilfer T. Banks TOTAL	ATT 14 1 15	CMP 9 0 9	YDS 130 0 130	7KD YI 2/1: 0/ 2/1:	D TD 2 1 0 0	LG 58 0 58	0	Rtg. 118.2 39.6 110.4
PASS RECEIVING E. McCaffrey R. Smith M. Anderson D. Carswell H. Griffith T. McGriff De. Clark		8 3 2 2 1 1	75 58 10 8 16 6	9.4 19.3 5.0 4.0 16.0 6.0 5.0	LG 16 24 8 6 16 5	TD 0 0 0 0 0 0	PASS RECEIVING Q. Ismail S. Sharpe Ja. Lewis S. Gash			NO 4 3 1 1		7 DS 35 73 15 7	8.8 24.3 15.0 7.0	LG 15 58 15 7	TD 0 1 0
TOTAL INTERCEPTIONS TOTAL	N			9.9 /G .0	LG	TD 0	INTERCEPTIONS R. Lewis TOTAL				YDS 4 4	130 AVG 4.0 4.1	5	58 LG 4 4	1 TD 0
PUNTING NO T. Rouen 9 TOTAL 9	YDS 346	AVG 38.4	NET 35.6 35.6	TB 0 0	IN20 0 0	LG 62 62	PUNTING K. Richardson TOTAL	NC 10 10) Y	DS 383 383	AVG 38.3 38.3	NET 33.0 33.0	TB 2 2	IN20 4 4	LG 66 66
PUNT RETURNS D. O'Neal D. Smith T. Buckley (DOWNED) (TOUCHBACK) RETURNS	NO 3 1 0 3 2 4	YDS 13 0 0 0 0 13	AVG 4.3 0.0 0.0 0.0 0.0 3.3	FC 0 0 1 0 0 1	LG 7 0 — — 7	TD 0 0 0 0	PUNT RETURNS Je. Lewis (DOWNED) RETURNS			YDS 4 26 3 (6 0	AVG 6.5 0.0	FC 2 0	17 —	TD 0 0
RICKOFF RETURNS B. Chamberlain D. Smith D. O'Neal (TOUCHBACK)	NC 1 1	1 15 1 15 1 13 1 0	AVG 15.0 15.0 13.0 0.0	FC 0 0 0	15 15 13	TD 0 0 0	KICKOFF RETURN C. Harris B. Coates	S		1	'DS 15 8	AVG 15.0 8.0	FC 0 0	15 8	0
RETURNS Denver Broncos FUMBLES Fum Lost B. Jenkins 0 0 TOTAL 0 0	Own Rec. 1	7ds TD 0 0	-		0	Out Bnds 0	T. Dilfer J. Ogden	n Losi 1 0 0 0	0	Yds 1 0 0 0	23 TD 0 0	0		0	0 Out Bnds 0 0 0

	FI	INAL TEAN	STATISTICS		
	BRONCOS	RAVENS		BRONCOS	RAVENS
TOTAL FIRST DOWNS	9	13	PUNTS Number and Average	9-38.4	10-38.3
By Rushing	1	5	Had Blocked	0	C
By Passing	8	7	FGs – PATs Had Blocked	0-0	0-0
By Penalty	0	1	Net punting average	35.6	33
THIRD DOWN EFFICIENCY	3-16-19%	4-14-29%	TOTAL RETURN YARDAGE (Not Including Kickoffs)	13	30
FOURTH DOWN EFFICIENCY	1-3-33%	0-0-0%	No. and Yards Punt Returns	4-13	4-26
TOTAL NET YARDS	177	240	No. and Yards Kickoff Returns	3-43	2-23
Total Offensive Plays (inc. times thrown passing)	61	55	No. and Yards Interception Returns	0-0	1-4
Average gain per offensive play	2.9	4.4	PENALTIES Number and Yards	6-33	4-30
NET YARDS RUSHING	42	122	FUMBLES Number and Lost	0-0	1-0
Total Rushing Plays	18	38	TOUCHDOWNS	0	3
Average gain per rushing play	2.3	3.2	Rushing	0	2
Tackles for a loss – number and yards	1-4	3.6	Passing	0	1
NET YARDS PASSING	135	118	EXTRA POINTS Made-Attempts	0-0	3-3
Times thrown - yards lost attempting to pass	5-43	2-12	Kicking Made-Attempts	0-0	3-3
Gross yards passing	178	130	FIELD GOALS Made-Attempts	1-1	0-0
PASS ATTEMPTS-COMPLETIONS-HAD INTERCEPTED	38-18-1	15-9-0	SAFETIES	0	(
Average gain per pass play (inc. # thrown passing)	3.1	6.9	FINAL SCORE	3	21
KICKOFFS Number-In End Zone-Touchbacks	2-0-0	4-1-1	TIME OF POSSESSION	27:37	32:23

						BRON	COS	DEFE	ISIVE STATIST	TICS							
						(bas	ed on u	ınofficia	l press box statistic	s)							
PLAYER	UT	Α	TT	S-YDS	I-YDS	PD	FF	FR	PLAYER	UT	Α	TT	S-YDS	I-YDS	PD	FF	FR
B. Jenkins	10	2	12	1-10	0-0	0	1	0	I. Gold	- 1	0	1	0-0	0-0	0	0	0
T. Pryce	7	0	7	0-0	0-0	1	0	0	M. Lodish	1	0	1	0-0	0-0	0	0	0
J. Mobley	6	0	6	0-0	0-0	0	0	0	K. Traylor	0	- 1	1	0-0	0-0	0	0	0
A. Wilson	4	2	6	0-0	0-0	0	0	0	L. Archambeau	0	0	0	0-0	0-0	0	0	0
E. Brown	4	1	5	0-0	0-0	0	0	0	T. Buckley	0	0	0	0-0	0-0	0	0	0
M. Tanuvasa	3	2	5	1-2	0-0	0	0	0	G. Gadrez	0	0	0	0-0	0-0	0	0	0
H. Hasselbach	4	0	4	0-0	0-0	0	0	0	D. O'Neal	0	0	0	0-0	0-0	0	0	0
B. Romanowski	2	2	4	0-0	0-0	0	0	0	J. Spencer	0	0	0	0-0	0-0	0	0	0
K. Pittman	2	1	3	0-0	0-0	0	0	0	TEAM TOTALS	46	11	57	2-12	0-0	1	1	0
R. Crockett	2	0	2	0-0	0-0	0	0	0	l								

Denver 34, Atlanta 19

Sunday, Jan. 31, 1999 • 6:25 p.m. EST • Pro Player Stadium • Miami

WEATHER: Mostly Cloudy, 73°, Wind E 10 mph • ATTENDANCE: 74,803 • TIME: 3:18

Super Bowl XXXIII

The Denver Broncos clinched their second consecutive World Championship with a 34-19 victory over the Atlanta Falcons in Super Bowl



XXXIII before 74.803 fans at Miami's Pro Player Stadium and millions more watching around the world. Denver became just the sixth franchise in NFL history to win back-to-back Super Bowl titles and posted the seventh repeat championship in Super Bowl history.

Quarterback John Elway claimed the game's Most Valuable Player award by completing 18-of-29 passes for 336 yards (third most in Super Bowl history at the time), including an 80-yard scoring toss to Rod Smith in the second quarter that tied for the second-longest TD pass in Super Bowl history. Elway also ran for a 3-yard score in the fourth quarter, making him the oldest player (38) to score a touchdown in the Super Bowl, eclipsing the mark he set a year earlier by scoring in Super Bowl XXXII.

Elway's accurate passing and the effective running of Terrell Davis, who set an NFL record with his seventh consecutive 100yard game in the postseason (102 yards), kept the Falcons off balance all night. The Broncos' defense chipped in with two sacks and four takeaways, including two interceptions by Darrien Gordon, who set a Super Bowl record for most interception return yards in a game (108).

Atlanta took the opening kickoff and capped its drive with a 32-vard Morten Andersen field goal before Denver answered with the game's next 17 points. The first score came on a 1-yard run by Howard Griffith that ended a 10-play, 80-yard opening drive by the Broncos, and the lead was increased to 10-3 on a 26-vard Jason Elam field goal that capped Denver's third possession. After Andersen missed a 26-yard field goal attempt, the Broncos answered with the Elway-to-Smith 80-yard score on the next play to push the lead to 17-3. The Falcons narrowed the margin to 17-6 at halftime with a 28-yard Andersen field goal.

After a scoreless third quarter, Denver took advantage of Gordon's first interception by capping a short 24-yard drive with another Griffith 1-yard touchdown run early in the fourth quarter. Gordon's second interception set up Elway's 3-yard touchdown run that put Denver ahead 31-6 with 11:20 remaining. Two late touchdowns by Atlanta, sandwiched around a 37-yard Elam field goal, produced the final margin.

Referee — Bernie Kukar (86); Umpire — Jim Daopoulos (75); Head Linesman — Sanford Rivers (21): Line Judge — Ron Baynes (56): Field Judge — Tim Millis (80); Side Judge — Gary Lane (120); Back Judge - Don Hakes (96).

		DENVER	RKON	CU	S
OFFE	NSE		DEFEN	ISE-	
WR	80	R. Smith	LE	96	H. Hasselbach
LT	77	T. Jones	LT	94	K. Traylor
LG	69	M. Schlereth	RT	93	T. Pryce
C	66	T. Nalen	RE	98	M. Tanuvasa
RG	62	D. Neil	WLB	51	J. Mobley
RT	74	H. Swayne	MLB	59	G. Cadrez
TE	84	S. Sharpe	SLB	53	B. Romanowski
WR	87	E. McCaffrey	LCB	39	R. Crockett
QB	7	J. Elway	RCB	21	D. Gordon
HB	30	T. Davis	SS	34	T. Braxton
FB	29	H. Griffith	FS	27	S. Atwater

BRONCOS SUBSTITUTIONS: K 1 J. Elam, QB 6 B. Brister, P 16 T. Rouen, CB 20 T. James, RB 22 V. Hebron, CB 25 D. Johnson, CB 28 T. Paul, RB 31 D. Loville, RB 37 A. Lynn, FB 42 D. Smith, S 48 G. Coghill, LB 56 K. Burns, G 63 D. Diaz-Infante, T 78 M. Lensis, WR 82 M. Nash, WR 85 W. Green, TE 86 B. Chamberlain, TE 89 D. Carswell, DE 90 N. Smith, DE 91 A. Williams, DE 95 M. Washington, DT 97 M. Lodish, LB 99 S. Joyner. INACTIVE: QB 14 B. Griese, S 26 E. Brown, LB 54 N. Wayne, C 60 K.C. Jones, T 70 T. Teague, DE 73 C. Brown, G 79 C. Banks, WR 83 J. Armour.

		ATLANTA	FALC	ON	S
0FFE	NSE		DEFEN	ISE-	
WR	80	T. Martin	LE	92	L. Archambeau
LT	70	B. Whitfield	LT	98	T. Hall
LG	68	C. Collins	RT	75	S. Dronett
C	61	R. Tobeck	RE	90	C. Smith
RG	69	G. Williams	WLB	97	C. Bennett
RT	74	E. Salaam	MLB	58	J. Tuggle
TE	88	O.J. Santiago	SLB	94	H. Crockett
WR	81	T. Mathis	LCB	34	R. Buchanan
QB	12	C. Chandler	RCB	20	M. Booker
RB	32	J. Anderson	SS	35	W. White
FB	85	B. Kozlowski	FS	41	E. Robinson

FALCONS SUBSTITUTIONS: P 4 D. Stryzinski, K 5 M. Andersen, CB 21 E. Williams, CB 23 R. Bradford, S 25 D. Bush, RB 28 H. Green, CB 29 R. Fuller, FB 45 G. Downs, LB 52 C. Sauer, LB 54 R. Hamilton, LB 56 K. Brooking, LB 59 B. Talley, G 64 B. Hallen, C/G 67 A. Schreiber, T 76 J. Portilla, WR 82 R. Harris, WR 83 T. Dwight, TE 86 E. Smith, DE 91 J. Burrough, DT 95 E. Tuaolo, DE 96 A. Edwards. DID NOT PLAY: QB 17 S. DeBerg, RB 33 K. Oxendine. INACTIVE: QB 13 T. Graziani, CB 26 D. Anderson, S 27 O. Brown, S 47 C. Bayne, G/C 79 D. Widell, TE 84 R. Monroe, WR 89 T. Kinchen, DE 93 S. Swayda.

			1	2	3	4	OT.	TOTAL	1	FIELD GOALS	(mad	le () &	misse	d)
VISITOR	Denver Br	roncos	7	10	0	17	_	34		J. Elam	(26)	38WR	48WL	(37)
HOME	Atlanta Fa	llcons	3	3	0	13	_	19		M. Andersen	(32)	26WR	(28)	
Team	Qtr	Clock Time	PLAY DE	SCRIPTION	l (Extra P	oint) (Driv	ve Info)						SCORE tor H	
FALCON	S 1	9:35	M. Ande	rsen 32 yd.	Field Goa	al (10-48,	5:25)						0	3
BRONCO)S 1	3:55	H. Griffit	h 1 yd. run	(J. Elam,	kick) (10-	80, 5:40)						7	3
BRONCO)S 2	9:17	J. Elam	26 yd. Field	Goal (11	-63, 4:58)							10	3
BRONCO)S 2	4:54	R. Smith	80 yd. pas	s from J.	Elway (J.	Elam, kick	() (1-80, 0:	13)				17	3
FALCON	S 2	2:25	M. Ande	rsen 28 yd.	Field Goa	al (7-38, 2	:29)						17	6
BRONCO)S 4	14:56	H. Griffit	h 1 yd. run	(J. Elam,	kick) (5-2	4, 1:50)						24	6
BRONCO)S 4	11:20	J. Elway	3 yd. run (J. Elam, k	ick) (3-48	, 1:17)						31	6
FALCON	S 4	11:01	T. Dwigh	it 94 yd. kid	koff retur	n (M. And	ersen, kicl	k)					31	13
BRONCO)S 4	7:08	J. Elam	37 yd. Field	Goal (7-3	36, 3:53)							34	13
FALCON	S 4	2:04	T. Mathi:	s 3 yd. pass	from C.	Chandler (2-pt. Atte	mpt Failed)	(16-	76, 5:04)			34	19

										1								
							FIN	AL IN	DIVID	UAL STATISTICS	8							
			Denve	r Bro	ncos								Atlant	a Falc	ons			
RUSHING		ATI	Г	YDS		AVG		LG	TD	RUSHING		ATT	. ү	DS	AVG	L	G	TD
T. Davis		25	5	102		4.1		15	0	J. Anderson		18		96	5.3	1	5	0
H. Griffith		2	1	9		2.3		4	2	C. Chandler		4		30	7.5	13	2	0
D. Loville		2	2	8		4.0		6	0	T. Dwight		1		5	5.0		5	0
J. Elway		3	3	2		0.7		3	1	-								
R. Smith		1	ı	- 1		1.0		1	0									
B. Brister		1	1	-1		-1.0		-1	0									
TOTAL		36	ì	121		3.4		15	3	TOTAL		23	1	31	5.7	1	5	0
					KD/									TKI				
PASSING	ATT	CMP		-	YD	TD	LG	IN	Rtg.	PASSING	ATT	CMF				LG	IN	Rtg.
J. Elway	29	18			0/0	1	80	1	99.2	C. Chandler	35	19				30	3	47.2
TOTAL	29	18	33	6	0/0	1	80	1	99.2	TOTAL	35	19	219	2/1	3 1	30	3	47.2
PASS RECEIVING			NO		YDS	A	VG	LG	TD	PASS RECEIVING			N	0 1	'DS	AVG	LG	TD
R. Smith			5		152		0.4	80	1	T. Mathis				7	85	12.1	30	1
E. McCaffrey			5		72		4.4	25	0	T. Martin				5	79	15.8	23	0
B. Chamberlain			3		29		9.7	13	0	J. Anderson				3	16	5.3	9	0
T. Davis			2		50		5.0	39	0	R. Harris				2	21	10.5	13	0
S. Sharpe			2		26		3.0	14	0	OJ. Santiago				1	13	13.0	13	0
H. Griffith			. 1		7		7.0	7	0	B. Kozlowski				1	5	5.0	5	0
TOTAL			18		336	- 1	8.7	80	1	TOTAL			1	9	219	11.5	30	1
INTERCEPTIONS			NO	YE		AVO		LG	TD	INTERCEPTIONS			NO	YDS	AV	-	LG	TD
D. Gordon			2	10		54.0	-	58	0	R. Bradford			1	1	1.	0	1	0
D. Johnson			1		28	28.		28	0							_		_
TOTAL			3	13	36	45.	3	58	0	TOTAL			1	1	1.	U	1	0
PUNTING	NO		DS	AVG	-	IET	TB	IN20	LG	PUNTING	N	-	YDS	AVG	NET	TB	IN20	LG
T. Rouen	1		35	35.0		5.0	0	1	35	D. Stryzinski		1	39	39.0	39.0	0	0	39
TOTAL	1		35	35.0	3	5.0	0	1	35	TOTAL		1	39	39.0	39.0	0	0	39
PUNT RETURNS		NO	ΥI	-	AVC	-	FC	LG	TD	PUNT RETURNS				DS	AVG	FC	LG	TD
(DOWNED)		1		0	0.0		0	_	0	T. Dwight			0	0	0.0	1	_	0
RETURNS		1		0	0.0		0	_	0	RETURNS			0	0	0.0	1		0
KICKOFF RETURN	IS		NO	YDS	A۱		FC	LG	TD	KICKOFF RETURI	NS		NO	YDS	AVG	FC	LG	TD
V. Hebron			2	42	21		0	26	0	T. Dwight			5	210	42.0	0	94	1
B. Chamberlain			1	2		.0	0	2	0	B. Kozlowski			2	17	8.5	0	16	0
RETURNS			3	44	14	.1	0	26	0	RETURNS			7	227	32.4	0	94	1
Denver Broncos		0wn				Opp			Out	Atlanta Falcons		0wn			Opp			Out
	Lost		Yds	TD	FF	Rec			Bnds	FUMBLES Fu		t Rec.		TD	FF Re			Bnds
G. Coghill 0	-	0	0	0	1	(0	J. Anderson	1 '	1 0	0	0	0	0 0	0	0
T. Braxton 0		0	0	0	0	1			0	TOTAL				•				
TOTAL 0	0	0	0	0	1	1	1 4	0	0	TOTAL	1	1 0	0	0	0	0 0	0	0

	F	INAL TEAN	I STATISTICS		
	BRONCOS	FALCONS		BRONCOS	FALCONS
TOTAL FIRST DOWNS	22	21	FGs – PATs Had Blocked	0-0	0-0
By Rushing	8	8	TOTAL RETURN YARDAGE (Not Including Kickoffs)	136	1
By Passing	14	12	No. and Yards Punt Returns	0-0	0-0
By Penalty	0	1	No. and Yards Kickoff Returns	3-44	7-227
THIRD DOWN EFFICIENCY	6-13-46%	5-11-45%	No. and Yards Interception Returns	3-136	1-1
FOURTH DOWN EFFICIENCY	0-1-0%	1-2-50%	PENALTIES Number and Yards	4-61	0-0
TOTAL NET YARDS	457	337	FUMBLES Number and Lost	0-0	1-1
Total Offensive Plays (inc. times thrown passing)	65	60	TOUCHDOWNS	4	2
Average gain per offensive play	7.0	5.6	Rushing	3	0
NET YARDS RUSHING	121	131	Passing	1	1
Total Rushing Plays	36	23	Kickoff Returns	0	1
Average gain per rushing play	3.4	5.7	EXTRA POINTS Made-Attempts	4-4	1-2
NET YARDS PASSING	336	206	Kicking Made-Attempts	4-4	1-1
Times thrown – yards lost attempting to pass	0-0	2-13	Passing Made-Attempts	0-0	0-1
Gross yards passing	336	219	FIELD GOALS Made-Attempts	2-4	2-3
PASS ATTEMPTS-COMPLETIONS-HAD INTERCEPTED	29-18-1	35-19-3	SAFETIES	0	0
Average gain per pass play (inc. # thrown passing)	11.6	5.6	FINAL SCORE	34	19
KICKOFFS Number-In End Zone-Touchbacks	7-0-0	5-2-1	TIME OF POSSESSION	31:23	28:37
PUNTS Number and Average	1-35	1-39			
Had Blocked	0	0			

						BRON	COS	DEFEN	ISIVE STATIST	ICS							
						(bas	ed on u	nofficia	press box statistic	s)							
PLAYER	UT	Α	TT	S-YDS	I-YDS	PD	FF	FR	PLAYER	UT	Α	TT	S-YDS	I-YDS	PD	FF	FR
G. Cadrez	4	4	8	0-0	0-0	0	0	0	H. Hasselbach	1	1	2	0-0	0-0	0	0	0
S. Atwater	4	3	7	0-0	0-0	1	0	0	G. Coghill	1	0	1	0-0	0-0	0	1	0
R. Crockett	5	0	5	0-0	0-0	0	0	0	D. Johnson	1	0	1	0-0	1-28	1	0	0
B. Romanowski	4	1	5	1-7	0-0	1	0	0	M. Washington	1	0	1	0-0	0-0	0	0	0
D. Gordon	2	1	3	0-0	2-108	3	0	0	T. Prvce	0	1	1	0-0	0-0	0	0	0
M. Tanuvasa	2	1	3	0-0	0-0	0	0	0	N. Smith	0	1	1	0-0	0-0	0	0	0
J. Mobley	1	2	3	1-6	0-0	0	0	0	T. James	0	0	0	0-0	0-0	1	0	0
K. Traylor	1	2	3	0-0	0-0	1	Ó	0	M. Lodish	0	0	0	0-0	0-0	0	Ó	Ó
A. Williams	2	0	2	0-0	0-0	2	0	0	TEAM TOTALS	30	18	48	2-13	3-136	11	1	1
T. Braxton	1	1	2	0-0	0-0	1	0	1									

Denver 23



Sunday, Jan. 17, 1999 • 2:15 p.m. MST • Mile High Stadium • Denver

WEATHER: Sunny, 41° (wind chill 18°), Wind NW 24 mph • ATTENDANCE: 75,482 • TIME: 3:16

1998 AFC Championship Game

The Broncos clinched their AFC-record sixth berth in a Super Bowl by defeating the New York Jets 23-10 in the AFC Championship Game before a crowd of 75,482 fans at Mile High Stadium and a CBS national television audience.

After failing to score in the first half, the Broncos scored 20 third-quarter points to take control of the game. The win propelled Denver to the Super Bowl for the second consecutive season, matching the back-to-back Super Bowl appearances of the 1986 and '87 Broncos.

The Jets took a 10-0 lead after John Hall's 32-yard field goal in the second guarter and Curtis Martin's 1-yard touchdown run early in the third quarter that was set up by a blocked punt at the Broncos' 1-vard line. That touchdown proved to be just the wakeup call that Denver needed to ignite its offense as well as the unusually quiet Mile High crowd. On first-and-10 from the 36yard line, John Elway connected with Ed McCaffrey on a 47-yard pass play before finding fullback Howard Griffith for an 11-yard touchdown pass to narrow the Jets' lead to 10-7.

Then, a wind-stifled kickoff fumble was recovered by Broncos linebacker Keith Burns and turned into a 44-vard Jason Elam field goal to tie the game. Following another Elam field goal, the Broncos opened up a 10-point lead, 20-10. on Terrell Davis' 31-yard touchdown run late in the third quarter.

The Broncos' defense, which deserved credit for keeping the club in the game in the first half while the offense sputtered. forced six turnovers (including two interceptions by Darrien Gordon) and held the Jets to 14 yards on 13 rushes. The four opponent fumbles recovered by Denver set a franchise postseason record

Davis set numerous records during the contest, including passing his own NFL-record total of 2,331 yards rushing in an entire season (regular and postseason combined) set in 1997 and rushing for 100 yards for the sixth consecutive postseason game to tie John Riggins for the most all time. He also passed Larry Csonka and Riggins for seventh and sixth place in career postseason rushing yards. Tight end Shannon Sharpe (two catches) tied Vance Johnson (40) for the most career receptions in the postseason by a Bronco while Elam's three field goals tied a Denver single-game playoff record.

With its win. Denver maintained a perfect record (12-0) when leading after three quarters in the playoffs.

Referee - Ed Hochuli (85); Umpire - Chad Brown (31); Head Linesman — George Hayward (54): Line Judge — Tom Barnes (55): Field Judge — Tom Sifferman (118); Side Judge — Doug Toole (4); Back Judge — Richard Reels (83).

		DENVER	BRON	CO	S
OFFE	NSE		DEFEN	ISE-	
WR	80	R. Smith	LE	96	H. Hasselbach
LT	77	T. Jones	LT	94	K. Traylor
LG	69	M. Schlereth	RT	93	T. Pryce
C	66	T. Nalen	RE	98	M. Tanuvasa
RG	62	D. Neil	WLB	51	J. Mobley
RT	74	H. Swayne	MLB	59	G. Cadrez
TE	84	S. Sharpe	SLB	53	B. Romanowski
WR	87	E. McCaffrey	LCB	39	R. Crockett
QB	7	J. Elway	RCB	21	D. Gordon
HB	30	T. Davis	CB	25	D. Johnson
TE	89	D. Carswell	FS	27	S. Atwater

BRONCOS SUBSTITUTIONS: K 1 J. Elam, P 16 T. Rouen, CB 20 T. James, RB 22 V. Hebron, CB 28 T. Paul, FB 29 H. Griffith, RB 31 D. Loville, S 34 T. Braxton, RB 37 A. Lynn, FB 42 D. Smith, S 48 G. Coghill, LB 56 K. Burns, G 63 D. Diaz-Infante, T 78 M. Lensis, WR 82 M. Nash, WR 85 W. Green, TE 86 B. Chamberlain, DE 90 N. Smith, DE 91 A. Williams, DE 95 M. Washington, DT 97 M. Lodish, LB 99 S. Joyner. DID NOT PLAY: QB 6 B. Brister. INACTIVE: QB 14 B. Griese, S 26 E. Brown, LB 54 N. Wayne, C 60 K.C. Jones, T 70 T. Teague, DE 73 C. Brown, G 79 C. Banks, WR 83 J. Armour.

NEW YORK IETS

		IALAA	I OHIK DE		
OFF	ENSE		- DEFEN	ISE -	
WR	19	K. Johnson	LE	95	R. Lyle
LT	76	J. Elliott	LT	72	J. Ferguson
LG	62	T. Burger	RE	98	A. Pleasant
C	68	K. Mawae	OLB	53	C. Cascadden
RG	70	M. O'Dwyer	LLB	57	M. Lewis
RT	69	J. Fabini	MLB	52	P. Johnson
TE	88	K. Brady	RLB	51	B. Cox
WR	80	W. Chrebet	LCB	24	R. Mickens
QB	16	V. Testaverde	RCB	45	O. Smith
RB	28	C Martin	SS	21	V Green

JETS SUBSTITUTIONS: K 9 J. Hall, P 17 J. Kidd, RB 22 D. Meggett, S 23 K. WIlliams, S 30 C. Hayes, CB 31 A. Glenn, CB 42 M. Coleman, S 47 S. Frost, LB 50 R. Holmberg, LB 54 D. Gordon, LB 58 J. Farrior, C/G 65 J. Hudson, C/G 67 M. Gisler, T/G 71 K. Jenkins, TE 82 B. Spence, TE 84 F. Baxter, WR 86 A. Van Dyke, WR 89 D. Ward, DE 92 B. Hamilton, DT 93 E. Logan, DE 99 E. Ogbogu. DID NOT PLAY: QB 6 R. Lucas, RB 20 R. Anderson. INACTIVE: QB 4 G. Foley, S 26 J. Henderson, FB 33 J. Sowell, G/T 60 D. Karczewski, G 66 A. Bernstein DT 75 C. Hansen, G 79 J. Bundren, DE 97 D. Boose.

FS 44 C. Brown

FB 41 K. Byars

			1	2	3	4	OT	TOTAL		FIELD GOAL	S (made () & m	issed)
VISITOR	New York	Jets	0	3	7	0	_	10	'	J. Hall	42WR (32)	
HOME	Denver B	roncos	0	0	20	3	_	23		J. Elam	(44) (48) (35)	
Team	Qtr	Clock Time	PLAY DE	SCRIPTIO	N (Extra Po	oint) (Driv	re Info)					ORE Home
JETS	2	0:00	J. Hall 32	2 vd. Field	Goal (6-46	, 0:38)					3	0
JETS	3	11:56	C. Martir	i 1 vd. rur	ı (J. Hall, ki	ck) (1-1.	0:04)				10	0
BRONCO	OS 3	10:18	H. Griffit	h 11 yd. p	ass from J.	Elway (J	. Elam, kio	ck) (3-64, 1:	38)		10	7
BRONCO	OS 3	8:23	J. Elam 4	4 vd. Fiel	d Goal (4-5	, 1:46)					10	10
BRONCO	OS 3	2:58	J. Elam 4	18 vd. Fiel	d Goal (8-2	7, 3:14)					10	13
BRONCO	OS 3	0:18	T. Davis	31 yd. run	(J. Elam, k	kick) (3-38	3, 1:24)				10	20
BRONCO	OS 4	3:40	J. Elam 3	5 vd. Fiel	d Goal (4-1	, 1:00)					10	23



W. Chrebet											γ 🕓								
RUSHING								FINA	AL IN	DIVID	UAL STATISTICS								
C. Martin 13 14 1.1 4 1.1 5.2 4 1 T. Davis 32 167 5.2 31 9 TOTAL 13 14 1.1 4 1.1 7 TOTAL 2 7 7 3.5 4 4 7 T. Rouen 1 1 -9 -9.0 -9 9.0				New	York .	lets								Denv	er Broi	ıcos			
Name	C. Martin		10	3	14	1	.1		4	1	T. Davis J. Elway D. Loville T. Rouen		32 3 2 1		167 13 7 -9	5.2 4.3 3.5 -9.0	3	1 9 4 9	TI
W. Chrebet 8	PASSING V. Testaverde	52	CMP 31	YE 35	7 56	KD/ YD 1	D	28	IN 2	Rtg. 64.3	PASSING J. Elway	34	CMP 13	YD 17	TK S \	D / /D TD 20 1	LG 47	IN 0	Rtg 65.0
TOTAL	W. Chrebet K. Johnson D. Ward C. Martin K. Byars K. Brady A. Van Dyke D. Meggett	3		4	8 7 5 4 3 2 1	121 73 61 39 33 11 16	15 10 12 9 11 5 16	.1 .4 .2 .8 .0 .5	28 25 26 27 19 8 16	0 0 0 0 0 0 0	E. McCaffrey R. Smith B. Chamberlain S. Sharpe T. Davis H. Griffith D. Carswell				3 2 2 1 1	66 37 26 14 12 11 7	22.0 12.3 13.0 7.0 12.0 11.0 7.0	LG 47 15 16 8 12 11 7	TI
TOTAL	INTERCEPTIONS			NO	YD	S	AVG		LG	TD			- 1						TI
J. Kidd 7 335 47.9 36.6 0 3 53 T. Rouen 7 317 45.3 39.1 0 1 TOTAL 7 335 47.9 36.6 0 3 53 TOTAL 8 317 39.6 34.3 0 1 TOTAL 7 335 47.9 36.6 0 3 53 TOTAL 8 317 39.6 34.3 0 1 TOTAL 7 335 47.9 36.6 0 3 53 TOTAL 8 317 39.6 34.3 0 1 TOTAL 8 317 39.6 34.3 10 T	TOTAL			0		0	0.0		_	0				2	48	24	.0 . 0		i
PUNT RETURNS NO YDS AVG FC LG TD PUNT RETURNS NO YDS AVG FC LG COUNTED N. GOVERNO NO YDS AVG FC LG TD D. GORDOON N. GOVERNO N.	J. Kidd	-	7 3	335	47.9	36.	6	0	3	53	T. Rouen (BLOCKED)	7		317	45.3	39.1 0.0	0	IN20 3 0	5
D. Meggett 3 43 143 0 33 0 D. Gordon 5 79 15.8 0 38 (O) COWNED) 3 0 0.0 0 — 0 (DOWNED) 1 0 0.0 0 — 0 (DOWNED) 1 0 0.0 0 — 0 (OUT OF BOUNDS) 1 0 0.0 0 — 0 (OUT OF BOUNDS) 1 0 0.0 0 — 3 3 0 RETURNS 5 79 15.8 0 38 (CKOFF RETURNS 8 10 33 0 RETURNS 5 79 15.8 0 38 (CKOFF RETURNS 10 0 0 0 0 0 0 0 0 0 0 0 0 0 0 0 0 0 0		7					-					8						3	
D. Meggett 3 3 32 10.7 0 16 0 V. Hebron 1 28 28.0 0 2 1 1 1 1 1 1 1 1 1 1 1 1 1 1 1 1 1	D. Meggett (DOWNED) (OUT OF BOUND	S)	3 3 1		43 0 0	14.3 0.0 0.0	(0	33	0	D. Gordon (DOWNED) (OUT OF BOUNDS)			5 1 1	79 0 0	15.8 0.0 0.0	0 0	36 — — 36	TI
New York Jets	D. Meggett B. Hamilton J. Farrior (TOUCHBACK)	NS		3 1 1 1	32 14 0 0	10.7 14.0 0.0 0.0		0 0 0	16 14 0	0 0 0	V. Hebron (TOUCHBACK)	8		1	28	28.0 0.0	0	28 	- 1
FUMBLES Fum Lost Rec. Yds TD FF <			Own	ð	40			U	10				Own		20			20	Ou
	FUMBLES Fur C. Martin K. Byars J. Farrior	1 1 1 1 1 1	t Rec.	0	0	FF F 0 0 0	0 0 0	0	0	0 0 0	FUMBLES Fum T. Braxton (J. Elway 1 T. Davis (T. Rouen 1 B. Romanowski (J. Mobley (K. Burns (S. Atwater (Lost 0 0 0 0 0 0 0 0 0 0 0 0 0 0 0 0 0 0 0	Rec. 0 0 1 1 0 0 0	0 -6 0 0 0	0 0 0 0 0 0 0 0 0	FF Re 0 0 0 0 1 0 1 1 1 1	c. Yds 1 (0 (0 (1 -2 1 (1 (0 (1 -2 1 (0 (0 (0 (0 (0 (0 (0 (0 (0 (0	0 0 0 0 0 0 0 0 0 0 0 0 0 0 0 0 0 0 0 0	Bnd
	TOTAL	4 4	. 0	0	0	0	0	0	0	0									

	F	INAL TEAN	I STATISTICS		
	JETS	BRONCOS		JETS	BRONCOS
TOTAL FIRST DOWNS	18	14	PUNTS Number and Average	7-47.9	8-39.6
By Rushing	1	8	Had Blocked	0	1
By Passing	17	6	FGs – PATs Had Blocked	0-0	0-0
By Penalty	0	0	TOTAL RETURN YARDAGE (Not Including Kickoffs)	43	127
THIRD DOWN EFFICIENCY	3-12-25%	4-19-21%	No. and Yards Punt Returns	3-43	5-79
FOURTH DOWN EFFICIENCY	1-1-100%	1-4-25%	No. and Yards Kickoff Returns	5-46	1-28
TOTAL NET YARDS	370	331	No. and Yards Interception Returns	0-0	2-48
Total Offensive Plays (inc. times thrown passing)	65	75	PENALTIES Number and Yards	6-49	6-47
Average gain per offensive play	5.7	4.4	FUMBLES Number and Lost	4-4	2-0
NET YARDS RUSHING	14	178	TOUCHDOWNS	1	2
Total Rushing Plays	13	38	Rushing	1	1
Average gain per rushing play	1.1	4.7	Passing	0	1
NET YARDS PASSING	356	153	EXTRA POINTS Made-Attempts	1-1	2-2
Times thrown – yards lost attempting to pass	0-0	3-20	Kicking Made-Attempts	1-1	2-2
Gross yards passing	356	173	FIELD GOALS Made-Attempts	1-2	3-3
PASS ATTEMPTS-COMPLETIONS-HAD INTERCEPTED	52-31-2	34-13-0	SAFETIES	0	0
Average gain per pass play (inc. # thrown passing)	6.8	4.1	FINAL SCORE	10	23
KICKOFFS Number-In End Zone-Touchbacks	2-1-1	6-1-1	TIME OF POSSESSION	27:00	33:00

						BRON	cos	DEFEI	ISIVE STATIST	TICS							
						(bas	ed on u	ınofficia	press box statistic	s)							
PLAYER	UT	Α	TT	S-YDS	I-YDS	PD	FF	FR	PLAYER	UT	Α	TT	S-YDS	I-YDS	PD	FF	FR
B. Romanowski	8	3	11	0-0	0-0	0	1	1	T. Braxton	1	0	1	0-0	0-0	0	0	1
J. Mobley	7	2	9	0-0	0-0	1	0	1	T. Pryce	1	0	1	0-0	0-0	0	0	0
R. Crockett	4	2	6	0-0	0-0	1	0	0	M. Tánuvasa	0	1	1	0-0	0-0	0	0	0
S. Atwater	3	2	5	0-0	0-0	1	1	0	K. Traylor	0	1	1	0-0	0-0	0	0	0
A. Williams	3	1	4	0-0	0-0	0	1	0	K. Burns	0	0	0	0-0	0-0	0	0	0
G. Cadrez	2	2	4	0-0	0-0	0	0	0	T. James	0	0	0	0-0	0-0	1	0	0
D. Johnson	2	2	4	0-0	0-0	1	0	0	S. Joyner	0	0	0	0-0	0-0	0	0	0
M. Washington	2	0	2	0-0	0-0	0	0	0	M. Lodish	0	0	0	0-0	0-0	0	0	0
D. Gordon	1	1	2	0-0	2-48	3	0	0	N. Smith	0	0	0	0-0	0-0	1	0	0
H. Hasselbach	0	2	2	0-0	0-0	0	0	0	TEAM TOTALS	34	19	53	0-0	2-48	9	3	3



Denver 38, Miami 3

Saturday, Jan. 9, 1999 • 2:15 p.m. MST • Mile High Stadium • Denver

WEATHER: Sunny, 49°, Wind W 13 mph • ATTENDANCE: 75,729 • TIME: 2:48

1998 AFC Divisional Playoff Game

The Denver Broncos won their fifth consecutive postseason contest and advanced to the AFC Championship Game for the second year in a row with a record-setting 38-3 win against the Miami Dolphins in an AFC Divisional Playoff Game played before 75,729 raucous fans at Mile High Stadium.

The 35-point differential represented Denver's largest margin of victory in a postseason game and was punctuated by a defensive effort that limited Miami to just 14 yards on 13 carries for an average of 1.1 vards per rush that set a club playoff record. The three points allowed also were the fewest allowed by Denver in a postseason game.

The Broncos' offense was just as sharp, putting points on the board in all four quarters, including 14 in both the first and fourth quarters. Denver's two first-quarter touchdowns both came courtesy of Terrell Davis, who scored on runs of one and 20 yards, the latter of which would qualify for any highlight film as Davis juked two Dolphins defenders with separate moves as he dashed to the end zone. Davis was, unequivocally, the offensive star, posting a franchise-record 199 yards on 21 carries that represented the fourth-highest single-game rushing output in NFL postseason history.

Miami closed the gap to 14-3 in the second guarter, scoring its only points of the game on a 22-yard Olindo Mare field goal. but Denver answered with an 11-play, 87-yard drive capped by Derek Loville's 11-vard touchdown run to increase its lead to 21-3 at halftime. The Broncos pushed the margin to 24-3 early in the third quarter when Jason Elam converted a 32-yard field goal and put the game out of reach early in the fourth guarter when John Elway hooked up with Rod Smith for a 28-yard touchdown play that was the quarterback's 25th career postseason touchdown, tying him for fourth place in NFL history.

The icing on the cake was provided when Neil Smith picked up a fumble forced by cornerback Darrius Johnson at the Broncos' 21-yard line and ran it back 79 yards for his first career playoff score. It gave the Broncos a 38-3 lead that held over the final 9:49 for Denver's largest postseason win in club history.

Tight end Shannon Sharpe led all Broncos with five catches while Smith posted a team-high 71 yards on four receptions. Defensively, Johnson and linebacker Bill Romanowski each intercepted Dan Marino, Johnson's 48-vard interception return was the second longest in Broncos postseason history.

Referee — Bill Carrollo (63); Umpire — Ed Coukart (71); Head Linesman — Tony Veteri (36): Line Judge — Mark Steinkerchner (84); Field Judge - Borris Cheek (41); Side Judge - Ken Baker (91); Back Judge - Jeff Triplette (42).

		DENVER	BRON	CO	S
OFFE	NSE		DEFEN	ISE-	
WR	80	R. Smith	LE	96	H. Hasselbach
LT	77	T. Jones	LT	94	K. Traylor
LG	69	M. Schlereth	RE	98	M. Tanuvasa
C	66	T. Nalen	WLB	51	J. Mobley
RG	62	D. Neil	MLB	59	G. Cadrez
RT	74	H. Swayne	SLB	53	B. Romanowski
TE	84	S. Sharpe	LCB	39	R. Crockett
WR	87	E. McCaffrey	RCB	21	D. Gordon
QB	7	J. Elway	CB	25	D. Johnson
HB	30	T. Davis	SS	34	T. Braxton
FB	29	H. Griffith	FS	27	S. Atwater

BRONCOS SUBSTITUTIONS: K 1 J. Elam, QB 6 B. Brister, P 16 T. Rouen, CB 20 T. James, RB 22 V. Hebron, CB 28 T. Paul, RB 31 D. Loville, RB 37 A. Lynn, FB 42 D. Smith, S 48 G. Coghill, LB 56 K. Burns, G 63 D. Diaz-Infante, T 78 M. Lensis, WR 82 M. Nash, WR 85 W. Green, TE 86 B. Chamberlain, TE 89 D. Carswell, DE 90 N. Smith, DE 91 A. Williams, DT 93 T. Pryce, DE 95 M. Washington, DT 97 M. Lodish, LB 99 S. Joyner. INACTIVE: QB 14 B. Griese, S 26 E. Brown, LB 54 N. Wayne, C 60 K.C. Jones, T 70 T. Teague, DE 73 C. Brown, G 79 C. Banks, WR 83 J. Armour.

OFFE	MCE		DEFEN	ICE-	
OIIL	INOL		DELLIN	IOL	
WR	85	L. Thomas	LE	75	S. Burton
LT	74	B. Smith	LT	72	B. Tanner
LG	60	J. Bock	RT	92	D. Gardener
C	61	T. Ruddy	RE	79	K. Mixon
RG	65	K. Donnalley	WLB	59	D. Rodgers
RT	76	J. Brown	MLB	54	Z. Thomas
TE	89	E. Perry	SLB	52	R. Jones
WR	81	O. McDuffie	LCB	27	T. Buckley
QB	13	D. Marino	RCB	29	S. Madison
WR	86	O. Gadsden	SS	38	C. Jackson
FB	36	S. Pritchett	FS	31	B. Marion

DOLPHINS SUBSTITUTIONS: P 8 K. Wilmsmeyer, K 10 O. Mare, QB 11 D. Huard, RB 20 J. Avery, S. 21 R. Stewart, CB 23 P. Surtain, CB 24 I. Wilson, CB 28 R. Hill, RB 30 B. Parmalee, RB 33 K. Abdul-Jabbar, S 45 B. Walker, LB 50 D. Hollier, LB 51 A. Harris, LB 57 O. Brigance, T 68 M. Sheldon, WR 80 I. Uwaezuoke, TE 82 F. Wainright, TE 83 H Lusk, WR 88 N. Jacquet, DE 91 L. Bromell, DE 93 T. Armstrong, DE 96 D. Stubbs. DID NOT PLAY: QB 17 T. Doxzon, T 67 B. Stokes. INAC-TIVE: QB 14 D. Gonzalez, CB 26 E. McDaniel, RB 34 R. Moore, FB 48 K. Karber, LB 53 L. Izzo, T 78 R. Nabb, TE 84 T. Drayton.

FIELD GOALS (made () & missed)

VISITOR Home	Miami D Denver E		0 14	3 7	0 3	0 14	_	3 38	O. Mare J. Elam	(22) (32)		
Team		Clock Time	PLAY DE	SCRIPTIO	N (Extra P	oint) (Driv	re Info)				SC(Visitor	ORE Home
BRONC	OS 1	5:55	T. Davis	1 yd. run (J. Elam, ki	ick) (14-92	2, 7:56)				0	7
BRONC	OS 1	1:02	T. Davis	20 yd. run	(J. Elam,	kick) (4-66	5, 2:18)				0	14
DOLPHI	NS 2	10:07	O. Mare	22 yd. Fiel	d Goal (11	-76, 5:55)					3	14
BRONC	OS 2	4:39	D. Loville	11 yd. ru	n (J. Elam	, kick) (11	-87, 5:28)				3	21
BRONC	OS 3	11:52	J. Elam 3	32 yd. Field	Goal (5-6	66, 3:08)					3	24
BRONC	OS 4	13:23	R. Smith	28 yd. pas	s from J.	Elway (J.	Elam, kick	(5-52, 1:39	3)		3	31
BRONC	OS 4	9:49	N. Smith	79 yd. fur	nble returi	ı (J. Elam,	kick)				3	38

OT TOTAL **B**RONCOS

						FIN	AL IN	DIVID	JAL STATISTIC	S									
	M	iami	Dolp	hins									Denv	er Bro	nco	s			
	ATT		YDS		AVG		LG	TD	RUSHING			ATT		YDS	Α	VG	L	G	TI
	7		14		2.0		12	0	T. Davis			21		199		9.5	6	2	
	3		5		1.7		3	0	D. Loville			8		34		4.3	1	1	
			-2		-1.0		-1	0	J. Elway					19		6.3			-
	1		-3		-3.0		-3	0	B. Brister			6		-2	-	0.3		2	(
	13		14		1.1		12	0	TOTAL			38		250		6.6	6	2	
			T	KD/										T	KD/				
ATT	CMP			YD	TD	LG	IN	Rtg.	PASSING						YD	TD	LG	IN	Rtg
37	26	24			0	23	2	65.5	J. Elway							1	33		100.3
37	26	24	3	1/5	0	23	2	65.5	TOTAL	2	23	14	- 18	82	1/8	1	33	0	100.
		NO	,	YDS	Α	/G	LG	TD	PASS RECEIVING	ì				NO	YDS	S	AVG	LG	i TI
		9		118	13	3.1	23	0	S. Sharpe					5	3	3	7.6	10) (
		5		24	4	1.8	9	0	R. Smith					4	7	1	17.8	28	3
		4		36	9	9.0	14	0	E. McCaffrey					3	5	2	17.3	33	3 (
		3		31	10	0.3	17	0	H. Griffith					1	14	4	14.0	14	
		3		23	7	7.7	12	0	T. Davis					1		7	7.0	7	7 (
		1		6	6	6.6	6	0											
		1		5		5.0	5	0											
		26		243	g	1.3	23	0	TOTAL					14	18	2	13.0	33	3
		NO	YD	S	AVG		LG	TD	INTERCEPTIONS				NO	YDS	;	AVO	3	LG	TI
									D. Johnson				1	48		48.0)	48	(
									B. Romanowski				1	0		0.0)	0	(
		0		0	0.0	ı	_	0	TOTAL				2	48		24.0	0	48	(
NO	YD	S	AVG	N	IET	ТВ	IN20	LG	PUNTING		NO		YDS	AV	G	NET	ТВ	IN20	0 L(
5	22	8	45.6	4	2.8	0	2	56	T. Rouen		2		97	48.	5	33.0	1	(0 49
5	22	8	45.6	4:	2.8	0	2	56	TOTAL		2		97	48.	5	33.0	1	(0 49
	NO	ΥD	S	AVG	ì F	С	LG	TD	PUNT RETURNS				NO	YDS	A۱	/G	FC	LG	i TE
	1	1	1	11.0)	0	11	0	D. Gordon				2	14	7	.0	1	13	3 (
	1		0	0.0)	0	_	0	(DOWNED)				1	0	(0.0	0	_	- (
									(OUT OF BOUND	S)			1	0	0	0.0	0	_	- (
	1	1	11	11.0)	0	11	0	RETURNS				2	14	7	.0	1	13	3 (
S	N	0	YDS	ΑV	G	FC	LG	TD	KICKOFF RETUR	NS			NO	YDS		AVG	FC	LG	G TI
		5	121	24	.2	0	35	0	V. Hebron				1	19		19.0	0	19	9 (
		2	0	0	.0	0	_	0	(TOUCHBACK)				1	0		0.0	0	_	- (
		5	121	24	.2	0	35	0	RETURNS				1	19		19.0	0	19	9 (
	Own				Opp.			Out	Denver Broncos		C)wn				Орр			Ou
Lost	Rec.	Yds	TD	FF			TD	Bnds	FUMBLES FL	ım	Lost I	Rec.	Yds	TD	FF			TE	D Bnd
1	0	0	0	0	0	0	0	0	D. Johnson	0	0	0	0	0	1		0 0) (0 (
	-	-	-	-	·			-	N. Smith	0	0								
						0													1 (
	NO 5 5 5	NO YD 5 225 NO 1 1 1 1 1 1 1 1 1 1 S N	ATT 7 3 3 2 2 1 1 3 3 2 2 1 1 3 3 3 2 6 2 4 8 8 8 8 8 8 8 8 8 8 8 8 8 8 8 8 8 8	ATT	7 14 3 5 2 -2 1 -3 13 14 TKD/ ATT CMP YDS YD 37 26 243 1/5 37 26 243 1/5 37 26 243 1/5 37 26 243 1/5	ATT	Missis Joseph Missis MISS NO VDS AVG LG	MISS MISS	Miami Dolphins No. ATT	Miami Dolphins ATT YDS AVG LG TD RUSHING T Davis C Dav	Miami Dolphins Miami Dolphins Miami Dolphins	Mile	No	Miami Dolphins D	Mile	Military VDS	Miami Denver Broncos		

	F	INAL TEAN	I STATISTICS		
	DOLPHINS	BRONCOS		DOLPHINS	BRONCOS
TOTAL FIRST DOWNS	14	24	PUNTS Number and Average	5-45.6	2-48.5
By Rushing	1	13	Had Blocked	0	0
By Passing	11	10	FGs – PATs Had Blocked	0-0	0-0
By Penalty	2	1	TOTAL RETURN YARDAGE (Not Including Kickoffs)	11	62
THIRD DOWN EFFICIENCY	2-10-20%	5-11-45%	No. and Yards Punt Returns	1-11	2-14
FOURTH DOWN EFFICIENCY	1-2-50%	2-3-67%	No. and Yards Kickoff Returns	5-121	1-19
TOTAL NET YARDS	252	424	No. and Yards Interception Returns	0-0	2-48
Total Offensive Plays (inc. times thrown passing)	51	62	PENALTIES Number and Yards	10-57	5-41
Average gain per offensive play	4.9	6.8	FUMBLES Number and Lost	1-1	0-0
NET YARDS RUSHING	14	250	TOUCHDOWNS	0	5
Total Rushing Plays	13	38	Rushing	0	3
Average gain per rushing play	1.1	6.6	Passing	0	1
NET YARDS PASSING	238	174	Fumbles	0	1
Times thrown – yards lost attempting to pass	1-5	1-8	EXTRA POINTS Made-Attempts	0-0	5-5
Gross yards passing	243	182	Kicking Made-Attempts	0-0	5-5
PASS ATTEMPTS-COMPLETIONS-HAD INTERCEPTE		23-14-0	FIELD GOALS Made-Attempts	1-1	1-1
Average gain per pass play (inc. # thrown passing)) 6.3	7.3	SAFETIES	0	0
KICKOFFS Number-In End Zone-Touchbacks	2-1-1	7-3-2	FINAL SCORE	3	38
			TIME OF POSSESSION	27:36	32:24

						BRON	COS	DEFE	ISIVE STATIST	ICS							
							(based	on coac	hes' film review)								
PLAYER	UT	Α	TT	S-YDS	I-YDS	PD	FF	FR	PLAYER	UT	Α	TT	S-YDS	I-YDS	PD	FF	FR
D. Johnson	7	2	9	0-0	1-48	1	1	0	T. Pryce	0	2	2	0-0	0-0	0	0	0
T. Braxton	6	1	7	0-0	0-0	0	0	0	M. Tanuvasa	1	0	1	0-0	0-0	0	0	0
B. Romanowski	3	3	6	0-0	1-0	1	0	0	M. Washington	1	0	1	1-5	0-0	0	0	0
S. Atwater	3	1	4	0-0	0-0	1	0	0	A. Williams	1	0	1	0-0	0-0	0	0	0
R. Crockett	2	2	4	0-0	0-0	1	0	0	H. Hasselbach	0	1	1	0-0	0-0	0	0	0
D. Gordon	2	2	4	0-0	0-0	1	0	0	K. Burns	0	0	0	0-0	0-0	0	0	0
T. James	2	0	2	0-0	0-0	0	0	0	G. Coghill	0	0	0	0-0	0-0	0	0	0
J. Moblev	2	0	2	0-0	0-0	1	0	0	S. Joyner	0	0	0	0-0	0-0	0	0	0
K. Traylor	2	0	2	0-0	0-0	0	0	0	N. Smith	0	0	0	0-0	0-0	0	0	1
G. Cadrez	1	1	2	0-0	0-0	1	0	0	TEAM TOTALS	33	15	48	1-5	2-48	7	1	1

TOTAL





Denver 31, Green Bay 24

Sunday, Jan. 25, 1998 • 3:24 p.m. PST • Qualcomm Stadium • San Diego

WEATHER: Clear and Sunny, 67°, Wind WSW 8 mph • ATTENDANCE: 68,912 • TIME: 3:25

Super Bowl XXXII

The Denver Broncos won their first Super Bowl and became the first AFC team in 14 years to claim the Vince Lombardi Trophy as they used a powerful running

as they used a powerful running game and a solid defensive performance to dethrone the defending Super Bowl champion Green Bay Packers 31-24 in front of 68,912 fans at Qualcomm Stadium in San Diego.

Denver running back Terrell Davis was named the game's Most Valuable Player in recognition of his 157-yard rushing effort, which included a Super Bowl-record three rushing touchdowns (each from one yard out). His three total touchdowns and 18 points tied Super Bowl records and were made even more remarkable by the fact that he missed almost the entire second quarter when he was sidelined by the onset of a migraine headache.

Both offenses displayed their talents immediately as Super Bowl XXXII became the first ever in which each team scored a touchdown on its opening possession. The Packers struck first when Brett Favre connected with Antonio Freeman on a 22-yard scoring pass, and the Broncos answered by driving 58 yards in 10 plays the first time they touched the ball, scoring on a 1-yard Davis touchdown run with 5:39 left in the first quarter.

The Broncos turned two Packers turnovers into 10 more points to take a 17-7 lead in the second quarter. The first opportunity was created when strong safety Tyrone Braxton intercepted a Favre pass, and eight plays later, John Elway rushed around right end for a 1-yard touchdown. Free safety Steve Atwater sacked Favre on the next Green Bay possession, forcing a fumble that was recovered by defensive end Neil Smith. Four plays later, Jason Elam converted a 51-yard field goal, the second-longest in Super Bowl history.

Green Bay pulled within 17-14 with a touchdown just before halftime and tied the score early in the third quarter on a 27-yard Ryan Longwell field goal. Denver broke the tie late in the third quarter on a 1-yard Davis touchdown run. After a Denver interception, Green Bay would move 85 yards in just four plays to tie the game at 24 early in the fourth quarter.

After the Denver defense turned back the Packers on their next two possessions, the Broncos set up shop at the Packers' 49-yard line for their game-winning drive. Five plays later, Davis scored his third touchdown of the day from one yard out to give Denver a 31-24 lead that would hold up over the final 1:45 for the victory.

OFFICIALS:

Referee — Ed Hochuli (85); Umpire — Jim Quirk (5); Head Linesman — John Schleyer (21); Line Judge — Ben Montgomery (117); Back Judge — Paul Baetz (22); Side Judge — Doug Toole (4); Field Judge — Don Dorkowski (113).

			DENVEK	RKUN	CU	8
0	FFE	NSE		DEFEN	ISE -	
V	۷R	80	R. Smith	LE	90	N. Smith
	LT	65	G. Zimmerman	LT	94	K. Traylor
	LG	69	M. Schlereth	RT	98	M. Tanuvasa
	C	66	T. Nalen	RE	91	A. Williams
F	RG	75	B. Habib	WLB	51	J. Mobley
	RT	77	T. Jones	MLB	57	A. Aldridge
	ΤE	84	S. Sharpe	SLB	53	B. Romanowski
V	۷R	87	E. McCaffrey	LCB	39	R. Crockett
(QB	7	J. Elway	RCB	23	D. Gordon
1	RB	30	T. Davis	SS	34	T. Braxton
	FΒ	29	H. Griffith	FS	27	S. Atwater

BRONCOS SUBSTITUTIONS: K 1 J. Elam, P 16 T. Rouen, CB 21 R. Hilliard, RB 22 V. Hebron, CB 25 D. Johnson, CB 26 T. McKyer, RB 31 D. Loville, S 32 T. Veland, S 33 D. Dodge, RB 37 A. Lynn, FB 42 D. Smith, LB 56 K. Burns, LB 59 G. Cadrez, G 63 D. Diaz-Infante, T 74 H. Swayne, WR 31 P. Steffers, WR 85 W. Green, TE 89 D. Carswell, DT 93 T. Pryce, DE 96 H. Hasselbach, DT 97 M. Lodish. DID NOT PLAY: OB 6 B. Brister, TE 86 B. Chamberlain, INACTIVE: OB 8 J. Lewis, LB 50 J. Hesse, LB 58 S. Russ, C/G 62 D. Neil, T 70 J. Brown, DE 72 E. Jones, WR 88 S. Wilson, DT 99 D. Richie.

GREEN BAY PACKERS

OFFE	NSE		DEFEN	ISE-	
WR	86	A. Freeman			R. White
LT	78	R. Verba	DT	71	S. Dotson
LG	73	A. Taylor	DT	93	G. Brown
C	52	F. Winters	RE	98	G. Wilkins
RG	63	A. Timmerman	LLB	54	S. Joyner
RT	72	E. Dotson	MLB	55	B. Harris
TE	89	M. Chmura	LLB	51	B. Williams
WR	87	R. Brooks	LCB	37	T. Williams
QB	4	B. Favre	RCB	33	D. Evans
RB	25	D. Levens	SS	36	L. Butler
FB	30	W. Henderson	FS	41	E. Robinson

PACKERS SUBSTITUTIONS: K 8 R. Longwell, P 17 C. Hentrich, RB 24 A. Hayden, CB 26 M. Collins, CB 28 R. Mullen, FB 32 T. Jervey, S 39 M. Prior, CB 42 D. Sharper, RB 44 C. Daxfins, LB 53 G. Koonec, LB 56 L. Hollinquest, LS 60 R. Davis, C 62 M. Rivera, T 64 B. Wilkerson, WR 80 D. Mayes, TE 81 T. Davis, TE 83 J. Thomason, WR 85 T. Mickens, DE/JT 90 D. Holland, DT 94 B. Kuberski, DE 95 K. McKenzie. DID NOT PLAY: QB 13 S. Bono, C/G 67 J. Dellenbach. INACTIVE: QB 18 D. Pederson, WR 12 R. Anderson, S 38 B. McElmurry, G 70 J. Andruzzi. T77 J. Michaels, WR 84 B. Schroeder, DE 97 P. Frase, DT 99 J. Smith.

		1	2	3	4	OT.	TOTAL	F	ELD GOALS	(made () & mi	ssed)
	Packers incos	s 7 7	7 10	3 7	7 7	_	24 31		. Longwell Elam	(27) (51)		
	Clock Time	PLAY D	ESCRIPTION	N (Extra F	Point) (Driv	re Info)					SCO Visitor	ORE Home
0	10:58	A. Freei	man 22 yd. _I	oass from	B. Favre (R. Longw	ell, kick) (8-	6, 4:0	2)		7	0
5:	5:39	T. Davis	s 1 yd. run (J. Elam, k	(ick) (10-58	3, 5:19)					7	7
4	14:55	J. Elwa	y 1 yd. run (J. Elam, I	kick) (8-45,	, 4:54)					7	14
2	12:21	J. Elam	51 yd. Field	Goal (4-	0, 1:02)						7	17
0:	0:12	M. Chr	nura 6 yd. pa	ass from	B. Favre (F	R. Longwe	II, kick) (17-	95, 7:2	26)		14	17
1:	11:59	R. Long	gwell 27 yd.	Field Goa	ıl (7-17, 2:4	42)	. , ,		,		17	17
0:	0:34	T. Davis	s 1 yd. run (J. Elam, k	(ick) (13-92	2, 7:12)					17	24
3	13:32	A. Freei	man 13 yd. i	oass from	n B. Favre (R. Longw	ell, kick) (4-	5, 1:3	9)		24	24
1:	1:45	T. Davis	s 1 yd. run (J. Elam, k	(ick) (5-49,	1:42)	. , ,		<i>'</i>		24	31
1:	1:45	T. Davis	s 1 yd. run (J. Elam, k	(ick) (5-49),	1:42)		, , ,	, , ,	,,,,,,,,,,,,,,,,,,,,,,,,,,,,,,,,,,,,,,,	,,,,,,,,,,,,,,,,,,,,,,,,,,,,,,,,,,,,,,,	24

						FI	NA	L IN	DIVID	UAL STATISTICS	3									
		Gre	en B	ay Pa	ckers								-	Denv	er Bror	icos				
RUSHING		ATT		YDS	AV	3	L	.G	TD	RUSHING		ı	ΑTT	١	'DS	ΑV	G	L	G	TD
D. Levens		19		90	4.			16	0	T. Davis			30		157		.2	2		3
R. Brooks		1		5	5.)		5	0	J. Elway			5		17		.4	1		1
										V. Hebron			3		3	1.			2	0
TOTAL		20		95	4.			16	0	H. Griffith TOTAL			1 39		2 179	4		2	2	0 4
TUTAL		20				0		10	U	TUTAL			39				.0		1	4
	477		VD		(D/				ъ.	DAGGING		^		VD	TK					
PASSING B. Favre	ATT 42	CMP 25	YD:		YD TI 1/1 :) L 3 2		IN 1	Rtg. 91.0	PASSING J. Elwav		TT C 22	MP 12	YD:		'D /0	TD 0	LG 36	IN 1	Rtg. 51.9
TOTAL	42	25 25	25 25			3 2		1	91.0 91.0	TOTAL		22 22	12	12		/ 0	0	36	1	51.9 51.9
PASS RECEIVIN			NO	-	'DS	AVG	_	LG	TD	PASS RECEIVING	_					YDS	_	AVG	LG	TD
A. Freeman	u		NU		טט 126	14.0		27	2	S. Sharpe				N	5	38		7.6	12	0
D. Levens			6		56	9.3		22	0	E. McCaffrey					2	45		22.5	36	0
M. Chmura			4		43	10.8		21	1	T. Davis					2	8		4.0	4	0
R. Brooks			3		16	5.3		10	0	H. Griffith					1	23		23.0	23	0
W. Henderson			2		9	4.5		7	0	V. Hebron					1	5		5.0	5	0
T. Mickens			1		6	6.0		6	0	D. Carswell					1	4		4.0	4	0
TOTAL			25	2	256	10.2		27	3	TOTAL				1	12	123		10.3	36	0
INTERCEPTIONS	3		NO	YDS		VG		_G	TD	INTERCEPTIONS			1	ON	YDS		AVG		LG	TD
E. Robinson			1	17		7.0		17	0	T. Braxton				1	0		0.0		0	0
TOTAL			1	17	7 1	7.0	1	17	0	TOTAL				1	0		0.0		0	0
PUNTING	NO	YD	S	AVG	NET	T	В	IN20	LG	PUNTING		NO		YDS	AVG	- 1	NET	TB	IN20	LG
C. Hentrich	4	14		35.5	35.5		0	2	51	T. Rouen		4		146	36.5		36.5	0	2	47
TOTAL	4	14	2	35.5	35.5		0	2	51	TOTAL		4		146	36.5	3	6.5	0	2	47
PUNT RETURNS	;	NO	YD	-	AVG	FC	- 1	LG	TD	PUNT RETURNS			N		DS	AVO		FC	LG	TD
R. Brooks		0		0	0.0	1		_	0	D. Gordon				0	0	0.		2	_	0
(DOWNED)		3		0	0.0	0		_	0	R. Smith				0	0	0.0		1 0	_	0
RETURNS		0		0	0.0	1		_	0	(DOWNED) RETURNS				0	0	0.1	-	3	_	0
KICKOFF RETUR	RNS		10	YDS	AVG	FC	:	LG	TD	KICKOFF RETURN	ıs			NO	YDS	Α	VG	FC	LG	TD
A. Freeman		•	6	104	17.3			22	0	V. Hebron				4	79		9.8	0	32	
										K. Burns				1	16	16	6.0	0	16	0
RETURNS			6	104	17.3	0	1	22	0	RETURNS				5	95	19	9.0	0	32	0
Green Bay Pack	ers	Own			0	op.			Out	Denver Broncos		01	wn				Орр			Out
	m Lost		Yds	TD	FF R		/ds	TD	Bnds			Lost R		Yds	TD		Rec			Bnds
B. Favre	1 1	0	0	0	0	0	0	0	0	N. Smith	0	0	0	0	0	0	1			0
T. Williams	0 0	0	0	0	1	1	0	0	0	S. Atwater	0	0	0	0	0	1	(0
A. Freeman	1 1	0	0	0	0	0	0	0	0	T. Davis	1	1	0	0	0	0	(0
										T. McKyer T. Veland	0	0	0	0	0	0	1			0
										i. veiaiiu	U	U	U	U	U	- 1	(, (, U	U

	F	INAL TEAM	STATISTICS		
	PACKERS	BRONCOS		PACKERS	BRONCO
TOTAL FIRST DOWNS	21	21	PUNTS Number and Average	4-35.5	4-36.
By Rushing	4	14	Had Blocked	0	
By Passing	14	5	FGs – PATs Had Blocked	0-0	0-
By Penalty	3	2	TOTAL RETURN YARDAGE (Not Including Kickoffs)	17	
THIRD DOWN EFFICIENCY	5-14-36%	5-10-50%	No. and Yards Punt Returns	0-0	0-
FOURTH DOWN EFFICIENCY	0-1-0%	0-0-0%	No. and Yards Kickoff Returns	6-104	5-9
TOTAL NET YARDS	350	302	No. and Yards Interception Returns	1-17	1-
Total Offensive Plays (inc. times thrown passing)	63	61	PENALTIES Number and Yards	9-59	7-6
Average gain per offensive play	5.6	5.0	FUMBLES Number and Lost	2-2	1-
NET YARDS RUSHING	95	179	TOUCHDOWNS	3	
Total Rushing Plays	20	39	Rushing	0	
Average gain per rushing play	4.8	4.6	Passing	3	
NET YARDS PASSING	255	123	EXTRA POINTS Made-Attempts	3-3	4-
Times thrown – yards lost attempting to pass	1-1	0-0	Kicking Made-Attempts	3-3	4-
Gross yards passing	256	123	FIELD GOALS Made-Attempts	1-1	1-
PASS ATTEMPTS-COMPLETIONS-HAD INTERCEPTED	42-25-1	22-12-1	SAFETIES	0	
Average gain per pass play (inc. # thrown passing)	5.9	5.6	FINAL SCORE	24	3
KICKOFFS Number-In End Zone-Touchbacks	5-0-0	6-0-0	TIME OF POSSESSION	27:35	32:2

2 2 0 0 0 1 1 0 0 0 TOTAL

1 1 0 0 0 2 2 0 0 0

						BRON	COS	DEFE	ISIVE STATIST	TICS							
						(bas	ed on u	nofficia	l press box statistic	s)							
PLAYER	UT	Α	TT	S-YDS	I-YDS	PD	FF	FR	PLAYER	UT	Α	TT	S-YDS	I-YDS	PD	FF	FF
T. Braxton	6	1	7	0-0	1-0	1	0	0	D. Johnson	1	0	1	0-0	0-0	0	0	
S. Atwater	6	0	6	1-1	0-0	2	1	0	M. Tanuvasa	1	0	1	0-0	0-0	0	0	
R. Crockett	6	0	6	0-0	0-0	1	0	0	N. Smith	0	0	0	0-0	0-0	0	0	
J. Mobley	6	0	6	0-0	0-0	1	0	0	K. Burns	0	0	0	0-0	0-0	0	0	
B. Romanowski	4	1	5	0-0	0-0	1	0	0	G. Cadrez	0	0	0	0-0	0-0	0	0	1
A. Aldridge	4	0	4	0-0	0-0	0	0	0	D. Dodge	0	0	0	0-0	0-0	0	0	
D. Gordon	3	0	3	0-0	0-0	1	0	0	R. Hilliard	0	0	0	0-0	0-0	0	0	
M. Lodish	2	0	2	0-0	0-0	0	0	0	T. McKyer	0	0	0	0-0	0-0	0	0	1
K. Traylor	2	0	2	0-0	0-0	0	0	0	T. Pryce	0	0	0	0-0	0-0	0	0	
A. Williams	1	1	2	0-0	0-0	0	0	0	TEAM TOTALS	43	3	46	1-1	1-0	7	- 1	
H. Hasselbach	1	0	1	0-0	0-0	Ö	0	0									

FB 29 H. Griffith





Denver 24. Pittsburah 21

Sunday, Jan. 11, 1998 • 12:35 p.m. EST • Three Rivers Stadium • Pittsburgh

WEATHER: Sunny, 38°, Wind SW 3 mph • ATTENDANCE: 61,382 • TIME: 2:59

1997 AFC Championship Game

The Denver Broncos advanced to their fifth Super Bowland their first since 1989-with a 24-21 victory against the Pittsburgh Steelers in the AFC Championship Game in front of 61.382 fans at Three Rivers Stadium. The Broncos became just the fifth Wild Card team to reach to the Super Bowl since the Wild Card format was established in 1970.

Denver quarterback John Elway was intercepted by Levon Kirkland on the game's second play, but the Steelers failed to capitalize when Norm Johnson's 38-yard field goal attempt sailed wide to the left. Denver then got on the board when Davis, who rushed for 139 yards to become the club's all-time postseason rushing leader, capped a 6-play, 72-yard drive with an 8-yard scoring run on its second possession.

Pittsburgh evened the score on its next possession when quarterback Kordell Stewart rushed 33 yards around right end for a touchdown to punctuate a 6-play, 65-yard drive that covered 3:02. The Steelers then broke the tie early in the second quarter when Jerome Bettis powered his way into the end zone from one yard out to put the finishing touches on an 11-play, 68-yard drive that lasted 4:46 and put them ahead 14-7.

The Broncos scored the game's next 17 points and put the game away as the defense held up its end of the bargain down the stretch.

The scoring began with a 43-yard Jason Elam field goal with 8:20 remaining in the first half. After each team punted on its next possession, Denver got the ball back when Ray Crockett intercepted a Stewart bomb in the end zone, setting up a 14-point assault that sent Denver to the locker room ahead 24-14. Elway connected with Howard Griffith for a 15-vard touchdown with 1:47 remaining before finding Ed McCaffrey for a 1-yard touchdown with 13 seconds left in the half.

Denver rode that 24-14 lead into the fourth quarter before the Steelers scored the only points of the second half on a 14yard Stewart-to-Charles Johnson touchdown pass with 2:46 remaining. But the Broncos succeeded in running out the clock on their final possession and established a new franchise record with their 15th win of the season.

Elway tied Roger Staubach for fourth place on the NFL's alltime list for postseason touchdown passes (24) with his two on the day, and the Broncos' three interceptions tied the franchise postseason record for most in a game. Three different Denver players also registered one sack in the win.

Referee — Ron Blum (7); Umpire — Bob Boylston (101); Head Linesman — Mark Baltz (26): Line Judge — Ron Winter (82): Back Judge — Bill Lovett (98); Side Judge — Dave Wyant (16); Field Judge — Don Hakes (96).

		DENVER	RKUN	CU	S
OFFE	NSE		DEFEN	ISE -	
WR	80	R. Smith	LE	90	N. Smith
LT	65	G. Zimmerman	LT	94	K. Traylor
LG	69	M. Schlereth	RT	98	M. Tanuvasa
C	66	T. Nalen	RE	91	A. Williams
RG	75	B. Habib	WLB	51	J. Mobley
RT	77	T. Jones	MLB	57	A. Aldridge
		S. Sharpe	SLB	53	B. Romanowski
WR	87	E. McCaffrey	LCB	39	R. Crockett
QB	7	J. Elway	RCB	23	D. Gordon
HB	30	T. Davis	FS	27	S. Atwater

BRONCOS SUBSTITUTIONS: K 1 J. Elam, P 16 T. Rouen, CB 21 R. Hilliard, RB 22 V. Hebron, CB 25 D. Johnson, CB 26 T. McKyer, RB 31 D. Loville, S 32 T. Veland, S 33 D. Dodge, RB 37 A. Lynn, FB 42 D. Smith, LB 56 K, Burns, LB 59 G, Cadrez, G/C 63 D, Diaz-Infante, T 74 H. Swayne, WR 81 P. Jeffers, WR 85 W. Green, TE 86 B. Chamberlain, TE 89 D. Carswell, DT 93 T. Pryce, DE 96 H. Hasselbach, DT 97 M. Lodish. DID NOT PLAY: QB 6 B. Brister. INACTIVE: QB 8 J. Lewis, LB 50 J. Hesse, LB 58 S. Russ, G 62 D. Neil, T 70 J. Brown, DE 72 E. Jones, WR 88 S. Wilson, DT 99 D. Richie.

SS 34 T. Braxton

PITTSBURGH STEELERS

OFFE	NSF		DEFEN	ISF-	
WR	82	Y. Thigpen	LE	74	N. Harrison
LT	65	J. Jackson	NT	93	J. Steed
LG	77	W. Wolford	RE	76	K. Henry
C	63	D. Dawson	LOLB	92	J. Gildon
RG	68	B. Stai	LILB	99	L. Kirkland
RT	73	J. Strzelczyk	RILB	50	E. Holmes
TE	87	M. Bruener	ROLB	54	D. Jones
WR	81	C. Johnson	LCB	30	C. Scott
QB	10	K. Stewart	RCB	37	C. Lake
FB	34	T. Lester	SS	40	M. Bell
RB	36	J. Bettis	FS	39	M. Perry

STEELERS SUBSTITUTIONS: P 4 J. Miller, K 9 N. Johnson, QB 18 M. Tomczak, WR 19 A. Coleman, CB 24 C. Oldham, RB 25 F. McAfee, CB 27 J.B. Brown, DB 29 R. Fuller, FB 38 J. Witman, DB 41 L. Flowers, TE 46 T. Sadowski, LB 51 C. Emmons, LB 53 S. Conley, LB 55 J. Olsavsky, OL 62 T. Myslinski, C 66 J. Sweeney, DE 71 O. Roye, TE 84 K. Botkin, WR 88 C. Hawkins, WR 89 W. Blackwell, DE 96 M. Vrabel, DL 98 O. Gibson. DID NOT PLAY: CB 21 D. Woolford. INACTIVE: QB 11 M. Quinn, WR 17 C. Marsh, RB 43 G. Jones, T 67 J. Stephens, OL 79 P. Wiggins, WR 83 C. Holliday, LB 95 G. Lloyd, DE 97 R. Manuel.

			1	2	3	4	OT.	TOTAL		FIELD GOALS	S (made	() & mi:	ssed)
VISITOR	Denver Br	oncos	7	17	0	0	_	24		J. Elam	(43)		
HOME	Pittsburgh	1 Steelers	7	7	0	7	_	21		N. Johnson	38WL		
Team	Qtr	Clock Time	PLAY DE	SCRIPTION	l (Extra Po	oint) (Driv	e Info)					SCC Visitor	RE Home
BRONCO)S 1	9:18	T. Davis	8 yd. run (c	J. Elam, ki	ck) (6-72,	3:15)					7	0
STEELER	RS 1	6:16	K. Stewa	ırt 33 yd. ru	ın (N. Johi	nson, kick) (6-65, 3	:02)				7	7
STEELER	RS 2	12:42	J. Bettis	1 yd. run (l	N. Johnso	n, kick) (1	1-68, 4:4	6)				7	14
BRONCO)S 2	8:20	J. Elam	43 yd. Field	Goal (11-	45, 4:22)						10	14
BRONCO)S 2	1:47	H. Griffit	h 15 yd. pa	ss from J.	Elway (J.	Elam, kid	k) (5-80, 2:	53)			17	14
BRONCO)S 2	0:13	E. McCa	ffrey 1 yd. p	pass from	J. Elway (J. Elam, k	cick) (4-54, 0	0:30)		24	14
STEELER	RS 4	2:46	C. Johns	on 14 yd. p	ass from	K. Stewart	t (N. Johr	son, kick) (1	0-7	9, 2:57)		24	21



						FINA	L IN	DIVIDU	AL STATISTICS	;							
		De	nver Br	oncos							Pi	ittsbur	gh Ste	elers			
RUSHING T. Davis J. Elway V. Hebron TOTAL		26 2 2 2 30	YDS 139 9 2 150) {	VG 5.3 4.5 1.0 5.0		. G 43 10 2 43	TD 1 0 1 1	RUSHING J. Bettis K. Stewart F. McAfee TOTAL		23 3 1 27	1	DS 05 44 12 61	4.6 14.7 12.0 6.0	L0 16 33 12 33	3	TD 1 1 0 2
PASSING J. Elway TOTAL	ATT 31 31	CMP 18 18	YDS 210 210	TKD/ YD 2/15 2/15	TD 2 2	LG 20 20	IN 1 1	Rtg. 86.8 86.8	PASSING K. Stewart TOTAL	ATT 36 36	CMP 18 18	YDS 201 201	3,	D TD /8 1	LG 27 27	IN 3 3	Rtg. 41.6 41.6
PASS RECEIVING R. Smith E. McCaffrey S. Sharpe H. Griffith V. Hebron T. Davis			NO 6 5 3 2 1 1	YDS 87 37 49 26 9 2	14. 7. 16. 13. 9. 2.	5 4 3 0 0	LG 20 11 18 15 9 2	TD 0 1 0 1 0 0	PASS RECEIVING Y. Thigpen C. Hawkins C. Johnson W. Blackwell M. Bruener T. Lester J. Bettis TOTAL				6 4 3 2 1 1	92 30 34 19 16 7 3	AVG 15.3 7.5 11.3 9.5 16.0 7.0 3.0 11.2	27 9 14 16 16 7 3	TD 0 0 1 0 0 0 0 0 1 1
INTERCEPTIONS T. Braxton A. Aldridge R. Crockett TOTAL		N		DS 6 0 0 6	AVG 6.0 0.0 0.0 2.0	-	LG 6 0 0	TD 0 0 0 0 0	INTERCEPTIONS L. Kirkland		I	NO 1	YDS 0	AV(0.0	i)	LG 0	TD 0
PUNTING T. Rouen TOTAL	NO 5 5	YDS 157 15 7	31.	G NE 4 27	.6	TB 0 0	IN20 1 1	LG 48 48	PUNTING J. Miller TOTAL		0 4 4	YDS 168 168	AVG 42.0 42.0	NET 37.3 37.3	TB 0 0	IN20 0 0	LG 51
PUNT RETURNS D. Gordon (DOWNED) RETURNS		NO 2 2 2	YDS 19 0	9.5 0.0 9.5	FC 0 0		19 —	TD 0 0	PUNT RETURNS W. Blackwell C. Hawkins (DOWNED) (OUT OF BOUNDS RETURNS	5)	ı	0 2 1	0 19 0 0 0 19	AVG 19.0 0.0 0.0 0.0 19.0	FC 0 1 0 0 1	19 — — — 19	TD 0 0 0 0
V. Hebron RETURNS	IS		YDS 4 69 4 69	17.3	3	FC 0	LG 25	TD 0	KICKOFF RETURN W. Blackwell J. Witman (TOUCHBACK) RETURNS	IS		NO 3 1 1 4	YDS 52 10 0 62	AVG 17.3 10.0 0.0 15.5	FC 0 0 0	24 10 24	0 0
Denver Broncos FUMBLES Fum T. Davis 1 D. Gordon 1 R. Crockett 0 N. Smith 0 M. Lodish 1 TOTAL 2	1 0 0 0 0 0 0 0	Own Rec. 0 0 1 0 0 1	Yds TD 0 0 0 0 1 0 0 0 0 0 1 0 1 0	FF I 0 0 0 1	Opp. Rec. 0 0 0 1	Yds 0 0 0 0 0	TD 0 0 0 0 0 0 0	Out Bnds 0 0 0 0 0 0 0	Pittsburgh Steele FUMBLES Fu D. Perry K. Stewart	m Los 0 (Own t Rec.) 0 l 0	Yds 0 0	TD 0 0	Ö		0	Ō

	F	INAL TEAM	STATISTICS		
E	RONCOS	STEELERS		BRONCOS	STEELERS
TOTAL FIRST DOWNS	23	23	PUNTS Number and Average	5-31.4	4-42
By Rushing	6	8	Had Blocked	0	(
By Passing	15	13	FGs – PATs Had Blocked	0-0	0-0
By Penalty	2	2	TOTAL RETURN YARDAGE (Not Including Kickoffs)	25	19
THIRD DOWN EFFICIENCY 8	3-14-57%	6-11-55%	No. and Yards Punt Returns	2-19	1-19
FOURTH DOWN EFFICIENCY	0-0-0%	0-0-0%	No. and Yards Kickoff Returns	4-69	4-62
TOTAL NET YARDS	345	354	No. and Yards Interception Returns	3-6	1-0
Total Offensive Plays (inc. times thrown passing)	63	66	PENALTIES Number and Yards	4-21	4-71
Average gain per offensive play	5.5	5.4	FUMBLES Number and Lost	2-1	1-1
NET YARDS RUSHING	150	161	TOUCHDOWNS	3	3
Total Rushing Plays	30	27	Rushing	1	2
Average gain per rushing play	5.0	6.0	Passing	2	1
NET YARDS PASSING	195	193	EXTRA POINTS Made-Attempts	3-3	3-3
Times thrown – yards lost attempting to pass	2-15	3-8	Kicking Made-Attempts	3-3	3-3
Gross yards passing	210	201	FIELD GOALS Made-Attempts	1-1	0-1
PASS ATTEMPTS-COMPLETIONS-HAD INTERCEPTED	31-18-1	36-18-3	SAFETIES	0	0
Average gain per pass play (inc. # thrown passing)	5.9	4.9	FINAL SCORE	24	21
KICKOFFS Number-In End Zone-Touchbacks	5-1-1	4-0-0	TIME OF POSSESSION	30:01	29:59

						BRON	ICOS	DEFEN	ISIVE STATIST	TICS							
						(bas	sed on u	nofficia	l press box statistic	s)							
PLAYER	UT	Α	TT	S-YDS	I-YDS	PD	FF	FR	PLAYER	UT	Α	TT	S-YDS	I-YDS	PD	FF	FR
R. Crockett	8	0	8	1-1	1-0	2	0	0	R. Hilliard	- 1	1	2	0-0	0-0	0	0	0
T. Braxton	3	5	8	0-0	1-6	3	0	0	M. Tanuvasa	1	1	2	0-0	0-0	0	0	0
A. Aldridge	4	1	5	0-0	1-0	1	0	0	K. Traylor	1	1	2	1-1	0-0	1	0	0
D. Gordon	4	1	5	0-0	0-0	1	0	0	G. Cadrez	0	1	1	0-0	0-0	0	0	0
J. Mobley	4	1	5	0-0	0-0	1	0	0	T. Pryce	0	1	1	0-0	0-0	0	0	0
A. Williams	3	2	5	0-0	0-0	0	0	0	K. Burns	0	0	0	0-0	0-0	0	0	0
B. Romanowski	3	1	4	0-0	0-0	0	0	0	M. Lodish	0	0	0	0-0	0-0	0	1	0
S. Atwater	2	2	4	0-0	0-0	1	0	0	D. Dodge	0	0	0	0-0	0-0	0	0	0
N. Smith	2	1	3	1-6	0-0	0	0	1	T. McKyer	0	0	0	0-0	0-0	0	0	0
H. Hasselbach	1	2	3	0-0	0-0	0	0	0	TEAM TOTALS	39	21	60	3-8	3-6	10	1	- 1
D. Johnson	2	0	2	0-0	0-0	0	0	0									

Denver 14. Kansas City

Sunday, Jan. 4, 1998 • 3 p.m. CST • Arrowhead Stadium • Kansas City, Mo.

WEATHER: Overcast, 32° (wind chill 26°), Wind NW 6 mph • ATTENDANCE: 76,965 • TIME: 2:59

1997 AFC Divisional Playoff Game

The Denver Broncos posted their first road playoff win in 11 vears—and only the second in franchise history—with a 14-10 victory against Kansas City in front of 76,965 fans at Arrowhead Stadium. Denver advanced to its first AFC Championship Game since 1991 on the strength of two Terrell Davis touchdowns, which tied the franchise postseason record for the second week in a row, and a defensive effort that limited the Chiefs to just 10 points that tied for the fewest allowed in club playoff history.

Davis broke a scoreless tie late in the second quarter, plowing into the end zone from one vard out to give Denver a 7-0 lead with 1:56 remaining in the half to cap an 8-play, 65-yard drive that covered 4:51 on the clock. Key to the drive was a 17vard John Elway completion to Rod Smith on third-and-7 that gave the Broncos a first down at the Kansas City 4-vard line.

The Chiefs, limited to 58 yards of total offense in the first half. came out strong in the third quarter, moving the ball to the Denver 6-yard line before settling for a 20-yard Pete Stoyanovich field goal. Kansas City struck again late in the guarter when Elvis Grbac found tight end Tony Gonzalez in the back of the end zone for a 12-vard score, marking the Chiefs' only touchdown.

Denver, however, answered on its ensuing possession by driving 49 yards in six plays for what proved to be the gamewinning touchdown. The key play of the drive was a 43-yard Elway-to-Ed McCaffrey completion on third-and-5 from the Chiefs' 44-vard line that gave Denver a first down at the Kansas City 1-vard line.

After two unsuccessful attempts from close range, Davis muscled his way through the middle of the Chiefs' line for his second touchdown of the day and the fifth of his career in the postseason to establish a franchise record.

Kansas City had possession three more times in the game but was turned back each occasion by the Broncos' defense after reaching Denver's 31 (punt), their own 36 (punt) and the Broncos' 20-yard line with 0:19 left (downs). The final play was a pass to the end zone on fourth-and-2 that was knocked down by Darrien Gordon, ending the Chiefs' hopes and propelling Denver to the AFC title game.

Elway, with 170 passing yards, moved into second place in NFL postseason history in that category. He surpassed both Terry Bradshaw (3,833) and Jim Kelly (3,863) to finish the day at 3,940 career passing yards in the playoffs.

Referee — Jerry Markbreit (9); Umpire — Bob Wagner (100); Head Linesman — Terry Gierke (72); Line Judge — Walt Anderson (66); Back Judge — Al Jury (106); Side Judge — Mike Pereira (77); Field Judge — Bill Schmitz (122).

		DENVER	BRON	CO	S
OFFE	NSE		DEFEN	ISE -	
WR	80	R. Smith	LE	90	N. Smith
LT	65	G. Zimmerman	LT	94	K. Traylor
LG	69	M. Schlereth	RT	98	M. Tanuvasa
C	66	T. Nalen	RE	91	A. Williams
RG	75	B. Habib	WLB	51	J. Mobley
RT	77	T. Jones	MLB	57	A. Aldridge
TE	84	S. Sharpe	SLB	53	B. Romanowski
WR	87	E. McCaffrey	LCB	39	R. Crockett
QB	7	J. Elway	RCB	23	D. Gordon
HB	30	T. Davis	FS	27	S. Atwater
FB	29	H. Griffith	SS	34	T. Braxton

BRONCOS SUBSTITUTIONS: K 1 J. Elam, P 16 T. Rouen, CB 21 R. Hilliard, RB 22 V. Hebron, CB 25 D. Johnson, CB 26 T. McKyer, RB 31 D. Loville, S 32 T. Veland, S 33 D. Dodge, RB 37 A. Lynn, FB 42 D. Smith, LB 56 K, Burns, LB 59 G, Cadrez, G/C 63 D, Diaz-Infante, T 74 H. Swayne, WR 81 P. Jeffers, WR 85 W.Green, TE 86 B. Chamberlain, TE 89 D. Carswell, DT 93 T. Pryce, DE 96 H. Hasselbach, DT 97 M. Lodish. DID NOT PLAY: QB 6 B. Brister. INACTIVE: QB 8 J. Lewis, LB 50 J. Hesse, LB 58 S. Russ, G 62 D. Neil, T 70 J. Brown, DE 72 E. Jones, WR 88 S. Wilson, DT 99 D. Richie.

KANSAS CITY CHIEFS

OFFE	MCE		- DEFEN	ICE.	
UFFE	NOE		DELEI	ISE	
SE	89	A. Rison	LT	99	V. Booker
LT	69	J. Criswell	RT	75	J. Phillips
LG	79	D. Szott	RE	92	D. Williams
C	61	T. Grunhard	LLB	58	D. Thomas
RG	68	W. Shields	ILB	53	W. Simmons
RT	62	G. Parker	MLB	59	D. Edwards
TE	48	T. Popson	RLB	50	A. Davis
FL	80	L. Dawson	LCB	34	D. Carter
QB	11	E. Grbac	RCB	40	J. Hasty
FB	38	K. Anders	SS	25	R. Tongue
HB	27	G. Hill	FS	21	J. Woods

CHIEFS SUBSTITUTIONS: P 5 L. Aquiar, K 10 P Stoyanovich, CB 29 M. McMillian, FB 30 D. Bennett, RB 32 M. Allen, CB 45 B. Brooks, S. 47 T. Scott, FB 49 T. Richardson, LB 51 G. Manusky, LB 54 T. Simien, G 64 R. Tamm, DT 71 T. Barndt, T 74 S. Wallace, DE 77 P. McDaniels, TE 82 D. Walker, WR 83 D. Hughes, WR 84 J. Horn, WR 87 T. Vanover, TE 88 T. Gonzalez, LB 90 T. Wooden, DE 93 J. Browning. DID NOT PLAY: QB 12 R. Gannon, DT 95 M. Dean Perry. INACTIVE: QB 8 B. Tolliver, QB 17 P. Barnes, CB 44 D. Anderson, C 65 J. Smith, T 70 M. Spears, T 72 N. Parks, WR 81 K. Lockett, DT 91 T. Parten.

			1	2	3	4	OT	TOTAL	FIELD GOALS (made	e () & mi	ssed)
VISITOR	Denver B	roncos	0	7	0	7	_	14			
HOME	Kansas C	ity Chiefs	0	0	10	0	_	10	P. Stoyanovich 44WL	(20)	
Team	Qtr	Clock Time	PLAY DE	SCRIPTIO	N (Extra P	oint) (Driv	re Info)			SC Visitor	ORE Home
BRONCO	OS 2	1:56	T. Davis	1 yd. run (J. Elam, ki	ck) (8-65,	4:51)			7	0
CHIEFS	3	9:42	P. Stoyar	ovich 20	d. Field Go	oal (11-67	', 5:18)			7	3
CHIEFS	3	0:10	T. Gonza	lez 12 yd.	pass from	E. Grbac (P. Stoyan	ovich, kick)	(4-65, 1:35)	7	10
BRONCO	OS 4	12:32	T. Davis	1 yd. run (J. Elam, ki	ck) (6-49,	2:38)			14	10



BRONCOS

						E	NAL	IMI	ומועור	IAL STATISTICS								
						- ''	INAL	. 1141	וטועונ	IAL STATISTICS	•							
		D	enver	Brond	cos							K	ansa	s City C	hiefs			
RUSHING T. Davis		ATT		'DS 101	AV 4		LG 41		TD	RUSHING		ATT	1	YDS	AVG 3.1	Ļ	G 4	TI
I. Davis H. Griffith		25 4		9	2.		41		2	M. Allen F. Grbac		12 4		37 22	5.5		1	
D. Loville		2		0	0.		3		0	K. Anders		3		9	3.0		6	
J. Elway		1		-1	-1.		-1		0	D. Bennett		3		4	1.3		8	
o. Limay				•		•			•	L. Aguiar		1		3	3.0		3	
										G. HĬII		1		2	2.0		2	
TOTAL		32		109	3.	4	41		2	TOTAL		24		77	3.2	1	4	
DA GOUNG		0140	VDO	TK						24001110			VB	TKI				
PASSING J. Elwav	ATT 19	CMP 10	YDS 170		/D T I /7			NI O	Rtg. 83.2	PASSING F. Grbac	ATT 37	CMP 24	YD 26		'D TD 34 1	LG 50	IN 0	Rtg 94.
TOTAL	19	10	170					0	83.2	TOTAL	37	24	26			50 50	0	94.
PASS RECEIVING			NO		os	AVG	L	-	TD	PASS RECEIVING	٠.			-,-	YDS	AVG	LG	T
E. McCaffrey			3		56	18.7	4		0	A. Rison			,		110 110	13.8	34	- ''
S. Sharpe			2		33	16.4	2		0	T. Popson				5	26	5.2	13	
R. Smith			2		19	9.5	1	7	Ō	T. Gonzalez				3	26	8.7	12	
D. Carswell			1		26	26.0	2		0	L. Dawson				2	20	10.0	12	
W. Green			1		19	19.0	1		0	K. Anders				2	4	2.0	3	
T. Davis			1		17	17.0	1	7	0	J. Horn				1	50	50.0	50	-
										D. Hughes				1	13	13.0	13	
										M. Allen T. Vanover				1	8	8.0 3.0	8	
TOTAL			10	- 1	70	17.0	4	3	0	TOTAL					260	3.0 10.8	50	
INTERCEPTIONS			10	YDS		VG	LG	-	TD	INTERCEPTIONS			NO	YDS	AV		LG	TI
TOTAL			0	0		0.0	_	-	0	TOTAL			0	0	O.		_	ï
PUNTING	NO	YD		AVG	NET			120	LG	PUNTING	N		YDS	AVG	NET		IN20	
T. Rouen TOTAL	6 6	21 21		36.2 36.2	31.2 31 .2		1	2	51 51	L. Aguiar TOTAL		5 5	232 232	46.4 46.4	39.2 39.2		2	
	0						•	_				_						
PUNT RETURNS		NO	YDS		AVG	FC	L		TD	PUNT RETURNS		- 1		/DS	AVG	FC	LG	TI
D. Gordon		1	36		36.0	1	30	-	0	T. Vanover (DOWNED)			1	10 0	10.0	1 0	10	
(DOWNED)		3	U	'	U.U	U	_	-	U	(DOWNED) (TOUCHBACK)			3	0	0.0	0	_	
RETURNS		1	36	i	36.0	1	3	6	0	RETURNS			1	10	10.0	1	10	
KICKOFF RETURNS	S	N		DS	AVG	FC		LG	TD	KICKOFF RETURN	IS		NO	YDS	AVG	FC	LG	
V. Hebron			2	51	25.5	0		28	0	T. Vanover			3	69	23.0	0	25	5 (
D. Loville RETURNS			1	20 71	20.0 23.7	0		20 28	0 n	RETURNS			3	69	23.0	n	25	
Denver Broncos		Own		•••		DD.			Out	Kansas City Chie	ie .	Own		- 00	Op			Oı
FUMBLES Fum	Lost		Yds	TD	FF R		/ds	TD	Bnds		m Los		Yds	TD	FF Re		s TD	Bnd
T. Davis 2	0	2	0	0	0	0	0	0	0	D. Williams	0 (0	0	1	0 (
A. Lynn 0	0	0	0	0	1	0	0	0	0	T. Vanover	1 (0	0	0	0 (
J. Elway 1	1	0	0	0	0	0	0	0	0	J. Woods		0 0	0	0	1	0 (
N. Smith 0 D. Loville 1	0	0	0	0	1	0	0	0	0	A. Davis	0 (0	0	0	1 (
D. Loville 1	1	U	U	U	U	U	U	U	U	E. Grbac G. Parker	1 (0	0	0	0 (
										J. Browning	0 (0	0	1	0 (
										R. Tongue	0 (0	0	0	1 (
TOTAL 4	2	2	0	0	2	0	0	0	0	TOTAL		0 2	Õ	ŏ	3		j	

	F	INAL TEAN	I STATISTICS		
	BRONCOS	CHIEFS		BRONCOS	CHIEFS
TOTAL FIRST DOWNS	16	18	PUNTS Number and Average	6-36.2	5-46.4
By Rushing	6	4	Had Blocked	0	C
By Passing	7	10	FGs – PATs Had Blocked	0-0	0-0
By Penalty	3	4	TOTAL RETURN YARDAGE (Not Including Kickoffs)	36	10
	5-11-45%	5-15-33%	No. and Yards Punt Returns	1-36	1-10
FOURTH DOWN EFFICIENCY	0-0-0%	1-3-33%	No. and Yards Kickoff Returns	3-71	3-69
TOTAL NET YARDS	272	303	No. and Yards Interception Returns	0-0	0-0
Total Offensive Plays (inc. times thrown passing)	52	65	PENALTIES Number and Yards	8-64	7-65
Average gain per offensive play	5.2	4.7	FUMBLES Number and Lost	4-2	2-0
NET YARDS RUSHING	109	77	TOUCHDOWNS	2	1
Total Rushing Plays	32	24	Rushing	2	0
Average gain per rushing play	3.4	3.2	Passing	0	1
NET YARDS PASSING	163	226	EXTRA POINTS Made-Attempts	2-2	1-1
Times thrown – yards lost attempting to pass	1-7	4-34	Kicking Made-Attempts	2-2	1-1
Gross yards passing	170	260	FIELD GOALS Made-Attempts	0-0	1-2
PASS ATTEMPTS-COMPLETIONS-HAD INTERCEPTED		37-24-0	SAFETIES	0	0
Average gain per pass play (inc. # thrown passing)		5.5	FINAL SCORE	14	. 10
KICKOFFS Number-In End Zone-Touchbacks	3-0-0	3-1-0	TIME OF POSSESSION	28:54	31:06

						BRON	COS	DEFEN	ISIVE STATIST	TICS							
						(bas	ed on u	nofficia	l press box statistic	s)							
PLAYER	UT	Α	TT	S-YDS	I-YDS	PD	FF	FR	PLAYER	UT	Α	TT	S-YDS	I-YDS	PD	FF	FR
J. Mobley	7	0	7	0-0	0-0	0	0	0	M. Tanuvasa	2	0	2	0-0	0-0	0	0	0
T. Braxton	5	1	6	0-0	0-0	0	0	0	A. Williams	2	0	2	2-14	0-0	0	0	0
D. Gordon	5	0	5	0-0	0-0	2	0	0	D. Johnson	1	0	1	0-0	0-0	0	0	0
B. Romanowski	5	0	5	0-0	0-0	0	0	0	M. Lodish	1	0	1	0-0	0-0	0	0	0
A. Aldridae	4	1	5	0-0	0-0	0	0	0	K. Burns	0	0	0	0-0	0-0	0	0	0
R. Crockett	4	0	4	0-0	0-0	0	0	0	G. Cadrez	0	0	0	0-0	0-0	0	0	0
N. Smith	4	0	4	2-20	0-0	0	0	1	T. McKver	Ó	0	Ö	0-0	0-0	0	0	0
K. Traylor	3	0	3	0-0	0-0	0	0	0	T. Prvce	Ó	0	Ö	0-0	0-0	0	0	0
S. Atwater	2	1	3	0-0	0-0	0	0	0	T. Veland	0	0	0	0-0	0-0	0	0	0
H. Hasselbach	2	0	2	0-0	0-0	0	0	0	TEAM TOTALS	47	3	50	4-34	0-0	2	Ö	1





Jacksonville 17 enver 42

Saturday, Dec. 27, 1997 • 2:05 p.m. MST • Mile High Stadium • Denver

Weather: Partly Cloudy, 44° (wind chill 19°), Wind N 30 mph • Attendance: 74,481 • Time: 3:02

1997 AFC Wild Card Playoff Game

The Denver Broncos advanced to the AFC Divisional Playoff Round by literally running the Jacksonville Jaguars out of town as they piled up a club postseason-record 310 rushing yards en route to a 42-17 victory in front of 74,481 fans at Mile High Stadium. Denver set numerous team postseason records during the contest, including new standards for rushing attempts (49), total yards (511), points in a quarter (21; 4th gtr.), total points (42), first downs (28), rushing first downs (18) and third-down efficiency (75%), while the 237 yards allowed by the defense was the second-lowest total in Denver's 21-game playoff history.

The Broncos scored touchdowns on each of their first three possessions, racking up a 21-0 lead on 32 offensive plays during which time the Jaguars ran only six plays. Terrell Davis capped Denver's opening drive with a 2-vard touchdown run, and Rod Smith punctuated the next drive when he reeled in a 43-vard touchdown pass from John Elway. The lead was increased to 21-0 when Davis—who set franchise postseason records for rushing attempts (31), rushing yards (184) and longest run from scrimmage (59) before leaving in the third guarter with bruised ribstied the franchise records for rushing touchdowns and total touchdowns in a postseason game with his second of the day.

The Jaquars answered by scoring the game's next 17 points. Jacksonville scored on a 1-yard Natrone Means touchdown run in the second quarter, a 38-yard Mike Hollis field goal early in the third quarter and a blocked punt by safety Travis Davis, who returned it 29 yards for a touchdown to pull the Jaquars to within 21-17 with 9:16 left in the third quarter.

But the Broncos dominated from there as Derek Loville took over for the injured Davis and slashed his way to 103 yards (second most by a Bronco in the postseason) on 11 attempts and scored two fourth-quarter touchdowns on runs of 25 and eight yards to tie the club touchdown record already achieved in the game by Davis. Vaughn Hebron then got into the act, scoring Denver's fifth rushing touchdown of the day on a 6-yard run with 1:11 remaining to push the lead to its final margin of 42-17. With Davis' 184 rushing yards and Loville's 103, Denver became just the third team in NFL postseason history to boast two 100-vard rushers in the same game. Additionally, Denver's 40:59 possession time and its 310 rushing vards both were the fifth-highest totals recorded in an NFL playoff game.

Referee — Bernie Kukar (86); Umpire — Jeff Rice (44); Head Linesman — John Schlever (21): Line Judge — Tom Barnes (55): Back Judge — Tom Sifferman (118): Side Judge — Doug Toole (4): Field Judge — Bill Leavy (127).

		DENVEK	RKUN	CU	8
OFFE	NSE	:	DEFEN	ISE-	
WR	80	R. Smith	LE	90	N. Smith
LT	65	G. Zimmerman	LT	94	K. Traylor
LG	69	M. Schlereth	RT	98	M. Tanuvasa
C	66	T. Nalen	RE	91	A. Williams
RG	75	B. Habib	WLB	51	J. Mobley
RT	77	T. Jones	MLB	57	A. Aldridge
TE	84	S. Sharpe	SLB	53	B. Romanowski
WR	87	E. McCaffrey	LCB	39	R. Crockett
QB	7	J. Elway	RCB	23	D. Gordon
RB	30	T. Davis	FS	27	S. Atwater
FB	29	H. Griffith	SS	34	T. Braxton

BRONCOS SUBSTITUTIONS: K 1 J. Elam, QB 6 B. Brister, P 16 T. Rouen, CB 21 R. Hilliard, RB 22 V. Hebron, CB 25 D. Johnson, CB 26 T. McKyer, RB 31 D. Loville, S 32 T. Veland, S 33 D. Dodge, RB 37 A. Lynn, FB 42 D. Smith, LB 56 K. Burns, LB 59 G. Cadrez, G 63 D. Diaz-Infante, T 74 H. Swayne, WR 81 P. Jeffers, WR 85 W. Green, TE 86 B. Chamberlain, TE 89 D. Carswell, DT 93 T. Pryce, DE 96 H. Hasselbach, DT 97 M. Lodish. INACTIVE: QB 8 J. Lewis, LB 50 J. Hesse, LB 58 S. Russ, C/G 62 D. Neil, T 70 J. Brown, DE 72 E. Jones, WR 88 S. Wilson, DT 99 D. Richie.

JACKSONVILLE JAGUARS

0FFE	NSF		DEFEN	ISF-	
		J. Smith			J. Lageman
		T. Boselli			R. Wynn
LG	62	B. Coleman	RT	93	E. Tuaolo
C	79	D. Widell	RE	96	C. Simmons
RG	76	R. Tylski	SLB	51	K. Hardy
RT	72	L. Searcy	MLB	58	B. Schwartz
TE	83	P. Mitchell	WLB	50	E. Robinson
WR	87	K. McCardell	LCB	41	D. Thomas
QB	8	M. Brunell	RCB	27	D. Figures
RB	20	N. Means	SS	45	T. Davis
TE	88	D. Jones	FS	37	C. Hudson

JAGUARS SUBSTITUTIONS: K 1 M. Hollis, P 4 B. Barker, CB 21 A. Beasley, RB 23 R. Jordan, CB 26 K. Devine, S 28 D. Hall, DB 32 M. Logan, RB 33 J. Stewart, FB 49 T. Hallock, LB 52 B. Boyer, LB 54 J. Hamilton, LB 57 J. Kopp, G/T 67 J. Novak, WR 80 W. Jackson, WR 81 W. Moore, WR 84 R. Barlow, TE 85 R. Griffith, DE 90 T. Brackens, DT 91 S. Payne, DT 95 J. White, DE 99 J. Smeenge. DID NOT PLAY: QB 11 R. Johnson, G/T 78 T. Fordham. INACTIVE: QB 16 S. Matthews, CB 25 C. Anderson, S 29 R. Parker, FB 31 D. Shelton, G 68 M. Nori, G 73 B. DeMarco, TE 86 D. Brown, DE 98 J. Threats.

			1	2	3	4	OT	TOTAL		FIELD GOAL	S (made	() & mi	ssed)
VISITOR	Jacksonv	ille Jaguars	0	7	10	0		17		M. Hollis	(38)		
HOME	Denver B	roncos	14	7	0	21	_	42					
Team		Clock Time	PLAY DE	SCRIPTIO	N (Extra P	oint) (Driv	re Info)					SC(Visitor	ORE Home
BRONCO)S 1	7:39	T. Davis	2 yd. run (J. Elam, k	ick) (15-73	3, 7:21)					0	7
BRONCO	S 1	2:37	R. Smith	43 yd. pas	s from J.	Elway (J.	Elam, kick	() (6-60, 4:07	7)			0	14
BRONCO	S 2	10:46	T. Davis	5 yd. run (J. Elam, k	ick) (11-92	2, 5:16)					0	21
JAGUAR	S 2	5:09	N. Means	s 1 yd. run	(M. Hollis	s, kick) (9-	79, 5:37)					7	21
JAGUAR	S 3	13:33	M. Hollis	38 yd. Fie	ld Goal (4	-7, 1:27)						10	21
JAGUAR	S 3	9:16	T. Davis	29 yd. bloc	ked punt	return (M.	Hollis, kid	ck)				17	21
BRONCO	S 4	13:21	D. Loville	25 yd. rui	n (J. Elam	, kick) (2-4	48, 0:37)					17	28
BRONCO	S 4	3:43	D. Loville	8 yd. run	(J. Elam,	kick) (10-8	80, 5:28)					17	35
BRONCO	S 4	1:11	V. Hebro	n 6 yd. run	(J. Elam,	kick) (2-9	, 0:49)					17	42
				. ,	(, , , ,	,,						



								,									
						FINA	AL IN	DIVIDL	IAL STATISTICS	3							
		Jack	sonvill	e Jagua	ars							Denv	er Bror	icos			
RUSHING		ATT	ΥI		AVG		LG	TD	RUSHING		ATT		YDS	AVG	L		TD
N. Means		10		40	4.0		14	1	T. Davis		31		184	5.9	5		2
J. Stewart		1		6	6.0		6	0	D. Loville		11		103	9.4	4		2
M. Brunell		3		4	1.3		5	0	V. Hebron		6		23	3.8		6	1
TOTAL		14		50	3.6		14	1	J. Elway TOTAL		49		0 310	0.0 6.3	5)	0 5
TUTAL		14	-		3.0		14		TUTAL		45				0:	9	ð
PASSING	ATT	CMP	YDS	TKD/ YD	TD	LG	IN	Rta.	PASSING	ATT	СМЕ	YD.	TK	D/ 'D TD	LG	IN	D4
M. Brunell	32	18	203	3/16	0	37	1N 1	62.4	J. Elway	24	16				43		Rtg. 110.2
TOTAL	32 32	18	203 203	3/16	n	37	1	62.4	TOTAL	24	16				43		110.2
		10									- '		,-				
PASS RECEIVING K. McCardell			NO 6	YDS 55	A۱	/ G .2	LG 20	TD 0	PASS RECEIVING T. Davis			ı	10 4	YDS 11	AVG 2.8	LG 6	TD 0
J. Smith			6	55 55		.2	20 16	0	R. Smith				3	99	33.0	43	1
J. Stewart			3	46	15		26	0	E. McCaffrey				2	33	16.5	25	0
D. Jones			1	37	37		37	0	W. Green				2	32	16.0	22	0
P. Mitchell			1	7		.0	7	0	S. Sharpe				2	29	14.5	23	0
N. Means			i	3		.0	3	n	H. Griffith				2	9	4.5	8	0
14. 14104110							•	·	D. Loville				ī	10	10.0	10	0
TOTAL			18	203	12	.7	37	0	TOTAL					223	13.9	43	1
INTERCEPTIONS		ı	10	YDS	AVG		LG	TD	INTERCEPTIONS			NO	YDS	AV		LG	TD
TOTAL			0	0	0.0		_	0	D. Gordon TOTAL			1	0 0	0. 0.		0 0	0 0
PUNTING	NO	YD	s A	VG	NET	ТВ	IN20	LG	PUNTING	N	n	YDS	AVG	NET	ТВ	IN20	LG
B. Barker	4	11			26.0	0	1	35	T. Rouen		2	99	49.5		.0	1	53
D. Burnor					_0.0	•			(BLOCKED)		1	0	0.0		Ů.	0	
TOTAL	4	11	8 29	9.5 2	6.0	0	1	35	TOTAL		3	99	33.0	31.3	0	1	53
PUNT RETURNS		NO	YDS	AV	G F	C	LG	TD	PUNT RETURNS			NO Y	/DS	AVG	FC	LG	TD
R. Barlow		1	5	5.	0	0	5	0	D. Gordon			1	14	14.0	0	14	0
(DOWNED)		1	0	0.	0	0	_	0	(DOWNED)			1	0	0.0	0	_	0
									(OUT OF BOUNDS	3)		2	0	0.0	0	_	0
RETURNS		1	5	5.	0	0	5	0	RETURNS			1	14	14.0	0	14	0
KICKOFF RETURN	NS.	N			/G	FC	LG	TD	KICKOFF RETURN	IS		NO	YDS	AVG	FC	LG	
R. Barlow			3 11		9.3	0	58	0	V. Hebron			3	87	29.0	0	51	
M. Logan					1.7	0	18	0	(TOUCHBACK)			1	0	0.0	0	_	- 0
T. Hallock					6.0	0	6	0									
D. Jones					2.0	0	-2	0				_					_
			7 16	66 23	3.7	0	58	0	RETURNS			3	87	29.0	0	51	
RETURNS								Out	Denver Broncos		0wn			Opp			Out
Jacksonville Jagi		0wn	v	n	Opp.		-										
Jacksonville Jag FUMBLES Fun	1 Lost	Rec.		D FF	Rec.	Yds	TD	Bnds		m Los			TD	FF Rec			Bnds
Jacksonville Jagr FUMBLES Fun C. Simmons (Lost 0	Rec.	0	0 1	Rec.	0	0	0	J. Elway	3 2	2 1	-10	0	0	0 0	0	0
Jacksonville Jagr FUMBLES Fun C. Simmons (C. Hudson (Lost 0 0	Rec. 0 0	0	0 1	Rec . 0 0	0	0	0			2 1	-10		0		0	0
Jacksonville Jagr FUMBLES Fun C. Simmons C. Hudson C. R. Wynn C.	Lost 0 0 0 0 0	Rec. 0 0 0	0 0 0	0 1 0 1 0 0	Rec. 0 0 1	0 0	0	0 0	J. Elway	3 2	2 1	-10	0	0	0 0	0	0
Jacksonville Jagr FUMBLES Fun C. Simmons (C. Hudson R. Wynn (M. Brunell	Lost 0 0 0 0 0 1	Rec. 0 0 0 0	0 0 0 0	0 1 0 1 0 0 0 0	Rec. 0 0 1	0 0 0	0 0 0	0 0 0 0	J. Elway	3 2	2 1	-10	0	0	0 0	0	0
Jacksonville Jagr FUMBLES Fun C. Simmons C. Hudson C. R. Wynn C.	Lost 0 0 0 0 0 0 0 1 1 1 0 0	Rec. 0 0 0	0 0 0	0 1 0 1 0 0	Rec. 0 0 1	0 0	0	0 0	J. Elway	3 2	2 1	-10	0	0	0 0	0	0

	F	INAL TEAM	STATISTICS		
	JAGUARS	BRONCOS		JAGUARS	BRONCO
TOTAL FIRST DOWNS	14	28	PUNTS Number and Average	4-29.5	3-3
By Rushing	3	18	Had Blocked	0	
By Passing	9	8	FGs – PATs Had Blocked	0-0	0-
By Penalty	2	2	TOTAL RETURN YARDAGE (Not Including Kickoffs)	5	1
THIRD DOWN EFFICIENCY	3-10-30%	12-16-75%	No. and Yards Punt Returns	1-5	1-1
FOURTH DOWN EFFICIENCY	0-1-0%	1-1-100%	No. and Yards Kickoff Returns	7-166	3-8
TOTAL NET YARDS	237	511	No. and Yards Interception Returns	0-0	1-
Total Offensive Plays (inc. times thrown passing)	49	76	PENALTIES Number and Yards	9-54	9-9
Average gain per offensive play	4.8	6.7	FUMBLES Number and Lost	1-1	3-
NET YARDS RUSHING	50	310	TOUCHDOWNS	3	
Total Rushing Plays	14	49	Rushing	1	
Average gain per rushing play	3.6	6.3	Passing	0	
NET YARDS PASSING	187	201	Other (Blocked Kicks, etc.)	2	
Times thrown – yards lost attempting to pass	3-16	3-22	EXTRA POINTS Made-Attempts	2-2	6
Gross yards passing	203	223	Kicking Made-Attempts	2-2	6
PASS ATTEMPTS-COMPLETIONS-HAD INTERCEPTED	32-18-1	24-16-0	FIELD GOALS Made-Attempts	1-1	0
Average gain per pass play (inc. # thrown passing)	5.3	7.4	SAFETIES	0	
KICKOFFS Number-In End Zone-Touchbacks	4-1-1	7-0-0	FINAL SCORE	17	4
			TIME OF POSSESSION	19:01	40:

						BRON	COS	DEFEN	ISIVE STATIST	TICS							
						(bas	ed on u	nofficia	press box statistic	s)							
PLAYER	UT	Α	TT	S-YDS	I-YDS	PD	FF	FR	PLAYER	UT	Α	TT	S-YDS	I-YDS	PD	FF	FR
J. Mobley	4	2	6	0-0	0-0	0	0	0	R. Crockett	1	0	1	0-0	0-0	0	0	0
D. Gordon	5	0	5	1-8	1-0	4	0	0	T. Pryce	1	0	1	1-0	0-0	0	0	0
B. Romanowski	3	1	4	0-0	0-0	0	0	0	A. Williams	1	0	1	0-0	0-0	0	0	0
K. Traylor	3	1	4	0-0	0-0	1	0	0	H. Hasselbach	0	1	1	0-0	0-0	0	0	0
N. Smith	2	1	3	0-0	0-0	1	0	0	K. Burns	0	0	0	0-0	0-0	0	0	0
G. Cadrez	2	0	2	0-0	0-0	0	0	0	D. Johnson	0	0	0	0-0	0-0	1	0	0
M. Tanuvasa	1	1	2	1-8	0-0	0	0	0	M. Lodish	0	0	0	0-0	0-0	0	0	0
S. Atwater	0	2	2	0-0	0-0	2	0	0	T. McKver	0	0	0	0-0	0-0	0	0	0
A. Aldridge	1	0	1	0-0	0-0	0	1	0	T. Veland	0	0	0	0-0	0-0	0	0	0
T. Braxton	1	0	1	0-0	0-0	0	0	0	TEAM TOTALS	25	9	34	3-16	1-0	9	1	0

FB 29 A. Craver





ksonville 30. Denver 27

Saturday, Jan. 4, 1997 • 2:05 p.m. MST • Mile High Stadium • Denver

WEATHER: Sunny, 46°, Wind NW 15 mph • ATTENDANCE: 75,678 • TIME: 3:02

1996 AFC Divisional Playoff Game

The Denver Broncos' most successful season since 1991 came to a surprising end at the hands of the Jacksonville Jaguars with a 30-27 loss in an AFC Divisional Playoff Game in front of 75,678 stunned fans at Mile High Stadium.

The loss was Denver's first of the season at home and only its second ever at home in the postseason.

The contest began on a promising note for the Broncos as they scored on two of their first three possessions to take a 12-O lead into the second quarter, First, Vaughn Hebron scored his first-ever postseason touchdown on a 1-vard plunge on fourth down. During that drive. Terrell Davis set a franchise record for the longest postseason run with a 47-vard scamper. On Denver's next possession. Shannon Sharpe hauled in an 18vard touchdown from John Elway to produce the 12-point lead.

The Jaquars proceeded to score on five unanswered possessions (three field goals and two touchdowns) to take a 23-12 lead at the 10:51 mark of the fourth guarter.

The Broncos responded with a 9-play, 57-yard drive that was capped by a 2-yard touchdown run by Davis, who then tacked on the two-point conversion himself to cut the deficit to 3, 23-20. But then Mark Brunell connected with Jimmy Smith for a touchdown on a critical third-and-5 play at the Broncos' 16-yard line with 3:39 remaining in the game to restore a 10-point advantage.

The Broncos again pulled to within three points when Elway found Ed McCaffrey in the end zone for a 15-vard touchdown with 1:50 left, but Denver's magic ran out as the Jaguars held on for the 30-27 win.

During the contest. Elway, who played in his franchiserecord 15th postseason game, passed Terry Bradshaw for fourth place on the all-time NFL postseason list for pass attempts. He finished the day with 226 yards on 25-of-38 passing with two touchdowns. Davis gained 91 yards on the ground with one touchdown and safety Tyrone Braxton led the Broncos with 11 tackles on defense, but those efforts were not enough to overcome Jacksonville's onslaught.

Natrone Means, who led Jacksonville's 203-yard rushing attack, totaled 140 yards on 21 carries (6.7 avg.). Brunell added 44 more vards on seven rushes and completed 18-of-29 (62.1%) passes for 245 yards with two touchdowns for the Jaguars, who posted 443 yards of total offense.

Referee — Red Cashion (43); Umpire — Art Demmas (78); Line Judge — Byron Boston (18): Side Judge — Laird Hayes (125): Head Linesman — Sid Semon (109): Back Judge — Tim Millis (80): Field Judge — John Robison (46).

UEEE	MCE		DEFEN	ICE.	
UFFE	NOE		DELEI	ISE	
WR	83	A. Miller	LE	90	D. Williams
LT	65	G. Zimmerman	LT	97	M. Lodish
LG	69	M. Schlereth	RT	95	M. Perry
C	CC	T Molon	DE	04	A Milliama

DENVER BRONCOS

C 66 T. Nalen RE 91 A. Williams RG 75 B. Habib WLB 51 J. Mobley RT 76 B. Thompson MLB 57 A. Aldridge TE 84 S. Sharpe SLB 53 B. Romanowski LCB 39 R. Crockett WR 87 E. McCaffrey QB 7 J. Elway RCB 48 L. Washington HB 30 T. Davis FS 27 S. Atwater

SS 34 T. Braxton

BRONCOS SUBSTITUTIONS: K 1 J. Elam, P 16 T. Rouen, CB 20 T James, CB 21 R. Hilliard, RB 22 V. Hebron, CB 25 D. Johnson, S 31 R. Jones, S 37 T. Hauck, RB 38 R. Rivers, LB 56 K. Burns, LB 59 G. Cadrez, T 70 J. Brown, DT 79 J. Geathers, WR 80 R. Smith, WR 82 F Jeffers, TE 86 B. Chamberlain, WR 88 M. Sherrard, TE 89 D. Carswell, DE 94 J. Robinson, DE 96 H. Hasselbach, DT 98 M. Tanuvasa. DID NOT PLAY: QB 8 J. Lewis, G 63 D. Diaz-Infante. INACTIVE: QB 11 T. Rubley, FB 42 D. Smith, LB 54 B. Hager, G 64 R. Tamm, DT 67 M. Campbell, T/G 68 R. McElroy, DT 72 E. Jones, WR 81 T. Kinchen.

OFFE	NSE		DEFEN	ISE-	
		J. Smith			J. Lageman
LT	71	T. Boselli	LT	92	D. Davey
LG	62	B. Coleman	RT	64	J. Jurkovic
C	79	D. Widell	RE	96	C. Simmons
RG	76	R. Tylski	SLB	51	K. Hardy
RT	72	L. Searcy	MLB	55	T. McManus
TE	86	D. Brown	WLB	50	E. Robinson
WR	87	K. McCardell	LCB	21	A. Beasley
QB	8	M. Brunell	RCB	25	M. Washington
RB	20	N. Means	SS	28	D. Hall
FB	35	L. Maston	FS	37	C. Hudson

JAGUARS SUBSTITUTIONS: K 1 M. Hollis, P 4 B. Barker, CB 22 B. Brooks, RB 23 R. Jordan, FS 30 D. Studstill, RB 33 J. Stewart, CB 40 R. Massey, CB 42 R. Bell, FS 45 T. Davis, LB 52 B. Boyer, LB 57 J. Kopp, C 63 M. Cheever, G 73 B. DeMarco, WR 80 W. Jackson, TE 82 P. Mitchell, WR 84 R. Barlow, TE 85 R. Griffith, WR 88 K. Bullard, DE 90 T. Brackens, DE 91 P. Frase, DT 94 K. Pritchett. DID NOT PLAY: QB 11 R. Johnson, C/T 87 J. Novak. INACTIVE: QB 5 T. Philcox, LB 54 T. Hallock, C/G 66 G. Huntington, T 74 J. Herndon, FB 81 C. Griffin, WR 89 C. Marsh, DE 93 E. Logan, DE 98 J. White.

		1	2	3	4	OT	TOTAL	FIELD GOALS (made () & missed)
VISITOR	Jacksonville Jaguars	0	13	7	10	_	30	M. Hollis (46) (42) (22)
HOME	Denver Broncos	12	0	0	15	_	27	

HOME	Denver E	Broncos	12	0	0	15	_	27			
Team		Clock Time	PLAY DE	ESCRIPTION	l (Extra l	Point) (Dri	ve Info)			SCC Visitor	
BRONC	COS 1	6:22	V. Hebro	n 1 yd. run	(No goo	d, blocked) (6-50, 2:5	3)		0	6
BRONC	OS 1	0:33	S. Sharp	e 18 yd. pa	ss from	J. Elway (2	-pt. Att. Fail	ed) (7-6	4, 3:52)	0	12
JAGUA	RS 2	11:15	M. Hollis	s 46 yd. Fiel	ld Goal (10-50, 4:18	3)	, ,	,	3	12
JAGUA	RS 2	2:58	N. Mean	s 8 yd. run	(M. Holli	is, kick) (1	0-80, 5:21)			10	12
JAGUA	RS 2	0:10	M. Hollis	s 42 yd. Fiel	ld Goal (5-65, 0:47)				13	12
JAGUA	RS 3	8:51	K. McCa	rdell 31 yd.	pass fro	m M. Brun	ell (M. Holli	s, kick) ((7-75, 3:18)	20	12
JAGUA	RS 4	10:51	M. Hollis	s 22 yd. Fiel	ld Goal (17-88, 8:32	2)			23	12
BRONC	COS 4	7:37	T. Davis	2 yd. run (1	T. Davis,	run) (9-57	, 3:14)			23	20
JAGUA	RS 4	3:39	J. Smith	16 yd. pas	s from N	1. Brunell (M. Hollis, ki	ck) (9-74	4, 3:58)	30	20
BRONC	COS 4	1:50	E. McCa	ffrey 15 yd.	pass fro	m J. Elway	(J. Elam, k	ick) (8-8	0, 1:49)	30	27
BRONC	COS 4	1:50	E. McCa	ffrey 15 yd.	pass fro	ım J. Elway	/ (J. Elam, k	ick) (8-8	10, 1:49)	30	



						FIN	AL IN	IDIVID	JAL STATISTICS	;							
		Jack	sonv	ille Ja	guars							Denv	er Bro	icos			
RUSHING		ATT		YDS	AVO		LG	TD	RUSHING		ATT		YDS	AVG	L		TD
N. Means		21		140	6.		21	1	T. Davis		14		91	6.5		7	1
M. Brunell		7		44	6.3		29	0	J. Elway		5		30	6.0		9	0
J. Stewart		8		19	2.4		5	0	V. Hebron		2		5	2.5		4	1
TOTAL		36		203	5.0	ì	29	1	TOTAL		21		126	6.0	4	7	2
				TKI	-,								TK				
PASSING	ATT	CMP	YDS				IN	Rtg.	PASSING	ATT	CMP	YD	-	D TD	LG	IN	Rtg.
M. Brunell	29	18	245				0	112.0	J. Elway	38	25	22		/1 2	18	0	99.2
TOTAL	29	18	245	5 2,	/5 2	44	0	112.0	TOTAL	38	25	22	26 1	/1 2	18	0	99.2
PASS RECEIVING			NO	YE	-	AVG	LG	TD	PASS RECEIVING			- 1		YDS	AVG	LG	TD
K. McCardell			5		59	11.8	31	1	T. Davis				7	24	3.4	6	0
N. Means			4		46	11.5	29	0	A. Miller				5	67	13.4	18	0
J. Smith			3		71	23.7	44	1	E. McCaffrey				5	54	10.8	15	
W. Jackson			3	,	35	11.7	19	0	A. Craver				3	17	5.7	7	
P. Mitchell			2		9	4.5	8	0	S. Sharpe				2	31	15.5	18	
J. Stewart			- 1		25	25.0	25	0	D. Carswell R. Smith				2	18 15	9.0 15.0	10 15	0
TOTAL			18	2	45	13.6	44	2	TOTAL				25	226	9.0	18	2
INTERCEPTIONS			10	YDS		VG	LG	TD	INTERCEPTIONS		-	NO	YDS	AV		LG	TD
TOTAL		r	0	0		vu).0	_	0	TOTAL		'	0	0	0.	-	_	0
PUNTING	NO	YD	S	AVG	NET	ТВ	IN20	LG	PUNTING	NO)	YDS	AVG	NET	ТВ	IN20	LG
B. Barker	3	11	9	39.7	35.7	0	0	49	T. Rouen		5	213	42.6	38.0) 1	3	52
TOTAL	3	11	9	39.7	35.7	0	0	49	TOTAL		5	213	42.6	38.0	1	3	52
PUNT RETURNS		NO	YD	S	AVG	FC	LG	TD	PUNT RETURNS		N	10	YDS	AVG	FC	LG	TD
C. Hudson		1		3	3.0	2	3	0	R. Smith			2	12	6.0	0	6	0
(DOWNED)		1		0	0.0	0	_	0	(OUT OF BOUNDS	5)		1	0	0.0	0	_	0
(TOUCHBACK)		1		0	0.0	0	_	0				_					
RETURNS		1		3	3.0	2	3	0	RETURNS			2	12	6.0	0	6	0
KICKOFF RETURN	IS	N	-	YDS	AVG	FC	LG	TD	KICKOFF RETURN	IS	- 1	NO	YDS	AVG	FC	LG	
B. Brooks			4	75	18.8	0	29	0	V. Hebron			3	85	28.3	0	38	
									B. Chamberlain			1	15	15.0	0	15	
									K. Burns			1	14	14.0	0	14	
									P. Jeffers			1	9	9.0	0	9	
			4	75	18.8	0	29	0	(TOUCHBACK) RETURNS			1	0 123	0.0 20.5	0 n	38	
RETURNS			•	,,,			-5				_	·	123			30	Out
RETURNS	1010	Own			n.												
Jacksonville Jagu		Own Bec	Vde	TD	O _I		e TN	Out	Denver Broncos	m Ine	Own	Vde	TD	Op EE Bo		, TN	
Jacksonville Jagu	Lost		Yds O	TD	FF Re			Bnds 0		m Los	Rec.	Yds 0	TD	FF Re	c. Yd:	s TD	Bnds

FINAL TEAM STATISTICS											
	JAGUARS	BRONCOS		JAGUARS	BRONCOS						
TOTAL FIRST DOWNS	22	21	FGs – PATs Had Blocked	0-0	0-1						
By Rushing	9	7	TOTAL RETURN YARDAGE (Not Including Kickoffs)	3	12						
By Passing	11	13	No. and Yards Punt Returns	1-3	2-12						
By Penalty	2	1	No. and Yards Kickoff Returns	4-75	6-123						
THIRD DOWN EFFICIENCY	8-15-53%	6-12-50%	No. and Yards Interception Returns	0-0	0-0						
FOURTH DOWN EFFICIENCY	0-0-0%	1-1-100%	PENALTIES Number and Yards	3-18	8-64						
TOTAL NET YARDS	443	351	FUMBLES Number and Lost	0-0	1-0						
Total Offensive Plays (inc. times thrown passing)	67	60	TOUCHDOWNS	3	4						
Average gain per offensive play	6.6	5.9	Rushing	1	2						
NET YARDS RUSHING	203	126	Passing	2	2						
Total Rushing Plays	36	21	EXTRA POINTS Made-Attempts	3-3	2-4						
Average gain per rushing play	5.6	6.0	Kicking Made-Attempts	3-3	1-2						
NET YARDS PASSING	240	225	Rushing Made-Attempts	0-0	1-1						
Times thrown – yards lost attempting to pass	2-5	1-1	Passing Made-Attempts	0-0	0-1						
Gross yards passing	245	226	FIELD GOALS Made-Attempts	3-3	0-0						
PASS ATTEMPTS-COMPLETIONS-HAD INTERCEPTED	29-18-0	38-25-0	SAFETIES	0	0						
Average gain per pass play (inc. # thrown passing)	7.7	5.8	FINAL SCORE	30	27						
KICKOFFS Number-In End Zone-Touchbacks	7-1-1	5-2-0	TIME OF POSSESSION	32:24	27:36						
PUNTS Number and Average	3-39.7	5-42.6									
Had Blocked	0	0									

						BRON	cos	DEFEN	ISIVE STATIST	ICS							
						(bas	ed on u	ınofficia	l press box statistic	s)							
PLAYER	UT	Α	TT	S-YDS	I-YDS	PD	FF	FR	PLAYER	UT	Α	TT	S-YDS	I-YDS	PD	FF	FR
T. Braxton	10	1	11	0-0	0-0	0	0	0	M. Lodish	2	0	2	0-0	0-0	0	0	0
J. Mobley	6	2	8	0-0	0-0	1	0	0	B. Romanowski	2	0	2	0-0	0-0	0	0	0
S. Atwater	6	0	6	0-0	0-0	0	0	0	H. Hasselbach	1	0	1	0-0	0-0	0	0	0
A. Aldridge	5	1	6	1-4	0-0	1	0	0	R. Hilliard	1	0	1	0-0	0-0	0	0	0
M. Perry	4	1	5	0-0	0-0	0	0	0	M. Tanuvasa	1	0	1	0-0	0-0	0	0	0
D. Williams	2	2	4	1-1	0-0	1	0	0	A. Williams	1	0	1	0-0	0-0	2	0	0
R. Crockett	2	0	2	0-0	0-0	1	0	0	K. Burns	0	0	0	0-0	0-0	0	0	0
T. Hauck	2	0	2	0-0	0-0	0	0	0	TEAM TOTALS	47	7	54	2-5	0-0	6	0	0
T. James	2	0	2	0-0	0-0	0	0	0	1								



Sunday, Jan. 9, 1994 • 1 p.m. PST • Los Angeles Coliseum • Los Angeles

WEATHER: Sunny, 76°, Wind 0 mph • ATTENDANCE: 65,314 • TIME: 3:36

1993 AFC Wild Card Game

Facing the Los Angeles Raiders for the second time in as many weeks, the Denver Broncos saw the Raiders pull away from a 21-21 halftime tie en route to a 42-24 win in an AFC Wild Card Game in front of 65.314 fans at the Los Angeles Coliseum.

Denver quarterback John Elway completed 29-of-47 passes (61.7%) for 302 yards with three touchdowns and one intercention while tight end Shannon Sharpe hauled in a game-high 13 receptions for 156 yards (12.0 avg.) with one touchdown.

The Raiders struck first on a 7-play, 80-yard drive that was capped with a 9-yard touchdown pass from guarterback Jeff Hostetler to tight end Ethan Horton at 9:17 of the first guarter.

Elway and the Broncos responded with a scoring drive of their own, going 65 yards in seven plays with Elway finding Sharpe for a 23-vard touchdown. The Raiders bounced back with a 65yard touchdown pass to wide receiver Tim Brown to take a 14-7 lead at 2:25 of the first quarter. The Broncos responded by driving 80 yards in 12 plays, setting up a 16-yard touchdown toss from Elway to tight end Reggie Johnson to tie the score. Hostetler continued to be red hot on the Raiders' next possession, throwing a 54-yard touchdown pass to wide receiver James Jett for a 21-14 lead at 7:28 of the second guarter.

On the Broncos' final drive of the half, the offense chewed up nearly seven minutes and went 77 yards to tie the score at 21 on wide receiver Derek Russell's 6-yard touchdown reception. Elway showed his ability to create plays for the offense, completing passes to six different receivers and taking off on two rushes of his own during the drive.

The two teams combined for nearly 500 yards of total offense by halftime, but only the Raiders continued that pace in the second half. After receiving the opening kickoff, the Broncos failed to move the ball on their first three possessions, giving the Raiders great field position after three punts that averaged 30 yards. The Raiders took advantage of the field position, converting two of those possessions into touchdowns on drives of three and five plays, respectively, to take a commanding 35-21 lead at 4:27 of the third quarter.

The Broncos made a dent in the score at the beginning of the fourth period on a 33-yard field goal by Jason Elam at 12:36. The Raiders responded to that with a 10-play, 76-yard drive that was capped by Napoleon McCallum's third touchdown of the game from one yard out at 6:43 to mark the final points scored on the afternoon.

Referee — Bob McElwee (95); Umpire — Al Conway (27); Line Judge — Tom Barnes (55); Side Judge — Don Wedge (28); Head Linesman — Aaron Pointer (79): Back Judge — Bill Lovett (98): Field Judge — Don Hakes (96).

DENVER BRONCOS **DEFENSE** OFFENSE

WR	88	J. Evans	LE	99	S. Dronett
LT	65	G. Zimmerman	NT	71	G. Kragen
LG	79	D. Widell	RE	91	W. Oshodin
C	72	K. Kartz	LOLB	51	M. Croel
RG	75	B. Habib	LILB	77	K. Mecklenburg
RT	68	R. Freeman	MLB	57	D. Wyman
TE	89	R. Johnson	ROLB	73	S. Fletcher
WR	87	C. Tillman	LCB	34	T. Braxton
QB	7	J. Elway	RCB	23	R. Bradford
RB	39	R. Delpino	SS	49	D. Smith
TE	84	S Sharpe	FS	27	S Atwater

BRONCOS SUBSTITUTIONS: K 1 J. Elam, QB 8 T. Maddox, P 16 T. Rouen, CB 21 L. Lang, RB 22 G. Milburn, S 31 R. Jones, CB 36 F. Robinson, FB 37 A. Lynn, RB 38 R. Rivers, S 40 D. Hall. WR 42 K. Taylor, CB 47 D. Pool, LB 54 M. Donahue, LB 58 F. Alexander, LB 59 F. Lucas, G 64 J. Melander, G 76 K. Scrafford, T 78 D. Maggs, WR 80 F. Kimbrough, WR 85 D. Russell, WR 86 A. Marshall, DE 94 J. Robinson, DT 97 D. Drozdov. INACTIVE: 3QB 12 S. Moore, CB 29 C. Dimry, LB 52 J. Mills, C 61 B. Meeks, WR 81 B. Rose, WR 83 M. Bonner, DE 90 D. Williams, DT 95 A. Taylor.

NSE		DEFEN	ISE-	
89	A. Wright	LE	75	H. Long
71	G. Perry	LT	91	C. McGlockton
76	S. Wisniewski	RT	74	N. Harrison
72	D. Mosebar	RE	93	G. Townsend
65	M. Montoya	LLB	51	A. Wallace
68	B. Wilkerson	MLB	57	J. Kelly
88	E. Horton	RLB	99	W. Moss
81	T. Brown	LCB	36	T. McDaniel
15	J. Hostetler	RCB	48	L. Washington
41	N. McCallum	SS	20	D. Hoskins
21	R. Montgomery	FS	33	E. Anderson
	89 71 76 72 65 68 88 81 15 41	15 J. Hostetler 41 N. McCallum	89 A. Wright LE 71 G. Perry LT 76 S. Wisniewski RT 72 D. Mosebar RE 65 M. Montoya LLB 68 B. Wilkerson MLB 88 E. Horton RLB 81 T. Brown LCB 15 J. Hostetler RCB 41 N. McCallum SS	89 A. Wright LE 75 71 G. Perry LT 91 76 S. Wisniewski RT 74 72 D. Mosebar RE 93 65 M. Montoya LLB 51 68 B. Wilkerson MLB 57 88 E. Horton RLB 99 81 T. Brown LCB 36 15 J. Hostetler RCB 48 41 N. McCallum SS 20

RAIDERS SUBSTITUTIONS: P 7 J. Gossett, K 18 J. Jaeger, RB 23 R. Jordan, S 25 D. Land, S 31 R. Dixon, RB 35 S. Smith, RB 38 N. Bell, RB 39 K. Smith, LB 45 D. Fulcher, CB 46 T. Dorn, LB 52 M. Jones, LB 54 G. Biekert, DE 56 A. Bruce, G 64 T. Peat, C 67 D. Turk, G 77 R Stephens, WR 80 D. Hobbs, WR 82 J. Jett, WR 83 W. Gault, TE 84 J. Duff, DE 94 A. Smith, DT 97 W. Broughton. DID NOT PLAY: QB 11 V. Evans. INACTIVE: 3QB 12 B.J. Hobert, RB 28 G. Robinson, S 29 P Bates, CB 37 J. Trapp, T 78 G. Skrepenak, T 79 K. Lanier, WR 86 R. Ismail, DT 92 F. Collons.

		1	2	3	4	OT	TOTAL	FIELD GOA	LS (made ()	& missed)
VISITOR	Denver Broncos	7	14	0	3	_	24	J. Elam	(33)	
HOME	Los Angeles Raiders	14	7	14	7	_	42			

Team		Clock Time	PLAY DESCRIPTION (Extra Point) (Drive Info)	SCC Visitor	RE Home
RAIDERS	1	9:17	E. Horton 9 yd. pass from J. Hostetler (J. Jaeger, kick) (7-80, 3:18)	0	7
BRONCOS	1	6:12	S. Sharpe 23 yd. pass from J. Elway (J. Elam, kick) (7-65, 3:05)	7	7
RAIDERS	1	2:25	T. Brown 65 yd. pass from J. Hostetler (J. Jaeger, kick) (6-78, 3:47)	7	14
BRONCOS	2	10:06	R. Johnson 16 yd. pass from J. Elway (J. Elam, kick) (12-80, 7:19)	14	14
RAIDERS	2	7:28	J. Jett 54 yd. pass from J. Hostetler (J. Jaeger, kick) (5-84, 2:38)	14	21
BRONCOS	2	0:32	D. Russell 6 yd. pass from J. Elway (J. Elam, kick) (13-77, 6:56)	21	21
RAIDERS	3	8:08	N. McCallum 26 yd. run (J. Jaeger, kick) (3-35, 1:25)	21	28
RAIDERS	3	4:27	N. McCallum 2 yd. run (J. Jaeger, kick) (5-52, 2:31)	21	35
BRONCOS	4	12:36	J. Elam 33 yd. Field Goal (8-63, 2:32)	24	35
RAIDERS	4	6:43	N. McCallum 1 yd. run (J. Jaeger, kick) (10-76, 5:53)	24	42



							147	LK	_	Ca BRC	,,,,	.03							
							FIN <i>A</i>	AL IN	DIVID	UAL STATISTIC	CS								
		D	enve	r Bro	ncos								Los A	Angelo	es Rai	ders			
RUSHING		ATT		YDS	A۱	G		LG	TD	RUSHING		А	TΤ	YDS	3	AVG	L		TD
R. Delpino		9		32		.6		16	0	N. McCallum			13	81		6.2		6	3
J. Elway		5		23	4	.6		6	0	T. Montgomery			15	50)	3.3	1	5	0
R. Rivers		1		2	2	.0		2	0	J. Hostetler			4	5	5	1.3		4	0
T. Maddox		1		- 1	1	.0		1	0										
G. Milburn		2		-2	-1	.0		1	0										
TOTAL		18		56	3	.1		16	0	TOTAL			32	136	6	4.3	2	6	3
				Т	KD/										TKD/				
PASSING	ATT	CMP	YD	S	YD 1	D	LG	IN	Rta.	PASSING	AT	T CI	MP	YDS	YD	TD	LG	IN	Rtg.
J. Elway	47	29	30		1/5	3	25	1	92.7	J. Hostetler	1		13	294	2/3	3	65		150.8
T. Maddox	7	3		4	0/0	0	13	0	58.0	0.1100101101		•			2,0	•	00		.00.0
TOTAL	54	32	33		1/5	3	25	1	88.2	TOTAL	1	9	13	294	2/3	3	65	0	150.8
PASS RECEIVING			NO	. ,	YDS	AV	G	LG	TD	PASS RECEIVIN	ıc			NO	YI	19	AVG	LG	TD
S. Sharpe			13		156	12.		23	1	J. Jett	ıu			3	11		37.0	54	1
A. Marshall			5		69	13.		20	Ó	T. Brown				3		36	28.7	65	i
G. Milburn			5		8	1.	-	6	0	F. Horton				3		15	15.0	33	i
D. Russell			2		31	15.		25	1	T. Montgomery				3		+3 29	9.7	18	
C. Tillman			2		25	12.		16	0	A. Wright				ა 1		23	23.0	23	0
			2		25 19	9.		16	-	A. Wright				- 1		23	23.0	23	U
R. Johnson			1		13	13.		13	1 0										
K. Taylor			1																
R. Rivers					8	8.		8	0										
J. Evans			1		7	7.		7	0						_				_
TOTAL			32		336	10.	.5	25	3	TOTAL				13	2	94	22.6	65	3
INTERCEPTIONS			NO	YD	S	AVG		LG	TD	INTERCEPTION T. Dorn	S		NO 1		/DS	AV	-	LG 1	TD 0
TOTAL			0		0	0.0		_	0	TOTAL			1		1	1.		1	0
PUNTING	NO	YE	S	AVG	NE	Т	ТВ	IN20	LG	PUNTING		NO	YD	S	AVG	NET	ТВ	IN20	LG
T. Rouen	4	13	35	33.8	28.	8	1	0	45	J. Gossett		4	17	70	42.5	33.0	0	1	50
TOTAL	4	13	35	33.8	28.	8	1	0	45	TOTAL		4	17	70	42.5	33.0	0	1	50
PUNT RETURNS		NO	ΥD)S	AVG	FC	;	LG	TD	PUNT RETURNS	S		NO	YDS		NG	FC	LG	TD
G. Milburn		3		38	12.7	0)	18	0	(DOWNED)			1	0		0.0	0	_	0
(DOWNED)		1		0	0.0	0		_	0	(OUT OF BOUN	DS)		2	0)	0.0	0	_	0
(5011125)				•	0.0		•		·	(TOUCHBACK)	50)		1	0		0.0	0	_	0
RETURNS		3	3	38	12.7	0)	18	0	RETURNS			0	Ö	1	0.0	Ō	_	Ō
KICKOFF RETURN	NS	1	10	YDS	AVG		FC	LG	TD	KICKOFF RETU	RNS		NO	Y	DS	AVG	FC	LG	TD
G. Milburn			6	85	14.2		0	21	0	W. Gault			4		55	13.8	0	20	0 (
(OUT OF BOUNDS	S)		1	0	0.0		0	_	0	(TOUCHBACK)			1		0	0.0	0	_	- 0
RETURNS	,		6	85	14.2		0	21	0	RETURNS			4		55	13.8	0	20	
Denver Broncos		Own			-)pp.			Out	L.A. Raiders		Ov	vn			Opp	0.		Out
FUMBLES Fun	n Lost	Rec.	Yds	TD	FF F		Yds	TD	Bnds	FUMBLES I	Fum I	Lost Re	ec. Y	ds T	D F	F Re		s TD	Bnds
J. Elwav 1		0	0	.0	0	0	0	.0	0	A. Smith	0	0	0			1	0 (
K. Kartz (1	0	0	0	0	0	0	0		•	•	•	-	-	•	- '		
T. Maddox		i	0	0	0	0	0	0	0										
	2 0	2	0	o	0	0	0	o	0	TOTAL	0	0	0	0	0	1	0 (0	0
	- 0	-	-	•	•	٠		<u> </u>		. O IAL	٠	٠	•	•	-	•	- '		

	F	INAL TEAN	I STATISTICS		
	BRONCOS	RAIDERS		BRONCOS	RAIDERS
TOTAL FIRST DOWNS	26	19	PUNTS Number and Average	4-33.8	4-42.5
By Rushing	4	6	Had Blocked	0	0
By Passing	18	10	FGs – PATs Had Blocked	0-0	0-0
By Penalty	4	3	TOTAL RETURN YARDAGE (Not Including Kickoffs)	38	1
THIRD DOWN EFFICIENCY	4-14-29%	5-9-56%	No. and Yards Punt Returns	3-38	0-0
FOURTH DOWN EFFICIENCY	2-4-50%	0-0-0%	No. and Yards Kickoff Returns	6-85	4-55
TOTAL NET YARDS	387	427	No. and Yards Interception Returns	0-0	1-1
Total Offensive Plays (inc. times thrown passing)	73	53	PENALTIES Number and Yards	10-97	17-130
Average gain per offensive play	5.3	8.1	FUMBLES Number and Lost	2-0	0-0
NET YARDS RUSHING	56	136	TOUCHDOWNS	3	6
Total Rushing Plays	18	32	Rushing	0	3
Average gain per rushing play	3.1	4.3	Passing	3	3
NET YARDS PASSING	331	291	EXTRA POINTS Made-Attempts	3-3	6-6
Times thrown - yards lost attempting to pass	1-5	2-3	FIELD GOALS Made-Attempts	1-1	0-0
Gross yards passing	336	294	SAFETIES	0	C
PASS ATTEMPTS-COMPLETIONS-HAD INTERCEPTED	54-32-1	19-13-0	FINAL SCORE	24	42
Average gain per pass play (inc. # thrown passing)	6.0	13.9	TIME OF POSSESSION	31:09	28:51
KICKOFFS Number-In End Zone-Touchbacks	5-1-1	7-0-0			

						(bas	ed on u	ınofficial	press box statistic	s)							
PLAYER	UT	Α	TT	S-YDS	I-YDS	PD	FF	FR	PLAYER	UT	Α	TT	S-YDS	I-YDS	PD	FF	FF
D. Smith	6	1	7	0-0	0-0	0	0	0	S. Fletcher	2	0	2	2-3	0-0	0	0	
D. Wyman	5	2	7	0-0	0-0	0	0	Ó	L. Lang	2	0	2	0-0	0-0	0	Ó	1
K. Mécklenburg	4	2	6	0-0	0-0	0	0	Ó	W. Oshodin	2	Ó	2	0-0	0-0	Ó	Ó	1
S. Atwater	5	0	5	0-0	0-0	0	0	Ó	D. Hall	1	1	2	0-0	0-0	0	Ó	1
R. Bradford	4	0	4	0-0	0-0	0	0	0	G. Kragen	2	0	2	0-0	0-0	0	0	(
T. Braxton	3	0	3	0-0	0-0	0	0	Ó	E. Alexander	0	1	1	0-0	0-0	Ó	Ó	1
M. Croel	3	0	3	0-0	0-0	1	0	Ó	TEAM TOTALS	39	9	48	2-3	0-0	1	Ó	
S. Dronett	2	ō	2	0-0	0-0	ò	ō	ō									





Sunday, Jan. 12, 1992 • 12:35 p.m. EST • Rich Stadium • Orchard Park, N.Y.

WEATHER: Sunny, 42°, Wind SSW 15 mph • ATTENDANCE: 80,272 • TIME: 2:59

1991 AFC Championship Game

The Broncos were denied their fifth AFC Championship, losing 10-7 to the Bills before 80,272 fans at Rich Stadium. Denver's defense shut down the high-powered Buffalo offense, limiting it to just 213 total yards and only 12 first downs, but the Broncos' offense failed to capitalize on several first-half opportunities.

Both teams struggled to find their offenses in the first two quarters, and the game was scoreless at halftime. Buffalo punted on its first two drives of the contest after a total net gain of negative two yards and had its third drive end when nose tackle Greg Kragen tipped and then intercepted a pass on the Buffalo 29. But Denver could not take advantage as David Treadwell's 47-yard field goal attempt sailed wide left. After the Broncos halted another Buffalo drive, Treadwell missed a 42-yard field goal attempt.

Once again, the Bills punted after failing to get a first down, and a 10-yard punt return by Vance Johnson set Denver up on the 50. On first down, quarterback John Elway threw a middle screen to running back Steve Sewell, who gained 26 yards to the Buffalo 24. The Broncos could move no closer than the 20, and Treadwell's 37-vard field goal attempt was wide right to end the last scoring threat of the first half.

The Bills' second drive of the third quarter began at their 20, and 11 plays later, they faced a third-and-7 on Denver's 26. Quarterback Jim Kelly's pass to James Lofton was intercepted by cornerback Tyrone Braxton and returned to the Denver 19. On second-and-10. Elway attempted another middle screen to Sewell, but linebacker Carlton Bailey picked off the pass and ran 11 yards for a touchdown and a 7-0 Buffalo lead.

The Broncos' first possession of the fourth guarter began with Gary Kubiak at quarterback after Elway left the game with an injured thigh muscle. Kubiak drove Denver from its 21 to the Buffalo 23, but the Broncos failed to convert a fourth-down attempt. The Bills then drove 50 yards in nine plays to score on a 44-yard field goal by Scott Norwood. Now down 10-0, Kubiak engineered a frantic drive in which Denver covered 85 yards in eight plays, and he scored on a 3-yard quarterback draw to pull Denver within 3 points, 10-7, with less than two minutes to play.

The ensuing onside kickoff was recovered by the Broncos' Steve Atwater, and Denver began its last-chance drive on its 49 with 1:43 left on the clock and two timeouts. On first down, Kubiak hit Sewell for seven yards, but cornerback Kirby Jackson stripped the ball away and recovered it on the Buffalo 44. The Broncos' defense forced the Bills to punt, but Denver could only reach the 50 as time ran out.

Referee — Dale Hamer (104); Umpire — Al Conway (27); Line Judge — Bill Reynolds (53); Side Judge — Doug Toole (4); Head Linesman — Sid Semon (109); Back Judge — Al Jury (106); Field Judge — Don Hakes (96).

DENVER BRONCOS

OFFE	MOE		- DEFEN	ee.	
UFFE	NOE		DELEIN	9E	
WR	83	M. Young	LE	91	W. Powers
LT	62	J. Davidson	NT	71	G. Kragen
LG	63	S. Farrell	RE	90	R. Holmes
C	79	Da. Widell	LOLB	73	S. Fletcher
RG	67	Do. Widell	LILB	56	M. Brooks
RT	76	K. Lanier	RILB	77	K. Mecklenburg
WR	81	S. Sharpe	ROLB	51	M. Croel
WR	85	D. Russell	LCB	34	T. Braxton
QB	7	J. Elway	RCB	24	W. Henderson
RB	28	G. Green	SS	49	D. Smith
WR	82	V. Johnson	FS	27	S. Atwater

BRONCOS SUBSTITUTIONS: P 2 M. Horan, QB 8 G. Kubiak, K 9 D. Treadwell, CB 21 L. Lang, S 22 A. Montgomery, CB 29 C. Dimry, RB 30 S. Sewell, RB 38 R. Rivers, RB 41 G. Lewis, S 48 R. Robbins, LB 54 K. Traylor, LB 59 T. Lucas, T/C 60 N. Subis, G 68 C. Ker, DE 70 B. Sochia, C 72 K. Kartz, T 74 H. Salem, WR 80 M. Jackson, WR 84 R. Nattiel, TE 88 C. Kay, DE 96 K. Walker. DID NOT PLAY: LB 52 J. Mills, TE 89 R. Johnson. INACTIVE: 3QB 12 S. Moore, RB 26 B. Humphrey.

BUFFALO BILLS

OFFE	MCE		DEFEN	ICE.	
UFFE	NOE		DELEI	IOE	
WR	80	J. Lofton	LE	96	L. Seals
LT	69	W. Wolford	NT	91	J. Wright
LG	51	J. Richter	RE	78	B. Smith
C	67	K. Hull	LOLB	97	C. Bennett
RG	59	M. Frerotte	LILB	58	S. Conlan
RT	75	H. Ballard	RILB	54	C. Bailey
TE	84	K. McKeller	ROLB	56	D. Talley
WR	83	A. Reed	LCB	47	K. Jackson
QB	12	J. Kelly	RCB	37	N. Odomes
RB	34	T. Thomas	SS	46	L. Smith
WR	82	D. Beebe	FS	38	M. Kelso

BILLS SUBSTITUTIONS: K 5 B. Daluiso, P 9 C. Mohr, K 11 S. Norwood, QB 14 F. Reich, S 20 H. Jones, RB 23 K. Davis, CB 27 C. Hicks, CB 31 J. Williams, RB 35 C. Gardner, SS 45 D. Drane, LB 50 R. Bentley, LB 53 M. Patton, C 63 A. Lingner, NT 73 M. Lodish, WR 85 A. Edwards, TE 87 B. Rolle, TE 88 P. Metzelaars, WR 89 S. Tasker, DE 90 P. Hansen, DE 94 M. Pike, LB 99 G. Garner, DID NOT PLAY: OL 64 M Brennan, T 79 J. Staysnicak. INACTIVE: 3QB 7 G. Gilbert, G/T 74 G. Parker.

TOTAL

				2	3	4	UI	IUIAL	FIELD GUALS ((maue () & mi	sseu)
VISITOR	Denver B	roncos	0	0	0	7	_	7	D. Treadwell	47WL 42WR 3	7WR
HOME	Buffalo B	ills	0	0	7	3	_	10	S. Norwood ((44)	
Team		Clock Time	PLAY DE	SCRIPTIO	N (Extra P	oint) (Drive	Info)				ORE Home
BILLS	3	9:32	C. Bailey	11 yd. ret	urn (S. No	rwood, kick)	(0-11,	0:11)		0	7
BILLS	4	10:42	S. Norwo	od 44 yd.	Field Goal	(9-50, 3:57)				0	10
BRONCO	ns 1	13:17	G Kuhia	k 3 vd rur	(D Tread	well kick) (8	-85 2.	35)		7	10



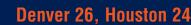
BRONCOS

				FII	IAL IN	DIVID	JAL STATISTICS								
	D	enver B	roncos							Buffa	alo Bil	ls			
RUSHING	ATT	YD		/G	LG	TD	RUSHING		ATT		DS	AVG	L	G	Т
G. Green	19			2.8	18	0	T. Thomas		26		72	2.8		9	
G. Kubiak	3			7.3	11	1	A. Reed		1		16	16.0		6	
J. Elway	4			2.5	7	0	J. Kelly		2		9	4.5	1	0	
S. Sewell	4			0.8	6	0	K. Davis		6		7	1.2		4	
V. Johnson	2			3.5	-1	0									
TOTAL	32	8	31 2	2.5	18	1	TOTAL		35	1	04	3.0		6	
			TKD/								TKI				
PASSING ATT	CMP	YDS		TD LG		Rtg.	PASSING	ATT	CMP	YDS		D T		IN	Rtg
J. Elway 21	11	121	3/24	0 26		49.9	J. Kelly	25	13	117	1,	/8 (25	2	31.
G. Kubiak 12	11	136	1/10	0 24		113.9									
TOTAL 33	22	257	4/34	0 26	1	77.5	TOTAL	25	13	117	1,	/8 (0 25	2	31.
PASS RECEIVING		NO	YDS	AVG	LG	TD	PASS RECEIVING			N	0 '	YDS	AVG	LG	TI
V. Johnson		8	104	13.0	24	0	K. McKeller				3	39	13.0	25	
S. Sewell		7	78	11.1	26	0	T. Thomas				3	15	5.0	8	
S. Sharpe		3	40	13.3	15	0	A. Reed				2	19	9.5	10	
M. Young		3	25	8.3	10	0	K. Davis				2	13	6.5	9	
R. Nattiel		1	10	10.0	10	0	P. Metzelaars				1	14	14.0	14	
							J. Lofton				1	11	11.0	11	
							D. Beebe				1	6	6.0	6	
TOTAL		22	257	11.7	26	0	TOTAL			1	3	117	9.0	25	-
INTERCEPTIONS	ı	10	YDS	AVG	LG	TD	INTERCEPTIONS		1	NO	YDS	A	VG	LG	TI
G. Kragen		1	0	0.0	0	0	C. Bailey			1	11	11	1.0	11	
T. Braxton		1	5	5.0	5	0									
TOTAL		2	5	2.5	5	0	TOTAL			1	11	11	1.0	11	
PUNTING NO			VG NI		IN20	LG	PUNTING	NO) '	YDS	AVG	NE	т тв	IN20	
	6 26		3.7 40			76	C. Mohr	8		304	38.0	31.		0	
TOTAL	6 26	2 43	3.7 40	.3 1	4	76	TOTAL	8		304	38.0	31.	0 1	0	4
PUNT RETURNS	NO	YDS	AVG	FC	LG	TD	PUNT RETURNS		N	10 YI	DS	AVG	FC	LG	T
V. Johnson	3	36	12.0	3	13	0	C. Hicks			0	0	0.0	1	_	
(DOWNED)	1	0	0.0	0	_	0	(OUT OF BOUNDS	i)		1	0	0.0	0	_	
(TOUCHBACK)	1	0	0.0	0	_	0	(DOWNED)			3	0	0.0	0	_	
							(TOUCHBACK)			1	0	0.0	0	_	
RETURNS	3	36	12.0	3	13	0	RETURNS			0	0	0.0	1	_	
		O YD			LG	TD	KICKOFF RETURN	IS		NO	YDS	AVG		LG	
KICKOFF RETURNS	N			0	18	0	A. Edwards			1	24	24.0	0 (24	
A. Montgomery	-	2 3				0									
A. Montgomery	-		4 17.0 5 15.0	0	15	0								24	
A. Montgomery D. Russell	-	ī ī			15 18	0	RETURNS			1	24	24.0	0		
A. Montgomery D. Russell RETURNS	-	ī ī	5 15.0 9 16. 3				RETURNS Buffalo Bills		Own	1	24) U pp.		0ι
A. Montgomery D. Russell RETURNS Denver Broncos	Own	ī ī	5 15.0 9 16. 3	Орр.	18	Ō	Buffalo Bills	m Lost		1 Yds	24 TD		pp.		
A. Montgomery D. Russell RETURNS Denver Broncos FUMBLES Fum Los	Own t Rec.	1 1 3 4 Yds T	5 15.0 9 16. 3	Opp. Rec. Yo	18	0 Out	Buffalo Bills	m Lost	Rec.	-		01	pp. ec. Yd		Bnd
A. Montgomery D. Russell RETURNS Denver Broncos FUMBLES Fum Los J. Elway 1 (Own t Rec.	1 1 3 4 Yds T	5 15.0 9 16.3 D FF	Opp. Rec. Yo	18	Out Bnds	Buffalo Bills FUMBLES Fu		Rec.	Yds	TD	O _I	pp. ec. Yd	s TD	Bnd
A. Montgomery D. Russell RETURNS Denver Broncos FUMBLES Fum Los J. Elway 1 (S. Sewell 2	Own t Rec.	1 1 3 4 Yds Ti -5 0	5 15.0 9 16.3 D FF 0	Opp. Rec. Yo	18 Is TD 0 0	Out Bnds	Buffalo Bills FUMBLES Full L. Smith	0 0	Rec.	Yds 0	TD 0	O _I FF R	pp. ec. Yd	s TD	Bnd
A. Montgomery D. Russell RETURNS Denver Broncos FUMBLES Fum Los J. Elway 1 0 S. Sewell 2 V. Johnson 1	Own t Rec.	1 1 3 4 Yds T	5 15.0 9 16.3 D FF 0 0 0 0 0	Opp. Rec. You	18 is TD 0 0 0 0	Out Bnds 0	Buffalo Bills FUMBLES Full L. Smith	0 0	Rec.	Yds 0	TD 0	O _I FF R	pp. ec. Yd	s TD	Bnd
A. Montgomery D. Russell RETURNS Denver Broncos FUMBLES Fum Los J. Elway 1 0 S. Sewell 2 V. Johnson 1	Own t Rec.) 1 1	1 1 1 3 4 Yds Ti -5 0 0 0 0	5 15.0 9 16.3 D FF 0 0 0 0 0 0 0 0 0	Opp. Rec. You O O O O O	18 is TD 0 0 0 0 0 0	Out Bnds 0 0	Buffalo Bills FUMBLES Full L. Smith	0 0	Rec . 0 0	Yds 0	TD 0	O _I FF R	pp. ec. Yd 0 1	s TD	

	F	INAL TEAM	STATISTICS		
	BRONCOS	BILLS		BRONCOS	BILLS
TOTAL FIRST DOWNS	20	12	PUNTS Number and Average	6-43.7	8-38
By Rushing	6	5	Had Blocked	0	0
By Passing	13	5	FGs – PATs Had Blocked	0-0	0-0
By Penalty	1	2	TOTAL RETURN YARDAGE (Not Including Kickoffs)	41	11
THIRD DOWN EFFICIENCY	3-14-21%	4-15-27%	No. and Yards Punt Returns	3-36	0-0
FOURTH DOWN EFFICIENCY	0-1-0%	0-0-0%	No. and Yards Kickoff Returns	3-49	1-24
TOTAL NET YARDS	304	213	No. and Yards Interception Returns	2-5	1-11
Total Offensive Plays (inc. times thrown passing)	69	61	PENALTIES Number and Yards	4-20	6-35
Average gain per offensive play	4.4	3.5	FUMBLES Number and Lost	4-1	0-0
NET YARDS RUSHING	81	104	TOUCHDOWNS	1	1
Total Rushing Plays	32	35	Rushing	1	0
Average gain per rushing play	2.5	3.0	Passing	0	0
NET YARDS PASSING	223	109	Returns	0	1
Times thrown – yards lost attempting to pass	4-34	1-8	EXTRA POINTS Made-Attempts	1-1	1-1
Gross yards passing	257	117	FIELD GOALS Made-Attempts	0-3	1-1
PASS ATTEMPTS-COMPLETIONS-HAD INTERCEPTED	33-22-1	25-13-2	SAFETIES	0	0
Average gain per pass play (inc. # thrown passing)	6.0	4.2	FINAL SCORE	7	10
KICKOFFS Number-In End Zone-Touchbacks	2-0-0	3-1-0	TIME OF POSSESSION	34:53	25:07

						BRON	COS	DEFE	ISIVE S	STATIST	ICS							
						(bas	ed on u	ınofficia	press bo	x statistics	;)							
PLAYER	UT	Α	TT	S-YDS	I-YDS	PD	FF	FR	PLAYE	R	UT	Α	TT	S-YDS	I-YDS	PD	FF	FR
S. Fletcher	6	1	7	1-8	0-0	0	0	0	T. Braz	cton	2	0	2	0-0	1-5	1	0	0
M. Brooks	5	2	7	0-0	0-0	0	0	0	C. Din	nry	1	1	2	0-0	0-0	0	0	0
G. Kragen	6	0	6	0-0	1-0	2	0	0	B. Soc	hia	1	1	2	0-0	0-0	0	0	0
K. Mecklenburg	6	0	6	0-0	0-0	0	0	0	M. Cro	oel	1	0	1	0-0	0-0	0	0	0
S. Atwater	4	2	6	0-0	0-0	1	0	0	A. Mo	ntgomery	1	0	1	0-0	0-0	0	0	0
W. Powers	4	2	6	0-0	0-0	0	0	0	R. Rol	bins	1	0	1	0-0	0-0	0	0	0
D. Smith	4	0	4	0-0	0-0	0	0	0	W. He	nderson	0	0	0	0-0	0-0	1	0	0
R. Holmes	3	0	3	0-0	0-0	0	0	0	TEAM	TOTALS	45	9	54	1-8	2-5	4	0	0





Saturday, Jan. 4, 1992 • 2 p.m. MST • Mile High Stadium • Denver

WEATHER: Sunny, 36°, Wind W 14 mph • ATTENDANCE: 75,301 • TIME: 3:09

1991 AFC Divisional Playoff Game

The Denver Broncos advanced to their fourth AFC Championship Game in six years after defeating the Houston Oilers 26-24 in front of 75.301 fans at Mile High Stadium.

Houston guarterback Warren Moon drove his team 70 yards in four plays for a touchdown to put the Oilers up 7-0 with only 1:46 gone in the game. After a Denver punt, Moon again drove the Oilers down the field and threw his second touchdown pass, this one for nine yards to wide receiver Drew Hill for a 14-0 lead.

The Broncos started their next possession on their 35-yard line and covered 65 yards in eight plays to score on a 10-yard pass from quarterback John Elway to wide receiver Vance Johnson, but a fumbled snap on the conversion attempt left the score 14-6. On the sixth play of the ensuing Oilers drive, Moon was intercepted by free safety Steve Atwater, but a roughing the passer call nullified the effort. Three plays later, Houston scored on a 6-yard pass from Moon to wide receiver Curtis Duncan.

The next Oilers possession ended when Atwater intercepted a pass and gave Denver the ball on its own 12 with 6:03 left in the half. In a drive that saw Elway complete all six passes for 64 yards and Steve Sewell complete one to Johnson for 10, the Broncos covered 88 vards in 12 plays to score on a 1-vard run by running back Greg Lewis, cutting the Houston lead to 21-13. After a missed Houston field goal attempt, the Broncos drove from their 20 to Houston's 31 and David Treadwell nailed a 49yard field goal, the longest in Denver postseason history. Now up by only five at 21-16, the Oilers reached the Broncos' 7-yard line on their next drive but had to settle for a 25-yard field goal.

The Broncos started on their 20-yard line for their next possession and converted a fourth-and-4 from the Houston 41 to keep the drive going. Lewis' 1-vard touchdown run cut Denver's deficit to one, 24-23, with seven minutes remaining.

With 2:07 left and on his 2-yard-line, Elway found wide receiver Michael Young for a 22-vard gain on first down, but three plays later the Broncos had a fourth-and-6 on the 28. Elway dropped back then scrambled left upfield and ran out of bounds a vard past the first-down marker. Three consecutive incompletions again left Denver with a do-or-die fourth-down situation. Elway again dropped back and scrambled left, but as he headed upfield he tossed a pass to Johnson, who ran to the Houston 21 for a 44-yard gain.

Broncos running back Steve Sewell ran for 10 yards on first down, and two plays later. Treadwell came on for the game-winning 28-yard field goal.

Referee — Johnny Grier (23); Umpire — John Keck (67); Line Judge — Ron Blum (83); Side Judge — Don Carlson (39); Head Linesman — Dave Anderson (81); Back Judge — Roy Clymer (24); Field Judge — Ed Merrifield (76).

DENVER BRONCOS

OFFE	NSE		- DEFEN	ISE -	
WR	83	M. Young	LDE	73	S. Fletcher
LT	62	J. Davidson	LDT	71	G. Kragen
G	63	S. Farrell	RDT	77	K. Mecklenburg
C	79	Da. Widell	RDE	51	M. Croel
RG	67	Do. Widell	MLB	56	M. Brooks
RT	76	K. Lanier	LCB	34	T. Braxton
TE	88	C. Kay	RCB	29	C. Dimry
WR	85	D. Russell	CB	21	L. Lang
QB	7	J. Elway	S	48	R. Robbins
RB	28	G. Green	SS	49	D. Smith
RB	81	S. Sharpe	FS	27	S. Atwater

BRONCOS SUBSTITUTIONS: P 2 M. Horan, QB 8 G. Kubiak, K 9 D. Treadwell, S 22 A. Montgomery, RB 30 S. Sewell, RB 38 R. Rivers, RB 41 G. Lewis, LB 52 J. Mills, LB 54 K. Traylor, LB 59 T. Lucas, G/T 60 N. Subis, G 68 C. Ker, NT 70 B. Sochia, C 72 K. Kartz, T 74 H. Salem, WR 82 V. Johnson, WR 84 R. Nattiel, WR 86 B. Johnson, TE 89 R. Johnson, DE 90 R. Holmes, DL 96 K. Walker. DID NOT PLAY: CB 24 W. Henderson, DE 91 W. Powers, INACTIVE: 3QB 12 S. Moore, RB 26 B. Humphrey.

HOUSTON OILERS

OFFE	NSF		DEFEN	ISF -	
					M. E. II
WR	84	H. Jeffires	LE	95	W. Fuller
WR	85	D. Hill	LT	79	R. Childress
LT	78	D. Maggs	RT	97	L. Williams
LG	63	M. Munchak	RE	96	S. Jones
C	74	B. Matthews	LLB	57	L. Lathon
RG	66	D. Dawson	MLB	54	A. Smith
RT	73	D. Williams	RLB	91	J. Meads
WR	81	E. Givins	LCB	28	C. Dishman
WR	80	C. Duncan	RCB	23	R. Johnson
QB	1	W. Moon	SS	25	B. McDowell
RB	44	L. White	FS	26	B. Orlando

OILERS SUBSTITUTIONS: K 3 A. Del Greco, P 9 G. Montgomery, RB 20 A. Pinkett, CB 24 S. Jackson, CB 29 D. Lewis, RB 30 V. Jones, S 31 M. Robertson, RB 33 G. Brown, S 38 M. Dumas, LB 53 E. Sealo, G 55 J. Flannery, LB 56 S. Kozak, T 70 D. Steinkuhler, DT 76 J. Alm, T 77 K. Donnalley, WR 82 T. Jones, WR 86 A. Johnson, WR 87 P. Coleman, DE 90 E. Johnson, LB 93 R. Graf, DT 94 G. Montgomery. DID NOT PLAY: QB 14 C. Carlson, WR 83 L Harris, INACTIVE: QB 10 R. Slack, LB 51 E. Fairs.

FIELD GOALS (made () & missed)

TOTAL

ОТ

VISITOR HOME	Houston Denver E		14 6	7 7	0 3	3 10	_	24 26	A. Del Greco D. Treadwell	33WR (25) (49) (28)	
Team		Clock Time	PLAY DI	SCRIPTIO	N (Extra P	oint) (Driv	re Info)			SC Visitor	ORE Home
OILERS	1	1:46	H. Jeffin	es 15 yd. p	ass from '	W. Moon (A. Del Grec	o, kick) (4	1-70, 1:46)	7	0
OILERS	1	9:44	D. Hill 9	yd. pass fr	om W. Mo	oon (A. De	I Greco, kic	k) (9-63,	5:39)	14	0
BRONCO	OS 1	13:43	V. Johns	on 10 yd. p	bass from	J. Elway (No good, W	/L) (8-65,	3:59)	14	6

OILERS	1	1:46	H. Jeffires 15 yd. pass from W. Moon (A. Del Greco, kick) (4-70, 1:46)	7	0
OILERS	1	9:44	D. Hill 9 yd. pass from W. Moon (A. Del Greco, kick) (9-63, 5:39)	14	0
BRONCOS	1	13:43	V. Johnson 10 yd. pass from J. Elway (No good, WL) (8-65, 3:59)	14	6
OILERS	2	4:05	C. Duncan 6 yd. pass from W. Moon (A. Del Greco, kick) (8-80, 5:22)	21	6
BRONCOS	2	14:21	G. Lewis 1 yd. run (D. Treadwell, kick) (12-88, 5:24)	21	13
BRONCOS	3	13:02	D. Treadwell 49 yd. Field Goal (9-49, 3:11)	21	16
OILERS	4	1:35	A. Del Greco 25 yd. Field Goal (7-67, 3:33)	24	16
BRONCOS	4	8:07	G. Lewis 1 yd. run (D. Treadwell, kick) (12-80, 6:32)	24	23
BRONCOS	4	14:44	D. Treadwell 28 yd. Field Goal (12-87, 1:51)	24	26



4	BRON	COS

											(-											
								FINA	AL IN	IDIVID	JAL STATISTICS	3										
			H	lous	ton Oil	lers								ı	Denve	er Bron	icos					
RUSHING			ATT		YDS	A	/G		LG	TD	RUSHING		P	λTΤ	Υ	DS	AVG		LO	3	1	TD
L. White			17		79	4	1.6		10	0	G. Green			17		59	3.5		14	4		(
W. Moon			2		18	9	9.0		15	0	S. Sewell			4		48	12.0	1	19	9		(
											J. Elway			6		39	6.5		15	5		C
											R. Rivers			1		3	3.0	1	3	3		C
											G. Lewis			3		2	0.7		-	1		2
TOTAL			19		97	5	i.1		15	0	TOTAL			31	1	151	4.9	1	19	9		2
					TI	KD/										TK	D/					
PASSING	I	TΤ	CMP	YD	S	YD 1	ΓD	LG	IN	Rtg.	PASSING	A	TT C	MP	YDS			D	LG	IN	Rt	lq.
W. Moon		36	27	32	25	0/0	3	49	1	118.4	J. Elway		33	19	257	7 0	/0	1	44	1	80	
											S. Sewell		1	1	10	0 0	/0	0	10	0 .	108	3.3
TOTAL		36	27	32	25	0/0	3	49	1	118.4	TOTAL	;	34	20	267	7 0	/0	1	44	1	81	.4
PASS RECEIV	ING			NO) \	/DS	AV	'G	LG	TD	PASS RECEIVING				N	0	YDS	А	VG	LG	1	TD
H. Jeffires				7	7	99	14	.1	49	1	V. Johnson					5	78	18	5.6	44		1
F. Givins				6		111	18	.5	29	0	M. Young					4	85	2	1.3	32		Ċ
C. Duncan				6		40		.7	11	1	S. Sewell					3	28		9.3	16		Ċ
L. White				5		35	-	.0	10	0	S. Sharpe					3	20		3.7	7		0
D. Hill				2		21	10		12	1	R. Nattiel					2	27		3.5	23		0
T. Jones				1		19	19		19	0	D. Russell					1	20		o.o 0.0	20		0
i. Julies						19	19	.0	19	U						1	8	_	3.0	20 8		
											C. Kay											0
TOTAL							40				G. Green					1 20	1		1.0	1		0
TOTAL				27		325	12		49	3	TOTAL				_		267		3.4	44		1
INTERCEPTIO	INS		1	NO	YD		AVG		LG	TD	INTERCEPTIONS			N	10	YDS	I	AVG		LG	1	TD
R. Johnson				1	2		25.0		25	0	S. Atwater				1	0		0.0		0		0
TOTAL				1	2	5	25.0		25	0	TOTAL				1	0		0.0		0		0
PUNTING		NO	YD		AVG	NE		TB	IN20		PUNTING		NO	١	/DS	AVG		ET	TB	IN20		LG
G. Montgome	ry	1		14	44.0	44		0	1	44	M. Horan		2		81	40.5	40		0	0		43
TOTAL		1	4	14	44.0	44.	.0	0	1	44	TOTAL		2		81	40.5	40	.5	0	0	1 4	43
PUNT RETUR	NS		NO	ΥI	os	AVG	F	C	LG	TD	PUNT RETURNS			N	0 Y	DS	AVG		C	LG	1	TD
P. Coleman			0		0	0.0		1	_	0	(DOWNED)				1	0	0.0		0	_		0
(OUT OF BOU	NDS)		1		0	0.0		0	_	0												
RETURNS			0		0	0.0		1	_	0	RETURNS				0	0	0.0		0	_		0
KICKOFF RET	URNS	;	N	10	YDS	AVG		FC	LG	TD	KICKOFF RETURI	NS		1	10	YDS	AV		FC	LG		TD
P. Coleman				3	36	12.0)	0	15	0	 A. Montgomery 				4	88	22.	0	0	30)	0
A. Pinkett				3	46	15.3	;	0	22	0	(TOUCHBACK)				1	0	0.	0	0	_	-	0
RETURNS				6	82	13.7	,	0	22	0	RETURNS				4	88	22.	0	0	30)	0
Houston Oiler	rs		Own			(Opp.			Out	Denver Broncos		01	wn			0	pp.			0)ut
FUMBLES	Fum	Lost	Rec.	Yds	TD		Rec.	Yds	TD	Bnds	FUMBLES Fu	m	Lost R	ec.	Yds	TD	FF F	lec.	Yds		Bn	ds
A. Smith	0	0	0	0	0	1	0	0	0	0	G. Green	1	0	0	0	0	0	0	0	0)	0
B. Orlando	0	0	0	0	0	1	0	0	0	0	J. Davidson	0	0	1	0	0	0	0	0	0)	C
		-	-					-	-	-	S. Sewell	1	0	0	0	0	0	0	0	0)	1
											J. Elway	i	0	1	0	0	0	0	0			Ċ
							_															1
TOTAL	0	0	0	0	0	2	0	0	0	0	TOTAL	3	0	2	0	0	0	0	0	0	1	- 1

	F	INAL TEAN	I STATISTICS		
	OILERS	BRONCOS		OILERS	BRONCOS
TOTAL FIRST DOWNS	23	26	PUNTS Number and Average	1-44	2-40.5
By Rushing	7	13	Had Blocked	0	0
By Passing	14	12	FGs – PATs Had Blocked	0-0	0-0
By Penalty	2	1	TOTAL RETURN YARDAGE (Not Including Kickoffs)	25	0
THIRD DOWN EFFICIENCY	5-8-63%	5-11-45%	No. and Yards Punt Returns	0-0	0-0
FOURTH DOWN EFFICIENCY	0-0-0%	3-3-100%	No. and Yards Kickoff Returns	6-82	4-88
TOTAL NET YARDS	422	418	No. and Yards Interception Returns	1-25	1-0
Total Offensive Plays (inc. times thrown passing)	55	65	PENALTIES Number and Yards	13-85	6-70
Average gain per offensive play	7.7	6.4	FUMBLES Number and Lost	0-0	3-0
NET YARDS RUSHING	97	151	TOUCHDOWNS	3	3
Total Rushing Plays	19	31	Rushing	0	2
Average gain per rushing play	5.1	4.9	Passing	3	1
NET YARDS PASSING	325	267	Returns	0	0
Times thrown – yards lost attempting to pass	0-0	0-0	EXTRA POINTS Made-Attempts	3-3	2-3
Gross yards passing	325	267	FIELD GOALS Made-Attempts	1-2	2-2
PASS ATTEMPTS-COMPLETIONS-HAD INTERCEPTED		34-20-1	SAFETIES	0	0
Average gain per pass play (inc. # thrown passing)	9.0	7.9	FINAL SCORE	24	26
KICKOFFS Number-In End Zone-Touchbacks	5-1-1	6-0-0	TIME OF POSSESSION	30:26	29:34

									ISIVE STATIST I press box statistic:								
PLAYER	UT	Α	TT	S-YDS	I-YDS	PD	FF	FR	PLAYER	UT	Α	TT	S-YDS	I-YDS	PD	FF	FF
C. Dimrv	9	0	9	0-0	0-0	1	0	0	K. Mecklenburg	2	0	2	0-0	0-0	0	0	-
M. Brooks	7	2	9	0-0	0-0	0	0	Ó	R. Robbins	2	0	2	0-0	0-0	Ó	0	1
S. Atwater	3	5	8	0-0	1-0	2	0	0	B. Sochia	1	1	2	0-0	0-0	0	0	
L. Lang	3	2	5	0-0	0-0	0	0	0	R. Holmes	1	0	1	0-0	0-0	0	0	
T. Braxton	2	3	5	0-0	0-0	0	0	Ó	A. Montgomery	1	0	1	0-0	0-0	Ó	0	1
S. Fletcher	3	1	4	0-0	0-0	0	0	0	M. Croel	0	1	1	0-0	0-0	1	0	
D. Smith	2	2	4	0-0	0-0	0	0	0	TEAM TOTALS	38	18	56	0-0	1-0	4	0	
G. Kragen	2	1	3	0-0	0-0	0	0	0									





an Francisco 55. Denver 10

Sunday, Jan. 28, 1990 • 4:23 p.m. CST • Louisiana Superdome • New Orleans

WEATHER: Indoors • ATTENDANCE: 72,919 • TIME: 3:21

Super Bowl XXIV

The San Francisco 49ers captured their fourth World Championship with a 55-10 victory against the Denver Broncos in Super Bowl XXIV at the Louisiana Superdome in front of 72.919 fans. San Francisco quarterback Joe Montana com-



pleted 22-of-29 passes for 297 yards with five touchdowns, including three to wide receiver Jerry Rice.

The 49ers scored two touchdowns in every quarter and outgained the Broncos 461 yards to 167. After stopping Denver on the game's initial possession. San Francisco drove 66 vards in 10 plays, scoring on a 20-yard pass from Montana to Rice. The Broncos' next possession covered 49 yards in 10 plays and resulted in a 42-yard field goal by David Treadwell.

After limiting the 49ers to four vards on their next drive. Denver took possession on its own 49, but on first down, running back Bobby Humphrey fumbled and defensive end Kevin Fagan recovered for San Francisco on its 46. That turnover led to a 7-yard touchdown pass from Montana to tight end Brent Jones, and after a failed extra point attempt, San Francisco led 13-3 with three seconds left in the first quarter.

The Broncos failed to cross midfield in the second quarter while the 49ers scored on a 1-yard run by running back Tom Rathman and a 38-yard pass from Montana to Rice, taking a 27-3 lead into halftime.

San Francisco was unable to move the ball on the opening possession of the second half, but Elway was intercepted on the first play of Denver's next drive to give the 49ers possession on the Broncos' 28. On first down, Montana threw a touchdown pass to Rice to put his team up 34-3 with 2:12 gone in the third guarter.

The next Denver drive also ended with an interception, leading to a 35-yard scoring pass from Montana to John Taylor.

The Broncos, spurred by a 34-yard run by Humphrey, moved 61 yards in five plays and a penalty to score on a 3-yard run by Elway, San Francisco roared back with an 11-play, 75-yard drive that ended with a 3-yard touchdown run by Rathman. Following another Broncos fumble, running back Roger Craig plowed into the end zone on a 1-yard run to round out the scoring early in the fourth guarter and give the 49ers a 55-10 victory.

Referee — Dick Jorgensen (60); Umpire — Hendi Ancich (115); Line Judge — Ron Blum (83): Side Judge — Gerry Austin (34): Head Linesman — Earnie Frantz (111); Back Judge — Al Jury (106); Field Judge — Don Orr (77).

		DENVER	RKON	CU	S
OFFE	NSE		DEFEN	ISE-	
WR	82	V. Johnson	LE	92	A. Carreker
LT	60	G. Perry	NT	71	G. Kragen
LG	66	J. Juriga	RE	90	R. Holmes
C	72	K. Kartz	LOLB	56	M. Brooks
RG	67	D. Widell	LILB	55	R. Dennison
RT	76	K. Lanier	RILB	77	K. Mecklenburg
TE	89	O. Mobley	ROLB	73	S. Fletcher
WR	80	M. Jackson	LCB	34	T. Braxton
QB	7	J. Elway	RCB	24	W. Henderson
RB	30	S. Sewell	SS	49	D. Smith
RB	26	B. Humphrey	FS	27	S. Atwater

BRONCOS SUBSTITUTIONS: P 2 M. Horan, QB 8 G. Kubiak, K 9 D. Treadwell, RB 23 S. Winder, S 25 K. Corrington, CB 29 D. Carrington, RB 32 M. Bratton, RB 35 K. Bell, CB 36 M. Haynes, S 48 R. Robbins, LB 51 M. Munford, G/C 54 K. Bishop, LB 58 S. Curtis, LB 59 T. Lucas, DE/NT 61 A. Townsend, G 65 M. Smith, DE/NT 68 B. Henke, WR 83 M. Young, WR 84 R. Nattiel, TE 86 P. Green, TE 88 C. Kay, DE 91 W. Powers, LB 97 B. Klosterman, INACTIVE: RB 40 J. Alexander, C 57 M. Ruether.

SAN FRANCISCO 49ERS

OFFE	NSF		DEFEN	ISF-	
					D. I.IIII
WK	82	J. Taylor	LE	78	P. Holt
LT	77	W. Paris	NT	95	M. Carter
LG	62	G. McIntyre	RE	75	K. Fagan
C	61	J. Sapolu	LOLB	94	C. Haley
RG	69	B. Collie	LILB	54	M. Millen
RT	79	H. Barton	RILB	99	M. Walter
TE	84	B. Jones	ROLB	58	K. Turner
WR	80	J. Rice	LCB	26	D. Pollard
QB	16	J. Montana	RCB	29	D. Griffin
RB	33	R. Craig	SS	31	C. Brooks
RB	44	T. Rathman	FS	42	R. Lott

49ERS SUBSTITUTIONS: K 6 M. Cofer, QB 8 S. Young, P 9 B. Helton, CB 21 E. Wright, CB 22 T. McKyer, RB 23 S. Tillman, RB 24 H. Sydney, RB 32 T. Flagler, S 40 J. Jackson, LB 53 B. Romanowski, LB 56 S. Hendrickson, LB 59 K. DeLong, C/G 60 C. Thomas, NT 64 J. Burt, G 66 T. Tausch, NT 67 P. Kulger, T 74 S. Wallace, TE 81 J. Williams, WR 85 M, Wilson, WR 88 M, Sherrard, TE 89 W, Walls, DE 91 L. Roberts, DE/LB 96 D. Stubbs, INACTIVE: QB 13 S. Bono, LB 98 A. Goss.

			1	2	3	4	OT.	TOTAL	F	ELD GOAL	S (made	() & mi	ssed)
VISITOR	San Franc	isco 49ers	13	14	14	14	_	55					
HOME	Denver Br	oncos	3	0	7	0	_	10	D	. Treadwell	(42)		
		Clock	DL AV DI	CODIDTIO	d (Forton F	antine) (Dutin	- 1-4-1					SCI	DRE
Team	Qtr	Time	PLAY DI	SCRIPTIO	v (Extra P	oint) (Driv	e into)					Visitor	Home
49ERS	1	4:54	J. Rice 2	20 yd. pass	from J. N	/lontana (N	1. Cofer, k	ck) (10-66,	3:59)			7	0
BRONCO	S 1	8:13	D. Tread	well 42 yd.	Field Goa	al (10-49, 3	3:19)					7	3
49ERS	1	14:57	B. Jones	7 yd. pass	from J. I	Montana (N	lo good, \	VR) (10-54,	5:15)			13	3
49ERS	2	7:45	T. Rathn	nan 1 yd. rı	ın (M. Co	fer, kick) (1	14-69, 7:0	7)				20	3
49ERS	2	14:26	J. Rice 3	38 yd. pass	from J. N	Aontana (N	1. Cofer, k	ck) (5-59, 1	:04)			27	3
49ERS	3	2:12	J. Rice 2	28 yd. pass	from J. N	∕lontana (N	1. Cofer, k	ck) (1-28, 0	0:06)			34	3
49ERS	3	5:16	J. Taylor	35 yd. pas	s from J.	Montana (M. Cofer,	kick) (2-37,	0:48)			41	3
BRONCO	S 3	8:07	J. Elway	3 yd. run	D. Tready	vell, kick) (5-61, 2:51)				41	10
49ERS	4	0:03	T. Rathn	nan 3 yd. rı	ın (M. Co	fer, kick) (1	11-75, 6:5	6)				48	10
49ERS	4	1:13	R. Craig	1 yd. run (M. Cofer,	kick) (1-1,	0:04)					55	10



							γ -								
				FINA	AL IN	DIVID	UAL STATISTICS								
	San I	Francisco	49ers						D	enver l	Bronco	s			
RUSHING R. Craig T. Rathman J. Montana T. Flagler S. Young	20 11 2 6 4	YDS 69 38 15 14 6	AVG 3.5 3.5 7.5 2.3 1.5		18 18 18 10 10	TD 1 2 0 0	RUSHING B. Humphrey J. Elway S. Winder		12 4 1	YDS 61 8 -5		5.1 2.0 5.0	L: 3	4 3	TD 0 1
H. Sydney TOTAL	1 44	2 144	2.0 3.3		2 18	0 3	TOTAL		17	64	. :	3.8	3	4	1
PASSING ATT J. Montana 29 S. Young 3 TOTAL 32	CMP 22 2 2	YDS 297 20	KD/ YD TD 1/0 5 0/0 0	LG 38 13	IN 0 0	Rtg. 147.6 85.4 145.4	PASSING J. Elway G. Kubiak TOTAL	ATT 26 3	CMP 10 1	YDS 108 28 136	TKD/ YD 4/30 2/3 6/33	TD 0 0 0	LG 27 28 28	IN 2 0 2	Rtg 19.4 68.8 24.5
PASS RECEIVING J. Rice R. Craig T. Rathman J. Taylor M. Sherrard W. Walls B. Jones H. Sydney J. Williams		NO Y	/DS 148 34 43 49	AVG 21.1 6.8 10.8 16.3 13.0 9.0 7.0 7.0 7.0	LG 38 12 18 35 13 9 7 7	TD 3 0 0 1 0 0 1 0 0 0 0 0 0 0 0 0 0 0 0 0	PASS RECEIVING B. Humphrey S. Sewell V. Johnson R. Nattiel M. Bratton S. Winder C. Kay			NO 3 2 2 1 1 1 1	YD: 33 22 22 23 14	\$ 8 2 1 8	AVG 12.7 11.0 10.5 28.0 14.0 7.0 6.0	LG 27 12 13 28 14 7	TE (
TOTAL				13.2	38	5	TOTAL			11	130	6	12.4	28	(
INTERCEPTIONS M. Walter C. Brooks TOTAL			4 4 8 38	.0	4 38 38	TD 0 0	INTERCEPTIONS		NO		DS O	AV G		LG	TC
PUNTING NO B. Helton 4 TOTAL 4	YDS 158 158	AVG 39.5	NET 36.8 36.8	TB 0 0	IN20 2 2	LG 47	PUNTING M. Horan TOTAL	NO 6	Y I 2	DS 31	AVG 38.5 38.5	NET 32.2 32.2	TB 0 0	IN20 0 0	LO
PUNT RETURNS J. Taylor (OUT OF BOUNDS) RETURNS	NO 3 1 3	YDS 38 0 38	AVG 12.7 0.0 12.7	FC 2 0 2	17 — 17	TD 0 0 0	PUNT RETURNS V. Johnson (DOWNED) RETURNS		NO 2 1 2	11	5	VG 5.5).0 5. 5	FC 1 0 1	LG 7 — 7	TD () ()
KICKOFF RETURNS T. Flagler RETURNS	NC 3	3 49	AVG 16.3	FC 0	LG 22 22	TD 0	KICKOFF RETURN D. Carrington K. Bell M. Bratton RETURNS	IS		6 1 2	46 41 9	AVG 24.3 20.5 9.0 21.8	FC 0 0 0	24 9 39	0
San Francisco 49ers FUMBLES Fum Lost K. Fagan 0 0 C. Brooks 0 0 D. Griffin 0 0 D. Stubbs 0 0 TOTAL 0 0	Own Rec. 1	7ds TD 0 0 0 0 0 0 0 0 0 0	0 1 0		0 0 0	Out Bnds 0 0 0	B. Humphrey J. Elway	m Lost 1 1 2 1	0	-1	D FF 0 0 0 0) (0 0	Ċ

	F	INAL TEAN	I STATISTICS		
	49ERS	BRONCOS		49ERS	BRONCOS
TOTAL FIRST DOWNS	28	12	PUNTS Number and Average	4-39.5	6-38.5
By Rushing	14	5	Had Blocked	0	0
By Passing	14	6	FGs – PATs Had Blocked	0-0	0-0
By Penalty	0	1	TOTAL RETURN YARDAGE (Not Including Kickoffs)	80	11
THIRD DOWN EFFICIENCY	8-15-53%	3-11-27%	No. and Yards Punt Returns	3-38	2-11
	2-2-100%	0-0-0%	No. and Yards Kickoff Returns	3-49	9-196
TOTAL NET YARDS	461	167	No. and Yards Interception Returns	2-42	0-0
Total Offensive Plays (inc. times thrown passing)	77	52	PENALTIES Number and Yards	4-38	0-0
Average gain per offensive play	6.0	3.2	FUMBLES Number and Lost	0-0	3-2
NET YARDS RUSHING	144	64	TOUCHDOWNS	8	1
Total Rushing Plays	44	17	Rushing	3	1
Average gain per rushing play	3.3	3.8	Passing	5	0
NET YARDS PASSING	317	103	EXTRA POINTS Made-Attempts	7-8	1-1
Times thrown – yards lost attempting to pass	1-0	6-33	FIELD GOALS Made-Attempts	0-0	1-1
Gross yards passing	317	136	SAFETIES	0	0
PASS ATTEMPTS-COMPLETIONS-HAD INTERCEPTED	32-24-0	29-11-2	FINAL SCORE	55	10
Average gain per pass play (inc. # thrown passing)	9.6	2.9	TIME OF POSSESSION	39:31	20:29
KICKOFFS Number-In End Zone-Touchbacks	9-3-0	3-0-0	l		

						BRON	cos	DEFEI	ISIVE STATIST	ICS							
						(bas	ed on u	ınofficia	l press box statistic	s)							
PLAYER	UT	Α	TT	S-YDS	I-YDS	PD	FF	FR	PLAYER	UT	Α	TT	S-YDS	I-YDS	PD	FF	FR
T. Braxton	8	0	8	1-0	0-0	2	0	0	M. Brooks	3	0	3	0-0	0-0	0	0	0
S. Atwater	4	4	8	0-0	0-0	0	0	0	A. Carreker	2	1	3	0-0	0-0	0	0	0
M. Munford	5	1	6	0-0	0-0	0	0	0	A. Townsend	2	1	3	0-0	0-0	0	0	0
R. Dennison	5	0	5	0-0	0-0	0	0	0	D. Carrington	2	0	2	0-0	0-0	0	0	0
S. Fletcher	5	0	5	0-0	0-0	0	0	0	W. Powers	2	0	2	0-0	0-0	0	0	0
W. Henderson	5	0	5	0-0	0-0	1	0	0	T. Lucas	- 1	1	2	0-0	0-0	0	0	0
S. Curtis	4	1	5	0-0	0-0	0	0	0	K. Corrington	- 1	0	1	0-0	0-0	0	0	0
G. Kragen	4	0	4	0-0	0-0	0	0	0	K. Mecklenburg	1	0	1	0-0	0-0	0	0	0
R. Holmes	3	1	4	0-0	0-0	0	0	0	TEAM TOTALS	58	13	71	1-0	0-0	3	Ó	Ó
D. Smith	1	3	4	0-0	0-0	0	0	0	1								

TE 87 P. Kelly

QB 7 J. Elway

WR 80 M. Jackson

FB 32 M. Bratton

RB 26 B. Humphrey

Denver 37, Cleveland 21

Sunday, Jan. 14, 1990 • 11:30 a.m. MST • Mile High Stadium • Denver

WEATHER: Sunny, 53°, Wind W 10 mph • ATTENDANCE: 76,005 • TIME: 3:28

1989 AFC Championship Game

The Denver Broncos won their third American Football Conference Championship in four years with a dynamic 37-21 victory over Cleveland before 76,005 fans at Mile High Stadium.

Broncos quarterback John Elway threw for 385 yards and three touchdowns, running back Sammy Winder tied a Denver postseason record with two touchdowns and strong safety Dennis Smith posted two of the Broncos' three interceptions. Denver also totaled 497 yards of offense, averaging 6.5 yards on 76 plays.

The Broncos took the opening kickoff and drove to the Cleveland 1, but on third down, Elway's pitch to running back Bobby Humphrey was fumbled and the Browns' Andrew Stewart recovered on the 8. With five minutes left in the first quarter. Smith picked off a Bernie Kosar pass and returned it to the Cleveland 32. Denver moved to the Cleveland 12 but had to settle for a 29-yard field goal by David Treadwell.

Neither team mounted scoring drives until the Broncos took possession on their own 18 with 6:54 left in the half. On first down, Elway hit wide receiver Mark Jackson for 12 yards, and three plays later he connected with wide receiver Michael Young for a 70-yard touchdown that put Denver ahead 10-0 at the half.

The Browns took the opening kickoff of the second half and drove 70 vards in eight plays, scoring on a 27-vard pass from Kosar to Brian Brennan. Denver roared right back on its next possession, going 80 yards in six plays and scoring on a 5-yard pass from Elway to tight end Orson Mobley on a drive sparked by a 53-yard Young reception.

The Broncos began their next possession at their 40-vard line and, buoyed by a 25-yard run by Elway, covered 60 yards in six plays and scored on a 7-yard run by Winder, making the score 24-7 late in the third quarter.

The Browns needed just six plays to go 72 yards and score on a 10-vard Kosar-to-Brennan pass, and two plays into Denver's next drive, Cleveland's Felix Wright recovered a Denver fumble and returned it to the Broncos' 1. On second down, Tim Manoa barreled in from the 2, cutting Denver's lead to 24-21 with one second left in the third quarter.

The Broncos shut out the Browns in the fourth quarter while posting 13 points of their own. A 39-yard touchdown grab by Winder along with two Treadwell field goals accounted for Denver's final points of the afternoon.

Referee — Dick Hantak (105); Umpire — Art Demmas (78); Line Judge — Bill Reynolds (53); Side Judge — Nate Jones (97); Head Linesman — Dale Williams (8): Back Judge — Paul Baetz (22): Field Judge — Jack Vaughan (93).

OFFE	NSE		DEFEN	ISE -	
		V. Johnson		92	A. Carreker
LT	60	G. Perry	NT	71	G. Kragen
LG	66	J. Juriga	RE	90	R. Holmes
C	72	K. Kartz	LOLB	56	M. Brooks
RG	67	D. Widell	LILB	55	R. Dennison
RT	76	K. Lanier	RILB	77	K. Mecklenburg

ROLB 73 S. Fletcher

LCB 34 T. Braxton

SS 49 D. Smith

FS 27 S. Atwater

RCB 24 W. Henderson

DENVER BRONCOS

BRONCOS SUBSTITUTIONS: P 2 M. Horan, QB 8 G. Kubiak, K 9 D. Treadwell, RB 23 S. Winder, S 25 K. Corrington, CB 29 D. Carrington, RB 30 S. Sewell, RB 35 K. Bell, CB 36 M. Haynes, S 48 R. Robbins, LB 51 M. Munford, G/C 54 K. Bishop, LB 58 S. Curtis, LB 59 T. Lucas, DE/NT 61 A. Townsend, G 65 M. Smith, DE/NT 68 B. Henke, WR 83 M. Young, WR 84 R. Nattiel, TE 88 C. Kay, TE 89 O. Mobley, DE 91 W. Powers, LB 97 B. Klosterman, INACTIVE: RB 40 J. Alexander, C 57 M. Ruether.

CLEVELAND BROWNS

OFFE	MCE		DEFEN	ICE.	
ULLE	NOE		DELEI	IOE .	
WR	84	W. Slaughter	LDE	60	A. Baker
LT	74	P. Farren	LDT	78	C. Hairston
LG	68	T. Banker	RDT	92	M. Perry
C	73	G. Rakoczy	RDE	97	R. Banks
RG	66	T. Jones	LLB	57	C. Matthews
RT	63	C. Risien	MLB	59	M. Johnson
TE	82	O. Newsome	RLB	56	D. Grayson
WR	88	R. Langhorne	LCB	31	F. Minnifield
QB	19	B. Kosar	RCB	29	H. Dixon
RB	21	E. Metcalf	SS	22	F. Wright
FB	34	K. Mack	FS	30	T. Gash

BROWNS SUBSTITUTIONS: K 9 M. Bahr, QB 10 M. Pagel, P 15 B. Wagner, CB 23 M. Harper, RB 26 K. Jones, RB 33 M. Oliphant, RB 35 B. Redden, S 40 K. Kramer, FB 42 T. Manoa, S 49 R. Lyons, LB 50 V. Waiters, LB 51 E. Johnson, LB 58 C. Charlton, C 64 T. Baugh, DE 71 T. Gibson, DL 75 C. Pike, T 77 R. Bolden, WR 85 L. Tillman, WR 86 B. Brennan, TE 87 R. Middleton, WR 89 G. McNeil, DE 96 A. Stewart. DID NOT PLAY: DB 24 T. Blavlock, INACTIVE: T 70 K. Simons, T 72 K. Robbins.

			1	2	3	4	OT.	TOTAL	FIELD GOALS (made () & mi	ssed)
VISITOR	Cleveland	l Browns	0	0	21	0	_	21			
HOME	Denver B	roncos	3	7	14	13	_	37	D. Treadwell (29) 54B (34)	(31)
Team	Qtr	Clock Time	PLAY DE	SCRIPTIO	N (Extra P	oint) (Driv	re Info)			SC(Visitor	RE Home
BRONCO)S 1	12:59	D. Tready	vell 29 yd	Field Goa	I (5-20, 2:4	46)			0	3
BRONCO)S 2	9:03	M. Young	70 yd. p	ass from J	. Elway (D	.Treadwell	l, kick) (4-82	., 0:57)	0	10
BROWN	S 3	3:19	B. Brenna	an 27 yd.	pass from	B. Kosar (M. Bahr, I	kick) (8-70, 3	3:19)	7	10
BRONCO)S 3	7:00	O. Moble	y 5 yd. pa	ss from J.	Elway (D.	Treadwell	l, kick) (6-80	1, 3:41)	7	17
BRONCO)S 3	10:41	S. Winde	r 7 yd. rui	n (D. Treac	lwell, kick)	(6-60, 2:	41)		7	24
BROWN	S 3	12:48	B. Brenna	an 10 yd.	pass from	B. Kosar (M. Bahr, I	kick) (6-72, 2	2:07)	14	24
BROWN	S 3	14:59	T. Manoa	2 yd. run	(M. Bahr,	kick) (2-1,	1:12)	, .	,	21	24
BRONCO)S 4	2:25	S. Winde	r 39 yd. p	ass from .	I. Elway (D	. Treadwe	II, kick) (6-8	0, 2:26)	21	31
BRONCO)S 4	6:38	D. Tready	vell 34 yd	Field Goa	I (7-22, 3:4	48)	, , ,	,	21	34
BRONCO)S 4	13:00				I (10-34, 6				21	37

			FII	IAL IN	DIVID	JAL STATISTICS						
	Clev	eland Brown	18					Denv	er Broi	ıcos		
RUSHING K. Mack B. Kosar T. Manoa E. Metcalf R. Langhorne TOTAL	ATT 6 2 2 3 1	YDS 36 22 5 4 -1 66	AVG 6.0 11.0 2.5 1.3 -1.0 4.7	LG 19 16 3 2 -1	TD 0 0 1 0 0	RUSHING J. Elway S. Winder B. Humphrey S. Sewell M. Bratton TOTAL		5 21 8 4 1 39	YDS 39 37 23 17 4 120	7.8 1.8 2.9 4.3 4.0 3.1	LG 25 9 9 12 4 25	TD 0 1 0 0 0 1
PASSING ATT B. Kosar 44 TOTAL 44 PASS RECEIVING	19 19	TKD/ YDS YD 210 4/20 210 4/20 NO YDS	TD LG 2 27 2 27 AVG	IN 3 3	Rtg. 44.7 44.7 TD	PASSING J. Elway Total Pass receiving	36	20 3	35 1 35 1	D/ /D TD /8 3 /8 3	LG 70 70 AVG	IN Rtg. 0 120.7 0 120.7 LG TD
PASS RECEIVING R. Langhorne B. Brennan W. Slaughter K. Mack E. Metcalf L. Tillman T. Manoa		NO YDS 5 78 5 58 3 36 2 8 2 7 1 15 1 8	15.6 11.6 12.0 4.0 3.5 15.0 8.0	27 27 16 5 4 15 8	0 2 0 0 0 0	V. Johnson S. Sewell M. Young S. Winder M. Jackson O. Mobley B. Humphrey M. Bratton			7 3 2 2 2 2 2 1	91 55 123 39 25 22	13.0 18.3 61.5 19.5 12.5 11.0 23.0 7.0	23 0 43 0 70 1 39 1 13 0 17 1 23 0 7 0
TOTAL INTERCEPTIONS	NO	19 210 YDS	11.1 AVG	27 LG	TD	INTERCEPTIONS D. Smith		NO 2	20 YDS 13	385 AVG 6.5		70 3 .G TD 9 0
TOTAL	0) 0	0.0	_	0	K. Corrington TOTAL		1 3	1	1.0 4.7	1	1 0 9 0
PUNTING NO B. Wagner 8 TOTAL 8	338	42.3	NET TB 35.3 1 35.3 1	1	LG 52 52	PUNTING M. Horan TOTAL	NO 5 5	YDS 232 232	46.4 46.4	37.0	TB 1	1 61 1 61
PUNT RETURNS G. McNeil (DOWNED) (TOUCHBACK) RETURNS	NO 1 1 2 1	0 0	/G FC .0 1 .0 0 .0 0	LG 7 — 7	TD 0 0 0 0 0	PUNT RETURNS V. Johnson (DOWNED) (TOUCHBACK) RETURNS		NO 4 3 1 4	YDS 36 0 0 36	9.0 0.0 0.0 9.0	FC 0 0 0 0	LG TD 11 0 — 0 — 0 11 0
KICKOFF RETURNS E. Metcalf K. Jones (TOUCHBACK) RETURNS	NO 6 1 7	118 1 12 1 0	NG FC 9.7 0 2.0 0 0.0 0 8.6 0	28 12 — 28	TD 0 0 0	KICKOFF RETURNS (TOUCHBACK)	3	NO 4	YDS 0	AVG 0.0	FC 0	LG TD 0
Cleveland Browns FUMBLES Fum Lost A. Stewart 0 0 K. Mack 2 0 B. Kosar 1 0 F. Wright 0 0 TOTAL 3 0	Own Rec. You 0 1 2 0		Opp Rec. You 1 0 0 0 0 0 0		Out Bnds 0 0 0 0	Denver Broncos	1	/n		Opp. FF Rec 0 (Yds 0 0	Out TD Bnds 0 0 0 0

	F	INAL TEAN	I STATISTICS		
	BROWNS	BRONCOS		BROWNS	BRONCOS
TOTAL FIRST DOWNS	14	22	PUNTS Number and Average	8-42.3	5-46.4
By Rushing	3	6	Had Blocked	0	0
By Passing	11	14	FGs – PATs Had Blocked	0-0	1-0
By Penalty	0	2	TOTAL RETURN YARDAGE (Not Including Kickoffs)	7	50
HIRD DOWN EFFICIENCY	3-13-23%	9-18-50%	No. and Yards Punt Returns	1-7	4-36
FOURTH DOWN EFFICIENCY	0-1-0%	0-0-0%	No. and Yards Kickoff Returns	7-130	0-0
TOTAL NET YARDS	256	497	No. and Yards Interception Returns	0-0	3-14
Total Offensive Plays (inc. times thrown passing)	62	76	PENALTIES Number and Yards	8-55	1-5
Average gain per offensive play	4.1	6.5	FUMBLES Number and Lost	3-0	2-2
NET YARDS RUSHING	66	120	TOUCHDOWNS	3	4
Total Rushing Plays	14	39	Rushing	1	1
Average gain per rushing play	4.7	3.1	Passing	2	3
NET YARDS PASSING	190	377	Returns	0	0
Times thrown – yards lost attempting to pass	4-20	1-8	EXTRA POINTS Made-Attempts	3-3	4-4
Gross yards passing	210	385	FIELD GOALS Made-Attempts	0-0	3-4
PASS ATTEMPTS-COMPLETIONS-HAD INTERCEPTED	44-19-3	36-20-0	SAFETIES	0	0
Average gain per pass play (inc. # thrown passing)	4.0	10.2	FINAL SCORE	21	37
KICKOFFS Number-In End Zone-Touchbacks	4-4-4	8-1-1	TIME OF POSSESSION	23:07	36:53

						BRON	COS	DEFEN	ISIVE STATIST	TICS							
						(bas	ed on u	nofficial	press box statistic	s)							
PLAYER	UT	Α	TT	S-YDS	I-YDS	PD	FF	FR	PLAYER	UT	Α	TT	S-YDS	I-YDS	PD	FF	FR
T. Braxton	6	1	7	0-0	0-0	2	0	0	M. Brooks	1	0	1	0-0	0-0	0	0	0
S. Fletcher	5	2	7	2-3	0-0	1	0	0	M. Haynes	1	0	1	0-0	0-0	0	0	0
K. Mecklenburg	3	1	4	0-0	0-0	0	0	0	R. Holmes	1	0	1	0-0	0-0	2	0	0
W. Henderson	3	0	3	0-0	0-0	0	0	0	K. Corrington	0	1	1	0-0	1-1	0	0	0
D. Smith	3	0	3	0-0	2-13	0	0	0	D. Carrington	0	0	0	0-0	0-0	0	0	0
S. Atwater	2	1	3	0-0	0-0	0	0	0	S. Curtis	0	0	0	0-0	0-0	0	0	0
A. Townsend	2	1	3	1-10	0-0	0	0	0	R. Dennison	0	0	0	0-0	0-0	0	0	0
A. Carreker	2	0	2	1-7	0-0	1	0	0	B. Henke	0	0	0	0-0	0-0	0	0	0
G. Kragen	2	0	2	0-0	0-0	0	0	1	B. Klosterman	0	0	0	0-0	0-0	0	0	0
M. Munford	2	0	2	0-0	0-0	0	0	0	T. Lucas	0	0	0	0-0	0-0	0	0	0
R. Robbins	2	0	2	0-0	0-0	0	0	0	TEAM TOTALS	35	7	42	4-20	3-13	6	0	- 1



Denver 24. Pittsburgh 23

Sunday, Jan. 7, 1990 • 2 p.m. MST • Mile High Stadium • Denver

WEATHER: Sunny, 55°, Wind W 6 mph • ATTENDANCE: 75,868 • TIME: 2:57

1989 AFC Divisional Playoff Game

The Denver Broncos advanced to their third AFC Championship Game in four years with a come-from-behind 24-23 victory against the Steelers before 75,868 fans at Mile High Stadium. Although Pittsburgh held the upper hand in total yards (404 to 364) and time of possession (34:14 to 25:46), Denver was able to mount a late fourth-quarter drive and score the winning touchdown with just 2:27 remaining.

The Steelers took the opening kickoff and drove 65 yards in 13 plays, scoring on a 32-yard Gary Anderson field goal. Following a 45-yard run by Merril Hoge and a 33-yard Bubby Brister-to-Tim Worley pass play, the Steelers were knocking on the door again and scored three plays later on a 7-yard run by Hoge. The score put Pittsburgh ahead 10-0 with 1:38 gone in the second quarter.

The Broncos took their first possession of the second quarter and drove 75 yards in 12 plays to score on a 1-yard plunge by running back Mel Bratton on third-and-goal. The Steelers bounced back, traveling 77 yards in 12 plays to score on a 9yard pass from Brister to wide receiver Louis Lipps. The Broncos got the ball back on their own 33 with 20 seconds left in the half. Two Elway passes put Denver at the Pittsburgh 26 with two seconds left, setting up David Treadwell's 43-yard field goal that pulled Denver within 17-10 at halftime.

Early in the third quarter, Denver nose tackle Greg Kragen forced a Tim Worley fumble that cornerback Tyrone Braxton recovered for the Broncos on the Steelers' 37-yard line. On first down, Elway found wide receiver Vance Johnson for a touchdown to tie the score at 17. Pittsburgh's next two possessions ended in Anderson field goals, and the Steelers held a 23-17 lead in the early stages of the fourth quarter.

After an exchange of punts, the Broncos took possession on their own 29 with 7:06 left in the game. Elway connected with Jackson for 18 yards and then handed off to running back Bobby Humphrey, who pitched the ball back to Elway, setting up his 36yard strike to Johnson that gave Denver a first down on the Steelers' 26. Humphrey ran on the next four plays, gaining 24 yards and taking the ball to the 2. On third-and-goal from the 1, Bratton scored again and Treadwell's extra point gave Denver its first lead of the game with 2:27 left in regulation.

Pittsburgh got the ball on its own 20, but on third down Brister's signals were drowned out by the crowd and he mishandled the snap. Randy Robbins recovered for Denver on the Pittsburgh 18, and the Broncos were able to run out the clock.

Referee — Gene Barth (14); Umpire — Dave Hamilton (42); Line Judge — Ron Blum (83); Side Judge — Gene Austin (34); Head Linesman — Ron Phares (10); Back Judge — Louis Richard (68); Field Judge — Bobby Skelton (73).

		DENVER	BRON	CO	S
OFFE	NSE		DEFEN	ISE -	
WR	82	V. Johnson	LE	92	A. Carreker
LT	60	G. Perry	NT	71	G. Kragen
LG	66	J. Juriga	RE	90	R. Holmes
C	72	K. Kartz	LOLB	56	M. Brooks
RG	67	D. Widell	LILB	51	M. Munford
RT	76	K. Lanier	RILB	77	K. Mecklenburg
TE	89	O. Mobley	ROLB	73	S. Fletcher
WR	80	M. Jackson	LCB	34	T. Braxton
QB	7	J. Elway	RCB	24	W. Henderson
FB	32	M. Bratton	SS	49	D. Smith
RB	26	B. Humphrey	FS	27	S. Atwater

BRONCOS SUBSTITUTIONS: P 2 M. Horan, QB 8 G. Kubiak, K 9 D. Treadwell, RB 23 S. Winder, S 25 K. Corrington, CB 29 D. Carrington, RB 30 S. Sewell, RB 35 K. Bell, CB 36 M. Haynes, S 48 R. Robbins, G/C 54 K. Bishop, LB 55 R. Dennison, LB 58 S. Curtis, LB 59 T. Lucas, DE/NT 61 A. Townsend, G 65 M. Smith, DE/NT 68 B. Henke, WR 83 M. Young, WR 84 R. Nattiel, TE 87 P. Kelly, TE 88 C. Kay, DE 91 W. Powers, LB 97 B. Klosterman, INACTIVE: RB 40 J. Alexander, C 57 M. Ruether,

PITTSBURGH STEELERS

OFFE	NSE		DEFEN	ISE-	
WR	87	W. Thompson	LE	93	K. Willis
LT	65	J. Jackson	NT	98	G. Williams
LG	79	J. Reinstra	RE	78	T. Johnson
C	63	D. Dawson	LOLB	53	B. Hinkle
RG	74	T. Long	LILB	50	D. Little
RT	62	T. Ilkin	RILB	54	H. Nickerson
TE	84	M. Mularkey	ROLB	95	G. Lloyd
WR	83	L. Lipps	LCB	49	D. Woodruff
QB	6	B. Brister	RCB	26	R. Woodson
FB	33	M. Hoge	SS	37	C. Lake
RB	38	T. Worley	FS	27	T. Everett

STEELERS SUBSTITUTIONS: K 1 G. Anderson, P 18 H. Newsome, RB 20 D. Stone, CB 22 L. Griffin, RB 23 T. Tyrell, CB 25 D. Arnold, CB 35 D. Hall, RB 40 R. Wilkerson, CB 44 D. Johnson, LB 55 T. Simien, G 60 B. Blakenship, NT 68 L. Freeman, T 71 T. Ricketts, G/T 73 C. Wolfley, WR 80 M. Stock, TE 85 T. O'Shea, LB 90 T. Stowe, LB 91 J. Williams, DE 97 A. Jones, LB 92 J. Olsavsky, DID NOT PLAY: QB 11 R. Strom, C 51 C. Lanza. WR 82 D. Hill. INACTIVE: QB 14 T. Blackledge, WR 88 J. Johnson.

			1	2	3	4	OT	TOTAL	FIELD GOALS (mad	le () & mi	ssed)
VISITOR	Pittsburg	gh Steelers	3	14	3	3	_	23	G. Anderson (32)	(35) (32)	
HOME	Denver E	Broncos	0	10	7	7	_	24	D. Treadwell (43)		
Team		Clock Time	PLAY DI	SCRIPTION	l (Extra P	oint) (Driv	re Info)				ORE Home
STEELER	RS 1	7:47	G. Ande	rson 32 yd.	Field Goa	I (13-65, 7	7:47)			3	0
STEELER	RS 2	1:38	M. Hoge	7 yd. run (G. Anders	on, kick)	(5-93, 2:2)	7)		10	0
BRONCO)S 2	8:38	M. Bratt	on 1 yd. rur	D. Tread	dwell, kick) (12-75,	7:00)		10	7
STEELER	RS 2	14:34	L. Lipps	9 yd. pass	from B. B	rister (G.	Anderson,	kick) (12-77	7, 5:56)	17	7
BRONCO)S 2	15:00	D. Tread	well 43 yd.	Field Goa	I (3-41, 0:	26)			17	10
BRONCO	OS 3	1:58	V. Johns	on 37 yd. p	ass from	J. Elway (D. Treadw	ell, kick) (1-3	37, 0:07)	17	17
STEELER	RS 3	7:26	G. Ande	rson 35 yd.	Field Goa	I (10-62, 5	5:28)			20	17
STEELER	RS 4	0:07	G. Ande	rson 32 yd.	Field Goa	I (10-34, 5	5:54)			23	17
BRONCO	OS 4	12:33	M. Bratt	on 1 yd. rur	D. Tread	dwell, kick) (9-71, 4	:39)		23	24

BRONCOS

									Can an								
						FIN	AL IN	DIVID	UAL STATISTICS								
		Pitt	sburg	h Stee	elers							Denve	er Bron	cos			
RUSHING M. Hoge		ATT 16		YDS 120	AV (LG 45	TD 1	RUSHING B. Humphrev		ATT 18	Υ	DS 85	AVG 4.7		G 7	TD 0
T. Worley		13		50	3.8		19	0	J. Elway		7		44	6.3		2	0
B. Brister		2		4	2.0		4	0	S. Sewell		1		6	6.0		6	0
L. Lipps		1		1	1.0		1	0	M. Bratton		4		3	0.8		1	2
									S. Winder		1		Ō	0.0		0	0
TOTAL		32		175	5.	5	45	1	TOTAL		31	1	38	4.5	3	2	2
				TKI	D/								TKI)/			
PASSING	ATT	CMP	YDS		'D TE		IN	Rtg.	PASSING	ATT	CMP	YDS				IN	Rtg.
B. Brister	29	19	229		/0 1		0	101.1	J. Elway	20	12	239				1	97.7
TOTAL	29	19	229	0,	/0 1	33	0	101.1	TOTAL	20	12	239	1/1	3 1	51	1	97.7
PASS RECEIVING			NO	YE		AVG	LG	TD	PASS RECEIVING			N		/DS	AVG	LG	TD
M. Hoge			8		60	7.5	19	0	M. Jackson					111	22.2	51	0
L. Lipps			3		29	9.7	11	1	V. Johnson				3	85	28.3	37	1
D. Stone			3		18	9.0	11	0	M. Young				2	22	11.0	12	0
M. Mularkey			2		36 33	18.0 33.0	25 33	0	R. Nattiel				1	15 6	15.0 6.0	15 6	0
T. Worley			1		33 30		30	0	B. Humphrey				1	ь	0.0	р	U
M. Stock W. Thompson			1		30 23	30.0 23.0	23	0									
TOTAL			19		29	12.1	23 33	1	TOTAL			1	2	239	19.9	51	1
INTERCEPTIONS			NO.	YDS		VG	LG	TD.	INTERCEPTIONS			, , ,	YDS		/G	LG.	TD.
T. Everett			1	26		vu 6.0	26	0	INTENCEPTIONS			NU	100	A	/u	Lu	ID
TOTAL			1	26		5.0	26	Ö	TOTAL			0	0	0	.0	_	0
PUNTING	NO	YD	S	AVG	NET	TB	IN20	LG	PUNTING	NO)	YDS	AVG	NE	т тв	IN20	LG
H. Newsome	2	8	6	43.0	40.0	0	0	50	M. Horan		3	133	44.3	37.		2	
			_						J. Elway		1	17	17.0	17.		1	
TOTAL	2	8	-	43.0	40.0	0	0	50	TOTAL		4	150	37.5	32.	5 1	3	
PUNT RETURNS		NO	YDS		AVG	FC	LG	TD	PUNT RETURNS		N		DS	AVG	FC	LG	TD
R. Woodson		0	(0.0	1	0	0	V. Johnson			1	6	6.0	1	6	0
(DOWNED)		2	(0.0	0	_	0									
(TOUCHBACK) RETURNS		1 0	(0.0 0.0	0 1	0	0 0	RETURNS			1	6	6.0	1	6	0
KICKOFF RETURN		•		DS.	AVG	FC.	LG	TD		10		NO	YDS	AVG		LG	
R. Woodson	8		2	33	16.5	0	19	υ 0	KICKOFF RETURN K. Bell	18		NU 2	62	31.0		21 31	
(TOUCHBACK)			2	0	0.0	0	19	0	D. Carrington			2	51	25.5		27	
(TOUGHBACK)			2	U	0.0	U		U	M. Bratton			1	6	6.0		6	
									(TOUCHBACK)			i	0	0.0		_	- 0
RETURNS			2	33	16.5	0	19	0	RETURNS			5	119	23.8		31	
Pittsburgh Steele	rs	Own			O	op.		Out	Denver Broncos		Own			Op	ın		Out
	Lost		Yds	TD	FF Re		s TD	Bnds		m Los		Yds	TD	FF Re		s TD	Bnds
T. Worley 1	1	0	0	0	0	0	0 0	0	T. Braxton	0 (0	0	0	0	1	5 0	0
B. Brister 1	1	Ō	-2	Ō	Ō		0 0	0	V. Johnson	1 (Ō	Ō	Ō	0	0 0	0
									R. Robbins	0 0		0	0	0		0 0	
									G. Kragan	0 0		0	0	1		0 0 5 0	
TOTAL 2	2	0	-2	0	0	0	0 0	0	TOTAL		1	n	n	1	2	5 N	0

	F	INAL TEAM	I STATISTICS		
S	TEELERS	BRONCOS		STEELERS	BRONCOS
TOTAL FIRST DOWNS	19	19	PUNTS Number and Average	2-43.0	4-37.5
By Rushing	7	8	Had Blocked	0	(
By Passing	12	9	FGs – PATs Had Blocked	0-0	0-0
By Penalty	0	2	TOTAL RETURN YARDAGE (Not Including Kickoffs)	26	6
THIRD DOWN EFFICIENCY 9	9-15-60%	6-10-60%	No. and Yards Punt Returns	0-0	1-6
FOURTH DOWN EFFICIENCY	0-0-0%	0-0-0%	No. and Yards Kickoff Returns	2-33	5-11
TOTAL NET YARDS	404	364	No. and Yards Interception Returns	1-26	0-0
Total Offensive Plays (inc. times thrown passing)	61	52	PENALTIES Number and Yards	8-50	2-19
Average gain per offensive play	6.6	7.0	FUMBLES Number and Lost	2-2	1-
NET YARDS RUSHING	175	138	TOUCHDOWNS	2	:
Total Rushing Plays	32	31	Rushing	1	:
Average gain per rushing play	5.5	4.5	Passing	1	
NET YARDS PASSING	229	226	Returns	0	
Times thrown - yards lost attempting to pass	0-0	1-13	EXTRA POINTS Made-Attempts	2-2	3-
Gross yards passing	229	239	FIELD GOALS Made-Attempts	3-3	1-1
PASS ATTEMPTS-COMPLETIONS-HAD INTERCEPTED	29-19-0	20-12-1	SAFETIES	0	
Average gain per pass play (inc. # thrown passing)	7.9	10.8	FINAL SCORE	23	2
KICKOFFS Number-In End Zone-Touchbacks	6-1-1	4-2-2	TIME OF POSSESSION	34:14	25:4

						BRON	cos	DEFEN	ISIVE STATIST	TICS							
						(bas	ed on u	ınofficia	press box statistic	s)							
PLAYER	UT	Α	TT	S-YDS	I-YDS	PD	FF	FR	PLAYER	UT	Α	TT	S-YDS	I-YDS	PD	FF	FR
M. Brooks	6	3	9	0-0	0-0	0	0	0	M. Munford	1	1	2	0-0	0-0	0	0	0
G. Kragen	6	3	9	0-0	0-0	0	1	0	S. Fletcher	1	0	1	0-0	0-0	1	0	0
S. Atwater	6	0	6	0-0	0-0	0	0	0	R. Robbins	1	0	1	0-0	0-0	0	0	1
R. Holmes	5	0	5	0-0	0-0	0	0	0	D. Carrington	0	0	0	0-0	0-0	0	0	0
D. Smith	4	1	5	0-0	0-0	Ó	0	Ó	K. Corrington	0	0	0	0-0	0-0	0	0	0
K. Mecklenburg	4	0	4	0-0	0-0	0	0	0	T. Lucas	0	0	0	0-0	0-0	0	0	0
T. Braxton	3	0	3	0-0	0-0	0	0	1	B. Klosterman	0	0	0	0-0	0-0	0	0	0
R. Dennison	2	1	3	0-0	0-0	Ó	0	0	W. Powers	0	0	0	0-0	0-0	0	0	0
A. Carreker	2	0	2	0-0	0-0	0	0	0	TEAM TOTALS	45	9	54	0-0	0-0	1	1	2
W. Henderson	2	0	2	0-0	0-0	0	0	0									



Washington 42. Denver

Sunday, Jan. 31, 1988 • 3:20 p.m. PST • Jack Murphy Stadium • San Diego

WEATHER: Mostly Cloudy, 61°, Wind SW 5 mph • ATTENDANCE: 73,302 • TIME: 3:40

Super Bowl XXII

The Washington Redskins scored 35 points in the second quarter to power their way to a 42-10 victory against the Denver Broncos in Super Bowl XXII at Jack Murphy Stadium in San Diego in front of 73,302 fans.



Super Bowl MVP Doug Williams of Washington completed 18-of-29 passes for 340 yards with four touchdowns while running back Timmy Smith gained 204 yards on 22 carries, scoring twice, and wide receiver Ricky Sanders caught nine passes for 193 yards (21.4 avg.) with two touchdowns.

The Broncos took an early lead on their first play from scrimmage, a 56-yard pass from John Elway to Ricky Nattiel that occurred with 1:57 gone in the game. Denver's next possession stalled at the Redskins' 7-yard line, but Rich Karlis put the Broncos up 10-0 with a 24-yard field goal.

In the second quarter, however, Denver's dreams of a World Championship were blown apart by the Redskins. On Washington's first play of the guarter, Williams and Sanders connected for an 80-yard touchdown pass to bring the score to 10-7. The Redskins took the lead for good on the fifth play of their next possession when Williams found Gary Clark for a 27yard touchdown.

Denver got as far as the Washington 26 on its next drive, but Karlis' 43-yard field goal attempt sailed wide left. Two plays later, Smith scored on a 58-yard run to increase the Washington lead to 21-10. The Redskins' next possession ended with a 50yard Williams-to-Sanders touchdown pass, and minutes later, Williams and Clint Didier combined for an 8-vard touchdown pass to give the Redskins a 35-10 lead at halftime.

The Broncos could move only as far as the Redskins' 48-yard line in the second half, and Washington closed out the scoring late in the game on a 4-yard run by Smith.

The Redskins finished with 602 total yards, including the 340 passing yards from Williams. Their defense limited Denver to 327 total yards while holding Elway to just 14-of-38 passing for 257 yards and intercepting him three times. The Broncos were only able to total 97 rushing yards in the game and were held to 2-of-12 (16.7%) success on third downs.

OFFICIALS:

Referee — Bob McElwee (95); Umpire — Al Conway (27); Line Judge — Jack Fette (39): Side Judge — Don Wedge (28): Head Linesman — Dale Hamer (104); Back Judge — Al Jury (106); Field Judge — Johnny Grier (23).

		DENVER	BRON	CO	S
OFFE	NSE		DEFEN	ISE-	
WR	80	M. Jackson	LE	61	A. Townsend
LT	70	D. Studdard	NT	71	G. Kragen
LG	54	K. Bishop	RE	75	R. Jones
C	62	M. Freeman	LOLB	73	S. Fletcher
RG	79	S. Humphries	LILB	77	K. Mecklenburg
RT	76	K. Lanier	RILB	98	R. Hunley
TE	88	C. Kay	ROLB	50	J. Ryan
QB	7	J. Elway	LCB	36	M. Haynes
RB	23	S. Winder	RCB	45	S. Wilson
RB	33	G. Lang	SS	31	D. Smith
WR	84	R. Nattiel	FS	22	T. Lilly

BRONCOS SUBSTITUTIONS: P 2 M. Horan, K 3 R. Karlis, QB 8 G. Kubiak, RB 24 T. Boddie, DB 27 K. Clark, CB 28 J. Castille, RB 30 S. Sewell, CB 34 T. Braxton, RB 35 K. Bell, DB 38 B. Plummer, RB 46 B. Micho, S 48 R. Robbins, LB 55 R. Dennison, LB 56 M. Brooks, LB 59 T. Lucas, DE 65 W. Bowyer, C 72 K. Kartz, WR 81 S. Watson, WR 82 V. Johnson, TE 89 O. Moblev, DE 90 F. Gilbert, LB 97 B. Klosterman. DID NOT PLAY: C 68 L. Lee.

WASHINGTON REDSKINS

OFFE	MCE		DEFEN	ISE -	
WR	87	G. Clark	LE	71	C. Mann
LT	66	J. Jacoby	LT	65	D. Butz
LG	63	R. McKenzie	RT	77	D. Grant
C	53	J. Bostic	RE	72	D. Manley
RG	69	R. C. Theilemann	LLB	55	M. Kaufman
RT	73	M. May	MLB	52	N. Olkewicz
TE	86	C. Didier	RLB	51	M. Coleman
TE	85	D. Warren	LCB	28	D. Green
QB	17	D. Williams	RCB	23	T. Bowles
RB	38	T. Smith	SS	45	B. Wilburn
WR	83	R. Sanders	FS	40	A. Walton

REDSKINS SUBSTITUTIONS: K 6 A. Haji-Sheikh, QB 10 J. Schroeder, P 12 S. Cox, RB 24 K. Bryant, RB 29 R. Branch, S 31 C. Vaughn, CB 32 V. Dean, CB 34 B. Davis, RB 35 K. Griffin, RB 38 G. Rogers, CB 46 D. Woodberry, LB 50 R. Caldwell, LB 54 K. Gouveia, LB 57 R. Milot, G 61 R. Kehr, DE 64 S. Hamilton, G 68 R. Grimm, DE 74 M, Koch, DT 78 D, Hamel, WR 80 E, Yarber, WR 81 A. Monk, TE 82 A. Jones, TE 87 T. Orr.

			1	2	3	4	01	TOTAL	FIELD GOALS	(made () & mi	issed)
/ISITOR	Washingt	on Redskins	0	35	0	7	_	42	A. Haji-Sheikh	46HU	
HOME	Denver B	roncos	10	0	0	0	_	10	R. Karlis	(24) 43WL	
Team	Qtr	Clock Time	PLAY DI	SCRIPTION	l (Extra F	Point) (Driv	e Info)				ORE Home
BRONCO	S 1	1:57	R. Nattie	l 56 yd. pas	s from J	. Elway (R.	Karlis, ki	ck) (1-56, 0:	08)	0	7
BRONCO	S 1	5:51	R. Karlis	24 yd. Field	d Goal (7	-61, 2:05)				0	10
REDSKIN	IS 2	0:53	R. Sand	ers 80 yd. p	ass from	D. William	s (A. Haji-	Sheikh, kick	() (1-80, 0:10)	7	10
REDSKIN	IS 2	4:45	G. Clark	27 yd. pass	from D.	Williams (A	A. Haji-Sh	eikh, kick) (5-64, 2:44)	14	10
REDSKIN	IS 2	8:33	T. Smith	58 yd. run	(A. Haji-S	Sheikh, kick	<) (2-74, 0):51)		21	10
REDSKIN	IS 2	11:18	R. Sand	ers 50 yd. p	ass from	D. William	s (A. Haji-	Sheikh, kick	() (3-60, 0:52)	28	10
REDSKIN	IS 2	13:56	C. Didiei	8 yd. pass	from D.	Williams (A	A. Haji-She	eikh, kick) (7	7-79, 1:10)	35	10
REDSKIN	IS 4	1:51	T Smith	4 yd. run (/	A Haii-SI	heikh kick)	(4-68 2	ດ3) ົ່	. ,	42	10

			Der	NVER		_	1505 -				
			DEI	VVER	4	BRON	acos -				
			F	INAL IN	IDIVID	JAL STATISTICS					
	Washii	ngton Red	dskins				D	enver Bro	ncos		
NG	ATT	YDS	AVG	LG	TD	RUSHING	ATT	YDS	AVG	LG	
th	22	204	9.3	58	2	G. Lang	5	38	7.6	13	
ant	8	38	4.8	15	0	J. Elway	3	32	10.7	21	
'k	1	25	25.0	25	0	S. Winder	8	30	3.8	13	
ers	5	17	3.4	5	0	S. Sewell	1	-3	-3.0	0	
fin	1	2	2 በ	2	Λ						

		22 8 1		204 38		9.3 4.8		58	2	G. Lang		5		38	7.		13		0
				38		4.0													
		1				4.8		15	0	J. Elway		3		32	10.	7	2		0
				25	2	25.0		25	0	S. Winder		8		30	3.	8	13	3	0
		5		17		3.4		5	0	S. Sewell		1		-3	-3.	0	()	0
		1		2		2.0		2	Ō										
		2		-2		-1.0		0	0										
		1		-4		-4.0		-4	0										
		40		280		7.0		58	2	TOTAL		17		97	5.	7	2	ı	0
								-								•			_
	ΛТΤ	СМБ	VI			TD	I G	IM	Rtn	DASSING	ATT	СМБ	VΠ			TN	I G	IM	Rtg.
																			36.8
																			118.8
		-				-	-	-								-		-	40.5
	30	18										10							
VING													- 1						TD
					193			80	2	M. Jackson				4	76		19.0	32	0
			3	3	55	18	.3	27	1	S. Sewell				4	41		10.3	18	0
			2	2	15			9	0	R. Nattiel					69		34.5	56	1
			- 1		40	40	.0	40	0	C. Kay				2	38		19.0	27	0
			1		20	20	.0	20	0	S. Winder				1	26		26.0	26	0
			1		9	9	.0	9	0	J. Elway				1	23		23.0	23	0
			1		8	8	.0	8	1	G. Lang				1	7		7.0	7	0
			18	3 3	340	18	.9	80	4	TOTAL				15	280		18.7	56	1
ONS			NO	YD	s	AVG		I G	TD	INTERCEPTIONS			νn	YDS		AVG		I G	TD
00																			0
					n	0.0		n	n					-				-	-
			3			3.7		11	Ŏ	TOTAL			1	0		0.0		0	0
	NΩ	УГ	าร	ΔVG	N	IFT	TR	IN20	I G	PHINTING	N	n	vns	ΔVG		IFT	TR	เพวก	LG
												-						1	43
																		- 1	43
ONO					_							-							TD
nivo			11									r							
								-											0
										(DOWNED)			2	U	U.U	J	U	_	0
				-															
		1		0	0.0) 2	2	0	0	RETURNS			2	18	9.0)	0	9	0
TURN	S	1	00	YDS	AV	G	FC	LG	TD	KICKOFF RETURN	NS		NO	YDS	A۱	/G	FC	LG	TD
			3	46	15	.3	0	16	0	K. Bell			5	88	17	'.6	0	21	0
			3	46	15.	.3	0	16	0	RETURNS			5	88	17	.6	0	21	0
Reds	kins	Own				Onn.			Out	Denver Broncos		Own				Onn.			Out
			Yds	TD	FF		Yds	TD	Bnds	FUMBLES Fu	m Los	t Rec.	Yds	TD			Yds	TD	Bnds
			0	0	0								0	0	1				
1	0		0	0	0	0			0					-		·	·	·	-
1		1	Õ	Ö	ň	ň	Ö		Õ	TOTAL	0	0 0	0	0	1	0	0	0	0
	Reds Fum 0	ONS NO 4 4 TURNS Redskins Fum Lost 0 0 0	29	29	ATT CMP YDS 18 340 1 1 1 1 1 1 1 1 1	29	ATT CMP YDS YD TD TD TD TD TD TD TD	ATT CMP YDS YD TD LG	ATT CMP VDS VD TD EG IN 1 1 1 1 1 1 1 1 1	ATT CMP VDS VD TD LG IN RTG 1 0 0 0 1/10 4 80 1 127.9 1 30 18 340 2/18 4 80 1 127.9 30 18 340 2/18 4 80 1 125.0 VING	ATT	ATT	ATT CMP	ATT CMP VDS VD TD LG IN Rtg PASSING ATT CMP VD	ATT CMP VDS VD TD LG IN Rtg. PASSING ATT CMP VDS ND ND VDS ND ND VDS ND ND VDS ND ND ND ND ND ND ND	ATT CMP	ATT CMP VIS VID TO LG IN RIG PASSING ATT CMP VID VID TO TO TO TO TO TO TO T	ATT	ATT

	F	INAL TEAN	I STATISTICS		
	REDSKINS	BRONCOS		REDSKINS	BRONCOS
TOTAL FIRST DOWNS	25	18	PUNTS Number and Average	4-37.5	7-36.1
By Rushing	13	6	Had Blocked	0	(
By Passing	11	10	FGs – PATs Had Blocked	0-0	0-0
By Penalty	1	2	TOTAL RETURN YARDAGE (Not Including Kickoffs)	11	18
THIRD DOWN EFFICIENCY	9-15-60%	2-12-17%	No. and Yards Punt Returns	1-0	2-18
FOURTH DOWN EFFICIENCY	0-0-0%	0-0-0%	No. and Yards Kickoff Returns	3-46	5-88
TOTAL NET YARDS	602	327	No. and Yards Interception Returns	3-11	1-0
Total Offensive Plays (inc. times thrown passing)	72	61	PENALTIES Number and Yards	6-65	5-26
Average gain per offensive play	8.4	5.4	FUMBLES Number and Lost	1-0	0-0
NET YARDS RUSHING	280	97	TOUCHDOWNS	6	
Total Rushing Plays	40	17	Rushing	2	(
Average gain per rushing play	7.0	5.7	Passing	4	1
NET YARDS PASSING	322	230	Returns	0	(
Times thrown – yards lost attempting to pass	2-18	5-50	EXTRA POINTS Made-Attempts	6-6	1-1
Gross yards passing	340	280	FIELD GOALS Made-Attempts	0-1	1-2
PASS ATTEMPTS-COMPLETIONS-HAD INTERCEPTE		39-15-3	SAFETIES	0	(
Average gain per pass play (inc. # thrown passing	10.1	5.2	FINAL SCORE	42	10
			TIME OF POSSESSION	35:15	24:4

						אוטחם	LUS	DELEN	ISIVE STATIST	IIUO							
						(bas	ed on u	nofficial	press box statistic	s)							
PLAYER	UT	Α	TT	S-YDS	I-YDS	PD	FF	FR	PLAYER	UT	Α	TT	S-YDS	I-YDS	PD	FF	FR
D. Smith	7	2	9	0-0	0-0	0	0	0	J. Ryan	3	0	3	0-0	0-0	0	0	C
K. Mecklenburg	7	0	7	1-8	0-0	0	0	0	A. Townsend	3	0	3	0-0	0-0	1	0	0
S. Fletcher	6	0	6	0-0	0-0	0	0	0	G. Kragen	2	0	2	0-0	0-0	0	0	0
F. Gilbert	4	1	5	0-0	0-0	0	0	0	J. Castille	1	0	1	0-0	1-0	0	0	0
R. Jones	4	0	4	1-10	0-0	0	0	0	R. Dennison	1	0	1	0-0	0-0	0	0	0
T. Lilly	4	0	4	0-0	0-0	0	0	0	R. Hunley	1	0	1	0-0	0-0	0	0	0
S. Wilson	4	0	4	0-0	0-0	0	0	0	R. Robbins	1	0	1	0-0	0-0	1	0	0
M. Haynes	3	0	3	0-0	0-0	0	0	0	B. Klosterman	0	0	0	0-0	0-0	0	1	0
									TEAM TOTALS	45	9	54	2-18	1-0	2	1	0



Denver 38. Cleveland 33

Sunday, Jan. 17, 1988 • 2 p.m. MST • Mile High Stadium • Denver

WEATHER: Mostly Sunny, 44°, Wind NE 8 mph • ATTENDANCE: 75,993 • TIME: 3:37

1987 AFC Championship Game

The Broncos' Jeremiah Castille recovered a Cleveland fumble on Denver's 3-vard line with just over a minute left in the game. helping the club to a 38-33 victory against the Browns in the AFC Championship Game in front of 75,993 fans at Mile High Stadium.

An interception by defensive end Freddie Gilbert set up the Broncos' first score of the afternoon. Quarterback John Elway found wide receiver Ricky Nattiel for an 8-vard touchdown at 3:38 of the first quarter that put Denver ahead 7-0.

After Gene Lang took off on a 42-yard run, which set a franchise record for the longest postseason rush, Denver faced third-and-goal from the Cleveland 3 late in the first guarter. Elway threw incomplete into the end zone, but the Browns were penalized for holding, giving the Broncos new life at the 1-vard line. Running back Steve Sewell scored on first down to give Denver a 14-0 lead 11:06 into the first guarter.

The Browns scored their first points of the game on a 24-yard Matt Bahr field goal at 1:41 of the second guarter. Denver answered at 6:59 of the quarter with a 1-vard Lang touchdown run that upped its lead to 21-3.

After Elway was intercepted by Felix Wright four plays into the second half, Cleveland needed just three plays to go 35 vards and score on an 18-vard pass from Bernie Kosar to Reggie Langhorne. The Broncos answered when Elway scrambled right and threw to Mark Jackson, who caught the ball at the Broncos' 25, evaded two tacklers and sprinted for an 80-yard touchdown that gave the Broncos a 28-10 lead at 5:03 of the third quarter.

The Browns pulled within 28-17 when Kosar found Earnest Byner for a 32-yard touchdown at 8:10 of the third guarter.

Cleveland narrowed the Broncos' lead to 28-24 on a Byner 4yard touchdown run at 11:15 of the third quarter. Just before the end of the third period. Rich Karlis capped off a Denver possession with a 38-vard field goal.

The Browns tied the score at 31 on a 4-yard touchdown pass from Kosar to Webster Slaughter at 4:12 of the final period. Denver went ahead 38-31 with just over four minutes left to play on a 20-vard Elway-to-Sammy Winder touchdown pass.

Kosar and the Browns advanced to the Denver 8-vard line with 1:12 remaining when Byner had the ball stripped by Castille, who recovered the fumble at the 3-yard line. Denver took a late safety before time ran out on the Browns.

Referee — Jim Tunney (32); Umpire — Ben Montgomery (117); Line Judge — Ron Blum (83): Side Judge — Bill Quinby (58): Head Linesman — Sid Semon (109); Back Judge — Roy Clymer (24); Field Judge — Dick Dolack (31).

		DENVER	RKUN	CU	8
OFFE	NSE		DEFEN	ISE-	
WR	84	R. Nattiel	LE	61	A. Townsend
LT	70	D. Studdard	NT	71	G. Kragen
LG	54	K. Bishop	RE	75	R. Jones
C	62	M. Freeman	LOLB	73	S. Fletcher
RG	79	S. Humphries	LILB	77	K. Mecklenburg
RT	76	K. Lanier	RILB	98	R. Hunley
TE	88	C. Kay	ROLB	50	J. Ryan
WR	80	M. Jackson	LCB	36	M. Haynes
QB	7	J. Elway	FS	22	T. Lilly
HB	23	S. Winder	SS	49	D. Smith
FB	33	G Land	RCB	45	S Wilson

BRONCOS SUBSTITUTIONS: P 2 M. Horan, K 3 R. Karlis, QB 8 G. Kubiak, RB 24 T. Boddie, DB 27 K. Clark, CB 28 J. Castille, RB 30 S. Sewell, CB 34 T. Braxton, RB 35 K. Bell, DB 38 B. Plummer, RB 46 B. Micho, S 48 R. Robbins, LB 55 R. Dennison, LB 56 M. Brooks, LB 59 T. Lucas, DE 65 W. Bowyer, C 72 K. Kartz, WR 81 S. Watson, TE 89 O. Moblev, DE 90 F. Gilbert, 95 DE S. Bryan, LB 97 B. Klosterman. DID NOT PLAY: C 68 L. Lee.

CLEVELAND BROWNS

OFFE	MCE		DEFEN	ISE -	
WR	88	R. Langhorne	LE	91	S. Clancy
LT	74	P. Farren	NT	72	D. Puzzouli
LG	73	G. Rakoczy	RE	78	C. Hairston
C	61	M. Baab	LOLB	50	L. Sanford
RG	69	D. Fike	LILB	51	E. Johnson
RT	63	C. Risien	RILB	59	M. Johnson
TE	82	O. Newsome	ROLB	57	C. Matthews
WR	84	W. Slaughter	LCB	31	F. Minnifield
QB	19	B. Kosar	RCB	29	H. Dixon
RB	81	D. Tennell	SS	24	R. Ellis
FB	34	K. Mack	FS	22	F. Wright

BROWNS SUBSTITUTIONS: K 9 M. Bahr, QB 10 M. Pagel, P 11 L. Johnson, CB 23 M. Harper, RB 28 H. Fontenot, DB 36 S. Braggs, S 37 C. Rockins, FB 42 T. Manoa, RB 44 E. Byner, CB 48 D. Hoggard, LB 52 N. Miller, LB 53 A. Griggs, LB 56 D. Gravson, DE 60 A. Baker, C 64 F. Winters, OL 65 D. Haley, G 70 L. Williams, WR 85 C. Weathers, WR 86 B. Brennan, WR 89 G. McNeil, DE 96 R. Camp. DE 99 D. Sims. DID NOT PLAY: 18 G. Danielson.

			1	2	3	4	OT.	TOTAL		FIELD GOAL	S (made () &	mis	sed)
VISITOR	Cleveland	d Browns	0	3	21	9	_	33		M. Bahr	(24) 45WR		
HOME	Denver B	roncos	14	7	10	7	_	38		R. Karlis	50WL (38)		
Team	Qtr	Clock Time	PLAY DE	SCRIPTIO	N (Extra Po	oint) (Driv	re Info)				Visito	SCOI or	RE Home
BRONCO	OS 1	3:38	R. Nattie	l 8 yd. pas	s from J. E	Iway (R. I	Karlis, kicl	k) (4-18, 2:	(05)			0	7
BRONCO	OS 1	11:06	S. Sewel	I 1 yd. run	(R. Karlis,	kick) (8-6	30, 3:47)					0	14
BROWN	S 2	1:41	M. Bahr	24 vd. Fie	d Goal (13-	64, 5:35)	,					3	14
BRONCO	OS 2	6:59	G. Lang	1 vd. run	R. Karlis, k	ick) (11-8	30. 5:18)					3	21
BROWN	S 3	3:44	R. Langh	orne 18 v	d. pass froi	n B. Kosa	r (M. Báh	r. kick) (3-3	35. 1	:30)	1	0	21
BRONCO	OS 3	5:03	M. Jacks	on 80 vd.	pass from	J. Elway (R. Karlis.	kick) (3-80). 1:1	19)	1	0	28
BROWN	S 3	8:10			ss from B.					-,	1	7	28
BROWN	S 3	11:15	E. Byner	4 vd. run	(M. Bahr. k	ick) (4-42	. 1:58)	, (, -	. ,		2	4	28
BRONCO	OS 3	14:50	R. Karlis	38 vd. Fie	ld Goal (9-	59. 3:35)					2	4	31
BROWN		4:12			pass from		(M. Bahr.	kick) (9-86	4:2	2)	3	1	31
BRONCO		10:59			ass from J.							1	38
BROWN		14:52			runs out of					,		3	38

B. Kosar							FIN	AL IN	DIVID	UAL STATISTICS	;							
E. Byner			Clo	evelar	nd Bro	wns						ı	Denver	Bronco	os			
Name	E. Byner		15	,	67	4.5	5	16	1	S. Winder G. Lang		20 5	72 5	1 1	3.6	10 42	2	TD 0 1
PASSING	TOTAL		27		128	4.7	,	16	1	S. Sewell M. Horan		1	-12	1 2 -1	1.0	-12	<u>1</u>	0 1 0 2
E. Byner	B. Kosar	41	26	356	S Y	D TD	53	1	105.3	J. Elway	26	14	281	YD 2/25	3	80	1	Rtg. 114.4 114.4
C. Weathers 1	E. Byner W. Slaughter B. Brennan K. Mack O. Newsome			7 4 4 4 3	12	20 53 48 28	17.1 13.3 12.0 7.0 11.7	53 24 19 9 25	1 1 0 0	R. Nattiel M. Jackson S. Winder S. Sewell			5 4 3 1	13 3 1	15 14 14 0	19.0 33.5 11.3 10.0	26 80 20 10	TD 1 1 1 0 0
PUNTING	C. Weathers D. Tennell TOTAL INTERCEPTIONS		-	1 1 26 NO	35 YDS	19 5 56	19.0 5.0 13.7 VG	19 5 53	0 0 3	INTERCEPTIONS		N	10	YDS	AVG	1	LG	3 TD 0
PUNT RETURNS NO YDS AVG FC LG TD PUNT RETURNS NO YDS AVG FC LG	PUNTING L. Johnson	2	9	S 96	AVG 48.0	NET 41.5	TB	IN20 0	LG 59	PUNTING M. Horan J. Elway	1	2	YDS 83 18	AVG 41.5 18.0	NET 29.5 18.0	TB 0 0	IN20 0 0	LG 44 18
RETURNS 2 24 12.0 0 17 0 RETURNS 2 13 6.5 0 10	PUNT RETURNS G. McNeil	2	NO 2	YDS	S	AVG 12.0	FC 0	LG 17	TD 0	PUNT RETURNS		N	O YDS	6 A	VG	FC	LG	TD 0
FUMBLES Fum Lost Rec. Yds TD FF Rec. Yds TD Bnds FUMBLES Fum Lost Rec. Yds TD FF Rec. Yds TDE K. Mack 1 0	KICKOFF RETURN G. McNeil	IS	2	1 0 1	YDS 94	12.0 AVG 18.8	FC 0	LG 28	TD 0	KICKOFF RETURN K. Bell	IS		NO Y	DS 43	AVG 14.3	FC 0	LG 23	0
J. Castille	Cleveland Browns FUMBLES Fum K. Mack 1 B. Brennan 1 E. Byner 1	1 1 1	0 0 0	0 0 0	0 0 0	FF Re	0 0 0	0 0 0 0 0 0	Bnds 0 0 0	Denver Broncos FUMBLES Fu S. Wilson J. Elway R. Robbins K. Bell J. Castille T. Lilly	0 0 1 1 0 0 1 0 0 0 0 0	Rec. 0 0 0 0	0 -2 0 0 0	TD F	Opp F Rec 0 (0 0 (1	. Yds 1 0 0 0 1 0 0 0 1 0 0 0 1 0	0 0 0 0	0 0 1 0

	F	INAL TEAM	STATISTICS		
	BROWNS	BRONCOS		BROWNS	BRONCO
TOTAL FIRST DOWNS	25	24	PUNTS Number and Average	2-48.0	3-33.
By Rushing	8	10	Had Blocked	0	
By Passing	15	11	FGs – PATs Had Blocked	0-0	0-
By Penalty	2	3	TOTAL RETURN YARDAGE (Not Including Kickoffs)	37	1
THIRD DOWN EFFICIENCY	8-14-57%	7-14-50%	No. and Yards Punt Returns	2-24	2-1
FOURTH DOWN EFFICIENCY	1-1-100%	0-1-0%	No. and Yards Kickoff Returns	5-94	3-4
TOTAL NET YARDS	464	412	No. and Yards Interception Returns	1-13	1-
Total Offensive Plays (inc. times thrown passing)	70	67	PENALTIES Number and Yards	7-59	7-4
Average gain per offensive play	6.6	6.1	FUMBLES Number and Lost	3-3	2-
NET YARDS RUSHING	128	156	TOUCHDOWNS	4	
Total Rushing Plays	27	39	Rushing	1	
Average gain per rushing play	4.7	4.0	Passing	3	
NET YARDS PASSING	336	256	EXTRA POINTS Made-Attempts	4-4	5-
Times thrown – yards lost attempting to pass	2-20	2-25	FIELD GOALS Made-Attempts	1-2	1-
Gross yards passing	356	281	SAFETIES	0	
PASS ATTEMPTS-COMPLETIONS-HAD INTERCEPTED	41-26-1	26-14-1	FINAL SCORE	33	3
Average gain per pass play (inc. # thrown passing)	7.8	9.1	TIME OF POSSESSION	31:37	28:

	(based on unofficial press box statistics)																
PLAYER	UT	Α	TT	S-YDS	I-YDS	PD	FF	FR	PLAYER	UT	Α	TT	S-YDS	I-YDS	PD	FF	FF
T. Lilly	10	1	11	0-0	0-0	1	1	0	T. Boddie	3	0	3	0-0	0-0	0	0	(
J. Ryan	4	4	8	0-0	0-0	0	0	0	R. Dennison	3	0	3	0-0	0-0	0	0	(
R. Hunley	5	1	6	0-0	0-0	0	0	0	J. Castille	2	0	2	0-0	0-0	0	1	- 1
S. Fletcher	5	0	5	1-9	0-0	1	0	0	R. Robbins	2	0	2	0-0	0-0	0	0	- 1
A. Townsend	3	2	5	0-0	0-0	1	0	0	R. Jones	2	0	2	1-11	0-0	0	0	(
M. Havnes	4	0	4	0-0	0-0	2	0	0	F. Gilbert	- 1	0	1	0-0	1-0	0	0	(
K. Mecklenburg	3	1	4	0-0	0-0	0	0	0	S. Wilson TEAM TOTALS	1 54	0 11	1 65	0-0 2-20	0-0 1-0	0	0	

FB 89 O. Moblev



Sunday, Jan. 10, 1988 • 2 p.m. MST • Mile High Stadium • Denver

WEATHER: Mostly Sunny, 45°, Wind E 6 mph • ATTENDANCE: 75,968 • TIME: 3:07

1987 AFC Divisional Playoff Game

The Denver Broncos advanced to the AFC Championship Game after beating the Houston Oilers 34-10 in front of 75.968 fans at Mile High Stadium. Denver's 24-point win was the largest margin of victory ever for the club in postseason play.

The Broncos were led on defense by Mark Haynes and Karl Mecklenburg, who both picked up key interceptions. Offensively, the club was led by quarterback John Elway (14-of-25 for 259 vards with two touchdowns) and wide receivers Vance Johnson (4 catches for 105 yards) and Clarence Kay (3 catches for 57 yards with two touchdowns).

Punter Mike Horan put the Oilers in a hole after the Broncos' first drive stalled, sending a punt to the Houston 5-yard line, where two plays later, a lateral pass from Warren Moon to Mike Rozier was fumbled. Steve Wilson recovered for Denver on the 1-yard line, and two plays later running back Gene Lang scored to give the Broncos an early 7-0 lead.

Houston's next drive reached the Broncos' 20-yard line before Mecklenburg intercepted a pass and returned it to the Denver 28. Elway hit Kay for 29 yards to move into Houston territory, and five plays later the same connection was made for a 27-yard touchdown pass that gave the Broncos a 14-0 lead.

Both teams added field goals on their first drive of the second quarter to make the score 17-3 in Denver's favor.

After the Houston field goal, Elway threw a 55-yard pass to Johnson, moving the ball to the Oilers' 11. Five plays later, Elway found Kay again for a touchdown on a 1-yard pass to increase the lead to 24-3 with less than two minutes left in the half.

Denver's first possession of the third quarter resulted in a Rich Karlis field goal that gave the club a 27-3 lead. Houston then took 10 plays to reach the Denver 7, but Haynes picked off a Moon pass in the end zone and returned it 57 yards to halt the scoring threat.

Houston's next drive reached the Broncos' 11, but a pass on fourth down fell incomplete. The Oilers got the ball back three plays later when Patrick Allen intercepted an Elway pass, and that led to a 19-yard touchdown pass from Moon to Ernest Givins, cutting Denver's lead to 27-10 at 6:38 of the final period.

The Broncos' Kevin Clark recovered the onside kick that followed, and Denver moved 52 yards on seven plays to score the final points of the game on a 3-yard run by Elway.

Referee — Jerry Markbreit (9); Umpire — Ed Fiffick (57); Line Judge — Ray Dodez (74): Side Judge — Larry Nemmers (20): Head Linesman — Ed Marion (26); Back Judge — Al Jury (106); Field Judge — Ron Spitler (119).

	DENVER BRONCOS														
OFFE	NSE		DEFEN	ISE -											
WR	82	V. Johnson	LE	61	A. Townsend										
LT	70	D. Studdard	NT	71	G. Kragen										
LG	54	K. Bishop	RE	75	R. Jones										
C	62	M. Freeman	LOLB	73	S. Fletcher										
RG	79	S. Humphries	LILB	77	K. Mecklenburg										
RT	76	K. Lanier	RILB	98	R. Hunley										
TE	88	C. Kay	ROLB	50	J. Ryan										
WR	80	M. Jackson	LCB	36	M. Haynes										
QB	7	J. Elway	FS	22	T. Lilly										
RB	30	S. Sewell	SS	31	M. Harden										

Denver 34. Houston 10

BRONCOS SUBSTITUTIONS: P 2 M. Horan, K 3 R. Karlis, QB 8 G. Kubiak, RB 23 S. Winder, RB 24 T. Boddie, DB 27 K. Clark, CB 28 J. Castille, RB 33 G. Lang, CB 34 T. Braxton, RB 35 K. Bell, DB 38 B. Plummer, RB 46 B. Micho, LB 55 R. Dennison, LB 56 M. Brooks, LB 59 T. Lucas, DE 65 W. Bowver, C 68 L. Lee, C 72 K. Kartz, WR 81 S. Watson, WR 84 R. Nattiel, TE 86 M. Andrews, DE 90 F. Gilbert, LB 97 B. Klosterman.

RCB 45 S. Wilson

NSE		DEFEN	ISE -	
85	D. Hill	LE	79	R. Childress
77	B. Davis	NT	99	D. Smith
63	M. Munchak	RE	71	R. Byrd
52	J. Pennison	LLB	93	R. Lyles
74	B. Matthews	LILB	59	J. Grimsley
70	D. Steinkuhler	RILB	54	A. Smith
87	J. Williams	RLB	91	J. Meads
81	E. Givins	LCB	24	S. Brown
1	W. Moon	RCB	29	P. Allen
30	M. Rozier	SS	25	K. Bostic
32	A. Highsmith	FS	31	J. Donaldson
	85 77 63 52 74 70 87 81 1 30	77 B. Davis 63 M. Munchak 52 J. Pennison 74 B. Matthews 70 D. Steinkuhler 87 J. Williams 81 E. Givins	85 D. Hill LE 77 B. Davis NT 63 M. Munchak RE 52 J. Pennison LLB 74 B. Matthews LILB 70 D. Steinkuhler RILB 87 J. Williams RLB 81 E. Givins LCB 1 W. Moon RCB 30 M. Rozier SS	85 D. Hill LE 79 77 B. Davis NT 99 63 M. Munchak RE 71 52 J. Pennison LLB 93 74 B. Matthews LILB 59 70 D. Steinkuhler RILB 54 87 J. Williams RLB 91 81 E. Givins LCB 24 1 W. Moon RCB 29 30 M. Rozier SS 25

OILERS SUBSTITUTIONS: K 7 T. Zendejas, P 8 J. Gossett, RB 20 A. Pinkett, S 21 B. Eason, S 22 K. Johnson, S 36 C. Birdsong, FB 35 R. Wallace, S 38 D. Bryant, 45 I. Valentine, C 50 B. Kidd, LB 51 E. Fairs, LB 53 E. Seale, LB 57 W. Johnson, G 72 K. Hill, DE 75 J. Baker, WR 80 C. Duncan, WR 82 W. Drewery, WR 84 H. Jeffires, TE 89 J. Parks, DT 94 C. Martin, DE 95 W. Fuller, DID NOT PLAY: QB 10 B. Pease, G/T 69 D. Williams.

				1	2	FIELD GOALS ((made () & m	issed)				
VISITOR Home	Hous		Oilers oncos	0 14	3 10	0	7	_	10 34		(46) (43) (23)	
HOME	Deliv	ei Di		14	10	3	- '		34	n. Natiis	, , ,	ODE
Team		Qtr	Clock Time	PLAY DE	SCRIPTIO	N (Extra P	oint) (Driv	e Info)			SC Visitor	ORE Home
BRONC	OS	1	6:19	G. Lang	1 yd. run (R. Karlis, k	(ick) (2-1,	0:39)			0	7
BRONC	OS	1	13:34	C. Kay 2	7 yd. pass	from J. Elv	way (R. Ka	rlis, kick)	(6-72, 2:55)		0	14
BRONC	OS	2	3:20	R. Karlis	43 yd. Fiel	d Goal (7-	14, 3:09)				0	17
OILERS		2	9:03	T. Zende	jas 46 yd. I	ield Goal	(12-54, 5:	43)			3	17
BRONC	OS	2	13:08	C. Kay 1	yd. pass fi	om J. Elw	ay (R. Kar	lis, kick)	(9-80, 4:05)		3	24
BRONC	OS	3	2:29	R. Karlis	23 yd. Fiel	d Goal (5-	51, 1:25)				3	27
OILERS		4	6:38	E. Givins	19 yd. pas	s from W.	Moon (T.	Zendejas	, kick) (3-48,	1:14)	10	27
BRONC	OS	4	10:33	J. Elway	3 yd. run (R. Karlis, I	kick) (7-52	2, 3:55)		· ·	10	34



							FIN/	AL IN	DIVID	JAL STATISTICS	S									
		-	lnust	on Oil	ers								n	enve	er Bron	nens				
RUSHING		ATT	.000	YDS		VG		LG	TD	RUSHING			ATT .		DS .	AVG		LG		TD
M. Rozier		9		25		3.1		8	0	S. Winder		,	13	٠	46	3.5		8		0
A. Pinkett		6		20		3.3		8	0	S. Sewell			5		9	1.8		5		0
W. Moon		5		15		3.0		7	0	J. Elway			4		8	2.0		4		1
A. Highsmith		5		13		2.6		11	0	K. Bell			2		7	3.5		5		0
E. Givins		1		0		2.0		0	0	G. Kubiak			2		-3	-1.5		-1		0
L. CIVIIIS				U	,	5.0		U	U	G. Lang			3		-6	-2.0		1		1
TOTAL		26		73		2.8		11	0	TOTAL			29		61	2.1		8		2
					(D/										TK			_		
PASSING	ATT	CMP	YD			TD	LG	IN	Rtg.	PASSING	ΑT	гт с	MP	YDS		D, D TI	D L	.G	IN	Rtg.
W. Moon	43	24	26	i4 (0/0	1	24	2	62.5	J. Elwav	2	25	14	259) 1	/4		55	1	101.9
TOTAL	43	24	26	4 1	0/0	1	24	2	62.5	TOTAL		25	14	259) 1			55		101.9
PASS RECEIVING	i		NO	Y	DS	AV	'G	LG	TD	PASS RECEIVING	ì			N	0	YDS	AV	G	LG	TD
E. Givins			6		84	14	.0	19	1	V. Johnson					4	105	26	.3	55	0
D. Hill			5		93	18	.6	24	0	C. Kay					3	57	19	.0	29	2
C. Duncan			4		32	8	.0	13	0	S. Sewell					3	41	13	.7	25	0
A. Highsmith			4		20	5	.0	16	0	G. Lang					1	25	25	.0	25	0
W. Drewrey			2		17	8	.5	9	0	T. Boddie					1	15	15	.0	15	0
J. Williams			1		7	7	.0	7	0	O. Mobley					1	9	9	.0	9	0
M. Rozier			1		6	6	.0	6	0	R. Nattiel					1	7	7	.0	7	0
A. Pinkett			1		5	5	.0	5	0											
TOTAL			24	. 2	264	11.	.0	24	1	TOTAL				1	4	259	18	5	55	2
INTERCEPTIONS			NO	YDS	3	AVG		LG	TD	INTERCEPTIONS			N)	YDS	Α	VG		LG	TD
P. Allen			1	1	2	2.0		2	0	K. Mecklenburg				1	18	1	8.0		18	0
										M. Haynes				1	57	5	7.0		57	0
TOTAL			1	:	2	2.0		2	0	TOTAL				2	75	3	7.5		57	0
PUNTING	NO	YD		AVG	NI		TB	IN20	LG	PUNTING		NO		DS	AVG				IN20	LG
J. Gossett	3			44.7	39		0	1	57	M. Horan		2		92	46.0			1	1	49
TOTAL	3	13	4	44.7	39	.7	0	1	57	TOTAL		2		92	46.0	46.	.0	1	1	49
PUNT RETURNS		NO	YE	S	AVG	F	C	LG	TD	PUNT RETURNS			NO) Y	DS	AVG	FC		LG	TD
(DOWNED)		2		0	0.0		0	_	0	G. Clark			2		15	7.5	1		12	0
RETURNS		0		0	0.0	- (0	_	0	RETURNS			2	?	15	7.5	1		12	0
KICKOFF RETURI	NS	N	10	YDS	AVC	ì	FC	LG	TD	KICKOFF RETUR	NS		N	0	YDS	AVC	a F	C	LG	TD
A. Pinkett			3	62	20.7	7	0	21	0	K. Bell				1	28	28.0)	0	28	0
										K. Clark				1	0	0.0)	0	0	0
RETURNS			3	62	20.7	7	0	21	0	RETURNS				2	28	14.0)	0	28	0
Houston Oilers		0wn				Орр.			Out	Denver Broncos		01	wn			0	pp.			Out
FUMBLES Fun	n Lost	Rec.	Yds	TD	FF I	Rec.	Yds	TD	Bnds	FUMBLES FI	ım	Lost R	ec.	Yds	TD	FF R	ec.	Yds	TD	Bnds
W. Moon	1 1	0	0	0	0	0	0	0	0	S. Wilson	0	0	0	0	0	0	1	0	0	0
E. Givins	1 0	1	-5	0	0	0	0	0	0											
TOTAL :	2 1	1	-5	0	0	0	0	0	0	TOTAL	0	0	0	0	0	0	1	0	0	0

	F	INAL TEAN	I STATISTICS		
	OILERS	BRONCOS		OILERS	BRONCOS
TOTAL FIRST DOWNS	20	19	PUNTS Number and Average	3-44.7	2-46.0
By Rushing	5	9	Had Blocked	0	0
By Passing	14	9	FGs – PATs Had Blocked	0-0	0-0
By Penalty	1	1	TOTAL RETURN YARDAGE (Not Including Kickoffs)	2	90
THIRD DOWN EFFICIENCY	8-16-50%	4-9-44%	No. and Yards Punt Returns	0-0	2-15
FOURTH DOWN EFFICIENCY	2-4-50%	1-1-100%	No. and Yards Kickoff Returns	3-62	2-28
TOTAL NET YARDS	337	316	No. and Yards Interception Returns	1-2	2-75
Total Offensive Plays (inc. times thrown passing)	69	55	PENALTIES Number and Yards	10-73	4-35
Average gain per offensive play	4.9	5.7	FUMBLES Number and Lost	2-1	0-0
NET YARDS RUSHING	73	61	TOUCHDOWNS	1	4
Total Rushing Plays	26	29	Rushing	0	2
Average gain per rushing play	2.8	2.1	Passing	1	2
NET YARDS PASSING	264	255	Returns	0	0
Times thrown – yards lost attempting to pass	0-0	1-4	EXTRA POINTS Made-Attempts	1-1	4-4
Gross yards passing	264	259	FIELD GOALS Made-Attempts	1-1	2-2
PASS ATTEMPTS-COMPLETIONS-HAD INTERCEPTED	43-24-2	25-14-1	SAFETIES	0	0
Average gain per pass play (inc. # thrown passing)	6.1	9.8	FINAL SCORE	10	34
			TIME OF POSSESSION	32:33	27:27

	BRONCOS DEFENSIVE STATISTICS																
	(based on unofficial press box statistics)																
PLAYER	UT	Α	TT	S-YDS	I-YDS	PD	FF	FR	PLAYER	UT	Α	TT	S-YDS	I-YDS	PD	FF	FR
R. Dennison	6	2	8	0-0	0-0	0	0	0	W. Bowyer	2	1	3	0-0	0-0	0	0	0
M. Haynes	6	0	6	0-0	1-57	2	0	0	M. Brooks	2	1	3	0-0	0-0	0	0	0
T. Lilly	5	1	6	0-0	0-0	0	0	0	K. Clark	2	0	2	0-0	0-0	0	0	0
S. Wilson	5	1	6	0-0	0-0	1	0	1	F. Gilbert	2	0	2	0-0	0-0	0	0	0
R. Jones	3	2	5	0-0	0-0	0	0	0	B. Plummer	2	0	2	0-0	0-0	1	0	0
R. Hunley	2	3	5	0-0	0-0	0	0	0	J. Ryan	0	1	1	0-0	0-0	1	0	0
K. Mecklenburg	4	0	4	0-0	1-18	0	0	0	S. Fletcher	0	1	1	0-0	0-0	0	0	0
G. Kragen	3	0	3	0-0	0-0	0	0	0	J. Castille	0	0	0	0-0	0-0	1	0	0
A. Townsend	3	0	3	0-0	0-0	0	0	0	TEAM TOTALS	47	13	60	0-0	2-75	6	0	1

RB 47 G. Willhite



N.Y. Giants 39, Denver 20

Sunday, Jan. 25, 1987 • 3:13 p.m. PST • Rose Bowl • Pasadena, Calif.

WEATHER: Sunny, 76°, Wind W 2-5 mph • ATTENDANCE: 101,063 • TIME: 3:25

Super Bowl XXI

The New York Giants broke open a close game with 24 unanswered points to begin the second half, capturing a 39-20 win over the Denver Broncos in Super Bowl XXI at the Rose Bowl in front of 101,063 fans.



The Broncos drove to the Giants' 31-yard line on their opening drive and took a 3-0 lead when Rich Karlis booted a Super Bowl record-tying 48-yard field goal. New York answered with a 78-yard scoring drive that culminated with a 6-yard touchdown pass from Phil Simms to Zeke Mowatt.

Late in the first quarter, Elway scored the Broncos' first touchdown from four yards out on a quarterback draw to give them a 10-7 lead. On the third play of their next drive, Elway threw a 54-yard pass to Vance Johnson that gave the Broncos a first down at the Giants' 28. But Denver failed to capitalize on the play with Karlis missing a 23-yard field goal attempt.

Denver's defense stifled the Giants' next drive at the New York 47, and after a punt, the Broncos got the ball back on their own 15. Controversy entered the game when on second-and-12, Elway threw an apparent completion for a first down to Clarence Kay. The pass was ruled incomplete, a call that was upheld after review of the television replay.

On the next play, Giants defensive end George Martin sacked Elway in the end zone for a safety to pull New York within a point of Denver at 10-9. Another missed field goal, a 34-yard attempt, by the Broncos with 13 seconds left in the first half sent the club into halftime with a narrow 1-point lead.

New York scored on all three of its third-quarter drives, taking a 26-10 lead after outgaining Denver 163 yards to 2 in the period. The Giants extended their lead to 33-10 in the fourth quarter when Phil McConkey caught a deflected pass in the end zone for Simms' third touchdown pass of the day.

Denver got the ball back at its own 16, and Elway moved the squad deep into New York territory to set up Karlis' 28-yard field goal that made the score 33-13. The Giants took only five plays to cover 46 yards for their next touchdown, a 2-yard run by Ottis Anderson that increased their lead to 39-13.

Elway drove the Broncos down the field again and found Johnson for a 47-yard touchdown pass for the game's final points at 12:54 of the fourth quarter.

OFFICIALS

Referee — Jerry Markbreit (9); Umpire — Bob Boylston (101); Line Judge — Bob Beeks (59); Side Judge — Gil Mace (90); Head Linesman — Terry Gierke (72); Back Judge — Jim Poole (92); Field Judge — Pat Mallette (82).

		DENVER	RKON	CU	8
OFFE	NSE		DEFEN	ISE -	
WR	82	V. Johnson	LE	61	A. Townsend
LT	70	D. Studdard	NT	71	G. Kragen
LG	54	K. Bishop	RE	75	R. Jones
C	64	B. Bryan	LOLB	50	J. Ryan
RG	63	M. Cooper	LILB	77	K. Mecklenburg
RT	76	K. Lanier	RILB	98	R. Hunley
TE	88	C. Kay	ROLB	57	T. Jackson
WR	81	S. Watson	LCB	20	L. Wright
QB	7	J. Elway	RCB	31	M. Harden
RB	23	S. Winder	SS	49	D. Smith

BRONCOS SUBSTITUTIONS: P 2 M. Horan, K 3 R. Karlis, QB 8 G. Kubiak, S 22 T. Lilly, RB 30 S. Sewell, RB 33 G. Lang, RB 35 K. Bell, S 36 M. Haynes, CB 45 S. Wilson, DB 48 R. Robbins, LB 52 K. Woodard, LB 55 R. Dennison, LB 59 D. Comeaux, G 62 M. Freeman, NT 69 T. Colorito, DE 73 S. Fletcher, T 74 D. Remsberg, WR 80 M. Jackson, WR 84 C. Sampson, TE 85 J. Hackett, RB 87 B. Micho, TE 89 D. Mobley, DE 90 F. Gilbert.

FS 43 S. Foley

		NEW YO	RK GIA	INI	'S
OFFE	NSE		DEFEN	ISE	
WR	86	L. Manuel	LE	75	G. Martin
LT	60	B. Benson	NT	64	J. Burt
LG	67	B. Ard	RE	70	L. Marshall
C	65	B. Oates	LOLB	58	C. Banks
RG	61	C. Godfrey	LILB	55	G. Reasons
RT	63	K. Nelson	RILB	53	H. Carson
TE	89	M. Bavaro	ROLB	56	L. Taylor
WR	81	S. Robinson	LCB	34	E. Patterson
QB	11	P. Simms	RCB	23	P. Williams
RB	20	J. Morris	SS	48	K. Hill
RB	44	M. Carthon	FS	27	H. Welch

GIANTS SUBSTITUTIONS: K 2 R. Allegre, P 5 S. Landeta, QB 17 J. Rutledge, RB 22 L. Rouson, RB 24 O. Anderson, CB 25 M. Collins, S 28 T. Flynn, RB 30 T. Galbreath, S 46 G. Lasker, LB 51 R. Jones, LB 52 P. Johnson, LB 54 A. Headen, LB 57 B. Hunt, C 59 B. Johnston, T 66 W. Roberts, G 68 D. Johnson, DT 74 E. Howard, DE 77 E. Dorsey, DT 78 J. Sally, WR 80 P. McConkey, TE 84 Z. Mowatt. WR 87 S. Miller. WR 88 B. Johnson.

				1	2	FIELD GOAL	IALS (made () & missed)							
VISITOR	Denve	er Bro	oncos	10	0	0	10	_	20		R. Karlis	(48)	23WR 34	WR (28
HOME	New Y	ork (Giants	7	2	17	13	_	39		R. Allegre	(21)		
Team	Q	ltr	Clock Time	PLAY DE	SCRIPTIO	N (Extra F	Point) (Driv	ve Info)					SC Visitor	ORE Home
BRONCO	os ·	1	4:09	R. Karlis	48 yd. Fie	ld Goal (8	-45, 4:09)						3	0
GIANTS		1	9:33	Z. Mowa	tt 6 yd. pa	ss from P.	Simms (F	R. Allegre,	kick) (9-78	, 5:2	(4)		3	7
BRONCO	os ·	1	12:54	J. Elway	4 yd. run			10	7					
GIANTS	2	2	12:14	Safety-	J. Elway s	acked by (G. Martin i	n end zon	e (3- (-)15,	0:47	7)		10	9
GIANTS		3	4:52	M. Bavar	o 13 yd. p	ass from	P. Simms	(R. Allegre	, kick) (8-6	3, 4:	:52)		10	16
GIANTS	3	3	11:06	R. Allegr	e 21 vd. F	ield Goal (9-32, 5:07)	. , ,		,		10	19
GIANTS		3	14:36	J. Morris	1 yd. run	(R. Allegr	e, kick) (5	-68, 2:14)					10	26
GIANTS	4	4	4:04	P. McCor	rkey 6 yd.	pass from	P. Simms	(R. Alleg	re, kick) (6-	52,	3:50)		10	33
BRONCO	OS 4	4	8:59	R. Karlis	28 yd. Fie	ld Goal (1	3-73, 4:55)					13	33
GIANTS	4	4	10:42	O. Ander	son 2 yd.	run (kick v	wide) (5-4	6, 2:43)					13	39
BRONCO	OS 4	4	12:54	V. Johns	on 47 yd.	2)	20 39							

											γ ω									
								FIN	AL IN	IDIVID	UAL STATISTICS	S								
			D	enve	r Bro	ncos								Nev	v York G	Giants				
RUSHING			ATT		YDS	- 1	AVG		LG	TD	RUSHING		A	IΤ	YDS	AVG		LG		TD
J. Elway			6		27		4.5		10	1	J. Morris		2	20	67	3.3		11		1
G. Willhite			4		19		4.8		11	0	P. Simms			3	25	8.3		22		0
S. Sewell			3		4		1.3		12	0	L. Rouson			3	22	7.3		18		0
G. Lang			2		2		1.0		4	0	T. Galbreath			4	17	4.3		7		0
S. Winder			4		0		0.0		3	0	M. Carthon			3	4	1.3		2		0
											O. Anderson			2	1	0.5		2		1
											J. Rutledge			3	0	0.0		2		0
TOTAL			19		52		2.7		12	1	TOTAL		:	38	136	3.6	i	22		2
						KD/										KD/				
PASSING	ATT	_	CMP	YD		YD	TD	LG	IN	Rtg.	PASSING	ATT			/DS	YD T				Rtg.
J. Elway	37		22	30		3/26	1	54	1	83.6	P. Simms	25	- 1	22	268	1/5	3 44	0	15	50.9
G. Kubiak	4		4		8	1/6	0	23	0	116.7										
TOTAL	41		26	35	2 4	1/32	1	54	1	88.7	TOTAL	25	- 1	22	268	1/5	3 44	0	15	0.9
PASS RECEIVING	G			NO		YDS		VG	LG	TD	PASS RECEIVING	ì			NO	YDS	AVG		G	TD
V. Johnson				5		121		4.2	54	1	M. Bavaro				4	51	12.8		7	1
G. Willhite				5		39		7.8	11	0	J. Morris				4	20	5.0		2	0
S. Winder				4		34		8.5	14	0	M. Carthon				4	13	3.3		7	0
M. Jackson				3		51		7.0	24	0	S. Robinson				3	62	20.7	_	6	0
S. Watson				2		54		7.0	31	0	L. Manuel				3	43	14.3		7	0
C. Sampson				2		20		0.0	11	0	P. McConkey				2	50	25.0		4	1
O. Mobley				2		17		8.5	11	0	L. Rouson				1	23	23.0		23	0
S. Sewell				2		12		6.0	7	0	Z. Mowatt				1	6	6.0		6	1
G. Lang TOTAL				1 26		4 352		4.0 3.5	4 54	0 1	TOTAL				22	268	12.2	Δ	4	3
INTERCEPTIONS				NO -	YD		AVO		LG	TD.	INTERCEPTIONS			NO	YDS		AVG	LG	-	TD
INTERCEPTIONS	•		- 1	NU	ΥU	3	AVU	2	Lu	ID	E. Patterson			NU 1	1 D S		-7.0	-7		0
TOTAL				0		0	0.0)	_	0	TOTAL			1	-7		7.0	-7		Õ
PUNTING	N	n	ΥD	c	AVG	N	IET	ТВ	IN20	LG	PUNTING		NO	YDS	S AV	C NI	ET TI	IN:	20	LG
M. Horan		2		32	41.0		8.5	.0	0	42	S. Landeta		3	138					1	59
TOTAL		2		2	41.0		B. 5	Ö	Ö		TOTAL		3	138					1	59
PUNT RETURNS			NO	Υſ	os	AVG	· F	С	LG	TD	PUNT RETURNS			NO	YDS	AVG	FC	L	G	TD
G. Willhite			1		9	9.0)	1	9	0	P. McConkey			1	25	25.0	1	2	5	0
(TOUCHBACK)			1		0	0.0		0	_	0										
RETURNS			1		9	9.0)	1	9	Ō	RETURNS			1	25	25.0	1	2	25	0
KICKOFF RETUR	NS		N	10	YDS	AV	G	FC	LG	TD	KICKOFF RETUR	NS		NO	YDS	AV	G FC		G	TD
K. Bell				3	48	16	.0	0	28	0	L. Rouson	-		3	56	18.			22	0
G. Lang				2	36	18	.0	0	23	0	T. Flynn			1	-3	-3.	0 0		0	0
RETURNS				5	84	16.		Ō	28	Ō	RETURNS			4	53	13.			22	Ō
Denver Broncos		0١	wn				Орр			Out	New York Giants		0w	n		0	pp.			Out
FUMBLES Fu	m Los	st R	ec.	Yds	TD	FF	Rec.	Yds	s TD	Bnds	FUMBLES Fu	ım Lo	ost Re	c. Yd	is TD			ds 1	TD B	nds
		0	1	0	0	0	0			0	L. Marshall	0	0		0 0	1	0	0	0	0
I/ D-II	4	0									D 1 1			^				^	^	

	F	INAL TEAN	I STATISTICS		
	BRONCOS	GIANTS		BRONCOS	GIANTS
TOTAL FIRST DOWNS	23	24	PUNTS Number and Average	2-41	3-46
By Rushing	5	10	Had Blocked	0	0
By Passing	16	13	FGs – PATs Had Blocked	0-0	0-0
By Penalty	2	1	TOTAL RETURN YARDAGE (Not Including Kickoffs)	9	18
THIRD DOWN EFFICIENCY	7-14-50%	6-12-50%	No. and Yards Punt Returns	1-9	1-25
FOURTH DOWN EFFICIENCY	0-0-0%	1-2-50%	No. and Yards Kickoff Returns	5-84	4-53
TOTAL NET YARDS	372	399	No. and Yards Interception Returns	0-0	1-(-7)
Total Offensive Plays (inc. times thrown passing)	64	64	PENALTIES Number and Yards	4-28	6-48
Average gain per offensive play	5.8	6.2	FUMBLES Number and Lost	2-0	0-0
NET YARDS RUSHING	52	136	TOUCHDOWNS	2	5
Total Rushing Plays	19	38	Rushing	1	2
Average gain per rushing play	2.7	3.6	Passing	1	3
NET YARDS PASSING	320	263	Returns	0	0
Times thrown – yards lost attempting to pass	4-32	1-5	EXTRA POINTS Made-Attempts	2-2	4-5
Gross yards passing	352	268	FIELD GOALS Made-Attempts	2-4	1-1
PASS ATTEMPTS-COMPLETIONS-HAD INTERCEPTED		25-22-0	SAFETIES	1	0
Average gain per pass play (inc. # thrown passing)	7.1	10.1	FINAL SCORE	20	39
			TIME OF POSSESSION	25:21	34:39

P. Johnson

TOTAL

0 0 0 1 0 0 0

0 0 0 0 0 2 0 0 0 0

						BRON	COS	DEFE	NSIVE STATIS	TICS							
						(bas	ed on u	ınofficia	l press box statisti	cs)							
PLAYER	UT	Α	TT	S-YDS	I-YDS	PD	FF	FR	PLAYER	UT	Α	TT	S-YDS	I-YDS	PD	FF	FR
K. Woodard	8	3	11	0.5-2.5	0-0	0	0	0	M. Haynes	3	0	3	0-0	0-0	0	0	0
J. Rvan	6	3	9	0-0	0-0	0	0	0	S. Wilson	3	0	3	0-0	0-0	0	0	0
R. Hunley	7	1	8	0-0	0-0	0	0	0	A. Townsend	2	1	3	0-0	0-0	0	0	0
R. Jones	4	2	6	0-0	0-0	0	0	0	F. Gilbert	1	1	2	0.5-2.5	0-0	0	0	0
S. Foley	5	0	5	0-0	0-0	Ó	0	Ó	B. Micho	2	0	2	0-0	0-0	0	0	0
D. Smith	5	0	5	0-0	0-0	0	0	Ó	T. Lilly	1	1	2	0-0	0-0	0	0	0
L. Wright	5	0	5	0-0	0-0	Ó	0	Ó	R. Robbins	1	1	2	0-0	0-0	0	Ó	Ó
K. Mecklenburg	2	3	5	0-0	0-0	0	0	0	TEAM TOTALS	58	20	78	1-5	0-0	0	0	0

462 463

K. Bell

J. Hackett

0 0 0

enver 23, Cleveland 20 01

Sunday, Jan. 11, 1987 • 12:30 p.m. EST • Cleveland Stadium • Cleveland

WEATHER: Solid Overcast, 30°, Wind NW 14 mph (-5°) • ATTENDANCE: 79,915 • TIME: 3:50

1986 AFC Championship Game

In a game that will forever be remembered as "The Drive," Rich Karlis kicked a 33-vard field goal 5:48 into overtime to give the Denver Broncos a 23-20 victory against the Cleveland Browns in the 1986 AFC Championship Game. The contest was played at Cleveland Stadium in front of a crowd of 79,915 fans, who braved a wind chill of -5 degrees.

Cleveland took a 7-0 lead when Bernie Kosar threw a 6-yard touchdown pass to Herman Fontenot in the first quarter. The Broncos stopped the next two Browns drives with interceptions, including the second by Jim Ryan, whose return set up a 19yard field goal by Karlis to make the score 7-3. Ken Woodard recovered a fumble on Cleveland's next drive, putting Denver in position for Gerald Willhite's fourth-down 1-yard touchdown run at 4:24 of the second guarter that gave the club a 10-7 lead.

Browns kicker Mark Moseley tied the score at 10 with a 29yard field goal with 20 seconds left in the first half. Denver regained the lead on a 26-yard Karlis field goal late in the third quarter, but the Browns responded as Kevin Mack rushed for 34 yards in a 10-play, 76-yard drive that culminated with a 24-yard Moseley field goal that tied the score at 13. After two Denver punts, Kosar's 48-yard touchdown strike to Brian Brennan put Cleveland ahead 20-13 with 5:43 left in the game.

The kickoff rolled to the Denver 2-yard line, where the Broncos and Elway began "The Drive." On the fifth play (secondand-7 from the Broncos' 15), Elway rushed for 11 yards and a first down. He then found Steve Sewell for a 22-yard gain followed by a 12-vard strike to Steve Watson that gave Denver a first down on the Cleveland 40. After an incompletion and an 8vard sack. Elway threw a 20-vard pass to Mark Jackson, moving the team to the Cleveland 28. An Elway-to-Sewell pass gave the Broncos a first down on the Browns' 14 with 57 seconds left. After an incompletion, Elway ran nine yards to the Cleveland 5-yard line. On the next play, he hit Jackson for a touchdown, and Karlis' extra point tied the score at 20 with 37 seconds left.

The Browns won the coin toss in overtime and elected to receive, but Denver's defense stopped them. Willhite returned the Cleveland punt to the Broncos' 25, where the Denver offense went to work. On second-and-5, Elway hit Orson Mobley for a 22-yard gain and three plays later threw a 28-yard pass to Watson. With a first down on Cleveland's 22-yard line, the Broncos rushed three times to get to the 15, and on fourth down. Karlis hit the 33-vard game-winning field goal.

Referee — Chuck Heberling (46); Umpire — Gordon Wells (89); Line Judge — Bill Revnolds (53): Side Judge — Gary Lane (120): Head Linesman — Ed Marion (26); Back Judge — Ben Tompkins (52); Field Judge — Johnny Grier (23).

		DENVER	BRON	CO	S
OFFE	NSE		DEFEN	ISE	
WR	82	V. Johnson	LE	75	R. Jones
LT	70	D. Studdard	NT	71	G. Kragen
LG	54	K. Bishop	RE	61	A. Townsend
C	64	B. Bryan	LOLB	50	J. Ryan
RG	63	M. Cooper	LILB	77	K. Mecklenburg
RT	76	K. Lanier	RILB	98	R. Hunley
TE	85	J. Hackett	ROLB	57	T. Jackson
WR	81	S. Watson	LCB	20	L. Wright
QB	7	J. Elway	RCB	31	M. Harden
RB	23	S. Winder	SS	49	D. Smith
TE	89	O. Moblev	FS	43	S. Folev

BRONCOS SUBSTITUTIONS: P 2 M. Horan, K 3 R. Karlis, QB 8 G. Kubiak, S 22 T. Lilly, RB 30 S. Sewell, RB 33 G. Lang, RB 35 K. Bell, CB 45 S. Wilson, RB 47 G. Willhite, S 48 R. Robbins, LB 52 K. Woodard, LB 55 R. Dennison, LB 59 D. Comeaux, G 62 M. Freeman, NT 69 T. Colorito, DE 73 S. Fletcher, T 74 D. Remsberg, WR 80 M. Jackson, WR 84 C. Sampson, WR 87 B. Micho, TE 88 C. Kay, DE 90 F. Gilbert. DID NOT PLAY: CB 36 M. Haynes.

CLEVELAND BROWNS

0FFE	NSE		DEFEN	ISE -	
WR	88	R. Langhorne	LE	96	R. Camp
LT	77	R. Bolden	NT	79	B. Golic
LG	74	P. Farren	RE	78	C. Hairston
C	61	M. Baab	LOLB	56	C. Banks
RG	69	D. Fike	LILB	51	E. Johnson
RT	63	C. Risien	RILB	53	A. Griggs
TE	82	O. Newsome	ROLB	57	C. Matthews
WR	84	W. Slaughter	LCB	31	F. Minnifield
QB	19	B. Kosar	RCB	29	H. Dixon
RB	44	E. Byner	SS	24	R. Ellis
FB	34	K. Mack	FS	37	C. Rockins

BROWNS SUBSTITUTIONS: K 3 M. Mosley, P 7 J. Gossett, S 22 F. Wright, CB 23 M. Harper, S 27 A. Gross, RB 28 H. Fontenot, RB 39 M. Everett, CB 48 D. Hoggard, LB 50 B. Van Pelt, LB 58 S. Nicholas, LB 59 M. Johnson, G 62 G. Lilia, G 70 L. Williams, NT 72 D. Puzzuoli, TE 81 H. Holt, WR 85 C. Weathers, WR 86 B. Brennan, TE 87 T. Tucker, WR 89 G. McNeil, DE 91 S. Clancy, DID NOT PLAY: QB 10 M. Pagel, RB 33 C. Dickey.

HOME CI	enver Br eveland		0	40							
		Browns	7	10 3	3 0	7 10	3 0	23 20	R. Karlis M. Moseley	(19) (26) (33) (29) (24)	
Team	Qtr	Clock Time	PLAY DE	SCRIPTION	I (Extra F	Point) (Driv	e Info)			SC Visitor	ORE Home
BROWNS	1	9:41	H. Fonte	not 6 yd. pa	ass from	B. Kosar (I	Л. Mosele	y, kick) (14-	86, 7:18)	0	7
BRONCOS	2	2:53	R. Karlis	19 yd. Field	d Goal (4		3	7			
BRONCOS	2	4:24	G. Willhi	te 1 yd. run	(R. Karli	is, kick) (5-	37, 1:05)			10	7
BROWNS	2	14:40	M. Mose	ley 29 yd. I	ield Goa	I (9-53, 4:0	1)			10	10
BRONCOS	3	12:10	R. Karlis	26 yd. Field	d Goal (1	1-61, 4:28)			13	10
BROWNS	4	2:22	M. Mose	ley 24 yd. I	ield Goa	I (10-76, 5	01)			13	13
BROWNS	4	9:17	B. Brenn	an 48 yd. p	ass from	B. Kosar (M. Mosel	ley, kick) (3-	52, 0:57)	13	20
BRONCOS	4	14:23	M. Jacks	on 5 yd. pa	ass from	J. Elway (F	l. Karlis, k	ick) (15-98,	4:55)	20	20
BRONCOS	5	5:48	R. Karlis	33 yd. Field	d Goal (9	-60, 5:07)				23	20



							FIN	AL IN	DIVID	JAL STATISTICS	3								
			De	nver	Bronc	os							Cleve	land B	rowns	S			
RUSHING			ATT	,	YDS	AVG		LG	TD	RUSHING		ATT		YDS	AV	G	LO	3	TD
S. Winder			26		83	3.2		9	0	K. Mack		26		94	3.	6	15	5	0
J. Elwav			4		56	14.0		34	0	B. Kosar		4		3	0.	8	3	3	0
G. Lang			3		9	3.0		4	0	H. Fontenot		3		3	1.	0	4	4	0
S. Sewell			1		1	1.0		1	0			-		-		-		-	-
G. Willhite			3		ò	0.0		2	1										
TOTAL			37		149	4.0		34	i i	TOTAL		33		100	3.	n	15	5	0
TOTAL			- 01		TKI			04		TOTAL		- 00			(D/	•	- '		
PASSING	ATT	Т	CMP	YDS			LG	IN	Rta.	PASSING	ATT	CMP	YE			TD	LG	IN	Rtg.
J. Elwav	38	В	22	244	2/1	9 1	28	1	74.9	B. Kosar	32	18	2	59	1/3	2	48	2	77.5
TOTAL	38		22	244	2/1	9 1	28	1	74.9	TOTAL	32	18	2	59 .	1/3	2	48	2	77.5
PASS RECEIVING		_		NO.	YD		AVG	LG	TD	PASS RECEIVING				NO	YDS		NG.	LG	TD
S. Watson	•			3			18.3	28	0	H. Fontenot				7	66	,	9.4	24	1
S. Sewell				3			15.7	22	0	B. Brennan				4	72		8.0	48	i
O. Mobley				3			12.0	22	0	R. Langhorne				2	35		7.5	22	0
V. Johnson				3		25	8.3	14	0	K. Mack				2	20		0.0	12	0
M. Jackson				2			12.5	20	1	C. Weathers				1	42		2.0	42	0
C. Kay				2			11.5	15	0	W. Slaughter				1	20	2	0.0	20	0
G. Willhite				2			10.0	16	0	E. Byner				1	4		4.0	4	0
S. Winder				2		2	1.0	5	0										
C. Sampson				- 1	1	0	10.0	10	0										
G. Lang				1		1	1.0	1	0										
TOTAL				22	24	14	11.1	28	1	TOTAL				18	259	1	4.4	48	2
INTERCEPTIONS			N		YDS	A۱		LG	TD	INTERCEPTIONS			NO	YDS		AVG		LG	TD
J. Ryan				1	26	26		26	0	M. Harper			1	0		0.0		0	0
R. Hunley				1	14	14		14	0					_				_	_
TOTAL				2	40	20		26	0	TOTAL			1	0		0.0		0	0
PUNTING	N	10	YDS		AVG	NET	TB	IN20	LG	PUNTING	- 1	NO	YDS	AVC		NET	TB	IN20	LG
M. Horan		6	244		40.7	34.5	0	1	48	J. Gossett		6	259	43.2	23	8.2	1	2	58
J. Elway TOTAL		1	19 263		19.0 37 .6	19.0 32.3	0 n	1	19 48	TOTAL		6	259	43.2		8.2	1	2	58
		-																LG	
PUNT RETURNS			NO	YDS		AVG	FC	LG	TD	PUNT RETURNS				YDS	AVG		FÇ		TD
G. Willhite			3	10		3.3	1	4	0	G. McNeil			3	37	12.3		1	18	0
RETURNS			3	10		3.3	1	4	0	RETURNS			3	37	12.3		1	18	0
KICKOFF RETUR	NS		NC		/DS	AVG	FC	LG	TD	KICKOFF RETURN	IS		NO	YDS		VG	FC	LG	TD
G. Lang			2		14	7.0	0	14	0	H. Fontenot			2	25		2.5	0	14	0
K. Bell			2		10	5.0	0	10	0	G. McNeil			4	80	40	0.0	0	30	0
M. Freeman			1		9	9.0	0	9	0				_				_		_
			Ę	5	33	6.6	0	14	0	RETURNS			6	105		.5	0	30	0
			0wn			Op			Out	Cleveland Brown		0wn				Opp.			Out
Denver Broncos			n			FF Re	c. Yd		Bnds			st Rec.	Yds	TD	FF	Rec.	Yds		Bnds
Denver Broncos FUMBLES Fur				/ds															
Denver Broncos FUMBLES Fur K. Woodard	0	0	0	0	0	0		0 0	0	K. Mack	2	1 0			0	0	0		0
K. Woodard K. Bell	0	0	0	0	0	0	0	0 0	0	T. Tucker	0	0 1	0	0	0	0	0	0	0
Denver Broncos FUMBLES Fur K. Woodard K. Bell	0	0	0	0	0	0	0					0 1	0	0	0	0	0	0	0
Denver Broncos FUMBLES Fur K. Woodard K. Bell K. Bishop	0	0	0	0	0	0	0	0 0	0	T. Tucker	0	0 1	0	0 0	0	0	0	0 0	0

	F	INAL TEAN	I STATISTICS		
	BRONCOS	BROWNS		BRONCOS	BROWNS
TOTAL FIRST DOWNS	22	17	PUNTS Number and Average	7-38	6-43
By Rushing	6	4	Had Blocked	0	0
By Passing	13	12	FGs – PATs Had Blocked	0-0	0-0
By Penalty	3	1	TOTAL RETURN YARDAGE (Not Including Kickoffs)	50	37
THIRD DOWN EFFICIENCY	5-18-28%	5-13-39%	No. and Yards Punt Returns	3-10	3-37
FOURTH DOWN EFFICIENCY	1-1-100%	0-0-0%	No. and Yards Kickoff Returns	5-33	6-105
TOTAL NET YARDS	374	356	No. and Yards Interception Returns	2-40	1-0
Total Offensive Plays (inc. times thrown passing)	77	66	PENALTIES Number and Yards	6-39	9-76
Average gain per offensive play	4.9	5.4	FUMBLES Number and Lost	2-0	3-1
NET YARDS RUSHING	149	100	TOUCHDOWNS	2	2
Total Rushing Plays	37	33	Rushing	1	0
Average gain per rushing play	4.0	3.0	Passing	1	2
NET YARDS PASSING	225	256	Returns	0	0
Times thrown - yards lost attempting to pass	2-19	1-3	EXTRA POINTS Made-Attempts	2-2	2-2
Gross yards passing	244	259	FIELD GOALS Made-Attempts	3-3	2-2
PASS ATTEMPTS-COMPLETIONS-HAD INTERCEPTED	38-22-1	32-18-2	SAFETIES	0	0
Average gain per pass play (inc. # thrown passing)	5.6	7.8	FINAL SCORE	23	20
			TIME OF POSSESSION	34:05	31:43

						BRON	COS	DEFEN	ISIVE STATIST	TICS							
						(bas	ed on u	ınofficia	press box statistic	s)							
PLAYER	UT	Α	TT	S-YDS	I-YDS	PD	FF	FR	PLAYER	UT	Α	TT	S-YDS	I-YDS	PD	FF	FR
L. Wright	6	1	7	0-0	0-0	2	0	0	S. Foley	3	2	5	0-0	0-0	0	0	0
K. Mecklenburg	5	2	7	0-0	0-0	0	0	0	K. Woodard	3	2	5	0-0	0-0	1	0	1
R. Jones	5	2	7	1-3	0-0	0	0	0	R. Robbins	3	1	4	0-0	0-0	3	0	0
J. Ryan	4	2	6	0-0	1-26	0	0	0	S. Fletcher	3	0	3	0-0	0-0	0	0	0
T. Jáckson	2	4	6	0-0	0-0	0	0	0	R. Hunley	1	1	2	0-0	1-14	1	0	0
M. Harden	4	1	5	0-0	0-0	2	0	0	R. Dennison	1	0	1	0-0	0-0	0	0	0
T. Lilly	4	1	5	0-0	0-0	1	0	0	TEAM TOTALS	54	20	74	1-3	2-40	12	O	1



Sunday, Jan. 4, 1987 • 2 p.m. MST • Mile High Stadium • Denver

WEATHER: Sunny, 65°, Wind S 9 mph • ATTENDANCE: 76,105 • TIME: 3:09

1986 AFC Divisional Playoff Game

Rulon Jones sacked Tony Eason in the end zone for a safety with 1:37 left on the clock to halt the Patriots' final comeback drive and give Denver a 22-17 win in an AFC Divisional Playoff Game in front of 76,105 fans at Mile High Stadium. The postseason victory was the first for the Broncos since the 1977 season.

The two teams traded punts for the first nine minutes of the game before Denver began its first scoring drive. Starting at their own 20, the Broncos took four plays to reach the New England 7-yard line behind John Elway completions of 39 and 21 yards. On second-and-goal from the 4, Elway rolled around the left side and was hit just short of the goal line. He was penalized (delay of game) for spiking the ball after the play, and that sent Denver back to the 6. Two plays later. Rich Karlis made a 27-yard field goal that gave Denver a 3-0 lead.

New England mounted a 7-play, 87-yard drive later in the quarter with Eason hitting Stanley Morgan for a 19-yard touchdown. The Broncos roared right back with a 13-play, 82-vard drive that was punctuated by a 22-yard touchdown run by Elway, giving them a 10-7 lead midway through the second quarter. The Patriots tied the score on the final play of the first half with a 38-yard Tony Franklin field goal.

Denver received the kickoff to open the second half and proceeded to chew up more than nine minutes off the clock. The Broncos ran the ball 11 times on the drive, which stalled on the Patriots' 5-yard line. Karlis' 22-yard field goal put Denver up 13-10.

Five plays into the next New England drive, the Patriots took a page out of Dan Reeves' bag of tricks, scoring on a flea-flicker that ended with a 45-yard touchdown pass from Eason to Morgan that gave New England its first lead of the game at 17-13. Denver jumped right back on top, traveling 86 yards on six plays to score on a 48-yard Elway-to-Vance Johnson pass on the last play of the third quarter.

The two teams both punted three times in the fourth quarter, and the last one, a Mike Horan punt of 54 yards, backed New England to its own 10-yard line. On first down, Eason dropped back to pass but was sacked for a safety by Jones. Denver recovered the onside free kick and held on to the ball and the win.

Elway completed 13-of-32 passes for 257 yards with one score, and Sammy Winder rushed for 102 yards on 19 carries. Johnson led the Broncos with 89 receiving yards. Defensively, four different Denver players had at least one sack.

Referee — Jerry Seeman (70); Umpire — Rex Stuart (103); Line

DECEMBE

UFFE			DELEN		
WR	82	V. Johnson	LE	75	R. Jones
LT	70	D. Studdard	NT	71	G. Kragen
		K. Bishop		61	A. Townsend
C	64	B. Bryan	LOLB	50	J. Ryan
RG	60	P. Howard	LILB	77	K. Mecklenbur
RT	76	K. Lanier	RILB	98	R. Hunley
TE	85	J. Hackett	ROLB	57	T. Jackson
WR	81	S. Watson	LCB	20	L. Wright
QB	7	J. Elway	FS	43	S. Foley
RB	23	S. Winder	SS	48	R. Robbins
TE	89	O. Mobley	RCB	31	M. Harden

BRONCOS SUBSTITUTIONS: P 2 M. Horan, K 3 R. Karlis, QB 8 G. Kubiak, S 22 T. Lilly, RB 30 S. Sewell, RB 33 G. Lang, RB 35 K. Bell, CB 36 M. Haynes, CB 45 S. Wilson, RB 47 G. Willhite, LB 52 K. Woodard, LB 55 R. Dennison, LB 59 D. Comeaux, G 62 M. Freeman, G 63 M. Cooper, NT 69 T. Colorito, DE 73 S. Fletcher, T 74 D. Remsberg, WR 80 M. Jackson, WR 84 C. Sampson, WR 87 B. Micho, DE 90 F. Gilbert. DID NOT PLAY: S 49 D. Smith.

OFFE	MCE		DEFEN	ICE	
OFFE	NOE		DELEI	ISE	
WR	86	S. Morgan	LE	96	B. Williams
LT	76	B. Holloway	NT	90	T. Williams
LG	66	P. Fairchild	RE	60	G. Veris
C	58	P. Brock	LOLB	56	A. Tippett
RG	61	R. Wooten	LILB	52	J. Rembert
RT	68	D. Haley	RILB	50	L. McGrew
TE	48	G. Baty	ROLB	55	D. Blackmon
WR	80	I. Fryar	LCB	43	E. Gibson
QB	11	T. Eason	FS	31	F. Marion
FB	30	M. Tatupu	SS	38	R. James
HB	33	T. Collins	RCB	26	R. Clayborn

PATRIOTS SUBSTITUTIONS: K 1 T. Franklin, P 3 R. Camarillo, RB 21 R. Dupard, DB 22 E. Profit, CB 23 R. McSwain, RB 27 G. Hawthorne, S 28 J. Bowman, RB 32 C. James, LB 59 S. Doig, T 62 B. Bain, C 64 T. Matich, C 75 G. Morriss, WR 81 S. Starring, WR 82 D. Williams, WR 83 C. Jones, TE 88 W. Scott, NT 65 M. Ruth, LB 95 E. Reynolds, DE 97 M. Hodge, NT 98 D. Owens, DID NOT PLAY: OB 12 T. Ramsev, OB 14 S. Grogan, DB 42 R. Lippett.

FIELD GOALS (made () & missed)

TOTAL

ОТ

Judge — Ray Dodez (74): Side Judge — Bob Rice (80): Head Linesman — Burl Toler (37); Back Judge — Jim Poole (92); Field Judge — Ron Spitler (119).

VISITOR HOME	New Eng Denver B	land Patriots roncos	3	10 7	7 10	0 2	_	17 22	T. Franklin R. Karlis	(38) (27) ((22)	
Team		Clock Time	PLAY DE	SCRIPTIO	N (Extra P	oint) (Driv	e Info)				SC(Visitor	ORE Home
BRONCO	OS 1	12:12	R. Karlis	27 yd. Fie	ld Goal (8-	71, 3:07)					0	3
PATRIO [*]	TS 2	0:56	S. Morga	n 19 yd. p	ass from 7	T. Eason (1	. Franklin,	kick) (7-87	, 2:24)		7	3
BRONCO	OS 2	7:18	J. Elway	22 yd. rur	(R. Karlis	, kick) (13	-82, 6:22)				7	10
PATRIO [*]	TS 2	14:58	T. Frankli	n 38 yd. F	ield Goal (5-8, 0:56)					10	10
BRONCO	OS 3	9:10	R. Karlis	22 yd. Fie	ld Goal (15	5-80, 9:10					10	13
PATRIO [*]	TS 3	12:10	S. Morga	n 45 yd. p	ass from 7	T. Eason (1	. Franklin,	kick) (5-78	, 3:00)		17	13
BRONCO	OS 3	15:00	V. Johnson	n 48 yd.	pass from	J. Elway (R. Karlis, k	ick) (6-86,	2:50)		17	20
BRONCO	OS 4	13:23	Safety-	. Eason t	ackled in e	nd zone by	R. Jones				17	22



						FIN	AL IN	IDIVID	UAL STATISTICS	S								
		New	Engla	and P	atriots							Der	ver Bro	ncos	8			
RUSHING		ATT	1	YDS	AV	a .	LG	TD	RUSHING		A	TT	YDS	A۱	/G	L	G	TD
T. Collins		5		46	9.:	2	23	0	S. Winder			19	102	5	5.4	1	6	0
C. James		10		31	3.	1	17	0	G. Lang			11	44	4	1.0		4	0
T. Eason		2		23	11.	5	13	0	J. Elway			5	18	3	3.6		2	1
R. Dupard		5		18	3.	3	8	0	K. Bell			2	12	6	6.0		8	0
G. Hawthorne		1		5	5.)	5	0	S. Sewell			2	8	4	1.0		8	0
I. Fryar		1		-2	-2.)	-2	0	G. Willhite			3	4	1	.3		3	0
TOTAL		24		121	5.	0	23	0	TOTAL			42	188	4	.5	2	2	1
				TK	D/								TI	(D/				
PASSING	ATT	CMP	YDS	,	YD TI) LG	IN	Rta.	PASSING	AT	T CI	MP Y	'DS	YD	TD	LG	IN	Rtg.
T. Fason	24	13	194	6/	44 :	45	0	108.7	J. Elway	3	2	13	257	1/4	1	49	2	53.8
TOTAL	24	13	194	6/	44 2	2 45	Ö	108.7	TOTAL	3			257	1/4	1	49	2	53.8
PASS RECEIVING			NO	Y	DS	AVG	LG	TD	PASS RECEIVING	,			NO	YDS		AVG	LG	TD
T. Collins			4		46	11.5	20		V. Johnson	•			4	89		22.3	48	1
S. Morgan			3		00	33.3	45	2	S. Sewell				3	41		13.7	39	0
G. Baty			3		31	10.3	13	0	O. Moblev				2	69		34.5	49	
I. Frvar			2		11	5.5	7	0	S. Watson				1	21		21.0	21	0
G. Hawthorne			1		6	6.0	6	0	B. Micho				i	20		20.0	20	
G. Hawaioilio					U	0.0	0	·	S. Winder				i	16		16.0	16	0
									G. Lang				i	1		1.0	1	0
TOTAL			13	1	94	14.9	45	2	TOTAL				13	257		19.8	49	
INTERCEPTIONS		N	0	YDS	A	VG	LG	TD	INTERCEPTIONS			NO	YDS		AVG	ì	LG	TD
R. McSwain			1	2	2	2.0	2	0										
J. Rembert			1	()	0.0	0	0										
TOTAL			2	2	2	1.0	2	0	TOTAL			0	0		0.0)	_	0
PUNTING	NO	YDS	;	AVG	NET	ТВ	IN20	LG	PUNTING		NO	YDS	AVO	3	NET	ТВ	IN20	LG
R. Camarillo	9	452	,	50.2	41.9	2	0	60	M. Horan		5	245	49.	n .	42.4	1	3	
									J. Elwav		1	31			11.0	1	1	
TOTAL	9	452	2	50.2	41.9	2	0	60	Total		6	276	46.0	0 :	34.2	2	4	54
PUNT RETURNS		NO	YDS	:	AVG	FC	LG	TD	PUNT RETURNS			NO	YDS	AV	G	FC	LG	TD
I. Fryar		2	13		6.5	0	9	.0	G. Willhite			1	9	9.		1	9	
,		_				-	-	-	V. Johnson			3	26	8.	7	0	13	
RETURNS		2	13	3	6.5	0	9	0	RETURNS			4	35	8.		1	13	
KICKOFF RETURN	S	NO) Y	/DS	AVG	FC	LG	TD	KICKOFF RETUR	NS		NO	YDS	P	WG	FC	LG	TD:
S. Starring		2	2	31	15.5	0	21	0	G. Lang			1	21	2	1.0	0	21	0
									K. Bell			3	63	2	1.0	0	35	5 0
RETURNS		1	2	31	15.5	0	21	0	Returns			4	84	2	1.0	Ö	35	5 0
New England Pat	riots	Own			0	op.		Out	Denver Broncos		Ow	/n			Орр			Out
	Lost	Rec.	Yds	TD	FF R		s TD	Bnds	FUMBLES Fu	ım l	Lost Re	c. Yd	s TD	FF	Rec		s TD	Bnds
T. Eason 1		0	0	0	0		0 0	0										
P. Brock 0		1	0	0	0		0 0	0										
TOTAL 1		1	Ō	Ō	Ō		0	Ō	TOTAL	0	0	0	0 0	0	- 1) (0	0

	F	INAL TEAM	I STATISTICS		
ı	PATRIOTS	BRONCOS		PATRIOTS	BRONCOS
TOTAL FIRST DOWNS	12	23	PUNTS Number and Average	9-50	6-46
By Rushing	6	12	Had Blocked	0	(
By Passing	13	9	FGs – PATs Had Blocked	0-0	0-0
By Penalty	0	2	TOTAL RETURN YARDAGE (Not Including Kickoffs)	15	35
THIRD DOWN EFFICIENCY	2-12-17%	5-15-33%	No. and Yards Punt Returns	2-13	4-3
FOURTH DOWN EFFICIENCY	0-0-0%	0-0-0%	No. and Yards Kickoff Returns	2-31	4-8
TOTAL NET YARDS	271	441	No. and Yards Interception Returns	2-2	0-0
Total Offensive Plays (inc. times thrown passing)	54	75	PENALTIES Number and Yards	5-45	3-20
Average gain per offensive play	5.0	5.9	FUMBLES Number and Lost	1-0	0-0
NET YARDS RUSHING	121	188	TOUCHDOWNS	2	2
Total Rushing Plays	24	42	Rushing	0	
Average gain per rushing play	5.0	4.5	Passing	2	
NET YARDS PASSING	150	253	Returns	0	(
Times thrown – yards lost attempting to pass	6-44	1-4	EXTRA POINTS Made-Attempts	2-2	2-
Gross yards passing	194	257	FIELD GOALS Made-Attempts	1-1	2-
PASS ATTEMPTS-COMPLETIONS-HAD INTERCEPTED	24-13-0	32-13-2	SAFETIES	1	
Average gain per pass play (inc. # thrown passing)	5.0	7.7	FINAL SCORE	17	2
			TIME OF POSSESSION	24:31	35:2

					I	BRON	cos	DEFEN	ISIVE STATIST	TICS							
						(bas	ed on u	nofficia	press box statistic	s)							
PLAYER	UT	Α	TT	S-YDS	I-YDS	PD	FF	FR	PLAYER	UT	Α	TT	S-YDS	I-YDS	PD	FF	FR
J. Ryan	9	1	10	1-8	0-0	0	0	0	S. Wilson	2	0	2	0-0	0-0	3	0	0
S. Foley	3	2	5	0-0	0-0	0	0	0	G. Kragen	1	1	2	0-0	0-0	0	0	0
R. Hunley	3	2	5	0-0	0-0	1	0	0	K. Woodard	0	2	2	0-0	0-0	0	0	0
F. Gilbert	4	0	4	1-8	0-0	0	0	0	R. Dennison	1	0	1	0-0	0-0	0	0	0
M. Harden	4	0	4	0-0	0-0	0	0	0	L. Wright	1	0	1	0-0	0-0	0	0	0
R. Jones	3	1	4	2-19	0-0	0	0	0	Team	1	0	1	1-4	0-0	0	0	0
K. Mecklenburg	3	1	4	1-5	0-0	0	0	0	M. Haynes	0	1	1	0-0	0-0	0	0	0
T. Jackson	2	2	4	0-0	0-0	0	0	0	D. Comeaux	0	1	1	0-0	0-0	0	0	0
R. Robbins	3	0	3	0-0	0-0	0	0	0	S. Fletcher	0	1	1	0-0	0-0	0	Ó	Ó
T. Lilly	2	0	2	0-0	0-0	0	0	0	D. Smith	0	0	0	0-0	0-0	0	0	0
A. Townsend	2	0	2	0-0	0-0	0	0	0	TEAM TOTALS	47	15	62	6-44	0-0	4	0	0

HB 87 J. Wright





Pittsburah 24. Denver 17

Sunday, Dec. 30, 1984 • 2 p.m. MST • Mile High Stadium • Denver

WEATHER: Mostly Sunny, 52°, Wind N 7 mph • ATTENDANCE: 74,981 • TIME: 3:11

1984 AFC Divisional Playoff Game

The Denver Broncos, after posting the most regular-season wins in franchise history with a 13-3 record, lost an AFC Divisional Playoff Game to the Pittsburgh Steelers 24-17 in front of 74.981 fans at Mile High Stadium.

Denver had two possessions in the final two minutes of the game with a chance to tie but failed to score as Pittsburgh advanced to the AFC Championship Game.

The Broncos' opportunistic defense recovered two Steelers fumbles in the first quarter. Denver was unable to capitalize on the first takeaway with Rich Karlis missing a 39-yard field goal attempt. Pittsburgh then lost a fumble on its next play, setting up a 9-vard touchdown pass from John Elway to running back Jim Wright that gave the Broncos a 7-0 lead.

Pittsburgh scored on a 28-vard field goal on the first play of the second guarter, and just before halftime, the Steelers took a 10-7 lead on Frank Pollard's 1-yard touchdown run.

Denver tied the game early in the third quarter on a 21-yard Karlis field goal. The Broncos regained their lead midway through the quarter on their next possession, scoring on a 20yard pass from Elway to wide receiver Steve Watson.

The Steelers answered with a scoring drive of their own, tying the game at 17 on a 10-yard Mark Malone-to-Louis Lipps pass 11:41 into the third quarter.

A turnover by the Broncos late in the game set up the Steelers' game-winning touchdown. Pittsburgh's Eric Williams intercepted an Elway pass and returned it to the Denver 2-yard line with only 2:45 left in the game, and two plays later. Pollard scored on a rush to give the Steelers a 24-17 advantage. Denver couldn't move the ball on its final two possessions as time expired.

Elway finished the game with 184 yards on 19-of-37 passing with two touchdowns and two interceptions. Watson led all players with 177 yards on 11 catches with one touchdown and a long reception of 52 yards.

Pittsburgh's defense limited the Broncos to just 51 yards on 22 carries (2.3 avg.) and held Denver to just 4-of-13 (30.8%) success on third downs.

The Steelers' offense racked up 381 yards of total offense, and Malone completed 17-of-28 passes for 224 yards with one touchdown. Pollard led all players with 99 yards on 16 carries (6.2 avg.) and scored a pair of touchdowns while Walter Abercrombie added 75 yards on 17 carries as part of a Pittsburgh ground game that totaled 169 yards.

Referee — Fred Wyant (11); Umpire — Art Demmas (78); Line Judge — Vern Marshall (94): Side Judge — Royal Cathcart (16): Head Linesman — Dale Williams (8); Back Judge — Dick Hantak (105); Field Judge - Bob Lewis (18).

		DENVER	BRON	CO	S
OFFE	NSE		DEFEN	ISE-	
WR	85	D. Summers	LE	79	B. Chavous
LT	70	D. Studdard	NT	68	R. Carter
LG	54	K. Bishop	RE	75	R. Jones
C	64	B. Bryan	LOLB	50	J. Ryan
RG	60	P. Howard	LILB	55	R. Dennison
RT	76	K. Lanier	RILB	58	S. Busick
TE	88	C. Kay	ROLB	57	T. Jackson
WR	81	S. Watson	LCB	20	L. Wright
RB	23	S. Winder	SS	49	D. Smith
QB	7	J. Elway	FS	43	S. Foley

BRONCOS SUBSTITUTIONS: P 1 C. Norman, K 3 R. Karlis, S 22 T. Lilly, RB 24 R. Parros, DB 28 R. Jackson, RB 33 G. Lang, RB 39 J. Myles, CB 45 S. Wilson, RB 47 G. Willhite, DB 48 R. Robbins, LB 52 K. Woodard, LB 59 D. Comeaux, DL 61 A. Townsend, G 62 M. Freeman, DE 65 W. Bowyer, NT 66 S. Garnett, T 72 M. Graves, OL 74 W. Hood, DE 77 K. Mecklenburg, WR 80 R. Alexander, WR 84 C. Sampson, LB 98 R. Hunley. DID NOT PLAY: QB 8 G. Kubiak, 26 C. Brewer, 67 G. Hyde, 69 B. Manor.

RCB 31 M. Harden

PITTSBURGH STEELERS

OFFE	NSE		DEFEN	ISE -	
0111	NOL		DELLE	IUL	
WR	82	J. Stallworth	LE	95	J. Goodman
LT	63	P. Rostosky	NT	67	G. Dunn
LG	73	C. Wolfley	RE	64	E. Nelson
C	52	M. Webster	LOLB	57	M. Merriweather
RG	74	T. Long	LILB	50	D. Little
RT	62	T. Ilkin	RILB	56	R. Cole
TE	81	D. Nelson	ROLB	53	B. Hinkle
WR	83	L. Lipps	LCB	49	D. Woodruff
QB	16	M. Malone	RCB	41	S. Washington
RB	34	W. Abercrombie	SS	31	D. Shell
FB	30	F. Pollard	FS	21	E. Williams

STEELERS SUBSTITUTIONS: K 1 G. Anderson, P 5 C. Colquitt, CB 22 R. Woods, TE 23 L. Brown, RB 24 R. Erenberg, RB 26 S. Gillespie, S 28 E. Williams, CB 29 R. Johnson, CB 33 H. Clayton, RB 38 E. Veals, RB 40 A. Corley, LB 54 C. Bigham, LB 59 T. Seabaugh, C. 60 R. Rasmussen, T 72 R. Snell, DE 78 M. Catano, WR 80 W. Capers, WR 85 C. Sweeney, WR 87 W. Thompson, LB 90 B. Kohrs, DE K. 92 Gary, DE K. 93 Willis, TE 89 B. Cunningham. DID NOT PLAY: QB 10 S. Campbell, QB 19 D. Woodley, G 61 B. Wingle, T 77 S. August.

			1	2	3	4	OT	TOTAL	Т	FIELD GOALS	(made () & mis	sed)
	Pittsburg Denver B	h Steelers	0	10	7 10	7 0	_	24 17		G. Anderson R. Karlis	(28) 40V 39WR 5		
IOWL	Deliver D		1	U	10	U		17		n. Nams	JOWIN J	- ()	
Team		Clock Time	PLAY DE	SCRIPTIO	N (Extra Po	oint) (Driv	re Info)					SCO /isitor	Home
BRONCO	S 1	8:30	J. Wrigh	t 9 yd. pas	s from J. E	lway (R. I	Karlis, kick	(5-22, 2:	25)			0	7
STEELER	RS 2	0:04	G. Ander	son 28 yd	. Field Goal	(12-62, 6	6:16)					3	7
STEELER	RS 2	13:46	F. Pollare	d 1 yd. run	(G. Anders	son, kick)	(8-78, 1:5	6)				10	7
BRONCO	S 3	2:50	R. Karlis	21 yd. Fie	ld Goal (4-	0, 1:47)						10	10
BRONCO	S 3	7:45	S. Watso	on 20 yd. r	ass from J	. Elway (F	R. Karlis, k	ick) (6-46,	3:01)		10	17
STEELER	RS 3	11:41	L. Lipps	10 yd. pas	s from M.	Malone (G	a. Anderso	n, kick) (7-	-66,	3:46)		17	17
STEELER	RS 4	13:01	F. Pollar	d 2 vd. run	(G. Anders	son, kick)	(3-2, 1:36)		•		24	17

						FI	NAL	. IN	DIVID	JAL STATISTICS	3								
		Pitt	sburg	jh Ste	elers								Denv	er Bro	ncos				
RUSHING		ATT		YDS	AV	3	L	G	TD	RUSHING		ATT	١	/DS	AV	G	L	G	TE
F. Pollard		16		99	6.:	2	2	3	2	S. Winder		15		37	2.	5		9	(
W. Abercrombie		17		75	4.4	4	1	8	0	J. Elway		4		16	4.	0	1	3	C
E. Veals		1		1	1.0	Ď		1	0	G. Willhite		1		1	1.	0		1	Ċ
L. Lipps		1		'n		n		n	n	B. Parros		1		n	0.			n	Ċ
M. Malone		5		-6	-1.			n	0	S. Watson		i		-3	-3.			3	C
TOTAL		40		169	4.		2		2	TOTAL		22		51	2.		1		ū
TOTAL		-10		TK		-		_		TOTAL					(D/				
PASSING	ATT	CMP	YDS		υ/ ′D TC) L	e i	N	Rta.	PASSING	ATT	CMP	YD			TD	LG	IN	Rtg.
M. Malone	28	17	224				5	0	97.9	J. Elway	37	19	18		37	2	21	2	61.1
IVI. IVIAIUITE	20	17	224	+ 2/	12		.5	U	97.9	G. Willhite	1	19	5	,	37 1/0	0	52		118.8
TOTAL	28	47	00/				_	0	07.0	TOTAL	38	20				0 2	52 52	2	67.4
TOTAL		17	224				5		97.9		38	20	23		37				
PASS RECEIVING			NO	YI		AVG		.G	TD	PASS RECEIVING			-	10	YDS		AVG	LG	TD
L. Lipps			5		86	17.2		25	1	S. Watson				11	177		16.1	52	1
F. Pollard			4		48	12.0		17	0	S. Winder				4	22		5.5	8	0
J. Stallworth			3		38	12.7		14	0	J. Wright				2	16		8.0	9	
W. Abercrombie			3		18	9.0		6	0	G. Willhite				2	12		6.0	8	0
B. Cunningham			1		19	19.0		19	0	R. Alexander				1	9		9.0	9	0
R. Thompson			1		15	15.0		15	0										
TOTAL			17	2	24	13.2	:	25	1	TOTAL			- 2	20	236	1	11.8	52	2
INTERCEPTIONS		1	NO	YDS	А	VG	L	G	TD	INTERCEPTIONS		N	10	YDS		AVG		LG	TD
E. Williams			1	28	2	8.0	2	8	0										
G. Dunn			1	6		6.0		6	0										
TOTAL			2	34	13	7.0	2	8	0	TOTAL			0	0		0.0		_	0
PUNTING	NO	YD	S	AVG	NET	Т	ΒΙ	N20	LG	PUNTING	N	, (YDS	AVG	i 1	NET	TB	IN20	L LG
C. Colquitt	2	8	5	42.5	34.0		0	0	46	C. Norman		4	169	42.3	3 4	0.0	0	1	51
(BLOCKED)	1		0	0.0	0.0		0	0	0										
TOTAL	3	8	5	28.3	25.3		0	0	46	TOTAL		1	169	42.3	3 4	0.0	0	1	51
PUNT RETURNS		NO	YD	S	AVG	FC	L	G	TD	PUNT RETURNS		N	0 Y	/DS	AVG	ì	FC	LG	TD
L. Lipps		3		9	3.0	0		7	0	G. Willhite			2	17	8.5	5	0	17	0
RETURNS		3		9	3.0	0		7	0	RETURNS			2	17	8.5	5	0	17	0
KICKOFF RETURN	IS	N	0	YDS	AVG	FC	:	LG	TD	KICKOFF RETURN	IS	-	10	YDS	A۱	/G	FC	LG	i TD
L. Lipps			3	73	24.3	()	34	0	G. Willhite			2	56	28	3.0	0	31	
R. Erenbera			1	29	29.0	Č)	29	0	G. ************************************			-	00			•	٠.	
RETURNS				102	25.5	ì)	34	Ö	RETURNS			2	56	28	.0	0	31	1 0
Pittsburah Steele	re	Own			n	op.			Out	Denver Broncos		Own				Opp.			Out
	ı Lost		Yds	TD	FF Re		/ds	TD	Bnds		m Los		Yds	TD		Rec.	Yds	: TD) Bnds
M. Malone 2		0	0	.0	0	0	0	0	0	J. Elway	1 (0	.0	0	0			
L. Lipps 1		1	0	0	0	0	0	0	0	A. Townsend	0 0		0	0	0	1	Č		
L. Lippo	. 0			U	U	U			U	T. Jackson	0 (0	0	0	i			
										G. Willhite	1 (-	0	0	0	0	(-	-
TOTAL 3	3 2	1	0	0	0	0	0	0	0	TOTAL	2 (0	0	0	2			
IUIAL C	, 2	- '	U	U	U	U	U	U	U	IUIAL	٠ ١	. 2	U	U	U			, ,	U

	F	INAL TEAN	I STATISTICS		
	STEELERS	BRONCOS		STEELERS	BRONCOS
TOTAL FIRST DOWNS	25	15	PUNTS Number and Average	3-28	4-42
By Rushing	12	4	Had Blocked	1	0
By Passing	13	11	FGs – PATs Had Blocked	0-0	0-0
By Penalty	0	0	TOTAL RETURN YARDAGE (Not Including Kickoffs)	145	73
THIRD DOWN EFFICIENCY	5-13-39%	4-13-31%	No. and Yards Punt Returns	3-9	2-17
FOURTH DOWN EFFICIENCY	0-0-0%	0-1-0%	No. and Yards Kickoff Returns	4-102	2-56
TOTAL NET YARDS	381	250	No. and Yards Interception Returns	2-34	0-0
Total Offensive Plays (inc. times thrown passing)	70	64	PENALTIES Number and Yards	4-30	1-5
Average gain per offensive play	5.4	3.9	FUMBLES Number and Lost	3-2	2-0
NET YARDS RUSHING	169	51	TOUCHDOWNS	3	2
Total Rushing Plays	40	22	Rushing	2	0
Average gain per rushing play	4.2	2.3	Passing	1	2
NET YARDS PASSING	212	199	Returns	0	C
Times thrown – yards lost attempting to pass	2-12	4-37	EXTRA POINTS Made-Attempts	3-3	2-2
Gross yards passing	224	236	FIELD GOALS Made-Attempts	1-4	1-3
PASS ATTEMPTS-COMPLETIONS-HAD INTERCEPTED	28-17-0	38-20-2	SAFETIES	0	C
Average gain per pass play (inc. # thrown passing)	7.1	4.7	FINAL SCORE	24	17
			TIME OF POSSESSION	32:52	27:08

						BRON	cos	DEFEN	ISIVE STATIST	ICS							
						(bas	ed on u	ınofficia	l press box statistic	s)							
PLAYER	UT	Α	TT	S-YDS	I-YDS	PD	FF	FR	PLAYER	UT	Α	TT	S-YDS	I-YDS	PD	FF	FR
D. Smith	9	2	11	0-0	0-0	0	0	0	R. Hunley	2	0	2	0-0	0-0	0	0	0
S. Busick	8	0	8	0-0	0-0	0	0	0	W. Bowyer	1	1	2	0-0	0-0	0	0	0
L. Wright	8	0	8	0-0	0-0	2	0	0	D. Comeaux	1	- 1	2	0-0	0-0	0	0	0
S. Foley	6	2	8	0-0	0-0	1	0	0	K. Mecklenburg	- 1	1	2	0-0	0-0	0	0	0
R. Dennison	4	3	7	0-0	0-0	0	0	0	R. Robbins	1	1	2	0-0	0-0	2	0	0
J. Ryan	4	3	7	1-0	0-0	0	0	0	S. Wilson	- 1	1	2	0-0	0-0	0	0	0
R. Jones	5	0	5	1-12	0-0	0	0	0	T. Lilly	1	0	1	0-0	0-0	0	0	0
M. Harden	4	0	4	0-0	0-0	1	0	0	R. Carter	1	0	1	0-0	0-0	0	0	0
T. Jackson	2	2	4	0-0	0-0	1	0	1	A. Townsend	0	0	0	0-0	0-0	0	0	1
B. Chavous	2	0	2	0-0	0-0	0	0	0	TEAM TOTALS	61	17	78	2-12	0-0	7	0	2



Seattle 31, Denver 7

Saturday, Dec. 24, 1983 • 1 p.m. PST • Kingdome • Seattle

WEATHER: Indoors • ATTENDANCE: 60.752 • TIME: 2:53

1983 AFC Wild Card Playoff Game

The Seattle Seahawks broke open a close contest against the Denver Broncos with two second-half Dave Krieg touchdown passes that propelled them to a 31-7 win in an AFC Wild Card Playoff Game in front of 60,752 fans at the Kingdome.

It didn't take the Seahawks long to get on the scoreboard as they traveled 62 yards on eight plays during their first offensive possession for a touchdown. Krieg connected with Steve Largent on a 17-yard scoring pass for a 7-0 lead with less than five minutes gone in the first quarter.

Later that period, the Broncos came back to tie the game after they mounted a 9-play, 76-yard touchdown drive. The score came on a 13-vard pass from Steve DeBerg to Jesse Myles.

Denver looked poised to take the lead, but Seattle cornerback Kerry Justin intercepted a DeBerg pass on the Broncos' next drive to end the threat. Seattle drove to Denver's 20-yard line, where Norm Johnson converted a 37-yard field goal.

On its next possession, Denver drove to the Seattle 4-yard line, but a fumble by running back Gerald Willhits was recovered by safety Paul Moyer. The Seahawks were able to run out the clock in the first half and hold on to their 10-7 lead.

The second half belonged to the Seahawks. Krieg passed for two more touchdowns and fullback David Hughes ran for another, making the score 31-7.

In the third quarter, Seattle travelled 73 yards on five plays and scored on Krieg's second touchdown pass of the game that went to tight end Pete Metzelaars.

Krieg threw his third touchdown pass of the afternoon early in the fourth quarter to give Seattle a 24-7 lead. He found wide receiver Paul Johns for an 18-yard touchdown strike, which capped a 9-play, 61-yard drive.

The Seahawks' final points came late in the fourth quarter when Hughes scored on a 2-vard run.

Despite totaling 360 yards of offense, Denver could not keep up with Seattle. Three turnovers—interceptions by DeBerg and John Elway along with a fumble by Willhite—proved to be the difference. DeBerg ended the game with 131 yards on 14-of-19 passing, and Elway added 123 yards on 10-of-15 passing in his first career postseason game.

For the Seahawks, Krieg completed 12-of-13 passes for 200 yards with three touchdowns and no interceptions. He finished with a perfect 158.3 passer rating.

OFFICIALS

Referee — Red Cashion (43); Umpire — John Keck (67); Line Judge — Dick McKenzie (41); Side Judge — Gil Mace (90); Head Linesman — Sid Semon (109); Back Judge — Don Wedge (28); Field Judge — Bob Wortman (84).

DENVER BRONCOS

OFFE	MCE		DEFEN	IGE -	
UIIL	NOL		DLILIN	IOL	
WR	84	C. Sampson	LE	79	B. Chavous
LT	70	D. Studdard	NT	68	R. Carter
LG	54	K. Bishop	RE	75	R. Jones
C	64	B. Bryan	LOLB	50	J. Ryan
RG	60	P. Howard	RT	72	D. Latimer
RT	76	K. Lanier	RILB	53	R. Gradishar
TE	85	R. Egloff	ROLB	57	T. Jackson
WR	81	S. Watson	LCB	20	L. Wright
QB	17	S. DeBerg	RCB	31	M. Harden
RB	23	S. Winder	SS	49	D. Smith
FB	34	N. Poole	FS	43	S. Foley

BRONCOS SUBSTITUTIONS: K 3 R. Karlis, QB 7 J. Elway, P 11 L. Prestridge, CB 21 M. Dupree, DB 28 R. Jackson, S 29 W. Myers, DB 37 S. Trimble, RB 39 J. Myles, CB 45 S. Wilson, HB 46 D. Preston, RB 47 G. Willhite, LB 52 K. Woodard, LB 55 R. Dennison, LB 58 S. Busick, LB 59 D. Comeaux, G 62 T. Glasic, G 63 M. Cooper, DE 65 W. Bowyer, DE 66 B. Manor, T 67 K. Uecker, T 74 J. Baker, LB 77 K. Mecklenburg, DE 78 R. Stachowski, WR 82 Z. Thomas, TE 83 J. Sawyer, TE 88 R. Odoms, DID NOT PLAY: QB 8 G. Kubiak.

SEATTLE SEAHAWKS

OFFE	NSE		DEFEN	ISE -	
			DELLE	IUL	
TE	88	P. Metzelaars	LE	79	J. Green
LT	64	R. Essink	NT	72	J. Nash
LG	65	E. Bailey	RE	77	J. Bryant
C	59	B. Bush	LOLB	58	B. Scholtz
RG	61	R. Pratt	LILB	52	J. Norman
RT	76	S. August	RILB	53	K. Butler
TE	87	C. Young	ROLB	56	G. Gaines
WR	80	S. Largent	LCB	26	K. Justin
QB	17	D. Krieg	RCB	22	D. Brown
RB	28	C. Warner	SS	45	K. Easley
FB	32	C. Bryant	FS	44	J. Harris

SEAHAWKS SUBSTITUTIONS: P 8 J. West, K 9 N. Johnson, QB 10 J. Zorn, S 21 P. Moyer, CB 27 G. Johnson, WR 29 H. Jackson, RB 31 Z. Dixon, FB 33 D. Doornink, S 35 D. Dufek, RB 37 E. Lane, CB 42 K. Simpson, FB 46 D. Hughes, LB 51 S. Merriman, LB 57 S. Robinson, LB 63 M. Hicks, G 66 B. Dugan, DE 70 D. Irvin, DT 74 M. Tuiasosopo, WR 83 C. Castor, DE 84 S. Clancy, WR 85 P. Johns, TE 86 M. Tice, WR 89 B. Walker. DID NOT PLAY: WR 55 M. Jackson, C 62 K. Kauahi, G 67 R. McKenzie. T 69 M. Hernandez.

				1	2	3	4	OT.	TOTAL	FIELD GOALS	(made	() & mi:	ssed)
VISITOR	Den	ver Br	oncos	7	0	0	0	_	7				
HOME	Seat	ttle Se	ahawks	7	3	7	14	_	31	N. Johnson	(37)		
Team			Clock Time	PLAY DE	SCRIPTIO	N (Extra P	oint) (Driv	re Info)				SCC Visitor	RE Home
SEAHAV	VKS	1	4:42	S. Large	nt 17 yd. p	ass from I	D. Krieg (N	I. Johnsor	n, kick) (8-62	2, 4:33)		0	7
BRONCO	OS	1	11:22	J. Myles	13 yd. pas	s from S.	DeBerg (R	R. Karlis, k	rick) (9-76, 4	:08)		7	7
SEAHAV	/KS	2	5:35	N. Johns	on 37 yd.	Field Goal	(9-32, 4:3	3)				7	10
SEAHAV	/KS	3	7:02	P. Metzel	aars 5 yd.	pass from	D. Krieg ((N. Johns	on, kick) (5-1	73, 3:19)		7	17
SEAHAV	VKS	4	0:04	P. Johns	18 yd. pas	s from D.	Krieg (N.	Johnson,	kick) (9-61,	4:17)		7	24
SEAHAV	VKS	4	5:26	D. Hughe	es 2 yd. rui	n (N. Johr	son, kick)	(9-64, 4:4	43)	,		7	31



BRONCOS

		_				FIM	AI IN		JAL STATISTIC	9			_				
						FIN.	AL IN	ועוויוע	JAL STATISTIC	3							
		D	enver	Bronc	os						S	eatti	e Seaha	awks			
RUSHING		ATT	Υ	/DS	AVG		LG	TD	RUSHING		ATT	1	YDS	AVG	L		TD
S. Winder		16		59	3.7		35	0	C. Warner		23		99	4.3		5	0
N. Poole		7		25	3.6		7	0	D. Hughes		3		16	5.3		9	1
J. Elway		3		16	5.3		11	0	C. Bryant		5		15	3.0		4	0
G. Willhite		5		16	3.2		6	0	D. Krieg		3		9	3.0		6	0
C. Sampson		1		8	8.0		8	0	Z. Dixon		3		4	1.3		5	0
S. Watson		1		1	1.0		1	0	J. Zorn		1		2	2.0		2	0
TOTAL		33		125	3.8		35	0	TOTAL		38		145	3.8	1	5	1
				TKE)/								TKI	D/			
PASSING	ATT	CMP	YDS			LG	IN	Rtg.	PASSING	ATT	CMP	YD			LG	IN	Rtg.
S. DeBerg	19	14	131	2/1		22	1	87.8	D. Krieg	13	12	20	0 2/2	21 3	41	0	158.3
J. Elway	15	10	123			31	1	64.0									
TOTAL	34	24	254	2/1	9 1	31	2	77.3	TOTAL	13	12	20	0 2/2	1 3	41	0 .	158.3
PASS RECEIVING			NO	YD	S	AVG	LG	TD	PASS RECEIVING	3		1	10	YDS	AVG	LG	TD
J. Myles			7	7	3	10.4	18	1	S. Largent				4	76	19.0	34	1
S. Watson			4	5	1	12.8	22	0	C. Warner				3	22	7.3	9	0
N. Poole			4	1	7	4.3	8	0	P. Johns				2	59	29.5	41	1
C. Sampson			3	5	2	17.3	31	0	C. Young				2	38	19.0	28	0
S. Winder			2	1	3	6.5	11	0	P. Metzelaars				1	5	5.0	5	
Z. Thomas			1	1	9	19.0	19	0									
R. Egloff			1	1	6	16.0	16	0									
S. Wilson			1	1	2	12.0	12	0									
G. Willhite			1		1	1.0	1	0									
TOTAL			24	25	4	10.6	31	1	TOTAL				12	200	16.7	41	3
INTERCEPTIONS		ı	00	YDS	A۱	'G	LG	TD	INTERCEPTIONS			NO	YDS	AV	G	LG	TD
									K. Justin			1	45	45	.0	45	0
									G. Johnson			1	0	0	.0	0	0
TOTAL			0	0	0	.0	_	0	TOTAL			2	45	22	.5	45	0
PUNTING	NO	YD	S	AVG	NET	ТВ	IN20	LG	PUNTING	N	10	YDS	AVG	NET	тв	IN20	LG
L. Prestridae	4	19	1 4	47.8	33.3	0	0	49	J. West	-	3	125	41.7	38.3	3 0	0	
TOTAL	4	19	1 4	47.8	33.3	0	0	49	TOTAL		3	125	41.7	38.3	0	0	47
PUNT RETURNS		NO	YDS	: .	AVG	FC	LG	TD	PUNT RETURNS			10 1	/DS	AVG	FC	LG	TD
Z. Thomas		3	10		3.3	0	6	0	P. Johns			4	58	14.5	0	19	
RETURNS		3	10		3.3	Ō	6	Ō	RETURNS			4	58	14.5	Ö	19	
KICKOFF RETURN	ıs	N	n v	'DS	AVG	FC	LG	TD	KICKOFF RETUR	NS		NO	YDS	AVG	FC	LG	TD
Z. Thomas			4	81	20.3	0	22	0	Z. Dixon			2	43	21.5	0	31	
S. Wilson			2	37	18.5	0	20	0	L. Dixon			-		21.0		٠.	
RETURNS			_	118	19.7	Ö	22	Ö	RETURNS			2	43	21.5	0	31	0
		Own			Op	n		Out	Seattle Seahawl	/e	Own			Ор	n		Out
Denver Broncos	Inst		Yds	TD	FF Re		: TD	Bnds		um Lo:		Yds	TD	FF Re		s TD	Bnds
Denver Broncos FUMBLES Fum			0	0	0	0 (0	C. Warner	1	0 0	0	.0	0	0 1		
FUMBLES Fum		Ω			9		. 0										
		0	·						P. IVIETZETAATS	0	0 1	0	0	0	0 (0 (
FUMBLES Fum		0							P. Metzelaars P. Mover		0 1	0	0	0) (
FUMBLES Fum	1	0	0	0	0	0 () 0	0	P. Metzetaars P. Moyer TOTAL	-			-		1 () (

FINAL TEAM STATISTICS										
E	BRONCOS	SEAHAWKS		BRONCOS	SEAHAWKS					
TOTAL FIRST DOWNS	21	17	PUNTS Number and Average	4-48	3-42					
By Rushing	5	8	Had Blocked	0	0					
By Passing	14	9	FGs – PATs Had Blocked	0-0	0-0					
By Penalty	2	0	TOTAL RETURN YARDAGE (Not Including Kickoffs)	9-128	8-146					
THIRD DOWN EFFICIENCY	9-17-53%	5-10-50%	No. and Yards Punt Returns	3-10	4-58					
FOURTH DOWN EFFICIENCY	1-2-50%	1-1-100%	No. and Yards Kickoff Returns	6-118	2-43					
TOTAL NET YARDS	360	324	No. and Yards Interception Returns	0-0	2-45					
Total Offensive Plays (inc. times thrown passing)	69	53	PENALTIES Number and Yards	5-35	3-34					
Average gain per offensive play	5.2	6.1	FUMBLES Number and Lost	1-1	1-0					
NET YARDS RUSHING	125	145	TOUCHDOWNS	1	4					
Total Rushing Plays	33	38	Rushing	0	1					
Average gain per rushing play	3.8	3.8	Passing	1	3					
NET YARDS PASSING	235	179	Returns	0	0					
Times thrown – yards lost attempting to pass	2-19	2-21	EXTRA POINTS Made-Attempts	1-1	4-4					
Gross yards passing	254	200	FIELD GOALS Made-Attempts	0-0	1-1					
PASS ATTEMPTS-COMPLETIONS-HAD INTERCEPTED		13-12-0	SAFETIES	0	0					
Average gain per pass play (inc. # thrown passing)	6.5	11.9	FINAL SCORE	7	31					
			TIME OF POSSESSION	30:57	29:03					

						BRON	cos	DEFE	NSIVE STATIS	TICS							
						(bas	ed on u	ınofficia	l press box statistic	cs)							
PLAYER	UT	Α	TT	S-YDS	I-YDS	PD	FF	FR	PLAYER	UT	Α	TT	S-YDS	I-YDS	PD	FF	FR
J. Ryan	6	1	7	0-0	0-0	0	0	0	S. Foley	2	3	5	0-0	0-0	0	0	0
S. Busick	5	1	6	0-0	0-0	0	0	0	R. Jones	2	3	5	0-0	0-0	0	0	0
T. Jackson	5	1	6	0-0	0-0	0	0	0	D. Smith	4	0	4	0-0	0-0	0	0	0
R. Gradishar	4	2	6	0-0	0-0	0	0	0	L. Wright	2	0	2	0-0	0-0	0	0	0
M. Harden	4	2	6	0-0	0-0	0	0	0	K. Woodard	2	0	2	1-11	0-0	0	0	0
B. Chavous	2	4	6	0-0	0-0	0	0	0	B. Manor	1	0	1	1-10	0-0	0	0	0
R. Carter	4	1	5	0-0	0-0	0	0	0	W. Myers	1	0	1	0-0	0-0	0	0	0
D. Latimer	4	1	5	0-0	0-0	0	0	0	TEAM TOTALS	48	19	67	2-21	0-0	0	0	0

Houston 13, Denver 7

Sunday, Dec. 23, 1979 • 3 p.m. CST • Astrodome • Houston

WEATHER: Indoors • ATTENDANCE: 48.776 • TIME: 2:59

1979 AFC Wild Card Playoff Game

Toni Fritsch kicked two field goals that provided the margin of victory as the Houston Oilers played strong second-half defense to defeat the Denver Broncos 13-7 in an AFC Wild Card Playoff Game at the Astrodome in front of 48,776 fans.

Fritsch opened the scoring with a 31-yard first-quarter field goal, which capped an 11-play, 64-yard drive.

Denver came back to take a 7-3 lead later in the opening period on a 7-yard pass from Craig Morton to running back Dave Preston. The scoring drive covered 80 yards on 11 plays.

Houston went ahead to stay on a 3-yard run by Earl Campbell at 14:14 of the second quarter. The scoring drive totaled 74 vards on nine plays, but Campbell was injured on the touchdown run and did not return to action in the second half. Houston took the 10-7 lead into halftime.

After a scoreless third quarter, Denver linebacker Bob Swenson intercepted a Gifford Nielsen pass at the Oilers' 26yard line midway through the fourth period. However, two sacks of Morton led to a 50-yard field goal attempt by Fred Steinfort that hit the upright.

On the ensuing possession, the Oilers drove for a second field goal by Fritsch, this one from 20 yards that provided the final victory margin for Houston.

Denver drove to the Houston 27-yard line at the 2-minute mark, but the Oilers' defense again rose to the occasion to stifle the threat and secure the win.

Oilers quarterback Dan Pastorini and wide receiver Ken Burrough left the contest due to injuries early in the second half, putting a severe crimp in the Houston attack. But the Broncos were able to move the ball for only 216 yards, and the tenacious Houston defense sacked Morton six times for 40 yards on the afternoon.

Morton finished the game with 144 yards on 14-of-27 passing with one touchdown and one interception. On the ground, Houston's defense held the Broncos to just 51 yards by Otis Armstrong and 29 by Larry Canada. Denver also was limited to 4-of-13 (30.8%) success on third down and was forced to punt six times in the contest.

For Houston, Pastorini threw for 149 yards on 8-of-18 passing with one interception. Campbell rushed for 50 yards on 16 carries and Carpenter added 59 vards on 16 carries.

	Ul	-FIGIALS:		
Referee — Gene	Barth (14);	Umpire — Bob	Boylston	(101);

Judge — Bill Reynolds (53); Side Judge — Royal Cathcart (16); Head Linesman — Gil Mace (90): Back Judge — Jim Kearney (107): Field Judge — Bob Lewis (18).

DENVER BRONCOS

OFFE	MGE		DEFEN	IGE -	
OIIL	NOL		DELLE	IOL	
WR	80	R. Upchurch	LE	79	B. Chavous
LT	70	D. Studdard	NT	68	R. Carter
LG	62	T. Glassic	RE	66	B. Manor
C	64	B. Bryan	LOLB	51	B. Swenson
RG	60	P. Howard	LILB	59	J. Rizzo
RT	71	C. Minor	RILB	53	R. Gradishar
TE	88	R. Odoms	ROLB	57	T. Jackson
WR	25	H. Moses	LCB	20	L. Wright
QB	7	C. Morton	RCB	43	S. Foley
RB	24	O. Armstrong	SS	36	B. Thompson
RB	32	J. Keyworth	WS	29	B. Jackson

BRONCOS SUBSTITUTIONS: P 11 L. Prestridge, QB 14 N. Weese, K 15 J. Turner, K 19 F. Steinfort, CB 23 C. Pane, RB 30 J. Jensen, RB 35 L. Canada, SS 40 C. West, RB 46. D. Preston, LB 50 J. Ryan, C 55 K. Brown, LB 56 L. Evans, LB 58 R. Nairne, DE 63 J. Grant, G 65 G. Hyde, DT 72 D. Latimer, T 73 K. Clark, WR 81 S. Watson, WR 84 V. Kinney, TE 85 R. Egloff, TE 88 R. Odoms, DID NOT PLAY: QB 12 C. Penrose. S 47 G. Atkinson, DE 78 B. Radford,

HOUSTON OILERS

OFFE	MCE		DEFEN	IGE -	
			DELEI	IOE	
WR	00	K. Burrough	DE	69	A. Dorris
LT	74	L. Gray	MG	78	C. Culp
LG	58	D. Carter	DE	65	E. Bethea
C	55	C. Mauck	LB	59	T. Washington
RG	60	E. Fisher	LB	54	G. Bingham
RT	70	C. Hayman	LB	53	A. Stringer
TE	86	M. Barber	LB	52	R. Brazile
WR	88	R. Caster	CB	33	J.C. Wilson
QB	7	D. Pastorini	CB	27	G. Stemrick
RB	45	T. Wilson	SS	32	V. Perry
RB	34	E. Campbell	WS	37	M. Reinfeldt

OILERS SUBSTITUTIONS: QB 12 G. Werkens, QB 14 G. Nielsen, K 16 T. Fritsch, P 18 C. Parsley, DB 20 B. Currier, DB 21 C. Jefferson, RB 26 R. Carpenter, DB 36 C. Hartwig, RB 42 B. Clark, RB 47 R. Coleman, LB 50 D. Hunt, LB 51 T. Thompson, LB 63 S. Baumgartner, DT 67 M. Stenerud, G 68 T. Randall, MG 71 K. Kennard, DE 75 J. Baker, T 76 M. Towns, WR 81 J. Groth, WR 82 M. Renfro, WR 85 R. Ellander, TE 87 C. Rucker, DID NOT PLAY: G 64 G. Reihner.

		1	2	3	4	OT	TOTAL	FIELD GOAL	S (made () & missed)
VISITOR	Denver Broncos	7	0	0	0	_	7	F. Steinfort	50HU
HOME	Houston Oilers	3	7	0	3	_	13	T. Fritsch	(31) (20)
_	Clock								SCORE

Team	Qtr	Clock	PLAY DESCRIPTION (Extra Point) (Drive Info)		ORE
IGaill		Time	TERT DESCRIPTION (Extra Folia) (DING lillo)	Visitor	Home
OILERS	1	4:58	T. Fritsch 31 yd. Field Goal (11-64, 4:59)	0	3
BRONCOS	1	11:33	D. Preston 7 yd. pass from C. Morton (J. Turner, kick) (11-80, 6:35)	7	3
OILERS	2	14:14	E. Campbell 3 yd. run (T. Fritsch, kick) (9-74, 1:47)	7	10
OILERS	4	10:42	T. Fritsch 20 yd. Field Goal (6-17, 3:35)	7	13
UILERS	4	10.42	1. Filiscii 20 yu. Field Goai (6-17, 3.35)	1	



BRONCOS

										Ces .									
							FINA	AL IN	DIVID	JAL STATISTICS	3								
		D	enve	r Bror	icos								Hou	ston ()iler:	s			
RUSHING		ATT		YDS		AVG		LG	TD	RUSHING		AT	г	YDS	A	VG	L	G	TI
O. Armstrong		12		51		4.3		15	0	R. Carpenter		16	3	59		3.7		9	(
L. Canada		4		29		7.2		13	0	E. Campbell		16	3	50		3.1		9	
D. Preston		9		24		2.7		7	0	T. Wilson		8	3	21		2.6		5	(
J. Jensen		4		5		1.2		3	0	R. Coleman		2	2	5		2.5		4	(
R. Upchurch		1		3		3.0		3	0										
C. Morton		2		0		0.0		0	0										
TOTAL		32		112		3.5		15	0	TOTAL		42	2	135		3.2		9	1
				TI	KD/									1	KD/				
PASSING	ATT	CMP	YD		YD	TD	LG	IN	Rtg.	PASSING	AT	т смі	P Y	os .	YD	TD	LG	IN	Rtg.
C. Morton	27	14	14	4 6	/40	1	25	1	64.4	D. Pastorini	18	8	3 1	49	1/11	0	41	1	50.0
										G. Nielsen		4 :	2	9	0/0	0	6	1	16.7
TOTAL	27	14	14	4 6	/40	1	25	1	64.4	TOTAL	2	2 1	0 1	58	1/11	0	41	2	32.0
PASS RECEIVING			NO) }	/DS	A	VG	LG	TD	PASS RECEIVING	i			NO	YD	S	AVG	LG	TE
D. Preston			4		40	10	0.0	12	1	T. Wilson				4	5	3	13.3	20	0
H. Moses			3	3	47	15	5.7	25	0	R. Carpenter				3	2	6	8.7	13	0
O. Armstrona			2		22	11	1.0	13	0	R. Coleman				1	4	1	41.0	41	C
R. Odoms			2		3		1.5	3	0	M. Barber				1	3	1	31.0	31	0
R. Egloff			1		17	17	7.0	17	0	E. Campbell				1		7	7.0	7	0
J. Jensen			1		11	1:	1.0	11	0										-
L. Canada			1		4		1.0	4	0										
TOTAL			14		144		1.3	25	1	TOTAL				10	15	8	15.8	41	0
INTERCEPTIONS			NO	YD	S	AVG	ì	LG	TD	INTERCEPTIONS			NO	YD	S	AV	3	LG	TD
B. Thompson			1	1	2	12.0)	12	0	G. Bingham			1	1	5	15.)	15	0
B. Swenson			1		0	0.0)	0	0										
TOTAL			2	1	2	6.0	1	12	0	TOTAL			1	1	5	15.	0	15	0
PUNTING	NO	YD	S	AVG	N	IET	ТВ	IN20	LG	PUNTING		NO	YDS	A۱	G	NET	ТВ	IN20	LG
L. Prestridge	6	26	6	44.4	3	7.3	0	3	52	C. Parsley		5	216	43	.2	38.2	0	3	49
TOTAL	6	26	6	44.4	3	7.3	0	3	52	TOTAL		5	216	43	.2	38.2	0	3	49
PUNT RETURNS		NO	ΥI	os	AVG	ì F	С	LG	TD	PUNT RETURNS			NO	YDS	A	VG	FC	LG	TD
R. Upchurch		2	:	25	12.5	5	0	17	0	R. Ellender			5	42	8	3.4	1	17	0
RETURNS		2	:	25	12.5	5	0	17	0	RETURNS			5	42	8	3.4	1	17	0
KICKOFF RETURN	IS	N	0	YDS	AV	G	FC	LG	TD	KICKOFF RETURI	NS		NO	YDS		AVG	FC	LG	i TD
D. Preston			3	56	18	.7	0	22	0	C. Hartwig			1	26		26.0	0	26	6 (
R. Upchurch			1	27	27	.0	0	27	0										
RETURNS			4	83	20	.8	0	27	0	RETURNS			1	26		26.0	0	26	6 (
Denver Broncos		Own				Орр.			Out	Houston Oilers		Own				Орр			Ou
FUMBLES Fum	Lost	Rec.	Yds	TD	FF	Rec.	Yds	TD	Bnds	FUMBLES Fu	ım L	ost Rec	. Yds	TD:	FF	Red		s TD	Bnds
				0	0	0	0	0	0										
C. Morton 1	0	1	0	U	U	U			U										

	F	INAL TEAM	STATISTICS		
ı	BRONCOS	OILERS		BRONCOS	OILERS
TOTAL FIRST DOWNS	17	15	PUNTS Number and Average	5-45	5-43
By Rushing	7	8	Had Blocked	0	0
By Passing	9	6	FGs – PATs Had Blocked	0-0	0-0
By Penalty	1	1	TOTAL RETURN YARDAGE (Not Including Kickoffs)	37	57
THIRD DOWN EFFICIENCY	4-13-31%	7-17-40%	No. and Yards Punt Returns	2-25	5-42
FOURTH DOWN EFFICIENCY	0-1-0%	0-1-0%	No. and Yards Kickoff Returns	4-83	1-26
TOTAL NET YARDS	216	282	No. and Yards Interception Returns	2-12	1-15
Total Offensive Plays (inc. times thrown passing)	65	65	PENALTIES Number and Yards	7-70	2-19
Average gain per offensive play	3.3	4.3	FUMBLES Number and Lost	1-0	0-0
NET YARDS RUSHING	112	135	TOUCHDOWNS	1	1
Total Rushing Plays	32	42	Rushing	0	1
Average gain per rushing play	3.5	3.2	Passing	1	0
NET YARDS PASSING	104	147	Returns	0	0
Times thrown – yards lost attempting to pass	6-40	1-11	EXTRA POINTS Made-Attempts	1-1	1-1
Gross yards passing	144	158	FIELD GOALS Made-Attempts	0-1	2-2
PASS ATTEMPTS-COMPLETIONS-HAD INTERCEPTED	27-14-1	22-10-2	SAFETIES	0	0
Average gain per pass play (inc. # thrown passing)	3.1	6.4	FINAL SCORE	7	13
			TIME OF POSSESSION	27:38	32:22

	BRONCOS DEFENSIVE STATISTICS																
	(based on unofficial press box statistics)																
PLAYER	UT	Α	TT	S-YDS	I-YDS	PD	FF	FR	PLAYER	UT	Α	TT	S-YDS	I-YDS	PD	FF	FR
R. Gradishar	12	1	13	0-0	0-0	2	0	0	B. Manor	2	0	2	0-0	0-0	0	0	0
R. Carter	6	4	10	0-0	0-0	0	0	0	J. Rizzo	2	0	2	0-0	0-0	0	0	0
T. Jackson	4	2	6	0-0	0-0	0	0	0	J. Ryan	2	0	2	0-0	0-0	0	0	0
B. Jackson	4	1	5	0-0	0-0	0	0	0	L. Canada	1	0	1	0-0	0-0	0	0	0
B. Chavous	4	0	4	1-11	0-0	0	0	0	L. Evans	1	0	1	0-0	0-0	0	0	0
B. Swenson	4	0	4	0-0	1-0	1	0	0	J. Grant	1	0	1	0-0	0-0	0	0	0
D. Latimer	3	0	3	0-0	0-0	0	0	0	B. Thompson	1	0	1	0-0	1-12	0	0	0
L. Wright	3	0	3	0-0	0-0	2	0	0	C. West	1	0	1	0-0	0-0	0	0	0
S. Foley	2	0	2	0-0	0-0	2	0	0	TEAM TOTALS	53	8	61	1-11	2-12	7	0	0





Pittsburgh 33, Denver 10

Saturday, Dec. 30, 1978 • 2 p.m. MST • Three Rivers Stadium • Pittsburgh

WEATHER: Light Rain, 33°, Wind S 5 mph • ATTENDANCE: 48,921 • TIME: 3:02

1978 AFC Divisional Playoff Game

Two fourth-quarter touchdown passes by Pittsburgh quarterback Terry Bradshaw lifted the Steelers to a 33-10 victory against the Denver Broncos in an AFC Divisional Playoff Game in front of 48,921 fans at Three Rivers Stadium.

Bradshaw threw a 45-yard scoring pass to John Stallworth and a 38-yard touchdown to Lynn Swann in the final period, capping a brilliant performance by the Pittsburgh passer.

The Broncos took a 3-0 lead midway through the first quarter on a 37-yard Jim Turner field goal. The Steelers controlled the game following the score, however, posting 16 unanswered points to build a comfortable lead.

Pittsburgh running back Franco Harris scored his first touchdown of the game on a 1-yard plunge that capped an 8-play, 66yard drive. After the missed extra point attempt, the Steelers held a 6-3 lead at the 12:27 mark of the first quarter.

The Steelers increased their lead on Harris' second touchdown of the game early in the second quarter. He scored on an 18-yard run that gave Pittsburgh a 13-3 advantage before Roy Gerela's 24-varder upoed its margin to 16-3 later in the quarter.

Denver moved to within six points, 16-10, on a 3-yard Dave Preston touchdown run with two minutes left in the first half. But with just seven seconds remaining in the second quarter, Gerela kicked another field goal, a 27-yarder, that sent the Broncos into the locker room trailing 19-10.

Denver threatened to pull closer in the third quarter, but Turner's 29-yard field goal attempt was blocked.

Early in the fourth quarter, Bradshaw found Stallworth for a 45-yard touchdown pass to cap a 4-play, 71-yard drive. A short time later, Swann hauled in a 38-yard touchdown pass from Bradshaw that put the Steelers ahead 33-10.

Pittsburgh recorded 425 yards of total offense with Bradshaw accounting for 272 through the air. He completed 16-of-29 (55.2%) passes to go along with the two touchdowns. Stallworth led all players with 156 yards on 10 receptions, and Swann finished with 52 yards on two catches.

The eventual World Champion Steelers limited the Broncos' offense to just 218 yards. Broncos quarterback Norris Weese finished the game with 118 yards on 8-of-16 passing and was sacked five times. He also was Denver's leading rusher, accounting for 43 yards on four carries.

OFFICIALS

Referee — Gene Barth (14); Umpire — Gordon Wells (89); Line Judge — Bob Beeks (59); Side Judge — Royal Cathcart (16); Head Linesman — Ed Marion (26); Back Judge — John Fouch (45); Field Judge — Dick Dolack (31).

DENVER BRONCOS

OIIL	NOL		DELLE	IOL	
WR	82	J. Dolbin	LE	79	B. Chavous
LT	71	C. Minor	NT	68	R. Carter
LG	62	T. Glassic	RE	77	L. Alzado
C	64	B. Bryan	LOLB	51	B. Swenson
RG	60	P. Howard	LILB	59	J. Rizzo
RT	76	T. Neville	RILB	53	R. Gradishar
TE	88	R. Odoms	ROLB	57	T. Jackson
WR	25	H. Moses	LC	20	L. Wright
QB	7	C. Morton	RC	43	S. Foley
RB	41	R. Lytle	SS	36	B. Thompson
RB	32	J. Keyworth	WS	29	B. Jackson

BRONCOS SUBSTITUTIONS: P 10 B. Dilts, QB 14 N. Weese, K 15 J. Turner, DB 23 C. Pane, DB 27 M. Harvey, RB 33 L. Perrin, RB 35 L. Canada, DB 40 C. West, RB 46. D. Preston, C 50 B. Maples, LB 55 G. Turk, LB 56 L. Evans, LB 58 R. Nairne, DE 63 J. Grant, G 65 G. Hyde, WR 80 R. Upchurch, WR 84 V. Kinney, TE 87 B. Moore. DID NOT PLAY: QB 12 C. Penrose, RB 24 O. Armstrong, DE 66 B. Manor, G 67 S. Schindler.

PITTSBURGH STEELERS

OFFE	NSE		DEFEN	ISE-	
WR	82	J. Stallworth	LE	68	L. Greenwood
LT	55	J. Kolb	LT	75	J. Greene
LG	57	S. Davis	RT	64	S. Furness
C	52	M. Webster	RE	76	J. Banaszak
RG	74	R. Pinney	LLB	59	J. Ham
RT	79	L. Brown	MLB	58	J. Lambert
TE	84	R. Grossman	RLB	56	R. Cole
WR	88	L. Swann	LCB	29	R. Johnson
QB	12	T. Bradshaw	RCB	47	M. Blount
RB	20	R. Bleier	SS	31	D. Shell
RB	32	F. Harris	FS	23	M. Wagner

STEELERS SUBSTITUTIONS: P 5 C. Colquitt, K 10 R. Gerela, QB 15 M. Kruczek, DB 21 T. Dungy, DB 25 R. Oldham, DB 30 L. Anderson, RB 35 J. Deloplaine, RB 38 S. Thornton, RB 39 R. Moser, LB 51 L. Toews, LB 53 D. Winston, DE 65 T. Beasley, T 66 T. Petersen, DT 67 G. Dunn, DE 69 F. Anderson, G 72 G. Mullins, G 77 S. Courson, DE 78 D. White, WR 83 T. Bell, WR 86 J. Smith, TE 87 J. Mandich. DID NOT PLAY: QB 18 C. Stoudt, TE 89 B. Cunningham.

		1	2	3	4	OT	TOTAL	FIELD GOALS (made () & missed)
VISITOR	Denver Broncos	3	7	0	0	_	10	J. Turner (37) 29B
HOME	Pittsburgh Steelers	6	13	0	14	_	33	R. Gerela (24) (27)

Team		Clock Time	PLAY DESCRIPTION (Extra Point) (Drive Info)	SCC Visitor	ORE Home
BRONCOS	1	9:10	J. Turner 37 yd. Field Goal (5-6, 3:41)	3	0
STEELERS	1	12:27	F. Harris 1 yd. run (kick failed) (8-66, 3:17)	3	6
STEELERS	2	1:36	F. Harris 18 yd. run (R. Gerela, kick) (4-43, 2:05)	3	13
STEELERS	2	8:54	R. Gerela 24 yd. Field Goal (8-38, 3:20)	3	16
BRONCOS	2	13:04	D. Preston 3 yd. run (J. Turner, kick) (4-49, 2:00)	10	16
STEELERS	2	14:53	R. Gerela 27 yd. Field Goal (7-45, 1:49)	10	19
STEELERS	4	3:29	J. Stallworth 45 yd. pass from T. Bradshaw (R. Gerela, kick) (4-71, 2:14)	10	26
STEELERS	4	4:03	L. Swann 38 yd. pass from T. Bradshaw (R. Gerela, kick) (2-29, 0:21)	10	33

474

DENVE



BRONCOS

						Ell	AL LAIM	מועות	UAL STATISTICS								
				P		FII	NAL III	חואוחו	UAL STATISTICS								
			enve	r Bror									ırgh Ste				
RUSHING N. Weese D. Preston J. Keyworth R. Lytle L. Perrin O. Armstrong L. Canada TOTAL		ATT 4 4 6 5 6 1 1 27		YDS 43 14 12 6 6 3 3 87	10 3 2 1 1 3 3 3	7 5 0 2 0 0	12 10 5 4 8 3 3	TD 0 1 0 0 0 0 0 1	RUSHING F. Harris R. Bleier R. Moser T. Bradshaw S. Thornton J. Deloplaine J. Smith TOTAL		24 8 2 2 2 2 1 1 40		YDS 105 26 6 4 4 4 4 4 153	4.4 3.2 3.0 2.0 2.0 4.0 4.0 3.8	1	G 8 8 3 4 3 4 4 4 8	Т
PASSING N. Weese C. Morton B. Dilts	ATT 16 5	CMP 8 3 1	YD:	S 8 5, 4	1/7	D L0 0 28 0 19 0 16	0 0	Rtg. 74.5 80.4 118.8	PASSING T. Bradshaw	ATT 29	CMP 16	Y E		D/ 'D TE /0 2		IN 1	Rtg 95.
TOTAL	22	12	16			0 28		79.4	TOTAL	29	16	27	72 0	/0 2	2 45	1	95.
PASS RECEIVING J. Dolbin H. Moses D. Preston L. Perrin R. Odoms R. Lytle			NO 4 2 2 2 1 1		7DS 77 33 19 16 24 -1	19.3 16.5 9.5 8.0 24.0 -1.0	28 19 16 11 24 -1	0 0 0 0 0 0	PASS RECEIVING J. Stallworth R. Grossman L. Swann				NO 10 4 2	YDS 156 64 52	AVG 15.6 16.0 26.0	LG 45 22 38	TI
TOTAL			12		168	14.0	28	0	TOTAL				16	272	17.0	45	
INTERCEPTIONS B. Swenson B. Thompson TOTAL		١	NO 1 0 1		4 6	4.0 6.0 0.0	LG 4 6 6	TD 0 0	INTERCEPTIONS			0	YDS 0	-	VG).0	LG —	T
PUNTING B. Dilts TOTAL	NO 6 6	YD 20 20	14	AVG 34.0 34.0	NE 29.3 29. 3	3 1	3 IN20 0 1	43	PUNTING C. Colquitt TOTAL	NO)	YDS 72 72	AVG 36.0 36.0		0 0	IN20 1 1	3
PUNT RETURNS R. Upchurch RETURNS		NO 2		S 30 80	AVG 15.0	FC 0	LG 22 22	TD 0	PUNT RETURNS T. Bell J. Deloplaine J. Smith RETURNS		ı	3 1 0 4	YDS 7 21 0 28	2.3 21.0 0.0 7.0	FC 1 0 1 2	LG 4 21 0 21	Т
KICKOFF RETURN R. Upchurch L. Perrin J. Keyworth C. Pane	S	N	3 1 1	YDS 47 18 5	AVG 15.7 18.0 5.0 0.0	FC 0 0 0	LG 24 18 5	TD 0 0 0 0 0	KICKOFF RETURN L. Anderson S. Thornton	IS		NO 2 1	YDS 57 8	AVG 28.5 8.0	0	LG 30)
RETURNS			6	70	11.7	Ō	24	Ō	RETURNS			3	65	21.7	0	30)
L. Canada 1 T. Jackson 0 R. Upchurch 1	0	0 0 0	Yds 0 0 0	TD 0 0 0	FF R 0 0 0	0 1 0	ds TD 0 0 0 0 0 0	Out Bnds 0 0	D. Shell T. Bell T. Dungy T. Bradshaw R. Bleier R. Grossman D. Winston	m Lost 0 0 1 0 0 0 2 1 1 0 0 0 0 0	0 0 1 1 0 1	Yds 0 0 0 -12 0 0	0 0 0 0 0	FF Ri	0 0 0 0 0		
TOTAL 2	2	0	0	0	0	1	0 0	0	TOTAL	4 1	3	-12	0	0	2	0 0)

TOTAL E E O O O O		• •	10IAL 4 1 0 12 0 0		0 0 0
	F	INAL TEAM	I STATISTICS		
	BRONCOS	STEELERS		BRONCOS	STEELERS
TOTAL FIRST DOWNS	15	24	PUNTS Number and Average	6-34	2-36
By Rushing	5	9	Had Blocked	0	0
By Passing	8	11	FGs – PATs Had Blocked	1-0	0-0
By Penalty	2	4	TOTAL RETURN YARDAGE (Not Including Kickoffs)	110	93
THIRD DOWN EFFICIENCY	3-14-21%	6-14-43%	No. and Yards Punt Returns	2-30	4-28
FOURTH DOWN EFFICIENCY	1-2-50%	3-4-75%	No. and Yards Kickoff Returns	6-70	3-65
TOTAL NET YARDS	218	425	No. and Yards Interception Returns	1-10	0-0
Total Offensive Plays (inc. times thrown passing)	55	69	PENALTIES Number and Yards	8-104	11-88
Average gain per offensive play	3.9	6.1	FUMBLES Number and Lost	2-2	4-1
NET YARDS RUSHING	87	153	TOUCHDOWNS	1	4
Total Rushing Plays	27	40	Rushing	1	2
Average gain per rushing play	3.2	3.8	Passing	0	2
NET YARDS PASSING	131	272	EXTRA POINTS Made-Attempts	1-1	3-4
Times thrown – yards lost attempting to pass	6-37	0-0	FIELD GOALS Made-Attempts	1-2	2-2
Gross yards passing	168	272	FINAL SCORE	10	33
PASS ATTEMPTS-COMPLETIONS-HAD INTERCEPTED	22-12-0	29-16-1	TIME OF POSSESSION	29:39	30:21
Average gain per pass play (inc. # thrown passing)	4.8	9.4			

						BRON	COS	DEFEI	ISIVE STATIST	TICS							
						(bas	ed on u	nofficia	l press box statistic	s)							
PLAYER	UT	Α	TT	S-YDS	I-YDS	PD	FF	FR	PLAYER	UT	Α	TT	S-YDS	I-YDS	PD	FF	F
R. Gradishar	8	5	13	0-0	0-0	0	0	0	J. Grant	3	1	4	0-0	0-0	0	0	
S. Foley	7	2	9	0-0	0-0	1	0	0	B. Manor	3	1	4	0-0	0-0	0	0	
B. Swenson	6	3	9	0-0	1-4	1	0	0	B. Thompson	3	1	4	0-0	0-6	1	0	
J. Rizzo	6	2	8	0-0	0-0	0	0	0	R. Carter	2	1	3	0-0	0-0	0	0	
L. Wright	5	1	6	0-0	0-0	1	0	0	B. Jackson	2	1	3	0-0	0-0	1	1	
L. Alzado	4	2	6	0-0	0-0	0	0	0	G. Turk	2	0	2	0-0	0-0	0	0	
T. Jackson	4	2	6	0-0	0-0	1	0	1	C. West	1	0	1	0-0	0-0	0	0	
B. Chavous	3	2	5	0-0	0-0	0	0	0	D. Latimer	1	0	1	0-0	0-0	0	0	
L. Evans	3	1	4	0-0	0-0	0	0	0	TEAM TOTALS	63	25	88	0-0	1-10	6	1	

Sunday, Jan. 15, 1978 • 5:17 p.m. CST • Louisiana Superdome • New Orleans

WEATHER: Indoors • ATTENDANCE: 76,400 • TIME: 3:32

Super Bowl XII The Dallas Cowboys evened their Super Bowl

record at 2-2 by defeating the Denver Broncos 27-10

in Super Bowl XII before a sellout crowd of 76,400 fans at the Louisiana Superdome and 90 million television viewers, the largest audience ever to watch a sporting event at the time.

Dallas converted two interceptions by safety Randy Hughes and cornerback Aaron Kyle into 10 points in the first quarter. Efren Herrera added a 43-yard field goal in the second quarter to give the Cowboys a 13-0 halftime advantage.

The Denver offense struggled through the first two guarters. Playing in their first-ever Super Bowl, the Broncos ended the opening half with five giveaways (3 fumbles, 2 interceptions) on their final five possessions.

The Broncos came back momentarily to start the third quarter when Craig Morton engineered a drive to the Cowboys' 30vard line, where Jim Turner booted a 47-vard field goal to make the score 13-3. After an exchange of punts, Dallas wide receiver Butch Johnson made a spectacular diving catch in the end zone to complete a 45-vard pass from Roger Staubach and put the Cowboys ahead 20-3 at 8:01 of the third quarter.

On the ensuing kickoff, the momentum swung back to the Broncos when Rick Upchurch returned the kick 67 yards to the Dallas 26. Norris Weese relieved Morton at quarterback on the second play of the series with Morton, who was intercepted only eight times during the regular season, having thrown a Super Bowl-record four interceptions in the contest. Weese provided a spark, guiding the Broncos to a touchdown (1-vard run by Rob Lytle) that cut the Dallas lead to 20-10 with 5:39 left in the third.

But Dallas clinched the victory when running back Robert Newhouse threw a 29-yard touchdown pass to Golden Richards on an option play at 7:56 of the fourth quarter.

The Cowboys' offense totaled 325 yards while their defense limited the Broncos to 156 yards for an average of 2.7 yards per play. Dallas also won the time-of-possession battle by posting a 38:34-to-21:26 advantage.

Staubach completed 17-of-25 (68.0%) passes for 183 yards with one touchdown for a 102.6 passer rating. Defensive end Harvey Martin and defensive tackle Randy White, who were named co-MVPs, led a Cowboys defense that posted eight takeaways (4 fumbles, 4 interceptions) for the game.

		UFF	ILIALS			
.lim	Tunney	(32)	Ilmnire	— .ln	Connell	(57

Judge — Art Holst (33); Head Linesman — Tony Veteri (36); Back Judge — Ray Douglas (5); Field Judge — Bob Wortman (84).

DENVER BRONCOS

OFFE	NSF		DEFEN	ISF -	
		J. Dolbin			B. Chavous
LT	74	A. Maurer	NT	68	R. Carter
LG	62	T. Glassic	RE	77	L. Alzado
C	52	M. Montler	LOLB	51	B. Swenson
RG	60	P. Howard	LILB	59	J. Rizzo
RT	71	C. Minor	RILB	53	R. Gradishar
TE	88	R. Odoms	ROLB	57	T. Jackson
WR	25	H. Moses	LCB	20	L. Wright
QB	7	C. Morton	RCB	43	S. Foley
RB	24	O. Armstrong	SS	36	B. Thompson
RB	32	J. Keyworth	FS	29	B. Jackson

BRONCOS SUBSTITUTIONS: P 10 B. Dilts, QB 14 N. Weese, K 15 J. Turner, DB 21 R. Poltl, RB 30 J. Jensen, RB 35 L. Perrin, DB 40 R. Rich, RB 41 R. Lytle, C 50 B. Maples, LB 55 G. Turk, LB 56 L. Evans, LB 58 R. Nairne, DE 63 J. Grant, G 65 G. Hyde, DE 66 B. Manor, DT 70 P. Smith, T 73 H. Allison, WR 80 R. Upchurch, TE 85 R. Egloff, WR 86 J. Schultz, DID NOT PLAY: QB 12 C. Penrose. INACTIVE: DB 26 L. Riley, G 67 S. Schindler.

OFFE	NSE		DEFEN	ISE -	
-					
WR	86	B. Johnson	LE	72	E. Jones
LT	73	R. Neely	LT	75	J. Pugh
LG	68	H. Scott	RT	54	R. White
C	62	J. Fitzgerald	RE	79	H. Martin
RG	64	T. Rafferty	LLB	56	T. Henderson
RT	67	P. Donovan	MLB	53	B. Breunig
TE	89	B. DuPree	RLB	50	D.D. Lewis
WR	88	D. Pearson	LCB	31	B. Barnes
QB	12	R. Staubach	RCB	25	A. Kyle
RB	33	T. Dorsett	SS	41	C. Waters
RB	44	R. Newhouse	FS	43	C. Harris

COWBOYS SUBSTITUTIONS: K 1 E. Herrera, QB/P 11 D. White, DB 20 M. Renfro, RB 21 D. Dennison, RB 26 P. Pearson, RB 35 S. Laidlaw, RB 36 L. Brinson, S 42 R. Hughes, CB 46 M. Washington, LB 57 B. Huther, LB 58 M. Hegman, LB 59 G. Brown, OL 61 J. Cooper, DL 63 L. Cole, DE 65 D. Stalls, G 66 B. Lawless, T 70 R. Wright, T 71 A. Frederick, DL 77 B. Gregory, WR 80 T. Hill, WR 83 G. Richards. INACTIVE: QB 18 G. Careno, TE 87 J. Saldi.

		1	2	3	4	OT	TOTAL	FIELD GOALS (made () & missed)
VISITOR	Dallas Cowboys	10	3	7	7	_	27	E. Herrera (35) (43) 43WL 32WR 44WL
HOME	Denver Broncos	0	0	10	0	_	10	J. Turner (47)

HOME	Deliver b	1011005	U	U	10	U	_	10		J. Tulliel	(47)		
Team		Clock Time	PLAY DE	SCRIPTIO	N (Extra P	oint) (Driv	e Info)						ORE Home
COMBO,	/S 1	10:31	T. Dorset	tt 3 yd. run	(E. Herrei	ra, kick) (5	-25, 2:40)					7	0
COMBO	/S 1	13:29	E. Herrer	ra 35 yd. Fi	ield Goal (6-17, 1:56)					10	0
COMBO	/S 2	3:44	E. Herrer	ra 43 yd. Fi	ield Goal (3-32, 3:31)					13	0
BRONCO	S 3	2:28	J. Turner	47 yd. Fie	ld Goal (9-	-35, 2:28)						13	3
COMBO,	/S 3	8:01	B. Johns	on 45 yd.	pass from	R. Stauba	ch (E. Herre	era, kicl	k) (6-58	, 2:29)		20	3
BRONCO	S 3	9:21	R. Lytle	1 yd. run (J. Turner, F	(ick) (5-26	, 1:20)					20	10
COMBO	/S 4	7:56	G. Richa	rds 29 yd.	pass from	R. Newho	use (É. Her	rera, ki	ck) (1-2	29, 0:07)		27	10

476



BRONCOS

						7									
				FIN	AL IN	DIVIDL	IAL STATISTICS	3							
	Da	llas Cow	vboys							Denv	er Broi	icos			
RUSHING T. Dorsett T. Dorsett T. Newhouse T. Downite The Pearson T. Staubach T. Laidlaw T. Johnson TOTAL	ATT 15 14 1 3 3 1 1	YDS 66 55 13 11 6 1 -9	3.9 13.0 3.7 2.0 1.0 -9.0	1) , ,))	LG 19 10 13 5 5 1 -9	TD 1 0 0 0 0 0 0	RUSHING R. Lytle O. Armstrong N. Weese J. Jensen J. Keyworth L. Perrin		ATT 10 7 3 1 5 3		YDS 35 27 26 16 9 8	3.5 3.9 8.7 16.0 1.8 2.7	1 1 1	G 6 8 0 6 6 4	TD 1 0 0 0 0 0
PASSING ATT R. Staubach 25 D. White 2 R. Newhouse 1	CMP 17 1	YDS 183 5 29	TKD/ YD TD 5/35 1 0/0 0	45 5 29	IN 0 0	Rtg. 102.6 56.3 158.3	PASSING C. Morton N. Weese	ATT 15 10	CMP 4 4	2	39 2/2 22 2	rb TD 20 0 /6 0	21	IN 4 0	Rtg. 0.0 47.9
PASS RECEIVING P. Pearson 3. DuPree 8. Newhouse 9. Johnson 9. Richards 1. Dorsett 9. Pearson 10 Total	19	217 NO 5 4 3 2 2 2 1	5/35 2 YDS 37 66 -1 53 38 11 13 217	AVG 7.4 16.5 -0.3 26.5 19.0 5.5 13.0	0 11 19 5 45 29 15 13	114.7 TD 0 0 0 1 1 1 0 0	PASS RECEIVING J. Dolbin R. Odoms H. Moses R. Upchurch J. Jensen L. Perrin	25	8		61 4/3 NO 2 2 1 1 1 1 1 1 1 1 1 1 1	26 0 YDS 24 9 21 9 5 -7	21 AVG 12.0 4.5 21.0 9.0 5.0 -7.0	4 15 10 21 9 5 -7	1.7 TD 0 0 0 0 0
NTERCEPTIONS M. Washington A. Kyle B. Barnes R. Hughes		0 YI 1 1 1 1	DS A 27 27 19 19 0 0	VG 7.0 9.0 9.0 9.0	LG 27 19 0 0	TD 0 0 0 0	INTERCEPTIONS			NO O	YDS	AV		LG	TD
PUNTING NO D. White 5 TOTAL 5	YDS 208 208	AVG 41.6	NET 37.2	.5 TB 0 0	IN20 0 0	LG 53 53	PUNTING B. Dilts TOTAL	1	10 4 4	YDS 153 153	AVG 38.2 38.2	NE1 33.3	TB 1	IN20 1 1	LG 46 46
PUNT RETURNS [. Hill RETURNS	NO 1	YDS 0	AVG 0.0	FC 1	LG 0	TD 0	PUNT RETURNS R. Upchurch J. Schultz RETURNS		ı	NO 1 3 1 4	YDS 22 0 22	7.3 0.0 5.5	FC 0 0	LG 8 0 8	TD 0 0
(ICKOFF RETURNS 3. Johnson Brinson RETURNS	NO.	2 29 I 22	AVG 14.5 22.0	FC 0 0	LG 15 22 22	TD 0 0	KICKOFF RETURN R. Upchurch J. Schultz J. Jensen RETURNS	IS		NO 3 2 1 6	94 62 17 173	AVG 31.3 31.0 17.0 28.8	FC 0 0 0	LG 67 37 17 67	TD 0 0 0
Dallas Cowboys	2 1 0 0 0	/ds TD 0 0 0 0 0 0 0 0 0 0 0 0 0 0 0	FF R6	0 0 0 0 0 0 0 0 0 0	0 0 0 0 0 0 0 0 0 0 0 0 0	Out Bnds 0 0 0 0 0 0 0 ecoveries	Denver Broncos FUMBLES Fu J. Schultz J. Dolbin R. Odoms N. Weese T. Jackson R. Carter	m Lo 1 1 1 1 0 0	Own st Rec. 1 0 1 0 1 0 1 0 0 0 0 0	0	TD 0 0 0 0 0 0 0 0 0 0 0 0 0 0 0 0 0 0 0	Op FF Re 0 0 0 0 0	0 (0 (0 (0 (1 (s TD 0 0 0 0 0 0 0 0 0 0	Out Bnds 0 0 0 0 0
											-	-			

	F	INAL TEAN	I STATISTICS		
	COWBOYS	BRONCOS		COWBOYS	BRONCOS
TOTAL FIRST DOWNS	17	11	PUNTS Number and Average	5-42	4-38
By Rushing	8	8	Had Blocked	0	0
By Passing	8	1	FGs – PATs Had Blocked	0-0	0-0
By Penalty	1	2	TOTAL RETURN YARDAGE (Not Including Kickoffs)	97	195
THIRD DOWN EFFICIENCY 6	3-171-35%	3-14-21%	No. and Yards Punt Returns	1-0	4-22
FOURTH DOWN EFFICIENCY	1-1-100%	3-4-75%	No. and Yards Kickoff Returns	3-51	6-173
TOTAL NET YARDS	325	156	No. and Yards Interception Returns	4-46	0-0
Total Offensive Plays (inc. times thrown passing)	71	58	PENALTIES Number and Yards	12-94	8-60
Average gain per offensive play	4.6	2.7	FUMBLES Number and Lost	6-2	4-4
NET YARDS RUSHING	143	121	TOUCHDOWNS	3	1
Total Rushing Plays	38	29	Rushing	1	1
Average gain per rushing play	3.8	4.2	Passing	2	0
NET YARDS PASSING	182	35	Returns	0	0
Times thrown – yards lost attempting to pass	5-35	4-26	EXTRA POINTS Made-Attempts	3-3	1-1
Gross yards passing	217	61	FIELD GOALS Made-Attempts	2-5	1-1
PASS ATTEMPTS-COMPLETIONS-HAD INTERCEPTED		25-8-4	SAFETIES	0	0
Average gain per pass play (inc. # thrown passing)	6.6	2.1	FINAL SCORE	27	10
			TIME OF POSSESSION	38:34	21:26

						BRON	COS	DEFEN	ISIVE STATIST	TICS							
						(bas	ed on u	ınofficia	l press box statistic	s)							
PLAYER	UT	Α	TT	S-YDS	I-YDS	PD	FF	FR	PLAYER	UT	Α	TT	S-YDS	I-YDS	PD	FF	FR
J. Rizzo	6	3	9	0-0	0-0	1	0	0	P. Smith	2	1	3	0-0	0-0	0	0	0
R. Carter	6	2	8	2-10	0-0	0	0	1	B. Chavous	2	0	2	0-0	0-0	0	0	0
R. Gradishar	5	3	8	0-0	0-0	1	0	0	J. Grant	2	0	2	0-0	0-0	0	0	0
T. Jackson	7	0	7	1-9	0-0	1	0	1	S. Foley	1	1	2	0-0	0-0	0	0	Ó
L. Alzado	6	1	7	2-16	0-0	0	0	0	R. Poltí	1	1	2	0-0	0-0	0	0	Ó
B. Jackson	5	2	7	0-0	0-0	1	Ó	0	R. Rich	1	1	2	0-0	0-0	0	0	Ó
B. Swenson	4	2	6	0-0	0-0	1	0	Ó	B. Manor	1	0	- 1	0-0	0-0	0	0	Ó
B. Thompson	3	2	5	0-0	0-0	2	0	0	R. Nairne	1	0	1	0-0	0-0	0	0	0
L. Wright	3	2	5	0-0	0-0	2	0	0	TEAM TOTALS	56	21	77	5-35	0-0	9	0	2



Denver 20. Oakland 17

Sunday, Jan. 1, 1978 • 12 p.m. MST • Mile High Stadium • Denver

WEATHER: Mostly Sunny, 18°, Wind NE 3 mph • ATTENDANCE: 74,982 • TIME: 2:55

1977 AFC Championship Game

Denver quarterback Craig Morton threw two touchdown passes to wide receiver Haven Moses that helped the Broncos defeat the defending Super Bowl champion Oakland Raiders 20-17 in the AFC Championship Game in front of 74,982 fans at Mile High Stadium.

Morton completed 10-of-20 (50.0%) passes for 224 yards with two touchdowns and one interception, guiding the Broncos to their first-ever Super Bowl berth. The win was the Broncos' second against the Raiders in three meetings with the club during the 1977 season.

The Raiders scored on their initial possession when Errol Mann kicked a 20-yard field goal to end an 18-play, 54-yard drive 10:34 into the first quarter. Morton connected with Moses for the Broncos' first touchdown two plays later on a 74-vard scoring pass, giving Denver a 7-3 advantage. Despite several Raiders comeback attempts, the Broncos did not surrender the lead for the remainder of the game.

Denver took advantage of two costly Oakland turnovers to increase its lead in the second half. Defensive end Brison Manor recovered running back Clarence Davis' fumble at the Oakland 17, and running back Jon Keyworth scored from the 1-vard line to increase the Broncos' lead to 14-3 at 6:23 of the third guarter.

Oakland quarterback Ken Stabler found tight end Dave Casper for the first of two scoring passes, a 7-yarder, to narrow the Denver lead to 14-10 with 39 seconds elapsed in the final period. On Oakland's next possession, linebacker Bob Swenson intercepted a Stabler pass to put the Broncos in position for another score. Morton then threw a 12-vard touchdown pass to Moses for the Broncos' final score at 7:17 of the period, giving the club a 20-10 advantage.

Oakland finished the scoring on its next series when Stabler threw a 17-vard touchdown pass to Casper with less than four minutes to play. Denver controlled the ball for the final 3:08 and gave Red Miller the AFC title in his first year as head coach.

Moses, a 10-year veteran, led all players with 168 yards on five catches (33.6 avg.) with two touchdowns. On the ground, Denver ran 37 times and used a balanced attack to gain 91 yards with Lonnie Perrin leading the way (11 carries, 42 yards).

The Denver defense, which was No. 1 in the NFL against the run during the regular season, held the Raiders to 94 rushing yards (2.6 avg.) and limited Oakland to just 204 passing yards while adding one interception and one sack.

Referee — Chuck Heberling (46): Umpire — Ralph Morcroft (15): Line Judge — Bruce Alford (24); Head Linesman — Ed Marion (26); Back Judge — Stan Javie (29); Field Judge — Arman Terzian (23).

		DENVER	BRON	CO	S
OFFE	NSE		DEFEN	ISE -	
WR	82	J. Dolbin	DE	79	B. Chavous
LT	74	A. Maurer	NT	68	R. Carter
LG	62	T. Glassic	DE	77	L. Alzado
C	52	M. Montler	LB	53	R. Gradishar
RG	60	P. Howard	LB	51	B. Swenson
RT	71	C. Minor	LB	57	T. Jackson
TE	88	R. Odoms	LB	59	J. Rizzo
WR	25	H. Moses	LCB	20	L. Wright
QB	7	C. Morton	RCB	43	S. Foley
RB	41	R. Lytle	S	36	B. Thompson
RB	32	J. Keyworth	S	29	B. Jackson

BRONCOS SUBSTITUTIONS: P 10 B. Dilts, QB 14 N. Weese, K 15 J. Turner, DB 21 R. Poltl, RB 24 O. Armstrong, RB 30 J. Jensen, RB 35 L. Perrin, DB 40 R. Rich, RB 41 R. Lytle, C 50 B. Maples, LB 55 G. Turk, LB 56 L. Evans, LB 58 R. Nairne, DE 63 J. Grant, G 65 G. Hyde, DE 66 B. Manor, G 67 S. Schindler, DT 70 P. Smith, WR 80 R. Upchurch, TE 85 R. Egloff, WR 86 J. Schultz, DID NOT PLAY: QB 12 C. Penrose. INACTIVE: DB 26 L. Riley, T 73 H. Allison.

OAKI AND DAIDEDS

		UAKLAND	MAIL	En	3
0FFE	NSE		DEFEN	ISE-	
WR	21	C. Branch	LE	72	J. Matuszak
LT	78	A. Shell	ME	74	D. Rowe
LG	63	G. Upshaw	RE	60	Sistrunk
C	50	D. Dalby	LB	52	F. Rice
RG	64	G. Buehler	LB	58	M. Johnson
RT	70	H. Lawrence	LB	39	W. Hall
TE	87	D. Casper	LB	83	T. Hendricks
WR	25	F. Biletnikoff	CB	37	L. Hayes
QB	12	K. Stabler	CB	24	W. Brown
RB	28	C. Davis	S	26	S. Thomas

RAIDERS SUBSTITUTIONS: P 1 R. Guy, QB 11 D. Humm, K 14 E. Mann, DB 20 N. Colzie, DB 22 J. Warren, RB 29 H. Ginn, RB 31 C. Garrett, RB 35 T. Robiskie, RB 40 P. Banaszak, DB 42 S. Jackson, TE 46 W. Bankston, WR 49 Siani, LB 52 F. Rice, LB 56 J. Barnes, LB 57 R. McClanahan, G 65 M. Marvin, C 66 S. Sylvester, DE 67 P. Toomay, DT 76 M, McCoy, WR 81 M, Bradshaw, DID NOT PLAY: QB 15 M. Rae, G 75 Vella. INACTIVE: LB 53 R. Martin, TE 88 T. Kwalick.

\$ 32 J. Tatum

RB 30 M. van Eeghen

	kland R											issed)
		aiders	3	0	0	14	_	17	E. Mann	(20)	19HU	
OME De	enver Br	oncos	7	0	7	6	_	20	J. Turner	40WL	21 WR	44WL
Team	Qtr	Clock Time	PLAY DES	CRIPTIO	N (Extra P	oint) (Driv	e Info)					ORE Home
RAIDERS	1	10:34	E. Mann 2	20 yd. Fie	d Goal (18	3-54, 7:44)					3	0
BRONCOS	1	11:01	H. Moses	74 yd. pa	ss from C	. Morton (J. Turner,	kick) (2-69,	0:27)		3	7
BRONCOS	3	6:23	J. Keywoi	th 1 yd. r	un (J. Turi	ner, kick) (4	4-17, 1:48	3)			3	14
RAIDERS	4	0:39	D. Casper	7 yd. pas	s from K.	Stabler (E.	Mann, k	ick) (6-48, 2	:25)		10	14
BRONCOS	4	7:17	H. Moses	12 yd. pa	ss from C	. Morton (pass faile	d) (3-17, 1:2	(9)		10	20
RAIDERS	4	11:44	D. Casper	17 yd. pa	ass from k	(. Stabler (i	E. Mann,	kick) (8-74,	4:17)		17	20



BRONCOS

									,	Cos.										
						F	INA	L IN	DIVIDI	JAL STATISTIC	S									
		0	aklaı	nd Raid	ders									Den	ver Bro	nco	S			
RUSHING		ATT		YDS	AV	G		LG	TD	RUSHING			ATT		YDS	Α	VG	L	G	T
M. van Eeghen		20		71	3.	-		13	0	L. Perrin			11		42		8.8		0	
P. Banaszak		7		22	3.	1		9	0	R. Lytle			7		26		3.7		8	
C. Davis		9		1	0.	1		6	0	J. Keyworth			8		19	- 2	2.4		7	
										Armstrong			7		16		2.3		8	
										J. Jensen			1		2	_	2.0		2	
										C. Morton			2		-4		2.0		-2	
										H. Moses			1		-10	-10		-1	-	
TOTAL		36		94	2.	6		13	0	TOTAL			37		91	2	2.5	1	0	
					(D/											KD/				_
PASSING	ATT	CMP	YD	-	YD T		LG	IN	Rtg.	PASSING	-	\TT	CMF		DS	YD	TD	LG	IN	Rt
K. Stabler	35	17	21				26	1	75.3	C. Morton		20	10			1/7	2	74	1	102
TOTAL	35	17	21	15 1/	11	2	26	1	75.3	TOTAL		20	10) 2	24	1/7	2	74	1	102
PASS RECEIVING			NO		DS	AVG		LG	TD	PASS RECEIVING	G				NO	YDS		AVG	LG	
D. Casper			5		71	14.2		26	2	H. Moses					5	168		33.6	74	
F. Biletnikoff			4		38	9.5	-	15	0	L. Perrin					2	20		10.0	16	
C. Branch			3		59	19.7		24	0	J. Jensen					1	20		20.0	20	
M. van Eeghen			2		8	4.0	-	5	0	R. Odoms					1	13		13.0	13	
M. Bradshaw			1		25	25.0	-	25	0	J. Keyworth					1	3	;	3.0	3	
M. Siani			1		12	12.0	-	12	0											
P. Banaszak			_ 1		2	2.0	-	2	0											
TOTAL			17	/ 2	215	12.6	_	26	2	TOTAL					10	224		22.4	74	
INTERCEPTIONS			NO	YDS		WG		LG	TD	INTERCEPTIONS	;			NO	YDS		AVC	-	LG	T
F. Rice			1	11		1.0		11	0	B. Swenson				1	14		14.0		14	
TOTAL			1	11	1 1	1.0		11	0	TOTAL				1	14		14.0)	14	
PUNTING	NO		-	AVG	NET			IN20	LG	PUNTING		NC		YDS	AV		NET	TB	IN2	_
R. Guy	5		30	36.0	25.6		2	0	44	B. Dilts		4		163	40.		39.5	0		
TOTAL	5	18	30	36.0	25.6	i	2	0	44	TOTAL		4		163	40.	8	39.5	0		1 5
PUNT RETURNS		NO	YI	os	AVG	FC		LG	TD	PUNT RETURNS				NO	YDS	A۱	G	FC	LG	i T
C. Garrett		2		5	2.5	0		5	0	R. Upchurch				2	12	6	.0	0	9	
RETURNS		2		5	2.5	0		5	0	RETURNS				2	12	6	.0	0	g)
KICKOFF RETUR	NS.	1	10	YDS	AVG	F	C	LG	TD	KICKOFF RETUR	NS			NO	YDS	1	AVG	FC	L	G T
C. Garrett			3	111	37.0		0	62	0	R. Upchurch				2	33	1	6.5	0	- 1	8
C. Davis			1	25	25.0		0	25	0	J. Schultz				1	20	2	0.0	0	2	0
							_			R. Lytle				1	14		4.0	0	1-	
RETURNS			4	136	34.0		0	62	0	RETURNS				4	67	1	6.8	0	2	0
Oakland Raiders		0wn				pp.	v		Out	Denver Broncos			0wn				Opp			0
	Lost		Yds	TD	FF R		Yds	TD	Bnds			Lost					Rec) Bno
C. Davis		-	0	0	0	0	0	0	0	B. Manor	0	0	-		-	0			-	0
C. Garrett		-	0	0	0	0	0	0	0	L. Evans	0	0	-		-	0			-	0
TOTAL 2	2 2	0	0	0	0	0	0	0	0	TOTAL) (0 (0		2 1	0 1	0

	F	INAL TEAM	I STATISTICS		
	RAIDERS	BRONCOS		RAIDERS	BRONCOS
TOTAL FIRST DOWNS	20	16	PUNTS Number and Average	5-36	4-41
By Rushing	6	6	Had Blocked	0	0
By Passing	11	8	FGs – PATs Had Blocked	0-0	0-0
By Penalty	3	2	TOTAL RETURN YARDAGE (Not Including Kickoffs)	152	93
THIRD DOWN EFFICIENCY	7-16-44%	5-13-39%	No. and Yards Punt Returns	2-5	2-12
FOURTH DOWN EFFICIENCY	1-1-100%	0-0-0%	No. and Yards Kickoff Returns	4-136	4-67
TOTAL NET YARDS	298	308	No. and Yards Interception Returns	1-11	1-14
Total Offensive Plays (inc. times thrown passing)	72	58	PENALTIES Number and Yards	2-6	8-46
Average gain per offensive play	4.1	5.3	FUMBLES Number and Lost	2-2	0-0
NET YARDS RUSHING	94	91	TOUCHDOWNS	2	3
Total Rushing Plays	36	37	Rushing	0	1
Average gain per rushing play	2.6	2.5	Passing	2	2
NET YARDS PASSING	204	217	Returns	0	0
Times thrown – yards lost attempting to pass	1-11	1-7	EXTRA POINTS Made-Attempts	2-2	2-3
Gross yards passing	215	224	FIELD GOALS Made-Attempts	1-2	0-3
PASS ATTEMPTS-COMPLETIONS-HAD INTERCEPTER	35-17-1	20-10-1	SAFETIES	0	0
Average gain per pass play (inc. # thrown passing)	5.7	10.3	FINAL SCORE	17	20
			TIME OF POSSESSION	32:59	27:01

									ISIVE STATIST								
						(Das		inomicia	press box statistic	:s)							
PLAYER	UT	Α	TT	S-YDS	I-YDS	PD	FF	FR	PLAYER	UT	Α	TT	S-YDS	I-YDS	PD	FF	FR
R. Gradishar	4	4	8	0-0	0-0	2	0	0	T. Jackson	4	1	5	0-0	0-0	0	0	0
L. Alzado	5	2	7	0-0	0-0	0	0	0	L. Wright	3	0	3	0-0	0-0	0	0	0
B. Jackson	6	0	6	0-0	0-0	1	0	0	B. Chavous	2	1	3	0-0	0-0	1	0	0
J. Rizzo	4	2	6	0-0	0-0	1	0	0	S. Foley	2	0	2	0-0	0-0	7	0	0
B. Swenson	4	2	6	0-0	1-14	0	0	0	L. Evans	1	0	1	0-0	0-0	0	0	- 1
R. Carter	3	3	6	1-11	0-0	0	0	Ô	R. Nairne	0	1	1	0-0	0-0	0	0	(
J. Grant	5	0	5	0-0	0-0	0	0	0	B. Manor	0	0	0	0-0	0-0	1	0	1
B. Thompson	5	Ó	5	0-0	0-0	Ó	0	Ó	TEAM TOTALS	48	16	64	1-11	1-14	13	Ó	1









Denver 34, Pittsburgh 21

Sunday, Dec. 24, 1977 • 2 p.m. MST • Mile High Stadium • Denver

WEATHER: Sunny, 43°, Wind E 9 mph • ATTENDANCE: 75,011 • TIME: 3:15

1977 AFC Divisional Playoff Game

After ties at 7, 14 and 21, Jim Turner kicked a 44-yard field goal in the fourth quarter that put Denver ahead to stay as the Broncos beat the Pittsburgh Steelers 34-21 in an AFC Divisional Playoff Game in front of 75,011 fans at Mile High Stadium.

Denver, in its first-ever playoff game, took a 7-0 lead when running back Rob Lytle broke through the Steelers' defense to score on a 7-yard run midway through the first quarter. The score came four plays after a Steelers punt was blocked by John Schultz and recovered at Pittsburgh's 17-yard line.

Pittsburgh pulled even in the second quarter when quarterback Terry Bradshaw scampered in for a 1-yard score. Later in the period, linebacker Tom Jackson recovered a fumble at Pittsburgh's 10-yard line that set up a 10-yard touchdown run by Oils Armstrong on the next play to give Denver a 14-7 lead. The teams entered halftime tied at 14 after Franco Harris scored on a 1-yard touchdown run late in the second quarter.

The Broncos regained the lead, 21-14, when Riley Odoms hauled in a 30-yard pass from Craig Morton for a third-quarter touchdown. Pittsburgh answered early in the fourth quarter with a 1-yard touchdown pass from Bradshaw to Larry Brown.

Midway through the final quarter, Denver went on top to stay on the strength of a 44-yard field goal by Turner. On their next drive, the Broncos opened up a 6-point lead when Turner hit a 25-yard field goal with just less than six minutes left in the game. Denver then put the contest out of reach when Morton tossed his second touchdown of the game on a strike to Jack Dolbin from 34 yards out. The score was set up after Jackson intercepted his second pass of the game, giving the Broncos the ball on Pittsburgh's 33-yard line.

Morton finished the game completing 11-of-23 passes for 164 yards with two touchdowns as the Broncos racked up 258 yards of offense against one of the NFL's top defenses. Odoms led all players with five receptions for 43 yards, and Moses chipped in 45 receiving vards on two catches.

Denver's "Orange Crush" defense kept the Steelers off balance all game, holding Bradshaw to just 177 passing yards on 19-of-37 attempts and intercepting him three times. Jackson posted three takeaways (2 interceptions, 1 fumble) while Broncos safety Billy Thompson registered a team-high 13 tackles, including 10 solo stops, to help the club earn the first postseason win in franchise history.

OFFICIALS

Referee — Gene Barth (14); Umpire — Paul Trepinski (22); Line Judge — Royal Cathcart (16); Head Linesman — Frank Glover (85); Back Judge — Bob Rice (80); Field Judge — Ed Merrifield (76).

		DENVER	BKON	CU	S
OFFE	NSE		DEFEN	ISE-	
WR	25	H. Moses	LE	79	B. Chavous
LT	74	A. Maurer	NT	68	R. Carter
LG	62	T. Glassic	RE	77	L. Alzado
C	52	M. Montler	LB	51	B. Swenson
RG	60	P. Howard	LB	53	R. Gradishar
RT	71	C. Minor	LB	57	T. Jackson
TE	88	R. Odoms	LB	59	J. Rizzo
WR	82	J. Dolbin	LCB	20	L. Wright
QB	7	C. Morton	RCB	43	S. Foley
RB	41	R. Lytle	S	36	B. Thompson
RB	32	J. Keyworth	S	29	B. Jackson

BRONCOS SUBSTITUTIONS: P 10 B. Dilts, QB 14 N. Weese, K 15 J. Turner, DB 21 R. Poltl, RB 24 O. Armstrong, RB 30 J. Jensen, DB 40 R. Rich, RB 41 R. Lytle, C 50 B. Maples, LB 55 G. Turk, LB 56 L. Evans, LB 58 R. Nairne, DE 63 J. Grant, G 65 G. Hyde, DE 66 B. Manor, G 67 S. Schindler, DT 70 P. Smith, WR 80 R. Upchurch, TE 85 R. Egloff, WR 86 J. Schultz. DID NOT PLAY: QB 12 C. Penrose, RB 35 L. Perrin. INACTIVE: DB 26 L. Riley, T 73 H. Allison.

PITTSBURGH STEELERS

OFFE	MCE		DEFEN	ICE.	
UFFE	NOE		DELEI	ISE	
WR	82	J. Stallworth	LE	64	S. Furness
LT	57	S. Davis	LT	75	J. Greene
LG	55	J. Kolb	RT	63	E. Holmes
C	52	M. Webster	RE	78	D. White
RG	50	J. Clack	LB	59	J. Ham
RT	74	R. Pinney	LB	58	J. Lambert
TE	79	L. Brown	LB	51	L. Toews
WR	88	L. Swann	CB	24	J.T. Thomas
QB	12	T. Bradshaw	CB	45	J. Allen
RB	20	R. Bleier	S	31	D. Shell
RB	32	F. Harris	S	27	G. Edwards

STEELERS SUBSTITUTIONS: K 10 R. Gerela, QB 16 N. Graff, P 17 R. Engles, DB 21 T. Dungy, RB 28 A. Maxson, DB 29 B. Sexton, RB 38 S. Thorrtton, RB 46 R. Harrison, LB 53 D. Winston, LB 54 D. LaCrosse, LB 56 R. Cole, LB 60 B. Cousino, T6 F. Peterson, DE 68 L. Greenwood, G 72 G. Mullins, T 74 R. Pinney, TE 84 R. Grossman, WR 85 P. Pough, WR 86 J. Smith, TE 89 B. Cunningham. DID NOT PLAY: WR 43 F. Lewis, CB 47 M. Blount. INACTIVE: QB 18 C. Stoudt, RB 36 J. Deloolaine.

			1	2	3	4	OT	TOTAL	FIELD GOAL	S (made () 8	miss	ed)
VISITOR	Pittsbu	rgh Steelers	0	14	0	7	_	21				
HOME	Denver	Broncos	7	7	7	13	_	34	J. Turner	(44) (25)		
Team		r Clock Time	PLAY DI	ESCRIPTIO	l (Extra P	oint) (Driv	re Info)			Visi	SCOF tor	RE Home
BRONCO)S 1	8:47	R. Lytle	7 yd. run (c	I. Turner,	kick) (4-17	', 1:56)				0	7
STEELER	RS 2	5:59	T. Brads	haw 1 yd. r	un (R. Ge	rela, kick)	(11-56, 5	:10)			7	7
BRONCO)S 2	10:45	O. Arms	trong 10 yo	l. run (J.	Turner, kick	() (1-10,	0:04)			7	14
STEELER	RS 2	13:19	F. Harris	1 yd. run (R. Gerela	, kick) (9-6	5, 2:35)				14	14
BRONCO)S 3	13:36	R. Odon	ns 30 yd. pa	ass from (C. Morton	(J. Turner	, kick) (4-41.	1:01)		14	21
STEELER	RS 4	4:05	L. Brow	n 1 yd. pass	from T. I	Bradshaw (R. Gerela	a, kick) (4-61	, 1:42)		21	21
BRONCO)S 4	7:43	J. Turne	r 44 yd. Fie	ld Goal (7	-39, 3:29)					21	24
BRONCO)S 4	9:50	J. Turne	r 25 yd. Fie	ld Goal (4	-2, 1:36)					21	27
BRONCO)S 4	13:16	J. Dolbii	n 34 yd. pas	s from C	. Morton (J. Turner,	kick) (2-33,	0:13)		21	34

						FINA	AL IN	DIVIDI	JAL STATISTICS							
		Pitts	sburgh	Steelei	's						De	nver Bro	ncos			
RUSHING F. Harris T. Bradshaw R. Bleier		28 4 7	YD : 9 2 1	2	3.3 5.3 2.0		LG 20 11 5	TD 1 1 0	RUSHING O. Armstrong R. Lytle J. Keyworth J. Jensen		11 12 5 4	YDS 44 26 20 13	4.0 2.2 4.4 3.3		9 7 6 5	TD 1 1 0 0
TOTAL		39	12	7	3.3		20	2	C. Morton TOTAL		5 37	0 103	0.0 2.8	2	6 9	0 2
PASSING T. Bradshaw TOTAL	ATT 37 37	CMP 19 19	YDS 177 177	TKD/ YD 0/0 0/0	TD 1	LG 48 48	IN 3 3	Rtg. 40.0 40.0	C. Morton	23 23	CMP 11 11	164 1	/D/ /D TD /9 2 /9 2	LG 34 34		Rtg. 100.6 100.6
PASS RECEIVING J. Stallworth F. Harris B. Cunningham A. Maxson R. Bleier R. Grossman L. Swann L. Brown			NO 4 4 3 3 2 1 1	YDS 80 20 42 11 10 7 6	21	VG 0.0 5.0 4.0 3.7 5.0 7.0 6.0 1.0	LG 48 12 19 10 7 7 6 1	TD 0 0 0 0 0 0 0 0 0 1 1	PASS RECEIVING R. Odoms H. Moses J. Jensen J. Dolbin O. Armstrong			5 2 2 1 1	YDS 43 45 33 34 9	8.6 22.5 16.5 34.0 9.0	LG 30 27 29 34 9	TD 1 0 0 1 0
TOTAL			19 10 '	177 YDS	AVG	9.3	48 LG	TD	TOTAL		NO	11 YDS	164 AV	14.9	34 LG	TD
TOTAL		N	0	0	0.0		_	0	T. Jackson B. Jackson TOTAL		2 1 3	49 15	24. 15. 21 .	5 0	32 15 32	0 0 0
PUNTING R. Engles TOTAL	NO 5 5	YDS 204 20 4	4 40	.8 3	NET 8.4 8.4	TB 0 0	IN20 0 0	LG 55 55	PUNTING B. Dilts TOTAL	NO 5 5	YD 18 18	8 37.6	31.4	TB 0 0	IN20 1 1	41
PUNT RETURNS J. Smith RETURNS		NO 4	YDS 31	AV (7.5	8	1 1	LG 17	TD 0	PUNT RETURNS B. Thompson J. Schultz R. Upchurch RETURNS		NO 2 1 1	YDS 5 4 3 12	AVG 2.5 4.0 3.0 3.0	FC 0 0 1	LG 3 4 3 4	TD 0 0 0 0 0
KICKOFF RETURN J. Smith A. Maxson RETURNS	IS		O YDS 4 80 1 24 5 10 4) 20 1 24	.0	FC 0 0 0	24 34	TD 0 0 0	KICKOFF RETURNS R. Upchurch J. Schultz RETURNS		NO 3 1 4	58 27	AVG 19.3 27.0 21.3	FC 0 0 0	26 27 27	0
Pittsburgh Steele FUMBLES Fum B. Cunningham 1 F. Harris 1 J. Greene 0 TOTAL 2	0 1 0	Own Rec. 1 0 0		0 0	Opp Rec. 0 0 1	Yds 0 0 0	0 0	Out Bnds 0 0 0	Denver Broncos FUMBLES Fum R. Gradishar 1 T. Jackson 0 J. Keyworth 1 B. Thompson 1 S. Foley 0 L. Alzado 0 TOTAL 3	0 0 0 1 0 0 0	0 1 0 0 1	ds TD 0 0 25 0 0 0 0 0 0 0 0 0 0 0 0 0 0 0 0	Opp FF Re 0 0 0 0 0 1		0 0 0 0 0 0 0 0 0	0 0 0 0 0

	FI	INAL TEAN	I STATISTICS		
	STEELERS	BRONCOS		STEELERS	BRONCO
TOTAL FIRST DOWNS	18	15	PUNTS Number and Average	6-34	5-3
By Rushing	10	5	Had Blocked	1	
By Passing	8	9	FGs – PATs Had Blocked	0-0	0-
By Penalty	0	1	TOTAL RETURN YARDAGE (Not Including Kickoffs)	135	16
THIRD DOWN EFFICIENCY	11-22-50%	4-13-31%	No. and Yards Punt Returns	4-31	4-1
FOURTH DOWN EFFICIENCY	1-2-50%	0-1-0%	No. and Yards Kickoff Returns	5-104	4-8
TOTAL NET YARDS	304	258	No. and Yards Interception Returns	0-0	3-€
Total Offensive Plays (inc. times thrown passing)	76	61	PENALTIES Number and Yards	10-67	3-2
Average gain per offensive play	4.0	4.2	FUMBLES Number and Lost	2-1	3
NET YARDS RUSHING	127	103	TOUCHDOWNS	3	
Total Rushing Plays	39	37	Rushing	2	
Average gain per rushing play	3.3	2.8	Passing	1	
NET YARDS PASSING	177	155	Returns	0	
Times thrown – yards lost attempting to pass	0-0	1-9	EXTRA POINTS Made-Attempts	3-3	4
Gross yards passing	177	164	FIELD GOALS Made-Attempts	0-0	2
PASS ATTEMPTS-COMPLETIONS-HAD INTERCEPTE	D 37-19-3	23-11-0	SAFETIES	0	
Average gain per pass play (inc. # thrown passing) 4.8	6.5	FINAL SCORE	21	;
			TIME OF POSSESSION	34:26	25:

						BRON	COS	DEFE	ISIVE STATIST	TICS							
						(bas	ed on u	nofficia	l press box statistic	s)							
PLAYER	UT	Α	TT	S-YDS	I-YDS	PD	FF	FR	PLAYER	UT	Α	TT	S-YDS	I-YDS	PD	FF	FR
B. Thompson	10	3	13	0-0	0-0	0	0	0	R. Nairne	2	1	3	0-0	0-0	0	0	0
R. Gradishar	5	5	10	0-0	0-0	1	0	0	R. Rich	1	2	3	0-0	0-0	0	0	0
T. Jackson	7	1	8	0-0	2-49	2	0	1	P. Smith	1	1	2	0-0	0-0	0	0	0
J. Rizzo	5	2	7	0-0	0-0	1	0	0	G. Turk	1	1	2	0-0	0-0	0	0	0
B. Swenson	4	2	6	0-0	0-0	0	0	0	J. Grant	0	2	2	0-0	0-0	0	0	0
B. Jackson	4	1	5	0-0	1-15	1	0	0	R. Carter	1	0	1	0-0	0-0	0	0	0
L. Alzado	3	2	5	0-0	0-0	0	1	0	B. Manor	1	0	1	0-0	0-0	0	0	0
B. Chavous	4	0	4	0-0	0-0	0	0	0	R. Poltl	1	0	1	0-0	0-0	1	Ó	0
L. Wright	3	0	3	0-0	0-0	2	0	0	TEAM TOTALS	53	23	76	0-0	3-64	8	1	1

YEAR-BYYEAR HEAD COACHES/RECORDS

				_	
Season	Coach	W	<u>L</u>	Ī	Pct.
1960 1961	Frank Filchock	4	9 11	1	
	Filchock's totals	7	20	1	.268
1962 1963	Jack FaulknerJack Faulkner	7	7 11	0 1	
1964	Jack Faulkner	0	4	0	
	Faulkner's totals		22	1	.297
1964 1965	Mac Speedie	2	7 10	1	
1966	Mac Speedie	0	2	0	
1000	Speedie's totals		19	1	.250
1966	Ray Malavasi		8 8	0 0	.333
1967	Lou Saban	3	11	0	
1968 1969	Lou Saban		9	0 1	
1970	Lou Saban	5	8	1	
1971	Lou Saban	2	6 42	1	.331
1971	Jerry Smith	2	3	0	
1070	Smith's totals		3	0	.400
1972 1973	John Ralston	5 7	9 5	0 2	
1974	John Ralston	7	6	1	
1975 1976	John Ralston	6	8 5	0	
	Ralston's totals		33	3	.507
1977	Red Miller	12	2 1	0	
1978	Red Miller	10	6	0	
1979	Playoffs	0	1 6	0	
	Playoffs	0	1	0	
1980		8 40	8 22	0 0	.645
	Miller's overall totals	42	25	ŏ	.627
1981	Dan Reeves	10	6	0	
1982 1983	Dan Reeves	2	7 7	0	
	Dan Reeves	0	1		
1984	Dan Reeves	0	3 1	0	
1985 1986	Dan Reeves	11	5 5	0	
1987	Playoffs	2	1 4	0 1	
1988	Dan Reeves	2	1 8	0	
1989	Dan Reeves	11	5	0	
1990	Dan Reeves	5	1 11	0	
1991	Dan Reeves	12	4	0	
1992	Dan Reeves	8	8	0	coo
	Playoffs	. 117	73 79	1	.600 .596
1993	Wade Phillins	q	7	0	
1994	Wade Phillips	0 7	1	0	
	Playoffs Wade Phillips. Phillips' regular season totals Phillips' overall totals	16	16 17	0	.500 .485
1995	Mike Shanahan	8	8	0	
1996	Mike Shanahan	13	3 1	0	
1997	Playoffs	12	4	0	
1998	Mike Shanahan	14	2	0	
1999	Playoffs	6	10	0	
2000	Mike Shanahan Mike Shanahan Playoffs	11	5 1	0	
2001	Mike Shanahan	8	8	0	
2002 2003	Mike Shanahan	9	7 6	0	
2003	Playoffs	0	6 1 6	0	
	Playoffs	0	6	0	
2005	Mike Shanahan Playoffs Mike Shanahan Mike Shanahan Mike Shanahan Mike Shanahan Mike Shanahan Mike Shanahan Mike Shanahan Mike Shanahan's regular season totals. Shanahan's overall totals Joch McDaniels	13	3 1 7	0	
2006 2007	Mike Shanahan	9	7 9	0 0 0	
2007	Mike Shanahan	8	8	0	
	Shanahan's regular season totals	. 138	86 91	0	.616 .616
2009	Josh McDaniels	8	8	0	
	MICHAUIGIS, TOTAIS	8	8	0	.500

MOST	OVER	ALL	. W	IN:	5
Coach Mike Shanahan Dan Reeves Red Miller John Ralston Lou Saban Wade Phillips Jack Faulkner Josh McDaniels Frank Filchock Mac Speedie	Years 1995-2008 1981-92 1977-80 1972-76 1967-71 1993-94 1962-64 2009-Pres. 1960-61 1964-66	<u>W</u> 146 117 42 34 20 16 9 8 7	91 79 25 33 42 17 22 8 20 19	T 0 1 0 3 3 0 1 0 1 1	Pct. .616 .596 .627 .507 .331 .485 .297 .500 .268
Ray Malavasi Jerry Smith	1966 1971	4	8	0	.333
Joney Jones				,	

MOST REG. SEASON WINS Pct. .616 Coach **Years** <u>T</u> 0 1995-2008 Mike Shanahan 138 86 Dan Reeves 1981-92 110 73 22 33 42 16 .600 40 Red Miller 1977-80 0 3 3 0 .645 .507 34 John Ralston 1972-76 1967-71 Lou Saban Wade Phillips .500 1993-94 16 22 .297 Jack Faulkner 1962-64 9 Josh McDaniels 2009-Pres. 8 0 .500 Frank Filchock 1960-61 20 19 .268 Mac Speedie Ray Malavasi 1964-66 6 1966 8 Ó .333 2 Jerry Smith 1971 3 0 .400

MOSI	PLAY) 	W	IN	5
Coach	Years	W	L	Ι	Pct.
Mike Shanahan	1995-2008	8	5	0	.615
Dan Reeves	1981-92	7	6	0	.538
Red Miller	1977-80	2	3	0	.400
Wade Phillips	1993-94	0	1	0	.000

BESIC	VERA	_L V	VIIN	-	- I .
Coach	Years	W	L	I	Pct.
Red Miller	1977-80	42	25	0	.627
Mike Shanahan	1995-2008	146	91	0	.616
Dan Reeves	1981-92	117	79	1	.596
John Ralston	1972-76	34	33	3	.507
Josh McDaniels	2009-Pres.	8	8	0	.500
Wade Phillips	1993-94	16	17	0	.485
Jerry Smith	1971	2	3	0	.400
Ray Malavasi	1966	4	8	0	.333
Lou Saban	1967-71	20	42	3	.331
Jack Faulkner	1962-64	9	22	1	.297
Frank Filchock	1960-61	7	20	1	.268
Mac Speedie	1964-66	6	19	1	.250

BEST RE	G. SEA	SON	w	N F	PCT.
Coach Red Miller Mike Shanahan Dan Reeves John Ralston Josh McDaniels Wade Phillips Jerry Smith Ray Malavasi Lou Saban Jack Faulkner Frank Flichock	Years 1977-80 1997-2008 1995-2008 1981-92 1972-76 2009-Pres. 1993-94 19971 1966 1967-71 1962-64 1960-61	W 40 138 110 34 8 16 2 4 20 9 7	22 86 73 33 8 16 3 8 42 22 20	I 0 0 1 3 0 0 0 0 3 1 1	Pct. .645 .616 .600 .507 .500 .400 .333 .331 .297
Mac Speedie	1964-66	6	19	i	.250

BEST P	LAYOF	FV	VIN	P	CT.
Coach	Years	W	L	I	Pct.
Mike Shanahan	1995-2008	8	5	0	.615
Dan Reeves	1981-92	7	6	0	.538
Red Miller	1977-80	2	3	0	.400
Wade Phillips	1993-94	0	1	0	.000

ATTENDANCE MARKS

BRONCOS LARGEST CROWDS

	Номе		I	ROAD	
77,160	vs. Green Bay	Oct. 29, 2007	101,063	at Pasadena (Super Bowl XXI)	Jan. 25, 1987
77,038	vs. Pittsburgh	Oct. 21, 2007	91,020	at Los Angeles Raiders	Oct. 28, 1984
76,879	vs. San Diego	Oct. 7, 2007	90,153	at Los Angeles Raiders	Nov. 2, 1986
76,786	vs. Kansas City	Sept. 17, 2006	87,560	at Los Angeles Raiders	Dec. 3, 1989
76,784	vs. Oakland	Sept. 16, 2007	85,247	at Washington	Nov. 15, 2009
76,775	vs. Pittsburgh (Playoffs)	Jan. 22, 2006	81,065	at Cleveland	Oct. 5, 1980
76,767	vs. Indianapolis	Oct. 29, 2006	80,272	at Buffalo (Playoffs)	Jan. 12, 1992
76,753	vs. Oakland	Sept. 22, 2003	79,915	at Cleveland (Playoffs)	Jan. 11, 1987
76,723	vs. San Diego	Nov. 19, 2006	79,864	at Buffalo	Oct. 5, 1975
76,716	vs. Pittsburgh	Nov. 9, 2009	79,484	at Kansas City	Nov. 23, 2006
76,691	vs. Oakland	Oct. 15, 2006	79,439	at Kansas City	Sept. 22, 1996
76,643	vs. Oakland	Nov. 11, 2002	78,903	at Kansas City	Oct. 5, 2003
76,590	vs. Tennessee	Nov. 19, 2007	78,809	at New York Jets	Nov. 30, 2008
76,571	vs. New England	Oct. 16, 2005	78,683	at Kansas City	Sept. 19, 1999
76,530	vs. Philadelphia	Oct. 30, 2005	78,637	at Cleveland	Oct. 1, 1989

2001-Present — INVESCO Field at Mile High 1960-2000 — Mile High Stadium/Bears Stadium

BRONCOS REGULAR SEASON ATTENDANCE BY SEASON

						-:::	
Year	Home	Road	Total	Year	Home	Road	Total
1960	91,333	115,994	207,327	1985	589,500	452,847	1,042,347
1961	74,508	122,315	196,823	1986	589,037	526,550	1,115,587
1962	178,485	146,442	324,927	1987	498,715	370,586	869,301
1963	132,218	165,995	298,213	1988	597,680	487,571	1,085,251
1964	118,259	166,744	285,003	1989	588,144	542,541	1,130,685
1965	219,786	215,992	435,778	1990	560,703	509,425	1,070,128
1966	192,198	203,799	395.997	1991	584,214	466,818	1,051,032
1967	231,801	247,696	479,497	1992	597,704	503,447	1,101,151
1968	281,374	278.008	559,382	1993	590,808	521,349	1,112,157
1969	326,851	276.755	603,606	1994	574,180	524,941	1,099,121
1970	355,739	330,184	685,923	1995	583,510	455,634	1,039,144
1971	358.400	377.642	736.042	1996	589,296	462,194	1,051,490
1972	361,414	412.073	773,487	1997	590,189	499,942	1,090,131
1973	356.327	351.334	707,661	1998	597,462	546,021	1,143,483
				1999	577,309	531,728	1,109,037
1974	347,322	354,367	701,689	2000	604,042	535,988	1,140,030
1975	342,375	347,944	690,319	2001	600,283	514,920	1,115,203
1976	436,468	349,126	785,594	2002	604,904	557,070	1,161,974
1977	524,595	370,917	895,512	2003	607,167	526,919	1,134,086
1978	598,085	470,756	1,068,841	2004	601,031	539,587	1,140,618
1979	597,521	427,040	1,024,561	2005	608,790	*558,598	*1,167,388
1980	593,084	473,680	1,066,764	2006	610,782	544,955	1.155.737
1981	598,224	475,360	1,073,584	2007	*612,893	526,919	1,139,812
1982	369,555	183,046	552,601	2008	604,074	555,556	1,159,630
1983	592,493	385,022	977,515	2009	600,928	538,731	1,139,659
1984	585,233	450,442	1,035,675	TOTAL	23,626,993	20,499,510	44,126,503

*Broncos records

BRONCOS SEASON TICKET SALES

		*198673,348	
		*198774,147	
19625,042	*197549,000	*198874,147	*200173,825
19637,624	*197662,215	*198973,952	*200273,576
19648,002	*197773,089	*199073,966	*200373,583
196522,905	*197873,092	*199173,682	*200473,590
196618,898	*197973,313	*199273,592	*200573,846
196724,650	*198073,298	*199373,182	*200673,972
196827,348	*198173,380	*199473,072	*200773,984
196931,936	*198273,380	*199573,222	*200873,996
*197043,580	*198373,377	*199673,180	*200973,988
*197147,500	*198473,347	*199773,275	*201073,992
*197248,000	*198573,309	*199873,972	·

*Season tickets sold out. Every Broncos home game at Mile High Stadium (1970-2000) and INVESCO Field at Mile High (2001-09) has been a sellout since the beginning of the 1970 season with the exception of two replacement games played during the 1987 strike (both games were sold out before the strike). The Broncos have thus sold out 309 consecutive regular-season games, and with postseason games the total reaches 324.

BRONCOS STATISTICAL HISTORY

TEAM OFFENSE YEAR-BY-YEAR

	Total Plays	First Downs	Rush League Yards Rank	Pass League Yards Rank	Total League Yards Rank	Total Points
1960	958	248	1,1958th	3,2473rd	4,4426th	309
1961	934	219	1,0918th	2,7203rd	3,8117th	251
1962	885	270	1,2987th	3,4041st	4,7024th	353
1963	832	230	1,5086th	2,4878th	3,9957th	301
1964	908	207	1,3118th	2,0218th	3,3328th	240
1965	959	255	1,8292nd	2,6403rd	4,4692nd	303
1966	815	171	1,1739th	1,9959th	3,1689th	196
1967	852	172	1,2659th	1,6828th	2,9479th	256
1968	889	217	1,6147th	2,3576th	3,9717th	255
1969	841	243	1,6376th	2,5245th	4,1616th	297
1970	883	217	1,8029th	2,02519th	3,82718th	253
1971	891	217	2,09310th	2,06517th	4,15811th	203
1972	831	237	1,83818th	2,6343rd	4,4725th	325
1973	893	253	1,95414th	2,5193rd	4,4736th	354
1974	861	258	2,1575th	2,3289th	4,4855th	302
1975	964	268	1,99313th	2,5417th	4,53410th	254
1976	901	239	1,93219th	2,20412th	4,13616th	315
1977	886	223	2,04311th	1,86315th	3,90617th	274
1978	1,039	294	2,4518th	2,37817th	4,82914th	282
1979	1,044	306	2,04018th	3,10213th	5,14212th	289
1980	992	286	1,86520th	2,77718th	4,64225th	310
1981	1,062	306	1,89521st	3,5318th	5,42614th	321
1982	592	170	1,01817th	1,81915th	2,83715th	148
1983	1,025	292	1,78423rd	3,02720th	4,81126th	302
1984	1,018	299	2,07610th	2,85924th	4,93522nd	353
1985 1986	1,152 1,042	339 319	1,85116th	3,6456th 3,53810th	5,49610th 5,21615th	380 378
1987	1,042	331	1,67820th 1,97012th	3,6543rd	5,6242nd	379
1988	1,070	338	1,81519th	3,6916th	5,5068th	327
1989	1,071	308	2,0926th	3,00123rd	5,09315th	362
1990	1,035	323	1,87214th	3,3417th	5,2138th	331
1991	1,012	284	2,0158th	2,99717th	5,01212th	304
1992	928	234	1,50025th	2,93019th	4,43021st	262
1993	1,060	327	1,69318th	3,7684th	5,4615th	373
1994	1,112	346	1,47023rd	4,0174th	5,4876th	347
1995	1,060	344	1,9955th	4,0457th	6,0403rd	388
1996	1,092	336	2,3621st	3,42913th	5,7911st	391
1997	1,068	340	2,3784th	3,4949th	5,8721st	472
1998	1,041	347	2,4682nd	3,6247th	6,0923rd	501
1999	1,053	308	1,86412th	3,41915th	5,28314th	314
2000	1,115	383	2,3113rd	4,2433rd	6,554 2nd	485
2001	1,034	304	1,87710th	2,94025th	4,81722nd	340
2002	1,057	357	2,2665th	3,8248th	6,0903rd	392
2003	1,047	334	2,629 2nd	2,96922nd	5,5987th	381
2004	1,070	351	2,3334th	3,9996th	6,3325th	381
2005	1,030	330	2,5392nd	3,22718th	5,7665th	395
2006	973	285	2,1528th	2,79925th	4,95121st	319
2007	976	305	1,9579th	3,58413th	5,54111th	320
2008	1,019	354	1,86212th	4,471 3rd	6,3332nd	370
2009	1,032	306	1,83618th	3,62713th	5,46315th	326

League rankings for 1960-69 reflect American Football League ranking.
The AFL had eight teams from 1960-65, nine teams from 1966-67 and 10 teams from 1968-69.
The NFL had 26 teams from 1970-75, 28 teams from 1976-94; 30 teams from 1995-98; 31 teams from 1999-2001 and 32 teams from 2002-Present. 485

TEAM DEFENSE YEAR-BY-YEAR

	TEAM DEPENDE TEAM DI TEAM						
	Total Plays	First Downs	Rush League Yards Rank	Pass League Yards Rank	Total League Yards Rank	Total Points	
1960	927	254	2,1458th	2,9875th	5,1328th	393	
1961	899	233	1,6335th	2,7855th	4,4186th	432	
1962	862	234	1,8685th	2,6705th	4,5386th	334	
1963	828	254	1,6876th	3,3948th	5,0817th	473	
1964	902	271	2,0648th	2,9063rd	4,9707th	438	
1965	850	244	1,3373rd	2,9607th	4,2977th	392	
1966	871	251	2,0298th	2,5153rd	4,5446th	381	
1967	921	276	2,0768th	3,1258th	5,2019th	409	
1968	917	251	1,8617th	3,16310th	5,02410th	404	
1969	918	278	1,7097th	2,93210th	4,6418th	344	
1970	838	199	1,3513rd	2,35418th	3,7057th	264	
1971	825	206	1,83414th	1,985 5th	3,81910th	275	
1972	876	251	1,6684th	2,18316th	3,8519th	350	
1973	872	239	1,7956th	2,44024th	4,23519th	296	
1974	945	265	1,80813th	2,58324th	4,39121st	294	
1975	901	247	1,97413th	2,0327th	4,0069th	307	
1976	919	222	1,7093rd	2,02512th	3,7348th	206	
1977	931	217	1,5311st	2,24425th	3,7759th	148	
1978	1,016	251	1,9796th	2,4698th	4,4486th	198	
1979	1,033	273	1,6931st	3,15923rd	4,85210th	262	
1980	1,043	303	2,11720th	3,12515th	5,24215th	323	
1981	1,000	268	2,00513th	2,8735th	4,8786th	289	
1982*	616	176	935 7th	2,23426th	3,169 24th	226	
1983	1,099	321	1,93810th	3,67123rd	5,60921st	327	
1984	1,123	311	1,6645th	4,02327th	5,68725th	241	
1985	1,069	290	1,97313th	3,20614th	5,17913th	329	
1986	1,026	291	1,6515th	3,29616th	4,9479th	327	
1987	941	277	2,01720th	2,7965th	4,8139th	288	
1988	1,055	316	2,53827th	2,9337th	5,47122nd	352	
1989	977	246	1,5806th	2,8273rd	4,4073rd	226	
1990	969	306	1,96317th	3,38221st	5,34520th	374	
1991	939	242	1,79419th	2,7553rd	4,5495th	235	
1992	1,001	283	1,96323rd	3,12014th	5,08322nd	329	
1993	1,005	280	1,4184th	3,73127th	5,14919th	284	
1994	1,023	303	1,75216th	4,15528th	5,90728th	396	
1995	1,010	322	1,89523rd	3,2989th	5,19315th	345	
1996	951	261	1,3311st	3,13910th	4,4704th	275	
1997	951	258	1,80316th	2,8685th	4,6715th	287	
1998	999	283	1,2873rd	3,64826th	4,93511th	309	
1999	961	267	1,73719th	3,0168th	4,7537th	318	
2000	962	294	1,5987th	3,94631st	5,54424th	369	
2001	960	292	1,4926th	3,28216th	4,7748th	339	
2002	985	298	1,4894th	3,33717th	4,8266th	344	
2003	910	241	1,6057th	2,8286th	4,4334th	301	
2004	918	235	1,5124th	2,9476th	4,4594th	304	
2005	985	295	1,3632nd	3,64329th	5,00615th	258	
2006	1,020	291	1,81312th	3,41021st	5,22314th	305	
2007	992	306	2,28230th	3,0947th	5,37619th	409	
2008	990	327	2,33727th	3,65626th	5,99329th	448	
2009	1,007	290	2,05926th	2,9813rd	5,0407th	324	
	.,501		_,0000111	_,00	0,0.0	. 521	

*players strike; nine-game season

League rankings for 1960-69 reflect American Football League ranking.
The AFL had eight teams from 1960-65, nine teams from 1966-67 and 10 teams from 1968-69.
The NFL had 26 teams from 1970-75, 28 teams from 1976-94; 30 teams from 1995-98; 31 teams from 1999-2001 and 32 teams from 2002-Present.

TEAM TURNOVERS YEAR-BY-YEAR

1960		G	IVEAWAY	S	1 1	TAKEAWAY	'S	Turnover
1960			Fum.		INTs	Fum.	Total	Ratio
1961	1960	35	17	52	27	17	44	-8
1965	1901	45 40	20 14	00 54	20 27	14 10	40 46	-25
1965		28	15	43	15	20	35	-8
1965 30 16 46 25 14 39 -7 1967 18 12 30 28 13 41 +16 1968 27 13 40 20 12 33 41 +11 1969 23 8 31 14 14 28 -3 1970 28 13 41 16 16 32 -9 1971 27 12 39 20 20 40 +1 1972 23 11 34 10 12 22 -12 1973 20 9 29 14 15 29 +/-0 1974 17 13 30 22 11 33 +/-0 1975 34 14 48 16 16 32 -16 1977 12 15 27 25 14 39 +12 1976<	1964	32	8	40	32	21	53	+13
1966 30	1965	30	16	46	25	14	39	-7_
1967	1966	30	17	47	13	18	31	-16
1969	1967 1060	18	12	30	28	13	41	+11
1970	1960	23	13 8	40 31	14	14	32 28	-0 -3
1971 27 12 39 20 20 40 +1 1972 23 11 34 10 12 22 -12 1974 17 13 30 22 11 33 +3 1975 34 14 48 16 16 32 -16 1976 22 12 34 24 13 37 +3 1977 12 15 27 25 14 39 +12 1978 17 17 34 31 13 44 +10 1979 23 18 41 19 19 38 -3 1980 25 12 37 16 12 28 -9 1981 21 18 39 23 23 46 +7 1982** 19 17 36 12 7 19 -17 1983 22 </th <th>1070</th> <th>28</th> <th>13</th> <th>41</th> <th>16</th> <th>16</th> <th>32</th> <th>-9</th>	1070	28	13	41	16	16	32	-9
1972 23 11 34 10 12 22 -12 1974 17 13 30 22 11 33 +3 1975 34 14 48 16 16 32 -16 1976 22 12 34 24 13 37 +3 1977 12 15 27 25 14 39 +12 1978 17 17 34 31 13 44 +10 1978 17 17 34 31 13 44 +10 1978 17 17 34 31 13 44 +10 1978 17 16 12 28 -9 14 10 19 19 18 48 +10 19 19 17 36 12 7 19 -17 1983 22 19 41 27 20 47 +6 </th <th>1971</th> <th>27</th> <th>12</th> <th>39</th> <th>20</th> <th>20</th> <th>40</th> <th>+1</th>	1971	27	12	39	20	20	40	+1
1973 20 9 29 14 15 29 +/-0 1975 34 14 48 16 16 32 -16 1976 22 12 34 24 13 37 +3 1977 12 15 27 25 14 39 +12 1978 17 17 34 31 13 44 +10 1978 17 17 34 31 13 44 +10 1979 23 18 41 19 19 38 -3 1980 25 12 37 16 12 28 -9 1981* 21 18 39 23 23 46 +7 1982* 19 17 36 12 7 19 -17 1983 22 19 41 27 20 47 +6 1984 17<	1972	23	11	34	10	12	22	-12
1976	19/3	20	9	29	14	15	29	+/-0
1976	1974	3/1	13	30 48	16	16	33 32	+3 -16
1977 12 15 27 25 14 39 +12 1978 17 17 34 31 13 44 +10 1979 23 18 41 19 19 38 -3 1980 25 12 37 16 12 28 -9 1981 21 18 39 23 23 46 +7 1982* 19 17 36 12 7 19 -17 1983 22 19 41 27 20 47 +6 1984 17 17 34 31 24 55 +21 1985 23 8 31 24 12 36 +5 1986 16 13 29 18 17 35 +6 1987 19 17 36 28 19 47 +11 1988 22 <th>19/6</th> <th>22</th> <th>12</th> <th>34</th> <th>24</th> <th>13</th> <th>37</th> <th>+3</th>	19/6	22	12	34	24	13	37	+3
1978 17 17 34 31 13 44 +10 1979 23 18 41 19 19 38 -3 1981 21 18 39 23 23 46 +7 1982* 19 17 36 12 7 19 -17 1984 17 17 34 31 24 55 +21 1985 23 8 31 24 55 +21 1985 23 8 31 24 55 +21 1986 16 13 29 18 17 35 +6 1987 19 17 36 28 19 47 +11 1988 22 12 34 18 17 35 +6 1987 19 17 36 28 19 47 +11 1988 22 12 34 <th>1977</th> <th>12</th> <th>15</th> <th>27</th> <th>25</th> <th>14</th> <th>39</th> <th>+12</th>	1977	12	15	27	25	14	39	+12
1979 23 18 41 19 19 38 -3 1980 25 12 37 16 12 28 -9 1981 21 18 39 23 23 46 +7 1982* 19 17 36 12 7 19 -17 1983 22 19 41 27 20 47 +6 1984 17 17 34 31 24 55 +21 1985 23 8 31 24 12 36 +5 1986 16 13 29 18 17 35 +6 1987 19 17 36 28 19 47 +11 1988 22 12 34 16 13 29 -5 1989 20 12 32 21 12 43 +11 1990 18	1978	17	17	34	31	13	44	+10
1980	1979	23	18	41	19	19	38	-3
1982* 19 17 36 12 7 19 71 1983 22 19 41 27 20 47 +6 1984 17 17 34 31 24 55 +21 1985 23 8 31 24 12 36 +5 1986 16 13 29 18 17 35 +6 1987 19 17 36 28 19 47 +11 1988 22 12 34 16 13 29 -5 1989 20 12 32 21 22 43 +11 1990 18 14 32 10 13 29 -5 1989 20 12 32 21 22 43 +11 1990 18 14 32 10 13 48 1991 12 13	1900	20 21	12 18	37 30	23	23 17	20 46	-9
1983 22 19 41 27 20 47 +6 1984 17 17 34 31 24 55 +21 1985 23 8 31 24 12 36 +5 1986 16 13 29 18 17 35 +6 1987 19 17 36 28 19 47 +11 1988 22 12 34 16 13 29 -5 1989 20 12 32 21 22 43 +11 1990 18 14 32 10 15 25 -7 1991 12 13 25 23 10 33 +8 1992 29 14 43 15 16 31 -12 1993 10 18 28 18 13 31 +3 1994 13	1982*	19	17	36	12	7	19	-17
1984 17 17 34 31 24 55 +21 1985 23 31 24 12 36 +5 1987 19 17 36 28 19 47 +11 1988 22 12 34 16 13 29 -5 1989 20 12 32 21 22 43 +11 1990 18 14 32 10 15 25 -7 1991 12 13 25 23 10 33 +8 1992 29 14 43 15 16 31 -12 1991 12 13 25 23 10 33 +8 1992 29 14 43 15 16 31 -12 1993 10 18 28 18 13 31 +3 1994 13 18 <th>1983</th> <th>22</th> <th>19</th> <th>41</th> <th>27</th> <th>20</th> <th>47</th> <th>+6</th>	1983	22	19	41	27	2 0	47	+6
1985 23 8 31 24 12 36 +5 1987 19 17 36 28 19 47 +11 1988 22 12 34 16 13 29 -5 1989 20 12 32 21 22 43 +11 1990 18 14 32 10 15 25 -7 1991 12 13 25 23 10 33 +8 1992 29 14 43 15 16 31 -7 1991 12 13 25 23 10 33 +8 1992 29 14 43 15 16 31 -12 1993 10 18 28 18 13 31 +3 1994 13 18 31 12 14 26 -5 1996 17	1984	17	17	34	31	24	55	+21
1986	1985	23	8	31	24	12	36	+5
1988 22 12 34 16 13 29 -51 1989 20 12 32 21 22 43 +11 1990 18 14 32 10 15 25 -7 1991 12 13 25 23 10 33 +8 1992 29 14 43 15 16 31 -12 1993 10 18 28 18 13 31 +2 1994 13 18 31 12 14 26 -5 1995 14 16 30 8 13 21 -9 1996 17 15 32 23 9 32 +/-0 1997 11 10 21 18 13 31 +10 1998 14 6 20 19 11 30 +10 1998 18 <th>1986 1097</th> <th>16</th> <th>13</th> <th>29</th> <th>18</th> <th>17</th> <th>35 47</th> <th>+b</th>	1986 1097	16	13	29	18	17	35 47	+b
1989 20 12 32 21 22 43 +11 1990 18 14 32 10 15 25 -7 1991 12 13 25 23 10 33 +8 1992 29 14 43 15 16 31 -12 1993 10 18 28 18 13 31 +3 1994 13 18 31 12 14 26 -5 1995 14 16 30 8 13 21 -9 1996 17 15 32 23 9 32 +/-0 1997 11 10 21 18 13 31 +10 1998 14 6 20 19 11 30 +10 1999 18 10 28 15 11 26 -2 2000 12	1988	22	12	34	16	13	29	-5
1990 18 14 32 10 15 25 -7 1991 12 13 25 23 10 33 +8 1992 29 14 43 15 16 31 -12 1993 10 18 28 18 13 31 +3 1994 13 18 31 12 14 26 -5 1995 14 16 30 8 13 21 -9 1996 17 15 32 23 9 32 +/-0 1997 11 10 21 18 13 31 +10 1998 14 6 20 19 11 30 +/-0 1999 18 10 28 15 11 26 -2 2000 12 13 25 27 17 44 +19 2001 19 <th>1989</th> <th>20</th> <th>12</th> <th>32</th> <th>21</th> <th>22</th> <th>43</th> <th>+11</th>	1989	20	12	32	21	22	43	+11
1991 12 13 25 23 10 33 +8 1992 29 14 43 15 16 31 -12 1993 10 18 28 18 13 31 +3 1994 13 18 31 12 14 26 -5 1995 14 16 30 8 13 21 -9 1996 17 15 32 23 9 32 +/-0 1997 11 10 21 18 13 31 +10 1998 14 6 20 19 11 30 +10 +10 1998 14 6 20 19 11 30 +10 +10 1999 18 10 28 15 11 26 -2 2000 19 11 30 +10 +10 +10 +10 +10 +	1990	18	14	32	10	15	25	-7
1992 29 14 43 15 16 31 -12 1994 13 18 31 12 14 26 -5 1995 14 16 30 8 13 21 -9 1996 17 15 32 23 9 32 +/-0 1997 11 10 21 18 13 31 +10 1998 14 6 20 19 11 30 +10 1998 14 6 20 19 11 30 +10 1998 14 6 20 19 11 30 +10 1999 18 10 28 15 11 26 -2 2000 12 13 25 27 17 44 +19 2001 19 8 27 22 15 37 +10 2002 20	1991	12	13	25	23	10	33	+8
1994 13 18 31 12 14 26 -5 1995 14 16 30 8 13 21 -9 1996 17 15 32 23 9 32 +/-0 1997 11 10 21 18 13 31 +10 1997 11 10 21 18 13 31 +10 1998 14 6 20 19 11 30 +10 11 10 28 15 11 26 -2 22 2000 19 11 30 +10 11 10 21 18 13 21 +10 11 20 -2 22 2000 12 13 25 27 17 17 44 +19 14 10 20 -4 4 11 20 -5 -5 20 -5 20 -5 20 -5 20 -5 20 -5 -5<	1992	29	14	43	15	16 12	31	-12
1995 14 16 30 8 13 21 -9 1996 17 15 32 23 9 32 +/-0 1997 11 10 21 18 13 31 +10 1998 14 6 20 19 11 30 +10 1999 18 10 28 15 11 26 -2 2000 12 13 25 27 17 44 +19 2001 19 8 27 22 15 37 +10 2002 20 7 27 9 13 22 -5 2003 18 6 24 9 11 20 -4 2004 20 9 29 12 8 20 -9 2005 7 9 16 20 16 36 +20 2005 7	1994	13	18	31	12	14	26	-5
1996 17 15 32 23 9 32 +/-0 1997 11 10 21 18 13 31 +10 1998 14 6 20 19 11 30 +10 1999 18 10 28 15 11 26 -2 2000 12 13 25 27 17 44 +19 2001 19 8 27 22 15 37 +10 2002 20 7 27 9 13 22 -5 2003 18 6 24 9 11 20 -4 2004 20 9 29 12 8 20 -9 2004 20 9 29 12 8 20 -9 2005 7 9 16 20 16 36 +20 2006 18	1995	14	16	30	8	13	21	-9
1997 11 10 21 18 13 31 +10 1998 14 6 20 19 11 30 +10 1999 18 10 28 15 11 26 -2 2000 12 13 25 27 17 44 +19 2001 19 8 27 22 15 37 +10 2002 20 7 27 9 13 22 -5 2003 18 6 24 9 11 20 -4 2004 20 9 29 12 8 20 -9 2005 7 9 16 20 16 36 +20 2006 18 12 30 17 13 30 +/-0 2007 15 14 29 14 16 30 +1 2008 18	1996	17	15	32	23	9	32	+/-0
1998 14 0 20 19 11 30 +10 1999 18 10 28 15 11 26 -2 2000 12 13 25 27 17 44 +19 2001 19 8 27 22 15 37 +10 2002 20 7 27 9 13 22 -5 2003 18 6 24 9 11 20 -4 2004 20 9 29 12 8 20 -9 2004 20 9 16 20 16 36 +20 2006 18 12 30 17 13 30 +/-0 2007 15 14 29 14 16 30 +1 2008 18 12 30 6 7 13 -17 2009 13	1997	11	10	21	18	13	31	+10
2000 12 13 25 27 17 44 +19 2001 19 8 27 22 15 37 +10 2002 20 7 27 9 13 22 -5 2003 18 6 24 9 11 20 -4 2004 20 9 29 12 8 20 -9 2005 7 9 16 20 16 36 +20 2006 18 12 30 17 13 30 +/-0 2007 15 14 29 14 16 30 +1 2008 18 12 30 6 7 13 -17 2009 13 10 23 17 13 30 +7	1998	14 18	0 10	20	19	11	30 26	+10
2001 19 8 27 22 15 37 +10 2002 20 7 27 9 13 22 -5 2003 18 6 24 9 11 20 -4 2004 20 9 29 12 8 20 -9 2005 7 9 16 20 16 36 +20 2006 18 12 30 17 13 30 +/-0 2007 15 14 29 14 16 30 +1 2008 18 12 30 6 7 13 -17 2009 13 10 23 17 13 30 +7		12	13	25	27	17	44	+19
2002 20 7 27 9 13 22 -5 2003 18 6 24 9 11 20 -4 2004 20 9 29 12 8 20 -9 2005 7 9 16 20 16 36 +20 2006 18 12 30 17 13 30 +/-0 2007 15 14 29 14 16 30 +1 2008 18 12 30 6 7 13 -17 2009 13 10 23 17 13 30 +7	2001	19	8	27	22	15	37	+10
2003 18 6 24 9 11 20 -4 2004 20 9 29 12 8 20 -9 2005 7 9 16 20 16 36 +20 2006 18 12 30 17 13 30 +/-0 2007 15 14 29 14 16 30 +1 2008 18 12 30 6 7 13 -17 2009 13 10 23 17 13 30 +7	2002	20	7	27	9	13	22	-5
Z004 20 9 29 12 8 20 -9 2005 7 9 16 20 16 36 +20 2006 18 12 30 17 13 30 +/-0 2007 15 14 29 14 16 30 +1 2008 18 12 30 6 7 13 -17 2009 13 10 23 17 13 30 +7	2003	18	6	24	9	11	20	-4
2006 18 12 30 17 13 30 +/-0 2007 15 14 29 14 16 30 +/-0 2008 18 12 30 6 7 13 -17 2009 13 10 23 17 13 30 +7		20 7	9	29 16	12	გ 16	20	-9 -20
2007 15 14 29 14 16 30 +1 2008 18 12 30 6 7 13 -17 2009 13 10 23 17 13 30 +7	2000	18	12	30	17	13	30 30	+20 +/-0
2008 18 12 30 6 7 13 -17 2009 13 10 23 17 13 30 +7		15	14	29	14	16	30	+1
2009 13 10 23 17 13 30 +7	2008	18	12	3ŏ	6	7	Ĭ3	-17
	2009	13	10	23	17	13	30	+7

TEAM THIRD DOWNS YEAR-BY-YEAR													
		DENVER		0	PPONEN	TS	1		DENVER		0	PPONEN	TS
Year	Md.	Att.	Pct.	Md.	Att.	Pct.	Year	Md.	Att.	Pct.	Md.	Att.	Pct.
1972	75	177	42.4	74	190	38.9	1991	92	223	41.3	64	206	31.1
1973	79	203	38.9	77	203	37.9	1992	67	208	32.2	81	222	36.5
1974	63	176	35.8	88	218	40.4	1993	98	225	43.6	71	215	33.0
1975	84	212	39.6	76	209	36.4	1994	87	231	37.7	86	217	39.6
1976	69	193	35.8	73	222	32.9	1995	89	207	43.0	92	212	43.4
1977	72	210	34.3	71	221	32.1	1996	112	229	48.9	78	217	35.9
1978	81	226	35.8	88	249	35.3	1997	92	217	42.4	65	207	31.4
1979	77	222	34.7	95	248	38.3	1998	90	207	43.5	88	225	39.1
1980	84	223	37.7	91	228	39.9	1999	84	229	36.7	64	203	31.5
1981	86	230	37.4	74	219	33.8	2000	97	218	44.5	66	191	34.6
1982*	43	121	35.5	48	132	36.4	2001	83	219	37.9	63	191	33.0
1983	68	213	31.9	92	235	39.1	2002	77	202	38.1	97	220	44.1
1984	68	207	32.9	84	240	35.0	2003	82	211	38.9	61	207	29.5
1985	102	252	40.5	74	230	32.2	2004	78	206	37.9	65	209	31.1
1986	92	222	41.4	75	222	33.8	2005	76	210	36.2	76	207	36.7
1987	106	224	47.3	64	183	35.0	2006	78	211	37.0	81	221	36.7
1988	85	210	40.5	81	214	37.9	2007	80	198	40.4	91	213	42.7
1989	111	240	46.3	73	216	33.8	2008	95	200	47.5	89	202	44.1
1990	86	207	41.5	84	195	43.1	2009	78	215	36.3	81	218	37.2

*players strike; nine-game season





INDIVIDUAL YEAR-BY-YEAR LEADERS

RUSHING

	YARDS	ATTEMPTS	AVG. (min. 100 att.)	TOUCHDOWNS
1960	Rolle501	Rolle130	Mingo3.9	Mingo4
1961	Stone505	Stone127	Stone4.0	Bukaty5
1962	Stone360	Stone94	Stone3.8	Mingo4
1963	Joe649	Joe154	Joe4.2	Joe4
1964	Mitchell590	Mitchell177	Joe3.7	Mitchell5
1965	Gilchrist954	Gilchrist252	Hayes4.1	Gilchrist6
1966	Hayes411	Haynes129	Hayes4.0	Haynes/Choboian2
1967	Little381	Little130	Little2.9	Hickey/Hayes4
1968	Little584	Little158	Little3.7	Lynch4
1969	Little729	Little146	Little5.0	Little6
1970	Little901	Little209	Little4.3	Crenshaw5
1971	Little1,133	Little284	Little4.0	Little6
1972	Little859	Little216	Little4.0	Little9
1973	Little979	Little256	Dawkins4.4	Little12
1974	Armstrong1,407	Armstrong263	Armstrong5.3	Keyworth10
1975	Keyworth725	Keyworth182	Keyworth4.0	Keyworth/Lynch3
1976	Armstrong1,008	Armstrong247	Armstrong4.1	Armstrong5
1977	Armstrong489	Armstrong130	Perrin4.1	Armstrong/Morton4
1978	Perrin455	Armstrong/Keyworth .112	Perrin4.2	Perrin4
1979	Armstrong453	Armstrong108	Armstrong4.2	Lytle4
1980	Jensen476	Preston111	Jensen4.7	Armstrong/Preston4
1981	Parros749	Preston183	Parros4.3	Lytle4
1982	Willhite347	Parros77	Willhite5.0	Willhite2
1983	Winder757	Winder196	Winder3.9	Poole4
1984	Winder1,153	Winder296	Winder3.9	Winder4
1985	Winder714	Winder199	Winder3.6	Winder8
1986	Winder789	Winder240	Winder3.3	Winder9
1987	Winder741	Winder196	Winder3.8	Winder6
1988	Dorsett703	Dorsett181	Dorsett3.9	Dorsett5
1989	Humphrey1,151	Humphrey294	Humphrey3.9	Humphrey7
1990	Humphrey1,202	Humphrey288	Humphrey4.2	Humphrey7
1991	Green1,037	Green261	Green4.0	Elway6
1992	Green648	Green161	Green4.0	Lewis4
1993	Bernstine816	Bernstine223	Bernstine3.7	Delpino8
1994	L. Russell620	L. Russell190	L. Russell3.3	L. Russell9
1995	Davis1,117	Davis237	Davis4.7	Davis7
1996	Davis1,538	Davis345	Davis4.5	Davis13
1997	Davis1,750	Davis369	Davis4.7	Davis15
1998	Davis2,008	Davis392	Davis5.1	Davis21
1999	Gary1,159	Gary276	Gary4.2	Gary7
2000	Anderson1,487	Anderson297	Anderson5.0	Anderson15
2001	Davis701	Anderson175	Davis4.2	Anderson4
2002	Portis1,508	Portis273	Portis5.5	Portis15
2003	Portis1,591	Portis290	Portis5.5	Portis14
2004	Droughns1,240	Droughns275	Droughns4.5	Droughns6
2005	Anderson1,014	Anderson239	T. Bell5.3	Anderson12
2006	T. Bell1,025	T. Bell233	T. Bell4.4	M. Bell8
2007	Young729	Henry167	Young5.2	Henry4
2008	Hillis343	Pittman76	Pittman4.2	Hillis5
2009	Moreno947	Moreno247	Buckhalter5.4	Moreno7

PASSING

1960 Tripucka 3,038 Tripucka		VADDO	DNICCA	2011015	TIONO
1961 Tripucka	4000	YARDS	ATTEMPTS 47		
1962 Tripucka 2,917 Tripucka 440 Tripucka 240 1963 Slaughter 1,689 Slaughter 223 Slaughter 112 1964 Lee 1,611 Lee 265 Lee 13 1966 Choboian 1,110 McCormick 253 McCormick 103 1967 Tensi 1,915 Tensi 325 Tensi 131 1968 Briscoe 1,589 Briscoe 224 Briscoe 33 1969 Tensi 1,990 Tensi 286 Tensi 131 1970 Liske 1,340 Liske 238 Liske 112 1971 Ramsey 1,120 Ramsey 178 Horn 88 1972 Johnson 2,465 Johnson 234 Johnson 134 1973 Johnson 1,948 Johnson 244 Johnson 136 1974 Johnson 1,948 <th></th> <td>•</td> <td></td> <td></td> <td></td>		•			
1964 Lee		•			
1964 Lee		•			
1965 McCormick 1,292 McCormick 253 McCormick 103 1967 Tensi 1,915 Tensi 325 Tensi 131 1968 Briscoe 1,589 Briscoe 224 Briscoe 39 1969 Tensi 1,990 Tensi 286 Tensi 131 1970 Liske 1,340 Liske 238 Liske 113 1971 Ramsey 1,120 Ramsey 178 Horn 88 1972 Johnson 1,246 Johnson 238 Johnson 133 1973 Johnson 1,969 Johnson 244 Johnson 136 1974 Johnson 1,969 Johnson 244 Johnson 136 1975 Ramsey 1,562 Ramsey 270 Ramsey 122 1976 Ramsey 1,562 Ramsey 270 Ramsey 122 1977 Morton 1,802					
1966 Choboian 1,110 McCormick 193 Choboian 86 1967 Tensi 1,915 Tensi 325 Tensi 131 1968 Briscoe 1,589 Briscoe 224 Briscoe 99 1969 Tensi 1,990 Tensi 286 Tensi 131 1970 Liske 1,340 Liske 238 Liske 112 1971 Ramsey 1,120 Ramsey 178 Horn 85 1972 Johnson 1,783 Johnson 238 Ljohnson 1,381 1973 Johnson 1,969 Johnson 346 Johnson 1,382 1974 Johnson 1,969 Johnson 244 Johnson 1,382 1975 Ramsey 1,562 Ramsey 233 Ramsey 122 1976 Ramsey 1,562 Ramsey 270 Ramsey 122 1976 Ramsey 1,931 </td <th></th> <td></td> <td></td> <td></td> <td></td>					
1967 Tensi					
1968					
1969 Tensi					
1970		,			
1971 Ramsey 1,120 Ramsey 178 Horn 88 1972 Johnson 1,783 Johnson 238 Johnson 132 1973 Johnson 2,465 Johnson 346 Johnson 184 1974 Johnson 1,969 Johnson 244 Johnson 136 1975 Ramsey 1,562 Ramsey 270 Ramsey 128 1976 Ramsey 1,931 Ramsey 270 Ramsey 128 1977 Morton 1,929 Morton 254 Morton 131 1978 Morton 1,802 Morton 267 Morton 146 1979 Morton 2,626 Morton 370 Morton 20 1980 Morton 3,195 Morton 301 Morton 225 1981 Morton 3,195 Morton 376 Morton 225 1982 DeBerg 1,405					
1972 Johnson		,			
1973 Johnson 2,465 Johnson .346 Johnson .184 1974 Johnson .1,969 Johnson .244 Johnson .136 1975 Ramsey .1,562 Ramsey .233 Ramsey .125 1976 Ramsey .1,931 Ramsey .270 Ramsey .125 1977 Morton .1,929 Morton .254 Morton .131 1978 Morton .1,802 Morton .267 Morton .146 1979 Morton .2,626 Morton .370 Morton .204 1980 Morton .2,150 Morton .301 Morton .203 1981 Morton .3,195 Morton .376 Morton .225 1982 DeBerg .1,405 DeBerg .223 DeBerg .133 1983 Elway .1,405 DeBerg .223 DeBerg .133 1984 Elway<			_		
1974 Johnson 1,969 Johnson 244 Johnson 136 1975 Ramsey 1,562 Ramsey 233 Ramsey 128 1976 Ramsey 1,931 Ramsey 270 Ramsey 128 1977 Morton 1,929 Morton 254 Morton 131 1978 Morton 1,802 Morton 267 Morton 146 1979 Morton 2,626 Morton 370 Morton 204 1980 Morton 2,150 Morton 376 Morton 183 1981 Morton 3,195 Morton 376 Morton 225 1982 DeBerg 1,405 DeBerg 223 DeBerg 131 1983 Elway 1,663 Elway 259 Elway 128 1984 Elway 3,891 Elway 305 Elway 327 1985 Elway 3,485					
1975 Ramsey 1,562 Ramsey 233 Ramsey 126 1976 Ramsey 1,931 Ramsey 270 Ramsey 128 1977 Morton 1,929 Morton 254 Morton 131 1978 Morton 1,802 Morton 267 Morton 144 1979 Morton 2,626 Morton 370 Morton 204 1980 Morton 2,150 Morton 376 Morton 183 1981 Morton 3,195 Morton 376 Morton 225 1982 DeBerg 1,405 DeBerg 223 DeBerg 131 1983 Elway 1,663 Elway 259 Elway 123 1984 Elway 2,598 Elway 380 Elway 214 1985 Elway 3,891 Elway 504 Elway 286 1987 Elway 3,198 Elway<					
1976 Ramsey 1,931 Ramsey 270 Ramsey 126 1977 Morton 1,929 Morton 254 Morton 131 1978 Morton 2,626 Morton 267 Morton 204 1980 Morton 2,150 Morton 301 Morton 183 1981 Morton 3,195 Morton 376 Morton 225 1982 DeBerg 1,405 DeBerg 223 DeBerg 131 1983 Elway 1,663 Elway 380 Elway 122 1984 Elway 2,598 Elway 380 Elway 212 1985 Elway 3,891 Elway 605 Elway 327 1986 Elway 3,485 Elway 504 Elway 286 1987 Elway 3,051 Elway 496 Elway 274 1989 Elway 3,051 Elway					
1977 Morton 1,929 Morton 254 Morton 131 1978 Morton 1,802 Morton 267 Morton 146 1979 Morton 2,626 Morton 370 Morton 204 1980 Morton 2,150 Morton 301 Morton 183 1981 Morton 3,195 Morton 376 Morton 225 1982 DeBerg 1,405 DeBerg 223 DeBerg 131 1983 Elway 1,663 Elway 259 Elway 123 1984 Elway 2,598 Elway 380 Elway 212 1984 Elway 2,598 Elway 380 Elway 212 1985 Elway 3,485 Elway 605 Elway 280 1987 Elway 3,198 Elway 406 Elway 274 1988 Elway 3,051 Elway			_		
1978 Morton 1,802 Morton 2,626 Morton 370 Morton 2,04 1980 Morton 2,150 Morton 301 Morton 204 1981 Morton 3,195 Morton 376 Morton 225 1982 DeBerg 1,405 DeBerg 223 DeBerg 131 1983 Elway 1,663 Elway 259 Elway 123 1984 Elway 2,598 Elway 380 Elway 214 1985 Elway 3,891 Elway 605 Elway 327 1986 Elway 3,485 Elway 504 Elway 280 1987 Elway 3,198 Elway 410 Elway 280 1988 Elway 3,309 Elway 496 Elway 224 1989 Elway 3,526 Elway 502 Elway 294 1991 Elway			_	-	
1979 Morton 2,626 Morton .370 Morton .204 1980 Morton .2,150 Morton .301 Morton .183 1981 Morton .3,195 Morton .376 Morton .225 1982 DeBerg .1,405 DeBerg .223 DeBerg .131 1983 Elway .1,663 Elway .259 Elway .123 1984 Elway .2,598 Elway .380 Elway .212 1985 Elway .3,891 Elway .605 Elway .327 1986 Elway .3,485 Elway .504 Elway .280 1987 Elway .3,198 Elway .410 Elway .224 1988 Elway .3,091 Elway .496 Elway .274 1989 Elway .3,051 Elway .401 Elway .223 1990 Elway .3,253 <th></th> <th></th> <th></th> <th></th> <th></th>					
1980 Morton 2,150 Morton .301 Morton .183 1981 Morton .3,195 Morton .376 Morton .225 1982 DeBerg .1,405 DeBerg .223 DeBerg .131 1983 Elway .1,663 Elway .259 Elway .123 1984 Elway .2,598 Elway .380 Elway .214 1985 Elway .3,891 Elway .605 Elway .327 1986 Elway .3,485 Elway .504 Elway .286 1987 Elway .3,198 Elway .410 Elway .226 1988 Elway .3,051 Elway .496 Elway .274 1989 Elway .3,526 Elway .406 Elway .294 1991 Elway .3,253 Elway .451 Elway .346 1992 Elway .4,030					
1981 Morton 3,195 Morton .376 Morton .225 1982 DeBerg .1,405 DeBerg .223 DeBerg .131 1983 Elway .1,663 Elway .259 Elway .123 1984 Elway .2,598 Elway .380 Elway .214 1985 Elway .3,891 Elway .605 Elway .327 1986 Elway .3,485 Elway .504 Elway .280 1987 Elway .3,198 Elway .410 Elway .224 1988 Elway .3,309 Elway .496 Elway .274 1989 Elway .3,526 Elway .502 Elway .299 1991 Elway .3,253 Elway .451 Elway .244 1992 Elway .4,030 Elway .551 Elway .346 1994 Elway .3,490					
1983 Elway 1,663 Elway 259 Elway 123 1984 Elway 2,598 Elway 380 Elway 214 1985 Elway 3,891 Elway 605 Elway 327 1986 Elway 3,485 Elway 504 Elway 280 1987 Elway 3,198 Elway 410 Elway 224 1988 Elway 3,309 Elway 496 Elway 274 1989 Elway 3,051 Elway 496 Elway 223 1990 Elway 3,526 Elway 502 Elway 294 1991 Elway 3,253 Elway 451 Elway 242 1992 Elway 2,242 Elway 316 Elway 174 1993 Elway 3,490 Elway 494 Elway 307 1995 Elway 3,328 Elway 466 <th>1981</th> <th>Morton3,195</th> <th></th> <th></th> <th></th>	1981	Morton3,195			
1983 Elway 1,663 Elway 259 Elway 123 1984 Elway 2,598 Elway 380 Elway 214 1985 Elway 3,891 Elway 605 Elway 327 1986 Elway 3,485 Elway 504 Elway 280 1987 Elway 3,198 Elway 410 Elway 224 1988 Elway 3,309 Elway 496 Elway 274 1989 Elway 3,051 Elway 496 Elway 223 1990 Elway 3,526 Elway 502 Elway 294 1991 Elway 3,253 Elway 451 Elway 242 1992 Elway 2,242 Elway 316 Elway 174 1993 Elway 3,490 Elway 494 Elway 307 1995 Elway 3,328 Elway 466 <th>1982</th> <th>DeBerg1,405</th> <th>DeBerg22</th> <th>3 DeBerg</th> <th>131</th>	1982	DeBerg1,405	DeBerg22	3 DeBerg	131
1984 Elway 2,598 Elway 380 Elway 214 1985 Elway 3,891 Elway 605 Elway 327 1986 Elway 3,485 Elway 504 Elway 280 1987 Elway 3,198 Elway 410 Elway 224 1988 Elway 3,309 Elway 496 Elway 274 1989 Elway 3,051 Elway 496 Elway 223 1990 Elway 3,526 Elway 502 Elway 294 1991 Elway 3,253 Elway 451 Elway 242 1992 Elway 2,242 Elway 316 Elway 174 1993 Elway 4,030 Elway 551 Elway 307 1994 Elway 3,490 Elway 494 Elway 307 1995 Elway 3,328 Elway 466 <th>1983</th> <th>Elway1,663</th> <th>-</th> <th>-</th> <th></th>	1983	Elway1,663	-	-	
1985 Elway 3,891 Elway .327 1986 Elway 3,485 Elway .504 Elway .280 1987 Elway .3,198 Elway .410 Elway .224 1988 Elway .3,309 Elway .496 Elway .274 1989 Elway .3,051 Elway .416 Elway .223 1990 Elway .3,526 Elway .502 Elway .294 1991 Elway .3,253 Elway .451 Elway .242 1992 Elway .2,242 Elway .316 Elway .174 1993 Elway .4,030 Elway .551 Elway .346 1994 Elway .3,490 Elway .494 Elway .307 1995 Elway .3,328 Elway .466 Elway .287 1997 Elway .3,635 Elway .502 <t< th=""><th>1984</th><th>Elway2,598</th><th>Elway38</th><th></th><th></th></t<>	1984	Elway2,598	Elway38		
1986 Elway 3,485 Elway 504 Elway 280 1987 Elway 3,198 Elway 410 Elway 224 1988 Elway 3,309 Elway 496 Elway 274 1989 Elway 3,051 Elway 416 Elway 223 1990 Elway 3,526 Elway 502 Elway 294 1991 Elway 3,253 Elway 451 Elway 242 1992 Elway 2,242 Elway 316 Elway 174 1993 Elway 4,030 Elway 551 Elway 346 1994 Elway 3,490 Elway 494 Elway 307 1995 Elway 3,328 Elway 466 Elway 287 1997 Elway 3,635 Elway 466 Elway 280 1998 Elway 2,806 Elway 356 <th>1985</th> <th></th> <th>Elway60</th> <th></th> <th></th>	1985		Elway60		
1988 Elway 3,309 Elway 496 Elway 274 1989 Elway 3,051 Elway 416 Elway 223 1990 Elway 3,526 Elway 502 Elway 294 1991 Elway 3,253 Elway 451 Elway 242 1992 Elway 2,242 Elway 316 Elway 174 1993 Elway 4,030 Elway 551 Elway 348 1994 Elway 3,490 Elway 494 Elway 307 1995 Elway 3,970 Elway 542 Elway 316 1996 Elway 3,328 Elway 466 Elway 287 1997 Elway 3,635 Elway 502 Elway 280 1998 Elway 2,806 Elway 356 Elway 210 1999 Griese 3,032 Griese 452 </th <th>1986</th> <th>Elway3,485</th> <th>Elway50</th> <th></th> <th></th>	1986	Elway3,485	Elway50		
1989 Elway 3,051 Elway 416 Elway 223 1990 Elway 3,526 Elway 502 Elway 294 1991 Elway 3,253 Elway 451 Elway 242 1992 Elway 2,242 Elway 316 Elway 174 1993 Elway 4,030 Elway 551 Elway 348 1994 Elway 3,490 Elway 494 Elway 307 1995 Elway 3,970 Elway 542 Elway 316 1996 Elway 3,328 Elway 466 Elway 287 1997 Elway 3,635 Elway 502 Elway 280 1998 Elway 2,806 Elway 356 Elway 210 1999 Griese 3,032 Griese 452 Griese 261 2000 Griese 2,688 Griese 33	1987	Elway3,198	Elway41	0 Elway	224
1990 Elway 3,526 Elway 502 Elway 294 1991 Elway 3,253 Elway 451 Elway 242 1992 Elway 2,242 Elway 316 Elway 174 1993 Elway 4,030 Elway 551 Elway 348 1994 Elway 3,490 Elway 494 Elway 307 1995 Elway 3,970 Elway 542 Elway 316 1996 Elway 3,970 Elway 542 Elway 316 1997 Elway 3,635 Elway 466 Elway 287 1998 Elway 2,806 Elway 356 Elway 210 1999 Griese 3,032 Griese 452 Griese 261 2000 Griese 2,688 Griese 336 Griese 216 2001 Griese 2,827 Griese <th< th=""><th>1988</th><th>Elway3,309</th><th>Elway49</th><th>6 Elway</th><th>274</th></th<>	1988	Elway3,309	Elway49	6 Elway	274
1991 Elway 3,253 Elway 451 Elway 242 1992 Elway 2,242 Elway 316 Elway 174 1993 Elway 4,030 Elway 551 Elway 348 1994 Elway 3,490 Elway 494 Elway 307 1995 Elway 3,970 Elway 542 Elway 316 1996 Elway 3,328 Elway 542 Elway 287 1997 Elway 3,635 Elway 502 Elway 280 1998 Elway 2,806 Elway 356 Elway 210 1999 Griese 3,032 Griese 452 Griese 261 2000 Griese 2,688 Griese 336 Griese 216 2001 Griese 2,827 Griese 451 Griese 275 2002 Griese 3,214 Griese	1989	Elway3,051	Elway41	6 Elway	223
1992 Elway 2,242 Elway 316 Elway 174 1993 Elway 4,030 Elway 551 Elway 348 1994 Elway 3,490 Elway 494 Elway 307 1995 Elway 3,970 Elway 542 Elway 316 1996 Elway 3,328 Elway 466 Elway 287 1997 Elway 3,635 Elway 502 Elway 280 1998 Elway 2,806 Elway 356 Elway 210 1999 Griese 3,032 Griese 452 Griese 261 2000 Griese 2,688 Griese 336 Griese 216 2001 Griese 2,827 Griese 451 Griese 275 2002 Griese 3,214 Griese 436 Griese 291 2003 Plummer 4,089 Plummer	1990	Elway3,526	Elway50	2 Elway	294
1993 Elway .4,030 Elway .551 Elway .348 1994 Elway .3,490 Elway .494 Elway .307 1995 Elway .3,970 Elway .542 Elway .316 1996 Elway .3,328 Elway .466 Elway .287 1997 Elway .3,635 Elway .502 Elway .280 1998 Elway .2,806 Elway .356 Elway .210 1999 Griese .3,032 Griese .452 Griese .261 2000 Griese .2,688 Griese .336 Griese .216 2001 Griese .2,827 Griese .451 Griese .275 2002 Griese .3,214 Griese .436 Griese .291 2003 Plummer .4,089 Plummer .302 Plummer .185 2004 Plummer	1991	Elway3,253	Elway45	1 Elway	242
1994 Elway 3,490 Elway 494 Elway 307 1995 Elway 3,970 Elway 542 Elway 316 1996 Elway 3,328 Elway 466 Elway 287 1997 Elway 3,635 Elway 502 Elway 280 1998 Elway 2,806 Elway 356 Elway 210 1999 Griese 3,032 Griese 452 Griese 261 2000 Griese 2,688 Griese 336 Griese 216 2001 Griese 2,827 Griese 451 Griese 275 2002 Griese 3,214 Griese 436 Griese 291 2003 Plummer 4,089 Plummer 302 Plummer 185 2004 Plummer 4,089 Plummer 521 Plummer 277 2005 Plummer 1,994 Plum	1992	Elway2,242	Elway31		
1995 Elway 3,970 Elway 542 Elway 316 1996 Elway 3,328 Elway 466 Elway 287 1997 Elway 3,635 Elway 502 Elway 280 1998 Elway 2,806 Elway 356 Elway 210 1999 Griese 3,032 Griese 452 Griese 261 2000 Griese 2,688 Griese 336 Griese 216 2001 Griese 2,687 Griese 451 Griese 275 2002 Griese 3,214 Griese 436 Griese 291 2003 Plummer 2,182 Plummer 302 Plummer 185 2004 Plummer 4,089 Plummer 521 Plummer 303 2005 Plummer 3,366 Plummer 456 Plummer 277 2006 Plummer 1,994 <t< th=""><th>1993</th><th>Elway4,030</th><th>Elway55</th><th>1 Elway</th><th>348</th></t<>	1993	Elway4,030	Elway55	1 Elway	348
1996 Elway 3,328 Elway 466 Elway 287 1997 Elway 3,635 Elway 502 Elway 280 1998 Elway 2,806 Elway 356 Elway 210 1999 Griese 3,032 Griese 452 Griese 261 2000 Griese 2,688 Griese 336 Griese 216 2001 Griese 2,687 Griese 451 Griese 275 2002 Griese 3,214 Griese 436 Griese 291 2003 Plummer 2,182 Plummer 302 Plummer 185 2004 Plummer 4,089 Plummer 521 Plummer 303 2005 Plummer 3,366 Plummer 456 Plummer 277 2006 Plummer 1,994 Plummer 317 Plummer 175 2007 Cutler 3,497	1994	Elway3,490	Elway49	-	
1997 Elway 3,635 Elway 502 Elway 280 1998 Elway 2,806 Elway 356 Elway 210 1999 Griese 3,032 Griese 452 Griese 261 2000 Griese 2,688 Griese 336 Griese 216 2001 Griese 2,827 Griese 451 Griese 275 2002 Griese 3,214 Griese 436 Griese 291 2003 Plummer 2,182 Plummer 302 Plummer 185 2004 Plummer 4,089 Plummer 521 Plummer 303 2005 Plummer 3,366 Plummer 456 Plummer 277 2006 Plummer 1,994 Plummer 317 Plummer 175 2007 Cutler 3,497 Cutler 467 Cutler 297 2008 Cutler 4,526		•	Elway54		
1998 Elway 2,806 Elway 356 Elway 210 1999 Griese 3,032 Griese 452 Griese 261 2000 Griese 2,688 Griese 336 Griese 216 2001 Griese 2,827 Griese 451 Griese 275 2002 Griese 3,214 Griese 436 Griese 291 2003 Plummer 2,182 Plummer 302 Plummer 189 2004 Plummer 4,089 Plummer 521 Plummer 303 2005 Plummer 3,366 Plummer 456 Plummer 277 2006 Plummer 1,994 Plummer 317 Plummer 175 2007 Cutler 3,497 Cutler 467 Cutler 297 2008 Cutler 4,526 Cutler 616 Cutler 384		,	· ·		
1999 Griese 3,032 Griese 452 Griese 261 2000 Griese 2,688 Griese 336 Griese 216 2001 Griese 2,827 Griese 451 Griese 275 2002 Griese 3,214 Griese 436 Griese 291 2003 Plummer 2,182 Plummer 302 Plummer 188 2004 Plummer 4,089 Plummer 521 Plummer 303 2005 Plummer 3,366 Plummer 456 Plummer 277 2006 Plummer 1,994 Plummer 317 Plummer 175 2007 Cutler 3,497 Cutler 467 Cutler 297 2008 Cutler 4,526 Cutler 616 Cutler 384			· ·		
2000 Griese .2,688 Griese .336 Griese .216 2001 Griese .2,827 Griese .451 Griese .275 2002 Griese .3,214 Griese .436 Griese .291 2003 Plummer .2,182 Plummer .302 Plummer .185 2004 Plummer .4,089 Plummer .521 Plummer .303 2005 Plummer .3,366 Plummer .456 Plummer .277 2006 Plummer .1,994 Plummer .317 Plummer .175 2007 Cutler .3,497 Cutler .467 Cutler .297 2008 Cutler .4,526 Cutler .616 Cutler .384					
2001 Griese 2,827 Griese 451 Griese 2,75 2002 Griese 3,214 Griese 436 Griese 291 2003 Plummer 2,182 Plummer 302 Plummer 185 2004 Plummer 4,089 Plummer 521 Plummer 303 2005 Plummer 3,366 Plummer 456 Plummer 277 2006 Plummer 1,994 Plummer 317 Plummer 1,75 2007 Cutler 3,497 Cutler 467 Cutler 297 2008 Cutler 4,526 Cutler 616 Cutler 384					
2002 Griese					
2003 Plummer .2,182 Plummer .302 Plummer .185 2004 Plummer .4,089 Plummer .521 Plummer .303 2005 Plummer .3,366 Plummer .456 Plummer .277 2006 Plummer .1,994 Plummer .317 Plummer .175 2007 Cutler .3,497 Cutler .467 Cutler .297 2008 Cutler .4,526 Cutler .616 Cutler .384		•			
2004 Plummer .4,089 Plummer .521 Plummer .303 2005 Plummer .3,366 Plummer .456 Plummer .277 2006 Plummer .1,994 Plummer .317 Plummer .175 2007 Cutler .3,497 Cutler .467 Cutler .297 2008 Cutler .4,526 Cutler .616 Cutler .384					
2005 Plummer 3,366 Plummer 456 Plummer 277 2006 Plummer 1,994 Plummer 317 Plummer 175 2007 Cutler 3,497 Cutler 467 Cutler 297 2008 Cutler 4,526 Cutler 616 Cutler 384					
2006 Plummer 1,994 Plummer 317 Plummer 175 2007 Cutler 3,497 Cutler 467 Cutler 297 2008 Cutler 4,526 Cutler 616 Cutler 384					
2007 Cutler 3,497 Cutler 467 Cutler 297 2008 Cutler 4,526 Cutler 616 Cutler 384		,			
2008 Cutler4,526 Cutler616 Cutler384					
		,			
2009 Uπ0Π3302 Uπ0Π541 Uπ0Π330					
	2009	υποη3,802	υποη54	ı ı Urton	336



PASSING, CONT.

	PAS	SING, CONT.	
	COMP. PCT. (min. 50 att.)	TOUCHDOWNS	INTERCEPTIONS
1960	Tripucka519	Tripucka24	Tripucka34
1961	Tripucka	Tripucka10	Herring22
1962	Tripucka545	Tripucka17	Tripucka25
1963	Breaux507	Slaughter12	Slaughter14
1964	Slaughter513	Lee11	Lee20
1965	Lee550	McCormick7	McCormick14
1966	Choboian503	McCormick6	McCormick15
1967	Tensi403	Tensi16	Tensi17
1968	LeClair500	Briscoe14	Briscoe13
1969	Liske530	Tensi14	Tensi12
1970	Liske471	Liske7	Liske11
1971	Horn514	Ramsey5	Horn14
1972	Johnson555	Johnson14	Johnson14
1973	Johnson532	Johnson20	Johnson17
1974	Johnson557	Johnson13	Johnson9
1975	Ramsey549	Ramsey9	Ramsey14
1976	Ramsey	Ramsey11	Ramsey13
1977	Morton516	Morton14	Morton8
1978	Weese	Morton11	Morton8
1979	Morton551	Morton16	Morton19
1980	Morton	Morton12	Morton13
1981	Morton598	Morton21	Morton14
1982	DeBerg587	DeBerg7	DeBerg11
1983	DeBerg553	DeBerg9	Elway14
1984	Kubiak587	Elway18	Elway15
1985	Elway540	Elway22	Elway23
1986	Elway556	Elway19	Elway13
1987	Karcher549	Elway19	Elway12
1988	Kubiak	Elway17	Elway19
1989	Kubiak582	Elway18	Elway18
1990	Elway586	Elway15	Elway14
1991	Elway537	Elway13	Elway12
1992	Elway551	Elway10	Elway17
1993	Elway	Elway25	Elway10
1994	Elway621	Elway16	Elway10
1995	Elway	Elway26	Elway14
1996	Elway	Elway26	Elway14
1997	Elway558	Elway27	Elway11
1998	Brister	Elway22	Elway10
1999	Griese	Griese14	Griese14
2000	Griese	Griese19	Frerotte8
2001	Griese	Griese23	Griese19
2002	Griese	Griese15	Griese15
2003	Plummer	Plummer15	Plummer7
2004	Plummer	Plummer27	Plummer20
2005	Plummer	Plummer18	Plummer7
2006	Cutler	Plummer11	Plummer13
2007	Cutler	Cutler20	Cutler14
2008	Cutler	Cutler25	Cutler18
2009	Orton621	Orton21	Orton12

RECEIVING

		RECE	VING	
	RECEPTIONS	YARDS	AVG. (min. 20 rec.)	TOUCHDOWNS
1960	Taylor92	Taylor1,235	Carmichael19.3	Taylor12
1961	Taylor100	Taylor1,176	Frazier17.0	Frazier6
1962	Taylor77	Taylor908	Scarpitto19.1	Scarpitto6
1963	Taylor78	Taylor1,101	Scarpitto22.0	Taylor10
1964	Taylor76	Taylor873	Dixon15.4	Taylor7
1965	Taylor85	Taylor1,131	Scarpitto18.3	Taylor6
1966	Haynes46	Denson725	Denson20.1	Scarpitto4
1967	Crabtree/Denson46	Denson899	Denson19.5	Denson11
1968	Crabtree35	Crabtree601	Denson17.2	Crabtree/Denson5
1969	Denson53	Denson809	Embree16.2	Denson10
1970	Denson47	Denson646	Whalen14.0	Whalen3
1971	Anderson37	Simmons403	Simmons16.1	Harrison2
1972	Sherman38	Sherman661	Sherman17.4	Moses5
1973	Odoms43	Odoms629	Moses18.5	Moses8
1974	Odoms42	Odoms639	Moses16.4	Odoms6
1975	Keyworth42	Odoms544	Dolbin19.1	Dolbin/Odoms3
1976	Armstrong39	Moses498	Moses19.9	Moses7
1977	Odoms37	Moses539	Moses20.0	Moses4
1978	Odoms54	Odoms829	Moses20.1	Odoms6
1979	Upchurch64	Moses943	Moses17.5	Upchurch7
1980	Jensen49	Moses674	Moses17.7	Odoms6
1981	Watson60	Watson1,244	Watson20.7	Watson13
1982	Parros37	Watson555	Upchurch15.7	Upchurch3
1983	Watson59	Watson1,133	Watson19.2	Watson5
1984	Watson69	Watson1,170	Watson17.0	Watson7
1985	Watson61	Watson915	Sampson16.6	Watson5
1986	Willhite64	Jackson738	Jackson19.4	Winder5
1987	V. Johnson42	V. Johnson684	Nattiel20.3	V. Johnson7
1988	V. Johnson68	V. Johnson896	Jackson18.5	Jackson6
1989	V. Johnson76	V. Johnson1,095	Young18.3	V. Johnson7
1990 1991	Jackson57	Jackson926	Jackson16.2	Jackson/Young4
1991	Young44	Young	Jackson18.3	V. Johnson
1992	Sharpe	Jackson745 Sharpe995	Marshall19.0 Russell16.3	Sharpe9
1994	Sharpe87	Miller1,107	Miller18.5	Miller5
1995	Sharpe63	Miller1,079	Miller18.3	Miller14
1996	Sharpe80	Sharpe1,062	Sharpe13.3	Sharpe10
1997	Sharpe72	R. Smith1,180	R. Smith16.9	R. Smith12
1998	R. Smith86	R. Smith1,222	McCaffrey16.5	McCaffrey/Sharpe10
1999	R. Smith79	R. Smith1,020	Chamberlain15.3	McCaffrey7
2000	McCaffrey101	R. Smith1,602	R. Smith16.0	McCaffrey9
2001	R. Smith113	R. Smith1.343	R. Smith11.9	R. Smith11
2002	R. Smith89	R. Smith1,027	Lelie15.0	R. Smith5
2003	R. Smith74	R. Smith845	Lelie17.0	Sharpe8
2004	R. Smith79	R. Smith1,144	Lelie20.1	Lelie/R. Smith7
2005	R. Smith85	R. Smith1,105	Lelie18.3	R. Smith6
2006	Walker69	Walker1,084	Walker15.7	Walker8
2007	Marshall102	Marshall1,325	Stokley15.9	Marshall7
2008	Marshall104	Marshall1,265	Scheffler16.1	Marshall6
2009	Marshall101	Marshall1,120	Gaffney13.6	Marshall10

INTERCEPTIONS

	INTERCEPTIONS	YARDS	TOUCHDOWNS
1960	Gonsoulin11	Gonsoulin98	Pyeatt/Yelverton1
1961	Nugent7	McNamara85	None0
1962	Gonsoulin7	Zeman133	Four Players^1
1963	Gonsoulin6	Gonsoulin64	Gonsoulin1
1964	Brown9	Brown140	Janik1
1965	Gonsoulin6	Wilson118	Bramlett/Griffin/Wilson1
1966	Brown/Sellers3	Brown37	None0
1967	Sellers7	Wilson153	Wilson2
1968	Jaquess5	Jaquess64	None0
1969	Thompson3	Thompson92	Burrell/Thompson1
1970	Martha6	Martha99	None0
1971	Thompson5	Thompson83	Forsberg1
1972	Mitchell3	Preece30	None0
1973	Jones4	Thompson96	Mitchell/Thompson1
1974	Jones/Thompson5	Thompson105	Thompson1
1975	Gradishar3	Thompson97	Gradishar1
1976	Jackson7	Jackson136	Rowser2
1977	Thompson5	Wright128	T. Jackson/Wright1
1978	B. Jackson/Foley6	B. Jackson128	T. Jackson1
1979	Foley6	Thompson57	None0
1980	Foley4	Foley115	Gradishar/Latimer1
1981	Foley5	Foley81	None0
1982	Kyle3	Smith29	None0
1983	Wright6	Harden127	None0
1984	Foley/Harden6	Mecklenburg105	Foley/Harden/Robbins/Woodard1
1985	Harden/L. Wright5	Harden100	Harden1
1986	Harden6	Harden179	Harden2
1987	Harden4	Clark105	Haynes/Hunley1
1988	Harden4	Robbins66	None0
1989	Braxton6	Braxton103	Braxton/Robbins1
1990	Three Players*2	Henderson71	Henderson1
1991	Atwater/D. Smith5	Atwater104	Braxton/Dimry1
1992	Henderson/D. Smith4	Henderson79	Henderson1
1993	Smith/Braxton3 Crockett/Hilliard/R. Jones2	Atwater81	Croel1
1994 1995		Atwater24	None0
1995	Atwater3	Atwater54	None0
1990	Braxton9 Braxton/Crockett/Gordon4	Braxton128 Braxton113	Braxton1 Five Players#1
1997	Gordon4	Gordon125	Crockett/Gordon1
1999	James5	James59	Romanowski1
2000	Buckley6	Buckley110	Spencer2
2000	O'Neal9	O'Neal115	Walker1
2001	O'Neal5	O'Neal70	O'Neal2
2002	K. Herndon3	K. Herndon19	Gold1
2003	Bailey3	Hayward76	E. Johnson/Wilson1
2004	Bailey8	Bailey139	Bailey2
2005	Bailey10	Bailey162	Bailey/Da. Williams1
2007	Bly5	Bly71	None0
2007	Bly2	Barrett34	None0
2009	Goodman5	Goodman65	None0
2003	G00uman	GUUUIIIAII	1¥U11UU

*Atwater, Henderson, Montgomery. ^Gonsoulin, McGeever, McMillin, Zeman. #Atwater, Braxton, Gordon, Mobley, Traylor.

PUNT RETURNS

	PUNT RETURNS	YARDS
1960	Carmichael15	Carmichael101
1961	Frazier18	Frazier231
1962	Mingo7	Zeman59
1963	Mitchell12	Mitchell141
1964	Barry16	Barry149
1965	Barry21	Barry210
1966	Haynes10	Haynes119
1967	Little16	Little270
1968	Little24	Little261
1969	Thompson25	Thompson288
1970	Thompson23	Thompson233
1971	Thompson29	Thompson274
1972	Sherman10	Sherman89
1973	Thompson30	Thompson366
1974	Thompson26	Thompson350
1975	Upchurch27	Upchurch312
1976	Upchurch39	Upchurch536
1977	Upchurch51	Upchurch653
1978	Upchurch36	Upchurch493
1979	Upchurch30	Upchurch304
1980	Upchurch37	Upchurch353
1981	Manning41	Manning378
1982	Upchurch15	Upchurch242
1983	Thomas33	Thomas368
1984	Willhite/Thomas20	Willhite200
1985	V. Johnson30	V. Johnson260
1986	Willhite42	Willhite468
1987	Clark18	Clark233
1988	Nattiel22	Nattiel218
1989	K. Bell21	K. Bell143
1990	Clark21	Clark159
1991	V. Johnson24	V. Johnson174
1992	Marshall33	Marshall349
1993	Milburn40	Milburn425
1994	Milburn41	Milburn379
1995	Milburn31	Milburn354
1996	Kinchen26	Kinchen300
1997	Gordon40	Gordon543
1998	Gordon34	Gordon379
1999	Watson44	Watson334
2000	O'Neal34	O'Neal354
2001	O'Neal31	O'Neal405
2002	O'Neal30	O'Neal251
2003	O'Neal33	O'Neal315
2004	R. Smith22	R. Smith223
2005	Da. Williams17	Da. Williams148
2006	Da. Williams25	Da. Williams206
2007	Martinez14	Martinez157
2008	Royal14	Royal140
2009	Royal30	Royal335

AVG. (min. 10)
Carmichael6.7
Frazier12.8
Zeman11.8
Mitchell11.7
Barry9.3
Barry10.0
Haynes11.9
Little16.9
Little10.9
Thompson11.5
Thompson10.1
Thompson9.4
Sherman8.9
Thompson12.2
Thompson13.5
Thompson12.2
Upchurch13.7
Upchurch12.8
Upchurch13.7
Upchurch10.1
Upchurch9.5
Manning9.2
Upchurch16.1
Thomas11.2
Willhite10.0
Willhite10.6
Willhite11.1
Clark12.9
Nattiel9.9
V. Johnson9.8
V. Johnson8.4
V. Johnson7.3
Marshall10.6
Milburn10.6
Milburn9.2
Milburn11.4
R. Smith12.3
Gordon13.6
Gordon11.1
Watson7.6
O'Neal10.4
O'Neal13.1
O'Neal8.4
O'Neal
R. Smith
Da. Williams8.7
Da. Williams8.2
Martinez11.2
Royal10.0
Royal11.2



KICKOFF RETURNS

	KICKOFF RETURNS	YARDS	AVG. (min. 14)
1960	Carmichael22	Carmichael581	Carmichael26.4
1961	Frazier18	Frazier504	Frazier28.0
1962	Frazier19	Frazier388	Frazier20.4
1963	Mitchell37	Mitchell954	Mitchell25.7
1964	Barry47	Barry1,245	Barry26.5
1965	Haynes34	Haynes901	Haynes26.5
1966	Sellers19	Sellers541	Sellers28.5
1967	Little35	Little942	Little26.9
1968	Little26	Little649	Little25.0
1969	Williams23	Williams574	Thompson28.5
1970	Anderson21	Anderson520	Anderson24.8
1971	Anderson8	Little199	Little28.3
1972	Montgomery29	Montgomery756	Montgomery26.1
1973	Armstrong20	Armstrong472	Armstrong23.6
1974	Armstrong16	Armstrong386	Armstrong24.1
1975	Upchurch40	Upchurch1,084	Upchurch27.1
1976	Upchurch22	Upchurch514	Perrin27.9
1977	Upchurch20	Upchurch456	Upchurch22.8
1978	Perrin12	Perrin256	Perrin21.3
1979	Pane18	Pane354	Pane19.7
1980	Brunson40	Brunson923	Brunson23.1
1981	Manning26	Manning514	Manning19.8
1982	Willhite17	Manning346	Manning23.1
1983	Thomas28	Thomas573	Thomas20.5
1984	Lang19	Lang404	Lang21.3
1985	V. Johnson30	V. Johnson740	V. Johnson24.7
1986	K. Bell23	K. Bell531	K. Bell23.1
1987	K. Bell15	K. Bell323	K. Bell21.5
1988	K. Bell36	K. Bell762	K. Bell21.2
1989	K. Bell30	K. Bell602	K. Bell20.1
1990	Clark20	Clark505	Clark25.3
1991	Montgomery26	Montgomery488	Montgomery18.8
1992	Montgomery21	Montgomery466	Montgomery22.2
1993	Russell18	Russell374	Russell20.8
1994	Milburn37	Milburn793	By'not'e22.7
1995	Milburn47	Milburn1,269	Milburn27.0
1996	Hebron45	Hebron1,099	Hebron24.4
1997	Hebron43	Hebron1,009	Hebron23.5
1998	Hebron46	Hebron1,216	Hebron26.4
1999	Watson48	Watson1,138	Watson23.7
2000	O'Neal46	O'Neal1,102	O'Neal24.0
2001	Cole48	Cole1,127	Kasper26.6
2002	Droughns20	Droughns516	Kasper26.2
2003	Cole30	Cole714	Cole23.8
2004	R. Alexander19	R. Alexander386	Droughns24.6
2005	Da. Williams18	Da. Williams431	Da. Williams23.9
2006	Clark23	Clark512	Morgan24.9
2007	Hall19	Hall475	Hall25.0
2008	Royal23	Royal600	Royal26.1
2009	Royal26	Royal621	Royal23.9

SCORING

	TOUCHDOWNS	POINTS
1960	Taylor12	Mingo123
1961	Frazier/Stone8	Frazier50
1962	Scarpitto6	Mingo137
1963	Taylor10	Mingo83
1964	Taylor7	Taylor42
1965	Hayes/Gilchrist7	Kroner71
1966	Scarpitto5	Kroner62
1967	Denson11	Denson66
1968	Crabtree/Little/Denson5	Howfield57
1969	Denson10	Howfield75
1970	Crenshaw6	Howfield81
1971	Little6	Turner93
1972	Little13	Turner97
1973	Little13	Turner106
1974	Armstrong12	Armstrong72
1975	Five Players*4	Turner86
1976	Moses7	Turner81
1977	Five Players [^] 4	Turner76
1978	Odoms6	Turner64
1979	Upchurch7	Turner71
1980	Odoms6	Steinfort110
1981	Watson13	Steinfort87
1982	Upchurch5	Karlis48
1983	Watson5	Karlis96
984	Watson7	Karlis101
985	Winder8	Karlis110
986	Winder14	Karlis104
987	V. Johnson/Winder7	Karlis91
988	Jackson/Sewell6	Karlis105
89	Humphrey8	Treadwell120
990	Humphrey7	Treadwell109
991	Elway6	Treadwell112
992	Jackson8	Treadwell88
993	Sharpe9	Elam119
994	L. Russell9	Elam119
995	Miller14	Elam132
996	Davis15	Elam109
997	Davis15	Elam124
998	Davis23	Davis138
999	Gary/McCaffrey7	Elam116
2000	Anderson15	Elam103
2001	R. Smith11	Elam124
2002	Portis17	Elam120
2003	Portis14	Elam120
2004	Droughns8	Elam129
2005	Anderson13	Elam115
2006	Walker9	Elam115
2007	Marshall7	Elam114
2008	Hillis/Marshall6	Prater114
	Marshall10	Prater122

^{*}Keyworth, Dolbin, Little, Lynch, Odoms.

[^]Armstrong, Moses, Morton, Perrin, Upchurch.



FIELD GOALS AND PUNTING

-	IELD GO	ALS A
	FIELD GO	ALS
1960	Mingo	18-28, .643
1961	Hill	5-15, .333
1962	Mingo	27 -39 , .692
1963	Mingo	16-30, .533
1964	Mingo	8-12, .667
1965	Kroner	13-29, .448
1966	Kroner	14-25, .560
1967	Humphreys	7-15, .467
1968	Howfield	9-18, .500
1969	Howfield	13-29, .448
1970	Howfield	18-32, .563
1971	Turner	25-38, .658
1972	Turner	20-29, .690
1973	Turner	22-33, .667
1974	Turner	11-21, .524
1975	Turner	21-28, .720
1976	Turner	15-21, .714
1977	Turner	13-19, .684
1978	Turner	11-22, .500
1979	Turner	13-21, .619
1980	Steinfort	26-34, .765
1981	Steinfort	17-30, .567
1982	Karlis	11-13, .846
1983	Karlis	21-25, .840
1984	Karlis	21-28, .750
1985	Karlis	23-38, .605
1986	Karlis	20-28, .715
1987	Karlis	18-25, .720
1988	Karlis	23-36, .639
1989	Treadwell	27-33, .818
1990	Treadwell	25-34, .735
1991	Treadwell	27-36, .750
1992	Treadwell	20-24, .833
1993	Elam	26-35, .743
1994	Elam	30-37, .841
1995	Elam	31 -38, .816
1996	Elam	
	Elam	
	Elam	
	Elam	
	Elam	
2001	Elam	
2002	Elam	
2003	Elam	
2004	Elam	
2005	Elam	
2006	Elam	· ·
2007	Elam	
2008	Prater	
2009	Prater	30-35, .857

496

ND PUN	TING
PUNT	TING
Herring	70-2,610, 37.3
Herring	80-3,149, 39.4
Fraser	54-2,400, 44.4
Fraser	78-3,595, 46.1
Fraser	72-3,225, 44.7
Scarpitto	67-2,833, 42.3
Scarpitto	76-3,480, 45.8
Scarpitto	. 105-4,713 , 44.9
Van Heusen	88-3,853, 43.8
Hollomon	47-1,868, 39.7
Van Heusen	87-3,732, 42.9
Van Heusen	
Van Heusen	60-2,408, 40.1
Van Heusen	
Van Heusen	
Van Heusen	
Weese	
Dilts	
Dilts	
Prestridge	
Prestridge	
Prestridge	
Prestridge	
Prestridge	
Norman	
Norman	
Weil	
Horan	
Rouen	
Knorr	
Knorr	
Sauerbrun	
Ernster	
Sauerbrun	
Kern	
Berger	
	ב, ודב, דב.0

SACKS AND TACKLES

	DACKS AND	IACKELD
	QUARTERBACK SACKS	TOTAL TACKLES
1970	P. Smith11.5	Forsberg99
1971	P. Smith12.0	Forsberg98
1972	Alzado10.5	Alzado/Ğraham9
1973	P. Smith11.0	P. Smith106
1974	Alzado13.0	T. Jackson116
1975	Alzado	Gradishar177
1976	Chavous8.0	Gradishar198
1977	Alzado8.0	Gradishar219
1978	Alzado9.0	Gradishar286
1979	Manor6.5	Gradishar235
1980	R. Jones11.5	Gradishar250
1981	R. Jones9.5	Gradishar258
1982	Chavous5.0	Gradishar15
1983	T. Jackson5.5	Gradishar224
1984	R. Jones11.0	Busick195
1985	Mecklenburg13.0	Harden82
1986	R. Jones13.5	Hunley164
1987	R. Jones7.0	Ryan125
1988	Fletcher9.0	Kragen140
1989	Fletcher12.0	Mecklenburg143
1990	Fletcher11.0	Brooks175
1991	Fletcher13.5	Brooks153
1992	Fletcher16.0	Brooks167
1993	Fletcher13.5	Atwater14
1994	Fletcher7.0	Alexander172
1995	Perry6.0	Atwater148
1996	A. Williams13.0	Romanowski128
1997	Tanuvasa/N. Smith/A. Williams8.5	Mobley162
1998	Pryce/Tanuvasa8.5	Mobley132
1999	Pryce13.0	Cadrez97
2000	Pryce12.0	Mobley133
2001	Pryce/Romanowski7.0	Mobley133
2002	Pryce9.0	Wilson199
2003	Berry11.5	Wilson128
2004	Hayward10.5	Williams114
2005	Ekuban/Lynch/Pryce4.0	Gold106
2006	Dumervil8.5	Wilson113
2007	Dumervil12.5	Williams170
2008	Dumervil/Ekuban5.0	Winborn117
2009	Dumervil17.0	Williams122

BRONCOS ALL-TIME SERVICE RECORDS (REGULAR SEASON)

497

Most Seasons with Denver

- John Elway, 1983-98
- 15 Jason Elam, 1993-2007 Tom Nalen, 1994-2008
- Tom Jackson, 1973-86
- Dennis Smith, 1981-94
- Barney Chavous, 1973-85
- Paul Howard, 1973-75, '77-86 Ken Lanier, 1981-92, '94
- Rod Smith, 1995-2007 Bill Thompson, 1969-81
- Tyrone Braxton, 1987-93, '95-99 Billy Bryan, 1977-88 Dwayne Carswell, 1994-2005
- Rubin Carter, 1975-86 Karl Mecklenburg, 1983-94 Riley Odoms, 1972-83
 - Shannon Sharpe, 1990-99, 2002-03 Louis Wright, 1975-86

Most Games Played with Denver

- 236 Jason Elam, 1993-2007
- John Elway, 1983-98 Tom Nalen, 1994-2008
- 194
- 191 Tom Jackson, 1973-86
- 187 Paul Howard, 1973-75, '77-86 184 Dennis Smith, 1981-94

- 183 Rod Smith, 1995-2007 182 Barney Chavous, 1973-85
- 179 Bill Thompson, 1969-81

180 Karl Mecklenburg, 1983-94

Most Consecutive Games Played with Denver

- 172 Simon Fletcher
- (1st in '85 through 16th in '95)
- 166 Ken Lanier
- (13th in '81 through 16th in '92) 156 Bill Thompson
- (1st in '71 through 16th in '81)

Most Consecutive Games Started with Denver 156 Bill Thompson

- (1st in '71 through 16th in '81)
- Simon Fletcher
- (1st in '87 through 16th in '95)
- 131 Ken Lanier (9th in '84 through 16th in '92)

Most Games Started with Denver

- John Elway, 1983-98
- Tom Nalen, 1994-2008
- Bill Thompson, 1969-81
- 177 Barney Chavous, 1973-85 Tom Jackson, 1973-86
- 170 Dennis Smith, 1981-94
- Ken Lanier, 1981-92, '94 165
- Louis Wright, 1975-86 163
- 158 Rod Smith, 1995-2007 155 Steve Atwater, 1989-98

BRONCOS ALL-TIME RECORDS

INDIVIDUAL RECORDS - OFFENSE

TOTAL OFFENSE

MOST YARDS TOTAL OFFENSE (COMBINED RUSHING AND PASSING YARDS)

Career	
54,882	John Elway, 1983-98 (3,407/51,475)
12,301	Jake Plummer, 2003-06 (670/11,631
12,279	Brian Griese, 1998-2002 (516/11,763
12,155	Craig Morton, 1977-82 (260/11,895)
9,447	Jay Cutler, 2006-08 (423/9,024)
7,651	Frank Tripucka, 1960-63 (-25/7,676)
7,607	Terrell Davis, 1995-2002 (7,607/0)
7,252	Charley Johnson, 1972-75 (14/7,238
6,437	Steve Ramsey, 1971-76 (-108/6,545)
6,366	Floyd Little, 1967-75 (6,323/43)

Season

Jay Cutler, 2008 (200/4,526) 4,726 Jake Plummer, 2004 (202/4,089) 4.183 John Elway, 1993 (153/4,030) John Elway, 1995 (176/3,970) 4,146

John Elway, 1985 (253/3,891) Kyle Orton, 2009 (71/3,802) 4.144 3.873 John Elway, 1997 (218/3,635) 3,853 3.784

John Elway, 1990 (258/3,526) John Elway, 1986 (257/3,485) John Elway, 1994 (235/3,490) 3.742 3,725

<u>Game</u>

Plummer, vs. Atlanta, 10/31/04 (5/499) Cutler, at Cleveland, 11/6/08 (29/447) 476 Frerotte, vs. San Diego, 11/19/00 (-4/462)

Orton, vs. Kansas City, 1/3/10 (16/431) Tripucka, at Buffalo, 9/15/62 (0/447)

C. Johnson, vs. Kansas City, 11/24/74 (0/445) Elway, at Seattle, 12/20/85 (0/432) 432

405 Elway, vs. Kansas City, 12/6/98 (5/400) 399 Elway, vs. Atlanta, 11/20/94 (17/382)

Elway, at Green Bay, 10/10/93 (27/367)

MOST YARDS TOTAL OFFENSE BY A ROOKIE (COMBINED RUSHING AND PASSING YARDS)

Marlin Briscoe, 1968 (308/1,589) Mickey Slaughter, 1963 (127/1,689) 1,816 1.809 John Elway, 1983 (146/1,663) Clinton Portis, 2002 (1,508/0) 1.508 Mike Anderson, 2000 (1,487/0)

1.487

Game Elway, vs. Baltimore, 12/11/83 (23/345) Briscoe, vs. Buffalo, 11/24/68 (0/333) Choboian, vs. Miami, 12/4/66 (40/273) 313 Briscoe, at San Diego, 10/20/68 (68/237) Elway, vs. Cleveland, 12/4/83 (18/284)

MOST TOTAL YARDS FROM SCRIMMAGE (RUSHING AND RECEIVING)

Rod Smith, 1995-2007 (348/11,389) Terrell Davis, 1995-2002 (7,607/1,280) Floyd Little, 1967-75 (6,323/2,418) 8,741 Shannon Sharpe, 1990-99, '02-03' (9/8,439) 8,448 Lionel Taylor, 1960-66 (20/6,872) Sammy Winder, 1982-90 (5,427/1,302) 6,892 6,729 Ed McCaffrey, 1995-2003 (21/6,200) 6,221 Steve Watson, 1979-87 (19/6,112) Riley Odoms, 1972-83 (211/5,755) 6.131 5.966 5.755 Otis Armstrong, 1973-80 (4.453/1.302) Season

Terrell Davis, 1998 (2,008/217) 2.225 Terrell Davis, 1997 (1,750/287) 2 037 Clinton Portis, 2003 (1,591/314)

Clinton Portis, 2002 (1,508/364) Terrell Davis, 1996 (1,538/310) 1.848

Otis Armstrong, 1974 (1,407/405) Rod Smith, 2000 (99/1,601) 1,812 1.701

Mike Anderson, 2000 (1.487/169) Terrell Davis, 1995 (1,117/367) Reuben Droughns, 2004 (1,240/241) 1 484 1,481

<u>Game</u> 256 Anderson, at New Orleans, 12/3/00 (251/5) 254 Portis, vs. Kansas City, 12/7/03 (218/36) Portis, vs. Arizona, 12/29/02 (228/18) Portis, vs. Arizona, 12/29/02 (228/18) Davis, at Buffalo, 10/26/97 (207/29) (OT) Little, vs. Buffalo, 11/24/68 (71/165) 246 236 Davis, vs. Cincinnati, 9/21/97 (215/13)

Portis, at Kansas City, 10/5/03 (141/79) Armstrong, vs. Pittsburgh, 9/22/74 (131/86) (OT) 220 217 R. Smith, vs. Atlanta, 10/31/04 (6/208)

Sharpe, at Kansas City, 10/20/02 (0/214) (OT) Davis, at San Diego, 11/30/97 (178/36) MOST TOTAL YARDS FROM SCRIMMAGE BY A ROOKIE (RUSHING AND RECEIVING)

Season

Clinton Portis, 2002 (1,508/364) Mike Anderson, 2000 (1,487/169) 1,484 Terrell Davis, 1995 (1,117/367) Olandis Gary, 1999 (1,159/159) 1.318 1,307 Bobby Humphrey, 1989 (1,151/156)

Game

Anderson, at New Orleans, 12/3/00 (251/5) 256 Portis, vs. Arizona, 12/29/02 (228/18) Anderson, at Seattle, 11/26/00 (195/14) 246 209 Portis, vs. Kansas City, 12/15/02 (130/75) Gary, vs. Seattle, 12/19/99 (183/16) 205 199

MOST COMBINED YARDAGE

(RUSHING/RECEIVING/RETURNS)

Rod Smith, 1995-2007 (348/11,389/751) Floyd Little, 1967-75 (6,323/2,418/3,432) 12,488 12,173 Rick Upchurch, 1975-83 (349/4,369/5,363) Terrell Davis, 1995-2002 (7,607/1,280/-7) Shannon Sharpe, 1990-99, '02-03 (9/8,439/0) Vance Johnson, 1985-93, '95 (44/5,695/1,716) 10,081 8,880 8,448 7,455 6.895 Lionel Taylor, 1960-66 (20/6,872/3) Sammy Winder, 1982-90 (5,427/1,302/57) Otis Armstrong, 1973-80 (4,453/1,302/879) 6.786 6.634 6.221 Ed McCaffrey, 1995-2003 (21/6,200/0)

Season

Terrell Davis, 1998 (2,008/217/0) Otis Armstrong, 1974 (1,407/405/386) 2,225 2,198 Glyn Milburn, 1995 (266/191/1,623) 2,080 Terrell Davis, 1997 (1,750/287/0) Rick Upchurch, 1975 (97/436/1,396) Glyn Milburn, 1994 (201/549/1,172) 2.037 1,929

1.905 Clinton Portis, 2003 (1,591/314/0) Clinton Portis, 2002 (1,508/364/0) 1 872

Terrell Davis, 1996 (1,538/310/0) 1 848 1.829 Eddie Royal, 2008 (109/980/740)

Game *404

Milburn, vs. Seattle, 12/10/95 (131/45/228) Little, vs. Buffalo, 11/24/68 (71/165/59) 295 Swanson, at Kansas City, 10/18/87 (0/87/203) Armstrong, vs. Pittsburgh, 9/22/74 (131/86/72) Upchurch, vs. Kansas City, 9/21/75 (13/153/118) 290 289 284 271 Frazier, vs. Oakland, 10/15/61 (27/166/78) Anderson, at New Orleans, 12/3/00 (251/5/0) 256 254 Portis, vs. Kansas City, 12/7/03 (218/36/0) Royal, vs. Miami, 11/2/08 (0/69/180)

Haynes, at Kansas City, 12/19/65 (53/82/114) * - NFL Record

INDIVIDUAL RECORDS - OFFENSE / RUSHING

MOST COMBINED YARDAGE BY A ROOKIE (RUSHING/RECEIVING/RETURNS)

1,929 Rick Upchurch, 1975 (97/436/1,396) Clinton Portis, 2002 (1,508/364/0) 1.872 Eddie Royal, 2008 (109/980/740) 1.757 Vance Johnson, 1985 (36/721/1,000) Mike Anderson, 2000 (1,487/169/0) 1,656

<u>Game</u>

Upchurch, vs. Kansas City, 9/21/75 (13/153/118) Anderson, at New Orleans, 12/3/00 (251/5/0)

Royal, vs. Miami, 11/2/08 (0/69/180) Portis, vs. Arizona, 12/29/02 (228/18/0)

Upchurch, vs. Oakland, 11/2/75 (17/76/147)

MOST ATTEMPTS

Career

Terrell Davis, 1995-2002 1,655 Floyd Little, 1967-75 Sammy Winder, 1982-90 1.641 1.495 1,023 Otis Armstrong, 1973-80 Mike Anderson, 2000-05 865 John Elway, 1983-98 774 Jon Keyworth, 1974-80 699 Bobby Humphrey, 1989-91 Clinton Portis, 2002-03 593 525 Tatum Bell, 2004-06, '08 Season 392

Terrell Davis, 1998 369 Terrell Davis, 1997 Terrell Davis, 1996 Mike Anderson, 2000 Sammy Winder, 1984 Bobby Humphrey, 1989 294 290 Clinton Portis, 2003 Bobby Humphrey, 1990 Floyd Little, 1971 276 Olandis Garv. 1999

Game

Davis, at Buffalo, 10/26/97 (OT) Droughns, at Oakland, 10/17/04 38 Portis, vs. Cleveland, 12/14/03 (OT) Anderson, at New Orleans, 12/3/00 Gary, vs. Green Bay, 10/17/99 Portis, at Oakland, 11/30/03 Davis, at Kansas City, 11/16/97 Humphrey, at Buffalo, 9/30/90 Winder, at L.A. Raiders, 10/28/84 (OT) Anderson, at Dallas, 11/22/01 Davis, vs. San Diego, 11/11/01

Davis, at N.Y. Jets, 11/5/00

MOST ATTEMPTS BY A ROOKIE

Season

297 294 Mike Anderson, 2000 Bobby Humphrey, 1989 Olandis Garv. 1999 Clinton Portis 2002 247 Knowshon Moreno, 2009

<u>Game</u>

Anderson, at New Orleans, 12/3/00 Gary, vs. Green Bay, 10/17/99 Anderson, at Oakland, 9/17/00

Anderson, vs. Atlanta, 9/10/00 Humphrey, at L.A. Raiders, 12/3/89 Humphrey, at Washington, 11/20/89

MOST RUSHING YARDS

Career

Terrell Davis, 1995-2002 7,607 6.323 Floyd Little, 1967-75 5.427 Sammy Winder, 1982-90 Otis Armstrong, 1973-80 Mike Anderson, 2000-05 3.822 3,407 John Elway, 1983-98 3.099 Clinton Portis, 2002-03 Jon Keyworth, 1974-80 2.653 Tatum Bell, 2004-06, '08 2,591 2,386 Bobby Humphrey, 1989-91

Season 2,008

Terrell Davis, 1998 1,750 Terrell Davis, 1997 1,591 Clinton Portis, 2003 1.538 Terrell Davis, 1996 1.508 Clinton Portis, 2002 1,487 Mike Anderson, 2000 1,407 Otis Armstrong, 1974 Reuben Droughns, 2004 1.202 Olandis Gary, 1999 1,159

Game

Bobby Humphrey, 1990 Anderson, at New Orleans, 12/3/00 Portis, vs. Arizona, 12/29/02 Portis, vs. Kansas City, 12/7/03 Davis, vs. Cincinnati, 9/21/97 Davis, at Seattle, 10/11/98 Davis, at Buffalo, 10/26/97 (OT) Anderson, at Seattle, 11/26/00 Davis, vs. Baltimore, 10/20/96 Droughns, vs. Carolina, 10/10/04 Davis, vs. Dallas, 9/13/98 191

MOST RUSHING YARDS BY A ROOKIE

<u>Season</u>

1,508 Clinton Portis, 2002 1,487 Mike Anderson, 2000 Olandis Gary, 1999 Bobby Humphrey, 1989 1.151 Terrell Davis, 1995 1,117 Game

Anderson, at New Orleans, 12/3/00 Portis, vs. Arizona, 12/29/02 Anderson, at Seattle, 11/26/00 Anderson, at Oakland, 9/17/00 185 Gary, at Detroit, 12/25/99

HIGHEST RUSHING AVERAGE

Career (min. 100 carries)

5.50 Clinton Portis, 2002-03 (563-3,099) Correll Buckhalter, 2009 (120-642) Selvin Young, 2007-08 (201-1,032) Tatum Bell, 2004-06, '08 (525-2,591) Vaughn Hebron, 1996-98 (107-515)

4.81 Terrell Davis, 1995-2002 (1,655-7,607)

Gerald Willhite, 1982-88 (380-1,688) Reuben Droughns, 2002-04 (285-1,265) 4.42 Mike Anderson, 2000-05 (865-3,822)

John Elway, 1983-98 (774-3,407) 4.40

Season (min. 100 carries)

Clinton Portis, 2002 (273-1,508) Clinton Portis, 2003 (290-1,591)

Correll Buckhalter, 2009 (120-642) 5.35

Otis Armstrong, 1974 (263-1,407) Tatum Bell, 2005 (173-921) 5.32

Selvin Young, 2007 (140-729) Terrell Davis, 1998 (392-2,008)

Mike Anderson, 2000 (297-1,487)

Floyd Little, 1969 (146-729) Terrell Davis, 1997 (369-1,750)

INDIVIDUAL RECORDS — RUSHING / PASSING

HIGHEST RUSHING AVERAGE, CONT.

Game (min. 8 rushes)

- 12.25 Green, vs. Houston, 10/18/92 (8-98) Portis, vs. Chicago, 11/23/03 (14-165)
- Rolle, vs. Oakland, 10/2/60 (9-99)
- 10.75
- T. Bell, at San Diego, 12/28/08 (8-86) Portis, at San Diego, 9/14/03 (12-129)
- T. Bell, vs. Washington, 10/9/05 (12-127)
- Joe, at Boston, 10/18/63 (8-83) 10.38
- Dawkins, at Kansas City, 10/7/73 (9-93)
- Young, at Indianapolis, 9/30/07 (8-81)
- Weese, at Chicago, 12/12/76 (12-120)

HIGHEST RUSHING AVERAGE BY A ROOKIE

Season (min. 100 carries)

- 5.52 Clinton Portis, 2002 (273-1,508) 5.21 Selvin Young, 2007 (140-729)
- Mike Anderson, 2000 (297-1,487)
- 4.71 Terrell Davis, 1995 (237-1,117)
- 4.31 Mike Bell. 2006 (157-677)

Game (min. 8 rushes)

- Joe, at Boston, 10/18/63 (8-83)
- Young, at Indianapolis, 9/30/07 (8-81) Keyworth, at Oakland, 11/24/74 (15-148)
- Portis, vs. Arizona, 12/29/02 (24-228)
- Young, vs. Kansas City, 12/9/07 (17-156)

MOST RUSHING TOUCHDOWNS

Career

- Terrell Davis, 1995-2002
- 43 Floyd Little, 1967-75
- Sammy Winder, 1982-90 39
- Mike Anderson, 2000-05
- John Elway, 1983-98
- Clinton Portis, 2002-03
- Otis Armstrong, 1973-80 Jon Keyworth, 1973-80
- Gerald Willhite, 1982-88

15 Tatum Bell, 2004-06, '08

Season

- Terrell Davis, 1998
- Clinton Portis, 2002 Mike Anderson, 2000
- Terrell Davis, 1997
- Clinton Portis, 2003
- Terrell Davis, 1996 Mike Anderson, 2005
- Floyd Little, 1973
- Jon Keyworth, 1974
 - Leonard Russell, 1994; Sammy Winder, 1986; Otis Armstrong, 1974; Floyd Little, 1972

Game

- Portis, vs. Kansas City, 12/7/03
- Anderson, at New Orleans, 12/3/00
- 11 times (last: T. Bell, at San Diego, 12/31/05)

MOST RUSHING TOUCHDOWNS BY A ROOKIE

<u>Season</u>

- Clinton Portis, 2002
- Mike Anderson, 2000
- Jon Keyworth, 1974
- Mike Bell, 2006
- Knowshon Moreno, 2009
- Olandis Gary, 1999 Terrell Davis, 1995 Bobby Humphrey, 1989

Game

- Anderson, at New Orleans, 12/3/00
- Portis, vs. Kansas City, 12/15/02
- Keyworth, vs. Kansas City, 11/18/74
- 26 times (last: Moreno, vs. Kansas City, 1/3/10)

MOST CONSECUTIVE GAMES SCORING BY RUSH

- Terrell Davis, 1998
- Terrell Davis, 1997-98 (last four, first two)
- Mike Anderson, 2005 Terrell Davis, 1997 Sammy Winder, 1985

LONGEST SCORING RUN

- Gene Mingo, vs. Oakland, 10/5/62
- Mike Anderson, at Seattle, 11/26/00 Floyd Little, at San Francisco, 10/25/70
- Javon Walker, at Pittsburgh, 11/5/06
- Joe Dawkins, at Kansas City, 10/7/73 Terrell Davis, vs. Baltimore, 10/20/96
- Billy Joe, at Boston, 10/18/63
- Tatum Bell, vs. Philadelphia, 10/30/05 Gaston Green, vs. Houston, 10/18/92
- Billy Van Heusen, vs Houston, 9/17/72

LONGEST SCORING RUN BY A ROOKIE

- Mike Anderson, at Seattle, 11/26/00
- Billy Joe, at Boston, 10/18/63
- Terrell Davis, at Houston, 11/26/95
- Clinton Portis, vs. Kansas City, 12/15/02 Olandis Gary, at Detroit, 12/25/99 Fred Bukaty, vs. Buffalo, 11/19/61

LONGEST NON-SCORING RUN

- Eddie Royal, vs. Buffalo, 12/21/08
- Olandis Gary, vs. Seattle, 12/19/99
- Terrell Davis, at Seattle, 10/11/98
- Tatum Bell, vs. New England, 10/16/05
- Henry Bell, vs. Los Angeles, 10/16/60
- Jim Krieg, vs. San Diego, 12/10/72 Bob Scarpitto, at San Diego, 10/30/66
- Lonnie Perrin, vs. Baltimore, 11/27/77
- Olandis Gary, at New England, 10/24/99
- Clinton Portis, vs. Chicago, 11/23/03 59 Clinton Portis, vs. Arizona, 12/29/02

LONGEST NON-SCORING RUN BY A ROOKIE

- Eddie Royal, vs. Buffalo, 12/21/08 Olandis Gary, vs. Seattle, 12/19/99
- Henry Bell, vs. Los Angeles, 10/16/60 Jim Krieg, vs. San Diego, 12/10/72 63

WINNING PERCENTAGE AS A STARTING QUARTERBACK

(min. 25 starts)

- 39-15 (.722) Jake Plummer, 2003-06 John Elway, 1983-98 148-82-1 (.643) 41-23 (.641) Craig Morton, 1977-82 27-24 (.529) Brian Griese, 1998-2002 20-18-3 (.524) Charley Johnson, 1972-75
 - 17-20 (.459) 14-17 (.452) Jay Cutler, 2006-08 Steve Ramsey, 1971-76
- 13-25-1 (.346) Frank Tripucka, 1960-63 10-21-1 (.328) Steve Tensi, 1967-70
- MOST PASSING YARDS

- 51,475 John Elway, 1983-98 11.895 Craig Morton, 1977-82
- Brian Griese, 1998-2002 11 763
- 11.631 Jake Plummer, 2003-06 Jav Cutler, 2006-08
- 9.024 7.676 Frank Tripucka, 1960-63
- 7.238 Charley Johnson, 1972-75 Steve Ramsev, 1971-76 6.437

5,153 Steve Tensi, 1967-70 3,819 Steve DeBerg, 1981-83

<u>Season</u>

500

- 4.526 Jav Cutler, 2008 4 089 Jake Plummer 2004
- John Elway, 1993 4,030 John Elway, 1995 3 970
- 3.891 John Elway, 1985 3,802 Kyle Orton, 2009
- 3.635 John Elway, 1997 3,526 John Elway, 1990
- 3,497 Jay Cutler, 2007

3,490 John Elway, 1994

INDIVIDUAL RECORDS - PASSING

MOST PASSING YARDS, CONT.

Game

- Plummer, vs. Atlanta, 10/31/04 (31-55)
- Frerotte, vs. San Diego, 11/19/00 (36-58) 462
- 447 Cutler, at Cleveland, 11/6/08 (24-42)
- Tripucka, at Buffalo, 9/15/62 (29-56) C. Johnson, vs. Kansas City, 11/18/74 (28-42)
- 432 Elway, at Seattle, 12/20/85 (24-42)
- Orton, vs. Kansas City, 1/3/10 (32-56)
- Elway, vs. Kansas City, 12/6/98 (22-32) Elway, vs. Atlanta, 11/20/94 (27-42)
- Griese, at Kansas City, 10/20/02 (30-50) (OT) Tripucka, vs. San Diego, 9/7/62 (28-47)

MOST PASSING YARDS BY A ROOKIE

- Season 1.689 Mickey Slaughter, 1963
- John Elway, 1983 1 663
- 1.589 Marlin Briscoe, 1968
- 1.110 Max Choboian, 1966
- 1 001 Jay Cutler, 2006

<u>Game</u>

- 345 Elway, vs. Baltimore, 12/11/83 (23-34)
- 335 Briscoe, vs. Buffalo, 11/24/68 (12-29) 298
- Slaughter, at Oakland, 12/15/63 (20-35) Elway, vs. Cleveland, 12/4/83 (16-24)
- Karcher, at Kansas City, 10-18-87 (25-39)

MOST ATTEMPTS

Career

- 7,250 John Elway, 1983-98
- Brian Griese, 1998-2002 1,678
- Jake Plummer, 2003-06 1.596
- 1.594 Craig Morton, 1977-82
- 1,277 Frank Tripucka, 1960-63 Jay Cutler, 2006-08
- 1,220 Charley Johnson, 1972-75
- 919 Steve Ramsev, 1971-76
- Steve Tensi, 1967-70 810 Mickey Slaughter, 1963-66

584

- Season
- Jay Cutler, 2008 616 John Elway, 1985
- 551 John Elway, 1993
- John Elway, 1995
- Kyle Orton, 2009 541
- 521 Jake Plummer, 2004 John Elway, 1986 504
- 502
- John Elway, 1997 John Elway, 1990

496

- Game 59 Elway, at Green Bay, 10/10/93
 - Frerotte, vs. San Diego, 11/19/00

John Elway, 1988

- Orton, vs. Kansas City, 1/3/10 Tripucka, at Buffalo, 9/15/62
- Plummer, vs. Atlanta, 10/31/04
- 53 Griese, at Baltimore, 9/30/02 Slaughter, at Houston, 12/20/64
- Tripucka, at Houston, 11/20/60 Tripucka, vs. Houston, 11/6/60

Four times (last: Cutler, vs. San Diego, 9/14/08)

MOST ATTEMPTS BY A ROOKIE

- **Season**
- 259 John Elway, 1983
- 224 Marlin Briscoe, 1968 Mickey Slaughter, 1963
- 137 Jay Cutler, 2006 121 Tommy Maddox, 1992

<u>Game</u>

- Elway, vs. Baltimore, 12/11/83 Elway, at Kansas City, 12/18/83
- Elway, vs. Philadelphia, 9/18/83

Cutler, vs. San Francisco, 12/31/06 (OT)

Cutler, at Arizona, 12/17/06 Elway, at L.A. Raiders, 11/13/83

MOST COMPLETIONS

Career

- 4.123 John Elway, 1983-98 1,044 Brian Griese, 1998-2002
- Jake Plummer, 2003-06 907 Craig Morton, 1977-82
- Jay Cutler, 2006-08 762
- 662 Frank Tripucka, 1960-63 Charley Johnson, 1972-75 517
- 456 Steve Ramsey, 1971-76
- 348 Steve Tensi, 1967-70 336 Kyle Orton, 2009

Season

- 384 Jay Cutler, 2008
- 348 John Elway, 1993
- 336 Kyle Orton, 2009 327 John Elway, 1985
- 316 John Elway, 1995
- John Elway, 1994 Jake Plummer, 2004 303
- Jay Cutler, 2007 297 John Elway, 1990 291 Brian Griese, 2002

Game

- Cutler, vs. San Diego, 9/14/08 Frerotte, vs. San Diego, 11/19/00
- Elway, vs. San Diego, 9/4/94 Orton, vs. New England, 10/11/09

Slaughter, at Houston, 12/20/64

- Griese, at Baltimore, 9/30/02 Griese, vs. Oakland, 11/11/02
- Cutler, at San Diego, 12/28/08 Elway, at Green Bay, 10/10/93

Three times (last: Orton, vs. Kansas City, 1/3/10)

MOST COMPLETIONS BY A ROOKIE

- Season
 - 123 John Elway, 1983
 - Mickey Slaughter, 1963 112 Marlin Briscoe, 1968

81 Jay Cutler, 2006

- 66 Tommy Maddox, 1992 Game
 - Elway, vs. Baltimore, 12/11/83
 - Cutler, vs. San Francisco, 12/31/06 (OT)
 - Cutler, at Arizona, 12/17/06 Maddox, at L.A. Raiders, 11/22/92

Elway, vs. Philadelphia, 9/18/83

- HIGHEST COMPLETION PERCENTAGE
- Career (min. 100 passes)
- Hugh Millen, 1994-95 (107-171) Jay Cutler, 2006-08 (762-1,220) Brian Griese, 1998-2002 (1,044-1,678)
- Kyle Orton, 2009 (336-541) Gus Frerotte, 2000-01 (168-280)

Bubby Brister, 1997-99 (96-160)

- Jake Plummer, 2003-06 (944-1,596) Gary Kubiak, 1983-91 (173-298)
- Steve DeBerg, 1981-83 (314-546) Norris Weese, 1976-79 (143-251)
- Season (min. 50 passes) Brian Griese, 2002 (291-436) Brian Griese, 2000 (216-336) 667
- Jay Cutler, 2007 (297-467) .632 Norris Weese, 1978 (55-87)
- 632 John Elway, 1993 (348-551) Jake Plummer, 2003 (189-302) .626 Jay Cutler, 2008 (384-616)
- Gary Kubiak, 1988 (43-69) John Elway, 1994 (307-494)

501

Kyle Orton, 2009 (336-541)

INDIVIDUAL RECORDS - PASSING

HIGHEST COMPLETION PERCENTAGE, CONT.

Game (min. 10 passes)

- .944 Morton, vs. San Diego, 9/27/81 (17-18)
- Elway, at L.A. Raiders, 11/2/86 (11-12)
- Morton, vs. Kansas City, 12/20/78 (19-22)
- Elway, vs. Minnesota, 11/18/84 (16-19) Ramsey, vs. Cleveland, 10/19/75 (10-12)
- Millen, at San Francisco, 12/17/94 (19-23)
- Plummer, at Indianapolis, 12/21/03 (14-17) Elway, at Kansas City, 12/4/94 (18-22) (OT) DeBerg, at Baltimore, 9/11/83 (9-11) .824
- Plummer, at Tennessee, 12/25/04 (21-26)

HIGHEST COMPLETION PERCENTAGE BY A ROOKIE

Season (min. 50 passes)

- .591 Jay Cutler, 2006 (81-137) Tommy Maddox, 1992 (66-121)
- Mickey Slaughter, 1963 (112-223)
- John Elway, 1983 (123-259)
- Marlin Briscoe, 1968 (93-224)

MOST TOUCHDOWN PASSES

Career

- John Elway, 1983-98 300
- 74 Craig Morton, 1977-82
- Jake Plummer, 2003-06
- Brian Griese, 1998-2002
- Jay Cutler, 2006-08
- Charley Johnson, 1972-75 Frank Tripucka, 1960-63
- Steve Tensi, 1967-70
- Steve Ramsey, 1971-76 35
- Mickey Slaughter, 1963-66 23

Season

- Jake Plummer, 2004
- John Elway, 1997
- John Elway, 1996
- John Elway, 1995 Jay Cutler, 2008
- John Elway, 1993
- Frank Tripucka, 1960
- Brian Griese, 2001
- John Elway, 1998 John Elway, 1985

Game

Frerotte, vs. San Diego, 11/19/00 Elway, vs. Minnesota, 11/18/84

- Tripucka, vs. Buffalo, 10/28/62
- 22 times (last: Cutler, vs. San Diego, 9/14/08)

MOST TOUCHDOWN PASSES BY A ROOKIE

Season

- Marlin Briscoe, 1968
- 13 Mickey Slaughter, 1963
- Jay Cutler, 2006
- John Elway, 1983

Tommy Maddox, 1992

Game

- Elway, vs. Baltimore, 12/11/83 Briscoe, vs. Buffalo, 11/24/68
- Maddox, vs. Dallas, 12/6/92; Briscoe, vs. San Diego, 12/1/68; Briscoe, at San Diego, 10/20/68

MOST INTERCEPTIONS THROWN

Career

- John Elway, 1983-98 Frank Tripucka, 1960-63 85
- Craig Morton, 1977-82
- Steve Ramsey, 1971-76 Brian Griese, 1998-2002
- Charley Johnson, 1972-75 Jake Plummer, 2003-06
- Steve Tensi, 1967-70
- 38 Mickey Slaughter, 1963-66
- Jav Cutler, 2006-08

- Frank Tripucka, 1960 34 25
 - Frank Tripucka, 1962
 - John Elway, 1985
 - George Herring, 1961
 - 23 22 21 Frank Tripucka, 1961
 - Jake Plummer, 2004 Jacky Lee, 1964
- Brian Griese, 2001 John Elway, 1988

Game

- Craig Morton, 1979 Horn, at Green Bay, 9/26/71
- Herring, at Houston, 11/26/61
- Nine times (last: Elway, vs. Kansas City, 12/14/85)

MOST INTERCEPTIONS THROWN BY A ROOKIE

Season

- 15 Mickey Slaughter, 1963
- John Élway, 1983
- Marlin Briscoe, 1968
- Tommy Maddox, 1992
- Jav Cutler, 2006

Game

- Slaughter, vs. Houston, 10/13/63
- Five times (last: Maddox, vs. Dallas, 12/6/92)

BEST INTERCEPTION AVOIDANCE PERCENTAGE

Career (min. 100 passes)

- Hugh Millen, 1994-95 (3-171) Kyle Orton, 2009 (12-541) Gus Frerotte, 2000-01 (8-280) .029
- Jake Plummer, 2003-06 (47-1,596)
- .030
- Jay Cutler, 2006-08 (37-1,220) John Elway, 1983-98 (226-7,250) .031
- .032 Brian Griese, 1998-2002 (53-1,678)
- .035
- Ken Karcher, 1987-88 (4-114) Bubby Brister, 1997-99 (6-160) .038
- Craig Morton, 1977-82 (65-1,594)

- Season (min. 50 passes)
 .012 Brian Griese, 2000 (4-336)
 - Chris Miller, 1999 (1-81)
 - Gary Kubiak, 1984 (1-75) 013
 - .015 Jake Plummer, 2005 (7-456) John Elway, 1993 (10-551) .018
 - John Elway, 1994 (10-494) John Elway, 1997 (11-502) .020
 - .022
 - .022 Kyle Orton, 2009 (12-541)
 - Bubby Brister, 1998 (3-131) Hugh Millen, 1994 (3-131) .023

HIGHEST AVERAGE GAIN PER ATTEMPT

Career (min. 100 passes)

- Norris Weese, 1976-79 (251-1,887) Craig Morton, 1977-82 (1,594-11,895) Charley Johnson, 1972-75 (970-7,238)
- 7.44
- 7.40
- Gus Frerotte, 2000-01 (280-2,084) Jay Cutler, 2006-08 (1,220-9,024) Steve Beuerlein, 2002-03 (180-1,314) 7.30
- 7.29 Jake Plummer, 2003-06 (1,596-11,631)
- 7.12 George Shaw, 1962 (110-783) John Elway, 1983-98 (7,250-51,475)

7.09 Marlin Briscoe, 1968 (224-1,589)

- Season (min. 50 passes) Jacky Lee, 1965 (80-692)
- 8.50
- Craig Morton, 1981 (376-3,195) Norris Weese, 1978 (87-723) 8.31
- 8.07 Charley Johnson, 1974 (244-1,969)
- Brian Griese, 2000 (336-2,688) 8.00
- Steve Beuerlein, 2002 (117-925) John Elway, 1998 (356-2,806) 7.91
- 7.88 7.85 Jake Plummer, 2004 (521-4,089)
- Steve Ramsey, 1974 (74-580) 7.84

502

7.80 John Elway, 1987 (410-3,198)

INDIVIDUAL RECORDS - PASSING

HIGHEST AVERAGE GAIN PER ATTEMPT. CONT.

Game (min. 12 passes)

- 17.11 Morton, vs. San Diego, 9/27/81 (18-308)
- Johnson, vs. Kansas City, 9/21/75 (20-329)
- Morton, vs. Detroit, 10/11/81 (18-283)
- Plummer, at Indianapolis, 12/21/03 (17-238)
- 13.41 Weese, vs. Pittsburgh, 12/16/78 (17-228)

HIGHEST AVERAGE GAIN PER ATTEMPT BY A ROOKIE

- Season (min. 50 passes) 7.57 Mickey Slaughter, 1963 (223-1,689)

 - Jay Cutler, 2006 (137-1,001) Marlin Briscoe, 1968 (224-1,589)
 - John Elway, 1983 (259-1,663) Tommy Maddox, 1992 (121-757)

6.26 HIGHEST AVERAGE GAIN PER COMPLETION

Career (min. 100 passes)

- 17.09 Marlin Briscoe, 1968 (93-1,589) 15.98 George Shaw, 1962 (49-783) 14.81 Steve Tensi, 1967-70 (348-5,153)
- Steve Ramsey, 1971-76 (456-6,437)
- Charley Johnson, 1972-75 (517-7,238)
- Max Choboian, 1966 (82-1,110) John McCormick, 1963-68 (207-2,791) 13 48
- Don Breaux, 1963 (70-935)
- 13 20 Norris Weese, 1976-79 (143-1,887)
- Craig Morton, 1977-82 (907-11,895) 13 11

Season (min. 50 passes)

- 17.94 John Hufnagel, 1975 (16-287) Marlin Briscoe, 1968 (93-1,589)
- Steve Ramsey, 1972 (65-1,050)
- 15.98 George Shaw, 1962 (49-783)
- Jacky Lee, 1965 (44-692) Charley Johnson, 1975 (65-1,021) 15 73
- 15.71
- Steve Tensi, 1969 (131-1,990) 15 09
- Steve Ramsey, 1976 (128-1,931) Mickey Slaughter, 1963 (112-1,689) 15.08

John McCormick, 1963 (28-417) 14.89

- Game (min. 12 passes)
- 27.92 Briscoe, vs. Buffalo, 11/24/68 (12-335)
- Johnson, vs. Kansas City, 9/21/75 (12-329) McCormick, at Buffalo, 12/18/66 (13-328)
- Breaux, vs. Buffalo, 11/3/63 (10-239)

23.73 Ramsey, vs. Houston, 9/17/73 (11-261)

HIGHEST PASSER RATING

- Career (min. 100 passes)
- 87.1 Jay Cutler, 2006-08 (1,220 att.)
- Kyle Orton, 2009 (541 att.) Bubby Brister, 1997-99 (160 att.) 86.5
- 85.5 Gus Frerotte, 2000-01 (280 att.)
- Jake Plummer, 2003-06 (1,596 att.) Brian Griese, 1998-2002 (1.678 att.)
- John Elway, 1983-98 (7,250 att.) 79.9
- 79.3 Hugh Millen, 1994-95 (171 att.)

79.1 Craig Morton, 1977-82 (1,594 att.) 78.0 Ken Karcher, 1987-88 (114 att.)

- Season (min. 50 passes) 102.9 Brian Griese, 2000 (336 att.
- Bubby Brister, 1998 (131 att.)
- John Elway, 1998 (356 att.)
- John Elway, 1993 (551 att.) Jake Plummer, 2003 (302 att.
- 90.5 Craig Morton, 1981 (376 att.)
- Jake Plummer, 2005 (456 att.) Gary Kubiak, 1988 (69 att.)

89.2 John Elway, 1996 (466 att.) 89.2 Jacky Lee, 1965 (80 att.)

HIGHEST PASSER RATING BY A ROOKIE Season (min. 50 passes)

90 1

- 88.5 Jay Cutler, 2006
- Ken Karcher, 1987 71 4 Don Breaux, 1963
- Mickey Slaughter, 1963 Marlin Briscoe, 1968

MOST CONSECUTIVE GAMES WITH A TOUCHDOWN PASS

- Griese, 2001-02 (15 games in 2001; did
- not play in one game, first eight of 2002) Elway, 1995-96 (last 12 games of 1995,
- first three of 1996)
- Elway, 1985-86 (last 7 games of 1985, first 6 of 1986)
- Elway, 1992-93 (last game of 1992) first 11 games of 1993)
- Cutler, 2007-08 (last game of 2007,
- first 10 games of 2008) Elway, 1996 (5th through 15th; did not play in one game) Johnson, 1973-74 (last 8 games of
- 1973, first 2 games of 1974) Six times (last: Cutler, 2006-07 (last 5 games of

2006, first 4 games of 2007)) MOST CONSECUTIVE COMPLETIONS

- 20 Millen, last 7 at L.A. Raiders, 12/11/94 and first 13 at S.F., 12/17/94
- DeBerg, at L.A. Rams (17), 12/12/82
- and vs. Kansas City (1), 12/19/82 Griese, at Arizona, 9/23/01 Plummer, vs. Detroit, 9/28/03 and
- Morton, vs. Kansas City, 12/10/78 Elway, vs. Seattle (5), 11/2/97 and vs. Carolina (9), 11/9/97
- Griese, at San Diego, 10/8/00 Cutler, vs. Kansas City, 12/7/08; Cutler, vs. Minnesota, 12/30/07: Cutler, vs. Jacksonville, 9/23/07; Plummer, at Oakland. 11/12/06; Plummer, at Jacksonville, 10/2/05; Griese, vs. N.Y. Giants, 9/10/01; Griese, vs. Oakland, 11/13/00; Elway, vs. L.A. Raiders,

11/2/86; Elway, vs. Kansas City (8), 12/14/85

and at Seattle (3), 12/20/85; Morton, vs. San

Diego, 9/27/81; Tensi, at San Diego, 11/23/69

- MOST CONSECUTIVE PASSES WITHOUT AN INTERCEPTION
 - Plummer, 2005 (2nd through 11th) Elway, 1997 (8th through 14th)
- Elway, 1990-91 (15th game in 1990 through 4th game in 1991)

Orton, 2009 (1st through 5th)

- LONGEST SCORING PASS
 - George Shaw to Jerry Tarr,
 - at Boston, 9/21/62 Frank Tripucka to Al Frazier,
 - at Buffalo, 9/15/62 Craig Morton to Steve Watson, vs. Detroit, 10/11/81 Jay Cutler to Eddie Royal.
 - at Cleveland, 11/6/08 Craig Morton to Steve Watson. vs. San Diego, 9/27/81 Charley Johnson to Rick Upchurch, vs. Kansas City, 9/21/75
 - John McCormick to Bob Scarpitto, vs. Houston, 10/17/65 Kyle Orton to Brandon Stokley. at Cincinnati, 9/13/09 Frank Tripucka to Al Frazier,

vs. San Diego, 11/12/61 Jake Plummer to Rod Smith,

- vs. Oakland, 11/28/04 LONGEST NON-SCORING PASS Brian Griese to Byron Chamberlain,
 - vs. Green Bay, 10/17/99 John Elway to Vance Johnson, vs. L.A. Raiders, 9/26/88
 - Craig Morton to Steve Watson. vs. Kansas City, 12/6/81 John Elway to Rod Smith,

503

vs. Kansás City, 8/31/97 Hugh Millen to Anthony Miller, vs. San Francisco, 12/17/94

INDIVIDUAL RECORDS — PASSING / RECEIVING

Longest	Non-Scoring Pass, cont.
74	Don Horn to Floyd Little,
	vs. Oakland, 10/10/71
	Pete Liske to Billy Van Heusen,
	at New Orleans, 11/22/70
	Mickey Slaughter to Bill Groman,
	at Buffalo, 11/9/63
73	
	at Caattle 19/15/94

at Seattle, 12/15/84 Four times (last: Jay Cutler to Tony Scheffler, at Oakland, 9/8/08)

LONGEST COMPLETION BY A ROOKIE

NULUI	COMILETION DI A HOURIE
81	Arthur Marshall (WR) to Cedric Tillman,
78	vs. Dallas, 12/6/92 (TD) Gary Kubiak to Steve Watson,
74	vs. Seattle, 11/20/83 (TD) Mickey Slaughter to Bill Groman,
71	at Buffalo, 11/9/63 Jay Cutler to Brandon Marshall,
	vs. Seattle, 12/3/06 (TD)
54	Jay Cutler to Javon Walker, at Arizona, 12/17/06 (TD)
_	

MOST RECEPTIONS

Mark Jackson, 1986-92
Rod Smith, 2001
Brandon Marshall, 2008
Brandon Marshall, 2007
Brandon Marshall, 2009
Ed McCaffrey, 2000
Rod Smith, 2000
Lionel Taylor, 1961
Lionel Taylor, 1960
Eddie Royal, 2008
Rod Smith, 2002

Gar

91	Eddle Royal, 2006
89	Rod Smith, 2002
Game	,
*21	Marshall, at Indianapolis, 12/13/09
18	Marshall, vs. San Diego, 9/14/08
14	Gaffney, vs. Kansas City, 1/3/10
	R. Smith, at Arizona, 9/23/01
13	R. Smith, vs. New England, 10/1/00
	Sharpe, vs. San Diego, 10/6/96
	D. Ad 06: 0/00/70
	B. Anderson, vs. Chicago, 9/30/73
	Taylor, vs. Oakland, 11/29/64
12	Sharpe, at Kansas City, 10/20/02 (OT)
	Taylor, at Boston, 9/21/62
* - NFL R	

MOST RECEPTIONS BY A ROOKIE

Season

91	Eddie Royal, 2008
51	Vance Johnson, 1985
49	Terrell Davis, 1995
38	Mark Jackson, 1986
	Glvn Milburn, 1993

Game

Royal, at San Diego, 12/28/08 Royal, at New England, 10/20/08 Royal, at Kansas City, 9/28/08 Royal, at Oakland, 9/8/08 Lelie, vs. Oakland, 11/11/02

Milburn, at Kansas City, 9/20/93

MOST RECEIVING YARDS

Rod Smith, 1995-2007 Shannon Sharpe, 1990-99, '02-03

6,872 Lionel Taylor, 1960-66

6,200	Ed McCaffrey, 1995-2003
6,112	Steve Watson, 1979-87

Riley Odoms, 1972-83 Vance Johnson, 1985-93, '95 5.695 5.450 Haven Moses, 1972-81

4.746 Mark Jackson, 1986-92 4,369 Rick Upchurch, 1975-83

Season

Rod Smith, 2000 1,602 1,343 Rod Smith, 2001 1.325 Brandon Marshall, 2007 1,317 Ed McCaffrey, 2000 Brandon Marshall, 2008 1,265 1,244 Steve Watson, 1981 1.235 Lionel Taylor, 1960

1,222 Rod Smith, 1998 1,180 Rod Smith, 1997 1,176 Lionel Taylor, 1961

Game

Sharpe, at Kansas City, 10/20/02 (OT) Gaffney, vs. Kansas City, 1/3/10 213 R. Smith, vs. Atlanta, 10/31/04 208 Marshall, at Indianapolis, 12/13/09 200 199 Taylor, vs. Buffalo, 11/27/60 187 R. Smith, vs. San Diego, 11/19/00

Watson, at L.A. Rams, 12/12/82 182 Watson, vs. Detroit, 10/11/81 180 Sharpe, vs. Buffalo, 9/3/95

178 Watson, vs. San Diego, 9/27/81

MOST RECEIVING YARDS BY A ROOKIE

eason	
980	Eddie Royal, 2008
738	Mark Jackson, 1986
721	Vance Johnson, 1985
525	Achley Lalia 2002

493 Game

Royal, at Cleveland, 11/6/08 164 Upchurch, vs. Kansas City, 9/21/75 Tarr. at Boston, 9/21/62 152 Royal, at Oakland, 9/8/08 146 134 A. Marshall, vs. N.Y. Jets, 11/8/92

Arthur Marshall, 1992

MOST TOUCHDOWN RECEPTIONS

Career

Rod Smith, 1995-2007 55 Shannon Sharpe, 1990-99, '02-03 46 Ed McCaffrey, 1995-2003 44 Haven Moses, 1972-81 Lionel Taylor, 1960-66 Riley Odoms, 1972-81 37 Vance Johnson, 1985-93, '95 Steve Watson, 1979-87

36 32 25 Al Denson, 1964-70 Brandon Marshall, 2006-09

Season

Anthony Miller, 1995 14 13 Steve Watson 1981 Rod Smith, 1997 12

Lionel Taylor, 1960 Rod Smith, 2001

Al Denson, 1967 Brandon Marshall, 2009

Ed McCaffrey, 1998 Shannon Sharpe, 1998 Shannon Sharpe, 1996 Al Denson, 1969 Lionel Taylor, 1963

Game

Sharpe, vs. San Diego, 11/16/03 R. Smith, vs. Cleveland, 10/15/00 McCaffrey, vs. Miami, 9/13/99 McCaffrey, vs. Baltimore, 10/20/96 Sharpe, vs. San Diego, 10/6/96 Miller, at Dallas, 9/10/95

INDIVIDUAL RECORDS — RECEIVING / PUNTING

MOST TOUCHDOWN RECEPTIONS. GAME. CONT.

Sharpe, vs. Kansas City, 12/12/93 Watson, vs. Baltimore, 9/20/81 Moses, at Houston, 10/14/73 Scarpitto, at Buffalo, 12/18/66 Taylor, vs. Buffalo, 11/27/60

MOST TOUCHDOWN RECEPTIONS BY A ROOKIE

Eddie Roval, 2008 Tony Scheffler, 2006 Rick Massie, 1987 Glyn Milburn, 1993 Melvin Bratton, 1989 Vance Johnson, 1985 Clarence Kay, 1984

Clint Sampson, 1983

Billy Van Heusen, 1968 2 Five times (last: Knowshon Moreno, 2009)

Game

Scheffler, at San Diego, 12/10/06 Sampson, vs. Cleveland, 12/4/83 Many (last: Royal, at N.Y. Jets, 11/30/08)

HIGHEST AVERAGE GAIN PER RECEPTION

Career (min. 50 receptions)

20.5 Bill Van Heusen, 1968-76 (82-1,684) Haven Moses, 1972-81 (302-5,450) Ashlev Lelie, 2002-05 (168-3,007) Al Frazier, 1961-63 (58-1,010) 17 4

Steve Watson, 1979-1987 (353-6,112) Mark Jackson, 1986-92 (276-4,746)

Bob Scarpitto, 1962-67 (145-2,439) 16.8 Mike Haffner, 1968-70 (59-991)

Jack Dolbin, 1975-79 (94-1,576) Anthony Miller, 1994-96 (175-2,921) 16.8 16.7

Season (min. 20 receptions)

Bob Scarpitto, 1963 (21-463) Steve Watson, 1981 (60-1,244) Ricky Nattiel, 1987 (31-630)

Al Denson, 1966 (36-725) Haven Moses, 1974 (37-744) 20.1 Ashley Lelie, 2004 (54-1,084) 20.1

20.0 Haven Moses, 1977 (27-539) Haven Moses, 1976 (25-498)

19.5 Al Denson, 1967 (46-899) 19.4 Mark Jackson, 1986 (38-738)

Game (min. 4 receptions)

Little, vs. Buffalo, 11/24/68 (4-165) Tarr. at Boston, 9/21/62 (4-152) Watson, vs. Detroit, 10/11/81 (5-182)

Scarpitto, vs. Houston, 10/13/63 (4-134) Denson, vs. Boston, 9/3/67 (4-131)

HIGHEST AVERAGE GAIN PER RECEPTION BY A ROOKIE

Season (min. 20 receptions)

20.3 Ricky Nattiel, 1987 (31-630) Mark Jackson, 1986 (38-738) Jack Dolbin, 1975 (22-421) Arthur Marshall, 1992 (26-493) 16.2 John Embree, 1969 (29-469)

Game (min. 4 receptions)

Tarr, at Boston, 9/21/62 (4-152) Haffner, vs. Kansas City, 12/14/68 (4-122)

Nattiel, at San Diego, 11/29/87 (4-118)

Royal, at Cleveland, 11/6/08 (6-164) A. Marshall, vs. N.Y. Jets, 11/8/92 (5-134)

MOST CONSECUTIVE GAMES WITH A TOUCHDOWN CATCH

Anthony Miller, 1995 Vance Johnson, 1987 Al Denson, 1969 Lionel Taylor, 1960-61 (last 4 games of 1960. first 2 of '61) Steve Watson, 1981

Rick Upchurch, 1979

Rilev Odoms, 1973 Al Denson, 1967 Bob Scarpitto, 1963

MOST CONSECUTIVE GAMES WITH A RECEPTION

Rod Smith, 1999-2006 Ed McCaffrey, 1997-2003

Lionel Taylor, 1960-64 62 Shannon Sharpe, 1995-99

Brandon Marshall, 2006-09 Steve Watson, 1983-86

47 Mark Jackson, 1989-92 Anthony Miller, 1994-96

Riley Odoms, 1976-79 Rod Smith, 1996-98

LONGEST RECEPTION BY A ROOKIE

Jerry Tarr (from George Shaw). at Boston, 9/21/62 (TD)

Eddie Royal (from Jay Cutler) at Cleveland, 11/6/08 (TD)

Rick Upchurch (from Charley Johnson), vs. Kansas City, 9/21/75 (TD)

Al Denson (from Jacky Lee), at Kansas City, 11/1/64 (TD)

Cedric Tillman (from Arthur Marshall), vs. Dallas, 12/6/92 (TD)

MOST PUNTS

Career

Tom Rouen, 1993-2002 Bill Van Heusen, 1968-76 574

Luke Prestridge, 1979-83

Mike Horan, 1986-92 Bob Scarpitto, 1962-67 Chris Norman, 1984-86

Jim Fraser, 1962-64 186 Bucky Dilts, 1977-78

George Herring, 1960-61 150

Micah Knorr, 2002-04 146

Season 105

Bob Scarpitto, 1967 Chris Norman, 1984 96

Bucky Dilts, 1978

Chris Norman, 1985 Bucky Dilts, 1977

89 Luke Prestridge, 1979 Bill Van Heusen, 1968 Luke Prestridge, 1983

Bill Van Heusen, 1970

Luke Prestridge, 1981 86

Game

505

Prestridge, at Buffalo, 10/25/81 Van Heusen, vs. Cincinnati, 10/6/68 Scarpitto, at Oakland, 9/19/67

Rodriguez, vs. Seattle, 11/30/92 (OT) Norman, vs. Seattle, 10/20/85 (OT) Scarpitto, vs. Oakland, 11/5/67

Six times (last: Prestridge, at Baltimore, 9/11/83)

HIGHEST GROSS AVERAGE PER PUNT

Career (min. 100 punts)

Jim Fraser, 1962-64 (204-9,220) 45.2

Todd Sauerbrun, 2005, '07 (119-5,357) Bob Scarpitto, 1962-67 (248-11,026)

Tom Rouen, 1993-2002 (641-28,146) Mike Horan, 1986-92 (374-15,911)

Luke Prestridge, 1979-83 (377-15,754) Bill Van Heusen, 1968-76 (574-23,936)

Micah Knorr, 2002-04 (146-6,086) Chris Norman, 1984-86 (218-8,782)

George Herring, 1960-61 (150-5,759)

INDIVIDUAL RECORDS — PUNTING / PUNT RETURNS

HIGHEST GROSS AVERAGE PER PUNT. CONT.

Season	(min. 50 punts)
46.9	Tom Rouen, 1998 (66-3,097
46.5	Tom Rouen, 1999 (84-3,908
46.1	Jim Fraser, 1963 (78-3,595)

Bob Scarpitto, 1966 (76-3,480) Tom Rouen, 2001 (81-3,668) 45.3

45.1 Bill Van Heusen, 1973 (69-3,114) 45.0 Tom Rouen, 1993 (67-3,017)

Bob Scarpitto, 1967 (105-4,713) 44 9 44.8 Jim Fraser, 1964 (72-3,225)

44.4 Mike Horan, 1990 (58-2,575)

Game (min. 4 punts) 57.2 Horan, vs. L.A. Raiders, 9/26/88 (5-286) (OT)

Norman, vs. Seattle, 11/25/84 (5-283) Horan, vs. San Diego, 12/16/90 (5-279) Horan, at New England, 10/27/91 (5-275)

54.4 Rouen, at Oakland, 9/20/98 (5-272)

Rouen, at Arizona, 9/23/01 (4-217) Rouen, vs. Minnesota, 10/31/99 (4-217) Rouen, at Oakland, 10/10/99 (5-271) Scarpitto, vs. San Diego, 10/22/67 (8-430)

Fraser, vs. N.Y. Jets, 11/17/63 (6-321)

HIGHEST NET AVERAGE PER PUNT (SINCE 1976)

Career (min. 100 punts)

Todd Sauerbrun, 2005, '07 (122-4,538) Mike Horan, 1986-92 (379-13.851) Tom Rouen, 1993-2002 (648-23,457) 36.2 Luke Prestridge, 1979-83 (377-13,092) Chris Norman, 1984-86 (221-7,588) 34.3 33.3

Micah Knorr, 2002-04 (149-4,959) 33.2 Bucky Dilts, 1977-78 (186-6,176)

Season (min. 50 punts)

38.9 Mike Horan, 1990 (59-2,296) Tom Rouen, 1997 (60-2,283)

Todd Sauerbrun, 2005 (73-2,771)

37.9 Mitch Berger, 2009 (51-1,933) 37.8 Mike Horan, 1988 (65-2,457)

Tom Rouen, 1995 (53-1,995) 37.6 Tom Rouen, 1998 (67-2,516) 37.6

37.1 Tom Rouen, 1994 (76-2,823)

Tom Rouen, 1993 (68-2,520) 37.1 Mike Horan, 1991 (73-2,682) 36.7

Game (min. 4 punts)

Horan, vs. L.A. Raiders, 9/26/88 (5-264) (OT) Rouen, vs. San Diego, 11/11/01 (6-314) Dilts, at Houston, 12/4/77 (4-209)

52.3

Prestridge, vs. San Francisco, 9/19/82 (6-290) Norman, vs. Seattle, 11/25/84 (5-235)

47 0 46.9 Sauerbrun, vs. New England, 10/16/05 (7-328)

Knorr, vs. Pittsburgh, 10/12/03 (6-281) 46.0 Rouen, vs. St. Louis, 9/14/97 (4-184)

Norman, vs. San Diego, 11/9/86 (4-184) Rouen, at Kansas City, 12/4/94 (7-321) (OT)

LONGEST PUNT

Chris Norman, vs. Kansas City, 9/23/84 Bill Van Heusen, vs. Dallas, 12/2/73

Tom Rouen, at Oakland, 9/20/98

Jim Fraser, vs. Boston, 11/11/62 Jim Fraser, at Oakland, 10/14/62

Bucky Dilts, vs. N.Y. Jets, 11/5/78

Bill Van Heusen, vs. Oakland, 10/22/73 Bob Scarpitto, vs. San Diego, 10/22/67 Bob Scarpitto, vs. Boston, 9/3/67

MOST PUNT RETURNS

Career

Rick Upchurch, 1975-83

Bill Thompson, 1969-81 Deltha O'Neal, 2000-03

112 Glyn Milburn, 1993-95 Gerald Willhite, 1982-88 Vance Johnson, 1985-91 Floyd Little, 1967-75

Darrien Gordon, 1997-98 Kevin Clark, 1987-91

55 Ricky Nattiel, 1987-91 Charles Greer, 1968-74

Season

Rick Upchurch, 1977 51 44 Chris Watson, 1999

42 Gerald Willhite, 1986 41 Glvn Milburn, 1994 Wade Manning, 1981 40 Darrien Gordon, 1997

Glyn Milburn, 1993 39 Rick Upchurch, 1976

37 Rick Upchurch, 1980 36 Rick Upchurch, 1978

<u>Game</u>

Upchurch, vs. Baltimore, 10/22/78 R. Smith, vs. Kansas City, 10/27/96 Nattiel, vs. L.A. Raiders, 9/26/88 (OT) Willhite, vs. Kansas City, 11/16/86 Upchurch, vs. San Diego, 11/30/75 (OT) Thompson, at Kansas City, 10/6/74

13 times (last: Royal, at Kansas City, 12/6/09)

MOST YARDS ON PUNT RETURNS

Career

Rick Upchurch, 1975-83 3,008 Bill Thompson, 1969-81 Deltha O'Neal, 2000-03 1.325

1.158 Glvn Milburn, 1993-95 1.012 Gerald Willhite, 1982-88

922 Darrien Gordon, 1997-98 893 Floyd Little, 1967-75 689 Vance Johnson, 1985-91

647 Rod Smith, 1995-2007 574 Kevin Clark, 1987-91

Season

Rick Upchurch, 1977 543 Darrien Gordon, 1997 536 Rick Upchurch, 1976

493 Rick Upchurch, 1978 468 Gerald Willhite, 1986

425 Glvn Milburn, 1993 Deltha O'Neal, 2001 405 Darrien Gordon, 1998 379

Glyn Milburn, 1994 Wade Manning, 1981 378

Game

506

168 Gordon, vs. Carolina, 11/9/97

167 Upchurch, vs. Pittsburgh, 11/6/77 Clark, vs. San Diego, 12/27/87

144 125 Upchurch, vs. Cleveland, 9/26/76

Swanson, at Kansas City, 10/18/87 112 110 Watson, vs. Seattle, 12/19/99 (OT) 109 Gordon, vs. St. Louis, 9/14/97

105 Upchurch, vs. Buffalo, 9/25/77 Thompson, at Kansas City, 10/6/74 103

102 Little, at N.Y. Jets, 12/3/67 Upchurch, vs. San Diego, 10/3/76

HIGHEST AVERAGE PER PUNT RETURN

Career (min. 20 punt returns)

Darrien Gordon, 1997-98 (74-922) Rod Smith, 1995-2007 (53-647)

Rick Upchurch, 1975-83 (248-3,008)

Charlie Mitchell, 1963-67 (21-251) 11.95 11.89 Gene Mingo, 1960-64 (18-214)

11.73 Al Frazier, 1963-67 (26-305) Bill Thompson, 1969-81 (157-1,814) 11.55 11.54 Todd Kinchen, 1996 (26-300)

Floyd Little, 1967-75 (81-893) 11.02

Eddie Royal, 2008-09 (44-475) 10.80

INDIVIDUAL RECORDS — PUNT RETURNS / KICK RETURNS

HIGHEST AVERAGE PER PUNT RETURN, CONT.

Season (min. 10 punt returns)

16.88 Floyd Little, 1967 (16-270) Rick Upchurch, 1982 (15-242) Rick Upchurch, 1976 (39-536) Rick Upchurch, 1978 (36-493

Darrien Gordon, 1997 (40-543) Bill Thompson, 1974 (26-350) 13.06

Deltha O'Neal, 2001 (31-405) Kevin Clark, 1987 (18-233) Al Frazier, 1961 (18-231) 12.80 Rick Upchurch, 1977 (51-653)

MOST PUNTS RETURNED FOR TOUCHDOWN

Career

Rick Upchurch, 1975-83 Darrien Gordon, 1997-98 Deltha O'Neal, 2000-03 Floyd Little, 1967-75

<u>Season</u>

Rick Upchurch, 1976 Darrien Gordon, 1997 Rick Upchurch, 1982

Game

Gordon, vs. Carolina, 11/9/97 (75 and 82) Upchurch, vs. Cleveland, 9/26/76 (36 and 73)

LONGEST SCORING PUNT RETURN

Darrien Gordon, vs. St. Louis, 9/14/97 Rick Upchurch, vs. San Diego, 10/3/76 Rick Upchurch, vs. Pittsburgh, 11/6/77 Deltha O'Neal, at Seattle, 10/14/01

Darrien Gordon, vs. Carolina, 11/9/97 Steve Watson, vs. Seattle, 12/19/99

Glenn Martinez, vs. Tennessee, 11/19/07 Rick Upchurch, vs. Kansas Citv. 12/19/82 Gene Mingo, at Boston, 9/9/60

Darrien Gordon, vs. Carolina, 11/9/97 Rick Upchurch, vs. San Diego, 9/17/78

LONGEST NON-SCORING PUNT RETURN

Deltha O'Neal, at San Diego, 10/8/00 Bill Thompson, at Baltimore, 11/10/74

Bill Thompson, vs. New England, 12/17/72 Glvn Milburn, vs. Tampa Bav, 12/26/93

Charlie Mitchell, at Buffalo, 9/20/64 Deltha O'Neal, vs. Indianapolis, 11/24/02 Rick Upchurch, at Seattle, 10/29/78 Rick Upchurch, at Kansas City, 9/24/78 Bill Thompson, at N.Y. Jets, 10/28/73

Darrent Williams, at Oakland, 11/13/05 Floyd Little, vs. N.Y. Jets. 9/21/69

ALL PUNT RETURNS FOR TDs (28)

10/19/09 Eddie Royal, at San Diego (71 yards) Glenn Martinez, vs. Tennessee (80) Rod Smith, vs. San Diego (65)
Deltha O'Neal, vs. New England (57) 11/3/03

Deltha O'Neal, at Seattle (86) 10/14/01 12/19/99 Chris Watson, vs. Seattle (81) 11/9/97 Darrien Gordon, vs. Carolina (75)

Darrien Gordon, vs. Carolina (82) 9/14/97 Darrien Gordon, vs. St. Louis (94) 12/27/87

Kevin Clark, vs. San Diego (71)
Gerald Willhite, vs. Kansas City (70)
Mike Harden, at San Diego (41) 11/16/86 10/12/86 Zach Thomas, vs. L.A. Raiders (70) 9/25/83 12/19/82 Rick Upchurch, vs. Kansas City (78)

Rick Upchurch, vs. San Francisco (67) 9/17/78 Rick Upchurch, vs. San Diego (75) 11/6/77 Rick Upchurch, vs. Pittsburgh (87)

Rick Upchurch, at Kansas City (55) Rick Upchurch, vs. San Diego (92) 10/24/76 10/3/76 Rick Upchurch, vs. Cleveland (36) 9/26/76

9/26/76 Rick Upchurch, vs. Cleveland (73) 12/10/72 Charlie Greer, vs. San Diego (65) Floyd Little, at Houston (67) 11/17/68 Floyd Little, at N.Y. Jets (72)

Abner Haynes, at Houston (55) Odell Barry, vs. N.Y. Jets (52) 11/14/65 11/15/64 Al Frazier, vs. Boston (55) 12/3/61

Gene Mingo, at Boston (76)

KICKOFF RETURNS

MOST KICKOFF RETURNS

Vaughn Hebron, 1996-98 104 Ken Bell. 1986-89 Floyd Little, 1967-75 Glyn Milburn, 1993-95

Rick Upchurch, 1975-83 Chris Cole, 2000-03 73 Odell Barry, 1964-65

61 Alton Montgomery, 1990-92 Gene Lang, 1984-87 58 Charlie Mitchell, 1963-67

Season

Chris Cole, 2001 48 Chris Watson, 1999

Glyn Milburn, 1995

Odell Barry, 1964 Deltha O'Neal, 2000 Vaughn Hebron, 1998

Vaughn Hebron, 1996 Vaughn Hebron, 1997

40 Larry Brunson, 1980 Rick Upchurch, 1975

Game

C. Jackson, at San Diego, 12/28/08 Luke, at Kansas City, 12/19/04 Kasper, at Kansas City, 10/20/02 (OT)

Six times (last: Hall, at New England, 10/20/08) MOST YARDS ON KICKOFF RETURNS

Vaughn Hebron, 1996-98 2,523 Floyd Little, 1967-75 2,355 Rick Upchurch, 1975-83

2,250 Glyn Milburn, 1993-95 2,218 Ken Bell, 1986-89 2,105 Chris Cole, 2000-03

Odell Barry, 1964-65 1,856 1.394 Charlie Mitchell, 1963-67 Gene Lang. 1984-87 1.323

Deltha O'Neal, 2002-03

1 245 Season

1,269 Glyn Milburn, 1995 Odell Barry, 1964 Vaughn Hebron, 1998 1,216

Chris Watson, 1999 1.138 1,127 Chris Cole, 2001

1,102 Deltha O'Neal, 2000 Vaughn Hebron, 1996 1 099 Rick Upchurch, 1975 1.084

1.009 Vaughn Hebron, 1997 954 Charlie Mitchell, 1963 Game

Montgomery, at San Diego, 9/24/72 Upchurch, vs. Cleveland, 10/19/75 185 Little, at Miami, 9/17/67 Cole, at San Diego, 10/21/01 182

Kasper, at Kansas City, 10/20/02 (OT) 178 Milburn, at Houston, 11/26/95

Milburn, vs. San Diego, 11/19/95 177 Kasper, vs. Baltimore, 9/30/01

164 Royal, vs. Miami, 11/2/08 Cole, at Oakland, 11/5/01 162

HIGHEST AVERAGE PER KICKOFF RETURN

Career (min. 40 kickoff returns) Abner Haynes, 1965-66 (43-1,130) 26.28 Odell Barry, 1964-65 (73-1,856)

25.13 Bill Thompson, 1969-81 (46-1,156)

Reuben Droughns, 2002-04 (46-1,153) Eddie Royal, 2008-09 (49-1,221) Vaughn Hebron, 1996-98 (134-3,324) 24.81

Rick Upchurch, 1975-83 (95-2,355) 24.79 Al Frazier, 1961-63 (44-1,077)

Floyd Little, 1967-75 (104-2,523) 24.26 24.03 Charlie Mitchell, 1963-67 (58-1,394)

9/9/60 507

12/3/67

INDIVIDUAL RECORDS — KICK RETURNS / INTERCEPTIONS

HIGHEST AVERAGE PER KICKOFF RETURN. CONT.

Season	(min.	15	kickoff	returns)	

Bill Thompson, 1969 (18-513) Goldie Sellers, 1966 (19-541) Al Frazier, 1961 (18-504) 28.47

Rick Upchurch, 1975 (40-1,084)

Glyn Milburn, 1995 (47-1,269) Floyd Little, 1967 (35-942) 26 91

Abner Haynes, 1965 (34-901) 26.50 26.49

Odell Barry, 1964 (47-1,245) Vaughn Hebron, 1998 (46-1,216) 26.41 Al Carmichael, 1960 (22-581)

MOST KICKOFFS RETURNED FOR TOUCHDOWN

Goldie Sellers, 1966-67

Seven Players (last: Eddie Royal, 2008-09)

Season

Goldie Sellers, 1966

<u>Game</u> Nine times (last: Royal, at San Diego, 10/19/09)

LONGEST SCORING KICKOFF RETURN

100 Nemiah Wilson, at Kansas City, 10/8/66 Goldie Sellers, vs. Houston, 10/2/66

Vaughn Hebron, at Miami, 12/21/98

Randy Montgomery, at San Diego, 9/24/72 Eddie Royal, at San Diego, 10/19/09

Charlie Mitchell, at Houston, 9/14/63 Al Frazier, vs. Boston, 12/3/61

LONGEST NON-SCORING KICKOFF RETURN

Eddie Roval, vs. Miami, 11/2/08

Floyd Little, vs. Oakland, 11/10/68

Randy Montgomery, at Oakland, 10/22/72 Glyn Milburn, vs. San Diego, 11/19/95

Adrian Madise, at Green Bay, 12/28/03 77 Lew Scott, vs. Kansas City, 10/23/66

Donnie Stone, at San Diego, 10/29/61 Kevin Clark, at Minnesota, 11/4/90

Steve Watson, vs. N.Y. Jets. 10/3/99 Darren Carrington, at Kansas City, 11/12/89 Al Carmichael, at Buffalo, 9/18/60

ALL KICKOFF RETURNS FOR TDs (9)

10/19/09 Eddie Royal, at San Diego (93 yards) Deltha O'Neal, vs. New England (87) 12/21/98 Vaughn Hebron, at Miami (95) 9/24/72 Randy Montgomery, at San Diego (94) Nemiah Wilson, at Kansas City (100) 10/8/66 Goldie Sellers, vs. Houston (100) Goldie Sellers, at Houston (88) 10/2/66 9/3/66 Charlie Mitchell, at Houston (90)

12/3/61 Al Frazier, vs. Boston (90)

MOST INTERCEPTIONS

Career

Steve Foley, 1976-86

Goose Gonsoulin, 1960-66 Bill Thompson, 1969-81

Tyrone Braxton, 1987-93, 1995-99

Mike Harden, 1980-88 Dennis Smith, 1981-94

Champ Bailey, 2004-09 Louis Wright, 1975-86

Steve Atwater, 1989-98

Tom Jackson, 1973-86 Randy Gradishar, 1974-83

Seasor

Goose Gonsoulin, 1960 Champ Bailey, 2006

Deltha O'Neal, 2001 Tyrone Braxton, 1996 Nillie Brown, 1964

Champ Bailey, 2005 Tom Jackson, 1976; Goldie Sellers, 1967; Goose Gonsoulin, 1964; Goose Gonsoulin, 1962; Phil Nugent, 1961

O'Neal, vs. Kansas City, 10/7/01 Brown, vs. N.Y. Jets, 11/15/64 Gonsoulin, at Buffalo, 9/18/60

Smith, vs. L.A. Raiders, 12/8/85 (OT) Wilson, vs. Seattle, 11/20/83 Foley, vs. San Diego, 9/27/81 Rizzo, at Oakland, 10/16/77 Martha, vs. Atlanta, 10/18/70 Gonsoulin, vs. Kansas City, 10/11/64

63 times (last: Dawkins at Indianapolis, 12/13/09)

MOST INTERCEPTIONS BY A ROOKIE

Season

Goose Gonsoulin, 1960

Phil Nugent, 1961 Calvin Jones, 1973 Charlie Greer, 1968 Jack Lentz, 1967

Game

Gonsoulin, at Buffalo, 9/18/60

12 times (last: Atwater vs. L.A. Raiders, 9/24/89)

MOST YARDS ON INTERCEPTION RETURNS

Career

Bill Thompson, 1969-81

643 Mike Harden, 1980-88 622 Steve Foley, 1976-86

Tyrone Braxton, 1987-93, '95-99 614

Randy Gradishar, 1974-83

542 Goose Gonsoulin, 1960-66 431 Dennis Smith, 1981-94

408 Steve Atwater, 1989-98 360 Louis Wright, 1975-86 340 Tom Jackson, 1973-86

335 Season

Mike Harden, 1986 179

Champ Bailey, 2006 162 153 Nemiah Wilson, 1967 140

Willie Brown, 1964 139 Champ Bailey, 2005 Tom Jackson, 1976

136 133 Bob Zeman, 1962 128 Tyrone Braxton, 1996 Bernard Jackson, 1978 Louis Wright, 1977

Crockett, at Oakland, 9/20/98 Gradishar, at Cleveland, 10/5/80 93 91 Brown, vs. N.Y. Jets, 11/15/64

80 Da. Williams, at Oakland, 11/13/05 79 Spencer, vs. Seattle, 12/10/00

Hayward, at New Orleans, 11/21/04 Jackson, vs. Baltimore, 11/27/77 Braxton, vs. Oakland, 11/22/98 76 73 72 Bailey, vs. San Francisco, 12/31/06 (OT) Wilson, vs. Kansas City, 12/17/67 Moore, at Boston, 11/20/64

MOST YARDS ON INTERCEPTION RETURNS BY A ROOKIE

Nemiah Wilson, 1965 Darrent Williams, 2005 108

105 Kevin Clark, 1987 Goose Gonsoulin, 1960 98

92 Bill Thompson, 1969

Game 80 Da. Williams, at Oakland, 11/13/05 D. Smith, at Chicago, 12/20/81 65

Wilson, vs. San Diego, 11/7/65 Robbins, at Cleveland, 9/16/84 Thompson, vs. Houston, 11/16/69

HIGHEST INTERCEPTION RETURN AVERAGE

Career (min. 10 returns)

23.73 Wymon Henderson, 1989-92 (11-261)

Bill Thompson, 1969-81 (40-784) 19 60 Mike Harden, 1980-88 (33-643)

Tyrone Braxton, 1987-93, '95-99 (34-614)

INDIVIDUAL RECORDS — INTERCEPTIONS / SAFETIES / FUMBLES

HIGHEST INTERCEPTION RETURN AVERAGE. CAREER. CONT.

Jim McMillin, 1960-62, '64-65 (10-176)

Randy Robbins, 1984-91 (11-193) 17 55

Steve Atwater, 1989-98 (24-408) 17.00 Tom Jackson, 1973-86 (20-340)

Randy Gradishar, 1974-83 (20-335) 14.37 Dennis Smith, 1981-94 (30-431)

MOST CONSECUTIVE GAMES WITH INTERCEPTION

Champ Bailey, 2005 (gms. 9-13) Tyrone Braxton, 1996 (gms. 12-15) Many (last: Bailey, gms. 14-16, 2006)

MOST INTERCEPTIONS RETURNED FOR TOUCHDOWN

Career

Tyrone Braxton, 1987-93, '95-99

Mike Harden, 1980-88 Champ Bailey, 2004-09 Tom Jackson, 1973-86 Randy Gradishar, 1974-83 Bill Thompson, 1969-81 Nemiah Wilson, 1965-67

Champ Bailey, 2005 Deltha O'Neal, 2002 Jimmy Spencer, 2000 Mike Harden, 1986 John Rowser, 1976 Nemiah Wilson, 1967

Game

71 times (last: Bailey vs. San Fran., 12/31/06)

MOST INTERCEPTIONS RETURNED FOR TOUCHDOWN BY A ROOKIE

Season

Darrent Williams, 2005 Randy Robbins, 1984 George Burrell, 1969 Bill Thompson, 1969 John Bramlett, 1965 Nemiah Wilson, 1965 John McGeever, 1962

LONGEST SCORING INTERCEPTION RETURN

Randy Gradishar, at Cleveland, 10/5/80 Darrent Williams, at Oakland, 11/13/05

Ray Crockett, at Oakland, 9/20/98 Jimmy Spencer, vs. Seattle, 12/10/00 Tom Jackson, vs. Baltimore, 11/27/77

Champ Bailey, vs. San Francisco, 12/31/06 Nemiah Wilson, vs. Kansas City, 12/17/67 Tyrone Braxton, vs. Tampa Bay, 9/15/96 69

65 Champ Bailey, at Dallas, 11/24/05 Nemiah Wilson, vs. San Diego, 11/7/65

LONGEST NON-SCORING INTERCEPTION RETURN

Reggie Hayward, at New Orleans, 11/21/04 Tyrone Braxton, vs. Oakland, 11/22/98

Leroy Moore, at Boston, 11/20/64

Steve Atwater, vs. San Diego, 9/12/93 Dennis Smith, at Chicago, 12/20/81 S. Foley (23), lateral to R. Gradishar (10), lateral to L. Wright (32), vs. N.Y. Giants, 11/21/76 Vaughn Alliston, at Buffalo, 9/18/60 Karl Mecklenburg, at Detroit, 10/7/84

59 Louis Wright, vs. Baltimore, 11/27/77

56 Louis Wright, vs. Dallas, 10/5/86 ALL INTERCEPTION RETURNS FOR TDs (71)

Champ Bailey, vs. San Francisco (70 yards) Darrent Williams, vs. San Diego (31) Champ Bailey, at Dallas (65) 11/24/05

Darrent Williams, at Oakland (80)
Champ Bailey, vs. San Diego (25)
Ellis Johnson, vs. Oakland (32)
Al Wilson, at New Orleans (7) 9/18/05

11/28/04 11/21/04 lan Gold, at Cincinnati (12) Deltha O'Neal, at Seattle (22) 9/7/03 11/17/02

Deltha O'Neal, vs. San Diego (28) 10/6/02 10/28/01 Denard Walker, vs. New England (39) 12/10/00 Jimmy Spencer, vs. Seattle (79)

11/19/00 Jimmy Spencer, at Seattle (21) Billy Jenkins, vs. Cleveland (36) 10/15/00

Ray Crockett, vs. Kansas City (26) Hay Crockett, vs. Kansas Citry (2b)
Ferrell Buckley, at St. Louis (32)
Bill Romanowski, at San Diego (18)
Darrien Gordon, at Washington (55)
Ray Crockett, at Oakland (80)
Steve Atwater, at San Diego (22)
Tyrone Braxton, vs. Carolina (27)
Keith Traylor, at Buffalo (62)
John Mohley, vs. New England (13) 9/27/98 9/20/98 11/30/97 11/9/97 10/26/97 10/6/97 John Mobley, vs. New England (13) 9/7/97 Darrien Gordon, at Seattle (32) 9/15/96 Tyrone Braxton, vs. Tampa Bay (69) 10/10/93 Mike Croel, at Green Bay (22) 11/8/92 Wymon Henderson, vs. N.Y. Jets (46) 11/17/91 Charles Dimry, at Kansas City (26) Tyrone Braxton, vs. Cincinnati (52) 9/1/91 11/22/90 Wymon Henderson, at Detroit (49) Wymon Henderson, at Detroit (49)
Tyrone Braxton, vs. Kansas City (34)
Randy Robbins, vs. Kansas City (18)
Ricky Hunley, vs. San Diego (52)
Mark Haynes, vs. New England (14)
Mike Harden, at L.A. Raiders (40)
Mike Harden, at Philadelphia (32)
Mike Harden, at Pittsburgh (42)
Steve Foley, at Seattle (40)
Kan Woodgard, at Patroit (47) 9/10/89 9/10/89 12/27/87 12/6/87 11/2/86 9/21/86 12/1/85 12/15/84 Ken Woodard, at Detroit (27) Mike Harden, vs. Kansas City (45) 9/16/84 Randy Robbins, at Cleveland (62) 11/23/80 Don Latimer, vs. Seattle (15) 10/5/80 Randy Gradishar, at Cleveland (93) Tom Jackson, vs. N.Y. Jets (28) 11/5/78 lom Jackson, vs. N.Y. Jets (28)
Tom Jackson, vs. Baltimore (73)
Louis Wright, at Oakland (18)
Tom Jackson, at San Diego (46)
John Rowser, vs. Tampa Bay (32)
Randy Gradishar, vs. Tampa Bay (31)
John Rowser, vs. N.Y. Jets (41)
Randy Gradishar, vs. Green Bay (44)
Rill Thompson, vs. New Orleaps (38) 11/27/77 10/16/77 11/14/76 11/7/76 11/7/76 9/19/76 9/29/75 10/13/74 Bill Thompson, vs. New Orleans (38) Leroy Mitchell, at N.Y. Jets (40) 10/28/73 10/14/73 Bill Thompson, at Houston (59) 10/24/71 Fred Forsberg, at Cleveland (40) George Burrell, at Miami (38) 11/16/69 Bill Thompson, vs. Houston (57) 12/17/67 Nemiah Wilson, vs. Kansas City (70) Nemiah Wilson, vs. San Diego (40) 10/22/67 Goldie Sellers, vs. Boston (24) 9/3/67 11/14/65 John Bramlett, at Houston (25) Nemiah Wilson, vs. San Diego (65) John Griffin, vs. Houston (44) Tom Janik, at Kansas City (22) 11/7/65 10/17/65 11/1/64 Goose Gonsoulin, vs. San Diego (43) Jim McMillin, vs. N.Y. Titans (59) 10/6/63 11/22/62 (48 after lateral from Ed McDaniel) 10/5/62 John McGeever, vs. Oakland (48) 10/5/62 Goose Gonsoulin, vs. Oakland (64) Bob Zeman, at N.Y. Titans (30) 9/30/62 10/2/60 Bill Yelverton, vs. Oakland (20) 9/18/60 John Pyeatt, at Buffalo (40)

SAFETIES MOST SAFETIES

Career

Rulon Jones, 1980-88

17 players (last: Demetrin Veal, at S.D., 12/31/05) Note: Denver has totaled 10 team safeties

Season 20 times (last: Veal. at S.D., 12/31/05)

LONGEST SCORING FUMBLE RETURN

Bob Swenson, at San Francisco, 11/18/79 Louis Wright, at Buffalo, 12/2/79
(78 after lateral from Randy Gradishar)
Bill Thompson, vs. Oakland, 10/22/73
Bud McFadin, vs. N.Y. Titans, 11/22/62

Dennis Smith, vs. New England, 11/4/84 Robert Ayers, vs. Pittsburgh, 11/9/09

Michael Brooks, vs. L.A. Raiders, 9/6/92 Alfred Williams, vs. Cincinnati, 9/21/97 Tim Crowder, vs. Pittsburgh, 10/21/07 Ray Crockett, at Kansas City, 12/17/95

Ed Cooke, at Kansas City, 11/1/64

INDIVIDUAL RECORDS — RETURNS / SACKS / SCORING

IN	DIVIDUAL RECORDS —
Miscellaneo	US RETURNS FOR TOUCHDOWNS (51)
12/6/09	André Goodman (F), at Kansas City (30 yards)
11/9/09	Robert Ayers (F), vs. Pittsburgh (54)
11/30/08	Vernon Fox (F), at N.Y. Jets (23)
9/21/08	Nate Webster (F), vs. New Orleans (34)
11/11/07	Nate Webster (F), at Kansas City (17)
10/21/07 9/22/02	Tim Crowder (F), vs. Pittsburgh (50) Chester McGlockton (F), vs. Buffalo (24)
12/17/00	Jason Suttle (FKO), at Kansas City (0)
11/13/00	Ian Gold (BP) vs. Oakland (12)
9/17/00	lan Gold (BP), vs. Oakland (12) Trevor Pryce (F), at Oakland (28)
12/19/99	Glenn Cadrez (F), vs. Seattle (37)
12/21/98	Rod Smith (F), at Miami (0)
11/2/97	Darrius Johnson (FKO), vs. Seattle (6)
9/21/97	Alfred Williams (F), vs. Cincinnati (51)
12/17/95	Ray Crockett (F), at Kansas City (50)
11/21/93 9/6/92	Derek Russell (F), vs. Pittsburgh (0)
11/24/91	Michael Brooks (F), vs. L.A. Raiders (54) Warren Powers (F), at Seattle (22)
9/23/90	Karl Mecklenburg (F), vs. Seattle (22)
12/16/89	Karl Mecklenburg (F), at Phoenix (23)
11/12/89	Greg Kragen (F), at Kansas City (17)
11/16/86	Andre Townsend (F), vs. Kansas City (7)
9/7/86	Ken Woodard (F), vs. L.A. Raiders (12)
11/17/85	Louis Wright (BFG), vs. San Diego (60)
11/4/84	Dennis Smith (F), vs. New England (64)
10/15/84	Louis Wright (F), vs. Green Bay (27)
10/15/84 10/7/84	Steve Foley (F), vs. Green Bay (22) Rulon Jones (F), at Detroit (5)
11/13/83	Barney Chavous (F), at L.A. Raiders (0)
9/14/80	Bill Thompson (F) vs. Dallas (32)
12/2/79	Louis Wright (F*), at Buffalo (86)
11/18/79	bob Swellsoll (F), at Sall Flaticisco (66)
11/11/79	Rob Nairne (BP), vs. New England (22)
11/11/79	Rilnin Carter (F) VS New England (2)
10/14/79	Bill Thompson (F**), at Kansas City (2) Randy Gradishar (F), at Oakland (30)
12/3/78	Randy Gradishar (F), at Oakland (30)
11/5/78 11/7/76	Bill Thompson (F), vs. N.Y. Jets (4) Randy Poltl (F***), vs. Tampa Bay (26)
9/26/76	Calvin Jones (F), vs. Cleveland (43)
11/23/75	Paul Smith (F), at Atlanta (38)
9/21/75	Jack Dolbin (F), vs. Kansas City (2)
10/22/73	Jack Dolbin (F), vs. Kansas City (2) Bill Thompson (F), vs. Oakland (80)
11/27/66	John Bramlett (BFG), vs. San Diego (86)
10/17/65	John Griffin (BP), vs. Houston (10)
9/24/65	John Bramlett (F), at Boston (0)
11/8/64	Jim McMillin (F), vs. San Diego (0)
11/1/64	Ed Cooke (F), at Kansas City (46)

11/1/64 Ed Cooke (F), at Kansas City (46)
10/13/63 Ide McFadin (F), vs. Houston (6)
11/29/62 Ide McFadin (F), vs. Houston (6)
11/22/62 Bud McFadin (F), vs. N.Y. Titans (69)
12/10/61 Charles Gavin (BP), at Dallas (23)
F—fumble; FKO—fumble on kickoff; BP—blocked punt; BFG—blocked field goal; *lateral from Gradishar; **lateral from Swenson; ***lateral from Swenson

Note: Sacks became an official statistic tracked by the NFL in 1982. Broncos sack totals before 1982 derived from play-by-play analysis. MOST SACKS

Career

97.5 79.0 Simon Fletcher, 1985-95 Karl Mecklenburg, 1983-94 Barney Chavous, 1973-85 Rulon Jones, 1980-88 75.0 73.5 Lyle Alzado, 1971-78 64.0 Trevor Pryce, 1997-2005 55.5 Paul Smith, 1968-78 Tom Jackson, 1973-86 Elvis Dumervil. 2006-09 Rich Jackson, 1967-72

Season

Elvis Dumervil. 2009 Simon Fletcher, 1992 13.5 Simon Fletcher, 1993 Simon Fletcher, 1991 Rulon Jones, 1986 Trevor Pryce, 1999 Alfred Williams, 1996 Karl Mecklenburg, 1985 Lyle Alzado, 1974 Elvis Dumervil, 2007

Rich Jackson 1969

Elvis Dumervil, vs. Cleveland, 9/20/09 Simon Fletcher, at San Diego, 11/11/90 Karl Mecklenburg, at Pittsburgh, 12/1/85 Karl Mecklenburg, vs. New Orleans, 9/15/85 Barney Chavous, at Seattle, 12/21/80 Dave Costa, at Buffalo, 9/7/70 Rich Jackson, at Cincinnati, 10/19/69

MOST SACKS BY A ROOKIE Season

11.5 Rulon Jones, 1980 10.0 Mike Croel, 1991 8.5 Elvis Dumervil, 2006 8.0 Lvle Alzado, 1971

Shane Dronett, 1992

6.5 <u>Game</u>

Dumervil, at Cleveland, 10/22/06 Jones, vs. Oakland, 12/14/80

2.0 Six times (last: Crowder, at Kansas City, 11/11/07)

MOST MULTI-SACK GAMES

Career

Simon Fletcher, 1985-95 16 Barney Chayous, 1973-85 Paul Smith, 1968-78 15 14 Elvis Dumervil, 2006-09 Lvle Alzado, 1971-78 12 Trevor Prvce, 1997-05 11 Karl Mecklenburg, 1983-94 Rulon Jones, 1980-88

10 Rich Jackson, 1967-72 Dave Costa, 1967-71

MOST CONSECUTIVE GAMES WITH SACK

Simon Fletcher (games 10-16, 1992; games 1-3, '93) Simon Fletcher (games 9-16, 1991) Lyle Alzado (games 9-14, 1974; game 1, '75) Rulon Jones (games 3-8, 1986) Rulon Jones (games 4-9, 1985)

Barney Chavous (games 7-12, 1974) * - NFL Record

SCORING

MOST TOUCHDOWNS SCORED

Career

Rod Smith, 1995-2007 (1 rush, 68 rec., 2 ret.) Terrell Davis, 1995-2002 (60 rush, 5 rec.) Shannon Sharpe, 1990-98, '02-03 (55 rec.) Floyd Little, 1967-75 (43 rush, 9 rec., 2 ret.) Sammy Winder, 1982-90 (39 rush, 9 rec.) 48 46 Ed McCaffrey, 1995-2003 (46 rec.) Haven Moses, 1972-81 (1 rush, 44 rec.) 44

Riley Odoms, 1972-83 (2 rush, 41 rec., 1 ret.) Lionel Taylor, 1960-66 (44 rec.) Mike Anderson, 2000-05 (36 rush, 5 rec.)

<u>Season</u>

Terrell Davis, 1998 (21 rush, 2 rec.)

Clinton Portis, 2002 (15 rush, 2 rec.) Mike Anderson, 2000 (15 rush) Terrell Davis, 1997 (15 rush)

Terrell Davis, 1996 (13 rush, 2 rec.) Clinton Portis, 2003 (14 rush) Anthony Miller, 1995 (14 rec.) Sammy Winder, 1986 (9 rush, 5 rec.)

13 Four times (last: Anderson, 2005) Game

Portis, vs. Kansas City, 12/7/03 Portis, vs. Kansas City, 12/15/02

Anderson, at New Orleans, 12/3/00 28 times (last: Walker, at Pittsburgh, 11/5/06)

MOST TDS SCORED BY A ROOKIE

Season

Clinton Portis, 2002 (15 rush, 2 rec.) Mike Anderson, 2000 (15 rush)

Jon Keyworth, 1974 (10 rush)

Knowshon Moreno, 2009 (7 rush, 2 rec.)

INDIVIDUAL RECORDS — SCORING / KICKING

MOST TDS SCORED BY A ROOKIE. SEASON, CONT.

Mike Bell. 2006 (8 rush) Terrell Davis, 1995 (7 rush, 1 rec.) Bobby Humphrey, 1989 (7 rush, 1 rec.)

Portis, vs. Kansas City, 12/15/02 (3 rush, 1 rec.) Anderson, at New Orleans, 12/3/00 (4 rush)

Davis, vs. Washington, 9/17/95 (2 rush, 1 rec.) Keyworth, vs. Kansas City, 11/18/74 (3 rush)

2 Many times (last: Moreno, vs. Kansas City, 1/3/10)

MOST CONSECUTIVE GAMES SCORING, NON-KICKER

Terrell Davis, 1998

Terrell Davis, 1997-98; Vance Johnson, '87; Floyd Little, '72; Al Denson, '69; Lionel Taylor, '60-61

MOST POINTS SCORED

Career

1,786 Jason Elam, 1993-2007 742 Jim Turner, 1971-79 Rich Karlis, 1982-88 David Treadwell, 1989-92 428 Rod Smith, 1995-2007

408 Gene Mingo, 1960-64 Terrell Davis, 1995-2002

Shannon Sharpe, 1990-98, '02-03 324 Floyd Little, 1967-75

Sammy Winder, 1982-90

Season

Terrell Davis, 1998 137 Gene Mingo, 1962 Jason Elam, 1995 129 Jason Elam, 2004 Jason Elam, 1998 127 124 Jason Elam, 2001 Jason Elam, 1997 Gene Mingo, 1960

122 Matt Prater, 2009

120 Three times (last: Elam, 2003)

Game

Portis, vs. Kansas City, 12/7/03 Portis, vs. Kansas City, 12/15/02 24 Anderson, at New Orleans, 12/3/00 Mingo, at L.A. Chargers, 12/10/60 20 Scarpitto, at Buffalo, 12/18/66

Mingo, vs. San Diego, 10/6/63 Mingo, vs. Oakland, 10/5/62

18 32 times (last: Walker, at Pittsburgh, 11/5/06)

MOST POINTS SCORED BY A ROOKIE

Season

Gene Mingo, 1960 123 David Treadwell 1989 120

Jason Elam, 1993 Clinton Portis, 2002 Mike Anderson, 2000

92 <u>Game</u>

Portis, vs. Kansas City, 12/15/02 Anderson, at New Orleans, 12/3/00

Mingo, at L.A. Chargers, 12/10/60

Davis, vs. Washington, 9/17/95 Keyworth, vs. Kansas City, 11/18/74

MOST PAT ATTEMPTS

Career

Jason Elam, 1993-2007 604 Jim Turner, 1971-79

Rich Karlis, 1982-88

David Treadwell, 1989-92 136 Gene Mingo, 1960-64

Bobby Howfield, 1968-70 72 Matt Prater, 2007-09

70 Fred Steinfort, 1979-81 Gary Kroner, 1965-67

Bob Humphreys, 1967-68

Season Jason Elam, 1998

49 Jason Elam, 2000 Jason Elam, 1997

Jason Elam, 1996 Rich Karlis, 1986

Jason Elam, 2005 Rich Karlis, 1985 Jason Elam, 2002

Jason Elam, 2004 Jason Elam, 1993

Game

Elam, vs. Philadelphia, 10/30/05

12 times (last: Elam, vs. Kansas City, 12/7/03)

MOST PATS MADE

Career Jason Elam, 1993-2007 601

Jim Turner, 1971-79 283

Rich Karlis, 1982-88 132 David Treadwell, 1989-92

Gene Mingo, 1960-64 Bobby Howfield, 1968-70 71

Matt Prater, 2007-09 Fred Steinfort, 1979-81 57 Gary Kroner, 1965-67

Bob Humphreys, 1967-68 19

<u>Season</u>

Jason Elam, 1998 58 Jason Elam, 2000

46 Jason Elam, 1997 Jason Elam, 1996

Rich Karlis, 1986 Jason Elam, 2005

Jason Elam, 2004 Jason Elam, 2002 41 Jason Elam, 1993

Rich Karlis, 1985

<u>Game</u>

Elam. vs. Philadelphia, 10/30/05

6 10 times (last: Elam. vs. Kansas City, 12/7/03)

MOST PATS MADE BY A ROOKIE

Season

Jason Elam, 1993 41

David Treadwell, 1989

Gene Mingo, 1960 Bobby Howfield, 1968 30

Bob Humphreys, 1967

HIGHEST PAT PERCENTAGE

<u>Career (min. 30 attempts)</u> .995 Jason Elam, 1993-2007 (601-604)

Gary Kroner, 1965-67 (57-58) Bobby Howfield, 1968-70 (93-95)

975 Matt Prater, 2007-08 (39-40) Fred Steinfort, 1979-81 (68-70) .971

David Treadwell, 1989-92 (132-136) Rich Karlis, 1982-88 (244-254)

Gene Mingo, 1960-64 (120-126) Jim Turner, 1971-79 (283-301)

Season (min. 14 attempts)

1.000 23 times (last: Matt Prater, 2009 (32-32))

MOST CONSECUTIVE PATS MADE

Jason Elam (9th gm. in '93 - 11th '02) Jason Elam (11th gm. in '02 - 13th '05)

Rich Karlis (5th gm. '86 - 9th '88) Jim Turner (1st gm. '71 - 9th '73)

INDIVIDUAL / TEAM RECORDS — KICKING / MISCELLANEOUS

MOST FIELD GOALS ATTEMPTED

Career	
490	Jason Elam, 1993-2007
232	Jim Turner, 1971-79
193	Rich Karlis, 1982-88
127	David Treadwell, 1989-92
119	Gene Mingo, 1960-64
79	Bobby Howfield, 1968-70
69	Matt Prater, 2007-09
64	Fred Steinfort, 1979-81
56	Gary Kroner, 1965-67
22	Dick Guesman, 1964

22 <u>Season</u>

Gene Mingo, 1962 Jason Elam, 1995 Rich Karlis, 1985 Jim Turner, 1971 37 Jason Elam, 1994

Game

Karlis, at San Diego, 10/2/88 Mingo, vs. San Diego, 10/6/63 Elam, at Kansas City, 11/16/97 Elam, vs. Buffalo, 9/3/95 Steinfort, vs. Oakland, 9/6/81 Kroner, vs. Houston, 10/2/66 Guesman, vs. Oakland, 11/29/64

5 18 times (last: Prater, at Kansas City, 9/28/08)

MOST FIELD GOALS MADE

areer	
395	Jason Elam, 1993-2007
151	Jim Turner, 1971-79
137	Rich Karlis, 1982-88
99	David Treadwell, 1989-92
72	Gene Mingo, 1960-64
55	Matt Prater, 2007-09
43	Fred Steinfort, 1979-81
40	Bobby Howfield, 1968-70
29	Gary Kroner, 1965-67
8	Joe Nedney, 2000
	Dob Humphrove 1067 60

Season

Bob Humphreys, 1967-68 Jason Elam, 2001 Jason Elam, 1995 30 Matt Prater, 2009 Jason Elam, 1994 Jason Elam, 2004 Jason Elam, 1999 Jason Elam, 2007 Jason Elam, 2006 Jason Elam, 2003 David Treadwell, 1991 David Treadwell, 1989 Gene Mingo, 1962

Game

Elam. vs. Miami. 10/13/02 Elam, at Kansas City, 11/16/97 Elam, vs. Buffalo, 9/3/95 Karlis, vs. Seattle, 11/20/83 Mingo, vs. San Diego, 10/6/63 4 26 times (last: Prater, vs. Oakland, 12/20/09)

MOST FIELD GOALS MADE BY A ROOKIE

Season

David Treadwell, 1989 26 Jason Elam, 1993 18 Gene Mingo, 1960 11 Rich Karlis, 1982 Bobby Howfield, 1968

Game

Elam, at N.Y. Jets, 9/5/93 Treadwell, at Buffalo, 9/18/89 Mingo, at L.A. Chargers, 12/10/60 Mingo, vs. L.A. Chargers, 10/16/60 Five times (last: Elam, at L.A. Raiders, 1/2/94)

HIGHEST FIELD GOAL PERCENTAGE

	nin. 20 attempts)
	Jason Elam, 1993-2007 (395-490)
.797	
	David Treadwell, 1989-92 (99-127)
.710	Rich Karlis, 1982-88 (137-193)
	Fred Steinfort, 1979-81 (43-64)
.651	
.605	
.518	
	Bobby Howfield, 1968-70 (40-79)
	Bob Humphreys, 1967-68 (8-20)
	min. 10 attempts)
.931	
.871	
	Jason Elam, 2003 (27-31)
.861	
.857	
.853	
.852	
	Rich Karlis, 1982 (11-13)
.840	
.833	David Treadwell, 1992 (20-24)

HIGHEST FIELD GOAL PERCENTAGE BY A ROOKIE

Season	(min. 15 attempts)
.818	David Treadwell, 1989 (27-33)
.743	Jason Elam, 1993 (26-35)
.643	Gene Mingo, 1960 (18-28)
.500	Bobby Howfield, 1968 (9-18)
.467	Bob Humphreys, 1967 (7-15)

LONGEST FIELD GOALS

Jason Elam, vs. Jacksonville, 10/25/98 *63 Fred Steinfort, vs. Washington, 10/13/80 Matt Prater, at Kansas City, 9/28/08 Jason Elam, at Houston, 11/26/95 Matt Prater, vs. Tampa Bay, 10/5/08 Jason Elam, vs. Miami, 10/13/02 Jason Elam, at San Diego, 11/7/99 Fred Steinfort, at Seattle, 12/21/80 Fred Steinfort, vs. Dallas, 9/14/80 54 Four times (last: Elam, vs. Arizona, 12/29/02) * - NFL record (tie)

MOST CONSECUTIVE GAMES WITH FIELD GOAL

ΙÖ		1St in 06 - 2nd in 07)
16	Jason Elam	12th in '02 - 11th in '03)
15	Rich Karlis (13th in '84 - 11th in '85)
13	Jason Elam`	(6th in '01 - 2nd in '02)

MOST CONSECUTIVE FIELD GOALS MADE

Jason Elam (last 17 in '06 - first 2 in '07) Jason Elam (last 1 in '97 - first 18 in '98) Jason Elam (last 15 in '07)

Rich Karlis (last 4 in '84 - first 9 in '85)

MOST CONSECUTIVE GAMES SCORING

Jason Elam, 1993-2007 Rich Karlis, 1984-88

NNING TRADITION

SUPER BOWL WINS

2 1997 (XXXII), 1998 (XXXIII)

AMERICAN FOOTBALL CONFERENCE CHAMPIONSHIPS

6 1977, 1986, 1987, 1989, 1997, 1998

AFC WESTERN DIVISION TITLES

10 1977, 1978, 1984, 1986, 1987, 1989, 1991, 1996, 1998, 2005

1977, 1978, 1979, 1983, 1984, 1986, 1987, 1989, 1991, 1993, 1996, 1997, 1998, 2000, 2003, 2004, 2005

WINNING SEASONS

1973, 1974, 1976, 1977, 1978, 1979, 1981, 1983, 1984, 1985, 1986, 1987, 1989, 1991, 1993, 1996, 1997, 1998, 2000, 2002, 2003, 2004, 2005, 2006

TEAM RECORDS - STREAKS

DENVER

STREA	KS	
Most Win	IS, ONE SEASON	
14	1998	
13	2005	
	1996	
	1984	
12	1997	
	1991	
	1977	
11	2000	
	1989	
	1986	
	1985	
	1900	
Most Con	ISECUTIVE WINS	

14	1997-98 (last one of '97, first 13 of '98)
10	1984 (games 3-12)
9	1996 (games 5-13)
8	1985-1986 (last two of '85, first six of '86)

1976-1977 (last two of '76, first six of '77) 2009 (games 1-6)

2000 (games 9-14) 1997 (games 1-6) 1991-92 (last four of '91, first two of '92) 1977 (games 1-6)

MOST CONSECUTIVE GAMES WITHOUT LOSS

```
1997-98 (last one of '97, first 13 of '98)
10
     1984 (games 3-12)
    1996 (games 5-13)
     1985-86 (last two of '85, first six of '86)
     1976-77 (last two of '76, first six of '77)
     1973 (games 5-11)
    2009 (games 1-6)
     2000 (games 9-14)
     1997 (games 1-6)
```

1991-92 (last four of '91, first two of '92)

MOST CONSECUTIVE LOSSES

11/3/63 through 10/4/64 9/10/67 through 11/12/67 11/21/65 through 9/25/66 11/11/62 through 9/14/63 10/29/61 through 12/10/61

1977 (games 1-6)

MOST CONSECUTIVE GAMES WITHOUT WIN

14	10/13/63 through 10/4/64
9	9/10/67 through 11/12/67
8	11/29/70 through 10/10/71
	10/30/60 through 12/17/60
7	11/11/62 through 9/14/63
	10/29/61 through 12/10/61

MOST CONSECUTIVE HOME WINS

9/1/96 through 12/27/98 12/12/04 through 10/15/06 12 10/16/83 through 11/18/84 10/16/88 through 10/15/89 12/1/91 through 11/15/92 9/6/81 through 12/13/81

12/16/90 through 11/3/91 11/6/77 through 10/16/78

Four times (last: 11/19/07 through 10/5/08)

MOST CONSECUTIVE HOME LOSSES

9/24/67 through 9/29/68 10/13/63 through 10/4/64 11/21/82 through 9/25/83 11/7/65 through 9/25/66 10/28/62 through 9/7/63

MOST CONSECUTIVE HOME GAMES WITHOUT WIN

11/1/70 through 10/10/71 9/24/67 through 9/29/68 10/13/63 through 10/4/64 11/21/82 through 9/25/83 11/7/65 through 9/25/66

10/28/62 through 9/7/63

MOST CONSECUTIVE ROAD WINS

12/12/76 through 12/4/77 9/20/98 through 11/29/98 12/1/85 through 10/12/86 9/16/84 through 11/11/84 9/24/06 through 11/12/06 9/29/96 through 11/24/96

MOST CONSECUTIVE ROAD LOSSES

12 11/9/63 through 9/11/65 10/12/92 through 12/27/92 11/4/90 through 9/8/91 12/11/66 through 10/29/67 12/5/65 through 10/30/66 9/16/61 through 12/10/61

MOST CONSECUTIVE ROAD GAMES WITHOUT WIN

12/2/62 through 9/11/65 10/12/92 through 12/27/92 11/4/90 through 9/8/91 12/11/66 through 10/29/67 12/5/65 through 10/30/66 9/16/61 through 12/10/61

MOST CONSECUTIVE POSTSEASON WINS

12/27/97 through 1/31/99 1/7/90 through 1/14/90 1/10/88 through 1/17/88 1/4/87 through 1/11/87 12/24/77 through 1/1/78

MOST CONSECUTIVE POSTSEASON LOSSES

1/15/78 through 12/30/84 12/31/00 through 1/9/05 1/12/92 through 1/4/97

MOST CONSECUTIVE POSTSEASON HOME WINS

1/4/87 through 1/4/92 4 12/27/97 through 1/14/06

MOST CONSECUTIVE POSTSEASON HOME LOSSES

1 Three times (last: vs. Pittsburgh, 1/22/06)

MOST CONSECUTIVE POSTSEASON ROAD WINS

2 1/4/98 through 1/11/98

MOST CONSECUTIVE POSTSEASON ROAD LOSSES

3 12/31/00 through 1/9/05 12/30/78 through 12/24/83

MOST CONSECUTIVE PRESEASON WINS

8/22/81 through 8/20/83 8/14/76 through 8/20/77

9/4/99 through 8/11/01

MOST CONSECUTIVE PRESEASON LOSSES

6 8/17/68 through 8/16/69 8/5/60 through 8/12/61 8/21/65 through 8/12/66

8/25/61 through 8/18/62

MOST CONSECUTIVE PRESEASON HOME WINS

7/26/97 through 8/31/01 6 8/22/81 through 8/20/83

MOST CONSECUTIVE PRESEASON HOME LOSSES

4 8/7/65 through 8/28/66 3 8/17/68 through 8/16/69

MOST CONSECUTIVE PRESEASON ROAD WINS

8/10/02 through 8/16/03 9/2/77 through 8/19/78

MOST CONSECUTIVE PRESEASON ROAD LOSSES

8/25/90 through 8/16/93 8/30/68 through 8/29/70

8/5/60 through 8/12/61

BRONCOS

TEAM RECORDS — SCORING / KICKING / OFFENSE

MOST POINTS SCORED Season 501 485 472 395 392 391 388 381 1998 2000 1997 2005 2002 1996 1995 2004 2003 380 1985 Game 50 vs. San Diego, 10/6/63 vs. Philadelphia, 10/30/05 vs. Tampa Bay, 11/7/76 at Houston, 10/14/73 49 48 vs. N.Y. Jets. 9/19/76 vs. Kansas City, 12/7/03 vs. Baltimore, 10/20/96 vs. Cincinnati, 9/1/91 vs. New England, 11/11/79 vs. New England, 12/17/72 vs. N.Y. Titans, 11/22/62 LARGEST MARGIN OF VICTORY

43 vs. N.Y. Jets, 9/19/76 (46-3) at Phoenix, 12/16/89 (37-0) vs. Oakland, 10/5/62 (44-7) vs. Oaklainu, 10/302 (44-7) vs. San Diego, 12/21/97 (38-3) vs. New England, 11/11/79 (45-10) vs. Tampa Bay, 11/7/76 (46-13) vs. Kansas City, 12/9/07 (41-7) vs. Cleveland, 10/15/00 (44-10) vs. Carolina, 11/9/97 (34-0) at New England, 10/8/95 (37-3) vs. Detroit, 11/1/87 (34-0)

MOST POINTS, ONE HALF 38 vs. Seattle, 11/26/89 (first) vs. New England, 11/11/79 (first) vs. Tampa Bay, 11/7/76 (second) vs. Philadelphia, 10/4/98 (first) vs. Dallas, 9/13/98 (first) vs. Minnesota, 11/18/84 (first) vs. Atlanta, 9/10/00 (first) vs. San Diego, 10/6/63 (second) vs. N.Y. Titans, 11/22/62 (second) vs. San Diego, 9/14/08 (first)

vs. N.Y. Jets, 9/1/96 (first)

vs. Kansas City, 11/16/86 (first) MOST POINTS, ONE QUARTER

```
vs. Philadelphia, 10/4/98 (first)
at N.Y. Jets, 12/3/67 (second)
vs. San Diego, 9/14/08 (second)
vs. Jacksonville, 10/25/98 (second)
  vs. San Diego, 12/21/97 (second) vs. N.Y. Jets. 9/1/96 (second)
vs. N.Y. Jets, 97/796 (second)
vs. Washington, 9/17/95 (second)
vs. Seattle, 11/26/89 (second)
vs. New England, 11/11/79 (first)
vs. Tampa Bay, 11/7/76 (fourth)
vs. San Diego, 10/6/63 (fourth)
vs. Buffalo, 11/27/60 (fourth)
```

MOST TOUCHDOWNS SCORED

```
<u>Season</u>
     62
58
55
47
          2000
1997
           1996
     46
          2005
     45
          2002, 1987, 1986, 1985
          2008, 2004, 2003, 1995, 1993, 1984
Game
          vs. Philadelphia, 10/30/05
          14 times (last: vs. Kansas City, 12/7/03)
```

FEWEST POINTS SCORED

Season	
148	1982 (players' strike; nine-game season)
196	1966
203	1971
240	1964
251	1961
253	1970
254	1975
255	
256	
262	1992
Game (tir	nes Denver shut out: 9)
0	at L.A. Raiders (24-0), 11/22/92
	at Philadelphia (30-0), 9/20/92
	at New Orleans (42-0), 11/20/88
	at Chicago (27-0), 9/9/84
	at San Diego (23-0), 10/8/78
	at San Diego (17-0), 12/15/74
	at Kansas City (16-0), 12/6/70
	at Oakland (51-0), 9/10/67
_	at San Diego (37-0), 10/29/61
2	at Kansas City (34-2), 9/22/68

LARGEST MARGIN OF DEFEAT

52	vs. Kansas City, 9/7/63 (59-7)
51	at Oakland, 9/10/67 (51-0)
46	vs. Kansas City, 10/23/66 (56-10)
43	at Kansas City, 10/29/67 (52-9)
42	at New Orleans 11/20/88 (42-0)

MOST FIELD GOALS MADE

31	2001, 1995
30	2009, 1994
29	2004, 1999
28	2003, 1997
27	2007, 2006, 1991, 1989, 1962
Game	
5	vs. Miami, 10/13/02
	at Kansas City, 11/16/97
	vs. Buffalo, 9/3/95
	vs Seattle 11/20/83

4 27 times (last: vs. Oakland, 12/20/09)

HIGHEST PERCENTAGE ON PAT ATTEMPTS

1.000 19 times (last: 2009, 32 of 32)

TOTAL OFFENSE MOST TOTAL PLAYS

Season	
1,152	1985
1,115	2000
1,092	1996
1,077	1988
1,071	1989
1,070	2004
	1987
1,068	1997
1,062	1981
1,060	1993
Game	
95	at Green

1993
at Green Bay (at Milwaukee), 9/20/87 (OT)
at Seattle, 10/29/78 (OT)
at Chicago, 12/12/76
vs. San Diego, 11/30/75 (OT)
vs. Oakland, 10/16/95
at Kansas City, 12/4/94 (OT)
at L.A. Raiders, 10/28/84 (OT)
vs. Boston, 12/3/61

vs. San Diego, 11/19/00; at Phoenix, 12/16/89: at Seattle, 12/8/79: at Houston, 12/20/64; at Houston, 11/20/60

TEAM RECORDS - OFFENSE / RUSHING

Season	
6,554	2000 (2,311 rush/4,243 pass)
6,333	2008 (1,862/4,471)
6,332	2004 (2,333/3,999)
6,092	1998 (2,468/3,624)
6,090	2002 (2,266/3,824)
6,040	1995 (1,995/4,045)
5,872	1997 (2,378/3,494)
5,791	1996 (2,362/3,429)
5,766	2005 (2,539/3,227)
5,624	1987 (1,970/3,654)
Game	
567	vs. Atlanta, 10/31/04 (68 rush/499 pass)
564	at Cleveland, 11/6/08 (123/441)
	vs. Philadelphia, 10/30/05 (255/309)
548	vs. Baltimore, 10/20/96 (222/326)
543	vs. N.Y. Jets, 9/19/76 (251/292)
538	at Seattle, 11/26/00 (301/237)
536	vs. San Diego, 11/19/00 (93/433)
532	vs. Buffalo, 12/21/08 (181/351)
	vs. Kansas City, 11/18/74 (73/459)
522	at San Diego, 11/29/87 (175/347)

HIGHEST AVERAGE GAIN PER PLAY

2008 (1 010-6 333)

5.21 5.88 5.85 5.76 5.70 5.68 5.60	2006 (1,079-6,332) 2000 (1,070-6,332) 2000 (1,115-6,554) 1998 (1,041-6,092) 2002 (1,057-6,090) 1995 (1,060-6,040) 2007 (976-5,541) 2005 (1,030-5,766) 1997 (1,068-5,872)
5.38	1972 (831-4,472)
Game 9.53 8.33 7.94 7.83 7.77 7.76 7.73 7.66 7.66	vs. Dallas, 9/13/98 (54-515) vs. Kansas City, 12/7/03 (61-508) at Cleveland, 11/6/08 (71-564) vs. Philadelphia, 10/30/05 (72-564) vs. New England, 12/17/72 (62-482) vs. Arizona, 12/29/02 (58-450) vs. Kansas City, 9/21/75 (55-425) vs. Atlanta, 10/31/04 (74-567) vs. Arizona, 11/5/95 (53-406)

	101711120114, 11/0/00 (00 100)
FEWEST Y	ards Total Offense
Season	
2.837	1982 (players' strike; nine-game season)
,	(1,018 rush/1,819 pass)
2,947	1967 (1,265/1,682)
3,168	1966 (1,173/1,995)
3.332	1964 (1.311/2.021)
3,811	1961 (1,091/2,720)
3,827	1970 (1,802/2,025)
3,906	1977 (2,043/1,863)
3,971	1968 (1,614/2,357)
3,995	1963 (1,508/2,487)
4,136	1976 (1,932/2,204)
Game	
-5	at Oakland, 9/10/67 (48 rush/-53 pass)
26	at Houston, 9/3/66 (33/-7)
82	at Philadelphia, 9/20/92 (52/30)
128	at Washington, 10/12/92 (26/102)
130	at Chicago, 9/9/84 (53/77)
131	vs. Buffalo, 12/13/64 (47/84)
132	vs. Boston, 10/4/64 (53/79)
139	at Pittsburgh, 9/4/83 (138/1)
148	at Kansas Čity, 12/6/70 (76/72)
152	vs. Oakland, 9/3/78 (144/8)

RUSHI	NG	
MOST RUSHES		
Season 601 554 543 542 534 525		
523 520	1979 1977 1997	
Game 60	vs. San Diego, 11/30/75 (OT)	
59	at Kansas Čity, 9/24/78 (ÒT) at Chicago, 12/12/76	
57	at Seattle, 10/29/78 (OT) at Cleveland, 10/24/71	
55 54 53 51	vs. San Diego, 10/17/71 at Indianapolis, 12/21/03 at Kansas City, 11/20/77 at Oakland, 10/17/04 vs. Green Bay, 10/17/99	
Most Yar	DS RUSHING	
Season 2,629 2,539 2,468 2,451 2,378 2,362 2,333 2,311 2,266 2,157		
Game	at Chicago 10/10/76	

2,266 2.157	2002 1974
me	
356 328	at Chicago, 12/12/76 vs. San Diego, 11/30/75 (OT)
301	at Seattle, 11/26/00
292	at Oakland, 11/24/74
283	at New Orleans, 12/3/00
280	at Cleveland, 10/24/71
278	at Seattle, 10/29/78 (OT)
272	at Cincinnati, 10/19/69
270	vs. Kansas City, 12/7/03
260	vs. Seattle, 12/19/99 (OT)

HIGHEST AVERAGE GAIN PER RUSH

Season	
4.96	2002 (457-2,266)
4.84	2003 (543-2,629)
4.81	2008 (387-1,862)
4.70	1998 (525-2,468)
4.68	2005 (542-2,539)
4.57	1997 (520-2,378)
4.56	2007 (429-1,957)
4.53	1995 (440-1,995)
4.50	1996 (525-2,362)
4.49	1972 (409-1,838)
Game (m	<u>in. 10 rushes)</u>
9.52	vs. Chicago, 11/23/03 (21-200)
9.52 9.00	vs. Chicago, 11/23/03 (21-200) at San Diego, 12/28/08 (10-90)
9.52 9.00 8.44	vs. Chicago, 11/23/03 (21-200) at San Diego, 12/28/08 (10-90) vs. Kansas City, 12/7/03 (32-270)
9.52 9.00 8.44 8.09	vs. Chicago, 11/23/03 (21-200) at San Diego, 12/28/08 (10-90) vs. Kansas City, 12/7/03 (32-270) vs. Arizona, 12/29/02 (32-259)
9.52 9.00 8.44 8.09 7.88	vs. Chicago, 11/23/03 (21-200) at San Diego, 12/28/08 (10-90) vs. Kansas City, 12/7/03 (32-270) vs. Arizona, 12/29/02 (32-259) vs. Seattle, 12/19/99 (33-260) (0T)
9.52 9.00 8.44 8.09 7.88 7.73	vs. Chicago, 11/23/03 (21-200) at San Diego, 12/28/08 (10-90) vs. Kansas City, 12/7/03 (32-270) vs. Arizona, 12/29/02 (32-259) vs. Seattle, 12/19/99 (33-260) (0T) vs. Houston, 10/18/92 (22-170)
9.52 9.00 8.44 8.09 7.88 7.73 7.66	vs. Chicago, 11/23/03 (21-200) at San Diego, 12/28/08 (10-90) vs. Kansas City, 12/7/03 (32-270) vs. Arizona, 12/29/02 (32-259) vs. Seattle, 12/19/99 (33-260) (OT) vs. Houston, 10/18/92 (22-170) vs. Cincinnati, 9/21/97 (29-222)
9.52 9.00 8.44 8.09 7.88 7.73 7.66 7.63	vs. Chicago, 11/23/03 (21-200) at San Diego, 12/28/08 (10-90) vs. Kansas City, 12/7/03 (32-270) vs. Arizona, 12/29/02 (32-259) vs. Seattle, 12/19/99 (33-260) (0T) vs. Houston, 10/18/92 (22-170) vs. Cincinnati, 9/21/97 (29-222) at N.Y. Giants, 11/5/72 (24-183)
9.52 9.00 8.44 8.09 7.88 7.73 7.66	vs. Chicago, 11/23/03 (21-200) at San Diego, 12/28/08 (10-90) vs. Kansas City, 12/7/03 (32-270) vs. Arizona, 12/29/02 (32-259) vs. Seattle, 12/19/99 (33-260) (OT) vs. Houston, 10/18/92 (22-170) vs. Cincinnati, 9/21/97 (29-222)

TEAM RECORDS - RUSHING / PASSING

MOST RUSHING TOUCHDOWNS Season 26 25 21 2005 2002 2000 20 2003 1996 1985 1974 1994 19 1990 <u>Game</u> vs. Kansas City, 12/7/03 4 Seven times (last: vs. San Francisco, 12/23/00) FEWEST YARDS RUSHING Season 1,018 1,091

```
1982 (players' strike; nine-game season)
1961
1966
1960
1967
  1,173
1,195
1,265
1,265
1,298
1,311
1,470
1,500
                      1962
1964
1994
                       1992
                       1963
Game
                      at Oakland, 10/22/72
vs. Miami. 11/2/08
                     at Dallas, 12/10/61
at Washington, 10/12/92
vs. Pittsburgh, 11/9/09
at Buffalo, 9/15/62
           20
           26
27
                     vs New England, 11/4/84
vs Kansas Čity, 10/23/66
vs Oakland, 11/28/63
at L.A. Raiders, 9/8/91
at Houston, 12/2/62
```

```
Most Pass Attempts
 Season
626
620
617
594
581
569
568
559 1
558 2
554 2
                  1994
2008
1985
1995
1988
                  2000
1961
                  1962
2009
                  2002, 1999
50

Game

59

58
                 at Green Bay, 10/10/93
vs. San Diego, 11/19/00
vs. Kansas City, 1/3/10
           56
                  at L.A. Raiders, 12/26/82
at Boston, 9/21/62
                 at Buffalo, 9/15/62
vs. Atlanta, 10/31/04
                   at Houston, 12/20/64
                  at Baltimore, 9/30/02
                  at N.Y. Titans, 9/24/61
```

vs. Houston, 11/6/60 MOST COMPLETIONS

Game			
36	vs. San Diego, 9/14/08		
	vs. San Diego, 11/19/00		
	vs. San Diego, 9/4/94		
35	vs. New England, 10/11/09		
	at Baltimore, 9/30/02		
	at Houston, 12/20/64		
34	vs. Oakland, 11/11/02		
33	at San Diego, 12/28/08		
	at Green Bay, 10/10/93		
32	vs. Kansas City, 1/3/10		
	vs. Kansas City, 12/7/08		
	at Detroit, 11/4/07		
	vs. San Diego, 10/6/96		
	vs. Kansas Čitv. 11/18/74		

HIGHEST COMPLETION PERCENTAGE

	OIIII EETION T ENGENMAE
Season	
.648	2002 (359-554)
.633	2007 (326-515)
.633	1993 (350-553)
.623	2008 (386-620)
.622	2000 (354-569)
.620	1994 (388-626)
.611	2009 (341-558)
.611	2001 (312-511)
.610	1996 (327-536)
.600	2005 (279-465)
Game (m	in. 10 attempts)
.917	at L.A. Raiders, 11/2/86 (11-12)
.875	vs. San Diego, 9/27/81 (21-24)
.870	vs. Kansas Čity, 12/10/78 (20-23)
.824	at Indianapolis, 12/21/03 (14-17)
.808	at Tennessee, 12/25/04 (21-26)
.800	vs. Kansas City, 12/7/08 (32-40)
.783	at New England, 10/27/02 (18-23)
	vs. San Diego, 9/4/94 (36-46)
	vs. Minnesota, 11/18/84 (18-23)
.780	vs. San Diego. 10/6/96 (32-41)

MOST YARDS PASSING (NET YARDS)

		1001110 (112	
Seaso			
4,47			
4,24			
4,04			
4,01°			
3,82			
3,76			
3,69			
	4 198		
3,64			
Game			
49		Atlanta, 1	
45			ity, 11/18/74
44			o, 11/19/00
44		Cleveland,	
43		Oakland,	
42			ity, 1/3/10
39		Buffalo, 9/ Dakland, 1	
38		Seattle, 12	
38		San Dieg	
00	т ∨о.	oun Dicy	0, 5/1/02

FEWEST YARDS PASSING (NET YARDS)

ne-game season)

TEAM RECORDS — PASSING			
FEWEST Y	ARDS PASSING (NET YARDS), CONT.	7.34	1993 (553-4,061)
Game	10.11 1.040/07	7.33 7.31	2008 (620-4,545) 1987 (530-3,874)
-53 -7	at Oakland, 9/10/67 at Houston, 9/3/66		Average Gain Per Completion
1	at Pittsburgh, 9/4/83	_	AVERAGE CIAIN FER COMPLETION
6	vs. N.Y. Jets, 11/15/64	Season 15.79	1968 (179-2,826)
8	vs. Oakland, 9/3/78 vs. San Diego, 11/30/75 (OT)	14.94	1976 (168-2,510)
18	at N.Y. Jets, 12/3/67	14.77	1969 (192-2,835)
20	at Houston, 11/14/65	14.60 14.46	1967 (150-2,190) 1974 (184-2,660)
30 33	at Philadelphia, 9/20/92 vs. San Diego, 10/7/79	14.43	1972 (201-2,900)
	•	14.18	1963 (217-3,076)
	ICHDOWN PASSES THROWN	14.16	1966 (166-2,351) 1977 (163-2,265)
Season 32	1998	13.81	1981 (289-3,992)
28	2000	FEWEST T	IMES DENVER PASSER SACKED
27	2004	Season	
	1997 1995	12	2008
	1993	15	2004
	1981	22 23	1971 2005
26	2001 1996	24	1982 (players' strike; nine-game season)
25	2008		1965
Game		25	2003 1998
5	vs. San Diego, 11/19/00	26	1995
	vs. Minnesota, 11/18/84 vs. Buffalo, 10/28/62	27	1973
4	24 times (last: vs. San Diego, 9/14/08)	Most Tim	IES DENVER PASSER SACKED
Most Inti	ERCEPTIONS THROWN	Season	
Season		63	1963
45	1961	61	1981 1964
40 35	1962	58	1967
34	1960 1975	55	1994
32	1964	52	1983 1992
30	1966	51	1969
29	1965 1992	50	1977
	1963	48	1978 1976
28	1970	Game	1070
Game 8	at Houston, 12/2/62	11	vs. Oakland, 11/5/67
6	vs. San Diego, 9/21/80	10	vs. Buffalo, 12/13/64 at Oakland, 10/31/76
	vs. San Diego, 11/30/75 (OT)	10	at Oakland, 12/8/75
	at San Diego, 9/24/72 at Houston, 11/26/61	9	at Chicago, 10/2/83
	vs. Buffalo, 11/19/61	8	vs. Oakland, 10/30/77; vs. Kansas City, 10/1/72;
-	at Green Bay (at Milwaukee), 9/26/71		vs. Boston, 10/4/64
5	16 times (last: vs. N.Y. Jets, 10/3/99)		rdage Lost on Sacks
BEST INTE	rception Avoidance Percentage	Season 590	1963
Season	0005 (7.465)	520	1964
.015 .018	2005 (7-465) 1993 (10-553)	508	1967
.021	1994 (13-626)	469	1968
.021	2000 (12-569)	461 439	1981 1983
.021 .023	1997 (11-513) 2009 (13-558)	402	1977
.023	1995 (14-594)	382	1992
.026	1991 (12-459)	359	1994 1975
.029 .029	1998 (14-491) 2008 (18-620)	Game	· - · -
	· · ·	95	vs. Oakland, 11/5/67
	IVERAGE GAIN PER ATTEMPT	84 78	vs. Buffalo, 12/13/64 vs. Kansas City, 12/14/68
<u>Season</u> 8.23	1981 (485-3,992)		vs. Boston, 9/29/63
8.09	1974 (329-2,660)	77	at Boston, 9/21/62
7.85	2004 (521-4,089)	74 72	at Oakland, 12/8/75 at L.A. Raiders, 12/26/82
7.85	2000 (569-4,464)	71	at Chicago, 10/2/83
7.76 7.55	1998 (491-3,808) 1972 (384-2,900)	67	vs. L.A. Raiders, 10/18/93
7.47	2002 (554-4,139)	63	vs. Kansas City, 10/1/72

517

516

2001 67

1960

1990

1961

66 2000

519

TEAM RECORDS - FIRST DOWNS / PUNTING

Most First Downs Season 383 357 354 351 347 346 344 2000 2002 2008 2004 1998 1994 1995 340 339 338 1997 1985 1988 <u>Game</u> vs. San Diego, 9/14/08 vs. San Diego, 11/19/00 vs. Kansas Čity, 11/18/74 at Cincinnati, 10/22/00 vs. Seattle, 12/27/98 vs. Seattle, 12/1/96 at San Diego, 11/29/87 vs. Houston, 10/6/85 vs. N.Y. Jets, 9/19/76 30 vs. Kansas City, 1/3/10 at Baltimore, 9/30/02 at Oakland, 12/24/95 vs. San Diego, 9/4/94 MOST FIRST DOWNS RUSHING

```
Season
145
138
         2005
         1997
   135
         1998
   134
         1996
   133
         2003
   132
         1987
   130
129
         1979
1978
   127
         2004
   126
         1990
Game
         at Chicago, 12/12/76
     19
         vs. San Diego, 11/30/75 (OT)
         vs. N.Y. Jets. 11/20/05
     17 at Seattle, 10/29/78 (OT)
     16 at Kansas City, 10/27/85
          vs. N.Y. Giants, 10/26/80
         at Kansas City, 9/24/78 (OT)
          at Boston, 9/24/65
     15 Five times (last: at New Orleans, 12/3/00)
```

MOST FIRST DOWNS PASSING

	7. 201110 1 1.001110
Season	
223	2008 2000
205	1995
202	1994
199 196	2002 1988
192	1985
187	2007 1993
186	2009, 1998
Game	
25	vs. Kansas City, 11/24/74
24	vs. San Diego, 12/3/00
23 22	at Houston, 12/20/64 vs. Oakland, 12/14/80
21	vs. Kansas City, 1/3/10
	vs. New England, 10/11/09
20	vs. Atlanta, 10/31/04 at San Diego, 12/28/08
	vs. San Diego, 9/14/08
	at Buffalo, 9/15/62

MOST FIRST DOWNS BY PENALTY Season 1994 1986 2004 41 40 39 38 36 2003 1983 2000 1988 35 34 1993 1985 1981 Game vs. Houston, 10/6/85 at Kansas City, 9/19/99 at Kansas City, 11/16/98 vs. L.A. Raiders, 9/7/86 vs. Green Bay, 10/29/07 (OT) vs. San Francisco, 12/23/00 at Kansas City, 11/16/97 vs. Houston, 9/7/64 5 21 times (last: vs. Oakland, 11/23/08) FEWEST FIRST DOWNS Season 170 171 1982 (players' strike; nine-game season) 1966 172 207 217 1967 1964 1971 1970 1968 219 223 230 1961 1977 1963 Game at Houston, 9/3/66 at Oakland, 9/10/67 at Philadelphia, 9/20/92 at Washington, 10/12/92 at Kansas City, 12/6/70 vs. Buffalo, 12/13/64 Six times (last: at Tampa Bay, 9/26/99) MOST PUNTS **Season** 105 96 1967 1984 1978 1968 1985 94 91 1977 89 87 1979 1983 1970 86 1986

```
1981
Game
         at Buffalo, 10/25/81
           vs. Cincinnati, 10/6/68
    at Oakland, 9/10/67
11 at Seattle, 11/30/92 (OT)
          vs. Seattle, 10/20/85 (OT)
    10
         Seven times (last: at Baltimore, 9/11/83)
FEWEST PUNTS
Season
          1982 (players' strike; nine-game season)
    45
46
          2008
    54
55
60
          1995
          2002
          2007
           1997
           1990
           1972
           1962
    62
         2000
```

NS

Same	TEAN	M RECORDS —	PUNTI	NG / RETURNS
## 1976 V. S. Buffalo, 12/21/08 V. S. Sur Diego, 11/16/03 at Minnesota 11/49/0 V. S. Dallas, 10/36/1 1	FEWEST PUNTS, CONT.			
v. S. Dilago, 11/16/03 at Minnesota 11/4/90 t. 21 times (last. vs. Kansas City, 12/7/08) Hiomest Purma Meranea Season 46.7 2 008 (46-2.150) 46.5 1999 (84-3.908) 46.2 1998 (67-3.097) 45.2 1966 (77-2.878) 44.5 1 1973 (69-3.114) 45.0 1982 (45-2.026) (player's strike; nine-game season) 44.9 1967 (105-4/13) 44.7 2001 (82-3.668) 44.4 1936 (8-3.017) 44.3 1983 (83-3.017) 44.3 1983 (83-3.017) 55.8 vs. San Diego, 12/27/87 56.1 1976 (84-2.945) 36.4 1978 (96-3.494) 37.3 1990 (80-2.313) 39.3 1986 (86-3.376) 39.3 1986 (86-3.376) 39.3 1986 (86-3.376) 39.3 1986 (86-3.376) 39.3 1987 (69-2.283) 39.9 1995 (69-2.283) 39.9 1995 (69-2.283) 39.9 1995 (69-2.283) 39.9 1995 (69-2.283) 39.9 1995 (69-2.283) 39.1 1997 (69-2.283) 39.1 1997 (69-2.283) 39.1 1998 (89-188) 39.2 1997 (69-2.283) 39.3 1998 (69-2.574) 37.3 1998 (69-2.576) 37.3 1994 (76-2.823) 38.3 1995 (74-2.012) 37.1 1994 (76-2.823) 38.3 1995 (74-2.012) 37.1 1994 (76-2.823) 38.3 1995 (74-2.012) 37.1 1994 (76-2.823) 38.3 1995 (74-2.012) 37.1 1994 (76-2.823) 38.3 1995 (74-2.012) 37.1 1994 (76-2.823) 38.3 1995 (74-2.012) 37.1 1994 (76-2.823) 38.3 1995 (74-2.012) 37.1 1994 (76-2.823) 38.3 1995 (74-2.012) 39.3 1996 (84-3.83) 39.3 1996 (84-3.83) 39.3 1996 (84-3.83) 39.3 1996 (84-3.83) 39.3 1996 (84-3.83) 39.3 1996 (84-3.83) 39.3 1996 (84-3.83) 39.3 1996 (84-3.83) 39.3 1996 (84-3.83) 39.3 1996 (84-3.83) 39.3 1996 (84-3.83) 39.3 1996 (84-3.83) 39.3 1996 (84-3.83) 39.3 1996 (84-3.83) 39.4 1996 (84-3.83) 39.5 1997 (84-3.83) 39.5 1997 (84-3.83) 39.5			51	
at Minnesota 11/4/90 vs. Dallas, 10/8/61 1 21 times (last: vs. Kansas City, 12/7/08) Hiosist Purmine Averance Season 46.7 2008 (46-2.150) 46.5 1998 (67-3.97) 46.1 1998 (67-3.97) 46.2 1998 (67-3.97) 47.2 10/16/74 48.1 1996 (77-2.87) 49.1 1992 (48-2.026) 49.1 1992 (48-2.026) 49.1 1992 (48-2.026) 49.1 1992 (48-2.026) 49.1 1993 (68-3.017) 40.1 1993 (68-3.017) 40.1 1993 (68-3.017) 40.1 1993 (68-3.017) 40.1 1993 (68-3.017) 40.1 1994 (68-2.012) 40.1 1994 (68-2.012) 40.1 1995 (68-2.012) 40.1 1995 (68-2.012) 40.1 1995 (68-2.012) 40.1 1995 (68-2.012) 40.1 1995 (68-2.012) 40.1 1995 (68-2.012) 40.1 1995 (68-2.012) 40.1 1995 (68-2.013) 40.1 1995 (68-2.012) 40.1 19			40	1976
1 21 times (last: vs. Kansas City, 12/7/08)	at Minnesota 11/4/9			1987
Research Purtine Average Season		ansas City, 12/7/08)	Game	1986
## A5. 1 999 (84-9.908) ## 46. 5 1 998 (84-9.908) ## 46. 5 1 998 (87-9.878) ## 45. 1 1973 (69-9.3114) ## 45. 1 1973 (69-9.3114) ## 45. 1 1973 (69-9.3114) ## 45. 1 1973 (69-9.3114) ## 45. 1 1973 (69-9.3114) ## 47 2001 (82-3688) ## 49. 1 1967 (105-4713) ## 47 2001 (82-3688) ## 44. 1 1993 (68-3.017) ## 43. 1 1963 (81-3.595 ## 44. 4 1 1993 (68-3.017) ## 43. 1 1963 (81-3.595 ## 55.8 w. S. an Diego, 127(8)90 (5-279) ## 55.0 at New England, 107(7)91 (6-275) ## 55.8 w. S. an Diego, 127(8)90 (5-279) ## 55.3 w. S. an Diego, 127(8)90 (5-279) ## 55.3 w. S. an Diego, 127(8)90 (5-279) ## 55.3 w. S. an Diego, 127(8)90 (5-279) ## 55.3 w. S. an Diego, 127(8)90 (5-279) ## 55.3 w. S. an Diego, 107(8)93 (4-217) ## 7 1976 (84-2.945) ## 1978 (84-2.945) ## 1978 (84-2.945) ## 1978 (84-2.945) ## 1979 (84-2.945) ## 1979 (84-2.945) ## 1979 (84-2.945) ## 1979 (84-2.945) ## 1979 (84-2.945) ## 1979 (84-2.945) ## 1979 (84-2.945) ## 1979 (84-2.945) ## 1979 (84-2.945) ## 1979 (84-2.945) ## 1979 (84-2.945) ## 1979 (84-2.945) ## 1979 (84-2.945) ## 1979 (84-2.945) ##	HIGHEST PUNTING AVERAGE		8	
46.2 1998 (67-308) 46.2 1966 (77-2878) 45.1 1973 (69-3114) 45.1 1973 (69-3114) 45.1 1973 (69-3114) 45.1 1973 (69-3114) 45.1 1973 (69-3114) 45.1 1973 (69-3114) 45.1 1973 (69-3114) 45.1 1973 (69-3114) 45.1 1973 (69-3114) 45.1 1973 (69-3114) 45.1 1973 (69-3114) 45.1 1973 (69-3114) 46.1 1982 (45-2,026) (players strike nine-game season) 44.9 1967 (108-4,713) 44.7 2001 (82-2,668) 44.4 1938 (68-3,017) 44.3 1963 (81-3,595 Game (min. A gunts) 57.2 vs. L.A. Raiders. 9/26/88 (5-286) (OT) 56.6 vs. Seattle, 1172/4/84 (5-283) 55.8 vs. San Diego, 1276/90 (5-279) 55.0 at New England, 1077/91 (5-275) 54.4 at Oakland, 9/20/98 (5-272) 54.3 at Afzona, 9/230/1 (4-217) vs. Minnesota, 10/31/99 (4-217) 53.8 vs. San Diego, 10/22/67 (8-430) 53.5 vs. N.Y. Jets, 117/763 (6-321) Lowest Punting Average Season 35.1 1976 (84-2,945) 36.4 1978 (96-3,494) 37.3 1996 (70-2,610) 39.0 2002 (55-2,145) 39.2 1977 (91-3,563) 39.3 1998 (89-3,376) 39.3 1998 (89-3,376) 39.9 1975 (63-2,515) HIGHEST NET PUNTING AVERAGE (Since 1976) Season 38.5 1990 (60-2,313) 38.1 1997 (60-2,283) 38.0 2005 (73-2,771) 37.7 1992 (85-3,203) 37.6 1998 (67-2,516) 38.1 1997 (60-2,283) 38.1 1997 (60-2,283) 38.1 1997 (60-2,283) 38.1 1997 (60-2,283) 38.1 1997 (60-2,283) 38.1 1997 (60-2,283) 38.1 1997 (60-2,283) 38.1 1997 (60-2,283) 38.1 1997 (60-2,283) 38.1 1997 (60-2,283) 38.1 1997 (60-2,283) 38.1 1997 (60-2,283) 38.1 1997 (60-2,283) 38.1 1997 (60-2,283) 38.1 1997 (60-2,283) 38.1 1997 (80-3,2771) 37.7 1992 (85-3,203) 37.6 1998 (67-3,771) 37.7 1992 (85-3,203) 37.6 1998 (67-3,771) 37.7 1992 (85-3,203) 37.8 1998 (47-1,699) (players strike, nine-game season) 38.5 1990 (60-2,313) 38.1 1997 (60-2,283) 38.1 1997 (60-2,283) 38.1 1997 (60-2,283) 38.1 1997 (60-2,283) 38.1 1997 (60-2,283) 38.1 1997 (60-2,283) 38.1 1997 (60-2,283) 38.1 1997 (60-2,283) 38.1 1997 (60-2,283) 38.1 1997 (60-2,283) 38.1 1997 (60-2,283) 38.1 1997 (60-2,283) 38.1 1997 (60-2,283) 38.1 1997 (60-2,283) 38.1 1997 (60-2,283) 38.1 1997 (60-2,283) 38.1 1997 (60-2,283) 38.1 1997 (60-2,283) 38.1 1997 (60-2,283) 38.1 1997 (6				
45.1 1966 (77-2,878) 45.1 1973 (69-3,114) 45.0 1982 (45-2,026) (players' strike; nine-game season) 44.9 1967 (105-4,713) 44.7 2001 (82-3,668) 44.4 1993 (68-3,017) 45.6 1973 (89-3,107) 56.6 vs. Seattle, 11/2,484 (5-283) 55.8 vs. San Diego, 10/27/87 (5-275) 54.4 at Oakland, 9/20/98 (5-272) 54.3 at Artzona, 19/23/01 (4-217) 53.8 vs. San Diego, 10/22/87 (8-430) 53.5 vs. N. Y. Jets, 11/17/63 (6-321) 57.2 Lowest Puttine Average Season 35.1 1976 (84-2,945) 36.4 1978 (96-3,494) 37.3 1960 (70-2,610) 39.0 2002 (55-2,145) 39.2 1977 (91-3,563) 39.3 1986 (86-3,376) 39.4 1961 (80-3,149) 39.6 2000 (62-2,455) 39.9 1975 (63-2,515) 110xHost Net Puttine Average (Since 1976) Season 35.5 1997 (60-2,283) 38.5 1999 (60-2,283) 38.1 1997 (60-2,283) 38.1 1997 (60-2,283) 38.1 1999 (60-2,283) 38.3 1999 (60-2,283) 38.1 1999 (60-2,283) 38.1 1997 (60-2,283) 38.1 1999 (60-2,283) 38.1 1999 (60-2,283) 38.1 1999 (60-2,283) 38.1 1999 (60-2,283) 38.1 1999 (60-2,283) 38.1 1999 (60-2,283) 38.1 1999 (60-2,283) 38.1 1999 (60-2,283) 38.1 1999 (60-2,283) 38.1 1999 (60-2,283) 38.1 1999 (60-2,283) 38.1 1999 (60-2,283) 38.1 1997 (60-2,283) 38.1 1999 (60-2,283) 38.1 1999 (60-2,283) 38.1 1999 (60-2,283) 38.1 1999 (60-2,283) 38.1 1999 (60-2,283) 38.1 1999 (60-2,283) 38.1 1999 (60-2,283) 38.1 1999 (60-2,283) 38.1 1999 (60-2,283) 38.1 1999 (60-2,283) 38.1 1999 (60-2,283) 38.1 1999 (60-2,283) 38.1 1999 (60-2,283) 38.2 1878 (18	46.5 1999 (84-3,908)			at Kansas Citv. 10/6/74
45.1 1973 (69-3,114) 45.0 1982 (45-2,026)	46.2 1998 (67-3,097) 45.2 1966 (77-2.878)		7	Eight times (last: vs. Miami, 12/12/04)
(player's trike; nine-game season) 44.9 1967 (105-4,713) 44.7 2001 (82-3,668) 44.4 193) (368-3,017) 44.3 1963 (81-3,595) 6ame min. 4 punts) 57.2 vs. L.A. Raiders, 9/26/88 (5-286) (OT) 56.6 vs. Seattle, 11/24/84 (5-283) 55.8 vs. San Diego, 121/6/90 (5-279) 55.0 at New England, 10/27/91 (5-275) 54.4 at Oakland, 10/20/98 (5-272) 54.3 at Arizona, 9/23/01 (4-217) 54.2 at Oakland, 10/10/39 (5-271) 53.8 vs. San Diego, 10/22/67 (8-430) 53.5 vs. N.Y. Jets, 11/17/63 (6-321) Lowest Puntina Average 55.1 1976 (84-2,945) 39.0 2002 (55-2,145) 39.2 1977 (91-3,563) 39.3 1986 (86-3,376) 39.4 1961 (80-3,149) 39.5 2000 (62-2,455) 39.9 1975 (63-2,515) 1999 (60-2,313) 31.1 1997 (60-2,233) 32.1 1998 (86-3,376) 33.1 1999 (60-2,213) 33.1 1999 (60-2,213) 33.1 1999 (60-2,213) 33.1 1999 (60-2,213) 33.1 1999 (60-2,213) 33.1 1999 (60-2,213) 33.1 1999 (60-2,213) 33.1 1999 (60-2,213) 33.1 1999 (60-2,233) 37.6 1998 (87-2,771) 37.7 1998 (88-2,771) 37.8 2008 (46-1,740) 37.8 1982 (45-1,689) (players strike; nine-game season) 37.7 1998 (85-2,203) 37.6 1998 (87-2,516) 37.8 1982 (45-1,689) (players strike; nine-game season) 37.7 1998 (85-2,203) 37.6 1998 (86-3,376) 38.9 2005 (73-2,771) 37.1 1994 (76-2,823) 6ame min. 4 punts) 52.8 vs. San Diego, 11/11/01 (6-314) 52.3 vs. San Diego, 11/	45.1 1973 (69-3,114)		Most Pur	NT RETURN YARDS
#447 2001 82-3 6889 / 444 193 (68-3 017) #44.3	(players' strike; nine	-game season)	Season	1077
44.4 1993 (81-3,595 Game (min. 4 punts) 57.2 vs. L. A. Raiders, 9/26/88 (5-286) (OT) 56.6 vs. Seattle, 11/24/84 (5-283) 55.8 vs. San Diego, 12/16/90 (5-279) 55.0 at New England, 10/27/91 (5-275) 54.4 at Oakland, 9/20/98 (5-272) 54.3 at Arizona, 9/23/01 (4-217) vs. Minnesota, 10/31/99 (4-217) vs. Minnesota, 10/31/99 (4-271) 53.8 vs. San Diego, 10/22/67 (8-430) 55.5 vs. NY. Jets, 11/17/63 (6-321) Lowest Puntine Average Season 35.1 1976 (84-2,945) 35.1 1976 (84-2,945) 35.3 1 1976 (84-2,945) 35.3 1 1976 (84-2,945) 35.3 1 1976 (84-2,945) 35.3 1 1976 (84-2,945) 35.3 1 1976 (84-2,945) 35.4 1978 (99-3,494) 37.3 1980 (70-2,610) 39.9 1989 (80-3,376) 39.9 1989 (80-3,376) 39.9 1989 (80-3,376) 39.9 1989 (80-3,376) 39.9 1989 (80-3,376) 39.9 1989 (80-3,376) 39.9 1989 (80-3,376) 39.9 1989 (80-2,515) Highest Net Puntine Average (Since 1976) Season 38.5 1990 (60-2,313) 38.1 1997 (60-2,283) 38.1 1997 (60-2,283) 38.0 2005 (73-2,771) 37.9 1988 (86-2,574) 37.8 1982 (45-1,699) (players' strike; nine-game season) 37.6 1992 (85-3,203) 37.7 1992 (85-3,203) 37.8 1982 (46-1,740) 37.8 1982 (47-1,740) 37.8 1982 (47-1,740) 37.9 1998 (67-2,516) 37.3 1995 (54-2,012) 37.1 1994 (76-2,823) 48.8 vs. L.A. Raiders, 9/26/88 (5-264) (OT) 52.3 vs. San Diego, 11/11/01 (6-314) 52.3 vs. S	44.9 1967 (105-4,713) 44.7 2001 (82-3,668)			
Same (min. 4 punts) 57.2 vs. L.A. Raiders, 9/26/88 (5-286) (OT) 56.6 vs. Seattle, 11/24/84 (5-283) 55.8 vs. San Diego, 12/16/90 (5-279) 55.0 at New England, 10/27/91 (5-275) 54.4 at Oakland, 9/20/98 (5-272) 54.3 at Arizona, 9/23/01 (4-217) vs. Minnesota, 10/31/99 (4-217) 54.2 at Oakland, 10/10/99 (5-271) 53.8 vs. San Diego, 10/22/67 (8-430) 53.5 vs. N.Y. Jets, 11/17/63 (6-321) 150 vs. San Diego, 10/22/67 (8-430) 53.5 vs. N.Y. Jets, 11/17/63 (6-321) 128 vs. San Diego, 12/27/88 128 vs. San Prancisco, 9/19/82 128 vs. San Prancisco, 9/19/82 128 vs. San Diego, 12/27/87 150 vs. San Diego, 12/27/88 128 vs. San Diego, 12/27/87 150 vs. San Diego, 12/27/88 128 vs. San Diego, 12/27/87 150 vs. San Diego, 12/27/88 128 vs. San Diego, 12/27/87 128 vs. San Diego, 12/27/87 128 vs. San Diego, 12/27/87 128 vs. San Diego, 12/27/88 128 vs. San Diego, 12/27/88 128 vs. San Diego, 12/27/87 128 vs. San Diego, 12/27/87 128 vs. San Diego, 12/27/87 128 vs. San Diego, 12/27/88 128 vs. San Diego, 12/27/87 128 vs. San Diego, 12/27/87 129 vs. San Diego, 12/27/87	44.4 1993 (68-3,017)			
57.2 vs. LA Raiders, 9/26/88 (5-286) (0T) 56.6 vs. Seattle, 11/24/84 (5-283) 55.8 vs. Sant Diego, 12/16/90 (5-279) 55.0 at New England, 10/27/91 (5-275) 54.4 at Oakland, 9/20/98 (5-272) 54.3 at Arizona, 9/23/01 (4-217) vs. Minnesota, 10/31/99 (4-217) 53.8 vs. San Diego, 10/22/67 (8-430) 53.5 vs. N.Y. Jets, 11/17/63 (6-321) Lowest Puntine Average Season 35.1 1976 (84-2,945) 36.4 1978 (96-3,494) 37.3 1996 (70-2,610) 39.0 2002 (55-2,145) 39.2 1977 (91-3,563) 39.3 1986 (86-3,376) 39.3 1986 (86-3,376) 39.4 1961 (80-3,149) 39.5 2000 (62-2,455) 39.9 1999 (80-3,188) 39.9 1999 (80-3,189) 39.1 1997 (60-2,285) 39.9 1999 (80-2,255) HIGHEST NET PUNTING Average (Since 1976) Season 38.5 1 1990 (60-2,213) 38.1 1997 (60-2,283) 38.0 2005 (73-2,771) 37.7 1993 (85-2,574) 37.8 2 1098 (67-2,516) 37.3 1995 (64-1,740) 37.7 1992 (85-3,2574) 37.8 1998 (67-2,516) 37.3 1995 (64-1,740) 37.7 1992 (85-3,2574) 37.8 1998 (67-2,516) 37.3 1995 (54-2,012) 37.1 1994 (76-2,823) 38.1 1997 (80-2,283) 38.1 1997 (60-2,283) 38.1 1998 (60-2,313) 38.1 1997 (60-2,283) 38.1 1990 (60-2,313) 38.1 1990 (60-2,313) 38.1 1990 (60-2,313) 38.1 1990 (60-2,313) 38.1 1990 (60-2,313) 38.1 1990 (60-2,313) 38.1 1990 (60-2,313) 38.1 1990 (60-2,313) 39.1 1990 (60-2,3	,		556	1970
\$55.8 vs. San Diego, 12/16/90 (5-279) \$55.0 at New England, 10/27/91 (5-275) \$54.4 at Oakland, 9/20/98 (5-272) \$54.3 at Arizona, 9/23/01 (4-217) vs. Minnesota, 10/31/99 (4-217) \$53.8 vs. San Diego, 10/22/67 (8-430) \$53.5 vs. N.Y. Jets, 11/17/63 (6-321) Lowest Punting Average Season \$5.1 1976 (84-2,945) \$36.4 1978 (96-3,494) \$37.3 1960 (70-2,610) \$39.0 2002 (55-2,145) \$39.0 2002 (55-2,145) \$39.1 1977 (91-3,563) \$39.1 1976 (88-3,376) \$39.1 1976 (80-3,374) \$39.1 1977 (91-3,563) \$39.1 1977 (91-3,563) \$39.1 1978 (86-3,376) \$39.1 1979 (80-2,2455) \$39.9 1998 (80-3,188) \$39.1 1997 (60-2,283) \$39.1 1998 (80-3,188) \$39.1 1997 (60-2,283) \$39.1 1998 (80-2,313) \$38.5 1990 (60-2,313) \$38.5 1990 (60-2,313) \$38.1 1997 (60-2,283) \$38.1 1997 (60-2,283) \$38.1 1997 (60-2,283) \$38.1 1997 (60-2,283) \$38.1 1997 (60-2,283) \$38.1 1997 (60-2,283) \$38.1 1997 (60-2,283) \$38.1 1998 (86-2,574) \$37.8 2008 (46-1,740) \$37.8 1998 (87-2,516) \$37.3 1998 (87-2,516) \$37.3 1998 (87-2,516) \$37.3 1998 (87-2,516) \$37.3 1998 (87-2,516) \$37.3 1998 (87-2,516) \$37.3 1998 (87-2,516) \$37.3 1998 (87-2,516) \$37.3 1998 (87-2,516) \$37.3 1998 (87-2,516) \$37.3 1998 (87-2,516) \$37.3 1999 (57-2,516) \$37.3 1999 (57-2,516) \$37.3 1999 (57-2,516) \$37.3 1995 (54-2,012) \$37.1 1994 (76-2,823) \$4 1976 \$47.1 1975 \$474 1974 \$470 1975 \$6ame 188 vs. Carolina, 11/9/97 188 vs. San Diego, 12/27/88 128 vs. San Diego, 10/14/05 131 vs. N.Y. Jets, 11/17/66 14 Houston, 11/14/65 132 vs. San Diego, 11/14/16/65 133 vs. N.Y. Jets, 11/17/66 145 vs. L.A. Raiders, 9/26/68 152 vs. San Diego, 11/11/01 (6-314) 153 vs. N.Y. Jets, 11/17/64 168 vs. Carolina, 11/9/97 155 vs. Raiders, 9/26/76 124 vs. San Diego, 11/11/01 (6-314) 135 vs. N.Y. Jets, 11/17/64 1470 1975 150 vs. San Diego, 11/11/01 (6-314) 137 vs. N.Y. Jets, 11/12/584 (6-2564) 14.5 1982 (21-305) 152 ps. Vs. Vs. Vs. Vs.	57.2 vs. L.A. Raiders, 9/2		555 552	
3.0. dl twee Highalu, 19/20/98 (5-272) 54.4 at Oakland, 9/20/98 (5-272) 54.3 at Arizona, 9/23/01 (4-217) 52.8 vs. San Diego, 10/10/99 (5-271) 53.8 vs. San Diego, 10/22/67 (8-430) 53.5 vs. N.Y. Jets, 11/17/63 (6-321) Lowest Punting Average Season 35.1 1976 (84-2,945) 36.4 1978 (96-3,494) 37.3 1960 (70-2,610) 39.9 1977 (91-3,563) 39.2 1977 (91-3,563) 39.3 1986 (86-3,376) 39.4 1961 (80-3,149) 39.6 2000 (62-2,455) 39.9 1989 (80-3,188) 39.9 1975 (63-2,515) Highest Net Punting Average (Since 1976) Season 38.5 1990 (60-2,313) 38.1 1997 (60-2,283) 38.1 1997 (60-2,283) 38.1 1997 (60-2,283) 38.2 1997 (91-2,516) 38.8 1982 (45-1,699) (players' strike; nine-game season) 37.7 1992 (85-3,203) 37.8 1982 (45-1,699) (players' strike; nine-game season) 37.7 1992 (85-3,203) 37.8 1998 (67-2,516) 37.3 1995 (54-2,012) 37.1 1994 (76-2,823) Game (min. 4 punts) 52.8 vs. L.A. Raiders, 9/26/88 (5-264) (OT) 52.3 vs. San Diego, 11/11/01 (6-314) 52.3 vs. La Raiders, 9/26/88 (5-264) (OT) 52.3 vs. San Diego, 11/11/01 (6-314) 52.8 vs. La Raiders, 9/26/88 (5-264) (OT) 52.3 vs. San Diego, 11/11/01 (6-314) 52.8 vs. La Raiders, 9/26/88 (5-264) (OT) 52.8 vs. La Raiders, 9/26/88 (5-264) (OT) 52.9 vs. San Diego, 11/11/01 (6-314) 52.8 vs. La Raiders, 9/26/86 (5-264) (OT) 52.9 vs. San Diego, 11/11/01 (6-314) 52.8 vs. La Raiders, 9/26/86 (5-264) (OT) 52.9 vs. San Diego, 11/11/01 (6-314) 52.8 vs. La Raiders, 9/26/88 (5-264) (OT) 52.9 vs. San Diego, 11/11/01 (6-314) 52.8 vs. Carolina, 11/9/97 vs. Cieveland, 9/26/76 1 24 times (last: 2009) 6ame 2 vs. Carolina, 11/9/97 vs. Cieveland, 9/26/76 1 24 times (last: 2009) 6ame 2 vs. Carolina, 11/9/97 vs. Cieveland, 9/26/76 1 24 times (last: 2009) 6ame 2 vs. Carolina, 11/9/97 vs. Cieveland, 9/26/76 1 24 times (last: 2009) 6ame 2 vs. Carolina, 11/9/97 vs. Cieveland, 9/26/76 1 24 times (last: 2009) 6ame 2 vs. Carolina, 11/9/97 vs. Cieveland, 9/26/76 1 24 times (last: 2009) 6ame 2 vs. Carolina, 11/9/97 vs. Cieveland, 9/26/76 1 24 times (last: 2009) 6ame 7 times (last: 2009) 6ame 7 times (last: 2009) 6ame 7 times (55.8 vs. San Diego, 12/16	6/90 (5-279)	486	
Season 35.1 1976 (84-2.945) 39.2 1977 (91-3.563) 39.3 1986 (86-3.376) 39.9 1975 (63-2.515) HIGHEST NET PUNTING AVERAGE (SINCE 1976) Season 38.5 1990 (60-2.313) 38.1 1997 (60-2.283) 38.1 1997 (60-2.283) 38.1 1998 (86-3.2771) 37.9 1988 (86-3.771) 37.9 1988 (86-2.574) 37.8 1982 (45-1.699) (players' strike; nine-game season) 37.7 1992 (85-3.203) 37.6 1998 (67-2.516) 37.3 1996 (67-2.516) 37.3 1996 (67-2.516) 38.5 1997 (81-7.40) 38.6 2008 (96-1.740) 38.7 1992 (85-3.203) 37.8 1982 (45-1.699) (players' strike; nine-game season) 37.7 1992 (85-3.203) 37.8 1988 (86-2.574) 37.8 1982 (45-1.699) (players' strike; nine-game season) 37.7 1992 (85-3.203) 37.8 1998 (87-2.516) 37.3 1996 (67-2.516) 38.0 00000000000000000000000000000000000	55.0 at New England, 10/5 54.4 at Oakland, 9/20/98	27/91 (5-275) (5-272)		
54.2 at Oakland, 10/10/99 (5-271) 53.8 vs. San Diego, 10/22/67 (8-430) 53.5 vs. S. N.Y. Jets, 11/17/63 (6-321) Lowest Punting Average Season 35.1 1976 (84-2,945) 36.4 1978 (96-3,494) 37.3 1960 (70-2,610) 39.0 2002 (55-2,145) 39.2 1977 (91-3,563) 39.3 1986 (86-3,376) 39.4 1961 (80-3,149) 39.6 2000 (62-2,455) 39.9 1989 (80-3,188) 39.9 1989 (80-3,188) 39.9 1975 (63-2,515) Highest Net Punting Average (Since 1976) Season 38.5 1990 (60-2,313) 38.1 1997 (60-2,283) 38.1 1997 (60-2,283) 38.2 2005 (73-2,771) 38.1 1997 (80-2,283) 38.9 1988 (84-1,699) (players' strike; nine-game season) 37.7 1992 (85-3,203) 37.8 1982 (45-1,699) (players' strike; nine-game season) 37.7 1992 (85-3,203) 37.6 1998 (76-2,516) 37.3 1995 (54-2,012) 37.1 1994 (76-2,823) Came (min. 4 punts) 52.8 vs. L.A. Raiders, 9/26/88 (5-264) (0T) 52.3 vs. San Diego, 11/11/01 (6-314) 52.3 vs. San Francisco, 9/19/82 (6-290) 47.0 vs. Seattle, 11/25/84 (5-235) 46.9 vs. New England, 10/16/05 (7-328) 46.8 vs. Pittsburgh, 11/6/77 125 vs. San Diego, 12/16/90 (5-256) 48.3 vs. San Francisco, 9/19/82 at N.Y. Jets, 12/3/67 126 at N.Y. Jets, 12/3/67 125 vs. San Diego, 10/16/90 (5-26) 113 vs. N.Y. Jets, 11/2/63 120 vs. San Diego, 10/16/90 (5-256) 121 vs. San Diego, 10/16/90 (5-256) 122 vs. Carollina, 11/9/97 vs. Cleveland, 9/26/76 1 24 times (last: 2009) Game 2 vs. Carollina, 11/9/97 vs. Cleveland, 9/26/76 1 24 times (last: at San Diego, 10/19/09) KICKOFF RETURNS Most Kickoff Returns Most Kickoff Returns Most Kickoff Returns Season 78 1963	54.3 at Arizona, 9/23/01 (4-217)	Game 168	vs Carolina 11/9/97
128	54.2 at Oakland, 10/10/99	9 (5-271)	167	vs. Pittsburgh, 11/6/77
126		2/67 (8-430) 63 (6-321)		vs. San Francisco, 9/19/82
121 vs. St. Louis, 9/14/97 at Buffalo, 9/20/70		,		
36.4 1978 (96-3.494) 37.3 1960 (70-2.610) 39.0 2002 (55-2.145) 39.2 1977 (91-3.563) 39.3 1986 (86-3.376) 39.4 1961 (80-3.149) 39.6 2000 (62-2.455) 39.9 1975 (63-2.515) HIGHEST NET PUNTING AVERAGE (SINCE 1976) Season 38.1 1997 (60-2.283) 38.1 1997 (60-2.283) 38.1 1997 (60-2.283) 38.2 0005 (73-2.771) 37.9 1988 (88-2.574) 37.8 2008 (46-1.740) 37.8 1982 (45-1.699) (players' strike; nine-game season) 37.7 1992 (85-3.203) 37.6 1998 (70-2.516) 37.1 1994 (76-2.823) Game (min. 4 punts) 52.8 vs. LA. Raiders, 9/26/88 (5-264) (0T) 52.3 vs. San Diego, 11/11/01 (6-314) 48.3 vs. San Francisco, 9/1982 (6-290) 47.0 vs. Seattle, 11/25/84 (5-235) 46.9 vs. New England, 10/16/05 (7-328) 46.8 vs. S. Et. Louis, 9/14/97 (4-184) 46.0 vs. St. Louis, 9/14/97 (4-184)				vs. St. Louis, 9/14/97
37.3 1960 (70-2.610) 39.0 2002 (55-2.145) 39.2 1977 (91-3.563) 39.3 1986 (86-3.376) 39.4 1961 (80-3.149) 39.6 2000 (62-2.455) 39.9 1989 (80-3.188) 39.9 1989 (80-3.188) 39.9 1975 (63-2.515) HIGHEST NET PUNTING AVERAGE (SINCE 1976) Season 38.5 1990 (60-2.313) 38.1 1997 (60-2.283) 38.1 1997 (60-2.283) 38.0 2005 (73-2.771) 37.9 1988 (68-2.574) 37.8 1982 (45-1,699) (players' strike; nine-game season) 37.7 1992 (85-3.203) 37.6 1998 (67-2.516) 37.3 1995 (54-2.012) 37.1 1994 (76-2.823) Game (min. 4 punts) 52.8 vs. La. Raiders, 9/26/88 (5-264) (OT) 52.3 vs. San Diego, 11/11/01 (6-314) 52.3 at Houston, 12/4/77 (4-209) 51.2 vs. San Diego, 11/11/01 (6-314) 48.3 vs. San Francisco, 9/19/82 (6-290) 47.0 vs. Seattle, 11/25/84 (5-235) 46.8 vs. Sher Encisco, 9/19/82 (6-290) 47.0 vs. Seattle, 11/25/84 (5-235) 46.8 vs. Pittsburgh, 10/12/03 (6-281) 46.0 vs. St. Louis, 9/14/97 (4-184) 47.0 vs. Seattle, 11/25/84 (5-235) 46.8 vs. Pittsburgh, 10/12/03 (6-281) 46.0 vs. St. Louis, 9/14/97 (4-184) 47.0 vs. St. Louis, 9/14/97 (4-184) 48.0 vs. St. Pittsburgh, 10/16/05 (7-328) 49.0 vs. Carolina, 11/9/97 49.0 vs. Carolina, 11/9/97 49.0 vs. Carolina, 11/9/97 49.0 vs. Carolina, 11/9/97 49.0 vs. Carolina, 11/9/97 49.0 vs. Carolina, 11/9/97 49.0 vs. Carolina, 11/9/97			116	
39.3 1986 (86-3,376) 39.4 1961 (80-3,149) 39.6 2000 (62-2,455) 39.9 1989 (80-3,188) 39.9 1989 (80-3,188) 39.9 1975 (63-2,515) HIGHEST NET PUNTING AVERAGE (SINCE 1976) Season 38.5 1990 (60-2,313) 38.1 1997 (60-2,283) 38.0 2005 (73-2,771) 37.9 1988 (68-2,574) 37.8 1982 (45-1,699) (players' strike; nine-game season) 37.7 1992 (85-3,203) 37.6 1998 (67-2,516) 37.3 1995 (54-2,012) 37.1 1994 (76-2,823) Game (min. 4 punts) 52.3 at Houston, 12/4/77 (4-209) 51.2 vs. San Diego, 11/11/01 (6-314) 52.3 at Houston, 12/4/77 (4-209) 47.0 vs. Seattle, 11/25/84 (5-235) 46.8 vs. La Louis, 9/14/97 (4-184) 46.0 vs. St.	37.3 1960 (70-2.610)		113	vs. N.Y. Jets, 11/17/63
39.3 1986 (86-3,376) 39.4 1961 (80-3,149) 39.6 2000 (62-2,455) 39.9 1989 (80-3,188) 39.9 1989 (80-3,188) 39.9 1975 (63-2,515) HIGHEST NET PUNTING AVERAGE (SINCE 1976) Season 38.5 1990 (60-2,313) 38.1 1997 (60-2,283) 38.0 2005 (73-2,771) 37.9 1988 (68-2,574) 37.8 1982 (45-1,699) (players' strike; nine-game season) 37.7 1992 (85-3,203) 37.6 1998 (67-2,516) 37.3 1995 (54-2,012) 37.1 1994 (76-2,823) Game (min. 4 punts) 52.3 at Houston, 12/4/77 (4-209) 51.2 vs. San Diego, 11/11/01 (6-314) 52.3 at Houston, 12/4/77 (4-209) 47.0 vs. Seattle, 11/25/84 (5-235) 46.8 vs. La Louis, 9/14/97 (4-184) 46.0 vs. St.	39.2 1977 (91-3,563)			PUNT RETURN AVERAGE
39.9 1989 (80-3.188) 39.9 1975 (63-2,515) HIGHEST NET PUNTING AVERAGE (SINCE 1976) Season 38.5 1990 (60-2.313) 38.1 1997 (60-2.283) 38.0 2005 (73-2,771) 37.9 1988 (68-2,574) 37.8 2008 (46-1,740) 37.8 1982 (45-1,699) (players' strike; nine-game season) 37.7 1992 (85-3,203) 37.6 1998 (67-2,516) 37.3 1995 (54-2,012) 37.1 1994 (76-2,823) Game (min. 4 punts) 52.8 vs. La. Raiders, 9/26/88 (5-264) (OT) 52.3 vs. San Diego, 11/11/01 (6-314) 52.3 at Houston, 12/4/77 (4-209) 51.2 vs. Sant Diego, 12/16/90 (5-256) 48.3 vs. San Francisco, 9/19/82 (6-290) 47.0 vs. Seattle, 11/25/84 (5-235) 46.8 vs. Pittsburgh, 10/12/03 (6-281) 46.0 vs. St. Louis, 9/14/97 (4-184)				1982 (21-305)
Season 38.5 1990 (60-2,313) 12.5 1976 (51-640) 12.9 1963 (30-387) 12.5 1976 (51-640) 12.3 1977 (58-712) 12.3 1977 (58-712) 12.3 1977 (58-712) 12.3 1977 (58-712) 12.3 1977 (58-712) 12.3 1977 (58-712) 12.3 1977 (58-712) 12.3 1977 (58-712) 12.3 1977 (58-712) 12.3 1976 (37-450) 11.9 1996 (49-583) 11.5 1995 (31-358) 11.5 19	39.6 2000 (62-2,455)			(players' strike; nine-game season)
Season 38.5 1990 (60-2,313) 12.5 1976 (51-640) 12.9 1963 (30-387) 12.5 1976 (51-640) 12.3 1977 (58-712) 12.3 1977 (58-712) 12.3 1977 (58-712) 12.3 1977 (58-712) 12.3 1977 (58-712) 12.3 1977 (58-712) 12.3 1977 (58-712) 12.3 1977 (58-712) 12.3 1977 (58-712) 12.3 1976 (37-450) 11.9 1996 (49-583) 11.5 1995 (31-358) 11.5 19	39.9 1975 (63-2,515)		13.5	1967 (26-351)
38.5 1990 (60-2,313) 38.1 1997 (60-2,283) 38.0 2005 (73-2,771) 37.9 1988 (68-2,574) 37.8 2008 (46-1,740) 37.8 1982 (45-1,699) (players' strike; nine-game season) 37.7 1992 (85-3,203) 37.6 1998 (67-2,516) 37.3 1995 (54-2,012) 37.1 1994 (76-2,823) Game (min. 4 punts) 52.8 vs. LA. Raiders, 9/26/88 (5-264) (0T) 52.3 vs. San Diego, 11/11/01 (6-314) 52.3 vs. San Diego, 12/16/90 (5-256) 48.3 vs. San Francisco, 9/19/82 (6-290) 47.0 vs. Seattle, 11/25/84 (5-235) 46.9 vs. New England, 10/16/05 (7-328) 46.8 vs. Pittsburgh, 107/120/3 (6-281) 46.0 vs. St. Louis, 9/14/97 (4-184)		INCE 1976)		2001 (31-405) 1963 (30-387)
38.0 2005 (73-2,771) 37.9 1988 (68-2,574) 37.8 2008 (46-1,740) 37.8 1982 (45-1,699) (players' strike; nine-game season) 37.7 1992 (85-3,203) 37.6 1998 (67-2,516) 37.3 1995 (54-2,012) 37.1 1994 (76-2,823) Game (min. 4 punts) 52.8 vs. LA. Raiders, 9/26/88 (5-264) (OT) 52.3 vs. San Diego, 11/11/01 (6-314) 52.3 vs. San Diego, 12/16/90 (5-256) 48.3 vs. San Francisco, 9/19/82 (6-290) 47.0 vs. Seattle, 11/25/84 (5-235) 46.8 vs. Pittsburgh, 10/12/03 (6-281) 46.0 vs. St. Louis, 9/14/97 (4-184)			12.5	1976 (51-640)
37.9 1988 (68-2,574) 37.8 2008 (46-1,740) 37.8 1982 (45-1,699)	38.1 1997 (60-2,283)		12.2	1969 (37-450)
37.8 2008 (46-1,740) 37.8 1982 (45-1,699)	37.9 1988 (68-2,574)			
(players' strike; nine-game season) 37.7 1992 (85-3,203) 37.6 1998 (67-2,516) 37.3 1995 (54-2,012) 37.1 1994 (76-2,823) Game (min. 4 punts) 52.8 vs. LA. Raiders, 9/26/88 (5-264) (0T) 52.3 vs. San Diego, 11/11/01 (6-314) 52.3 vs. San Diego, 12/16/90 (5-256) 48.3 vs. San Francisco, 9/19/82 (6-290) 47.0 vs. Seattle, 11/25/84 (5-235) 46.9 vs. New England, 10/16/05 (7-328) 46.8 vs. Pittsburgh, 10/12/03 (6-281) 46.0 vs. St. Louis, 9/14/97 (4-184) 47.0 vs. St. Louis, 9/14/97 (4-184) 48.0 vs. St. Louis, 9/14/97 (4-184) 49.0 vs. St. Louis, 9/14/97 (4-184) 40.0 vs. St. Louis, 9/14/97 (4-184)			Most Pur	NT RETURN TOUCHDOWNS
37.6 1998 (67-2.516) 37.1 1994 (76-2.823) Game (min. 4 punts) 52.8 vs. L.A. Raiders, 9/26/88 (5-264) (0T) 52.3 vs. San Diego, 11/11/01 (6-314) 52.3 at Houston, 12/4/77 (4-209) 51.2 vs. San Diego, 12/16/90 (5-256) 48.3 vs. San Francisco, 9/19/82 (6-290) 47.0 vs. Seattle, 11/25/84 (5-235) 46.9 vs. Seattle, 11/25/84 (5-235) 46.9 vs. Settle, 11/25/84 (5-235) 46.8 vs. Pittsburgh, 10/12/03 (6-281) 46.0 vs. St. Louis, 9/14/97 (4-184)	(plavers' strike: nine	-game season)	Season	
37.1 1994 (76-2,823) Game (min. 4 punts) 52.8 vs. La. Raiders, 9/26/88 (5-264) (OT) 52.3 vs. San Diego, 11/11/01 (6-314) 52.3 at Houston, 12/4/77 (4-209) 51.2 vs. San Diego, 12/16/90 (5-256) 48.3 vs. San Francisco, 9/19/82 (6-290) 47.0 vs. Seattle, 11/25/84 (5-235) 46.9 vs. New England, 10/16/05 (7-328) 46.8 vs. Pittsburgh, 10/12/03 (6-281) 46.0 vs. St. Louis, 9/14/97 (4-184)	37.6 1998 (67-2,516)			
Game (min. 4 punts) In 15 tillies (last. 2009) 52.8 vs. La. Raiders, 9/26/88 (5-264) (OT) 52.3 vs. San Diego, 11/11/01 (6-314) 52.3 at Houston, 12/4/77 (4-209) 51.2 vs. San Diego, 12/16/90 (5-256) 48.3 vs. San Francisco, 9/19/82 (6-290) 47.0 vs. Seattle, 11/25/84 (5-235) 46.9 vs. Pittsburgh, 10/12/03 (6-281) 46.0 vs. St. Louis, 9/14/97 (4-184) 46.0 vs. St. Louis, 9/14/97 (4-184) 78 1963			2	2003, 1986, 1982
52.3 vs. San Diego, 17/11/01 (6-314) 52.3 at Houston, 12/4/77 (4-209) 51.2 vs. San Diego, 12/16/90 (5-256) 52.3 vs. San Diego, 12/16/90 (5-256) 52.3 vs. San Francisco, 9/19/82 (6-290) 52.4 vs. San Francisco, 9/19/82 (6-290) 52.5 vs. New England, 10/16/05 (7-328) 52.6 vs. New England, 10/16/05 (7-328) 52.6 vs. New England, 10/16/05 (7-328) 52.6 vs. New England, 10/16/05 (7-328) 52.6 vs. New England, 10/16/05 (7-328) 52.7 vs. Carolina, 11/19/97 52.8 vs. Cleveland, 9/26/76 52.8 vs. Cleveland, 9/26/76 52.9 vs. Scarolina, 11/19/97 52.9 vs. Cleveland, 9/26/76 52.9 vs. Scarolina, 11/19/97 52.9 vs. Cleveland, 9/26/76 52.9 vs. Scarolina, 11/19/97 52.9 vs. Cleveland, 9/26/76 52.9 vs. Cleveland, 9/26/76 52.9 vs. Scarolina, 11/19/97 52.9 vs. Cleveland, 9/26/76 52.9 vs. Scarolina, 11/19/97 52.9 vs. Cleveland, 9/26/76 52.9 vs. Scarolina, 11/19/97 52.9 vs. Cleveland, 9/26/76 52.9 vs. Scarolina, 11/19/97 52.9 vs. Cleveland, 9/26/76 52.9 vs. Scarolina, 11/19/97 52.9 vs. Cleveland, 9/26/76 52.9 vs. Scarolina, 11/19/97 52.9 vs. Cleveland, 9/26/76 52.9 vs. Scarolina, 11/19/97 52.9 vs. Cleveland, 9/26/76 52.9 vs. Scarolina, 11/19/97 52.9 vs. Cleveland, 9/26/76 52.9 vs. Scarolina, 11/19/97 52.9 vs. Cleveland, 9/26/76 52.9 vs. Cleveland,	Game (min. 4 punts)	C/00 /F OCA) /OT)	1 -	15 times (last: 2009)
52.3 at Houston, 12/4/77 (4-209) 51.2 vs. San Diego, 12/16/90 (5-256) 48.3 vs. San Francisco, 9/19/82 (6-290) 47.0 vs. Sattlle, 11/25/84 (5-235) 46.9 vs. New England, 10/16/05 (7-328) 46.8 vs. Pittsburgh, 10/12/03 (6-281) 46.0 vs. St. Louis, 9/14/97 (4-184)	52.3 vs. San Diego, 11/11	/01 (6-314)	2	
48.3 vs. San Francisco, 9/19/82 (6-290) 47.0 vs. Seattle, 11/25/84 (5-235) 46.9 vs. New England, 10/16/05 (7-328) 46.8 vs. Pittsburgh, 10/12/03 (6-281) 46.0 vs. St. Doise, 11/0/97 (4-184) 85.0 p. Sea Divise, 11/0/97 (4-184) 85.0 p. Sea Divise, 11/0/97 (4-184) 86.0 p. Sea Divise, 11/0/97 (4-184) 87.0 p. Sea Divise, 11/0/97 (4-184) 87.0 p. Sea Divise, 11/0/97 (4-184) 88.0 p. Sea Divise, 11/0/97 (4-184) 89.0 p. Sea Divise, 11/0/97 (4-184)	52.3 at Houston, 12/4/77	(4-209)	1	
46.9 vs. New England, 10/16/05 (7-328) 46.8 vs. Pittsburgh, 10/12/03 (6-281) 46.0 vs. St. Louis, 9/14/97 (4-184) 8 cs. Pittsburgh, 11/0/96 (4.184) 78 1963	48.3 vs. San Francisco, 9	/19/82 (6-290)	KICKO	FF RETURNS
46.8 vs. Pittsburgh, 10/12/03 (6-281) 46.0 vs. St. Louis, 9/14/97 (4-184) 78 1963	46.9 vs. New England, 10	/16/05 (7-328)	Most Kic	KOFF RETURNS
vo Con Diogo 11/0/06 (4 10/4)	46.8 vs. Pittsburgh, 10/12	2/03 (6-281)		1002
	vs. San Diego, 11/9/	86 (4-184)	78 76	1964
PUNT RETURNS 75 1994 71 2008	PUNT RETURNS		75	1994
Most Punt Returns 1965	MOST PUNT RETURNS			1965

518

Season

63 58 1977

54

Season

TEAM RECORDS — KICK RETURNS / FUMBLES

MOST KICKOFF RETURNS, CONT. Game at Indianapolis, 10/31/88 vs. Boston, 10/4/64 at San Diego, 12/22/63 at San Diego, 12/28/08 at Kansas City, 12/18/83 at Boston, 10/18/63 vs. Kansas City, 9/7/63 16 times (last: vs. Kansas City, 1/3/10) MOST KICKOFF RETURN YARDS Season 1963 1964 1,801 1.758

1,731 1965 1,576 2001 1,558 1,550 1,547 1966 2008 1960 1.523 1994 1,518 1967 1,501 1961 <u>Game</u> 295 vs. Boston, 10/4/64 vs. Kansas City, 9/7/63 at Kansas City, 10/8/63 226 at Indianapolis, 10/31/88 217 216 at San Diego, 10/29/61 at Houston, 9/3/66 215 at San Diego, 10/29/61 211 at Minnesota, 11/4/90 vs. Boston, 11/11/62

HIGHEST KICKOFF RETURN AVERAGE

at Boston, 9/21/62

```
Season
          1966 (58-1,588)
  26.9
  25.3
         1967 (60-1,518)
  24.5
          1975 (59-1,446)
         1965 (71-1,731)
  24.2
23.9
          1998 (58-1.402)
          1996 (50-1,195)
  23.6
         1969 (56-1,323)
  23.5
         2001 (67-1,576)
  23.5
         2002 (62-1,456)
  23.4
         1976 (46-1,075)
```

```
MOST KICKOFF RETURN TOUCHDOWNS
Seasor
          2009, 2000, 1998, 1972, 1963, 1961
Game
         Nine times (last: at San Diego, 10/19/09)
```

FUMBLES

MOST BRONCOS FUMBLES

```
Season
          1984
     36
          1966
    35
          1979
    34
          1988
          1983
          1963
    33
          1999
          1961
    32
          1960
    31
          1991
Game
         vs. Washington, 11/18/01
         vs. Philadelphia, 10/29/89
          vs. Cleveland, 10/19/75
         at Boston, 11/6/66
          vs. L.A. Chargers, 10/16/60
     5 13 times (last: vs. Seattle, 12/3/06)
```

MOST BRONCOS FUMBLES LOST

```
1961
    20
         1983
    19
    18
         1994
         1993
         1981
         1979
    17
         1987, 1984, 1982 (players' strike; nine-game
          season), 1978, 1966, 1960
Game
        vs. Cleveland, 10/19/75
         vs. Chicago, 9/30/73
     4 Eight times (last: at Indianapolis, 10/31/88)
FEWEST BRONCOS FUMBLES
Season
         2009
    15
         1969
    17
         1998
    18
         2008
    19
         2005
    21
         2002
         1973
    23
         2004
         1976
         1974
         1970
```

FEWEST BRONCOS FUMBLES LOST

I EWEST D	HUNGUS I UMBLES EUST
Season	
6	2003
	1998
7	2002
8	2001
	1985
	1969
	1964
9	2005, 2004, 1973

MOST OPPONENT FUMBLES

```
Season
         1983
    46
    44
          1984
    43
          1989
    40
          1964
    37
          1975
    36
          1990
          1981
          1971
    35
         1987, 1970, 1966
Game
         vs. Green Bav. 10/15/84
         vs. Seattle, 11/20/83
          at Oakland, 10/4/81
         vs. Buffalo, 12/13/64
     6 10 times (last: at Pittsburgh, 11/5/06)
```

MOST ADDONENT FLIMBLES RECOVEDED

MIUST OPF	UNENI I UMBLES MEGUVENED
Season	
24	1984
23	1981
22	1989
21	1964
20	1983
	1971
	1963
19	1987, 1979, 1962
Game	
6	at Buffalo, 12/2/79
5	vs. Seattle, 12/13/81
	at Boston, 11/6/66
	vs. Buffalo, 12/13/64
	at Oakland, 10/14/62
4	11 times (last: at L.A. Raiders, 10/28/84) (OT)

/ TURNOVERS / PENALTIES

Season 15 17 20 22 23	2008 1982 (players' strike; nine-game season) 1995 1985 1974 2002 1988 1976 1967 2004, 1994, 1969, 1968 PONENT FUMBLES RECOVERED 2008 1982 (players' strike; nine-game season) 2004 1996 1991 2003 1999
15 17 20 22 23 24 FEWEST OP Season 7	1982 (players' strike; nine-game season) 1995 1995 1996 1997 1997 2002 1998 1976 1967 2004, 1994, 1969, 1968 PONENT FUMBLES RECOVERED 2008 1982 (players' strike; nine-game season) 2004 1996 1991 2003 1999
24 FEWEST OP Season 7 8 9 10	2002 1988 1976 1967 2004, 1994, 1969, 1968 PONENT FUMBLES RECOVERED 2008 1982 (players' strike; nine-game season) 2004 1996 1991 2003
Fewest Op Season 7 8 9 10	2004, 1994, 1969, 1968 PONENT FUMBLES RECOVERED 2008 1982 (players' strike; nine-game season) 2004 1996 1991 2003 1999
Season 7 8 9 10	2008 1982 (players' strike; nine-game season) 2004 1996 1991 2003 1999
7 8 9 10	1982 (players' strike; nine-game season) 2004 1996 1991 2003 1999
12	1974 1985 1980 1972 1968
TURNO	VERS
MOST TAKE	AWAYS
<u>Season</u> 55 53 47	1984 (31 INT / 24 FUM) 1964 (32 INT / 21 FUM) 1987 (28 INT / 19 FUM) 1983 (27 INT / 20 FUM)
46 44	1981 (23 INT / 23 FUM) 1962 (27 INT / 19 FUM) 2000 (27 INT / 17 FUM) 1978 (31 INT / 13 FUM)
43 Game	1960 (27 INT / 17 FUM) 1989 (21 INT / 22 FUM)
10	at Detroit, 10/7/84 (7 INT / 3 FUM)
FEWEST TA	KEAWAYS
\$eason 13 19 20	2008 (6 INT / 7 FUM) 1982 (12 INT / 7 FUM) (players' strike; nine-game season) 2004 (12 INT / 8 FUM) 2003 (9 INT / 11 FUM) 1995 (8 INT / 13 FUM)
25 26	1933 (6 INT / 13 FUM) 1972 (10 INT / 13 FUM) 1972 (10 INT / 12 FUM) 1999 (15 INT / 15 FUM)
28	1994 (12 INT / 14 FUM) 1980 (16 INT / 12 FUM) 1969 (14 INT / 14 FUM)
Most Give	AWAYS
*65 54 52 48 47	1961 (45 INT / 20 FUM) 1962 (40 INT / 14 FUM) 1960 (35 INT / 17 FUM) 1975 (34 INT / 14 FUM) 1976 (30 INT / 17 FUM) 1965 (30 INT / 14 FUM) 1992 (29 INT / 14 FUM)

1983 (22 INT / 19 FUM) 1979 (23 INT / 18 FUM)

1970 (28 INT / 13 FUM)

at Houston, 12/2/62 (8 INT / 1 FUM)

vs. Buffalo, 11/19/61 (6 INT / 3 FUM)

521

* - NFL Record

```
FEWEST GIVEAWAYS
Season
         2005 (7 INT / 9 FUM)
    16
   20
        1998 (14 INT / 6 FUM)
   21
        1997 (11 INT / 10 FUM)
   23
        2009 (13 INT / 10 FUM)
   24
        2003 (18 INT / 6 FUM)
        2000 (12 INT / 13 FUM)
         1991 (12 INT / 13 FUM)
        2002 (20 INT / 7 FUM)
         2001 (19 INT / 8 FUM)
         1977 (12 INT / 15 FUM)
CONSECUTIVE GAMES WITH A TAKEAWAY
   36 1982-84 (2nd game '82 through 12th game '84)
CONSECUTIVE GAMES WITHOUT A GIVEAWAY
   *4 2005 (3rd through 6th)
- ties NFL Record
BEST TAKEAWAY RATIO
<u>Season</u>
         1984 (55 Takeaways / 34 Giveaways)
  +21
  +20
        2005 (36/16)
  +19
        2000 (44/25)
  +13
        1964 (53/40)
  +12
        1977 (39/27)
        1989 (43/32)
         1987 (47/36)
         1967 (41/30)
  +10
        2001 (37/27)
         1998 (30/20)
         1997 (31/21
         1978 (44/34)
       at Oakland, 10/16/77 (8 Takeaways / 0 Giveaways)
WORST TAKEAWAY RATIO
Season
         1961 (40 Takeaways / 65 Giveaways)
  -25
  -17
        2008 (13/30)
         1982 (19/36)
   -16
        1975 (32/48)
         1966 (31/47)
   -12
         1992 (31/43)
         1972 (22/34)
        2004 (20/29)
         1995 (21/30)
         1980 (28/37)
    -9 vs. Buffalo, 11/19/61 (0 Takeaways / 9 Giveaways)
MOST PENALTIES
Season
         1978
  132
  116
         1997
         1979
  115
        1998
  114
         1999
  112
         1993
  109
         1996
         1995
  108
         1990
  107
        2003
<u>Game</u>
       vs. Tampa Bay, 11/7/76
        at Kansas City, 9/20/93
        vs. Oakland, 10/17/76
         at N.Y. Jets. 10/28/73
        at San Diego 9/24/95
         at Green Bay, 10/10/93
         at Seattle, 10/22/89 (OT)
         at Seattle, 12/8//79
```

TEAM RECORDS — PENALTIES / THIRD DOWNS / DEFENSE

MOST YARDS PENALIZED Season 1,092 1,023 1998 1,006 1997 1979 986 1976 949 1996 922 917 910 2003 2001 1986 899 1980 Game vs. Tampa Bay, 11/7/76 at Seattle, 10/14/01 160 148 at Kansas City, 12/16/01 (OT) vs. Pittsburgh, 11/6/77 at Oakland, 10/17/76 134 132 130 vs. N.Y. Titans, 11/22/62 at Minnesota, 10/26/87 at Seattle, 12/8/79 vs. Cleveland, 12/14/03 (OT) at N.Y. Jets, 10/28/73 at Oakland, 11/9/69 FEWEST PENALTIES

```
<u>Season</u>
             1982 (players' strike; nine-game season)
      54
             1960
             1961
      60
      64
65
             1962
1963
      66
67
             1966
            2006
             1971
      69
             1965
<u>Game</u>
            vs. Kansas City, 9/17/06 (OT) at Chicago, 12/18/93
            vs. Kansas City, 12/16/67
```

1 16 times (last: vs. Kansas City, 12/7/08)

FEWEST YARDS PENALIZED

```
Season
    478
501
               1960
    512
516
548
560
594
610
613
               1967
             1982 (players' strike; nine-game season)
1963
             1961
1989
             2007
               1962
    632
             1974
Game
             vs. Kansas City, 9/17/06 (OT)
at Chicago, 12/18/93
vs Kansas City, 12/17/67
            at Boston, 9/21/62
vs. Kansas City, 12/7/08
at Arizona, 12/17/06
              vs. Atlanta, 10/16/88
             at Kansas City, 10/27/85
              vs. Kansas City, 9/7/63
              vs. Boston, 11/11/62
              vs. Dallas, 10/30/60
```

THIRD DOWNS (SINCE 1972)

MOST THIRD DOWN ATTEMPTS

```
Season
   252
MOST THIRD DOWN CONVERSIONS
```

Season 112

HIGHEST THIRD DOWN PERCENTAGE

Season

1996 (112-229) .489

TOTAL DEFENSE

```
FEWEST POINTS ALLOWED
Season
         1977
   148
   198
         1978
   206
         1976
         1989
   226
         1982 (players' strike; nine-game season)
   235
         1991
   241
         1984
   258
         2005
   262
         1979
         1970
   264
Game (List of Denver Shutouts: 17)
      Denver 24, N.Y. Jets 0, 11/20/05
      Denver 34, Carolina 0, 11/9/97
```

Denver 27, Oakland 0, 10/16/95 Denver 12, at Cleveland 0, 9/27/92 Denver 37, at Phoenix 0, 12/16/89 Denver 12, at San Diego 0, 10/2/88 Denver 24, San Diego 0, 12/27/87 Denver 34, Detroit 0, 11/1/87 Denver 21, Kansas City 0, 10/23/84 Denver 17, at Oakland 0, 10/4/81 Denver 7, San Diego 0, 10/7/79 Denver 10, Cincinnati 0, 9/2/79 Denver 7, St. Louis 0, 9/18/77 Denver, 17, at San Diego 0, 11/14/76

FEWEST TOUCHDOWNS ALLOWED

I EWEST TO	JUUNDUWNS ALLUWED
Season	
18	1977
21	1978
22	1991
25	1989
	1982 (players' strike; nine-game season)
	1976
26	1984
27	1993
28	1970
29	2006

Denver 26, San Diego 0, 10/3/76

Denver 27, Cleveland 0, 10/24/71

Denver 13, San Diego 0, 11/2/69

FEWEST FIELD GOALS ALLOWED

LEWLOTT	LLD GOALO
Season	
8	1977
12	1976
13	1995
	1961
14	2005
	1998
	1997
	1987
	1965
15	1981
	1979
	1967
	1963

FEWEST TOTAL PLAYS ALLOWED			
Season			
616	1982 (players' strike; nine-game season)		
825	1971		
838	1970		
847	1963		
850	1965		
871	1966		
872	1973		
876	1972		
899	1961		
001	1075		

TEAM DEFENSIVE RECORDS — TOTAL / RUSHING

FEWEST TOTAL PLAYS ALLOWED, CONT.		
Game		
37	at Indianapolis, 12/21/03	
40	at Jacksonville, 9/19/04	
	vs. San Diego, 11/16/03	
	vs. San Diego, 10/6/63	
42	vs. Green Bay, 12/30/90	
	vs. San Diego, 11/30/75 (OT)	
43	vs. N.Y. Jets, 11/20/05	
	vs. Indianapolis, 1/2/05	
44	at Oakland, 9/24/00	
	at Boston, 9/24/65	
	vs. Boston, 9/29/63	

FEWEST TOTAL YARDS ALLOWED

Season	
3,169	1982 (935 rush/2,234 pass)
	(players' strike; nine-game season)
3,705	1970 (1,351/2,354)
3,734	1976 (1,709/2,025)
3,775	1977 (1,531/2,244)
3,819	1971 (1,834/1,985)
3,851	1972 (1,668/2,183) 1975 (1.974/2.032)
4,006 4,235	1975 (1,974/2,032) 1973 (1,795/2,440)
4,233	1965 (1,337/2,960)
4.391	1974 (1.808/2.583)
Game	(,,,,,,,,,,,,,,,,,,,,,,,,,,,,,,,,,,,,,,
60	at Cleveland, 10/24/71 (24 rush/36 pass)
66	vs. Chicago, 12/5/71 (73/-7)
70	vs. San Diego, 11/2/69 (50/20)
92	vs. New England, 11/11/79 (58/34)
96	vs. San Diego, 11/16/03 (40/56)
101	at Phoenix, 12/16/89 (22/79)
121	vs. Kansas City, 10/4/70 (88/33)
123	vs. San Diego, 11/30/75 (59/64) (OT)
100	at Philadelphia, 10/31/71 (46/77)
128	vs. Indianapolis, 10/15/89 (44/84)

at San Diego, 11/14/76 (33/95)

LOWEST AVERAGE YIELD PER PLAY

Season	
4.01	1977 (931-3,775)
4.14	1976 (919-3,734)
4.38	1978 (1,016-4,448)
4.39	1972 (876-3,851)
4.42	1970 (838-3,705)
4.45	1975 (901-4,006)
4.51	1989 (977-4,407)
4.62	
4.65	
4.70	1979 (1,033-4,852)
Game	, ,
1.12	vs. Chicago, 12/5/71 (59-66)
1.25	vs. San Diego, 11/2/69 (56-70)
1.30	at Cleveland, 10/24/71 (46-60)
1.61	vs. New England, 11/11/79 (57-92)
2.06	at Phoenix, 12/16/89 (49-101)
2.16	vs. Kansas City, 10/4/70 (56-121)
2.25	at San Diego, 11/14/76 (57-128)
2.30	vs. Buffalo, 9/25/77 (56-129)

RUSHING DEFENS

FEWEST RUSHES ALLOWED

I LWLOI II	CONEC MELOWED
Season	
293	1982 (players' strike; nine-game season)
344	2005
	2000
345	1996
356	1998
379	2003
	2002
381	1997
384	1965
396	2004

Game	
8	vs. N.Y. Jets, 11/20/05
9	at New Orleans, 12/3/00
-	vs. Cleveland, 10/15/00
	at New England, 11/17/96
10	at San Diego, 12/29/87
	at San Diego, 10/12/86
11	at Jacksonville, 10/2/05
	vs. Green Bay, 10/17/99
	at N.Y. Jets, 12/3/67
12	at Indianapolis, 12/21/03
	at Detroit, 12/25/99
	vs. Kansas City, 10/27/96
	at Phoenix, 12/16/89

FEWEST RUSHING YARDS ALLOWED

1998

Season

1.287

```
1,331
          1996
 1.337
          1965
 1.351
         1970
 1.363
         2005
 1,418
         1993
 1,489
         2002
 1.492
         2001
 1,512
         2004
<u>Game</u>
         at Kansas City, 12/19/65
     12
         at Jacksonville, 10/2/05
         vs. Kansas City, 12/9/07
         at New England, 11/17/96
         vs. Pittsburgh, 9/27/70
    19
         vs. N.Y. Jets, 11/20/05
         at San Diego, 10/2/88
         at New Orleans, 12/3/00
          vs. Green Bay, 10/17/99
vs. Oakland, 10/16/95
```

1982 (players' strike; nine-game season)

LOWEST AVERAGE YIELD PER RUSH

```
Season
          1982 (293-935) (players' strike; nine-game season)
  3.26
         1977 (470-1,531)
         1970 (409-1,351
  3.30
  3.37
         1979 (502-1,693)
         1976 (496-1,709)
  3.45
  3.48
         1965 (384-1,337)
  3.57
         1993 (397-1,418)
         1978 (549-1,979)
  3.60
         1998 (356-1,287)
  3.62
  3.67
        2001 (406-1,492)
Game (min. 10 rushes)
  0.00 at Kansas City, 12/19/65 (20-0)
        vs. Pittsburgh, 9/27/70 (28-18)
         vs. Kansas Čity, 12/9/07 (17-16)
        at Jacksonville, 10/2/05 (11-12)
  1.10
         at Miami, 12/21/98 (28-36)
  1.29
         vs. Cincinnati, 12/14/69 (19-28)
```

1.62 vs. Oakland, 10/16/95 (13-21)

1.50

1.54

523

```
FEWEST RUSHING TOUCHDOWNS ALLOWED
Season
          1996
          1977
     6
         1993
         1970
         1998
          1982 (players' strike; nine-game season)
         2001
    10
        Seven times (last: 2005)
```

at San Diego, 11/14/76 (22-33)

at San Diego, 10/2/88 (13-20)

at Cleveland, 10/24/71 (15-24)

RECORDS — PASSING

	TEAM DEFENSIVE F
PASSIN	NG DEFENSE
	ASS ATTEMPTS ALLOWED
Season 307 348 356 379 387 391	1982 (players' strike; nine-game season) 1975 1971 1970 1973 1960 1976
396 397 408 Game	1966 1972 1963
10 12 13 14	at Kansas City, 9/24/78 (OT) vs. Oakland, 11/23/08 at Oakland, 10/19/97 at Kansas City, 10/18/81 at Minnesota, 11/4/90 at Cincinnati, 10/22/00 vs. N.Y. Giants, 11/15/92 vs. Oakland, 10/30/77
Fewest Co	at New England, 11/28/76 at Kansas City, 11/27/69 at Houston, 11/20/60 DMPLETIONS ALLOWED
Season	
150 172 181 189 191 192 194 202	1971 1982 (players' strike; nine-game season) 1975 1960 1970 1966 1961 1973, 1965, 1962
Game 2	at Cincinnati, 10/22/00
5 6 7	at Chicago, 12/12/76 at Green Bay, 9/26/71 vs. Dallas, 10/8/61 Four times (last: at Minnesota, 11/4/90) 13 times (last: vs. Green Bay, 10/17/99)
LOWEST C	OMPLETION PCT. ALLOWED
Season	
.421 .448 .459 .466 .478 .485 .488 .489 .500	1971 (150-356) 1961 (194-433) 1965 (202-440) 1967 (214-459) 1962 (202-423) 1966 (192-396) 1960 (189-387) 1964 (215-440) 1963 (204-408) 1970 (191-379)
.118	<u>nin. 10 attempts)</u> at Chicago, 12/12/76 (2-17)
.143 .226 .259 .263 .281 .286 .289 .292	at Cincinnati, 10/22/00 (2-14) vs. Chicago, 12/5/71 (7-31) at Cleveland, 10/24/71 (7-27) at Green Bay (at Milwaukee), 9/26/71 (5-19) vs. Seattle, 10/20/85 (9-32) (0T) vs. Buffalo, 12/13/64 (6-21) vs. N.Y. Jets, 11/15/64 (11-38) vs. L.A. Raiders, 9/6/92 (7-24) vs. Dallas, 10/8/61 (5-17)
	ASSING YARDS ALLOWED (NET YARDS)
Season 1,985 2,025 2,032 2,183 2,234 2,244 2,354 2,440 2,469 2,515	1971 1976 1975 1975 1972 1982 (players' strike; nine-game season) 1977 1970 1978 1978

```
7 vs. Chicago, 12/5/71
14 at Cincinnati, 10/22/00
18 at Kansas City, 12/6/70
33 vs. Kansas City, 10/4/70
34 vs. New England, 11/11/79
36 at Cleveland, 10/24/71
39 vs. N.Y. Giants, 11/15/92
 <u>Game</u>
                  vs. N.Y. Giants, 11/15/92
vs. Dallas, 10/8/61
                 at Oakland, 9/27/09
          48 vs. Baltimore, 9/20/81
  FEWEST TOUCHDOWN PASSES ALLOWED
  Season
                    1976
                    1978
          11
                   1979
                    1977
          12
                   1991
                   2006, 1989, 1981
          13
          14
                   1982 (players' strike; nine-game season),
                    1975, 1974
  MOST OPPONENT PASSES INTERCEPTED
 32
31
28
27
26
                  1964
1984, 1978
                   1987, 1967
                   2000, 1983, 1962, 1960
 Game
                  at Detroit, 10/7/84
at Oakland, 10/16/77
            6 vs. Boston, 9/3/67
                  at Houston, 11/14/65
vs. N.Y. Jets, 11/15/64
                   at Buffalo, 9/18/60
           5 10 times (last: vs. New England, 10/28/01)
  HIGHEST PCT. OF OPPONENT PASSES INTERCEPTED
  Season
                  1964 (32-440)
1978 (31-438)
1960 (27-387)
1962 (27-423)
1987 (28-456)
       .073
      .070
.064
.061
                 1987 (28-456)
1976 (24-391)
1967 (28-459)
1961 (26-433)
1977 (25-426)
1965 (25-440)
      .061
.061
.060
.059
       .057
  MOST YARDS ON INTERCEPTION RETURNS
 Season
510
                    1984
                   1977
       491
483
465
459
452
439
417
                   1962
1965
1964
1976
                   1998
                   1960
        413
                  1967
403 1987

Game
162 vs. Baltimore, 11/27
133 at Buffalo, 9/18/60
128 at N.Y. Jets, 12/3/67
126 at Oakland, 11/13/05
123 at Oakland, 9/20/98
117 vs. Oakland, 10/5/62
                 vs. Baltimore, 11/27/77
at Buffalo, 9/18/60
at N.Y. Jets, 12/3/67
at Oakland, 11/13/05
        111
                 vs. San Diego, 12/27/87
at Detroit. 10/7/84
       110 vs. Kansas City, 10/9/77
108 vs. Cincinnati, 9/1/91
108 vs. Dallas, 10/5/86
  MOST INTERCEPTIONS RETURNED FOR TOUCHDOWN
  <u>Season</u>
                   2000, 1997
 Game
                 vs. Kansas City, 9/10/89
vs. Tampa Bay, 11/7/76
vs. Oakland, 10/5/62
```

```
DENVER BRONCOS
```

L TEAMS

I E	AM DEFENSIVE RECORDS	— Pas	SSING / SPECIAL TEAMS
Most Sac	CKS	SAFET	IES
Season			ETIES OF OPPONENT
57 52 50	1984 1991 1999 1992	Season 3 2	1990 1999
49 47	1970 1986 1998 1989 1985	0	1986 1982 1970 1967
46 <u>Game</u> 10	1993 at Cincinnati, 10/19/69	<u>Game</u> 2 1	at Seattle, 1/2/83 28 times (last: vs. Minnesota, 12/30/07) (OT)
9	vs. N.Y. Jets, 9/1/96 vs. Chicago, 12/5/71 vs. Buffalo, 11/19/61	I	NG IPPONENT PUNTING AVERAGE
8	vs. Seattle, 12/20/92 vs. Seattle, 11/26/89 vs. N.Y. Jets, 11/15/64 vs. Oakland, 11/29/64	39.0 39.4 40.5 41.0	1960 (67-2.611) 1982 (42-1,653) 1961 (77-3,120) 1989 (84-3,440) 1985 (94-3,868)
7 M V	10 times (last: vs. Pittsburgh, 10/12/03)	41.1 41.4	1985 (94-3,868) 1990 (62-2,565)
Season	1986	41.4 41.5	1964 (59-2,441) 1984 (81-3,361)
459 456 447 435 430 374 363 357 346 Game 955 86 76 75 73 72	1986 1970 1964 1971 1984 1985 1989 1989 1969 1972 1991 vs. N.Y. Jets, 11/15/64 vs. Seattle, 11/26/89 vs. Kansas City, 10/4/70 vs. New England, 12/17/72 at Cincinnati, 10/19/69 at Seattle, 12/21/80 at Houston, 10/14/73 vs. Jacksonville, 10/25/98 vs. Chicago, 12/5/71 vs. Atlanta, 10/18/70 verage Yield Per Pass Attempt 1976 (391-2,265) 1977 (426-2,556) 1997 (526-3,166) 1996 (566-3,413) 2003 (495-3,049)	41.5 41.6 Game (m 24.3 25.0 26.0 27.3 30.0 30.3 30.4 30.8 31.0	1984 (81-3,361) 1967 (65-2,699) 1980 (70-2,914) 1in. 4 punts) at Cincinnati, 11/1/98 (3-73) at Kansas City, 10/27/85 (5-125) vs. Oakland, 11/22/99 (7-182) (OT) at Cleveland, 10/1/89 (6-164) at Kansas City, 10/20/02 (5-150) (OT) vs. Buffalo, 11/27/60 (6-180) at Minnesota, 9/11/78 (5-182) (OT) at Houston, 10/26/69 (5-152) at Dallas, 12/10/61 (4-123) at Kansas City, 12/18/83 (5-155) RETURNS IPPONENT PUNT RETURN AVERAGE 1978 (47-226) 1995 (25-137) 1991 (28-170) 1968 (46-282) 2006 (39-268) 1969 (35-246) 1994 (39-275) 1990 (22-159) 1977 (54-397) 2005 (36-266) 1970 (56-416)
6.19 6.25	1978 (438-2,712) 2005 (613-3,833) 2009 (510-3,222)	Season	PPONENT PUNTS RETURNED FOR TOUCHDOWN
6.32 6.34	2002 (566-3,588)	0	31 times (last: 2006)
6.35	1989 (504-3,201)	·	FF RETURNS
	VERAGE YIELD PER COMPLETION	I -	PPONENT KICKOFF RETURN AVERAGE
9.97 10.58 10.81 10.88 10.92 11.02 11.05 11.14 11.22 11.30	2002 (360-3,588) 1976 (214-2,265) 2009 (298-3,222) 1977 (235-2,556) 1997 (290-3,166) 1978 (246-2,712) 2006 (327-3,612) 2005 (344-3,833) 1979 (296-3,321) 1996 (302-3,413)	Season 17.14 17.44 17.68 17.76 17.91 19.12 19.15 19.54 19.90	1961 (42-720) 1989 (72-1,256) 1991 (62-1,096) 1993 (63-1,119) 1983 (46-824) 1990 (69-1,319) 1987 (61-1,168) 1992 (13-254) 1988 (52-1,035) 1994 (70-1,396)

0 34 times (last: 2006)

TEAM DEFENSIVE RECORDS / OPPONENT INDIVIDUAL RECORDS

Game

FEWEST OPPONENT FIRST DOWNS 1982 (players' strike; nine-game season) 176 199 206 217 222 233 234 235 239 241 1970 1971 1977 1976 1961 1962 2004 1973 2003 Game vs. San Diego, 11/30/75 (OT) vs. San Diego, 11/16/03 vs. Green Bay, 10/17/99 at Chicago, 12/12/76 at Cleveland, 10/24/71 vs. Oakland, 11/20/66 Six times (last: vs. Kansas City, 12/9/07) FEWEST OPPONENT RUSHING FIRST DOWNS 53 67 1982 (players' strike; nine-game season) 1996 1970 77 2003 1977 80 2000 1998 81 1991 82 2005 83 2004, 1997, 1961 Game vs. Carolina, 11/9/97 vs. Kansas City, 10/27/96 vs. Oakland, 10/16/95 21 times (last: vs. Cleveland, 9/20/09) FEWEST OPPONENT PASSING FIRST DOWNS 104 1982 (players' strike; nine-game season) 1976 106 1975 1970 118 120 1978 121 1973 122 1966 1977, 1972, 1960 123 Game at Chicago, 12/12/76 vs. San Diego, 11/30/75 (OT) vs. San Diego, 11/16/03 at Cincinnati, 10/22/00 vs. Dallas, 10/8/61 FEWEST OPPONENT FIRST DOWNS BY PENALTY Season 1968 1993, 1984 1991, 1989, 1970 1990, 1988, 1984, 1962 15 MOST OPPONENT PENALTIES Season 139 138 137 1983 2003 134 130 128 126 1994 1997 1993 1986 120

2004

119 1996

118 1979

20	vo Ookland 10/15/06
16	vs. Oakland, 12/15/96 vs. Baltimore, 12/11/83
10	vs. Chicago, 9/26/78
15	at Jacksonville, 10/2/05
	vs. Houston, 10/6/85
14	Six times (last: vs. New England, 11/3/03)
Most Opp	ONENT PENALTY YARDS
Season	
1,118	1997
1,096	1983
1,062	2004
1,034	1986
1,033 1,031	1979 2003
1,001	1994
1,019	1993
1,016	1999
989	2005
Game	ve Heusten 10/6/05
188 157	vs. Houston, 10/6/85
147	vs. Oakland, 12/15/96 vs. Chicago, 10/16/78
145	at Seattle, 12/8/79
140	at Houston, 10/26/69
137	at Kansas City, 11/16/98
134	at Seattle, 9/7/97
132 124	vs. Chicago, 9/30/73 vs. N.Y. Jets, 9/21/69
123	vs. Cincinnati. 9/21/97
THIRD	DOWNS (SINCE 1972)
FEWEST O	PPONENT THIRD DOWN ATTEMPTS
<u>Season</u>	
132	1982 (players' strike; nine-game season)
183	1987
	PPONENT THIRD DOWN CONVERSIONS
Season	1000 (
48 61	1982 (players' strike; nine-game season) 2003
	PPONENT THIRD DOWN PERCENTAGE
	TOREN THIND DOWN I ENDENIAGE
<u>Season</u> .295	2003 (61-207)
INDIVI	
IIADIAI	DUAL TOTAL OFFENSE
	DS TOTAL OFFENSE
<u>, </u>	Passing and Rushing Yards)
454	Aaron Brooks, at New Orleans, 12/3/00 (441/13)
448	Len Dawson, at Kansas City, 11/1/64 (435/13)
442	Ben Roethlisberger, at Pittsburgh, 11/5/06 (433/9
428	Kurt Warner, at St. Louis, 9/4/00 (441/1) Dave Krieg, vs. Seattle, 11/20/83 (420/8)
421	Drew Brees, vs. New Orleans, 9/21/08 (421/0)
419	Cotton Davidson, at Oakland, 10/25/64 (419/0)

Ken Anderson, at Cincinnati, 11/22/81 (396/11)

LaDainian Tomlinson, at San Diego, 12/1/02 (OT)

Dave Krieg, vs. Seattle, 11/25/84 (406/-1)

Earl Campbell, vs. Houston, 11/2/80

Larry Johnson, at Kansas City, 11/23/06

Corey Dillon, at Cincinnati, 11/1/98

Justin Fargas, at Oakland, 12/2/07

Shaun Alexander, at Seattle, 10/14/01

Jerome Bettis, at L.A. Rams, 11/6/94

Jamal Lewis, at Baltimore, 10/26/03

Curtis Martin, vs. N.Y. Jets, 10/3/99

Frank Gore, vs. San Francisco, 12/31/06 (OT)

Dominic Rhodes, at Indianapolis, 1/6/02

Mark van Eeghen, vs. Oakland, 10/30/77

405

RUSHING

MOST CARRIES

Aaron Brooks, at New Orleans, 11/21/04

Drew Bledsoe, at New England, 10/1/95

Ben Roethlisberger, at Pittsburgh, 11/5/06

George Blanda, vs. Houston, 10/17/65 Mark Brunell, vs. Washington, 10/9/05 Rich Gannon, vs. Oakland, 11/13/00

Bill Kenney, vs. Kansas City, 10/30/83

Rich Gannon, vs. Oakland, 12/30/01

OPPONENT INDIVIDUAL RECORDS

MOST RUSHING YARDS

Corey Dillon, at Cincinnati, 10/22/00 Jamaal Charles, vs. Kansas City, 1/3/10

Napoleon Kaufman, at Oakland, 10/19/97 LaDainian Tomlinson, at San Diego, 12/1/02 (OT)

Ahman Green, at Green Bay, 12/28/03 Larry Johnson, at Kansas City, 9/28/08

Curt Warner, at Seattle, 12/20/86

Billy Sims, vs. Detroit, 10/11/81 Jermaine Fazande, vs. San Diego, 1/2/00 Paul Lowe, at San Diego, 12/22/63

HIGHEST AVERAGE GAIN PER RUSH (MIN. 8 ATT.)

14.70 Michael Turner, vs. San Diego, 10/7/07 (10-147)

Corey Dillon, at Cincinnati, 10/22/00 (22-278) Abner Haynes, at Miami, 9/17/67 (12-151)

Booker Russell, vs. Oakland, 11/25/79 (8-100)

Ed Podolak, at Kansas City, 12/6/70 (12-139) Dick Post, at San Diego, 10/20/68 (11-121) Ahman Green, at Green Bay, 12/28/03 (20-218)

Paul Lowe, at San Diego, 12/22/63 (17-183) Billy Cannon, vs. Houston, 11/5/61 (11-118)

Tyrone Wheatley, at Oakland, 11/30/03 (8-85) 10.63

LONGEST SCORING RUN

Ahman Green, at Green Bay, 12/28/03

Napoleon Kaufman, at Oakland, 10/19/97

Joe Delaney, at Kansas City, 10/18/81

Ki-Jana Carter, vs. Cincinnati, 9/21/97 Peter Warrick, at Cincinnati, 10/22/00

Michael Turner, vs. San Diego, 10/7/07 Rodney Thomas, at Houston, 11/26/95

Walter Payton, at Chicago, 9/9/84

Curtis Clinton, at Dallas, 12/9/62

Paul Lowe, at San Diego, 12/22/63 Corev Dillon, at Cincinnati, 10/22/00 Ed Podolak, at Kansas City, 12/6/70 Charlie Smith, at Oakland, 12/8/68 Abner Haynes, at Miami, 9/17/67

Elbert Dubenion, at Buffalo, 9/10/61

LONGEST NON-SCORING RUN

76 LaDainian Tomlinson, at San Diego, 12/1/02 Walter Payton, Chicago, 10/16/78 Willmer Fowler, Buffalo, 11/27/60

Darren Nelson, at Minnesota, 10/26/87 Booker Russell, Oakland, 11/25/79

Larry Johnson, at Kansas City, 9/28/08

Pete Johnson, at Cincinnati, 10/23/77 Chris Chambers, at Miami, 9/11/05

Napoleon Kaufman, at Oakland, 9/17/00

Ed Podolak, vs. Kansas City, 10/4/70

MOST RUSHING TOUCHDOWNS

Curt Warner at Seattle 12/11/88 Eric Dickerson, at Indianapolis, 10/31/88 Chuck Muncie, at San Diego, 11/29/81

PASSING

MOST PASSES ATTEMPTED

Joe Namath, at N.Y. Jets, 12/3/67

Tom Brady, at New England, 9/24/06

Joe Montana, vs. Kansas City, 10/17/94

Craig Whelihan, at San Diego, 11/29/98

MOST PASSES COMPLETED

Drew Brees, vs. New Orleans, 9/21/08

Ben Roethlisberger, at Pittsburgh, 11/5/06

Aaron Brooks, at New Orleans, 11/21/04 Trent Green, vs. Kansas City, 12/7/03

- Rich Gannon, vs. Oakland, 11/11/02
- Joe Montana, vs. Kansas City, 10/17/94 Peyton Manning, vs. Indianapolis, 10/29/06 Kurt Warner, vs. St. Louis, 9/8/02
- Tom Brady, at New England, 9/24/06 Dave Krieg, vs. Seattle, 11/20/83 Joe Gilliam, vs. Pittsburgh, 9/22/74 (OT)

MOST YARDS PASSING

Aaron Brooks, at New Orleans, 12/3/00 Kurt Warner, at St. Louis, 9/4/00 Len Dawson, at Kansas City, 11/1/64 Ben Roethlisberger, at Pittsburgh, 11/5/06 Cotton Davidson, at Oakland, 10/25/64 Drew Brees, vs. New Orleans, 9/21/08 Dave Krieg, vs. Seattle, 11/20/83

406 Dave Krieg, vs. Seattle, 11/25/84 Joe Namath, vs. N.Y. Jets, 9/24/67

Trent Green, vs. Kansas City, 12/7/03

HIGHEST COMPLETION PERCENTAGE (MIN. 10 ATTEMPTS)

JaMarcus Russell, vs. Oakland, 11/23/08 (10-11) Pat Ryan, at N.Y. Jets, 10/20/86 (9-10)

Rich Gannon, vs. Oakland, 11/11/02 (34-38) Bobby Hebert, at New Orleans, 11/20/88 (20-23)

Dave Krieg, at Seattle, 12/11/88 (19-22)

Jim Everett, vs. New Orleans, 12/24/94 (23-27)

Trent Green, at Kansas City, 12/19/04 (16-19)
Trent Dilfer, at Tampa Bay, 9/26/99 (15-18)

Peyton Manning, vs. Indianapolis, 10/29/06 (32-39) Vance Evans, at Oakland, 12/24/95 (9-11)

MOST TOUCHDOWN PASSES

Len Dawson, at Kansas City, 11/1/64 John Hadl, vs. San Diego, 12/1/68 George Blanda, vs. Houston, 10/2/66 Cotton Davidson, at Oakland, 10/25/64 Tom Flores, at Oakland, 12/15/63 Johnny Green, vs. N.Y Jets, 11/22/63

MOST PASSES HAD INTERCEPTED

Ken Stabler, at Oakland, 10/16/77

Babe Parilli, vs. Boston, 9/3/67 George Blanda, at Houston, 11/14/65

Craig Whelihan, at San Diego, 11/29/98 Wade Wilson, at Minnesota, 10/26/87 Joe Namath, at N.Y. Jets, 10/13/68 George Blanda, vs. Houston, 10/17/65 Babe Parilli, at Boston, 11/20/64 George Blanda, at Houston, 12/2/62 Tommy O'Connell, at Buffalo, 9/18/60

LONGEST SCORING PASS PLAY

Len Dawson to Tom Brooker, vs. Dallas, 11/18/62 Jack Lee to Bill Groman, at Houston, 11/20/60

Donovan McNabb to Terrell Owens, vs. Philadelphia, 10/30/05 Jack Kemp to Keith Lincoln vs. San Diego, 11/12/61

Steve Bartkowski to William Andrews, vs. Atlanta, 12/5/82

Pete Beathard to Jerry Levias vs. Houston, 11/16/69

Tobin Rote to Lance Alworth. vs. San Diego, 10/6/63

Ryan Leaf to Jeff Graham vs. San Diego, 11/19/00 Brett Favre to Greg Jennings,

vs. Green Bay, 10/29/07

Len Dawson to Frank Jackson, vs. Kansas City, 9/7/63

Kurt Warner to Az-Zahir Hakim, at St. Louis, 9/4/00 Dave Krieg to Daryl Turner, vs. Seattle, 11/25/84 Ken Stabler to Mike Siani.

vs. Oakland, 10/22/73

527

OPPONENT INDIVIDUAL RECORDS

LONGEST NON-SCORING PASS PLAY

- Bubby Brister to Dwight Stone, vs. Pittsburgh, 10/14/90 Tom Flores to Art Powell,
- vs. Oakland, 11/29/64
- Warren Rabb to Cookie Gilchrist. vs. Buffalo, 10/28/62
- George Blanda to Bill Groman, vs. Houston, 11/6/60
- Drew Brees to Robert Meachem, vs. New Orleans, 9/21/08

MOST RECEPTIONS

- Marshall Faulk, vs. St. Louis, 9/8/02 Andre Reed, at Buffalo, 9/18/89
- Steve Largent, vs. Seattle, 11/25/84
- Ken Payne, vs. Green Bay, 9/29/75 Ed Podolak, at Kansas City, 10/7/73 Art Powell, vs. N.Y. Titans, 10/22/61
- 11 15 times (last: G. Camarillo, vs. Miami, 11/2/08)

MOST RECEIVING YARDS

- Curtis McClinton, at Kansas City, 12/19/65
- Lance Alworth, at San Diego, 9/11/65
- Stephone Paige, vs. Kansas City, 9/17/90 James Lofton, vs. Green Bay, 10/15/84
- Torrance Small, vs. New Orleans, 12/24/94
- Warren Wells, at Oakland, 10/11/70 Steve Largent, vs. Seattle, 11/25/84 George Sauer, at N.Y. Jets, 10/13/68
- Charlie Hennigan, vs. Houston, 9/27/64
- Bill Groman, at Houston, 11/20/60

MOST RECEIVING TOUCHDOWNS

- Lance Alworth, vs. San Diego, 12/1/68
- 3 16 times (last: D. Clark at Indianapolis, 12/13/09)

Most Punts

- Rick Tuten, at Seattle, 11/28/93
- Bob Parsons, at Chicago, 12/12/76 Dennis Partee, vs. San Diego, 11/20/75
- Eight times (last: T. Hutton vs. Philadelphia, 10/4/98)

HIGHEST PUNTING AVERAGE (MIN. 4 PUNTS)

- Shane Lechler, vs. Oakland, 12/24/05 (5-295) Ray Guy, vs. Oakland, 9/6/81 (5-288)
- Steve O'Neal, N.Y. Jets, 9/21/69 (5-287)
- Darren Bennett, vs. San Diego, 10/6/96 (6-340)
- Rohn Stark, at Indianapolis, 10/13/85 (5-281)
- 55.80 Darren Bennett, vs. San Diego, 11/11/01 (5-279)
- Rick Tuten, vs. Seattle, 12/1/96 (5-276) 55 20
- Rodney Williams, vs. N.Y. Giants, 9/10/01 (8-441)
- 55.00 Shane Lechler, vs. Oakland, 10/15/06 (4-220)

LONGEST PUNT

- Steve O'Neal, vs. N.Y. Jets, 9/21/69
- Rodney Williams, vs. N.Y. Giants, 9/10/01
- Bob Scarpitto, vs. Boston, 9/29/68
- Jim Miller, vs. San Francisco, 9/19/82 Tom Tupa, vs. New England, 10/6/97 Brian Hansen, at Cleveland, 9/27/92
- Dennis Partee, vs. San Diego, 10/17/71 Curley Johnson, vs. N.Y. Jets, 10/3/65 Mike Eischeid, vs. Oakland, 11/10/68
- Wayne Crow, vs. Oakland, 10/1/60
- * NFL Record

PUNT RETURNS

MOST PUNT RETURNS

- Rodger Bird, at Oakland, 9/10/67 Eric Metcalf, vs. Washington, 11/18/01
- Tamarick Vanover, vs. Kansas City, 12/5/99 Larry Anderson, at Baltimore, 9/11/83
- Greg Pruitt, at L.A. Raiders, 12/26/82 Nine times (last: T. Dwight vs. New England, 10/16/05)

MOST YARDS ON PUNT RETURNS

- Rodger Bird, at Oakland, 9/10/67
- Dick Christy, at N.Y. Titans, 9/24/61
- Tamarick Vanover, vs. Kansas City, 12/5/99 Darrien Gordon, at Oakland, 10/10/99
- 129 127 Neal Colzie, vs. Oakland, 11/2/75
- Jitter Fields, at Kansas City, 10/18/87
- Tom Casanova, at Cincinnati, 10/8/72 105
- Dante Hall, at Kansas City, 10/5/03 100 Reggie Swinton, at Dallas, 11/22/01 Mike Havnes, at New England, 11/28/76

MOST PUNTS RETURNED FOR TOUCHDOWN

2 Dick Christy, at N.Y. Titans, 9/24/61

LONGEST SCORING PUNT RETURN

- Dante Hall, at Kansas City, 10/5/03 Johnnie Lee Higgins, vs. Oakland, 11/23/08
- Joey Galloway, at Seattle, 9/8/96
- 86 Az-Zahir Hakim, at St. Louis, 9/4/00
- 85 Jitter Fields, at Kansas City, 10/18/87 83 Eric Metcalf, at San Diego, 11/30/97
- 82 Bobby Jancik, at Houston, 12/20/64
- 80 Tamarick Vanover, vs. Kansas City, 12/5/99
- Darren Sproles, at San Diego, 10/19/09 77
- Devin Hester, at Chicago, 11/25/07
- Will Lewis, vs. Seattle, 11/23/80

LONGEST NON-SCORING PUNT RETURN

- Darrien Gordon, at Oakland, 10/10/99
- Greg Pruitt, at Cleveland, 10/27/74
- Neal Colzie, vs. Oakland, 11/2/75
- Emmitt Thomas, at Kansas City, 10/8/66
- Dick Christy, vs. N.Y. Titans, 10/22/61
- Ed Podolak, vs. Kansas City, 10/4/70 Noland Smith, at Kansas City, 10/29/67 60 59
- 56 Phillip Buchanon, vs. Oakland, 9/22/03
- 55 Ted Bergmeier, vs. Kansas City, 12/10/78
- Larry Carwell, at Houston, 10/1/67 54

KICKOFF RETURNS

MOST KICKOFF RETURNS

- Jason McAddley, at Tennessee, 12/25/04
- Tony Horne, at St. Louis, 9/4/00 Nine times (last: B. Bennett, at Cincinnati, 9/7/03)

MOST YARDS ON KICKOFF RETURNS

- Travis Minor, vs. Miami, 10/13/02
- Tremain Mack, at Cincinnati, 11/1/98
- 206 199 192 Reggie Barlow, vs. Jacksonville, 10/25/98 Tamarick Vanover, at Kansas City, 11/16/97
- Darren Sproles, vs. San Diego, 9/14/08
- 188 Brian Mitchell, vs. Washington, 9/17/95
- Andre Coleman, vs. San Diego, 11/19/95
- 175 173 MarTay Jenkins, at Arizona, 9/23/01
- 171 Kevin Kasper, vs. Arizona, 12/29/02
- Derrick Cullors, vs. New England, 9/7/98

MOST KICKOFFS RETURNED FOR TOUCHDOWN

1 16 times (last: Darren Sproles, vs. San Diego, 9/14/08)

LONGEST SCORING KICKOFF RETURN

- Noland Smith, vs. Kansas City, 12/17/67
- Darren Sproles, vs. San Diego, 9/14/08
- 100 Darrick Vaughn, vs. Atlanta, 9/10/00 99
- Dave Grayson, vs. Kansas City, 9/7/63 Dante Hall, at Kansas City, 12/19/04 Tamarick Vanover, vs. Kansas City, 10/27/96
- Lardarius Webb, at Baltimore, 11/1/09
- Andre Coleman, vs. San Diego, 11/19/95 Jimmy Smith, vs. Jacksonville, 12/3/95
- 89 Devin Hester, at Chicago, 11/25/07 Ronney Jenkins, at San Diego, 10/21/01 Leon Burton, at N.Y. Titans, 9/23/60

LONGEST NON-SCORING KICKOFF RETURN

528

- Reggie Barlow, vs. Jacksonville, 10/25/98 B.J. Sams, vs. Baltimore, 12/11/05
- Dave Grayson, vs. Kansas City, 10/11/64

OPPONENT INDIVIDUAL AND TEAM RECORDS

LONGEST NON-SCORING KICKOFF RETURN. CONT.

- Tamarick Vanover, at Kansas City, 11/16/97
- Reggie Jones, vs. San Diego, 11/11/01
- Ron Smith, at San Diego, 12/9/73
- Derrick Cullors, vs. New England, 9/7/98 Robert Brooks, at Green Bay, 10/10/93
- Anthony Hancock, vs. Kansas City, 12/19/82 Travis Minor, vs. Miami, 10/13/02

MOST INTERCEPTIONS

3 Mark Kelso, at Buffalo, 12/12/92 Ross Brupbacher, at Chicago, 12/12/76 Charlie Phillips, at Oakland, 12/8/75 Chris Fletcher, vs. San Diego, 11/30/75 (OT) Joe Beauchamp, at San Diego, 9/24/72 Ken Ellis, at Green Bay, 9/26/71 Johnny Robinson, at Kansas City, 12/6/70 Charley Warner, vs. Buffalo, 9/19/65 Bobby Ply, at Dallas, 12/9/62 Jim Norton, at Houston, 12/2/62

MOST YARDS ON INTERCEPTION RETURNS

- Terry McDaniel, at L.A. Raiders, 11/22/92
- Derrick Johnson, vs. Kansas City, 1/3/10
- Vencie Glenn, at San Diego, 11/29/87
- Stanley Richard, vs. San Diego, 9/4/94 Bobby Hunt, at Kansas City, 12/8/63
- Rod Woodson, vs. Oakland, 11/11/02
- 97 Julius Peppers, vs. Carolina, 10/10/04
- Joe Beauchamp, at San Diego, 9/24/72 Eric Turner, at Oakland, 9/20/98
- Jeff Dale, vs. San Diego, 11/9/86 Glen Edwards, vs. San Diego, 9/21/80

LONGEST SCORING INTERCEPTION RETURN

- Vencie Glenn, at San Diego, 11/29/87
- Stanley Richard, vs. San Diego, 9/4/94
- Rod Woodson, vs. Oakland, 11/11/02 Eric Turner, at Oakland, 9/20/98
- 86 Greg Townsend, at L.A. Raiders, 12/4/88
- Coy Bacon, vs. San Diego, 11/11/73
- George Martin, at N.Y. Giants, 11/23/86 Scott Turner, vs. San Diego, 11/19/00 78 75
- Gary Fencik, at Chicago, 12/20/81

Glen Edwards, vs. San Diego, 9/21/80 Aaron Brown, vs. Kansas City, 10/3/71 Gus Otto, vs. Oakland, 11/21/65

LONGEST NON-SCORING INTERCEPTION RETURN

- Julius Peppers, vs. Carolina, 10/10/04
- Ron Hall, vs. Boston, 9/18/66
- Robert Blackmon, at Seattle, 11/30/92 Doug Hart, at Green Bay, 9/26/71 Terry McDaniel, at L.A. Raiders, 11/22/92 (
- Terry McDaniel, at L.A. Raiders, 11/22/92 (2)
- Ken Riley, at Cincinnati, 10/19/69 Bobby Hunt, at Kansas City, 12/8/63 Lester Hayes, at Oakland, 12/1/80

Jim Norton, at Houston, 12/20/64 SCORING

MOST TOUCHDOWNS

LaDainian Tomlinson, vs. San Diego, 11/19/06 Curt Warner, at Seattle, 12/11/88 Eric Dickerson, at Indianapolis, 10/31/88 Chuck Muncie, at San Diego, 11/29/81 Lance Alworth, vs. San Diego, 12/1/68 Bert Coan, vs. Kansas City, 10/23/66 Frank Jackson, at Dallas, 12/10/62

3 27 times (last: J. Charles, vs. Kansas City, 1/3/10)

MOST POINTS SCORED

LaDainian Tomlinson, vs. San Diego, 11/19/06 Curt Warner, at Seattle, 12/11/88 Eric Dickerson, at Indianapolis, 10/31/88

Chuck Muncie, at San Diego, 11/29/81 Lance Alworth, San Diego, 12/1/68 Bert Coan, Kansas City, 10/23/66 Frank Jackson, at Dallas, 12/10/61

Gino Cappelletti, at Boston, 10/18/63 Gary Anderson, at Pittsburgh, 10/23/88 Gino Cappelletti, vs. Boston, 10/4/64

FIELD GOALS

MOST FIELD GOALS Jeff Wilkins, at St. Louis, 9/10/06 Gary Anderson, at Pittsburgh, 10/23/88

- Gino Cappelletti, vs. Boston, 10/4/64 Mike Vanderjagt, at Indianapolis, 1/6/02 Jeff Jaeger, at L.A. Raiders, 12/11/94 John Carney, at San Diego, 10/23/94 Nick Lowery, at Kansas City, 9/20/93 Don Cockroft, vs. Cleveland, 10/19/75
- Bruce Gossett, vs. San Francisco, 9/23/73 26 times (last: N. Kaeding, vs. San Diego, 11/22/09)

LONGEST FIELD GOAL

- Steve Cox, vs. Cleveland, 12/4/83
- Don Cockroft, vs. Cleveland, 10/29/72
- Rob Bironas, vs. Tennessee, 11/19/07 Sebastian Janikowski, at Oakland, 11/12/06
- Steve Christie, at Buffalo, 10/26/97 Dean Biasucci, vs. Indianapolis, 10/15/89 Morten Andersen, vs. New Orleans, 9/15/85 Raul Allegre, vs. Baltimore, 12/11/83
- Jan Stenerud, vs. Kansas City, 10/4/70 Seven times (last: S. Janikowski, vs. Oakland.

OPPONENT TEAM RECORDS

12/20/09)

MOST POINTS SCORED **Season**

- 473 1963 448 2008
- 438 1964 432 1961
- 409 2007 1967 404 1968
- 396 1994 393 1960

1965

392

- <u>Game</u> vs. Kansas City, 9/7/63 at San Diego, 12/22/63 vs. Kansas City, 10/23/66
 - at Indianapolis, 10/31/88 at San Diego, 10/20/68 vs. Houston, 11/5/61
 - at San Diego, 12/28/08 at Kansas City, 10/29/67 at Kansas City, 12/8/63 at Oakland, 9/10/67

TOTAL OFFENSE

MOST TOTAL PLAYS

- Game 93 vs. Pittsburgh, 9/22/74 (OT)
 - 92 vs. Cincinnati, 9/2/84 at Oakland, 10/16/77 at Baltimore, 11/10/74
 - vs. Indianapolis, 11/24/02 (OT) at Oakland, 12/17/60 at Kansas City, 10/24/76
 - vs. Houston, 10/13/63 Three times (last: vs. San Diego, 9/12/93)

OPPONENT TEAM RECORDS

MOST YARDS OF TOTAL OFFENSE Season 5.993 2008 (2.337 rush/3.656 pass) 1994 (1,752/4,155) 5.907 5,687 1984 (1,664/4,023) 5,609 1983 (1,938/3,671) 2000 (1,598/3,946) 5,544 5,471 1988 (2,538/2,933) 5,376 2007 (2,282/3,094) 1990 (1,963/3,382) 5,345 5,242 1980 (2,117/3,125) 5,223 2006 (1,813/3,410) Game at Oakland, 10/25/64 (207 rush/427 pass) vs. Kansas City, 10/23/66 (380/234) 634 614 vs. Houston, 11/5/61 (234/348) at San Diego, 10/20/68 (211/370) 571 at Cincinnati, 11/22/81 (184/387) 536 at Seattle, 12/20/86 (298/238) 532 at Oakland, 12/17/60 (220/312) 530 at Pittsburgh, 10/22/79 (236/294) 524 vs. Kansas City, 1/3/10 (317/207) 520 at Kansas City, 11/1/64 (137/383) HIGHEST AVERAGE GAIN PER PLAY

```
Season
  6.14
           1963 (828-5,081)
  6.05
          2008 (990-5,993)
  5.77
          1994 (1,023-5,907)
          2000 (962-5,544)
  5.76
  5.65
          1967 (921-5,201
          1960 (928-5,132)
  5.53
  5.52
          1990 (969-5,345)
  5.48
          1968 (917-5,024)
  5.47
          1964 (908-4,970)
  5.42 2007 (992-5,376)
Game
 10.30
          vs. San Diego, 10/6/63 (40-412)
          at San Diego, 10/20/68 (58-581)
          vs. Kansas City, 10/23/66 (63-614)
         at St. Louis, 9/4/00 (55-513)
vs. San Diego, 10/7/07 (55-484)
at Seattle, 12/20/86 (61-536)
  9.33
  8.80
  8.79
          vs. San Diego, 9/14/08 (52-456)
  8.77
         vs. Kansas City, 1/3/10 (60-524)
  8.73
```

at Oakland, 10/25/64 (73-628)

8.60

MOST RUSHES

```
Season 554 552
           1980
           1988
   549
541
526
509
502
501
          1978
           1960
           1975
          1983
           1979
          2007
   496
          1976
    489
          1992
          at New England, 11/28/76
          at Buffalo, 10/5/75
     60
          at Buffalo, 11/8/87
          vs. Oakland, 10/30/77
          vs. Chicago, 9/30/73
          at Chicago, 9/9/84
          vs. Dallas, 10/8/61
          vs. Detroit, 10/11/81
          at Kansas City, 12/7/80
          vs. Buffalo, 11/27/60
```

Most Yards Rushing		
Season		
2,538	1988	
2,337	2008	
2,282	2007	
2,145	1960	
2,117 2,076	1980 1967	
2,070	1964	
2,059	2009	
2,029	1966	
2,017	1987	
<u>Game</u>		
407	at Cincinnati, 10/22/00	
380	vs. Kansas City, 10/23/66	
332	at New England, 11/28/76	
317 302	vs. Kansas City, 1/3/10 at Chicago, 9/9/84	
298	at Seattle, 12/20/86	
293	at Buffalo, 10/5/76	
289	at San Diego, 12/28/08	
272	at San Diego, 10/18/64	
271	at Dallas, 11/13/60	

HIGHEST AVERAGE GAIN PER RUSH

Season				
4.98		(469-2,337)		
4.87		(424-2,064)		
4.73		(381-1,803)		
4.68		(444-2,076)		
4.65		(344-1,598)		
4.60		(441-2,029)		
4.60		(552-2,538)		
4.55		(501-2,282)		
4.50		(458-2,059)		
4.42		(456-2,017)		
Game (m	in. 10 i	rushes)		

at Cincinnati, 10/22/00 (37-407) vs. Kansas City, 10/23/66 (41-380) 9.27 vs. Kansas City, 1/3/10 (35-317) at San Diego, 12/22/63 (32-270) 9.06 vs. Oakland, 12/15/96 (13-105) 8.08 at Seattle, 12/20/86 (37-298) vs. N.Y. Jets, 11/8/92 (20-159) 8.05 7.95 at Minnesota, 9/29/91 (26-203) vs. Cincinnati, 9/21/97 (25-195) 7.71 at Green Bay, 12/28/03 (34-262)

MOST RUSHING TOUCHDOWNS

5 Four times (last: at San Diego, 12/28/08)

MOST PASS ATTEMPTS

eason	
632	1984
613	2005
596	1998
574	2000
568	1994
566	2002
	1996
562	1993
552	1983
547	1985

AM RECORDS

531

	OPPONENT T	ΓEΑ
Most Pas	s Attempts, cont.	0
62 60 59 56	at N.Y. Jets, 12/3/63 at New Orleans, 11/21/04 at New England, 10/8/95 vs. Houston, 10/17/65	
55 54	at New England, 9/24/06 vs. San Diego, 9/12/93 at Pittsburgh, 11/5/06	
53	vs. Kansas City, 10/17/94 vs. Kansas City, 11/16/86	
	vs. Washington, 10/9/05 vs. Oakland, 11/13/00 at San Diego, 11/29/98	<u> </u>
Most Cor	MPLETIONS	
<u>Season</u> 360	2002	
346	1984	
345 344	1998 2005	
333 327	2008 2006	<u> </u>
322	1994	
314 310	1993 2000	
308	2001	<u> </u>
<u>Game</u> 39	vs. New Orleans, 9/21/08	3
39 38 35	vs. New Orleans, 9/21/08 at Pittsburgh, 11/5/06 vs. Oakland, 12/30/01	
34	at New Orleans, 11/21/04	
	at New Orleans, 11/21/04 vs. Kansas City, 12/7/03 vs. Oakland, 11/11/02	
	vs. Kansas City, 10/17/94 vs. Indianapolis, 10/29/06	
32	vs. Indianapolis, 10/29/06 vs. St. Louis, 9/8/02	
31	Four times (last: at New England, 9/24/06)	
Most Yap	rds Passing (net yards)	'
Season 4,155	1994	
4,023	1984	
3,946 3,731	2000 1993	
3,671 3,656	1983	
3,656 3,648	2008 1998	١.
3,643	2005	[
3,410 3,394	2006 1963	8
<u>Game</u>		
433 427	at St. Louis, 9/4/00 at Oakland, 10/25/64	
425	at New Orleans, 12/3/00	
414 406	vs. New Orleans, 9/21/08 vs. Seattle, 11/25/84	
403	at Pittsburgh, 11/5/06 vs. N.Y. Jets, 9/24/67	
399 393	vs. N.Y. Jets, 9/24/67 vs. Kansas City. 10/17/94	9
387	vs. Kansas City, 10/17/94 at Cincinnati, 11/22/81	`
Ш юшгет (1	at San Diego, 10/20/68 COMPLETION PERCENTAGE	
Season	JUMFLETION FERGENTAGE	
.673	2008 (333-495)	
.636 .609	2002 (360-566) 2007 (279-458)	
.608	2006 (327-538)	
.601 .598	1980 (270-449) 2001 (308-515)	
.593	2001 (308-515) 1990 (284-479)]
584	2009 (298-510)	1

```
Game (min. 10 attempts)
.917 vs. Oakland, 11/2
.895 vs. Oakland, 11/2
             vs. Oakland, 11/23/08 (11-12)
vs. Oakland, 11/23/08 (11-12)
vs. Oakland, 11/11/02 (34-38)
at New Orleans, 11/20/88 (20-23)
at Seattle, 12/11/88 (19-22)
vs. Indianapolis, 10/29/06 (32-39)
               vs. New Orleans, 9/21/08 (39-48)
                at Atlanta, 11/26/72 (13-16)
              at Kansas City, 12/16/01 (17-21) (0T) at Baltimore, 11/1/09 (20-25) vs. New Orleans, 12/24/94 (28-35)
                vs. Oakland, 10/17/76 (16-20)
 MOST TOUCHDOWN PASSES THROWN
 Season
        40
30
29
28
                1961
1964
                1998
                1994
        27
26
25
                1967
                2000.
                2007, 1968, 1960
Game
                at Kansas City, 11/1/64
                10 times (last: at San Diego, 12/12/71)
 MOST FIRST DOWNS
 Season
     327
322
321
321
316
                1995
1983
1988
                1984
      311
      306
                2007
                1990
      303
                1994
                 1980
      298
               2002
 Game
               vs. Pittsburgh, 9/22/74 (OT) at Indianapolis, 9/30/07
        33
        30
              at Buffalo, 9/18/89
vs. Cincinnati, 9/2/84
vs. Seattle, 10/20/83
        29
                vs. Kansas City, 10/24/76
                at Oakland, 10/25/64
               at Oakland, 12/17/60
Eight times (last: at San Diego, 12/28/08)
 MOST FIRST DOWNS RUSHING
 Season
140
125
122
121
                1980
                1975
      119
                2007
      115
                1967
      114
                1995
      112
                1960
      110
                1990
<u>Game</u>
              at New England, 11/28/76
at Indianapolis, 9/30/07
at San Diego, 12/28/08
at Seattle, 12/11/88
        18
        16
                at Indianapolis, 10/31/88
                at Kansas City, 12/7/80
vs. Pittsburgh, 9/22/74 (OT)
       vs. Houston, 11/12/67
15 Eight times (last: at New England, 10/20/08)
 MOST FIRST DOWNS PASSING
Season
206
       189
                2000
                2008
      186
                1995
       185
                1983
       183
                2006, 2005, 1998
       182
                1994
                1993, 1990
      181
```

530

.584

1992 (268-462)

1999 (273-471)

OPPONENT TEAM RECORDS

MOST FIRST DOWNS PASSING, CONT. at San Diego, 11/28/82 21 at Pittsburgh, 11/5/06 vs. Kansas City, 12/7/03 vs. Oakland, 12/30/01 vs. Kansas City, 10/17/94 vs. L.A. Rams, 11/27/88 vs. Seattle, 11/20/83 vs. San Diego, 12/1/68 vs. New Orleans, 9/21/08 at Seattle, 12/15/84 vs. Green Bav. 10/15/84

MOST FIRST DOWNS BY PENALTY

```
2005
        2001
         1997
         1969
   29
        1996
   28
        1976
         1966
   27
        1979
   26
        1987, 1972
Game
        at San Diego, 11/30/97
    6
        vs. Cincinnati, 9/21/97
        vs. Oakland, 12/15/96
        at Oakland, 11/9/69
        vs. Miami, 12/4/66
       11 times (last: at San Diego, 12/1/02) (OT)
```

```
MOST PUNTS
Season
     95
           1977
    94
           1997
           1985
           1999
    91
          1976
    89
           1970
    88
          1998, 1981, 1979, 1978
Game
     12
         at Seattle, 11/28/93
         at Chicago, 12/12/76
     11
          vs. San Diego, 11/30/75 (OT)
         vs. Philadelphia, 10/4/98
at Baltimore, 9/11/83
          at Buffalo, 9/25/77
          at Buffalo, 9/20/70
          vs. San Diego, 11/2/69
          vs. Cincinnati, 10/6/68
          vs. Oakland, 11/20/66
```

```
HIGHEST PUNTING AVERAGE
Season
         2001 (77-3,618)
  47.0
  46.4
         2008 (52-2,413)
         2009 (76-3,520)
  46.3
  46.1
         1996 (83-3,825)
  45.8
         1965 (73-3,347)
  45.7
         1971 (67-3,061)
  45.2
         1972 (66-2,980)
  44.9
         1970 (89-3,998)
  44.9
         2005 (81-3,633)
  44.7
         2004 (95-4,250)
Game (min. 4 punts)
 59.00 vs. Oakland, 12/24/05 (5-295)
 57.40 vs. N.Y. Jets, 9/21/69 (5-287)
        vs. San Diego, 10/6/96 (6-340)
 56.20 at Indianapolis, 10/13/85 (5-281)
 55.80 vs. San Diego, 11/11/01 (5-279)
         vs. Seattle, 12/1/96 (5-276)
 55.20
```

```
55.13 vs. N.Y. Giants. 9/10/01 (8-441)
55 00
       at Oakland, 10/15/06 (4-220)
54.71
       vs. N.Y. Jets, 10/3/65 (7-383)
       at Kansas City, 12/19/65 (5-272)
```

MOST PUNT RETURNS

```
Season
    56
         1970
    55
         1983
    54
          1977
    52
          1980
          1979
    48
         2001
    47
         1978
         2003, 1981, 1968
    46
Game
         at Oakland, 9/10/67
         at Buffalo, 11/19/67
         vs. Washington, 11/18/01
         vs. Kansas City, 12/5/99
         at Chicago, 9/9/84
          at Baltimore, 9/11/83
         at L.A. Raiders, 12/26/82
          at San Diego, 11/14/76
          at Cincinnati, 9/12/76
         vs. Houston, 11/16/69
```

MOST PUNT RETURN YARDS

Season

```
718
         1967
   600
         1999
   560
         2003
   534
         1975
   529
526
         1974
         1964
   524
         1983
   517
         2001
   480
         1979
   468
         1971
Game
         at Oakland, 9/10/67
   143
   142
         at N.Y. Titans, 9/24/61
   134
         at Cleveland, 10/27/74
         at Cincinnati, 10/8/72
         vs. Kansas City, 12/5/99
   129
         at Oakland, 10/10/99
   123
         at Kansas City, 10/18/87
   118
         at Kansas City, 12/19/65
   105
         at Kansas City, 10/5/03
         at New England, 11/28/76
   101
         at Dallas, 11/22/01
```

MOST PUNT RETURN TOUCHDOWNS

Season 2	2007, 1987, 1961
Game 2	at. N.Y. Titans, 9/24/61

KICKOFF RETURNS

MOST KICKOFF RETURNS

111001 11101	COLL LIFTOL
Season	
90	2000
89	1998
	1997
81	2002
77	1995
76	1996
73	2003
72	1989
70	1999
	1994

OPP. TM. RECORDS / POST IND. RECORDS - SERVICE / OFFENSE

MOST KICKOFF RETURNS. CONT.

Game

at Kansas City, 12/6/09 vs. Cleveland, 10/15/00 at San Diego, 12/9/73 at Houston, 10/14/73

11 times (last: at Chicago, 11/25/07) (OT)

MOST KICKOFF RETURN YARDS

Season 2,006 1,934 1,827 1,781 1,696 1,679	1998 2000 1997 2002 2005 2003
1,671	1995
1,635 1,602	2004 1996
1,554	2008
Game	
257	vs. Atlanta, 9/10/00
238	at Kansas City, 10/8/66
223	vs. Jacksonville, 10/25/98
215	vs. Miami, 10/13/02 at Houston, 9/3/66
214	vs. Kansas City, 10/11/64
212	vs. San Diego, 9/14/08 at Cincinnati, 11/1/98
202	vs. Kansas City, 10/23/66
201	vs. L.A. Raiders, 9/7/86
MOST KICK	NEE RETURN TOUCHDOWNS

Most Kickoff Return Touchdowns

_	
Season	
0000011	
Season	

2 1995 <u>Game</u>

17 times (last: at Baltimore, 11/1/09)

FEWEST OPPONENT PENALTIES

```
Season
    61
          1963
          1960
    62
    63
          1982 (players' strike; nine-game season)
    64
         1968
    75
         1966
    76
         1962
    78
         2009, 1974, 1971
```

at Miami, 12/21/98 at Oakland, 12/19/71

FEWEST OPPONENT PENALTY YARDS

I LIVLOI O	I ONEN I ENALL I TANDO
Season	
516	1963
571	1982 (players' strike; nine-game season)
	1966
573	1964
585	1974
628	2007
	1967
633	1960
678	1962
715	1992
	1976
<u>Game</u>	
Λ	at Miami 12/21/08

Game

		1010
ıme		
	0	at Miami, 12/21/98
		at Oakland, 12/19/71
	4	at Miami, 12/20/75
	5	vs. Kansas City, 12/7/08
		at San Diego, 12/1/02 (OT)
		at Kansas City, 12/7/86
		vs. Kansas City, 12/14/85
		vs. Minnesota, 11/18/84
		at Houston, 9/3/66
		vs. Boston, 11/11/62

Postseason Records

MOST POSTSEASON GAMES

John Elway, 1983-98 22 Tyrone Braxton, 1987-93, '95-99 Steve Atwater, 1989-98 Jason Elam, 1993-2007 Ken Lanier, 1981-92, 94 Karl Mecklenburg, 1983-94

Tom Nalen, 1994-2008 Dennis Smith, 1981-94 Rod Smith, 1995-2007 Keith Burns, 1994-98, '00-03, '05-06

Simon Fletcher, 1985-95 Greg Kragen, 1985-95 Randy Robbins, 1984-91 Shannon Sharpe, 1990-99, '02-03

Keith Bishop, 1980-89 Dwayne Carswell, 1994-2005 Rick Dennison, 1982-90 Mike Horan, 1986-92 Clarence Kay, 1984-92 Garv Kubiak, 1983-91 Trevor Pryce, 1997-2005 Steve Sewell, 1985-92 Sammy Winder, 1982-90

MOST POSTSEASON STARTS

John Elway, 1983-98 Steve Atwater, 1989-98

Tyrone Braxton, 1987-93, '95-99 Ken Lanier, 1981-92, '94 Karl Mecklenburg, 1983-94 Tom Nalen, 1994-2008 Dennis Smith, 1981-94

Shannon Sharpe, 1990-99, '02-03 Gred Kragen, 1985-95 Rod Smith, 1995-2007

Keith Bishop, 1980-89

Steve Foley, 1976-86 Tom Jackson, 1973-86 Louis Wright, 1975-86

TOTAL OFFENSE

MOST TOTAL PLAYS (COMBINED PASS PLAYS, RUSH ATT., REC.)

Career

John Elway, 1983-98 785 Terrell Davis, 1995-2002 Sammy Winder, 1982-90 164

Jake Plummer, 2003-06 148 Craig Morton, 1977-82

Game

Elway, at L.A. Raiders, 1/9/94 Elway, vs. Jacksonville, 1/4/97 43 Elway, vs. N.Y. Giants, 1/25/87

Elway, at Cleveland, 1/11/87 (OT) Elway, vs. Cleveland, 1/14/90

Elway, vs. Washington, 1/31/88 Elway, vs. Pittsburgh, 12/30/84

MOST YARDS TOTAL OFFENSE (COMBINED RUSHING AND PASSING YARDS)

533

John Elway, 1983-98 (461/4,964) 1,140 Terrell Davis. 1995-2002 (1.140/0) Jake Plummer, 2003-06 (56/885)

Craig Morton, 1977-82 (-4/605) Sammy Winder, 1982-90 (461/0)

Gary Kubiak, 1983-91 (19/212)

Postseason Individual Records — Offense

MOST YARDS TOTAL OFFENSE, CAREER, CONT.

- Norris Weese, 1976-79 (69/140) Bobby Humphrey, 1989-91 (169/0)
- Derek Loville, 1997-99 (152/0)
- 145 Mike Anderson, 2000-05 (145/0)

Game

- Elway, vs. Cleveland, 1/14/90 (39/385)
- Elway, vs. Atlanta, 1/31/99 (2/336)
- 331 Elway, vs. N.Y. Giants, 1/25/87 (27/304)
- Elway, vs. N.1. Glaffis, 1/25/87 (27/304) Elway, vs. L.A. Raiders, 1/9/94 (23/302) Elway, vs. Cleveland, 1/17/88 (36/281)
- Elway, at Cleveland, 1/11/87 (56/244) (OT)
- Elway, vs. Houston, 1/4/92 (39/257)
- 289 Elway, vs. Washington, 1/31/88 (32/257)
- Plummer, at Indianapolis, 1/9/05 (0/284)
- Elway, vs. Pittsburgh, 1/7/90 (44/239)

MOST RUSHES

Career

- Terrell Davis, 1995-2002
- Sammy Winder, 1982-90
- John Élway, 1983-98
- Mike Anderson, 2000-05 Bobby Humphrey, 1989-91
- Otis Armstrong, 1973-80 Gaston Green, 1991-92
- Rob Lytle, 1977-83
- 29 Gene Lang, 1984-87
- Steve Sewell, 1985-92 26

<u>Game</u>

- Davis, vs. N.Y. Jets, 1/17/99
- Davis, vs. Jacksonville, 12/27/97
- Davis, vs. Green Bay, 1/25/98
- Davis, at Pittsburgh, 1/11/98 26
- Winder, at Cleveland, 1/11/87 (OT) Davis, vs. Atlanta, 1/31/99
- Davis, at Kansas City, 1/4/98 Davis, vs. Miami, 1/9/99
- Winder, vs. Cleveland, 1/14/90
- Winder, vs. Cleveland, 1/17/88

MOST RUSHING YARDS

- 1,140 Terrell Davis, 1995-2002
- John Elway, 1983-98 461
- Sammy Winder, 1982-90
- Bobby Humphrey, 1989-91
- 152 Derek Loville, 1997-99
- 145
- Mike Anderson, 2000-05
- Otis Armstrong, 1973-80 141 Gene Lang, 1984-87 138
- 112 Gaston Green, 1991-92
- Tatum Bell, 2004-06, '08 99

Game

- Davis, vs. Miami, 1/9/99
- Davis, vs. Jacksonville, 12/27/97
- 167 Davis, vs. N.Y. Jets, 1/17/99
- Davis, vs. Green Bay, 1/25/98 157
- Davis, at Pittsburgh, 1/11/98
- Loville, vs. Jacksonville, 12/27/97
- Davis, vs. Atlanta, 1/31/99
- Winder, vs. New England, 1/4/87
- Davis, at Kansas City, 1/4/98
- Davis, vs. Jacksonville, 1/4/97

HIGHEST RUSHING AVERAGE

Career (min. 10 carries)

- Derek Loville, 1997-99 (25-152)
- Terrell Davis, 1995-2002 (204-1.140) John Elway, 1983-98 (94-461)
- Gene Lang, 1984-87 (29-138)
- Bobby Humphrey, 1989-91 (38-169)
- Tatum Bell, 2004-06, '08 (23-99)

- Clinton Portis, 2002-03 (17-68)
- 4.2 Otis Armstrong, 1973-80 (38-141) Steve Sewell, 1985-92 (26-94)
- 3.6
- Jim Jensen, 1977-80 (10-36)

Game (min. 10 carries)

- Davis, vs. Miami, 1/9/99 (21-199) Loville, vs. Jacksonville, 12/27/97 (11-103)
- Davis, vs. Jacksonville, 1/4/97 (14-91)
- 5.9 Davis, vs. Jacksonville, 12/27/97 (31-184) Winder, vs. New England, 1/4/87 (19-102)
- 5.4
- Davis, at Pittsburgh, 1/11/98 (26-139) 5.2
- Davis, vs. Green Bay, 1/25/98 (30-157) Davis, vs. N.Y. Jets, 1/17/99 (32-167) 5.2
- Humphrey, vs. San Francisco, 1/28/90 (12-61)
- Humphrey, vs. Pittsburgh, 1/7/90 (18-85)

MOST RUSHING TOUCHDOWNS

Career

- Terrell Davis, 1995-2002
- John Elway, 1983-98
- Mike Anderson, 2000-05
- Derek Loville, 1997-99 M. Bratton, H. Griffith, V. Hebron, G. Lang,
- G. Lewis, R. Lytle O. Armstrong, T. Bell, J. Keyworth, G. Kubiak, D. Preston, S. Sewell, G. Willhite, S. Winder

Game

- Terrell Davis, vs. Green Bay, 1/25/98
- Mike Anderson, vs. New England, 1/14/06 Howard Griffith, vs. Atlanta, 1/31/99
- Terrell Davis, vs. Miami, 1/9/99
- Terrell Davis, at Kansas City, 1/4/98 Terrell Davis, vs. Jacksonville, 12/27/97
- Derek Loville, vs. Jacksonville, 12/27/97 Melvin Bratton, vs. Pittsburgh, 1/7/90 Greg Lewis, vs. Houston, 1/4/92

LONGEST RUN FROM SCRIMMAGE

- Terrell Davis, vs. Miami, 1/9/99
- 59 Terrell Davis, vs. Jacksonville, 12/27/97
- Terrell Davis, vs. Jacksonville, 1/4/97
- Derek Loville, vs. Jacksonville, 12/27/97 44
- 43 Terrell Davis, at Pittsburgh, 1/11/98 42
- Gene Lang, vs. Cleveland, 1/17/88 Terrell Davis, at Kansas City, 1/4/98 41
- Sammy Winder, at Seattle, 12/24/83
- Bobby Humphrey, vs. San Francisco, 1/28/90 John Elway, at Cleveland, 1/11/87

MOST PASS ATTEMPTS

Career

534

- John Elway, 1983-98 651
- 120 Jake Plummer, 2003-06
- 90 Craig Morton, 1977-82
- 28 Gus Frerotte, 2000-01
- Norris Weese, 1976-79 26
- Gary Kubiak, 1983-91
- Steve DeBerg, 1981-83
- Jarious Jackson, 2000-03
- Tommy Maddox, 1992-93

2 Steve Sewell, 1985-92

- <u>Game</u> Elway, at L.A. Raiders, 1/9/94 38 Elway, vs. Jacksonville, 1/4/97
 - Elway, vs. Washington, 1/31/88 Elway, at Cleveland, 1/11/87 (OT)
 - Elway, vs. N.Y. Giants, 1/25/87 Elway, vs. Pittsburgh, 12/30/84
 - Elway, vs. Cleveland, 1/14/90 34 Plummer, at Indianapolis, 1/9/05
 - Elway, vs. N.Y. Jets. 1/17/99 33 Elway, vs. Houston, 1/4/92



POSTSEASON INDIVIDUAL RECORDS — PASSING

MOST COMPLETIONS

Career

- 355
- John Elway, 1983-1998 Jake Plummer, 2003-06 80
- Craig Morton, 1977-82 42
- 16 Gary Kubiak, 1983-91
- Steve DeBerg, 1981-83 14
- 13 12 Gus Frerotte, 2000-01
- Norris Weese, 1976-79 Jarious Jackson, 2000-03
- Tommy Maddox, 1992-93 Steve Sewell, 1985-92

<u>Game</u> 29

- Elway, at L.A. Raiders, 1/9/94
- Elway, vs. Jacksonville, 1/4/97
- Plummer, at Indianapolis, 1/9/05
- Plummer, at Indianapolis, 1/4/04 22
- Elway, vs. N.Y. Giants, 1/25/87 Elway, at Cleveland, 1/11/87 (OT)
- Elway, vs. Cleveland, 1/14/90 Elway, at Pittsburgh, 12/30/94 Elway, vs. Houston, 1/4/92

HIGHEST COMPLETION PERCENTAGE

- Career (min. 15 passes) Gary Kubiak, 1983-91 (16-19)
 - Steve DeBerg, 1981-83 (14-19)
- Jake Plummer, 2003-06 (80-120)
- John Elway, 1983-98 (355-651) 467
- Craig Morton, 1977-82 (42-90) .464 Gus Frerotte, 2000-01 (13-28)

Norris Weese, 1976-79 (12-26)

- Game (min. 12 passes)
- III. 12 разовај Киbiak, at Buffalo, 1/12/92 (11-12) Plummer, at Indianapolis, 1/4/04 (23-30) DeBerg, at Seattle, 12/24/83 (14-19)
- Plummer, at Indianapolis, 1/9/05 (24-34)
- Elway, vs. Jacksonville, 12/27/97 (16-24) Elway, at Seattle, 12/24/83 (10-15) Elway, vs. Jacksonville, 1/4/97 (25-38)
- Elway, vs. Atlanta, 1/31/99 (18-29) Elway, at L.A. Raiders, 1/9/94 (29-47)

Elway, vs. Miami, 1/9/99 (14-23) MOST PASSING YARDS

- Career
- 4,964 John Elway, 1983-98
- Jake Plummer, 2003-06
- 605 Craig Morton, 1977-82 212
- Gary Kubiak, 1983-91 Norris Weese, 1976-79
- Steve DeBerg, 1981-83
- Gus Frerotte, 2000-01 Jarious Jackson, 2000-03
- 52 Gerald Willhite, 1982-88

34 Tommy Maddox, 1992-93

- Elway, vs. Cleveland, 1/14/90
- Elway, vs. Atlanta, 1/31/99
- Elway, vs. N.Y. Giants, 1/25/87
- Elway, at L.A. Raiders, 1/9/94 Plummer, at Indianapolis, 1/9/05
- Elway, vs. Cleveland, 1/17/88
- Elway, vs. Houston, 1/10/88 Elway, vs. Houston, 1/4/92 Elway, vs. Washington, 1/31/88

Elway, vs. New England, 1/4/87

MOST TOUCHDOWN PASSES

Career

Game

- John Elway, 1983-98
- Jake Plummer, 2003-06 Craig Morton, 1977-82

<u>Game</u>

Elway, at L.A. Raiders, 1/9/94 Elway, vs. Cleveland, 1/14/90 Elway, vs. Cleveland, 1/17/88

Steve DeBerg, 1981-83

Plummer, at Indianapolis, 1/9/05 Elway, at Pittsburgh, 1/11/98 Elway, vs. Jacksonville, 1/4/97 Elway, vs. Houston, 1/10/88 Elway, vs. Pittsburgh, 12/30/84 Morton, vs. Oakland, 1/1/78 Morton, vs. Pittsburgh, 12/24/77

MOST INTERCEPTIONS THROWN

Career

- John Elway, 1983-98
- Jake Plummer, 2003-06
- Craig Morton, 1977-82 Gus Frerotte, 2000-01 Steve DeBerg, 1981-83

- Morton, vs. Dallas, 1/15/78
- Elway, vs. Washington, 1/31/88 Plummer, vs. Pittsburgh, 1/22/06 Plummer, at Indianapolis, 1/4/04 Elway, vs. San Francisco, 1/28/90
- Elway, vs. New England, 1/4/87 Elway, vs. Pittsburgh, 12/30/84 18 times (last: Plummer, vs. N.E., 1/14/06)

BEST INTERCEPTION AVOIDANCE PERCENTAGE

- Career (min. 15 passes) Gary Kubiak, 1983-91 (0-19)
- Norris Weese, 1976-79 (0-26)
- John Elway, 1983-98 (21-651) Gus Frerotte, 2000-01 (1-28)
- Jake Plummer, 2003-06 (6-120) Steve DeBerg, 1981-83 (1-19)

Craig Morton, 1977-82 (6-90)

- HIGHEST AVERAGE GAIN PER ATTEMPT
- Career (min. 15 passes) 11.16 Gary Kubiak, 1983-91 (19-212)
- John Elway, 1983-98 (651-4,964)
- Jake Plummer, 2003-06 (120-885)
- Steve DeBerg, 1981-83 (19-131) Craig Morton, 1977-82 (90-605)

Norris Weese, 1976-79 (26-140) Gus Frerotte, 2000-01 (28-124)

- HIGHEST AVERAGE GAIN PER COMPLETION
- Career (min. 15 passes)
- 14.40 Craig Morton, 1977-82 (42-605)
- John Elway, 1983-98 (355-4,964) Gary Kubiák, 1983-91 (16-212)
- Norris Weese, 1976-79 (12-140) Jake Plummer, 2003-06 (80-885)

9 54 Gus Frerotte, 2000-01 (13-124) 9.36 Steve DeBerg, 1981-83 (14-131)

- HIGHEST PASSER RATING
- Career (min. 15 passes)
 - Gary Kubiak, 1983-91 (19 att.) Steve DeBerg, 1981-83 (19 att.) Jake Plummer, 2003-06 (120 att.)
 - John Elway, 1983-98 (651 att.) 79.7 Norris Weese, 1976-79 (26 att.) Craig Morton, 1977-82 (90 att.)

Gus Frerotte, 2000-01 (28 att.)

Game (min. 12 passes) 120.7 Elway, vs. Cleveland, 1/14/90 (36 att.) 114.4 Elway, vs. Cleveland, 1/17/88 (26 att.)

44.3

- LONGEST PASS PLAY John Elway to Rod Smith, vs. Atlanta, 1/31/99
 - John Elway to Mark Jackson, vs. Cleveland, 1/17/88
- Craig Morton to Haven Moses, vs. Oakland, 1/1/78 John Elway to Michael Young, vs. Cleveland, 1/14/90
- John Elway to Ricky Nattiel, vs. Washington, 1/31/88 John Elway to Vance Johnson, vs. Houston, 1/10/88 John Elway to Vance Johnson, vs. N.Y. Giants, 1/25/87

Postseason Ind. Records — Receiving / INTs / Sacks

LONGEST PASS PLAY, CONT.

- John Elway to Michael Young, vs. Cleveland, 1/14/90 Gerald Willhite to Steve Watson, vs. Pittsburgh, 12/30/84
- John Elway to Mark Jackson, vs. Pittsburgh, 1/7/90

MOST RECEPTIONS

- Rod Smith, 1995-2007
- Shannon Sharpe, 1990-99, '02-03
- Vance Johnson, 1985-93, '95
- Ed McCaffrey, 1995-2003 Steve Sewell, 1985-92
- Steve Watson, 1979-87
- Mark Jackson, 1986-92
- Sammy Winder, 1982-90 Terrell Davis, 1995-2002
- Ricky Nattiel, 1987-92 Haven Moses, 1972-81

Game

- Sharpe, at L.A. Raiders, 1/9/94
- Watson, vs. Pittsburgh, 12/30/84
- McCaffrey, at Baltimore, 12/31/00
- V. Johnson, at Buffalo, 1/12/92 R. Smith, at Indianapolis, 1/9/05 Davis, vs. Jacksonville, 1/4/97
- Sewell, at Buffalo, 1/12/92 V. Johnson, vs. Cleveland, 1/14/90
- Myles, at Seattle, 12/24/83 R. Smith, vs. New England, 1/14/06 R. Smith, at Pittsburgh, 1/11/98

MOST RECEIVING YARDS

Career

- Rod Smith, 1995-2007
- Vance Johnson, 1985-93, '95
- Shannon Sharpe, 1990-99, '02-03
- Ed McCaffrey, 1995-2003
- 422 Mark Jackson, 1986-92
- Steve Sewell, 1985-92
- Steve Watson, 1979-87
- 314 Haven Moses, 1972-81
- 255 Michael Young, 1989-92
- Ricky Nattiel, 1987-92 251

Game

- Watson, vs. Pittsburgh, 12/30/84 Moses, vs. Oakland, 1/1/78 177
- Sharpe, at L.A. Raiders, 1/9/94
- 152 R. Smith, vs. Atlanta, 1/31/99
- Jackson, vs. Cleveland, 1/17/88
- Young, vs Cleveland, 1/14/90
- 121 V. Johnson, vs. N.Y. Giants, 1/25/87
- Jackson, vs. Pittsburgh, 1/7/90
- V. Johnson, vs. Houston, 1/10/88
- V. Johnson, at Buffalo, 1/12/92

HIGHEST AVERAGE GAIN PER RECEPTION

Career (min. 5 receptions)

- 24.2 Haven Moses, 1972-81 (13-314)
- Michael Young, 1989-92 (11-255) Mark Jackson, 1986-92 (20-422)
- Ricky Nattiel, 1987-92 (13-251)
- 19.3 Jack Dolbin, 1975-79 (7-135)
- Rod Smith, 1995-2007 (49-860) 17.6
- Vance Johnson, 1985-93, '95 (41-719) 17.5 Steve Watson, 1979-87 (21-358)
- 15.9 Jeb Putzier, 2002-05, '08 (10-159)
- 15.2 Ashley Lelie, 2002-05 (10-152)

Game (min. 4 receptions)

- 33.60 Moses, vs. Oakland, 1/1/78 (5-168)
- Jackson, vs. Cleveland, 1/17/88 (4-134)
- R. Smith, vs. Atlanta, 1/31/99 (5-152)
- V. Johnson, vs. Houston, 1/10/88 (4-105)
- 24 20
- V. Johnson, vs. N.Y. Giants, 1/25/87 (5-121)

22.25 V. Johnson, vs. New England, 1/4/87 (4-89) 22.20 Jackson, vs. Pittsburgh, 1/7/90 (5-111)

MOST RECEIVING TOUCHDOWNS

Career

- Rod Smith, 1995-2007
- Vance Johnson, 1985-93, '95
- Howard Griffith, Mark Jackson, Clarence Kav. Ed McCaffrey, Haven Moses, Ricky Nattiel, Shannon Sharpe, Sammy Winder
- 12 players (last: Lelie vs. N.E., 1/14/06)

<u>Game</u>

Kay, vs. Houston, 1/10/88 Moses, vs. Oakland, 1/1/78

INTERCEPTIONS

MOST INTERCEPTIONS

Career

- Darrien Gordon, 1997-98
- Tyrone Braxton, 1987-93, '95-99
- Bob Swenson, 1975-83 Darrius Johnson, 1996-99 Dennis Smith, 1981-94 Tom Jackson, 1973-86

<u>Game</u>

Gordon, vs. Atlanta, 1/31/99 Gordon, vs. N.Y. Jets. 1/17/99 D. Smith, vs. Cleveland, 1/14/90 T. Jackson, vs. Pittsburgh, 12/24/77

MOST YARDS ON INTERCEPTION RETURNS

Career

- Darrien Gordon, 1997-98 100 Champ Bailey, 2004-09
- 76 Darrius Johnson, 1996-99
- 57
- Mark Haynes, 1986-89 Tom Jackson, 1973-86 49
- 26 Jim Rvan, 1979-88

Game

- Gordon, vs. Atlanta, 1/31/99
- 100 Bailey, vs. New England, 1/14/06
- 57 Haynes, vs. Houston, 1/10/88
- T. Jackson, vs. Pittsburgh, 12/24/77
- Gordon, vs. N.Y. Jets, 1/17/99
- D. Johnson, vs. Miami, 1/9/99
- D. Johnson, vs. Atlanta, 1/31/99 26 Ryan, at Cleveland, 1/11/87 (OT)
- Mecklenburg, vs. Houston, 1/10/88

LONGEST INTERCEPTION RETURN

- Champ Bailey, vs. New England, 1/14/06 Darrien Gordon, vs. Atlanta, 1/31/99
- 57 Mark Havnes, vs. Houston, 1/10/88
- 50 Darrien Gordon, vs. Atlanta, 1/31/99
- Darrius Johnson, vs. Miami, 1/9/99 48 32
- Tom Jackson, vs. Pittsburgh, 12/24/77 30 Darrien Gordon, vs. N.Y. Jets, 1/17/99
- 28 Darrius Johnson, vs. Atlanta, 1/31/99
- 26 Jim Ryan, at Cleveland, 1/11/87
- Karl Mecklenburg, vs. Houston, 1/10/88

MOST SACKS

Career

- Simon Fletcher, 1985-95
- Rulon Jones, 1980-88 Neil Smith, 1997-99
- Rubin Carter, 1975-86 Maa Tanuvasa, 1995-2000 Alfred Williams, 1996-99 Karl Mecklenburg, 1983-94 Jim Rvan, 1979-88 Lyle Alzado, 1971-78

Postseason Ind. Records — Sacks / Punts / Returns

MOST SACKS, CONT.

Game

N. Smith, at Kansas City, 1/4/98
A. Williams, at Kansas City, 1/4/98 Fletcher, at L.A. Raiders, 1/9/94 Fletcher, vs. Cleveland, 1/14/90 R. Jones, vs. New England, 1/4/87 Alzado, vs. Dallas, 1/15/78 Carter, vs. Dallas, 1/15/78

Most Punts

- Career
 - Mike Horan, 1986-2002
 - Tom Rouen, 1993-2002
 - Bucky Dilts, 1977-78
 - 10 Luke Prestridge, 1979-83 Todd Sauerbrun, 2005, '07

Game

- Rouen, at Baltimore, 12/31/00 Rouen, vs. N.Y. Jets, 1/17/99
- Horan, vs. Washington, 1/31/88 Sauerbrun, vs. New England, 1/14/06
- Rouen, at Kansas City, 1/4/98 Horan, at Buffalo, 1/12/92 Horan, vs. San Francisco, 1/28/90 Horan, at Cleveland, 1/11/87 (OT) Prestridge, at Houston, 12/23/79 Dilts, vs. Pittsburgh, 12/30/78

HIGHEST AVERAGE PER PUNT

Career (min. 10 punts)

- 45.70 Luke Prestridge, 1979-83 (10-457)
- Mike Horan, 1986-2002 (46-1,938) Tom Rouen, 1993-2002 (45-1,762)
- 37.26 Bucky Dilts, 1977-78 (19-708)

- Game (min. 4 punts)
- Horan, vs. New England, 1/4/87 (5-245)
- Prestridge, at Seattle, 12/24/83 (4-191) Horan, vs. Cleveland, 1/14/90 (5-232)
- Sauerbrun, vs. New England, 1/14/06 (6-274) Rouen, vs. N.Y. Jets, 1/17/99 (7-317)
- 45.29 Prestridge, at Houston, 12/23/79 (6-266)

LONGEST PUNT 76 Mike Horan, at Buffalo. 1/12/92

PUNT RETUR

MOST PUNT RETURNS

Career

- Vance Johnson, 1985-93, '95
- Darrien Gordon, 1997-98
- Rick Upchurch, 1975-83 10
- Gerald Willhite, 1982-88
- Kevin Clark, 1987-88, '90-91 Deltha O'Neal, 2000-03 Glyn Milburn, 1993-95

- Zach Thomas, 1983-84 <u>Game</u> Gordon, vs. N.Y. Jets, 1/17/99
 - V. Johnson, vs. Cleveland, 1/14/90
 - O'Neal, at Baltimore, 12/31/00 Milburn, at L.A. Raiders, 1/9/94 V. Johnson, at Buffalo, 1/12/92 Willhite, at Cleveland, 1/11/87 (OT)

Z. Thomas, at Seattle, 12/24/83

V. Johnson, vs. New England, 1/4/87

Upchurch, vs. Dallas, 1/15/78 MOST YARDS ON PUNT RETURNS

- Darrien Gordon, 1997-98
- Vance Johnson, 1985-93, '95 Rick Upchurch, 1975-83
- Kevin Clark, 1987-88, '90-9' Gerald Willhite, 1982-88
- Glyn Milburn, 1993-95

Game

- 79
- Gordon, vs. N.Y. Jets, 1/17/99 Milburn, at L.A. Raiders, 1/9/94 38
- Gordon, at Kansas City, 1/4/98 V. Johnson, at Buffalo, 1/12/92 V. Johnson, vs. Cleveland, 1/14/90
- Upchurch, at Pittsburgh, 12/30/78
- V. Johnson, vs. New England, 1/4/87
- Upchurch, at Houston, 12/23/79

HIGHEST AVERAGE PER RETURN

Career (min. 2 returns)

- 14.7 Darrien Gordon, 1997-98 (11-162)
- Glyn Milburn, 1993-95 (3-38)
- Rick Upchurch, 1975-83 (10-92)
- Vance Johnson, 1985-93, '95 (13-115) Kevin Clark, 1987-88, '90-91 (6-46)
- Gerald Willhite, 1982-88 (7-45)

Game (min. 2 returns)

- Gordon, vs. N.Y. Jets, 1/17/99 (5-79) Upchurch, at Pittsburgh, 12/30/78 (2-30)
- Milburn, at L.A. Raiders, 1/9/94 (3-38)
- Upchurch, at Houston, 12/23/79 (2-25)
- V. Johnson, at Buffalo, 1/12/92 (3-36) Gordon, at Pittsburgh, 1/11/98 (2-19)

MOST PUNT RETURN TOUCHDOWNS

<u>Career</u>

None Game

LONGEST PUNT RETURN

- Darrien Gordon, vs. N.Y. Jets, 1/17/99 Darrien Gordon, at Kansas City, 1/4/98 Rick Upchurch, at Pittsburgh, 12/30/78
- Darrien Gordon, at Pittsburgh, 1/11/98 Glyn Milburn, at L.A. Raiders, 1/9/94
- Gerald Willhite, vs. Pittsburgh, 12/30/84 Rick Upchurch, at Houston, 12/23/79

Darrien Gordon, vs. Jacksonville, 12/27/97

CICKOFF RETURNS

MOST KICKOFF RETURNS

- Career
 - Ken Bell, 1986-89
 - Vaughn Hebron, 1996-98 Rick Upchurch, 1975-83 Charlie Adams, 2003-05
 - Reuben Droughns, 2002-04
 - Darren Carrington, 1989 Glyn Milburn, 1993-95

Alton Montgomery. 1990-92 Cecil Sapp, 2003-07 Gene Lang, 1984-87

Game Droughns, at Indianapolis, 1/4/04 Milburn, at L.A. Raiders, 1/9/94 Carrington, vs. San Francisco, 1/28/90

K. Bell, vs. Washington, 1/31/88

MOST YARDS ON KICKOFF RETURNS

122

- Career Vaughn Hebron, 1996-98
 - Ken Bell, 1986-89 383
- Rick Upchurch, 1975-83 197 Darren Carrington, 1989
- Charlie Adams, 2003-05 Reuben Droughns, 2002-04 169

Alton Montgomery, 1990-92 Cecil Sapp, 2003-07 97 85 Glvn Milburn, 1993-95 81 Zach Thomas, 1983-84

- Game Carrington, vs. San Francisco, 1/28/90 146
 - Droughns, at Indianapolis, 1/4/04
 - Adams, vs. Pittsburgh, 1/22/06
 - Upchurch, vs. Dallas, 1/15/78

Postseason Ind. Records — Returns / Kicking / Scoring

MOST YARDS ON KICKOFF RETURNS. GAME. CONT.

- Montgomery, vs. Houston, 1/4/92 . Bell, vs. Washington, 1/31/88 Hebron, vs. Jacksonville, 12/27/97
- Sapp. at Indianapolis, 1/9/05
- Hebron, vs. Jacksonville, 1/4/97 Milburn, at L.A. Raiders, 1/9/94

HIGHEST AVERAGE PER KICKOFF RETURN

Career (min. 3 returns)

- 27.25 John Schultz, 1976-78 (4-109) Darren Carrington, 1989 (8-197)
- Charlie Adams, 2003-05 (8-189) Vaughn Hebron, 1996-98 (20-460) Rick Upchurch, 1975-83 (12-259) 21.58
- Reuben Droughns, 2002-04 (8-169)
- Alton Montgomery, 1990-92 (6-122) Zach Thomas, 1983-84 (4-81)
- Cecil Sapp, 2003-07 (5-97) 19.40 Dave Preston, 1978-83 (3-56) 18.67

Game (min. 2 returns)

- 31.33 Upchurch, vs. Dallas, 1/15/78 (3-94) 31.00 Bell, vs. Pittsburgh, 1/7/90 (2-62) Schultz, vs. Dallas, 1/15/78 (2-62)
- Hebron, vs. Jacksonville, 12/27/97 (3-87) Hebron, vs. Jacksonville, 1/4/97 (3-85)
- Willhite, vs. Pittsburgh, 12/30/84 (2-56)
- Adams, vs. Pittsburgh, 1/22/06 (4-110) Hebron, at Kansas City, 1/4/98 (2-51) 25.50
- Carrington, vs. Pittsburgh, 1/7/90 (2-51) Carrington, vs. San Francisco, 1/28/90 (6-146)

MOST KICKOFF RETURN TOUCHDOWNS

None

<u>Game</u>

None LONGEST KICKOFF RETURN

- Rick Upchurch, vs. Dallas, 1/15/78
- Vaughn Hebron, vs. Jacksonville, 12/27/97 Charlie Adams, vs. Pittsburgh, 1/22/06
- Triandos Luke, at Indianapolis, 1/9/05
- Darren Carrington, vs. San Francisco, 1/28/90
- Vaughn Hebron, vs. Jacksonville, 1/4/97 John Schultz, vs. Dallas, 1/15/78
- Ken Bell, vs. New England, 1/4/87
- Reuben Droughns, at Indianapolis, 1/4/04
- Vaughn Hebron, vs. Green Bay, 1/25/98
- 32

MOST PAT ATTEMPTS

Career

- Jason Elam, 1993-2007
- Rich Karlis, 1982-88 19
- 12 David Treadwell, 1989-92 Jim Turner, 1971-79

Game

- Elam, vs. Jacksonville, 12/27/97
- Elam. vs. Miami, 1/9/99 Karlis, vs. Cleveland, 1/17/88
- Elam, vs. Atlanta, 1/31/99 Elam, vs. Green Bay, 1/25/98 Treadwell, vs. Cleveland, 1/14/90 Karlis, vs. Houston, 1/10/88 Turner, vs. Pittsburgh, 12/24/77

MOST PATS MADE

Career

- Jason Elam, 1993-2007
- 19 Rich Karlis, 1982-88
- David Treadwell, 1989-92 11 Jim Turner, 1971-79

Game

- Elam, vs. Jacksonville, 12/27/97
- Elam, vs. Miami, 1/9/99 Karlis, vs. Cleveland, 1/17/88

Elam. vs. Atlanta, 1/31/99 Elam, vs. Green Bay, 1/25/98 Treadwell, vs. Cleveland, 1/14/90 Karlis, vs. Houston, 1/10/88 Turner, vs. Pittsburgh, 12/24/77

HIGHEST PAT PERCENTAGE

Career

Rich Karlis, 1982-88 (19-19) Jim Turner, 1971-79 (9-9) 1.000 Jason Elam, 1993-2007 (39-40) David Treadwell, 1989-92 (11-12)

MOST FIELD GOALS ATTEMPTED

Career

- Jason Elam, 1993-2007 Rich Karlis, 1982-88
- 11 David Treadwell, 1989-92

Jim Turner, 1971-79

Game

- Elam, vs. Atlanta, 1/31/99 Treadwell, vs. Cleveland, 1/28/90 Karlis, vs. N.Y. Giants, 1/25/87
- Elam, vs. N.Y. Jets, 1/17/99 Treadwell, at Buffalo, 1/12/92 Karlis, at Cleveland, 1/11/87 (OT) Karlis, vs. Pittsburgh, 12/30/84 Turner, vs. Oakland, 1/1/78

MOST FIELD GOALS MADE

<u>Career</u>

- Jason Elam, 1993-2007
- 12 Rich Karlis, 1982-88
- David Treadwell, 1989-92

Jim Turner, 1971-79

Game

- Elam. vs. N.Y. Jets. 1/17/99 Treadwell, vs. Cleveland, 1/14/90 Karlis, at Cleveland, 1/11/87 (OT)
- Elam, vs. New England, 1/14/06 Elam, vs. Atlanta, 1/31/99 Treadwell, vs. Houston, 1/4/92 Karlis, vs. Houston, 1/10/88 Karlis, vs. N.Y. Giants, 1/25/87 Karlis, vs. New England, 1/4/87 Turner, vs. Pittsburgh, 12/24/77

HIGHEST FIELD GOAL PERCENTAGE

- Career .833 Jason Elam, 1993-2007 (15-18)
 - .667 Rich Karlis, 1982-88 (12-18)
 - .636 David Treadwell, 1989-92 (7-11)
 - Jim Turner, 1971-79 (4-8)

LONGEST FIELD GOAL

- Jason Elam, vs. Green Bay, 1/25/98
- Jason Elam, vs. New England, 1/14/06
- Jason Elam, at Indianapolis, 1/4/04 David Treadwell, vs. Houston, 1/4/92 Jason Elam, vs. N.Y. Jets, 1/17/99
- Rich Karlis, vs. N.Y. Giants, 1/25/87
- Jim Turner, vs. Dallas, 1/15/78 Jim Turner, vs. Pittsburgh,12/24/77 Jason Elam, at Pittsburgh, 1/11/98
- David Treadwell, vs. Pittsburgh, 1/7/90 Rich Karlis, vs. Houston, 1/10/88

MOST TOUCHDOWNS SCORED

Career

- Terrell Davis, 1995-2002
- Rod Smith. 1995-2007 John Elway, 1983-98
- Howard Griffith, 1997-2001 Vance Johnson, 1985-93, '95
- Mike Anderson, 2000-05 Derek Loville, 1997-99 Sammy Winder, 1982-90

Postseason Ind. / Team Records — Results / Scoring

MOST TOUCHDOWNS SCORED. CONT.

Game

- Davis, vs. Green Bav. 1/25/98
- 11 times (last: Anderson vs. New England, 1/14/06)

MOST POINTS SCORED

<u>Career</u>

- Jason Elam, 1993-2007
- 74 Terrell Davis, 1995-2002
- Rich Karlis, 1982-88
- Rod Smith, 1995-2007
- John Elway, 1983-98 David Treadwell, 1989-92
- Howard Griffith, 1997-2001 Vance Johnson, 1985-93, '95
- 21
- Jim Turner, 1971-79 Mike Anderson, 2000-05 18 Derek Loville, 1997-99

Game

- Sammy Winder, 1982-90 Davis, vs. Green Bay, 1/25/98
- 13 Treadwell, vs. Cleveland, 1/14/90
- 12 11 times (last; Anderson, vs. New England, 1/14/06)

WON-LOST RECORD: 17-15

- 1/22/06 Pittsburgh 34, Denver 17 AFC Championship Game
- (INVESCO Field at Mile High, att.: 76,775)
- Denver 27, New England 13 1/14/06 AFC Divisional Playoff Game
- (INVESCO Field at Mile High, att.: 76,238) Indianapolis 49, Denver 24 1/9/05 AFC Wild Card Playoff Game
- (RCA Dome, att.: 56.609) Indianapolis 41, Denver 10 1/4/04 AFC Wild Card Playoff Game
- (RCA Dome, att.: 56,586) 12/31/00 Baltimore 21, Denver 3 AFC Wild Card Playoff Game
- (PSINet Stadium, att.: 69.638) 1/31/99 Denver 34, Atlanta 19 Super Bowl XXXIII
- (Pro Player Stadium, att.: 74,803) 1/17/99 Denver 23, New York Jets 10 AFC Championship Game
- (Mile High Stadium, att.: 75,482) Denver 38, Miami 3 1/9/99 AFC Divisional Playoff Game (Mile High Stadium, att.: 75,729)
- 1/25/98 Denver 31, Green Bay 24 Super Bowl XXXII (Qualcomm Stadium, att.: 68,912)
- 1/11/98 Denver 24, Pittsburgh 21 AFC Championship Game (Three Rivers Stadium, att.: 61.382)
- 1/4/98 Denver 14, Kansas City 10 AFC Divisional Playoff Game (Arrowhead Stadium, att.: 76,965)
- Denver 42, Jacksonville 17 12/27/97 AFC Wild Card Playoff Game (Mile High Stadium, att.: 74,481) 1/4/97 Jacksonville 30, Denver 27
- AFC Divisional Playoff Game (Mile High Stadium, att.: 75,678) Los Angeles Raiders 42, Denver 24 AFC Wild Card Playoff Game
- (L.A. Coliseum, att.: 65.314) 1/12/92 Buffalo 10, Denver 7 AFC Championship Game
- (Rich Stadium, att.: 80,272) Denver 26, Houston 24 1/4/92 AFC Divisional Playoff Game (Mile High Stadium, att.: 75,301)

1/28/90 San Francisco 55. Denver 10 Super Bowl XXIV (Superdome, att.: 72,919) Denver 37, Cleveland 21 1/14/90 AFC Championship Game (Mile High Stadium, att.: 76,005) Denver 24, Pittsburgh 23 AFC Divisional Playoff Game (Mile High Stadium, att.: 75,868) Washington 42, Denver 10 Super Bowl XXII (Jack Murphy Stadium, att.: 73,302) 1/17/88 Denver 38. Cleveland 33 AFC Championship Game (Mile High Stadium, att.: 75,993) 1/10/88 Denver 34. Houston 10 AFC Divisional Playoff Game (Mile High Stadium, att.: 75,968) 1/25/87 New York Giants 39. Denver 20 Super Bowl XXI (Rose Bowl, att.: 101,063) Denver 23. Cleveland 20 (OT) 1/11/87 AFC Championship Game (Cleveland Stadium, att.: 79,915) Denver 22, New England 17 AFC Divisional Playoff Game (Mile High Stadium, att.: 76,105) 12/30/84 Pittsburgh 24. Denver 17 AFC Divisional Playoff Game (Mile High Stadium, att.: 74,981) 12/24/83 Seattle 31. Denver 7 AFC Wild Card Plavoff Game (Kingdome, att.: 60.752) Houston 13. Denver 7 12/23/79 AFC Wild Card Playoff Game (Astrodome, att.: 48,776) Pittsburgh 33. Denver 10 12/30/78 AFC Divisional Playoff Game (Three Rivers Stadium, att.: 48,921) 1/15/78 Dallas 27, Denver 10 Super Bowl XII (Superdome, att.: 76,400) Denver 20. Oakland 17 AFC Championship Game (Mile High Stadium, att.: 74,982) 12/24/77 Denver 34. Pittsburgh 21 AFC Divisional Playoff Game (Mile High Stadium, att.: 75.011)

539

MOST POINTS SCORED

- 42 vs. Jacksonville, 12/27/97
- vs. Miami. 1/9/99 vs. Cleveland, 1/17/88
- vs. Cleveland, 1/14/90 vs. Atlanta, 1/31/99
- vs. Houston, 1/10/88 vs. Pittsburgh, 12/24/77
- vs. Green Bay, 1/25/98 vs. New England, 1/14/06 vs. Jacksonville, 1/4/97

MOST POINTS SCORED. ONE HALF

- vs. Cleveland, 1/14/90 (2nd) 27
- at Pittsburgh, 1/11/98 (1st) vs. N.Y. Jets. 1/17/99 (2nd)
- at Indianapolis, 1/9/05 (2nd) vs. Miami, 1/9/99 (1st) vs. Jacksonville, 12/27/97 (2nd) vs. Jacksonville, 12/27/97 (1st)
- at L.A. Raiders, 1/9/94 (1st) vs. Cleveland, 1/17/88 (1st) vs. Pittsburgh, 12/24/77 (2nd)

POSTSEASON TEAM RECORDS — SCORING / OFFENSE

MOST POINTS SCORED. ONE QUARTER

- vs. Jacksonville, 12/27/97 (4th)
- vs. N.Y. Jets, 1/17/99 (3rd) vs. Atlanta, 1/31/99 (4th)
- at Pittsburgh, 1/11/98 (2nd)
- vs. Jacksonville, 1/4/97 (4th)
- at Indianapolis, 1/9/05 (3rd)
- vs. Miami, 1/9/99 (4th)
 - vs. Miami. 1/9/99 (1st)
 - vs. Jacksonville, 12/27/97 (1st)

 - at L.A. Raiders, 1/9/94 (2nd) vs. Cleveland, 1/14/90 (3rd)
 - vs. Cleveland, 1/17/88 (1st)
- TOTAL OFFENSE

MOST TOTAL PLAYS

- at Cleveland, 1/11/87 (OT
- vs. Jacksonville, 12/27/97
- vs. Cleveland, 1/14/90
- vs. N.Y. Jets. 1/17/99
- vs. New England, 1/4/87
- at L.A. Raiders, 1/9/94
- at Buffalo, 1/12/92 at Seattle, 12/24/83

MOST TOTAL YARDS

- vs. Jacksonville, 12/27/97 (310 rush/201 pass) 511
- vs. Cleveland, 1/14/90 (120/377)
- vs. Atlanta, 1/31/99 (121/336)
- vs. New England, 1/4/87 (188/253)
- vs. Miami, 1/9/99 (250/174) 424
- vs. Houston, 1/4/92 (151/267)
- vs. Cleveland, 1/17/88 (156/256)
- at L.A. Raiders, 1/9/94 (56/331) 387
- at Cleveland, 1/11/87 (149/225) (OT)
- vs. N.Y. Giants, 1/25/87 (52/320)

HIGHEST AVERAGE GAIN PER PLAY

- 7.0 vs. Atlanta, 1/31/99 (65-457)
- vs. Pittsburgh, 1/7/90 (52-364)
- vs. Miami, 1/9/99 (62-424)
- vs. Jacksonville, 12/27/97 (76-511) 6.7
- vs. Cleveland, 1/14/90 (52-364)
- vs. Houston, 1/4/92 (65-418)
- vs. Cleveland, 1/17/88 (67-412) 6 1
- vs. Jacksonville, 1/4/97 (60-351)
- 5.8 at Indianapolis, 1/9/05 (58-338)
- 5.8 vs. N.Y. Giants, 1/25/87 (64-372)

MOST RUSHES

- 49 vs. Jacksonville, 12/27/97
- vs. New England, 1/4/87
- vs. Green Bay, 1/25/98
 - vs. Cleveland, 1/14/90 vs. Cleveland, 1/17/88
- vs. N.Y. Jets, 1/17/99
- vs. Miami, 1/9/99 at Cleveland, 1/11/87 (OT)
- - vs. Oakland, 1/1/78
 - vs. Pittsburgh, 12/24/77

MOST RUSHING YARDS

- 310 vs. Jacksonville, 12/27/97
- vs. Miami, 1/9/99
- vs. New England, 1/4/87
- 179 vs. Green Bay, 1/25/98
- vs. N.Y. Jets, 1/17/99
- vs. Cleveland, 1/17/88
- vs. Houston, 1/4/92
- 150 at Pittsburgh, 1/11/98
- at Cleveland, 1/11/87 (OT)
- at Indianapolis, 1/4/04 146

HIGHEST AVERAGE GAIN PER RUSH (MIN. 10 RUSHES)

- vs. Miami, 1/9/99 (38-250)
- vs. Jacksonville, 12/27/97 (49-310)
- vs. Jacksonville, 1/4/97 (21-126)
- vs. Washington, 1/31/88 (17-97) 5 7
- at Indianapolis, 1/4/04 (26-146)
- at Pittsburgh, 1/11/98 (30-150)
- vs. Houston, 1/4/92 (31-151) 4.9
- vs. N.Y. Jets. 1/17/99 (38-178)

MOST RUSHING TOUCHDOWNS

- vs. Jacksonville, 12/27/97
- vs. Green Bay, 1/25/98
- vs. Atlanta, 1/31/99
- vs. Miami, 1/9/99 Eight times (last: vs. New England, 1/14/06)

MOST PASS ATTEMPTS

- 54 at L.A. Raiders, 1/9/94
- vs. N.Y. Giants, 1/25/87
- 39 vs. Washington, 1/31/88
- at Baltimore, 12/31/00
- vs. Jacksonville, 1/4/97
- at Cleveland, 1/11/87 (OT)
- vs. Pittsburgh, 12/24/77
- vs. Cleveland, 1/14/90

MOST COMPLETIONS

- at L.A. Raiders, 1/9/94
- vs. N.Y. Giants, 1/25/87
- 25 vs. Jacksonville, 1/4/97
- 24 at Indianapolis, 1/9/05
- at Seattle, 12/24/83
- 23 at Indianapolis, 1/4/04
- at Buffalo, 1/12/92 at Cleveland, 1/11/87 (OT)

HIGHEST COMPLETION PERCENTAGE (MIN. 10 ATTEMPTS)

- .767 at Indianapolis, 1/4/04 (23/30)
- at Indianapolis, 1/9/05 (24/34)
- at Seattle, 12/24/83 (24/34)
- vs. Jacksonville, 12/27/97 (16/24) at Buffalo, 1/12/92 (22/33)
- vs. Jacksonville, 1/4/97 (25/38)
- vs. N.Y. Giants, 1/25/87 (26/41)
- .621 vs. Atlanta, 1/31/99 (18/29)
- vs. Miami, 1/9/99 (14/23)

MOST YARDS PASSING (NET YARDS)

- vs. Cleveland, 1/14/90
- 336 vs. Atlanta, 1/31/99
- 331 at L.A. Raiders, 1/9/94
- 320 vs. N.Y. Giants, 1/25/87 267 vs. Houston, 1/4/92
- at Indianapolis, 1/9/05 260
- vs. Cleveland, 1/17/88
- 256
- 255 vs Houston 1/10/88
- 253
- vs. New England, 1/4/87 at Seattle, 12/24/83

MOST TOUCHDOWN PASSES

- 3 at L.A. Raiders, 1/9/94
 - vs. Cleveland, 1/14/90 vs. Cleveland, 1/17/88
- 2 Seven times (last: at Indianapolis, 1/9/05)

MOST INTERCEPTIONS THROWN

540

- vs. Dallas, 1/15/78
- vs. Washington, 1/31/88
- vs. Pittsburgh, 1/22/06
- at Indianapolis, 1/4/04
- vs. San Francisco, 1/28/90 vs. New England, 1/4/87
- vs. Pittsburgh, 12/30/84
- at Seattle, 12/24/83

DENVER



Postseason Team Records — First Downs / Special Teams

- 6 vs. San Francisco, 1/28/90
- at Houston, 12/23/79 at Pittsburgh, 12/30/78
- 5 at Baltimore, 12/31/00
- vs. Washington, 1/31/88 at Buffalo, 1/12/92
- vs. N.Y. Giants, 1/25/87
- vs. Pittsburgh, 12/30/84 vs. Dallas, 1/15/78

MOST YARDAGE LOST ON SACKS

- vs. Washington, 1/31/88
- at Baltimore, 12/31/00
- 40 at Houston, 12/23/79
- vs. Pittsburgh, 12/30/84 at Pittsburgh, 12/30/78
- at Buffalo, 1/12/92
- vs. San Francisco, 1/28/90
- vs. N.Y. Giants, 1/25/87

- Most First Downs
 - vs. Jacksonville, 12/27/97 at L.A. Raiders, 1/9/94 26
 - vs. Houston, 1/4/92
 - vs. Miami, 1/9/99
 - vs. Cleveland, 1/17/88 23 at Pittsburgh, 1/11/98
 - vs. N.Y. Giants, 1/25/87 vs. New England, 1/4/87

22 vs. Atlanta, 1/31/99

- MOST FIRST DOWNS RUSHING
 - vs. Jacksonville, 12/27/97 18
 - vs. Green Bay, 1/25/98 13 vs. Miami, 1/9/99
 - vs. Houston, 1/4/92
 - vs. New England, 1/4/87 at Indianapolis, 1/4/04

vs. Cleveland, 1/17/88

- MOST FIRST DOWNS PASSING
 - at L.A. Raiders, 1/9/94
 - 16 vs. N.Y. Giants, 1/25/87
 - 15 at Pittsburgh, 1/11/98 at Indianapolis, 1/9/05
 - vs. Atlanta, 1/31/99
 - vs. Cleveland, 1/14/90 at Seattle, 12/24/83
 - vs. Jacksonville, 1/4/97 at Buffalo, 1/12/92

at Cleveland, 1/11/87 (OT)

- MOST FIRST DOWNS BY PENALTY at L.A. Raiders, 1/9/94 vs. Pittsburgh, 1/22/06
 - at Kansas City, 1/4/98 vs. Cleveland, 1/17/88 at Cleveland, 1/11/87 (OT)

46.0

- Most Punts
 - at Baltimore, 12/31/00
 - vs. N.Y. Jets, 1/17/99 vs. Washington, 1/31/88

at Cleveland, 1/11/87 (OT)

- HIGHEST PUNTING AVERAGE (MIN. 4 PUNTS) 47.8 at Seattle, 12/24/83 (4-191)
- 46.4 vs. Cleveland, 1/14/90 (5-232 vs. New England, 1/4/87 (6-276) vs. New England, 1/14/06 (6-274) 45.7

at Houston, 12/23/79 (6-266)

HIGHEST NET PUNTING AVERAGE (MIN. 4 PUNTS)

- 40.3 at Buffalo, 1/12/92 (6-242)
- vs. Pittsburgh, 12/30/84 (4-160)
- vs. New England, 1/14/06 (6-237) vs. Oakland, 1/1/78 (4-158)
- vs. Jacksonville, 1/4/97 (5-190)

PUNT RETURNS

MOST PUNT RETURNS

- vs. N.Y. Jets. 1/17/99
- at Baltimore, 12/31/00 vs. Cleveland, 1/14/90
- vs. New England, 1/4/87
- vs. Dallas. 1/15/78 vs. Oakland, 1/1/78

- MOST YARDS ON PUNT RETURNS
 - vs. N.Y. Jets. 1/17/99 at L.A. Raiders, 1/9/94
 - at Kansas City, 1/4/98 at Buffalo, 1/12/92
 - vs. Cleveland, 1/14/90 vs. New England, 1/4/87

MOST PUNT RETURN TOUCHDOWNS

None

- MOST KICKOFF RETURNS
 - 9 vs. San Francisco, 1/28/90
 - at Indianapolis, 1/9/05
 - vs. Jacksonville, 1/4/97 at L.A. Raiders, 1/9/94 at Seattle, 12/24/83
 - at Pittsburgh, 12/30/78
 - vs. Dallas, 1/15/78
- MOST YARDS ON KICKOFF RETURNS
 - at Indianapolis, 1/9/05
- at Indianapolis, 1/4/04 133
- vs. Pittsburgh, 1/22/06
- at Seattle, 12/24/83 vs. Green Bav. 1/25/98

None

- FIELD GOALS
- MOST FIELD GOALS ATTEMPTED
 - 4 vs. Atlanta, 1/31/99
 - vs. N.Y. Giants, 1/25/87 vs. N.Y. Jets. 1/17/99 at Buffalo, 1/12/92

at Cleveland, 1/11/87 (OT)

vs. Oakland, 1/1/78

- vs. N.Y. Jets, 1/17/99
 - at Cleveland, 1/11/87 (OT)
 - vs. Atlanta, 1/31/99 vs. Houston, 1/4/91
- vs. Houston, 1/10/88
- 541

- at Indianapolis, 1/4/04

- vs. San Francisco, 1/28/90 196
- 173 vs. Dallas, 1/15/78
- 123 vs. Jacksonville, 1/4/97
- vs. Pittsburgh, 1/7/90 110 118

Two times (last: vs. Houston, 1/4/92) MOST KICKOFF RETURN TOUCHDOWNS

- - vs Cleveland 1/14/90
- vs. Pittsburgh, 12/30/84
- MOST FIELD GOALS MADE
 - vs. Cleveland, 1/14/90
 - vs. New England, 1/14/06

 - vs. N.Y. Giants. 1/25/87 vs. New England, 1/4/87
 - vs. Pittsburgh, 12/24/77

POSTSEASON TEAM RECORDS — TURNOVERS / PENALTIES / DEFENSE

MOST BRONCOS FUMBLES

- at Kansas City, 1/4/98 at Buffalo, 1/12/92 vs. Dallas, 1/15/78
- 3 Four times (last: vs. Jacksonville, 12/27/97)

MOST BRONCOS FUMBLES LOST

- vs. Dallas, 1/15/78
- 2 Six times (last: vs. Pittsburgh, 1/22/06)

MOST OPPONENT FUMBLES

- vs. Dallas, 1/15/78
- vs. N.Y. Jets, 1/17/99
- at Pittsburgh, 12/30/78
- 3 Six times (last: vs. New England, 1/14/06)

MOST OPPONENT FUMBLES RECOVERED

- vs. N.Y. Jets. 1/17/99
- vs. New England, 1/14/06
- vs. Cleveland, 1/17/88
- Five times (last: vs. Green Bay, 1/25/98)

MOST TAKEAWAYS

6 vs. N.Y. Jets. 1/17/99 (2 INT / 4 FUM)

MOST GIVEAWAYS

8 vs. Dallas, 1/15/78 (4 INT / 4 FUM)

BEST TAKEAWAY RATIO

+6 vs. N.Y. Jets. 1/17/99 (6 Takeaways / 0 Giveaways)

WORST TAKEAWAY RATIO

-6 vs. Dallas, 1/15/78 (2 Takeaways / 8 Giyeaways)

MOST PENALTIES

- at L.A. Raiders, 1/9/94
- vs. Jacksonville, 12/27/97 at Kansas City, 1/4/98 vs. Jacksonville, 1/4/97
 - at Pittsburgh, 12/30/78 vs. Dallas, 1/15/78
- vs. Oakland, 1/1/78

MOST YARDS PENALIZED

- at Pittsburgh, 12/30/78
- at L.A. Raiders, 1/9/94
- vs. Jacksonville, 12/27/97
- 70 vs. Houston, 1/4/92
- at Houston, 12/23/79
- vs. Green Bay, 1/25/98
- at Kansas City, 1/4/98 vs. Jacksonville, 1/4/97
- vs. Atlanta, 1/31/99
- 60 vs. Dallas, 1/15/78

FEWEST PENALTIES

- vs. San Francisco, 1/28/90
- vs. Cleveland, 1/14/90
- vs. Pittsburgh, 12/30/84
- vs. Pittsburgh, 1/7/90
- Two times (last: vs. New England, 1/4/87)

FEWEST YARDS PENALIZED

- vs. San Francisco, 1/28/90
- vs. Cleveland, 1/14/90
- vs. Pittsburgh, 12/30/84
- vs. Pittsburgh, 1/7/90
- 20 Four times (last: vs. Pittsburgh, 1/22/06)

TOTAL DEFENSE

FEWEST TOTAL PLAYS ALLOWED

- 49 vs. Jacksonville, 12/27/97 vs. Miami, 1/9/99
- at L.A. Raiders, 1/9/94
- at Seattle, 12/24/83 at Indianapolis, 1/4/04
- vs. New England, 1/4/87
- at Baltimore, 12/31/00

- vs. Houston, 1/4/92
- 57 vs. New England, 1/14/06
- 58 at Indianapolis, 1/9/05

FEWEST TOTAL YARDS ALLOWED

- at Buffalo, 1/12/92 (104 rush/109 pass)
- vs. Jacksonville, 12/27/97 (50/187)
- 240 at Baltimore, 12/31/00 (122/118)
- vs. Miami, 1/9/99 (14/238) 252
- vs. Cleveland, 1/14/90 (66/190) 256 271 vs. New England, 1/4/87 (121/150)
- 282 at Houston, 12/23/79 (135/147)
- vs. Oakland, 1/1/78 (94/204) 298
- at Kansas City, 1/4/98 (77/226) 303
- vs. Pittsburgh, 12/24/77 (127/177)

LOWEST AVERAGE YIELD PER PLAY

- at Buffalo, 1/12/92 (63-213)
- vs. Pittsburgh, 12/24/77 (76-304)
- vs. Cleveland, 1/14/90 (62-256)
- vs. Oakland, 1/1/78 (72-298)

RUSHING DEFENSE

FEWEST RUSHES ALLOWED

- vs. N.Y. Jets, 1/17/99
- vs. Miami, 1/9/99
- vs. Jacksonville, 12/27/97
 - vs. Cleveland, 1/14/90
- vs. Houston, 1/4/92
- 20 vs. Green Bav. 1/25/98
- 21 vs. New England, 1/14/06
- at Indianapolis, 1/4/04
- vs. Atlanta, 1/31/99
- Three times (last: at Indianapolis, 1/9/05)

FEWEST RUSHING YARDS ALLOWED

- vs. N.Y. Jets. 1/17/99
- vs. Miami, 1/9/99
- vs. Jacksonville, 12/27/97
- vs. Cleveland, 1/14/90
- 73 vs. Houston, 1/10/88
- 76 at Indianapolis, 1/9/05
- 77 at Kansas City, 1/4/98 79 vs. New England, 1/14/06
- at Indianapolis, 1/4/04
- vs. Pittsburgh, 1/22/06

LOWEST AVERAGE YIELD PER RUSH (MIN. 10 RUSHES)

- 1.1 vs. N.Y. Jets. 1/17/99 (13-14)
- vs. Miami, 1/9/99 (13-14)
- vs. Oakland, 1/1/78 (36-94)
- vs. Pittsburgh, 1/22/06 (33-90) 2.7
- 2.8 vs. Houston, 1/10/88 (26-73)
- at Buffalo, 1/12/92 (35-104) 3.0
- at Cleveland, 1/11/87 (33-100) (OT)

ASSING DEFENSE

FEWEST PASS ATTEMPTS ALLOWED

- at Seattle, 12/24/83
- 15 at Baltimore, 12/31/00
- 19 at L.A. Raiders, 1/9/94
- 22 at Houston, 12/23/79
- 24 vs. New England, 1/4/87
- at Buffalo, 1/12/92
- vs. N.Y. Giants, 1/25/87 Two times (last: vs. Pittsburgh, 12/30/84)

FEWEST COMPLETIONS ALLOWED

542

- at Baltimore, 12/31/00
- at Houston, 12/23/79
- 12 at Seattle, 12/24/83 at L.A. Raiders, 1/9/94
 - at Buffalo, 1/12/92 vs. New England, 1/4/87
- at Pittsburgh, 12/30/78
- Two times (last: vs. Pittsburgh, 12/30/84)

Postseason Team Records — Defense / Miscellaneous

LOWEST COMPLETION PCT. ALLOWED (MIN. 10 ATTEMPTS)

- vs. Cleveland, 1/14/90 (19-44)
- at Houston, 12/23/79 (10-22)
- vs. Oakland, 1/1/78 (17-35)
- at Pittsburgh, 1/11/98 (18-36) 500
- vs. Pittsburgh, 12/24/77 (19-37)
- at Buffalo, 1/12/92 (13-25)
- vs. New England, 1/4/87 (13-24)
- vs. Atlanta. 1/31/99 (19-35) at Pittsburgh, 12/30/78 (16-29)
- .556 vs. New England, 1/14/06 (20-36)
- FEWEST YARDS PASSING ALLOWED (NET YARDS)
 - 109 at Buffalo, 1/12/92 118 at Baltimore, 12/31/00
- 147 at Houston, 12/23/79
- vs. New England, 1/4/87
- vs. Pittsburgh, 12/24/77 177 at Seattle, 12/24/83
- vs. Dallas, 1/15/78
- vs. Jacksonville, 12/27/97
- vs. Cleveland, 1/14/90 193 at Pittsburgh, 1/11/98

MOST OPPONENT PASSES INTERCEPTED

- 3 vs. Atlanta, 1/31/99 at Pittsburgh, 1/11/98
- vs. Cleveland, 1/14/90
- vs. Pittsburgh, 12/24/77 Seven times (last: vs. New England, 1/14/06)

MOST YARDS ON INTERCEPTION RETURNS

- vs. Atlanta, 1/31/99 vs. New England, 1/14/06
- 75 vs. Houston, 1/10/88
- vs. Pittsburgh, 12/24/77
- vs. N.Y. Jets. 1/17/99
- vs. Miami. 1/9/99 at Cleveland, 1/11/87 (OT) vs. Cleveland, 1/14/90

vs. Oakland, 1/1/78

- MOST SACKS
 - vs. New England, 1/4/87
 - 5 vs. Dallas, 1/15/78
 - at Kansas City, 1/4/98
 - vs. Cleveland, 1/14/90 at Pittsburgh, 1/11/98

vs. Jacksonville, 12/27/97

- MOST YARDS ON SACKS
 - vs. New England, 1/4/87
 - 35 vs. Dallas, 1/15/78
 - at Kansas City, 1/4/98
 - at Seattle, 12/24/83 vs. Cleveland, 1/14/90

vs. Cleveland, 1/17/88

MOST OPPONENT PUNTS

- at Baltimore, 12/31/00
- vs. New England, 1/4/87
- at Buffalo, 1/12/92 vs. Cleveland, 1/14/90

7 vs. N.Y. Jets, 1/17/99 LOWEST OPPONENT PUNTING AVERAGE (MIN. 4 PUNTS)

- 29.5 vs. Jacksonville, 12/27/97 (4-118)
- vs. Green Bay, 1/25/98 (4-142) vs. Oakland, 1/1/78 (5-180) 36.0
- vs. Pittsburgh, 1/22/06 (4-148) vs. Washington, 1/31/88 (4-150)

FIRST DOWNS

FEWEST OPPONENT FIRST DOWNS

- at Buffalo, 1/12/92
- vs. New England, 1/4/87
- at Baltimore, 12/31/00
- vs. Miami, 1/9/99
- vs. Jacksonville, 12/27/97
- vs. Cleveland, 1/14/90
- vs. New England, 1/14/06 Two times (last: at Cleveland, 1/11/87) (OT)

FEWEST OPPONENT RUSHING FIRST DOWNS

- vs. N.Y. Jets, 1/17/99
- vs. Miami, 1/9/99 vs. New England, 1/14/06
- vs. Jacksonville, 12/27/97
- vs. Cleveland, 1/14/90
- vs. Green Bay, 1/25/98 at Kansas City, 1/4/98 at Cleveland, 1/11/87 (OT)

Five times (last: vs. Pittsburgh, 1/22/06)

- FEWEST OPPONENT PASSING FIRST DOWNS
 - at Buffalo, 1/12/92 vs. New England, 1/4/87
 - at Houston, 12/23/79
 - at Baltimore, 12/31/00
 - vs. Dallas, 1/15/78 vs. Pittsburgh, 12/24/77

vs. Jacksonville, 12/27/97 FEWEST OPPONENT FIRST DOWNS BY PENALTY

- 0 vs. Pittsburgh, 1/22/06
- vs. New England, 1/14/06
- at Indianapolis, 1/4/04 vs. N.Y. Jets. 1/17/99
- vs. San Francisco, 1/28/90 vs. Cleveland, 1/14/90
- vs. Pittsburgh, 1/7/90
- vs. New England, 1/4/87 vs. Pittsburgh, 12/30/84

vs. Pittsburgh, 12/24/77 PENALTIES

- MOST OPPONENT PENALTIES
 - at L.A. Raiders, 1/9/94
 - vs. Houston, 1/4/92 12
 - vs. Dallas, 1/15/78 at Pittsburgh, 12/30/78
 - vs. Miami, 1/9/99 vs. Houston, 1/10/88
 - vs. Pittsburgh, 12/24/77 vs. Green Bav. 1/25/98

vs. Jacksonville, 12/27/97 vs. Cleveland, 1/11/87 (OT)

- MOST OPPONENT PENALTY YARDS
 - at L.A. Raiders, 1/9/94
 - vs. Dallas, 1/15/78

88 at Pittsburgh, 12/30/78 vs. Houston, 1/4/92 vs. New England, 1/14/06

SCORING DEFENSE

- FEWEST POINTS ALLOWED
 - vs. Miami, 1/9/99 vs. N.Y. Jets, 1/17/99
 - at Kansas City, 1/4/98 at Buffalo, 1/12/92 vs. Houston, 1/10/88
 - vs. New England, 1/14/06 at Houston, 12/23/79
 - vs. Jacksonville, 12/27/97 vs. New England, 1/4/87 vs. Oakland, 1/1/78

ALLTIME 1,000 YARD RUSHING SEASONS

TOTALS (18) — Terrell Davis 4, Mike Anderson 2, Otis Armstrong 2, Bobby Humphrey 2, Clinton Portis 2, Tatum Bell 1, Reuben Droughns 1, Olandis Gary 1, Gaston Green 1, Floyd Little 1, Sammy Winder 1.

ALL-TIME 1,000 YARD RECEIVING SEASONS

Player	Year	Rec.	Yards	Avg.	TD
Lionel <u>T</u> aylor	1960	92	1,235	13.4	12
Lionel Taylor Lionel Taylor	1961 1963	100 78	1,176 1,101	11.8 14.1	4
Lionel Taylor	1965	85	1,131	13.3	6
Steve Watson	1981	60	1.244	20.7	13
Steve Watson	1983	59	1,133	19.2	5
Steve Watson	1984	69	1.170	17.0	7
Vance Johnson	1989	76	1,095	14.4	7
Anthony Miller	1994	60	1,107	18.5	5
Shannon Sharpe Anthony Miller	1994 1995	87 59	1,010 1,079	11.6 18.3	10 6 13 5 7 7 5 4 14
Shannon Sharpe	1996	80	1.062	13.3	10
Rod Smith	1997	70	1,180	16.9	12
Shannon Sharpe	1997	72	1,107	15.4	3
Rod Smith .	1998	86	1,222	14.2	6
Ed McCaffrey	1998	64	1,053	16.5	10
Rod Smith	1999	79	1,020	12.9	4
Ed McCaffrey Rod Smith	1999 2000	71 100	1,018 1,602	14.3 16.0	/ Q
Ed McCaffrey	2000	101	1,317	13.0	g
Rod Smith	2001	113	1.343	11.9	1Ĭ
Rod Smith	2002	89	1,027	11.5	5
Rod Smith	2004	79	1,144	14.5	7
Ashley Lelie	2004	54	1,084	20.1	7
Rod Smith	2005	85	1,105	13.0	6
Javon Walker Brandon Marshall	2006 2007	69 102	1,084 1,325	15.7 13.0	8 7
Brandon Marshall	2007	104	1,325	12.2	6
Brandon Marshall	2009	101	1,120	11.1	10 12 36 10 47 89 11 57 76 87 60
			.,,,		

TOTALS (29) — Rod Smith 8, Lionel Taylor 4, Brandon Marshall 3, Ed McCaffrey 3, Shannon Sharpe 3, Steve Watson 3, Anthony Miller 2, Vance Johnson 1, Ashley Lelie 1, Javon Walker 1.

ALL-TIME 3,000-YARD PASSING SEASONS

Player	Year 1960	Att. 478	Cmp . 248	Pct. 51.9	Yards 3,038	TD 24	INT	Rtg. 58.9	
Frank Tripucka Craig Morton	1981	376	225	59.8	3.195	21 22	34 14	90.5	
John Elway	1985	605	327	54.0	3,891 3,485	22	23	70.2	
John Elway John Elway	1986 1987	504 410	280 224	55.6 54.6	3,485	19 19	13 12	79.0 83.4	
John Elway	1988	496	274	55.2	3,309	17	19	71.4	
John Elwaý John Elwav	1989 1990	416 502	223 294	53.6 58.6	3,051 3,526	18 15	18 14	73.7 78.5	
John Elway	1991	451	242	53.7	3.253	13 25	12	75.4	
John Elwaý John Elwav	1993 1994	551 494	348 307	63.2 62.1	4,030 3,490	25 16	10 10	92.8 85.7	
John Elway	1995	542	316	58.3	3.970	26 26	14	86.4	
John Elwaý John Elway	1996 1997	466 502	287 280	61.6 55.8	3,328 3,635	26 27	14 11	89.2 87.5	
Brian Griese	1999	452	261	57.7	3.032	14	14	75.6	
Brian Griese	2002	436	291	66.7	3.214	15	15	85.6	
Jake Plummer Jake Plummer	2004 2005	521 456	303 277	58.2 60.7	4,089 3,366	27 18	20 7	84.5 90.2	
Jay Cutler	2007	467	297	63.6	3,497	20	14	88.1	
Jaý Cutler Kyle Orton	2008 2009	616 541	384 336	62.3 62.1	4,526 3,802	25 21	18 12	86.0 86.8	

TOTALS (21) — John Elway 12, Jay Cutler 2, Brian Griese 2, Jake Plummer 2, Craig Morton 1, Kyle Orton 1, Frank Tripucka 1.

OUTSTANDING PERFORMANCES

A Complete List of Denver's 100-Yard Rushing, 100-Yard Receiving and 300-Yard Passing Performances along with 100-Yard Rushing Halves and 100-Yard Rushing Quarters

100-Yard Rushing Games — 175 Total (166 regular season / 9 postseason)

Player	Porformance	Data Opponent
Don Stone	17-10/1 1 TD	Oct 6 1963 vs San Diago
Billy Joe		
Billy Joe	16-108 1 TD	Nov. 17, 1966, vs. N.Y. Jets
Cookie Gilchrist		
Cookie Gilchrist	16-119 0 TD	Nov 14 1965 at Houston
Floyd Little		
Floyd Little	30-147 1 TD	Nov 3 1968 at Boston
Floyd Little	21-105. 1 TD	Sept. 14. 1969. vs. Boston
Flovd Little	15-104. 1 TD	Sept. 21. 1969. vs. N.Y. Jets
Floyd Little	29-166, 1 TD	Oct. 19, 1969, at Cincinnati
Floyd Little	16-140, 1 TD	Oct. 25, 1970, at San Francisco
Bobby Anderson	25-106, 1 TD	Oct. 17, 1971, vs. San Diego
Floyd Little		
Floyd Little		
Floyd Little		
Floyd Little	29-125, 0 TD	Dec. 5, 1971, vs. Chicago
Floyd Little	22-101, 0 TD	Sept. 17, 1972, vs. Houston
Floyd Little		
Floyd Little		
Floyd Little		
Joe Dawkins		
Floyd Little		
Otis Armstrong	19-131, 0 ID	Sept. 22, 1974, vs. Pittsburgh
Otis Armstrong	1/-142, 1 IU	Oct. 27, 1974, at Cleveland
Otis Armstrong		
Otis Armstrong		
Jon Keyworth		
Otis Armstrong	24-144, I IU	Nov. 28, 1974, at Detroit
Otis Armstrong	31-103, 3 IU	Dec. 0, 1974, vs. Houston
Jon Keyworth	10-142, U ID	Moy 20 1075 vs Can Diago
Otis Armstrong	16-101 1 TD	Oct 24 1076 at Kaneae City
Otis Armstrong		
Otis Armstrong	26-116 1 TD	Dec 12 1976 at Chicago
Norris Weese		
Otis Armstrong		
Rob Lytle	16-110 1 TD	Nov 19 1978 vs Green Bay
Rob Lytle	18-102. 1 TD	Nov. 25. 1979. vs. Oakland
Otis Armstrong	22-107, 1 TD	Oct. 13, 1980, vs. Washington
Otis Armstrong	25-106, 1 TD	Oct. 26, 1980, at N.Y. Giants
Sammy Winder	20-119, 0 TD	Sept. 25, 1983, vs. L.A. Raiders
Sammy Winder		
Sammy Winder		
Sammy Winder		
Sammy Winder	20-103, 2 TD	Sept. 29, 1985, vs. Miami
Sammy Winder		
Sammy Winder	19-102, 0 TD	Jan. 4, 1987, vs. New England*
Joe Dudek	23-128, 2 TD	Oct. 12, 1987, vs. L.A. Raiders
Tony Dorsett		
Tony Dorsett		
Sammy Winder		
Bobby Humphrey	23-102, 1 ID	Oct. 8, 1989, vs. San Diego
Bobby Humphrey	25-105, 2 ID	Nov. 5, 1989, vs. Pittsburgh
Bobby Humphrey		
Bobby Humphrey		
Bobby Humphrey	25-128, U IU	Dec. 10, 1989, at PROBLEX
Bobby Humphrey	19-132, 2 IU	Sept. 17, 1990, VS. Kansas City
Bobby HumphreyBobby Humphrey	25-129, U ID	Sont 30 1000 of Puffolo
Bobby Humphrey		
Gaston Green	20-100, I ID	Cant 1 1001 vs Cincinneti
Gaston Green	∠+⁻110, U 1D 2/1-127 3 TD	Sant 22 1001 ve San Diego
Gaston Green	26-158 0 TD	Sant 20 1001 at Minnesota
UUSIUII UITTII	20 100, 0 10	oupi. 23, 1331, at Millillesola

100-Yard Rushing Games, cont.

Player	Performance	Date Onnonent
Greg Lewis		
Gaston Green	18-103 0 TD	Nov 10 1991 vs I A Raiders
Gaston Green	24-133 1 TD	Nov 17 1991 at Kansas City
Gaston Green	23-101 0 TD	Oct 18 1993 vs I A Raiders
Rod Bernstine	21-103 0 TD	Dec 18 1993 at Chicago
Leonard Russell	24-103, 0 TD	Oct. 9. 1994. at Seattle
Leonard Russell	19-109, 1 TD	Nov. 13. 1994. vs. Seattle
Terrell Davis	22-135 1 TD	Nov 5 1995 vs Arizona
Terrell Davis	30-176 1 TD	Nov 19 1995 vs San Diego
Terrell Davis	19-110. 1 TD	Nov. 26. 1995. at Houston
Glyn Milburn		
Aaron Craver	20-108, 1 TD	Dec. 24, 1995, at Oakland
Terrell Davis		
Terrell Davis		
Terrell Davis		
Tarrell Davis	2/L-112 N TD	Sent 20 1006 at Cincinnati
Terrell Davis	28-194. 2 TD	Oct. 20. 1996. vs. Baltimore
Terrell Davis	32-154, 2 TD	Nov. 17, 1996, at New England
Terrell Davis	26-106, 1 TD	Dec. 1. 1996. at Seattle
Terrell Davis	26-101. 1 TD	Aug. 31. 1997. vs. Kansas City
Terrell Davis	21-107. 1 TD	Sept. 7. 1997, at Seattle
Terrell Davis Terrell Davis	21-103. 0 TD	Sept. 14. 1997. vs. St. Louis
Terrell Davis	27-215. 1 TD	Sept. 21. 1997. vs. Cincinnati
Terrell Davis	32-171 2 TD	Oct 6 1997 vs New England
Terrell Davis	42-207, 1 TD	Oct. 26, 1997, at Buffalo
Terrell Davis	21-101. 0 TD	Nov. 2. 1997. vs. Seattle
Terrell Davis	21-104, 0 TD	Nov. 9, 1997, vs. Carolina
Terrell Davis	34-127, 0 TD	Nov. 16, 1997, at Kansas City
Terrell Davis	26-178, 1 TD	Nov. 30, 1997, at San Diego
Terrell Davis	31-184, 2 TD	Dec. 27, 1997, vs. Jacksonville*
Derek Loville	11-103, 2 TD	Dec. 27, 1997, vs. Jacksonville
Terrell Davis	25-101, 2 TD	Jan. 4, 1998, at Kansas City*
Terrell Davis Terrell Davis	26-139, 1 TD	Jan. 11, 1998, at Pittsburgh*
Terrell Davis	30-157, 3 TD	Jan. 25, 1998, vs. Green Bay†
Terrell Davis	23-191, 3 TD	Sept. 13, 1998, vs. Dallas
Terrell Davis	28-104, 0 TD	Sept. 20, 1998, at Oakland
Terrell Davis	21-119 1 TD	Sept 27 1998 at Washington
Terrell Davis	20-168, 2 TD	Oct. 4, 1998, vs. Philadelphia
Terrell Davis	30-208, 1 TD	Oct. 11, 1998, at Seattle
Terrell Davis		
Terrell Davis		
Terrell Davis	18-111, 1 TD	Nov. 16, 1998, at Kansas City
Terrell Davis	31-162, 1 TD	Nov. 22, 1998, vs. Oakland
Terrell Davis	28-147, 1 TD	Dec. 13, 1998, at N.Y. Giants
Terrell Davis	29-178, 0 ID	Dec. 27, 1998, vs. Seattle
Terrell Davis	21-199, 2 ID	Jan. 9, 1999, vs. Miami^
Terrell Davis	32-167, 1 ID	Jan. 17, 1999, vs. N.Y. Jets^
Terrell DavisOlandis Gary	25-102, 0 ID	Jan. 31, 1999, vs. Atlanta ³
Ulandis Gary	37-124, 1 IU	UCT. 17, 1999, VS. Green Bay
Olandis Gary	30-108, 2 TD	Nov. 7, 1999, at San Diego
Olandis Gary	22-183, U ID	Dec. 19, 1999, VS. Seattle
Olandis Gary	29-185, I ID	Dec. 25, 1999, at Detroit
Mike Anderson	31-131, 2 IU	Sept. 10, 2000, vs. Atlanta
Mike AndersonMike Anderson	32-187, U ID	Sept. 17, 2000, at Oakland
Terrell Davis	20-103, I ID	Mov. F. 2000, vs. Glevelaliu
Mike Anderson	33-113, 1 ID	Mov. 26, 2000, at N. Y. Jets
Mike Anderson		
Mike Anderson	3/-231, 4 ID	Dec. 3, 2000, at New Orleans
Torroll Davis	29-131, Z ID	Dec. 10, 2000, VS. Seattle
Terrell DavisMike Anderson	∠1-101, 0 1D 22-155 1 TD	Oct 7 2001 vs Kansas City
Mike Anderson		
Terrell Davis		
Clinton Portis	13-103, U ID	Cant 22 2001, vs. Statile
Clinton Portis	10-103, 1 1D 20-102 0 TD	Oct 6 2002 ve San Diago
Clinton Portis	26-111 2 TD	Oct 27 2002, vs. Sall Diegu
OIIIILOII I UILIS	20 111, 2 10	oot. 21, 2002, at New Eligialiu

OUTSTANDING PERFORMANCES, CONT.

100-Yard Rushing Games, cont.

Player	Performance	Date, Opponent
Clinton Portis	23-136, 0 TD	Nov. 17, 2002, at Seattle
Clinton Portis		
Clinton Portis	24-103, 0 TD	Dec. 8, 2002, at N.Y. Jets
Clinton Portis	21-130. 3 TD	Dec. 15. 2002. vs. Kansas Citv
Clinton Portis	24-228. 2 TD	Dec. 29. 2002. vs. Arizona
Clinton Portis	.24-120, 2 TD	Sept. 7, 2003, at Cincinnati
Clinton Portis		
Clinton Portis	23-141, 1 TD	Oct. 5. 2003. at Kansas City
Clinton Portis		
Clinton Portis	26-111 1 TD	Nov 3 2003 vs New England
Clinton Portis	25-106 0 TD	Nov 16 2003 vs San Diego
Clinton Portis		
Clinton Portis		
Clinton Portis		
Clinton Portis	38-139 2 TD	Dec 14 2003 vs Cleveland
Quentin Griffin	28-136 0 TD	Dec 21 2003 at Indianapolis
Quentin Griffin	23-156 2 TD	Sant 12 2000, at malanapolis
Reuben Droughns	30-193 N TD	Oct 10 2004, vs. Ransas only
Reuben Droughns		
Reuben Droughns	24-110 0 TD	Oct 25 2004, at Carland
Reuben Droughns	20-120 0 TD	Nov 7 2004, at officiniati
Reuben Droughns	28-166 1 TD	Nov. 21 2004, vs. Houston
Reuben Droughns	28-102 1 TD	Nov. 28, 2004, at New Orleans
Tatum Bell	17-123 2 TD	Dec 12 2004, vs. Miami
Mike Anderson	23-115 0 TD	Oct 2 2005 at lacksonvilla
Tatum Bell	12-127 2 TD	Oct 9 2005, at backsonville
Tatum Bell	13-114 1 TD	Oct 16 2005 vs New England
Mike Anderson		
Mike Anderson	21-126 1 TD	Oct 30 2005, at N.T. diams
Tatum Bell		
Mike Anderson	26-113 3 TD	Nov 20 2005, vs. N.Y. lets
Tatum Bell		
Tatum Bell		
Tatum Bell		
Mike Bell	15-136 2 TD	Oct 29 2006 vs Indiananolis
Tatum Bell		
Tatum Bell		
Travis Henry		
Travis Henry	26-128 0 TD	Sent 16 2007, at bullato
Travis Henry		
Selvin Young	20-109 1 TD	Nov 11 2007, at Malanapons
Selvin Young		
Michael Pittman	20-109 0 TD	Oct 12 2008 vs. Jacksonvilla
Peyton Hillis		
Correll Buckhalter		
Correll Buckhalter		
(*Barata areta areta area (*Barata Con		

(*Denotes postseason game; †Denotes Super Bowl XXXII; 3Denotes Super Bowl XXXIII)

TOTALS — Terrell Davis 41 (includes seven postseason games), Clinton Portis 18, Floyd Little 15, Otis Armstrong 13, Mike Anderson 12, Tatum Bell 9, Bobby Humphrey 9, Sammy Winder 8 (includes one postseason game), Reuben Droughns 6, Gaston Green 5, Olandis Gary 4, Travis Henry 3, Rod Bernstine 2, Correll Buckhalter 2, Tony Dorsett 2, Cookie Gilchrist 2, Quentin Griffin 2, Billy Joe 2, Jon Keyworth 2, Rob Lytle 2, Leonard Russell 2, Selvin Young 2, Bobby Anderson 1, Mike Bell 1, Aaron Craver 1, Joe Dawkins 1, Joe Dudek 1, Peyton Hillis 1, Greg Lewis 1, Derek Loville 1 (postseason), Glyn Milburn 1, Michael Pittman 1, Donnie Stone 1, Norris Weese 1.

Most 100-yard games, season

- 11—Terrell Davis, 1998
- 10—Clinton Portis, 2003
- 10-Terrell Davis, 1997
- 8—Clinton Portis, 2002
- 7—Terrell Davis, 1996
- 7—Otis Armstrong, 1974
- 6—Reuben Droughns, 2004 6—Mike Anderson, 2000
- 5—Tatum Bell, 2006
- 5-Gaston Green, 1991
- 5—Bobby Humphrey, 1989

Most Consecutive 100-yard games 7—Terrell Davis, 1998

- 6—Clinton Portis 2003
- 4—Terrell Davis, 1997 (3x; incl. 1 in postseason)
- 4—Terrell Davis, 1996
- 4—Bobby Humphrey, 1990 4—Otis Armstrong, 1974

Most 100-yard games by a rookie 8—Clinton Portis, 2002

- 6—Mike Anderson, 2000
- 5—Bobby Humphrey, 1989
- 4—Olandis Gary, 1999

100-Yard Rushing Halves — 38 Total (35 regular season / 3 postseason)

		•	,	•		•	,
Rank	Player	Date	Opponent	Half	Carries	Half total	Game total
No. 1	Clinton Portis	Dec. 7, 2003	vs. Kansas City	2nd	10	188	218
No. 2	Olandis Gary	Dec. 25, 1999	at Detroit	2nd	21	174	185
No. 3	Terrell Davis	Oct. 4, 1998	vs. Philadelphia	1st	20	168	168
No. 4	Terrell Davis	Sept. 13, 1998	vs. Dallas	1st	12	154	191
No. 5	Mike Anderson	Nov. 26, 2000	at Seattle	2nd	18	153	195
No. 6	Mike Anderson	Dec. 3, 2000	at New Orleans	1st	17	146	251
No. 7	Selvin Young	Dec. 9, 2007	vs. Kansas City	1st	11	143	156
No. 8	Mike Bell	Oct. 29, 2006	vs. Indianapolis	2nd	14	135	136
	Terrell Davis	Oct. 11, 1998	at Seattle	2nd	15	135	208
No. 10	Terrell Davis	Sept. 21, 1997	vs. Cincinnati	2nd	12	130	215
	Terrell Davis	Sept. 22, 1996	at Kansas City	1st	14	130	141
No. 12	Clinton Portis	Sept. 14, 2003	at San Diego	1st	12	129	129
	Terrell Davis	Jan. 9, 1999	vs. Miami*	1st	16	129	199
No. 14	Terrell Davis	Oct. 26, 1997	at Buffalo	1st	21	124	207
No. 15	Clinton Portis	Dec. 29, 2002	vs. Arizona	1st	8	120	228
No. 16	Terrell Davis	Oct. 20, 1996	vs. Baltimore	1st	9	118	194
No. 17	Floyd Little	Oct. 25, 1970	at San Francisco	1st	9	117	140
No. 18	Gaston Green	Sept. 22, 1991	vs. San Diego	2nd	15	115	127
No. 19	Terrell Davis	Oct. 6, 1997	vs. New England	2nd	18	114	171
No. 20	Otis Armstrong	Dec. 8, 1974	vs. Houston	1st	16	113	183
No. 21	Tatum Bell	Dec. 3, 2006	vs. Seattle	1st	15	112	133
No. 22	Quentin Griffin	Sept. 12, 2004	vs. Kansas City	2nd	15	111	156
No. 23	Clinton Portis	Oct. 5, 2003	at Kansas City	2nd	15	110	141
	Terrell Davis	Nov. 22, 1998	vs. Oakland	1st	19	110	162
	Otis Armstrong	Sept. 22, 1974	vs. Pittsburgh	2nd	14	110	131
No. 26	Mike Anderson	Sept. 17, 2000	at Oakland	2nd	16	109	187
No. 27	Clinton Portis	Dec. 29, 2002	vs. Arizona	2nd	16	108	228
	Terrell Davis	Nov. 16, 1997	at Kansas City	1st	19	108	127
No. 29	Jon Keyworth	Nov. 30, 1975	vs. San Diego	1st	15	107	132
No. 30	Travis Henry	Sept. 30, 2007	at Indianapolis	1st	20	106	131
	Reuben Droughns	Nov. 21, 2004	at New Orleans	1st	10	106	166
	Mike Anderson	Oct. 7, 2001	vs. Kansas City	1st	9	106	155
	Joe Dawkins	Oct. 28, 1973	at N.Y. Jets	1st	18	106	117
No. 34	Mike Anderson	Dec. 3, 2000	at New Orleans	2nd	20	105	251
No. 35	Reuben Droughns	Oct. 17, 2004	at Oakland	1st	18	103	176
No. 36	Terrell Davis	Dec. 27, 1997	vs. Jacksonville*	2nd	10	101	184
No. 37	Derek Loville	Dec. 27, 1997	vs. Jacksonville*	2nd	10	100	103
	Bobby Humphrey	Sept. 30, 1990	at Buffalo	1st	20	100	177
/+D .							

(*Denotes postseason game)

100-Yard Rushing Quarters — 10 Total (9 regular season / 1 postseason)

Rank	Player	Date	Opponent	Quarter	Carries	Qtr. total	Game total
No. 1	Terrell Davis	Sept. 13, 1998	vs. Dallas	1st	6	138	191
No. 2	Olandis Gary	Dec. 25, 1999	at Detroit	3rd	11	134	185
No. 3	Terrell Davis	Oct. 11, 1998	at Seattle	4th	11	122	208
No. 4	Terrell Davis	Oct. 4, 1998	vs. Philadelphia	1st	10	120	168
No. 5	Mike Anderson	Nov. 26, 2000	at Seattle	4th	10	115	195
No. 6	Terrell Davis	Sept. 22, 1996	at Kansas City	2nd	8	112	141
No. 7	Clinton Portis	Sept. 14, 2003	at San Diego	1st	7	110	129
No. 8	Terrell Davis	Sept. 21, 1997	vs. Cincinnati	4th	6	106	215
No. 9	Mike Anderson	Dec. 3, 2000	at New Orleans	2nd	10	105	251
No. 10	Terrell Davis	Dec. 27, 1997	vs. Jacksonville*	3rd	10	101	184

(*Denotes postseason game)

OUTSTANDING PERFORMANCES, CONT.

100-Yard Receiving Games — 243 Total (233 regular season / 10 postseason)

Al Carmichael 6-19.0, 1 TD Sept. 2, 1960, at Boston Lionel Taylor 6-125, 1 TD Sept. 23, 1960, at N, Yi Tians Lionel Taylor 7-101, 2 TD Oct. 2, 1960, vs. Oakdand Al Carmichael 3-109, 2 TD Oct. 23, 1960, vs. Boston Lionel Taylor 10-106, 1 TD Oct. 23, 1960, vs. Boston Lionel Taylor 10-104, 1 TD Nov. 6, 1960, vs. Houston Al Carmichael 7-117, 2 TD Nov. 6, 1960, vs. Houston Al Carmichael 7-117, 2 TD Nov. 6, 1960, vs. Houston Al Carmichael 7-117, 2 TD Nov. 2, 1990, vs. Houston Lionel Taylor 10-188, 0 TD Nov. 2, 1990, vs. Houston Lionel Taylor 10-189, 0 TD Nov. 2, 1990, vs. Houston Lionel Taylor 10-189, 0 TD Nov. 2, 1990, vs. Houston Lionel Taylor 10-189, 0 TD Nov. 2, 1990, vs. Bustian Lionel Taylor 11-126, 0 TD Sept. 10-1961, at Bustian Lionel Taylor 11-126, 0 TD Sept. 10-1961, at Bustian Lionel Taylor 11-126, 0 TD Sept. 10-1961, at N.Y. Tians Lionel Taylor 11-126, 0 TD Sept. 11-1961, at Bustian Lionel Taylor 11-1961, at Bustian Lionel Taylor 11-1961, at Bustian Lionel Taylor 11-1961, at Bustian Lionel Taylor 11-1961, at Bustian Lionel Taylor 11-1961, at Bustian Lionel Taylor 11-1961, at Bustian Lionel Taylor 11-1961, at Bustian Lionel Taylor 11-1961, at Bustian Lionel Taylor 11-1961, at Bustian Lionel Taylor 11-1961, at Bustian Lionel Taylor 11-1961, at Bustian Lionel Taylor 10-1961,	Player	Performance	.Date, Opponent
Lionel Taylor	Al Carmichael	6-130, 1 TD	.Sept. 9, 1960, at Boston
Al Carmichael 3-109, 2 TD 0-106, 1 TD 0-12, 3 1960, vs. Boston Lionel Taylor 10-106, 1 TD Nov. 6, 1960, vs. Houston Al Carmichael 7-117, 2 TD Nov. 6, 1960, vs. Houston Nov. 20, 1960, at Houston Nov. 20, 1960, at Houston Nov. 20, 1960, at Houston Lionel Taylor 10-138, 0 TD Nov. 20, 1960, at Houston Nov. 20, 1960, at Houston Lionel Taylor 9-199, 3 TD Nov. 27, 1960, vs. Buffalo Lionel Taylor 9-171, 1 TD Dec. 10, 1960, at Los Angeles Lionel Taylor 7-132, 2 TD Sept. 10, 1961, at Buffalo Lionel Taylor 9-118, 0 TD Sept. 24, 1961, at N.Y. Titans Lionel Taylor 9-118, 0 TD Oct. 1, 1961, at Oakland Lionel Taylor 1-126, 0 TD Sept. 24, 1961, at N.Y. Titans Lionel Taylor 9-118, 0 TD Oct. 1, 1961, at Oakland Lionel Taylor 7-120, 1 TD Oct. 1, 1961, at Oakland Al Frazier 7-166, 1 TD Oct. 2, 1961, vs. N.Y. Titans Al Frazier 5-125, 1 TD Nov. 12, 1961, vs. San Diego Donniel Stone 9-137, 1 TD Donniel Stone 9-137, 1 TD Donniel Stone 9-137, 1 TD Sept. 24, 1967, at Buffalo Lionel Taylor 9-133, 0 TD Sept. 13, 1962, at Buffalo Lionel Taylor 10-119, 0 TD Nov. 12, 1961, vs. San Diego Donniel Stone 9-137, 1 TD Donniel Stone 9-137, 1 TD Sept. 13, 1962, at Buffalo Lionel Taylor 10-119, 0 TD Nov. 12, 1961, vs. San Diego Donniel Stone 9-137, 1 TD Sept. 13, 1962, at Buffalo Lionel Taylor 10-119, 0 TD Nov. 12, 1961, vs. San Diego Donniel Stone 9-137, 1 TD Sept. 13, 1962, at Buffalo Lionel Taylor 10-119, 0 TD Nov. 12, 1961, vs. San Diego Donniel Stone 9-137, 1 TD 10-14, Lionel Taylor	6-125, 1 TD	.Sept. 23, 1960, at N.Y. Titans	
Lionel Taylor	Lionel laylor	/-101, 2 ID	.Oct. 2, 1960, vs. Oakland
Lionel Taylor Al Carmichael Al Beath 1, 1980, at Los Angels Al page 1, 1981, 1	Lippel Teylor	3-109, Z 1D	.UCL 23, 1960, VS. BUSION
Al Carmichael 7-117, 2 TD Nov. 6, 1960, vs. Houston Lionel Taylor 10-138, 0 TD Nov. 20, 1960, d. Houston Lionel Taylor 9-199, 3 TD Nov. 27, 1960, vs. Buffalo Lionel Taylor 9-171, 1 TD Dec. 10, 1960, d. Los Angeles Lionel Taylor 11-126, 0 TD Sept. 10, 1961, at Buffalo Lionel Taylor 11-126, 0 TD Sept. 10, 1961, at Buffalo Lionel Taylor 7-120, 1 TD Oct. 1, 1961, at Buffalo Lionel Taylor 7-120, 1 TD Oct. 1, 1961, at Darkan Lionel Taylor 7-120, 1 TD Oct. 1, 1961, at Oakland Lionel Taylor 7-120, 1 TD Oct. 1, 1961, at Oakland Al Frazier 7-166, 1 TD Oct. 1, 1961, vs. Oakland Al Frazier 6-126, 1 TD Oct. 1, 1961, vs. San Diego Lionel Taylor 10-119, 0 TD Nov. 12, 1961, vs. San Diego Donnie Stone 9-137, 1 TD Dec. 3, 1961, vs. San Diego Donnie Stone 9-137, 1 TD Dec. 3, 1961, vs. San Diego Lionel Taylor 9-133, 0 TD Sept. 15, 1962, at Buffalo Al Frazier 4-125, 1 TD Sept. 15, 1962, at Buffalo Lionel Taylor 10-119, 0 TD Sept. 15, 1962, at Buffalo Lionel Taylor 10-119, 0 TD Sept. 15, 1962, at Buffalo Lionel Taylor 7-110, 0 TD Sept. 21, 1962, at Boston Lionel Taylor 7-110, 0 TD Sept. 21, 1962, at Boston Lionel Taylor 7-110, 0 TD Sept. 21, 1962, at Boston Lionel Taylor 7-169, 1 TD Sept. 21, 1962, at Boston Lionel Taylor 7-169, 1 TD Sept. 21, 1962, at Boston Lionel Taylor 7-169, 1 TD Sept. 21, 1962, at Boston Lionel Taylor 7-169, 1 TD Sept. 21, 1962, at Boston Lionel Taylor 7-169, 1 TD Sept. 21, 1962, at Boston Lionel Taylor 7-169, 1 TD Sept. 21, 1962, at Boston Lionel Taylor 7-169, 1 TD Sept. 21, 1962, at Boston Lionel Taylor 7-169, 1 TD Sept. 21, 1962, at Boston Lionel Taylor 7-169, 1 TD Sept. 21, 1962, at Boston Lionel Taylor 7-169, 1 TD Sept. 21, 1962, at Boston Lionel Taylor 7-169, 1 TD Sept. 21, 1962, at Boston Lionel Taylor 7-169, 1 TD Sept. 21, 1962, at Boston Lionel Taylor 8-16, 1 TD Sept. 21, 1962, at Boston Lionel Taylor 7-169, 1 TD Sept. 21, 1963, vs. Boston Lionel Taylor 7-169, 1 TD Sept. 21, 1963, vs. Boston Lionel Taylor 8-17, 10, 1 TD Sept. 21, 1963, vs. Boston Lionel Taylor 8-17, 10, 1 TD Sept. 21, 1963, vs. Boston	Lional Taylor	10-106, 1 TD	Nov 6 1960, vs. Buston
Lionel Taylor	Al Carmichael	7-117 2 TD	Nov. 6, 1960, vs. Houston
Lionel Taylor	Lionel Taylor	10-138 0 TD	Nov. 20, 1960, at Houston
Lionel Taylor	Lionel Taylor	9-199. 3 TD	.Nov. 27, 1960, vs. Buffalo
Lionel Taylor	Lionel Taylor	9-171, 1 TD	.Dec. 10, 1960, at Los Angeles
Lionel Taylor	Lionel Taylor	7-132, 2 TD	Sept. 10, 1961, at Buffalo
Lionel Taylor	Lionel Taylor	11-126, 0 TD	.Sept. 24, 1961, at N.Y. Titans
Al Frazier	Lionel Taylor	9-118, 0 TD	.Oct. 1, 1961, at Oakland
Al Frazier	Lionel laylor	/-120, 1 ID	.Oct. 8, 1961, vs. Dallas
Dulline Stulie 3-13, TD Det. 3, 291, 3, 505, 11, 51962, 21, 516, 21, 516, 21, 516, 21, 516, 21, 516, 21, 516, 21, 516, 21, 516,	Al Frazier	/-100, 1 IU	Oct 22 1061 vs. N.V. Titans
Dulline Stulie 3-13, TD Det. 3, 291, 3, 505, 11, 51962, 21, 516, 21, 516, 21, 516, 21, 516, 21, 516, 21, 516, 21, 516, 21, 516,	Al Frazier	0-120, 1 ID	Nov 12 1961, VS. N. T. HIGHS
Dulline Stulie 3-13, TD Det. 3, 291, 3, 505, 11, 51962, 21, 516, 21, 516, 21, 516, 21, 516, 21, 516, 21, 516, 21, 516, 21, 516,	Lionel Taylor	10-119 0 TD	Nov. 12, 1961, vs. San Diego
Al Frazier	Donnie Stone	9-137. 1 TD	.Dec. 3. 1961, vs. Boston
Al Frazier	Lionel Taylor	9-133, 0 TD	.Sept. 15, 1962, at Buffalo
Comparison	Al Frazier	4-125, 1 TD	.Sept. 15, 1962, at Buffalo
Comparison	Lionel Taylor	12-119, 0 TD	.Sept. 21, 1962, at Boston
Comparison	Jerry Tarr	4-152, 2 TD	.Sept. 21, 1962, at Boston
Comparison	Lionel Taylor	7-110, 0 TD	.Dec. 9, 1962, at Dallas
Comparison	Lionel laylor	/-169, 1 ID	.Sept. 29, 1963, vs. Boston
Comparison	Lionei laylor	/-142, 2 IU	.UCT. b, 1963, VS. San Diego
Sept. 201 Sept. 11, 1965, at San Diego	Lional Taylor	4-134, Z ID	.UCL. 13, 1903, VS. HUUSLUII
Sept. 201 Sept. 11, 1965, at San Diego	Gene Prehola	Δ-106 1 TD	Dec. 15, 1905, at Oakland
Sept. 201 Sept. 11, 1965, at San Diego	Linnel Taylor	8-149 0 TD	Sent 27 1964 vs Houston
Sept. 201 Sept. 11, 1965, at San Diego	Hewritt Dixon	4-109. 0 TD	.Oct. 25, 1964, at Oakland
Sept. 201 Sept. 11, 1965, at San Diego	Hewritt Dixon	5-121, 1 TD	.Nov. 1, 1964, at Kansas City
Sept. 201 Sept. 11, 1965, at San Diego	Al Denson	3-113, 1 TD	.Nov. 1, 1964, at Kansas City
Sept. 201 Sept. 11, 1965, at San Diego	Lionel Taylor	13-112, 0 TD	.Nov. 29, 1964, vs. Oakland
Wendell Hayes 5-126, 1 TD Dec. 5, 1965, at Oakland	Bob Scarpitto	11-111, 1 TD	.Dec. 20, 1964, at Houston
Wendell Hayes 5-126, 1 TD Dec. 5, 1965, at Oakland	Bob Scarpitto	5-108, 2 TD	.Sept. 11, 1965, at San Diego
Wendell Hayes 5-126, 1 TD Dec. 5, 1965, at Oakland	Lionel Taylor	9-1/2, 1 ID	Sept 19, 1965, vs. Buffalo
Wendell Hayes 5-126, 1 TD Dec. 5, 1965, at Oakland	Lionel Taylor	/-II4, U ID	.NOV. 7, 1965, VS. San Diego
Charlie Mitchell 4-126, 1 TD Dec. 4, 1966, vs. Miami Bob Scarpitto .5-123, 3 TD Dec. 18, 1966, at Buffalo Al Denson .4-131, 2 TD Sept. 3, 1967, vs. Boston Al Denson .7-134, 1 TD Sept. 24, 1967, vs. N.Y. Jets Eric Crabtree .6-123, 1 TD Oct. 22, 1967, vs. San Diego Al Denson .4-107, 1 TD Oct. 29, 1967, at San Diego Al Denson .7-102, 2 TD Nov. 19, 1967, at San Diego Eric Crabtree .8-107, 1 TD Nov. 23, 1967, at San Diego Eric Crabtree .8-107, 1 TD Nov. 23, 1967, at San Diego Eric Crabtree .6-129, 1 TD Nov. 23, 1967, at San Diego Eric Crabtree .6-129, 1 TD Nov. 21, 1967, at San Diego Eric Crabtree .7-113, 0 TD Sept. 15, 1968, at Cincinnati Eric Crabtree .7-113, 0 TD Sept. 15, 1968, at Cincinnati Eric Crabtree .7-148, 1 TD Oct. 20, 1968, at Can Diego Floyd Little .4-165, 1 TD Oct. 20, 1968, at San Diego Floyd Little .4-165, 1 TD Dec. 8, 1968, at Dakand Al Denson .6-131, 2 TD	Lionel Taylor	8-164 0 TD	Dec 5 1965 at Oakland
Charlie Mitchell 4-126, 1 TD Dec. 4, 1966, vs. Miami Bob Scarpitto .5-123, 3 TD Dec. 18, 1966, at Buffalo Al Denson .4-131, 2 TD Sept. 3, 1967, vs. Boston Al Denson .7-134, 1 TD Sept. 24, 1967, vs. N.Y. Jets Eric Crabtree .6-123, 1 TD Oct. 22, 1967, vs. San Diego Al Denson .4-107, 1 TD Oct. 29, 1967, at San Diego Al Denson .7-102, 2 TD Nov. 19, 1967, at San Diego Eric Crabtree .8-107, 1 TD Nov. 23, 1967, at San Diego Eric Crabtree .8-107, 1 TD Nov. 23, 1967, at San Diego Eric Crabtree .6-129, 1 TD Nov. 23, 1967, at San Diego Eric Crabtree .6-129, 1 TD Nov. 21, 1967, at San Diego Eric Crabtree .7-113, 0 TD Sept. 15, 1968, at Cincinnati Eric Crabtree .7-113, 0 TD Sept. 15, 1968, at Cincinnati Eric Crabtree .7-148, 1 TD Oct. 20, 1968, at Can Diego Floyd Little .4-165, 1 TD Oct. 20, 1968, at San Diego Floyd Little .4-165, 1 TD Dec. 8, 1968, at Dakand Al Denson .6-131, 2 TD	Wendell Haves	5-126 1 TD	Dec. 5, 1965, at Oakland
Charlie Mitchell 4-126, 1 TD Dec. 4, 1966, vs. Miami Bob Scarpitto .5-123, 3 TD Dec. 18, 1966, at Buffalo Al Denson .4-131, 2 TD Sept. 3, 1967, vs. Boston Al Denson .7-134, 1 TD Sept. 24, 1967, vs. N.Y. Jets Eric Crabtree .6-123, 1 TD Oct. 22, 1967, vs. San Diego Al Denson .4-107, 1 TD Oct. 29, 1967, at San Diego Al Denson .7-102, 2 TD Nov. 19, 1967, at San Diego Eric Crabtree .8-107, 1 TD Nov. 23, 1967, at San Diego Eric Crabtree .8-107, 1 TD Nov. 23, 1967, at San Diego Eric Crabtree .6-129, 1 TD Nov. 23, 1967, at San Diego Eric Crabtree .6-129, 1 TD Nov. 21, 1967, at San Diego Eric Crabtree .7-113, 0 TD Sept. 15, 1968, at Cincinnati Eric Crabtree .7-113, 0 TD Sept. 15, 1968, at Cincinnati Eric Crabtree .7-148, 1 TD Oct. 20, 1968, at Can Diego Floyd Little .4-165, 1 TD Oct. 20, 1968, at San Diego Floyd Little .4-165, 1 TD Dec. 8, 1968, at Dakand Al Denson .6-131, 2 TD	Al Denson	5-158. 1 TD	.Oct. 2. 1966. vs. Houston
Eric Crabtree	Charlie Mitchell	4-126, 1 TD	.Dec. 4, 1966, vs. Miami
Eric Crabtree	Bob Scarpitto	5-123, 3 TD	.Dec. 18, 1966, at Buffalo
Eric Crabtree	Al Denson	4-131, 2 TD	.Sept. 3, 1967, vs. Boston
Eric Crabtree	Al Denson	7-134, 1 TD	.Sept. 24, 1967, vs. N.Y. Jets
Eric Crabtree 8-107, 1 TD Nov. 23, 1967, at San Diego Eric Crabtree 6-129, 1 TD Dec. 17, 1967, vs. Kansas City Al Denson 8-115, 0 TD Sept. 15, 1968, at Cincinnati Eric Crabtree 7-113, 0 TD Sept. 22, 1968, at Kansas City Eric Crabtree 5-148, 1 TD Oct. 13, 1968, at N.Y. Jets Jimmy Jones 8-128, 2 TD Oct. 20, 1968, at San Diego Floyd Little 4-165, 1 TD Nov. 24, 1968, vs. Buffalo Al Denson 6-131, 2 TD Dec. 3, 1968, at Oakland Mike Haffner 4-122, 0 TD Dec. 14, 1968, vs. Kansas City Al Denson 6-133, 1 TD Sept. 28, 1969, at Buffalo Mike Haffner 6-102, 1 TD Oct. 26, 1969, at Houston Al Denson 6-102, 1 TD Oct. 26, 1969, at Houston Al Denson 6-140, 2 TD Nov. 23, 1969, at San Diego John Embree 9-122, 1 TD Nov. 23, 1969, at San Diego Jerry Simmons 6-153, 0 TD Nov. 21, 1971, at Kansas City Rod Sherman 4-110, 0 TD Sept. 17, 1972, vs. Houston Jerry Simmons 6-18, 1 TD Oct.	Al Danas	6-123, 1 ID	.Uct. 22, 1967, vs. San Diego
Eric Crabtree 8-107, 1 TD Nov. 23, 1967, at San Diego Eric Crabtree 6-129, 1 TD Dec. 17, 1967, vs. Kansas City Al Denson 8-115, 0 TD Sept. 15, 1968, at Cincinnati Eric Crabtree 7-113, 0 TD Sept. 22, 1968, at Kansas City Eric Crabtree 5-148, 1 TD Oct. 13, 1968, at N.Y. Jets Jimmy Jones 8-128, 2 TD Oct. 20, 1968, at San Diego Floyd Little 4-165, 1 TD Nov. 24, 1968, vs. Buffalo Al Denson 6-131, 2 TD Dec. 3, 1968, at Oakland Mike Haffner 4-122, 0 TD Dec. 14, 1968, vs. Kansas City Al Denson 6-133, 1 TD Sept. 28, 1969, at Buffalo Mike Haffner 6-102, 1 TD Oct. 26, 1969, at Houston Al Denson 6-102, 1 TD Oct. 26, 1969, at Houston Al Denson 6-140, 2 TD Nov. 23, 1969, at San Diego John Embree 9-122, 1 TD Nov. 23, 1969, at San Diego Jerry Simmons 6-153, 0 TD Nov. 21, 1971, at Kansas City Rod Sherman 4-110, 0 TD Sept. 17, 1972, vs. Houston Jerry Simmons 6-18, 1 TD Oct.	Al Denson	4-107, 1 IU	.UCT. 29, 1967, at Kansas City
Eric Crabtree 6-129, 1 TD. Dec. 17, 1967, vs. Kansas City Al Denson. 8-115, 0 TD. Sept. 15, 1968, at Cincinnati Eric Crabtree 7-113, 0 TD. Sept. 12, 1968, at Kansas City Eric Crabtree 5-148, 1 TD. Oct. 13, 1968, at N.Y. Jets Jimmy Jones 8-128, 2 TD. Oct. 20, 1968, at San Diego Floyd Little 4-165, 1 TD. Nov. 24, 1968, vs. Buffalo Al Denson. 6-131, 2 TD. Dec. 8, 1968, at Oakland Mike Haffner 4-122, 0 TD. Dec. 14, 1968, vs. Kansas City Al Denson. 6-138, 1 TD. Sept. 28, 1969, at Buffalo Mike Haffner 6-102, 1 TD. Oct. 26, 1969, at Houston Al Denson. 6-140, 2 TD. Nov. 23, 1969, at San Diego John Embree 9-122, 1 TD. Nov. 23, 1969, at San Diego Jerry Simmons 6-153, 0 TD. Nov. 21, 1971, at Kansas City Rod Sherman 4-110, 0 TD. Sept. 17, 1972, vs. Houston Jerry Simmons 6-118, 1 TD. Oct. 22, 1972, at Oakland Bobby Anderson 13-143, 0 TD. Sept. 30, 1973, vs. Chicago Riley Odoms 5-114, 1	Erio Crahtroo	/-1U2, Z ID	Nov. 19, 1907, at Dullato
Al Denson	Fric Crahtree	6-129 1 TD	Dec 17 1967 ve Kaneae City
Eric Crabtree .7-113, 0 TD Sept. 22, 1968, at Kansas City Eric Crabtree .5-148, 1 TD .0ct. 13, 1968, at N.Y. Jets Jimmy Jones .8-128, 2 TD .0ct. 20, 1968, at San Diego Floyd Little .4-165, 1 TD .Nov. 24, 1968, vs. Buffalo Al Denson .6-131, 2 TD .Dec. 8, 1968, at Oakland Mike Haffner .4-122, 0 TD .Dec. 14, 1968, vs. Kansas City Al Denson .6-138, 1 TD .Sept. 28, 1969, at Buffalo Mike Haffner .6-102, 1 TD .Oct. 26, 1969, at Houston Al Denson .6-102, 1 TD .Nov. 23, 1969, at San Diego John Embree .9-122, 1 TD .Nov. 23, 1969, at San Diego Jerry Simmons .6-153, 0 TD .Nov. 21, 1971, at Kansas City Rod Sherman .4-110, 0 TD .Sept. 17, 1972, vs. Houston Jerry Simmons .6-118, 1 TD .Oct. 22, 1972, at Oakland Bobby Anderson .13-143, 0 TD .Sept. 30, 1973, vs. Chicago Riley Odoms .5-108, 2 TD .Nov. 4, 1973, at St. Louis Haven Moses .5-108, 2 TD .Nov. 25, 1973, vs. Kansas City Haven Moses .	Al Denson	8-115 0 TD	Sent 15 1968 at Cincinnati
Eric Crabtree 5-148, 1 TD Oct. 13, 1968, at N.Y. Jets Jimmy Jones 8-128, 2 TD Oct. 20, 1968, at San Diego Floyd Little 4-165, 1 TD Nov. 24, 1968, vs. Buffalo Al Denson 6-131, 2 TD Dec. 8, 1968, at Oakland Mike Haffner 4-122, 0 TD Dec. 14, 1968, vs. Kansas City Al Denson 6-138, 1 TD Sept. 28, 1969, at Buffalo Mike Haffner 6-102, 1 TD Oct. 26, 1969, at Houston Al Denson 6-140, 2 TD Nov. 23, 1969, at San Diego John Embree 9-122, 1 TD Nov. 23, 1969, at San Diego Jerry Simmons 6-153, 0 TD Nov. 21, 1971, at Kansas City Rod Sherman 4-110, 0 TD Sept. 17, 1972, vs. Houston Jerry Simmons 6-118, 1 TD Oct. 22, 1972, at Oakland Bobby Anderson 13-143, 0 TD Sept. 30, 1973, vs. Chicago Riley Odoms 5-114, 1 TD Nov. 4, 1973, at St. Louis Haven Moses 5-108, 2 TD Nov. 25, 1973, vs. Kansas City Haven Moses 5-132, 0 TD Oct. 13, 1974, vs. New Orleans Floyd Little 7-127, 0 TD Oct.	Eric Crabtree	7-113. 0 TD	Sept. 22, 1968, at Kansas City
Jimmy Jones 8-128, 2 TD Oct. 20, 1968, at San Diego	Eric Crabtree	5-148, 1 TD	.Oct. 13, 1968, at N.Y. Jets
Mike Haffner 4-122, 0 TD. Dec. 14, 1968, vs. Kansas City Al Denson .6-138, 1 TD. Sept. 28, 1969, at Buffalo Mike Haffner .6-102, 1 TD. .0ct. 26, 1969, at Houston Al Denson .6-140, 2 TD. .Nov. 23, 1969, at San Diego John Embree .9-122, 1 TD. .Nov. 23, 1969, at San Diego Jerry Simmons .6-153, 0 TD. .Nov. 21, 1971, at Kansas City Rod Sherman .4-110, 0 TD. Sept. 17, 1972, vs. Houston Jerry Simmons .6-118, 1 TD. .0ct. 22, 1972, at Oakland Bobby Anderson .13-143, 0 TD. Sept. 30, 1973, vs. Chicago Riley Odoms .5-114, 1 TD. .Nov. 4, 1973, at St. Louis Haven Moses .5-108, 2 TD. .Nov. 2, 1973, vs. Kansas City Haven Moses .5-132, 0 TD. .0ct. 13, 1974, vs. New Orleans Floyd Little .7-127, 0 TD. .0ct. 20, 1974, vs. San Diego Riley Odoms .7-125, 0 TD. .Nov. 18, 1974, vs. Ransas City	Jimmy Jones	8-128. 2 TD	.Oct. 20, 1968, at San Diego
Mike Haffner 4-122, 0 TD. Dec. 14, 1968, vs. Kansas City Al Denson .6-138, 1 TD. Sept. 28, 1969, at Buffalo Mike Haffner .6-102, 1 TD. .0ct. 26, 1969, at Houston Al Denson .6-140, 2 TD. .Nov. 23, 1969, at San Diego John Embree .9-122, 1 TD. .Nov. 23, 1969, at San Diego Jerry Simmons .6-153, 0 TD. .Nov. 21, 1971, at Kansas City Rod Sherman .4-110, 0 TD. Sept. 17, 1972, vs. Houston Jerry Simmons .6-118, 1 TD. .0ct. 22, 1972, at Oakland Bobby Anderson .13-143, 0 TD. Sept. 30, 1973, vs. Chicago Riley Odoms .5-114, 1 TD. .Nov. 4, 1973, at St. Louis Haven Moses .5-108, 2 TD. .Nov. 2, 1973, vs. Kansas City Haven Moses .5-132, 0 TD. .0ct. 13, 1974, vs. New Orleans Floyd Little .7-127, 0 TD. .0ct. 20, 1974, vs. San Diego Riley Odoms .7-125, 0 TD. .Nov. 18, 1974, vs. Ransas City	Floyd Little	4-165, 1 TD	.Nov. 24, 1968, vs. Buffalo
Al Denson 6-138, 1 TD Sept. 28, 1969, at Buffalo Mike Haffner 6-102, 1 TD Oct. 26, 1969, at Houston Al Denson 6-140, 2 TD Nov. 23, 1969, at San Diego John Embree 9-122, 1 TD Nov. 23, 1969, at San Diego John Embree 9-122, 1 TD Nov. 23, 1969, at San Diego Jerry Simmons 6-153, 0 TD Nov. 21, 1971, at Kansas City Rod Sherman 4-110, 0 TD Sept. 17, 1972, vs. Houston Jerry Simmons 6-118, 1 TD Oct. 22, 1972, at Oakland Bobby Anderson 13-143, 0 TD Sept. 30, 1973, vs. Chicago Riley Odoms 5-114, 1 TD Nov. 4, 1973, at St. Louis Haven Moses 5-108, 2 TD Nov. 25, 1973, vs. Kansas City Haven Moses 5-132, 0 TD Oct. 13, 1974, vs. New Orleans Floyd Little 7-127, 0 TD Oct. 20, 1974, vs. San Diego Riley Odoms 7-125, 0 TD Nov. 18, 1974, vs. Ransas City Riley Odoms 7-125, 0 TD Nov. 18, 1974, vs. Ransas City Riley Odoms 7-125, 0 TD Nov. 18, 1974, vs. Ransas City Nov. 18, 1974, vs. Ransas City Nov. 18, 1974, vs. Ransas City Nov. 18, 1974, vs. Ransas City Nov. 18, 1974, vs. Ransas City Nov. 18, 1974, vs. Ransas City Nov. 18, 1974, vs. Ransas City Nov. 18, 1974, vs. Ransas City Nov. 18, 1974, vs. Ransas City Riley Odoms 7-125, 0 TD Nov. 18, 1974, vs. Ransas City Nov. 18, 1974, vs. Ransas City Nov. 18, 1974, vs. Ransas City Riley Odoms 7-125, 0 TD Nov. 18, 1974, vs. Ransas City Ransas C	Al Denson	6-131, 2 TD	.Dec. 8, 1968, at Oakland
Mike Haffner 6-102, 1 TD. Oct. 26, 1969, at Houston AI Denson. 6-140, 2 TD. Nov. 23, 1969, at San Diego John Embree 9-122, 1 TD. Nov. 23, 1969, at San Diego Jerry Simmons 6-153, 0 TD. Nov. 21, 1971, at Kansas City Rod Sherman 4-110, 0 TD. Sept. 17, 1972, vs. Houston Jerry Simmons 6-118, 1 TD. Oct. 22, 1972, at Oakland Bobby Anderson 13-143, 0 TD. Sept. 30, 1973, vs. Chicago Riley Odoms 5-114, 1 TD. Nov. 4, 1973, at St. Louis Haven Moses 5-108, 2 TD. Nov. 25, 1973, vs. Kansas City Haven Moses 5-132, 0 TD. Oct. 13, 1974, vs. New Orleans Floyd Little 7-127, 0 TD. Oct. 20, 1974, vs. San Diego Rilev Odoms 7-125, 0 TD. Nov. 18, 1974, vs. Kansas City	Mike Haffner	4-122, 0 TD	.Dec. 14, 1968, vs. Kansas City
Al Denson. 6-140, 2 TD. Nov. 23, 1969, at San Diego John Embree 9-122, 1 TD. Nov. 23, 1969, at San Diego Jerry Simmons 6-153, 0 TD. Nov. 21, 1971, at Kansas City Rod Sherman 4-110, 0 TD. Sept. 17, 1972, vs. Houston Jerry Simmons 6-118, 1 TD. Oct. 22, 1972, at Oakland Bobby Anderson 13-143, 0 TD. Sept. 30, 1973, vs. Chicago Riley Odoms 5-114, 1 TD. Nov. 4, 1973, at St. Louis Haven Moses 5-108, 2 TD. Nov. 25, 1973, vs. Kansas City Haven Moses 5-132, 0 TD. Oct. 13, 1974, vs. New Orleans Floyd Little 7-127, 0 TD. Oct. 20, 1974, vs. San Diego Riley Odoms 7-125, 0 TD. Nov. 18, 1974, vs. Kansas City	Al Denson	6-138, 1 ID	.Sept. 28, 1969, at Buffalo
John Embree 9-122, 1 TD. Nov. 23, 1969, at San Diego Jerry Simmons .6-153, 0 TD. Nov. 21, 1971, at Kansas City Rod Sherman .4-110, 0 TD. Sept. 17, 1972, vs. Houston Jerry Simmons .6-118, 1 TD. .0ct. 22, 1972, at Oakland Bobby Anderson .13-143, 0 TD. Sept. 30, 1973, vs. Chicago Riley Odoms .5-114, 1 TD. Nov. 4, 1973, at St. Louis Haven Moses .5-108, 2 TD. Nov. 25, 1973, vs. Kansas City Haven Moses .5-132, 0 TD. .0ct. 13, 1974, vs. New Orleans Floyd Little .7-127, 0 TD. .0ct. 20, 1974, vs. San Diego Rilev Odoms .7-125, 0 TD. .Nov. 18, 1974, vs. Kansas City	Al Dancan	b-102, 1 ID	.UCT. 25, 1969, AT HOUSTON
Jerry Simmons .6-153, 0 TD. Nov. 21, 1971, at Kansas Čity Rod Sherman .4-110, 0 TD. .Sept. 17, 1972, vs. Houston Jerry Simmons .6-118, 1 TD. .Ct. 22, 1972, at Oakland Bobby Anderson .13-143, 0 TD. .Sept. 30, 1973, vs. Chicago Riley Odoms .5-114, 1 TD. .Nov. 4, 1973, at St. Louis Haven Moses .5-108, 2 TD. .Nov. 25, 1973, vs. Kansas City Haven Moses .5-132, 0 TD. .Oct. 13, 1974, vs. New Orleans Floyd Little .7-127, 0 TD. .Oct. 20, 1974, vs. San Diego Rilev Odoms .7-125, 0 TD. .Nov. 18, 1974, vs. Kansas City	Iohn Embree	0-122 1 TD	Nov. 23, 1969, at 3all Diego
Hod Sherman 4-110, 0 I D Sept. 17, 1972, vs. Houston Jerry Simmons 6-118, 1 TD Oct. 22, 1972, at Oakland Bobby Anderson 13-143, 0 TD Sept. 30, 1973, vs. Chicago Riley Odoms 5-114, 1 TD Nov. 4, 1973, at St. Louis Haven Moses 5-108, 2 TD Nov. 25, 1973, vs. Kansas City Haven Moses 5-132, 0 TD Oct. 13, 1974, vs. New Orleans Floyd Little 7-127, 0 TD Oct. 20, 1974, vs. San Diego Rilev Odoms 7-125, 0 TD Nov. 18, 1974, vs. Kansas City	Jerry Simmons	6-153 0 TD	Nov 21 1971 at Kansas City
Jerry Simmons .6-118, 1 TD. Oct. 22, 1972, at Oakland Bobby Anderson .13-143, 0 TD. Sept. 30, 1973, vs. Chicago Riley Odoms .5-114, 1 TD. Nov. 4, 1973, at St. Louis Haven Moses .5-108, 2 TD. Nov. 25, 1973, vs. Kansas City Haven Moses .5-132, 0 TD. Oct. 13, 1974, vs. New Orleans Floyd Little .7-127, 0 TD. Oct. 20, 1974, vs. San Diego Rilev Odoms .7-125, 0 TD. Nov. 18, 1974, vs. Kansas City	Rod Sherman	4-110 0 TD	Sent 17 1972 vs Houston
Bobby Anderson 13-143, 0 TD. Sept. 30, 1973, vs. Chicago Riley Odoms 5-114, 1 TD. Nov. 4, 1973, at St. Louis Haven Moses 5-108, 2 TD. Nov. 25, 1973, vs. Kansas City Haven Moses 5-132, 0 TD. Oct. 13, 1974, vs. New Orleans Floyd Little 7-127, 0 TD. Oct. 20, 1974, vs. San Diego Rilev Odoms 7-125, 0 TD. Nov. 18, 1974, vs. Kansas City	Jerry Simmons	6-118. 1 TD	.Oct. 22, 1972, at Oakland
Riley Odoms .5-114, 1 TD .Nov. 4, 1973, at St. Louis Haven Moses .5-108, 2 TD .Nov. 25, 1973, vs. Kansas City Haven Moses .5-132, 0 TD .Oct. 13, 1974, vs. New Orleans Floyd Little .7-127, 0 TD .Oct. 20, 1974, vs. San Diego Rilev Odoms .7-125, 0 TD .Nov. 18, 1974, vs. Kansas City	Bobby Anderson	13-143, 0 TD	Sept. 30, 1973, vs. Chicago
Haven Moses .5-108, 2 TD .Nov. 25, 1973, vs. Kansas City Haven Moses .5-132, 0 TD .Oct. 13, 1974, vs. New Orleans Floyd Little .7-127, 0 TD .Oct. 20, 1974, vs. San Diego Rilev Odoms .7-125, 0 TD .Nov. 18, 1974, vs. Kansas City	Riley Odoms	5-114, 1 TD	.Nov. 4, 1973, at St. Louis
Floyd Little	Haven Moses	5-108, 2 TD	.Nov. 25, 1973, vs. Kansas City
Rilev Odoms	Haven Moses	5-132, 0 TD	.Oct. 13, 1974, vs. New Orleans
Rick Upchurch	Floyd Little	/-12/, U ID	.Uct. 20, 19/4, vs. San Diego
THUR OPUNITION	Rick Unchurch	/-120, U IU	Sept 21 1075 vs. Kansas City
	Thore Openiaron	0 100, 1 10	.00pt 21, 1010, vo. Nations Ofly



100-Yard Receiving Games, cont.

Haven Moses	pponent
Haven Moses	
Riley Odoms	, 1978, at Cleveland
Haven Moses	, 1978, vs. Green Bay
Haven Moses	, 1978, vs. Kansas City
Haven Moses	, 1978, vs. Pittsburgh
Naver Notes	R 1979 vs Seattle
Naven Notes S-133, 10	, 1979, at Kansas City
Haven Moses	. 1979. at Pittsburdii
Haven Moses	, 1979, vs. Kansas City
Riley Odoms	I, 1980, vs. San Diego
Steve Watson	, 1980, vs. Oakland
Hick Upchurch	, 1980, vs. Oakland
Hick Upchurch	J, 1981, VS. Baitimore
Hick Upchurch	1, 1981, VS. Sall Diego
Steve Watson	1901, VS. Dell'Ull
Steve Watson S-10, TD Oct. 16,	1001, at Nations Uity
Steve Watson S-10, TD Oct. 16,	1001, at UlliUllilati
Steve Watson	1001, vs. Nalisas Gily
Steve Watson	1001, at Officago
Steve Watson	1982 at I A Rame
Steve Watson 6-121, 1 TD Oct. 30, 10ct.	1 1983 at Baltimore
Steve Watson 6-121, 1 TD Oct. 30, 10ct.	1983 vs Cincinnati
Rick Upchurch 6-143, 0 TD Oct. 30, steve Watson 7-110, 1 TD Nov. 6, 1 Steve Watson 4-119, 1 TD Nov. 20, 1 Clint Sampson 3-101, 2 TD Dec. 4, 1 Steve Watson 7-111, 1 TD Oct. 7, 1 Butch Johnson 9-156, 2 TD Nov. 4, 1 Steve Watson 8-134, 1 TD Nov. 4, 1 Steve Watson 5-123, 2 TD Nov. 18 Steve Watson 11-177, 1 TD Dec. 30, 1 Vance Johnson 6-116, 1 TD Dec. 14, 1 Vance Johnson 5-121, 1 TD Jan. 25, 2 Bobby Micho 9-105, 2 TD Oct. 18, 1 Vance Johnson 5-115, 1 TD Nov. 22, 1 Ricky Nattiel 4-118, 1 TD Nov. 22, 1 Vance Johnson 4-134, 1 TD Jan. 10, 10, 10, 10, 10, 10, 10, 10, 10, 10,	1983 vs. Kansas City
Steve Watson 4-119, 1 TD Nov. 20, Clint Sampson 3-101, 2 TD Dec. 4, 1 Steve Watson 7-111, 1 TD Oct. 7, 1* Butch Johnson 9-156, 2 TD Nov. 4, 1 Steve Watson 8-134, 1 TD Nov. 4, 1 Steve Watson 5-123, 2 TD Nov. 18, 1 Steve Watson 11-177, 1 TD Dec. 30, 1 Vance Johnson 6-116, 1 TD Dec. 30, 1 Vance Johnson 5-121, 1 TD Jan. 25, 1 Bobby Micho 9-105, 2 TD Oct. 18, 1 Vance Johnson 5-115, 1 TD Nov. 22, 1 Vance Johnson 4-118, 1 TD Nov. 29, 2 Vance Johnson 4-105, 0 TD Jan. 10, 1 Mark Jackson 4-134, 1 TD Nov. 29, 2 Vance Johnson 7-134, 0 TD Sept. 26, 26, 23, 2 TD Ricky Nattiel 4-118, 1 TD Nov. 27, 27, 27, 27, 27, 27, 27, 27, 27, 27,	1983 vs. Kansas City
Steve Watson 4-119, 1 TD Nov. 20, Clint Sampson 3-101, 2 TD Dec. 4, 1 Steve Watson 7-111, 1 TD Oct. 7, 1* Butch Johnson 9-156, 2 TD Nov. 4, 1 Steve Watson 8-134, 1 TD Nov. 4, 1 Steve Watson 5-123, 2 TD Nov. 18, 1 Steve Watson 11-177, 1 TD Dec. 30, 1 Vance Johnson 6-116, 1 TD Dec. 30, 1 Vance Johnson 5-121, 1 TD Jan. 25, 1 Bobby Micho 9-105, 2 TD Oct. 18, 1 Vance Johnson 5-115, 1 TD Nov. 22, 1 Vance Johnson 4-118, 1 TD Nov. 29, 2 Vance Johnson 4-105, 0 TD Jan. 10, 1 Mark Jackson 4-134, 1 TD Nov. 29, 2 Vance Johnson 7-134, 0 TD Sept. 26, 26, 23, 2 TD Ricky Nattiel 4-118, 1 TD Nov. 27, 27, 27, 27, 27, 27, 27, 27, 27, 27,	1983 at Seattle
Ricky Nattiel 4-118, 1 TD Nov. 29, Vance Johnson 4-105, 0 TD Jan. 10, Jan. 10, Mark Jackson 4-105, 0 TD Jan. 17 Vance Johnson 7-134, 1 TD Jan. 17 Vance Johnson 7-134, 0 TD Sept. 26, Sept. 26, Sept. 26, Ricky Nattiel 3-102, 1 TD Oct. 23, Mark Jackson 6-140, 2 TD Nov. 27 Nov. 27 Mark Jackson 7-145, 0 TD Dec. 4, 1 Mark Jackson 7-137, 1 TD Dec. 11, Image, Imag	. 1983. vs. Seattle
Ricky Nattiel 4-118, 1 TD Nov. 29, Vance Johnson 4-105, 0 TD Jan. 10, Jan. 10, Mark Jackson 4-105, 0 TD Jan. 17 Vance Johnson 7-134, 1 TD Jan. 17 Vance Johnson 7-134, 0 TD Sept. 26, Sept. 26, Sept. 26, Ricky Nattiel 3-102, 1 TD Oct. 23, Mark Jackson 6-140, 2 TD Nov. 27 Nov. 27 Mark Jackson 7-145, 0 TD Dec. 4, 1 Mark Jackson 7-137, 1 TD Dec. 11, Image, Imag	1983, vs. Cleveland
Ricky Nattiel 4-118, 1 TD Nov. 29, Vance Johnson 4-105, 0 TD Jan. 10, Jan. 10, Mark Jackson 4-105, 0 TD Jan. 17 Vance Johnson 7-134, 1 TD Jan. 17 Vance Johnson 7-134, 0 TD Sept. 26, Sept. 26, Sept. 26, Ricky Nattiel 3-102, 1 TD Oct. 23, Mark Jackson 6-140, 2 TD Nov. 27 Nov. 27 Mark Jackson 7-145, 0 TD Dec. 4, 1 Mark Jackson 7-137, 1 TD Dec. 11, Image, Imag	1984, at Detroit
Ricky Nattiel 4-118, 1 TD Nov. 29, Vance Johnson 4-105, 0 TD Jan. 10, Jan. 10, Mark Jackson 4-105, 0 TD Jan. 17 Vance Johnson 7-134, 1 TD Jan. 17 Vance Johnson 7-134, 0 TD Sept. 26, Sept. 26, Sept. 26, Ricky Nattiel 3-102, 1 TD Oct. 23, Mark Jackson 6-140, 2 TD Nov. 27 Nov. 27 Mark Jackson 7-145, 0 TD Dec. 4, 1 Mark Jackson 7-137, 1 TD Dec. 11, Image, Imag	1984, vs. New England
Ricky Nattiel 4-118, 1 TD Nov. 29, Vance Johnson Vance Johnson 4-105, 0 TD Jan. 10, Jan. 10, Jan. 17, Vance Johnson Ricky Nattiel 3-102, 1 TD Sept. 26, Ricky Nattiel Ricky Nattiel 3-102, 1 TD Oct. 23, Mark Jackson Mark Jackson 6-140, 2 TD Nov. 27, Mark Jackson 7-145, 0 TD Dec. 4, 1 Mark Jackson 7-137, 1 TD Dec. 11, Mark Jackson Vance Johnson 5-145, 1 TD Oct. 1, Mark Jackson Vance Johnson 9-148, 1 TD Oct. 22, Vance Johnson Vance Johnson 9-148, 1 TD Oct. 29, Vance Johnson Vance Johnson 6-154, 2 TD Nov. 26, Mark Jackson Vance Johnson 6-154, 2 TD Nov. 26, Mark Jackson Vance Johnson 6-150, 0 TD Jan. 7, Michael Young Vance Johnson 6-150, 0 TD Sept. 9, Vance Johnson Vance Johnson 6-150, 0 TD Sept. 17, Vance Johnson Vance Johnson 6-150, 0 TD Sept. 17, Vance Johnson Vance Johnson 6-170, 0 TD Sept. 23, Mark Jackson Vance Johnson 6-	1984, vs. New England
Ricky Nattiel 4-118, 1 TD Nov. 29, Vance Johnson Vance Johnson 4-105, 0 TD Jan. 10, Jan. 10, Jan. 17, Vance Johnson Ricky Nattiel 3-102, 1 TD Sept. 26, Ricky Nattiel Ricky Nattiel 3-102, 1 TD Oct. 23, Mark Jackson Mark Jackson 6-140, 2 TD Nov. 27, Mark Jackson 7-145, 0 TD Dec. 4, 1 Mark Jackson 7-137, 1 TD Dec. 11, Mark Jackson Vance Johnson 5-145, 1 TD Oct. 1, Mark Jackson Vance Johnson 9-148, 1 TD Oct. 22, Vance Johnson Vance Johnson 9-148, 1 TD Oct. 29, Vance Johnson Vance Johnson 6-154, 2 TD Nov. 26, Mark Jackson Vance Johnson 6-154, 2 TD Nov. 26, Mark Jackson Vance Johnson 6-150, 0 TD Jan. 7, Michael Young Vance Johnson 6-150, 0 TD Sept. 9, Vance Johnson Vance Johnson 6-150, 0 TD Sept. 17, Vance Johnson Vance Johnson 6-150, 0 TD Sept. 17, Vance Johnson Vance Johnson 6-170, 0 TD Sept. 23, Mark Jackson Vance Johnson 6-	, 1984, vs. Minnesota
Ricky Nattiel 4-118, 1 TD Nov. 29, Vance Johnson Vance Johnson 4-105, 0 TD Jan. 10, Jan. 10, Jan. 17, Vance Johnson Ricky Nattiel 3-102, 1 TD Sept. 26, Ricky Nattiel Ricky Nattiel 3-102, 1 TD Oct. 23, Mark Jackson Mark Jackson 6-140, 2 TD Nov. 27, Mark Jackson 7-145, 0 TD Dec. 4, 1 Mark Jackson 7-137, 1 TD Dec. 11, Mark Jackson Vance Johnson 5-145, 1 TD Oct. 1, Mark Jackson Vance Johnson 9-148, 1 TD Oct. 22, Vance Johnson Vance Johnson 9-148, 1 TD Oct. 29, Vance Johnson Vance Johnson 6-154, 2 TD Nov. 26, Mark Jackson Vance Johnson 6-154, 2 TD Nov. 26, Mark Jackson Vance Johnson 6-150, 0 TD Jan. 7, Michael Young Vance Johnson 6-150, 0 TD Sept. 9, Vance Johnson Vance Johnson 6-150, 0 TD Sept. 17, Vance Johnson Vance Johnson 6-150, 0 TD Sept. 17, Vance Johnson Vance Johnson 6-170, 0 TD Sept. 23, Mark Jackson Vance Johnson 6-	, 1984, vs. Pittsburgh*
Ricky Nattiel 4-118, 1 TD Nov. 29, Vance Johnson Vance Johnson 4-105, 0 TD Jan. 10, Jan. 10, Jan. 17, Vance Johnson Ricky Nattiel 3-102, 1 TD Sept. 26, Ricky Nattiel Ricky Nattiel 3-102, 1 TD Oct. 23, Mark Jackson Mark Jackson 6-140, 2 TD Nov. 27, Mark Jackson 7-145, 0 TD Dec. 4, 1 Mark Jackson 7-137, 1 TD Dec. 11, Mark Jackson Vance Johnson 5-145, 1 TD Oct. 1, Mark Jackson Vance Johnson 9-148, 1 TD Oct. 22, Vance Johnson Vance Johnson 9-148, 1 TD Oct. 29, Vance Johnson Vance Johnson 6-154, 2 TD Nov. 26, Mark Jackson Vance Johnson 6-154, 2 TD Nov. 26, Mark Jackson Vance Johnson 6-150, 0 TD Jan. 7, Michael Young Vance Johnson 6-150, 0 TD Sept. 9, Vance Johnson Vance Johnson 6-150, 0 TD Sept. 17, Vance Johnson Vance Johnson 6-150, 0 TD Sept. 17, Vance Johnson Vance Johnson 6-170, 0 TD Sept. 23, Mark Jackson Vance Johnson 6-	, 1985, vs. Kansas City
Ricky Nattiel 4-118, 1 TD Nov. 29, Vance Johnson 4-105, 0 TD Jan. 10, Jan. 10, Mark Jackson 4-105, 0 TD Jan. 17 Vance Johnson 7-134, 1 TD Jan. 17 Vance Johnson 7-134, 0 TD Sept. 26, Sept. 26, Sept. 26, Ricky Nattiel 3-102, 1 TD Oct. 23, Mark Jackson 6-140, 2 TD Nov. 27 Nov. 27 Mark Jackson 7-145, 0 TD Dec. 4, 1 Mark Jackson 7-137, 1 TD Dec. 11, Image, Imag	, 1987, vs. N.Y. Giants*
Ricky Nattiel 4-118, 1 TD Nov. 29, Vance Johnson Vance Johnson 4-105, 0 TD Jan. 10, Jan. 10, Jan. 17, Vance Johnson Ricky Nattiel 3-102, 1 TD Sept. 26, Ricky Nattiel Ricky Nattiel 3-102, 1 TD Oct. 23, Mark Jackson Mark Jackson 6-140, 2 TD Nov. 27, Mark Jackson 7-145, 0 TD Dec. 4, 1 Mark Jackson 7-137, 1 TD Dec. 11, Mark Jackson Vance Johnson 5-145, 1 TD Oct. 1, Mark Jackson Vance Johnson 9-148, 1 TD Oct. 22, Vance Johnson Vance Johnson 9-148, 1 TD Oct. 29, Vance Johnson Vance Johnson 6-154, 2 TD Nov. 26, Mark Jackson Vance Johnson 6-154, 2 TD Nov. 26, Mark Jackson Vance Johnson 6-150, 0 TD Jan. 7, Michael Young Vance Johnson 6-150, 0 TD Sept. 9, Vance Johnson Vance Johnson 6-150, 0 TD Sept. 17, Vance Johnson Vance Johnson 6-150, 0 TD Sept. 17, Vance Johnson Vance Johnson 6-170, 0 TD Sept. 23, Mark Jackson Vance Johnson 6-	, 1987, at Kansas City
Vance Johnson 4-105, 0 TD Jan. 10, Mark Jackson Mark Jackson 4-134, 1 TD Jan. 17, Vance Johnson 7-134, 0 TD Sept. 26, Ricky Nattiel 3-102, 1 TD Oct. 23, Mark Jackson Mark Jackson 6-140, 2 TD Nov. 27, Mark Jackson 7-145, 0 TD Dec. 4, 1 Mark Jackson 7-137, 1 TD Dec. 11, Vance Johnson 5-145, 1 TD Oct. 1, Vance Johnson 5-145, 1 TD Oct. 22, Vance Johnson 9-148, 1 TD Oct. 22, Vance Johnson 4-184, 2 TD Oct. 29, Vance Johnson 6-154, 2 TD Nov. 26, Mark Jackson 4-110, 1 TD Jan. 7, 1 Michael Young 2-123, 1 TD Jan. 7, 1 Mark Jackson 5-111, 0 TD Jan. 7, 1 Michael Young 2-123, 1 TD Jan. 14, Jan. 7, 1 Mark Jackson 7-211, 0 TD Sept. 17, Vance Johnson 6-150, 0 TD Sept. 17, Vance Johnson 9-120, 0 TD Sept. 23, Mark Jackson 7-211, 0 TD Sept. 23, Mark Jackson 6-127, 1 TD Oct. 24, Mark Jackson 7-211, 0 TD Oct. 25, AThur Mark Jackson 7-211, 0 TD Oct. 26, 1 Vance Johnson 8-104, 0 TD Jan. 12, Shannon Sharpe	, 1987, at L.A. Raiders
Mark Jackson 4-134, 1 TD Jan. 17, Vance Johnson 7-134, 0 TD Sept. 26, Ricky Nattiel 3-102, 1 TD Oct. 23, Mark Jackson 6-140, 2 TD Nov. 27, Mark Jackson 7-145, 0 TD Dec. 4, 1 Mark Jackson 7-137, 1 TD Dec. 11, 1 Marce Johnson 5-145, 1 TD Oct. 1, 1 Michael Young 6-137, 0 TD Oct. 22, Vance Johnson 9-148, 1 TD Oct. 29, Vance Johnson 6-154, 2 TD Nov. 26, Mark Jackson 5-111, 0 TD Jan. 7, 1 Michael Young 2-123, 1 TD Jan. 7, 1 Michael Young 2-123, 1 TD Jan. 7, 1 Michael Young 2-123, 1 TD Jan. 7, 1 Mark Jackson 7-110, 0 TD Sept. 9, Vance Johnson 6-150, 0 TD Sept. 9, Vance Johnson 9-120, 0 TD Sept. 23, Mark Jackson 6-127, 1 TD Oct. 21, Mark Jackson 7-111, 0 TD Oct. 4, 1 Mark Jackson	, 1987, at San Diego
Ricky Nattiel 3-102, 1 TD Oct. 23, Mark Jackson Mark Jackson 6-140, 2 TD Nov. 27, Mov. 27, Mark Jackson 7-145, 0 TD Dec. 4, 1 Mark Jackson 7-137, 1 TD Dec. 11, Dec. 11, Dec. 11, Dec. 11, Dec. 11, Dec. 11, Dec. 12, Dec. 12, Dec. 12, Dec. 12, Dec. 12, Dec. 13, Dec. 14,	, 1988, vs. Houston*
Ricky Nattiel 3-102, 1 TD Oct. 23, Mark Jackson Mark Jackson 6-140, 2 TD Nov. 27, Mov. 27, Mark Jackson 7-145, 0 TD Dec. 4, 1 Mark Jackson 7-137, 1 TD Dec. 11, Dec. 11, Dec. 11, Dec. 11, Dec. 11, Dec. 11, Dec. 12, Dec. 12, Dec. 12, Dec. 12, Dec. 12, Dec. 13, Dec. 14,	, 1988, vs. Cleveland^
Mark Jackson 7-145,0 TD Dec. 4,1 Mark Jackson 7-137,1 TD Dec. 11,1 Vance Johnson 5-145,1 TD Oct. 1,1 Michael Young 6-137,0 TD Oct. 22,2 Vance Johnson 9-148,1 TD Oct. 29,2 Vance Johnson 6-154,2 TD Nov. 26,4 Mark Jackson 5-111,0 TD Jan. 14,1 Michael Young 2-123,1 TD Jan. 14,1 Mark Jackson 7-121,0 TD Sept. 9,2 Vance Johnson 6-150,0 TD Sept. 9,2 Vance Johnson 9-120,0 TD Sept. 29,2 Mark Jackson 6-127,1 TD Oct. 21,4 Mark Jackson 7-111,0 TD Oct. 6,1 Vance Johnson 8-104,0 TD Jan. 12,5 Mark Jackson 7-111,0 TD Oct. 21,4 Vance Johnson 8-104,0 TD Jan. 12,1 Vance Johnson 9-118,	1, 1988, VS. L.A. Haluers
Mark Jackson 7-145,0 TD Dec. 4,1 Mark Jackson 7-137,1 TD Dec. 11,1 Vance Johnson 5-145,1 TD Oct. 1,1 Michael Young 6-137,0 TD Oct. 22,2 Vance Johnson 9-148,1 TD Oct. 29,2 Vance Johnson 6-154,2 TD Nov. 26,4 Mark Jackson 5-111,0 TD Jan. 14,1 Michael Young 2-123,1 TD Jan. 14,1 Mark Jackson 7-121,0 TD Sept. 9,2 Vance Johnson 6-150,0 TD Sept. 9,2 Vance Johnson 9-120,0 TD Sept. 29,2 Mark Jackson 6-127,1 TD Oct. 21,4 Mark Jackson 7-111,0 TD Oct. 6,1 Vance Johnson 8-104,0 TD Jan. 12,5 Mark Jackson 7-111,0 TD Oct. 21,4 Vance Johnson 8-104,0 TD Jan. 12,1 Vance Johnson 9-118,	1988, at Pittsburgii
Mark Jackson 7-137, 1 TD Dec. 11, Vance Johnson Vance Johnson 5-145, 1 TD Oct. 1, 1 Michael Young 6-137, 0 TD Oct. 22, Vance Johnson Vance Johnson 9-148, 1 TD Oct. 29, Vance Johnson Mark Jackson 5-111, 0 TD Jan. 7, 1 Mark Jackson 5-111, 0 TD Jan. 7, 1 Mark Jackson 7-121, 0 TD Sept. 9, Vance Johnson Mare Johnson 6-150, 0 TD Sept. 17, Vance Johnson Mark Jackson 6-127, 1 TD Oct. 21, Vance Johnson Mark Jackson 7-111, 0 TD Oct. 21, Vance Johnson Mark Jackson 7-111, 0 TD Oct. 4, Vance Johnson Nance Johnson 8-104, 0 TD Jan. 12, Vance Johnson Nance Johnson 8-104, 0 TD Jan. 12, Vance Johnson Nance Johnson 8-104, 0 TD Jan. 12, Vance Johnson Nance Johnson 5-113, 2 TD Oct. 4, Vance Johnson Mark Jackson 5-134, 1 TD Nov. 8, 1 Mark Jackson 3-108, 1 TD Nov. 15, Shannon Sharpe 7-109, 1 TD Dec. 12, Derek Russell	, 1300, VS. L.A. NaillS 1000 at I A Raidare
Vance Johnson 5-145, 1 TD Oct. 1, 1' Michael Young 6-137, 0 TD Oct. 22, Vance Johnson 9-148, 1 TD Oct. 29, Vance Johnson 6-154, 2 TD Nov. 26, Mark Jackson 5-111, 0 TD Jan. 7, 1 Michael Young 2-123, 1 TD Jan. 14, Mark Jackson 7-121, 0 TD Sept. 9, Vance Johnson 6-150, 0 TD Sept. 12, Vance Johnson 9-120, 0 TD Sept. 23, Mark Jackson 6-127, 1 TD Oct. 21, Mark Jackson 7-111, 0 TD Oct. 6, 1' Vance Johnson 8-104, 0 TD Jan. 12, Shannon Sharpe 9-118, 0 TD Oct. 4, 1 Mark Jackson 5-113, 2 TD Oct. 25, Arthur Marshall 5-134, 1 TD Nov. 8, Mark Jackson 3-108, 1 TD Nov. 15, Shannon Sharpe 7-109, 1 TD Dec. 12, Derek Russell 6-104, 0 TD Sept. 20, Vance Johnson 10-148, 1 TD Oct. 10, Derek Russell	1000, at L.A. Halders
Michael Young 6-137, 0 TD Oct. 22, Vance Johnson 9-148, 1 TD Oct. 29, Oct. 20, Oct.	1989 at Cleveland
Vance Johnson 9-148, 1 TD Oct. 29, Vance Johnson Mark Jackson 6-154, 2 TD Mov. 26, Mark Jackson 5-111, 0 TD Jan. 7, 1 Michael Young 2-123, 1 TD Jan. 14, Mark Jackson Mark Jackson 7-121, 0 TD Sept. 9, Vance Johnson B-150, 0 TD Sept. 17, Vance Johnson 9-120, 0 TD Sept. 17, Vance Johnson Mark Jackson 6-127, 1 TD Oct. 21, Mark Jackson 7-111, 0 TD Oct. 6, 1* Vance Johnson 8-104, 0 TD Jan. 12, Shannon Sharpe 9-118, 0 TD Oct. 4, 1* Vank Jackson 5-113, 2 TD Oct. 25, Arthur Marshall 5-134, 1 TD Nov. 8, 1 Mark Jackson 3-108, 1 TD Nov. 8, 1 Nov. 8, 1 Mark Jackson 3-108, 1 TD Nov. 8, 1 Mark Jackson 3-108, 1 TD Nov. 8, 1 Mark Jackson 5-134, 1 TD Nov. 8, 1 Mark Jackson 3-108, 1 TD Nov. 8, 1 Shannon Sharpe 7-109, 1 TD Dec. 12, Derek Russell Derek Russell 6-104, 0 TD Sept. 20, Oct. 22, Act. 22, Act. 22, Act. 22, Act. 22, Act	
Vance Johnson 6-154, 2 TD Nov. 26, Mark Jackson Mark Jackson 5-111, 0 TD Jan. 7, 1 Michael Young 2-123, 1 TD Jan. 14, Mark Jackson 7-121, 0 TD Sept. 9, Vance Johnson 6-150, 0 TD Sept. 17, Sept. 12, Vance Johnson 9-120, 0 TD Sept. 17, Vance Johnson 6-127, 1 TD Oct. 21, Mark Jackson Mark Jackson 7-111, 0 TD Oct. 6, 10, Vance Johnson 8-104, 0 TD Jan. 12, Shannon Sharpe 9-118, 0 TD Oct. 4, 10, Vance Johnson 4-113, 2 TD Oct. 25, Arthur Marshall 5-113, 2 TD Oct. 25, Arthur Marshall 4-134, 1 TD Nov. 8, 14, Mark Jackson 3-108, 1 TD Nov. 15, Shannon Sharpe 5-143, 2 TD Oct. 25, Arthur Marshall 5-134, 1 TD Nov. 15, Shannon Sharpe 5-140, 0 TD Sept. 20, Vance Johnson 10-148, 1 TD Oct. 10, Derck Russell 5-110, 0 TD Sept. 20, Vance Johnson 10-148, 1 TD Oct. 10, Oct. 10, Derck Russell 5-110, 0 TD Sept. 20, Vance Johnson Sharpe 7-104, 0 TD Nov. 14, TD 5-110, 0 TD Sept. 20, Vance Johnson Sharpe 7-104, 0 TD Nov. 14	1989 vs Philadelnhia
Mark Jackson 5-111, 0 TD Jan. 7, 1 Michael Young 2-123, 1 TD Jan. 14, 1 Mark Jackson 7-121, 0 TD Sept. 9, 1 Vance Johnson 6-150, 0 TD Sept. 17, 1 Vance Johnson 9-120, 0 TD Sept. 23, 1 Mark Jackson 6-127, 1 TD Oct. 21, 1 Mark Jackson 7-111, 0 TD Oct. 6, 1 Vance Johnson 8-104, 0 TD Jan. 12, 1 Shannon Sharpe 9-118, 0 TD Oct. 4, 1 Mark Jackson 5-113, 2 TD Oct. 25, 1 Arthur Marshall 5-134, 1 TD Nov. 8, 1 Mark Jackson 3-108, 1 TD Nov. 15, 1 Shannon Sharpe 7-109, 1 TD Dec. 12, 1 Derek Russell 6-104, 0 TD Sept. 20, 1 Vance Johnson 10-148, 1 TD Oct. 18, 1 Shannon Sharpe 7-110, 0 TD Oct. 18, 1 Shannon Sharpe 6-115, 2 TD Jan. 2, 1 Shannon Sharpe 6-115, 2 TD Jan. 2, 1 Shannon Sharpe 6-115, 2 TD Jan. 9, 1	1989 vs. Seattle
Michael Young. 2-123, 1 TD Jan. 14, Mark Jackson Mark Jackson 7-121, 0 TD Sept. 9, Vance Johnson 9-120, 0 TD Sept. 17, Vance Johnson 9-120, 0 TD Sept. 23, Mark Jackson Mark Jackson 6-127, 1 TD Oct. 21, Mark Jackson 7-111, 0 TD Oct. 6, 1* Vance Johnson 8-104, 0 TD Jan. 12, Shannon Sharpe 9-118, 0 TD Oct. 4, 1* Shannon Sharpe 9-118, 0 TD Oct. 25, Arthur Marshall 5-134, 1 TD Nov. 8, 1 Mark Jackson 3-108, 1 TD Nov. 8, 1 Nov. 8, 1 Mark Jackson 3-108, 1 TD Nov. 15, Shannon Sharpe 7-109, 1 TD Dec. 12, Deck Russell Jenek Russell 6-104, 0 TD Sept. 20, Vance Johnson 10-148, 1 TD Oct. 16, 10, Derek Russell Shannon Sharpe 7-104, 0 TD Nov. 18, 10, Derek Russell 5-111, 0 TD Oct. 18, Shannon Sharpe Jannon Sharpe 7-104, 0 TD Nov. 14, Shannon Sharpe 13-156, 1 TD Jan. 2, 1 Jannon Sharpe 13-156, 1 TD Jan. 9, 1 Mike Pritchard 9-100, 0 TD Sept. 11	1990. vs. Pittsburgh*
Mark Jackson 7-121, 0 TD Sept. 9, 9, 9, 9, 10, 10, 10, 10, 10, 10, 10, 10, 10, 10	. 1990. vs. Cleveland*
Vance Johnson 6-150, 0 TD Sept. 17, vance Johnson Mark Jackson 9-120, 0 TD Sept. 23, vance Johnson Mark Jackson 6-127, 1 TD Oct. 21, vance Johnson Mark Jackson 7-111, 0 TD Jan. 12, vance Johnson Shannon Sharpe 9-118, 0 TD Oct. 4, vance Johnson Shannon Sharpe 9-118, 0 TD Oct. 25, vance Johnson Arthur Marshall 5-132, 2 TD Oct. 25, vance Johnson Arthur Marshall 5-134, 1 TD Nov. 15, vance Johnson Johnson Derek Russell 6-104, 0 TD Sept. 20, vance Johnson Joane Johnson 10-148, 1 TD Oct. 10, Derek Russell Derek Russell 5-111, 0 TD Oct. 18, Shannon Sharpe Fannon Sharpe 7-104, 0 TD Nov. 14, Shannon Sharpe 6-115, 2 TD Jan. 2, 1 Shannon Sharpe 6-115, 2 TD Jan. 9, 1 Mike Pritchard 5-119, 1 TD Sept. 11, 10	1990, at L.A. Raiders
Vance Johnson 9-120, 0 TD Sept 23, Mark Jackson Mark Jackson 6-127, 1 TD Oct. 21, Mark Jackson 7-111, 0 TD Oct. 6, 1 Vance Johnson 8-104, 0 TD Jan. 12, Shannon Sharpe 9-118, 0 TD Oct. 4, 1 Mark Jackson 5-113, 2 TD Oct. 25, Arthur Marshall Mark Jackson 3-108, 1 TD Nov. 8, 1 Mark Jackson 3-108, 1 TD Nov. 15, Shannon Sharpe 7-109, 1 TD Dec. 12, Derek Russell 6-104, 0 TD Sept. 20, Vance Johnson 10-148, 1 TD Oct. 10, Derek Russell 5-111, 0 TD Oct. 16, Shannon Sharpe 5hannon Sharpe 7-104, 0 TD Nov. 14, Shannon Sharpe 6-115, 2 TD Jan. 2, 1 5hannon Sharpe 13-156, 1 TD Jan. 9, 1 Mike Pritchard 5-119, 1 TD Sept. 4, Mike Pritchard	7, 1990, vs. Kansas City
Mark Jackson 7-111, 0 TD Oct. 6, 1' Vance Johnson 8-104, 0 TD Jan. 12, Shannon Sharpe Shannon Sharpe 9-118, 0 TD Oct. 4, 1' Mark Jackson 5-113, 2 TD Oct. 25, Arthur Marshall Arthur Marshall 5-134, 1 TD Nov. 8, 1 Mark Jackson 3-108, 1 TD Nov. 15, Shannon Sharpe Porek Russell 6-104, 0 TD Sept. 20, Vance Johnson Jorney Full 6-104, 0 TD Oct. 10, Derek Russell Shannon Sharpe 7-104, 0 TD Oct. 18, Shannon Sharpe Shannon Sharpe 6-115, 2 TD Jan. 2, 1 Shannon Sharpe 13-156, 1 TD Jan. 9, 1 Mike Pritchard 5-119, 1 TD Sept. 4, Mike Pritchard 9-100, 0 TD Sept. 1	3, 1990, vs. Seattle
Mark Jackson 7-111, 0 TD Oct. 6, 1' Vance Johnson 8-104, 0 TD Jan. 12, Shannon Sharpe Shannon Sharpe 9-118, 0 TD Oct. 4, 1' Mark Jackson 5-113, 2 TD Oct. 25, Arthur Marshall Arthur Marshall 5-134, 1 TD Nov. 8, 1 Mark Jackson 3-108, 1 TD Nov. 15, Shannon Sharpe Porek Russell 6-104, 0 TD Sept. 20, Vance Johnson Jorney Full 6-104, 0 TD Oct. 10, Derek Russell Shannon Sharpe 7-104, 0 TD Oct. 18, Shannon Sharpe Shannon Sharpe 6-115, 2 TD Jan. 2, 1 Shannon Sharpe 13-156, 1 TD Jan. 9, 1 Mike Pritchard 5-119, 1 TD Sept. 4, Mike Pritchard 9-100, 0 TD Sept. 1	1990, at Indianapolis
Shannon Sharpe 9-118, 0 TD Oct. 4, 1 Mark Jackson 5-113, 2 TD Oct. 25, 0 Ct. 26,	1991, at Houston
Mark Jackson 5-113, 2 TD Oct 25, Arthur Marshall 5-134, 1 TD Nov. 8, 1 Mark Jackson 3-108, 1 TD Nov. 15, Shannon Sharpe 7-109, 1 TD Dec. 12, Derek Russell 6-104, 0 TD Sept. 20, Vance Johnson 10-148, 1 TD Oct. 10, Derek Russell 5-111, 0 TD Oct. 18, Shannon Sharpe 7-104, 0 TD Nov. 14, Shannon Sharpe 6-115, 2 TD Jan. 2, 1 Shannon Sharpe 13-156, 1 TD Jan. 9, 1 Mike Pritchard 5-119, 1 TD Sept. 4, Mike Pritchard 9-100, 0 TD Sept. 11	, 1992, at Buffalo*
Arthur Marshall 5-134, 1 TD Nov. 8, 1 Mark Jackson 3-108, 1 TD Nov. 15, Shannon Sharpe 7-109, 1 TD Dec. 12, Derek Russell 6-104, 0 TD Sept. 20, Vance Johnson 10-148, 1 TD Oct. 10, Derek Russell 5-111, 0 TD Oct. 18, Shannon Sharpe 7-104, 0 TD Nov. 14, Shannon Sharpe 6-115, 2 TD Jan. 2, 1 Shannon Sharpe 13-156, 1 TD Jan. 9, 1 Mike Pritchard 5-119, 1 TD Sept. 4, Mike Pritchard 9-100, 0 TD Sept. 11	
Mark Jackson 3-108, 1 TD Nov. 15, Shannon Sharpe 7-109, 1 TD Dec. 12, Derek Russell 6-104, 0 TD Sept. 20, Vance Johnson 10-148, 1 TD Oct. 10, Derek Russell 5-111, 0 TD Oct. 18, Shannon Sharpe 7-104, 0 TD Nov. 14, Shannon Sharpe 6-115, 2 TD Jan. 2, 1 Shannon Sharpe 13-156, 1 TD Jan. 9, 1 Mike Pritchard 5-119, 1 TD Sept. 4, Mike Pritchard 9-100, 0 TD Sept. 11.	1992, at San Diego
Shannon Sharpe 7-109, 1 TD Dec. 12, Derek Russell 6-104, 0 TD Sept. 20, Vance Johnson 10-148, 1 TD Oct. 10, Derek Russell 5-111, 0 TD Oct. 18, Shannon Sharpe 7-104, 0 TD Nov. 14, Shannon Sharpe 6-115, 2 TD Jan. 2, 1 Shannon Sharpe 13-156, 1 TD Jan. 9, 1 Mike Pritchard 5-119, 1 TD Sept. 4, Mike Pritchard 9-100, 0 TD Sept. 1	1992, vs. N.Y. Jets
Derek Russell 6-104, 0 TD Sept. 20, vance Johnson 10-148, 1 TD Oct. 10, Derek Russell 5-111, 0 TD Oct. 18, Derek Russell Nov. 14, Derek Russell 5-111, 0 TD Nov. 14, Derek Russell	
Vance Johnson 10-148, 1 TD Oct. 10, Derek Russell 5-111, 0 TD Oct. 18, Shannon Sharpe 7-104, 0 TD Nov. 14, Shannon Sharpe 6-115, 2 TD Jan. 2, 1 Shannon Sharpe 13-156, 1 TD Jan. 9, 1 Mike Pritchard 5-119, 1 TD Sept. 4, Mike Pritchard 9-100, 0 TD Sept. 11	
Derek Russell 5-111, 0 TD Oct. 18, Shannon Sharpe Shannon Sharpe 7-104, 0 TD Nov. 14, Shannon Sharpe Shannon Sharpe 6-115, 2 TD Jan. 2, 1 Shannon Sharpe 13-156, 1 TD Jan. 9, 1 Mike Pritchard 5-119, 1 TD Sept. 4, Mike Pritchard 9-100, 0 TD Sept. 11	J, 1993, at Kansas City
Shannon Sharpe 7-104, 0 TD Nov. 14, Shannon Sharpe 6-115, 2 TD Jan. 2, 1 Shannon Sharpe 13-156, 1 TD Jan. 9, 1 Mike Pritchard 5-119, 1 TD Sept. 4, Mike Pritchard 9-100, 0 TD Sept. 11.	1993, at Green Bay
Shannon Sharpe .6-115, 2 TD Jan. 2, 1 Shannon Sharpe .13-156, 1 TD Jan. 9, 1 Mike Pritchard .5-119, 1 TD .Sept. 4, Mike Pritchard .9-100, 0 TD .Sept. 4,	1993, vs. L.A. Raiders
Shannon Sharpe 13-156, 1 TD Jan. 9, 1 Mike Pritchard 5-119, 1 TD Sept. 4, Mike Pritchard 9-100, 0 TD Sept. 11.	
Mike Pritchard 5-119, 1 TD Sept. 4, Mike Pritchard 9-100, 0 TD Sept. 11,	1994, at L.A. Haiders
Mike Pritchard9-100, 0 TDSept. 11,	1994, at L.A. Kalders*
wilke FilicinaluSept. 11,	
Anthony Millor Cant 11	1, 1994, at N.Y. Jets
Anthony Miller	1, 1994, at N.Y. Jets
Shannon Sharpe	1004, at odli Diego

OUTSTANDING PERFORMANCES, CONT.

100-Yard Receiving Games, cont.

Player	.Performance	Date. Opponent
Codric Tillman	8 175 A TD	Nov 20 1004 ve Atlanta
Anthony Miller Anthony Miller Anthony Miller	5-116, 1 TD	Nov. 27, 1994, vs. Cincinnati
Anthony Miller	6-153, 0 TD	Dec. 4, 1994, at Kansas City
Anthony Miller	3-118, 0 TD	Dec. 17, 1994, at San Francisco
Shannon Sharpe	.10-180, 0 TD	Sept. 3, 1995, vs. Buffalo
Anthony Miller	6-108, 3 TD	Sept. 10, 1995, at Dallas
Anthony Miller	7-149, 2 TD	Oct. 16, 1995, vs. Oakland
Snannon Snarpe	8-137, 1 ID	.Nov. 19, 1995, vs. San Diego
Shannon Sharpe Anthony Miller Shannon Sharpe Anthony Miller Shannon Sharpe Anthony Miller Shannon Sharpe Anthony Miller Shannon Sharpe Shannon Sharpe Shannon Sharpe Shannon Sharpe	b-152, 2 IU	.NOV. 26, 1995, AT HOUSTON
Anthony Millor	9-131, U ID	Sept. 22, 1996, at Kallsas Ully
Channon Charne	12-152 2 TD	Oct 6 1006 ve San Diago
Shannon Sharne	9-161 0 TD	Oct 20 1996 vs Baltimore
Rod Smith	5-122 0 TD	Aug 31 1997 vs Kansas City
Rod Smith	4-126. 2 TD	Sept. 14. 1997, vs. St. Louis
Rod Smith Rod Smith Shannon Sharpe	6-119, 1 TD	Sept. 28, 1997, at Atlanta
Rod Smith	5-114, 1 TD	Nov. 2, 1997, vs. Seattle
Rod Smith Rod Smith Shannon Sharpe	8-174, 0 TD	Nov. 9, 1997, vs. Carolina
Rod Smith	/-114. U I D	NOV. 16. 1997. at Kansas City
Shannon Sharpe	.10-142, 0 TD	Nov. 24, 1997, vs. Oakland
Ed McCaffrey	7-111, 2 TD	Nov. 30, 1997, at San Diego
Snannon Sharpe Ed McCaffrey Rod Smith Shannon Sharpe Ed McCaffrey Rod Smith Ed McCaffrey Ed McCaffrey Ed McCaffrey Ed McCaffrey Ed McCaffrey	4-115, 2 ID	.Dec. 7, 1997, at Pittsburgh
Snannon Snarpe	8-162, 1 ID	.Dec. 21, 1997, vs. San Diego
Ed WCGalley	5-117, U ID	Oct 11 1009 of Coeffic
Ed McCoffroy	0-130, 1 ID	Nov 1 1009 at Cincinnati
Ed McCaffrey	0-133 1 TD	Nov. 1, 1990, at Ullicilliati
Rod Smith	8-101 1 TD	Nov. 9, 1990, vs. San Diego
Fd McCaffrey	6-103 1 TD	Dec 6 1998 vs Kansas City
Rod Smith	8-165 0 TD	Dec. 6, 1998 vs. Kansas City
Rod Smith	9-158. 1 TD	.Dec. 27. 1998. vs. Seattle
Rod Smith	5-152, 1 TD	Jan. 31, 1999, vs. Atlanta ³
Ed McCaffrey	6-105, 3 TD	Sept. 13, 1999, vs. Miami
Byron Chamberlain	3-123, 0 TD	Oct. 17, 1999, vs. Green Bay
Ed McCaffrey Rod Smith Ed McCaffrey Rod Smith Rod Smith Rod Smith Ed McCaffrey Byron Chamberlain Ed McCaffrey Bod Smith Ed McCaffrey Rod Smith Ed McCaffrey Rod Smith Ed McCaffrey Rod Smith Ed McCaffrey Rod Smith Rod Smith Rod Smith Rod Smith Rod Smith Rod Smith Rod Smith	5-116, 2 TD	.Oct. 17, 1999, vs. Green Bay
Ed McCaffrey	5-111, 0 TD	Oct. 24, 1999, at New England
Rod Smith	7-117, 0 TD	.Oct. 31, 1999, vs. Minnesota
Ed McCattrey	6-125, 1 ID	Nov. 14, 1999, at Seattle
Rod Smith	8-106, U ID	.Dec. 5, 1999, vs. Kansas City
Ed MaCoffroy	9-100, U ID	Jan. 2, 2000, vs. San Diego
Rod Smith	7-117 9 TD	Sant 10 2000, at St. Louis
Rod Smith	8-134 0 TD	Sent 24 2000, vs. Kaneae City
Rod Smith	13-160 0 TD	Oct 1 2000 vs New England
Ed McCaffrey	.5-129. 0 TD	Oct. 15, 2000, vs. Cleveland
Rod Smith	5-111, 3 TD	Oct. 15, 2000, vs. Cleveland
Ed McCaffrey	.10-136, 0 TD	Oct. 22, 2000, at Cincinnati
Hod Smith Ed McCaffrey Rod Smith Ed McCaffrey Rod Smith Rod Smith Rod Smith Rod Smith	7-110, 1 TD	Oct. 22, 2000, at Cincinnati
Rod Smith	5-134, 0 TD	Nov. 5, 2000, at N.Y. Jets
Ed McCaffrey	.10-148, 2 TD	Nov. 19, 2000, vs. San Diego
Rod Smith	.11-187, 1 TD	Nov. 19, 2000, vs. San Diego
Ed McCattrey	8-112, 1 IU	.Dec. 10, 2000, vs. Seattle
Ed Wickelley Rod Smith Ed McCaffrey Rod Smith Rod Smith Rod Smith	b-101, 0 1D	Dec. 17, 2000, at Kansas City
Pod Cmith	9-113, 1 ID	Copt 22 2001, VS. N. T. GIGHIS
Rod Smith	9-110 1 TD	Oct 7 2001, vs. Kaneae City
Rod Smith	6-150 1 TD	Oct 28 2001 vs New England
Rod Smith	8-100 1 TD	Dec 16 2001 at Kansas City
Rod Smith Ed McCaffrey Shannon Sharpe Ed McCaffrey	6-113. 1 TD	Oct. 6. 2002. vs. San Diego
Shannon Sharpe	.12-214, 2 TD	Oct. 20, 2002, at Kansas City
Ed McCaffrey	8-116, 0 TD	Oct. 27, 2002, at New England
Ed McCaffrey	7-126, 0 TD	Dec. 1, 2002, at San Diego
Shannon Sharpe	9-100, 0 TD	Dec. 8, 2002, at N.Y. Jets
Ashley LelieEd McCaffrey	4-106, 0 TD	.Dec. 22, 2002, at Oakland
Ed McCaffrey	7-112, 0 TD	Dec. 29, 2002, vs. Arizona
Ashley Lelie	3-108 1 TD	Sent 22 2003 vs Oakland
Rod Smith	ŏ-13U, U ID	OCT. 5, 2003, at Kansas City
Shannon Sharpe Ashley Lelie	/-IUI, 3 ID	Nov. 16, 2003, vs. San Diego
Rod Smith	:-115, U ID	Det 21, 2003, at Indianapolis
Ashley Lelie	σ-200, 1 TD	Dec 5 2004, vs. Allatta Dec 5 2004 at San Diego
Rod Smith	6-123 1 TD	Oct 16 2005 vs New England
	0, 1 10	, 2000, vo. 14014 Englatia

100-Yard Receiving Games, cont.

		·
Player		
Rod Smith		
Ashley Lelie		
Javon Walker	3-130, 2 TD	Sept. 24, 2006, at New England
Javon Walker	9-107, 0 TD	Oct. 22, 2006, at Cleveland
Javon Walker	6-134, 2 TD	Nov. 5, 2006, at Pittsburgh
Javon Walker	9-119, 0 TD	Sept. 9, 2007, at Buffalo
Javon Walker	8-101, 0 TD	Sept. 16, 2007, vs. Oakland
Brandon Marshall	7-133, 0 TD	Sept. 23, 2007, vs. Jacksonville
Brandon Stokley	3-102, 0 TD	Dec. 2, 2007, at Oakland
Brandon Marshall	10-115, 2 TD	Dec. 9, 2007, vs. Kansas City
Brandon Marshall	11-107, 0 TD	Dec. 13, 2007, at Houston
Tony Scheffler	7-100, 1 TD	Dec. 13, 2007, at Houston
Brandon Marshall	10-114, 1 TD	Dec. 30, 2007, vs. Minnesota
Eddie Royal	9-146, 1 TD	Sept. 8, 2008, at Oakland
Brandon Marshall	18-166. 1 TD	Sept. 14, 2008, vs. San Diego
Brandon Marshall	6-155, 1 TD	Sept. 21, 2008, vs. New Orleans
Eddie Roval	9-104. 0 TD	Sept. 28, 2008, at Kansas City
Peyton Hillis	7-116, 1 TD	Nov. 2, 2008, vs. Miami
Eddie Royal	6-164, 1 TD	Nov. 6, 2008, at Cleveland
Brandon Marshall	10-129. 0 TD	Dec. 21, 2008, vs. Buffalo
Tony Scheffler		
		Nov. 9, 2009, vs. Pittsburgh
		Nov. 15, 2009, at Washington
		Dec. 13, 2009, at Indianapolis
		Jan. 3. 2010. vs. Kansas Citv

(*Denotes Postseason: 3Denotes Super Bowl XXXIII)

TOTALS — Rod Smith 31 (includes one postseason game), Lionel Taylor 24, Ed McCaffrey 18, Shannon Sharpe 18 (includes one postseason game), Steve Watson 16 (includes one postseason game), Vance Johnson 12 (includes three postseason games), Al Denson 10, Mark Jackson 10 (includes two postseason games), Brandon Marshall 10, Haven Moses 10 (includes one postseason game), Anthony Miller 9, Riley Odoms 6, Eric Crabtree 5, Ashley Lelie 5, Jayon Walker 5, Al Frazier 4, Bob Scarpitto 4, Rick Upchurch 4, Al Carmichael 3, Eddie Royal 3, Hewritt Dixon 2, Mike Haffner 2, Floyd Little 2, Ricky Nattiel 2, Mike Pritchard 2, Derek Russell 2, Tony Scheffler 2, Jerry Simmons 2, Michael Young 2 (includes one postseason game), Bobby Anderson 1, Byron Chamberlain 1, John Embree 1, Jabar Gaffney 1, Wendell Haves 1, Peyton Hillis 1, Butch Johnson 1, Jimmy Jones 1, Arthur Marshall 1, Bobby Micho 1, Charlie Mitchell 1, Gene Prebola 1, Clint Sampson 1, Rod Sherman 1, Brandon Stokley 1, Donnie Stone 1, Jerry Tarr 1. Cedric Tillman 1.

Most 100-yard games, season

- 8—Rod Smith, 2000
- 7-Lionel Taylor, 1960 6-Rod Smith, 1997
- 5-Rod Smith, 2001
- 5—Ed McCaffrey, 2000
- 5-Anthony Miller, 1994 5—Steve Watson, 1983
- 5-Steve Watson, 1981
- 5-Lionel Taylor, 1961

Most consecutive 100-yard games

- 3—Brandon Marshall, 12/30/07, 9/14/08 and 9/21/08
- 3-Rod Smith, 10/15/00, 10/22/00 and 11/5/00
- 3—Anthony Miller, 11/20/94, 11/27/94 and 12/4/94
- 3-Mark Jackson, 11/27/88, 12/4/88 and 12/11/88
- 3-Lionel Taylor, 9/24/61, 10/1/61 and 11/8/61

Most 100-yard games by a rookie

3—Eddie Royal, 2008

300-Yard Passing Games — 88 Total (84 regular season / 4 postseason)

Player	.Performance	.Opponent
Frank Tripucka	Performance	Nov. 6, 1960, vs. Houston
Frank Tripucka	19-41-5, 328 yds., 3 TD	Nov. 27, 1960, vs. Buffalo
	28-47-2, 376 yds., 2 TD	
	29-56-3, 447 yds., 2 TD	
	26-40-1, 308 yds., 1 TD	
Jacky Lee	11-36-1, 370 yds., 1 TD	Dec. 5, 1965, at Oakland
	13-37-3, 328 yds., 3 TD	
Marlin Briscoe	12-29-2, 335 yds., 4 TD	Nov. 24, 1968, vs. Buffalo
	19-26-1, 301 yds., 3 TD	
	20-28-0, 361 yds., 2 <u>TD</u>	
	24-39-2, 326 yds., 1 TD	
	28-42-2, 445 yds., 2 TD	
	12-20-2, 329 yds., 3 TD	
Craig Morton	27-39-2, 306 yds., 2 TD	Nov. 16, 1980, vs. N.Y. Jets
	18-30-1, 338 yds., 1 <u>T</u> D	
	17-18-0, 308 yds., 4 TD	
	25-38-1, 342 yds., 2 TD	
	21-34-2, 305 yds., 2 TD	
	23-31-1, 307 yds., 2 TD	
Steve DeBerg	21-41-0, 350 yds., 1 TD	Oct. 30, 1983, vs. Kansas City
	23-44-0, 345 yds., 3 TD	
	25-40-1, 315 yds., 3 TD	
John Elway	28-43-1, 353 yds., 4 TD	Sept. 15, 1985, vs. New Orleans

OUTSTANDING PERFORMANCES, CONT.

300-Yard Passing Games, cont.

Diever	Devienments	Onnenent
lohn Elway	Performance	Upponeni Doo 14 1095 ve Kaneae City
John Elway	22-37-5, 301 yds., 1 TD 24-42-0, 432 yds., 1 TD 18-32-1, 321 yds., 1 TD	Dec. 14, 1905, VS. Nalisas Gily
John Flway	18-29-1 201 vde 1 TD	Oct 26 1086 ve Seattle
John Flway	29-47-2, 336 yds., 0 TD	Nov 23 1986 at N V Giante
John Flway	22-37-1 304 vds 1 TD	Jan 25 1987 vs N V Giants*
John Flway	22-32-1, 338 yds., 4 TD 21-40-2, 341 yds., 3 TD 21-32-1, 347 yds., 3 TD	Sent 13 1987 vs Seattle
John Flway	21-40-2 341 vds 3 TD	Nov 16 1987 vs Chicago
John Elway	21-32-1, 347 vds., 3 TD	Nov. 29, 1987, at San Diego
John Elway	21-42-2. 335 vds 1 ID	Dec. 13. 1987. at Seattle
John Elway	29-49-3, 324 vds., 2 TD	Dec. 4, 1988, at L.A. Raiders
John Elway	29-49-3, 324 yds., 2 TD	Oct. 22, 1989, at Seattle
John Elway	20-36-0, 385 yds., 3 TD 21-30-0, 317 yds., 2 TD 24-36-1, 328 yds., 2 TD	Jan. 14, 1990, vs. Cleveland*
John Elway	21-30-0, 317 yds., 2 TD	Oct. 21, 1990, at Indianapolis
John Elway	24-36-1, 328 yds., 2 TD	Dec. 9, 1990, at Kansas City
John Flway	24-42-1 301 vds 2 11)	Oct 6 1991 at Houston
John Elway	23-38-0, 311 yds., 2 TD	Oct. 4, 1992, vs. Kansas City
John Elway	28-45-1, 300 yds., 1 TD	Sept. 20, 1993, at Kansas City
John Elway	33-59-1, 367 yds., 1 TD	Oct. 10, 1993, at Green Bay
John Elway	25-36-0, 361 yds., 3 ID	Jan. 2, 1994, at L.A. Raiders
John Elway	29-47-1, 302 yds., 3 TD	Jan. 9, 1994, at L.A. Raiders*
John Elway	36-46-2, 371 yds., 3 TD	Sept. 4, 1994, vs. San Diego
John Elway	29-41-1, 319 yds., 1 TD	Sept. 11, 1994, at N.Y. Jets
John Elway	30-41-0, 349 yds., 2 ID	UCT. 30, 1994, VS. CIEVEIANG
John Fluor	27-42-1, 382 yds., 2 TD 22-41-1, 317 yds., 0 TD	NOV. 20, 1994, VS. Allania
John Flygy		Oct 16 1005 vs. Washington
John Flway	23-40-0, 324 yus., 2 TD	UCL 10, 1995, VS. Udklallu Nov 26 1005 at Houston
John Flway	21-41-2, 332 yus., 2 TD	Nov. 20, 1995, at 110051011
John Flway	23-37-1 335 vde 2 TD	Sent 20 1006 at Cincinnati
John Flway	32-41-1, 323 yds., 4 TD	Oct 6 1996 vs San Diego
John Flway	25-30-1 326 vde 3 TD	Oct 20 1996 vs Raltimore
John Flway	25-39-1, 326 yds., 3 TD 27-36-1, 334 yds., 2 TD	Nov 24 1996 at Minnesota
John Flway	26-46-0, 309 yds., 1 TD	Oct 19 1997 at Oakland
John Elway	22-32-1, 400 vds., 2 TD	Dec. 6. 1998. vs. Kansas City
John Elway	26-36-0, 338 vds., 4 TD	.Dec. 27, 1998, vs. Seattle
JOHN FIWAV	18-29-1 33h V/IS 1 11)	Jan 31 1999 VS Atlantas
Brian Griese	19-31-1, 363 yds., 2 TD	Oct. 17, 1999, vs. Green Bay
Brian Griese	25-38-0, 316 yds., 1 TD	Oct. 24, 1999, at New England
Brian Griese	19-29-0, 307 yds., 2 TD	Sept. 4, 2000, at St. Louis
Brian Griese	31-50-1, 361 yds., 1 TD	Oct. 1, 2000, vs. New England
Brian Griese	19-34-0, 336 yds., 3 <u>TD</u>	Oct. 15, 2000, vs. Cleveland
Brian Griese	30-45-1, 365 yds., 2 ID	Oct. 22, 2000, at Cincinnati
Brian Griese	22-35-1, 327 yds., 2 ID	Nov. 5, 2000, at N.Y. Jets
Gus Frerotte		Nov. 19, 2000, vs. San Diego
Brian Griese	19-29-0, 330 yds., 3 ID	Sept. 10, 2001, vs. N.Y. Glants
Brian Grisse	35-35-3, 328 yds., 1 TD 26-35-1, 316 yds., 2 TD	Sept. 30, 2002, at Baltimore
Brian Crisco	27-46-2, 335 yds., 1 TD	
Prion Gricco	30-50-0, 376 yds., 1 TD	Oct 20 2002, VS. Midill
laka Plummar	21 55 2 400 vdc 4 TD	Oot 21 2004 vs Atlantas
lake Dlummer	31-55-3, 499 yds., 4 TD	Dec 25 2004, vs. Atlanta
Jake Plummer	22-35-0 309 vds 4 TD	Oct 30 2005 vs Philadelphia
Jay Cutler	23-39-1, 304 yds., 1 TD	Sent 9 2007 at Buffalo
Jay Cutler	17-31-1 302 vds 2 TD	Nov 25 2007 at Chicago
Jay Cutler	17-31-1, 302 yds., 2 TD	Sent 8 2008 at Oakland
Jay Cutler	36-50-1, 350 vds., 4 TD	Sept. 14, 2008, vs. San Diego
Jay Cutler	36-50-1, 350 yds., 4 TD 29-49-2, 361 yds., 1 TD 24-46-3, 307 yds., 2 TD	Sept. 28, 2008, at Kansas City
Jay Cutler	24-46-3, 307 yds., 2 TD	Nov. 2, 2008, vs. Miami
Jay Cutler	24-42-1. 44/ vds 3 ID	Nov. 6. 2008. at Cleveland
Jay Cutler	27-43-1 357 vds 2 TD	Nov 30 2008 at N.Y. lets
Jay Cutler	25-45-1, 359 yds., 0 TD	Dec. 21, 2008, vs. Buffalo
Jay Cutler	25-45-1, 359 yds., 0 TD 33-49-2, 316 yds., 1 TD 35-48-1, 330 yds., 2 TD	Dec. 28, 2008, at San Diego
Kyle Orton	35-48-1, 330 yds., 2 TD	Oct. 11, 2009, vs. New England
Kyle Orton	32-56-3 431 vds 1 II)	Jan. 3, 2010, vs. Kansas City
(^ Denotes Franchise Record; *Denote	s Postseason; ³ Denotes Super Bowl XXXIII)	

TOTALS — John Elway 40 (includes four postseason games), Brian Griese 12, Jay Cutler 10, Frank Tripucka 5, Charley Johnson 4, Craig Morton 4, Steve DeBerg 3, Jake Plummer 3, Kyle Orton 2, Gus Frerotte 1, Jacky Lee 1, John McCormick 1, Marlin Briscoe 1, Steve Tensi 1.

Most 300-yard games, season

- 8-Jay Cutler, 2008
- 5-Brian Griese, 2000
- 5-John Elway, 1995
- 4-Brian Griese, 2002
- 4-John Elway, 1987, '94, '96

Most consecutive 300-yard games

- 4-Brian Griese, 2002
- 3-Brian Griese, 2000
- 3-John Elway, 1996, 1993-94

Most 300-yard games by a rookie

- 1—John Elway, 1983
- 1-Marlin Briscoe, 1968

BIGGEST COMEBACKS

Biggest deficits overcome by the Broncos to win a game in the regular season

Rank	Deficit	Date	Opponent	Score at time of Deficit	Final Score
No. 1	24	Sept. 23, 1979	vs. Seattle	34-10, 9:28 left in third qtr.	37-34
	24	Oct. 23, 1960	vs. Boston	24-0, 11:59 left in third qtr.	31-24
No. 3	21	Dec. 12, 1982	at L.A. Rams	21-0, 10:24 left in second qtr.	27-24
No. 4	19	Dec. 11, 1983	vs. Baltimore	19-0, 7:50 left in third qtr.	21-19
No. 5	17	Nov. 19, 2000	vs. San Diego	24-7, 1:25 left in second qtr. /	
				27-10, 11:25 left in third qtr.	38-37
	17	Oct. 6, 1996	vs. San Diego	17-0, 2:51 left in second qtr.	28-17
	17	Dec. 20, 1985	at Seattle	17-0, 9:16 left in second qtr.	27-24
	17	Sept. 15, 1962	at Buffalo	20-3, 1:39 left in second qtr.	23-20
No. 9	14	Oct. 20, 2002	at Kansas City	34-20, 12:42 left in fourth qtr.	37-34 (OT)

Note: Denver has overcome a total of 11 14-point deficits in the regular season

Biggest deficits overcome by the Broncos to win a game in the postseason

Rank	Deficit	Date	Opponent	Score at time of Deficit	Final Score
No. 1	15	Jan. 4, 1992	vs. Houston (AFC Div.)	21-6, 10:55 left in second qtr.	26-24
No. 2	10	Jan. 7, 1990	at Pittsburgh (AFC Div.)	10-0, 13:22 left in second qtr. /	
				17-7, :26 left in second qtr.	24-23
	10	Jan. 17, 1999	vs. N.Y. Jets (AFC Chmp.)	10-0, 11:56 left in third qtr.	23-10
No. 4	7	Jan. 25, 1998	vs. Green Bay (S.B. XXXII)	7-0, 10:58 left in first qtr.	31-24
	7	Jan. 11, 1998	at Pittsburgh (AFC Chmp.)	14-7, 12:42 left in second qtr.	24-21
	7	Jan. 11, 1987	at Cleveland (AFC Chmp.)	7-0, 5:19 left in first qtr. /	
				20-13, 5:43 left in fourth qtr.	23-20 (OT)
No. 7	4	Jan. 4, 1987	vs. New England (AFC Div.)	7-3, 14:04 left in second qtr. /	
				17-13, 2:50 left in third qtr.	22-17

BIGGEST LEADS LOST

Biggest leads lost by the Broncos in losing a game in the regular season


Rank	Lead	Date	Opponent	Score at time of Lead	Final Score
No. 1	24	Sept. 26, 1988	vs. L.A. Raiders	24-0, 1:07 left in second qtr.	30-27 (OT)
No. 2	21	Nov. 5, 1978	vs. N.Y. Jets	28-7, 8:19 left in second qtr.	31-28
No. 3	20	Dec. 10, 1995	vs. Seattle	20-0, 5:00 left in second qtr.	31-27
No. 4	18	Sept. 4, 1994	vs. San Diego	24-6, 11:25 left in second qtr.	37-34
No. 5	17	Nov. 19, 2006	vs. San Diego	24-7, 9:25 left in third qtr.	35-27
	17	Nov. 14, 1993	vs. Minnesota	20-3, 6:57 left in second qtr.	26-23
	17	Jan. 2, 1994	at L.A. Raiders	27-10, :26 left in second qtr. /	
				30-13, 10:31 left in third qtr.	33-30 (OT)
	17	Sept. 24, 1967	vs. N.Y. Jets	24-7, 9:08 left in second qtr.	38-24
	17	Oct. 28, 1962	vs. Buffalo	24-7, 5:48 left in second qtr.	45-38

Biggest leads lost by the Broncos in losing a game in the postseason

Rank	Lead	Date	Opponent	Score at time of Lead	Final Score
No. 1	10	Jan. 31, 1988	vs. Washington (S.B. XXII)	10-0, 9:09 left in first qtr.	42-10
No. 2	7	Dec. 30, 1984	vs. Pittsburgh (AFC Div.)	7-0, 6:30 left in first gtr. /	
			- , ,	17-10, 7:15 left in third qtr.	24-17
No. 3	4	Dec. 23, 1979	at Houston (AFC W.C.)	7-3, 3:27 left in first gtr.	13-7
No. 4	3	Dec. 30, 1978	at Pittsburgh (AFC Div.)	3-0, 5:50 left in first gtr.	33-10
	3	Jan. 25, 1987	vs. N.Y. Giants (S.B. XXI)	3-0, 10:51 left in first qtr. /	
			,	10-7, 11:39 left in first qtr.	39-20

WHAT IS THE ORIGIN OF THE NAME DENVER BRONCOS?

The name "Denver Broncos" was chosen from 500 entries in a name-the-team contest in January 1960. The name was suggested by Ward M. Vining of Lakewood. But the football team isn't the first Denver Broncos. Denver's 1921 entry in the Midwest Baseball League was also called the Broncos.



PLAYER HISTORY

ALL-TIME HONORS

Pro Bowl: Champ Bailey, Ryan Clady, Brian Dawkins, Elvis Dumervil, Brandon Marshall. All-NFL: Ryan Clady (1st team AP, Pro Football Weekly/PFWA, The Sporting News, ESPN.com), Brian Dawkins (2nd team AP, The Sporting News), Elvis Dumervil (1st team AP, Pro Football Weekly/PFWA, The Sporting News, ESPN.com). All-Rookie: Knowshon Moreno (Pro Football Weekly/PFWA, The Sporting News), NFL Alumni Pass Rusher of the Year: Elvis Dumervil. Darrent Williams Good Guy Award: Elvis Dumervil. Tourism Industry Hall of Fame (Denver): Pat Bowlen (Class of 2009).

2008

Pro Bowl: Jay Cutler, Brandon Marshall, Casey Wiegmann. All-NFL: Ryan Clady (2nd team AP), Ryan Harris (Sports Illustrated). All-AFC: Ryan Clady (Pro Football Weekly/PFWA). All-Rookie: Ryan Clady (Pro Football Weekly/PFWA, The Sporting News), Brett Kern (Pro Football Weekly/PFWA, The Sporting News), Eddie Royal (Pro Football Weekly/PFWA, The Sporting News). Darrent Williams Good Guy Award: Ebenezer Ekuban. Colorado Sports Hall of Fame Inductee: Rod Śmith (Class of 2009)

2007

Pro Bowl: Champ Bailey, John Lynch. All-NFL: Champ Bailey (2nd team AP). Darrent Williams Good Guy Award: John Lynch.

Pro Bowl: Champ Bailey, John Lynch, Al Wilson (Wilson did not play in game due to injury). All-NFL: Champ Bailey (1st team AP, Pro Football Weekly/PFWA, The Sporting News, Sports Illustrated), Tom Nalen (Sports Illustrated), Al Wilson (2nd team AP). All-AFC: Champ Bailey (Pro Football Weekly/PFWA). Colorado Sports Hall of Fame Pro Athlete of the Year: Champ Bailey. Colorado Sports Hall of Fame Inductee: Pat Bowlen (Class of 2007)

2005

Pro Bowl: Champ Bailey, John Lynch, Rod Smith, Al Wilson. All-NFL: Champ Bailey (1st team AP, Pro Football Weekly/PFWA. The Sporting News, USA Today), Matt Lepsis (Sports Illustrated), Tom Nalen (Sports Illustrated). Al Wilson (1st team AP, The Sporting News). All-AFC: Champ Bailey (Pro Football Weekly/PFWA), Al Wilson (Pro Football Weekly/PFWA). All-Rookie: Darrent Williams (Pro Football Weekly/PFWA, NFL.com). Colorado Sports Hall of Fame Pro Athlete of the Year: Champ Bailey.

2004

Pro Bowl: Champ Bailey, John Lynch. All-NFL: Champ Bailey (1st team AP, The Sporting News, Pro Football Weekly), John Lynch (2nd team College & Pro Football Newsweekly). All-AFC: Champ Bailey (Pro Football Weekly). All-Rookie: D.J. Williams (Pro Football Weekly). 2003

Pro Bowl: Tom Nalen, Clinton Portis, Al Wilson. All-NFL: Tom Nalen (1st team AP, Pro Football Weekly). All-AFC: Tom Nalen (Pro Football Weekly), NFL Alumni Offensive Lineman of the Year: Tom Nalen.

Pro Bowl: Trevor Pryce, Al Wilson (Wilson did not play in game due to injury). All-NFL: Al Wilson (2nd team Football Digest). NFL Offensive Rookie of the Year: Clinton Portis (AP, Pro Football Weekly, Football Digest). NFL Rookie of the Year: Clinton Portis (Sports Illustrated/Dr. Z). All-Rookie: Clinton Portis (Pro Football Weekly).

Pro Bowl: Dwayne Carswell, Jason Elam, Ian Gold, Deltha O'Neal, Trevor Pryce, Rod Smith, Al Wilson (Pryce and Smith did not play in game due to injury). All-NFL: Jason Elam (2nd team AP, College & Pro Football Newsyeekly and Football News), Trevor Pryce (2nd team AP and College & Pro Football Newsweekly). Rod Smith (1st team Football Digest, 2nd team AP), Deltha O'Neal (2nd team College & Pro Football Newsweekly). All-AFC: Jason Elam (Pro Football Weekly, Football News), Ian Gold (Pro Football Weekly), Deltha O'Neal (Pro Football Weekly), Trevor Pryce (Football News), Rod Smith (Pro Football Weekly). NFL Alumni Special Teams Player of the Year: Jason Elam.

2000

Pro Bowl: Brian Griese, Tom Nalen, Trevor Pryce, Rod Smith (Griese and Nalen did not play in game due to injury). All-NFL: Howard Griffith (2nd team College & Pro Football Newsweekly and Football Digest), Ed McCaffrey (Sports Illustrated), Tom Nalen (AP, USA Today, Sports Illustrated, The Sporting News, Football Digest; 2nd team College & Pro Football Newsweekly), Trevor Pryce (2nd team College & Pro Football Newsweekly), Rod Smith (USA Today, College & Pro Football Newsweekly, Football Digest; 2nd team AP). All-AFC: Tom Nalen (Pro Football Weekly, Football News), Trevor Pryce (Pro Football Weekly, Football News), Rod Smith (Pro Football Weekly, Football News), NFL Offensive Rookie of the Year: Mike Anderson (AP, Pro Football Weekly, Football Digest). NFL Rookie of the Year: Mike Anderson (USA Today). All-Rookie: Mike Anderson (Pro Football Weekly, Football News, Football Digest), Deltha O'Neal (punt returner—Football News).

Pro Bowl: Tom Nalen, Trevor Pryce, Detron Smith (Nalen did not play in game due to injury). All-NFL: Trevor Pryce (AP, Sports Illustrated, College & Pro Football Newsweekly, 2nd team Football Digest), Tom Nalen (The Sporting News, Football Digest, 2nd team AP). All-AFC: Trevor Pryce (Pro Football Weekly), Detron Smith (special teams; Pro Football Weekly). All-Rookie: Olandis Gary (Pro Football Weekly) College & Pro Football Newsweekly, Football News, Football Digest), Chris Watson (kick returner; College & Pro Football Newsweekly).

Pro Bowl: Steve Atwater, Terrell Davis, Jason Elam, John Elway, Tony Jones, Ed McCaffrey, Tom Nalen, Bill Romanowski, Mark Schlereth, Shannon Sharpe (Davis and Sharpe did not play in game due to injury). **All-NFL**: Terrell Davis (AP, Sports Illustrated, The Sporting News, USA Today, Pro Football Weekly, College & Pro Football Newsweekly, Football Digest), Jason Elam (2nd team AP, College & Pro Football Newsweekly, Football Digest), Howard Griffith (2nd team Football Digest), Ed McCaffrey (2nd team AP), Tom Nalen (USA Today), Mark Schlereth (2nd team College & Pro Football Newsweekly), Shannon Sharpe (AP, The Sporting News, USA Today, Pro Football Weekly, College & Pro Football Newsweekly, Football Digest), Rod Smith (2nd team College & Pro Football Newsweekly). All-AFC: Terrell Davis (Pro Football Weekly, Football News), Jason Elam (Pro Football Weekly, Football News), Vaughn Hebron (kick returner—Pro Football Weekly), Ed McCaffrey (Football News), Shannon Sharpe (Pro Football Weekly, Football News). All-Rookie: Eric Brown (Football News, Football Digest, College & Pro Football Newsweekly). Super Bowl XXXIII Most Valuable Player (Pete Rozelle Trophy): John Elway. NFL Most Valuable Player: Terrell Davis (AP, Pro Football Weekly, Pro Football Writers of America). NFL Player of the Year. Terrell Davis (The Sporting News, Football Digest, NFL Films). NFL Offensive Player of the Year. Terrell Davis (AP, College & Pro Football Newsweekly). AFC Player of the Year: Terrell Davis (Football News). AFC Offensive Player of the Year: Terrell Davis (Kansas City 101 Club), San Diego Hall of Champions Professional Star of the Year: Terrell Davis. Colorado Sports Hall of Fame Inductee: John Elway (Class of 1999). Colorado Sports Hall of Fame Professional Athlete of the Year: Terrell Davis. ESPY Award for Pro Football Performer of the Year: Terrell Davis.





Pro Bowl: Terrell Davis, John Elway, Tom Nalen, Shannon Sharpe, Neil Smith (Elway did not play in game due to injury). All-NFL: Terrell Davis (AP, Sports Illustrated, The Sporting News, USA Today, Pro Football Weekly, College & Pro Football Newsweekly, Football News, Football Digest), John Elway (College & Pro Football Newsweekly 2nd team), Darrien Gordon (1st team punt returner—Sports Illustrated, The Sporting News, USA Today, Pro Football Weekly; 2nd team punt returner—Football Digest, College & Pro Football Newsweekly), John Mobley (1st team AP, The Sporting News, Pro Football Weekly, Football Digest; 2nd team College & Pro Football Newsweekly), Tom Nalen (2nd team College & Pro Football Newsweekly), Mark Schlereth (Sports Illustrated), Shannon Sharpe (AP, The Sporting News, USA Today, Pro Football Weekly, College & Pro Football Newsweekly 1st team; Football Digest 2nd team). All-AFC: John Elway (Pro Football Weekly, Football News), Darrien Gordon (punt returner—Pro Football Weekly, Football News), John Mobley (Pro Football Weekly), Shannon Sharpe (Pro Football Weekly). Super Bowl XXXII Most Valuable Player (Pete Rozelle Trophy): Terrell Davis, AFC Player of the Year: Terrell Davis (Football News, Touchdown Club of Columbus), AFC Offensive Player of the Year: Terrell Davis (Kansas City 101 Club). San Diego Hall of Champions Professional Star of the Year: Terrell Davis. Colorado Sports Hall of Fame King of the Hill Award: Terrell Davis. ESPY Award for Best Performance Under Pressure: Terrell Davis.

1994

Pro Bowl: Steve Atwater, Tyrone Braxton, Terrell Davis, John Elway, Michael Dean Perry, Bill Romanowski, Shannon Sharpe, Alfred Williams, Gary Zimmerman (Atwater, Elway and Zimmerman did not play in game due to injury). All-NFL: Steve Atwater (AP 2nd team), Terrell Davis (AP, Sports Illustrated, The Sporting News, USA Today, Pro Football Weekly, Football News, College & Pro Football Newsweekly), John Elway (AP 2nd team, College & Pro Football Newsweekly 2nd team, Football Digest 2nd team), Bill Romanowski (College & Pro Football Newsweekly 2nd team), Shannon Sharpe (AP, Sports Illustrated, The Sporting News, Pro Football Weekly, Football Digest, College & Pro Football Newsweekly), Alfred Williams (AP, The Sporting News, Pro Football Weekly, Football Digest, College & Pro Football Newsweekly 2nd team), Gary Zimmerman (AP, Sports Illustrated, The Sporting News, Pro Football Weekly, Football Digest, College & Pro Football Newsweekly). All-AFC: Steve Atwater (UPI, Pro Football Weekly), Tyrone Braxton (Football News, UPI 2nd team), Terrell Davis (UPI, Football News), John Elway (UPI, Pro Football Weekly, Football News), Michael Dean Perry (UPI 2nd team), Bill Romanowski (UPI 2nd team), Shannon Sharpe (UPI, Football News), Alfred Williams (UPI, Football News), Gary Zimmerman (UPI, Football News). NFL All-Rookie Team: John Mobley (Pro Football Weekly, Football News, College & Pro Football Newsweekly. NFL Most Valuable Player: Terrell Davis (Sports Illustrated). NFL Offensive Player of the Year: Terrell Davis (AP). AFC Player of the Year: John Elway (Football News, Touchdown Club of Columbus). AFC Most Valuable Player: John Elway (NFLPA). AFC Offensive Player of the Year: Terrell Davis (UPI), John Elway (Kansas City 101 Club). NFL Coach of the Year: Mike Shanahan (Touchdown Club of Columbus). AFC Coach of the Year: Mike Shanahan (Kansas City 101 Club).

Pro Bowl: Steve Atwater, Jason Elam, Glyn Milburn, Anthony Miller, Shannon Sharpe, Gary Zimmerman (Zimmerman did not play in game due to injury). All-NFL: Steve Atwater (College & Pro Football Newsweekly 2nd team), Jason Elam (AP 2nd team, College & Pro Football Newsweekly 2nd team, Football Digest 2nd team), Glyn Milburn (AP 2nd team, Sporting News 1st team, College & Pro Football Newsweekly 2nd team, Football Digest 1st team), Shannon Sharpe (AP 2nd team), Gary Zimmerman (AP 2nd team, Football Digest 1st team). All-AFC: Steve Atwater (UPI 1st team), Terrell Davis (UPI 2nd team), Jason Elam (UPI 1st team), Glyn Milburn (Football News 1st team), Michael Dean Perry (UPI 2nd team), Shannon Sharpe (UPI 2nd team), Gary Zimmerman (Football News 1st team, UPI 1st team). NFL All-Rookie Team: Terrell Davis (College & Pro Football Newsweekly, Football News, Pro Football Weekly). NFL Rookie of the Year: Terrell Davis (Football Digest). Earl Hartman Awards (Broncos Most Valuable Players): Terrell Davis (offense), Steve Atwater (defense), Glyn Milburn (special teams). Bob Peck Award (Most Inspirational Player): Michael Dean Perry. Bob Martin Award (For cooperation with local media): Lionel Washington.

Pro Bowl: Steve Atwater, John Elway, Shannon Sharpe, Gary Zimmerman (Sharpe did not play in game). All-NFL: Shannon Sharpe (College & Pro Football Newsweekly 2nd team, Football Digest 2nd team), All-AFC: Tom Rouen (UPI 2nd team), Shannon Sharpe (UPI 2nd team), Gary Zimmerman (UPI 2nd team). Earl Hartman Awards (Broncos Most Valuable Players): John Elway (offense), Steve Atwater (defense), Ray Jacobs (special teams). Bob Peck Award (Most Inspirational Player): Shannon Sharpe. Bob Martin Award (For cooperation with local media): Shannon Sharpe.

Pro Bowl: Steve Atwater, John Elway, Karl Mecklenburg, Shannon Sharpe, Dennis Smith. All-NFL: John Elway (AP 2nd team, College & Pro Football Newsweekly 2nd team, Football Digest 2nd team), Simon Fletcher (Football Digest 2nd team), Shannon Sharpe (AP, Pro Football Weekly/Pro Football Writers of America, The Sporting News, Sports Illustrated, College & Pro Football Newsweekly, Football Digest), Dennis Smith (College & Pro Football Newsweekly 2nd team), Gary Zimmerman (AP 2nd team, College & Pro Football Newsweekly 2nd team). Alf-AFC: Steve Atwater (UPI, Football News), John Elway (UPI, Football News), Shannon Sharpe (UPI, Football News). NFL All-Rookie: Jason Elam (Pro Football Weekly/Pro Football Writers of America, Football News, College & Pro Football Newsweekly, Football Digest). AFC Most Valuable Player. John Elway (NFL Players Association). AFC Player of the Year: John Elway (Football News). AFC Offensive Player of the Year: John Elway (UPI, Kansas City 101 Club). Rookie Coach of the Year: Wade Phillips (College & Pro Football Newsweekly). Earl Hartman Awards (Broncos Most Valuable Players): John Elway (offense), Simon Fletcher (offense), Reggie Rivers (spécial teams). Bob Peck Award (Most Inspirational Player): Dennis Smith. Bob Martin Award (For cooperation with local media): Tyrone Braxton.

1992

Pro Bowl: Steve Atwater, Michael Brooks, Shannon Sharpe. **All-NFL**: Steve Atwater (AP, Pro Football Weekly/Pro Football Writers of America, The Sporting News, Football Digest, NEA), Michael Brooks (Sports Illustrated, College and Pro Football Newsweekly 2nd team), Greg Kragen (AP 2nd team, College and Pro Football Newsweekly 2nd team). All-AFC: Steve Atwater (Football News). NFL All-Rookie: Russell Freeman (Football News, College and Pro Football Newsweekly), Arthur Marshall (Pro Football Weekly/Pro Football Writers of America, Football News, College and Pro Football Newsweekly). Colorado Sports Hall of Fame Pro Athlete of the Year: Michael Brooks. Earl Hartman Awards (Broncos Most Valuable Players): John Elway (offense), Simon Fletcher (defense), Keith Traylor (special teams). Bob Peck Award (Most Inspirational Player): Dennis Smith. Bob Martin Award (For cooperation with local media): Reggie Rivers.

Pro Bowl: Steve Atwater, John Elway, Gaston Green, Karl Mecklenburg, Dennis Smith. **All-NFL**: Steve Atwater (AP, Pro Football Weekly, College and Pro Football Newsweekly 2nd-team), Greg Kragen (Sports Illustrated). **All-AFC**: Steve Atwater (Football News, Pro Football Weekly). AFC Coach of the Year: Dan Reeves (Football News, Kansas City 101 Club). NFL Rookie of the Year: Mike Croel (Bert Bell Award-World Almanac, Pro Football Weekly, Washington Touchdown Club, Pro-Set). NFL Defensive Rookie of the Year: Mike Croel (AP, College and Pro Football Newsweekly). NFL All-Rookie: Mike Croel (Football News, Pro Football Weekly, College and Pro Football Newsweekly, Football Digest), Reggie Johnson (Pro Football Digest), Keith Traylor (Pro Football Weekly, Football Digest), Earl Harman Award Winners (Broncos Most Valuable Players): John Elway (offense), Dennis Smith (defense), Alton Montgomery (special teams). Bob Peck Memorial Award (Most Inspirational Player): Kenny Walker, Bob Martin Award (For cooperation with local media): Greg Kragen.



BRONCOS

199

Pro Bowl: Steve Atwater, Bobby Humphrey, Dennis Smith. All-NFL: Steve Atwater (College and Pro Football Newsweekly-second team), Mike Horan (College and Pro Football Newsweekly-second team), All-AFC: Steve Atwater (UPI, Football News), Mike Horan (UPI-second team, Football News). Earl Hartman Award (Broncos Most Valuable Players): Bobby Humphrey (offense), Steve Atwater (defense), Kevin Clark (special teams). Bob Peck Memorial Award (Most Inspirational Player): Keith Kartz. Bob Martin Award (for cooperation with media): Mark Jackson.

1989

Pro Bowl: John Elway, Greg Kragen, Karl Mecklenburg, Dennis Smith, David Treadwell. All-NFL: Mike Horan (College and Pro Football Newsweekly 2nd team), Karl Mecklenburg (AP, Pro Football Weekly, Sports Illustrated, NEA-World Almanac, Football Digest), Dennis Smith (AP 2nd team). All-AFC: Greg Kragen (Pro Football Weekly), Karl Mecklenburg (UPI, Pro Football Weekly, Football News), Dennis Smith (Pro Football Weekly, UPI 2nd team), David Treadwell (UPI, Pro Football Weekly, Football News). NFL Rookie of the Year: Bobby Humphrey (Touchdown Club of Washington, D.C.). NFL Offensive Rookie of the Year: Bobby Humphrey (NFL Players Association). NFL Defensive Rookie of the Year: Steve Atwater (Football Digest). AFC Offensive Rookie of the Year: Bobby Humphrey (Mackey Award). NFL All-Rookie: Steve Atwater (UPI, Pro Football Weekly, PFWA, College and Pro Football Newsweekly, Football Digest), Bobby Humphrey (UPI, Pro Football Newsweekly, Football Digest), Doug Widell (College and Pro Football Newsweekly, Football Digest), Doug Widell (College and Pro Football Newsweekly, Football Digest), Doug Widell (College and Pro Football Newsweekly, Football Digest), Doug Widell (College and Pro Football Newsweekly, Football Digest), Doug Widell (College and Pro Football Newsweekly, Football Digest), Doug Widell (College and Pro Football Newsweekly, Football Digest), Doug Widell (College and Pro Football Newsweekly, Football Digest), Doug Widell (College and Pro Football Newsweekly, Football Digest), Doug Widell (College and Pro Football Newsweekly, Football Digest), Doug Widell (College and Pro Football Newsweekly, Football Digest), Doug Widell (College and Pro Football Newsweekly, Football Digest), Doug Widell (College and Pro Football Newsweekly, Football Digest), Doug Widell (College and Pro Football Newsweekly, Football Digest), Doug Widell (College and Pro Football Newsweekly, Football Digest), Doug Widell (College and Pro Football Newsweekly, Football Digest), Doug Widell (College and Pro Football Newsweekly, Football Digest)

1988

Pro Bowl: Mike Horan. All-NFL: Mike Horan (AP, PFWA, The Sporting News, College and Pro Football Newsweekly, Sports Illustrated, World Almanac 2nd team). All-AFC: Mike Horan (UPI, Football News). NFL All-Rookie: Gerald Perry (UPI, Football Digest). Earl Hartman Award Winners (Broncos Most Valuable Players). John Elway and Sammy Winder (offense), Simon Fletcher (defense), Ken Bell (special teams). Bob Peck Memorial Award (Most Inspirational Player): Keith Bishop and Billy Bryan.

1987

Pro Bowl: Keith Bishop, John Elway, Karl Mecklenburg. All-NFL: Keith Bishop (Sports Illustrated, NEA-second team), John Elway (The Sporting News, NEA, AP-second team), Karl Mecklenburg (NEA, AP-second team). All-AFC: Keith Bishop (UPI-second team), John Elway (UPI, Pro Football Weekly, Football News), Rulon Jones (UPI-second team), Karl Mecklenburg (UPI, Pro Football Weekly, Football News). NFL Most Valuable Player: John Elway (AP). AFC Most Valuable Player: John Elway (NFLPA). AFC Player of the Year: John Elway (Football News). AFC Offensive Player of the Year: John Elway (UPI, Kansas City 101 Club). NFL All Rookie: Ricky Nattiel (UPI, College and Pro Football Newsweekly, Football Digest, PFWA, Pro Football Weekly). Earl Hartman Award Winners (Broncos Most Valuable Players): John Elway (offense), Keith Bishop.

1004

Pro Bowl: Keith Bishop, John Elway, Rulon Jones, Karl Mecklenburg, Dennis Smith, Sammy Winder. All-NFL: John Elway (AP-honorable mention), Keith Bishop (AP-honorable mention), Mike Harden (AP-honorable mention), Rulon Jones (AP, Pro Football Weekly, Sports Illustrated, PFWA, The Sporting News, Football Digest, NEA-second team), Karl Mecklenburg (AP, Pro Football Weekly, Sports Illustrated, PFWA, The Sporting News, Football News, Football Digest, NEA), Dennis Smith (AP-honorable mention, Football News second team, NEA). All-AFC: Keith Bishop (UPI-second team, Football News), John Elway (UPI-second team), Rulon Jones (UPI, Pro Football Weekly, Football News), Karl Mecklenburg (UPI, Pro Football Weekly, Football News). Dennis Smith (Pro Football Weekly), Gerald Willhite (UPI-second team). AFC Defensive Player of the Year: Rulon Jones (UPI). AFC Player of the Year: Karl Mecklenburg (Football News). Colorado Sports Hall of Fame King of the Hill Award: John Elway. Seattle Gold Helmet Award (Professional Football Player of the Year): John Elway. Earl Hartman Award Winners (Broncos Most Valuable Players): John Elway (Offense), Mike Harden (defense), Darren Comeaux (special teams). Bob Peck Memorial Award (Most Inspirational Player): Tom Jackson.

1985

Pro Bowl: Rulon Jones, Karl Mecklenburg, Dennis Smith, Louis Wright. All-NFL: John Elway (AP-honorable mention), Rulon Jones (AP-2nd team, The Sporting News, Sports Illustrated), Karl Mecklenburg (AP, Sports Illustrated, PFWA, The Football News, NEA), Dennis Smith (AP-honorable mention), Louis Wright (AP honorable mention). All-AFC: Rulon Jones (UPI), Karl Mecklenburg (UPI), Dennis Smith (UPI-2nd team), Louis Wright (UPI). Earl Hartman Award Winners (Broncos Most Valuable Players): John Elway (offense), Rulon Jones (defense). Daniel Hunter (special teams). Bob Peck Memorial Award (Most Inspirational Player): Tom Jackson.

198

Pro Bowl: Sammy Winder. All-NFL: Tom Jackson (CPFW-2nd team), Dennis Smith (Pro Football Weekly, CPFW-2nd team), Louis Wright (The Sporting News, Sports Illustrated, Pro Football Weekly, NEA-2nd team, CPFW-2nd team). All-AFC: Tom Jackson (Pro Football Weekly, UPI 2nd team), Dennis Smith (Pro Football Weekly, UPI-2nd team), Louis Wright (Pro Football Weekly, UPI-2nd team). All-Rookie: Winford Hood (UPI), Clarence Kay (PFWA, Pro Football Weekly). Colorado Sports Hall of Fame Pro Athlete of the Year: Tom Jackson. Earl Hartman Award Winners (Broncos Most Valuable Players): Steve Watson (offense), Louis Wright (defense), Ken Woodard (special teams). Bob Peck Memorial Award (Most Inspirational Player): Tom Jackson. NFL Coach of the Year: Dan Reeves (NFL-Sports Illustrated, Pro Football Weekly, College and Pro Football News)exercises.

1983

Pro Bowl: Randy Gradishar, Louis Wright (DNP). All-NFL: Randy Gradishar (AP-2nd team), Louis Wright (NEA, CPFN-2nd team). All-AFC: Randy Gradishar (UPI-2nd team). Earl Hartman Award Winners (Broncos Most Valuable Players): Steve Watson (offense), Randy Gradishar (defense), Ken Woodard (special teams). Bob Peck Memorial Award (Most Inspirational Player): Tom Jackson.

1982

Pro Bowl: Randy Gradishar, Luke Prestridge, Rick Upchurch. All-NFL: Randy Gradishar (Football Digest), Luke Prestridge (AP, Football Digest), Rick Upchurch (AP, Football Digest). All-AFC: Randy Gradishar (UPI), Luke Prestridge (UPI). Earl Hartman Award Winners (Broncos Most Valuable Players): Billy Bryan (offense), Louis Wright (defense), Rick Upchurch and Rob Lytle (special teams). Bob Peck Memorial Award (Most Inspirational Player): Tom Jackson.

1981

Pro Bowl: Randy Gradishar, Bob Swenson, Bill Thompson, Steve Watson. All-NFL: Randy Gradishar (AP 2nd team, NEA-2nd team, Pro Football Weekly, The Sporting News), Bob Swenson (AP, NEA, The Sporting News). All-AFC: Randy Gradishar (UPI), Bill Thompson (UPI), Steve Watson (UPI), Bob Swenson (UPI-2nd team), Louis Wright (UPI-2nd team). Earl Hartman Award Winners (Broncos Most Valuable Players): Steve Watson (offense), Bob Swenson (defense), Jim Ryan (special teams). Bob Peck Memorial Award (Most Inspirational Player): Tom Jackson.

DENVER



1980

All-NFL: Randy Gradishar (The Sporting News), Fred Steinfort (Pro Football Weekly, The Sporting News). All-AFC: Fred Steinfort (UPI). Pro Football Weekly Golden Toe Award: Fred Steinfort. Earl Hartman Award Winners (Broncos Most Valuable Players): Bill Bryan (offense), Randy Gradishar (defense), Fred Steinfort (special teams).

1979

Pro Bowl: Randy Gradishar, Tom Jackson, Rick Upchurch, Louis Wright. All-NFL: Randy Gradishar (PFWA, Pro Football Weekly, AP-2nd team), Rich Upchurch (PFWA, Pro Football Weekly, AP-2nd team), Louis Wright (AP, NEA, PFWA, Pro Football Weekly). All-AFC: Randy Gradishar (Pro Football Weekly, The Sporting News, UPI-2nd team), Bob Swenson (UPI-2nd team), Bill Thompson (UPI), Rick Upchurch (Pro Football Weekly), Louis Wright (UPI, Pro Football Weekly, The Sporting News). Earl Hartman Award Winners (Broncos Most Valuable Players): Craig Morton (offense), Bob Swenson (defense), Larry Canada (special teams).

1978

Pro Bowl: Lyle Alzado, Randy Gradishar, Tom Jackson, Riley Odoms, Bill Thompson, Rick Upchurch, Louis Wright. All-NFL: Lyle Alzado (AP), Randy Gradishar (AP, PFWA, PFW, NEA), Tom Jackson (AP), Rick Upchurch (AP, PFWA, PFW), Louis Wright (AP, PFWA, PFW, NEA). All-AFC: Lyle Alzado (UPI, PFW, TSN), Steve Foley (UPI), Randy Gradishar (UPI, PFW, TSN), Tom Jackson (UPI), Bill Thompson (UPI, PFW, TSN), Rick Upchurch (PFW), Louis Wright (UPI), PFW, TSN), NFL Defensive Player of the Year: Randy Gradishar (AP, PFW, NEA). AFC Defensive Player of the Year: Randy Gradishar (UPI, Kansas City 101 Club), NFL Defensive Lineman of the Year: Barney Chavous (Pittsburgh Courier). Colorado Sports Hall of Fame Pro Athlete of the Year: Randy Gradishar. Earl Hartman Award Winners (Broncos Most Valuable Players): Riley Odoms (offense), Randy Gradishar (defense), Maurice Harvey (special teams).

1977

Pro Bowl: Lyle Alzado, Randy Gradishar, Tom Jackson, Bill Thompson, Louis Wright. All-NFL: Lyle Alzado (AP, UPI, PFW), Randy Gradishar (AP, UPI, PFW), Tom Jackson (AP, UPI, PFW), Bill Thompson (AP). All-AFC: Louis Wright (FPW), Bill Thompson (PFW). AFC Defensive Player of the Year: Lyle Alzado (Kansas City 101 Club). Colorado Sports Hall of Fame Pro Athlete of the Year: Craig Morton. Earl Hartman Award Winners (Broncos Most Valuable Players): Craig Morton (offense), Tom Jackson (defense), Rick Upchurch (special teams). NFL Coach of the Year: Red Miller (AP, UPI, PFW, TSN, Football Digest, Washington Touchdown Club). Kansas City 101 Club, Columbus Touchdown Club).

1976

Pro Bowl: Otis Armstrong, Rick Upchurch. All-NFL: KR Rick Upchurch (AP). Earl Hartman Award Winners (Broncos Most Valuable Players): Riley Odoms (offense), Tom Jackson (defense), Rick Upchurch (special teams).

1975

Pro Bowl: Randy Gradishar, Riley Odoms. All-Pro: Riley Odoms (NEA-second team). All-AFC: TE Riley Odoms (AP). Earl Hartman Award Winners (Broncos Most Valuable Players): Bobby Maples (offense), Lyle Alzado (defense), Jim Turner (special teams).

1974

Pro Bowl: Otis Armstrong, Riley Odoms. All-Pro: Otis Armstrong, Riley Odoms. Earl Hartman Award Winners (Broncos Most Valuable Players): Otis Armstrong (offense), Tom Jackson (defense), Ken Criter (special teams).

1973

Pro Bowl: Floyd Little, Haven Moses, Riley Odoms, Paul Smith. All-Pro: Riley Odoms (PFWA-second team, NEA-first team), Paul Smith (PFWA-second team, NEA-second team). All-AFC: TE Riley Odoms (AP, UPI). NFLPA Rookie of the Year: Barney Chavous. All-Rookie: Barney Chavous (AP, UPI). Earl Hartman Award Winners (Broncos Most Valuable Players): Charley Johnson (offense), Paul Smith (defense). Colorado Sports Hall of Fame Pro Athlete of the Year: Paul Smith. AFC Coach of the Year: John Ralston (AP, UPI, PFWA, Kansas City 101 Club).

107

Pro Bowl: Paul Smith. Colorado Sports Hall of Fame Pro Athlete of the Year: Floyd Little.

1971

Pro Bowl: Rich Jackson, Floyd Little. All-Pro: Floyd Little (PFWA-second team). All-AFC: Floyd Little (AP, UPI).

1970

Pro Bowl: Rich Jackson, Floyd Little. All-Pro: Rich Jackson (PFWA-first team), Floyd Little (PFWA-second team). All-AFC: Rich Jackson (AP, UPI), Floyd Little (AP, UPI). Colorado Sports Hall of Fame Pro Athlete of the Year: Rich Jackson.

1969

All-Pro: Rich Jackson (second team), Floyd Little (first team). All-AFL: Rich Jackson (AP, UPI, NEA), Floyd Little (AP, UPI, NEA). AFL All-Star Game: Dave Costa, Mike Current, Al Denson, George Goeddeke, Rich Jackson, Floyd Little.

1968

All-AFL: Rich Jackson (AP, UPI). AFL All-Star Game: Dave Costa, Rich Jackson, Floyd Little.

170/

All-AFL: Al Denson (NEA). AFL All-Star Game: Dave Costa, Al Denson, Larry Kaminski, Nemiah Wilson.

1966

All-AFL (The Sporting News): Bob Scarpitto. AFL All-Star Game: John Bramlett, Goose Gonsoulin, Bob Scarpitto, Jerry Sturm.

All-AFL (The Sporting News): Eldon Danenhauer, Cookie Gilchrist, Lionel Taylor. AFL All-Star Game: Eldon Danenhauer, Cookie Gilchrist.

All-AFL (The Sporting News): Willie Brown. AFL All-Star Game: Willie Brown, Jim Fraser, Goose Gonsoulin, Jerry Sturm.

1963

All-AFL (The Sporting News): Goose Gonsoulin. AFL All-Star Game: Goose Gonsoulin, Bud McFadin. AFL Rookie of the Year: Billy Joe (The Sporting News' Players' Poll).

1962

All-AFL (The Sporting News): Eldon Danenhauer, Goose Gonsoulin, Bud McFadin, Bob Zeman. AFL All-Star Game: Eldon Danenhauer, Jim Fraser, Goose Gonsoulin, Bud McFadin, Gene Mingo, Lionel Taylor, Frank Tripucka, Bob Zeman. AFL Coach of the Year: Jack Faulkner (AP. UPI).

1941

All-AFL (The Sporting News): Bud McFadin, Lionel Taylor. AFL All-Star Game: Ken Adamson, Goose Gonsoulin, Bud McFadin, Don Stone.

1960

All-AFL (The Sporting News): Goose Gonsoulin, Bud McFadin, Lionel Taylor.





BRONCOS

BRONCOS IN THE PRO BOWL (1970-2009)

(Please see All-Time Honors, beginning on page 556, for year-by-year Broncos Pro Bowl and AFL All-Star Game participation.)

Current players in bold

	Pro Bowls	·	- 	Pro Bowls	
PLAYER	as a Bronco	SEASON(S) SELECTED	PLAYER	AS A BRONCO	SEASON(S) SELECTED
Lyle Alzado	2	1977-78	Karl Mecklenburg	6	1985-87, '89, '91, '93
Otis Armstrong	2	1974, '76	Glyn Milburn	1	1995
Steve Atwater	8	1990-96, '98	Anthony Miller	1	1995
Champ Bailey	5	2004-07, '09	Haven Moses	1	1973
Keith Bishop	2	1986-87	Tom Nalen	5	1997-2000, '03
Tyrone Braxton	1	1996	Riley Odoms	4	1973-75, '78
Michael Brooks	1	1992	Deltha O'Neal	1	2001
Dwayne Carswell	1	2001	Michael Dean Perry	1	1996
Ryan Clady	1	2009	Clinton Portis	1	2003
Jay Cutler	1	2008	Luke Prestridge	1	1982
Terrell Davis	3	1996-98	Trevor Pryce	4	1999-2002
Brian Dawkins	1	2009	Bill Romanowski	2	1996, '98
Elvis Dumervil	1	2009	Mark Schlereth	1	1998
Jason Elam	3	1995, '98, 2001	Shannon Sharpe	7	1992-98
John Elway	9	1986, '87, '89, '91,	Dennis Smith	6	1985-86, '89-91,
		1993-94, '96-98			'93
lan Gold	1	2001	Detron Smith	1	1999
Randy Gradishar	7	1975, '77-79,	Rod Smith	3	2000-01, '05
		1981-83	Neil Smith	1	1997
Gaston Green	1	1991	Paul Smith	2	1972-73
Brian Griese	1	2000	Bob Swenson	1	1981
Mike Horan	1	1988	Billy Thompson	3	1977-78, '81
Bobby Humphrey	1	1990	David Treadwell	1	1989
Rich Jackson	2	1970-71	Rick Upchurch	4	1976, '78-79, '82
Tom Jackson	3	1977-79	Steve Watson	1	1981
Tony Jones	1	1998	Casey Wiegmann	1	2008
Rulon Jones	2	1985-86	Alfred Williams	1	1996
Greg Kragen	1	1989	Al Wilson	5	2001-03, '05-06
Floyd Little	3	1970-71, '73	Sammy Winder	2	1984, '86
John Lynch	4	2004-07	Louis Wright	5	1977-79, '83, '85
Brandon Marshall	2	2008-09	Gary Zimmerman	3	1994-96
Ed McCaffrey	1	1998	I		

BRONCOS IN THE AFL ALL-STAR GAME (1960-69)

		· · · · · · · · · · · · · · · · · · ·
Ken Adamson	1	1961
John Bramlett	1	1966
Willie Brown	1	1964
Dave Costa	3	1967, 1968, 1969
Mike Current	1	1969
Eldon Danenhauer	2	1962, 1965
Al Denson	2	1967, 1969
Jim Fraser	2	1962, 1964
Cookie Gilchrist	1	1965
George Goeddeke	1	1969
Goose Gonsoulin	5	1961, 1962, 1963, 1964, 1966
Rich Jackson	2	1968, 1969
Larry Kaminski	1	1967
Floyd Little	2	1968, 1969
Bud McFadin	3	1961, 1962, 1963
Gene Mingo	1	1962
Bob Scarpitto	1	1966
Don Stone	1	1961
Jerry Sturm	2	1964, 1966
Lionel Taylor	1	1962
Frank Tripucka	1	1962
Nemiah Wilson	i	1967
Bob Zeman	1	1962
	*	



BRONCOS ALL-TIME NFL HONORS

NFL Most Valuable Player (AP)

(16 starts / 392 att., 2008 yds., 5.1 avg., 21 TDs / 25 rec., 217 yds., 8.7 avg., 2 TDs) (12 starts / 224-410, 54.6%, 3198 yds., 19 TDs, 12 INTs / 66 att., 304 yds., 4.6 avg., 4 TDs) RB Terrell Davis QB John Elway

NFL OFFENSIVE PLAYER OF THE YEAR (AP)

(16 starts / 392 att., 2008 yds., 5.1 avg., 21 TDs / 25 rec., 217 yds., 8.7 avg., 2 TDs) (16 starts / 345 att., 1538 yds., 4.5 avg., 13 TDs / 36 rec., 310 yds., 8.6 avg., 2 TDs) 1998 RB Terrell Davis 1996 RB Terrell Davis

NFL DEFENSIVE PLAYER OF THE YEAR (AP)

1978 LB Randy Gradishar (16 starts / 286 tackles, incl. 190 solo, 4 INTs, 2 FF, 1 returned for a TD)

NFL OFFENSIVE ROOKIE OF THE YEAR (AP)

(16 gms., 12 starts / 273 att., 1508 yds., 5.5 avg., 15 TDs / 33 rec., 364 yds., 11.0 avg., 2 TDs) 2002 RB Clinton Portis (16 gms., 12 starts / 297 att., 1487 yds., 5.0 avg., 15 TDs / 23 rec., 169 yds., 7.3 avg.) 2000 RB Mike Anderson

NFL DEFENSIVE ROOKIE OF THE YEAR (AP)

1991 LB Mike Croel (13 gms., 10 starts / 84 tackles, incl. 55 solo, 10 sacks, -65 yds., 4 FF, 2 PD)

AFC OFFENSIVE PLAYER OF THE MONTH

(10 Total Winners—Award Initiated by NFI in 1986)

(10 101	ai wiiiiioio nwaia iii	iliulou by iti L	- III 1300)
2008	QB Jay Cutler	September	(102-157, 65.0%, 1,275 yds., 9 TDs, 4 INTs, 98.6 rtg.)
2001	QB Brian Griese	September	(60-93, 64.5%, 763 yds., 7 TDs, 2 INTs, 106.2 rtg.)
2000	RB Mike Anderson	December	(104 att., 516 yds., 5.0 avg., 8 TDs / 4 rec., 34 yds., 8.5 avg.)
2000	WR Rod Smith	November	(26 rec., 479 yds., 18.4 avg., 1 TD / 3 rush., 78 yds., 26 avg., 1 TD)
1998	RB Terrell Davis	October	(81 att., 512 yds., 6.3 avg., 6 TDs / 5 rec., 76 yds., 15.2 avg.)
1998	RB Terrell Davis	September	(94 att., 489 yds., 5.2 avg., 6 TDs / 4 rec., 22 yds., 5.5 avg.)
1997	QB John Elway	November	(94-149, 61.7%, 1231 yds., 8 TDs, 0 INTs / 23 att., 60 yds., 2.6 avg.)
1997	RB Terrell Davis	September	(118 att., 605 vds., 5.1 avg., 4 TDs / 6 rec., 31 vds., 5.2 avg.)
1996	QB John Elway	October	(73-111, 65.8%, 935 yds., 10 TDs, 3 INTs / 18 att., 110 yds., 6.1 avg., 1 TD)
1996	RB Terrell Davis	September	(112 att., 573 yds., 5.1 avg., 4 TDs / 10 rec., 83 yds., 8.3 avg.)

AFC DEFENSIVE PLAYER OF THE MONTH

(7 Total	Winners—Award Initi	ated by NFL	in 1986)
2006	CB Champ Bailey	October	(3 INTs, 21 tackles, 9 PBUs)
2005	CB Champ Bailey	November	(3 INTs, 1 TD on INT return, 20 tackles, 5 PBUs)
2001	CB Deltha O'Neal	October	(6 INTs, 17 tackles)
1991	LB Simon Fletcher	December	(5 sacks, -39 yds., 15 tackles)
1989	LB Karl Mecklenburg	November	(4.5 sacks, -40 yds., 18 tacklés)
1989	S Dennis Smith	October	(2 INTs. 22 tackles. 2 FF. 1 FR)
1986	DE Rulon Jones	October	(8.5 sacks, -142 vds., 33 tackles)
			(

AFC SPECIAL TEAMS PLAYER OF THE MONTH

(5 Total Winners—Award Initiated by NFL in 1993)

2009	PR/KR Eddie Royal	October	(8 punt returns, 134 yds., 16.8 avg., 1 TD / 5 kick returns, 158 yds., 31.6 avg., 1 TD)
2009	K Matt Prater	September	(7-9 FGs, 5-5 PATs, 26 pts., 7 touchbacks)
2005	P Todd Sauerbrun	October	(11-of-28 punts downed inside 20, 45.3 gross avg., 39.1 net avg.)
2004	KR Reuben Droughns	September	(8 kick returns, 244 yds., 30.5 avg.)
2001	K Jason Elam	November	(11-12 FGs, 5-5 PATs, 38 pts.)

NFL OFFENSIVE ROOKIE OF THE MONTH

2002	RB Clinton Portis	October	(79 att., 358 yds., 4.5 avg., 3 TDs / 11 rec., 98 yds., 8.9 avg., 1 TD)
2000	RB Mike Anderson	December	(104 att., 516 yds., 5.0 avg., 8 TDs / 4 rec., 34 yds., 8.5 avg.)
2000	RB Mike Anderson	September	(85 att., 403 vds., 4.7 avg., 3 TDs / 5 rec., 39 vds., 7.8 avg.)

NFL DEFENSIVE ROOKIE OF THE MONTH

2004 LB D.J. Williams December (40 tackles, 1 sack, 1 INT., 1 FF, and 4 PD)

AFC OFFENSIVE PLAYER OF THE WEEK

(45 10	tai winners—Award in	iitiatea dy i	VFL IN 1984)	
2009	WR Brandon Marshall	Week 14	at Indianapolis	(21 rec.*, 200 yds., 9.5 avg., 2 TDs; *NFL rec)
2009	QB Kyle Orton	Week 5	vs. New England	(35-48, 72.9%, 330 yds., 2 TDs, 1 INT, 96.7 rtg.)
2008	QB Jáy Cutler	Week 10	at Cleveland	(24-42, 57.1%, 447 vds., 3 TDs, 1 INT, 107.9 rtg.)
2008	WR Brandon Marshall	Week 2	vs. San Diego	(18 rec., 166 yds., 9.2 avg., 1 TD)
2005	WR Rod Smith	Week 15	at Buffalo	(11 rec., 137 yds., 12.5 avg., 1 TD)
2005	QB Jake Plummer	Week 8	vs. Philadelphia	(22-35, 62.9%, 309 yds., 4 TDs, 129.3 rtg.)
2004	QB Jake Plummer	Week 17	vs. Indianapolis	(17-30, 58.2%, 246 yds., 2 TDs, 105.7 rtg.)
2003	RB Clinton Portis	Week 14	vs. Kansas City	(22 att., 218 yds., 9.9 avg., 5 TDs / 2 rec., 36 yds., 18.0 avg.)
2003	TE Shannon Sharpe	Week 11	vs. San Diego	(7 rec., 101 yds., 14.4 avg., 3 TDs)
2003	QB Jake Plummer	Week 3	vs. Oakland	(14-21, 66.7%, 197 yds., 2 TDs, 128.5 rtg.)
2002	TE Shannon Sharpe	Week 7	at Kansas City	(12 rec., 214 yds.*, 17.8 avg., 2 TDs; *NFL TE rec.)
2001	QB Brian Griese	Week 1	vs. N.Y. Giants	(21-29, 72.4%, 330 yds., 3 TDs, 144.3 rtg.)
2000	RB Mike Anderson	Week 14	at New Orleans	(37 att., 251 yds.*, 6.8 avg., 4 TDs; *NFL rookie rec.)
2000	RB Mike Anderson	Week 13	at Seattle	(30 att., 195 yds., 6.5 avg., 2 TDs / 2 rec., 14 yds.)
1999	RB Olandis Gary	Week 15	vs. Seattle	(22 att., 183 yds., 8.3 avg., / 2 rec., 16 yds.)
1999	QB Brian Griese	Week 6	vs. Green Bay	(19-31, 61.3%, 363 yds., 2 TDs, 1 INT, 110.0 rtg.)
1998	RB Terrell Davis	Week 17	vs. Seattle	(29 att., 178 yds., 6.1 avg. / 2 rec., 17 yds., 1 TD)

BRONCOS ALL-TIME NFL HONORS, CONT.

1998 1998 1998 1997 1997 1996 1996 1995 1995 1993 1993 1993 1993 1989 1988 1988 1988	QB John Elway RB Terrell Davis RB Terrell Davis RB Terrell Davis RB Jerrell Davis RB Jerrell Davis RB Terrell Davis RB John Elway WR Anthony Miller RB John Elway RB John Elway RB John Elway RB John Elway RB Gaston Green WR Vance Johnson RB John Elway RB Tony Dorsett RB Joe Dudek RB John Elway RB Gohn Elway RB Gohn Elway RB Gohn Elway RB John Elway	Week 14 Week 8 Week 5 Week 2 Week 10 Week 4 Week 12 Week 8 Week 17 Week 7 Week 9 Week 15 Week 10 Week 5 Week 1 Week 5 Week 12 Week 1 Week 5 Week 1 Week 1 Week 1 Week 1 Week 1	vs. Kansas City vs. Jacksonville vs. Philadelphia vs. Palladelphia vs. Dallas vs. Seattle vs. Cincinnati at New England vs. Baltimore at Oakland vs. Washington vs. Cleveland vs. Kansas City vs. Pittsburgh at Cleveland vs. Kansas City vs. L.A. Raiders at Minnesota vs. Seattle at Seattle vs. L.A. Rams vs. San Diego vs. L.A. Raiders vs. Seattle vs. Cincinnati	(22-32, 68.8%, 400 yds., 2 TDs, 1 INT, 119.3 rtg.) (31 att., 136 yds., 4.4 avg., 3 TDs / 5 rec., 76 yds.) (20 att., 168 yds., 8.4 avg., 2 TDs.) (23 att., 191 yds., 8.3 avg., 3 TDs) (19-30, 63.3%, 252 yds., 2 TDs, 112.1 rtg.) (27 att., 215 yds., 8.0 avg., 1 TD / 2 rec., 13 yds.) (32 att., 154 yds., 4.8 avg., 2 TDs / 4 rec., 56 yds., 1 TD) (28 att., 194 yds., 6.9 avg., 2 TDs / 4 rec., 56 yds., 1 TD) (28 att., 194 yds., 6.9 avg., 2 TDs / 3 rec. 19 yds.) (32-441, 58.5%, 320 yds., 2 TDs, 1 INT, 89.5 rtg.) (7 rec., 149 yds., 21.3 avg., 2 TDs) (30-47, 63.8%, 327 yds., 2 TDs, 98.4 rtg.) (30-41, 73.2%, 349 yds., 2 TDs, 114.8 rtg.) (10 rec., 65 yds., 6.5 avg., 3 TDs) (18-25, 72%, 276 yds., 1 TD, 121.4 rtg.) (17-23, 73.9%, 244 yds., 3 TDs, 147.5 rtg.) (23-38, 60.5%, 311 yds., 2 TDs, 104.2 rtg.) (10-24, 41.7%, 171 yds., 1 INT, 49.1 rtg.) (26 att., 158 yds., 6.1 avg. / 1 rec., 9 yds.) (6 rec., 154 yds., 25.7 avg., 2 TDs) (18-35, 51.4%, 344 yds., 2 TDs, 104.9 rtg.) (21-36, 58.3%, 272 yds., 3 TDs, 1 INT, 98.4 rtg.) (23 att., 118 yds., 4.9 avg., 1 TD) (23 att., 118 yds., 5.6 avg., 2 TDs) (22-32, 68.8%, 338 yds., 4 TDs, 1 INT, 129.9 rtg.)
1986	QB John Elway	Week 13	vs. Cincinnati	(22-34, 64.7%, 228 yds., 3 TDs, 113.4 rtg.)
1986	QB John Elway	Week 8	vs. Seattle	(18-32, 56.3%, 321 yds., 1 TD, 1 INT, 88.2 rtg.)
1984	QB John Elway	Week 10	vs. New England	(26-40, 65%, 315 yds., 3 TDs, 1 INT, 103.6 rtg.)
1984	QB Gary Kubiak	Week 9	at L.A. Raiders	(21-34, 61.8%, 206 yds., 1 TD, 88.6 rtg.)


DEFENSIVE BLAVED OF THE MICE

AF	- DEFENSIVE	PLAY	ER OF THE 1	WEEK
(21 To	tal Winners—Award II	nitiated by I	VFL in 1984)	
2009	CB Champ Bailey	Week 4	vs. Dallas	(8 tackles, all solo, 1 INT, 3 yds., 4 PD)
2007	DE Elvis Dumervil	Week 14	vs. Kansas City	(5 tackles, all solo, 3 sacks, -15 yds., 1 FF)
2005	S John Lynch	Week 17	at San Diego	(7 tackles, inc. 5 solo, 2 sacks, -12 yds., 2 FF)
2005	LB Al Wilson	Week 4	at Jacksonville	(6 tackles, inc. 4 solo, 1 sack, -2 yds., 2 FF)
2004	LB D.J. Williams	Week 16	at Tennessee	(7 tackles, incl. 5 solo, 1 INT, 10 yds., 3 PD)
2001	CB Denard Walker	Week 7	vs. New England	(6 tackles, incl. 5 solo, 2 INT, 39 yds., 1 TD)
2001	CB Deltha O'Neal	Week 4	vs. Kansas City	(2 tackles, both solo, 4 INT*, 69 yds., 2 PD; *tied NFL rec.)
2000	CB Terrell Buckley	Week 6	at San Diego	(2 tackles, both solo, 2 INT, 64 yds., 2 PD)
1999	LB Glenn Cadrez	Week 11	vs. Oakland	(11 tackles, incl. 8 solo, 3 sacks, -16 yds.)
1998	CB Darrien Gordon	Week 13	at San Diego	(4 tackles, incl. 3 solo, 2 INT, 34 yds., 1 FR)
1998	CB Ray Crockett	Week 3	at Oakland	(5 tackles, all solo, 2 INT, 105 yds., 80-yd. TD, 2 PD)
1997	LB John Mobley	Week 6	vs. <u>N</u> ew England	(15 tackles, incl. 12 solo, 1 INT, 13 yds., 1 TD, 1 FR)
1996	DE Alfred Williams	Week 3	vs. Tampa Bay	(3 tackles, all solo, 2 sacks, -14 yds., 2 FF, 1 FR)
1991	S Steve Atwater	Week 3	vs. Seattle	(7 tackles, incl. 6 solo, 1 INT, 1 yd., 1 FR)
1989	NT Greg Kragen	Week 10	at Kansas City	(6 tackles, incl. 5 solo, 1 sack, -9 yds., 1 FF)
	LB Karl Mecklenburg		vs. New England	(8 tackles, incl. 7 solo, 2 INT, 25 yds.)
1986	CB Mike Harden	Week 9	at L.A. Raiders	(5 tackles, incl. 4 solo, 2 INT, 64 yds., 40-yd. TD, 3 PD)
	LB Karl Mecklenburg		vs. New England	(11 tackles, incl. 9 solo, 2 sacks, -23 yds.)
	LB Karl Mecklenburg		at Pittsburgh	(6 tackles, all solo, 4 sacks, -18 yds.)
	CB Louis Wright	Week 11	vs. San Diego	(3 tackles, all solo, 1 INT, 16 yds., 60-yd. blocked FG ret. TD in OT)
1984	S Steve Foley	Week 7	vs. Green Bay	(8 tackles, incl. 5 solo, 1 INT, 20 yds., 22-yd. FR for TD

AF	AFC SPECIAL TEAMS PLAYER OF THE WEEK										
(20 To	tal Winners—Award	Initiated by I	NFL in 1993)								
2009 2009	K Matt Prater PR/KR Eddie Royal	Week 12 Week 6	vs. N.Y. Giants at San Diego	(4-4 FGs, 26/32/47/24, 2-2 PAT, 14 pts., 5 KO for touchback) (3 PR, 77 yds., 25.7 avg., 1 TD, 5 KOR, 158 yds., 31.6 avg., 1 TD)							
2008 2007 2007 2005 2004 2004	K Matt Prater PR Glenn Martinez K Jason Elam P Todd Sauerbrun K Jason Elam P/K Micah Knorr	Week 5 Week 11 Week 2 Week 6 Week 4 Week 1	vs. Tampa Bay vs. Tennessee vs. Oakland vs. New England at Tampa Bay vs. Kansas City	(3-3 FGs, 55/40/27, 1-1 PAT, 10 pts., 4 KO for touchback) (2 PR, 80 yds., 40.0 avg., 80-yd. PR for a TD) (3-4 FGs, 23/20/23, 2-2 PAT, 11 pts.; game-winner in OT) (7 punts, 366 yds., 52.3 avg., 46.9 net., 2 IN20, 66LG) (3-3 FGs, 49/50/23, 1-1 PAT, 10 pts.; game-winner) (2 punts, 113 yds., 56.5 avg., 43.3 net., 1 IN20, 66LG, 6 KO for touchback)							
2003 2001 2000 1999 1998 1998 1997 1995 1995 1994 1993	K Jason Elam P Tom Rouen LB Ian Gold K Jason Elam KR Vaughn Hebron K Jason Elam PR Darrien Gordon KR Glyn Milburn KR Glyn Milburn DE Shane Dronett RB Reggie Rivers	Week 15 Week 9 Week 11 Week 9 Week 16 Week 9 Week 8 Week 11 Week 15 Week 12 Week 14	vs. Cleveland vs. San Diego vs. Oakland at San Diego at Miami at Cincinnati vs. Jacksonville vs. Carolina vs. Seattle vs. San Diego at Kansas City vs. Kansas City	3.3 FGs, 51/36/25, 2-2 PATs, 11 pts.; game-winner in OT) (6 punts, 319 yds., 53.2 avg., 52.3 net., 5 IN20, 62LG) (blocked a punt and returned it 12 yds. for a TD, 2 tackles) (4-4 FGs, 24/41/44/55, 3-3 PATs, 15 pts.) (4 KOR, 158 yds., 39.5 avg., 95-yd. KOR for a TD) (6 KOR, 161 yds., 26.8 avg., blocked a punt) (3-3 FGs, 31/32/63*, 4-4 PATs, 13 pts.; "NFL rec.) (5 PR, 168 yds., 33.6 avg., 2 PR TDs* in 1st qtr.; "tied NFL rec.) (404 total yds.*, 131 rush., 45 rec., 95 PR, 133 KOR; "NFL rec.) (2 PR, 20 yds., 10.0 avg., 4 KOR, 177 yds., 44.3 avg.) (Blocked 37-yd. FG attempt with 102 remaining to forced OT) (1 tackle, blocked a punt to set up go-ahead TD in 4th)							

RETIRED JERSEY NUMBERS


The Denver Broncos have retired three jersey numbers in their 50-year history; the No. 7 worn by quarterback John Elway (1983-98), the No. 18 worn by quarterback Frank Tripucka (1960-63) and the No. 44 worn by running back Floyd Little (1967-75). The most recent addition was Elway's, retired on Sept. 13, 1999, in a ceremony at halftime of the Broncos' season-opening game vs. Miami.



John Elway, who wore number 7 from 1983-98, led the Broncos to five Super Bowl appearances and two World Championships and retired ranked second in nearly every all-time NFL passing category. Inducted into the Pro Football Hall of Fame in 2004, he passed for 51,475 vards and 300 touchdowns in his 16-year career and

retired as the all-time winningest starting quarterback in NFL history with a career mark of 148-82-1 (.643). Elway was named Most Valuable Player of Super Bowl XXXIII, leading Denver to its second consecutive World Championship with a 34-19 defeat of the Atlanta Falcons, becoming the first

player in NFL history to close his career by earning Super Bowl MVP honors in his final game. His image was forged early in his career as he developed a reputation for leading the Broncos to victory against seemingly insurmountable odds. Elway directed the Broncos on an NFL-record 47 fourth-quarter or overtime, game-winning or game-saving drives in his legendary career. Elway was inducted into the Denver Broncos' Ring of Fame in 1999—the first inductee for whom the customary five-year waiting period was waived. The only other players to wear No. 7 in franchise history were quarterbacks Mickey Slaughter (1963-66) and Craig Morton (1977-82).



Frank Tripucka, who wore number 18 from 1960-63, was Denver's first guarterback and helped lay the foundation for the club's future success. One of the original Broncos, Tripucka played in the American Football League All-Star Game in 1962 and passed for 7.676 vards in his Denver career. His best statistical season

came in 1960 when he completed 248-of-478 passes (51.9%) for 3,038 yards with 24 touchdowns. Tripucka's career passing total still ranks sixth in franchise history, and his single-game record of 447 yards at Buffalo on Sept. 15, 1962, remained the franchise record until broken in 2000. He ranks sixth in completions (662) and fifth in attempts (1,277) as well as seventh in touchdown passes (51) in club history while also guiding Denver to its first .500 season with a 7-7 mark in 1962. Tripucka was inducted into the Broncos' Ring of Fame in 1986. Tripucka is the only player in Broncos history to wear No. 18.



Floyd Little, who wore number 44 from 1967-75 with the Denver Broncos as well as during his legendary college career at Syracuse, retired as the Broncos' alltime career leader in rushing vards (6.323) and total touchdowns (54). He held both marks until 1998 when they were eclipsed by Terrell Davis, and he was the club's

Starling in 1963.

all-time leader in career combined yardage (12,173) until he was passed by Rod Smith in 2006. Inducted into the Pro Football Hall of Fame in 2010, Little was All-AFL in 1969, played in two AFL All-Star Games (1968, '69) and was named to three Pro Bowls (1970-71, '73). When Little retired, he ranked seventh in NFL history in career rushing yards. He joined the Broncos in 1967 as the club's No. 1 draft choice, becoming the first No. 1 pick to sign with the team in its eight-year history. During his career, Little helped the Broncos to their first winning seasons in 1973 and '74 with back-to-back 7-5-2 and 7-6-1 marks, and he retired in 1975 with Denver just two years away from its first Super Bowl appearance. He was inducted into the club's Ring of Fame as part of its inaugural class in 1984. The only other players to wear No. 44 in fran-

chise history were defensive back Miller Farr in 1965 and halfback Bruce

BRONCOS IN THE PRO FOOTBALL HALL OF FAME



JOHN ELWAY QB INDUCTED: 2004

(John Elway's full bio appears on page 566 in the Broncos' Ring of Fame section)

Quarterback **John Elway** was the Broncos' first inductee into the Pro Football Hall of Fame to have spent his entire career with the club, playing a franchise-record 16 seasons (1983-1998). Elected on Jan. 31, 2004, and inducted on


Aug. 8, 2004, as a "first-ballot" Hall of Famer, Elway is arguably the best quarterback to have played the game.

A nine-time Pro Bowl choice with the second-most wins (148) among quarterbacks in NFL history, Elway capped his career with back-to-back Super Bowl wins and started in an NFL

quarterback-record five Super Bowl games. Elway, who ranks third in NFL history in career passing yards (51,475) and fifth in touchdown passes (300), holds an NFL-record 47 fourth-quarter or overtime game-winning or game-tying drives.



INDUCTED: 2008



GARY ZIMMERMAN T

(Gary Zimmerman's full bio appears on page 590 in the Broncos' Ring of Fame section)

Tackle **Gary Zimmerman** was the second Pro Football Hall of Fame inductee to have spent a primary portion of his career with the Denver Broncos. Elected on Feb. 2, 2008, and inducted on Aug. 2, 2008, Zimmerman played five seasons in Denver from 1993-97, helping the Broncos win Super Bowl XXXII during the 1997 campaign for the club's first-ever World Championship. One of a handful of players named to two NFL All-Decade Teams (1980s and '90s) and a seven-time Pro Bowl selection who started all 184 career games played, Zimmerman joined the Broncos in a trade from Minnesota on Aug. 24, 1993, after playing his first seven years with the Vikings.

Zimmerman started all 76 career games played with Denver and earned three Pro Bowl selections (1994-96) as a key component of offenses that led the NFL in total yards

twice (1996-97) and recorded three consecutive top-5 league rushing rankings (1995-97).



FLOYD LITTLE RB INDUCTED: 2010

(Floyd Little's full bio appears on page 583 in the Broncos' Ring of Fame section)


Running Back **Floyd Little**, elected to the Pro Football Hall of Fame on Feb. 6, 2010, and inducted on Aug. 7, 2010, spent all nine of his professional seasons with the Broncos from 1967-75 and ranked seventh on the NFL's all-time rushing list (6,323 yards) and eighth on its all-time combined yards list (12,173 yards) at the time of his retirement. Selected by Denver with the sixth overall pick in the 1967 draft from Syracuse University, Little was the first No. 1 draft choice to sign with the Broncos and made five All-Star appearances (3 Pro Bowls, 2 AFL All-Star) with the team.

A 1984 Broncos Ring of Fame inductee, Little led the Broncos in rushing for a clubrecord seven consecutive seasons from 1967-73, including 1971 when he captured the NFL's rushing crown with 1,133 yards. His eight years with at least 1,000 combined

yards tied for second in league history at the time of his retirement and currently rank second in Broncos annals.

OTHER PRO FOOTBALL HALL OF FAME MEMBERS WITH BRONCOS TIES

- CB Willie Brown (Inducted 1984): Played for the Broncos from 1963-66 and was named All-American Football League in 1964 before being traded to Oakland and playing 12 seasons with the Raiders.
- RB Tony Dorsett (Inducted 1994): Best known for his brilliant 11-year tenure with the Dallas Cowboys, he ended his playing career in Denver from 1988-89 and finished his career second on the all-time rushing list with 12,739 yards.
- Fred Gehrke (Hall of Fame Pioneer Award, 1972): Sixteen-year team employee and Broncos General Manager from 1977-80. As a Los Angeles Rams halfback in 1948, he painted golden rams' horns on his team's helmets and thus started the trend toward today's colorful, uniquely-decorated helmets worn by all NFL teams.
- Stan Jones (Inducted 1991): Honored for his 12-year playing career, he coached Denver's defensive line for 18 years (1967-71, '76-88).
- Doak Walker (Inducted 1986): Honored for his six-year playing career, he coached Denver's wide receivers in 1966.





DENVER BRONCOS RING OF FAME PROFILES

The Denver Broncos Ring of Fame was created in 1984 by team owner Pat Bowlen to honor former players and administrators who played significant roles in the franchise's history.

The Denver Broncos Ring of Fame roster grew to 22 in 2009 when tight end **Shannon Sharpe** (1990-99, 2002-03) joined the Ring's distinguished membership. Before Sharpe's induction, the most recent additions came in 2007 when running back **Terrell Davis** (1995-2002) was inducted, in 2003 when safety **Steve Atwater** (1989-98) was honored and in 2003 when tackle **Gary Zimmerman** (1993-97) was enshrined.

In 2001, linebacker **Karl Mecklenburg** (1983-94) and safety **Dennis Smith** (1981-94) were named Broncos Ring of Famers. Quarterback **John Elway** (1983-98) was inducted into the Ring of Fame in 1999 in a ceremony held at half-time of the Broncos' season-opening *Monday Night Football* game vs. Miami on Sept. 13, 1999. As testament to the legend he established during his 16-year career, Elway is the only inductee for whom the customary five-year waiting period was waived.

Elway's induction was the first since 1993 when cornerback **Louis Wright** (1975-86) joined the Ring of Fame, a year after linebacker **Tom Jackson** (1973-86) entered the Ring in 1992.

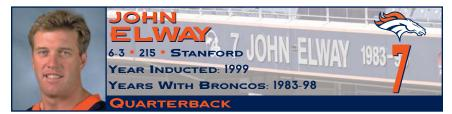
Linebacker Randy Gradishar (1974-83) was the only 1989 inductee, following the 1988 inductions of quarterback Craig Morton (1977-82), wide receiver Haven Moses (1972-81) and kicker Jim Turner (1971-79).

Former defensive back **Bill Thompson** (1969-81) was honored in 1987, and three players joined the elite group in 1986: quarterbacks **Frank Tripucka** (1960-63) and **Charley Johnson** (1972-75), and defensive end **Paul Smith** (1968-78).

In 1985, former owner **Gerald H. Phipps** became the first non-player to have his name placed on the Ring.

The Ring of Fame was established in 1984 with an inaugural class of four members: running back **Floyd Little** (1967-75), defensive end **Rich Jackson** (1967-72), wide receiver **Lionel Taylor** (1960-66) and safety **Austin "Goose" Ronsoulin** (1960-66)

The Ring of Fame is displayed on the Level 5 façade of INVESCO Field at Mile High. The following are biographical sketches of each of the 22 Ring of Fame members. The profiles begin below with Elway's and continue in alphabetical order with Atwater's on page 579.



CAREER—REGULAR SEASON: John Elway, whose No. 7 jersey was retired on Sept. 13, 1999, in a ceremony at halftime of the Broncos' season opener vs. Miami, capped his brilliant career in 1998 by winning Most Valuable Player honors in Super Bowl XXXIII, leading the Denver Broncos to their second consecutive World Championship. Following his playing career, Elway was inducted into the Pro Football Hall of Fame on Aug. 8, 2004, in a ceremony held at Fawcett Stadium in Canton, Ohio. He wrapped up his stellar career by posting the highest quarterback rating of his career (93.0) in his final campaign. At the close of the 1998 season, Elway ranked second among active NFL players for number of appearances with one team (234) and retired having played in and started more games (231) in more seasons (16) than any player in Denver Broncos history. Elway, who retired as the NFLs all-time winningest starting quarterback (148-82-15.643) and currently trails only Brett Favre in career victories, was voted to a franchise-record nine Pro Bowl appearances (1986 season, '87, '89, '91, '93, '94, '96, '97 and



'98)—tied for the most ever by a guarterback (Favre, Dan Marino, Warren Moon)—and as a starter six times ('87, '89, '93, '96, '97 and '98). He was the NFL's Most Valuable Player in 1987 and AFC Player of the Year in 1993, and he was named AFC Offensive Player of the Week 15 times and AFC Offensive Player of the Month twice. Elway was named the Edge NFL Man of the Year for 1992 and was inducted into the Colorado Sports Hall of Fame in 1999 while also being named to the NFL's All-Decade team for the 1990s (first team). He ranks third behind Favre and Marino in most major NFL career passing categories, including passing yards (51,475), attempts (7,250) and total offense (54,882). He also figures fourth in NFL history in completions with 4.123, fifth in total touchdowns with 334 (300 passing/33 rushing/1 receiving), fifth in passing touchdowns with 300, second among NFL guarterbacks in career rushing attempts (774) and sixth at his position in rushing yards (3,407). Elway is the only player in NFL history to pass for more than 3,000 yards and rush for more than 200 yards in the same season for seven consecutive years (1985-91). He generated 4,771 of the 5,806 points (82.2%) scored by the Broncos during his 16-year tenure with the club. Elway ranks No. 1 in NFL history in fourth-quarter, game-winning or game-saving drives with 47 (46-0-1 record) and had 36 career 300-yard passing games in the regular season, third among active quarterbacks at the time of his retirement (Marino, Moon). He also caught three passes in regular-season play for 61 yards, including a touchdown of 23 yards from Steve Sewell in 1986. In 1997, Elway broke his franchise record for consecutive passes without an interception with the streak reaching 189 attempts. For his career, Elway had 19 games in which he completed 70 percent or more of his passes (min. 20 att.) and fashioned a 17-2 record in those games. He started 2,595 drives as a pro and was replaced just 10 times due to injury (.039%).

CAREER—POSTSEASON: Elway played in a franchise-record 22 postseason games (including five Super Bowls) with 21 starts and produced a 14-7 record (9-2 at home, 3-2 on the road and 2-3 at neutral sites). He is the only quarter-back ever to start in five Super Bowls and has the NFL's all-time best record as a starting quarterback in Conference Championship Games at 5-1. The other quarterbacks with four Super Bowl starts are Tom Brady, Jim Kelly, Joe Montana, Terry Bradshaw and Roger Staubach. Elway owns or shares 18 Broncos postseason records, including most passing yards, most touchdown passes and most total offense (combined rushing and passing yards). He completed 355-of-651 passes (54.5%) for 4,964 yards with 27 touchdowns and 21 interceptions. He also rushed 94 times for 461 yards (4.9 avg.) with six touchdowns and caught one pass for 23 yards in postseason play. Elway ranks third in NFL postseason history in passing yardage (trailing only Montana-5,772 and Brett Favre-5,311), fourth in pass attempts (Montana-734, Favre-721, Marino-687), fifth in completions (Montana-460, Favre-438, Marino-385, Brady-372) and fifth in passing touchdowns (Montana-45, Favre-39, Marino-32, Bradshaw-30). In Super Bowl play, Elway ranks second in pass attempts (152), fifth in completions (76), third in passing yards (1,128) and tied for second in rushing touchdowns (4) with Franco Harris and Thurman Thomas (Emmitt Smith has 5). Six of Elway's NFL-record 47 fourth-quarter, game-winning or game-saving drives came in the postseason.

1998: Elway was selected to his ninth Pro Bowl (tying Dan Marino and Warren Moon for most by a QB)—his sixth as a starter and his third consecutive selection—while being inducted in the Colorado Sports Hall of Fame with the Class of 1999 after a season in which he played in 13 of the 16 games (12 starts) and showed that he still ranked among the NFL's most dangerous signal-callers. He finished the year completing 210-of-356 passes (59.0%) for 2,806 yards and 22 touchdowns with 10 interceptions. He was sacked 18 times (-135), and his longest completion was a 58-yard toss to Rod Smith in Week 14 (vs. Kansas City, 12/6). Elway also rushed 37 times for 94 yards (2.5) with a long of 16 (at Miami, 12/21) and one touchdown (vs. Dal., 9/13), and caught a 14-yard pass from Smith (vs. Oak., 11/22). Elway ranked second in the AFC (5th NFL) in passer rating (93.0) and first in average gain per attempt (7.88; 4th NFL) while also figuring third in completion percentage (11th NFL), fourth in touchdown passes (9th NFL) and sixth (12th NFL) in passing yards. He was named AFC Offensive Player of the Week and Miller Lite NFL Player of the Week for his 400-yard passing performance Dec. 6 vs. Kansas City, marking the 15th time in his career he has earned the AFC honor chosen by the NFL. Elway started all three playoff games and completed 45 of 86 passes (52.3%) for 691 yards and three touchdowns with one interception and a long of 80 yards (TD), and he was awarded the Pete Rozelle Trophy as Most Valuable Player of Super Bowl XXXIII as the only player ever to win such honors in his final game. Elway's performance, which lifted Denver to its second consecutive title, was his best performance in a league-record five Super Bowl starts. Setting a record by being the oldest quarterback to start a Super Bowl (38 years, 7 mos.), Elway completed 18 of 29 passes (.621) for 336 yards—the fourth-highest total in Super Bowl history (third at the time) and a touchdown with one interception against the Falcons en route to becoming the first No. 7 in the championship game's history—and the oldest player—to be named MVP. Elway cemented the honor by rushing for a 3-yard touchdown in the 4th guarter to give Denver a 31-6 lead, making Elway the oldest player in Super Bowl history to score a touchdown, adding a year onto the record he set with his rushing touchdown in Super Bowl XXXII. Elway's passing touchdown was perhaps the play of the game, however, as he found Rod Smith deep down the middle of the field in the 2nd guarter for an 80-yard scoring play to put Denver on top 17-3. It tied for the second-longest play from scrimmage in Super Bowl history and was the longest by a Bronco in a Super Bowl.

1997: Elway enjoyed yet another stellar season, quarterbacking the Broncos to the first World Championship in franchise history with a 31-24 win over Green Bay in Super Bowl XXXII. He was voted to his eighth Pro Bowl (fifth as a starter) and was named to the All-AFC team by Pro Football Weekly and Football News while adding second-team All-Pro honors from College and Pro Football Newsweekly. Elway was also the recipient of the NFL Players Association's Mackey Award as the top guarterback in the AFC. For the year, he completed 280-of-502 pass attempts (55.8%) for 3,635 yards and 27 touchdowns with 11 interceptions. The 27 passing touchdowns set a new franchise record, and his 28 total touchdowns (one rushing) were the second-most of his career (30 in 1996). Elway also had 50 carries for 218 rushing yards (4.4 avg.) on the season, posted a guarterback rating of 87.5 (4th-best in the AFC, 7th in the NFL) and was 10th in the AFC in completion percentage. His third-down passer rating of 87.7 ranked third in the AFC (5th NFL) as did his 27 touchdown passes (4th NFL). Elway helped Denver lead the NFL in total offense (second consecutive season) and in scoring offense for the 1997 season. He was named AFC Offensive Player of the Week for Week 10 (Nov. 2) when he moved into second place all-time in passing yardage and eclipsed 50,000 yards in total offense for his career in a win over Seattle. Elway would later be named AFC Offensive Player of the Month for November (92-149, 61.7%, 1,231 yards, 8 TDs, 0 INT) as the Broncos went 4-1, marking his second such award ever (October 1996). Elway started all four postseason games and led the Denver offense on its four-game run to the World Championship, completing 56-of-96 passes (58.3%) for 726 yards and three touchdowns with two interceptions. He was sacked six times (-44) and carried the ball nine times for 25 yards (2.8 avg.) with a long of 10 yards and one touchdown.

1996: Elway put together one of the finest seasons of his phenomenal 14-year career, being voted to his seventh Pro Bowl (third as a starter); named second-team All-Pro by AP, College & Pro Football Newsweekly and Football Digest and first-team All-AFC by UPI, Pro Football Weekly and Football News; voted second in the AP NFL Most Valuable Player balloting; voted AFC Player of the Year by the Touchdown Club of Columbus; voted AFC Offensive Player of the Year by the Kansas City 101 Club; named Mackey Award winner for highest quarterback rating in the AFC and AFC MVP by the NFL Players Association. He started 15 of the 16 regular season games and completed 287-of-466 pass attempts (61.6%) for 3,328 yards and 26 touchdowns with 14 interceptions, and he also rushed 50 times for 249 yards (5.0 avg.) with a long of 22 and four touchdowns. His 26 touchdowns tied a career high and franchise record set in 1995. Elway led the AFC in quarterback rating (89.2; 4th NFL), was second in completion percentage (61.6; 5th NFL), third in touchdown passes (26; 4th NFL) and fifth in passing yardage (3,328; 7th NFL), completions (287; 8th

NFL) and attempts (466; 9th NFL). His start at Seattle (9/8) marked the 192nd game he played in his career, most by any player in Broncos franchise history, surpassing Tom Jackson, who played in 191 games from 1973-86. In Denver's AFC Divisional Playoff loss to Jacksonville (1/4/97), Elway started and completed 25-of-38 passes for 226 yards and two touchdowns with a long of 18. He also rushed five times for 30 yards with a long of 19.

1995: Elway started all 16 games, completing 316-of-542 passes (58.3%) for 3,970 yards, a then-career-best 26 touchdowns and 14 interceptions. He threw for more than 300 yards on five occasions, also a career best. It was the 10th time in his 13-year NFL career that he had topped the 3,000-yard mark, joining him with Dan Marino (11) as the only quarterbacks in NFL history to accomplish that feat 10 or more times. He also rushed 40 times for 179 yards (4.5) and one touchdown with a long of 15. He led the AFC (tied for 5th NFL) in passing yards, finished third (8th NFL) in completions and was third (8th NFL) in pass attempts. Meanwhile, his fourth-quarter passer rating of 95.2 ranked third in the AFC and fifth in the NFL.

1994: Elway earned his sixth AFC Pro Bowl berth though he missed two of the final three games (at Los Angeles and vs. New Orleans) due to a strained left knee. He finished the season second in the AFC and fourth in the NFL in passer rating with an 85.7 mark and third in the AFC in passing yards (3,490), attempts (494) and completions (307) along with posting a 2.0 interception percentage. His 62.1 completion percentage was second in the AFC and sixth overall. Elway went over the 3,000-yard passing mark for the ninth time in his career, second only to Dan Marino's 10 times, and went over the 40,000-yard career total offense mark. He rushed for 235 yards (second on the team and his ninth 200-yard season), giving him a season total offense figure of 3,725 in the 14 games he played.

1993: Elway was named AFC Most Valuable Player (NFL Players Association), AFC Offensive Player of the Year (UPI, and the Kansas City 101 Club) and AFC Player of the Year (Football News) in 1993. Elway performed at an MVP-pace all year, earning All-AFC (UPI, Football News) and second-team All-NFL (AP, College and Pro Football Newsweekly, and Football Digest), and he was the starting quarterback in the 1994 Pro Bowl (fifth Pro Bowl berth) after a regular season that saw him lead the AFC in all six major quarterback stats categories. Elway's 1993 stats and rankings included a 92.8 rating (first in the AFC, third in the NFL), 55 tattempts (first in the NFL), 348 completions (first in the NFL), a 63.2 completion percentage (first in the AFC and third in the NFL), 25 touchdown passes (first in the AFC and second in the NFL) and 4,030 yards (first in the AFC. Elway's 1.8 interception avoidance percentage was fourth in the AFC but stood as the best in Denver history for any quarterback with more than 75 single-season attempts. He also set Denver records for total yards (4,183), completions (348), passing yards (4,030), touchdown passes (25) and completion percentage (that 63.2 mark tied the figure set by Norris Weese in 1978). The 1993 season was Elway's first 4,000-yard campaign and his eighth 3,000-yard season. He also rushed for 153 yards. Elway was named the AFC Offensive Player of the Week twice and was named by his teammates as Denver's offensive MVP.

1992: Elway completed 174-of-316 passes for 2,242 yards with 10 touchdowns and 17 interceptions. He gained 94 yards and scored twice on 34 rushing attempts. He missed games 11 through 14 because of a bruised tendon in his right shoulder suffered while running for a first down against the Giants (11/15). Elway earned two AFC Offensive Player of the Week honors for the year.

1991: Elway completed 242-of-351 passes for 3,253 yards, a total that ranked sixth in the AFC and ninth in the NFL, as he was voted to his fourth career Pro Bowl berth. He threw 12 touchdown passes and tied a career best with just 12 interceptions. He had 36 pass completions of 20+ yards, nine of 40+, five of 50+, and four of 60+. Elway was third on the team with 258 yards rushing, and his six touchdowns led the team and set a new career single-season high. He was bothered throughout the second half of the season by a shoulder problem that was corrected by arthroscopic surgery in the 1992 offseason. Elway started both of Denver's playoff contests, completing 30-of-54 passes (55.6%) for 378 yards with one touchdown and two interceptions. He also rushed 10 times for 49 yards (4.9 avg.). Elway completed 11-of-21 passes for 121 yards with one interception before leaving the AFC Championship Game in the fourth quarter with a thigh injury.

1990: Elway completed 294-of-502 passes (a 58.6 completion percentage that stood as the highest over the first 10 years of his career) for 3,526 yards, 15 touchdowns, and 14 interceptions. He gained 258 yards on 50 rushing attempts and scored three touchdowns on the ground.

1989: Elway led Denver to its third AFC Championship in four years and earned his third career Pro Bowl invitation. He completed 223-of-416 passes for 3,051 yards with 18 touchdowns and 18 interceptions, and he rushed for 244 yards on 48 carries, scoring three times. Elway started all three Denver playoff games, including Super Bowl XXIV vs. San Francisco, and completed 42-of-82 passes (51.2%) for 732 yards with four touchdowns and three interceptions while also rushing for 91 yards on 16 carries (5.7 avg.) with a long of 32 yards and one touchdown.

1988: Elway threw for 3,309 yards and rushed for 234 yards despite being bothered for most of the season by several nagging injuries. He was voted by teammates as Denver's most valuable offensive player for the fourth consecutive year, sharing the award with running back Sammy Winder, following a campaign in which he completed 274-of-496 passes while throwing 17 touchdowns and 19 interceptions to earn his second consecutive Pro Bowl invitation.

1987: Elway was named the NFL's Most Valuable Player (AP) and the AFC's starting quarterback in the Pro Bowl after turning in a tremendous season in 1987, a year in which he became the first AFC signal-caller since Terry Bradshaw (1978-79) to lead his team to consecutive conference crowns. Elway was named All-NFL (*The Sporting News*, NEA, AP-second team) and All-AFC (UPI, *Pro Football Weekly, The Football News*) in addition to being tabbed as the AFC MVP (NFLPA), AFC Player of the Year (*The Football News*), AFC Offensive Player of the Year (UPI, Kansas City 101 Club) and Colorado Pro Athlete of the Year (Colorado Sports Hall of Fame) as well as earning his second Pro Bowl invitation. He was voted the Broncos' offensive MVP for a regular season performance in which he completed 224-

568

of-410 passes for 3,198 yards, an average of 267 yards per game, with 19 touchdown passes. He led all AFC quarterbacks in rushing for the fourth consecutive season and was second on the team with a career-high 304 yards, scoring four times. Elway started all three of Denver's playoff contests, including Super Bowl XXII vs. Washington, and completed 42-of-89 passes (47.2%) for 797 yards and six touchdowns with five interceptions while also rushing 18 times for 76 yards (4.2) with a long of 21 and one touchdown. His 56-yard scoring strike to Ricky Nattiel on Denver's first play from scrimmage provided the earliest touchdown in Super Bowl history (elapsed time of 1:57).

1986: Elway led the Broncos to their first AFC Championship in nine seasons while earning his first Pro Bowl berth. He was honored with the Seattle Gold Helmet Award (Professional Football Player of the Year) and received the King of the Hill award from the Colorado Sports Hall of Fame in addition to being named honorable mention All-NFL (AP) and All-AFC (UPI-second team). Along with his 18 touchdown passes that year, Elway also scored on an 11-yard run and a 23-yard pass reception from Steve Sewell that was the longest touchdown catch by a full-time starting quarterback in NFL history. For the year, he completed 280-of-504 passes (55.6%) for 3,485 yards with 19 touchdowns and 13 interceptions while also rushing 52 times for 257 yards (4.9 avg.) with a long of 24 yards and one touchdown. In the postseason, he added 805 more yards on 57-of-107 passing (53.3%) with three touchdowns and four interceptions while rushing 15 times for 101 yards (6.7 avg.) with a long of 34 yards and two touchdowns. Elway directed one of the greatest drives in NFL postseason history in pacing Denver to a 23-20 overtime win over Cleveland for the AFC title. Against the Browns, he completed 22-of-38 passes for 244 yards and one touchdown, which came on a 5-yard strike to Mark Jackson that capped a 15-play, 98-yard drive that tied the game at the end of regulation. In overtime, Elway drove the team 60 yards in nine plays to set up the winning field goal.

1985: Elway took some spectacular steps forward in 1985 as he re-wrote the Denver record book. Elway set Broncos single-season records for attempts (605, which led the NFL and fell just four passes short of the NFL record of 609 held by Dan Fouts), completions (327, second in the NFL), passing yards (3,891, second in the NFL), total rushing and passing plays (656, first in the NFL) and total offense (4,414, also first in the league).

1984: Elway led the Broncos to a 12-2 record in his 14 regular-season starts in 1984. He completed 214-of-380 passes for 2,598 yards with 18 touchdowns and 15 interceptions. Not only was his passing a factor in his leadership of the offense, but he finished third on the team in rushing with 237 yards.

1983: Elway started 10 games as a rookie, opening the first five contests before being replaced by Steve DeBerg and adding five more starts after DeBerg was injured. While Elway did not have impressive stats as a rookie, finishing 14th among AFC players in passing yards, he carried a tremendous emotional burden having come to the NFL as the most publicized college prospect since Joe Namath in 1965. Elway was the first player chosen in the 1983 draft and joined the Broncos in a trade with Baltimore on May 2. The Broncos, in return, gave the Colts quarterback Mark Herrmann, the rights to offensive lineman Chris Hinton and a first-round pick in the 1984 Draft (G Ron Solt). Elway also was chosen by the Oakland Invaders in the 1983 USFL territorial draft. Elway finished the year completing 123-of-259 passes for 1,663 yards with seven touchdowns and 14 interceptions in 11 games (10 starts).

COLLEGE: Elway concluded his college career at Stanford University with five major NCAA Division I-A records and nine major Pacific-10 Conference marks. He completed 62.1 percent of his career passes (774-of-1,243, both NCAA highs) for 9,349 yards with 77 touchdowns while setting an NCAA record for the lowest percentage of passes intercepted in a career (3.13 percent). As a senior, Elway was a consensus All-American and finished second in Heisman Trophy balloting while setting virtually every Pac-10 and Stanford career record for total offense and passing. A two-sport star, he played baseball for the New York Yankees' Oneonta (N.Y.) single-A farm club in 1982, hitting for a .318 average and posting a team-high 25 RBI in 42 games. Elway, who batted left-handed and threw right-handed, was the Yankees' first selection in the 1981 summer draft (June 8). He hit .349 with nine homers and 50 RBI in 49 games in his final college baseball season as a sophomore. Elway earned a bachelor's degree in economics from Stanford.

PERSONAL: Elway officially announced his retirement from the Denver Broncos on May 2, 1999, in a press conference at the Inverness Hotel and Golf Club in suburban Denver. He has worked as President and Chief Executive Officer of the Colorado Crush of the Arena Football League, a franchise that he co-owned with Pat Bowlen and Stan Kroenke. The team was formed in June 2002 and began play in 2003. On June 12, 2005, the Crush defeated the Georgia Force 51-48 to capture ArenaBowl XIX. In addition to the considerable time he has spent on the football field and with his various business endeavors, John has poured a great deal of energy into The Elway Foundation—an organization that contributes funds and resources to the prevention and treatment of child abuse. He owned and operated seven automobile franchises in the Denver area until selling them in late 1997 and was associated with 17 John Elway AutoNation dealerships in the Denver area. A native of Port Angeles, Wash., Elway was the most highly recruited prep athlete in the nation in 1979 and was listed on Parade, Scholastic Coach, Football News and National Coaches Association All-America teams. He had an unparalleled football and baseball career at Granada Hills High School, where he completed 129-of-200 passes for 1,837 yards with 19 touchdowns as a senior while leading the baseball team to the Los Angeles City championship with a .491 batting average and a 4-2 pitching record. He completed 60 percent of his high school passes for 5.711 yards and 49 touchdowns. The football field at Granada Hills High School was re-named in Elway's honor in a ceremony on June 5, 1998. The Kansas City Royals selected him in the 18th round of the 1979 summer draft (June 5) although he already had signed a national letter of intent with Stanford, John's late father, Jack, coached his son in the East-West Shrine contest in which John earned Offensive MVP laurels. Jack, who passed away in 2001, retired from the Broncos in 2000 after seven years with the club, the last five as the Director of Pro Scouting. John has four children: daughters Jessica Gwen (24), Jordan Marie (23) and Juliana (19), and a son, Jack (20),

ELWAY'S SINGLE-GAME HIGHS

(Postseason in Parentheses)

Pass attempts — 59 at Green Bay, 10/10/93 (47 at L.A. Raiders, 1/9/94). Pass completions — 36 vs. San Diego, 9/4/94 (29 at L.A. Raiders, 1/9/94). Yards passing — 432 at Seattle, 12/20/85 (385 vs. Cleveland, 1/14/90). Completion percentage — .916 (11 of 12) at L.A. Raiders (.667 vs. Jacksonville [16 of 24], 12/27/97 and at Seattle [10 of 15], 12/24/83). Touchdown passes — 5 vs. Minnesota, 11/18/84 (3 at L.A. Raiders, 1/9/94, vs. Cleveland, 1/14/90 and vs. Cleveland, 1/17/88), Interceptions — 5 vs. Kansas City 12/14/85 (3 vs. Washington, 1/31/88). Longest pass completion — 80t to Marshall vs. N.Y. Jets, 11/8/92 (80t to R. Smith vs. Atlanta, 1/31/99 and to M. Jackson vs. Cleveland, 1/17/88). Rushing attempts — 11 vs. Kansas City, 12/18/87 (11 vs. Cleveland, 1/17/88). Rushing yards — 70 at Oakland, 11/4/96 (56 at Cleveland, 1/11/86). Rushing touchdowns — 2 vs. Detroit, 11/1/87 and Cincinnati, 9/1/91 (1, six times). Longest run — 31 at Buffalo, 9/18/89 (34 at Cleveland, 1/11/87). Combined rushing and passing vards — 432 (0 rush, 432 pass) at Seattle, 12/20/85 (424 [39 rush, 385 pass] vs. Cleveland, 1/14/90).

JOHN ELWAY'S 300-YARD PASSING GAMES (40; INCLUDES 4 POSTSEASON)

(Denver victories actoricked)

(Denver victories asterisked)													
Opponent (Date)	Att.	Comp.	Yds.	Pct.	TD	INT	S/Yds.	Att.	Yds.	Avg.	LG	TD	Notes
vs Baltimore* (12/11/83)	44	23	345	.523	3	0	5/38	2	23	7.7	14	0	
vs New England* (11/4/84)	40	26	315	.650	3	1	3/24	4	3	0.8	4	0	
vs New Orleans* (9/15/85)	43	28	353	.651	4	1	3/26	3	2	0.7	4	0	
vs Kansas City* (12/14/85)	37	22	301	.595	1	5	0/0	6	4	0.7	3	0	
at Seattle* (12/20/85)	42	24	432	.571	1	0	5/47	0	0	0.0	0	0	
vs Seattle* (10/26/86)	32	18	321	.563	1	1	0/0	7	-6	-0.9	7	0	
at NY Giants (11/26/86)	47	29	336	.617	0	2	2/11	8	51	6.4	13	0	
vs NY Giants (1/25/87)	37	22	304	.595	1	1	3/26	6	27	4.5	10	1	Super Bowl XXI
vs Seattle* (9/13/87)	32	22	338	.688	4	1	0/0	4	16	4.0	7	0	
vs Chicago* (11/16/87)	40	21	341	.525	3	2	0/0	5	35	7.0	19	0	
at San Diego* (11/29/87)	32	21	347	.656	3	1	0/0	6	40	6.7	29	0	
at Seattle (12/13/87)	42	21	335	.500	1	2	4/20	3	12	4.0	5	0	
at LA Raiders (12/4/88)	49	29	324	.592	2	3	3/27	2	13	6.5	7	0	
at Seattle* (10/22/89)	35	18	344	.514	2	0	4/28	3	3	1.0	3	0	
vs. Cleveland* (1/14/90)	36	20	385	.556	3	0	1/8	5	39	7.8	25	0	AFC Championship
at Indianapolis* (10/21/90)	30	21	317	.700	2	0	3/24	3	3	1.0	5	0	
at Kansas City (12/9/90)	36	24	328	.667	2	1	5/28	1	12	12.0	12	0	
at Houston (10/6/91)	42	24	301	.571	2	1	5/54	1	10	10.0	10	0	
vs. Kansas City* (10/4/92)	38	23	311	.605	2	0	5/32	4	8	2.0	6	0	
at Kansas City (9/20/93)	45	28	300	.622	1	1	0/0	1	0	0.0	0	0	
at Green Bay (10/10/93)	59	33	367	.559	1	1	4/34	5	27	5.4	11	0	
at LA Raiders (1/2/94)	36	25	361	.694	3	0	0/0	2	21	10.5	18	0	
at LA Raiders (1/9/94)	47	29	302	.617	3	1	1/5	5	23	4.6	6	0	AFC Wild Card
vs. San Diego (9/4/94)	46	36	371	.783	3	2	4/30	1	1	1.0	1	0	
at N.Y. Jets (9/11/94)	42	29	319	.690	1	1	1/3	1	2	2.0	2	0	
vs. Cleveland* (10/30/94)	41	30	349	.732	2	0	1/6	2	14	7.0	12	0	
vs. Atlanta* (11/20/94)	42	27	382	.643	2	1	5/46	6	17	2.8	11	1	
vs. Buffalo* (9/3/95)	41	22	317	.537	0	1	2/18	4	29	7.3	15	0	
vs. Washington* (9/17/95)	47	30	327	.638	2	0	1/9	6	22	3.7	11	0	
vs. Oakland* (10/16/95)	46	23	324	.500	2	0	2/20	3	29	9.7	14	0	
at Houston (11/26/95)	41	27	332	.659	2	2	0/0	0	0	0.0	0	0	
at Oakland* (12/24/95)	41	24	320	.585	2	1	2/13	4	10	2.5	4	0	
at Cincinnati* (9/29/96)	37	23	335	.626	2	1	5/47	2	-1	-0.5	-1	0	
vs. San Diego* (10/6/96)	41	32	323	.780	4	1	1/11	8	37	4.6	14	0	
vs. Baltimore* (10/20/96)	39	25	326	.641	3	1	0/0	2	1	5.5	9t	1	
at Minnesota* (11/24/96)	36	27	334	.750	2	1	3/25	2	8	4.0	8	0	
at Oakland (10/19/97)	46	26	309	.565	1	0	3/15	5	48	9.6	16	0	
vs. Kansas City* (12/6/98)	32	22	400	.688	2	1	2/17	4	5	1.3	8	0	
vs. Seattle* (12/27/98)	36	26	338	.722	4	0	2/22	4	8	2.0	11	0	
vs. Atlanta* (1/31/99)	29	18	336	.621	1	1	0/0	3	2	0.7	3t	1	Super Bowl XXXIII

DID YOU KNOW?

Wide receiver Jerry Rice concluded his record-setting 20-year NFL career as a member of the Denver Broncos after competing with the team in the 2005 preseason.

A 13-time Pro Bowl selection and 11-time Associated Press All-Pro, Rice agreed to terms with the Broncos on Wednesday, May 25, 2005. He played in all four of the Broncos' preseason games, starting twice, and caught four passes for 24 yards while wearing jersey No. 19.

Vear Club G S Att Comp. PASSING						1								
Year Club G S Att. Comp. Pct. Yds. TD % Int. % LG Sack Yds. Rtg. 1983 Denver 15 14 380 214 56.3 2,598 18 4.7 15 3.9 73 24 158 76.8 1985 Denver 16 16 605 327 54.0 3,891 22 3.6 23 3.8 651 38 307 70.0 1986 Denver 16 16 605 327 54.0 3,891 22 3.6 23 3.8 661 38 307 70.0 1987 Denver 15 15 496 274 55.2 3,398 19 4.6 12 2.9 72 20 138 83 79.7 14 19 3.8 86 30 237 71.3 1999 16 13 3.1 3.2		E	LWAY	's R	EGUI	AR S	EAS	ON	RE	ECO	RD			
1983 Denver 11 10 259 123 47.5 1.663 7 2.7 14 5.4 49t 28 218 54.9 1984 Denver 15 14 380 214 56.3 2.598 18 4.7 15 3.9 73 24 158 76.8 1985 Denver 16 16 605 327 54.0 3.891 22 3.6 23 3.8 65t 38 307 70.0 1986 Denver 12 12 410 224 54.6 3.198 19 3.8 13 2.6 53 32 233 79.0 1987 Denver 12 12 410 224 54.6 3.198 19 4.6 12 2.9 72t 20 138 83.4 1988 Denver 15 15 496 274 55.2 3.309 17 3.4 19 3.8 86 30 237 71.3 1989 Denver 15 15 416 223 53.6 3.051 18 4.3 18 4.3 69 35 298 73.7 1990 Denver 16 16 502 294 58.6 3.526 15 3.0 14 2.9 66 43 311 78.5 1991 Denver 16 16 451 242 53.7 3.253 13 2.9 12 2.7 71 45 305 68.3 1992 Denver 12 12 316 174 55.1 2.242 10 3.2 17 5.4 80t 36 272 65.7 1993 Denver 16 16 551 348 63.2 4.030 25 4.5 10 1.8 63 39 293 92.8 1994 Denver 16 16 542 316 58.3 3.970 26 4.8 14 2.6 62t 22 180 86.3 1995 Denver 16 16 542 316 58.3 3.970 26 4.8 14 2.6 62t 22 180 86.3 1995 Denver 16 16 542 316 58.3 3.970 26 4.8 14 2.6 62t 22 180 86.3 1998 Denver 16 16 542 316 58.3 3.970 26 4.8 14 2.6 62t 22 180 86.3 1998 Denver 16 16 542 316 59.0 2.806 22 6.2 10 2.8 58 18 135 93.0 1998 Denver 16 16 502 280 55.8 3.635 27 5.4 11 2.2 78 34 203 87.5 1998 Denver 16 16 502 280 55.8 3.635 27 5.4 11 2.2 78 34 203 87.5 1998 Denver 16 16 502 280 55.8 3.635 27 5.4 11 2.2 78 34 203 87.5 1998 Denver 50 235 5.1 22 0 0 0 0 0 0 0 0														
RUSHING Year Club Att. Yds. Avg. LG TD TD TDr TDp TDrt 2pt. Pts. 1983 Denver 28 146 5.2 23 1 1 1 0 0 — 6 1984 Denver 56 237 4.2 21 1 1 0 0 — 6 1985 Denver 51 253 5.1 22 0 0 0 0 0 — 0 1986 Denver 52 257 4.9 24 1 2 1 1 0 — 0 1987 Denver 66 304 4.6 29 4 4 4 0 0 — 24 1988 Denver 54 234 4.3 26 1 1 1 0 0 — 6 1889 <td>1983 Denver 1984 Denver 1985 Denver 1986 Denver 1987 Denver 1988 Denver 1989 Denver 1990 Denver 1991 Denver 1992 Denver 1993 Denver 1994 Denver 1995 Denver 1996 Denver 1997 Denver</td> <td>11 10 15 14 16 16 16 16 12 12 15 15 16 16 16 16 12 12 16 16 17 15 18 15 18 15 18 15 18 15 18 15 18 15 18 15 18 16 18 br/>16 16 16 16 16 16 16 16 16 16 16 1</td> <td>259 380 605 605 6410 6416 6416 6550 6550 6551 6551 6551 6551 6551 65</td> <td>123 214 327 280 224 274 223 294 242 174 348 307 316 287 280 210</td> <td>47.5 56.3 54.0 55.6 54.6 55.2 53.6 53.7 55.1 63.2 62.1 58.3 61.6 55.8</td> <td>1,663 2,598 3,891 3,485 3,198 3,309 3,051 3,526 3,253 2,242 4,030 3,490 3,970 3,328 3,635 2,806</td> <td>7 18 22 19 19 17 18 15 13 10 25 16 26 27 22</td> <td>2.7 4.7 3.6 3.8 4.6 3.4 4.3 3.0 2.9 3.2 4.5 3.2 4.8 5.6 5.4 6.2</td> <td>14 15 23 13 12 19 18 14 12 17 10 10 14 14 11</td> <td>5.4 3.9 3.8 2.6 2.9 3.8 4.3 2.9 2.7 5.4 1.8 2.0 2.6 3.0 2.2 2.8</td> <td>49t 73 65t 53 72t 86 69 66 71 80t 63 63 62t 51 78 58</td> <td>28 24 38 32 20 30 35 43 45 36 39 46 22 26 34</td> <td>218 158 307 233 138 237 298 311 305 272 293 303 180 194 203 135</td> <td>54.9 76.8 70.0 79.0 83.4 71.3 73.7 78.5 68.3 65.7 92.8 85.7 86.3 89.2 87.5 93.0</td>	1983 Denver 1984 Denver 1985 Denver 1986 Denver 1987 Denver 1988 Denver 1989 Denver 1990 Denver 1991 Denver 1992 Denver 1993 Denver 1994 Denver 1995 Denver 1996 Denver 1997 Denver	11 10 15 14 16 16 16 16 12 12 15 15 16 16 16 16 12 12 16 16 17 15 18 15 18 15 18 15 18 15 18 15 18 15 18 15 18 16 18 br>16 16 16 16 16 16 16 16 16 16 16 1	259 380 605 605 6410 6416 6416 6550 6550 6551 6551 6551 6551 6551 65	123 214 327 280 224 274 223 294 242 174 348 307 316 287 280 210	47.5 56.3 54.0 55.6 54.6 55.2 53.6 53.7 55.1 63.2 62.1 58.3 61.6 55.8	1,663 2,598 3,891 3,485 3,198 3,309 3,051 3,526 3,253 2,242 4,030 3,490 3,970 3,328 3,635 2,806	7 18 22 19 19 17 18 15 13 10 25 16 26 27 22	2.7 4.7 3.6 3.8 4.6 3.4 4.3 3.0 2.9 3.2 4.5 3.2 4.8 5.6 5.4 6.2	14 15 23 13 12 19 18 14 12 17 10 10 14 14 11	5.4 3.9 3.8 2.6 2.9 3.8 4.3 2.9 2.7 5.4 1.8 2.0 2.6 3.0 2.2 2.8	49t 73 65t 53 72t 86 69 66 71 80t 63 63 62t 51 78 58	28 24 38 32 20 30 35 43 45 36 39 46 22 26 34	218 158 307 233 138 237 298 311 305 272 293 303 180 194 203 135	54.9 76.8 70.0 79.0 83.4 71.3 73.7 78.5 68.3 65.7 92.8 85.7 86.3 89.2 87.5 93.0
Year Club Att. Yds. Avg. LG TD TD TDr TDr TDr TDr TDr Pts. Pts. Pts. 1984 Denver 28 146 5.2 23 1 1 1 0 0 — 6 1985 Denver 56 237 4.2 21 1 1 1 0 0 — 6 1985 Denver 51 253 5.1 22 0 0 0 0 0 — 0 1986 Denver 52 257 4.9 24 1 2 1 1 0 — 12 1987 Denver 66 304 4.6 29 4 4 4 0 0 — 2 4 1988 Denver 48 244 5.1 31 3 3 3 0 0 — 1	CAREER TOTALS		,	4,123	56.9	51,475	300	4.1	226	3.1			3,785	79.8
	1983 Denver 1984 Denver 1985 Denver 1986 Denver 1987 Denver 1988 Denver 1989 Denver 1990 Denver 1991 Denver 1992 Denver 1993 Denver 1994 Denver 1995 Denver 1996 Denver 1997 Denver	Att. 28 56 51 52 66 54 48 50 55 34 44 58 41 50 37	Yds. 146 237 253 257 304 234 244 258 255 94 153 235 176 249 218 94	5.2 4.2 5.1 4.9 4.6 4.3 5.1 5.2 4.6 2.8 3.5 4.1 4.3 5.4 4.3	23 21 22 24 29 26 31 21 17t 9 18 22 25 22 22 23 16	1 1 0 1 4 1 3 3 6 2 0 4 1 4 1 1			1 1 0 2 4 1 3 3 6 2 0 4 1 1 1 1	1 1 0 1 4 1 3 6 2 0 4 1 4 1 1	TDp 0 0 0 0 1 0 0 0 0 0 0 0 0 0 0 0 0 0 0	TDrt 0 0 0 0 0 0 0 0 0 0 0 0 0 0 0 0 0 0 0		6 6 0 12 24 6 18 18 36 12 0 24 8 24 6

CAREER TOTALS	77	74	3,407	4.4	31	33		3	34	33	1	Ö	1	206
			ELV	VAY'S	Pos	STSEA	102	ı R	ECC	ORD				
						PASSING								
Year Club	G	S	Att.	Comp.	Pct.	Yds.	TD	%	Int.	%	LG	Sack	Yds.	Rtg.
1983 Denver	1	0		10	66.7	123	0	0.0	1	6.7	31	0	0	63.9
1984 Denver	1	- 1		19	51.3	184	2	5.4	2	5.4	21	4	37	77.7
1986 Denver	3	3		57	53.3	805	3	2.8	4	3.7	54	6	49	64.9
1987 Denver	3	3	89	42	47.2	797	6	6.7	5	5.6	80t	8	79	77.7
1989 Denver	3			42	51.2	732	4	4.9	3	3.7	70t	6	51	82.8
1991 Denver	2	2		30	55.6	378	1	1.9	2	3.7	44	3	24	68.5
1993 Denver	1	1	47	29	61.7	302	3	6.4	1	2.1	25	1	5	99.3
1996 Denver	1	- 1	38	25	65.8	226	2	5.3	0	0.0	18t	1	.1	99.2
1997 Denver	4	4		56	58.3	726	3	3.1	2	2.1	43t	6	44	89.9
1998 Denver	3	3		45	52.3	691	3	3.5	_1	1.2	80t	4	28	85.9
CAREER TOTALS	22	21	651	355	54.5	4,964	27	4.1	21	3.2	80t	39	318	79.7
		RU	JSHING								SCO	RING		
Year Club	A	tt.	Yds.	Avg.	LG	TD		1	D	TDr	TDp	TDrt	2pt.	Pts.
1983 Denver		3	16	5.3	11	0			0	0	0	0	_	0
1984 Denver		4	16	4.0	13	0			0	0	0	0	_	0
1986 Denver		15	101	6.7	34	2			2	2	0	0	_	12
1987 Denver		18	76	4.2	21	1			1	1	0	0	_	6
1989 Denver		16	91	5.7	32	1			1	1	0	0	_	6
1991 Denver	1	10	49	4.9	15	0			0	0	0	0	_	0
1993 Denver		5	23	4.6	6	0			0	0	0	0	_	0
1996 Denver		5	30	6.0	19	0			Ü	0	0	0	0	0
1997 Denver		9	25	2.8	10	1			1	1	0	0	0	6
1998 Denver		9	34	3.8	11	1			1	1	0	0	0	6
CAREER TOTALS		94	461	4.9	34	6			6	6	0	0	0	36

ADDITIONAL STATISTICS: Fumbled six times and recovered three fumbles for minus one yard in 1983; fumbled 14 times and recovered seven fumbles, 1984; fumbled seven times and recovered three fumbles, 1985; fumbled seven times and recovered one fumble for minus four yards, caught one pass for 23 yards and a touchdown, 1986; fumbled twice, punted once for 31 yards, 1987; fumbled seven times, recovered five fumbles, punted three times for 117 yards, 1988; fumbled nine times, recovered two fumbles, and punted once for 34 yards; fumbled eight times, recovered one fumble, punted once for 37 yards, 1990; fumbled 11 times, recovered one fumble, punted once for 37 yards, 1990; fumbled 11 times, recovered one fumble, punted once for 37 yards, 1990; fumbled 11 times, recovered one fumble, punted once for 37 yards, 1990; fumbled 11 times, recovered one fumble, punted once for 37 yards, 1990; fumbled 11 times, recovered one fumble, punted once for 38 yards, 1990; fumbled 11 times, recovered one fumble, punted once for 38 yards, 1990; fumbled 11 times, recovered one fumble, punted once for 38 yards, 1990; fumbled 11 times, recovered one fumble, punted once for 38 yards, 1990; fumbled 11 times, recovered one fumble, punted once for 38 yards, 1990; fumbled 11 times, recovered one fumble, punted once for 38 yards, 1990; fumbled 11 times, recovered one fumble, punted once for 38 yards, 1990; fumbled 11 times, recovered one fumble, punted once for 38 yards, 1990; fumbled 11 times, recovered one fumble, punted once for 38 yards, 1990; fumbled 11 times, recovered one fumble, punted once for 38 yards, 1990; fumbled 11 times, recovered one fumble, punted once for 38 yards, 1990; fumbled 11 times, recovered one fumble, punted once for 38 yards, 1990; fumbled 11 times, recovered one fumble, punted once for 38 yards, 1990; fumbled 11 times, recovered one fumble 11 times, recovered one fumble 11 times, recovered one fumble 11 times, recovered one fumble 11 times, recovered one fumble 11 times, recovered one fumble 11 times, recovered one fumble 11 times, recovered one fumble 11 times, recovered one fumble 11 times, recovered one fumble 11 times, recovered one fumble 11 times, recovered one fumble 11 times, recovered one fumble 11 times, recovered one fumble 11 times, recovered one fumble 11 times, recovered one fumble 11 times, recovered one fumble 11 times, recovered one fumble 11 times, recovered one ered two fumbles, and caught a 24-yard pass, 1991; fumbled 12 times, recovered one fumble, 1992; fumbled 13 times, recovered nine fumbles for minus three yards, 1993; fumbled 11 times, recovered two for minus five yards, 1994; fumbled nine times, recovered one fumble, 1995; fumbled six times, recovered two fumbles, 1996; fumbled nine times, 1997; fumbled seven times, recovered two fumbles and caught one pass for 14 yards (from Rod Smith), 1998. Receiving Totals: 3-61 (20.3), with a long of 24.

JOHN ELWAY POSTSEASON GAME-BY-GAME

(Denver victories asterisked)

					(-/					
Opponent (Date)	S/P	Att.	Comp	. Yds.	Pct.	TD	INT	S/Yds.	Att.	Yds.	Avg.	LG	TD	Notes
at Seattle (12/24/83)	Ρ	15	10	123	.667	0	1	0/0	3	16	5.3	11	0	AFC Wild Card
vs Pittsburgh (12/30/84)	S	37	19	184	.513	2	2	4/37	4	16	4.0	13	0	AFC Div. Playoff
vs New Eng.* (1/4/87)	S	32	13	257	.406	1	2	1/4	5	18	3.6	22	1	AFC Div. Playoff
at Cleveland* (1/11/87)	S	38	22	244	.579	1	1	2/19	4	56	14.0	34	0	AFC Championship
vs NY Giants (1/25/87)	S	37	22	304	.595	1	1	3/26	6	27	4.5	10	1	Super Bowl XXI
vs Houston* (1/10/88)	S	25	14	259	.560	2	1	1/4	4	8	2.0	4	1	AFC Div. Playoff
vs Cleveland* (1/17/88)	S	26	14	281	.538	3	1	2/25	11	36	3.3	11	0	AFC Championship
vs Washington (1/31/88)	S	38	14	257	.368	1	3	5/50	3	32	10.7	21	0	Super Bowl XXII
vs. Pittsburgh* (1/7/90)	S	20	12	239	.600	1	1	1/13	7	44	6.3	32	0	AFC Div. Playoff
vs. Cleveland* (1/14/90)	S	36	20	385	.556	3	0	1/8	5	39	7.8	25	0	AFC Championship
vs. San Fran. (1/28/90)	S	26	10	108	.385	0	2	4/30	4	8	2.0	3	1	Super Bowl XXIV
vs. Houston* (1/4/92)	S	33	19	257	.576	1	1	0/0	6	39	6.5	15	0	AFC Div. Playoff
at Buffalo (1/12/92)	S	21	11	121	.524	0	1	3/24	4	10	2.5	7	0	AFC Championship
at LA Raidèrs (1/9/94)	S	47	29	302	.617	3	1	1/5	5	23	4.6	6	0	AFC Wild Card
vs. Jacksonville (1/4/97)	S	38	25	226	.658	2	0	1/1	5	30	6.0	19	0	AFC Div. Playoff
vs. Jacksonville* (12/27/97) S	24	16	223	.667	1	0	3/22	1	0	0.0	0	0	AFC Wild Card
at Kansas City* (1/4/98)	Ś	19	10	170	.526	0	0	1/7	- 1	-1	-1.0	-1	0	AFC Div. Playoff
at Pittsburgh* (1/11/98)	S	31	18	210	.581	2	1	2/15	2	9	4.5	10	0	AFC Championship
vs. Green Bay* (1/25/98)	S	22	12	123	.545	0	1	0/0	5	17	3.4	10	1	Super Bowl XXXII
vs. Miami* (1/9/99)	S	23	14	182	.609	1	0	1/8	3	19	6.3	11	0	AFC Div. Playoff
vs. New York Jets* (1/17/99	9) S	34	13	173	.382	1	0	3/20	3	13	4.3	9	0	AFC Championship
vs. Atlanta* (1/31/99)	S	29	18	336	.621	1	1	0/0	3	2	0.7	3t	1	Super Bowl XXXIII
PLAYOFF TOTALS 22	2/21	651	355	4,964	.545	27	21	39/318	94	461	4.9	34	6	

JOHN ELWAY'S TOUCHDOWN TARGETS

POSTSEASON (27 TDs, 15 DIFFERENT PLAYERS)

2 — Howard Griffith, Mark Jackson, Clarence Kay, Ed.

1 — Reggie Johnson, Orson Mobley, Derek Russell

Steve Watson, James Wright, Michael Young

McCaffrey, Ricky Nattiel, Shannon Sharpe, Sammy

1.82

4 — Vance Johnson

3 - Rod Smith

REGULAR SEASON (300 TDs, 41 DIFFERENT PLAYERS)

- 42 Shannon Sharpe
- 35 Vance Johnson
- 23 Ed McCaffrey
- 21 Mark Jackson, Anthony Miller
- 19 Rod Smith
- 16 Steve Watson
- 10 Steve Sewell
- 9 Butch Johnson
- 8 Clarence Kay, Clint Sampson, Michael Young
- 7 Gene Lang, Sammy Winder
- 6 Glyn Milburn, Ricky Nattiel
- 5 Derek Russell, Gerald Willhite
- 4 Terrell Davis, Orson Mobley, Mike Pritchard
- 3 Jerry Evans, Willie Green, Reggie Johnson, Arthur Marshall
- 2 Melvin Bratton, Aaron Craver, Rick Massie, Jim Wright

TOTALS.....2.608 538 332 119 992 67 380

Ray Alexander, Jeff Campbell, Dwayne Carswell, Howard Griffith, Bobby Humphrey, Jesse Myles, Rick Parros, Reggie Rivers, Mike Sherrard, Detron Smith, Dave Studdard, Cedric Tillman

John Elway's Career Drive Engineering

Drives				-Drive	s Ended	l bv —				Points	Points/	Quartert	Quarterback	
SeasonStarted	TD	FG	FGA	PNT	DWN	TRN	SAF	CLK	RPL	Yielded	Drive	Drive Ef	ficiency*	
1983 108	11	8	1	52	4	23	0	7	2	101	0.94	17.6%	20.2%	
1984 162 #	29	16	5	70	1	26	0	15	1	248	1.53	27.8%	34.2%	
1985 215	42	23	15	92	4	29	0	9	1	360	1.67	30.2%	39.0%	
1986 187	38	20	8	81	2	23	2	13	0	325	1.74	31.0%	37.9%	
1987 139	34	17	7	47	4	21	0	9	0	289	2.08	36.7%	44.6%	
1988 171	30	20	12	63	5	29	1	11	0	270	1.58	29.2%	38.8%	
1989 163	32	24	5	66	4	25	0	7	0	296	1.81	34.3%	39.1%	
1990 169	34	22	9	59	4	29	0	11	1	302	1.79	33.1%	41.4%	
1991 176	29	26	9	73	6	21	0	11	1	280	1.59	31.3%	39.0%	
1992 132	18	15	4	59	2	26	0	8	0	171	1.30	25.0%	29.8%	
1993 185	41	26	9	66	7	21	1	14	0	364	1.97	36.2%	44.4%	
1994 160	31	25	7	57	8	22	0	10	0	290	1.81	35.0%	39.2%	
1995 167	40	29	7	50	5	28	0	8	0	368	2.20	41.3%	45.4%	
1996 158	45	18	6	53	2	22	0	10	2	372	2.35	39.9%	45.0%	
1997 180	44	28	11	59	6	20	0	12	0	395	2.19	40.0%	49.4%	
1998 136	40	15	4	45	3	15	0	12	2	323	2.38	40.4%	48 4%	

(*—the second number is the percentage the quarterback has put his team in position to score, allowing for missed field goal and subtracting those drives ended by the clock and replaced due to injury. #—drives for 1984 add to one more than drives started because Elway replaced Kubiak on one drive.)

4 167 10

DENVER



DRIVE-ENGINEERING NOTES:

- For his career, Elway directed Denver to scores in better than 3 in 10 drives. When you adjust the figure as previously stated, the figures work to just over 40 in 100.
- in 2,608 career drives started, he was replaced only 10 times due to injury (based on if a replacement QB earned at least one first down on the drive; that's 0,383 percent, or 3,83 in 1,000).
- As far as drive efficiency is concerned. Elway had his best seasons in 1995 and '98.

JOHN ELWAY'S FOURTH-QUARTER HEROICS

For his career (1983-98), John Elway engineered 47 fourth-quarter or overtime, game-saving or game-winning drives for the Broncos, and the team had a record of 46-0-1 in those contests. Those games include:

- 40 fourth-quarter or overtime, game-winning drives (marked below with an asterisk). The Broncos scored the winning points 23 times with fewer than three minutes remaining, 21 times under two minutes and 13 times with less than a minute left.
- Seven fourth-quarter, game-tying drives. Denver went on to win six of those contests in regulation or overtime, and one game ended in a tie. The Broncos won in regulation vs. New England (11/4/84) and at Seattle (12/20/85). In overtime, Elway directed the game-winning drive in the AFC Championship Game at Cleveland (1/11/87) while the defense and special teams set up overtime wins vs. San Diego (11/17/85), at San Francisco (10/9/88) and at Seattle (10/22/89). The game at Green Bay (9/20/87) ended in a tie.

JOHN ELWAY'S FOURTH-QUARTER HEROICS - GAME-BY-GAME

- *Dec. 11, 1983, vs. Baltimore Throws three fourth-quarter TD passes, the last a 26-yarder to Gerald Willhite with 0:44 left in 21-19 win.

 Nov. 4, 1984, vs. New England Directs 8-play, 78-yard drive for seven-yard TD pass to Butch Johnson with 4:03 left to tie score at 19-19: Dennis Smith returns a fumble 64 vards for TD with 1:45 left in a 26-19 win.
- *Nov. 11, 1984, at San Diego Directs 10-play, 77-yard drive for Sammy Winder one-yard TD run with 0:38 left in 16-13 win.
- *Dec. 9, 1984, vs. San Diego Directs 12-play, 40-yard drive for Rich Karlis field goal with 2:08 left in 16-13 win.
- *Sept. 22, 1985, at Atlanta Directs three scoring drives (two TDs, one FG) in fourth quarter, erasing 28-27 deficit, in 44-28 win.
- *Nov. 11, 1985, vs. San Francisco Directs 9-play, 63-yard drive for Rich Karlis 24-yard field goal with 1:27 left in 17-16 win.
- Nov. 17, 1985, vs. San Diego Directs 7-play, 48-yard drive for Rich Karlis 34-yard field goal with 0:05 left to tie San Diego; Denver wins 30-24 on Louis Wright's 60-yard TD return of a blocked field goal in OT.
- *Dec. 1, 1985, at Pittsburgh Directs 7-play, 58-yard drive for Steve Sewell two-yard TD run with 1:45 left, taking a 24-23 lead; Mike Harden returns an interception 42 yards for a score for 31-23 win.
- *Dec. 14, 1985, vs. Kansas City Directs 8-play, 59-yard drive for Sammy Winder one-yard TD run with 0:22 left in 14-13 win.

 Dec. 20, 1985, at Seattle Directs 8-play, 80-yard drive for Steve Sewell one-yard run to tie game at 24-24 with 2:35 remaining;
 then peace for 37 words to start a fine play 34 word drive for Steve Sewell one-yard run to tie game at 24-24 with 2:35 remaining;
- then passes for 27 yards to start a five-play, 34-yard drive (Gary Kubiak takes over when Elway is injured) for a Rich Karlis 43-yard field goal with 0:55 remaining in 27-24 win.
- *Sept. 7, 1986, vs. L.A. Raiders Directs 9-play, 39-yard drive for seven-yard pass to Gene Lang with 5:11 left in 38-36 win.
- Jan. 11, 1987, at Cleveland (AFC Championship Game) Directs 15-play, 98-yard drive for five-yard TD pass to Mark Jackson with 0:39 left to tie game 20-20: in Denver's first OT possession, directs 60-yard drive for Rich Karlis 33-yard FG in 23-20 win.
- Sept. 20, 1987, at Green Bay Directs 18-play, 80-yard drive for Steve Sewell one-yard run with 5:53 remaining to tie game at 17-17; game ends in an overtime tie.
- *Nov. 16, 1987, vs. Chicago Directs 8-play, 61-yard drive for Steve Sewell four-yard TD run with 4:58 left in 31-29 win.
- *Dec. 6, 1987, vs. New England Directs 6-play, 74-yard drive for two-yard TD pass to Mark Jackson with 12:41 left for 24-20 lead; Mark Haynes later returns an interception for 14 yards and a score in 31-20 win.
- *Jan. 17, 1988, vs. Cleveland (AFC Championship Game) Directs 5-play, 75-yard drive for 20-yard TD pass to Sammy Winder with 4:01 left for 38-31 lead: after safety and Ernest Byner fumble. Denver wins 38-33.
- Oct. 9, 1988, at San Francisco Directs 9-play, 58-yard drive for eight-yard TD pass to Vance Johnson with 8:37 left to tie game 13-13; Broncos win in overtime when Steve Wilson's interception sets up Rich Karlis 22-yard field goal 8:11 into overtime.
- *Oct. 8, 1989, vs. San Diego Directs 11-play, 74-yard drive for Bobby Humphrey 17-yard TD run with 1:03 left in 16-10 win.
- Oct. 22, 1989, at Seattle Throws 54-yard TD pass to Vance Johnson with 2:19 left (only play of drive) to tie game 21-21; Dennis Smith interception sets up David Treadwell's 27-yard field goal at 7:14 of OT for 24-21 win.
- *Nov. 12, 1989, at Kansas City Directs 10-play, 72-yard drive for David Treadwell 26-yard FG with 0:01 left in 16-13 win.
- *Jan. 7, 1990, vs. Pittsburgh (AFC Divisional Playoff) Directs 9-play, 71-yard drive for Melvin Bratton one-yard TD run with 2:27 left in 24-23 win.
- *Sept. 17, 1990, vs. Kansas City Directs 10-play, 79-yard drive for David Treadwell 22-yard FG with 0:00 left for 24-23 win.
- *Oct. 21, 1990, at Indianapolis Directs 9-play, 58-yard drive for David Treadwell 42-yard FG to break tie with 3:45 left; then directs five-play, 56-yard drive for Steve Sewell two-yard TD run with 1:41 left in 27-17 win.
- *Oct. 20, 1991, vs. Kansas City Directs 7-play, 70-yard drive for David Treadwell 27-yard field goal with 2:37 left in 19-16 win.
 *Oct. 27, 1991, at New England Directs 9-play, 42-yard drive for David Treadwell 34-yard field goal with 1:56 left in 9-6 win.
- *Dec. 8, 1991, at Cleveland Directs 16-play, 64-yard drive for six-yard TD pass to Vance Johnson with 8:54 left to break 7-7 tie; then directs six-play, 66-yard drive for David Treadwell 37-yard field goal with 3:29 remaining in 17-7 win.
- *Dec. 15, 1991, vs. Phoenix Directs 6-play, 66-yard drive for Elway's four-yard TD run with 1:46 left in 24-19 win.
- *Jan. 4, 1992, vs. Houston (AFC Divisional Playoff) Directs 12-play, 87-yard drive for David Treadwell 28-yard field goal with 0:20 left in 26-24 win.
- *Sept. 6, 1992, vs. L.A. Raiders Directs 7-play, 85-yard drive for Reggie Rivers' one-vard TD run with 0:55 left in 17-13 win.
- *Oct. 4, 1992, vs. Kansas City Directs 14-play, 80-yard drive for 25-yard pass to Mark Jackson with 1:55 left to pull Denver within six points at 19-13; after a 28-yard punt return, directs a three-play, 27-yard drive for a 12-yard TD pass to Vance Johnson with 0:38 left in 20-19 win.

JOHN ELWAY'S FOURTH-QUARTER HEROICS, CONT.

- *Oct. 18, 1992, vs. Houston Directs 3-play, 80-yard drive for Reggie Rivers' 20-yard TD run with 1:34 left in 27-21 win.
- *Dec. 12, 1993, vs. Kansas City Directs three-play, 11-yard drive for six-yard TD pass to Shannon Sharpe with 10:34 left in 27-21 win.
- *Oct. 23, 1994, at San Diego Directs 4-play, four-yard drive to set up Jason Elam's 54-yard field goal with 10:02 remaining that put Denver ahead 17-15; then directed a nine-play, 66-yard drive to set up Elam for a 25-yard field goal that provided the final score of 20-15 with 4:07 remaining.
- *Nov. 20. 1994. vs. Atlanta Directs 10-play. 73-yard drive for 32-yard TD pass to Anthony Miller to pull Denyer within 28-25 with 10:19 remaining; then drove the Broncos 57 yards in 10 plays, capping the drive with a four-yard TD run to put Denver ahead to stay 32-28 with 1:56 remaining.
- *Sept. 17, 1995, vs. Washington Directs 8-play, 80-yard drive that culminated with a 43-yard TD strike to Rod Smith on the final play of the game (play started at 0:06), breaking a 31-31 tie and giving Denver a 38-31 win. The drive began on the Broncos' 20vard line with 1:07 remaining.
- *Nov. 19. 1995, vs. San Diego Directs 7-play, 53-yard drive to set up Jason Elam's game-wining 32-yard field goal, breaking a 27-27 tie and lifting Denver to a 30-27 win. The drive began on the Broncos' 33-yard line with 3:43 remaining.
- *Dec. 24, 1995, at Oakland Directs 12-play, 79-yard drive to set up Jason Elam's 27-yard field goal to pull Denver to within 28-20 with 12:47 remaining; then drove the Broncos 87 yards in 13 plays, culminating with a four-yard TD pass to Ed McCaffrey on which Elway ran in for the two-point conversion — to tie the score at 28-28 with 5:46 remaining; then drove 53 yards in nine plays to set up Elam's game-winning 37-yard field goal with 0:48 remaining, giving Denver the 31-28 victory.
- *Sept. 15, 1996, vs. Tampa Bay Directs 14-play, 80-yard drive over an 8:11 span that was capped by Terrell Davis' three-yard TD run with 3:32 remaining, giving Denver a 27-23 win.
- *Oct. 20, 1996, vs. Baltimore Directs 10-play, 57-yard yard drive in 4:31, culminating with a 6-yard TD pass to Ed McCaffrey to put Denver ahead 38-34 with 10:57 remaining. He later led the club 15 yards in three plays, capped by his own 9-yard TD run with 1:16 remaining, to provide the final margin of 45-34.
- *Nov. 4, 1996, at Oakland Directs 6-play, 73-yard drive over a 47-second span, culminating with a 49-yard TD pass to Rod Smith with 4:14 remaining to erase a 21-16 Raiders lead and lift Denver to a 22-21 win.
- *Nov. 24, 1996, at Minnesota Directs 11-play, 84-yard drive in 5:02, capped by a five-yard TD pass to Ed McCaffrey with 19 seconds remaining that was tipped three times by Vikings defenders, to give Denver a 21-17 win.
- *Oct. 26, 1997, at Buffalo Directs 9-play, 43-yards drive in 4:47 during overtime to set up a 33-yard Jason Elam field goal with 1:56 remaining on the clock, giving Denver a 23-20 win.
- *Nov. 2, 1997, vs. Seattle Directs 8-play, 69-yard drive in 4:34 to set up a 22-yard Jason Elam field goal with 7:28 remaining, breaking a 27-27 tie and giving Denver a 30-27 win.
- *Jan. 4, 1998, at Kansas City (AFC Divisional Playoff) Directs 6-play, 49-yard drive in 2:38, capped by a 1-yard Terrell Davis TD run with 12:32 remaining to give Denver a 14-10 AFC Divisional Playoff victory. Key to the drive was Elway's 43-yard strike to Ed McCaffrey that set up the Broncos at the Chiefs' 1-yard line.
- *Jan. 25, 1998, vs. Green Bay (Super Bowl XXXII) Directs 5-play, 49-yard drive in 1:42, culminating in a 1-yard Terrell Davis TD run with 1:45 remaining to break a 24-24 tie and give Denver a 31-24 win to claim its first World Championship. Key to the drive was a screen pass to fullback Howard Griffith that covered 23 yards and put Denver at the Green Bay 8-yard line.
- *Nov. 1, 1998, at Cincinnati Directs 5-play, 53-yard drive in 1:56, culminating in a 5-yard Terrell Davis TD run with 58 seconds remaining to break a 26-26 tie and give Denver a 33-26 win. Key to the drive was a 38-yard kickoff return by Vaughn Hebron to stake the Broncos with good field position.
- *Dec. 6, 1998, vs. Kansas City Directs 5-play, 50-yard drive in 2:39, capped by a 24-yard TD pass to Shannon Sharpe with 3:34 remaining to give Denver a 35-31 lead that would hold up for the win — Denver's 13th in a row to begin the season (tied for second-best all-time) and 18th in a row overall, dating back to the 1997 season (tied for the longest streak in NFL history, regular and postseason combined).

	<u> </u>	ALL-TIME PRO F	оотв	ALL	Passing Leaders			
	PA	SSING YARDS		Touchdown Passes				
No. 1. 2. 3. 4. 5. 6. 7. 8. 9.	PLAYER Brett Favre* Dan Marino John Elway Peyton Manning* Warren Moon Fran Tarkenton Vinny Testaverde Drew Bledsoe Dan Fouts Joe Montana	TEAM Attl/G.B./NYJ/Min. Miami Denver Indianapolis HOU./Min./Sea./K.C. Minnesota/N.Y. Giants T.B./Cle/Bal./NYJ/Dal./N.E./Car. N.E./Buf./Dal. San Diego San Francisco/Kansas City	YARDS 69,329 61,361 51,475 50,128 49,325 47,003 46,233 44,611 43,040 40,551	No. 1. 2. 3. 4. 5. 6. 7. 8. 9.	PLAYER TDs Brett Favre* 497 Dan Marino 420 Peyton Manning* 366 Fran Tarkenton 342 John Elway 300 Warren Moon 291 Johnny Unitas 290 Vinny Testaverde 275 Joe Montana 273 Dave Krieg 261			
	PA	SS ATTEMPTS			PASS COMPLETIONS			
1. 2. 3. 4. 5.	Brett Favre* Dan Marino John Elway Warren Moon		9,811 8,358 7,250 6,823	No. 1. 2. 3. 4. 5.	PLAYER COMP. Brett Favre* 6,083 Dan Marino 4,967 Peyton Manning* 4,232 John Elway. 4,123 Warren Moon 3,988			

574

ALL-TIME PRO FOOTBALL TOTAL OFFENSE LEADERS (Passing / Rushing) Player Yards 1. Brett Favre* 71.165 (69,329 passing / 1,836 rushing) 2 Dan Marino 61 448 (61,361 passing / 87 rushing) 3. John Elway 54.882 (51,475 passing / 3,407 rushing) 4. Warren Moon 51.061 (49.325 passing / 1.736 rushing)

(50,128 passing / 704 rushing)

ELWAY RANKS AMONG ALL-TIME TOUCHDOWN LEADERS

50 832

5. Peyton Manning*

active player

With his 5-vard touchdown pass to Rod Smith in the second guarter at San Diego on Nov. 30, 1997, QB John Elway moved past Johnny Unitas into third place all time in total touchdowns. He retired trailing only Dan Marino and Fran Tarkenton in career total touchdowns but has since been passed by Brett Favre and Peyton Manning.

	PLAYER	TOTAL Touchdowns	Passing Touchdowns	Rushing Touchdowns	RECEIVING TOUCHDOWNS
	I LATEN	TOUCHDOWNS	IOUCHDOWNS	TOUCHDOWNS	TOUCHDUWNS
1.	Brett Favre*	511	497	14	0
2.	Dan Marino	429	420	9	0
3.	Peyton Manning*	383	366	17	0
4.	Fran Tarkenton	374	342	32	0
5.	John Elway	334	300	33	1
* ac	tive player				

NFL	LEADERS, MO	ST 3,000-YARD PASSIN	IG SEASONS	
	3,000-YARD SEASONS	YEARS WITH 3,000 YARDS	NFL SEASONS	CAREER YARDS
Brett Favre, Atl./G.B./NYJ/Min.* Dan Marino, Miami	18 13	1992-2009 1984-92. '94-95. '97-98	19 17	69,329 61.361
John Elway, Denver	12	1985-91, '93-97	16	51,475
Peyton Manning, Indianapolis*	12	1998-2009	12	50,128
Drew Bledsoe, N.E./Buf./Dal.	9	1994-2000, '02, '05	14	44,611
Warren Moon, Hou./Min./Sea./K Jim Kelly, Buffalo	.C. 9 8	1984, '86, '89-91, '93-95, '97 1986, '88-89, '91-95	16 11	49,325 35.467
Joe Montana, S.F./K.C.	8	1981, '83-85, '87, '89-90, '94	14	40,551
* active player				

ELWAY PUT BRONCOS AMONG THE WINNERS

During the course of John Elway's 16-year career with the Broncos, the club boasted the best record in the AFC and the second-best record in the NFL with 161 victories. Elway started in 148 of those victories (91.9%), an NFL record for most wins by a starting quarterback at the time of his retirement (since passed by Brett Fayre).

TOP FIVE RECORDS OF NFL TEAMS, 1983-98

(Regular Season Only)

TEAM	W	L	T	Рст.
1. San Francisco	191	63	1	.751
2. Denver	161	93	1	.633
3. Miami	154	101	0	.604
Washington	144	110	1	.567
5. Chicago	143	112	0	.561

GREATNESS MEASURED IN VICTORY

John Elway became the NFL's winningest all-time starting quarterback late in the 1996 season (Dec. 15 vs. Raiders), passing Fran Tarkenton (125), and retired with 148 wins to his credit during his magnificent career. He currently ranks second in career wins, having been passed by Brett Favre during the 2007 season. Included in Elway's record is a remarkable 94-23 (.803) mark at home. He had at least a .500 record against 26 of the 30 other NFL teams he faced, including all but two in the AFC (Oakland and Miami).

MOST VICTORIES BY STARTING QUARTERBACKS, ALL-TIME

(Regular Season Only)

No.	PLAYER	<u>W-L-T</u>	Рст.
1.	Brett Favre*		
2.	John Elway	148-82-1	
3.	Dan Marino	147-93-0	
4.	Pevton Manning*	131-61-0	682
5	Fran Tarkenton	125-109-6	
* acti	ve player		

MOST RUSHING YARDS, ALL-TIME, NFL QUARTERBACKS TD 35 43 23 No. **PLAYER LG** 52t ATT. YARDS 1 Avg. 775 722 553 Randall Cunningham 4,928 6.5 Steve Young 4,239 5.9 49t 58t Michael Vick* 3,954 7.2 Fran Tarkenton 675 3,674 5.5 52t 71t 32 37 Steve McNair 669 3.590 5.4 774 3.407 4.4 31 33 6. John Elway * active plaver

ļ	Most Tim	IES S ACKED	, ALL-TIME, N	IFL QUART	TERBACKS
			(Since 1963)		
No.	PLAYER	SEASONS	TIMES SACKED	YDS. LOST	MILES LOST
1.	John Elway	16	516	3,785	2.15
2.	Brett Favre	19	503	3,348	1.90
3.	Dave Krieg	19	494	3,794	2.16
4.	Randall Cunningham	13	484	3,537	2.01
5.	Fran Tarkenton	18	483	4,341	2.47
6.	Phil Simms	14	477	3,418	1.94

ELWAY VS. HALL OF FAME QUARTERBACKS

At the time of his retirement, after 16 seasons, John Elway had thrown and completed more passes, and thrown for more yards than all 18 quarterbacks then enshrined in the Hall of Fame at the equivalent point in each of their careers. He also ranked first in rushing attempts and total offense (combined rushing and passing yards), second in rushing vards, tied for second in rushing touchdowns, second in completion percentage and second in touchdown passes. Among those enshrined in Canton, only Fran Tarkenton had thrown more touchdown passes in his first 16 seasons than Elway, and only Otto Graham had more rushing touchdowns.

(Listed in descending order by passing yards)

			Pas	SING					Rush	ING	
PLAYER	<u>Атт.</u>	COMP.	YDS.	<u>Рст.</u>	<u>TD</u>	INT	RTG.	<u>Атт.</u>	YDS.	Avg.	TD
Elway, John	7,250	4,123	51,475	56.9	300	226	79.8	774	3,407	4.4	33
Fouts, Dan	5,604	3,297	43,040	58.8	254	242	80.2	224	476	2.1	13
Tarkenton, Fran	5,225	2,931	38,840	56.1	291	212	81.4	609	3,629	6.0	30
Unitas, Johnny	4,777	2,616	37,715	54.8	281	231	80.3	439	1,757	4.0	13
Tittle, Y.A.	3,817	2,118	28,339	55.2	212	221	73.5	291	999	3.6	33
Bradshaw, Terry	3,901	2,025	27,989	51.9	212	210	70.7	444	2,257	5.1	32
Namath, Joe	3,762	1,886	27,663	50.1	173	220	65.6	71	140	2.0	7
Jurgensen, Sonny	3,891	2,200	27,108	56.5	236	175	79.8	170	497	2.9	15
Layne, Bobby	3,700	1,814	26,768	49.0	196	243	63.2	611	2,451	4.0	25
Griese, Bob	3,429	1,926	25,092	56.2	192	172	77.1	261	994	3.8	7
Starr, Bart	3,104	1,448	24,425	46.6	152	135	72.1	244	1,297	5.3	14
Van Brocklin, Norm	2,895	1,553	23,611	53.6	173	178	75.1	102	40	0.4	11
Dawson, Len	2,960	1,664	23,483	56.2	212	149	85.1	257	1,143	4.4	9
Staubach, Roger	2,958	1,685	22,700	57.0	153	109	83.5	410	2,264	5.5	20
Baugh, Sammy	2,972	1,673	22,507	56.3	184	202	72.9	317	323	1.0	6
Blanda, George	2,641	1,287	17,996	48.7	149	166	63.5	125	345	2.8	9
Luckman, Sid	1,744	904	14,683	51.8	139	131	75.7	204	209	1.0	2
Graham, Otto	1,565	872	13,499	55.7	88	94	78.2	405	882	2.2	44
Waterfield, Bob	1,617	813	11,849	50.3	98	127	62.0	75	21	0.3	13

GETTING BETTER WITH AGE

John Elway not only maintained his status among the league's elite quarterbacks in the latter years of his career but even improved dramatically in several key statistical categories over his final six seasons. The following is a comparative glance at Elway's season averages for passing yards, touchdowns and interceptions over his first nine seasons as a full-time starter (excludes 1983) against his final six.

Seasons .	Avg. Yards	Avg. TDs	Avg. INTs
1984-92	3,172.6	16.8	15.8
1993-98	3,543.2	23.7	11.5

		JOHN ELWAY'S LONGEVITY	
		Most Career Regular-Season Games Played by a Bronco	
Pos.	PLAYER	YEARS	GAMES
K	Jason Elam	1993-2007	236
QB	John Elway	1983-98	234
C	Tom Nalen	1994-2008	194
LB	Tom Jackson	1973-86	191
G	Paul Howard	1973-75, '77-86	187

	ALL-TI	ME NFL P ost	SEASON	Passi	NG LEADERS	BY CATEGORY
	<u>P</u>	ASSING YARDS		l	Tou	CHDOWN PASSES
<u>No.</u>	PLAYER Brett Favre*	Games 24	YARDS 5.855	<u>No.</u>		
2.	Joe Montana	23	5,772	2.	Brett Favre*	44
3. 4 .	Peyton Manning* John Elway	18 22	5,164 4,964	3. 4.		32 31
5. 6.	Dan Marino Tom Brady*	18 18	4,510 4,108	5. 6.		30
7.	Kurt Warner	13 12	3,952		Peyton Manning*	28
8.	Jim Kelly	ASS ATTEMPTS	3,863	8.		S COMPLETIONS
N.	_		A	No.		
<u>No.</u>				<u>No.</u> 1.		<u>Completions</u> 481
2.				2.		461
3.				3.		435
4.				4.		395
5.				5.		385
6.				6.		355
	Διι-Time	NFL QUARTERBACKS WIT	и Д ППП Р пете	EASON AN	n 50 000 Regular S	GEASON PASSING VARDS
	PLAYER	TEAM (S)			ON YARDS	REGULAR SEASON YARDS
	Brett Favre*	Atlanta/Green Bay/N.Y. Je		5.8		69.329
	Peyton Manning*	Indianapolis	oto, wiii iii ooota	5.1		50.128
	lohn Elway	Denver		4.9		51.475
	Dan Marino	Miami		4,5		61,361
* acti	ve player					

Touchdown Passes in Consecutive Postseason Games

John Elway threw at least one touchdown pass in 17 of the 22 postseason contests in which he played. After not throwing one in his first playoff game, he threw at least one in his next nine, which ranks seventh all-time for consecutive playoff games with at least one touchdown pass.

PLAYER	TEAM	S EASONS	CONS. GMS WITH TD PASS
 Brett Favre* 	Green Bay	1995-2007	18
2. Tom Brady*	New England	2001-09	^16
3. Dan Marino	Miami	1983-95	13
4. Kurt Warner	St. Louis/Arizona	2000-09	12
5. Joe Montana	San Francisco	1988-90	10
Ken Stabler	Oakland	1973-77	10
7. John Elway	Denver	1984-89	9
* active player ^ active streak			

ALL-TIME SUPER BOWL PASSING LEADERS

John Elway saved one of his best career performances for his final game, Super Bowl XXXIII vs. Atlanta at Pro Player Stadium in Miami. He threw for 336 yards in Denver's 34-19 win — now eighth most in Super Bowl history — and was voted MVP. He also set a record for most career pass attempts in Super Bowl games (since passed by Tom Brady), and for the second consecutive year became the oldest player to score in a Super Bowl.

	iii biaay), ana i	01 1110 0000114	0011000	outivo your book		naoot p	hayor to occio	iii a capoi bo	****	
	Most Pas	SSING YARDS IN	I A SUP	ER BOWL GAME			MOST CAREE	R SUPER BOWL	Passing '	YARDS
2. 3. 4. 6. 7.	Kurt Warner Kurt Warner Joe Montana Donovan McNabb* Tom Brady* Doug Williams John Elway	St. Louis Arizona St. Louis San Francisco Philadelphia New England Washington Denver	YDS. 414 377 365 357 357 354 340 336	OPP. (DATE) Ten. (1/30/00) Pit. (2/1/09) NE (2/3/02) Cin. (1/22/89) NE (2/6/05) Car. (2/1/04) Den. (1/31/88) Atl. (1/31/99)	RESULT W 23-16 L 23-27 L 17-20 W 20-16 L 29-32 W 32-29 W 42-10 W 34-19	1. 2. 3. 4. 5.	Joe Montana John Elway Tom Brady* Terry Bradshaw	9	1,142 1,128 1,001 932	GMS. 3 4 5 4 4
		R SUPER BOWL				_		SUPER BOWL C		
	PLAYER	TEAM	<u>Att.</u>			PLA	YER	TEAM	COMP.	<u>Gms.</u>
1.	Tom Brady*	New England	156			 Ton 	n Brady*	New England	100	4
2.	John Elway	Denver	152	5		Joe	Montana	San Francisco	83	4
3.	Jim Kelly	Buffalo	145	4		Kur	t Warner	St. Louis/Arizona	83	4 3 4
4.	Kurt Warner	St. Louis/Arizon	ia 132	3		4. Jim	Kelly	Buffalo	81	
5.	Joe Montana	San Francisco	122	4		5. Joh	n Elway	Denver	76	5
			Mos	ST SUPER BOWL	STARTS B	y a Q u	ARTERBACK			
	PLAYER	TEAM		STARTS		GAMES	8		RECOR	RD
1.	John Elway	Denver		5		XXI, X	XII, XXIV, XXXII	, XXXIII	2-3	
2.	Terry Bradshaw	Pittsburg		4			XIII, XIV		4-0	
	Tom Brady*	New Eng		4			, XXXVIII, XXXIX	, XLII	3-1	
	Joe Montana	San Frar	ncisco	4			IX, XXIII, XXIV		4-0	
	Jim Kelly	Buffalo		4		XXV, X	XVI, XXVII, XXV	III	0-4	

V, X, XII, XIII

2-2

Roger Staubach

active player

Dallas

THE BRONGOS' RECORD WHEN ELWAY. (Regular Season, Games Started Only) Threw 0 Touchdowns: 33-31-1 Rushed for a Touchdown: 22-10 Threw 1 Touchdown: .45-30 Rushed for 50 or more Yards: 2-2 Threw 2 Touchdowns: .41-17 Was Not Intercepted: 74-22 Threw 3 Touchdowns: 20-3 Was Intercented: 74-59-1 Threw 4 Touchdowns: ..9-0 Played on Grass:.. 121-50-1 Threw 5 Touchdowns: Played on Turf:.. .27-31 1-0 Threw at least 1 TD: 115-50 Played in Domes: .13-13 Played on Monday Night: Was Not Sacked: ..31-8 .13-10 117-72-1 Played on Sunday Night:. Was Sacked:.. ..10-8 Threw for 300 Yards: .24-12 Played in Prime Time: .24-18 .51-42 Threw for under 200 Yards: Played on Non-Sundays: .21-12

A Model of Consistency

John Elway threw at least one touchdown pass in 166 of his 234 regular season games (70.9%) and in 17 of his 22 playoff games (77.3%). In all, he threw a TD pass in 183 of 256 career regular and postseason games (71.5%). Elway threw at least one TD pass in 60 of his final 73 regular season games (82.2%).

ELWAY'S GAMES	WITH AT I	EAST ONE	Тонсироми	Page 1	FAR-RV-	/FAR

YEAR	REGULAR SEASON	Postseason	O VERALL
1983	4 of 11	0 of 1	4 of 12
1984	9 of 15	1 of 1	10 of 16
1985	11 of 16	0 of 0	11 of 16
1986	12 of 16	3 of 3	15 of 19
1987	10 of 12	3 of 3	13 of 15
1988	11 of 15	0 of 0	11 of 15
1989	11 of 15	2 of 3	13 of 18
1990	9 of 16	0 of 0	9 of 16
1991	10 of 16	1 of 2	11 of 18
1992	7 of 12	0 of 0	7 of 12
1993	13 of 16	1 of 1	14 of 17
1994	10 of 14	0 of 0	10 of 14
1995	14 of 16	0 of 0	14 of 16
1996	13 of 15	1 of 1	14 of 16
1997	12 of 16	2 of 4	14 of 20
1998	10 of 12	2 of 3	12 of 15
TOTAL	166 of 234	17 of 22	183 of 256

In Elway's career, the Broncos posted a 34-33-1 mark in the 68 regular season games in which he did not throw a touchdown pass while posting a 2-3 postseason record in such contests. Elway had 90 multiple-touchdown regular season games in which Denver posted a 71-19 record (78.9%). Elway also produced seven postseason multiple-touchdown games in which the Broncos posted a 4-3 record.

JOHN ELWAY BY STADIUM

In his 16-year career, John Elway threw at least one touchdown pass in 24 different stadiums, including 180 at Mile High Stadium—an NFL record for one player at a single stadium. There were eight NFL venues at the time of his retirement in which he had not thrown a touchdown pass, including Soldier Field, Pro Player Stadium (though he threw a postseason TD there - now LandShark Stadium) and the Superdome. In addition, he never played at five other sites: Ericsson Stadium (now Bank of America Stadium), Raymond James Stadium, PSINet/M&T Bank Stadium (Balt.), the Trans World Dome (now Edward Jones Dome) and Jack Kent Cooke Stadium (now FedEx Field). Elway also threw 27 postseason TD passes in seven different stadiums: 18 at Mile High Stadium, three at the L.A. Coliseum, two at Three Rivers Stadium, one at Cleveland Municipal Stadium, one at Jack Murphy Stadium (now Qualcomm Stadium - Super Bowl XXII), one at the Rose Bowl (Super Bowl XXI) and one at Pro Player Stadium (Super Bowl XXXIII - now LandShark Stadium).

ELWAY'S TOUCHDOWN PASSES BY STADIUM

(Regular Season Only)

Mile High	 Giants	3
Kingdome	 Anaheim	3
Jack Murphy/Qualcomm	 Foxboro	3
L.A. Coliseum	 Atlanta-Fulton County	3
Arrowhead	 Georgia Dome	3
Cleveland Municipal	RCA Dome	3
Rich	 Sun Devil	2
Three Rivers	 Texas	2
Oakland-Alameda County	 Veterans	2
Metrodome	 Candlestick/3COM	1
Astrodome	 Lambeau	1
Cinergy Field	 Silverdome	1



THEN: Steve Atwater was inducted as the 20th member of the Broncos' Ring of Fame in 2005 after a brilliant 10-year career with the club from 1989-98. Regarded as one of the toughest safeties in the NFL during his playing days, Atwater was voted to a franchise record-tying seven consecutive Pro Bowls from 1990-96, and his eight career Pro Bowl selections are the second most by a player in Broncos history. Selected by the Broncos in the first round (20th overall) of the 1989 NFL Draft from the University of Arkansas, Atwater was a consensus All-Rookie selection and was named NFL Defensive Rookie of the Year by Football Digest during his first professional season on a club that advanced to Super Bowl XXIV. He went on to serve as a key leader on the Broncos' back-to-back Super Bowl championship teams from 1997-98 and was voted an All-Pro by the Associated Press from 1991-92 and in 1996. He started all 155 regular-season games he played with Denver, a total that ranks 10th in franchise history. Atwater also recorded 24 interceptions that rank ninth in Denver history and 408 interception return yards that rank seventh in club annals. He led the Broncos in tackles during two seasons (1993)



and '95) and finished second on the club in that category five times during his career. Atwater's play against Green Bay in Super Bowl XXXII, a game in which he totaled six tackles, one sack, one forced fumble and two pass breakups, was instrumental in Denver winning its first-ever World Championship. The safety ranks second to only John Elway in career postseason starts by a Bronco as he started all 14 playoff appearances, including three Super Bowls and four AFC Championship Games. Atwater, who was a three-time All-Southwest Conference selection and a two-time All-American at Arkansas, played one season with the New York Jets in 1999 following his Broncos career.

Now: Atwater lives in Atlanta and works as a money manager for an investment company.

	4	A TWAT	ER'S D	ENVER	BRON	cos f	RECOR	<u>RD</u>	
Games	Starts	Solo	Assist	Total	Sacks	Int.	Yds.	Avg.	TD
155	155	818	483	1,301	5.0	24	408	17.0	1
		ATW	ATER'S	NFL (CAREE	R RE	CORD		
Games	Starts	Solo	Assist	Total	Sacks	Int.	Yds.	Avg.	TD



THEN: Terrell Davis was inducted as the 21st member of the Ring of Fame in 2007 after establishing himself as the Denver Broncos' all-time leading rusher while spending his entire eight-year career with the team from 1995-2002. Selected by the Broncos in the sixth round (196th overall) of the 1995 NFL Draft from the University of Georgia, Davis rushed for at least 1,000 yards in each of his first four seasons, including the 1998 campaign in which he totaled the fourth-most rushing yards (2,008) in a season in NFL history to earn league MVP honors. That year, he also set a club record with 21 rushing scores. The threetime Pro Bowl and first-team All-Pro selection (1996-98) finished his career with a franchise-record 7,607 rushing yards and 60 rushing touchdowns on 1,655 carries (4.6 avg.) in 78 regular-season games (77 starts) as a key member of the Broncos' back-to-back Super Bowl championship teams (1997-98). His 97.5-yard rushing average in regular-season games is the third best in NFL history (min. 75 games), trailing only Pro Football Hall of Fame members Jim Brown and Barry Sanders. A three-time semifinalist for the Pro Football Hall of Fame (2008-10), Davis owns three of the top-five single-season rushing



outputs in Broncos annals as well as the club's single-season scoring record (138 pts., 1998). In the postseason, Davis was equally as impressive, totaling at least 100 rushing yards in seven of his eight career playoff appearances, including his 157-yard, three-rushing touchdown performance against Green Bay in Super Bowl XXXII to earn game MVP honors. He averaged an NFL-record (min. 5 games) 142.5 rushing yards per game in the postseason for his career, totaling a clubrecord 1,140 rushing yards on 204 carries (5.6 avg.) with 12 touchdowns. Davis, who played his first collegiate season at Long Beach State before transferring to Georgia, ranks first in Broncos history in career 100-yard rushing games (41). first in rushing touchdowns (60), second in overall touchdowns (65) and second in vards from scrimmage (8.887).

Now: Davis lives in Los Angeles and serves as an analyst on the NFL Network's NFL Total Access.

DAVIS' DENVER BRONCOS CAREER RECORD

RUSHING **Avg.** 7.6 78 77 1,655 7,607 4.6 71t 169 1,280 35



THEN: Austin "Goose" Gonsoulin was one of the four original Ring of Fame inductees in 1984 and was recognized for his splendid play at safety for seven seasons. Gonsoulin was one of the original Broncos from the 1960 season and was one of three original Broncos still with the team at the start of his final year with the club in 1966. At the end of his Broncos career, he was the all-time American Football League leader in interceptions with 43 and still ranks second in club history in that category. His 11 pickoffs in 1960 as a rookie are still a Denver club record, and he shares the team and NFL record for interceptions in a game with four, a feat he accomplished on Sept. 18, 1960, at Buffalo. He also had three interceptions in a game against Kansas City on Oct. 11, 1964. Gonsoulin led the Broncos in interceptions four times in his career, including in consecutive seasons from 1962-63, and currently ranks fifth in club history with 542 career interception return yards. He was an All-AFL choice in 1960, '62 and '63 while also being named to the AFL All-Star Game from 1961-64 and in '66. His amazing durability and toughness enabled him to start 61 consecutive games at one point in his career.

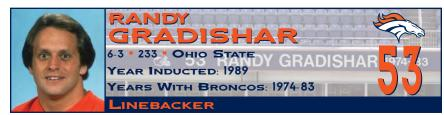


Gonsoulin played one season with San Francisco in 1967 after his Broncos career concluded. A native of Port Arthur, Texas, he was captain of his college team at Baylor University.

Now: Gonsoulin has retired from running a Texas construction company, which he operated after his retirement from football.

GONSOULIN'S DENVER BRONCOS RECORD

N/A 1.0 GONSOULIN'S NFL CAREER RECORD



THEN: Randy Gradishar was the only Ring of Fame inductee in 1989 in recognition of his outstanding 10-year career (1974-83) at linebacker for the Broncos. He was among the 15 finalists for the Pro Football Hall of Fame balloting in 2003 and 2008 as well as one of the 25 semifinalists for the Class of 2005, 2006 and 2007. Gradishar earned seven Pro Bowl selections, a total that was the most by a Bronco at the end of his career (currently ties for third), and he is the Broncos' all-time leader in tackles with 2,049. He led the Broncos in tackles for a franchise-record nine consecutive years from 1975-83 and averaged 222 tackles per season during that stretch. His 286 tackles during the 1978 campaign still stand as the Broncos' single-season record. Selected by the Broncos in the first round (14th overall) of the 1974 NFL Draft, Gradishar never missed a game, playing in 145 in a row. He accounted for 33 turnovers (20 INTs, 13 FR) during his 10year career, and that total tied for the fourth most by an NFL linebacker in that span. Voted the NFL Defensive Player of the Year in 1978 by AP, UPI, Pro Football Weekly and NEA (George Halas Award), Gradishar helped the Broncos to four playoff berths (1977-



79, '83), two division titles (1977-78) and an appearance in Super Bowl XII during the 1977 season. His teammates also voted him defensive MVP in 1978 and '80. While at Ohio State, Gradishar was referred to by Head Coach Woody Hayes as "the best linebacker I ever coached at Ohio State." A three-year starter for the Buckeyes and a consensus All-American as a senior, Gradishar received Academic All-America honors in college. He was president of the Denver Broncos Youth Foundation from 1982-92 and was inducted into the College Football Hall of Fame in 1998.

DENVER

BRONCOS

Now: Gradishar joined the Phil Long Dealerships as Leadership Manager in December 1997, a position in which he helps train, equip and support employees in the quest to achieve their goals and objectives. He also is instrumental in the Phil Long Community Fund, which operates in conjunction with Denver Broncos Charities to make an investment back into the communities with which it does business, as well as the Phil Long University, furnishing employees with career opportunities through quality education and state-of-the-art training. Gradishar and his wife, Beth. make their home in Denver. He has three children: Paige, Meredith and Mark.

GRADISHAR'S DENVER BRONCOS CAREER RECORD

Games	Starts	Tackles	Sacks	Int.	Yds.	Avg.	TD	Fum. Rec.	Fum TD	Def. TD
145	134	2.049	19.5	20	335	16.8	3	13	1	4




THEN: Rich Jackson was one of the four original Ring of Famers who were inducted in 1984 and was recognized for his six outstanding seasons with the Broncos from 1967-72. He was considered by many as the best defensive end in professional football during his prime. Known as "Tombstone," Jackson was the first Bronco to be named to the All-NFL first team in 1970. His 43 sacks as a Bronco were the most by any player in club history at the conclusion of his career and currently tie for ninth. He entered the AFL in 1966 with Oakland, playing in five games, before spending the next six seasons with Denver after the Broncos acquired him in a trade. Jackson posted his career high in quarterback sacks in 1969 with 11 and had 10 sacks in both '68 and '70. He was voted All-AFL in 1968 and '69 in addition to starting in the 1970 Pro Bowl. He made the Pro Bowl again in 1971 despite playing in only seven games due to a knee injury that eventually forced him out of football. That season, he was graded by the Broncos' coaches as the team's most efficient tackler as he made the stop on 97 percent of his opportunities. Tabbed the Colorado Sports Hall of Fame Pro Athlete of the Year in 1970, Jackson played



the first four games of the 1972 season with the Broncos before being traded to Cleveland for a 1973 third-round draft choice (Paul Howard). He played in each of the final 10 games for the Browns in 1972 during his final NFL season. He was a standout end at Southern University on both sides of the ball and also was the NAIA shot-put champion.

Now: Jackson is a school administrator in New Orleans, where he and his wife, Katherine, reside.





THEN: Tom Jackson was the only player inducted into the Denver Broncos Ring of Fame in 1992. "TJ" always was one of the most popular players among his teammates, who voted him most inspirational player six consecutive seasons (1981-86). Selected by the Broncos in the fourth round (88th overall) of the 1973 NFL Draft from the University of Louisville, Jackson finished his 14-year career (1973-86) having played the most games in Broncos history at 191 and currently stands fourth on that list. He also finished his career tied for second in games started by a Bronco with 177 (currently tied for fifth) and is one of only five Broncos to wear the Denver uniform for at least 14 seasons. Jackson, who started every possible game in a season seven times for his career, made three consecutive Pro Bowl appearances from 1977-79 and was named first-team All-Pro twice (1977-78). He also was named by his teammates as Denver's defensive MVP in 1974, '76 and '77. The linebacker helped the Broncos to six playoff berths (1977-79, '83-84, '86), four division titles (1977-78, '84, '86) and two Super Bowls (XII) in 1977,




XXI in '86). He was a key member of the 1977 squad that posted a 12-2 regular-season record en route to earning the franchise's first-ever playoff berth and advancing to Super Bowl XII against the Cowboys. Jackson is tied with felow Ring of Famer Randy Gradishar for the most interceptions in Broncos history by a linebacker with 20, a career total that currently ties for the 10th highest by any player in club annals. His seven interceptions in 1976 mark the highest single-season total by a linebacker in Broncos history. Jackson finished among Denver's top five tacklers during 11 consecutive seasons from 1974-84 and recorded a career-high 169 stops in 1980. Upon his retirement following the 1986 season, he was fifth on the Broncos' all-time sack list with 44 and currently is eighth on that chart. Jackson joined the Broncos after a standout career at Louisville, where he was a three-time all-conference selection.

Now: Jackson is one of the most recognizable and respected NFL analysts on television and works for ESPN, where he was the co-host of its award-winning "Sunday NFL Countdown" and "NFL PrimeTime" shows. Tom, his wife Jennifer and their daughters, Taylor and Morgan, reside in Cincinnati, Ohio.

JACKSON'S DENVER BRONCOS CAREER RECORD

 Games
 Starts
 Sacks
 Int.
 Yds.
 Avg.
 TD

 191
 177
 44.0
 20
 340
 17.0
 3



THEN: Charley Johnson was one of three inductees into the Denver Broncos Ring of Fame in 1986 along with fellow quarterback Frank Tripucka and defensive end Paul Smith. Johnson came to Denver in 1972 from Houston in exchange for a third-round draft choice, and the trade at that time was regarded as the most important in franchise history. He quarterbacked the Broncos to their first winning season (7-5-2 in 1973), a landmark moment in the first 14 years of club annals. Johnson set a Broncos record for passing accuracy in 1974 by completing 55.7 percent of his attempts. He made the All-AFC team picked by UPI and *Pro Football Weekly* after the 1973 season while being chosen by his teammates as the Broncos' most valuable offensive player. Johnson once threw for 445 yards in a game (vs. Kansas City, 11/18/74), marking the fourth-highest single-game passing total in team history, and recorded four 300-yard passing games for his career. He also threw a touchdown pass in 10 consecutive games from 1973-74, a Broncos record at the time and a streak that currently ties for the sixth longest in club history. He finished his Broncos career with 7,238 passing yards, which currently rank



seventh in team history, and 52 touchdown passes, which currently rank sixth in club annals. He had a 20-18-3 (.524) record as a starter with Denver and averaged an impressive 7.46 yards per pass attempt, which is the third-best career mark by a Bronco. During the 1974 campaign, Johnson averaged a career-best 8.07 yards per pass attempt (244-1,969) that currently is the fourth-best single-season mark in Broncos history. A draft choice of the St. Louis Cardinals, Johnson played his first professional season with that club in 1961 and set many passing records during nine years with the team. He was traded to Houston before the 1970 season and was with the Oilers for two years before joining the Broncos. Johnson was a star quarterback at New Mexico State University, where he led his team to two Sun Bowl titles.

Now: Dr. Charley Johnson is a professor in the chemical engineering department and assistant to the president for athletics at New Mexico State University in Las Cruces, N.M. He was inducted into the New Mexico Sports Hall of Fame in January 2009.

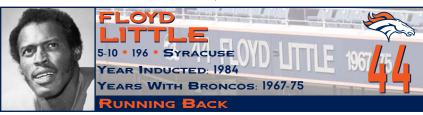
<u>_</u>	OHNS	ON'S	DENVE	ΞR	BRO	ONCO	s Re	CORE	2
			_						

Games 54	Starts 41	Att. 970	Comp. 517	Yards 7,238	Pct. 53.3	TD 52	INT 52	LG 90t	Rtg. 73.1
	<u>J</u> .	OHNSO	n's Ni	FL CA	REER	REC	ORD		
Games 165	Starts 124	Att. 3.392	Comp. 1.737	Yards 24,410	Pct. 51.2	TD 170	INT 181	LG 90t	Rtg. 69.2

DID YOU KNOW?

The record for most years of service on the Broncos' coaching staff is 21, held by Mike Shanahan. He was an assistant with the Broncos from 1984-87 and from '89-91 before serving as head coach from 1995-2008.

Shanahan and Joe Collier are the only two individuals to coach at least 20 years for the Broncos. Collier served on Denver's coaching staff in several capacities for 20 seasons from 1969-88.



Then: Floyd Little, named to the Pro Football Hall of Fame Class of 2010, was one of the four original Denver Broncos Ring of Fame inductees from 1984 and joins John Elway and Frank Tripucka as one of three Broncos whose jersey number is retired. A first-round (sixth overall) draft choice of the Broncos in 1967 from Syracuse University, Little was the first No. 1 draft pick ever signed by the Broncos and was widely regarded as "The Franchise" for much of his nine-year career in which he established himself as Denver's first serious threat at running back. A Pro Bowl participant from 1970-71 and in '7s. Little twice played in the AFL All-Star Game (1968-69) and was named the Colorado Sports Hall of Fame Pro Athlete of the Year in 1972. He finished his Broncos career ranked No. 1 on the franchise's all-time list for rushing attempts (1,641), rushing yards (6,323) and rushing touchdowns (43), and he now ranks second in each behind Terrell Davis. Among professional football players from 1967-75, only 0.J. Simpson totaled more rushing yards than Little, who also posted the fourth-most rushing scores in football during that time. He led Denver in rushing for seven consecutive seasons from 1967-



73, marking the longest such streak in club history, and at the time of his retirement ranked seventh in NFL annals in career rushing yards. In 1971, Little led the NFL in rushing with a career-best 1,133 yards after capturing the AFC rushing crown a year earlier with 901 yards in 1970. He set a Broncos career record with 54 total touchdowns (43 rush, 9 rec., 2 ret.) that currently rank fourth on their all-time list while finishing his career third on their all-time scoring list with 324 points (currently ninth). He also set a team record with 12,173 career all-purpose yards, a mark that stood until Rod Smith passed him in 2006, and finished his career as the Broncos' all-time leader in career kickoff return yards (2,523—currently second). A three-time All-American at Syracuse, Little followed in the footsteps of Jim Brown and Ernie Davis as a superstar tailback for the Orangemen. He shattered most of the records set by his predecessors, rushing for 2,704 yards, totaling 582 receiving yards, returning punts for 845 yards and kickoffs for 797 yards, and recording 19 passing yards—for a total of 4,947 yards.

Now: Little owned a Ford dealership for many years in Seattle, where he makes his home.

LITTLE'S DENVER BRONCOS CAREER RECORD

RUSHING RECEIVING KICK RETURNS
Games Starts No. Yds. Avg. LG TD No. Yds. Avg. LG TD
117 93 1.641 6.323 3.9 80t 43 215 2.418 11.2 74 9 104 2.523 24.3 89 0



Then: Karl Mecklenburg joined the Denver Broncos Ring of Fame in 2001 after establishing himself as one of the most outstanding defensive players in franchise history during his 12-year career from 1983-94. Mecklenburg overcame long odds to achieve greatness after being drafted by the Broncos in the 12th round from the University of Minnesota in 1983—the 310th player chosen. After playing defensive end during his first professional season, Mecklenburg was converted to linebacker in 1984. He became a starter by his third season in 1985 and went on to start 141 career games, a total that includes all 16 games in a year during five different campaigns. His 180 career games played with Denver placed him fifth on the club's all-time list at the end of his tenure with the team (currently ninth). Mecklenburg was voted to play in six Pro Bowls (1985-87, '89, '91, '93), a total that ties for the fifth highest by a player in team history. He was named All-AFC and All-NFL four times (1985-87, '89) and was tabbed the 1986 AFC Player of the Year by Football News. Mecklenburg helped Denver to seven postseason appearances (1983-84, '86-87, '89, '91, '93), five division titles (1984, '86-87, '89, '91)



and three Super Bowl berths (XXI in 1986, XXII in '87, XXIV in '89). He finished his career with 1,145 tackles (787 solo) as well as a franchise-record 79.0 sacks. Mecklenburg's career high of 13 sacks came in 1985 and were a franchise single-season record (currently tied for the sixth most in a year in club history), and he posted eight seasons with at least seven sacks. He recorded 11 multiple-sack games and is the only player in team annals to record four sacks in a game twice in his career. Mecklenburg posted 100 tackles in a season six times, including a career and team-high 143 stops in 1989. Mecklenburg began his collegiate career at Augustana (S.D.) College before transfer-

ring to Minnesota, where he earned second-team All-Big Ten honors as a senior in 1982.

Now: Mecklenburg has been very active locally since his retirement in 1994. He coaches high school football on the staff at Kent Denver School, is a motivational speaker and does promotional work for several local businesses. Mecklenburg and his wife, Kathi, have a son, Luke, and a daughter, Kelsey.

MECKLENBURG'S DENVER BRONCOS CAREER RECORD

Games	Starts	Solo	Assist	Total	Sacks	Int.	Yds.	Avg.	TD
180	141	787	358	1,145	79.0	5	128	25.6	0



Then: Craig Morton was one of three Broncos Ring of Fame inductees in 1988 along with fellow teammates Haven Moses and Jim Turner. Morton, who joined the Broncos from the New York Giants in a 1977 trade, was Denver's starting quarterback for most of the period from 1977-82 and led the team to its first postseason and Super Bowl berth (XII vs. Dallas) in 1977 when he guided the Broncos to a 12-2 regular-season record and home playoff wins against Pittsburgh and Oakland that year. Morton, who played for the Cowboys from 1965-74, earned a variety of awards for his performance in 1977, including AFC Most Valuable Player honors after ranking fourth in the league in passer rating (82.0). During his career with Denver, he led the team to two division titles (1977-78) and three playoff berths (1977-79). Morton finished his Broncos carranked first in passing yards (11,895 - currently second), touchdown passes (74 - currently second), pass attempts (1,594 - currently fourth), completions (907 - currently fourth) and total offense (12,155 - currently fourth). His 41 career regular-season wins as the Broncos' starting quarterback mark the second-highest total in club history, and his .641 winning percentage as Denver's signal caller (41-23) is the third best in fran-



chise annals. In 1981, the quarterback led the NFL with an 8.50 yards per attempt average, a figure that stands as the second-highest single-season total in Broncos history, and threw for a career-high 3.195 yards. Morton once completed 16 consecutive passes in a game and had a streak of nine consecutive games with a touchdown pass. He was a consensus All-American at the University of California, where he also starred in baseball.

Now: Morton resides in San Francisco and works for the University of California, assisting with its fundraising efforts.

	Mo	RTON	DEN	ER BE	ONC	s R	ECOR	D	
Games	Starts	Att.	Comp.	Yards	Pct.	TD	INT	LG	Rtg.
72	64	1,594	907	11,895	56.9	74	65	95t	79.1
	N	/lorto	n's N F	FL CAF	REER	REC	ORD		
Games 203	Starts 144	Att. 3.786	Comp.	Yards 27.908	Pct. 54.2	TD 183	INT 187	LG 95t	Rtg. 73.5



THEN: Haven Moses was inducted into the Denver Broncos Ring of Fame in 1988 as part of a three-member class that included quarterback Craig Morton and kicker Jim Turner. Moses played 10 seasons for the Broncos from 1972-81 as one of their primary wide receivers after joining the team from Buffalo, where he played his first four professional seasons. He finished his Broncos career ranked third in receptions (302 - currently ninth) and receiving yards (5,450 - currently eighth) while tying for first in receiving touchdowns with 44 (currently tied for fourth). His yards-per-reception average for his Denver career was 18.0, which marks the second-highest career total in franchise history, and he averaged more than 19 yards per catch in three consecutive seasons from 1976-78. Moses, who helped Denver to three playoff berths (1977-79), two division tiltles (1977-78) and its first-ever Super Bowl berth (XII vs. Dallas during the 1977 season), was a key member of the first winning season in Broncos history in 1973 (7-5-2) when he caught a career-high eight touchdown passes to earn Pro Bowl honors. In 1979, he had career bests in receptions (54) and receiving yards (943). Moses was a two-year letterman and an All-



American as a wide receiver and defensive back at San Diego State University.

Now: Moses is Director of Development for the Denver Police Activities League. He previously worked for the Archdiocese of Denver and is very active in the community with involvement in various community projects.

<u> </u>	Moses'	DENVE	R BRON	ICOS R	ECORE	2
mes 40	Starts 127	Rec. 302	Yds. 5.450	Avg. 18.0	LG 64t	T
40		302 SS' NFL	-,		0.11	4

8.091



Then: Gerald H. Phipps became the first and only non-player to be inducted into the Denver Broncos Ring of Fame in 1985. Under the guidance of Phipps and his brother Allan, the Broncos rose from their less than auspicious beginnings to the top of the American Football Conference after Phipps purchased the club on Feb. 15, 1965. In 1977, the Broncos posted a 12-2 regular-season record and advanced to the playoffs for the first time in franchise history en route to claiming their first-ever AFC Championship and appearing in their first Super Bowl (XII vs. Dallas). Denver won the AFC West title in 1977 and '78 with Phipps as owner, and the club made three consecutive playoff appearances (1977-79). Under Phipps, the Broncos ultimately rose to a position as one of the NFL's most stable franchises after recording the first winning season in club history under his direction in 1973 (7-5-2 record). With the success of the Broncos, the doors were opened for major league teams from other sports to grab a piece of the Denver sports pie. Following the takeover by the Phipps brothers, Denver Broncos season ticket sales improved from 8,002 in 1964 to 22,905 in 1965. Broncos



season tickets were sold out for every season under Phipps from 1970-81 and grew to 73,380 in 1981. Denver's home attendance grew to 598,224 in his final year overseeing the club in 1981. Before purchasing the Broncos, Phipps was the president of the Gerald H. Phipps Inc. Construction Company, which he continued to operate. Phipps was born March 4, 1915, in Denver, Mr. Phipps passed away on Aug. 6, 1993.



THEN: Shannon Sharpe was elected as the 22nd member of the Denver Broncos Ring of Fame on May 12, 2009, after 12 record-setting seasons with the club from 1990-99 and 2002-03. A finalist for the Pro Football Hall of Fame in 2009 and '10, Sharpe tied a Broncos record with seven consecutive Pro Bowl selections from 1992-98 while becoming the NFL's all-time leader in receptions, receiving yards and receiving touchdowns by a tight end (currently second to Tony Gonzalez). A key member of the Broncos' back-to-back Super Bowl championship teams from 1997-98, Sharpe also was a four-time first-team All-Pro selection by the Associated Press as a Bronco. In 172 career regular-season games (139 starts) with Denver, he registered the second-most receptions (675), receiving yards (8,439) and receiving touchdowns (55) by a player in club annals, trailing only wide receiver Rod Smith. He also played two seasons with Baltimore from 2000-01, earning the third Super Bowl ring of his career during the 2000 campaign and his eighth trip to the Pro Bowl in 2001 with the Ravens. For his 14-year NFL career, Sharpe played 204 regular-season games (169 starts) and had 815 receiving from 10.060 yards (12.3 avg.) with 62 touchdowns. Sharpe owns more receptions.



receiving yards, receiving touchdowns, Super Bowl wins and Pro Bowl selections than any of the seven tight ends enshrined in the Pro Football Hall of Fame. Selected by the Broncos in the seventh round (192nd overall) of the 1990 NFL Draft from Savannah State University, Sharpe was named the first-team tight end on the NFL 1990s All-Decade Team as chosen by the Hall of Fame Selection Committee members.

Now: Sharpe is a commentator for CBS Sports' NFL coverage and resides in Glennville, Ga.


N/A

164


14

SHARPE'S DENVER BRONCOS RECORD

Games 172	Starts 139	Rec . 675	Yds. 8,439	Avg. 12.5	LG 82t	
	SHARPE	s NF	L CARE	ER RE	CORD	
Games	Starts	Rec.	Yds.	Avg.	LG	TI
204	160	815	10.060	123	82t	6



THEN: Dennis Smith was inducted into the Denver Broncos Ring of Fame in 2001, honoring his stellar 14-year career with the club during which he established himself as one of the most feared safeties in the NFL. A ferocious hitter, Smith was voted to six Pro Bowls (1985-86, 89-91, '93) that tie for the fifth most by a player in Broncos history. The four-time All-NFL choice (1985-86, '89, '93) was a key part of seven playoff teams, five division champions and three Super Bowl teams (XXI in 1986, XXII in '87, XXIV in '89) with Denver. Selected by the Broncos in the first round (15th overall) of the 1981 NFL Draft from the University of Southern California, Smith finished his career ranked third all time in games played (184) by a Bronco and fifth in games started (170), and he currently ranks sixth in club annals in both categories. The safety also is one of just four players in the history of the Broncos to play at least 14 seasons with the club. Smith's 30 career interceptions and 431 career interception return yards both were the fifth-highest totals at the time of his retirement (currently both sixth). Smith's career totals also include 1,171 tackles (794 solo) and 15 sacks. He posted a career-high five



sacks in 1983, a career-high five interceptions in '91 and a career-high 120 tackles in '92. For his career, Smith recorded five seasons with at least 100 tackles. He was a consensus All-America choice in 1980 as a senior at USC, where he lettered four times in football and three times in track.

Now: Smith and his wife, Andre, have two children: Tiffany Diamond (25) and Armani Joseph (22), and reside in Hollywood Hills, Calif. Dennis and Andre own and manage a number of properties in Southern California and also give their time and financial support to the Make-A-Wish Foundation and Covenant House, a home for kids in need.

SMITH'S DENVER BRONCOS CAREER RECORD

Games	Starte	Solo	Acciet	Total	Sacks	Int	Vde	Δvn	TD	Fum. Rec.	Fum TD	Dof TD
184	170	794	377	1.171	15.0	30	431	14.4	0	17	1	1



THEN: Paul Smith was inducted into the Denver Broncos Ring of Fame in 1986 along with quarterbacks Frank Tripucka and Charley Johnson. The defensive tackle recorded 55.5 sacks with the Broncos from 1968-78, finishing his 11-year career in Denver ranked second in that category (currently seventh). He posted 10.5 sacks in 1972 and 11 sacks in '73, propelling him to back-to-back Pro Bowl selections, while registering a careerhigh 12 sacks during the '71 campaign. Smith did not miss a game for five consecutive seasons from 1969-73, appearing in all 70 contests during that period. He saw action in 12 games during the 1977 campaign, a season in which the AFC West-champion Broncos reached the playoffs for the first time in club history and played in Super Bowl XII against the Cowboys. Smith was one of the team's defensive leaders during the years when Denver was building the foundation for defensive excellence with the famed "Orange Crush." His head coach, John Ralston, once said that Smith was "the finest defensive tackle in pro football," and the lineman was known for being one of the quickest defensive tackles in the NFL. Smith's 11-year career was the longest in Broncos



annals until he was surpassed by fellow Ring of Famer Billy Thompson. He was the first 10-year man in Broncos history after joining the club as a ninth-round selection (222nd overall) in the 1968 NFL Draft from the University of New Mexico. Smith finished his professional career by playing two seasons with Washington from 1979-80. Smith passed away on March 14, 2000.

SMITH'S DENVER BRONCOS RECORD

Games Starts Sacks Int. Yds. Avg. TE
133 72 55.5 1 6 6.0 0

SMITH'S NFL CAREER RECORD

Games Starts Sacks Int Yds Avn. TE

N/A



Then: Lionel Taylor, one of the original Broncos, was one of the original Ring of Famers after being inducted with the inaugural class in 1984. He finished his seven-year Broncos career (1960-66) as the franchise's all-time leader in receptions (543) and receiving yards (6,872), records he held until 1999 when he was eclipsed by Shannon Sharpe and most recently by Rod Smith. In addition, he set a Broncos record for career touchdown receptions with 44, a mark that now ties for the fourth highest in team history. He caught 92 passes for 1,235 yards (13.4 avg.) with 12 touchdowns in Denver's inaugural 1960 campaign, and his reception total that year stands as the fifth best by a second-year player in NFL history. Taylor followed his impressive 1960 campaign with 100 receptions (1,176 yds.) in 1961 that stood as the franchise record until 2000 and currently tie for sixth on its single-season chart. Regarded by many as the possessor of the best hands in pro football, Taylor led the AFL in receiving for five of the league's first six years of existence. He never caught fewer than 76 passes in a season over those first six years, averaging 84.7 catches from 1960-65 for the highest six-year total in football



history at that time. He totaled AFL/NFL bests in receptions (508) while ranking third in receiving yards (6,424) and tying for eighth in touchdown receptions (43) from 1960-65. A three-time All-AFL selection (1960-61, '65) who played in the league all-star game in 1962, Taylor attended New Mexico Highlands University. He entered the NFL with Chicago in 1959 and played for the Bears as a linebacker for one season before joining the Broncos in 1960. He finished his professional career playing two seasons with Houston from 1967-68.

Now: Taylor makes his home in Albuquerque, N.M. He was an assistant coach on the staff of the championship teams of the Pittsburgh Steelers in the 1970s and was head coach of the England Monarchs of the World League.

T/	YLOR'S	DENVE	R BRO	NCOS F	RECORE	2
Games	Starts	Rec.	Yds.	Avg.	LG	TD
96	N/A	543	6,872	12.7	80t	44
	TAYLOR	's NFL	_ CARE	ER RE	CORD	
Games	Starts	Rec.	Yds.	Avg.	LG	TD
121	N/A	567	7,195	12.7	80t	45



THEN: Billy Thompson, regarded by many as one of the best defensive backs in Denver Broncos history, was the only Ring of Fame inductee in 1987. A third-round draft choice (61st overall) by the Broncos in 1969, Thompson was the first player in team history to play 13 seasons with Denver (1969-81) with that total tying for the sixth highest in franchise annals. A team captain for many years, Thompson finished his career with more starts (178) and games played (179) than any player in Broncos history and currently ranks third and 10th, respectively, in those categories. The safety also had the longest consecutive start and games played streaks (156 games) in Broncos history at the time of his retirement, marks that currently rank first and third, respectively, in club annals. Thompson was a three-time Pro Bowl selection (1977-78, '81) who earned All-NFL honors twice (1977-78) while establishing himself as one of the game's top ballhawks, finishing his career with a club-record 61 takeaways (40 INTs/21 FUM) as a member of teams that reached the playoffs three times (1977-79), won two division titles (1977-78) and appeared in one Super Bowl (XII in 1977). His 40 career interceptions are the third



most by a Bronco in team history, and Thompson stands atop the Broncos' career interception return yardage list with 784 for a 19.6-yard average that is the second best in club history. The safety scored seven defensive touchdowns for his career, reaching the end zone three times on interception returns and four times on fumble recoveries. His three interception return touchdowns tie for the second-highest total in Broncos annals while his four fumble recovery touchdowns stood as the NFL's career record for many years and currently tie for second in league history. As a rookie in 1969, Thompson became the first player in pro football history to lead his league in both kickoff (28.5 avg.) and punt return (11.5 avg.) average in the same season. He finished his career with the second-most punt return yards (1,814), seventh-best punt return average (11.6) and third-best kickoff return average (25.1) in Broncos history. Thompson enjoyed a brilliant career at Maryland State (now Maryland-Eastern Shore), earning All-CIAA honors three times as a defensive back and being named team MVP as a senior. He also twice earned NAIA All-America honors and made All-CIAA three times in baseball as a centerfielder.


Now: Thompson was a college scout for the Broncos for two years before moving into the position of Director of Player Relations and Community Outreach, He is now the club's Director of Community Outreach and Alumni Relations, and in that role coordinates the activities of the Broncos' former players, who remain a vital part of the organization. He works with the Denver Broncos Alumni Council and former Broncos players to integrate their involvement in the club's community outreach programs, which focus on youth, health and hunger initiatives. Thompson is a member of the board of Capital Hill Community Services and volunteers time with the Denver Broncos Boys and Girls Club along with several other non-profit organizations. Thompson and his wife, Cathie, make their home in Highlands Ranch, Colo.

THOMPSON'S DENVER BRONCOS CAREER RECORD

Games	Starts	s S	acks	Int.	Yds.	Avg.	TD	Fum. I	Rec.	Fum TD	Def. TD
179	178		4.0	40	784	19.6	3	21		4	7
		KI	CK RET	URNS				PUNT	RETU	RNS	
	No.	Yds.	Avg.	LG	TD		No.	Yds.	Avg.	LG	TD
	46	1 156	25 1	63	Λ		157	1 814	11 6	60	Ω



THEN: Frank Tripucka—who joined the Denver Broncos Ring of Fame in 1986—is one of the original Broncos, playing for the team from 1960-63. Tripucka led the Broncos to their first-ever .500 season in 1962 (7-7) and represented half of the Tripucka-to-Lionel Taylor passing combination as the duo (both Ring of Famers) went on to set various records together. Tripucka, who joins John Elway and Floyd Little as one of three Broncos whose jersey number is retired, recorded his best statistical season in 1960 when he completed 248-of-478 passes (51.9%) for 3,038 yards with 24 touchdowns. His 3,038 passing yards led the AFL that year while his 24 touchdown passes tied for the second-highest total in the league. The signal-caller was selected to play in the AFL All-Star Game following a 1962 season in which he threw for 2,917 yards to lead Denver to a 7-7 record and a second-place finish in the AFL West. Tripucka's 7,645 passing yards and 51 touchdown passes from 1960-62 marked the second-highest totals in the AFL during those three seasons. Tripucka currently ranks sixth in Broncos history in career passing yards (7,676), fifth in pass attempts (1,277), sixth in completions (662)



and seventh in touchdown passes (51). His five career 300-yard passing games mark the fourth-highest total in franchise history, and he shares the team record for most touchdown passes in a game with five (vs. Buffalo, 10/28/62). His 447 passing yards against Buffalo (9/15/62) stood as the Broncos' single-game record until 2000 and currently tie for third in club annals. A former star at Notre Dame, Tripucka joined the Broncos after playing for Detroit (1949), the Chicago Cardinals (1950-52) and the Dallas Texans (1952).

Now: Tripucka is a retired beer distributor. He currently resides in New Jersey.

TRIBLICKA'	C DENVED	Provided	PECODO

	I KII	OCKA:	5 DEN	VER DE	CONC	<u> </u>	ECUP	<u>(D</u>	
Games	Starts	Att.	Comp.	Yards			INT	LG	Rtg.
44	42	1,277	662	,			85	96t	55.9
	T	RIPUCK	A'S NE	FL CA	REER	REC	ORD		
Games	Starts	Att.	Comp.		Pct.	TD	INT	LG	Rtg.
75	M/A	1 7/15	970	10 202	EO 4	60	101	OC+	E2 2

DID YOU KNOW?

During their 39-38 win against San Diego on Sept. 14, 2008, the Broncos became the third team in NFL history to give up the opportunity for a tie and win a game with a successful two-point conversion.



THEN: Jim Turner, a 1988 inductee into the Denver Broncos Ring of Fame, ranks as one of the most prolific kickers of all time in professional football. He never missed a game as a pro and finished with a streak of 228 consecutive appearances, including 130 in nine seasons (1971-79) with the Broncos, for whom he scored 742 points to establish himself as Denver's all-time scoring leader until Jason Elam passed his mark in 1999. Turner also ranks behind only Elam in Broncos history in career field goals made (151) and extra points made (283). Turner's 151 field goals made with Denver from 1971-79 marked the fourth-highest total in the NFL during that period while his 742 points scored were the fifth most in the league over that span. In 1977, Turner helped Denver post a 12-2 regular-season record to earn the franchise's first-ever playoff appearance en route to advancing to Super Bowl XII against Dallas. Turner was a key part of Broncos squads that earned a total of three playoff appearances (1977-79) and two division titles (1977-78). Named the Broncos' special teams MVP in 1975, Turner ioined Denver in 1971 after the club acquired him in a trade from the New York Jets.

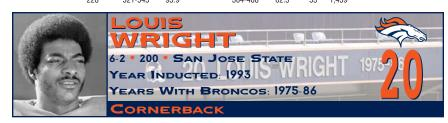


He played seven seasons for the Jets (1964-70), helping lead the club to a victory in Super Bowl III against Baltimore. At the time of his retirement, Turner ranked second in NFL career scoring with 1,439 points (currently 18th) as well as second in field goals with 304 (currently tied for 18th). Turner kicked 521 career extra points (currently 18th in NFL history) and was the fourth player to ever reach the 500 mark. Before entering the NFL, Turner was a three-time letterman as a quarterback at Utah State University in the early 1960s.

Now: Turner resides in the Denver area and is active in the community. He is an academic tutor at Jefferson Senior High School and is involved with the NFL's Play it Smart program.

TURNER'S DENVER BRONCOS RECORD

PAT (CONVERSIONS	3	FIELD GOALS	
Games	NoAtt.	Pct.	NoAtt. Pct. LG F	ts.
130	283-301	94.1	151-232 65.1 53 7	742
	Tur	RNER'S	NFL CAREER RECORD	
PAT (CONVERSIONS	3	FIELD GOALS	
Games	NoAtt.	Pct.	NoAtt. Pct. LG F	ts.
228	521-5/12	95.9	201-122 62 53 17	120



THEN: Louis Wright was named to the Denver Broncos Ring of Fame in 1993 following an electrifying 12-year career (1975-86) with the club as a cornerback. Selected by the Broncos in the first round (17th overall) of the 1975 NFL Draft from San Jose State University, Wright was a five-time Pro Bowl choice (1977-79, '83, '85) and is one of nine players in franchise history to be selected to at least five Pro Bowls. He was named All-NFL by The Sporting News, Pro Football Weekly and the NEA in 1977, a year in which he was a key member of Denver's 12-2 team that became the first in franchise history to make the playoffs en route to reaching Super Bowl XII against Dallas. For his career, Wright helped the Broncos earn six playoff berths (1977-79, '83-84, '86), four division titles (1977-78, '84, '86) and two Super Bowl appearances (XII in '77 and XXI in '86). He received All-AFC honors from UPI in 1985 after posting five interceptions that year while his teammates voted him Denver's MVP on defense following both the 1982 and '84 seasons. Wright played 166 career games as a Bronco, including 163 starts that ranked fourth in club history at the time of his retirement and currently stand



eighth. The defensive back played every game in a season eight times, including the 1983 campaign in which he recorded a career and team-high six interceptions. Wright's 26 career interceptions rank eighth in club history while his 360 career interception return yards are eighth on Denver's all-time list. He recovered 11 fumbles for his career and scored twice on fumble recoveries for touchdowns. At San Jose State, Wright was a two-time letterwinner as a defensive back. He also won two letters in track and once ran the 100 meters in 9.6 seconds.





BRONCOS

Now: Wright teaches at Mrachek Middle School in Aurora, Colo., where he currently resides. He also is an assistant coach for the Rangeview High School football team.

WRIGHT'S DENVER BRONCOS CAREER RECORD

Games	Starts	Sacks	Int.	Yds.	Avg.	TD	Fum. Rec.	Fum TD	Tot. TD
166	163	3.0	26	360	13.8	1	11	2	4*

^{*} Includes a blocked field goal returned for a touchdown (vs. S.D., 11/17/85)



THEN: Gary Zimmerman, named to the Pro Football Hall of Fame Class of 2008, was inducted into the Denver Broncos Ring of Fame in 2003. He played tackle for the Broncos for five seasons (1993-97) and became the first offensive lineman in the history of the franchise to be honored with inclusion in the Ring. A finalist for the Pro Football Hall of Fame from 2003-04 and '06-07 before he joined John Elway as the second HOF inductee who spent a primary portion of his career in Denver, Zimmerman was acquired by the Broncos in a trade from Minnesota on Aug. 24, 1993, after playing his first seven years with the Vikings. He was named to the Pro Bowl three times (1994-96) as a Bronco and helped the franchise to its first-ever World Championship with a victory over Green Bay in Super Bowl XXXII during his final season in 1997. Zimmerman, who started all 76 games played as a Bronco, helped Denver lead the NFL in total yards twice (1996-97) and record three consecutive top-5 league rushing rankings (1995-97), including an NFL-best mark in 1996. During his 12 career seasons in the NFL from 1986-97, Zimmerman started all 184 games played and was named to



seven Pro Bowls (1987-89, '92, '94-96) while receiving first or second-team All-Pro honors eight times. He holds the unique distinction of being one of only a handful of players to be named to two NFL All-Decade Teams (1980s and 1990s). Picked in the first round (third overall) of the 1984 supplemental draft by the New York Giants, his signing rights were traded to the Vikings for two second-round picks in the 1986 draft. He spent two seasons with the L.A. Express of the USFL before reporting to Minnesota, where he began a streak of 169 consecutive starts that lasted until 1996 when surgery sidelined him. Zimmerman, who helped the Vikings lead the NFC in rushing in 1991, anchored offensive lines that blocked for a conference's leading passer four times during his career (1986, '88, '93, '96). He played at the University of Oregon, where he received first-team All-Pacific-10 Conference honors as a senior.

Now: Zimmerman and his family make their home in Bend. Ore.

ZIMMERMAN'S DENVER BRONCOS RECORD

Games Starts 76 76

ZIMMERMAN'S NFL CAREER RECORD

Games Starts 184 184

E	BRONCOS	ALL-T	IME TWO	-Point Con	VERSIO	и H isto	ORY
	BRON			1	OPPON		
Year	Md.	Att.	Pct.	Year	Md.	Att.	Pct.
1994	3	8	37.5	1994	5	8	62.5
1995	2	3	66.7	1995	Ũ	2	0.0
1996	0	1	_0.0	1996	2	6	33.3
1997	4	5	80.0	1997	0	0	0.0
1998	1	3	33.3	1998	2	7	28.6
1999	1	1	100.0	1999	1	3	33.3
2000	2	5	40.0	2000	0	2	0.0
2001	3	4	75.0	2001	0	1	0.0
2002	Ō	2	0.0	2002	1	5	20.0
2003	Ĭ	ī	100.0	2003	2	3	66.7
2004	Ò	Ò	0.0	2004	0	3	0.0
2005	ĭ	ž	50.0	2005	Ŏ	ĭ	0.0
2006	Ó	ō	0.0	2006	ĭ	ż	50.0
2007	ň	ĭ	0.0	2007	ġ	3	100.0
2008	2	ż	100.0	2008	ĭ	2	50.0
2009	ñ	5	0.0	2009	'n	ก็	0.0
TOTALS	20	40	50.0	TOTALS	18	48	37.5

DENVE



BRONCO

Broncos All-Time Draft Choices

NUMBER OF DRAFT CHOICES PER SCHOOL

- 18 Florida
- 14 Colorado
- 13 Georgia, Houston, Miami (Fla.), Nebraska, Southern California
- 12 Michigan State
- 11 Louisiana State, Washington
- 10 Arizona State, Notre Dame
- 9 Arkansas, Michigan, Purdue
- 8 Clemson, Maryland, Minnesota, Mississippi, Oregon, Texas, Utah State, Virginia Tech, Washington State
- 7 Arizona, Baylor, Georgia Tech, Iowa, Kansas, Ohio State, Syracuse
- 6 Auburn, Boise State, Brigham Young, Florida A&M, North Carolina, Oklahoma, San Diego, Tennessee, Virginia
- 5 Alabama, Alcorn State, Boston College, California, Grambling, Illinois, Mississippi State, Northwestern, Oklahoma State, Penn State, Pittsburgh, San Jose State, Texas A&M, Texas Christian, UCLA
- 4 Arkansas State, Bowling Green/Bowling Green State, Colorado State, Florida State, Idaho, Iowa State, Jackson State, Kentucky, Louisville, Maryland-Eastern Shore, Northern Arizona, Oregon State, Pacific, South Carolina, Southern, Stanford, Texas A&I/Texas A&M Kingsville, Texas Tech, Tulsa, Utah, Wyoming
- 3 Detroit, Duke, Indiana, Kansas State, Miami (Ohio), Montana State, North Texas State, Rice, Richmond, Tennessee State, Texas-El Paso, Toledo, Tulane, Weber State, Wisconsin
- 2 Alabama A&M, Bakersfield J.C., Boston University, Central Florida, Central State (Okla.), Cincinnati, Fresno State, Hawaii, Hillsdale, Hofstra, Holy Cross, Idaho State, Kent State, Marshall, Massachusetts, Nevada-Las Vegas, New Mexico, New Mexico State, North Carolina Central, North Dakota, Ohio, Southern Mississippi, Tuskegee, Villanova, Wake Forest, Western Illinois, Western Michigan
- 1 Abilene Christian, Air Force, Akron, Albany State, Albion, Arkansas-Pine Bluff, Augustana (S.D.), Ball State, Benedictine, Bloomsburg, C.W. Post, Cal. State-Humboldt, Central Michigan, Colorado College, Cornell College (Iowa), Dayton, Delaware State, Denver, Drake, Dubuque, East Carolina, Eastern Illinois, Elon College, Evansville, Findlay, Florence State, Fort Valley State, Furman, Harding, Howard, Howard Payne, James Madison, Kutztown, Lamar, Liberty, Long Beach State, Louisiana Tech, Maine, McNeese State, Memphis State, Middle Tennessee State, Mississippi Valley State, Mississippi College, Morgan State, Muskingum, Northeastern Louisiana, Northeastern Missouri State, Nebraska-Omaha, New Mexico Highlands, Norfolk State, North Alabama, North Carolina State, North Dakota State, Northern Illinois, Occidental, Parsons College, Southeastern Louisiana, Salem College (W. va.), Santa Ana J.C., Savannah State, South Carolina State, South Dakota, South Dakota State, South Dakota Tech, Southern Methodist, Tampa, Temple, Tennessee Tech, Tennessee-Martin, Trinity (Conn.), Troy State, Valparaiso, Vanderbilt, Vermont, Virginia Military, Wayne State (Neb.), West Texas State, West Virginia, Wichita State, William & Mary, Wisconsin-Whitewater, Wittenburg, Yankton College

		BRONCOS	AL	LTIME FIRS	r-ROU	ND	PICKS (SINC	CE 196	
Year	Ovr.	Name	Pos.	School	Year	Ovr.	Name	Pos.	School
1967	6	Floyd Little	HB	Syracuse	1992	25	Tommy Maddox	QB	UCLA
1970	11	Bobby Anderson	RB	Colorado	1993	11	Dan Williams	DE	Toledo
1971	12	Marv Montgomery	Τ	Southern Calif.	1996	15	John Mobley	LB	Kutztown
1972	5	Riley Odoms	TE	Houston	1997	28	Trevor Pryce	DT	Clemson
1973	9	Otis Armstrong	RB	Purdue	1998	30	Marcus Nash	WR	Tennessee
1974	14	Randy Gradishar	LB	Ohio State	1999	31	Al Wilson	LB	Tennessee
1975	17	Louis Wright	CB	San Jose State	2000	15	Deltha O'Neal	CB	California
1976	15	Tom Glassic	G	Virginia	2001	24	Willie Middlebrooks	CB	Minnesota
1977	18	Steve Schindler	G	Boston College	2002	19	Ashley Lelie	WR	Hawaii
1978	27	Don Latimer	DT	Miami (Fla.)	2003	20	George Foster	Т	Georgia
1979	22	Kelvin Clark	T	Nebraska	2004	17	D.J. Williams	LB	Miami (Fla.)
1981	15	Dennis Smith	S	Southern Calif.	2006	11	Jav Cutler	QB	Vanderbilt
1982 1983	21 4	Gerald Willhite Chris Hinton	RB G	San Jose State Northwestern	2007	17	Jarvis Moss	DE	Florida
1985	4 26	Steve Sewell	RB	Oklahoma	2008	12	Ryan Clady	T	Boise State
1987	27	Ricky Nattiel	WR	Florida	2009	12	Knowshon Moreno		Georgia
1988	26	Ted Gregory	NT	Syracuse	2009	18	Robert Ayers	DE	Tennessee
1989	20	Steve Atwater	S	Arkansas	2010	22	Demaryius Thomas	WR	Georgia Tech
1991	4	Mike Croel	LB	Nebraska	2010	25	Tim Tebow	QB	Florida

- DENVER

BRONCOS

ALL-TIME DRAFT CHOICES

1960 (FIRST	SEL	ECTIONS)
Name	Pos.	School
Harry Ball	T	Boston College
Charley Britt	QB	Georgia
Dave Canary	E	Cincinnati
Paul Candro	HB	Boston University
Bill Carrico	G	North Texas State
Larry Cundiff	С	Michigan State
Bernard Darre	Ţ	Tulane
Roger Davis	Ţ	Syracuse
Lonnie Dennis	G	Brigham Young
John Dingens	T-G	Detroit
Maurice Doke	G	Texas
Mike Dowdle	FB	Texas
Wayne Hawkins	Ţ	Pacific
Gary Huber	Ç	Miami (Ohio)
Dave Hudson	E	Florida
Claude King Don Klochak	HB FB	Houston North Carolina
Roger LeClerc	С	
Dean Look	QB	Trinity (CT) Michigan State
Bill Mathis	HB	Clemson
Ken McNeece	T-G	San Jose State
James Monroe	QB	Arkansas
Ray Norton	HB	San Jose State
Robert Rosbaugh	HB	Miami (Fla.)
Mel Semenko	E	Colorado
Lebron Shields	Ť	Tennessee
Jack Spikes	FB	Texas Christian
Howard Turley	E	Louisville
Jim Walden	QB	Wyoming
Willie West	HB	Oregon
John Willener	G	Oregon
Bob Yates	T	Syracuse
Ken Young	E	Valparaiso
Bob Zimpter	T-G	Bowling Green
1960 (SECON	D SEI	LECTIONS)

Name Mel Branch Ronnie Cain Jack Campbell Tom Chapman LaVelle Coleman Jim Colvin Teddy Foret Bobby Green Jack Hanlon George Hershberger Sam Homer Bob Hudson Vic Jones Billy Luplow George Phelps Tom Roberts Sam Stenger Olin Treadway John Wilkins Emmet Wilson	Pos. T-G E E HH-G HH-G HH-G HH-G HH-G OH-G T-G	School Louisiana State Kentucky Toledo Detroit Western Michigan Houston Auburn Florida Penn State Wichita State Virginia Military Clemson Indiana Arkansas Cornell College (lowa) Georgia Tech Denver Iowa So. California Georgia Tech
	1961	

		1701	
Rd.	Name	Pos.	School
1	Bob Gaiters	HB	New Mexico State
2	Jerry Hill	HB	Wyoming
2 3 4a	Chas Strange	С	Louisiana State
4a	Roland McĎole	T	Nebraska
4b	Sonny Davis (from	N.Y.) E	Baylor
5	Charles Cowan	É	New Mex. Highlands
6	Dale Evans	HB	Kansas State
7	Pat Patchen	Е	Florida
9	Phil Nugent	QB	Tulane
10	Chas. Sturgeon	HB	Kentucky
11	John Simko	Е	Augustana (S.D.)
12	Jerry Miller	Е	Howard Payne
13	Ron Greene	G	Washington State

2	AF	CHOIC	ES	
	14 15 16 17 18 19 20 21 22 23 24 25 26 27 28 29 30	Bill Cooper Willie Crafts Jim Larkin Chuck Weiss Chick Graning John Hobbs Buck McLeod Jim Morgan Tom Hackler Tom Jewell E. A. Simms Sam Smith Donald Olson Wayne Lee Archie Cobb Dave Mills	FB G T FB HB G T HB E T E T HB HB G T HB	Muskingum Texas A&I Hillsdale Colorado Georgia Tech Maryland-E. Shore Baylor Iowa State Tennessee Tech Idaho State New Mexico State Central State (Okla.) Florence State Nebraska Colorado State Nebraska N.E. Missouri State
	2.1	N.	1962	
	Rd. 1 2 3 4 7 8 9 10 11 13 14 15 16 17 18 20 21 22 23 24 25 26 27 28 29 30 31 32 33 34	Mame Merlin Olsen Jerry Hillebrand Charles Holmes John Furman John McGeever Elbert Harris Larry Jepson Gale Weidner Mike Kline Bob Cegelski Sonny Gibbs Bill Louden Gary Ballman Jerry Tarr Pete Schenk Mike Martin Jim Perkins Don Kasso Ken Tureaud Neil Thomas Dave Edwards Jim Roberts Andy VonSonn Paul Holmes Lynn Hoyem Walter Mince Bill Williamson Vester Flanagan Duane Allen Steve Stonebraker	Pos. TERBURHUS CONGENEEET HUBBET CTCHTTEE	School Utah State Colorado Maryland-E. Shore Texas-El Paso Auburn S.E. Louisiana Furman Colorado Oregon State Montana State Texas Christian Benedictine Michigan State Oregon Washington State Washington State Washington State Michigan Hillsdale Auburn Mississippi UCLA Georgia Long Beach State Arizona Bakersfield J.C. Cal. State-Humboldt Santa Ana J.C. Detroit
			1963	
	Rd. 1 2a	Name Kermit Alexander Ray Poage (from New York)	Pos. HB FB	School UCLA Texas
	2b 3 4 5 6 7a	Tom Nomina Tommy Janik Lou Slaby Ray Mansfield Anton Peters Mickey Slaughter	T HB LB C T QB	Miami (Ohio) Texas A&I Pittsburgh Washington Florida Louisiana Tech
	7b 8a	(from San Diego) Paul Flatley Hewritt Dixon	E FB	Northwestern Florida A&M
	8b 9 10a 10b	(from Buffalo) John Griffin Marv Fleming Lonnie Sanders Pat Richter (from Houston)	HB E HB E	Memphis State Utah Michigan State Wisconsin
	11 12 13 15 16	Billy Joe John Gamble James Maples Winston Freeman David Crossan	FB E C E G	Villanova Pacific Baylor North Texas State Maryland

17 18 19a 19b 20 21 22 23 24 25 26 27 28	Bob Paremore Charles Mitchell Frank Baker Bruce Starling (from Dallas) Dan Grimm Ross Nolan Dave Mathiesen Billy Mooty C.B. Simons Forest Farmer Monte Day John Sellers Bill Reddell Kern Carson	HB HB HB G E QB HB LB LB T T HB HB	Florida A&M Washington Toledo Florida Colorado N.E. Louisiana Washington State Arkansas Stanford Purdue Fresno State Bakersfield J.C. Occidental San Diego State
Rd.	Name	1964 Pos.	School
1 3a 3b	Bob Brown Marv Woodson Matt Snorton (from Boston)	T DB DE-E	Nebraska Indiana Michigan State
6a 6b	Don Shackleford Al Denson (from Oakland)	T FL	Pacific Florida A&M
7 7a	Ray Kubala Jerry Richardson (from Houston)	C-T LB	Texas A&M West Texas State
8 9 12 13 14 15 16 17 18 19 21 22 23 24	Wally Hilgenberg John Mirns Paul Krause Charlie Parker Bob Hayes Chuck Logan Bob Cherry Jim McNaughton George Mira Odell Barry Dick Herzing Gary Lewis Ken Brusvan Mickey Bitsko	G-LB T DB G HB E E E QB FL T HB T	lowa Rice Southern Mississippi Florida A&M Northwestern Wittenburg Utah State Miami (Fla.) Findlay Drake Arizona State Oregon State
25 26	Jim Jones Bob Berry	LB E QB	Dayton Wisconsin Oregon
25	Jim Jónes	Е	Wisconsin
25	Jim Jónes Bob Berry Name Dick Butkus Glen Ressler George Donnelly Bob Breitenstein Max Leetzow	E QB	Wisconsin
25 26 Rd . 2 3 4 5a	Jim Jónes Bob Berry Name Dick Butkus Glen Ressler George Donnelly Bob Breitenstein	E G G DB LB G DB LB G DB LB G DB LB G DB CB	Wisconsin Oregon School Illinois Penn State Illinois Tulsa
25 26 Rd. 2 3 4 5a 5b 6 7 8 9 10 11 12 13 14 15 16 18 19	Jim Jónes Bob Berry Name Dick Butkus Glen Ressler George Donnelly Bob Breitenstein Max Leetzow (from Oakland) Tom Wilhelm Jim Garcia John Holman Gerry Bussell Gene Jeter Tom Vaughan Tom Myers Mike Strofalino John Frick Jeff Jordan Brian Schweda Larry Dupree Ron Oelschlager	E Q Q B Q B Q B Q B Q B Q B Q B Q B Q B	Wisconsin Oregon School Illinois Penn State Illinois Tulsa Idaho Syracuse Purdue Wisconsin Georgia Tech Arkansas-Pine Bluff Iowa State Northwestern Villanova Ohio Tulsa Kansas Florida Kansas

10 11 13 14 15 16 17 18 19 20	Mike R Frank f Gary E Tom Ta	Burns G abtree DB rorsberg DT tinger DB Rogers K ickman DE alaga T oughlin DE ysell T	North Pittsl Wash Oklah Color Illino Notre Mian	
		1967		
Rd. 1	No. 6	Name Floyd Little	Pos. HB	School Syracuse
2 3a	32 58	Thomas Beer Mike Current (from Miami)	TE T	Houston Ohio State
3b 4 5a	59 85 110	George Goeddeke Carl Cunningham Fran Lynch (from Miami)	C DE FB	Notre Dame Houston Hofstra
5b	113	Ìohn Huard ´	LB	Maine
6 7	139 165	Neal Sweeney Frank Richter	E G	Tulsa Georgia
8 9	191 217	Tom Cassese	E DB	C.W. Post
10	243	James Summers Paul Krause	QB	Michigan State Dubuque
11 13	269 321	Lou Andrus Dennis Furjanic	DE DE	Brigham Young Houston
14	347	Tom Francisco	HB	Virginia Tech
15 16	373 399	Donald Smith Jack Lentz	G QB	Florida A&M Holy Cross
17	425	Wayne Valley	T	Oregon State
D.I	N-	1968	Dee	Onhani
Rd. 2	No. 31	Name Curley Culp	Pos. De	School Arizona State
3a 3b	58 75	Garrett Ford Robert Vaughn	RB T	West Virginia Mississippi
		(from Kansas City)	-	
4a	91	Gordon Lambert (from Miami)	LB	Tennessee-Martin
4b	102	Drake Garrett (from Kansas City)	DB	Michigan State
4c	111	Gus Hollomon (from Cincinnati)	DB	Houston
8 9	196 222	Steve Holloway Paul Smith	DB LB	Weber State New Mexico
10	252	Bob Langford	Τ	Middle Tenn. St.
12 13	204			
10	304 330	Robert Hendrix Charles Greer	T DB	Mississippi Colorado
14	330 357	Charles Greer Marlin Briscoe	DB RB	Colorado Nebraska-Omaha
14 15 16	330 357 386 412	Charles Greer Marlin Briscoe Jeff Kuhman Adin Brown	DB RB LB LB	Colorado Nebraska-Omaha Vermont William & Mary
14 15	330 357 386	Charles Greer Marlin Briscoe Jeff Kuhman Adin Brown Steve Grady	DB RB LB	Colorado Nebraska-Omaha Vermont
14 15 16 17	330 357 386 412 438	Charles Greer Marlin Briscoe Jeff Kuhman Adin Brown Steve Grady	DB RB LB LB RB	Colorado Nebraska-Omaha Vermont William & Mary So. California
14 15 16 17 Rd. 2	330 357 386 412 438 No. 36	Charles Greer Marlin Briscoe Jeff Kuhman Adin Brown Steve Grady 1969 Name Grady Cavness	DB RB LB LB RB	Colorado Nebraska-Omaha Vermont William & Mary So. California School Texas-El Paso
14 15 16 17 Rd.	330 357 386 412 438 No .	Charles Greer Marlin Briscoe Jeff Kuhman Adin Brown Steve Grady Name Grady Cavness Bill Thompson	DB RB LB LB RB	Colorado Nebraska-Omaha Vermont William & Mary So. California School Texas-El Paso Maryland-E. Shore
14 15 16 17 Rd . 2 3 4a	330 357 386 412 438 No. 36 61 84	Charles Greer Marlin Briscoe Jeff Kuhman Adin Brown Steve Grady 1969 Name Grady Cavness Bill Thompson Mike Schnitker (from Boston through	DB RB LB LB RB Pos. DB DB LB Kansas	Colorado Nebraska-Omaha Vermont William & Mary So. California School Texas-El Paso Maryland-E. Shore Colorado City)
14 15 16 17 Rd. 2 3 4a 4b	330 357 386 412 438 No. 36 61 84	Charles Greer Marlin Briscoe Jeff Kuhman Adin Brown Steve Grady Name Grady Cavness Bill Thompson Mike Schnitker (from Boston through Edward Hayes (from Buffalo)	DB RB LB LB RB Pos. DB DB LB Kansas DB	Colorado Nebraska-Omaha Vermont William & Mary So. California School Texas-El Paso Maryland-E. Shore Colorado City) Morgan State
14 15 16 17 Rd. 2 3 4a 4b 5 6a	330 357 386 412 438 No. 36 61 84 88	Charles Greer Marlin Briscoe Jeff Kuhman Adin Brown Steve Grady Name Grady Cavness Bill Thompson Mike Schnitker (from Boston through Edward Hayes (from Buffalo) Frank Quayle Wandy Williams (from Buffalo)	Pos. DB LB CDB DB LB Kansas DB RB RB RB	Colorado Nebraska-Omaha Vermont William & Mary So. California School Texas-El Paso Maryland-E. Shore Colorado City) Morgan State Virginia Hofstra
14 15 16 17 Rd. 2 3 4a 4b	330 357 386 412 438 No. 36 61 84 88	Charles Greer Marlin Briscoe Jeff Kuhman Adin Brown Steve Grady 1969 Name Grady Cavness Bill Thompson Mike Schnitker (from Boston through Edward Hayes (from Buffalo) Frank Quayle Wandy Williams	DB RB LB LB RB Pos. DB DB LB Kansas DB	Colorado Nebraska-Omaha Vermont William & Mary So. California School Texas-EI Paso Maryland-E. Shore Colorado City) Morgan State Virginia
14 15 16 17 Rd . 2 3 4a 4b 5 6a 6b 7 9	330 357 386 412 438 No. 36 61 84 88 113 131 140 165 217	Charles Greer Marlin Briscoe Jeff Kuhman Adin Brown Steve Grady Name Grady Cavness Bill Thompson Mike Schnitker (from Boston through Edward Hayes (from Buffalo) Frank Quayle Wandy Williams (from Buffalo) Mike Coleman Al Giffin Henry Jones	DB RB LB LB RB Pos. DB DB LB Kansas DB RB RB RB RB	Colorado Nebraska-Omaha Vermont William & Mary So. California School Texas-El Paso Maryland-E. Shore Colorado City) Morgan State Virginia Hofstra Tampa Auburn Grambling
14 15 16 17 Rd. 2 3 4a 4b 5 6a 6b 7 9 10	330 357 386 412 438 No. 36 61 84 88 113 131 140 165 217 244 270	Charles Greer Marlin Briscoe Jeff Kuhman Adin Brown Steve Grady 1969 Name Grady Cavness Bill Thompson Mike Schnitker (from Boston through Edward Hayes (from Buffalo) Frank Quayle Wandy Williams (from Buffalo) Mike Coleman Al Giffin Henry Jones Jim Smith Alan Pastrana	DB RB LB LB RB Pos. DB DB LB Kansas DB RB RB RB	Colorado Nebraska-Omaha Vermont William & Mary So. California School Texas-El Paso Maryland-E. Shore Colorado City) Morgan State Virginia Hofstra Tampa Auburn
14 15 16 17 Rd. 2 3 4a 4b 5 6a 6b 7 9 10 11 12	330 357 386 412 438 No. 36 61 84 88 113 131 140 165 217 247 270 296	Charles Greer Marlin Briscoe Jeff Kuhman Adin Brown Steve Grady 1969 Name Grady Cavness Bill Thompson Mike Schnitker (from Boston through Edward Hayes (from Buffalo) Frank Quayle Wandy Williams (from Buffalo) Mike Coleman Al Giffin Henry Jones Jim Smith Alan Pastrana Wes Plummer	DB RB LB LB RB DB DB DB LB Kansas DB RB RB RB RB DB DB DB DB DB DB DB DB DB DB DB DB DB	Colorado Nebraska-Omaha Vermont William & Mary So. California School Texas-El Paso Maryland-E. Shore Colorado City) Morgan State Virginia Hofstra Tampa Auburn Grambling Utah State Maryland Arizona State
14 15 16 17 Rd. 2 3 4a 4b 5 6a 6b 7 9 10 11 12 13 14	330 357 386 412 438 No. 36 61 84 88 113 131 140 165 217 244 270 296 321 348	Charles Greer Marlin Briscoe Jeff Kuhman Adin Brown Steve Grady Name Grady Cavness Bill Thompson Mike Schnitker (from Boston through Edward Hayes (from Buffalo) Frank Quayle Wandy Williams (from Buffalo) Mike Coleman Al Giffin Henry Jones Jim Smith Alan Pastrana Wes Plummer John Sias Gary Crane	DB RB LB LB LB CB DB DB LB CB	Colorado Nebraska-Omaha Vermont William & Mary So. California School Texas-El Paso Maryland-E. Shore Colorado City) Morgan State Virginia Hofstra Tampa Auburn Grambling Utah State Maryland Arizona State Georgia Tech Arkansas State
14 15 16 17 Rd. 2 3 4a 4b 5 6a 6b 7 9 10 11 11 12 13	330 357 386 412 438 No. 36 61 84 88 113 131 140 165 217 244 270 296 321	Charles Greer Marlin Briscoe Jeff Kuhman Adin Brown Steve Grady 1969 Name Grady Cavness Bill Thompson Mike Schnitker (from Buston through Edward Hayes (from Buffalo) Frank Quayle Wandy Williams (from Buffalo) Mike Coleman Al Giffin Henry Jones Jim Smith Alan Pastrana Wes Plummer John Sias	DB RB LB LB RB DB DB DB LB Kansas DB RB RB RB RB DB DB SE	Colorado Nebraska-Omaha Vermont William & Mary So. California School Texas-El Paso Maryland-E. Shore Colorado City) Morgan State Virginia Hofstra Tampa Auburn Grambling Utah State Maryland Arizona State Georgia Tech

ALL-TIME DRAFT CHOICES, CONT.

		1970		
Rd. 1	No. 11	Name Bob Anderson	Pos. RB	School Colorado
2	37	Alden Roche	DE	Southern
3 4	63 89	John Kohler Jerry Hendren	T WR	South Dakota Idaho
5	115	Bill McKoy	LB	Purdue
6 7	141 167	John Mosier Randy Montgomery	TE CB	Kansas Weber State
8	208	Lewis Porter	RB	Southern
9	219	(from Kansas City) Dave Washington	LB	Alcorn State
10	247	Maurice Fullerton	DT	Tuskegee
11 12	271 301	Cleve Bryant Greg Jones	DB RB	Ohio University UW-Whitewater
13	323	Jim McKoy	CB	Parsons College
14 15	349 375	Jeff Slipp Maher Barakat	LB K	Brigham Young S. Dakota Tech
16	401	Bob Stewart	QB	Northern Arizona
17	427	Frank Kalfoss	K	Montana State
Rd.	No.	Name	Pos.	School
1	12 35	Marv Montgomery Dwight Harrison	T WR	So. California Texas A&I
4a	79	Lyle Alzado	DE	Yankton College
4b	87	<i>(from Boston)</i> Cleo Johnson	СВ	Alcorn State
6	139	Harold Phillips	C	Michigan State
7 8	165 187	Doug Adams Tom Beard	CB LB	Ohio Štate Michigan State
		(from Houston)		
9 10	217 243	John Handy Carlis Harris	LB WR	Purdue Idaho State
11	269	Roger Roitsch	DT	Rice
12	295	Floyd Franks	WR	Mississippi
			ΛR	Evansville
13 14	321 350	Craig Blackford Tommy Lyons	QB C	Evansville Georgia
13 14 15	321 350 373	Craig Blackford Tommy Lyons Lawrence James	C RB	Georgia Norfolk State
13 14	321 350	Craig Blackford Tommy Lyons	С	Georgia
13 14 15 16 17	321 350 373 399 425	Craig Blackford Tommy Lyons Lawrence James Steve Thompson Jack Simcsak	C RB DT P-K	Georgia Norfolk State Minnesota Virginia Tech
13 14 15 16	321 350 373 399 425 No.	Craig Blackford Tommy Lyons Lawrence James Steve Thompson Jack Simcsak 1972 Name	C RB DT	Georgia Norfolk State Minnesota
13 14 15 16 17 Rd.	321 350 373 399 425 No. 5	Cráig Blackford Tommy Lyons Lawrence James Steve Thompson Jack Simcsak Name Rilley Odoms Bill Phillips	C RB DT P-K Pos. TE LB	Georgia Norfolk State Minnesota Virginia Tech School Houston Arkansas State
13 14 15 16 17 Rd.	321 350 373 399 425 No.	Cráig Blackford Tommy Lyons Lawrence James Steve Thompson Jack Simcsak 1972 Name Riley Odoms	C RB DT P-K Pos. TE	Georgia Norfolk State Minnesota Virginia Tech School Houston
13 14 15 16 17 Rd. 1	321 350 373 399 425 No. 5	Cráig Blackford Tommy Lyons Lawrence James Steve Thompson Jack Simcsak 1972 Name Riley Odoms Bill Phillips Tom Graham (from Minnesota) Jim Krieg	C RB DT P-K Pos. TE LB	Georgia Norfolk State Minnesota Virginia Tech School Houston Arkansas State
13 14 15 16 17 Rd. 1 3 4 5	321 350 373 399 425 No. 5 58 102 118	Cráig Blackford Tommy Lyons Lawrence James Steve Thompson Jack Simcsak 1972 Name Riley Odoms Bill Phillips Tom Graham (from Minnesota)	C RB DT P-K Pos. TE LB LB	Georgia Norfolk State Minnesota Virginia Tech School Houston Arkansas State Oregon Washington Louisiana State
13 14 15 16 17 Rd. 1 3 4 5	321 350 373 399 425 No. 5 58 102 118	Craig Blackford Tommy Lyons Lawrence James Steve Thompson Jack Simcsak Name Riley Odoms Bill Phillips Tom Graham (from Minnesota) Jim Krieg (from Philadelphia) Ronnie Estay Floyd Priester	C RB DT P-K Pos. TE LB LB WR LB DB	Georgia Norfolk State Minnesota Virginia Tech School Houston Arkansas State Oregon Washington Louisiana State Boston University
13 14 15 16 17 Rd. 1 3 4 5 8 9 10 11	321 350 373 399 425 No. 5 58 102 118 186 214 239 263	Cráig Blackford Tommy Lyons Lawrence James Steve Thompson Jack Simcsak 1972 Name Riley Odoms Bill Phillips Tom Graham (from Minnesota) Jim Krieg (from Philadelphia) Ronnie Estay Floyd Priester Richard Wilkins Larry Brunson	Pos. TE LB LB WR LB DB DE WR	Georgia Norfolk State Minnesota Virginia Tech School Houston Arkansas State Oregon Washington Louisiana State Boston University Maryland-E. Shore Colorado
13 14 15 16 17 Rd. 1 3 4 5 8 9 10 11 12	321 350 373 399 425 No. 5 58 102 118 186 214 239 263 292	Craig Blackford Tommy Lyons Lawrence James Steve Thompson Jack Simcsak 1972 Name Riley Odoms Bill Phillips Tom Graham (from Minnesota) Jim Krieg (from Philadelphia) Ronnie Estay Floyd Priester Richard Wilkins Larry Brunson Randy McDougall	Pos. TE LB LB WR LB DB DE WR DB	Georgia Norfolk State Minnesota Virginia Tech School Houston Arkansas State Oregon Washington Louisiana State Boston University Maryland-E. Shore Colorado Weber State
13 14 15 16 17 Rd. 1 3 4 5 8 9 10 11 12 13 14	321 350 373 399 425 No. 5 58 102 118 186 214 239 263 292 293 27 342	Cráig Blackford Tommy Lyons Lawrence James Steve Thompson Jack Simcsak 1972 Name Riley Odoms Bill Phillips Tom Graham (from Minnesota) Jim Krieg (from Philadelphia) Ronnie Estay Floyd Priester Richard Wilkins Larry Brunson	Pos. TE LB LB WR LB DB DE WR	Georgia Norfolk State Minnesota Virginia Tech School Houston Arkansas State Oregon Washington Louisiana State Boston University Maryland-E. Shore Colorado
13 14 15 16 17 Rd. 1 3 4 5 8 9 10 11 12 13 14 15	321 350 373 399 425 No. 5 58 102 118 186 214 239 263 292 317 342 370	Crăig Blackford Tommy Lyons Lawrence James Steve Thompson Jack Simcsak 1972 Name Riley Odoms Bill Phillips Tom Graham (from Minnesota) Jim Krieg (from Philadelphia) Ronnie Estay Floyd Priester Richard Wilkins Larry Brunson Randy McDougall Bob Warner Jerome Kundich Skip Parmenter	Pos. TE LB LB DE WR DB DE WR DB G DT	Georgia Norfolk State Minnesota Virginia Tech School Houston Arkansas State Oregon Washington Louisiana State Boston University Maryland-E. Shore Colorado Weber State Bloomsburg Texas-El Paso Massachusetts
13 14 15 16 17 Rd. 1 3 4 5 8 9 10 11 12 13 14	321 350 373 399 425 No. 5 58 102 118 186 214 239 263 292 293 27 342	Craig Blackford Tommy Lyons Lawrence James Steve Thompson Jack Simcsak Name Riley Odoms Bill Phillips Tom Graham (from Minnesota) Jim Krieg (from Philadelphia) Ronnie Estay Floyd Priester Richard Wilkins Larry Brunson Randy McDougall Bob Warner Jerome Kundich Skip Parmenter Tom Bougus Lou Harris	Pos. TE LB LB UR DE WR DB RB G	Georgia Norfolk State Minnesota Virginia Tech School Houston Arkansas State Oregon Washington Louisiana State Boston University Maryland-E. Shore Colorado Weber State Bloomsburg Texas-El Paso
13 14 15 16 17 Rd. 1 3 4 5 8 9 10 11 12 13 14 15 16 17	321 350 373 399 425 No. 5 58 102 118 186 214 239 263 263 292 317 342 370 395 420	Craig Blackford Tommy Lyons Lawrence James Steve Thompson Jack Simcsak 1972 Name Riley Odoms Bill Phillips Tom Graham (from Minnesota) Jim Krieg (from Philadelphia) Ronnie Estay Floyd Priester Richard Wilkins Larry Brunson Randy McDougall Bob Warner Jerome Kundich Skip Parmenter Tom Bougus Lou Harris	C RBT P-K Pos. TE LB LB DE WR LB DB RB G DT RB RB	Georgia Norfolk State Minnesota Virginia Tech School Houston Arkansas State Oregon Washington Louisiana State Boston University Maryland-E. Shore Colorado Weber State Bloomsburg Texas-El Paso Massachusetts Boston College So. California
13 14 15 16 17 Rd. 1 3 4 5 8 9 10 11 12 13 14 15 16 17	321 3300 373 399 425 No. 5 58 102 118 186 214 239 263 317 342 292 317 342 420 No. 9	Craig Blackford Tommy Lyons Lawrence James Steve Thompson Jack Simcsak 1972 Name Riley Odoms Bill Phillips Tom Graham (from Minnesota) Jim Krieg (from Philadelphia) Ronnie Estay Floyd Priester Richard Wilkins Larry Brunson Randy McDougall Bob Warner Jerome Kundich Skip Parmenter Tom Bougus Lou Harris 1973 Name Otis Armstrong	Pos. TE LB LB DB DB DB WR DB RB G DT RB	Georgia Norfolk State Minnesota Virginia Tech School Houston Arkansas State Oregon Washington Louisiana State Boston University Maryland-E. Shore Colorado Weber State Bloomsburg Texas-El Paso Massachusetts Boston College
13 14 15 16 17 Rd. 1 3 4 5 8 9 10 11 12 13 14 15 16 17 Rd. 1 12 13 14 15 16 16 17 17 18 18 18 18 18 18 18 18 18 18 18 18 18	321 350 373 399 425 No. 5 58 102 118 186 214 239 263 370 342 370 395 420	Craig Blackford Tommy Lyons Lawrence James Steve Thompson Jack Simcsak 1972 Name Riley Odoms Bill Phillips Tom Graham (from Minnesota) Jim Krieg (from Philadelphia) Ronnie Estay Floyd Priester Richard Wilkins Larry Brunson Randy McDougall Bob Warner Jerome Kundich Skip Parmenter Tom Bougus Lou Harris 1973 Name Olis Armstrong Barney Chavous	C RB DT P-K Pos. TE LB LB WR LB DDE WR BB G DT RB RB RB RB DE WR RB RB RB RB RB RB RB RB RB RB RB RB RB	Georgia Norfolk State Minnesota Virginia Tech School Houston Arkansas State Oregon Washington Louisiana State Boston University Maryland-E. Shore Colorado Weber State Bloomsburg Texas-El Paso Massachusetts Boston College So. California School Purdue S. Carollina St.
13 14 15 16 17 Rd. 1 3 4 5 8 9 10 11 12 13 14 15 16 17 Rd. 1 12 3 3 4 1 1 1 1 1 1 1 1 1 1 1 1 1 1 1 1 1	321 350 373 399 425 No. 5 58 102 118 186 214 239 263 292 237 342 370 395 420 No. 6 9 36 54	Craig Blackford Tommy Lyons Lawrence James Steve Thompson Jack Simcsak 1972 Name Riley Odoms Bill Phillips Tom Graham (from Minnesota) Jim Krieg (from Philadelphia) Ronnie Estay Floyd Priester Richard Wilkins Larry Brunson Randy McDougall Bob Warner Jerome Kundich Skip Parmenter Tom Bougus Lou Harris 1973 Name Otis Armstrong Barney Chavous Paul Howard (from New Orleans th	C RB DT P-K Pos. TE LB DB DE WR DB RB G DT RB RB CG DT RB RB CG DT CB RB CG CG CB RB CG CG CB RB CG CG CB RB CG CG CB RB CG CG CB RB CG CG CB RB CG CG CB RB CG CG CB RB CG CG CB RB CG CG CB RB CG CG CB RB CG CG CB RB CG CG CB RB CG CG CB RB CG CG CB RB CG CG CG CG CG CG CG CG CG CG CG CG CG	Georgia Norfolk State Minnesota Virginia Tech School Houston Arkansas State Oregon Washington Louisiana State Boston University Maryland-E. Shore Colorado Weber State Bloomsburg Texas-El Paso Massachusetts Boston College So. California School Purdue S. Carolina St. Brigham Young Wash. & Cleve.)
13 14 15 16 17 Rd. 1 3 4 5 8 9 10 11 12 13 14 15 16 17 Rd. 1 17 18 18 19 19 19 19 19 19 19 19 19 19 19 19 19	321 350 373 399 425 No. 5 58 102 118 186 214 239 263 370 342 370 395 420	Craig Blackford Tommy Lyons Lawrence James Steve Thompson Jack Simcsak 1972 Name Riley Odoms Bill Phillips Tom Graham (from Minnesota) Jim Krieg (from Philadelphia) Ronnie Estay Floyd Priester Richard Wilkins Larry Brunson Randy McDougall Bob Warner Jerome Kundich Skip Parmenter Tom Bougus Lou Harris 1973 Name Otis Armstrong Barney Chavous Paul Howard (from New Orleans th John Wood	C RBDT P-K POS. TE LB LB WR LB DB DE G DT RBB G G DT G G DT G G G DT G G G DT G G G DT G G G DT G G G G	Georgia Norfolk State Minnesota Virginia Tech School Houston Arkansas State Oregon Washington Louisiana State Boston University Maryland-E. Shore Colorado Weber State Bloomsburg Texas-El Paso Massachusetts Boston College So. California School Purdue S. Carolina St. Brigham Young Wash. & Cleve.) Louisiana State
13 14 15 16 17 Rd. 1 3 4 5 8 9 10 11 12 13 14 15 16 17 Rd. 1 12 13 14 15 16 17 17 18 18 19 19 19 19 19 19 19 19 19 19 19 19 19	321 350 373 399 425 No. 5 58 102 118 214 239 263 292 317 370 395 420 No. 6 5 8 7 70 88	Craig Blackford Tommy Lyons Lawrence James Steve Thompson Jack Simcsak IP72 Name Riley Odoms Bill Phillips Tom Graham (from Minnesota) Jim Krieg (from Philadelphia) Ronnie Estay Floyd Priester Richard Wilkins Larry Brunson Randy McDougall Bob Warner Jerome Kundich Skip Parmenter Tom Bougus Lou Harris Name Otis Armstrong Barney Chavous Paul Howard (from New Orleans th John Wood (from San Francisco Tom Jackson	C RBDT P-K POS. TE LB LB UWR DB DE UWR DB RB G DT RB RB DE G G arrough h DT through.	Georgia Norfolk State Minnesota Virginia Tech School Houston Arkansas State Oregon Washington Louisiana State Boston University Maryland-E. Shore Colorado Weber State Bloomsburg Texas-El Paso Massachusetts Boston College So. California School Purdue S. Carolina St. Brigham Young Wash. & Cleve.) Louisiana State Wash. & S.D. Louisville
13 14 15 16 17 Rd. 1 3 4 5 8 9 10 11 12 13 14 15 16 17 Rd. 1 12 13 14 15 16 17 Rd. 1 17 18 18 19 19 19 19 19 19 19 19 19 19 19 19 19	321 350 373 399 425 No. 5 5 58 102 118 186 214 239 263 317 395 420 9 365 54 70 88 8113	Craig Blackford Tommy Lyons Lawrence James Steve Thompson Jack Simcsak 1972 Name Riley Odoms Bill Phillips Tom Graham (from Minnesota) Jim Krieg (from Philadelphia) Ronnie Estay Floyd Priester Richard Wilkins Larry Brunson Randy McDougall Bob Warner Jerome Kundich Skip Parmenter Tom Bougus Lou Harris 1973 Name Otis Armstrong Barney Chavous Paul Howard (from New Orleans th John Wood (from San Francisco Tom Jackson Charles McTorry	C RBDT P-K Pos. TE LB LB LB DE WR DB RB G DT RB RB GDT RB RB DE G for DT through LB DB	Georgia Norfolk State Minnesota Virginia Tech School Houston Arkansas State Oregon Washington Louisiana State Boston University Maryland-E. Shore Colorado Weber State Bloomsburg Texas-El Paso Massachusetts Boston College So. Carloina St. Brigham Young Wash. & Cleve.) Louisiana State Dussina Sta
13 14 15 16 17 Rd. 1 3 4 5 8 9 10 11 11 12 13 14 15 16 17 Rd. 1 12 3 3 4 4 5 4 10 11 11 11 11 11 11 11 11 11 11 11 11	321 350 373 399 425 No. 5 58 102 118 214 239 263 292 317 370 395 420 No. 6 5 8 7 70 88	Craig Blackford Tommy Lyons Lawrence James Steve Thompson Jack Simcsak IP72 Name Riley Odoms Bill Phillips Tom Graham (from Minnesota) Jim Krieg (from Philadelphia) Ronnie Estay Floyd Priester Richard Wilkins Larry Brunson Randy McDougall Bob Warner Jerome Kundich Skip Parmenter Tom Bougus Lou Harris IP73 Name Otis Armstrong Barney Chavous Paul Howard (from New Orleans th John Wood (from San Francisco Tom Jackson Charles McTorry Mike Askea John Grant	C RBDT P-K POS. TE LB LB UWR DB DE UWR DB RB G DT RB RB DE G G arrough h DT through.	Georgia Norfolk State Minnesota Virginia Tech School Houston Arkansas State Oregon Washington Louisiana State Boston University Maryland-E. Shore Colorado Weber State Bloomsburg Texas-El Paso Massachusetts Boston College So. California School Purdue S. Carolina St. Brigham Young Wash. & Cleve.) Louisiana State Wash. & S.D. Louisville
13 14 15 16 17 Rd. 1 3 4 5 8 9 10 11 11 12 3 3 4 5 7 7 7 8	321 350 373 399 425 No. 5 5 58 102 118 186 263 317 342 292 317 395 420 No. 9 9 366 54 70 88 81 113 165 166	Craig Blackford Tommy Lyons Lawrence James Steve Thompson Jack Simcsak IP72 Name Riley Odoms Bill Phillips Tom Graham (from Minnesota) Jim Krieg (from Philadelphia) Ronnie Estay Floyd Priester Richard Wilkins Larry Brunson Randy McDougall Bob Warner Jerome Kundich Skip Parmenter Tom Bougus Lou Harris IP73 Name Otis Armstrong Barney Chavous Paul Howard (from New Orleans th John Wood (from San Francisco Tom Jackson Charles McTorry Mike Askea John Grant	C RBDT P-K Pos. TE LB LB DB DE WR DB RB G DT RBB RB DE G hrough LB DT through LB DB T DE	Georgia Norfolk State Minnesota Virginia Tech School Houston Arkansas State Oregon Washington Louisiana State Boston University Maryland-E. Shore Colorado Weber State Bloomsburg Texas-El Paso Massachusetts Boston College So. California School Purdue S. Carolina St. Brigham Young Wash. & Cleve.) Louisiana State Wash. & S.D.) Louisville Tennessee State Stanford So. California
13 14 15 16 17 Rd. 1 3 4 5 8 9 10 11 11 11 11 11 11 11 11 11 11 11 11	321 350 373 399 425 No. 5 5 81 102 118 186 214 239 263 317 342 342 342 342 420 Vo. 9 36 54 70 88 81 113 166 217 244	Craig Blackford Tommy Lyons Lawrence James Steve Thompson Jack Simcsak 1972 Name Riley Odoms Bill Phillips Tom Graham (from Minnesota) Jim Krieg (from Philadelphia) Ronnie Estay Floyd Priester Richard Wilkins Larry Brunson Randy McDougall Bob Warner Jerome Kundich Skip Parmenter Tom Bougus Lou Harris 1973 Name Olis Armstrong Barney Chavous Paul Howard (from New Orleans th John Wood (from San Francisco Tom Jackson Charles McTorry Mike Askea John Grant (from Baltimore) Lyle Blackwood Al Marshall	C RBDT P-K Pos. TE LB B WR LB B DE WR BB G DT RBB RB DE G h T DT Tthrough LB DB T DE DB WR	Georgia Norfolk State Minnesota Virginia Tech School Houston Arkansas State Oregon Washington Louisiana State Boston University Maryland-E. Shore Colorado Weber State Bloomsburg Texas-El Paso Massachusetts Boston College So. California School Purdue S. Carolina St. Brigham Young Wash. & S.D.) Louisiana State Wash. & S.D.) Louisiana State Stanford So. California Texas Christian Boise State
13 14 15 16 17 Rd. 1 3 4 5 8 9 10 11 2 11 3 14 14 15 16 17 Rd. 1 2 3a 3b 4 5 7a 7b 9	321 350 373 399 425 No. 5 58 102 118 224 239 317 342 370 342 370 342 370 54 70 88 113 165 166 217	Craig Blackford Tommy Lyons Lawrence James Steve Thompson Jack Simcsak IPT Name Riley Odoms Bill Phillips Tom Graham (from Minnesota) Jim Krieg (from Philadelphia) Ronnie Estay Floyd Priester Richard Wilkins Larry Brunson Randy McDougall Bob Warner Jerome Kundich Skip Parmenter Tom Bougus Lou Harris Name Otis Armstrong Barney Chavous Paul Howard (from New Orleans th John Wood Ifms An Francisco Tom Jackson Charles McTorry Mike Askea John Grant (from Baltimore) Lyle Blackwood	C RBDT P-K Pos. TE LB LB WR LB DB DE WRR DB BB G DT RB RB DE G Grough 1 DT DT LB DB	Georgia Norfolk State Minnesota Virginia Tech School Houston Arkansas State Oregon Washington Louisiana State Boston University Maryland-E. Shore Colorado Weber State Bloomsburg Texas-El Paso Massachusetts Boston College So. California School Purdue S. Carolina St. Brigham Young Wash. & Cleve.) Louisiana State Wash. & S.D.) Louisville Tennessee State Stanford So. California Texas Christian

	101	CES, COI	VI .	
13b 14 15 16a	321 348 373 398	Ed White John Hufnagel Calvin Jones Oliver Ross (from Buffalo)	RB QB DB RB	Tulsa Penn State Washington Alabama A&M
16b 17	200 425	Ken Muhlbeier Kenneth Morgan	C TE	Idaho Elon College
		1974		Ů
Rd. 1 2 3	No. 14 42 68	Name Randy Gradishar Carl Wafer Claudie Minor (from Cleveland)	Pos. LB DT T	School Ohio State Tennessee State San Diego State
4 6 10 11 12 13 14 15 16 17	92 145 248 276 301 326 345 379 404 432	Özell Collier John Winesberry Charlie Johnson Steve Buchanan Larry Cameron John Clerkley Rich Marks Piel Pennington Darrell Austin Boyd Brown	CB WR CB RB LB DT DB QB T TE	Colorado Stanford Southern Holy Cross Alcorn State Fort Valley State Northern Illinois Massachusetts South Carolina Alcorn State
Dal	No	1975		Cahaal
Rd. 1 2 3a	No. 17 43 54	Name Louis Wright Charlie Smith Mike Franckowiak (from New York Gia.		School San Jose State N. Carolina Cent. Central Michigan
3b 4a	69 84	Drew Mahalic Steve Taylor (from Kansas City)	LB DB	Notre Dame Georgia
4b 5a	95 107	Rick Upchurch Stan Rogers (from Atlanta)	WR T	Minnesota Maryland
5b 8	121 199	Rubin Carter Steve Foley	DT S/QB	Miami (Fla.) Tulane
9 10	225 240	Roussell Williams Hank Englehardt (from Kansas City)	DB C	Arizona Pacific
10 12 13 14 15	251 303 329 355 381	Steve Haggerty Harry Walters Eric Penick Jerry Arnold Ken Shelton	WR LB RB G TE	Nevada-Las Vegas Maryland Notre Dame Oklahoma Virginia
16 17	401 433	Bubba Bridges Lester Sherman	DT RB	Colorado Albany State
		1976	6	
Rd.	No.	Name	Pos.	School
1 2	15 43	Tom Glassic Kurt Knoff	G S	Virginia Kansas
4	107	Craig Penrose	QB	San Diego State
5 8	139 224	Lonnie Perrin James Betterson	RB RB	Illinois North Carolina
9a 9b	252 260	Jim Czirr Jim Lisko	C LB	Michigan Arkansas State
10	278	<i>(from St. Louis)</i> Art Gilliam	DE	Grambling
11 12	306 334	Greg Pittman Randy Moore	LB DT	Iowa State Arizona State
13	362	Donnie McGraw	CB	Houston
14 15	390 418	Larry Evans Wilbur Summers	LB P	Mississippi Coll. Louisville
16	446	John Huddleston	LB	Utah
17	474	Randy Cozens	LB	Pittsburgh
Rd.	No.	1977 Name	Pos.	School
1	18	Steve Schindler	G	Boston College
2 4	45 101	Rob Lytle Bill Bryan	RB C	Michigan Duke
7	185	Larry Swider	Р	Pittsburgh
8 9	212 241	Calvin Culliver Charles Jackson	RB NT	Alabama Washington
10			WR	
	268	Orna Middlebrook		Arkansas State
11 12	268 297 324	Phil Heck Scott Levenhagen	LB TE	California Western Illinois

DENVER	
--------	--

	,,,	1978		
Rd. 1	No. 27	Name Don Latimer	Pos. DT	School Miami (Fla.)
2	55	Bill Gay	TE	So. California
8	221	Frank Smith	T	Alabama A&M
10 11	277 305	Vince Kinney Lacy Brumley	WR T	Maryland Clemson
	000	1979		Ciomicon
Rd.	No.	Name	Pos.	School
1 3	22 77	Kelvin Clark Bruce Radford	T DE	Nebraska Grambling
4	105	Charles Jefferson	DB	McNeese State
5	132	Rick Leach	QB	Michigan
6 7	148 188	Jeff McIntyre Luke Prestridge	LB P	Arizona State Baylor
9	242	Charlie Taylor	WR	Rice
11 12	297 325	Zachary Dixon David Jacobs	RB K	Temple Syracuse
12.	020			Syracuse
Rd.	No.	Name	Pos.	School
2	42	Rulon Jones	DE	Utah State
3	74	<i>(from Cleveland)</i> Larry Carter	DB	Kentucky
4	107	Rick Parros	RB	Utah State
5a	131 136	Mike Harden	S NT	Michigan
5b	130	Laval Short (from San Diego)	IVI	Colorado
6	157	Keith Bishop	G	Baylor
7 8	184 197	John Havekost Don Coleman	G WR	Nebraska Oregon
		(from Baltimore)		· ·
9 10	243 270	Greg Bracelin	LB	California Troy State
11	297	Virgil Seay Phil Farris	RS WR	Troy State North Carolina
		1981		
Rd.	No.	Name	Pos.	School
1	15 42	Dennis Smith Clay Brown	S	So. California
2 4	42 98	Clay Brown Mark Herrmann		So. California Brigham Young Purdue
2 4 5	42 98 125	Clay Brown Mark Herrmann Ken Lanier	S TE QB T	So. California Brigham Young Purdue Florida State
2 4 5 6	42 98	Clay Brown Mark Herrmann Ken Lanier Alvin Lewis Steve Busick	S TE QB	So. California Brigham Young Purdue Florida State Colorado State
2 4 5 6 7 9	42 98 125 151 181 234	Clay Brown Mark Herrmann Ken Lanier Alvin Lewis Steve Busick Rusty Olsen	S TE QB T RB LB DE	So. California Brigham Young Purdue Florida State Colorado State So. California Washington
2 4 5 6 7 9	42 98 125 151 181 234 290	Clay Brown Mark Herrmann Ken Lanier Alvin Lewis Steve Busick Rusty Olsen Pat Walker	S TE QB T RB LB DE WR	So. California Brigham Young Purdue Florida State Colorado State So. California Washington Miami (Fla.)
2 4 5 6 7 9 11 12a	42 98 125 151 181 234 290 317	Clay Brown Mark Herrmann Ken Lanier Alvin Lewis Steve Busick Rusty Olsen Pat Walker John Hankerd (from Detroit)	TE QB T RB LB DE WR LB	So. California Brigham Young Purdue Florida State Colorado State So. California Washington Miami (Fla.) Notre Dame
2 4 5 6 7 9	42 98 125 151 181 234 290	Clay Brown Mark Herrmann Ken Lanier Alvin Lewis Steve Busick Rusty Olsen Pat Walker John Hankerd (from Detroit) Mandel Robinson	S TE QB T RB LB DE WR	So. California Brigham Young Purdue Florida State Colorado State So. California Washington Miami (Fla.)
2 4 5 6 7 9 11 12a 12b	42 98 125 151 181 234 290 317	Clay Brown Mark Herrmann Ken Lanier Alvin Lewis Steve Busick Rusty Olsen Pat Walker John Hankerd (from Detroit) Mandel Robinson	S TE QB T RB LB DE WR LB	So. California Brigham Young Prurdue Florida State Colorado State So. California Washington Miami (Fla.) Notre Dame Wyoming
2 4 5 6 7 9 11 12a	42 98 125 151 181 234 290 317	Clay Brown Mark Herrmann Ken Lanier Alvin Lewis Steve Busick Rusty Olsen Pat Walker John Hankerd (from Detroit) Mandel Robinson Name Gerald Willhite	TE QB T RB LB DE WR LB	So. California Brigham Young Purdue Florida State Colorado State So. California Washington Miami (Fla.) Notre Dame
2 4 5 6 7 9 11 12a 12b	42 98 125 151 181 234 290 317 321	Clay Brown Mark Herrmann Ken Lanier Alvin Lewis Steve Busick Rusty Olsen Pat Walker John Hankerd (from Detroit) Mandel Robinson 1982 Name Gerald Willhite (from Buffalo)	S TE QB T RB LB DE WR LB RB	So. California Brigham Young Plurdue Florida State Colorado State So. California Washington Miami (Fla.) Notre Dame Wyoming School San Jose State
2 4 5 6 7 9 11 12a 12b	42 98 125 151 181 234 290 317 321	Clay Brown Mark Herrmann Ken Lanier Alvin Lewis Steve Busick Rusty Olsen Pat Walker John Hankerd (from Detroit) Mandel Robinson Name Gerald Willhite (from Buffalo) Orlando McDaniel Dan Plater	S TE QB T RB LB DE WR LB RB	So. California Brigham Young Purdue Florida State Colorado State So. California Washington Miami (Fla.) Notre Dame Wyoming School
2 4 5 6 7 9 11 12a 12b Rd .	42 98 125 151 181 234 290 317 321 No. 21 50 106	Clay Brown Mark Herrmann Ken Lanier Alvin Lewis Steve Busick Rusty Olsen Pat Walker John Hankerd (from Detroit) Mandel Robinson Name Gerald Willhite (from Buffalo) Orlando McDaniel Dan Plater	S TE QB T RB LB DE WR LB RB WR WR	So. California Brigham Young Purdue Florida State Colorado State So. California Washington Miami (Fla.) Notre Dame Wyoming School San Jose State Louisiana State Brigham Young
2 4 5 6 7 9 11 12a 12b Rd. 1	42 98 125 151 181 234 290 317 321 No. 21	Clay Brown Mark Herrmann Ken Lanier Alvin Lewis Steve Busick Rusty Olsen Pat Walker John Hankerd (from Defroit) Mandel Robinson 1982 Name Gerald Willhite (from Buffalo) Orlando McDaniel	S TE QB T RB LB DE WR LB RB RB WR	So. California Brigham Young Purdue Florida State Colorado State So. California Washington Miami (Fla.) Notre Dame Wyoming School San Jose State Louisiana State
2 4 5 6 7 9 11 12a 12b Rd. 1	42 98 125 151 181 234 290 317 321 No. 21 50 106 131 189 243	Clay Brown Mark Herrmann Ken Lanier Alvin Lewis Steve Busick Rusty Olsen Pat Walker John Hankerd (from Detroit) Mandel Robinson Name Gerald Willhite (from Buffalo) Orlando McDaniel Dan Plater (from Buffalo) Sammy Winder Alvin Ruben Keith Uecker	S TE QB T RB LB DE WR LB RB WR WR RB DE T	So. California Brigham Young Purdue Florida State Colorado State So. California Washington Miami (Fla.) Notre Dame Wyoming School San Jose State Louisiana State Brigham Young Southern Mississippi Houston Auburn
2 4 5 6 7 9 11 12a 12b Rd. 1 2 4 5 7 9 10	42 98 125 151 181 234 290 317 321 No. 21 50 106 131 189 243 274	Clay Brown Mark Herrmann Ken Lanier Alvin Lewis Steve Busick Rusty Olsen Pat Walker John Hankerd (from Detroit) Mandel Robinson 1982 Name Gerald Willhite (from Buffalo) Orlando McDaniel Dan Plater (from Buffalo) Sammy Winder Alvin Ruben Keith Uecker Ken Woodard	S TE QB T RB LBE WR LB RB WR LB RB USE WR LB RB LBE WR LB RB LBE T LB	So. California Brigham Young Purdue Florida State Colorado State So. California Washington Miami (Fla.) Notre Dame Wyoming School San Jose State Louisiana State Brigham Young Southern Mississippi Houston Auburn Tuskegee
2 4 5 6 7 9 11 12a 12b Rd. 1	42 98 125 151 181 234 290 317 321 No. 21 50 106 131 189 243	Clay Brown Mark Herrmann Ken Lanier Alvin Lewis Steve Busick Rusty Olsen Pat Walker John Hankerd (from Detroit) Mandel Robinson Name Gerald Willhite (from Buffalo) Orlando McDaniel Dan Plater (from Buffalo) Sammy Winder Alvin Ruben Keith Uecker	S TE QB T RB LB DE WR LB RB WR WR RB DE T	So. California Brigham Young Purdue Florida State Colorado State So. California Washington Miami (Fla.) Notre Dame Wyoming School San Jose State Louisiana State Brigham Young Southern Mississippi Houston Auburn
2 4 5 6 7 9 11 12a 12b Rd. 1 2 4 5 7 9 10 111	42 98 125 151 181 234 290 317 321 No. 21 50 106 131 189 243 274 300	Clay Brown Mark Herrmann Ken Lanier Alvin Lewis Steve Busick Rusty Olsen Pat Walker John Hankerd (from Detroit) Mandel Robinson 19 82 Name Gerald Willhite (from Buffalo) Orlando McDaniel Dan Plater (from Buffalo) Sammy Winder Alvin Ruben Keith Uecker Ken Woodard Stuart Yatsko	STE QB T RB LB DE WR LB RB WR WR RB DE T LB G G	So. California Brigham Young Purdue Florida State Colorado State So. California Washington Miami (Fla.) Notre Dame Wyoming School San Jose State Louisiana State Brigham Young Southern Mississippi Houston Auburn Tuskegee Oregon
2 4 5 6 7 9 11 12a 12b Rd. 1 2 4 5 7 9 10 11 12	42 98 125 151 181 234 290 317 321 No. 21 50 106 131 189 243 300 327 No.	Clay Brown Mark Herrmann Ken Lanier Alvin Lewis Steve Busick Rusty Olsen Pat Walker John Hankerd (from Detroit) Mandel Robinson 1982 Name Gerald Willhite (from Buffalo) Orlando McDaniel Dan Plater (from Buffalo) Sammy Winder Alvin Ruben Keith Uecker Ken Woodard Stuart Yatsko Brian Clark Name	S TE GB T RB LB	So. California Brigham Young Purdue Florida State Colorado State So. California Washington Miami (Fla.) Notre Dame Wyoming School San Jose State Louisiana State Brigham Young Southern Mississippi Houston Auburn Tuskegee Oregon Clemson
2 4 5 6 7 9 11 12a 12b Rd. 1 5 7 9 10 11 12	42 98 125 151 181 234 2290 317 321 No. 21 50 106 131 189 243 274 300 327 No. 4	Clay Brown Mark Herrmann Ken Lanier Alvin Lewis Steve Busick Rusty Olsen Pat Walker John Hankerd (from Detroit) Mandel Robinson 1982 Name Gerald Willhite (from Buffalo) Orlando McDaniel Dan Plater (from Buffalo) Sammy Winder Alvin Ruben Keith Uecker Ken Woodard Stuart Yatsko Brian Clark 1983 Name Chris Hinton	S TE OB T RB LB DE WR RB DE T LB G G	So. California Brigham Young Prurdue Florida State Colorado State So. California Washington Miami (Fla.) Notre Dame Wyoming School San Jose State Louisiana State Brigham Young Southern Mississippi Houston Auburn Tuskegee Oregon Clemson
2 4 5 6 7 9 11 12a 12b Rd. 1 2 4 5 7 9 10 11 12 Rd. 1 2 3 3	42 98 125 151 181 234 2290 317 321 No. 21 50 106 131 189 243 274 300 327 No. 4 31 60	Clay Brown Mark Herrmann Ken Lanier Alvin Lewis Steve Busick Rusty Olsen Pat Walker John Hankerd (from Detroit) Mandel Robinson 1982 Name Gerald Willhite (from Buffalo) Orlando McDaniel Dan Plater (from Buffalo) Sammy Winder Alvin Ruben Keith Uecker Ken Woodard Stuart Yatsko Brian Clark Name Chris Hinton Mark Cooper Clinton Sampson	S TE OB T RB LB DE T LB G G Pos. G T WR	So. California Brigham Young Purdue Florida State Colorado State So. California Washington Miami (Fla.) Notre Dame Wyoming School San Jose State Louisiana State Brigham Young Southern Mississippi Houston Auburn Tuskegee Oregon Clemson School Northwestern Miami (Fla.) San Diego State
2 4 5 6 7 9 11 12a 12b Rd. 1 2 4 5 7 9 10 11 12 2 4 5 3 5 5 5 5 5 5 5 5 6	42 98 125 151 181 234 290 317 321 No. 21 50 106 131 189 307 327 No. 4 31 60 60 61 61 61	Clay Brown Mark Herrmann Ken Lanier Alvin Lewis Steve Busick Rusty Olsen Pat Walker John Hankerd (from Detroit) Mandel Robinson 1982 Name Gerald Willhite (from Buffalo) Orlando McDaniel Dan Plater (from Buffalo) Sammy Winder Alvin Ruben Keith Uecker Ken Woodard Stuart Yatsko Brian Clark Name Chris Hinton Mark Cooper Clinton Sampson Weedy Harris	S TE OB T RB LB DE WR RB DE T LB G G T WR LB	So. California Brigham Young Prurdue Florida State Colorado State So. California Washington Miami (Fla.) Notre Dame Wyoming School San Jose State Louisiana State Brigham Young Southern Mississippi Houston Auburn Tuskegee Oregon Clemson School Northwestern Miami (Fla.) San Diego State Houston
2 4 5 6 7 9 11 12a 12b Rd. 1 2 4 5 7 9 10 11 12 Rd. 1 2 3 3	42 98 125 151 181 234 2290 317 321 No. 21 50 106 131 189 243 274 300 327 No. 4 31 60	Clay Brown Mark Herrmann Ken Lanier Alvin Lewis Steve Busick Rusty Olsen Pat Walker John Hankerd (from Detroit) Mandel Robinson 1982 Name Gerald Willhite (from Buffalo) Orlando McDaniel Dan Plater (from Buffalo) Sammy Winder Alvin Ruben Keith Uecker Ken Woodard Stuart Yatsko Brian Clark Name Chris Hinton Mark Cooper Clinton Sampson	S TE OB T RB LB DE T LB G G Pos. G T WR	So. California Brigham Young Purdue Florida State Colorado State So. California Washington Miami (Fla.) Notre Dame Wyoming School San Jose State Louisiana State Brigham Young Southern Mississippi Houston Auburn Tuskegee Oregon Clemson School Northwestern Miami (Fla.) San Diego State
2 4 5 6 7 9 11 12a 12b Rd. 1 2 4 5 7 9 10 11 12 Rd. 1 2 3 5a 5b 6	42 98 125 151 181 234 290 317 321 No. 21 50 106 131 189 243 300 327 No. 4 31 60 60 116 125	Clay Brown Mark Herrmann Ken Lanier Alvin Lewis Steve Busick Rusty Olsen Pat Walker John Hankerd (from Detroit) Mandel Robinson 1982 Name Gerald Willhite (from Buffalo) Orlando McDaniel Dan Plater (from Buffalo) Sammy Winder Alvin Ruben Keith Uecker Ken Woodard Stuart Yatsko Brian Clark 1983 Name Chris Hinton Mark Cooper Clinton Sampson Weedy Harris Bruce Baldwin (from New Orleans) Victor Heflin	S TE OB T RB LB DEWR LB RB WRR WR RB DE T LB G G T WRB LCB CB CB	So. California Brigham Young Purdue Florida State Colorado State So. California Washington Miami (Fla.) Notre Dame Wyoming School San Jose State Louisiana State Brigham Young Southern Mississippi Houston Auburn Tuskegee Oregon Clemson School Northwestern Miami (Fla.) San Diego State Houston Harding Delaware State
2 4 5 6 7 9 11 12a 12b Rd. 1 2 4 5 7 9 10 11 12 Sa 5 5 5 6 6 7	42 92 92 92 125 151 181 220 3317 321 No. 21 50 106 131 189 243 327 4 310 60 116 125 143 127 124 143 143 172	Clay Brown Mark Herrmann Ken Lanier Alvin Lewis Steve Busick Rusty Olsen Pat Walker John Hankerd (from Detroit) Mandel Robinson 1982 Name Gerald Willhite (from Buffalo) Orlando McDaniel Dan Plater (from Buffalo) Sammy Winder Alvin Ruben Keith Uecker Ken Woodard Stuart Yatsko Brian Clark Name Chris Hinton Mark Cooper Clinton Sampson Weedy Harris Bruce Baldwin (from New Orleans) Victor Heflin Myron Dupree	S TE OB T RB LB DE T RB LB DE T LB G G Pos. RB WRR RB DE T LB G G T WR LB CB CB CB CB CB	So. California Brigham Young Purdue Florida State Colorado State So. California Washington Miami (Fla.) Notre Dame Wyoming School San Jose State Louisiana State Brigham Young Southern Mississippi Houston Auburn Tuskegee Oregon Clemson School Northwestern Miami (Fla.) San Diego State Houston Harding Delaware State Delaware State N. Carolina Cent.
2 4 5 6 7 9 11 12a 12b Rd. 1 2 4 5 5 7 9 10 11 12 3 5 5 6 6 7 8	42 98 125 151 181 234 290 317 321 No. 21 50 106 131 189 243 300 327 No. 4 31 60 01 125 143 172 197	Clay Brown Mark Herrmann Ken Lanier Alvin Lewis Steve Busick Rusty Olsen Pat Walker John Hankerd (from Detroit) Mandel Robinson 1982 Name Gerald Willhite (from Buffalo) Orlando McDaniel Dan Plater (from Buffalo) Sammy Winder Alvin Ruben Keith Uecker Ken Woodard Stuart Yatsko Brian Clark Name Chris Hinton Mark Cooper Clinton Sampson Weedy Harris Bruce Baldwin (from New Orleans) Victor Heflin Myron Dupree Gary Kublak (from Baltimore)	S TE OB T RB LB DEWR LB RB WRR WR RB DE T LB G G T WRB LB CB CB CB QB	So. California Brigham Young Purdue Florida State Colorado State So. California Washington Miami (Fla.) Notre Dame Wyoming School San Jose State Louisiana State Brigham Young Southern Mississippi Houston Auburn Tuskegee Oregon Clemson School Northwestern Miami (Fla.) San Diego State Houston Houston Louisiana State Brigham Young Southern Mississippi Houston Auburn Tuskegee Oregon Clemson Clemson Delaware State N. Carolina Cent. Texas A&M
2 4 5 6 7 9 11 12a 12b Rd. 1 2 4 5 7 9 10 11 1 2 3 5 5 5 6 6 7 8 9	42 9125 151 181 234 290 317 321 No. 21 50 106 131 189 243 274 300 327 No. 21 160 116 125 143 172 197 228	Clay Brown Mark Herrmann Ken Lanier Alvin Lewis Steve Busick Rusty Olsen Pat Walker John Hankerd (from Detroit) Mandel Robinson 1982 Name Gerald Willhite (from Buffalo) Orlando McDaniel Dan Plater (from Buffalo) Sammy Winder Alvin Ruben Keith Uecker Ken Woodard Stuart Yatsko Brian Clark Name Chris Hinton Mark Cooper Clinton Sampson Weedy Harris Bruce Baldwin (from New Orleans) Victor Heffin Myron Dupree Gary Kubiak (from Baltimore) Brian Hawkins	S TE OB T RB LB	So. California Brigham Young Purdue Florida State Colorado State So. California Washington Miami (Fla.) Notre Dame Wyoming School San Jose State Louisiana State Brigham Young Southern Mississippi Houston Auburn Tuskegee Oregon Clemson School Northwestern Miami (Fla.) San Diego State Houston Harding Delaware State N. Carolina Cent. Texas A&M San Jose State
2 4 5 6 7 9 11 12a 12b Rd. 1 2 4 5 5 7 9 10 11 12 3 5 5 6 6 7 8	42 98 125 151 181 234 290 317 321 No. 21 50 106 131 189 243 300 327 No. 4 31 60 01 125 143 172 197	Clay Brown Mark Herrmann Ken Lanier Alvin Lewis Steve Busick Rusty Olsen Pat Walker John Hankerd (from Detroit) Mandel Robinson 1982 Name Gerald Willhite (from Buffalo) Orlando McDaniel Dan Plater (from Buffalo) Sammy Winder Alvin Ruben Keith Uecker Ken Woodard Stuart Yatsko Brian Clark Name Chris Hinton Mark Cooper Clinton Sampson Weedy Harris Bruce Baldwin (from New Orleans) Victor Heflin Myron Dupree Gary Kublak (from Baltimore)	S TE OB T RB LB DEWR LB RB WRR WR RB DE T LB G G T WRB LB CB CB CB QB	So. California Brigham Young Purdue Florida State Colorado State So. California Washington Miami (Fla.) Notre Dame Wyoming School San Jose State Louisiana State Brigham Young Southern Mississippi Houston Auburn Tuskegee Oregon Clemson School Northwestern Miami (Fla.) San Diego State Houston Houston Louisiana State Brigham Young Southern Mississippi Houston Auburn Tuskegee Oregon Clemson Clemson Delaware State N. Carolina Cent. Texas A&M

No. Name Pos. School					
8b	2 3 4 6 7	46 78 89 159 186	Andre Townsend Tony Lilly Randy Robbins (from San Diego thro Aaron Smith Clarence Kay Winford Hood	Pos. NT/DE S CB ough Tan LB TE	Mississippi Florida Arizona npa Bay) Utah State Georgia
Rd. No. Name Pos. School 1 19 Freddie Gilbert DE Georgia 2 46 Rick Massie WR Kentucky 3 78 Reggie Smith T Kansas IPSS Rd. No. Name Pos. School ISOMO Mame Pos. School 1 26 Steve Sewell RB Oklahoma 2a 31 Vance Johnson (from Miami) WA Arizona 4 110 Keli McGregor TE Colorado State Florida 5 139 Billy Hinson G Florida Florida 6 14 10 Alla McGregor TE Colorado State Florida 10 222 Eric Riley CB Houston Florida 10 222 Eric Riley CB Nothth Alabama New Mexico 11 306 Gary Rolle WR	9 10 11	245 272 298 326	Scott Garnett Chris Brewer Bobby Micho Gene Lang Murray Jarman	RB TE RB	Arizona Texas Louisiana State Clemson
Rd. No. Name Pos. School 1 26 Steve Sewell RB Oklahoma 2a 31 Vance Johnson (from Houston) WR Arizona 2b 54 Simon Fletcher DE Houston 4 110 Keli McGregor TE Colorado State 5 139 Billy Hinson (from Miami) Florida Florida 7 194 Dallas Cameron NT Miami (Fla.) Florida State 9 249 Daryl Smith CB North Alabama North Alabama 10a 269 Buddy Funck (from New England) CB North Alabama North Alabama 10b 278 Ron Anderson LB Southern Methodist 11 306 Gary Rolle WR Florida 12 334 Dan Lynch G Southern Methodist 12 334 Dan Lynch G School Rd. No. Name Pos. School <th>1 2</th> <th>No. 19 46</th> <th>Name Freddie Gilbert Rick Massie</th> <th>DE WR</th> <th>School Georgia Kentucky</th>	1 2	No. 19 46	Name Freddie Gilbert Rick Massie	DE WR	School Georgia Kentucky
110	1	26	Name Steve Sewell Vance Johnson	Pos. RB	Oklahoma
Text Text	4	110	Keli McGregor Billy Hinson	TE	Colorado State
10	8 9	222 249	Dallas Cameron Eric Riley Daryl Smith Buddy Funck	CB CB	Florida State North Alabama
Rd. No. Name Pos. School 4 104 104 Im Juriga G Illinois 5 134 Tony Colorito TT So. California 6a 151 Orson Mobley (from Green Bay) TE Salem College (W.V.) 6b 161 Mark Jackson WR Purdue 7 188 Ray Phillips LB N. Carolina St. 8 217 Bruce Klostermann B S. Dakota St. 9 244 Joe Thomas WR Miss. Valley St. 10 271 Victor Hall TE Jackson State 11 301 Thomas Dendy RB South Carolina **Tommas **Variet **Variet **Tommas Pos. School 1 27 Ricky Nattiel WR Florida 3 86 Michael Brooks LB Louisiana State 4 111 M	11	306	Ron Anderson Gary Rolle Dan Lynch	WR G	Florida
Table	4 5	104 134	Name Jim Juriga Tony Colorito Orson Mobley (from Green Bay)	Pos. G NT TE	Illinois So. California Salem College (W.V.)
Rd. No. Name Pos. School 1 27 Ricky Nattiel WR Florida 3 86 Michael Brooks LB Louisiana State 4 111 Marc Munford LB Nebraska 4 111 Marc Munford LB Nebraska 3 May Wilbur Strozier TE Georgia 8 222 Dan Morgan G Penn State 9 250 Bruce Plummer CB Mississippi State 10 278 Rafe Wilkinson LB Richmond 11a 299 Steve Roberts DE Washington (from L.A. Rams) DE Washington 11b 306 Tommy Neal RB Maryland 12 334 Tyrone Braxton CB North Dakota St. 1988 Rd. No. Name Pos. School 1 26 Ted Gregory TS	Ch	161			
1	7 8 9 10	188 217 244 271	Ray Phillips Bruce Klostermann Joe Thomas Victor Hall	LB LB WR TE	N. Carolina St. S. Dakota St. Miss. Valley St. Jackson State
11b 306 Tommy Neal RB Maryland	7 8 9 10 11	188 217 244 271 301	Ray Phillips Bruce Klostermann Joe Thomas Victor Hall Thomas Dendy	LB LB WR TE RB	N. Carolina St. S. Dakota St. Miss. Valley St. Jackson State South Carolina
Rd. No. Name Pos. School 1 26 Tad Gregory NT Syracuse 2 45 Gerald Perry T Southern 3 79 Kevin Guidry CB Louisiana State 5 136 Corris Ervin CB Central Florida 7a 174 Pat Kelly TE Syracuse 7b 192 Garry Frank G Mississispipi State 9 248 Mel Farr Jr. RB UCLA 10 268 Channing Williams (from Pittsburgh) RB Arizona 11 304 Richard Calvin RB Washington State	7 8 9 10 11 Rd. 1 3 4 6 7 8 9 10	188 217 244 271 301 No. 27 86 111 167 194 222 250 278	Ray Phillips Bruce Klostermann Joe Thomas Victor Hall Thomas Dendy 1987 Name Ricky Nattiel Michael Brooks Marc Munford Warren Marshall Wilbur Strozier Dan Morgan Bruce Plummer Rafe Wilkinson Steve Roberts	LB LB WR TE RB Pos. WR LB LB CB CB LB	N. Carolina St. S. Dakota St. Miss. Valley St. Jackson State South Carolina School Florida Louisiana State Nebraska James Madison Georgia Penn State Mississippi State Richmond
1 26 Ted Gregory NT Syracuse 2 45 Gerald Perry T Southern 3 79 Kevin Guidry CB Louisiana State 5 136 Corris Ervin CB Central Florida 7a 174 Pat Kelly TE Syracuse 7b 192 Garry Frank G Mississippi State 9 248 Mel Farr Jr. RB UCLA 10 268 Channing Williams (from Pittsburgh) RB Arizona 11 304 Richard Calvin RB Washington State	7 8 9 10 11 Rd. 1 3 4 6 7 8 9 10 11a	188 217 244 271 301 No. 27 86 111 167 194 222 250 278 299	Ray Phillips Bruce Klostermann Joe Thomas Victor Hall Thomas Dendy 1987 Name Ricky Nattiel Michael Brooks Marc Munford Warren Marshall Wilbur Strozier Dan Morgan Bruce Plummer Rafe Wilkinson Steve Roberts (from L.A. Rams) Tommy Neal Tyrone Braxton	LB LB WR TE RB Pos. WR LB LB RB CB RB CB	N. Carolina St. S. Dakota St. Miss. Valley St. Jackson State South Carolina School Florida Louisiana State Nebraska James Madison Georgia Penn State Mississippi State Riichmond Washington Maryland
7b 192 Garry Frank G Mississippi State 9 248 Mel Farr Jr. RB UCLA 10 268 Channing Williams (from Pittsburgh) 11 304 Richard Calvin RB Washington State	7 8 9 10 11 Rd. 1 3 4 6 7 8 9 10 11a 11b 12	188 217 244 271 301 No. 27 86 111 167 194 222 250 278 299 306 334	Ray Phillips Bruce Klostermann Joe Thomas Victor Hall Thomas Dendy 1987 Name Ricky Nattiel Michael Brooks Marc Munford Warren Marshall Wilbur Strozier Dan Morgan Bruce Plummer Rafe Wilkinson Steve Roberts (from L.A. Rams) Tommy Neal Tyrone Braxton	LB LB WR TE RB Pos. WR LB RB TE G CB LB DE RB CB	N. Carolina St. S. Dakota St. Miss. Valley St. Jackson State South Carolina School Florida Louisiana State Nebraska James Madison Georgia Penn State Mississippi State Richmond Washington Maryland North Dakota St.
	7 8 9 10 111 Rd. 1 3 4 6 7 8 9 10 111a 11b 12 Rd. 1 2 3 5 5	188 217 244 271 301 No. 27 86 1111 167 194 222 250 278 306 334 No. 26 45 79 7136	Ray Phillips Bruce Klostermann Joe Thomas Victor Hall Thomas Dendy 1987 Name Ricky Nattiel Michael Brooks Marc Munford Warren Marshall Wilbur Strozier Dan Morgan Bruce Plummer Rafe Wilkinson Steve Roberts (from L.A. Rams) Tommy Neal Tyrone Braxton 1988 Name Ted Gregory Gerald Perry Kevin Guidry Corris Ervin Pat Kelly (from L.A. Rams)	LB LB WR TE RB Pos. LB LB LB LB LB LB LB LB LB LB LB LB LB	N. Carolina St. S. Dakota St. Miss. Valley St. Jackson State South Carolina School Florida Louisiana State Nebraska James Madison Georgia Penn State Mississippi State Richmond Washington Maryland North Dakota St. School Syracuse Southern Louisiana State Central Florida
	7 8 9 10 11	188 2177 301 No. 27 86 1111 167 194 222 250 278 229 306 334 No. 26 45 79 136 174 192 248 268	Ray Phillips Bruce Klostermann Joe Thomas Victor Hall Thomas Dendy 1987 Name Ricky Nattiel Michael Brooks Marc Munford Warren Marshall Wilbur Strozier Dan Morgan Bruce Plummer Rafe Wilkinson Steve Roberts (from L.A. Rams) Tommy Neal Tyrone Braxton 1988 Name Ted Gregory Gerald Perry Kevin Guidry Corris Ervin Pat Kelly (from L.A. Rams) Garry Frank Mel Farr Jr. Garry Frank Mel Farr Jr. (from Pittsburgh)	LB LB WR TE R WR LB LB RB TE G CB LB LB CB CB RB CB	N. Carolina St. S. Dakota St. S. Dakota St. Miss. Valley St. Jackson State South Carolina School Florida Louisiana State Nebraska James Madison Georgia Penn State Mississippi State Rissington Maryland North Dakota St. School Syracuse Southern Louisiana State Central Florida Syracuse Mississippi State Rickington

ALL-TIME DRAFT CHOICES, CONT.

		1989		
Rd.	No.	Name	Pos.	School
1	20	Steve Atwater	S	Arkansas
2a	41	<i>(from Cleveland)</i> Doug Widell	G/T	Boston College
2b	47	Warren Powers	DE	Maryland
3	69	<i>(from Cleveland)</i> Darrell Hamilton	Т	North Carolina
4	97	Jake McCullough	DE	Clemson
5	132	Darren Carrington (from Cleveland)	CB	Northern Arizona
6	152	Anthony Stafford	WR	Oklahoma
7 8	180 208	Melvin Bratton Paul Green	RB TE	Miami (Fla.) So. California
9a	236	Monte Smith	G	North Dakota
9b	241	Wayne Williams (from Cleveland)	RB	Florida
10	264	Anthony Butts Richard Shelton	NT	Mississippi State
11 12	292 320	Richard Shelton John Javis	CB WR	Liberty Howard
12	989	SUPPLEMEN	VIII	L DRAFT
Rd.	No.	Name	Pos.	School
1		Bobby Humphrey	RB	Alabama
		1990		
Rd. 2	No. 52	Name Alton Montgomery	Pos. DB	School Houston
4	92	Jeroy Robinson	LB	Texas A&M
5a	111	(from Dallas) Jeff Davidson	G	Ohio State
		(from Atlanta)		
5b 6	136 164	Le-Lo Lang Ronnie Haliburton	DB TE	Washington Louisiana State
7	192	Shannon Sharpe	WR	Savannah State
8 9	219 247	Brad Leggett Todd Ellis	C QB	So. California South Carolina
10a	259	James Szymanski	DE	Michigan State
10b	275	<i>(from Indianapolis)</i> Anthony Thompson	LB	East Carolina
100		rananony mompoon		Edot odronna
		1991		
Rd.	No.	Name	Pos.	School
1	4	Mike Croel	LB	Nebraska
1 2 3	4 30 61	Mike Croel Reggie Johnson Keith Traylor	LB TE LB	Nebraska Florida State Central State (Okla.)
1 2	4 30	Mike Croel Reggie Johnson Keith Traylor Derek Russell	LB TE	Nebraska Florida State
1 2 3 4 5	4 30 61 89	Mike Croel Reggie Johnson Keith Traylor Derek Russell (from L.A. Rams) Greg Lewis	LB TE LB WR	Nebraska Florida State Central State (Okla.) Arkansas Washington
1 2 3 4 5 6	4 30 61 89 115 142	Mike Croel Reggie Johnson Keith Traylor Derek Russell (from L.A. Rams) Greg Lewis Nick Subis	LB TE LB WR RB T/C	Nebraska Florida State Central State (Okla.) Arkansas Washington San Diego State
1 2 3 4 5 6 8 9	4 30 61 89 115 142 200 227	Mike Croel Reggie Johnson Keith Traylor Derek Russell (from L.A. Rams) Greg Lewis Nick Subis Kenny Walker Don Gibson	LB TE LB WR RB T/C DE NT	Nebraska Florida State Central State (Okla.) Arkansas Washington San Diego State Nebraska So. California
1 2 3 4 5 6 8 9	4 30 61 89 115 142 200 227 253	Mike Croel Reggie Johnson Keith Traylor Derek Russell (from L.A. Rams) Greg Lewis Nick Subis Kenny Walker Don Gibson Curtis Mayfield	LB TE LB WR RB T/C DE NT WR	Nebraska Florida State Central State (Okla.) Arkansas Washington San Diego State Nebraska So. California Oklahoma State
1 2 3 4 5 6 8 9	4 30 61 89 115 142 200 227	Mike Croel Reggie Johnson Keith Traylor Derek Russell (from L.A. Rams) Greg Lewis Nick Subis Kenny Walker Don Gibson Curtis Mayfield Shawn Moore	LB TE LB WR RB T/C DE NT	Nebraska Florida State Central State (Okla.) Arkansas Washington San Diego State Nebraska So. California
1 2 3 4 5 6 8 9	4 30 61 89 115 142 200 227 253 284	Mike Croel Reggie Johnson Keith Traylor Derek Russell (from L.A. Rams) Greg Lewis Nick Subis Kenny Walker Don Gibson Curtis Mayfield Shawn Moore	LB TE LB WR RB T/C DE NT WR QB	Nebraska Florida State Central State (Okla.) Arkansas Washington San Diego State Nebraska So. California Oklahoma State
1 2 3 4 5 6 8 9 10 11 Rd.	4 30 61 89 115 142 200 227 253 284 No. 25	Mike Croel Reggie Johnson Keith Traylor Derek Russell (from L.A. Rams) Greg Lewis Nick Subis Kenny Walker Don Gibson Curtis Mayfield Shawn Moore	LB TE LB WR RB T/C DE NT WR QB	Nebraska Florida State Central State (Okla.) Arkansas Washington San Diego State Nebraska So. California Oklahoma State Virginia
1 2 3 4 5 6 8 9 10 11	4 30 61 89 115 142 200 227 253 284	Mike Croel Reggie Johnson Keith Traylor Derek Russell (from L.A. Rams) Greg Lewis Nick Subis Kenny Walker Don Gibson Curtis Mayfield Shawn Moore 1992 Name Tommyy Maddox Shane Dronett	LB TE LB WR RB T/C DE NT WR QB	Nebraska Florida State Central State (Okla.) Arkansas Washington San Diego State Nebraska So. California Oklahoma State Virginia
1 2 3 4 5 6 8 9 10 11 Rd.	4 30 61 89 115 142 200 227 253 284 No. 25 54 110 137	Mike Croel Reggie Johnson Keith Traylor Derek Russell (from L.A. Rams) Greg Lewis Nick Subis Kenny Walker Don Gibson Curtis Mayfield Shawn Moore 1992 Name Tommy Maddox Shane Dronett Chuck Johnson Frank Robinson	LB TE LB WR RB T/C DE NT WR QB Pos. QB DE T/G CB	Nebraska Florida State Central State (Okla.) Arkansas Washington San Diego State Nebraska So. California Oklahoma State Virginia School UCLA Texas Texas Texas Boise State
1 2 3 4 5 6 8 9 10 11	4 30 61 89 115 142 200 227 253 284 No. 25 54 110	Mike Croel Reggie Johnson Keith Traylor Derek Russell (from L.A. Rams) Greg Lewis Nick Subis Kenny Walker Don Gibson Curtis Mayfield Shawn Moore 1992 Name Tommy Maddox Shane Dronett Chuck Johnson Frank Robinson Ron Geater	LB TE LB WR RB T/C DE NT WR QB	Nebraska Florida State Central State (Okla.) Arkansas Washington San Diego State Nebraska So. California Oklahoma State Virginia School UCLA Texas Texas
1 2 3 4 5 6 8 9 10 11 Rd.	4 30 61 89 115 142 200 227 253 284 No. 25 54 110 137	Mike Croel Reggie Johnson Keith Traylor Derek Russell (from L.A. Rams) Greg Lewis Nick Subis Kenny Walker Don Gibson Curtis Mayfield Shawn Moore 1992 Name Tommy Maddox Shane Dronett Chuck Johnson Frank Robinson Ron Geater (from Tampa Bay) Jim Johnson	LB TE LB WR RB T/C DE NT WR QB Pos. QB DE T/G CB	Nebraska Florida State Central State (Okla.) Arkansas Washington San Diego State Nebraska So. California Oklahoma State Virginia School UCLA Texas Texas Texas Boise State
1 2 3 4 5 6 8 9 10 11 Rd. 7a	4 30 61 89 115 142 200 227 253 284 No. 25 54 110 137 170 181	Mike Croel Reggie Johnson Keith Traylor Derek Russell (from L.A. Rams) Greg Lewis Nick Subis Kenny Walker Don Gibson Curtis Mayfield Shawn Moore 1992 Name Tommy Maddox Shane Dronett Chuck Johnson Frank Robinson Ron Geater (from Tampa Bay) Jim Johnson (from New York Jets) Jon Bostick	LB TE LB WR RB T/C DE NT WR QB Pos. QB DE T/G CB DE	Nebraska Florida State Central State (Okla.) Arkansas Washington San Diego State Nebraska So. California Oklahoma State Virginia School UCLA Texas Boise State Iowa
1 2 3 4 5 6 8 9 10 11 Rd. 1 2 4 5 7a 7b	4 30 61 89 115 142 200 227 253 284 No. 25 54 110 137 170	Mike Croel Reggie Johnson Keith Traylor Derek Russell (from L.A. Rams) Greg Lewis Nick Subis Kenny Walker Don Gibson Curtis Mayfield Shawn Moore 1992 Name Tommy Maddox Shane Dronett Chuck Johnson Frank Robinson Ron Geater (from Tampa Bay) Jim Johnson (from New York Jets) Jon Bostick Dietrich Lockridge	LB TE LB WR RB T/C DE NT WR QB Pos. QB DE T/G CB DE	Nebraska Florida State Central State (Okla.) Arkansas Washington San Diego State Nebraska So. California Oklahoma State Virginia School UCLA Texas Texas Boise State Iowa
1 2 3 4 5 6 8 9 10 11 1 1 2 4 5 5 7a 7b 7c	4 30 61 89 115 142 200 227 253 284 No. 25 54 110 137 170 181	Mike Croel Reggie Johnson Keith Traylor Derek Russell (from L.A. Rams) Greg Lewis Nick Subis Kenny Walker Don Gibson Curtis Mayfield Shawn Moore 1992 Name Tommy Maddox Shane Dronett Chuck Johnson Frank Robinson Ron Geater (from Tampa Bay) Jim Johnson (from New York Jets) Jon Bostick	LB TE LB WR RB T/C DE NT WR QB DE T/G CB DE T WR	Nebraska Florida State Central State (Okla.) Arkansas Washington San Diego State Nebraska So. California Oklahoma State Virginia School UCLA Texas Boise State Iowa Michigan State Nebraska
1 2 3 4 4 5 6 6 8 9 10 11 1	4 300 611 89 1115 142 2000 2277 2553 2844 1100 137 1770 181 193 208 249 278	Mike Croel Reggie Johnson Keith Traylor Derek Russell (from L.A. Rams) Greg Lewis Nick Subis Kenny Walker Don Gibson Curtis Mayfield Shawn Moore 1992 Name Tommy Maddox Shane Dronett Chuck Johnson Frank Robinson Ron Geater (from Tampa Bay) Jim Johnson (from New York Jets) Jon Bostick Dietrich Lockridge (from New York Jets) Muhammad Oliver Bob Meeks	LB TE LB WR RB TT/C DE NT WR QB DE T/G CB C/T CB C/T	Nebraska Florida State Central State (Okla.) Arkansas Washington San Diego State Nebraska So. California Oklahoma State Virginia School UCLA Texas Texas Boise State lowa Michigan State Nebraska Jackson State Oregon Auburn
1 2 3 4 4 5 6 6 8 9 10 11 Rd. 1 2 4 5 7a 7b 7c 8 9	4 300 61 89 115 142 2000 2277 253 284	Mike Croel Reggie Johnson Keith Traylor Derek Russell (from L.A. Rams) Greg Lewis Nick Subis Kenny Walker Don Gibson Curtis Mayfield Shawn Moore 1992 Name Tommy Maddox Shane Dronett Chuck Johnson Frank Robinson Ron Geater (from Tampa Bay) Jim Johnson (from New York Jets) Jon Bostick Dietrich Lockridge (from New York Jets) Muhammad Oliver	LB TE LB WR RB T/C DE NT WR QB Pos. QB DE T/G CB DE T/G CB CB CB	Nebraska Florida State Central State (Okla.) Arkansas Washington San Diego State Nebraska So. California Oklahoma State Virginia School UCLA Texas Texas Texas Texas Michigan State Nebraska Jackson State Oregon
1 2 3 4 4 5 6 6 8 9 10 11 1 Rdd. 1 2 4 4 5 7a 7b 7c 8 9 10 11	4 30 61 89 115 142 200 227 253 284 No. 25 54 110 137 170 181 193 208 249 278 305	Mike Croel Reggie Johnson Keith Traylor Derek Russell (from L.A. Rams) Greg Lewis Nick Subis Kenny Walker Don Gibson Curtis Mayfield Shawn Moore 1992 Name Tommy Maddox Shane Dronett Chuck Johnson Frank Robinson Ron Geater (from Tampa Bay) Jim Johnson (from New York Jets) Jon Bostick Dietrich Lockridge (from New York Jets) Muhammad Oliver Bob Meeks Cedric Tillman	LB TE LB WR RB T/C DE NT WR QB Pos. QB DE T WR T/G CB CC/T WR	Nebraska Florida State Central State (Okla.) Arkansas Washington San Diego State Nebraska So. California Oklahoma State Virginia School UCLA Texas Boise State Iowa Michigan State Nebraska Jackson State Oregon Auburn Alcorn State
1 2 3 4 5 6 8 8 9 10 11	4 300 611 89 115 142 200 227 253 284 No. 25 54 110 137 170 181 193 208 249 278 305 334 No.	Mike Croel Reggie Johnson Keith Traylor Derek Russell (from L.A. Rams) Greg Lewis Nick Subis Kenny Walker Don Gibson Curtis Mayfield Shawn Moore 1992 Name Tommy Maddox Shane Dronett Chuck Johnson Frank Robinson Ron Geater (from Tampa Bay) Jim Johnson (from New York Jets) Jon Bostick Dietrich Lockridge (from New York Jets) Muhammad Oliver Bob Meeks Cedric Tillman John Granby 1993 Name	LB TE LB WR RB T/C DE T/C DE NT WR QB Pos. CB C/T WR T/G CB/S Pos.	Nebraska Florida State Central State (Okla.) Arkansas Washington San Diego State Nebraska So. California Oklahoma State Virginia School UCLA Texas Texas Boise State Iowa Michigan State Nebraska Jackson State Oregon Auburn Alcorn State Virginia Tech
1 2 3 4 5 6 8 8 9 10 11	4 300 611 889 115 142 2200 227 253 284 No. 25 54 110 137 170 181 193 208 249 278 305 305 3034	Mike Croel Reggie Johnson Keith Traylor Derek Russell (from L.A. Rams) Greg Lewis Nick Subis Kenny Walker Don Gibson Curtis Mayfield Shawn Moore 1992 Name Tommy Maddox Shane Dronett Chuck Johnson Frank Robinson Ron Geater (from Tampa Bay) Jim Johnson (from New York Jets) Jon Bostick Dietrich Lockridge (from New York Jets) Muhammad Oliver Bob Meeks Cedric Tillman John Granby 1993 Name Dan Williams	LB TE LB WR RB T/C DE T/C DE T/G OB T/G CB CB C/T WR CB/S	Nebraska Florida State Central State (Okla.) Arkansas Washington San Diego State Nebraska So. California Oklahoma State Virginia School UCLA Texas Texas Texas Texas Texas Michigan State Nebraska Jackson State Oregon Auburn Alcorn State Virginia Tech
1 2 3 4 5 6 8 8 9 10 11	4 300 611 889 115 1142 2200 2227 253 284 1110 137 1770 181 193 208 249 278 305 334 No. 11 43	Mike Croel Reggie Johnson Keith Traylor Derek Russell (from L.A. Rams) Greg Lewis Nick Subis Kenny Walker Don Gibson Curtis Mayfield Shawn Moore 1992 Name Tommy Maddox Shane Dronett Chuck Johnson Frank Robinson Ron Geater (from Tampa Bay) Jim Johnson (from New York Jets) Jon Bostick Dietrich Lockridge (from New York Jets) Muhammad Oliver Bob Meeks Cedric Tillman John Granby 1993 Name Dan Williams (from Cleveland) Glyn Milburn	LB TELB WR RB T/C D NT WR QB DE T/G CB C/T WR T/G CB/S Pos. RB	Nebraska Florida State Central State (Okla.) Arkansas Washington San Diego State Nebraska So. California Oklahoma State Virginia School UCLA Texas Texas Boise State lowa Michigan State Nebraska Jackson State Oregon Auburn Alcorn State Virginia Tech School Toledo Stanford
1 2 3 4 4 5 6 8 8 9 10 11 1 2 4 5 7a 7b 7c 8 9 10 11 12 Rd. 1 12 Rd. 1	4 300 611 899 115 142 2000 2277 2533 2584 1100 1337 1700 1811 193 208 249 278 305 334 No. 11	Mike Croel Reggie Johnson Keith Traylor Derek Russell (from L.A. Rams) Greg Lewis Nick Subis Kenny Walker Don Gibson Curtis Mayfield Shawn Moore 1992 Name Tommy Maddox Shane Dronett Chuck Johnson Frank Robinson Ron Geater (from Tampa Bay) Jim Johnson (from New York Jets) Joh Bostick Dietrich Lockridge (from New York Jets) Muhammad Oliver Bob Meeks Cedric Tillman John Granby 1993 Name Dan Williams (from Cleveland)	LB TEB WR RB T/C DE NT WR QB DE T/G CB DE T WR T/G CB/S Pos.	Nebraska Florida State Central State (Okla.) Arkansas Washington San Diego State Nebraska So. California Oklahoma State Virginia School UCLA Texas Texas Texas Texas Texas Michigan State Nebraska Jackson State Oregon Auburn Alcorn State Virginia Tech School Toledo

		CES, CON	IT.	
4 5 6 7a	98 126 154 169	Jeff Robinson Kevin Williams Melvin Bonner Clarence Williams (from New England)	DE RB WR TE	ldaho UCLA Baylor Washington State
7b 8	182 210	Tony Kimbrough Brian Stablein	WR WR	Jackson State Ohio State
		1994		
Rd.	No.	Name	Pos.	School
2 4	51 123	Allen Aldridge	LB CB	Houston
7a 7b	210 212	Randy Fuller Keith Burns Butler By not e	LB RB	Tennessee State Oklahoma State Ohio State
7c	218	(from Green Bay) Tom Nalen (from New York Gian	C ts)	Boston College
		1995		
Rd.	No.	Name	Pos.	School
4a	121	Jamie Brown	T	Florida A&M
4b	124	(from Minnesota) Ken Brown (from Dallas)	LB	Virginia Tech
5	146	Phil Yeboah-Kodie	LB	Penn State
6a 6b	182 196	Fritz Fequiere Terrell Davis (from Minnesota)	G RB	lowa Georgia
7a 7b	218 222	Steve Russ Byron Chamberlain (from Atlanta)	LB WR	Air Force Wayne State (Neb.)
		1996		
Rd.	No.	Name	Pos.	School
1	15	John Mobley	LB	Kutztown
2 3a	44 65	Tory James Detron Smith	CB FB	Louisiana State
oa	03	(from Baltimore)	ΓD	Texas A&M
3b 4a	78 100	Mark Campbell Jeff Lewis (from Baltimore)	DT QB	Florida Northern Arizona
4b	122	Darrius Johnson	CB	Oklahoma
5	149	(from Carolina) Patrick Jeffers (from Carolina)	WR	Virginia
6 7a	181 213	Tony Veland Leslie Ratliffe (from Baltimore)	S T	Nebraska Tennessee
7b	226	Chris Banks	G	Kansas
7c	235	L.T. Levine	RB	Kansas
		L.T. Levine (from Carolina)	RB P	
7c	235	L.T. Levine		Wyoming
7c	235	L.T. Levine (from Carolina)	Р	
7c 7d Rd .	235 236 No. 28	L.T. Levine (from Carolina) Brian Gragert 1997 Name Trevor Pryce	P Pos. DT	Wyoming School Clemson
7c 7d Rd. 1	235 236 No. 28 67	L.T. Levine (from Carolina) Brian Gragert 1997 Name Trevor Pryce Dan Neil	Pos. DT G/C	Wyoming School Clemson Texas
7c 7d Rd .	235 236 No. 28	L.T. Levine (from Carolina) Brian Gragert 1997 Name Trevor Pryce Dan Neil Cory Gilliard	P Pos. DT	Wyoming School Clemson
7c 7d Rd. 1 3 4	235 236 No. 28 67 124	L.T. Levine (from Carolina) Brian Gragert 1997 Name Trevor Pryce Dan Neil Cory Gilliard	Pos. DT G/C S	Wyoming School Clemson Texas Ball State
7c 7d Rd. 1 3 4	235 236 No. 28 67 124	L.T. Levine (from Carolina) Brian Gragert 1997 Name Trevor Pryce Dan Neil Cory Gilliard 1998 Name	Pos. DT G/C S	School Clemson Texas Ball State
7c 7d Rd. 1 3 4	235 236 No. 28 67 124 No. 30 61	L.T. Levine (from Carolina) Brian Gragert 1997 Name Trevor Pryce Dan Neil Cory Gilliard	Pos. DT G/C S	School Clemson Texas Ball State School Tennessee Mississippi State
7c 7d Rd. 1 3 4	235 236 No. 28 67 124 No. 30 61 91	L.T. Levine (from Carolina) Brian Gragert 1997 Name Trevor Pryce Dan Neil Cory Gilliard 1998 Name Marcus Nash Eric Brown Brian Griese	Pos. DT G/C S Pos. WR S QB	School Clemson Texas Ball State School Tennessee Mississippi State Michigan
7c 7d Rd. 1 3 4 Rd. 1 2 3 4	235 236 No. 28 67 124 No. 30 61 91 122	L.T. Levine (from Carolina) Brian Gragert 1997 Name Trevor Pryce Dan Neil Cory Gilliard Name Marcus Nash Eric Brown Brian Griese Curtis Alexander	Pos. DT G/C S Pos. WR S QB RB	School Clemson Texas Ball State School Tennessee Mississippi State Michigan Alabama
7c 7d Rd. 1 3 4	235 236 No. 28 67 124 No. 30 61 91	L.T. Levine (from Carolina) Brian Gragert 1997 Name Trevor Pryce Dan Neil Cory Gilliard Name Marcus Nash Eric Brown Brian Griese Curtis Alexander Chris Howard	Pos. DT G/C S Pos. WR S QB	School Clemson Texas Ball State School Tennessee Mississippi State Michigan
7c 7d Rd. 1 3 4 Rd. 1 2 3 4 5	235 236 No. 28 67 124 No. 30 61 91 122 153	L.T. Levine (from Carolina) Brian Gragert 1997 Name Trevor Pryce Dan Neil Cory Gilliard Name Marcus Nash Eric Brown Brian Griese Curtis Howard Trey Teague (from Philadelphia)	Pos. DT G/C S Pos. WR S QB RB RB RB	School Clemson Texas Ball State School Tennessee Mississippi State Michigan Alabama Michigan Tennessee
7c 7d Rd. 1 3 4 Rd. 1 2 3 4 5 7a	235 236 No. 288 67 124 No. 30 61 91 122 153 200	L.T. Levine (from Carolina) Brian Gragert 1997 Name Trevor Pryce Dan Neil Cory Gilliard Name Marcus Nash Eric Brown Brian Griese Curtis Alexander Chris Howard Trey Teague (from Philadelphia) Nate Wayne	Pos. DT G/C S Pos. WR S QB RB RB RB T	School Clemson Texas Ball State School Tennessee Mississippi State Michigan Alabama Michigan
7c 7d Rd. 1 3 4 Rd. 1 2 3 4 5 7a 7b	235 236 No. 28 67 124 No. 30 61 91 122 153 200 219	L.T. Levine (from Carolina) Brian Gragert Name Trevor Pryce Dan Neil Cory Gilliard Name Marcus Nash Eric Brown Brian Griese Curtis Alexander Chris Howard Trey Teague (from Philadelphia) Nate Wayne	Pos. DT G/C S Pos. WR S QB RB RB RB T LB	School Clemson Texas Ball State School Tennessee Mississippi State Michigan Alabama Michigan Tennessee Mississippi
7c 7d Rd. 1 3 4 4 5 7a 7b Rd. 1	235 236 No. 28 67 124 No. 30 61 91 122 153 200 219	L.T. Levine (from Carolina) Brian Gragert 1997 Name Trevor Pryce Dan Neil Cory Gilliard Name Marcus Nash Eric Brown Brian Griese Curtis Alexander Chris Howard Trey Teague (from Philadelphia) Nate Wayne Name Al Wilson	Pos. DT G/C S Pos. WR S QB RB RB RB T LB	School Clemson Texas Ball State School Tennessee Mississippi State Michigan Alabama Michigan Tennessee Mississippi School Tennessee
7c 7d Rd. 1 3 4 Rd. 1 2 3 4 5 7a 7b Rd.	235 236 No. 28 67 124 No. 30 61 91 1222 153 200 219	L.T. Levine (from Carolina) Brian Gragert Name Trevor Pryce Dan Neil Cory Gilliard Name Marcus Nash Eric Brown Brian Griese Curtis Alexander Chris Howard Trey Teague (from Philadelphia) Nate Wayne Name Al Wilson Montae Reagor	Pos. DT G/C S Pos. WR S QB RB RB T LB Pos. LB	School Clemson Texas Ball State School Tennessee Mississippi State Michigan Alabama Michigan Tennessee Mississippi School
7c 7d Rd. 1 3 4 Rd. 1 2 3 4 5 7a 7b Rd. 1 2a	235 236 No. 28 67 124 No. 30 61 91 122 153 200 219 No. 31 58	L.T. Levine (from Carolina) Brian Gragert 1997 Name Trevor Pryce Dan Neil Cory Gilliard Name Marcus Nash Eric Brown Brian Griese Curtis Alexander Chris Howard Trey Teague (from Philadelphia) Nate Wayne 1999 Name Al Wilson Montae Reagor (from San Francisco)	Pos. DT Cyc. S S QB RB RB T LB	School Clemson Texas Ball State School Tennessee Mississippi State Michigan Alabama Michigan Tennessee Mississippi School Tennessee Texas Tech
7c 7d Rd. 1 3 4 4 5 7a 7b Rd. 1	235 236 No. 28 67 124 No. 30 61 91 122 153 200 219	L.T. Levine (from Carolina) Brian Gragert Name Trevor Pryce Dan Neil Cory Gilliard Name Marcus Nash Eric Brown Brian Griese Curtis Alexander Chris Howard Trey Teague (from Philadelphia) Nate Wayne Name Al Wilson Montae Reagor (from San Francisco) Lennie Friedman Chris Watson	Pos. DT G/C S Pos. WR S QB RB RB T LB Pos. LB	School Clemson Texas Ball State School Tennessee Mississippi State Michigan Alabama Michigan Tennessee Mississippi School Tennessee
7c 7d Rd. 1 3 4 Rd. 1 2 3 4 5 7a 7b Rd. 1 2a 2b 3a	235 236 No. 288 677 124 No. 30 61 91 1222 153 200 219 No. 31 58 61 67	L.T. Levine (from Carolina) Brian Gragert Name Trevor Pryce Dan Neil Cory Gilliard Name Marcus Nash Eric Brown Brian Griese Curtis Alexander Chris Howard Trey Teague (from Philadelphia) Nate Wayne Name Al Wilson Montae Reagor (from San Francisco) Lennie Friedman Chris Watson (from Carolina)	Pos. DT GB RB RB RB RB LB LB CG CB	School Clemson Texas Ball State School Tennessee Mississippi State Michigan Alabama Michigan Tennessee Mississippi School Tennessee Texas Tech Duke Eastern Illinois
7c 7d Rd. 1 3 4 5 7a 7b Rd. 1 2a 2b	235 236 No. 28 67 124 No. 30 61 91 122 153 200 219 No. 31 31 58 67 93	L.T. Levine (from Carolina) Brian Gragert Name Trevor Pryce Dan Neil Cory Gilliard Name Marcus Nash Eric Brown Brian Griese Curtis Alexander Chris Howard Trey Teague (from Philadelphia) Nate Wayne Name Al Wilson Montae Reagor (from San Francisco) Lennie Friedman Chris Watson	Pos. DT G/C S Pos. WRR S QB RBB T LB Pos. LB DE	School Clemson Texas Ball State School Tennessee Mississippi State Michigan Alabama Michigan Tennessee Mississippi School Tennessee Texas Tech Duke Eastern Illinois Florida
7c 7d Rd. 1 3 4 Rd. 1 2 3 4 4 5 7 7 a 7 b Rd. 1 2 2 3 3 4 4 3 3 3 3 3 3 3 5	235 236 No. 288 677 124 No. 30 61 91 1222 153 200 219 No. 31 58 61 67	L.T. Levine (from Carolina) Brian Gragert Name Trevor Pryce Dan Neil Cory Gilliard Name Marcus Nash Eric Brown Brian Griese Curtis Alexander Chris Howard Trey Teague (from Philadelphia) Nate Wayne Name Al Wilson Montae Reagor (from San Francisco) Lennie Friedman Chris Watson (from Carolina) Travis WacGriff	Pos. DT G/C S DT G/C S QB RB T LB C G CB WR	School Clemson Texas Ball State School Tennessee Mississippi State Michigan Alabama Michigan Tennessee Mississippi School Tennessee Texas Tech Duke Eastern Illinois

				DENVER 🖔	2
5b	167	Darwin Brown	СВ	Texas Tech	'n
6a	179	(compensatory select Desmond Clark	tion) TE	Wake Forest	F
6b	204	(from Washington) Chad Plummer	WR	Cincinnati	
7a	218	(compensatory select Billy Miller	tion) WR	So. California	
7b	238	(from Washington) Justin Swift	TE	Kansas State	
		2000)		
Rd. 1	No. 15	Name Deltha O'Neal	Pos. CB	School California	L
2a	40	<i>(from Baltimore)</i> Ian Gold	LB	Michigan	F
2b	45	Kenoy Kennedy (from Baltimore)	S	Arkansas	
3	70 101	Chris Cole	WR	Texas A&M	
4a 4b	112	Jerry Johnson Cooper Carlisle	DT G/T	Florida State Florida	
5	154	(from Carolina) Muneer Moore	WR	Richmond	
6	189	(from Seattle) Mike Anderson	RB	Utah	
7a	214	<i>(from St. Louis)</i> Jarious Jackson	QB	Notre Dame	П
7b	246	Leroy Fields (compensatory selec	WR tion)	Jackson State	Ē
		2001			
Rd.	No.	Name	Pos.	School	
1	24 51	Willie Middlebrooks Paul Toviessi	CB DE	Minnesota Marshall	
3	87	(from Tampa Bay thr Reggie Hayward	ough Bi DE	uffalo) Iowa State	١.
4a	113	Ben Hamilton (from Green Bay)	C	Minnesota	
4b	120 190	Nick Harris	P WR	California	'
6	190	Kevin Kasper		lowa	
Rd.	No.	Name	Pos.	School	
1	19	Ashley Lelie	WR	Hawaii	
2	51 96	Clinton Portis Dorsett Davis	RB DT	Miami (Fla.)	
J	90	(from New England t		Mississippi State Wash, and Balt.)	
4	131	Sam Brandon (from New England)	S	Nevada-Las Végas	
5	144	Herb Haygood (from New England)	WR	Michigan State	
6	191	Jeb Putzier	TE	Boise State	П
7a	228	Chris Young (from Atlanta)	S	Georgia Tech	F
7b	231	Monsanto Pope	DT	Virginia	
D.d.	No	2003		Cabaal	
Rd. 1	No. 20	Name George Foster	Pos.	School Georgia	
2	51	Terry Pierce	LB	Kansas State	
4a	108	Quentin Griffin	RB	Oklahoma	
4b	114	(<i>from Carolina)</i> Nick Eason	DT	Clemson	
4c	128	Bryant McNeal	DE	Clemson	
5a	157	(from Green Bay thro	ough Ca C	<i>rolina)</i> Mississippi	

4a	108	Quentin Griffin (from Carolina)	RB	Oklahoma	
4b	114	Nick Eason	DT	Clemson	
4c	128	Bryant McNeal (from Green Bay thro	DE ough Ca	Clemson	
5a	157	Ben Claxton (from New England)	C	Mississippi	
5b	158	Adrian Madise (WR	Texas Christian	
6	194	Aaron Hunt	DE	Texas Tech	
7a 7b	227 235	Clint Mitchell Ahmaad Galloway	DE RB	Florida Alabama	
		2004	F		ı
			_	0-11	1
Rd.	No.	Name	Pos.	School	
Rd. 1	No. 17	D.J. Williams	LB	Miami (Fla.)	
		D.J. Williams (<i>from Cincinnati</i>) Tatum Bell			
1 2a 2b	17 41 54	D.J. Williams (from Cincinnati)	LB	Miami (Fla.)	
1 2a 2b 3	17 41 54 85	D.J. Williams (from Cincinnati) Tatum Bell (from Washington) Darius Watts Jeremy LeSueur	RB WR CB	Miami (Fla.) Oklahoma State Marshall Michigan	
1 2a 2b 3 5	17 41 54 85 152	D.J. Williams (from Cincinnati) Tatum Bell (from Washington) Darius Watts Jeremy LeSueur Jeff Shoate	RB WR CB CB	Miami (Fla.) Oklahoma State Marshall Michigan San Diego State	
1 2a 2b 3	17 41 54 85	D.J. Williams (from Cincinnati) Tatum Bell (from Washington) Darius Watts Jeremy LeSueur Jeff Shoate Triandos Luke	RB WR CB	Miami (Fla.) Oklahoma State Marshall Michigan	
1 2a 2b 3 5	17 41 54 85 152	D.J. Williams (from Cincinnati) Tatum Bell (from Washington) Darius Watts Jeremy LeSueur Jeff Shoate	RB WR CB CB	Miami (Fla.) Oklahoma State Marshall Michigan San Diego State	
1 2a 2b 3 5 6a 6b 7a	17 41 54 85 152 171 190 225	D.J. Williams (from Cincinnati) Tatum Bell (from Washington) Darius Watts Jeremy LeSueur Jeff Shoate Triandos Luke (from Washington) Josh Sewell Matt Mauck	RB WR CB CB WR C	Miami (Fla.) Oklahoma State Marshall Michigan San Diego State Alabama Nebraska Louisiana State	
1 2a 2b 3 5 6a 6b 7a 7b	17 41 54 85 152 171 190 225 247	D.J. Williams (from Cincinnati) Tatum Bell (from Washington) Darius Watts Jeremy LeSueur Jeff Shoate Triandos Luke (from Washington) Josh Sewell Matt Mauck Brandon Miree	RB WR CB CB WR C QB RB	Miami (Fla.) Oklahoma State Marshall Michigan San Diego State Alabama Nebraska Louisiana State Pittsburgh	
1 2a 2b 3 5 6a 6b 7a	17 41 54 85 152 171 190 225	D.J. Williams (from Cincinnati) Tatum Bell (from Washington) Darius Watts Jeremy LeSueur Jeff Shoate Triandos Luke (from Washington) Josh Sewell Matt Mauck	RB WR CB CB WR C	Miami (Fla.) Oklahoma State Marshall Michigan San Diego State Alabama Nebraska Louisiana State	

		2005	5	
Rd.	No.	Name	Pos.	School Chate
2 3a	56 76	Darrent Williams Karl Paymah	CB CB	Oklahoma State Washington State
3b	97	(from Washington) Domonique Foxwort		Maryland
3c	101	(compensatory sele Maurice Clarett	RB	Ohio State
6 7	200 239	(compensatory sele Chris Myers Paul Ernster	OL K	Miami (Fla.) Northern Arizona
	233	2006		Northern Arizona
Rd. 1	No. 11	Name Jay Cutler	Pos. QB	School Vanderbilt
2	61	(<i>from St. Louis</i>) Tony Scheffler	TE	Western Michigan
4a	119	Brandon Marshall (from Washington)	WR	Central Florida
4b 4c	126 130	Èlvis Dumervil (Domenik Hixon	DE WR	Louisville Akron
5	161	(compensatory sele Chris Kuper	G	North Dakota
6	198	Greg Eslinger	C 7	Minnesota
Rd.	No.	Name	Pos.	School Florida
2	17 56	Jarvis Moss (<i>from Jacksonville</i>) Tim Crowder	DE DE	Florida Texas
3	70	Ryan Harris (from Washington)	T	Notre Dame
4	121	Marcus Thomas (from Minnesota)	DT	Florida
		2008	3	
Rd.	No. 12	Name Ryan Clady	Pos.	School Boise State
2 4	42	Eddie Royal	WR	Virginia Tech
4	108 119	Kory Lichtensteiger Jack Williams	C CB	Bowling Green State Kent State
5	139	(from Washington) Ryan Torain	RB	Arizona State
5 6	148 183	(<i>from Oakland</i>) Carlton Powell Spencer Larsen	DT LB	Virginia Tech Arizona
7	220	(from Houston) Josh Barrett	S	Arizona State
7	227	Peyton Hillis (from Tampa Bay)	FB	Arkansas
		2009		
Rd.	No. 12	Name Knowshon Moreno	Pos. RB	School Georgia
i	18	Robert Ayers (from Chicago)	DE	Tennessee
2	37	Alphonso Smith	CB	Wake Forest
2	48 64	(<i>from Seattle)</i> Darcel McBath Richard Quinn	S TE	Texas Tech North Carolina
4	114	(<i>from Pittsburgh)</i> David Bruton	S	Notre Dame
4	132	Seth Olsen (from Pittsburgh)	G	lowa
5	141	Kenny McKinley (from Baltimore thro		
6	174	Tom Brandstater (from Detroit)	QB	Fresno State
7	225	Blake Schlueter	С	Texas Christian
Rd.	No.	Name	Pos.	School Georgia Tech
1	22 25	Demaryius Thomas (from New England)		Georgia Tech Florida
	25 45	Tim Tebow (from Baltimore) Zane Beadles	QB G	Utah
2 3 3	80 97	J.D. Walton Eric Decker	G C WR	Baylor Minnesota
5	137	(from Philadelphia)		
6	183	Perrish Cox (from Cleveland thro Eric Olsen	CB ough Phil C	Oklahoma State <i>ladelphia)</i> Notre Dame
7	225	Syd'Quan Thompsor (from Pittsburgh thr	ı CB	California
7	232	Jammie Kirlew (from Baltimore thro	ĽB	Indiana
7		ניוטווו שמונווווטוע נוווט	uyıı Idli	гра <i>Бау ј</i>



MISCELLANEOUS PLAYER MOVEMENT HISTORY

EQUALIZATION, EXPANSION DRAFTS

- 1962 AFL Equalization Draft: Broncos obtain OG John Denvir from San Diego, OE Jerry Richardson from San Diego, QB Richie Lucas from Buffalo, DT Ike Lassiter from Dallas and HB Charles Bolden from Houston.
- Expansion Draft: Broncos lost LB Tom Erlandson, DE Ed Cooke, OG Tommy Nomina and DB John McGeever to the Miami
- Expansion Draft: Broncos lost RB Cookie Gilchrist, OG Pat Matson, LB Henry Sorrell, RB Mike Kellogg and DB Lonnie Wright to the Cincinnati Bengals.
- Expansion Draft: Broncos lost T Mike Current and DT Bubba Bridges to Tampa Bay and DB Steve Taylor to Seattle.
- Expansion Draft: Broncos lost WR Cedric Tillman to the Jacksonville Jaguars and FS Charles Swann to the Carolina Panthers.
- 1999 Expansion Draft: Broncos lost WR Justin Armour to the Cleveland Browns.
- 2001 Expansion Draft: No Broncos players taken by the Houston Texans.

PLAN B FREE AGENT SIGNINGS/LOSSES (1989-92)

- Signed: T Paul Blair (Chi.), DE Alphonso Carreker (G.B.), T Bill Contz (N.O.), TE Doug Cosbie (Dal.), LB Scott Curtis (Phi.), RB Kerry Goode (T.B.), CB Wymon Henderson (Min.), LB Blake Peterson (Was.), RB Reggie Ware (L.A. Raiders), CB Dennis Woodberry (Was.), WR Michael Young (L.A. Rams). Lost: DE Walt Bowyer (K.C.), WR Sam Graddy (L.A. Raiders), WR Jason
- Signed: LB Ty Allert (Phi.), RB Lorenzo Hampton (Mia.), WR Jason Johnson (Pit.), TE David Little (Phi.), DE Mark Mraz (L.A. Raiders), CB Elliott Smith (S.D.), LB Rod Stephens (Sea.), TE Chris Verhulst (Hou.), DE Robb White (N.Y. Giants). Lost: TE Pat Kellý (N. Y. Jets), LB Bruce Klostermann (L. A. Raiders), C Mike Ruether (Atl.), LB Randy Thornton (N.Y. Giants)
- Signed: CB Charles Dimry (Atl.), G Crawford Ker (Dal.), FB Robert Perryman (Dal.). Lost: LB Marc Munford (K.C.), RB Kerry
- 1992 Signed: TE Robert Awalt (Dal.), G/T Elbert Crawford (N.E.), QB Steve Pelleur (K.C.), T Frank Pollack (S.F.). Lost: S Randy Robbins (NF)

UNRESTRICTED FREE AGENT SIGNINGS/LOSSES (1993-2010)

- Signed: RB Rod Bernstine (S.D.), RB Robert Delpino (L.A. Rams), G Brian Habib (Min.), T Don Maggs (Hou.), LB Dave Wyman (Sea.). Lost: LB Michael Brooks (N.Y. Giants), WR Mark Jackson (N.Y. Giants).
- Signed: WR Jeff Campbell (Det.), CB Ray Crockett (Det.), LB Richard Harvey (Buf.), CB Randy Hilliard (Cle.), WR Anthony Miller (S.D.). Lost: WR Vance Johnson (S.D.).
- Signed: RB Aaron Craver (Mia.), LB Britt Hager (Phi.), S Tim Hauck (G.B.), DT James Jones (Cle.), OL Bill Lewis (Ari.), DT Mike Lodish (Buf.), WR Ed McCaffrey (S.F.), T Reggie McElroy (Min.), QB Bill Musgrave (S.F.), DT Michael Dean Perry (Cle.), G Mark Schlereth (Was.), T Bill Schultz (Hou.), CB Eric Thomas (N.Y. Jets), T Broderick Thompson (Phi.), CB Lionel Washington (L.A. Raiders). Lost: LB Richard Harvey (N.O.), T Kirk Scrafford (S.F.), DT Ted Washington (Buf.), C/G Dave Widell (Jac.).
- Signed: CB Toi Cook (N.O.), DT Jumpy Geathers (Atl.), RB Vaughn Hebron (Phi.), LB Bill Romanowski (Phi.), WR Mike Sherrard (N.Y. Giants), DE Aaron Wallace (Oak.), DE Alfred Williams (S.F.). Lost: DT Shane Dronett (Atl.).
- Signed: LB Arnold Ale (S.D.), WR Flipper Anderson (Was.), QB Bubby Brister, S Dedrick Dodge (S.F.), CB Darrien Gordon (S.D.), WR Willie Green (Car.), FB Howard Griffith (Car.), RB Derek Loville (S.F.), RB Anthony Lynn (S.F.), LB Godffrey Myles (Dal.), DE Neil Smith (K.C.), T Harry Swayne (S.D.), DT Keith Traylor (K.C.). Lost: RB Aaron Craver (S.D.), S Tim Hauck (Sea.), S Rondell Jones (Bal.), DE Jeff Robinson (Stl.), OL Ralph Tamm (K.C.).
- 1998 Signed: QB Doug Nussmeier (N.O.), DE Marvin Washington (S.F.). Lost: LB Allen Aldridge (Det.), G Brian Habib (Sea.).
- Signed: T Tony Berti (Sea.), CB Dale Carter (K.C.), DE Carl Reeves (Chi.). Lost: LB Keith Burns (Chi.), WR Willie Green (Mia.), T Harry Swayne (Bal.), DE Marvin Washington (S.F.).
- Signed: DE Lester Archambeau (Atl.), G David Diaz-Infante (Phi.), QB Gus Frerotte (Det.), DT Bob Kuberski (N.E.), CB Jeremy Lincoln (N.Y. Giants), LB Ricardo McDonald (Chi.), DE Kavika Pittman (Dal.), CB Darryl Pounds (Was.). Lost: DT Paul Grasmanis (Phi.), CB Tory James (Oak.), TE Shannon Sharpe (Bal.).
- Signed: T Ethan Brooks (Ari.), FB Tony Carter (N.E.), LB Henri Crockett (Atl.), T Todd Fordham (Jac.), TE Patrick Hape (T.B.), WR Eddie Kennison (Chi.), DT Leon Lett (Dal.), CB Denard Walker (Ten.). Lost: CB Ray Crockett (K.C.), TE Byron Chamberlain (Min.).
- Signed: DT Lional Dalton (Bal.), LB Terry Killens (S.F.), S Izell Reese (Dal.), T Ephraim Salaam (Atl.). Lost: CB Eric Davis (Det.), QB Gus Frerotte (Cin.), T Trey Teague (Buf.).
- Signed: DT Daryl Gardener (Was.), G Heath Irwin (Stl.), QB Jake Plummer (Ari.). Lost: RB Olandis Gary (Buf.), CB Tyrone Poole (N.E.), DT Montae Reagor (Ind.), Izell Reese (Buf.).
- Signed: DE Marco Coleman (Phi.), T Cornell Green (T.B.), QB Mike Quinn (Hou.), TE O.J. Santiago (Oak.), TE Jed Weaver (S.F.). Lost: DE Bertrand Berry (Ari.), LB Keith Burns (T.B.), WR Chris Cole (Oak.), LB Ian Gold (T.B.).
- Signed: TE Stephen Alexander (Det.), LB Keith Burns (T.B.), RB Ron Dayne (N.Y. Giants), G Cameron Spikes (Ari.). Lost: DE Reggie Hayward (Jac.), S Kenoy Kennedy (Det.), LB Donnie Spragan (Mia.).
- 2006 Signed: LB Nate Webster (Cin.). Lost: DT Monsanto Pope (N.Y. Jets).
- Signed: TE Daniel Graham (N.E.), LB Warrick Holdman (Was.), G Montrae Holland (N.O.), LB D.D. Lewis (Sea.), P Todd Sauerbrun (N.E.), RB Paul Smith (Stl.). Lost: G Cooper Carlisle (Oak.), DE Patrick Chukwurah (T.B.), DT Michael Myers (Cin.).
- Signed: LB Boss Bailey (Det.), WR Keary Colbert (Car.), LB Niko Koutouvides (Sea.), S Marguand Manuel (Car.), WR Samie Parker (K.C.), RB Michael Pittman (T.B.), C Casey Wiegmann (K.C.). Lost: K Jason Elam (Atl.), S Nick Ferguson (Hou.).
- Signed: RB J.J. Arrington (Ari.), RB Correll Buckhalter (Phi.), LB Andra Davis (Cle.), S Brian Dawkins (Phi.), DT Ronald Fields (S.F.), WR Jabar Gaffney (N.E.), CB André Goodman (Mia.), T Brandon Gorin (Stl.), S Renaldo Hill (Mia.), RB LaMont Jordan (N.E.), LS Lonie Paxton (N.E.), DL/LB Darrell Reid (Ind.), QB Chris Simms (Ten.), G Scott Young (Cle.). Lost: CB Karl Paymah (Min.).
- Signed: DL Justin Bannan (Bal.), DL Jarvis Green (N.E.), LB Nick Griesen (Den.), CB Nate Jones (Mia.). Lost: G/C Ben Hamilton (Sea.), DL Vonnie Holliday (Was.)

DENVER



BRONCOS

BRONCOS TRADE HISTORY

Obtained QB Brady Quinn from Cleveland in exchange for RB Peyton Hillis, 6th-2011 and a conditional 2012 draft selection. Obtained 2nd-2010 (traded to Baltimore (LB Sergio Kindle)) and 2nd-2011 from Miami in exchange for WB Brandon Marshall. Obtained 5th-2010 (CB Perrish Cox) from Philadelphia (through Cleveland in a three-way trade that sent TE Tony Scheffler to Detroit along with 7th-2010 (traded to Philadelphia (LB Jamar Chaney)]. Obtained 1st-2010 (Traded to Philadelphia (DE Brandon Graham)) and 4th-2010 (traded to New England (TE Aaron Hernandez)) from San Francisco for 1st-2010 (T Anthony Davis). Obtained 1st-2010 (traded to Dallas via New England (WR Dez Bryant)), 3rd-2010 (traded to Baltimore (TE Ed Dickson)) and 3rd-2010 (WR Eric Decker) from Philadelphia in exchange for 1st-2010 (DE Brandon Graham). Obtained 1st-2010 (WR Demarylus Thomas) from New England in exchange for 1st-2010 (traded to Dallas (WR Dez Bryant)), and 4th-2010 (TE Aaron Hernandez). Obtained 1st-2010 (DB Tim Tebow) from Baltimore in exchange for 2nd-2010 (LB Sergio Kindle), 3rd-2010 (TE Ed Dickson) and 4th-2010 (TE Dennis Pitta).

Obtained OB Kyle Orton, 1st-2009 (DE Robert Avers), 3rd-2009 (traded to Pittsburgh (WR Mike Wallace)] and 1st-2010 [traded to San Francisco (T Anthony Davis)] from Chicago in exchange for QB Jay Cutler and 5th-2009 (WR Johnny Knox). Obtained 2nd-2009 (CB Alphonso Smith) from Seatfle in exchange for 1st-2010 (S Earl Thomas). Obtained 2nd-2009 (TE Richard Quinn) and 4th-2009 (G Seth Olsen) from Pittsburgh in exchange for 3rd-2009 (G Kraig

Urbik) and 3rd-2009 (WR Mike Wallace)

Urbik) and 3rd-2009 (WR Mike Wallace).

Obtained 5th-2009 (WR Kenny McKinley) from Baltimore through New England, Philadelphia and Cleveland in exchange for 5th-2009 (TE Davon Drew) and 6th-2009 (RB Cedric Peerman).

Obtained 6th-2009 (QB Tom Brandstater) from Detroit in exchange for 7th-2009 (LB Zack Follett) and 5th-2010.

Obtained DL Le Kevin Smith and a 7th-2010 from New England [traded to Washington via Philadelphia and New England (T Selvish Capers)] in exchange for 5th-2010 [traded to New Orleans through Oakland and Jacksonville (C Matt Tennant)].

Obtained DL Russ Hochstein from New England in exchange for 7th-2010 [traded to Washington via Philadelphia (T Calvide Capers)] Selvish Capers)].

Obtained 5th-2009 [traded to Chicago (WR Johnny Knox)] from Seattle in exchange for WR Keary Colbert.
Obtained 7th-2009 [traded to Detroit (LB Zack Follett)] from Atlanta in exchange for CB Domonique Foxworth.
Obtained 5th-2010 from Dallas [traded to New Orleans through New England, Oakland and Jacksonville (C Matt Tennant)]
in exchange for G Montrae Hölland.
Obtained 0TD Dewayne Robertson from N.Y. Jets in exchange for a conditional 2009 draft pick (did not meet conditions).
Obtained 6th-2008 (FB/LB Spencer Larsen) from Houston in exchange for C Chris Myers.

Obtained 5th-2008 (RB Ryan Torain) from Oakland in exchange for DT Gerard Warren.
Obtained DT Jimmy Kennedy from St. Louis in exchange for 6th-2008 [traded to Washington (CB Kareem Moore)].
Obtained 4th-2007 (DT Marcus Thomas) from Minnesota in exchange for 6th-2007 (LB Rufus Alexander), 7th-2007 (WR Chandler Williams) and 3rd-2008 [traded to Kansas City (RB Jamaal Charles)].
Obtained 1st-2007 (DE Jarvis Moss) from Jacksonville in exchange for 1st-2007 (S Reggie Nelson), 3rd-2007 [traded to Baltimore (T Marshal Yanda)] and 6th-2007 (Traded to Atlanta (C Doug Datish)].
Obtained 7th-2008 (FB Peyton Hillis) from Tampa Bay in exchange for QB Jake Plummer.
Obtained CB Dré Bly and 6th-2007 [traded to Minnesota (LB Rufus Alexander)] from Detroit in exchange for RB Tatum Bell, T George Foster and 5th-2007 (LB Johnny Baldwin).

Obtained 3rd-2007 (T Ryan Harris) and 4th-2008 (CB Jack Williams) from Washington in a three-way trade in which Denver WR Ashley Lelie was sent to Atlanta, which traded RB T.J. Duckett to Washington.

Obtained WR Javon Walker from Green Bay in exchange for 2nd-2006 [traded to Atlanta (CB Jimmy Williams)].

Obtained 1st-2006 (QB Jay Cutler) from St. Louis in exchange for 1st-2006 (CB Tye Hill) and 3rd-2006 (DT Claude Wroten).

Obtained 2nd-2006 [traded to Green Bay (then traded to Atlanta (CB Jimmy Williams)) in exchange for Walvern Javon Walkerj and 3rd-2006 [traded to St. Louis (TE Domonique Byrd)] from San Francisco in exchange for 1st-2006 (LB Manny Lawson)

Obtained 1st-2006 [traded to St. Louis (CB Tye Hill) with 3rd-2006 (DT Claude Wroten) for 1st-2006 (DB Jay Cutler)] from Atlanta in exchange for 1st-2006 [traded to N.Y. Jets (C Nick Mangold)], 3rd-2006 [traded to St. Louis (TE Domonique Byrd)] and 4th-2007 [traded to Minnesota and then traded back to Denver (DT Marcus Thomas)].

Obtained DE John Engelberger from San Francisco in exchange for CB Willie Middlebrooks.

Obtained P Todd Sauerbrun from Carolina in exchange for 7th-2006 (DE Stanley McClover) and P Jason Baker.

Obtained 3rd-2005 (CB Karl Paymah), 1st-2006 [traded to San Francisco (LB Manny Lawson) in exchange for 2nd-2006 [traded to Green Bay (then traded pick to to Atlanta (CB Jimmy Williams) in exchange for WR Javon Walker], 3rd-2006 [traded to St. Louis (TE Domonique Byrd)] and 4th-2006 (WR Brandon Marshall) from Washington in exchange for 1st-2005 (QB Jason Campbell).

Obtained DE Ebenezer Ekuban and DT Michael Myers from Cleveland in exchange for RB Reuben Droughns.

Obtained DT Gerard Warren from Cleveland in exchange for 4th-2005 [traded through Seattle, Carolina, Green Bay and Philadelphia (T Todd Herremans)].

Obtained DT Ellis Johnson from Atlanta in exchange for 5th-2005 (LB Michael Boley).

Obtained 1st-2004 (LB D.J. Williams) from Cincinnati in exchange for 1st-2004 [traded to St. Louis (RB Steven Jackson) for 1st-2004 (RB Chris Perry) and 4th-2004 (T Stacy Andrews)], 4th-2004 (DE Robert Geathers) and CB Deltha O'Neal.

Obtained 2nd-2004 (RB Tatum Bell) and CB Champ Bailey from Washington in exchange for RB Clinton Portis.

2003

Obtained 6th-2004 (WR Triandos Luke) from Washington in exchange for DT Lional Dalton.
Obtained 4th-2003 (DE Bryant McNeal) and 5th-2003 (C Ben Claxton) from New England in exchange for 4th-2003 (CB

Asante Samuel).

Obtained 4th-2003 (RB Quentin Griffin), 4th-2003 [traded to New England (CB Asante Samuel) in exchange for 4th-2003 (DE Bryant McNeal) and 5th-2003 (C Ben Claxton)] and 7th-2003 (DE Clint Mitchell) from Carolina in exchange for 3rd-2003 (DB Ricky Manning).

2002 Obtained 4th-2002 (S Sam Brandon) and 5th-2002 (WR Herb Haygood) from New England in exchange for 4th-2002 (QB Rohan Davey).

Obtained 3rd-2002 (DT Dorsett Davis) from Baltimore in exchange for 4th-2002 (P Dave Zastudil) and 5th-2002 (TE Terry Jones)



MAJOR TRADES, CONT.

Obtained 7th-2002 (S Chris Young) from Atlanta in exchange for LB Henri Crockett.

Obtained 4th-2002 [traded to Baltimore (P Dave Zastudil), along with 5th-2002 (TE Terry Jones)] from Atlanta in exchange for 7th-2001 (S Corey Hall), 7th-2001 (G Kynan Forney) and 7th-2001 (DE Ronald Flemons).

Obtained 2nd-2001 (DE Paul Toviessi) from Buffalo in exchange for 2nd-2001 (RB Travis Henry) and 4th-2001 (LB Brandon Spoon).

Obtained 4th-2001 [traded back to Buffalo (LB Brandon Spoon) along with 2nd-2001 (RB Travis Henry)] in exchange for 2nd-2001 (DE Paul Toviessi)] from Buffalo in exchange for CB Chris Watson.

Obtained 4th-2001 (C Ben Hamilton) from Green Bay in exchange for LB Nate Wayne.

Obtained WR Robert Scott from Green Bay in exchange for conditional draft choice.

Obtained 5th-2000 (WR Muneer Moore) from Seattle in exchange for 6th-2000 (WR James Williams) and 7th-2000 (DB

Obtained Stin-2000 (WR Mulneer Moore) from Seattle in exchange for 6th-2000 (WR darnes Williams) and 7th-2000 (DB Cliffon Black).

Obtained 1st-2000 (CB Deltha O'Neal) and 2nd-2000 (S Kenoy Kennedy) from Baltimore in exchange for 1st-2000 (WR Travis Taylor).

Obtained 6th-2000 (RB Mike Anderson) from St. Louis in exchange for RB Derek Loville.

Obtained 5 Billy Jenkins from St. Louis in exchange for 5th-2000 (DE Brian Young) and 5th-2001 (traded by St.Louis to Washington: WR Darnerian McCants).

Obtained 7th-2001 [traded to Atlanta (G Kynan Forney)] from Green Bay in exchange for LB David Bowens.

Obtained 7th-2000 [traded to Seattle (DB Clifton Black) along with 6th-2000 (WR James Williams) in exchange for 5th-2000 (WR Muneer Moore)] and 7th-2001 [traded to Atlanta (S Corey Hall) along with 7th-2001 (G Kynan Forney) and 7th-2001 (DE Ronald Flemons) in exchange for 4th-2002] from Washington in exchange for CB Tito Paul.
Obtained RB John Avery from Miami in exchange for WR Marcus Nash.
Obtained 6th-1999 (TE Desmond Clark) and 7th-1999 (WR Billy Miller) from Washington in exchange for 5th-1999 (T Derek Smith).
Obtained 3rd-1999 (CB Chris Watson) and 4th-2000 (G/T Cooper Carlisle) from Carolina in exchange for QB Jeff Lewis.

Obtained 5th-1999 (DE/LB David Bowens) from Dallas in exchange for TE Kendell Watkins.
Obtained 7th-1998 (T Trey Teague) from Philadelphia in exchange for 6th-1999 (WR Troy Smith).
Obtained 2nd-1999 (DE Montae Reagor) from San Francisco in exchange for T Jamie Brown.

Obtained 3rd-1997 (G Dan Neil) from N.Y. Jets for 3rd-1997 (WR Dedric Ward), 6th-1997 (QB Chuck Clements), 7th-1997 (Jason Ferguson) and 6th-1998 (Dustin Johnson).

Obtained T Tony Jones from Baltimore for 2nd-1997 (DB Kim Herring).

Obtained WR Todd Kinchen from St. Louis for 5th-1997 (Taje Allen).

Obtained 2nd-1996 [traded to Baltimore (CB Deron Jenkins) for three more picks: 3rd-1996 (RB Detron Smith), 4th-1996 (QB Jeff Lewis) and 7th-1996 (T Leslie Ratilife)] and 7th-1996 (P Brian Gragert) from Detroit in exchange for RB/KR Glyn Milburn.

Obtained 4th-1996 (S Darrius Johnson), 5th-1996 (WR Patrick Jeffers) and 7th-1996 (RB L.T. Levine) from Carolina for 4th-1996 (Emmanuel McDaniel).

1995 Obtained 4th-1995 (T Jamie Brown) and 6th-1995 (RB Terrell Davis) from Minnesota in exchange for 4th-1995 (QB Chad May).

1994

Obtained 4th-1995 (LB Ken Brown) from Los Angeles Rams in exchange for QB Tommy Maddox.
Obtained 7th-1994 (C Tom Nalen) from New York Giants in exchange for WR Arthur Marshall.
Obtained WR Mike Pritchard and 7th-1995 (TE Byron Chamberlain) from Atlanta in exchange for 3rd-1994 (G Alai Kalaniuvalu) and 1st-1995 (dealt to Minnesota, which selected WR Derrick Alexander).
Obtained DT Ted Washington from San Francisco in exchange for 5th-1994 (to Green Bay; Dorsey Levens).
Obtained CB Ben Smith from Philadelphia for 3rd-1995 (WR Chris T. Jones) and 5th-1996 (Whit Marshall).

Obtained T Gary Zimmerman from Minnesota in exchange for 1st-1994 (Dewayne Washington), 6th-1994 (Andrew Jordan) and Znd-1995 (Orlando Thomas).
Obtained 7th-1994 (Butler By not'e) from Green Bay in exchange for G Doug Widell.
Obtained undisclosed conditional draft choice from Minnesota in exchange for WR Vance Johnson.
Obtained 1st-1993 (Dan Williams) from Cleveland for 1st-1993 (Steve Everitt) and 3rd-1993 (Mike Caldwell).
Obtained 3rd-1993 (Rondell Jones) from LA. Raiders for RB Gaston Green.
Obtained 3rd-1993 (dealt to Cleveland: Mike Caldwell) and 7th-1993 (Clarence Williams) from Atlanta for S Alton Montgomery.

Obtained RB Sammie Smith from Miami for RB Bobby Humphrey.
Obtained 7th-1992 (Jim Johnson) and 8th-1992 (Dietrich Lockridge) from New York Jets in exchange for 6th-1992 (Jeff Blake).
Obtained 7th-1992 (Ron Geater) from Tampa Bay in exchange for WR Ricky Nattiel.

Obtained T Harvey Salem from Detroit in exchange for 3rd-1992 (Thomas McLemore).
Obtained RB Gaston Green and 4th-1991 (Derek Russell) from L.A. Rams for T Gerald Perry and 12th-1991 (Jeff Pahukoa).

Obtained DE David Galloway from Phoenix for 8th-1991 (Greg Amsler).
Obtained T/C David Widell from Dallas for 7th-1991 (Leon Lett).
Obtained 8th-1991 (traded back to Phoenix: Greg Amsler) from Phoenix for TE David Little.
Obtained 10th-1990 (James Szymanski) from Los Angeles Raiders for 11th-1990 (Ron Lewis).
Obtained 5th-1990 (Jeff Davidson) from New England for 4th-1991 (dealt to Pittsburgh: Sammy Walker).

Obtained DE Ron Holmes from Tampa Bay for 4th-1990 (Tony Mayberry).
Obtained DE Kevin Brooks and 4th-1990 (Jeroy Robinson) from Dallas for 3rd-1990 (dealt to New England: Greg

Obtained K David Treadwell from Phoenix in exchange for 12th-1990 (Ken McMichel).
Obtained 1st-1989 (Steve Atwater), 2nd-1989 (Warren Powers), and a 5th-1989 (Darren Carrington) from Cleveland for 1st-1989 (Eric Mètcalf).

Obtained FB Calvin Thomas from Chicago in exchange for undisclosed conditional draft choice. Obtained NT Shawn Knight from New Orleans for NT Ted Gregory.
Obtained undisclosed future draft choice from Washington in exchange for RB/TE Bobby Micho.

DENVER **B**RONCOS

Obtained C Mike Ruether from Phoenix in exchange for LB Ricky Hunley.
Obtained RB Tony Dorsett from Dallas in exchange for conditional 5th-1989 (Jeff Roth).
Obtained rights to S Kip Corrington from Detroit in exchange for conditional undisclosed future draft choice.

Obtained 10th-1988 (Channing Williams) from Pittsburgh for LB Ken Woodard. Obtained G Stefan Humphries from Chicago for P Bryan Wagner. Obtained C/G Larry Lee from Miami for 8th-1988 (Louis Cheek).

Obtained 11th-1987 (Steve Roberts) and undisclosed future draft choice (7th-1988; Pat Kelly) from Los Angeles Rams in exchange for LB Steve Busick.

Obtained CB Mark Haynes from the New York Giants in exchange for 2nd-1986 (Pepper Johnson) and 6th-1986 (obtained from Tampa Bay; Giants selected Ron Brown), and 2nd-1987 (Adrian White).

Obtained TE Mike Barber from Los Angeles Rams in exchange for 12th-1986 (Marcus DuPree).
Obtained 2nd-1985 (Vance Johnson) from Houston in exchange for 2nd-1985 (obtained from Tampa Bay; Houston selected Richard Byrd) and 5th-1985 (Lee Johnson).
Obtained 6th-1986 (Orson Mobley) from Green Bay in exchange for QB Scott Brunner.

Obtained 6th-1986 (traded to Giants in 1986 in Mark Haynes deal; Giants selected Ron Brown) from Tampa Bay in exchange for DE Brison Manor.
Obtained rights to LB Ricky Hunley from Cincinnati for 1st-1986 (Tim McGee), 3rd-1986 (David Fulcher) and 5th-1987

Obtained rights to LB Ricky Hunley from Cincinnati for 1st-1966 (Tilli Nicdee), 510-1966 (David Folicier) and 5th 1967 (Greg Horne).

Obtained WR Butch Johnson from Houston in exchange for 3rd-1985 (Mike Kelley).
Obtained WR Dave Logan from Cleveland in exchange for 4th-1984 (Rickey Bolden).
Obtained OB Scott Brunner from New York Giants in exchange for 4th-1984 (Gary Reasons).
Obtained 4th-1984 (Randy Robbins) and conditional undisclosed future draft choice (2nd-1985; traded to Houston: Richard Byrd) from Tampa Bay in exchange for OB Steve DeBerg.
Obtained TE Eason Ramson from San Francisco in exchange for 5th-1984 (dealt to Atlanta: Cliff Benson).
Obtained LB Stan Blinka from New York Jets in exchange for 6th-1985 (Rich Miano).

Obtained 5th-1985 (Billy Hinson) from Miami in exchange for LB Larry Evans.
Obtained 8th-1984 (Winford Hood) from Green Bay in exchange for DE Greg Boyd.
Obtained rights to QB John Elway from Baltimore for G Chris Hinton, 1st-1984 (Ron Solt) and QB Mark Herrmann.

1982
Obtained 4th-1984 (dealt to Cleveland for Dave Logan: Cleveland selected Rickey Bolden) from New Orleans in exchange for T Kelvin Clark.

Obtained S J.T. Thomas from Pittsburgh in exchange for 8th-1983 (Henry Odom).

Obtained S J.T. Thomas from Pittsburgh in exchange for 8th-1982 (Mike Whitwell).

Obtained linebacker Robert L. Jackson from Cleveland for 6th-1982 (Mike Whitwell).

Obtained 1st-1982 (Gerald Willhite) and 4th-1982 (Dan Plater) from Buffalo Bills for 1st-1982 (Perry Tuttle).

Obtained OB Steve DeBerg from San Francisco for 4th-1983 (dealt to Rams: Chuck Nelson).
Obtained WR Wade Manning from Buffalo for 8th-1982 (dealt to Dallas: George Peoples).
Obtained future undisclosed draft choice (5th-1983; Bruce Baldwin) from New Orleans for LB Rob Nairne.
Obtained RB Tony Reed from Kansas City for 3rd-1981 (Roger Taylor) and 4th-1982 (Stuart Anderson).

Obtained WR Emery Moorehead from New York Giants for 8th-1981 (Mark Reed).
Obtained RB Don Hardeman from Baltimore for 12th-1980 (Marvin Sims).
Obtained CB Perry Smith from St. Louis for 8th-1980 (Grant Hudson) and 10th-1981 (Jim Joiner).
Obtained RB Lawrence McCutcheon from Los Angeles for 3rd-1982 (dealt to Houston; Robert Abraham).
Obtained OB Matt Robinson from N.Y. Jets for 1st-1980 (dealt to San Francisco: Jim Stuckey), 2nd-1980 (Ralph Clayton) and QB Craig Penrose.

Obtained 8th-1980 (Don Coleman) from Baltimore for P Bucky Dilts.
Obtained 2nd-1980 (Rulon Jones) and 5th-1980 (Laval Short) and 3rd-1981 (traded to Kansas City: Roger Taylor) for DE Lyle Alzado.

Obtained OT Tom Neville from New England for 10th-1979.

Obtained DB Charlie West and 6th-1979 (Jeff McIntyre) for TE Bill Gay.

Obtained future undisclosed draft choice from Detroit for center Mike Montler.

Obtained RB Jim Jensen from Dallas for 6th-1979 (Martin Cox).

Obtained OT Andy Maurer from San Francisco for 9th-1978 (Steve McDaniels).

Obtained C Mike Montler from Buffalo for 2nd-1979 (Jim Haslett).

Obtained DB Bernard Jackson from Cincinnati for 3rd-1978 (Don Bass) and 7th-1978 (G Dan Bass).

Obtained QB Craig Morton from the New York Giants for QB Steve Ramsey and 5th-1978 (Brian DeRoo).

Obtained LB Godwin Turk from New York Jets for 5th-1977 (Gary Gregory). Obtained OT Bill Bain from Green Bay for 3rd-1977 (Rick Scribner). Obtained 9th-1976 (Jim Lisko) from St. Louis for DB Jeff Severson.

Obtained DB Jeff Severson from Houston for 7th-1976 (Larry Harris).
Obtained past considerations from Kansas City for TE Billy Masters.
Obtained C Phil Olsen from Los Angeles for WR Otto Stowe, 3rd-1976 and 6th-1977 (Art Best).
Obtained DB Clarence Ellis from Atlanta for DB Charles Greer, WR Jerry Simmons and 6th-1976 (Stan Varner).
Obtained DT Greg Marx and 5th-1975 (Stan Rogers) from Atlanta for G Larron Jackson.

Obtained 4th-1975 (Steve Taylor) from Kansas City for LB Tom Graham.
Obtained 10th-1975 (Hank Englehardt) from Kansas City for T Tom Drougas.
Obtained 3rd-1975 (Mike Franckowiak) from New York Gjants for RB Joe Dawkins.
Obtained RB Jon Keyworth from Washington for 6th-1975 (Mark Doak) and 11th-1975 (Ardell Johnson).
Obtained DB John Rowser from Pittsburgh for 6th-1974 (James Wolfe) and 9th-1974 (Tommy Reamon).

Obtained LB Ray May from Baltimore for 3rd-1974 (Robert Pratt) and 8th-1974 (Paul Miles).
Obtained DB Dale Hackbart from St. Louis for 10th-1974 (Greg Hartle).
Obtained LB Bill Laskey from Baltimore for 7th-1974 (Dan Dickel).
Obtained WR Gene Washington from Minnesota for WR Rod Sherman and 5th-1974 (Jim Ferguson).

Obtained 3rd-1974 (Claudie Minor) and 6th-1974 (traded to Pittsburgh: James Wolfe) from Cleveland for QB Don Horn.
Obtained WR Haven Moses from Buffalo for WR Dwight Harrison.
Obtained 3rd-1973 (Paul Howard) from Cleveland for DE Rich Jackson.
Obtained C Bobby Maples from Pittsburgh for 6th-1973 (Ron Bell).
Obtained T Rick Sharp from Pittsburgh for 8th-1973 (Loren Toews).
Obtained DE-T Lloyd Voss from Pittsburgh for 5th-1973 (Dave Reavis).
Obtained QB Charley Johnson from Houston for 3rd-1973 (dealt to Baltimore: Bill Olds).
Obtained RB Eddie Ray and 3rd-1973 (John Wood) from San Diego for DT Dave Costa.
Obtained 7th-1973 (John Grant) from Baltimore for TE John Mosier.
Obtained LB Al Andrews from Buffalo for LB Dave Washington.
Obtained 5th-1973 (traded to Pittsburgh: Dave Reavis) from New Orleans for LB John Huard.

Obtained RB Joe Dawkins from Houston for RB Dickie Post.

Obtained LB Olen Underwood from Houston for OB Deleophus Johnson.

Obtained LB Olen Underwood from Houston for OB Bob Young.

Obtained Sth-1972 (Jim Krieg) from Philadelphia for OB Pete Liske.

Obtained RB Dickie Post from San Diego for 2nd-1972 (dealt to Rams: Jim Bertelsen).

Obtained RB Dickie Post from San Diego for 2nd-1972 (dealt to Dallas: Tim Kearney).

Obtained RB Dickie Post from Miami for 7th-1972 (dealt to Dallas: Tim Kearney).

Obtained B John Stofa from Miami for 7th-1972 (Rill Adams).

Obtained BB Butch Byrd from Buffalo for 5th-1972 (Robert Penchion).

Obtained DB Leroy Mitchell from Houston for DB John Charles.

Obtained DB John Charles and 4th-1972 (Tom Graham) from Minnesota for WR Al Denson.

Obtained DB Don Horn and 1st-1972 (Rilley Odoms) from Green Bay for DE Alden Roche and 1st-1972 (Willie Buchanon).

Obtained DB Cornell Gordon from New York Jets for DB Gus Hollomon.
Obtained TE Jim Whalen from Boston for TE Tom Beer.
Obtained DB Paul Martha from Pittsburgh for C Walter Highsmith and T Wallace Dickey.
Obtained BB Booker Edgerson from Buffalo for 5th-1972 (dealt to Houston and then Atlanta: Billy Taylor).
Obtained FB Willis Crenshaw from St. Louis for 3rd-1971 (Jim Livesay).
Obtained TE Billy Masters from Buffalo for 5th-1971 (Tim Beamer).
Obtained 8th-1971 (Tom Beard) from Houston for RB Tom Smiley.
Obtained 4th-1971 (Lyle Alzado) from Boston for K Charlie Gogolak.

Obtained RB Tom Smiley from Cincinnati for WR Eric Crabtree. Obtained T Walt Barnes from Kansas City for 8th-1970 (Fred Barry).

Obtained a future draft choice from the N.Y. Jets for DB Nemiah Wilson, later canceled when Wilson was cut by the Jets. Obtained 4th-1969 (Mike Schnitker) from Kansas City for DT Curley Culp. Obtained 3rd-1968 (Robert Vaughan) from Kansas City for DB Goldie Sellers. Obtained 4th-1968 (Drake Garrett) from Kansas City for RB Wendell Hayes. Obtained 6th-1969 (Wandy Williams) from Buffalo for RB Charlie Mitchell.

Obtained QB Steve Tensi from San Diego for 1st-1968 (Russ Washington) and 1st-1969 (Marty Domres).
Obtained QB Dick Tyson, LB Ray Schmautz and DE Rich Jackson from Oakland for WR Lionel Taylor and C Jerry Sturm.
Obtained RB Cookie Gilchrist, QB George Wilson, QG Ernie Park and DE Earl Faison from Miami for DE Dan LaRose, LB
Jerry Hopkins RB Abner Haynes, and 6th-1968 (Kim Hammond).
Obtained WR Bill Cronin from Miami for DT Ray Jacobs.
Obtained DT Dave Costa from Buffalo for 4th-1968 (Edgar Chandler).
Obtained DT Rex Mirich and 3rd-1967 (dealt to Buffalo: Tom Rhoads) from Oakland for DB Willie Brown and QB Mickey Slaughter.

Obtained 3rd-1967 (Mike Current) and 5th-1967 (Fran Lynch) from Miami for RB Cookie Gilchrist. Obtained LB Archie Matsos from Oakland for RB Hewritt Dixon.

Obtained RB Cookie Gilchrist from Buffalo for RB Billy Joe. Obtained RB Abner Haynes from Kansas City for LB Jim Fraser

Obtained DT Stan Fanning and 6th-1964 (Al Denson) from Oakland for RB Gene Mingo.
Obtained OB Jacky Lee for two years use from Houston for 1st-1965 and DT Bud McFadin.
Obtained LB Mary Matuszak and DB Billy Atkins from Buffalo for C Walt Cudzik.
Obtained DT-K Dick Guesman, DE Ed Cooke, DT Charlie Janerette, OG Sid Fournet and LB Jim Price from New York Jets for DB Bob Zeman, LB Wahoo McDaniel, WR Gene Prebola and DT Gordy Holz.

Obtained RB Bo Dickinson from Dallas for OB Carl Larpenter.
Obtained HB Bob Scarpitto, DB Bob Zeman and OE Luther Hayes from San Diego for cash

602

Obtained DB Goose Gonsoulin from Dallas for FB Jack Spikes



ALL-TIME COACHES ROSTER

COACH	POSITIONYEARS	OF SERVICE (TOTAL)
Joe Baker	Linebackers	
JUC DANCI	Offensive Assistant	
Vernon Banks	Strength and Conditioning	
Clancy Barone	Tight Ends	
Marvin Bass	Special Assistant	1982-83, '85-92 (10)
	Offensive Line	
Jeremy Bates	Offensive Assistant	
	Wide Receivers/Quarterbacks	
	Quarterbacks	
Jim Bates	Assistant Head Coach/Defense	
Chip Beake	Quality Control	
Raymond Berry	Quarterbacks	
Marv Braden Ronnie Bradford	Special Teams	
nonnie brautoru	Special Teams Assistant	
	Assistant Defensive Backs	2007 (1)
	Defensive Backs	
Tim Brewster	Tight Ends	
Jacob Burney	Defensive Line	2002-04 (07-08 (5)
Jacob Dulliey	Defensive Line	
Keith Burns	Special Teams Assistant	
Frank Bush	Linebackers	
TIAIN DUSII	Nickel Package/Secondary	2000 (1)
	Special Teams	
	C	
Troy Calhoun	Defensive Assistant	
.,	Offensive Assistant/Special Teams	
	Assistant to Head Coach	
Ken Carpenter	Assistant	
Rubin Carter	Assistant Defensive Line	
Jim Cason	Backfield	
Dwayne Chandler	Assistant Strength and Conditioning	2007-08 (2)
Barney Chavous	Assistant Strength and Conditioning	
•	Defensive Assistant	1990-92 (3)
	Assistant Strength/Assistant Defensive Line	1993-94 (2)
	Assistant Strength/Assistant Offensive Line	
Max Coley	Offensive Coordinator	1972-76 (5)
Joe Collier	Defensive Backfield	1969-71 (3)
	Defensive Coordinator	
	Assistant Head Coach/Defense	1982-88 (7)
Dick Coury	Wide Receivers	
Larry Coyer	Linebackers	
	Defensive Coordinator	
	D	4074 70 (0)
Kay Dalton	Wide Receivers	
In a DaComillia	Special Offensive Assistant	
Joe DeCamillis	Defensive Quality Control	
Rick Dennison	Offensive Assistant	
	Special Teams	
	Offensive Line	
	Offensive Coordinator	
0 Di-l	Offensive Coordinator/Offensive Line	
George Dickson	Defensive Backs	
Dale Dodrill	Defensive Line	
Kirk Doll	Assistant Defensive Backs	
Ed Barratall	Linebackers	
Ed Donatell	Defensive Backs	1995-99, 'U9 (b)
Karl Dorrell	Wide Receivers	1067 70 170 00 (3)
Whitey Dovell	Offensive Line	.190/-/0, /9-80 (6)
Dod Dowbows		
Rod Dowhower	Offensive Coordinator Offensive Coordinator/Wide Receivers	1001 00 (0)
Coorgo Dyor		
George Dyer	Defensive Line	
Hunter Enje	Offensive Backs	1067 71 (5)
Hunter Enis	OHEHSIVE DAUKS	1907-71 (5)



ALL-TIME COACHES ROSTER

	_	_
Jim Fassel	Offensive Coord./Quarterbacks	(1)
Jack Faulkner Frank Filchock Jedd Fisch Mo Forte	Assistant Head Coach/Offensive Coordinator 1994 Head Coach 1962-64 Head Coach 1960-61 Wide Receivers 2008 Running Backs 1988-92 Wide Receivers 1993-94	(3) (2) (1) (5)
Jerry Frei Leon Fuller	Offensive Line	(6)
Chan Gailey	Special Teams/Tight Ends	
Bob Gambold	Quarterbacks 1988 Offensive Coordinator/Receivers 1989-90 Linebackers 1972-73	(1)
Adam Gase Alex Gibbs	Defensive Backs 1974-77 Wide Receivers 2009 Offensive Line 1984-87	(1)
David Gibbs	Assistant Head Coach/Offensive Line	(1)
Mike Giddings Gary Glick I.J. Gorman Ken Gray Bob Griffin	Assistant Offensive Line .1976 Defensive Backs .1962 Strength and Conditioning .1983-84 Offensive Line .1977-78 Assistant .1966	(2)
John Hadl Bishop Harris Mike Heimerdinger	Quarterbacks/Receivers .1983 Running Backs .1993-94 Wide Receivers .1995-99 Assistant Head Coach .2006 Assistant Head Coach/Quarterbacks .2007	(2) (5) (1)
George Henshaw	Offensive Line 1988-90 Wide Receivers 1991 Offensive Coordinator/Receivers 1992	(3)
Ed Hughes	Defensive Backs	\i
Charlie Jackson Bill Johnson Charley Johnson Reed Johnson Stan Jones	Defensive Assistant 2007-08 Defensive Line 2007-08 Quarterbacks 1976 Special Teams 1981 Defensive Line 1967-71, '76-88 (1	(1)
Larry Kennan Gary Kubiak	Wide Receivers	(8)
Charlie Lee Earl Leggett John Levra Anthony Lynn	Running Backs .1981 Defensive Line .1989-90 Offensive Line .1993-94 Assistant Special Teams .2000-02	(2)
Dick MacPherson	Defensive Backs	
Ray Malavasi	Linebackers 1969-70 Defensive Line 1964-66 Head Coach/Offensive Line 1966-61	(2)
Pete Mangurian	Tight Ends/Assistant Offensive Line	(3
Jim Martin Don "Wink" Martindale Marv Matuszak Richie McCabe Mike McCoy Ben McDaniels Josh McDaniels Thomas McGaughey Pat McPherson	Offensive Line 1962 Linebackers 2009 Defensive Backs 1978-82 Defensive Backs 1978-82 Offensive Coordinator/Quarterbacks 2009 Coaching Assistant 2009 Head Coach 2009 Special Teams Assistant 2005-06 Defensive Assistant 1998 Offensive Assistant 1999-2002 Quarterbacks 2003-06 Tight Ends 2007-08	(1 (1 (5 (1 (1 (4 (4 (4 (4 (4 (4 (4 (4 (4 (4 (4 (4 (4

604

ALL-TIME COACHES ROSTER

	ALL-TIME GOACHES ROSTER
	M (CONT.)
Bus Mertes Keith Millard Al Miller Red Miller Ron Milus Myrel Moore	Offensive Back 1965-66 (2 Assistant Defensive Line/Pass Rush Specialist 2003-04 (2 Strength and Conditioning 1985-92 (8 Offensive Line 1963-65 (3 Head Coach 1977-80 (4 Defensive Backs 2000-02 (3 Offensive Line/Special Teams 1972 (1 Linebackers 1973-77, '83-88 (1 Offensive Line 1982 (1
	N
Nick Nicolau	Special Assistant
Mike Nolan Rex Norris	Running Backs 1982-87 (E Special Teams 1987 (1 Special Teams/Defensive Assistant 1988 (1 Linebackers 1989-92 (4 Defensive Coordinator 2009 (1 Defensive Line 1994 (1
Wayne Nunnely	Defensive Line
Scott O'Brien	Special Teams Coordinator
	P
Dwain Painter Brian Pariani Babe Parilli Andre Patterson Roman Phifer Wade Phillips	Offensive Assistant 1997 (1 Tight Ends 1995-2004 (16 Quarterbacks 1977-79 (3 Defensive Line/Tackles 2005-06 (2 Assistant Linebackers 2009 (1 Defensive Coordinator 1989-92 (4
Fran Polsfoot	Head Coach 1993-94 (2 Wide Receivers 1977-80 (4
Ricky Porter	Tight Ends/Special Teams
•	Assistant Strength and Conditioning
Mike Priefer	Special Teams Coordinator 2000 (1
	Special Teams Coordinator
	R
Dan Radakovich	R Offensive Line
	## Offensive Line
Dan Radakovich John Ralston	Offensive Line .1983 (1 Head Coach .1972-76 (2 Head Coach .1981-92 (12 Assistant Defensive Backs/Quality Control .1993-94 (2
Dan Radakovich John Ralston Dan Reeves	## Offensive Line
Dan Radakovich John Ralston Dan Reeves Alvin Reynolds	Offensive Line 1983 (1 Head Coach 1972-76 (5 Head Coach 1981-92 (12 Assistant Defensive Backs/Quality Control 1993-94 (2 Defensive Assistant/Assistant Defensive Backs 1995 (1 Defensive Coordinator 2001-02 (2 Snecial Teams 1989-90 (6
Dan Radakovich John Ralston Dan Reeves Alvin Reynolds Ray Rhodes	R Offensive Line 1983 (1 Head Coach 1972-76 (5 Head Coach 1981-92 (12 Assistant Defensive Backs/Quality Control 1993-94 (12 Defensive Assistant/Assistant Defensive Backs 1995 (1 Defensive Coordinator 2001-02 (2
Dan Radakovich John Ralston Dan Reeves Alvin Reynolds Ray Rhodes Harold Richardson	Offensive Line 1983 (1 Head Coach 1972-76 (5 Head Coach 1981-92 (1 Assistant Defensive Backs/Quality Control 1993-94 (2 Defensive Assistant/Assistant Defensive Backs 1995 (1 Defensive Coordinator 2001-02 (2 Special Teams 1989-90 (2 Special Teams/Tight Ends 1991-92 (2 Special Assistant to Head Coach/Offense 1993-94 (2 Offensive Backs 1977-80 (4
Dan Radakovich John Ralston Dan Reeves Alvin Reynolds Ray Rhodes Harold Richardson	Offensive Line 1983 (1 Head Coach 1972-76 (5 Head Coach 1981-92 (12 Assistant Defensive Backs/Quality Control 1993-94 (2 Defensive Assistant/Assistant Defensive Backs 1995 (1 Defensive Coordinator 22001-02 (2 Special Teams 1989-90 (2 Special Teams/Tight Ends 1991-92 (2 Special Assistant to Head Coach/Offense 1993-94 (2 Offensive Backs 1977-80 (2 Defensive Coordinator 1995-2000 (6
Dan Radakovich John Ralston Dan Reeves Alvin Reynolds Ray Rhodes Harold Richardson Paul Roach Greg Robinson Jay Rodgers Sam Rutigliano	Offensive Line 1983 (1) Head Coach 1972-76 (5) Head Coach 1981-92 (12) Assistant Defensive Backs/Quality Control 1998-194 (2) Defensive Assistant/Assistant Defensive Backs 1995 (1) Defensive Coordinator 2001-02 (2) Special Teams 1989-90 (2) Special Teams/Tight Ends 1991-92 (2) Special Assistant to Head Coach/Offense 1993-94 (2) Offensive Backs 1977-80 (4) Defensive Coordinator 1995-2000 (6) Coaching Assistant 2009 (1) Wide Receivers 1967-70 (4)
Dan Radakovich John Ralston Dan Reeves Alvin Reynolds Ray Rhodes Harold Richardson Paul Roach Greg Robinson Jay Rodgers	Offensive Line 1983 (1 Head Coach 1972-76 (5 Head Coach 1981-92 (12 Assistant Defensive Backs/Quality Control 1993-94 (2 Defensive Assistant/Assistant Defensive Backs 1995 (1 Defensive Coordinator 2001-02 (2 Special Teams 1989-90 (2 Special Teams/Tight Ends 1991-92 (2 Special Assistant to Head Coach/Offense 1993-94 (2 Offensive Backs 1977-80 (4 Defensive Coordinator 1995-2000 (6 Coaching Assistant 2009 (1
Dan Radakovich John Ralston Dan Reeves Alvin Reynolds Ray Rhodes Harold Richardson Paul Roach Greg Robinson Jay Rodgers Sam Rutigliano	Offensive Line 1983 (1) Head Coach 1972-76 (5) Head Coach 1981-92 (12) Assistant Defensive Backs/Quality Control 1981-92 (12) Defensive Assistant/Assistant Defensive Backs 1995 (1) Defensive Coordinator 2001-02 (2) Special Teams 1989-90 (2) Special Teams/Tight Ends 1991-92 (2) Special Teams/Fight Ends 1991-92 (2) Special Assistant to Head Coach/Offense 1993-94 (2) Offensive Backs 1977-80 (4) Defensive Coordinator 1995-2000 (6) Cacaching Assistant 2009 (1) Wide Receivers 1967-70 (4) Defensive Assistant 2005-06 (2) Offensive Assistant 2007 (1) Linebackers 2008 (1)
Dan Radakovich John Ralston Dan Reeves Alvin Reynolds Ray Rhodes Harold Richardson Paul Roach Greg Robinson Jay Rodgers Sam Rutigliano Jim Ryan	Offensive Line 1983 (1 Head Coach 1972-76 (5 Head Coach 1987-27 (6 Head Coach 1981-92 (12 Assistant Defensive Backs/Quality Control 1993-94 (2 Defensive Assistant/Assistant Defensive Backs 1995 (1 Defensive Coordinator 2001-02 (2 Special Teams 1989-90 (2 Special Teams/Tight Ends 1991-92 (2 Special Assistant to Head Coach/Offense 1993-94 (2 Offensive Backs 1977-80 (4 Defensive Coordinator 1995-2000 (c Coaching Assistant 2009 (1 Wide Receivers 1967-70 (4 Defensive Assistant 2005-06 (2 Offensive Assistant 2007 (1 Linebackers 2008 (1
Dan Radakovich John Ralston Dan Reeves Alvin Reynolds Ray Rhodes Harold Richardson Paul Roach Greg Robinson Jay Rodgers Sam Rutigliano Jim Ryan Lou Saban	Offensive Line
Dan Radakovich John Ralston Dan Reeves Alvin Reynolds Ray Rhodes Harold Richardson Paul Roach Greg Robinson Jay Rodgers Sam Rutigliano Jim Ryan	Offensive Line
Dan Radakovich John Ralston Dan Reeves Alvin Reynolds Ray Rhodes Harold Richardson Paul Roach Greg Robinson Jay Rodgers Sam Rutigliano Jim Ryan Lou Saban Greg Saporta	Offensive Line
Dan Radakovich John Ralston Dan Reeves Alvin Reynolds Ray Rhodes Harold Richardson Paul Roach Greg Robinson Jay Rodgers Sam Rutigliano Jim Ryan Lou Saban Greg Saporta	Offensive Line 1983 (1 Head Coach 1972-76 (5 Head Coach 1987-27 (6 Head Coach 1981-92 (12 Assistant Defensive Backs/Quality Control 1993-94 (2 Defensive Assistant/Assistant Defensive Backs 1995 (1 Defensive Coordinator 2001-02 (2 Special Teams 1989-90 (2 Special Teams/Tight Ends 1991-92 (2 Special Teams/Tight Ends 1993-94 (2 Offensive Backs 1977-80 (4 Offensive Backs 1977-80 (4 Defensive Coordinator 1995-2000 (5 Coaching Assistant 2009 (1 Wide Receivers 1967-70 (4 Defensive Assistant 2005-06 (2 Ciffensive Assistant 2007 (1 Linebackers 2008 (1 Head Coach 1967-71 (5 Assistant Strength and Conditioning 1995-2009 (1 Wide Receivers 1984 (1 Offensive Coordinator 1985-87 (2 Ouarterbacks 1989-90 (2 Offensive Coordinator 1991 (1
Dan Radakovich John Ralston Dan Reeves Alvin Reynolds Ray Rhodes Harold Richardson Paul Roach Greg Robinson Jay Rodgers Sam Rutigliano Jim Ryan Lou Saban Greg Saporta Mike Shanahan	Offensive Line 1983 (1 Head Coach 1972-76 (5 Head Coach 1987-276 (5 Head Coach 1981-92 (12 Assistant Defensive Backs/Quality Control 1993-94 (2 Defensive Coordinator 2001-02 (2 Special Teams 1989-90 (2 Special Teams/Tight Ends 1991-92 (2 Special Assistant to Head Coach/Offense 1993-94 (2 Offensive Backs 1977-80 (4 Defensive Coordinator 1995-2000 (6 Coaching Assistant 2009 (1 Wide Receivers 1967-70 (4 Defensive Assistant 2005-06 (2 Offensive Assistant 2007 (1 Linebackers 2008 (1 Head Coach 1995-2009 (1 Mide Receivers 1984 (1 Offensive Coordinator 1985-87 (3 Quarterbacks 1989-90 (2 Offensive Coordinator 1991 (1 Head Coach 1995 (1
Dan Radakovich John Ralston Dan Reeves Alvin Reynolds Ray Rhodes Harold Richardson Paul Roach Greg Robinson Jay Rodgers Sam Rutigliano Jim Ryan Lou Saban Greg Saporta	Offensive Line 1983 (1) Head Coach 1972-76 (5) Head Coach 1987-27 (6) Head Coach 1981-92 (12) Assistant Defensive Backs/Quality Control 1993-94 (2) Defensive Assistant/Assistant Defensive Backs 1995 (1) Defensive Coordinator 2001-02 (2) Special Teams 1989-90 (2) Special Teams/Tight Ends 1991-92 (2) Special Teams/Tight Ends 1993-94 (2) Offensive Backs 1977-80 (4) Offensive Backs 1977-80 (4) Defensive Coordinator 1995-2000 (5) Wide Receivers 1967-70 (4) Defensive Assistant 2005-06 (2) Linebackers 2007 (1) Head Coach 1967-71 (5) Assistant Strength and Conditioning 1995-2009 (1) Wide Receivers 1984 (1) Uffensive Coordinator 1985-87 (3) Quarterbacks 1989-90 (2) Offensive Coordinator 1991 (1) Head Coach 1995-2008 (1) Defensive Coordinator 1995 (1) <th< td=""></th<>
Dan Radakovich John Ralston Dan Reeves Alvin Reynolds Ray Rhodes Harold Richardson Paul Roach Greg Robinson Jay Rodgers Sam Rutigliano Jim Ryan Lou Saban Greg Saporta Mike Shanahan Bob Slowik	Offensive Line 1983 (1 Head Coach 1972-76 (5 Head Coach 1981-92 (12 Assistant Defensive Backs/Quality Control 1993-94 (2 Defensive Assistant/Assistant Defensive Backs 1995 (1 Defensive Coordinator 2001-02 (2 Special Teams 1989-90 (2 Special Teams/Tight Ends 1991-92 (2 Special Assistant to Head Coach/Offense 1993-94 (2 Offensive Backs 1977-80 (4 Defensive Coordinator 1995-2000 (6 Coaching Assistant 2009 (1 Wide Receivers 1967-70 (4 Defensive Assistant 2005-06 (2 Offensive Assistant 2007 (1 Linebackers 2008 (1 S Head Coach 1967-71 (5 Assistant Strength and Conditioning 1995-2009 (1 Wide Receivers 1984 (1 Offensive Coordinator 1991 (1 Head Coach 1995-2008 (1 Head Coach 1995-2009 (1 Head Coach 1995-2009 (1 Head Coach 1995-2008 (1
Dan Radakovich John Ralston Dan Reeves Alvin Reynolds Ray Rhodes Harold Richardson Paul Roach Greg Robinson Jay Rodgers Sam Rutigliano Jim Ryan Lou Saban Greg Saporta Mike Shanahan	Offensive Line 1983 (1 Head Coach 1972-76 (5 Head Coach 1987-27 (6 Head Coach 1981-92 (12 Assistant Defensive Backs/Quality Control 1993-94 (2 Defensive Assistant/Assistant Defensive Backs 1995 (1 Defensive Coordinator 2001-02 (2 Special Teams 1989-90 (2 Special Teams/Tight Ends 1991-92 (2 Special Teams/Tight Ends 1993-94 (2 Offensive Backs 1993-94 (2 Offensive Backs 1997-80 (4 Defensive Coordinator 1995-2000 (6 Caaching Assistant 2009 (1 Wide Receivers 1967-70 (4 Defensive Assistant 2005-06 (2 Linebackers 2008 (1 Head Coach 1967-71 (5 Assistant Strength and Conditioning 1995-2009 (1 Wide Receivers 1984 (1 Offensive Coordinator 1985-87 (3 Quarterbacks 1989-90 (2 Offensive Coordinator 1995 (1 Head Coach 1995-2008 (1 Defensive Coordinator
Dan Radakovich John Ralston Dan Reeves Alvin Reynolds Ray Rhodes Harold Richardson Paul Roach Greg Robinson Jay Rodgers Sam Rutigiliano Jim Ryan Lou Saban Greg Saporta Mike Shanahan Bob Slowik Ryan Slowik	Offensive Line 1983 (1 Head Coach 1972-76 (5 Head Coach 1981-92 (12 Assistant Defensive Backs/Quality Control 1993-94 (2 Defensive Assistant/Assistant Defensive Backs 1995 (1 Defensive Coordinator 2001-02 (2 Special Teams 1989-90 (2 Special Teams/Tight Ends 1991-92 (2 Special Assistant to Head Coach/Offense 1993-94 (2 Offensive Backs 1977-80 (4 Defensive Coordinator 1995-2000 (6 Coaching Assistant 2009 (1 Wide Receivers 1967-70 (4 Defensive Assistant 2005-06 (2 Offensive Assistant 2007 (1 Linebackers 2008 (1 Semantic Mide Receivers 1985-2009 (1 Wide Receivers 1984 (1 Offensive Coordinator 1985-87 (3 Quarterbacks 1989-10 (1 Offensive Coordinator 1991 (1 Head Coach 1995-2008 (1 Defensive Coordinator 1991 (1 Head Coach 1995-2008 (1 Defensive Co
Dan Radakovich John Ralston Dan Reeves Alvin Reynolds Ray Rhodes Harold Richardson Paul Roach Greg Robinson Jay Rodgers Sam Rutigliano Jim Ryan Lou Saban Greg Saporta Mike Shanahan Bob Slowik Ryan Slowik Cedric Smith Jerry Smith	Offensive Line 1983 (1 Head Coach 1972-76 (5 Head Coach 1987-27 (6 Head Coach 1981-92 (12 Assistant Defensive Backs/Quality Control 1993-94 (2 Defensive Coordinator 2001-02 (2 Special Teams 1989-90 (2 Special Teams/Tight Ends 1991-92 (2 Special Teams/Tight Ends 1993-94 (2 Offensive Backs 1993-94 (2 Offensive Backs 1977-80 (4 Defensive Coordinator 1995-2000 (6 Caaching Assistant 2009 (1 Wide Receivers 1967-70 (4 Defensive Assistant 2005-06 (2 Offensive Assistant 2005-06 (2 Linebackers 2008 (1 Head Coach 1967-71 (5 Assistant Strength and Conditioning 1995-2008 (1 Wide Receivers 1984 (1 Offensive Coordinator 1985-87 (3 Quarterbacks 1989-90 (2 Offensive Coordinator 1991 (1 Head Coach 1995-2008 (1 Defensive Coordinator 1991 (1
Dan Radakovich John Ralston Dan Reeves Alvin Reynolds Ray Rhodes Harold Richardson Paul Roach Greg Robinson Jay Rodgers Sam Rutigliano Jim Ryan Lou Saban Greg Saporta Mike Shanahan Bob Slowik Ryan Slowik Cedric Smith	Offensive Line 1983 (1 Head Coach 1972-76 (5 Head Coach 1981-92 (12 Assistant Defensive Backs/Quality Control 1993-94 (2 Defensive Assistant/Assistant Defensive Backs 1995 (1 Defensive Coordinator 2001-02 (2 Special Teams 1989-90 (2 Special Teams/Tight Ends 1991-92 (2 Special Assistant to Head Coach/Offense 1993-94 (2 Offensive Backs 1977-80 (4 Defensive Coordinator 1995-2000 (6 Coaching Assistant 2009 (1 Wide Receivers 1967-70 (4 Defensive Assistant 2005-06 (2 Offensive Assistant 2007 (1 Linebackers 2008 (1 S 1985-2009 (1 Head Coach 1967-71 (5 Assistant Strength and Conditioning 1995-2009 (1 Wide Receivers 1984 (1 Offensive Coordinator 1985-2009 (1 Wide Receivers 1984 (1 Offensive Coordinator 1985-2009 (1 Head Coach 1995-2000 (1 Linebackers



ALL-TIME COACHES ROSTER

	S (CONT.)
Mac Speedie	Offensive Ends
Jimmy Spencer	Head Coach .1964-66 (3) Assistant Defensive Backs .2003, '05-06 (3)
Ernie Stautner	Defensive Backs .2004 (1) Defensive Line 1991-93 (3)
Les Steckel	Tight Ends
John Teerlinck Mark Thewes Terry Tumey Bobby Turner Rich Tuten	Pass Rush Specialist .1997-2001 (5) Assistant to Head Coach .2009 (1) Defensive Assistant .1999-2000 (2) Running Backs .1995-2009 (15) Strength and Conditioning .1995-2009 (15)
	U
Doc Urich	Defensive Line 1972-75 (4) Offensive Line 1976 (1) Special Teams 1984 (1) Tight Ends/Assistant Offensive Line 1985 (1)
	W
Doak Walker Charlie Waters	Special Assignments .1966 (1) Special Teams .1988 (1) Defensive Backs .1989-92 (4)
Steve Watson	Defensive Coordinator 1993-94 (2) Defensive Assistant 2001-02 (2) Wide Receivers 2003-06 (4) Associate Head Coach 2007-08 (2)
Charlie West	Defensive Backs
Zaven Yaralian	Head Coach's Assistant 0001 (1)
John-Paul Young	Head Coach's Assistant .2001 (1) Linebackers .1993-94 (2) Z
Bob Zeman	Linebackers

BRONCOS ASSISTANTS WHO BECAME NFL HEAD COACHES AFTER THEIR TIME ON DENVER'S STAFF

A total of 14 individuals were named an NFL head coach after serving as an assistant on the Broncos' coaching staff. This list includes four active NFL head coaches in Chan Gailey (Buffalo), Gary Kubiak (Houston), Wade Phillips (Dallas) and Mike Shanahan (Washington).

ASSISTANTS WHO BECAME NFL HEAD COACHES AFTER THEIR TIME ON THE BRONCOS' COACHING STAFF

		Yrs. w/Den.	Yrs. as NFL	Career Rec.
	Coach	as an asst.	Head Coach	Inc. Postseason
1.	Mac Speedie	1962-64	Den. ('64-66)	6-19-1 (.250)
2.	Ray Malavasi	1964-66	Den. ('66)/LAN ('78-82)	47-44 (.516)
3.	Ed Hughes	1963	Hou. ('71)	4-9-1 (.321)
4.	Jerry Smith	1971	Den. ('71)	2-3 (.400)
5.	Red Miller	1963-65	Den. ('77-80)	42-25 (.627)
6.	Sam Rutigliano	1967-70	Cle. ('78-84)	47-52 (.475)
7.	Rod Dowhower	1980-82	Ind. ('85-86)	5-24 (.172)
8.	Mike Shanahan	'84-87 , '89-91	LAA ('88-89)/Den. ('95-08)/Wash. (Pres.)	154-103-0 (.599)
9.	Dick MacPherson	1967-70	N.E. ('91-92)	8-24 (.250)
10.	Wade Phillips	1989-92	N.O. ('85)/Den. ('93-94)	
			Buf. ('98-00)/Atl. ('03)/Dal. ('07-Pres.)	82-59 (.582)
11.	Chan Gailey	1985-90	Dal. ('98-99)/Buf. (Pres.)	18-16 (.529)
12.	Jim Fassel	1993-94	NYG ('97-03)	60-56-1 (.517)
13.	Mike Nolan	1987-92, '09	S.F. ('05-08)	18-37 (.286)
14.	Gary Kubiak	1995-05	Hou. ('06-Pres.)	31-33 (.484)

606

Note: Bold denotes active NFL head coach





BRONCOS ALL-TIME ROSTER

List includes players who spent time on the active roster during the regular or postseason. **Current players in bold.**† Indicates player was signed during 1987 strike, and played only during that three-game span as a replacement player)
* Indicates information is incomplete; does not include starts for seasons prior to 1968

				A				
No. 21 21 81 12/81 95 57 60 57 68 88 40 69 80 45 82 25 57 73 62 94 24 22 57 73 62 94 11	Name Hamza Abdullah Bob Adams Charlie Adams Sam Adams Scott Adams Scott Adams Kenneth M. Adamson Allen Aldridge Steve Alexakos Elijah Alexander Jeff Alexander P.J. Alexander Ray Alexander Roc Alexander Roc Alexander Stephen Alexander If Allen Elihu (Buddy) Allen Ty Allert Henry Allison Vaughn S. (Buddy) Alliston Luis Almanzar Anthony Alridge Lyle Alzado David R. Ames Bobby Anderson Marques Anderson Mike Anderson Mike Anderson Millie "Flipper" Anderson Mitch Andrews Lou Andrus Lester Archambeau Justin Armour Otis Armstrong LeFrancis Arnold Mike Askea Billy Atkins Frank Atkinson George Atkinson Steve Atwater John Avery John Ayers Robert Ayers	Pos. STEWRT T G B G LBB T WCB TEBB HB LT LBT BD EB HB LT LBT BD EB HB LB	Hat. 6-2 6-2 6-2 6-2 6-2 6-2 6-2 6-2 6-2 6-2	Wgt. 213 190 350 355 245 245 245 2260 230 232 297 190 250 193 235 2185 2185 2185 2185 208	College Washington State Pacific Hofstra Texas A&M Georgia Notre Dame Houston San Jose State Kansas State Southern Syracuse Florida A&M Washington Oklahoma Springfield College Texas Utah State Texas San Diego State Mississippi Southwest Missouri State Houston Yankton College Richmond Colorado UCLA Utah UCLA Utah UCLA Utah UCLA Utah UCLA OUCLA Utah UCLA U	GP 244 224 11 0 322 64 8 41 11 16 8 26 32 4 10 17 7 3 11 0 99 7 48	GS 8 0 2 11 0 N/A 45 1 24 6 0 0 0 1 1 29 0 N/A N/A 0 0 0 0 0 0 0 0 0 0 0 0 0 0 0 0 0 0 0	Years 2005-08 1975 2003-06 2007 1997 1960-62 1994-97 1970 1993-95 1989, '92 2003-05, '07 1984 2004-05 2005-07 1969 1960 1961 1990 1977 1960 2003 2008 1977-78
11 23 38 83 86 84 92 83 24 65 73 28 74 47 27 33 67 56	Bobby Anderson Marques Anderson Mille "Flipper" Anderson Mille "Flipper" Anderson Mille "Flipper" Anderson Mille "Flipper" Anderson Mitch Andrews Lou Andrus Lester Archambeau Justin Armour Otis Armstrong LeFrancis Arnold Mike Askea Billy Atkins Frank Atkinson George Atkinson George Atkinson Steve Atwater John Avery John Ayers Robert Ayers	RB WR TE LB DE WR RB G/C T DB DE S RB OLB/DE	6-0 5-11 6-6-2 6-5-5 6-13 6-3 6-3 6-3	208 210 175 239 230 275 210 196 245 260 196 240 180 217 190 258 274	Colorado UCLA Utah UCLA Lutah Louisiana State Brigham Young Stanford Stanford Purdue Oregon Stanford Auburn Stanford Morris Brown Arkansas Mississippi West Texas State Tennessee	48 6 74 8 8 8 96 2 4 3 6 155 7 9 15	22 0 51 0 3 N/A 0 0 58 0 0 N/A N/A 0 155 0 5	1970-73 2005 2000-05 1997 1987 1967 2000 1998 1973-80 1974 1973 1964 1979 1989-98 1999 1987 2009
56/65 97 24 75 66 74 79 85 62 73 86 42 52 54 46 64 57 85 56 73 20 34 35 20/30 26/21	Jay Bachman Boss Bailey Champ Bailey Bill Bain Chris Baker Jason Baker Jerry Baker Chris Banks Mike Barber Ernie Barnes Walter Barnes Dean Barnett Josh Barrett Odell Barry James Barton Rick Baska Norman Bass Scott Beavers Jordan Beck Tom Beer Dave Behrman Kevin Belcher† Henry Bell Joshua Bell Ken Bell Mike Bell Tatum Bell Scott Bentley Mitch Berger	CB T DLP T GTE GDET S HO	6-0 6-4 6-2 6-2 6-2 6-3 6-3 6-2 6-2 0	192 279 329 205 297 300 235 247 245 225 225 210 277 233 235 260 280 210 177 190 225	Vest 1exas State Tennessee Cincinnati Georgia Georgia Georgia Southern California Hampton Iowa Tulane Kansas Louisiana Tech North Carolina Central Nebraska Nevada-Las Vegas Arizona State Findlay Marshall UCLA Pacific Georgia Tech Cal Poly/SLO Houston Michigan State Wisconsin No college Baylor Boston College Arizona Oklahoma State Florida State Colorado	45 6 86 15 1 4 5 20 10 25 19 26 28 20 26 28 11 1 1 1 1 1 1 1 1 1 1 1 1 1 1 1 1 1	1 6 86 14 0 0 0 0 1 1 1 N/A 0 0 0 3 N/A N/A N/A 1 N/A 1 N/A 5 1 3 17 0 0 0 0 0 0 0 0 0 0 0 0 0 0 0 0 0 0	1968-71 2008 2004-09 1976-1978 2009 2004 1983 1998-99 1985 1963-64 1969-71 1983 2008-09 1964-65 1961-62 1976-77 1964 1990 2007 1967-69 1967-69 1967 1987 2008 1986-89 1986-89 1986-89 2008-07

		<u> </u>				,		
No.	Name	Pos.	Hgt.	Wgt.	College	GP	GS	Years
43	Frank Bernardi	DB	5-9	181	Colorado	6	N/A	1960
74	Lee Bernet	Ţ	6-2	250	Wisconsin	20	N/A	1965-66
33 92	Rod Bernstine	RB DE	6-3 6-3	238 250	Texas A&M	21 46	21 19	1993-95 2001-03
11	Bertrand Berry Steve Beuerlein	QB	6-3	220	Notre Dame Notre Dame	12	5	2001-03
77	Larry Rirdine	DE	6-4	265	Oklahoma	0	ő	2007
54	Larry Birdine Keith Bishop	C/G	6-3	260	Baylor	129	87	1980-89
32 24	Dré Bly	CB	5-10	188	North Carolina	32	32	2007-08
24	Tony Boddie	RB	5-11	195	Montana State	6	0	1986-87
83	Melvin Bonner	WR	6-3	207	Baylor Mishing Ctata	4 2	0	1993
83 89 52	Gordon Bowdell David Bowens	WR LB	6-2 6-2	203 255	Michigan State Western Illinois	16	0	1971 1999
65	Walt Bowyer	DE	6-4	254	Arizona State	1 <u>6</u> 61	17	1983-84, '87-88
30	Cory Boyd	ŔĔ	6-1	218	South Carolina	1	.,	2008
30 77	Cory Boyd Greg Boyd	DE	6-6	274	San Diego State	40	0	1980-82
52	Greg Bracelin	LB	6-1	214	California	12	0	1980
23	Ronnie Bradford Phil Brady	DB S	5-10 6-3	188 210	Colorado Brigham Voung	26	3	1993-95
56 56	John Bramlett	LB	6-1	220	Brigham Young Memphis State	26 4 28	N/A	1969 1965-66
52 23 24 56 42	Sam Brandon	S	6-2	200	Nevada-Las Vegas	63	12	2002-06
32 34	Tom Brandstater	QB	6-5	223	Fresno State	0	Ō	200 9
32	Melvin Bratton	RB	6-1	223 225	Miami (Fla.)	32	6	1989-90
34	Tyrone Braxton	DB	5-11	190	North Dakota State	165	132	1987-93, '95-99
19	Don Breaux	QВ	6-1	205	McNeese State	9 30	N/A	1963
76 26	Bob Breitenstein Chris Brewer	T RB	6-3 6-1	265 204	Tulsa Arizona	13	N/A 0	1965-67 1984
26 15	Marlin Briscoe	QB	5-11	178	Omaha	11	5	1968
6	Bubby Brister	QΒ	6-3	205	Northeast Louisiana	10 32	4	1997-99
71	Blake Brockermeyer	T	6-4	295	Texas	32	3	2002-03
36	John W. (Red) Brodnax	FB	6-0	208	Louisiana State	14	N/A	1960
11 56	Jeff Brohm Michael Brooks	QB LB	6-1 6-1	205	Louisville	0 89	0 64	1999 1987-92
85	Robert Brooks	WR	6-0	236 173	Louisiana State South Carolina	4	04	2000
50	Fred Broussard	Č	6-3	235	Texas A&M	i	ő	1960
87	Bovd Brown	TE	6-4	222	Alcorn State	40	Ō	1974-76
89	Clay Brown	TE	6-3	223 285	Brigham Young	3	0	1983
98 73	Courtney Brown	DE	6-4	285	Brigham Young Penn State Western Illinois Mississippi State	14	13	2005-06
73 26	Cyron Brown	DE S	6-5 6-0	275 210	Western IIIInois	11	0 52	1998-99 1998-2001
34/46	Eric Brown Hardy Brown	LB	6-0	193	Tulsa	53 13	N/A	1990-2001
70	Jamie Brown	Ť	6-8	320	Florida A&M	29 2 16	4	1995-97
55	Ken Brown	LB	6-1	235	Virginia Tech	2	0	1995
55	Ken Brown	C	6-1	245	New Mexico	16	Ò	1979
82 24	Laron Brown†	WR	5-9 6-1	172	Texas	3	N/A	1987
	Willie Brown Sam Brunelli	DB	6-2	195 270	Morthern Colorado	50 60	*32	1963-66 1966-71
82	Larry Brunson	G WR	5-11	180	Grambling Northern Colorado Colorado	13	0	1980
30	David Bruton	S	6-2	211	Notre Dame	14	- 1	2009
64	Billy Bryan	Ċ	6-2	251	Duke	153	151	1977-88
79/95	Steve Bryan	DE/LB	6-2	256	Oklahoma	12	3 7	1987-88
28 27	Correll Buckhalter Terrell Buckley	RB CB	6-0 5-9	223 176	Nebraska Florida State	14 16	16	2009 2000
80	Tom Buckman	CB TE	6-4	230	Texas A&M	7	1	1969
33	Fred Bukaty	ĖΒ	5-11	195	Kansas	14	N/À	1961
60	Joe Burch	C	6-2	280	Texas Southern	0	0	1994
21	Bobby Burnett	RB	6-3	210	Arkansas	3	0	1969
41	Keith Burns George Burrell	LB S	6-2 5-10	235 180	Oklahoma State Pennsylvania	166 14	3 7	94-98, 00-03, 05-06 1969
93	Antwon Burton	ĎŤ	6-2	318	Temple	7	ó	2006-07
E0	Steve Busick	ĹĖ	6-4	227	Southern California	73	47	1981-85
21/22	Gerry Bussell Bill Butler	DB	6-0	190	Georgia Tech	6	N/A	1965
51	Bill Butler	LB	6-4	226		14	0	1970
28 24	Butler By'not'e	CB DB	5-9	190	Ohio State	9	0	1994
24	George (Butch) Byrd	DB	6-0	211	Boston University	14	0	1971
				C				
59	Glenn Cadrez	LB	6-3	240	Houston	90	40	1995-2000
28	Scott Caldwell†	RB	5-10	196	Texas-Arlington	3	1	1987
28 79	Carter Campbell	DE	6-4	240	Weber State	14	2	1971
86 67	Jeff Campbell	WR	5-8	167	Colorado	16	1	1994
0/ 35	Mark Campbell	DT FB	6-1 6-2	290 233 210	Florida Wisconsin	0 48	0	1996 1978-81
35 38	Larry Canada Steve Cargile	S	6-2 6-2	210	Columbia	15	0	1978-81 2006-07
65	Cooper Carlisle Albert R. Carmichael	S G	6-5	295	Florida	95	38	2000-06
40	Albert R. Carmichael	HB	6-1	200	Southern California	16	N/A	1960-61
40	Paul Carmichael	ΗB	6-0	200	El Camino J.C.	3	N/A	1965
86	Don Carothers	E E	6-5 6-0	225	Bradley Oregon State	3 3 6	N/A	1960
89 92	Kenneth L. Carpenter Alphonso Carreker	DE	6-6	225 195 268	Florida State	22	N/A 17	1960 1989-91
29	Darren Carrington	CB	6-6 6-2	200	Northern Arizona	16	0	1989

		DEN	/ER		BRONCOS -			
No. 90 89/77 400 88/77 400 688 25 377 664 45 28 400 79 15 54/55 78 47 70 3933 15 326 48 48/81 49/95 92/95 63 64 66/77 68 292/95 63 64 66/77 68 293 33 53/78 33 53/78 66 50 74 68 50 77 68 69 66 66 77 66 66 66 66 66 66 66 66 66 66	Name Paul Carrington Dwayne Carswell Dale Carter Rubin Carter Tony Carter Tony Carter Tony Carter Tony Carter Tony Carter Tony Carter Tom Casey John Cash Tom Cassese Jeremiah Castille Grady Cavness Byron Chamberlain Barney Chavous Max Choboian Patrick Chukwurah Tom Cichowski Ralph Cindrich Tyson Clabo Ryan Clady Brian Clark Brian Clark Derrick Clark Derrick Clark Derrick Clark Desmond Clark Kevin Clark Nic Clemons Mike Clendenen† Cedric Cobbs Don Coffey George Coghill Keary Colbert Chris Cole KaRon Coleman Steve Coleman Tony Colorito Darter Cooke Andre Cooper Mark	<u>P</u> DECOL CB B B B B B B B B B B B B B B B B B B	H 66666 5 10131113411416 6 2661131361040107355 3 142502413051120103434543 6 6666 5 5666666666666666666566566566666666	Y Wgt. 250 260 1886 256 256 256 256 256 256 256 256 256 25	College Central Florida Liberty Tennessee Miami (Fla.) Florida State Minensota Oregon Allen Allen Allen Exas-El Paso Wayne State (Neb.) South Carolina State Cal State-Northridge Wyoming Maryland Pittsburgh Wake Forest Boise State North Carolina State Clemson Duke Evangel College Wake Forest Boise State North Carolina State Clemson Duke Evangel College Wake Forest Wake Forest Southern California Texas A&M Stephen F. Austin Georgia Tech Delaware State Southern California Texas A&M Stephen F. Austin Georgia Tech Delaware State Southern California Tennessee Arizona State Miami (Fla.) Texas A&M Utah Delaware Valley Maryland Florida State Miami (Fla.) Texas A&M Utah Delaware Valley Maryland Abilene Christian Pittsburgh Arkansas State Fresno State Kansas State Wisconsin Baylor Nebraska Texas Stanford Houston Ohio State New Hampshire Vanderbilt	GP 0 1634 166 2 6 1634 166 2 16 2 28 4 17 17 32 18 14 14 16 16 16 16 16 16 16 16 16 16 16 16 16	68 0 82 1 1 1 1 1 6 0 A N/A 15 1 1 1 0 0 0 0 0 0 0 0 0 0 0 0 0 0 0	Years 2007 1994-2005 1994-2005 1999-1975-86 2009 1961-62 1967 1987-88 1969 1995-2000 1973-85 1966 2003-06 2003-06 1967-68 1974 2004 2008-09 2006-07 1982 2000-01 1999-2001 1987-88, '90-91 1979-81 2008 2000-03 2000-02 2004-05 1963 1998-2001 1982-86 1964 1984 1985-86 1966-68 1966-68 1966-68 1969 1995-07 1989-70 1969-74 1994-2000 1981-87 1989-90 1967-71 1999-2000 1969-74 1994-2000 1967-75 1989-90 1967-75 1989-90 1967-75 1989-90 1967-75 1989-90 1967-75 1989-90 1967-75 1989-90 1967-75 1989-90 1967-75 1989-90 1967-75 1989-90 1967-75 1989-90 1967-75 1989-90 1967-75
94 75 76 51 62 92 92 62 730 20 33 84 33 17 35 88 14	Lional Dalton Brad Daluiso Eldon V. Danenhauer William A. Danenhauer Stan David† Jeff Davidson Andra Davis Dick Davis Dick Davis Eric Davis Jack Davis Marvin Davis Terrell Davis Brian Dawkins Joe Dawkins Albert E. Day Ron Dayne Steve DeBerg Robert Delpino Rick Dennison Al Denson Todd Devoe	DT KTELBG/TELBG/TILBBCTBRBCTBRBCTBRBCTBRBCTBRBCRBBCRBBCRBBC	6-1 6-2 6-4 6-3 6-5-11 6-5-11 6-2 5-11 6 -2 6-2 6-3 6-2 6-2	309 207 245 245 241 211 309 251 215 305 185 235 225 210 223 216 245 220 220 220 208 198	Eastern Michigan UCLA Pittsburg State Emporia College Texas Tech Ohio State Florida Nebraska Mississippi State Arizona Wichita State Georgia Clemson Wisconsin Eastern Michigan Wisconsin Eastern Michigan Wisconsin Colorado State Florida A&M Central Missouri State	16 16 79 40 44 16 2 11 78 16 33 16 128 91	13 0 N/A N/A 0 30 13 0 0 0 N/A N/A 77 16 19 N/A 0 11 3 522 *34 0	2002 1992 1960-65 1960 1987 1990-92 2009 1970 2002-04 2001 1966 1995-2002 2009 1971-73 1960 2005 1981-83 1993 1981-83 1993 1982-90 1964-70 2005-06

No. 65 63 71 10 29 2 30 31 33 59 76 54 49 76 54 99 76 34 99 76 34 99 76 54 99 76 54 99 76 55 54 99 76 54 99 76 54 99 76 54 99 76 90 76 90 90 76 90 90 90 90 90 90 90 90 90 90 90 90 90	Name John Denvir David Diaz-Infante Wallace Dickey Richard L. (Bo) Dickinson Doug (Bucky) Dilts Charles Dimry Joe DiVito Hewritt Dixon Zachary Dixon Dedrick Dodge Kirk Dodge† Chris Deering Jack Dolbin Matt Dominguez Tom Domres Mitch Donahue Tony Dorsett Gary Downs Richard A. (Skip) Doyle Shane Dronett Tom Drougas Reuben Droughns Darren Drozdov Joe Dudek† Wesley Duke Elvis Dumervil Rick Duncan Myron Dupree Pete Duranko	Pos. G G/C T FB P CB OB/TE RB S LB WR WR TE DT LB RB RB DT RB CB	Hgt. 6-4 6-4 6-3 6-2-9 6-2-1 6-2-1 6-3 6-5-1 6-6-1 6-6	Wgt. 245 295 245 295 260 220 185 230 187 195 180 254 219 260 2254 219 220 225 248 257 281 180 250 180 250	College Colorado San Jose State Southwest Texas State Southern Mississippi Georgia Nevada-Las Vegas Boston College Florida A&M Temple Florida State Nevada-Las Vegas Florida Wake Forest Sam Houston State Wisconsin Wyoming Pittsburgh North Carolina State Ohio State Texas Oregon Oregon Maryland Plymouth State Mercer Louisville Eastern Montana North Carolina Central Nothe Carolina Central North Carolina Central North Carolina Central	GP 111 512 220 304 43 33 516 62 116 611 47 62 36 61 16 62 61 16 62 61 62 61 62 61 62 62 63 64 64 64 64 64 64 64 64 64 64 64 64 64	GS N/A 9 0 N/A 0 N/A 0 18 10 0 N/A 0 11 1 0 0 32 0 8 8 0 13 0 0 13 15 0 16 16 16 16 16 16 16 16 16 16 16 16 16	Years 1962-98, '01 1968-69, '01 1968-69 1962-63 1977-78 1991-93 1968 1963-65 1979 1997 1997 1997 2001 1971-72 1993-94 1988-89 1995 1960 1992-95 1974 2002-04 1993-94 1993-94 1993-94 1993-94 1993-94 1993-94 1993-94 1993-94
24 85 91 1 62 94 7 89 60 14 88 3 16 67 40 88 56 35	Booker Edgerson Ron Egloff Ebenezer Ekuban Jason Elam Jim Eifrid Luther Elliss John Elway John Embree John Engelberger George Hunter Enis Pat Epperson Tom Erlandson Mike Ernst Paul Ernster Terry Erwin Greg Eslinger Jay Dale Evans Jerry Evans Larry Evans Blake Ezor	CBETOEK LBTOOM CHEEN CHE	5-10 6-54 5-11 6-534 6-6-233 6-6-6-33 6-6-6-6-6-6-5-9	183 230 275 195 N/A 318 215 194 260 225 235 190 290 210 250 216 181	Western Illinois Wisconsin North Carolina Hawaii Colorado State Utah Stanford Compton J.C. Virginia Tech Texas Christian Adams State Washington State Cal State-Fullerton Northern Arizona Boston College Minnesota Kansas State Toledo Mississippi College Michigan State	63 46 236 0 8 234 20 61 4 9 34 18 9 0 5 44	0 25 29 0 0 0 231 6 22 N/A N/A N/A 0 0 0 0 0 15 16 16 17 17 17 17 17 17 17 17 17 17 17 17 17	1970 1977-83 2005-08 1993-2007 1961 2004 1983-98 1969-70 2005-08 1960 1962-65 1972 2005-07 1968 2006-07 1961 1993-95
86 44 63 68 85 91 25 91 37 20 73 61 43 32 57 77 72 22 84 31 51 55 42 62 62 64 24 24	Sean Farrell Mario Fatafehi Mick Ferguson Chafie Fields	DE DB G D S WRL DB E DB C DB C DB C DB C DB C DB C DB C	6-7 6-3 6-2 6-5 11 6-5 5-11 6-5 6-2 6-2 6-3 6-3 6-3 6-3 6-3 6-3 6-3 6-3 6-3 6-3	270 190 260 300 201 188 200 240 314 188 240 230 235 235 235 285 290 230 220 230 230 231 88 200 230 231 88 200 231 88 88 200 231 88 88 88 88 88 88 88 88 88 88 88 88 88	Idaho Wichita State Penn State Kansas State Georgia Tech Penn State Mississippi State Mississippi State Miami (Ohio) Memphis State Houston Auburn Tulane West Virginia Washington Georgia Fresno State Maryland Cal-Santa Barbara Central Michigan Wisconsin Florida A&M Arizona Georgia Tech Tulsa Duke Tennessee State Virginia Tech	77 100 369 0 166 3 1 172 1 1 153 49 124 460 128 431 264 431 264 310 0	N/A N/A 4 25 44 44 0 1 1 1 1 1 1 1 3 3 4 4 4 5 3 3 4 4 4 5 3 1 8 1 8 1 8 1 8 1 8 1 8 1 8 1 8 1 8 1	1964 1965 1990-91 2003-07 2000 2009 1987 1966 1985-95 1995 1968 1968-73 2003-06 2008-09 2005-07 1966 1975-76 1962-64 1961-63 1984-87 1992-94 2000-01 1999-2002 1994

610

			150			
	DEN	VER	S	BRONCOS		
			G			
<u>Name</u> Jabar Gaffney George Gaiser	Pos. WR	Hgt. 6-2 6-4	Wgt. 200 255	<u>College</u> Florida Southern Methodist	<u>GP</u> 16 10	GS 7 7
Bob Gaiters	HB	5-11	210	New Mexico State	6	N/A
David Galloway	DE	6-3	277	Florida	10	0
David Gamble Dylan Gandy	WR G	6-1 6-3	190 290	New Hampshire Texas Tech	2 0 5 3	0
Daryl Gardener Dave Garnett	DT LB	6-6 6-2	295 216	Baylor Stanford	5 3	0 2 0
Scott Garnett	NT	6-2	271	Washington	16	13
Drake Garrett	DB	5-9	183	Michigan State	15	
Olandis Gary	RB	5-11	218	Georgia	35	15
Charles E. Gavin	DE	6-1	250	Tennessee State	47	N/A
Ron Geater	NT	6-6	272	Iowa	3	0
Jumpy Geathers	DT	6-7	283	Wichita State	16	0 3
Bob Geddes	LB	6-2	240	UCLA	14	
Jack Gehrke	WR	6-0	178	Utah	14	10
Ralph Giacommaro†	P	6-1	190	Penn State	3	0
Freddie Gilbert	DE	6-4	275	Georgia	35	8
Cookie Gilchrist	FB	6-3	251	No college	15	N/A
Scotty Glacken	QB	6-0	190	Duke	10	N/A
Glenn Glass	DB	6-1	205	Tennessee	6	N/A
Tom Glassic	G	6-3	254	Virginia	105	93
George Goeddeke	G	6-3	253	Notre Dame	66	*55
lan Gold	LB	6-0	223	Michigan	99	67
Austin (Goose) Gonsoulin	DB	6-3	210	Baylor	94	N/A
John Gonzaga	G	6-3	247	No college	11	N/A
André Goodman Brian Goodman	CB G	5-10 6-2	184 250	South Carolina UCLA	16	16
Harvey Goodman	Ğ	6-4	260	Colorado	14	0
Amon Gordon	DT	6-2	305	Stanford	4	4
Cornell Gordon	CB	6-0	187	North Carolina A&T	29	14
Darrien Gordon Brandon Gorin	CB CB T	5-11 6-6	184 309	Stanford Purdue	32 6	32 1
Sam Graddy	WR	5-10	165	Tennessee	8	0
Randy Gradishar	LB	6-3	233	Ohio State	145	134
Daniel Graham	TE	6-3	257 235	Colorado	47	45
Tom Graham	LB	6-2		Oregon	33	23
John Granby	S	6-1	200	Virginia Tech	4	0
John Grant	DT/DE	6-3	241	Southern California	99	42
Paul Grasmanis	DT	6-2	298	Notre Dame	5	0
Marsharne Graves	T	6-3	268	Arizona	1	0
Cornell Green	T	6-6	315	Central Florida	14	
Cooton Croon	DD	5 10	100	LICI A	27	25

No. 10 64 28 99 822 77 999 52 66 23 22 261 92 77 40 6 900 2/30 17 499 62 65 64 63 28 21/23 77 73 52/53 89 53/52 72 74 85 20 53/52 89 77 77 77 77 77 77 77 77 77 77 77 77 77	Jabar Gaffney George Gaiser Bob Gaiters David Galloway David Gamble Dylan Gandy Daryl Gardener Dave Garnett Scott Garnett Ulandis Gary Charles E. Gavin Ron Geater Jumpy Geathers Bob Geddes Jack Gehrke Ralph Giacommaro† Freddie Gilbert Cookie Gilchrist Scotty Glacken Glenn Glass Tom Glassic George Goeddeke Ian Gold Austin (Goose) Gonsoulin John Gonzaga André Goodman Brian Goodman Brian Goodman Brian Goodman Brian Gordon Darrien Gordon Darrien Gordon Brandon Gorin Sam Graddy Randy Gradishar Daniel Graham John Granby John Granby John Grant Paul Grasmanis Marsharne Graves Cornell Gordon Cornell Gordon Darrien Gordon Brandon Gorin Sam Graddy Randy Gradishar Daniel Graham John Granby John Grant Paul Grasmanis Marsharne Graves Cornell Green Gaston Green Louis Green Halle Green Gaston Green Louis Green John Griffin Quentin Griffin Quentin Griffin Howard Griffith Bill Groman Dick Guesman Kevin Guidry Donald Gulseth Melwood N. (Buzz) Guy	POS. WTHDERGTBITBBBETTERBERGBBGGBBGGBBGGTBBBTERBSDTT TREETWBDEGBBBBEEKKBDT BBBBEEKKBDT BBBBBEEKKBDT BBBBBEEKKBDT BBBBBEEKBBEEKBBEEKBBEEKBBEEKBBEEKBBEEK	Hdt. 6-24-13-13-13-6-2-29-11-6-7-2-0-1-4-3-0-1-3-3-1-0-2-4-2-0-1-6-0-3-2-1-1-6-7-2-0-1-4-3-0-1-3-3-1-0-1-6-1-3-3-1-1-6-1-3-1-1-6-1-3-1-6-1-6	Wgt. 200 255 255 250 255 250 277 290 291 292 292 292 293 240 275 253 255 2	College Florida Southern Methodist New Mexico State Florida New Hampshire Texas Tech Baylor Stanford Washington Michigan State Georgia Tennessee State lowa Wichita State UCLA Utah Penn State Georgia No college Duke Tennessee Virginia Notre Dame Michigan Baylor No college South Carolina UCLA Colorado Stanford North Carolina A&T Stanford Purdue Tennessee Ohio State Colorado Stanford Purdue Tennessee Ohio State Colorado Stanford North Carolina A&T Stanford Purdue Tennessee Ohio State Colorado Oregon Virginia Tech Southern California Notre Dame Arizona Central Florida UCLA Alcorn State Southern California Mississippi Colorado Elizabeth City State Michigan Memphis State Oklahoma Illinois Heidelberg West Virginia Louisiana State North Dakota Duke	GP 16 10 6 10 2 0 5 3 16 14 14 14 15 16 16 17 16 17 16 17 16 17 16 17 16 17 16 17 16 17 16 17 16 17 16 17 17 17 17 17 17 17 17 17 17 17 17 17	GS 77 N/A 0 0 0 0 2 2 0 1 1 13 15 15 N/A 0 0 0 3 3 1 10 0 8 8 N/A N/A 15 55 7 N/A A 14 2 2 3 1 1 1 1 1 1 1 1 1 1 1 1 1 1 1 1 1	Years 2009 1968 1968 1990 1997 2008 2003 1997 1984 1968-70 1999-2002 1996-97 1972 1977 1986-88 1965, 1967 1966-67 1966-67 1966-67 1966-68 1976-83 1967-72 2000-03, 05-07 1970-72 2000-03, 05-07 1970-72 2009 1987-88 1974-83 2007 1974-83 2007 1974-83 2007 1970-72 1997-98 1974-83 2007 1974-83 2007 1974-83 2007 1974-83 2007 1974-83 2007 1974-83 2007 1974-83 2007 1974-83 2007 1974-83 2007 1975-88 1974-83 1984 1989 1987-88 1988-88 1974-83 2007-09 1987-88 1988-74 1990 1988-74 1989 1988-74
37 53 63	Kevin Guidry Donald Gulseth Melwood N. (Buzz) Guy	CB LB G	6-4 6-0 6-1 6-3	255 176 240 248	Vest Virginia Louisiana State North Dakota Duke	14 14 5 9	N/A 0 N/A N/A	1964 1988 1966 1961-62
75 48	Brian Habib Dale Hackbart	G	6-7 6-3	293 210	Washington Wisconsin	78 3	78 2	1993-97 1973
85 44 54 57 22 26 93 23 40 50 69 72 86 23 31 78 31 34 74 68	Brian Habib Dale Hackbart Joey Hackett Joey Hackett Darriell Hackney Mike Haffner Britt Hager Mario Haggan Steve Haggerty Chris Hale Ronnie Halliburton Andre Hall Darryl Hall Ben Hamilton Darrell Hamilton Wayne Hammond Patrick Hape Billy Hardee Mike Harden Archie Harris† Quentin Harris Raymont Harris Ryan Harris Steven Harris	TE OB E LB LB LB LB LB LB LB LB LB LB LB LB LB	6-5 6-6-2 6-3-17 6-17 6-10 6-10 6-10 6-10 6-10 6-10 6-10 6-10	267 248 200 225 267 175 164 230 212 290 298 257 262 184 192 270 213 226 300	Alabama-Birmingham UCLA Texas Mississippi State UNLV	16 0 34 18 24 1 1 33 111 21 5 63 2 128 3 3 6 3 3 3 4	3 0 16 5 16 0 0 1 5 104 10 13 0 98 0 0 0 24 0	1986 2007-08 1968-70 1995-96 2008-09 1975 1995-91 2007-08 1993-94 2001-09 1889-91 1976 2001-04 1976 1980-88 1987 2006 2007

611

No								
<u>No.</u>	<u>Name</u>	Pos.	Hgt.	Wgt.	College	<u>GP</u>	GS	Years
47	Tony Harris	WR	6-2 6-1	190	Toledo	.0	0	1972
82 27	Dwight Harrison Maurice Harvey	WR DB	5-10	187 190	Texas A&I Ball State	12 31	6 3	1971-72 1978-80
52	Richard Harvey	LB	6-1	235	Tulane	16	ĭ	1994
96	Harald Hasselbach	DE	6-6	285	Washington	112	29	1994-2000
67	Johnny Ray Hatley	Ţ	6-3	249	Sul Ross State	14	N/A	1960
37	Tim Hauck	Ś T	5-10	187	Montana	32	0	1995-96
71 29/33	Arthur A. Hauser	I HB	6-0 6-1	237 220	Xavier Humboldt State	14 39	N/A N/A	1961 1965-67
29/33 82	Wendell Hayes Herb Haygood	WR	5-11	193	Michigan State	4	0	2002
28	Abner Haynes	HB	6-0	190	North Texas State	28	N/Ă	1965-66
37	Alex Haynes	RB	5-10	230	Central Florida	0	0	2008
36	Mark Haynes	СB	5-11	194	Colorado	52	27	1986-89
98	Reggie Hayward	DE	6-5	270	lowa State	47	19	2001-04
23 20	Alfred Haywood Garrison Hearst	RB RB	5-11 5-11	215 215	Bethune-Cookman Georgia	2 7	0	1975 2004
22	Vaughn Hebron	RB	5-8	195	Virginia Tech	47	ĭ	1996-98
24	Wymon Henderson	CB	5-10	190	Nevada-Las Vegas	62	56	1989-92
86	Jerry Hendren	_WR_	6-2	187	ldaho	10	0	1970
68	Brad Henke	DE/NT	6-3 5-9	275	Arizona	2	0	1989
20 89	Travis Henry Gary Henson	RB E	5-9 6-3	230 200	Tennessee Colorado	12 1	7 N/A	2007 1964
43	Lonnie Hepburn	СВ	5-11	180	Texas Southern	14	4	1974
31	Kelly Herndon	ČB	5-10	180	Toledo	45	27	2002-04
79	Steve Herndon	G	6-4	292	Georgia	22	12	2001-03
16	George W. Herring	QB/P	6-2	200	Southern Mississippi	28	N/A	1960-61
10 50	Mark Herrmann	QB LB	6-4	200 258	Purdue	2	1 0	1981-82 1997
31	Jon Hesse Bo Hickey	FB	6-3 5-11	230	Nebraska Maryland	12	N/A	1997
28	Clifford Hicks	ĊB	5-9	190	Oregon	6	0	1995
56/65	Walter Highsmith	С	6-3	247	Florida A&M	23	Ĭ	1968-69
84	Jack Hill	HB	6-1	185	Utah State	14	N/A	1961
23	Renaldo Hill	S	5-11	205	Michigan State	15	15	2009
21 22	Randy Hilliard Peyton Hillis	CB RB	5-11 6-1	165 240	Northwestern (La.) State Arkansas	54 26	7 8	1994-97 2008-09
12	Domenik Hixon	WR	6-2	185	Akron	4	ő	2006-09
71	Russ Hochstein	ÖL	6-4	305	Nebraska	15	1Ŏ	2009
23	George Hoey	DB	5-10	174	Michigan	1	0	1975
87	John Hoffman	ĎΕ	6-7	260	Hawaii	2	. 1	1972
64	John Hohman Darius Holland	G DT	6-1	245	Wisconsin	24	N/A 14	1965-66
90 70	Montrae Holland	G	6-5 6-2	330 322	Colorado Florida State	18 16	16	2003-04 2007
99	Vonnie Holliday	ĎĹ	6-5	285	North Carolina	16	3	2009
73	Shawn Hollingsworth	T	6-5 6-2 6-3	260	Angelo State	5 27	0	1983
34	Gus Hollomon	DB	6-3	195	Houston	27	9	1968-69
90 73/74	Ron Holmes	DE DT	6-4 6-4	261 260	Washington	52 56	32 N/A	1989-92
74/78	Gordon (Gordy) Holz		0-4	262	Minnesota	50		
			6-3			47		1960-63 1984-88
50	Winford Hood Jerry Hopkins	G/T LB	6-3 6-2		Georgia Texas A&M	47 49	9	1984-88
50 2	Jerry Hopkins Mike Horan	G/T LB P	6-3 6-2 5-11	235 192	Texas A&M	47 49 86		1984-88 1963-66 1986-92
2 13	Jerry Hopkins Mike Horan Don Horn	G/T LB P QB	5-11	235 192 195	Texas A&M Long Beach State San Diego State	49 86 11	9 N/A 0 9	1984-88 1963-66 1986-92 1971-72
2 13 60	Jerry Hopkins Mike Horan Don Horn Paul Howard	G/T LB P QB G	5-11 6-2 6-3	235 192 195 260	Texas A&M Long Beach State San Diego State Brigham Young	49 86 11 187	9 N/A 0 9 147	1984-88 1963-66 1986-92 1971-72 1973-75, '77-86
2 13 60 3	Jerry Hopkins Mike Horan Don Horn Paul Howard Bobby Howfield	G/T LB P QB G K	5-11 6-2 6-3 5-9	235 192 195 260 180	Texas A&M Long Beach State San Diego State Brigham Young No college	49 86 11 187 40	9 N/A 0 9 147 0	1984-88 1963-66 1986-92 1971-72 1973-75, '77-86 1968-70
2 13 60 3 57	Jerry Hopkins Mike Horan Don Horn Paul Howard Bobby Howfield John Huard	G/T LB P QB G K LB	5-11 6-2 6-3 5-9 6-0	235 192 195 260 180 228	Texas A&M Long Beach State San Diego State Brigham Young No college Maine	49 86 11 187 40 42	9 N/A 0 9 147 0 *28	1984-88 1963-66 1986-92 1971-72 1973-75, '77-86 1968-70 1967-69
2 13 60 3 57 53 14/16	Jerry Hopkins Mike Horan Don Horn Paul Howard Bobby Howfield John Huard Robert Hudson John Hufnagel	G/T LB P QB G K LB LB QB	5-11 6-2 6-3 5-9 6-0 6-4 6-1	235 192 195 260 180 228 225 194	Texas A&M Long Beach State San Diego State Brigham Young No college Maine Clemson Penn State	49 86 11 187 40 42 16 9	9 N/A 0 9 147 0 *28 N/A 1	1984-88 1963-66 1986-92 1971-72 1973-75, '77-86 1968-70 1967-69 1960-61 1973-75
2 13 60 3 57 53 14/16 20	Jerry Hopkins Mike Horan Don Horn Paul Howard Bobby Howfield John Huard Robert Hudson John Hufnagel Delvin Hughley	G/T LB P QB G K LB LB CB	5-11 6-2 6-3 5-9 6-0 6-4 6-1 5-10	235 192 195 260 180 228 225 194 202	Texas A&M Long Beach State San Diego State Brigham Young No college Maine Clemson Penn State Jacksonville State	49 86 11 187 40 42 16 9	9 N/A 0 9 147 0 *28 N/A 1 0	1984-88 1963-66 1986-92 1971-72 1973-75, '77-86 1968-70 1967-69 1960-61 1973-75 2001
2 13 60 3 57 53 14/16 20 26	Jerry Hopkins Mike Horan Don Horn Paul Howard Bobby Howfield John Huard Robert Hudson John Hufnagel Delvin Hughley Bobby Humphrey	G/T LB P QB G K LB QB CB RB	5-11 6-2 6-3 5-9 6-0 6-4 6-1 5-10 6-1	235 192 195 260 180 228 225 194 202 201	Texas A&M Long Beach State San Diego State Brigham Young No college Maine Clemson Penn State Jacksonville State Alabama	49 86 11 187 40 42 16 9 0 35	9 N/A 0 9 147 0 *28 N/A 1 0 26	1984-88 1963-66 1986-92 1971-72 1973-75, '77-86 1966-70 1967-69 1960-61 1973-75 2001 1989-91
2 13 60 3 57 53 14/16 20 26 2	Jerry Hopkins Mike Horan Don Horn Paul Howard Bobby Howfield John Huard Robert Hudson John Hufnagel Delvin Hughley Bobby Humphrey Bob Humphreys	G/T LB P QB G K LB QB CB RB	5-11 6-2 6-3 5-9 6-0 6-4 6-1 5-10 6-1	235 192 195 260 180 228 225 194 202 201 240	Texas A&M Long Beach State San Diego State Brigham Young No college Maine Clemson Penn State Jacksonville State Alabama Wichita State	49 86 11 187 40 42 16 9 0 35	9 N/A 0 9 147 0 *28 N/A 1 0 26	1984-88 1963-66 1986-92 1971-72 1973-75, 77-86 1968-70 1967-69 1960-61 1973-75 2001 1989-91 1967-68
2 13 60 3 57 53 14/16 20 26 2 79	Jerry Hopkins Mike Horan Don Horn Paul Howard Bobby Howfield John Huard Robert Hudson John Hufnagel Delvin Hughley Bobby Humphrey Bob Humphreys Stefan Humphries	G/T LB P B G K LB B CB R K G	5-11 6-2 6-3 5-9 6-0 6-4 6-1 5-10 6-1 6-3	235 192 195 260 180 228 225 194 202 201 240 265	Texas A&M Long Beach State San Diego State Brigham Young No college Maine Clemson Penn State Jacksonville State Alabama Wichita State Michigan	49 86 11 187 40 42 16 9 0 35 10 8	9 N/A 0 9 147 0 *28 N/A 1 0 26 0 8	1984-88 1963-66 1986-92 1971-72 1973-75, 77-86 1968-70 1967-69 1960-61 1973-75 2001 1989-91 1967-68 1987-88
2 13 60 3 57 53 14/16 20 26 2	Jerry Hopkins Mike Horan Don Horn Paul Howard Bobby Howfield John Huard Robert Hudson John Hufnagel Delvin Hughley Bobby Humphrey Bob Humphreys	G/T LB P QB G K LB QB CB RB	5-11 6-2 6-3 5-9 6-0 6-4 6-1 5-10 6-1 6-2 5-11	235 192 195 260 180 228 225 194 201 240 265 242 178	Texas A&M Long Beach State San Diego State Brigham Young No college Maine Clemson Penn State Jacksonville State Alabama Wichita State	49 86 11 187 40 42 16 9 0 35	9 N/A 0 9 147 0 *28 N/A 1 0 26 0 8 29	1984-88 1963-66 1986-92 1971-72 1973-75, 77-86 1968-70 1967-69 1960-61 1973-75 2001 1989-91 1967-68
2 13 60 3 57 53 14/16 20 26 2 79 98 25 8	Jerry Hopkins Mike Horan Don Horn Paul Howard Bobby Howfield John Huard Robert Hudson John Hufnagel Delvin Hughley Bobby Humphrey Bob Humphreys Stefan Humphries Ricky Hunley Daniel Hunter Todd Husak	G/TBPBGKBBBBBKGBBBB CRKGBBBBKGBBBB	5-11 6-2 6-3 5-9 6-0 6-4 6-1 5-10 6-1 6-2 5-11	235 192 195 260 180 228 225 194 202 201 240 265 242 178 216	Texas A&M Long Beach State San Diego State Brigham Young No college Maine Clemson Penn State Jacksonville State Alabama Wichita State Michigan Arizona Henderson State Stanford	49 86 11 187 40 42 16 9 0 35 10 8 52 26 0	9 N/A 0 9 147 0 *28 N/A 1 0 26 0 8 29 0	1984-88 1963-66 1986-92 1971-72 1973-75, '77-86 1968-70 1967-69 1960-61 1973-75 2001 1989-91 1967-68 1987-88 1984-87 1985-88
2 13 60 3 57 53 14/16 20 26 2 79 98 25	Jerry Hopkins Mike Horan Don Horn Paul Howard Bobby Howfield John Huard Robert Hudson John Hufnagel Delvin Hughley Bobby Humphrey Bobby Humphrey Stefan Humphries Ricky Hunley Daniel Hunter	G/TBPBGKBBBBKGBB LLBBBBKGBB LLBBBBBKGBB	5-11 6-2 6-3 5-9 6-0 6-4 6-1 5-10 6-1 6-3 6-2	235 192 195 260 180 228 225 194 201 240 265 242 178	Texas A&M Long Beach State San Diego State Brigham Young No college Maine Clemson Penn State Jacksonville State Alabama Wichita State Michigan Arizona Henderson State	49 86 11 187 40 42 16 9 0 35 10 8 52 26	9 N/A 0 9 147 0 *28 N/A 1 0 26 0 8 29	1984-88 1963-66 1986-92 1971-72 1973-75, 77-86 1968-70 1967-69 1960-61 1973-75 2001 1989-91 1967-68 1987-88 1984-87
2 13 60 3 57 53 14/16 20 26 2 79 98 25 8	Jerry Hopkins Mike Horan Don Horn Paul Howard Bobby Howfield John Huard Robert Hudson John Hufnagel Delvin Hughley Bobby Humphrey Bob Humphreys Stefan Humphries Ricky Hunley Daniel Hunter Todd Husak	G/TBPBGKBBBBBKGBBBB CRKGBBBBKGBBBB	5-11 6-2 6-3 5-9 6-0 6-4 6-1 5-10 6-1 6-2 5-11	235 192 195 260 180 228 225 194 202 201 240 265 242 178 216	Texas A&M Long Beach State San Diego State Brigham Young No college Maine Clemson Penn State Jacksonville State Alabama Wichita State Michigan Arizona Henderson State Stanford	49 86 11 187 40 42 16 9 0 35 10 8 52 26 0	9 N/A 0 9 147 0 *28 N/A 1 0 26 0 8 29 0	1984-88 1963-66 1986-92 1971-72 1973-75, '77-86 1968-70 1967-69 1960-61 1973-75 2001 1989-91 1967-68 1987-88 1984-87 1985-88
2 13 60 3 57 53 14/16 20 26 2 79 98 25 8	Jerry Hopkins Mike Horan Don Horn Paul Howard Bobby Howfield John Huard Robert Hudson John Hufnagel Delvin Hughley Bobby Humphrey Bob Humphreys Stefan Humphries Ricky Hunley Daniel Hunter Todd Husak	G/TBPBGKBBBBBKGBBBB CRKGBBBBKGBBBB	5-11 6-2 6-3 5-9 6-0 6-4 6-1 5-10 6-1 6-2 5-11	235 192 195 260 180 228 225 194 202 201 240 265 242 178 216	Texas A&M Long Beach State San Diego State Brigham Young No college Maine Clemson Penn State Jacksonville State Alabama Wichita State Michigan Arizona Henderson State Stanford Pittsburgh	49 86 11 187 40 42 16 9 0 35 10 8 52 26 0	9 N/A 0 9 147 0 *28 N/A 1 0 26 0 0 0 11	1984-88 1963-66 1986-92 1971-72 1973-75, '77-86 1968-70 1967-69 1960-61 1973-75 2001 1989-91 1967-68 1987-88 1984-87 1985-86 2001 1976-81, '84-85
2 13 60 3 57 53 14/16 20 26 2 79 98 8 65/67	Jerry Hopkins Mike Horan Don Horn Paul Howard Bobby Howfield John Huard Robert Hudson John Hufnagel Delvin Hughley Bobby Humphrey Bob Humphreys Stefan Humphries Ricky Hunley Daniel Hunter Todd Husak Glenn Hyde	G/T LP QB G K LBB QBB K G LB CQG/T	5-11 6-2 6-39 6-4 6-1 6-1 6-3 6-2 5-11 6-3 6-3	235 192 195 260 180 228 225 194 202 201 240 265 242 178 216 253	Texas A&M Long Beach State San Diego State Brigham Young No college Maine Clemson Penn State Jacksonville State Alabama Wichita State Michigan Arizona Henderson State Stanford	49 86 11 187 40 42 16 9 0 35 10 8 52 26 0 99	9 N/A 0 9 147 0 *28 N/A 1 0 26 0 8 29 0 11	1984-88 1963-66 1986-92 1971-72 1973-75, '77-86 1968-70 1967-69 1960-61 1973-75 2001 1989-91 1967-68 1987-88 1984-87 1985-86 2001 1976-81, '84-85
2 13 60 3 57 53 14/16 20 26 2 79 98 25 8 65/67	Jerry Hopkins Mike Horan Don Horn Paul Howard Bobby Howfield John Huard Robert Hudson John Hufnagel Delvin Hughley Bobby Humphrey Bob Humphreys Stefan Humphries Ricky Hunley Daniel Hunter Todd Husak Glenn Hyde	G/T LP QB G K BB BB CBB K G BB BG/T DE	5-11 6-2 6-3 5-0 6-4 6-1 5-10 6-3 6-3 6-3 6-6	235 192 195 260 180 228 225 194 202 201 240 265 242 178 216 253	Texas A&M Long Beach State San Diego State Brigham Young No college Maine Clemson Penn State Jacksonville State Alabama Wichita State Michigan Arizona Henderson State Stanford Pittsburgh	49 86 11 187 40 42 16 9 0 35 10 8 52 26 0 99	9 N/A 0 9 147 0 *28 N/A 1 0 26 0 0 0 11	1984-88 1963-66 1986-92 1971-72 1973-75, '77-86 1968-70 1967-69 1960-61 1973-75 2001 1989-91 1967-68 1987-88 1984-87 1985-86 2001 1976-81, '84-85
2 13 37 57 53 14/16 20 26 62 79 98 25 55 8 65/67	Jerry Hopkins Mike Horan Don Horn Paul Howard Bobby Howfield John Huard Robert Hudson John Hufnagel Delvin Hughley Bobby Humphrey Bob Humphreys Stefan Humphries Ricky Hunley Daniel Hunter Todd Husak Glenn Hyde	G/T LP QB G K LBB QBB K G LB CQB/T DDT	5-11 6-23 6-9 6-4 6-1 5-10 6-3 6-3 6-3 6-3 6-2	235 192 195 260 180 228 225 194 202 201 240 265 242 216 253 255 256	Texas A&M Long Beach State San Diego State Brigham Young No college Maine Clemson Penn State Jacksonville State Alabama Wichita State Michigan Arizona Henderson State Stanford Pittsburgh	49 86 11 187 40 42 16 9 0 35 10 8 52 26 0 99	9 N/A 0 9 147 0 *28 N/A 1 0 26 0 8 29 0 0 11	1984-88 1963-66 1986-92 1971-72 1973-75, '77-86 1968-70 1967-99 1960-61 1973-75 2001 1989-91 1967-88 1984-87 1985-86 2001 1976-81, '84-85
2 13 60 37 57 53 14/16 20 26 27 98 25 8 65/67	Jerry Hopkins Mike Horan Don Horn Paul Howard Bobby Howfield John Huard Robert Hudson John Hufnagel Delvin Hughley Bobby Humphrey Bob Humphrey Bob Humphrey Bob Humphrey Bot Hunler Todd Husak Glenn Hyde Martin Imhof Jerry Inman	G/T LP QB G K BB BB CBB CBB CBB CBB CBB CBB CBB CBB	5-11 6-23 6-9 6-4 6-1 6-1 6-2 5-13 6-2 6-2 6-2	235 192 195 260 180 228 225 194 202 201 240 265 242 178 253	Texas A&M Long Beach State San Diego State Brigham Young No college Maine Clemson Penn State Jacksonville State Alabama Wichita State Michigan Arizona Henderson State Stanford Pittsburgh San Diego State Oregon	49 86 11 187 40 42 16 9 0 35 10 8 52 26 0 99	9 N/A 0 9 147 *28 N/A 1 0 26 0 0 0 11 *19	1984-88 1963-66 1986-92 1971-72 1973-75, '77-86 1968-70 1967-69 1960-61 1973-75 2001 1989-91 1967-68 1987-88 1984-87 1985-86 1987-88 1984-87 1985-86 1976-81, '84-85
2 13 60 3 57 53 14/16 20 26 2 79 98 8 65/67	Jerry Hopkins Mike Horan Don Horn Paul Howard Bobby Howfield John Huard Robert Hudson John Hufnagel Delvin Hughley Bobby Humphrey Bobby Humphrey Stefan Humphries Ricky Hunley Daniel Hunter Todd Husak Glenn Hyde Martin Imhof Jerry Inman Bernard Jackson Chad Jackson Darrell Jackson	G/T LP QB G K BB BB CBB K G BB BCB QG/T DDT DBR WR	5-11 6-23 5-9 6-4 5-10 6-32 6-3 6-2 6-2 6-1 6-1 6-1 6-1	235 195 260 180 228 225 194 202 240 265 242 178 216 253 255 255 256	Texas A&M Long Beach State San Diego State Brigham Young No college Maine Clemson Penn State Jacksonville State Alabama Wichita State Michigan Arizona Henderson State Stanford Pittsburgh San Diego State Oregon Washington State Florida Florida	49 86 11 187 40 42 16 9 0 35 10 8 52 26 0 99	9 N/A 0 9 147 0 26 0 0 11 0 11 0 0 11 0 0 1 1 1 0 0 1 1 1 0 0 1 1 1 0 1	1984-88 1963-66 1986-92 1971-72 1973-75, '77-86 1967-69 1960-61 1973-75 2001 1989-91 1967-68 1987-88 1984-87 1985-86 2001 1976-81, '84-85
2 13 37 57 53 14/16 20 26 27 98 25 8 65/67 73 62 29 16 8	Jerry Hopkins Mike Horan Don Horn Paul Howard Bobby Howfield John Huard Robert Hudson John Hufnagel Delvin Hughley Bobby Humphrey Bobby Humphrey Stefan Humphres Ricky Hunley Daniel Hunter Todd Husak Glenn Hyde Martin Imhof Jerry Inman Bernard Jackson Chad Jackson Darriell Jackson Jarious Jackson	G/T LP QG K BB BB CBB CBB/T DB WRR WB	5-11 6-23-90-4-10 6-11-32-11-33 6-2 6-11-5-6	235 195 260 180 228 225 194 202 240 265 242 178 216 253 255 255 256	Texas A&M Long Beach State San Diego State Brigham Young No college Maine Clemson Penn State Jacksonville State Alabama Wichita State Michigan Arizona Henderson State Stanford Pittsburgh San Diego State Oregon Washington State Florida Florida Florida Notre Dame	49 86 11 187 40 42 16 9 0 35 10 8 52 26 0 99	9 N/A 0 9 147 7 0 147 10 14 14 14 14 14 14 14 14 14 14 14 14 14	1984-88 1963-66 1986-92 1971-72 1973-75, '77-86 1968-70 1967-68 1960-61 1973-75, '2001 1989-91 1967-68 1987-88 1984-87 1985-88 1984-87 1985-88 1984-87 1985-88 1984-87 1985-88 2001 1976-81, '84-85
2 13 60 37 57 53 14/16 20 26 27 98 25 8 65/67 73 62	Jerry Hopkins Mike Horan Don Horn Paul Howard Bobby Howfield John Huard Robert Hudson John Hufnagel Delvin Hughley Bobby Humphrey Bob Humphreys Stefan Humphries Ricky Hunley Daniel Hunter Todd Husak Glenn Hyde Martin Imhof Jerry Inman Bernard Jackson Chad Jackson Darrell Jackson Jarious Jackson Larron Jackson	G/T LP QG K BB BB CBB CBB/T DB WRR WB	5-11 6-23-90-4-10 6-11-32-11-33 6-2 6-11-5-6	235 192 260 180 228 228 225 194 202 2201 240 265 2178 215 225 210 225 21178 215 215 226 228 228 227 228 228 229 242 242 242 242 253 263 273 273 274 275 275 275 275 275 275 275 275 275 275	Texas A&M Long Beach State San Diego State Brigham Young No college Maine Clemson Penn State Jacksonville State Alabama Wichita State Michigan Arizona Henderson State Stanford Pittsburgh San Diego State Oregon Washington State Florida Florida Notre Dame Missouri	49 86 11 11 187 40 42 116 9 9 35 10 8 85 226 0 99	9 N/A 0 9 9 1477 0 0 *28 N/A 1 0 0 26 0 0 11 0 11 0 0 2 1 1 46	1984-88 1963-66 1986-92 1971-72 1973-75, '77-86 1968-70 1967-69 1960-61 1973-75 2001 1989-91 1967-68 1987-88 1984-87 1985-86 1987-81 1984-87 1985-86 1976-81, '84-85
2 13 37 57 53 14/16 20 26 27 98 25 8 65/67 73 62 29 16 8	Jerry Hopkins Mike Horan Don Horn Paul Howard Bobby Howfield John Huard Robert Hudson John Hufnagel Delvin Hughley Bobby Humphrey Bobby Humphrey Stefan Humphries Ricky Hunley Daniel Hunter Todd Husak Glenn Hyde Martin Imhof Jerry Inman Bernard Jackson Chad Jackson Darriel Jackson Jarious Jackson Larry Jackson Larry Jackson Larry Jackson Larry Jackson	G/T LP QB G K BB BB CBB K G BB BCB QG/T DDT DBR WR	5-11 6-23 5-9 6-4 5-10 6-32 6-3 6-2 6-2 6-1 6-1 6-1 6-1	235 195 260 180 228 225 194 202 240 265 242 178 216 253 255 255 256	Texas A&M Long Beach State San Diego State Brigham Young No college Maine Clemson Penn State Jacksonville State Alabama Wichita State Michigan Arizona Henderson State Stanford Pittsburgh San Diego State Oregon Washington State Florida Florida Florida Notre Dame	49 86 11 187 40 42 16 9 0 35 10 8 52 26 0 99	9 N/A 0 9 147 7 0 147 10 14 14 14 14 14 14 14 14 14 14 14 14 14	1984-88 1963-66 1986-92 1971-72 1973-75, '77-86 1968-70 1967-99 1960-61 1973-75, '2001 1989-91 1967-88 1984-87 1985-86 2001 1976-81, '84-85
2 13 3 57 53 14/16 20 26 2 79 98 8 65/67 73 62 29 16 82 17 78 88 78 80 14/89/81	Jerry Hopkins Mike Horan Don Horn Paul Howard Bobby Howfield John Huard Robert Hudson John Hufnagel Delvin Hughley Bobby Humphrey Bob Humphrey Stefan Humphries Ricky Hunley Daniel Hunter Todd Husak Glenn Hyde Martin Imhof Jerry Inman Bernard Jackson Chad Jackson Darrell Jackson Larron Jackson Larron Jackson Larron Jackson Larron Jackson Mark Jackson Mark Jackson Mark Jackson Mark Jackson Mark Jackson Mark Jackson Mark Jackson Mark Jackson Mark Jackson Mark Jackson Mark Jackson Mark Jackson Mark Jackson	G/T LP QG K BBBBBK G BBBK DDT DWWR QG DER EDT DWRR B G DWR B DWR	5-12 5-12 6-12 6-12 6-12 6-12 6-12 6-12 6-12 6-12 6-12 6-12 6-12 6-12 6-13	235 1922 260 180 225 228 229 201 202 201 240 265 216 2178 2178 2178 2170 228 225 253 255 256	Texas A&M Long Beach State San Diego State Brigham Young No college Maine Clemson Penn State Jacksonville State Alabama Wichita State Michigan Arizona Henderson State Stanford Pittsburgh San Diego State Oregon Washington State Florida Florida Florida Notre Dame Missouri Texas A&M Purdue Menlo College	49 86 11 187 40 42 16 9 0 35 10 8 8 52 22 6 6 0 99 1 82	9 N/A 0 9 9 147 0 *28 N/A 1 0 0 2 0 0 0 11 43 0 0 2 1 4 6 0 6 8 4	1984-88 1963-66 1986-92 1971-72 1973-75, '77-86 1968-70 1967-68 1997-88 1987-88 1987-88 1987-88 1987-80 1976-81, '84-85
2 13 37 57 14/16 20 26 29 98 25 8 65/67 73 62 29 16 82 17 68 78 80	Jerry Hopkins Mike Horan Don Horn Paul Howard Bobby Howfield John Huard Robert Hudson John Hufnagel Delvin Hughley Bobby Humphrey Bob Humphrey Bob Humphrey Bob Humphrey Bob Humphrey Bob Humphrey Bob Humphrey Bob Humphrey Bob Humphrey Bob Humphrey Bob Humphrey Bob Humphrey Bob Humphrey Bob Humphrey Borling Bob Humphrey Borling Bob Humphrey Borling Bob Humphrey Borling Bob Humphrey Borling Bob Humphrey Borling Bob Humphrey Borling Bob Humphrey B	G/T LP QG K BBBBBK G LBBCQG/T DET DWRRB G DWR	5-12390410 5-6-1-1-1321133 6-1-1-1-13339 6-1-1-1-1-1-1-1-1-1-1-1-1-1-1-1-1-1-1-1	235 192 195 260 180 180 228 228 229 240 240 265 242 241 255 215 215 215 210 28 27 27 28 27 28 27 28 27 28 29 20 20 20 20 20 20 20 20 20 20 20 20 20	Texas A&M Long Beach State San Diego State Brigham Young No college Maine Clemson Penn State Jacksonville State Alabama Wichita State Michigan Arizona Henderson State Stanford Pittsburgh San Diego State Oregon Washington State Florida Florida Florida Florida Notre Dame Missouri Texas A&M Purdue	49 86 11 187 40 42 16 9 0 35 52 26 6 0 99 1 8 2 2 4 4 4 4 4 4 4 1 4 1 4 1 4 1 4 1 4 1	9 N/A 0 9 9 147 0 *28 N/A 1 0 0 266 0 0 11 46 0 0 8 0 0 0 1 1 46 0 0 68	1984-88 1963-66 1986-92 1971-72 1973-75, '77-86 1968-70 1967-68 1967-68 1989-91 1967-68 1987-88 1984-87 1985-88 1984-87 1985-88 1986-73

		DEIV	LK	7	BRONCOS			
No. 577 550 833 199 200 726 433 81/822 330 851 32 866 2251 666 2251 667 235 433 860 332 31 757 731 32 54/855 833 996	Name Tom Jackson Frank Jackunas Ray Jacobs Ray Jacobs Ray Jacobs Taylor Jacobs Tory James Charlie Janerette Tom Janik Pete Jaquess Patrick Jeffers Billy Jenkins Jim Jensen William Jessup Eugene Jeter William (Billy) Joe Barry Johnson Butch Johnson Charley Johnson Charley Johnson Charley Johnson Earl Johnson Earl Johnson Jerry Johnson Jerry Johnson Jerry Johnson Jerry Johnson Jerry Johnson Jerry Johnson Jerry Johnson Jerry Johnson Jerry Johnson Kyle Johnson Tim Joiner† Calvin Jones Daryil Jones Daryil Jones Ernest Jones Henry Jones Henry Jones Hernan-Daze Jones James Jones Jim Jones K.C. Jones Leonard Jones Rulon Jones Rulon Jones Rulon Jones Rulon Jones Lonard Jones Larry Jordan Donald G. Joyce Seth Joyce Jim Juriga	POS. LB C B D T R B D B R S R E LB B R R R B C B D T R B B B C B D T R B B B B C B D T R B B B B C B D T R B B B B C B D T R B B B C B D T R B B B C B D T R B D T R B D T	Hat. 11 5-6-2-23 1-1-3-3-3-1-3-2-2-1-1-3-3-3-1-3-3-3-1-3-3-3-3	Wgt. 220 2254 285 2195 2650 185 235 235 235 235 235 277 275 185 288 290 242 253 250 295 285 295 285 295 285 285 295 285 285 285 285 285 285 285 285 285 28	College Louisville Detroit Mercy North Carolina Howard Payne Florida Louisiana State Penn State Texas A&I Eastern New Mexico Virginia Howard Iowa Southern California Arkansas AM&N Villanova Maryland Cal-Riverside New Mexico State Texas Oklahoma South Carolina Florida Illinois State Florida State Syracuse Arkansas Florida State Arizona Louisiana State Washington Oklahoma Georgia Texas Oregon Grambling Indiana Northern Iowa Wisconsin Miami (Fla.) Texas State Maryland Voungstown State Illanois State Maryland Voungstown State Maryland Voungstown State Illanois Jess State Maryland Voungstown State Illanois Jess State Maryland Voungstown State Illanois Jess State Maryland Voungstown State Illanois Jess El Paso Illinois	GP 1910 3146 48823364 422419 3084516613388 455113882 163166199 1066699 1066699 1066632	0 0 0 0 0 0 0 0 0 0 0 0 0 0 0 0 0 0 0	Years 1973-86 1963-66 1963-66 2007 1996-99 1964-65 1963-64 1967-70 1996-97 2000-01 1977-80 1965-67 1963-64 1991 1984-85 1972-75 1992-93 1996-99 1987 2004 1991-93 1985-93, '95 1987 1973-76 1987 1987 1987 1987 1987 1996-98 1996-98 1996-98 1996-98 1997-2000 1987 1987 1997-2000 1987 1997-2000 1987 1997-2000 1987 1997-2000 1987 1997-2000 1987 1997-2000 1987 1997-2000 1987 1997-2000 1962 1998
55 59 72 13 12 82 88 61 32 86/87 28 85 68 81 32 33 80/82 87 97 16 99 45 73 53 71	John Kacherski Larry Kaminski Bob Kampa Danny Kanell Ken Karcher Rich Karlis Keith Kartz Kevin Kasper Clarence Kay Bill Keating Mike Kellog Pat Kelly Kenoy Kennedy Eddie Kennison Crawford Ker Brett Kern Jon Keyworth Jim Kiick Tony Kimbrough Todd Kinchen Donald W. King Vince Kinney David Kircus Bruce Klostermann Jeff Knapple Shawn Knight Micah Knorr Mike Knox† Robert E. Konovsky Niko Koutouvides Greg Kragen	LB C D QBB K C/TREDTBTE S W G P RBBR W R E W K LBB D T K B E LB T	6-6-4-3-3-0-4-0-2-2-0-6-6-6-6-6-6-6-6-6-6-6-6-6-6-6-6	240 245 245 252 218 205 218 237 242 232 215 288 205 214 192 230 219 192 230 290 290 290 240 248 248 248 252 248 252 248 252 248 252 248 252 248 252 248 252 248 252 248 252 248 252 248 252 248 252 248 252 248 252 248 252 248 252 252 252 252 252 252 252 252 252 25	Ohio State Purdue California Florida State Tulane Cincinnati California lowa Georgia Michigan Santa Clara Syracuse Arkansas Louisiana State Florida Toledo Colorado Wyoming Jackson State Louisiana State Kentucky Maryland Grand Valley State South Dakota State Northern Colorado Brigham Young Utah State Nebraska Wisconsin Purdue Utah State	76 96 4 101 100 144 135 20 10 32 73 8 12 225 17 7 7 14 23 16 37 21 21 21 21 21 21 21 21 21 21 21 21 21	0 4 1 2 3 0 8 9 4 4 126 N/A N/A 1 5 9 6 6 0 0 0 N/A 0 0 0 5 0 0 0 N/A 0 0 116	1992 1966-73 1974 2003-04 1987-88 1982-88 1987-94 2001-02 1984-92 1966-67 1966-67 1988-89 2000-04 1991 2008-09 1974-80 1996 1996 1996 1996 1986-89 1988-89 2002-04 1987 1987 1987 1987 1987 1987 1987 1987

BRONCOS ALL-TIME ROSTER, CONT. **No.** 86 12 Name College Washington Pos. WR Jim Krieg 6 31 Gary Kroner 6-1 200 Wisconsin N/A 1965-67 6-5 6-0 265 192 52 8 Ray Kubala Texas A&M 41 N/A 1964-67 QB C **G** DB Garv Kubiak Texas A&M 119 1983-91 52 **73** 22 225 **303** 185 Frank W. Kuchta 6-2 Notre Dame 12 N/Ă 1960 **6-4** 5-11 **42** 34 2006-09 North Dakota **48** 35 **Chris Kuper** Aaron Kyle Wyoming 1980-82 40 FB 6-2 225 South Carolina 1968 Ron Lamb 6-5 6-2 1968-69 51/76 Gordon Lambert 245 Tennessee-Martin LB LB 14 7 225 N/A 50 Pat Lamberti Jr. Richmond 1961 33 76 Gene Lang RB DE CB T DE 5-10 196 264 Louisiana State 55 16 10 1984-87 Kenard Lang 6-3 Miami (Fla.) 16 2006 21 5-11 185 Washington Florida State 54 177 1990-93 Le-Lo Lang 67/76 6-3 281 165 1981-92. '94 Ken Lanier Dan LaRose 6-5 250 11 N/A 1966 80 Missouri 1960-61 Carl James Larpenter 6-4 **6-2** 235 **243** 28 **23** N/A 77 Texas ILB/FB Spencer Larsen Arizona 2008-09 87 45 Bill Larson 6-4 6-3 225 235 Colorado State 25 25 23 9 0 1980 TE LB Bill Laskey Michigan 21 1973-74 73 75 72 26 6-5 6-5 6-3 5-11 270 255 259 200 DE DT CB TE/LS QB C/G DE WR LB S T St. Augustine N/A 1962-64 Isaac T. Lassiter Kit Lathrop Arizona State 0 1979 80 1978-83 Don Latimer Miami (Fla.) 8 2 0 *2 Ty Law Mike Leach Michigan 2009 6-2 6-1 William & Mary 104 48/83 240 2002-08 10 Jim LeClair 200 C.W. Post 1967-68 235 189 6-3 6-1 N/Ā 53 15 Roger LeClerc Trinity (Conn.) 1967 Jacky Lee 18 N/A 1964-65 Cincinnati 6-2 6-4 6-3 6-2 6-0 265 240 13 28 64 68 81 Larry Lee UCLA 5 N/A 40 1987-88 Max Leetzow Idaho 1965-66 200 218 190 85 54 28 78 26 Ashley Lelie Hawaii 2002-05 0 *7 133 N/A Mike Lemon Kansas 1975 26 150 23 12 5 Jack Lentz Holy Cross 1967-68 6-4 6-2 290 228 Matt Lepsis Colorado 1997-2007 Darrell Lester McNeese State 1965-66 FB DE LB RB DB 6-6 6-1 5-10 6-0 290 241 94 54 Leon Lett Emporia State 0 2001 ŏ D.D. Lewis Texas 214 185 32 Washington 1991-92 20/41 5 Greg Lewis 24 Hal Lewis Arizona State 1968 6-2 6-2 6-3 6-0 188 211 48 Herman Lewis E QB C S HB Virginia Union 0 0 1968 Jeff Lewis Northern Arizona 0 1996-98 295 199 67 22 Kory Lichtensteiger Bowling Green State 16 58 0 2008 Tony Lilly Florida` 15 0 1984-87 196 185 200 33 2 14 Hub Lindsey 5-11 Wyoming 1968 6-1 6-3 ŏ 2000 6 Steve Lindsey Mississippi K QB *93 **1** Pete Liske Penn State 18 1969-70 44 Floyd Little HB 5-10 196 **194** Syracuse 117 1967-75 84 **Brandon Lloyd** WR 6-0 Illinois 2009 6-3 6-3 Wisconsin-Whitewater 74 89 Bill Lobenstein† 261 230 0 1987 DL TE DT WR RB S LB LB Kerry Locklin† New Mexico State Õ 1987 6-3 6-4 5-10 97 89 31 37 275 219 UCLA Colorado 92 19 0 Mike Lodish 1995-2000 Dave Logan 1984 203 200 42 0 1997-99 Derek Loville Oregon 5-11 Penn State 11 3 11 Calvin Lowry 2008 230 190 58/59 Tim Lucas 6-3 6-0 California 75 7 1987-93 21 Tommy Luke Mississippi 1968 WR HB S RB G 10 Triandos Luke 5-10 189 Alabama 10 0 2004 22 Fran Lynch 6-1 205 Hofstra *14 1967-76 99 60 61 73 87 220 230 230 195 47 37 61 6-2 6-3 6-2 59 0 62 23 John Lynch Stanford 2004-07 Anthony Lynn Texas Tech 1993. '97-99 1971-76 Tom Lyons Georgia TE/RB 41 Rob Lytle 5-11 Michigan 1977-83 52 Dan MacDonald† 230 Idaho State 1987 Tommy Maddox QB 205 UCLA 29 1992-93 5-11 6-5 215 290 82 78 Adrian Madise WR Texas Christian 11 0 2003-04 Don Maggs G/T Tulane 16 3 1993-94 6-2 6-0 259 219 98 33 83 Josh Mallard 2007 1960 DL LB Georgia 0 8 14 Ernest G. (Pete) Mangum N/A Mississippi 25 107 WR DE 190 247 5-11 Ohio State 1981-82 Wade Manning 0 34 14 61 10 47 N/A 66/69 1977-84 Brison Manor Arkansas 33 50 86 Marguand Manuel 6-0 213 Florida 16 2008 Bobby Maples 6-3 5-11 250 175 98 32 61 5 1972-78 Baylor WR Arthur Marshall Georgia 1992-93 WR HB 6-4 6-0 230 180 Central Florida 15 43 Brandon Marshall 2006-09 Charles E. Marshall Oregon State 1962 29 47 Warren Marshall RB S 6-0 James Madison 218 1987

6-0

Paul Martha

187

614

Pittsburgh

13 12

				4				
No.	Name	Pos.	Hgt.	Wgt.	College	GP	GS	Years
17	Glenn Martinez	WR	6-1	183			1	2007-08
83/85	Rick Massie	WR	6-1	190	Kentucky	13	4	1987-88
81	Billy Masters	TE	6-5	240 245	Louisiana State	96	29	1970-74
73 55	Pat Matson Archie Matsos	G LB	6-1 6-0	217	Michigan State	20 9	N/A N/A	1966-67 1966
76/77	Jack Mattox	Ť	6-4	240	Fresno State	8	N/A	1961-62
55	Marv Matuszak	LB	6-3	232	Tulsa	14	N/A	1964
_8	Matt Mauck	QB	6-1	213	Louisiana State	.0	.0	2004
74	Andy Maurer	T	6-3	265	Oregon	13	13	1977
14 56	Dean May† Ray May	QB LB	6-5 6-1	220 230	Southern California	33	0 30	1987 1973-75
31			6-1	198	Saginaw Valley State Kentucky Louisiana State Oregon Michigan State Fresno State Tulsa Louisiana State Oregon Louisville Southern California Texas Tech Oklahoma State	13	0	2009
98	Ryan McBean	DL	6-5	297	Oklahoma State Stanford Boston College Massachusetts Kentucky	14	14	2009
87	Ed McCaffrey	WR	6-5	215	Stanford	120	104	1995-2003
40	Brendan McCarthy	LR.	6-3	220	Massachusetta	8	5	1968-69
10/11 20	John McCormick Marlon McCree	иb S	6-1 5-11	208 204	Kentucky	აი გ	N/A 7	1963-66, '68 2008
96	Jake McCullough	ĎĔ	6-5	270	Clemson	16	Ó	1989-90
67	Robert V. McCullough	G	6-2	245	Colorado	56	N/A	1962-65
33 54	Lawrence McCutcheon	KB	6-1	205 235	Colorado State	6	0 N/A	1980
82	Ed (Wahoo) McDaniel Orlando McDaniel	S DL WR FB OB S DE G RB LB G/T	6-1 6-0	180	Louisiana State	42	0	1961-63 1982
68	Reggie McElroy Lewis P. (Bud) McFadin John McGeever	G/T	6-6	290	West Texas State	23	ŏ	1995-96
64	Lewis P. (Bud) McFadin	DT	6-3	260	Texas	56	N/A	1960-63
47	John McGeever	WR	6-1	195	Auburn	55	N/A	1962-65
85 91	Phil McGeoghan	NV K DT	6-2 6-4	224 334	Clameon	32	0 31	2001 2001-02
89	Keli McGregor	ŤĖ	6-6	250	Colorado State	2	Ö	1985
83	Travis McGriff	WR	5-8	185	Florida	34	Ö	1999-2001
16	Phil McGeogran Chester McGlockton Keli McGregor Travis McGriff Monte McGuire† Alvin McKinley Kenny McKinley Bill McKoy Tim McKyer Ron McI eant	QB	6-4	202	Texas Tech	.2	0	1987
99 11	Alvin McKinley	WD.	6-3 6-0	294 183	Mississippi State	15	10 0	2007 2009
58	Rill McKov	Wn I B	6-3	235	Purdue	30	9	1970-72
26	Tim McKyer	СВ	6-0	178	Texas-Arlington	16	ĭ	1997
68	Ron McLean†	DL	6-3	270	Cal State Fullerton	.3	0	1987
45	James R. McMillin	DB	6-0	190 190	Colorado State	47	N/A	1960-62, '64-65
41 47	Rvan McNeil	CB	6-0 6-2	210	Miami (Fla)	4	N/A 0	1960-61 2003
75	Tim McKyer Ron McLean† James R. McMillin Robert McNamara Ryan McNeil Adam Meadows Karl Mecklenburg Bob Meeks Jon Melander Richard Mercier Mark Merrill Bobby Micho Willie Middlebrooks Glyn Milburn Hugh Millen Anthony Miller	Ť	6-5 6-3 6-2	290	Massachusetts Kentucky Clemson Colorado Colorado State Oklahoma Louisiana State West Texas State Texas Auburn Maine Clemson Colorado State Florida Texas Tech Mississippi State South Carolina Purdue Texas-Arlington Cal State Fullerton Colorado State Minnesota Minnesota Minnesota Minnesota Minnesota Auburn Minnesota Auburn Minnesota Auburn Minnesota Auburn Minnesota Texas Minnesota Stanford Washington Tennessee Southern California Oregon Nebraska No college San Diego State Baylor Utah	3	š	2006
77/97	Karl Mecklenburg	LB/DE	6-3	240	Minnesota	180	141	1983-94
61	Bob Meeks	C	6-2	279	Auburn	8	0	1992-94
64 63	Richard Mercier	G	6-7 6-3	280 299	Miami (Fla)	29 0	22 0	1993-94 2000
59	Mark Merrill	LB	6-4	237	Minnesota	17	ŏ	1981-82
46/87	Bobby Micho	RB/TE	6-3	236	Texas	20	3	1986-87
23	Willie Middlebrooks	CB	6-1	200	Minnesota	51	2	2001-04
22 17	Glyn Millon	UB KR	5-8 6-5	177 216	Stantord Washington	48 9	6 2	1993-95 1994-95
83	Anthony Miller	WR	5-11	190	Tennessee	46	45	1994-96
82	Billy Miller	WR	6-3	230	Southern California	22	0	1999-2000
12	Chris Miller	QB	6-2	204	Oregon	.3	3	1999
52 21	Jeff Mills Eugene Mingo	LB HB/K	6-3 6-2	244 216	Nebraska No college	41 50	N/A	1990-93 1960-64
71			6-4	280	San Diego State	125	123	1974-82
20	Tommy Earl Minter	HB	5-10	178	Baylor	7	N/A	1962
67	Dean Miraldi	Ţ	6-5	266	Utah	10		1985
75 49	Alvin Mitchell	SWR	6-4 6-3	250 195	Moran State	34 2	*12 0	1967-69 1970
27	Charlie Mitchell	HB	5-11	185	Washington	56	N/A	1963-67
41	Claudie Minor Tommy Earl Minter Dean Miraldi Rex Mirich Alvin Mitchell Charlie Mitchell Leroy Mitchell John Mobley	CB	6-1	190	Texas Southern	40	40	1971-73
51	Leroy Mitchell John Mobley Orson Mobley Alton Montgomery Marv Montgomery Randy Montgomery Scottle Montgomery Mike Montler Alex Moore Bob Moore	LB	6-1	236	Baylor Utah Northern Arizona Morgan State Washington Texas Southern Kutztown Salem College (W.V.) Houston Southern California Weber State Duke	105	102	1996-2003
89 22	Orson Wooley	IE S/CB	6-5 6-0	256 200	Salem College (W.V.)	62	33 5	1986-90 1990-92
78	Mary Montgomery	3/0B T	6-6	255	Southern California	57	25	1971-76
21	Randy Montgomery	ĊB	5-11	182	Weber State	26	10	1971-73
81/83	Scottle Montgomery	WR	6-1	195		. 4	.0	2000-02
52	Mike Montler	C	6-5	254	Colorado	14	14	1977
48 87	Bob Moore	TF	6-0 6-3 5-10	195 220	Norfolk State Stanford	3 8	0 2	1968 1978
23	Jason Moore	0	5-10	191	San Diego State	6	ō	1999
78	Leroy Moore	DE	6-2 6-2	240	San Diego State Fort Valley State	26	N/A	1964-65
69 76	Mookie Moore	G	6-2	318	Troy State	0	0	2001-02
76 12	Randy Moore Shawn Moore	DT QB	6-2 6-2	241 213	Arizona State Virginia	8 3	0	1976 1991-93
86	Emery Moorehead	WR/RB	6-2	213 218	Colorado	16	ŏ	1980
27	Knowshon Moreno	RB	5-11	210	Georgia	16	9	2009
11	Quincy Morgan Craig Morton	WR	6-1	215 214	Kansas State	7	0	2006 1977-82
7 25	Graig Morton Haven Moses	QB WR	6-4 6-2	214 208	California San Diego State	72 140	64 127	1977-82 1972-81
85	John Mosier	TE	6-3	220	Kansas	11	121	1971
94	Jarvis Moss	OLB/DE	6-7	257	Florida	25	1	2007-09
86	Bobby Moten	TE	6-4	212	Bishop College	3	16	1968
51 57	Marc Munford Mark Murray	LB LB	6-2 6-2	231 240	Nebraska Florida	48 6	16 0	1987-90 1991
31	wark warray	LD	0 2	270	Horiuu	U	U	1001

615



No. 72 14 85/71 62 96 29 39 54	Name Pat Murray Bill Musgrave Chad Mustard Chris Myers Michael Myers Wilbur Myers Jesse Myles Chip Myrtle	Pos. G QB TE/T C/G DT S RB LB	Hgt. 6-3 6-3 6-6 6-4 6-2 5-11 5-10 6-2	Wgt. 310 215 277 300 300 195 210 225	College Truman State Oregon North Dakota Miami (Fla.) Alabama Delta State Louisiana State Maryland	GP 0 9 32 41 32 16 22 81	GS 0 1 6 16 31 0 *40	Years 2008 1995-96 2006-08 2005-07 2005-06 1983 1983-84 1967-72
58 66 29 82 84 66 62 80 76 51 43 68 38 31 1/4	Rob Nairne Tom Nalen Damien Nash Marcus Nash Ricky Nattiel Joe Nedney Dan Neil Ron Nery Tom Neville Lee (Mike) Nichols John Nocera Tom Nomina Ben Norman Chris Norman Philip H. Nugent	LB C RB WR K G E T C LB T RB P HB	6-4 6-3 5-10 5-9 6-4 6-2 6-4 6-3 6-1 6-2 6-2	223 286 220 195 180 215 285 247 260 225 220 260 212 198 195	Oregon State Boston College Missouri Tennessee Florida San Jose State Texas Wisconsin Mississippi State Arkansas A&M Iowa Miami (Ohio) Colorado State South Carolina Tulane	55 194 3 10 70 3 108 4 16 28 9 37 3 38 12	21 188 0 1 17 0 104 N/A 15 N/A N/A N/A N/A N/A	1977-80 1994-2008 2006 1998-99 1987-92 2000 1997-2004 1963-1978 1960-61 1963 1963-65 1980 1984-86
27 88 42 58 70 76 0 66 24 8 91	Tom Oberg Riley Odoms Muhammad Oliver Phil Olsen Seth Olsen Harold Olson John Olszewski Jim O'Malley Deltha O'Neal Kyle Orton Willie Oshodin	S TE DB C G T FB LB CB QB DE	6-0 6-4 5-11 6-5 6-5 6-2 5-11 6-1 5-10 6-4 6-4	185 230 179 265 308 255 200 229 196 225 265	Portland State Houston Oregon Utan State Iowa Clemson California Notre Dame California Purdue Villanova	16 153 3 27 3 28 12 40 61 16 30	13 134 0 5 0 N/A N/A 5 36 15	1968-69 1972-83 1992 1975-76 2009 1963-64 1962 1973-75 2000-03 2009 1993-95
95 23 566 600 11 74 24 22 66 47 12 28 88 64 11 12 12 33/35 605 95 33 37 90/97 90/97 90/97 95 28 88 82 38 84 44 38 44 44 38 46 47 47 48 48 48 48 48 48 48 48 48 48 48 48 48	Anton Palepoi Chris Pane Don Parish Ernie Park Charlie Parker Daren Parker Scott Parrish Rick Parros Al Pastrana Tito Paul Sam Paulescu Lonie Paxton Karl Paymah Russell Payne† Erik Pears Jack Peavey† Craig Penrose James W. Perkins Lonnie Perrin Gerald Perry Michael Dean Perry Robert Perryman Anton Peters Kenny Peterson Lyle Pickens† Terry Pierce Evan Pilgrim Andrew Pinnock Kavika Pittman Michael Pittman John Pitts Dave Pivec Bruce Plummer Bobby Ply Randy Pottl Tyler Polumbus David Pool Keith Poole Nathan Poole	DDBBGGPTROBP S BET OLOT RBCTR T DDBBLOLFERS TEBBBB T DRRB	6-3-1-1-0-6-1-1-0-0-2-0-1-8-2-3-2-1-6-1-1-4-3-1-1-4-1-6-0-4-3-0-2-1-3-8-9-0-9-1-3-1-1-4-1-6-0-4-3-0-2-1-3-8-1-1-4-1-6-0-4-3-0-2-1-3-8-1-1-4-1-6-0-4-3-0-2-1-3-8-1-1-1-4-1-6-0-4-3-0-2-1-3-8-1-1-1-4-1-1-1-1-1-1-1-1-1-1-1-1-1-1-1	283 184 220 253 185 260 190 190 195 281 195 240 221 250 225 250 225 250 225 225 233 205 225 225 233 225 225 233 225 227 227 227 227 227 227 227 227 227	Nevada-Las Vegas Chico State Stanford McMurray College Southern Mississippi South Carolina Utah State Utah State Utah State Oregon State Washington State Washington State Appalachian State Colorado State Troy State San Diego State Colorado Illinois Southern Clemson Michigan Florida Ohio State Brigham Young South Carolina McNeese State Fresno State Arizona State Notre Dame Mississippi State Arizona State Baylor State Baylor State Stanford Colorado Carson-Newman Arizona State Louisville	40	02	2004 1976-79 1972 1967 1998 1998 1976 1980-84 1999-70 1998 2007 2009 2005-08 1987 2006-08 1987 1976-79 1962-64 1976-78 1988-90 1995-97 1991-92 2008-09 1987-84 1963 2006-09 1987-85 1969 1975-77 2008-09 1987-88 1999 1988-88 2000-1997 1997-97 1991-998 1988-89

---- DENVER BRONCOS ----

		DENV	ER.		🔉 B RONCOS —			
No. 37 75 31 26 23 31 91 5 88 23 46 11 56 25 81 93 88/87 83	Eugene Prebola Steve Preece	Pos. CB DT RBB RRB CBE K E S HB P LB B WDL TE HB	Hgt. 5-8 5-9 6-11 5-9 6-10 5-10 6-10 6-10 5-10 6-10 6-10 6-10 6-10 6-10 6-10 6-10 6	Wgt. 188 300 205 215 205 190 185 287 187 225 195 185 235 225 225 184 188 286 251 204	College Fort Valley State Virginia Bowling Green State Washington State Miami (Fla.) Houston Nicholls State Maryland Central Florida Boston University Oregon State Bowling Green Baylor Auburn Cincinnati Colorado Clemson Boise State No college	GP 16 48 51 13 29 9 44 34 42 13 76 73 65 181 41 17	GS 4 21 1 3 25 1 0 28 0 N/A 9 37 0 N/A N/A N/A 13 110 N/A	Years 2002 2002-02 2008 1990 2002-03 1971 2000 1989-91 2007-09 1961-63 1972 1978-83 1979-83 1994-95 1994-95 1997-2005 2002-05, 08
26 81	Frank Quayle Richard Quinn	RB TE	5-10 6-4	195 255	Virginia North Carolina	11 15	2 0	1969 2009
78 11 10 99 76 323 41 97 43 99 526 835 99 54 43 99 526 836 94 83 73 53 44 11 16 33 46 16 34 16 16 16 16 16 16 16 16 16 16 16 16 16	Bruce Radford Patrick Ramsey Steve Ramsey Montae Reagor Leo T. Reed Tony Reed Izell Reese Johnathan Reese Darrell Reid Dan Remsberg Simeon Rice Randy Rich Bob Richardson David Richie Frank Richter Larry Riley Reggie Rivers Joe Rizzo Sandy Robbins Dewayne Robertson Frank Robinson Jeroy Robinson Matt Robinson Jeroy Robinson Matt Robinson Jeroy Robinson Matt Robinson Jeroy Robinson Matt Robinson Jeroy Robinson Matt Robinson Jeroy Robinson Matt Robinson Jeroy Robinson Jeroy Robinson Matt Robinson Jeroy Robinson Jer	LB	6-5-2-2-3-1-1-1-1-1-1-1-1-1-1-1-1-1-1-1-1-1	257 2257 2210 2840 270 270 270 270 270 270 270 270 270 27	Grambling Tulane North Texas State Texas Tech Colorado State Colorado State Colorado Alabama-Birmingham Columbia Minnesota Abilene Christian Illinois New Mexico UCLA Washington Georgia Salem College (N.C.) Southwest Texas State U.S. Merchant Marine Academy Arizona Kentucky Boise State Idaho Texas A&M Georgia Southern Arizona Bradley Wisconsin Maryland Oklahoma Boston College Florence State Wisconsin-Stevens Point Alabama A&M Rice Colorado Texas Christian Michigan Virginia Tech Tulsa Arizona Texas Air Force Utah Appalachian State Arkansas Arizona State Florida William & Mary American International	533454 1500 16 216099234596816631445885144964	0 0 31 1 1 N/A 0 15 0 0 1 1 1 0 0 0 1 1 1 0 0 0 0 0 0	1979 2007-08 1971-76 1999-2002 1961 1981-1986-87 2007 1977 1966-61 1997-1997-6 1974-80 1984-91 2008 1992-93 1993-96 1970-1990 1980 1980-1990 1980-1990 1980-1990 1980-1990 1980-1990 1980-1990 1980-1990 1980-1990 1980-1990 1980-1990 1980-1990 1980-1990 1980-1990 1990-1990
26 74 74 84 55 37	George Saimes Ephraim Salaam Harvey Salem Clint Sampson Glenell Sanders Cecil Sapp Todd Sauerbrun	S T T WR LB RB P	5-11 6-7 6-6 5-11 6-1 5-11 5-10	186 295 283 183 228 229 215	Michigan State San Diego State California San Diego State Louisiana Tech Colorado State West Virginia	30 30 10 59 1 49 30	19 30 0 10 0 9	1970-72 2002-03 1991 1983-86 1994 2003-07 2005-07

— Denver Broncos —

BRONCOS ALL-TIME ROSTER, CONT.

No	Nama	Doe	Unt	Wat	College Southern Mississippi Utah State Notre Dame Penn State Western Michigan Boston College Idaho Colorado Southern California Maryland Texas-El Paso Oregon State Montana Southern California Grambling Long Beach State Oklahoma Pacific Washington Savannah State Oregon Michigan State Liberty San Jose State Southern California UCLA Maryland San Diego State Colorado Bethune-Cookman Grambling Texas Stanford Mississippi Southern Mississippi Louisiana Tech Lamar Tech Utah State Wake Forest Hawaii Georgia Northeast Oklahoma Southern California Texas Stanford Mississippi Southern Mississippi Louisiana Tech Lamar Tech Utah State Wake Forest Hawaii Georgia Northeast Oklahoma Southern California Texas A&M Colorado College Alcorn A&M UCLA Kansas Utah State Nebraska West Virginia North Dakota Nebraska West Virginia North Dakota Nebraska West Virginia North Dakota Nebraska Nestase Mexico Colorado State Missouri Southern Florida State Michigan North Dakota State Michigan North Dakota State Michigan State Northwestern Oklahoma St. Utah Chattanooga Florida Stanford California Wisconsin Washington State North Carolina Florida	CD	66	Voore
<u>No.</u> 83	Name John Sawyer Ron Sbranti Bob Scarpitto Carl Schaukowitch Tony Scheffler Steve Schindler Mark Schlereth Mike Schnitker Bill Schultz John Schultz Carlos Scott† Lew Scott Kirk Scrafford James H. Sears Goldie Sellers Jeff Severson Steve Sewell Don Shackelford Rick Sharp Shannon Sharpe George H. Shaw Josh Shaw Richard Shelton Edell Shepherd Rod Sherman Mike Sherrard Roger Shoals Jeff Shoate Laval Short Jerry Simmons Chris Simms Mike Simone Jackie Simpson John Sklopan Milton (Mickey) Slaughter Tom Smiley Aaron Smith Art Smith Ben Smith Dennis Smith Dennis Smith Let Kevin Smith Hugh B. Smith James Smith Lat Kevin Smith Harold Smith Harol	TE	<u>Hgt.</u> 6-2	<u>Wgt.</u> 240	Southern Mississippi	17	11	1983-84
54	Ron Sbranti	LB	6-2	230	Utah State	14	N/A	1966
82 67	Bob Scarpitto	WR/P	5-11	192	Notre Dame	81	N/A	1962-67
67 88	Tony Schofflor	G TE	6-3 6-5	235 255 256	Western Michigan	11 57	28	2006-00
67	Steve Schindler	G	6-3	256	Roston College	28	4	1977-78
69	Mark Schlereth	Ğ	6-5 6-3 6-3 6-3	282	Idaho	81	81	1995-2000
64	Mike Schnitker	G	6-3	245	Colorado	74	26	1969-74
74 84/86	Bill Schultz	W/D	6-5 5-10	305 182	Southern California	2	0	1995
66	Carlos Scottt	C	6-2	305	Texas-FI Paso	32 N	n	1970-76
45	Lew Scott	DB	5-11	170	Oregon State	13	N/Ă	1966
76	Kirk Scrafford	Ţ	6-6	270	Montana	32	7	1993-94
35 21	James H. Sears	HB	5-11 6-2	183	Southern California	2	N/A	1960-61
45	Loff Severson	DB DR	6-2 6-1	198 183	Grambling Long Reach State	1/	IN/A	1966-67
30	Steve Sewell	RB/WR	6-1 6-3	210	Oklahoma	94	15	1985-92
65	Don Shackelford	G	6-4	255	Pacific	. 8	N/A	1964
75	Rick Sharp	I TE	6-3 6-2	265	Washington	12	120	1972
81/84 17	George H. Shaw	OB	6-2 6-1	228 183	Oregon	172	N/A	1990-99, 02-03
95	Josh Shaw	ĎŤ	6-3 5-10	305	Michigan State	5	0	2008
45	Richard Shelton	CB	5-10	180	Liberty	4	0	1989
86	Edell Shepherd	WR	6-1	175 190	San Jose State	0	10	2008
84 88	Mike Sherrard	WR	6-0 6-1	185	IICI A	15	13	1972
75	Roger Shoals	Ť	6-4	260	Maryland	14	14	1971
40/28	Jeff Shoate	CB	5-10	180	San Diego State	14	0	2004-05, '07
63	Laval Short	DT	5-10 6-3 6-0	250	Colorado	15	0	1980
80 51	Jerry Simmons	WK LB	6-0	190 225	Grambling	21	Δ5 NI/Δ	1971-74
2	Chris Simms	QB	6-4	230	Texas	3	1 1	2009
51	Mike Simone	ĹB	6-0	210	Stanford	42	3	1972-74
67	Jackie Simpson	LB	6-0	225	Mississippi	6	N/A	1961
45 7/14	John Skiopan Milton (Mickey) Slaughter	UB HR	5-10 6-2	200 204	Southern Mississippi	40 40	N/A N/Δ	1963
39	Tom Smilev	RB	6-1	235	Lamar Tech	14	9	1969
39 56	Aaron Smith	LB	6-1 6-2 5-9	235 223	Utah State	10	Ŏ	1984
33	Alphonso Smith	CB	5-9	190	Wake Forest	15	Ŏ	2009
55 26 20	Art Smith	CB FR	6-1 6-3	222 208	Hawaii Georgia	1/	1/1	1980 1997
20	Daniel Eugene Smith	НВ	5-10	180	Northeast Oklahoma	4	N/A	1961
49 42	Dennis Smith	S	6-3 5-10	200	Southern California	184	170	1981-94
42	Detron Smith	FB	5-10 6-4	230	Texas A&M	91	2	1996-2001
14 75	DON SMITH	DE	6-4 6-5	240 241	Colorado Collega	16	IN/A	1967 1073 - 75
28	Elliott Smith	CB	6-5 6-2	192	Alcorn A&M	9	Ő	1990
72	Harold Smith	Ţ	6-5	250	UCLA	3	N/A	1960
N/A	Hugh B. Smith	Ē	6-4	217	Kansas	0	0	1962
47 97	Le Kevin Smith	ni	6-3 6-3 6-2 6-5	190 308	Nehraska	13	9	2009
57	Matt Smith†	LB	6-2	234	West Virginia	3	Ō	1987
65	Monte Smith	G	6-5	234 270	North Dakota	14	0	1989
90 26	Neil Smith	DE	6-4 5-11	270 242	Nebraska Toyon El Dono	43	35	1997-99
70	Paul Smith	DT/DF	6-3	256	New Mexico	133	72	1968-78
45	Perry Smith	DB	6-1	195	Colorado State	26	5	1980-81
80	Rod Smith	WR	6-0	200	Missouri Southern	183	158	1995-2007
32 71 72	Sammie Smith	KR	6-2 6-3 6-6	226 255	Florida State	3	N/A	1992
72	Isaac Snell	G	6-6	288	North Dakota State	14	0	2007
84	Matt Snorton	ΤĔ	6-5	250	Michigan State	5	N/Ă	1964
70	Brian Sochia	NT/DE	6-3	270	Northwestern Oklahoma St.	26	16	1991-92
39 51	Roland Solomon	CB	6-0 6-1	193 215	Utah Chattanooga	10	NI/A	1981
33	Jimmy Spencer	CB	5-9	188	Florida	53	1N/A	2000-03
59	Donnie Spragan	ĽB	5-9 6-3	239	Stanford	48	22	2002-04
78	Rich Stachowski	DE/NT	6-4	245	California	14	0	1983
62 85	Jerry N. Stalcup Tim Stallworth	LB WR	6-1 5-10	240 185	Wisconsin Washington State	22 1	N/A 0	1961-62 1990
00 14	Scott Stankavage	QB	6-1	194	North Carolina	ł	0	1984, '86
44	Bruce Starling	HB	6-1	186	Florida	Ó	ŏ	1963
17	Larry Steele Fred Steinfort	P	5-10	182	Santa Rosa	1	0	1974
19 36	Fred Steinfort James E. Stinnette	K FB/LB	5-11 6-1	180	Boston College	33 24	0 N/A	1979-81 1961-62
36 21	Jesse Stokes	DB	6-0	230 190	Oregon State Corpus Christi	24	N/A 0	1961-62
14	Brandon Stokley	WR	6-0	192	Southwestern Louisiana	44	13	2007-09
34	Donnie Stone	FB	6-1	205	Arkansas	48	N/A	1961-64
82 22	Otto Stowe Bob Stransky	WR HB	6-2 6-1	188 180	lowa State Colorado	8 14	0 N/A	1974 1960
~~	DOD OHUHONY	110	0 1	100	00101440	17	14/74	1300

618

		DEN	/ER		BRONCOS -			
No. 633 411 633 770 720 500 500 845 846 325 840 744 49 511 23 57 94	Name David Strickland Deon Strother Tim Stuber Dave Studdard Jerry G. Sturm Nick Subis John Sullins Don Summers Jim Summers Jason Suttle Charles Swann Shane Swanson† Harry Swayne Neal Sweeney Bob Swenson Eugene Sykes Jashon Sykes Jim Szymanski	Pos. T/G RB G T C/T/G LB DB CB WR/DB WR/DB TFL LB DB DB	Hgt. 6-11 6-5-15 6-4 6-3 6-4 6-10 5-10 6-2 6-3 6-5 6-5 6-5 6-5	220 213 315 260 260 278 225 230 180 182 200 290 170 225 201 236	College Memphis State Southern California Colorado State Texas Illinionia Sian Diego State Alabama Boise State Michigan State Wisconsin Indiana State Nebraska Rutgers Tulsa California Louisiana State Colorado Michigan State	GP 14 2 0 145 84 16 6 18 11 10 13 23 10 96 4 19 7	GS N/A 0 133 N/A 0 0 1 N/A 0 2 16 N/A 77 N/A 8 6	Years 1960 1994 2004 1979-88 1961-66 1991 1992 1984-85 1967 1999-2000 1987 1997-98 1967 1975-83 1967 2003-04 1990-91
64 98 65 41 95 72 81 87 70 13 13 84 26 79 82 53 61 42 67 77 4 42 67 51 42 9 9 9 37 18 15 15 20 9 15 15 15 15 15 15 15 15 15 15 15 15 15	Ralph Tamm Maa Tanuvasa George Tarasovic Jerry L. Tarr Alphonso Taylor Herb Taylor Kitrick Taylor Lionel T. Taylor Trey Teague Steve Tensi David Terrell Jim Thibert Calvin Thomas Earlie Thomas Earlie Thomas J. T. Thomas Marcus Thomas J. T. Thomas Marcus Thompson Arland Thompson Bill Thompson Bill Thompson Broderick Thompson Jim Thompson Robert Thompson Cedric Tillman Dave Tobey Ryan Torain Andre Townsend Keith Traylor Jerry Traynham David Treadwell Steve Trimble Frank Tripucka Jeff Tupper Godwin Turk Clem Turner Jim Turner Scott Turner Melvin Tuten Maurice Tyler Richard Tyson	T WR E T QB WR LB RB	66240331125553311112 3 0144153923113201102531201602	270 245 190 255 194 215 292 215 2190 184 215 230 239 184 196 182 255 265 204 231 190 1881 192 265 205 190 305 190 305 188	West Chester Hawaii Louisiana State Oregon Temple Texas Christian Washington State New Mexico Highlands Tennessee Florida State Michigan Toledo Illinois Colorado State Tulane Florida State Florida State Florida State South Carolina State East Carolina Baylor Maryland State Kansas Southern Illinois Youngstown State Alcorn State Oregon Arizona State Mississippi Central State (Okla.) Southern California Clemson Maryland Notre Dame Oklahoma Southern Cincinnati Utah State Illinois Syracuse Morgan State Morgan State	30 96 96 34 27 11 13 2 10 48 28 11 2 17 32 4 2 39 7 2 103 4 4 4 4 4 4 4 4 4 4 4 4 4 4 4 4 1	1 54 N/A N/A N/A N/A O 0 0 0 0 N/A 200 22 2 0 N/A 0 6 6 0 0 1 1 21 0 0 0 0 178 32 N/A 666 N/A 3 5 0 0 0 0 2 N/A	1995-96 1995-2000 1997-2000 1997-2000 1993-2009 1998-2001 1967-70 2005 1968-1988 1975 1982 2007-09 1983-84 1990 1983-84 1990 1988-84 1990 1988-84 1990 1988-84 1990 1988-84 1990 1988-84 1990 1988-84 1990 1988-84 1990-1988-84 1995-96 1969-81 1987-1992-97 1988-90 1988-90 1991-92, '97-2000
67 50 31 50 80	Keith Uecker Artie Ulmer Marviel Underwood Olen Underwood Rick Upchurch	T LB S LB WR	6-5 6-3 5-10 6-1 5-10	278 247 200 220	Auburn Valdosta State San Diego State Texas Minnesota	2 7 0 14 119	2 0 0 4 59	1982-83 1999 2007 1971 1975-83
42 11 61 97 32 86 65	Bill Van Heusen Bradlee Van Pelt Bob Vaughn Demetrin Veal Tony Veland Chris Verhulst Lloyd Voss	WR/P QB G DT S TE T	6-1 6-2 6-4 6-2 6-0 6-3 6-4	200 220 240 288 209 249	Maryland Colorado State Mississippi Tennessee Nebraska Chico State Nebraska	109 3 1 31 12 8 13	38 0 0 1 0 1 7	1968-76 2005 1968 2004-06 1997 1990 1972
37 30 27/25 84 96	Bob Wade Clarence Walker Denard Walker Javon Walker Kenny Walker	CB HB CB WR DE	6-2 6-1 6-1 6-3 6-3	200 205 190 209	Morgan State Southern Illinois Louisiana State Florida State Nebraska	3 1 32 24 31	2 N/A 31 21 16	1970 1963 2001-02 2006-07 1991-92

No.	Name	Pos.	Hgt.	<u>Wgt.</u> 240	College	GP	GS	Years
59	Brett Wallerstedt	LB	6-1	240	Arizona State	0	0	1994
35 61	Lenny Walls	CB DT	6-4 6-4	192	Boston College	43 31	20 31	2002-05 2005-06
56	Gerard Warren Dave Washington	LB	6-5	325 223	Florida Alcorn A&M	27	21	1970-71
81/83	Dave Washington	TE	6-4	228	Southern California	2	1	1968
84	Gene Washington	WR	6-3	208	Michigan State	14	Ó	1973
97	Keith Washington	DE	6-4	275	Nevada-Las Vegas	26	16	2001-02
48	Lionel Washington	CB	6-0	185	Tulane	30	28	1995-96
95	Marvin Washington	DE	6-6	275	ldaho	16	.0	1998
98	Ted Washington	NT	6-4	316	Louisville.	15	15	1994
21	Chris Watson	CB	6-1	192	Eastern Illinois	14	1	1999
81 17	Steve Watson Darius Watts	WR WR	6-4 6-2	195 188	Temple Marshall	126 22	87 2	1979-87 2004-05
54	Nate Wayne	LB	6-0	230	Mississippi	16	0	1998-99
58	Nate Webster	ĹB	6-0	232	Miami (Fla.)	32	28	2006-08
14	Norris Weese	QB	6-1	195	Mississippi	32 57	-ĭ	1976-79
40	Ted Wegert	FB	5-11	202	No college	4	N/A	1960
13	Jack Weil Bill West	P	5-11 5-10	175	Wyoming	6	0	1986
29		ĊВ	5-10	185	Tennessee State	8	0	1972
40/42 20	Charlie West	DB	6-1	197	Texas-El Paso	32 7	6	1978-79
20 89	Willie West Max Wettstein	DB E	5-10 6-3	190 225	Oregon Florida State	2	N/A N/A	1964 1966
83	Jim Whalen	ΤĒ	6-2	210	Boston College	17	15	1970-71
59	Taylor Whitley	Ğ	6-4	315	Texas A&M	2	Ö	2005
89	Andre White	ΤĚ	6-3	225	Florida A&M	14	N/Ă	1967
78	Jim White	DE	6-4	256	Colorado State	7	1	1976
79	Dave Widell	C/G	6-7	303	Boston College	79	39	1990-94
67	Doug Widell	G	6-4	289	Boston College	64	58	1989-92
62	Casey Wiegmann	C	6-2	285	lowa	32 78	32	2008-09
47 91	Gerald Willhite Alfred Williams	RB DE	5-10 6-6	200 265	San Jose State Colorado	78 49	21 38	1982-88 1996-99
52/55	D.J. Williams	ILB	6-0 6-1	242	Miami (Fla.)	91	86	2004-09
90	Dan Williams	DE	6-4	290	Toledo	45	40	1993-96
27	Darrent Williams	CB	5-8	188	Oklahoma State	27	23	2005-06
N/A	Harold Williams	HB	N/A	N/A	Miami (Ohio)	N/A	N/A	1961
26	Jack Williams	CB	5-9	185	Kent State	21	0	2008-09
20	Roosevelt Williams	CB	5-11	200	Tuskegee	.0	0	2003
29	Wandy Williams	RB	6-1	189	Hofstra	12	2	1969-70
12 85	Matthew Willis	WR TE	6-0 6-5	190 250	Weeleven (Conn.)	1 0	1 0	2009 1995
56	Jeff Wilner Al Wilson	LB	6-0	240	Wesleyan (Conn.) Tennessee	125	119	1999-2006
48	Nemiah Wilson	DB	6-0	165	Grambling	42	N/A	1965-67
88	Sir Mawn Wilson	WR	6-2	213	Syracuse	0	0	1997
45	Steve Wilson	CB	5-10	195	Howard	92	33	1982-88
91	Troy Wilson	DE	6-4	257	Pittsburg State	3	0	1995
51	Jamie Winborn	LB	5-11	242	Vanderbilt	.30	13	2007-08
23 72	Sammy Winder	RΒ	5-11	203	Southern Mississippi	127	83	1982-90
72 55	Brandon Winey	T LB	6-6 6-4	310 231	Louisiana State	0 3	0 3	2001 1987
16	Bryant Winn† Dick Wood	QB	6-5	201	Houston Auburn	1	N/A	1962
54	Lee Woodall	LB	6-5 6-1	230	West Chester	14	0	2001
52	Ken Woodard	ĹB	6-1	205 230 218	Tuskegee Institute	73	13	1982-86
99	Ray Woodard†	DE	6-6	290	Texas	3	1	1987
85	Chris Woods	WR	5-11	190	Auburn	1	0	1989
59	Wesley Woodyard	ILB	6-0	222	Kentucky	32	6	2008-09
58	Jack Work	DΒ	6-0	200	Denver	0	0	1960
87	James Wright	TE	6-3	240	Texas Christian	64	31	1980-85
35 42	Jim Wright	HB DB	5-11 6-2	190 205	Memphis State Colorado State	10 26	N/A N/A	1964 1966-67
20	Lonnie Wright Louis Wright	CB	6-2 6-2 6-2	200	San Jose State	166	163	1975-86
57/92	Dave Wyman	LB	6-2	241	Stanford	31	27	1993-95
				~				
				T				
76	William G. Yelverton	E S	6-4	220	Mississippi	10	N/A	1960
32	Chris Young	S	6-0	210	Georgia Tech	21	0	2003-05
65	Joseph A. Young	E	6-3	245	Arizona	20	N/A	1960-61
83	Michael Young	WR	6-1	187	UCLA	51	*22	1989-92
60 35	Robert Young Selvin Young	G RB	6-1 5-11	270 207	Howard Payne Texas	58 23	*33	1966-70 2007-08
აა	Jervin Tourig	ΠD	J-11		ιυλαδ	23	10	2007-00
				Z				
46	Bob Zeman	DB	6-1	200	Wisconsin	28	N/A	1962-63
65	Gary Zimmerman	Τ	6-6	294	Oregon	76	76	1993-97

BRONCOS ALL-TIME ROSTER BREAKDOWN

NUMBER OF PLAYERS PER SCHOOL

- 30 Colorado
- 24 Florida
- 22 Georgia
- **20** Texas
- 19 Louisiana State, Oregon, Southern California, Stanford, Wisconsin
- 17 Maryland
- 16 Colorado State, Florida State, Nebraska, UCLA
- 15 Washington
- 14 Notre Dame
- 13 Arizona, Michigan, Michigan State, San Diego State, Texas A&M
- 12 Arizona State, Boston College, Houston, Miami (Fla.), Mississippi. Utah State
- 11 Baylor, Minnesota, Tennessee
- 10 California, Ohio State, Oklahoma, Tulane
- 9 Arkansas, Clemson, Penn State, South Carolina
- 8 Auburn, Illinois, Florida A&M, Nevada-Las Vegas, North Carolina, Purdue, San Jose State
- 7 Iowa, Mississippi State, Oregon State, Syracuse, Tulsa, Utah, Virginia Tech, Washington State
- 6 Alabama, Brigham Young, Duke, Georgia Tech, Grambling State/Grambling, Idaho, Kansas, Kansas State, Louisville, Memphis/Memphis State, Southern Mississippi, Texas Tech, Toledo, Wyoming
- 5 Alcorn State/Alcorn A&M, Central Florida, Cincinnati, Fresno State, Hawaii, Kentucky, Pittsburgh, Southern, Texas Christian. Texas-El Paso. Virginia. Wake Forest

TOP 10 SCHOOLS BY GAMES PLAYED School (No. of players / rank in category) 1.115 Colorado (30 / 1st) 1 735 Georgia (22 / 3rd) 3. 692 Stanford (19 / T5th) Houston (12 / T22nd) Boston College (12 / T22nd) 653 5. 633 6. 7. 609 Minnesota (11 / T28th) Texas (20 / 4th) 8. 585 Washington (15 / 15th) q 560 Miami (12 / T22nd) Southern California (19 / T5th) 10.

Top 10 Conferences by Number of Players

sed on conference alignments from 2009 season)

(bas	sed on con	ference alignments from 2009 sea
Rk.	Players	Conference
1.	137	Pacific-10
2.	135	Southeastern
3.	128	Big 12
4.	104	Atlantic Coast
5.	99	Big Ten
6.	65	Mountain West
7.	58	Conference USA
8.	45	Western Athletic
9.	30	Big East
10.	23	Mid-Eastern Athletic (I-AA)*

* - total includes one player (Billy Thompson) from Maryland Eastern Shore/Maryland State, which competed in the MEAC before the school dropped football after the 1979 season.

- 4 Boise State, Missouri, North Dakota, Northern Arizona, Oklahoma State, Temple, West Virginia, Wichita State
- 3 Bethune-Cookman, Bowling Green/Bowling Green State, Hofstra, Louisiana Tech, McNeese State, Miami (Ohio), Morgan State, New Mexico, New Mexico State, Pacific, Tennessee State, Texas Southern, Western Illinois, William & Mary
- 2 Abilene Christian, Alabama-Birmingham, Appalachian State, Boston University, Bradley, C.W. Post, Cal State-Fullerton, Cal State-Northridge, Chico State, Columbia, Eastern Michigan, Emporia State/Emporia College, Fort Valley State, Howard, Howard Payne, Iowa State, Jacksonville State, Liberty, Long Beach State, Maine, Marshall, Montana, Montana State, New Hampshire, North Carolina Central, North Carolina State, North Dakota State, North Texas/North Texas State, Northern Colorado, Pittsburg State, Richmond, South Carolina State, Southern Illinois, Southwest Texas State, Texas A&I, Texas-Arlington, Troy/Troy State, Tuskegee/Tuskegee Institute, Vanderbilt, Villanova, Weber State, West Chester, West Texas State, Youngstown State
- 1 Adams State, Air Force Academy, Akron, Alabama A&M, Allen, American International, Angelo State, Arkansas A&M, Arkansas AM&N, Arkansas State, Ball State, Bishop College, Cal Poly/SLO, Cal-Riverside, Cal-Santa Barbara, Carson-Newman, Central Michigan, Central Missouri State, Central State (Okla.), Chattanooga, Colorado College, Compton J.C., Corpus Christi, Delaware State, Delaware Valley, Delta State, Denver, Detroit Mercy, East Carolina, Eastern Illinois, Eastern Montana, Eastern New Mexico, El Camino J.C., Elizabeth City State, Elon College, Evangel College, Findlay, Florence State, Grand Valley State, Hampton, Heidelberg, Henderson State, Holy Cross, Humboldt State, Idaho State, Illinois State, Indiana, Indiana State, Jackson State, James Madison, Kent State, Kutztown, Lamar Tech, Louisiana at Lafavette/Southwestern Louisiana, Louisiana Monroe/Northeast Louisiana, Maryland Eastern Shore/Maryland State, Massachusetts, McMurray College, Menlo College, Mercer, Mississippi College, Missouri Southern, Morris Brown, New Mexico Highlands, Nicholls State, Norfolk State, North Carolina A&T, Northeast Oklahoma, Northern Iowa, Northwestern State (La.), Northwestern Oklahoma State, Omaha, Pennsylvania, Plymouth State, Portland State, Rice, Rutgers, Sacremento State, Saginaw Valley State, Salem (N.C.), Salem (W. Va.), Sam Houston State, Santa Clara, Santa Rosa, Savannah State, South Dakota State, South Florida, Southern Methodist, Southwest Missouri State, Springfield College, St. Augustine, Stephen F. Austin, Sul Ross State, Tennessee-Martin, Texas State, Trinity (Conn.), Truman State, U.S. Merchant Marine Academy, Valdosta State, Virginia Union, Wayne State (Neb.), Wesleyan (Conn.), Western Carolina, Western Michigan, Wisconsin-Stevens Point, Wisconsin-Whitewater, Xavier, Yankton College

Seven players did not attend college.

BRONCOS ALL-TIME ROSTER BREAKDOWN

SERVICE (YEARS PLAYED)

- **16 YEARS** John Elway 1983-98
- **15 YEARS** Jason Elam 1993-2007: Tom Nalen 1994-2008
- **14 YEARS** Tom Jackson 1973-86; Dennis Smith 1981-94
- **13 YEARS** Barney Chavous 1973-85; Paul Howard 1973-75, '77-86; Ken Lanier 1981-92, '94; Rod Smith 1995-2007: Bill Thompson 1969-81
- **12 YEARS** Tyrone Braxton 1987-93, '95-99; Billy Bryan 1977-88; Dwayne Carswell 1994-2005; Rubin Carter 1975-86; Karl Mecklenburg 1983-94; Riley Odoms 1972-83; Shannon Sharpe 1990-99, '02-03; Louis Wright 1975-86
- **11 YEARS** Keith Burns 1994-98, 2000-03, '05-06; Simon Fletcher 1985-95; Steve Foley 1976-86; Matt Lepsis 1997-2007: Paul Smith 1968-78
- **10 YEARS** Steve Atwater 1989-98; Randy Gradishar 1974-83; Vance Johnson 1985-93, '95; Fran Lynch 1967-76; Haven Moses 1972-81; Tom Rouen 1993-2002; Jim Ryan 1979-88; Dave Studdard 1979-88
- 9 YEARS Keith Bishop 1980, 1982-89; Mike Current 1967-75; Rick Dennison 1982-90; Ben Hamilton 2001-09; Mike Harden 1980-88; Rulon Jones 1980-88; Clarence Kay 1984-92; Greg Kragen 1985-93; Gary Kubiak 1983-91; Floyd Little 1967-75; Ed McCaffrey 1995-2003; Claudie Minor 1974-82; Trevor Pryce 1997-2005; Jim Turner 1971-79; Rick Upchurch 1975-83; Billy Van Heusen 1968-76; Steve Watson 1979-87; Sammy Winder 1982-90
- 8 YEARS Lyle Alzado 1971-78; Otis Armstrong 1973-80; Terrell Davis 1995-2002; Tom Glassic 1976-83; Glenn Hyde 1976-81, '84-85; Larry Kaminski 1966-73; Keith Kartz 1987-94;
 Brison Manor 1977-84; John Mobley 1996-2003; Dan Neil 1997-2004; Randy Robbins 1984-91;
 Steve Sewell 1985-92; Bob Swenson 1975-79, '81-83; Al Wilson 1999-2006
- 7 YEARS Cooper Carlisle 2000-06; Ray Crockett 1994-2000; Al Denson 1964-70; Pete Duranko 1967-70, 72-74; Ron Egloff 1977-83; Larry Evans 1976-82; Ian Gold 2000-03, '05-07; Goose Gonsoulin 1960-66; John Grant 1973-79; Charlie Greer 1968-74; Harald Hasselbach 1994-2000; Mike Horan 1986-92; Jerry Inman 1966-71, '73; Mark Jackson 1986-92; Rich Karlis 1982-88; Jon Keyworth 1973-79; Mike Leach 2002-08; Tim Lucas 1987-93; Rob Lytle 1977-83; Bobby Maples 1972-78; Joe Rizzo 1974-80; Lionel Taylor 1960-66; Andre Townsend 1984-90; Gerald Willhite 1982-88; Steve Wilson 1982-88
- 6 YEARS Mike Anderson 2000-05; Champ Bailey 2004-09; Michael Brooks 1987-92; Sam Brunelli 1966-71; Glenn Cadrez 1995-2000; Byron Chamberlain 1995-2000; Ken Criter 1969-74; Eldon Danenhauer 1960-65; George Goeddeke 1967-72; Nate Jackson 2003-08; Richard Jackson 1967-72; Don Latimer 1978-83; Mike Lodish 1995-2000; Tommy Lyons 1971-76; Marv Montgomery 1971-76; Craig Morton 1977-82; Chip Myrtle 1967-72; Dave Preston 1978-83; Steve Ramsey 1971-76; Reggie Rivers 1991-96; Bill Romanowski 1996-2001; Bob Scarpitto 1962-67; Mark Schlereth 1995-2000; Mike Schnitker 1969-74; Detron Smith 1996-2001; Jerry Sturm 1961-66; Maa Tanuvasa 1995-2000; D.J. Williams 2004-09

ALL-TIME ROSTER HEIGHT/WEIGHT BREAKDOWNS

Note: A total of 1,080 players have appeared on Denver's active roster for a regular-season or postseason game.

<u>B</u>	<u>Y HEIGHT</u>	
<u>Height</u>	# of players	Pct.
Players 5'-7"		(0.4%)
Players 5'-8"		(0.6%)
Players 5'-9"		(2.4%)
Players 5'-10"		(7.1%)
Players 5'-11"		(8.0%)
Players 6'-0"	121	(11.2%)
Players 6'-1"	147	(13.6%)
Players 6'-2"	174	(16.2%)
Players 6'-3"	194	(17.8%)
Players 6'-4"		(11.0%)
Players 6'-5"	71	(6.5%)
Players 6'-6"		
Players 6'-7"		(0.9%)
Players 6'-8"		(0.3%)
Height unknown		(0.2%)

BI WEIGHT		
# of play	ers <u>Pct.</u>	
lbs	(1.2%)	
lbs 282	(26.2%)	
lbs	(22.0%)	
lbs	(22.0%)	
lbs 166	(15.4%)	
lbs 89	(8.2%)	
lbs44	(4.1%)	
lbs8	(0.7%)	
	(0.2%)	
	# of plays lbs. 13 lbs. 282 lbs. 239 lbs. 237 lbs. 166 lbs. 89 lbs. 44 lbs8	

BY WEIGHT

ALL-TIME ROSTER HEIGHT/WEIGHT EXTREMES

Of the 1,080 players who have appeared on Denver's active roster for a regular-season or postseason game:

Category	Hgt./Wgt.	No. (Players)
Average height		
		(194 players; 17.8%)
Average weight		(000)
Most frequently occurring weight range	1/5-199	(282 players; 26.2%)
Snortest Player		
T. II DI		RB Quentin Griffin, DB Chris Hale, CB Calvin Jones)
•		(T Jamie Brown, T Erik Pears, T Tyler Polumbus)
3		(DB Chris Hale)
•		(DT Sam Adams, DT Alphonso Taylor)
		(7 players)
,		C. Jones, Pat Matson, Charlie Parker, Robert Young)
		(Brian Habib, Jon Melander, Dave Widell)
		(David Strickland)
		(Montrae Holland)
		(Arthur Hauser, David Strickland)
		(Jamie Brown, Erik Pears, Tyler Polumbus)
•		(Albert Day)
		(George Foster)
		(Marlin Briscoe)
Tallest Quarterdack		
Linkton Overtonkanlı		ter, Dean May, Hugh Millen, Steve Tensi, Dick Wood)
		(Mariin Briscoe)
		(KaRon Coleman, Quentin Griffin)
		(rakon coleman, quenun Griffin)
Tallest nullling back/rullback		t recent: Rod Bernstine, Anthony Lynn, Steve Sewell)
Lightest Dunning Back/Eullhack	177	Trecent. Nod Bernstine, Anthony Lynn, Steve Sewen)(Glyn Milburn)
		(Gight Milliouth)
		(Jeff Campbell, Travis McGriff)
		(Don Carothers, Ed McCaffrey)
		(Sam Graddy)
•		(Brandon Marshall, Billy Miller)
		(Byron Chamberlain, Hewritt Dixon, Russell Payne)
		(Pat Kelly, Keli McGregor, Chad Mustard)
-		(Jim Whalen)
		(Chad Mustard)
		(Glus Mustara)
		(5 players)
		nning, Jumpy Geathers, John Hoffman, Jarvis Moss)
Lightest Defensive Lineman	,	(Leroy Moore)
•		(Sam Adams, Alphonso Taylor)
		(Elvis Dumervil, Tom Jackson, Jamie Winborn)
		(Jarvis Moss)
		(Tommy Luke)
•		(Robert Ayers)
		(Chris Hale, Calvin Jones)
		(John Pitts, Lenny Walls)
		(Chris Hale)
		(John Lynch)
		(P Bucky Dilts, K Bobby Howfield)
		.(P Mitch Berger, K Joe Nedney, P Luke Prestridge)
		(P Jack Weil)
		(K Bob Humphreys)
monor/i amoi		

BRONCOS ALL-TIME NUMERICAL ROSTER

All-Time Num	erical Ro	oster	Note	S				
 Every jersey franchise his 	number tory.	has	been	worn	at	least	once	ir

Retired Jersey Numbers:				
#7 John Elway #18 Frank Tripucka	QB QB	1983-98 1960-63		
#44 Floved Little	DD	1007 75		

#44 Floyd Little	RB	1967-75
Jersey Numbers Worn	By Only One Player:	

Diagram Wha Have I	Mana Thomas Issues.	Marinahawa
#18 Frank Tripucka	QB	1960-63
#9 David Treadwell	K	1989-92
#0 John Olszewski	FB	1962

i layers will flave v	roin inico ociscy	Mulliburs.
Sam Brunelli	G	64, 68, 72
Keith Burns	LB	51, 55, 56
Nate Jackson	TF	14 81 89

Players For Whom Jerse	ev Numbers Are N	lot Available:
Nate Jackson	TE	14, 81, 89
Keith Burns	LB	51, 55, 56

Hugh Smith Harold Williams	E HB	1962 1961
0		
John Olszewski	FB	1962
Brett Kern	P	2008-09
Jason Elam	Ķ	1993-2007
Daren Parker	Ĕ.	1992

Brett Kern	P	2008-09
Jason Elam	K	1993-2007
Daren Parker	P	1992
Chris Norman	P	1984-85
Chris Simms Sam Paulescu Steve Lindsey Will Furrer Mike Horan Joe DiVito Bob Humphreys Cookie Gilchrist	QB P K QB P QB K FB	2009 2007 2000 1994 1986-92 1968 1967-68 1965

Cookie Gilchrist	LR	1965
3		
Tom Brandstater	QB	2009
Paul Ernster	P/K	2005-07
Scott Bentley	K	1997, 2000
Rich Karlis	K	1982-88
Bobby Howfield	<u>K</u>	1968-70
Billy Joe	FB	1963-64
4		
Britton Colquitt	P	2009

Billy Joe	FB	1963-64
4		
Britton Colquitt	Р	2009
Darrell Hackney	QB	2007-08
Micah Knorr	P/K	2002-04
Ruben Rodriguez	Р	1992
Chris Norman	Р	1986
Robert Thompson	WR	1987
Rick Duncan	K	1967
5		
Matt Prater	K	2007-09
B B	12	1000

Matt Prater	K	2007-09
Brad Daluiso	K	1992
Jay Cutler	QB	2006-08
Jason Baker	P/K	2004
Joe Nedney	K	2000
Bubby Brister	QB	1997-99
Ralph Giacommaro	P	1987
7 (RETIRED)		

7 (RETIRED)		
John Elway Craig Morton Mickey Slaughter	QB QB QB	1983-98 1977-82 1963-66
8		
Kyle Orton	QB	2009

Matt Mauck	QB	200 ²
Todd Husak	QB	200 ²
Jeff Lewis	QB	1996-97
Tommy Maddox	QB	1992-93
Gary Kubiak	QB	1983-9

David Treadwell	K	1989-92
10		
Jabar Gaffney	WR	2009
Clifford Russell	WR	2008
Todd Sauerbrun	Р	2005-07
Triandos Luke	WR	2004
Bucky Dilts	Р	1977-78
Mark Herrmann	QB	1981-82
Steve Ramsey	QB	1971-76
Jim Leclair	QB	1967-68
John McCormick	QB	1963, '65-66

11		
Kenny McKinley Patrick Ramsey Quincy Morgan Bradlee Van Pelt Steve Beuerlein Jeff Brohm T.J. Rubley Luke Prestridge Bobby Anderson Tobin Rote John McCormick	WR QB WR QB QB QB P HB QB	2009 2007-08 2006 2005 2001-03 1999 1996 1979-83 1970-73 1966 1968

Matthew Willis	WR	2009
Domenik Hixon	WR	2006-07
Charlie Adams	WR	2003
Gus Frerotte	QB	2000-01
Chris Miller	QB	1999
Shawn Moore	QB	1992-93
Ken Karcher	QB	1987-88
Craig Penrose	QB	1976-79
Charley Johnson	QB	1972-75
Al Pastrana	QB	1969-70
Gary Kroner	K	1965-67
13		

Keary Colbert	WR	2008
David Terrell	WR	2005
Danny Kanell	QB	2003-04
Jack Weil	Р	1986
Don Horn	QB	1971-72
Steve Tensi	QB	1967-70
14		

Brandon Stokley	WR	2007-09
Todd Devoe	WR	2005-06
Nate Jackson	WR	2003-04
Brian Griese	QB	1998-2002
Bill Musgrave	QB	1995-96
Dean May	QB	1987
Scott Stankavage	QB	1984, '86
Norris Weese	QB	1976-79
John Hufnagel	QB	1974
Pete Liske	QB	1969-70
Mickey Slaughter	QB	1963-66
Don Smith	G	1967
George Hunter Enis	QB	1962
Skin Dovle	HB	1960

15		
Brandon Marshall	WR	2006-09
Mike Clendenen	K	1987
Jim Turner	K	1971-79
Marlin Briscoe	QB	1968
Max Choboian	QB	1966
Jacky Lee	QB	1964-65
Philip Nugent	HB	1961

16		
Chad Jackson Jake Plummer Tom Rouen Monte McGuire Jeff Knapple John Huffnagel Mike Ernst Dick Wood George Herring	WR QB P QB QB QB QB QB	2008 2003-06 1993-2002 1987 1987 1975 1972 1962 1960-61
Mitch Berger Glenn Martinez Darius Watts Jarious Jackson Hugh Millen Steve DeBerg Matt Robinson Larry Steele Scotty Glacken George Shaw	P WR WR QB QB QB QB QB QB	2009 2007-08 2004-05 2000-03 1994-95 1981-83 1980 1974 1966-67 1962

18 (RETIRED)		
Frank Tripucka	QB	1960-63
19		
Eddie Royal	WR	2008-09
Taylor Jacobs	WR	2007
Brian Clark	WR	2006
Fred Steinfort	K	1979-81
Don Breaux	QB	1963

Don Broads	ω.υ	
20		
Brian Dawkins Marlon McCree Travis Henry Mike Bell Garrison Hearst Roosevelt Williams Delvin Hughley Tory James Greg Lewis Daryll Jones Kevin Clark Louis Wright Charles Greer Billy Ray Fletcher Willie West Tommy Minter Daniel E. Smith Jerry Traynham Henry Bell	S S EBB BB	200 200 200 200 200 200 1996, '98-9 1975-8 1968-7 1968-7 196 196 196 196 196

neilly bell	ПВ	1900
21		
André Goodman Tatum Bell Hamza Abdullah Quentin Griffin Scott Turner KaRon Coleman Chris Watson Darrien Gordon Randy Hilliard Le-Lo Lang Earl Johnson Myron Dupree Randy Pottl Randy Montgomery Bobby Burnett Tommy Luke Jesse Stokes Goldie Sellers Gerry Bussell Eugene Mingo	CB RS RBBBBBBBBBBBBBBBBBBBBBBBBBBBBBBBBB	2009 2008 2005-08 2005-08 2003 2001-02 1999 1994-97 1990-93 1987 1971-73 1968 1968 1968-67 1965-64

Eugene Mingo	HB	1960-64
22		
Peyton Hillis	FB	2008-09
Domonique Foxworth	CB	2005-07
Quentin Griffin	RB	2003-04
Olandis Gary	RB	1999-2002
Vaughn Hebron	RB	1996-98
Glyn Milburn	RB	1993-95

Alton Montgomery Tony Lilly Aaron Kyle Steve Haggerty Fran Lynch Bobby Ply Gerry Bussell Elihu (Buddy) Allen David Ames Bob Stransky	S S DB DB HB DB HB HB	1990-93 1984-87 1980-82 1975 1967-76 1967 1965 1961 1961 1960
Renaldo Hill	S	2009
Andre Hall	RB	2007-08
Marques Anderson	S	2005

Marques Anderson Millie Middlebrooks Jason Moore Darrien Gordon Ronnie Bradford Sammy Winder Chris Pane Billy Hardee Alfred Haywood George Hoey Maurice Tyler Steve Preece Dickie Post Drake Garrett Gene Sykes Goose Gonsoulin	CB S CB CB CB DB CB RB DB S S RB DB DB	1993 1997 1993-95 1982-90 1976-79 1976 1975 1973-74 1972 1968-70 1968-70 1960-66
Oleane Deller	0.0	0004.00

24		
Champ Bailey Deltha O'Neal Randy Fuller Wymon Henderson Tony Boddie Rick Parros Otis Armstrong Butch Byrd Booker Edgerson Phil Brady Hal Lewis Willie Brown Donald Allen	CB CB CB RB RB RB DB CB S DB DB FB	2004-09 2000-03 1994 1989-91 1986-87 1981-84 1973-80 1971 1970 1969 1968 1963-66 1960

Tony Carter Anthony Alridge Nick Ferguson Denard Walker Eric Davis Darrius Johnson Charles Swann Kip Corrington	CB RB S CB CB DB S	2009 2008 2003-07 2002 2001 1996-99 1994 1989-90
Röger Jackson	DB	1987
Daniel Hunter	CB	1985-86
Haven Moses	WR	1972-81
Ted Alflen	RB	1969
Errol Prisby	DB	1967

1999	26		
1998 1994-97 1990-93 1987 1983 1975-77 1971-73 1969 1968 1968 1966-67 1965 1960-64	Ty Law Jack Williams Paul Smith Tatum Bell Clinton Portis Eric Brown Tim McKyer Eric Thomas Ben Smith Chris Hale Bobby Humphrey Lyle Pickens Chris Brewer J.T. Thomas	CB CB RB RB RB S CB CB CB DB RB DB	2009 2008-09 2007 2004-06 2002-03 1998-2001 1995 1994 1993 1989-91 1987 1984 1984
2008-09 2005-07 2003-04 1999-2002 1996-98 1993-95	Larry Riley Calvin Jones George Saimes Darrell Lester Tommy Janik Frank Quayle Don Coffey	DB CB S FB DB RB E	1977 1973-76 1970-72 1965-66 1963-64 1969 1963

BRONCOS ALL-TIME NUMERICAL ROSTER, CONT.

27 Knowshon Moreno	RB	2009	Melvin Bratton Çalvin Thomas	RB RB	1989-90 1988
Darrent Williams	CB	2005-06	Joe Dudek Leonard Jones	RB DB	1987 1987
Denard Walker	CB	2001	Tony Reed	RB	1981
Terrell Buckley Steve Atwater	CB S	2000 1989-98	Jon Keyworth	RB	1974-80
Kevin Clark	DB	1987-88	Dick Davis Garrett Ford	RB FB	1970 1968
Maurice Harvey	DB	1978, '80	Mike Kellogg	FB	1966-67
Tom Oberg Charlie Mitchell	S HB	1968-69 1963-67	33		
	IID	1905-07	Alphonso Smith	СВ	2009
Cornell Duckholton	DD	0000	Marquand Manuel	S	2008
Correll Buckhalter Michael Pittman	RB RB	2009 2008	Ron Dayne	RB CB	2005
Jeff Shoate	CB	2007	Jimmy Spencer John Avery	RB	2000-03 1999
Kenoy Kennedy	S CB	2000-04	Dedrick Dodge	S	1997
Tito Paul Clifford Hicks	CB	1998 1995	Rod Bernstine	RB FB	1993-95 1991-92
Butler By'not'e	RB	1994	Robert Perryman Tony Dorsett	RB	1988-89
Gaston Green	RB	1991-92	Gene Lang	RB	1984-87
Elliot Smith Jeremiah Castille	CB CB	1990 1987-88	Lawrence McCutcheon Lonnie Perrin	RB RB	1980 1976
Scott Caldwell	RB	1987	Jim Kiick	RB	1976-77
Roger Jackson	DB CB	1982-85	Joe Dawkins	RB	1971-73
Cornell Gordon Jack Lentz	S	1970-72 1967-68	Willis Crenshaw Hub Lindsey	FB QB	1970 1968
Abner Haynes	HB	1965-66	Wendell Hayes	HB	1966-67
Billy Atkins	DB HB	1964 1963	Justin Rowland	HB	1962
Bobby Gaiters	ПВ	1903	Fred Bukaty Pete Mangum	FB LB	1961 1960
Domina Nach	DD	0000	34	LD	1000
Damien Nash Howard Griffith	RB FB	2006 1997-2001	Joshua Bell	СВ	2008
Aaron Craver	RB	1995-96	Cedric Cobbs	RB	2006
Charles Dimry Darren Carrington	CB DB	1991-93 1989	Reuben Droughns	RB	2002-04
Warren Marshall	RB	1987	Raymond Harris Tyrone Braxton	RB DB	2000 1987-93 '95-99
Wilbur Myers	S DB	1983	Nathan Poole	RB	1987-93, '95-99 1982-83, '85, '87
Bernard Jackson Bill West	CB	1977-80 1972	Gus Hollomon Don Stone	DB FB	1968-69 1961-64
Wandy Williams	ŔB	1969-70	Hardy Brown	ĹB	1960
Wendell Hayes	НВ	1965	35		
30		0000	Selvin Young	RB	2007-08
David Bruton Cory Boyd	S RB	2009 2008	Lenny Walls Jason Suttle	CB CB	2002-05 1999-2000
Mike Bell	RB	2007	John Granby	ĎB	1992
Terrell Davis	RB	1995-2002	Blake Ezor	RB	1990
Steve Sewell Jim Jensen	RB RB	1985-92 1977, '79-80	Ken Bell Larry Canada	RB FB	1986-89 1978-79, '81
Oliver Ross	RB	1973-75	Lonnie Perrin	RB	1977-78
Cookie Gilchrist Hewritt Dixon	RB FB	1967 1963-65	Clem Turner	RB RB	1970-72 1969
Clarence Walker	HB	1963	Henry Jones Jim Wright	HB	1964
31			Richard Dickinson	FB	1962-63
Darcel McBath	S	2009	Jim Sears Dave Rolle	HB FB	1961 1960
P.J. Pope	RB	2008	36		
Marviel Underwood Quentin Harris	S	2007 2006	Josh Barrett	S	2008-09
Kelly Herndon	CB	2002-04	Frank Robinson	CB	1992-93
Darryl Pounds	CB	2000 1997-99	Mark Haynes	CB DB	1986-89 1969-81
Derek Loville Rondell Jones	RB S	1997-99 1993-96	Billy Thompson Jim Stinnette	FB	1961-62
Victor Jones	RB	1992	Red Brodnax	FB	1960
Kerry Porter	RB	1990	37		
Mike Harden Zachary Dixon	CB RB	1980-88 1979	Alex Haynes	RB	2008
Mike Franckowiak	RB	1975-76	Calvin Lowry Cecil Sapp	S RB	2008 2003-07
Bo Hickey	FB	1967	Tyrone Poole	CB	2002
32			Tony Carter	FB	2001 1993, '97-99
LaMont Jordan	RB CB	2009 2007-08	Anthony Lynn Tim Hauck	RB S	1993, 97-99
Dré Bly Chris Young	S	2007-08	Kevin Guidry	CB	1988
Billy Jenkins	CB S S	2000-01	Steve Fitzhugh Steve Trimble	DB DB	1987 1981-83
Tony Veland Sammie Smith	S RB	1997 1992	Bob Wade	CB	1970
Jannino Officia	יוט	1332			

38		
Andrew Pinnock	FB	2008
Steve Cargile Mike Anderson	S RB	2006-07 2000-05
Reggie Rivers	RB	1991-96
Bruce Plummer	DB	1987-88, '90
Ben Norman	RB	1980
	S	2008-09
Vernon Fox Kyle Johnson	FΒ	2002-03
Kyle Johnson Ray Crockett	CB	1994-2000
Robert Delpino Darryl Russell	RB DB	1993 1987
Tom Smiley	RB	1969
Jesse Myles	RB CB	1983-84 1981
Roland Solomon	UD	1901
Curome Cox	S	2005-07
Jeff Shoate	CB CB	2004
Dale Carter	CB	1999
Darryl Hall Jeff Alexander	S RB	1993-94 1989, '92
Martin Rudolph	DB	1987
Charlie West	DB DB	1978-79 1977
Randy Rich Jack Gehrke	WR	1971
Grady Cavness Ron Lamb	CB	1969
Ron Lamb Brendan McCarthy	FB FB	1968 1968-69
Paul_Carmichael	HB	1965
Jay Dale Evans	HB	1961
Albert Carmichael Ted Wegert	HB FB	1960-61 1960
41		
Karl Paymah	СВ	2005-08
Johnathan Reese Deon Strother	RB RB	2004 1994
Greg Lewis	RB	1991
ROD LYTIE	RB	1977-83
Leroy Mitchell Eric Crabtree	CB FL	1971-73 1966-68
George Burrell	S	1969
Jerry Tarr Bob McNamara	E HB	1962 1960-61
42	ПБ	1900-01
Ryan Torain	RB	2008
Sam Brandon	S	2002-06
Detron Smith Leonard Russell	FB RB	1996-2001 1994
Muhammad Oliver	CB	1992
Charlie West	DB	1978
Billy Van Heusen Lonnie Wright	WR DB	1968-76 1966-67
Odell Barry	HB	1964-65
Al Frazier Albert Romine	HB HB	1961 1960
43	IID	1300
Herana-Daze Jones	S	2008
Roderick Rogers	S S S	2007-08
Izell Reese Derrick Clark	S RB	2002 1994
Steve Foley	DB	1976-86
Lonnie Hepburn	CB DB	1974
Pete Jaquess Bob Richardson	DB	1967-70 1966
Charles Marshall	HB	1962
John Nocera Frank Bernardi	CB DB	1963 1960
44 (RETIRED)	טט	1300
Floyd Little	НВ	1967-75
Miller Farr	DB	1965 1963
Bruce Starling	НВ	1963
45	0.5	0001.05
Roc Alexander Gary Downs	CB RB	2004-05 1995
Richard Shelton	CB	1989
Richard Shelton Steve Wilson	CB	1989 1982-88
Perry Smith	DB	1980-81

١	_		
	Jeff Severson	DB	1975
	Bill Laskey	LB	1973-75
	Tom Cassese	DB	1967
	Tom Cassese Lew Scott Jim McMillin	DB DB	1966 1964-65
	John Sklopan	HB	1963
	Goose Gonsoulin	DB	1960
	46	55	1000
	Spencer Larsen	ILB/FB	2008-09
	KaRon Coleman	RB	2000
	Bobby Micho	RB	1986
	Dave Preston	HB	1978-83
	John Rowser	DB	1974-76
	Terry Erwin	HB	1968
	Jim Summers	DB	1967
	John Griffin	HB	1964-66
	Norman Bass	DB	1964
	Bob Zeman	DB	1962-63
	Hardy Brown	LB	1960
	John Lynch	S	2004-07
	Ryan McNeil	CB	2003
	Darius Clark	S	2000-01
	Gerald Willhite	DB RB	1993 1982-88
	George Atkinson Tony Harris Paul Martha	DB WR	1979 1972 1970
	James Smith	S S	1970 1969
	John McGeever	DB	1962-65
	Mike Leach	TE/LS	2002
	George Coghill	S	1998-2001
	Lionel Washington	CB	1995-96
	Randy Robbins	DB	1984-91
	Earlie Thomas	DB	1975
	John Pitts Dale Hackbart	S S	1973-75 1973 1968
	Herman Lewis Alex Moore	DE RB	1968
	Nemiah Wilson	DB	1965-67
	Matt Dominguez	TE	2001
	Dennis Smith	S	1981-94
	Alvin Mitchell	S/WR	1970
	Neal Sweeney	FL	1967
	Glenn Glass	ĎB	1966
	Ben Hamilton	G/C	2001-09
	Artie Ulmer	LB	1999
	Jon Hesse	LB	1997
	Ray Jacobs	LB	1994-95
	John Sullins	LB	1992
	Jim Ryan	LB	1979-88
	Bobby Maples	C	1972-78
	Olen Underwood	LB	1971
	Carl Cunningham	LB	1967-70
	Jerry Hopkins	LB	1963-66
	Pat Lamberti Jr.	E	1961
	Fred Broussard	Ĉ	1960
	Jamie Winborn	LB	2007-08
	Keith Burns	LB	2005-06
	John Mobley	LB LB	1996-2003 1991-94
	Mike Croel Marc Munford Bob Swenson	LB LB	1987-90 1975-79, '81-83
	Mike Simone	LB	1972-74
	Bill Butler	LB	1970
	Tim Casey	LB	1969
	Gordon Lambert	LB	1969
	Dave Tobey	LB	1968
	Henry Sorrell	LB	1967
	Eugene Jeter	LB	1965-67
	Jim Fraser	LB	1964
	Leon Simmons	LB	1963
	Lee (Mike) Nichols	C	1960-61
	l e e e e e e e e e e e e e e e e e e e		

– Denver 🖏 Broncos –

BRONCOS ALL-TIME NUMERICAL ROSTER, CONT.

52		
Louis Green	LB	2008
lan Gold	LB	2000-03, '05-07
D.J. Williams	ĹΒ	2004
David Bowens	LB	1999
Dave Garnett	LB	1995
Richard Harvey	LB	1994
Jeff Mills	LB	1990-93
Ken Woodard	LB	1982-86
Dan MacDonald	LB	1987
Greg Bracelin	LB	1980
Mike Montler	C	1977
Randy Gradishar Ray Kubala	LB	1974-75
Ray Kubala	6	1964-67
Frank Jackunas	C C C	1963
James Barton Frank Kuchta	, L	1961-62 1960
	U	1300
53		
Niko Koutouvides	LB	2008
Louis Green	ĹΒ	2004-07
Johnny Rutledge	LB	2003
Bill Romanowski	LB	1996-2001
Danté Jones	LB	1995
Anthony Thompson Randy Gradishar	LB	1990
Randy Gradishar	LB	1976-83
Ken Criter	LB	1971-74
Roger LeClerc	,C_	1967
Don Gulseth	LB	1966
Tom Erlandson	LB	1962-65
Bob Hudson	LB	1960-61
54		
Andra Davis	ILB	2009
D.D. Lewis	LB	2003
Patrick Chukwurah	ĹB	2003, '05-06
Lee Woodall	ĹB	2003, 03 00
Nate Wayne	ĽΒ	1998-99
Britt Hager	ĽΒ	1995-96
Mitch Donahue	ĹΒ	1993-94
Keith Traylor	ĽΒ	1991-92
Keith Bishop	Č	1980, '82-89
Richard Baska	LB	1976-77
Mike Lemon	LB	1975
Ralph Cindrich	LB	1974
Chip Myrtle	LB	1967-72
Ron Sbranti	LB	1966
Ed Cummings	LB	1965
Larry Jordan	LB	1964
Ed (Wahoo) McDaniel	LB	1961-63
55		
D. I. Williams	I D	2005.00
D.J. Williams	LB	2005-09
Patrick Chukwurah Keith Burns	LB LB	2004 2000-03
Ken Brown	LB	1995
Glenell Sanders	LB	1994
John Kacherski	ĹB	1992
Rick Dennison	ĹB	1982-90
Bryant Winn	ĽΒ	1987
Art Smith	ĹΒ	1980
Ken Brown	Č	1979
Godwin Turk	LĎ	1976-78
Pete Duranko	DE	1967-70, '72-74
Archie Matsos	ĹΒ	1966
Marv Matuszak	LB	1964
Jim Fraser	LB	1962-63
56	01.0/0=	0000
Robert Ayers	OLB/DE	2009
Al Wilson	LB	1999-2006
Keith Burns	LB	1994-98
Michael Brooks	LB	1987-92
Mike Knox	LB	1987
Aaron Smith	LB	1984
Larry Evans Ray May	LB	1976-82
Nay Way Nan Parich	LB	1973-75
Don Parish	LB	1972
Dave Washington	LB	1971

	WILKICAL	IXODILIX,	20111.
2008 '05-07 2004 1999 1995	Jay Bachman Walter Highsmith Dave Behrman John Bramlett Jim Price	C C LB LB	1969-70 1968 1967 1965-66 1964
1994 990-93 982-86 1987 1980 1977 974-75 964-67 1963 961-62 1960	Mario Haggan Jordan Beck Jashon Sykes Allen Aldridge Dave Wyman Mark Murray Ty Allert Mike Ruether Matt Smith Tom Jackson Bob Geddes Fred Forsberg John Huard	LB LB LB LB LB LB LB LB LB LB LB LB LB L	2008-09 2007 2003-04 1994-97 1993 1991 1990 1988-89 1987 1973-86 1972 1968, '70-73 1967-69
2003 3-2001 1995 376-83 371-74 1966 362-65 360-61 2009 2007	Nate Webster Terry Pierce Steve Russ Elijah Alexander Scott Curtis Tim Lucas Steve Busick Rob Nairne Phil Olsen Tom Graham Bill McKoy Frank Richter Jack Work	LB LB LB LB LB LB LB LB LB LB LB LB LB L	2006-08 2003-04 1997, '99-2000 1992-95 1988-90 1987 1981-85 1977-80 1975-76 1973-74 1970-72 1967-69 1960
'05-06 2001 998-99 995-96 993-94 991-92 '82-89 976-77 1975 1974 967-72 1966 1965	Wesley Woodyard Taylor Whitley Donnie Spragan Glenn Cadrez Brett Wallerstedt Tim Lucas Kirk Dodge Darren Comeaux Mark Merrill Joe Rizzo Larry Kaminski	ILB G LB LB LB LB LB LB	2008-09 2005-04 1995-2000 1994 1987-93 1987-93 1982-86 1981-82 1974-80 1966-73
1964 961-63 005-09 2004 000-03 1995 1994 1992 982-90 1987	John Engelberger K.C. Jones Joe Burch Nick Subis Gerald Perry Paul Howard Bob Young Ernie Park Charlie Parker Ken Adamson	DE C C G G G G G G G	2005-08 1998-2000 1994 1991 1988-90 1973-75, '77-86 1966-70 1966 1965 1960-62
1980 1979 976-78 '72-74 1966 1964 962-63	Gerard Warren Ellis Johnson Eric Floyd Bob Meeks Andre Townsend Arland Thompson Tom Lyons Bob Vaughan Bill Keating Charles Gavin	DT DT G G DE G G DT DE	2005-06 2004 1995 1992-94 1984-90 1980 1971-76 1968 1966-67 1960-63
994-98 987-92 1987 1984 976-82 973-75 1972 1971	Casey Wiegmann Chris Myers Dan Neil Jeff Davidson Mike Freeman Tom Glassic Brian Goodman	C C/G C/G G G	2008-09 2005-07 1997-2004 1990-92 1984, '86-87 1976-83 1975

		DENVER C
Jerry Inman Ernie Barnes Jerry Stalcup Jim Eifrid Vaughn (Buddy) Alliston Jack Davis	DT G LB LB LB T	1966-71 1963-64 1961-62 1961 1960 1960
Dewayne Robertson Amon Gordon Tim Stuber David Diaz-Infante Richard Mercier Sean Farrell Mark Cooper Laval Short John Grant Dave Costa Melwood Guy Dave Strickland	DT DT G/C G/G G DT DE DT G	2008 2007 2004 1996-98, 2001 2000 1990-91 1983-87 1980 1973-79 1967-71 1961-62 1960
Erik Pears Lennie Friedman Ralph Tamm Jon Melander Scott Beavers Billy Bryan Harvey Goodman Mike Schnitker George Gaiser Sam Brunelli John Hohman Bud McFadin	T G/C/T G C G G T G G DT	2006-08 2000-02 1995-96 1993-94 1990 1977-88 1976 1969-74 1968 1967 1965-66 1960-63
Cooper Carlisle Gary Zimmerman Monte Smith Walt Bowyer Glenn Hyde LeFrancis Arnold Lloyd Voss Jay Bachman Walter Highsmith George Tarasovic Don Shackelford John Denvir Joe Young	T T G DE G/C T C C DE G G E	2000-06 1993-97 1989 1983-84, '87-88 1976-81 1974 1972 1968, '70-71 1969 1967 1964 1962 1962
Lonie Paxton Tom Nalen Chuck Johnson Jim Juriga Carlos Scott Scott Garnett Brison Manor Jim O'Malley Bill Cottrell Larry Cox John Cash	LS TT CT DE DE DT E	2009 1994-2008 1992-93 1988-90 1987 1984 1977-83 1973-75 1972 1966-67 1961-62
Kory Lichtensteiger Mark Campbell Ken Lanier Doug Widell John Ayers Dean Miraldi Glenn Hyde Keith Uecker Steve Schindler Carl Schaukowitch George Goeddeke Raboth McCullough Jack Simpson John Hatley	CTTGGTGTGGGGBT	2008 1996 1994 1989-92 1987 1985 1984-85 1982-83 1977-78 1967-72 1962-65 1961 1960
Steven Harris Mario Fatafehi Reggie McElroy Russell Freeman	DT DT T T	2007 2003-04 1995-96 1992-94

٧	-81		
	Crawford Ker Brad Henke Larry Lee Rubin Carter Larron Jackson Steve Alexakos Sam Brunelli Tom Nomina Bill Roehnelt Gary Crane Ron McLean	G DE C DT G G G T LBB LDL	1991 1989 1987 1975-86 1971-74 1970 1966 1963-65 1961-62 1969 1967
	P.J. Alexander Michael Moore Mark Schlereth Darrell Hamilton David Jones Tony Colorito Brison Manor	T G G T OL NT DE	2003-05, '07 2001-02 1995-2000 1989-91 1987 1986 1984
	Seth Olsen Montrae Holland Tyson Clabo Trey Teague Jamie Brown Brian Sochia Dave Studdard Paul Smith Charlie Janerette Donald King	G G T T NT/DE T DT DT E	2009 2007 2004 1998-2001 1995-97 1991-92 1979-88 1968-78 1964-65 1960
	Russ Hochstein Chad Mustard Blake Brockermeyer Melvin Tuten Greg Kragen Jack Peavey Claudie Minor Wallace Dickey Jim Perkins Art Hauser Willie Smith	OL TE/T T T NT OL T T T T	2009 2007 2002-03 1999-2000 1985-93 1987 1974-82 1968-69 1962-64 1961 1960
	Herb Taylor Pat Murray Isaac Snell George Foster Brandon Winey Ernest Jones Keith Kartz Marsharne Graves Don Latimer Wayne Hammond Bob Kampa Sam Brunelli Richard Tyson Jerry Sturm Harold Smith	T G G T T DE C T DT DT G G C T	2009 2008 2007 2003-06 2001 1996-97 1987-94 1984 1978-83 1976 1974 1968-71 1967 1961-66
	Chris Kuper Cyron Brown Scott Adams Simon Fletcher Kevin Belcher Shawn Hollingsworth Kelvin Clark Henry Allison Martin Imhof Stan Rogers Mike Askea Walter Barnes Pat Matson Isaac Lassiter Robert Konovsky Gordon Holz	G DE T LB T T DE T DE E E DT	2006-09 1998-99 1997 1985-95 1987 1983 1979-81 1977 1976 1973 1967-1966-67 1962-64 1961 1960
	Ryan Harris	T	2007-09

BRONCOS ALL-TIME NUMERICAL ROSTER, CONT.

Cornell Green Ephraim Salaam Evan Pilgrim Harry Swayne Bill Schultz Harvey Salem Bill Lobenstein Dan Remsberg Winford Hood Jerry Baker Andy Maurer Scott Parrish Mike Current Lee Bernet Frank Atkinson Gordon Holz	T T OL T T DL T OT T DE DT	2004-05 2002-03 1999 1997-98 1995 1991 1987 1986-87 1984-85 1983 1977 1976 1967-75 1965-66 1964 1960-63	Jiii To Mi Le 73 Mi St Ch Ju Da St St St St St St
Chris Baker Adam Meadows Monsanto Pope Brian Habib Rulon Jones Kit Lathrop Bill Bain Ed Smith Rick Sharp Roger Shoals Rex Mirich Eldon Danenhauer	DL T DT T DE DE T T T DE	2009 2006 2002-05 1993-97 1980-88 1979 1976, '78 1973-75 1972 1971 1967-69 1960-65	Ro To M Sh Ri Je To Jii Da Eco Ro
Tyler Polumbus Kenard Lang Broderick Thompson Kirk Scrafford Ken Lanier Tom Neville Randy Moore Tom Drougas Steve Coleman Tom Domres Gordon Lambert Bob Breitenstein Harold Olson Leo T. Reed Jack Mattox William Yelverton William Danenhauer	T DE T T T DE DT DE DT LB T T T E E	2008-09 2006 1995-96 1993-94 1981-92 1976 1974 1974 1971-72 1968 1965-67 1963-64 1961 1960	Rii Na Ch Ch Ke Sc Ar Pa To Mi St St Bil Da Mi
Brandon Gorin Dylan Gandy Larry Birdine Dwayne Carswell Tony Jones Karl Mecklenburg Greg Boyd Lyle Alzado Alden Roche Larry Cox Jim Thompson Dick Guesman Anton Peters Jack Mattox Carl James Larpenter	T G DE G T LB DE DE DT T/K T G	2009 2008 2007 2005 1997-2000 1983-94 1980-82 1971-78 1970 1968 1965 1964 1963 1962 1960-61	Bil Da St Ac Ke Bil Ma Da Pa Va To La Za Or
Ryan Clady Matt Lepsis Larry Jackson Don Maggs Archie Harris Winford Hood Rich Stachowski Brian Clark Bruce Radford Marv Montgomery Ken Criter	T T DE T OL G DE T DE T LB	2008-09 1998-2007 1998-2007 1993-94 1987 1986-88 1983 1982 1979 1971-76 1969-70	La Ja Ot Da Ra Ra Mi Sc Tra Ju W

MERICAL	ROSTER,	CONT.
Jim White Tom Cichowski Marvin Davis Leroy Moore	DE T DT DE	1976 1968-69 1966 1964-65
Marcus Thomas Steve Herndon Chris Banks Jumpy Geathers Dave Widell Stefan Humphries Steve Bryan Barney Chavous Carter Campbell John Gonzaga	DL G G DT G G LB/DE DE DE G	2007-09 2001-03 1998-99 1996 1990-94 1987-88 1987 1973-85 1971 1966
Rod Smith Tony Kimbrough Mark Jackson Shane Swanson Ray Alexander Rick Upchurch Jerry Simmons Tom Buckman Jimmy Jones Dan LaRose Ed Cooke Ron Nery Tom Rychlec	WR WR WR WR WR TE DE DE E	1995-2007 1993-94 1986-92 1987 1984 1975-83 1971-74 1969 1968 1966-65 1963
Richard Quinn Nate Jackson Charlie Adams Chris Cole Keith Poole Scottie Montgome Andre Cooper Patrick Jeffers Todd Kinchen Mike Pritchard Barry Rose Kitrick Taylor Shannon Sharpe Steve Watson Bob Adams Billy Masters Dave Washington Max Leetzow Bill Jessup	TE TE WR WR WR WR WR WR WR WR WR TE TE DE E	2009 2007-08 2004-06 2003 2001 2000 1999-2000 1997 1998 1993 1993 19993 1999-91 1979-87 1975-74 1968 1968-66 1960
Darrell Jackson Stephen Alexander Adrian Madise Kevin Kasper Billy Miller Marcus Nash David Gamble Patrick Jeffers Vance Johnson Tony Kimbrough Laron Brown Zach Thomas Orlando McDaniel Larry Brunson Jack Dolbin Otto Stowe Dwight Harrison Dave Pivec Robert Scarpitto	WR WR/TE WR WR WR WR WR WR	2008 2005-07 2003-04 2001-02 1999-2000 1998-99 1996 1985-93, '95 1983 1987 1983-84 1980 1975-79 1974 1971-72 1969 1962-67
Mike Leach Scottie Montgome Travis McGriff Justin Armour Willie "Flipper" And	WR WR	2003-08 2001-02 1999-2001 1998 1997

Anthony Miller Melvin Bonner Michael Young Sam Graddy Rick Massie John Sawyer Wade Manning Jim Whalen Dave Washington Ray Jacobs Don Joyce John Pyeatt	WR WR WR WR TE TE TE DT E HB	1994-96 1993 1989-92 1987-88 1987-88 1987-88 1981-82 1970-71 1968 1963-66 1962 1960
Brandon Lloyd Javon Walker Wesley Duke Shannon Sharpe Chris Cole Ricky Nattiel Clint Sampson Vince Kinney John Schultz Gene Washington Rod Sherman Mike Haffner Lou Andrus Jason Franci Jim Thibert Matt Snorton Jatt Shorton Jatt Shorton Jabert Day	WR WE TE WR WR WR WR WR ELB ELTE HET	2009 2006-07 2005 1992-99, 2002-03 2000-01 1987-91 1983-86 1978-79 1976-77 1973 1973 1972 1968-70 1966 1965 1966 1965 1964 1961
Chad Mustard Ashley Lelie Phil McGeoghan Eddie Kennison Chafie Fields Robert Brooks Chris Doering Willie Green Jeff Wilner Derek Russell Tim Stallworth Chris Woods Rick Massie Joey Hackett Mike Barber Don Summers Ron Egloff John Mosier Tom Beer Larry Jordan James Greer	TE/T WR WR WR WR WR WR WR TE TE TE TE TE LB E	2006-08 2002-05 2001 2001 2000 2000 1999 1997-98 1995-1991-94 1990 1988 1987-88 1986 1985-1984-85 1984-85 1977-83 1977-83 1971-1967-69 1962 1960
Edell Shepherd Brian Clark Patrick Hape Byron Chamberlain Jeff Campbell Arthur Marshall Barry Johnson Chris Verhulst Pat Kelly Mitch Andrews Butch Johnson Dean Barnett Emery Moorehead John Schultz Marv Frazier Jim Krieg Jerry Hendren Bobby Moten Stan Fanning Don Carothers	WR WR TE WR WR TE TE TE WR WR WR WR WR TE TE	2008 2007 2001-004 1995-2000 1994 1992-93 1991 1990 1988 1987 1984-85 1983 1980 1978 1978 1973-75 1972 1970 1968 1964
Jeb Putzier David Kircus Ed McCaffrey Cedric Tillman	TE WR WR WR	2008 2006 1995-2003 1992-94

Y	~si		
	Paul Green Pat Kelly Jason Johnson Bobby Micho James Wright Bill Larson Bob Moore Boyd Brown John Hoffman Rich Jackson Lionel Taylor	TE TE WR RB TE TE TE DE DE E	1989 1989 1988 1986-87 1980-85 1980 1978-76 1972 1967-72 1960-66
	Tony Scheffler Jeb Putzier Desmond Clark Sir Mawn Wilson Mike Sherrard Jerry Evans Russell Payne Clarence Kay Riley Odoms Al Denson Eugene Prebola Pat Epperson	TE TE WR WR TE TE TE FL E	2006-09 2002-05 1999-2001 1997 1996 1993-95 1987 1984-91 1972-83 1964-70 1961-63 1960
	Daniel Graham Nate Jackson Dwayne Carswell Reggie Johnson Kerry Locklin Orson Mobley Keli McGregor Dave Logan Clay Brown Gordon Bowdell John Embree Andre White Max Wettstein Gary Henson Bill Groman Kenneth Carpenter	TE TE TE TE TE WR TE WR WR E E HB	2007-09 2005-06 1994-2004 1991-93 1987 1986-90 1985 1984 1983 1971 1969-70 1967 1966 1964 1963
	Kenny Peterson Paul Carrington Darius Holland Jerry Johnson Neil Smith Dan Williams Ron Holmes Freddie Gilbert	DL DE DT DE DE DE DE	2006; '08-09 2007 2003-04 2000-01 1997-99 1993-96 1989-92 1986-88
	Ronald Fields Ebenezer Ekuban Chester McGlockton Alfred Williams Troy Wilson Willie Oshodin Warren Powers Jeff Tupper	DL DE DT DE DE DE DE	2009 2005-08 2001-02 1996-99 1995 1992-95 1989-91 1987
	Elvis Dumervil Marco Coleman Bertrand Berry Lester Archambeau Dave Wyman Ron Geater Alphonso Carreker	OLB/DE DE DE DE LB DE DE	2006-09 2004 2001-03 2000 1994-95 1992 1989, '91
	Nic Clemons Antwon Burton Trevor Pryce James Jones Ronnie Haliburton	DT DT DE/DT DE LB	2008 2006-07 1997-2005 1995 1990-92
	Jarvis Moss Luther Elliss	OLB/DE DT	2007-09 2004

BRONCOS ALL-TIME NUMERICAL ROSTER, CONT.

Luis Almanzar Lional Dalton Leon Lett Keith Traylor Jeff Robinson Jim Szymanski	DT DT DT DT DE DE	2003 2002 2001 1997-2000 1993-96 1991-92	Boss Bailey Kenny Peterson Simeon Rice Demetrin Veal Keith Washington Mike Lodish Darren Drozdov Karl Mecklenburg*	LB DE DE DT DE DT LB	2008 2007 2007 2004-06 2001-02 1995-2000 1993-94 1992
Darrell Reid Josh Shaw Sam Adams Marco Coleman	OLB/DE DT DT DE	2009 2008 2007 2005	Bruce Klostermann *wore #97 for one gai	LB	1987-89
Anton Palepoi Kavika Pittman Paul Grasmanis Marvin Washington Michael Dean Perry Alphonso Taylor Jeroy Robinson Steve Bryan Tim Joiner	DE DE DT DE DT DT LB LB/DE LB/DE	2004 2000-02 1999 1998 1995-97 1993 1997-88 1987-88	Ryan McBean Josh Mallard Courtney Brown Reggie Hayward Maa Tanuvasa Ted Washington Ricky Hunley	DL DT DE DE DT/DE NT LB	2009 2007 2005-06 2001-04 1995-2000 1994 1984-87
Tim Crowder Michael Myers Dorsett Davis Harald Hasselbach Kenny Walker Jake McCullough	DE DT DT DE DE DE	2007-08 2005-06 2002-04 1994-2000 1991-92 1989-90	Vonnie Holliday Alvin McKinley Raylee Johnson Daryl Gardener Montae Reagor Seth Joyner David Richie Shane Dronett David Galloway	DL DT DE DT DE LB DT DT	2009 2007 2004 2003 1999-2003 1997 1997 1992-95
Le Kevin Smith	DL	2009	Shawn Knight Ray Woodard	NT DE	1988 1987

BRONCOS ALL-TIME PRACTICE SQUAD ROSTER

List includes players who spent time on the practice/developmental squad since its creation in 1989.

Key: *Made a team's 53-man roster during a season; **Became a starter in his NFL career; †Made at least one Pro Bowl; Current players.

		A	
Joe Abdullah Charlie Adams* Jeremy Akers Curtis Alexander Luis Almanzar* Matthias Askew*	RB WR G RB DT DT	Pacific Hofstra 20 Notre Dame Alabama Southwest Missouri St. Michigan State	1997 02-03 1999 1998 2003 2008
		В	
Jamie Baisley Lance Ball Chris Banks* Josh Barrett** D'Anthony Batiste Steve Baylark Santonio Beard Scott Beavers* Joshua Bell** Thump Belton* Randy Bierman Jon Blackman Cory Boyd* Michael Bozeman Ronnie Bradford** Marquez Branson Carlton Brewster Kris Briggs Cyron Brown* DeAuntae Brown Greg Brown Jonathan Brown Keith Brown	RB G S T RB RB OL T RB DT CB TE WR RB DT CB S DE RB	Indiana Maryland Kansas Arizona State Louisiana-Lafayette Massachusetts Alabama Georgia Tech Baylor Syracuse Illinois Purdue South Carolina Mississippi Colorado Central Arkansas Ferris State Southern Methodist Western Illinois Central State (Ohio) Texas Tennessee UCLA	2000 2009 1997 2008 2009 2008 2004 1990 2006 1997 2000 2007 2007 2004 2001 2001 2001 1999 2000

Josh Buhl Joe Burch* Bryce Burnett Antwon Burton* Hillary Butler*	C TE DT LB	Kansas State Texas Southern San Jose State Temple Washington	2005 1994 1995 2006-07 1997-98
		C	
Steve Cargile* Tony Carter** Dwayne Carswell† Byron Chamberlain† Tyson Clabo* Brian Clark* Darius Clark* Cedric Cobbs* George Coghill* KaRon Coleman* Andre Cooper* Curome Cox* Romar Crenshaw	S CB TE TE G WR S RB S RB WR S WR	Columbia Florida State Liberty Wayne State Wake Forest North Carolina State Duke Arkansas Wake Forest Stephen F. Austin Florida State Maryland S.E. Oklahoma State	2000-01 2005 1997 2000 1998 2004-05
		D	
David Diaz-Infante* Matt Dominguez* \ Kevin Drake Wesley Duke*	C/G WR/TE WR TE	San Jose State Sam Houston State Alabama-Birmingha Mercer	1995 2001 m 2000 2005
		E	
Nick Eason* Jamal Ellis Mitch Erickson Paul Ernster* Greg Eslinger* Blake Ezor*	DT CB G K/P C RB	Clemson Duke South Dakota State Northern Arizona Minnesota Michigan State	2004 1995-96 2008-09 2005 2007-08 1990

		F	
John Feugill Mark Fenton Dan Finn Mark Flythe John Paul Foschi* Jayson Foster	T G G DE TE WR	Maryland Colorado Northern Arizona Penn State Georgia Tech Georgia Southern	2000-01 2007 1998 1992 2004 2008
		G	
Tom Gallagher David Gamble* George Gause Ron Geater* Don Gibson Cory Gilliard Amon Gordon** Bucky Greeley Louis Green* Paul Green* Reggie Green	OL WR DE NT NT S DT C LB TE G	Washington New Hampshire South Carolina Iowa USC Ball State Stanford Penn State Alcorn State USC Florida	1994 1997 2005 1992 1991 1997 2006 1996 2003-04 1989 1996
Darrell Hackney*	QB	Alabama-Birmingham	2007-08
Andre Hall* Ken Hall Ricky Hall Darrell Hamilton* Olaf Hampel Atnaf Harris Steven Harris* Herb Haygood* Pat Hegarty Brad Henke* Kelly Herndon** Steve Herndon* Chris Howard* Rob Hunt Robert Hunt	RB T WR T OL WR DT WR DT CB RB C/G	South Florida Fresno State Virginia Tech North Carolina No college Cal State Northridge Florida Michigan State Texas-El Paso Arizona Toledo Georgia Michigan North Dakota State Virginia	2006 1994 2001 1989 1993
		J	
Corey Jackson* Larry Jackson* Nate Jackson* Shane Jasper Barry Johnson* D.J. Johnson Jim Johnson Kyle Johnson** Chris Jones John Jones	DE DE TE/WR LB WR DB T FB S G	Nevada Texas A&M Menlo College UCLA Maryland Jackson State Michigan State Syracuse Clemson Kansas	2005 1995 2003 1995 1991 2009 1992 2003 1999 1996
John Kacherski*	LB	Ohio State	1992
Doug Karczewski Braxton Kelley Kliff Kingsbury*	G ILB QB	Virginia Kentucky Texas Tech	1999 2009 2005
Michael Lies	Т	Kansas	2001
		M	
Matt Mauck* Glenn Martinez* Grant Mattos* Viliami Maumau* Ryan McCoy Paris McCurdy Marquay McDaniel Phil McGeoghan* Bryant McNeal	QB WR WR DT DE LB LB WR WR	Louisiana State Saginaw Valley State Southern California Colorado Oklahoma State Houston Ball State Hampton Maine Clemson	2004 2007 2004 1998-99 2008 1994 1990 2007 2001 2004

Jeff Mickel Billy Miller** V Brandon Miree* Scottie Montgomery* Jason Moore* Shawn Moore* Rashod Moulton Mark Murray* Chris Myers*	OL VR/TE RB WR S QB CB LB C/G	Pittsburgh Duke 20 San Diego State Virginia	1989 1999 2005 00-01 1999 1991 08-09 1991 2005
Tom Nalen†	C	Boston College	1994
Damien Nash*	RB	Missouri	2006
Doug Nienhuis	T	Oregon State	2006
Tori Noel	S	Tennessee	1998
Scot Osborne	TE	William & Mary	2001
Willie Oshodin*	DE	Villanova	1992
Brent Parkinson	OL	USC Northern Arizona Colorado State Northern Iowa Bowling Green State Virginia Tech Louisiana State Colorado State	1991
Preston Parsons*	QB		2006
Erik Pears**	T		2005
Everette Pedescleaux	DL		2009
P.J. Pope**	RB		2008
Carlton Powell	DL		2009
Marcus Price	T		1996
Greg Primus	WR		1993
Antwaun Rogers	CB	Purdue Wisconsin 20 New Mexico Montana Colorado State WiscStevens Point Clemson	2005
Roderick Rogers*	S		07-08
D.J. Renteria	DT		2004
Chase Raynock	T		2000
Frank Rice	WR		2002
Barry Rose*	WR		1993
Glenn Rountree	G		1999
Blaine Saipaia* Ron Sancho Cecil Sapp* Jason Scukanec Josh Sewell Jeff Shoate* Rod Smith† Donnie Spragan** Tim Stallworth* Deon Strother* John Sullins* Jason Suttle* Justin Swift* Jashon Sykes**	C LB RB C C/G CB WR LB WR RB LB CB LB	Brigham Young Nebraska San Diego State Missouri Southern Stanford Washington State USC Alabama	2003 1989 03-04 2002 2004 2006 1994 2001 1990 1994 1992 -2000 1999 2002
Maa Tanuvasa**	DL	Hawaii	1995
Cedric Tillman*	WR	Alcorn State	1992
Mark Thomas	TE	North Carolina State	2001
Marvin Thomas	DE	Memphis	1998
Brad Trout	S	Valdosta State	1999
Chad Upshaw		Buffalo	2007
		V	
Bradlee Van Pelt*	QB	Colorado State	2004
Cameron Vaughn	LB	Louisiana State	2006
Tony Veland*	S	Nebraska	1996



BRONCOS ALL-TIME PRACTICE SQUAD ROSTER, CONT.

Clarence Williams	TE	Washington State	1993
Kevin Williams	RB	UCLA	1993
Wayne Williams	RB	Florida	1989
Matthew Willis**	WR	UCLA	2008-09
Sir Mawn Wilson*	WR	Syracuse	1997
Travis Wilson*	WR	Oklahoma	2008
		Y	
Phil Yeboah-Kodie	LB	Penn State	1996
Chris Young*	S	Georgia Tech	2002

ALL-TIME PRACTICE SQUAD ROSTER, BY YEAR

List includes players who spent time on the practice/developmental squad since its creation in 1989. came a starter in his NFL career; †Made at least one Pro Bowl.

Key: *Made a team	i's 53-m	an roster during a season; **Bec
Paul Green*	TE	USC
Darrell Hamilton	T	North Carolina
Pat Hegarty	QB	Texas-El Paso
Brad Henke	NT	Arizona
Jeff Mickel	OL	Eastern Washington
Ron Sancho	LB	Louisiana State
Wayne Williams	RB	Florida
Scott Beavers*	0L	Georgia Tech
Blake Ezor	RB	Michigan State
Paris McCurdy	LB	Ball State
Tim Stallworth*	WR	Washington State
Don Gibson	NT	USC
Barry Johnson*	WR	Maryland
Shawn Moore*	QB	Virginia
Mark Murray*	LB	Florida
Brent Parkinson	OL	USC
Mark Flythe	DE	Penn State
Ron Geater*	NT	Iowa
Jim Johnson	T	Michigan State
John Kacherski*	LB	Ohio State
Willie Oshodin*	DE	Villanova
John Sulliins*	LB	Alabama
Cedric Tillman*	WR	Alcorn State
Ronnie Bradford**	CB	Colorado
Olaf Hampel	OL	No college
Greg Primus	WR	Colorado State
Barry Rose*	WR	Wisconsin-Stevens Point
Clarence Williams	TE	Washington State
Kevin Williams	RB	UCLA
Joe Burch* Dwayne Carswell† Tom Gallagher Ken Hall Ryan McCoy Tom Nalen† Rod Smith† Deon Strother*	C TE OL T LB C WR RB	Texas Southern Liberty Washington Fresno State Houston Boston College Missouri Southern Southern California
Bryce Burnett	TE	San Jose State
Byron Chamberlain†	TE	Wayne State

ne a starter in his NFL care	oi, fiviaue at ic	ast one i to bowl.
David Diaz-Infante* Jamal Ellis	C/G CB	San Jose State Duke
Larry Jackson* Shane Jasper	DE LB	Texas A&M UCLA
Maa Tanuvasa**	DL	Hawaii
Phil Yeboah-Kodie	LB 1996	Penn State
		D 10
Joe Abdullah Jamal Ellis	RB CB	Pacific Duke
Bucky Greeley	C	Penn State
Reggie Green John Jones	G G	Florida Kansas
Marcus Price Tony Veland*	T S	Louisiana State Nebraska
Larry Wallace	WR	USC
	1997	
Chris Banks* Randy Bierman	G OL	Kansas Illinois
Hillary Butler*	LB	Washington
George Coghill* David Gamble*	S WR	Wake Forest New Hampshire
Cory Gilliard Sir Mawn Wilson*	S WR	Ball State Syracuse
Oli Wawii Wiisoli	1998	Syracusc
Curtic Alexander		Alahama
Curtis Alexander Hillary Butler*	RB LB	Alabama Washington
Hillary Butler* Andre Cooper*	RB LB WR	Washington Florida State
Hillary Butler* Andre Cooper* Dan Finn Chris Howard*	RB LB WR G RB	Washington Florida State Northern Arizona Michigan
Hillary Butler* Andre Cooper* Dan Finn	RB LB WR G	Washington Florida State Northern Arizona
Hillary Butler* Andre Cooper* Dan Finn Chris Howard* Viliami Maumau*	RB LB WR G RB DT S DE	Washington Florida State Northern Arizona Michigan Colorado
Hillary Butler* Andre Cooper* Dan Finn Chris Howard* Viliami Maumau* Tori Noel Marvin Thomas	RB LB WR G RB DT S DE	Washington Florida State Northern Arizona Michigan Colorado Tennessee Memphis
Hillary Butler* Andre Cooper* Dan Finn Chris Howard* Viliami Maumau* Tori Noel Marvin Thomas Jeremy Akers	RB LB WR G RB DT S DE	Washington Florida State Northern Arizona Michigan Colorado Tennessee Memphis
Hillary Butler* Andre Cooper* Dan Finn Chris Howard* Viliami Maumau* Tori Noel Marvin Thomas Jeremy Akers Jonathan Brown Robert Hunt	RB LB WR G RB DT S DE 1999 G DE G/T	Washington Florida State Northern Arizona Michigan Colorado Tennessee Memphis Notre Dame Tennessee Virginia
Hillary Butler* Andre Cooper* Dan Finn Chris Howard* Viliami Maumau* Tori Noel Marvin Thomas Jeremy Akers Jonathan Brown	RB LB WR G RB DT S DE	Washington Florida State Northern Arizona Michigan Colorado Tennessee Memphis Notre Dame Tennessee
Hillary Butler* Andre Cooper* Dan Finn Chris Howard* Viliami Maumau* Tori Noel Marvin Thomas Jeremy Akers Jonathan Brown Robert Hunt Chris Jones Doug Karczewski Viliami Maumau*	RB LB WR G RB DT S DE 1999 G G G T S G DT	Washington Florida State Northern Arizona Michigan Colorado Tennessee Memphis Notre Dame Tennessee Virginia Clemson Virginia Colorado
Hillary Butler* Andre Cooper* Dan Finn Chris Howard* Viliami Maumau* Tori Noel Marvin Thomas Jeremy Akers Jonathan Brown Robert Hunt Chris Jones Doug Karczewski Viliami Maumau* Billy Miller** Jason Moore*	RB LB WR G RB DT S DE 1999 G DE G/T S G DT WR/TE S	Washington Florida State Northern Arizona Michigan Colorado Tennessee Memphis Notre Dame Tennessee Virginia Clemson Virginia Colorado USC San Diego State
Hillary Butler* Andre Cooper* Dan Finn Chris Howard* Viliami Maumau* Tori Noel Marvin Thomas Jeremy Akers Jonathan Brown Robert Hunt Chris Jones Doug Karczewski Viliami Maumau* Billy Miller** Jason Moore* Glenn Rountree Jason Suttle*	RB LB WR G RB DT S DE 1999 G DE G/T S G DT WR/TE S G CB	Washington Florida State Northern Arizona Michigan Colorado Tennessee Memphis Notre Dame Tennessee Virginia Clemson Virginia Colorado USC San Diego State Clemson Wisconsin
Hillary Butler* Andre Cooper* Dan Finn Chris Howard* Viliami Maumau* Tori Noel Marvin Thomas Jeremy Akers Jonathan Brown Robert Hunt Chris Jones Doug Karczewski Viliami Maumau* Billy Miller** Jason Moore* Glenn Rountree Jason Suttle* Justin Swift*	RB LB WR G RB DT S DE 1999 G DE G/T S G DT WR/TE S G CB TE	Washington Florida State Northern Arizona Michigan Colorado Tennessee Memphis Notre Dame Tennessee Virginia Clemson Virginia Colorado USC San Diego State Clemson Wisconsin Kansas State
Hillary Butler* Andre Cooper* Dan Finn Chris Howard* Viliami Maumau* Tori Noel Marvin Thomas Jeremy Akers Jonathan Brown Robert Hunt Chris Jones Doug Karczewski Viliami Maumau* Billy Miller** Jason Moore* Glenn Rountree Jason Suttle* Justin Swiff* Brad Trout Edwin Watson	RB LB WR GRB DT S DE 1999 GP GF S GT WR/TE S GCB TE S RB	Washington Florida State Northern Arizona Michigan Colorado Tennessee Memphis Notre Dame Tennessee Virginia Clemson Virginia Colorado USC San Diego State Clemson Wisconsin Kansas State Valdosta State Purdue
Hillary Butler* Andre Cooper* Dan Finn Chris Howard* Viliami Maumau* Tori Noel Marvin Thomas Jeremy Akers Jonathan Brown Robert Hunt Chris Jones Doug Karczewski Viliami Maumau* Billy Miller** Jason Moore* Glenn Rountree Jason Suttle* Justin Swift* Brad Trout	RB LB WR G RB DT S DE 1999 G DE G/T S G DT WR/TE S G CB TE S	Washington Florida State Northern Arizona Michigan Colorado Tennessee Memphis Notre Dame Tennessee Viriginia Clemson Virginia Colorado USC San Diego State Clemson Wisconsin Kansas State Valdosta State



ALL-TIME PRACTICE SQUAD ROSTER, BY YEAR, CONT.

ALL- I IIVIE	FRA	CTICE SQU
	2000	
Jamie Baisley Jon Blackman DeAuntae Brown Keith Brown Darius Clark* KaRon Coleman* Kevin Drake John Feugill Steve Herndon* Scottie Montgomery* Jason Suttle*	LB T CB RB S RB WR T G WR CB	Indiana Purdue Central State (Ohio) UCLA Duke Stephen F. Austin Alabama-Birmingham Maryland Georgia Duke Wisconsin
	2001	
Cyron Brown* Greg Brown Darius Clark* Matt Dominguez* John Feugill Ricky Hall Kelly Herndon** Michael Lies Phil McGeoghan* Scottle Montgomery* Scott Osborne Donnie Spragan** Mark Thomas Austin Wheatley	DT S S WR/TE T WR CB T WR TE LB TE	Western Illinois Texas Duke Sam Houston State Maryland Virginia Tech Toledo Kansas Maine Duke William & Mary Stanford North Carolina State
	2002	
Charlie Adams* Herb Haygood* Frank Rice Jason Scukanec Jashon Sykes** Chris Watton Chris Young*	WR WR C LB G S	Hofstra Michigan State Colorado State Brigham Young Colorado Baylor Georgia Tech
	2003	
Charlie Adams* Luis Almanzar* Louis Green* Atnaf Harris Nate Jackson* Kyle Johnson** Blaine Saipaia* Cecil Sapp* Chris Watton Brandon Williams	WR DT LB WR WR FB C RB G CB	Hofstra Southwest Missouri St. Alcorn State Cal State Northridge Menlo College Syracuse Colorado State Colorado State Baylor Michigan
Santonio Beard Kris Briggs Tyson Clabo* Curome Cox* Romar Crenshaw Nick Eason* John Paul Foschi* Louis Green* Grant Mattos* Matt Mauck* Bryant McNeal D.J. Renteria Cecil Sapp* Josh Sewell Bradlee Van Pelt*	RB RB G CB WR DT LB WR QB DET RB C/G QB	Alabama Southern Methodist Wake Forest Maryland S.E. Oklahoma State Clemson Georgia Tech Alcorn State Southern California Louisiana State Clemson New Mexico Colorado State Nebraska Colorado State
Josh Buhl Cedric Cobbs* Curome Cox*	LB RB S	Kansas State Arkansas Maryland

י ט	NOSIER,	ы	TEAR, CONT.
Pau Geo Rot Cor Klif Bra Chr Erik	sley Duke* Il Ernster* orge Gause o Hunt ey Jackson* f Kingsbury* ndon Miree* is Myers* t Pears** waun Rogers	TE K/P DE C/G DE QB RB C/G T CB	Mercer Northern Arizona South Carolina North Dakota State Nevada Texas Tech Pittsburgh Miami (Fla.) Colorado State Purdue
	D. II		
Ant Ste Bria Am And Rob Dar Dou Pre Jeff	Imp Belton* won Burton* ve Cargile* an Clark* on Gordon** dire Hall* o Hunt nien Nash* ug Nienhuis* ston Parsons* i Shoate* neron Vaughn	FB DT S WR DT RB G/C RB T QB CB LB	Syracuse Temple Columbia North Carolina State Stanford South Florida North Dakota State Missouri Oregon State Northern Arizona San Diego State Louisiana State
		2007	7
Car Ant Ste Gre Mai Ste Gle Mai Roo Cha	chael Bozeman Iton Brewster won Burton* ve Cargile* g Eslinger* rk Fenton rrell Hackney* ven Harris* rnn Martinez* rquay McDaniel derick Rogers* td Upshaw f Washburn	DT WR DT S C QB DT WR S T T	Mississippi Ferris State Temple Columbia Minnesota Colorado Alabama-Birmingham Florida Saginaw Valley State Hampton Wisconsin Buffalo The Citadel
		2008	3
Jos Ste Jos Cor Mit Gre Jay Dar Ste Rya Ras P.J. Roo Mai	tthias Askew* h Barrett** ve Baylark hua Bell** y Boyd* ch Erickson g Eslinger* son Foster rell Hackney* ven Harris* in McBean** shod Moulton Pope** lerick Rogers* tthew Willis** vis Wilson*	DT S RB CB RB G C WR QB DT CB RB S WR	Michigan State Arizona State Massachusetts Baylor South Carolina South Dakota State Minnesota Georgia Southern Alabama-Birmingham Florida Oklahoma State Fort Valley State Bowling Green State Wisconsin UCLA Oklahoma
		2009)
D'A Mai Ton Mit D.J Bra Ras Eve Car Dar	ince Ball Inthony Batiste rquez Branson y Carter** ch Erickson Johnson* xton Kelley shod Moulton rette Pedescleaux lton Powell ius Walker tthew Willis**	RB T TE CB G DB ILB CB DL DL RB WR	Maryland Louisiana-Lafayette Central Arkansas Florida State South Dakota State Jackson State Kentucky Fort Valley State Northern Iowa Virginia Tech Notre Dame UCLA



1959

AUGUST 14 — First American Football League organizational meeting held in Chicago. Denver, with Bob Howsam as its principal owner, named as a charter member along with New York, Dallas, Los Angeles, Minneapolis and Houston. **NOVEM-**BER 22 — First player selection draft held through 32 rounds. Denver's first pick is Roger LeClerc, center, Trinity. DECEM-**BER 1** — Dean Griffing named general manager of the Broncos.

1960

JANUARY 1 — Frank Filchock named first head coach of the Broncos. JANUARY 30 — Denver placed in AFL's western division with Dallas, Oakland and Los Angeles. JULY — First Bronco training camp opens at Colorado School of Mines. SEPTEMBER 9 — After losing all five pre-season games, the Broncos become the first AFL victor when they defeat the Patriots in Boston in history's first AFL game, 13-10. Attendance — 21,597. OCTOBER 2 — Broncos play first home game in Bears Stadium, defeat Oakland, 31-14, before crowd of 18,372. DECEMBER — Offensive End Lionel Taylor, Defensive Tackle Bud McFadin and Safety Goose Gonsoulin all named to first official all-AFL team.

1961

MAY 26 — Bob and Lee Howsam, original principal owners of the Broncos, sell their stock to a new syndicate headed by Cal Kunz and Gerry Phipps. JUNE 1 — Cal Kunz named president and operating head of Empire Sports. DECEMBER — Lionel Taylor sets professional record with 100 pass receptions for season. Taylor and Bud McFadin named to all-AFL team. **DECEMBER** — Frank Filchock released as Broncos head coach.

1962

FEBRUARY 1 — Jack Faulkner hired as Broncos head coach. JULY 1 — Dean Griffing released as Broncos general manager. Faulkner named to dual post as head coach and general manager. JULY — Public burning ceremony of Broncos' notorious vertically striped socks at Broncos' intra squad game. DECEMBER — Jack Faulkner named coach of the year in AFL. Gene Mingo sets professional field goal record of 27 in a season. Eldon Danenhauer, Lionel Taylor, Goose Gonsoulin and Bob Zeman named to all-AFL team.

1963

DECEMBER — Billy Joe named AFL Rookie of the Year. Goose Gonsoulin is the only Bronco to make the all-AFL team. Lionel Taylor wins fourth consecutive pass receiving title

1964

JANUARY — Broncos and Jets complete historic nine-player trade, largest ever made in the AFL. Broncos send Gene Prebola, Wahoo McDaniel, Gordy Holz and Bob Zeman to Jets for Dick Guesman, Ed Cooke, Charlie Janerette, Jim Price and Sid Fournet. OCTOBER 4 — Jack Faulkner released as head coach. OCTOBER 5 — Mac Speedie accepts appointment as interim head coach. DECEMBER 12 — Mac Speedie named head coach. DECEMBER — Jim Fraser wins third consecutive punting title. Willie Brown named to all-AFL team.

1965

FEBRUARY 15 — Gerald and Allan Phipps purchase 52 percent of the stock of Empire Sports, thus giving them virtually 100 percent ownership and saving the Bronco franchise for Denver. **MARCH 5** — Record sale of 941 season tickets in one day. APRIL 1 — Season ticket drive goal of 20,000 sales reached. Figure to reach 22,000 by May 1. MAY 17 — Allan Phipps named president of Empire Sports, Inc. Gerry Phipps re-named Chairman of the Board. MAY 29 — Jim Burris, Bears general manager, named executive vice-president of Empire Sports. DECEMBER 12 — Lionel Taylor makes the 500th catch of his career in game against Boston to become the first AFL player to top this figure. DECEMBER — Tackle Eldon Danenhauer, Split End Lionel Taylor and Fullback Cookie Gilchrist named to the all-AFL team. Lionel Taylor wins fifth pass receiving crown and Abner Havnes wins league kickoff return championship.

1966

JUNE 8 — Merger of American and National Leagues announced. SEPTEMBER 19 — Ray Malavasi named Head Coach of the Broncos. DECEMBER — John Bramlett, Goose Gonsoulin, Bob Scarpitto and Jerry Sturm chosen to play in AFL All-Star contest in January. DECEMBER 19 — Lou Saban signs a 10-year contract as General Manager and Head Coach of the Denver Broncos.

1967

MARCH 1 — Broncos move to new suburban executive offices with adjacent practice field and locker room facilities for both preseason and regular season training. MARCH 17 — Metropolitan Denver voters turn down stadium bond issue, but Bronco fans immediately organize for fundraising drive to improve Bears Stadium and keep Broncos in Denver. MAY 17— Floyd Little, Denver's No. 1 draft choice, signs with Broncos, Little becomes the first No. 1 choice to sign with Denver in the history of the club. **AUGUST 5** — Broncos defeat Detroit Lions 13-7 in preseason game at DU for AFL's first win over the NFL. AUGUST 15 — Quarterback Steve Tensi acquired from San Diego for first round draft choices in both 1968 and 1969. DECEMBER — Floyd Little paces AFL in punt returning with a 16.9 average. Bob Scarpitto repeats as punt leader with a 44.9 norm. Flanker Al Denson selected All League in player balloting.

1968

JANUARY — Flanker Al Denson, defensive tackle Dave Costa, center Larry Kaminski and cornerback Nemiah Wilson participate in AFL All-Star Game. Lou Saban and staff coach the West stars. FEBRUARY — Civic drive to raise \$1.8 million ends successfully and City of Denyer receives stadium as a gift after purchase of the facility from Empire Sports. Inc. by non-profit group. Construction begins on 16,000 seat upper deck that will raise capacity to 50,000 for 1968 season. SEP-TEMBER 21 — Broncos move into new administrative building at 5700 Logan Street. **DECEMBER 14** — Bears Stadium is officially re-named Denver Mile High Stadium.

JANUARY 19 — Dave Costa, Rich Jackson and Floyd Little participate in AFL All-Star Game in Jacksonville, Fla. DECEMBER — Floyd Little and Rich Jackson named first-team All League. DECEMBER — Bill Thompson (rookie) tops AFL list in punt and kickoff returns, becoming the first player in NFL history to ever hold both titles.

DENVER



BRONCOS

1970

JANUARY 17 — Rich Jackson, Dave Costa, Floyd Little, Mike Current and George Goeddeke play in All-Star Game on West team. SEPTEMBER — Season ticket sale hits record number of 43,584. DECEMBER 20 — Floyd Little gains 44 yards to win American Conference rushing title with 901 yards. It marked his first rushing crown and the first season that Little played in all 14 games.

JANUARY — Richard Jackson named to official National Football League all-star team. JANUARY — Richard Jackson and Floyd Little make starting lineups for American Conference in first AFC-NFC Pro Bowl game. MAY 12 — Broncos stop sale of season tickets at record 47,500. OCTOBER 24 — Denver coach Lou Saban and the Broncos down Cleveland 27-0. It was the first time the Browns were shutout since 1952 and marked Saban's last victory as Bronco coach. NOVEMBER 17 — Lou Saban resigns as head coach of Broncos, a position he had held for five years. Offensive line coach Jerry Smith is named interim head coach. Saban, in December, resigns as General Manager to return to Buffalo Bills as head coach. DECEMBER 19 — Floyd Little compiles 79 yards against Raiders in Oakland to finish as pro football's top runner with 1,133 yards. Little also becomes first Bronco to rush for more than 1,000 yards in a season.

JANUARY 5 — John Ralston, successful head coach at Stanford, is announced as Denver's new head coach. He later adds the title of general manager. MARCH 16 — For the first time in the history of Denver professional football, there will be no public sale of season tickets, it is reported. Season ticket holders renewed 46,500 of the 47,500 available season tickets and further exercised their option for 8.000 additional tickets. APRIL 5 — Long-time Rocky Mountain Empire Sports employee Earl Hartman dies of cancer. Hartman was Treasurer of Empire Sports and Business Manager of the Broncos at the time of his death

1973

MARCH 3 — Season ticket holders renew 47,800 of 48,000 season tickets to assure Denver again of having no public sale of season ducats. OCTOBER 14 — Charley Johnson also becomes the 18th quarterback in pro football history to go over 20,000 yards lifetime as he throws for 214 yards and three TDs to Haven Moses in a 48-20 win at Houston. OCTO-BER 22 — With "Orange Monday" banners waving, the Broncos perhaps play the most important game to date in the club's history against Oakland on national television. Denver comes back to knot the contest, 23-23, on a 35-yard field goal by Jim Turner. NOVEMBER 25 — Denver defeats Kansas City, 14-10, to take over first place in the AFC West with three games to go. The win moves the Broncos to 6-3-2 — the six victories mark the second best mark ever for a Denver team to date. **DECEMBER 9** — Denver 42, San Diego 28! The Broncos are winners at last as Denver clinches the team's seventh victory of the season, assuring the club of a winning record for the first time.

JANUARY — Four Broncos (Floyd Little, Haven Moses, Riley Odoms and Paul Smith) are invited to play in the Pro Bowl. John Ralston is named AFC Coach of the Year for guiding Denver to its first winning season ever. Odoms is named All-Pro by NEA. **SEPTEMBER 10** — Denver voters pass a \$25 million bond issue to expand and improve Mile High Stadium to over 75,000 seats. The stadium was projected to be finished in time for the 1976 regular season. **SEPTEMBER 22** — The Broncos and the Pittsburgh Steelers play in the first regular-season overtime game as a 35-35 score was present at the end of regulation play. Neither team scored in the sudden death period. NOVEMBER 28 — Before a television audience estimated at 35 million, the Broncos riddle the Detroit Lions 31-27 on Denver's first Thanksgiving Day game in Detroit. DECEM-BER 8 — Denver assures itself of its second consecutive winning season, and Otis Armstrong sets a single-game rushing mark of 183 yards as the Broncos down Houston 37-14. **DECEMBER 15** — Otis Armstrong finishes the season with 1,407 yards and the NFL rushing title, becoming one of a half dozen players ever to average more than 100 yards per game in pro football.

1975

JANUARY — Otis Armstrong and Riley Odoms represent the Broncos in the annual Pro Bowl contest in Miami, Fla. FEB-RUARY — Expansion of Mile High Stadium begins, and it will provide 63,500 seating capacity for the 1976 season and an ultimate capacity of 75,000 in 1977. **DECEMBER 14** — Floyd Little winds up his career as the seventh all-time rusher in the NFL with 6,323 career yards.

JANUARY 26 — Tight end Riley Odoms and linebacker Randy Gradishar are the Broncos representatives in the Pro Bowl in New Orleans. **MARCH 28** — Quarterback Charley Johnson announces his retirement from the National Football League after a 15-year career. Johnson led the club to its first two winning seasons in 1973 and 1974. JUNE 27 — Lyle Alzado is one of three finalists for the Man of the Year Award and Rick Upchurch is honored as the American Conference Offensive Rookie of the Year by the NFL Players Association. **SEPTEMBER 26**—Rick Upchurch ties an NFL record by returning two punts for touchdowns in a 44-13 win over the visiting Cleveland Browns. **OCTOBER 24** — Rick Upchurch ties an NFL record with his fourth punt return touchdown of the season in a 35-26 win over Kansas City. **NOVEMBER 7** — With two field goals and six extra points, Jim Turner becomes the fifth player in pro football history to surpass 1,200 points. **NOVEMBER 14**— Denver shuts out San Diego, 17-0, marking the first time the club has recorded two shutouts in one season. Denver had shut out the Chargers 26-0 Oct. 3. **DECEMBER 12** — The Broncos stop Chicago, 28-14, for their ninth win of the season, marking the highest total in Denver history. Otis Armstrong rushes for 116 yards to reach 1,008 for the season, his second 1,000vard campaign in his career, **DECEMBER 18** — Fred Gehrke, long-time Bronco administrator, is named general manager,

JANUARY 17 — Rick Upchurch and Otis Armstrong are the Broncos' participants in the annual AFC-NFC Pro Bowl in Seattle. JANUARY 31 — John Ralston resigns as Head Coach of the Denver Broncos. FEBRUARY 1 — Robert (Red) Miller, a former Broncos assistant coach, is named as the team's eighth head coach. JUNE 12 — Lyle Alzado is named winner of the National Football League Players Association's Byron "Whizzer" White Award as the group's Man of the Year. OCTOBER 16 — Pushing their season record to 5-0, the Broncos use seven interceptions and a touchdown pass to kicker Jim Turner to trounce the defending world champion Oakland Raiders, 30-7. NOVEMBER 27 — In a showdown of the two best records in the NFL, the Broncos get a 73-yard interception return for a touchdown by Tom Jackson to dump Baltimore, 27-13, and run their record to 10-1. **DECEMBER 4** — With a 24-14 win at Houston, the Broncos clinch a playoff berth, the first in the club's history. Later in the day, the Broncos clinch the AFC Western Division championship when the Raiders fall to the Los Angeles Rams, **DECEMBER 18** — The Broncos lose to Dallas in the regular-season finale, 14-6, but post the best record

in the history of the franchise, 12-2, tied with Dallas for the best in the NFL. DECEMBER 24 — Before the largest crowd ever to watch a sporting event in the state of Colorado, 75,011, the Broncos stop the Pittsburgh Steelers in the first round of playoff action, 34-21.

JANUARY 1 — In a hard-fought game at Mile High Stadium, the Broncos dethrone the Raiders, 20-17, for the AFC championship and a trip to the Super Bowl in New Orleans, JANUARY 15 — The Broncos fall to the Cowboys, 27-10, in Super Bowl XII. JANUARY 23 — Lyle Alzado, Randy Gradishar, Tom Jackson, Billy Thompson and Louis Wright represent the Broncos in the Pro Bowl, the largest Denver contingent to date. MARCH — Only 143 season tickets are not renewed, a new all-time low. **DECEMBER 3** — The Broncos win by 21-6 score at Oakland, holding the Raiders without a touchdown for the second time in the season to move within one game of AFC West crown. **DECEMBER 10** — Denver downs Kansas City, 24-3, winning its second consecutive division championship, as QB Craig Morton goes 19-for-22 with 16 consecutive completions, both second best all-time NFL marks. **DECEMBER 30** — Denver loses in the playoffs to the eventual Super Bowl-champion Pittsburgh Steelers, 33-10.

1979

JANUARY 29 — The Broncos are represented by an all-time high of seven players in the Pro Bowl—Lyle Alzado, Randy Gradishar, Tom Jackson, Riley Odoms, Bill Thompson, Rick Upchurch and Louis Wright. MARCH — Only 161 season tickets are not renewed, virtually assuring the Broncos of their tenth consecutive sellout season, NOVEMBER 11 — Rick Upchurch becomes the all-time pro football record holder in career punt return yardage. He set the record vs. New England, surpassing the late Emlen Tunnell's total of 2,209 yards. **DECEMBER 17** — Denver clinches a playoff berth for the third consecutive year. **DECEMBER 23** — Denver loses in a Wild Card Game at Houston, 13-7.

JANUARY 27 — The Broncos are represented in the Pro Bowl by Randy Gradishar, Tom Jackson, Rick Upchurch and Louis Wright. MARCH — Only 146 season tickets are not renewed for 1980, virtually assuring the club of its 11th consecutive sellout campaign. **OCTOBER 5** — Randy Gradishar returns an interception 93 yards for a touchdown vs. Cleveland, the longest such return in team history and the NFL's longest for 1980 season. OCTOBER 13 — Fred Steinfort kicks a 57yard field goal against Washington, tying record for third-longest kick in NFL history.

1981

JANUARY — Fred Steinfort is named by Pro Football Weekly as that publication's Golden Toe Award winner for the 1980 season, having tied for the league lead with 26 field goals. **FEBRUARY 25** — Edgar F. Kaiser Jr. is introduced as the new owner of the Denver Broncos, having purchased the club from principal owners Gerald H. Phipps and Allan R. Phipps. MARCH 10 — Grady Alderman is named new General Manager and Dan Reeves is named as the new Head Coach. MARCH — The Broncos are sold out for their 12th consecutive season. **SEPTEMBER** — Craig Morton throws four touchdown passes in each of two consecutive games, vs. Baltimore and San Diego, a first in franchise history. Wide receiver Steve Watson ties a team record with three touchdown receptions against the Colts on September 20. **NOVEMBER 22** — Watson catches a touchdown pass at Cincinnati to set a new team record with 13 touchdown catches in one season. **DECEMBER 20**— Watson gains 82 yards on receptions at Chicago, establishing a new Broncos single season mark with 1, 244 reception yards. Morton sets single-season Broncos records for yards gained (3, 213), yards passing (3, 195) and average gain per play (8.37) while Watson leads the AFC in reception yardage (1,244) and touchdown receptions (13).

1982

JANUARY 31 — The Broncos are represented in the Pro Bowl by Randy Gradishar, Bob Swenson, Bill Thompson and Steve Watson. MARCH — Only 49 season ticket accounts are not renewed for 1982, virtually assuring the Broncos of their 13th consecutive sellout season in Mile High Stadium. SEPTEMBER 21 — The NFL Players Association begins the first regular-season strike in NFL history, resulting in the cancellation of games for eight consecutive weeks. DECEMBER 3 — Hein Poulus is named Vice President and General Manager of the Broncos. DECEMBER 19 — Rick Upchurch returns a punt 78 yards for a touchdown against Kansas City to tie the then all-time pro football record of eight career touchdowns on punt returns.

JANUARY 3 — Final NFL statistics show Rick Upchurch as the NFL's punt return leader with a 16.1 average and Luke Prestridge as the league's leading punter with a 45.0 average. FEBRUARY 6 — The Broncos are represented in the Pro Bowl game by Randy Gradishar, Luke Prestridge and Rick Upchurch. MARCH 15 — Only 89 season ticket accounts are not renewed for 1983, virtually assuring the Broncos of their 14th consecutive sellout season in Mile High Stadium. MAY 2— In the biggest trade in franchise history, Denver acquires quarterback John Elway, the first player taken in the NFL draft, and signs him to a five-year contract. **DECEMBER 11** — Elway throws three fourth-quarter touchdown passes to erase a 19-0 deficit and lead the Broncos to a 21-19 playoff-clinching win over Baltimore. This marks the fourth Broncos appearance in playoff competition. **DECEMBER 24** — Denver loses its Wild Card Playoff Game at Seattle, 31-7.

JANUARY 29 — Randy Gradishar makes his seventh Pro Bowl appearance. Louis Wright also is named to the AFC Pro Bowl team but is unable to play because of a fractured finger. **MARCH** — Only 146 season ticket accounts are not renewed for 1984, virtually assuring the Broncos of their 15th consecutive sellout season in Mile High Stadium. MARCH 23 — Pat Bowlen is introduced as the new owner of the Denver Broncos, assuming the title of President and Chief Executive Officer. **NOVEMBER 18** — The Broncos beat Minnesota 42-21 for the club's 10th consecutive victory, a team record. John Elway ties a Denver record throwing five touchdown passes in the game. DECEMBER 15 — Denver wins its 13th game of the season, the most in Broncos history, and captures the AFC West crown with a 31-14 win over Seattle. Sammy Winder finishes the season with 1,153 yards rushing, and Steve Watson gains 1,170 yards receiving — the first time Denver has had 1,000-yard performers in both categories in the same season. **DECEMBER 30** — Pittsburgh defeats Denver 24-17 in a Divisional Playoff Game.

1985

JANUARY 27 — Sammy Winder represents the Broncos in the Pro Bowl. FEBRUARY 18 — Owner Pat Bowlen names John Beake as General Manager and Dan Reeves as Vice President of the club, **MARCH** — Only 82 season ticket accounts are not renewed for the 1985 season, virtually assuring the Broncos of their 16th consecutive sellout session in Mile High





BRONCOS

Stadium. DECEMBER 20 — Denver beats Seattle 27-24 to close out the season at 11-5. The Broncos set season records with total yards (5,496) and total points (380). John Elway, who threw for 432 yards against Seattle, set Denver records for total offense (4.144 vards) and passing vards (3.891) for the season, and Karl Mecklenburg's 13 quarterback sacks also set a new Bronco standard.

FEBRUARY 2 — The Broncos are represented by four players in the Pro Bowl—Rulon Jones, Karl Mecklenburg, Dennis Smith and Louis Wright. **FEBRUARY 26** — Owner Pat Bowlen holds ground breaking ceremonies for 60 luxury Penthouse Suites to be built atop Mile High Stadium's fifth level. **MARCH** — Only 127 season ticket accounts are not renewed for the 1986 season, virtually assuring the Broncos of their 17th consecutive sellout season in Mile High Stadium. OCTOBER 12 The Broncos post a 31-14 win over San Diego to equal the best start in team history with 6-0 record. DECEMBER 13
Denver, which had clinched AFC Western Division title by virtue of a Seattle win over Los Angeles the previous Monday night, clinches homefield advantage for first playoff game by defeating Washington, 31-30. **DECEMBER 20** — The Broncos conclude regular-season play with their second consecutive 11-5 record. Thirty-five individual and team records are set by the Broncos in 1986. DE Rulon Jones was named the AFC Defensive Player of the Year by UPI, and LB Karl Mecklenburg was named the AFC Player of the Year by the Football News.

JANUARY 4 — The Broncos post a 22-17 playoff win against New England before 76,105, the largest crowd ever to watch a Denver home game. JANUARY 11 — The Broncos post a thrilling, 23-20 overtime win over the Cleveland Browns to win the AFC championship and earn a trip to Super Bowl XXI. JANUARY 18 — A crowd of over 63,000 attends a Mile High Stadium rally before the team's departure for Pasadena. JANUARY 25 — The Broncos lose to the New York Giants by a 39-20 score in Super Bowl XXI, a game watched by 101,063 at the Rose Bowl and played before a national television audience of 127,000,000. In addition, the game was televised live in 53 other nations. JANUARY 26 — More than 100,000 fans welcome the Broncos home in a parade through downtown Denver. FEBRUARY 1 — Six Broncos play in the Pro Bowl—Keith Bishop, John Elway, Rulon Jones, Karl Mecklenburg, Dennis Smith and Sammy Winder, MARCH — Only 58 season ticket accounts are not renewed for the 1987 season, virtually assuring the Broncos of their 18th consecutive sell-out season in Mile High Stadium, the longest sellout streak in the AFC and the second longest in the NFL. AUGUST 9— The Broncos lose 28-27 to the Los Angeles Rams in American Bowl '87, a preseason game played in storied Wembley Stadium in London, England. **SEPTEMBER 22** — The NFL Players Association goes on strike, resulting in the cancellation of games for the weekend of Sept. 28. **OCTOBER 4** — Denver loses 40-10 to Houston in the first of three "replacement" games. NOVEMBER 29 — Denver grabs a 31-17 win over San Diego in the 400th game for both franchises. The contest also marks Dan Reeves' 100th game as the Broncos' head coach. **DECEMBER 27** — The Broncos win their third AFC West title in four years after shutting out San Diego 24-0 in a blizzard. Denver finishes the season with a 10-4-1 record, becoming the only team in the NFL to post eight 10-win seasons since 1977. Quarterback John Elway is named NFL Most Valuable Player by the Associated Press.

JANUARY 10 — The Broncos advance to the AFC Championship Game with a 34-10 victory over Houston before 75,968 in Mile High Stadium. JANUARY 17 — Denver becomes the first AFC team to win consecutive conference championships since Pittsburgh of 1978-79 by defeating Cleveland 38-33. The game garnered a 91 television share in the Denver area, believed to be an all-time national viewing high. **JANUARY 31** — The Broncos lose to Washington 42-10 in Super Bowl XXII in San Diego at Jack Murphy Stadium. **FEBRUARY 6** — Three players represent Denver in the Pro Bowl—Keith Bishop, John Elway and Karl Mecklenburg. **MARCH** — The Broncos are virtually assured of their 19th consecutive sellout campaign as just 91 season ticket accounts are not renewed for the 1988 campaign. JUNE 3 — The Broncos acquire future Hall of Fame RB Tony Dorsett from the Dallas Cowboys in exchange for a future draft choice. The 1988 campaign marked Dorsett's 12th in pro football. **SEPTEMBER 26** — RB Tony Dorsett eclipses Jim Brown to become the second-leading rusher in pro football. **SEPTEMBER 26** — RB Tony Dorsett eclipses Jim Brown to become the second-leading rusher in pro football history, trailing only Walter Payton. **DECEMBER 17** — The Broncos close out the season with a 21-10 win over New England and a disappointing 8-8 record, marking the end of Denver's two-year reign as AFC champions. QB John Elway concludes the season with 3,309 yards passing and 234 yards rushing to become the first player in football history to have four consecutive years with more than 3,000 passing yards combined with more than 200 rushing yards. Dorsett finishes the year second to Payton among football's all-time rushing leaders with 12,739 yards.

JANUARY 29 — Punter Mike Horan is the Broncos' lone representative in the AFC-NFC Pro Bowl Game, APRIL — The Broncos conclude season ticket renewals and waiting list additions for 1989, virtually assuring the team of its 20th consecutive sellout campaign at Mile High Stadium. NOVEMBER 26 — The Broncos clinch their third AFC West title in four seasons after a 41-14 victory at home against Seattle. **DECEMBER 16** — Denver wraps up homefield advantage for the AFC Playoffs with 37-0 win at Phoenix.

JANUARY 7 — The Broncos advance to the AFC Championship Game with a come-from-behind 24-23 win over Pittsburgh. **JANUARY 14** — The Broncos become the only AFC team to win three conference titles in the 1980s with a 37-21 victory over Cleveland in the AFC Championship Game. JANUARY 28 — Denver loses 55-10 to San Francisco in Super Bowl XXIV in the New Orleans Superdome. FEBRUARY 4 — Three players represent the Broncos in the Pro Bowl—Kicker David Treadwell, nose tackle Greg Kragen and safety Dennis Smith. Linebacker Karl Mecklenburg was selected to start in the game but could not participate because of a knee injury suffered in the Super Bowl. FEBRUARY 26 — The National Football League announces that the Broncos will face Seattle in an Aug. 4 preseason game in Tokyo, Japan. MARCH 5 — The Paul D. Bowlen Memorial Broncos Centre opens in southeast Deriver, housing all of the team's office and training facilities. **AUGUST 5**— The Broncos defeat the Seattle Seahawks by a score of 10-7 in American Bowl '90 played before a sellout audience in the Tokyo Dome in Tokyo, Japan. The game marks Denver's second appearance in an international game with the club having played the Los Angeles Rams in London in a 1987 American Bowl contest. **NOVEMBER 22** — The Broncos drop a 40-27 game to the Detroit Lions in the Lions' annual Thanksgiving Day contest, marking Denver's fifth appearance in a Thanksgiving Day game—Four in Detroit and one in Denver (a 46-45 loss to the New York Titans in 1962). **DECEMBER 30** — Running back Bobby Humphrey finishes the season with 1,202 rushing yards, becoming one of just 10 backs to rush for over 1,000 yards in each of their first two NFL seasons. Mike Horan leads the NFL in gross punting average (44.4) and net punting average (38.9). The Broncos also boast the NFL's kickoff return leader in Kevin Clark, who posts a 25.3-yard average.



1991

FEBRUARY 3 — Safeties Steve Atwater and Dennis Smith, along with running back Bobby Humphrey, appear in the AFC-NFC Pro Bowl game in Honolulu, Hawaii. It is the first appearance each for Atwater and Humphrey. JULY 27 — The Broncos lose 14-3 to Detroit in the Hall of Fame Game played in Canton, Ohio. Former Broncos assistant coach Stan Jones is inducted into the Hall of Fame. SEPTEMBER 1 — Denver records its biggest opening day win ever with a 45-14 pounding of Cincinnati. **DECEMBER 8** — A 17-7 win at Cleveland clinches a playoff berth for the Broncos. **DECEMBER 22** — Denver closes out the regular season at 12-4 and wins the AFC West title for the fifth time in eight years.

JANUARY 4 — The Broncos overcome a 21-6 deficit to defeat Houston 26-24 in an AFC Divisional Playoff Game. The winning field goal was set up by a drive that began at the Denver 2-yard line. The Broncos converted two fourth-down plays to keep the possession alive. JANUARY 12.— Despite a sterling effort by Denver's defense, the Broncos fall 10-7 to Buffalo in the AFC Championship Game. The Bills' high-powered offense managed just 213 yards and 12 first downs in the game. FEBRUARY 2.— Running back Gaston Green, linebacker Karl Mecklenburg, and safeties Steve Atwater and Dennis Smith represent the Broncos in the Pro Bowl. MARCH — The Broncos conclude season ticket renewals and waiting list additions for 1992, virtually assuring the franchise of its 23rd consecutive sellout season. Denver is also named a participant in American Bowl '92, to be played in Berlin. AUGUST 15 — The Broncos lose to the Miami Dolphins, 31-27, in American Bowl '92 in Berlin's Olympic Stadium. DECEMBER 28 — Denver Broncos President Pat Bowlen announces that the franchise of the Stadium December (15 or 15 chise will not renew the contract of Dan Reeves, thus creating a coaching vacancy in Denver for the first time since 1981. Reeves ends his Denver career with a record of 116-78-1.

1993

JANUARY 25 — Wade Phillips is hired as the 10th head coach in Broncos history, signing a three-year contract as head coach after four seasons as the Broncos' defensive coordinator. **MAY** — The Broncos conclude their season ticket sales, quaranteeing the 24th consecutive sellout campaign at Mile High Stadium. **DECEMBER** — Quarterback John Elway is named AFC Most Valuable Player (UPI, Kansas City 101 Club, Football News) after his best pro season in which he led the AFC in passer rating (92.8), attempts (551), completions (348), completion percentage (63.2), touchdowns (25) and vards (4,030).

1994

JANUARY 9 — The Broncos return to the playoffs as a Wild Card team, dropping a 42-24 first round game to the Los Angeles Raiders at the Los Angeles Memorial Coliseum. The Wild Card Playoff Game marks Denver's ninth nationally televised game of the 1993 season, bringing the Broncos' eight-year total (1986-93) to 84 national television dates. **FEBRU-ARY 6**— The Broncos are represented in the AFC-NFC Pro Bowl game by quarterback John Elway, tight end Shannon Sharpe, linebacker Karl Mecklenburg, and safeties Steve Atwater and Dennis Smith. **MARCH**— The Broncos and Raiders are named to oppose each other in an American Bowl '94 Game in Barcelona. The Broncos thus join San Francisco as the only two teams to have been asked to represent the NFL in London, Tokyo, Berlin, and Barceloná.

1995

JANUARY 31 — Mike Shanahan is hired as the 11th head coach in Broncos history. Shanahan, a Denver assistant coach from 1984-87 and 1989-91, signed a seven-year contract as head coach after spending the previous three years in San Francisco, where he served as offensive coordinator. FEBRUARY 5 — The Broncos are represented in the annual AFC-NFC Pro Bowl by safety Steve Atwater, quarterback John Elway and offensive tackle Gary Zimmerman. Tight end Shannon Sharpe was also selected but did not play. MARCH — The Broncos are selected to face San Francisco in an American Bowl '95 Game in Tokyo, joining the 49ers and Dallas as the only NFL teams to participate in five American Bowl Games. MAY The Broncos conclude season it cket renewals and waiting list additions for 1995, leading to an anticipated 26th consecutive season of sellouts at Mile High Stadium. AUGUST 5 — The Broncos defeat San Francisco 24-10 in the American Securive Season of Serious at Mile High Stadulin. AGUST 3—The Broncos defeat Sain Francisco 24-10 in the Affician Bowl in Tokyo, Japan. NOVEMBER 5—John Elway passes for 256 yards in a 38-6 Broncos home win over Arizona to surpass the 40,000-yard passing plateau, becoming the seventh player in pro football history to accomplish that feat. NOVEMBER 19—KOA play-by-play announcer Larry Zimmer calls his 500th Broncos game as a member of the KOA broadcast team as Denver defeats San Diego 30-27. DECEMBER 10—Broncos running back/kick returner Glyn Milburn tallies an NFL-record 404 all-purpose yards (131 rushing, 45 receiving, 133 KOR, 95 PR) in a 31-27 loss to Seattle at Mile High Stadium. DECEMBER 24—The Broncos close the season with a 31-28 win at Oakland and post franchise single-season records in seven different offensive categories: points scored (388), total yards (6,040), average gain per play (5,70), average gain per rush (4.53), touchdown passes (27, tie), passing yards (4,045) and first downs passing (205).

FEBRUARY 4 — Denver is represented in the annual AFC-NFC Pro Bowl in Honolulu by safety Steve Atwater, kicker Jason ELBRUARY 4 — Denver is represented in the annual APC-INC PTO BOWI in Honolului by sarety Steve Atwater, kicker Jason Elam, running back/kick returner Glyn Milburn, wide receiver Anthony Miller and tight end Shannon Sharpe. Tackle Gary Zimmerman was selected but does not play because of injury. **OCTOBER 20** — Terrell Davis sets a franchise record with 194 rushing yards in a 45-34 win over the Baltimore Ravens. **DECEMBER 1** — The Broncos win the AFC West and clinch homefield advantage for the playoffs with a 34-7 win over Seattle. The win is also Denver's ninth consecutive, marking the second-longest streak in franchise history. **DECEMBER 15** — John Elway becomes the winningest quarterback in NFL history with a 24-19 defeat of Oakland, the 126th of his career. The win also secures a perfect 8-0 home record for the season for just the second time in franchise history. **DECEMBER 22** — Elway becomes just the third player in NFL history to pass for more than 45,000 yards in a career. Terrell Davis wins the AFC rushing crown with a then franchise-record 1,538 yards while also posting franchise bests in carries (345), rushing touchdowns (13) and total touchdowns (15). The team ties for the NFL's best record (13-3; ties for best in franchise history) and ranks first in the league in total offense and rushing offense as well as fourth in total defense, including a No. 1 mark against the run. Franchise records are set for points scored (391), highest average gain per rush (4.5; tie with 1995 team), fewest rushing yards allowed (1,331) and fewest rushing first downs allowed (67). **DECEMBER 26** — Terrell Davis is named NFL Offensive Player of the Year by the Associated Press and joins three other Broncos as first-team All-Pro performers— Shannon Sharpe, Alfred Williams and Gary Zimmerman.

1997

JANUARY 4 — Denver hosts its first playoff game since Jan. 4, 1992, as the Jacksonville Jaguars come to Mile High Stadium for an AFC Divisional Playoff contest. FEBRUARY 2 — Denver is represented in the annual AFC-NFC Pro Bowl in Honolulu by safety Tyrone Braxton, running back Terrell Davis, defensive tackle Michael Dean Perry, linebacker Bill



BRONCOS

Romanowski, tight end Shannon Sharpe and defensive end Alfred Williams. Safety Steve Atwater, quarterback John Elway and tackle Gary Zimmerman also are selected but do not play in the game because of injury. FEBRUARY 4 — The Broncos unveil new uniforms featuring the traditional Broncos orange with a navy blue, and a new helmet logo that features a powunveil new uniforms featuring the traditional Broncos orange with a navy blue, and a new neimer logo that reatures a pow-erful, dynamic Bronco. MARCH — The Broncos are selected to face Miami in an American Bowl '97 contest in Mexico City, Mexico. The appearance marks the Broncos' sixth in an American Bowl, tying the club with San Francisco for most in the NFL since American Bowl games began being played in 1985. AUGUST 4 — Denver and Miami meet in Mexico City, Mexico, in an American Bowl '97 contest won by the Dolphins, 38-19, at Estadio Guillermo Canedo. SEPTEMBER 21— Running back Terrell Davis sets a franchise single-game record by rushing for 215 yards in a 38-20 win over Cincinnati at Mile High Stadium. OCTOBER 6 — Denver defeats New England 34-13 in a Monday night battle of the league's two remaining unbeatens, representing the furthest into a season that two undefeated teams have met on *Monday Night Football*. **OCTOBER 26** — The Broncos defeat the Bills 23-20 in overtime at Buffalo's Rich Stadium, a mere 15 hours after arriving in Buffalo due to a severe snowstorm that dumped more than a foot of snow on the Denver area with drifts piled several feet higher in some areas. The Broncos' chartered flight leaves Denver 10 hours late at 8 p.m. (MT) Saturday, Oct. 25, after an ordeal that involves numerous players' vehicles being stranded in snowdrifts trying to reach the team buses at Broncos headquarters. Several players make their way to headquarters by way of snowmobiles after being picked up by citizens.

NOVEMBER 2 — John Elway sets two milestones and earns AFC Offensive Player of the Week honors on this day as the Broncos defeat Seattle 30-27 at Mile High Stadium. With 252 passing yards, Elway moves past Fran Tarkenton into second place all-time in NFL passing yardage, and his 276 total yards make him just the third player in NFL history to top the 50,000-yard plateau. NOVEMBER 9 — Cornerback Darrien Gordon ties an NFL record by returning two punts for touchdowns in the same quarter, a feat previously accomplished just twice in NFL history. DECEMBER 21 — Denver closes its regular season with a 38-3 victory over San Diego to secure its second consecutive undefeated regular season at home, becoming only the third NFL team to do so since the schedule expanded to 16 games in 1978. The Broncos set new franchise records by posting nine double-digit victories in one season and scoring more than 30 points in nine different games. DECEMBER 27 — The Broncos defeat Jacksonville 42-17 in an AFC Wild Card Game at Mile High Stadium to record their first playoff victory since Jan. 4, 1992. In the game, Denver sets club postseason records for rushing yards (310), total yards (511), rushing attempts (49), points in a quarter (21; 4th quarter), total points (42), first downs (28), rushing first downs (18) and third-down efficiency (75%). Terrell Davis rushes for a club postseason record 184 yards and is complemented by Derek Loville's 103 yards rushing, making Denver just the third team in NFL postseason history to post two 100-yard rushers in the same game. Instrumental in the performance is the offensive line, which, as a unit, is named NFL Offensive Player of the Week. It marks just the second time in NFL history—and first in the postseason—that an Offensive Line is named Player of the Week.

JANUARY 4 — Denver wins a road playoff game for only the second time in franchise history by defeating the Chiefs 14-10 in an AFC Divisional Playoff Game at Kansas City's Arrowhead Stadium. JANUARY 11 — The Broncos win their fifth AFC Championship by topping the Steelers 24-21 at Pittsburgh's Three Rivers Stadium. The win makes Denver just the fifth Wild Card team to advance to the Super Bowl since the Wild Card format was adopted in 1970. JANUARY 25 — The Broncos claim their first World Championship with a 31-24 victory over defending champion Green Bay in Super Bowl XXXII at Qualcomm Stadium in San Diego. The Broncos become the first team from the American Football Conference in 14 years to win the Super Bowl and only the second Wild Card team ever to do so. Running back Terrell Davis sets a Super Bowl record with three rushing touchdowns to claim the Pete Rozelle Award as the game's Most Valuable Player. Davis fin-ishes with 157 yards rushing and ties the Super Bowl record for total touchdowns (3) and points scored (18). JANUARY 27 — An estimated 650,000 fans gather in downtown Denver for a victory parade and rally to honor the World Champion Denver Broncos. The parade follows a route along 17th street, from Wynkoop to Broadway, and then along Broadway for several blocks before working its way to the steps of the Denver City and County Building, where a rally is held. Broncos owner Pat Bowlen, head coach Mike Shanahan, quarterback John Elway, running back Terrell Davis, Colorado Governor Roy Romer and Denver Mayor Wellington Webb address the sea of Broncos fans who pack the grounds in front of the stage, and Elway and Davis are honored with street signs bearing their names. **FEBRUARY 1** — The Broncos are represented in the annual AFC-NFC Pro Bowl in Honolulu by running back Terrell Davis, center Tom Nalen, tight end Shannon Sharpe and defensive end Neil Smith. Quarterback John Elway also is selected but opts not to play in the game due to injury. APRIL 22 — Colorado Governor Roy Romer signs into law SB 171, a bill authorizing voters to decide upon a ballot issue that would appropriate tax money to partially fund a new football stadium in Denver. JUNE 5 — Broncos players and coaches receive their Super Bowl rings in a private ceremony at team headquarters. **JUNE 16** — The Denver Broncos travel to Washington, D.C., for a special ceremony in which they are honored by President Bill Clinton at the White House for their victory in Super Bowl XXXII. Terrell Davis delivers to the President a Broncos jersey number "1" with "Clinton" on the back. SEPTEMBER 21 — The Denver Broncos and San Diego Chargers are selected to play the first NFL game in Australia, an American Bowl '99 contest on Sunday, Aug. 8, at Stadium Australia at Homebush Bay in Sydney. OCTOBER 25 — Broncos kicker Jason Elam ties a 28-year old NFL record by making a 63-yard field-goal attempt vs. Jacksonville at Mile High Stadium. The record-tying kick comes in the final seconds of the first half in a game won by the Broncos, 37-24. NOVEMBER 3 — Denver-area voters approve a ballot issue to appropriate tax money to partially fund a new football stadium in Denver. The Broncos would begin play in the new stadium at the beginning of the 2001 season. NOVEMBER 22 — Broncos guarterback John Elway becomes just the second player in NFL history to compile 50,000 yards passing during a career, joining Miami's Dan Marino. Elway reaches the plateau on a 5-yard completion to wide receiver Willie Green in the first quarter of a 40-14 win over Oakland at Mile High Stadium. NOVEMBER 29 — The Broncos clinch the AFC West division title for the ninth time in franchise history with a 31-16 win at San Diego. **DECEMBER 6** — The Broncos tie an NFL record by winning their 18th game in a row (regular and postseason combined) with a 35-31 comeback defeat of Kansas City at Mile High Stadium. The win also gave the Broncos a 13-0 record to begin the season. **DECEMBER 27** — The Broncos close the regular season with a 14-2 record, best in franchise history, by virtue of a 28-21 win over Seattle. It marks the third consecutive season in which the club went undefeated at home as it joins just three other teams in NFL history to accomplish the feat and becomes the first to do so since the 16-game schedule was instituted in 1978. In the game, Terrell Davis rushes for 178 yards to finish with 2,008 for the season and 6,413 for his career, overtaking Floyd Little (6,323) as the club's all-time leading rusher. He becomes just the fourth player in NFL history to rush for more than 2,000 yards in a season, joining Eric Dickerson (2,105 in 1984), Barry Sanders (2,053 in 1997) and 0.J. Simpson (2,003 in 1973), and also sets Broncos single-season records for rushing attempts (392), rushing touchdowns (21), touchdowns (23), points scored (138), total yards from scrimmage (2,225) and 100-yard games (11). Davis is named NFL Most Valuable Player by the Associated Press and is a unanimous All-NFL selection along with tight end Shannon Sharpe. The Broncos set franchise single-season records for rushing touchdowns (26), passing touchdowns (32), total touchdowns (62), points scored (501), first downs (347), rushing yards (2,468), total yards (6,092), highest average gain per play (5.9), PATs made (58) and attempted (59) and punting average (46.2).



1999

JANUARY 9 — Denver defeats Miami 38-3 in an AFC Divisional Playoff Game at Mile High Stadium to win its fifth con-JANUARY 3— Deriver deteats Milatin 38-3 in an AFC Divisional Playorin Garne at Mile High Stadulm to Will its Hint Consecutive postseason contest. It is Denver's largest winning margin in the postseason, and the team sets postseason defensive records for rushing yards (14), rushing average (1.1) and points (3) allowed. Terrell Davis' 199 rushing yards represent the fourth-highest single-game total in NFL postseason history. JANUARY 17 — Denver defeats the New York Jets 23-10 in the AFC Championship Game at Mile High Stadium to reserve its sixth Super Bowl trip, an AFC record. JANUARY 31 — Denver defeats Atlanta 34-19 in Super Bowl XXXIII at Pro Player Stadium in Miami, Fla., to claim its second consecutive World Championship. Denver becomes just the sixth franchise in league history to win back-to-back Super Bowls, joining Green Bay (Super Bowls I and II), Miami (VII and VIII), Pittsburgh (IX and X; XIII and XIV), San Francisco (XXIII and XXIV) and Dallas (XXVII and XXVIII). John Elway is named Most Valuable Player of Super Bowl XXXIII, passing for 336 yards and a touchdown, and rushing for another score. Terrell Davis (102 yds.) sets an NFL record by rushing for 100 yards in his seventh consecutive postseason contest, and fullback Howard Griffith rushes for two touchdowns. Rod Smith's 80-yard touchdown reception from Elway stands as the second-longest play from scrimmage in Super Bowl history and defensive tackle Mike Lodish sets an NFL record by playing in his sixth Super Bowl (4 with Buffalo, 2 with Denver). Cornerback Darrien Gordon's 108 yards on two interception returns establish a Super Bowl record and also make him the Super Bowl career leader for interception-return yards. **FEBRUARY 1** — The Broncos return to Denver from Miami and are greeted by an estimated 375,000 fans lining a parade route that takes the team through downtown, along Broadway, to a rally at Civic Center Park. From the steps of the Denver City and County Building, Broncos players and coaches thank the fans for their support and share the victory with them. Broncos owner Pat Bowlen, head coach Mike Shanahan, quarterback John Elway, running back Terrell Davis, Colorado Governor Bill Owens and Denver Mayor Wellington Webb address the crowd. FEBRUARY 7 The Broncos are represented in the annual AFC-NFC Pro Bowl in Honolulu by a franchise-record 10 players—safety Steve Atwater, running back Terrell Davis, kicker Jason Elam, quarterback John Elway, tackle Tony Jones, wide receiver Ed McCaffrey, center Tom Nalen, linebacker Bill Romanowski, guard Mark Schlereth and tight end Shannon Sharpe. Davis and Sharpe are unable to play in the game due to injury. APRIL 10 — Chinese Premier Zhu Rongji visits the Paul D. Bowlen Memorial Broncos Centre as part of a nine-day U.S. tour to promote trade with China. The Premier requested the visit as one of the highlights of his trip, and said. "It is a pleasure to visit the home of the Broncos. They are the champions of American football." **MAY 2** — John Elway announces his retirement in a press conference at the Inverness Hotel and Golf Club in Englewood. JUNE 6 — Broncos players, coaches and staff receive their Super Bowl rings in a private ceremony followed by a party at the Broadmoor in Colorado Springs, Colo. AUGUST 7 — Denver defeats San Diego 20-17 in American Bowl '99 at Stadium Australia, in Sydney, Australia, site of the 2000 Summer Olympics. It is the first NFL game played on the Australian continent. SEPTEMBER 13 — John Elway is inducted into the Denver Broncos Ring of Fame in a ceremony held at halftime of Denver's season-opening Monday night game vs. Miami. He is the 16th inductee into the prestigious group — the first since 1993 (Louis Wright) — and the first for whom the traditional five-year waiting period is waived. Elway's familiar No. 7 is also retired on this night, assuring that the number he wore for 16 brilliant seasons will never be worn again by a Bronco. SEPTEMBER 26 — Broncos tight end Shannon Sharpe becomes the leading receiver in franchise history, catching five passes for 39 yards against Tampa Bay at Raymond James Stadium to surpass the previous standards held by Lionel Taylor (543-6,872). Sharpe finishes the day at 547 receptions and 6,897 yards. OCTOBER 3 — Kicker Jason Elam becomes the Broncos' all-time leading scorer, surpassing Jim Turner (742 points) in Denver's game vs. the New York Jets at Mile High Stadium. Elam's seven points (2 field goals, 1 PAT) raise his career total to 748 points. **OCTOBER 17**— Denver has two players post 100 or more receiving yards in the same game for the first time in franchise history as Byron Chamberlain (123 yards) and Ed McCaffrey (116) both top the century mark in Denver's 31-10 defeat of Green at Mile High Stadium. DECEMBER 19 — Denver linebacker Glenn Cadrez returns a fumble 37 yards for a touchdown in overtime to lift the Broncos over the Seattle Seahawks, 36-30. It is just the second overtime game in NFL history to be decided by a fumble return for a touchdown. In the contest, Jason Elam became the franchise's all-time leader in successful PATs and attempted field goals, passing Jim Turner in both categories.

2000

JANUARY 2 — Running back Olandis Gary sets franchise rookie rushing record by finishing the 1999 season with 1,159 yards on 276 carries. Also, wide receiver Rod Smith tops the 1,000-yard receiving mark for the third consecutive season— a franchise record—and rookie return man Chris Watson sets a franchise single-season record for kickoff returns (48) in Denver's season-finale vs. San Diego at Mile High Stadium. FEBRUARY 6 - The Broncos are represented at the annual AFC-NFC Pro Bowl in Honolulu by center Tom Nalen, defensive tackle Trevor Pryce and fullback/special teams player Detron Smith. MAY — The Broncos conclude season ticket renewals and waiting list additions for 2000, leading to an anticipated 31st consecutive season of sellouts at Mile High Stadium. SEPTEMBER 10 — The Broncos begin their final season of play at Mile High Stadium with a 42-14 win over Atlanta before a crowd of 75,466 in the home opener. SEPTEMBER 17— Broncos rookie running back Mike Anderson becomes just the ninth player in NFL history to rush for more than 100 yards in each of his first two NFL games, picking up 187 in a win at Oakland. He had 131 the previous week vs. Atlanta. NOVEMBER 13 — Denver defeats Oakland 27-24 in the final *Monday Night Football* game at Mile High Stadium on a 41-yard field goal by Jason Elam as time expired. Overall, the Broncos were 16-6 in the 22 Monday night games played at Mile High from 1973-2000. NOVEMBER 19 — The Broncos improve to 7-4 with the second-largest fourth-quarter comeback in franchise history, overcoming a 34-17 deficit to beat the San Diego Chargers 38-37. Quarterback Gus Frerotte, replacing the injured Brian Griese, broke Frank Tripucka's 38-year-old franchise passing record (447) with 462 passing yards and tied the team record with five touchdown passes. DECEMBER 3 — Mike Anderson rushes for 251 yards in a 38-23 win at New Orleans to set an all-time NFL rockie rushing record for a single game. He also broke the franchise single-game rushing mark by posting the fourth best rushing day by any player in NFL history, and set a Broncos record with four touchdowns in the game. Jason Elam also set an NFL record, converting his 304th consecutive point-after attempt, breaking Norm Johnson's previous record of 303. **DECEMBER 23** — The Broncos play their final game ever at Mile High Stadium, defeating San Francisco 38-9 before the second-largest crowd in the stadium's history, 76,098. It was the largest crowd ever for a Broncos regular season game, and those in attendance were treated to an outstanding performance from the home team on this historic day. The Broncos set franchise single-season records for passing yards (4,243) and total yards (6,554) with the latter figure ranking fifth in NFL history. Ed McCaffrey and Rod Smith each hit the 100-catch mark for the season becoming just the second pair of teammates to do so in the same season in NFL history—with McCaffrey (101) breaking Lionel Taylor's 39-year old franchise record (100) while Smith ties it. Smith shatters the club record with 1,602 receiving yards for the season. Running back Mike Anderson sets franchise rookie rushing records with 1,487 yards and 15 touchdowns for the season.

2001

FEBRUARY 4 — The Broncos are represented at the annual AFC-NFC Pro Bowl in Honolulu by quarterback Brian Griese, center Tom Nalen, defensive tackle Trevor Pryce and wide receiver Rod Smith. Griese and Malen are unable to play because of injuries. MAY — The Broncos conclude season ticket renewals and waiting list additions for 2001, leading to an anticipated 32nd consecutive season of home sellouts, in their first season at INVESCO Field at Mile High. AUGUST 25 — The Broncos play their first preseason game at INVESCO Field at Mile High vs. the New Orleans Saints, winning 31-24. SEPTEMBER 10 — The Broncos officially christen INVESCO Field at Mile High with a season-opening 31-20 win over the New York Giants on Monday Night Football. The game is marred only by the broken left leg suffered by wide receiver Ed McCaffrey and further put out of the spotlight the next morning by the terrorist attacks on the United States. SEPTEMBER 23 — Wide receiver Rod Smith sets a team record with 14 receptions in a 38-17 win at Arizona. OCTOBER 7 — Cornerback Deltha O'Neal ties an NFL record by becoming the 18th player in league history (19th time) to intercept four passes in one game in Denver's 20-6 defeat of Kansas City at INVESCO Field at Mile High. He joins former Broncos Austin "Goose" Gonsoulin (1960) and Willie Brown (1964) on that list. NOVEMBER 5 — Kicker Jason Elam becomes one of just 30 players in NFL history to score 1,000 career points, converting four field goals in a 38-28 loss at Oakland on Monday Night Football. His second field goal also accounts for the 20,000th point scored in the history of Monday Night Football. NOVEMBER 2 — The Broncos defeat the Dallas Cowboys 26-24 at Texas Stadium on Thanksgiving Day, marking the club's first Thanksgiving Day appearance since 1990.

2002

JANUARY 28 — Ted Sundquist is promoted to general manager after six years as director of college scouting. FEBRUARY 4 — The Broncos are represented in the annual AFC-NFC Pro Bowl in Honolulu by tight end Dwayne Carswell, kicker
Jason Elam, linebacker/special teams player lan Gold, cornerback Deltha O'Neal, defensive tackle Trevor Pryce, wide receiver Rod Smith and linebacker Al Wilson. Pryce and Smith are unable to play because of injuries. MAY — The Broncos conclude season ticket renewals and waiting list additions for 2002, leading to an anticipated 33rd consecutive season of home
sellouts. OCTOBER 20 — Tight end Shannon Sharpe sets an NFL record for a tight end and a franchise receiving record
with 214 receiving yards on 13 receptions, including two touchdowns, in Denver's 37-34 come-from-behind overtime win
at Kansas City. DECEMBER 15 — Rookie running back Clinton Portis ties a Broncos record by becoming just the second
player in franchise history to score four touchdowns in a game. He scores three times by rush and once receiving in
Denver's 31-24 win over Kansas City at INVESCO Field at Mile High. DECEMBER 29 — Running back Clinton Portis closes his rookie season with a 228-yard rushing effort in a win vs. Arizona at INVESCO Field at Mile High to finish the season
with a franchise rookie-record 1,508 rushing yards, the fifth-best rushing season in NFL history. His 228 rushing yards tie for the best effort in the NFL in 2002 and tie for the fourth-most by a rookie in a single game in NFL history.
Additionally, Portis' two touchdowns on the day give him 17 for the season (15 rushing, 2 receiving), tied for third-most
by a rookie in NFL history. For the season, he also posts the second-best yards-per-carry average (5.52) for a rookie in
league history.

2003

JANUARY 7 — Running back Clinton Portis is named NFL Offensive Rookie of the Year by the Associated Press. He is the third Bronco to be named either offensive or defensive Rookie of the Year, joining running back Mike Anderson (2000) and linebacker Mike Croel (1991). JANUARY 20 — Larry Coyer is promoted from linebackers coach to defensive coordinator. FEBRUARY 2 — The Broncos are represented in the annual AFC-NFC Pro Bowl in Honolulu by defensive end Trevor Pryce and linebacker Al Wilson. MARCH 17 — The Broncos announce that the club will hold training camp in 2003 at its permanent facility in Dove Valley in suburban Denver after 21 years at the University of Northern Colorado in Greeley. APRIL 18 — Construction begins at the Broncos' Dove Valley training complex on a third outdoor practice field, to feature a FieldTurf™ artificial surface. MAY — The Broncos conclude season ticket renewals and waiting list additions for 2003, leading to an anticipated 34th consecutive season of home sellouts. JUNE 10 — Crews begin to install FieldTurf™ surface on new third practice field, initiating a two-week installation process. July 24 — The Broncos open training camp at the Paul D. Bowlen Memorial Broncos Centre, the first training camp to be held at the team's permanent training facility in suburban Denver. NoVEMBER 16 — Wide receiver Rod Smith returns a punt 65 yards for a touchdown vs. San Diego. Coupled with Deltha O'Neal's 57-yard punt return for a score in the Broncos previous game vs. New England (Nov. 3), the Broncos become the first team in NFL history to have a different player return a punt for a touchdown in back-to-back games. DECEMBER 14 — Jason Elam scores his 1,300th career point, reaching that milestone in fewer games than any player in NFL history (170). DECEMBER 21 — The Broncos defeat Indianapolis 31-17 at the RCA Dome in an ESPN-televised Sunday night game to clinch the organization's first playoff berth since the 2000 season. In the game, Rod Smith passes Terrell Davis (8,887 yards) for the most caree

2004

JANUARY 31 — John Elway is elected to the Pro Football Hall of Fame in his first year of eligibility, becoming the first Bronco in the Hall to have played his entire career with the team. Elway joins Bob Brown, Carl Eller and Barry Sanders in the Hall of Fame's Class of 2004 with enshrinement scheduled for Aug. 8. FEBRUARY 8 — The Broncos are represented in the annual AFC-NFC Pro Bowl in Honolulu by center Tom Nalen, running back Clinton Portis and linebacker Al Wilson. MID-FEB. RUARY — Construction begins on a \$4 million renovation and expansion project to upgrade the team's headquarters, the Paul D. Bowlen Memorial Broncos Centre, in suburban Denver, Included in the project is a new strength and conditioning center that houses the team's weight room, an indoor conditioning area and a new home for the field-maintenance department. The new weight room is approximately 9,000 square feet in size, nearly three times the size of the previous weight room. Also included in the renovation projected is an expanded training room and a cafeteria that seats approximately 120. MAY — The Broncos conclude season ticket renewals and waiting list additions for 2004, leading to an anticipated 35th consecutive season of home sellouts. JULY — The \$4 million renovation and expansion of the team's permanent training facility is completed in time for the opening of training camp. SEPTEMBER 24 — Mike Shanahan becomes one of an elite group of coaches to post 100 total wins in their first 10 seasons with one club with Denver's 23-13 triumph over San Diego. **OCTO-BER 10** — Reuben Droughns' 193 rushing yards against Carolina mark the most by a Broncos player in his first start at running back and the ninth-highest regular-season game total in franchise history (10th most in any game). **NOVEMBER 7**— After a three-catch, 29-yard, one-touchdown performance against Houston, wide receiver Rod Smith passes Shannon Sharpe to become the franchise leader in receptions and touchdown receptions passing Sharpe's totals of 675 and 55, respectively. **DECEMBER 5** — Kicker Jason Elam, in his 184th outing, against San Diego becomes the fastest NFL player to eclipse the 1,400-point plateau, reaching the milestone faster than Nick Lowery's mark of 203 contests. **DECEMBER 25** On Christmas night, the Broncos defeat the Tennessee Titans 37-16 in Nashville, earning Shanahan his 100th regular-season win as Broncos head coach.



2005

JANUARY 2 — Quarterback Jake Plummer brings his final season passing yards total to a franchise-record 4,089 yards in the regular-season finale against Indianapolis. In the same game, he ties John Elway's franchise record with 27 touchdown passes in a single season. Linebacker D.J. Williams becomes the first rookie in franchise history to lead the team in tackles with 114. The Broncos' offense yields a franchise-low 15.0 sacks, marking the third-fewest in the NFL for the year. The team earns its second consecutive trip to the postseason. FEBRUARY 13 — Newcomers John Lynch and Champ Bailey both play in the Pro Bowl. MARCH — The renovation of the locker room at the team's headquarters, the Paul D. Bowlen Memorial Broncos Centre, is complete. MAY — The Broncos conclude season ticket renewals and waiting list additions for 2005, leading to an anticipated 36th consecutive season of home sellouts. SEPTEMBER 26 — Wide receiver Rod Smith becomes the first undrafted player in NFL history to reach 10,000 career receiving yards with a 19-yard catch from Jake Plummer in the third quarter of a home *Monday Night Football* game against the Chiefs. **0CT0BER 16**—The Broncos tie an NFL record by not committing a turnover for the fourth consecutive game during their victory against New England. **NOVEMBER 24**—Jake Plummer's streak of consecutive passes without an interception ends. at 229 attempts with a second-guarter interception at Dallas in the Broncos' 24-21 overtime win against the Cowboys on Thanksgiving Day. Plummer's 229 attempts without an interception lasted eight complete games and 34 quarters and was the fourth-longest in the NFL since 1996. **DECEMBER 11** — Mike Shanahan becomes the Broncos' all-time leader in career victories, collecting his 118th career win with Denver's 12-10 win against Baltimore at INVESCO Field at Mile High. Champ Bailey records an interception for the fifth consecutive game, setting a franchise record. **DECEMBER 17** — With a win at Buffalo, the Broncos clinch a playoff berth for the third consecutive season, tying for the longest streak of consecutive postseason appearances in franchise history. **DECEMBER 24** — The Broncos defeat the Oakland Raiders 22-3 on Dec. 24 at INVESCO Field at Mile High to post a perfect home record (8-0) for the fifth time in team history. The win also clinched the club's 10th division title and first since the 1998 season as well as the No. 2 seed in the AFC Playoffs. **DECEMBER 31** — Denver concludes the regular season with a 23-7 win at San Diego, putting the team's record at 13-3 to tie for the second-most wins in a season in franklish listory. The Broncos finish the year with their second consecutive No. 5 NFL ranking in overall offense (360.4 ypg.) and post the second-highest rushing total (2,539 yds.) in club annals. Denver's run defense ranks second in the NFL (85.2 ypg.) and records the their debts single-season mark in team history. The Broncos finish the year ranked second in the NFL with a +20 turnover ratio and set a franchise record with a league-low 16 giveaways. Wide receiver Rod Smith totals his eighth 1,000-yard receiving season (1,105 yds.). The Broncos become only the third team in NFL history to have two 900-yard rushers (Mike Anderson, Tatum Bell), a 1,000vard receiver (Rod Smith) and a 3.000-vard passer (Jake Plummer) in the same season.

2006

JANUARY 14 — The Broncos defeat the Patriots 27-13 in an AFC Divisional Playoff Game to mark the club's first postseason victory at INVESCO Field at Mile High and propel the team to the AFC Championship Game. The win, which was Denver's first in the postseason since defeating Atlanta to capture Super Bowl XXXIII on Jan. 31, 1999, ended the Patriots' NFL-record 10-game postseason winning streak and halted the title hopes of the two-time defending Super Bowl champions. Kicker Jason Elam becomes Denver's all-time postseason leader in points and field goals against the Patriots. In addition, the win gave Head Coach Mike Shanahan more postseason victories (8) than any coach in Broncos history. **JANUARY 22** — The Broncos host the Steelers in the AFC Championship Game at INVESCO Field at Mile High but lose 34-17, marking the club's first home loss in a conference championship game (4-1). FEBRUARY 12 — Cornerback Champ Bailey, safety John Lynch, wide receiver Rod Smith and linebacker Al Wilson play in the Pro Bowl. Quarterback Jake Plummer was selected to play in the all-star game as an alternate but was unable to participate due to an injury. **FEBRUARY 22** — The Broncos extended the contract of General Manager Ted Sundquist through the 2008 season with an option for the 2009 campaign. APRIL 29 — On the first day of the 2006 NFL Draft, the Broncos acquire the 11th overall pick from St. Louis (in exchange for the 15th overall pick and a 2006 third-round choice) and select highly touted Vanderbilt quarterback Jay Cutler. MAY — The Broncos conclude season ticket renewals and waiting list additions for 2006, leading to an anticipated 37th consecutive season of home sellouts. SEPTEMBER 10 — In the Broncos' season opener at St. Louis, wide receiver Rod Smith becomes the 15th player in NFL history to record 800 career receptions. OCTOBER 9 — Head Coach Mike Shanahan coaches his 200th career requi lar season game against Baltimore on *Monday Night Football* as the Broncos defeat the Ravens 13-3. Shanahan's 125 wins through his first 200 games tie for the third most by a coach in the Super Bowl era (since 1966). **OCTOBER 22** — By allowing only one touchdown in its 17-7 win at Cleveland, Denver becomes the first team since the 1934 Detroit Lions to allow two or fewer touchdowns through its first six games of a season. **NOVEMBER 5** — The Broncos play their 700th all-time regular season game at Pittsburgh and defeat the Steelers 31-20. **NOVEMBER 23** — The Broncos visit the Chiefs on Thanksgiving Night in the first-ever game broadcast live by NFL Network but suffer a 19-10 loss to Kansas City. **NOVEMBER** 27 — Rookie Jay Cutler is named the Broncos' starting quarterback by Head Coach Mike Shanahan at a Monday press conference, replacing Jake Plummer. **DECEMBER 3** — Jay Cutler makes the first start of his career in a *Sunday Night Football* game against Seattle at INVESCO Field at Mile High. He completes 10-0f-21 passes for 143 yards with two touchdowns and two interceptions as Denver loses to the Seahawks, 23-20. **DECEMBER 2** 4— With two touchdown passes against Cincinnati, Jay Cutler becomes the first rookie in NFL history to throw multiple touchdown passes in each of his first four games. **DÉCEMBER 31** — Denver concludes the regular season with a 26-23 overtime loss at home to San Francisco, ending the club's three-year streak of advancing to the playoffs. The Broncos finish the year with a 9-7 record, marking their fifth consecutive year with a winning record to tie for the longest such streak in franchise history. Cornerback Champ Bailey ties for the NFL lead with 10 interceptions, the second-highest total in franchise history, and leads the league with 11 takeaways as he finishes second in voting for NFL Defensive Player of the Year (Associated Press). Quarterback Jay Cutler posts the second-highest touchdown percentage (6.6) among NFL rookies since 1970 (min. 125 attempts). Running back Tatum Bell records the first 1,000-yard rushing season of his career with 1,025 rushing yards while running back Mike Bell posts the fourth-highest rushing total (677) by any undrafted rookie in the NFL since 1967. Kicker Jason Elam sets a franchise singleseason record for field-goal accuracy (93.1%) by connecting on 27-of-29 attempts. Denver sets a franchise record for a 16game season by committing only 67 penalties for a club all-time low of 478 yards.

JANUARY 1 — Cornerback Darrent Williams, a 2005 second-round draft choice by the Broncos, dies at age 24. The entire football team travels by charter flight to Fort Worth, Texas, to attend his funeral on January 6. FEBRUARY 10 — Cornerback Champ Bailey and safety John Lynch play in the Pro Bowl while linebacker Al Wilson, selected to the all-star game, does not play because of a thumb injury. **FEBRUARY 24** — Running back Damien Nash, a second-year player who completed his first season with the Broncos in 2006, dies at age 24. A large contingent of his teammates attends his funerDENVER

vards (729) by an undrafted rookie in NFL history.



al in St. Louis on March 5. APRIL 10 — Broncos President and CEO Pat Bowlen is inducted into the Colorado Sports Hall of Fame. **APRIL 12** — Broncos safety John Lynch is named winner of the National Football League Players Association's Byron "Whizzer" White Award. **MAY** — The Broncos conclude season ticket renewals and waiting list additions for 2007. leading to an anticipated 38th consecutive season of home sellouts. **SEPTEMBER 23** — Terrell Davis is inducted into the Denver Broncos Ring of Fame in a ceremony held at halftime of Denver's game against Jacksonville. He is the 21st inductee into the prestigious group. **NOVEMBER 19** — In front of a national television audience on *Monday Night Football*, the Broncos score four touchdowns of at least 40 yards (2 pass, 1 rush, 1 punt return) in the same game for the first time in club history en route to defeating Tennessee 34-20. **DECEMBER 31** — The Broncos conclude their 2007 season with a 7-9 record following their 22-19 overtime victory at home against Minnesota. Denver's 7-9 record ended its club-record tying seven-year streak of posting at least a .500 winning percentage. Kicker Jason Elam's 30-yard field goal in overtime proves to be the game winner, making him the NFL's first kicker since the 1970 NFL merger to convert four game-winning walkoff field goals in the same year. Wide receiver Brandon Marshall totals his third 10-catch game (114 yds., 1 TD) in the last four weeks and finishes the year with the third-most receptions (102) by a second and third-best respective single-season outputs for catches and receiving yards (1,325) by a Bronco in club

annals. Selvin Young becomes the first undrafted player ever to lead Denver in rushing, posting the third-most rushing

JANUARY 11 — Joe Ellis is promoted to Chief Operating Officer for the Broncos. Ellis spent the previous 10 seasons as the Broncos' Executive Vice President of Business Operations. FEBRUARY 2 — Tackle Gary Zimmerman is elected to the Pro Football Hall of Fame and joins John Elway as the second player who spent a primary portion of his career with the Broncos to be honored by the Hall. Zimmerman is joined in his class by Fred Dean, Darrell Green, Art Monk, Emmitt Thomas and Andre Tippett with enshrinement ceremonies scheduled for Aug. 2. FEBRUARY 10 — Cornerback Champ Bailey and safety John Lynch both start in the Pro Bowl with both players making their fourth consecutive all-star appearances. Bailey's eight career Pro Bowl selections tie for the second most by a cornerback in NFL history while Lynch's nine career all-star selections rank second among safeties in league annals. FEBRUARY 15 — Wide receiver Rod Smith, the Broncos' all-time leading receiver who spent the entire 2007 campaign on the physically unable to perform list due to a hip injury, is placed on the reserve/retired list. **FEBRUARY 19**—Bob Howsam, the founding owner of the Broncos who brought professional football to Denver, passes away. He helped form the American Football League in 1959 and also spearheaded the construction of Bears Stadium, which was later expanded to become Mile High Stadium. MAY 6 — Jim Goodman is promoted to Vice President of Football Operations/Player Personnel for the Broncos. MAY — The Broncos conclude season ticket renewals and waiting list additions for 2008, leading to an anticipated 39th consecutive season of home sellouts. SEPTEMBER 14 — In a 39-38 win over San Diego, the Broncos become just the third team in NFL history to give up the opportunity for a tie and win a game with a two-point conversion. Wide receiver Brandon Marshall's 18 receptions are a franchise record and tie for the second-highest single-game total in NFL history. NOVEMBER 6 — With their 34-30 comeback win at Cleveland on *Thursday Night Football*, the Broncos become just the second original AFL team to reach 400 overall victories. **DECEMBER 28**— Denver concludes the 2008 season with an 8-8 record following a 52-21 loss at San Diego in a game that decided the AFC West champion. Quarterback Jay Cutler's 4,526 passing yards for the year were a club single-season record and made him just the third player in league history with three years' experience or less to reach the 4,500-yard passing mark. With 104 catches, wide receiver Brandon Marshall becomes just the second Bronco in club history with consecutive 100-reception outputs. Wide receiver Eddie Royal posts the second-most receptions (91) by a rookie in NFL history. The Broncos set a club record and tie for the NFL lead in fewest sacks allowed (12). DECEMBER 30 — Mike Shanahan is relieved from his position as Executive Vice President of Football Operations/Head Coach of the Broncos. Shanahan guided Denver to consecutive Super Bowl victories in 1997-98 along with seven postseason berths and finished his 14-year head coaching career as the franchise's all-time winningest coach with a 146-91 (.616) overall record.

JANUARY 12 — Josh McDaniels is introduced as the 12th head coach in Broncos history after spending eight seasons on the coaching staff of the New England Patriots, helping the club win three Super Bowl titles. FEBRUARY 8 — Quarterback Jay Cutter, wide receiver Brandon Marshall and center Casey Wiegmann play in the Pro Bowl. FEBRUARY 12 — Brian Xanders is promoted to general manager after spending the 2008 season as Denver's assistant general manager. APRIL 2 — The Broncos acquire quarterback Kyle Orton along with a first-round pick in 2009 and '10 as well as a third-round pick in '09 from the Bears in exchange for quarterback Jay Cutler and a fifth-round pick in '09. MAY — The Broncos conclude season ticket renewals and waiting list additions for 2009, leading to an anticipated 40th consecutive season of home sellouts. MAY 12 — Tight end Shannon Sharpe is elected as the 22nd member of the Broncos Ring of Fame. SEPTEMBER 13 — Denver kicks off its 50th season of professional football as one of eight original American league teams. With Denver trailing Cincinnati 7-6 with 28 seconds to play in their season opener, Kyle Orton's pass intended for Brandon Marshall is tipped by a Bengals defender into the hands of Broncos wide receiver Brandon Stokley, who races 62 yards down the left sideline for the game-winning score. In all, the 87-yard touchdown marked the longest game-winning touchdown from scrimmage in the final minute of the fourth quarter of a game in NFL history. Josh McDaniels earns his first victory as an NFL head coach. SEPTEMBER 20 — Sharpe is inducted into the club's Ring of Fame in a halftime ceremony during Denver's regular-season home opener against Cleveland. Outside linebacker/defensive end Elvis Dumervil ties a club record with four sacks against the Browns. **OCTOBER 11** — The Broncos don their "throwback" uniforms from the 1960-61 seasons in a 20-17 overtime win over New England: The team wore mustard gold jerseys with brown pants, vertically-striped brown and gold socks and brown helmets with numbers on the sides. **OCTOBER 19** — Wide receiver Eddie Royal returns a kickoff (93 yds.) and punt (71 yds.) for a touchdown in Denver's 34-23 win at San Diego to help the Broncos improve to 6-0 on the season. It marked just the 11th time in NFL history (6th since the merger) that a player accomplished that feat in a game. The 6-0 start tied McDaniels for the third best start by a rookie head coach since 1930 as he joined Red Miller (1977) as only the second head coach in Denver history to win his first six games with the club. **DECEMBER 13** — Wide receiver Brandon Marshall sets an NFL record with 21 receptions (200 yds.) in a 28-16 loss at Indianapolis. **DECEMBER 27** — Dumervil records two sacks in Denver's 30-27 loss at Philadelphia to set a Broncos single-season sack record (17).

2010

JANUARY 3 — Denver concludes its 50th season with an 8-8 record following a 44-24 loss to the Kansas City Chiefs. JANUARY 31 — Cornerback Champ Bailey, tackle Ryan Clady, safety Brian Dawkins, outside linebacker/defensive end Elvis Dumervil and wide receiver Brandon Marshall play in the Pro Bowl. FEBRUARY 6 — Running back Floyd Little is elected to the Pro Football Hall of Fame, joining John Elway (1983-98) and Gary Zimmerman (1993-97) as one of three Pro Football Hall of Famers who spent a primary portion of their career with the Broncos, Little joins Russ Grimm, Rickey Jackson, Dick LeBeau, John Randle, Jerry Rice and Emmitt Smith in the Hall of Fame Class of 2010 with enshrinement scheduled for Aug. 7. MAY — The Broncos conclude season ticket renewals and waiting list additions for 2010, leading to an anticipated 41st consecutive season of home sellouts.

ALL-TIME LOGOS







1962-67



1968-96



1997-Pres.

ALL-TIME HELMETS



1960-61



1962-66



1967



1968-1996



1997-Pres.

ALL-TIME UNIFORMS



1960-61



1962-64



1965-66



1967



1968-96




1997-Pres. (Home)



1997-Pres. (Away)

Note: Uniforms worn from 1968-96 had minor sock and jersey design variations in several seasons from the one displayed, which reflects the exact uniform worn in the late 1980s.



THE DENVER BRONCOS' PLEDGE TO COMMUNITY DEVELOPMENT

The Denver Broncos strive to improve the lives of Coloradoans through youth, health, hunger and homeless relief initiatives.

YOUTH PROGRAMS

DENVER BRONCOS BOYS AND GIRLS CLUB

The Denver Broncos Boys and Girls Club was established in August 2003 with a \$1.2 million investment over a minimum of five years—a commitment that was extended five more years in 2008. Currently, the Club's membership has swelled to capacity with more than 1,500 members and an average nightly attendance of



more than 200 children. On May 29, 2008, the Darrent Williams Memorial Teen Center was opened (shown above) to serve as a much-needed expansion of the existing Club. Transcending the mere monetary contribution, the Broncos have committed to integrating community programs and player visits to the Club's operations, truly building upon a legacy of investment. An additional facet of that commitment is to continually develop and sustain programming that reaches members of all eight Boys and Girls Clubs of metro Denver.

YOUTH FOOTBALL

The Denver Broncos are committed to promoting and supporting youth football throughout Colorado. In the spring of 2009, Denver Public Schools kicked off an academic-based tackle football program—Futures Football—for all 32 DPS middle schools. Ten teams were formed corresponding to the 10 DPS high schools with each team being coached by that high school's football staff. The Broncos hosted the awards banquet at the end



of the 2010 season at INVESCO Field at Mile High that featured Broncos tight end Daniel Graham as the keynote speaker. Funding for the highly successful program was provided by the Denver Broncos, NFL Charities and the NFL Youth Football Fund. During the summer of 2010, the Broncos partnered with the NFL on a free High School Player Development Camp and, along with the NFL and USA Football, hosted a coaching clinic and NFL Player Academy at their Dove Valley training facility that provided numerous resources for youth football programs throughout the state. In addition, the Broncos hosted the seventh annual Broncos Bowl in August 2010. Held at INVESCO Field at Mile High, Broncos Bowl is a preseason celebration of youth football that kicks off the youth seasons with an invitation to teams from across the state to scrimmage one another in a Broncos gameday atmosphere. The Broncos also have established a yearly grant in partnership with the NFL Youth Football Fund that is awarded to a grassroots field development or refurbishment available to Colorado communities striving to improve the conditions and opportunities for youth football and its players.

HUNGER AND HOMELESSNESS

DENVER BRONCOS YOUTH CENTER AT THE CROSSING

In June 2006, the Denver Broncos granted the Denver Rescue Mission \$150,000 over three years for its new transitional housing facility, The Crossing. The Crossing is the new home of the Family Rescue Ministry program that assists moving homeless, working and refugee families into permanent housing as well as the New Life Program for men looking to improve their lives. The Broncos' grant is designated to fund a 'family room' as part of the Denver's Road Home project as well as the Denver Broncos Youth Center that serves as an educational and recreational place for children of all ages residing at the facility. The Broncos continue to work with the Denver Rescue Mission on Broncos Tackle Hunger, an annual holiday party and other programs to benefit the children of the Denver Broncos Youth Center.













HEALTH PROGRAMS



INNER CITY HEALTH CENTER

The Denver Broncos are proud to have supported the capital campaign for Inner City Health Center's new facility at 3800 York Street in Denver. Inner City Health Center, which opened the doors to its new facility in January 2009, is a private, nonprofit, volunteer-based clinic that provides medical and dental care to the poor and uninsured. The new facility will provide much more space for both its medical and dental services.

DRIVE FOR LIFE

Since 1998, the Denver Broncos' community blood drive, Drive for Life, has been held on a Tuesday during the football season at INVESCO Field at Mile High. Working in conjunction with Bonfils Blood Center, Drive for Life has become the largest single-day blood drive in the history of Colorado and one of the largest in the nation. In 2009, 1,100 units of blood were collected, 40 generous individuals gave a double red cell donation and 370 potential new donors were blood-typed at the event. National Bone Marrow Registry program was also successful in registering 114 potential marrow donors to the Be The Match Registry. The Broncos Country Donor Club was a new element of Drive for Life that was established in 2007 to reward first-time Drive for Life donors who continued to contribute throughout the year with special incentives after each donation.



650

WALTER PAYTON NFL MAN OF THE YEAR



Each season, the Denver Broncos are proud to honor a nominee for the annual Walter Payton NFL Man of the Year award, given to the player who best provides leadership for his teammates on the gridiron and his fellow citizens in the community. Cornerback Champ Bailey was the Broncos' Walter Payton NFL Man of the Year nominee for the second consecutive year in 2009.

Bailey adopted the Denver Rescue Mission's Denver Broncos Youth Center at The Crossing and has spent the last several years making monthly visits to the center to participate in activities and meet and inspire young people living at The Crossing. Bailey developed "Champ's Volunteers," a youth volunteer recruitment program benefitting the Denver Rescue Mission. Bailey also has been the organization's spokesperson for the NFL What Moves U/NFL Play60 campaigns to encourage young people to stay physically fit.



ED BLOCK COURAGE AWARD



The Ed Block Courage Award is named in honor of Ed Block, the long-time head athletic trainer of the Baltimore Colts who was a pioneer in his profession and a respected humanitarian.

Safety Brian Dawkins was voted by his teammates as the Broncos' 2009

winner for exemplifying a commitment to sportsmanship and courage. His nomination resulted in him joining 31 other players from around the NFL as an Ed Block Courage Award winner.

PREVIOUS BRONCOS WINNERS (SINCE 1984)

Player	Year	Player	Year
Brian Dawkins	2009	Ed McCaffrey	1996
Marquand Manuel	2008	Dave Wyman	1995
John Engelberger	2007	Rondel Jones	1994
Louis Green	2006	Simon Fletcher	1993
Dwayne Carswell	2005	Dennis Smith	1992
Dan Neil	2004	John Elway	1991
Tom Nalen	2003	Keith Kartz	1990
Keith Burns	2002	Rick Dennison	1989
Terrell Davis	2001	Gerald Willhite	1988
John Mobley	2000	Dennis Smith	1987
Rod Smith	1999	Rubin Carter	1986
Tony Jones	1998	Rulon Jones	1985
Steve Atwater	1997	Keith Bishop	1984

DARRENT WILLIAMS GOOD GUY AWARD



The Darrent Williams Good Guy Award was created in the memory of former Broncos cornerback Darrent Williams, who passed away on Jan. 1, 2007, after completing his

ALL-TIME BRONCOS WINNERS (SINCE 2007)

Player	Year
Elvis Dumervil	2009
Ebenezer Ekuban	2008
John Lynch	2007

second season with the team. The award, voted upon by local media, is given annually to the Bronco who best exemplifies Williams' enthusiasm, cooperation and honesty while dealing with members of the press.

Outside linebacker/defensive end Elvis Dumervil was named the recipient of the Darrent Williams Good Guy Award in recognition of his work with the media during the 2009 season.

BRONCOS TEAM AWARD WINNERS

MVP - EARL HARTMAN AWARD

1995 1994 1993 1992 1991 1990 1989	OFFENSE Terrell Davis John Elway John Elway John Elway John Elway Bobby Humphrey Bobby Humphrey John Elway/ Sammy Winder	DEFENSE Steve Atwater Steve Atwater Simon Fletcher Simon Fletcher Dennis Smith Steve Atwater Dennis Smith Simon Fletcher	SPECIAL TEAMS Glyn Milburn Ray Jacobs Reggie Rivers Keith Traylor Alton Montgomery Kevin Clark David Treadwell Ken Bell
1987 1986 1985 1984 1983 1982	John Elway John Elway John Elway Steve Watson Steve Watson Billy Bryan	Karl Mecklenburg Mike Harden Rulon Jones Louis Wright Randy Gradishar Louis Wright	Ken Bell Darren Comeaux Daniel Hunter Ken Woodard Ken Woodard Rob Lytle/ Rick Upchurch
1981 1980 1979 1978 1977 1976 1975 1974 1973	Steve Watson Billy Bryan Craig Morton Riley Odoms Craig Morton Riley Odoms Bobby Maples Otis Armstrong Charley Johnson	Bob Swenson Randy Gradishar Bob Swenson Randy Gradishar Tom Jackson Tom Jackson Lyle Alzado Tom Jackson Paul Smith	Jim Ryan Fred Steinfort Larry Canada Maurice Harvey Rick Upchurch Rick Upchurch Jim Turner Ken Criter

BOB PECK MEMORIAL AWARD

(MOST INSPIRATIONAL)

	()
1995	Michael Dean Perry
1994	Shannon Sharpe
1993	Dennis Smith
1992	Dennis Smith
1991	Kenny Walker
1990	Keith Kartz
1989	Marc Munford
1988	Keith Bishop/Billy Bryan
1987	Keith Bishop
1986	Tom Jackson
1985	Tom Jackson
1984	Tom Jackson
1983	Tom Jackson
1982	Tom Jackson
1981	Tom Jackson

BOB MARTIN AWARD

(FOR COOPERATION WITH THE MEDIA)

(1 011 00	OI LIIAIION WIIII IIIL I
1995	Lionel Washington
1994	Shannon Sharpe
1993	Tyrone Braxton
1992	Reggie Rivers
1991	Greg Kragen
1990	Mark Jackson

THE DENVER BRONCOS CHEERLEADERS

n 2009, the members of the Denver Broncos cheerleading squad divided more than 1,500 hours of civic involvement among 100 Colorado organizations. Many associations, including Craig Hospital, Children's Hospital, Project Pave, Denver Rescue Mission and Race for the Cure, were supported and visited by members of last year's team. For the 2010 season, the squad will continue to promote community involvement as its primary commitment, including the second annual Race to Keep Kids on Track featuring the Broncos Cheerleaders racing in high-speed go-karts to raise money for at-risk youth.

Since 2003, members of the Denver Broncos cheerleaders have toured military bases in Egypt, Cuba, Iraq, Afghanistan, Italy, Guam, Hawaii, Kwajaleim, Japan and Australia performing their 90-minute show to boost the troops' morale and thank them for their service to our country.

Entering their 18th season, the Denver Broncos cheerleaders are one of the premier teams in the National Football League. The Broncos brought cheerleaders back in 1993 after a 17-year absence and are proud of the work the team does both on the field and more importantly in the community.

The Broncos' cheerleaders are selected through auditions held each spring. In 2010, more than 200 women tried out for the 26 available positions. Auditions focus primarily on dance ability; However, appearance, personal accomplishments and community involvement also are contributing factors.

Known for their distinctive western uniforms, the cheerleaders wear long leather chaps and jackets in the fall months, skiwear for cold games and a more traditional cheerleading leather skirt and vest in the summer months. The three uniform changes give the group flexibility with the rapidly changing Colorado weather.

In 2010, the cheerleaders will have a calendar, poster and other merchandise available for sale. For more information on the cheerleaders, contact Teresa Shear at (720) 258-3176 or look up their page on the Denver Broncos' official website, www.DenverBroncos.com.



Teresa Shear
Director of Cheerleaders &
Game Day Entertainment



Shelly Trujillo Assistant Director, Cheerleaders



Kelly TilleyDirector,
Junior Cheerleaders



MASCOTS

THUNDER

The Denver Broncos are notorious for having thunderstorms throughout the fall and winter—That is Thunder storming the field. Thunder is a purebred Arabian gelding that acts as the club's mascot. Following every Denver Broncos touchdown, Thunder displays his impressive canter from one end zone to the other.

Thunder, provided by Magness Racing Ventures of Denver, will be entering his seventh year during the Broncos' 2010 campaign. Thunder took the reins as the Broncos' mascot during a ceremony at the Sunday night game against the Kansas City Chiefs on Sept. 12, 2004.

The original Thunder served as the Broncos' mascot for 11 years before retiring at the start of the 2004 campaign. His registered name was JB Kobask, but the stallion was given the "stage name" Thunder for his mascot duties. Thunder made his Mile High debut on Sept. 12, 1993, during a Broncos victory over the San Diego Chargers. In addition to his appearances at all Broncos home games, Thunder also appeared at Super Bowl XXXII in San Diego and XXXIII in Miami. The original Thunder made regular



appearances at events and community functions following his retirement.

Thunder had been Sharon Magness Blake's personal riding horse for five years before assuming the duties of Broncos mascot in 2004

Thunder is trained and ridden by Ann Judge-Wegener of Magness Racing Ventures. She is an accomplished equestrian.



MILES

Popular with all fans and especially children, Miles entertains the Broncos' faithful at every home game and makes more than 200 appearances throughout the Denver community each year since being introduced in 2001.

Miles has performed all across Colorado and the world, including appearances at the Chinese New Year Parade in Hong Kong, the Macy's Thanksgiving Parade in New York City and the Pro Bowl in Hawaii. Miles also has made national television appearances on MTV as well as Fox Sports Net's "Best Damn Sports Show Period."

If you would like to inquire about scheduling Miles for your next event or birthday party, please contact Brad Post in the Broncos' marketing department at (720) 258-3114.

INVESCO FIELD AT MILE HIGH



The Denver Broncos began a new era in 2001 when they took to the field in a new stadium, INVESCO Field at Mile High. Built adjacent to their previous home of 41 years, Mile High Stadium, the new stadium features first-class, state-of-the art amenities for the teams and fans alike.

With seating capacity set at 76,125, INVESCO Field at Mile High is one of the largest stadiums in the National Football League. It includes 1.7 million square feet of space (approximately twice that of Mile High Stadium), providing the ultimate in comfort and convenience—including wider concourses, wider seats, more restrooms, elevators and escalators and full-service accommodations for people with disabilities.

INVESCO Field at Mile High features 132 luxury suites on two levels as well as 8,800 club seats. It is highlighted by an emphasis on state-of-the-art technology while maintaining the traditional aspects of Mile High Stadium that gave the Broncos a decided home-field advantage over the years. Those features include the close proximity of the seats to the field as well as steel treads and risers that fans utilize to create the same deafening roar that characterized Mile High Stadium.

The stadium was designed and built by Turner/Empire/Alvarado Construction and HNTB Architects in association with Fentress Bradburn Architects and Bertram A. Bruton Architects. Numerous Colorado companies and hundreds of professional designers, engineers and construction tradesmen were involved in the construction of the new state-of-the-art facility.

Construction began during the summer of 1999, and official groundbreaking on the stadium was held on Aug. 17, 1999. The Broncos won the first game ever played in the new stadium, 31-24, over New Orleans on Aug. 25, 2001, in the preseason and won the first regular-season game, 31-20, at the facility on *Monday Night Football* against the New York Giants on Sept. 10, 2001.











INVESCO FIELD AT MILE HIGH FACTS

BRONCOS' RECORD AT INVESCO FIELD

48-24 (.667) Regular Season / 1-1 (.500) Postseason • 1,717,000 square feet area

LOCATION

1701 Bryant Street in Denver, just west of Interstate 25, near downtown

DEVELOPER AND OWNER

Metropolitan Football Stadium District

SEATING

Capacity 76,125 (Lower Level-31,950 / Mid Level-19,100 / Upper Level-25,075)

SUITES/CLUB SEATS

132 Luxury Suites on two levels / 8,800 club seats

Site: Approximately 83 acres Footprint: 15.34 acres Gross square footage: 1,693,000

ARCHITECT

HNTB Corporation, in association with Fentress Bradburn Architects and Bertram A. Bruton & Associates

Turner Construction, Empire Construction, Alvarado Construction

BY THE NUMBERS:

- 4.844.000 field man hours
- 300,000 cubic yards of excavation
- 85,000 cubic yards of concrete (enough to build the foundations for all the houses in Trinidad. Colo. (pop. 9,900)
- 12,000,000 pounds of reinforced steel
- 1,500,000 square feet of wire mesh
- 12,000 tons of structural steel
- 130.000 bricks
- 1,600,000 masonry blocks
- 1,000,000 square feet of drywall
- 500,000 square feet of sidewalks
- 2,100,000 square feet of asphalt paving (equivalent to 16 miles of two-lane highway)
- 256 miles of post tensioning cable (enough to stretch from Trinidad, Colo., to Fort Collins, Colo.)
- 35,000 linear feet of curb
- 130,000 square feet of curtainwall
- 31.000 square feet of suite windows
- 200,000 pounds of aluminum
- 30,000 square feet of glass
- 76,000 square feet of metal panels
- 1,500 plumbing fixtures
- 25,000 light fixtures
- 2,500 tons of cooling

MEDIA PARKING DIAGRAM

INVESCO FIELD

MEDIA PARKING 2010



Access to Lots H&I will be from 20th Avenue. Vehicles coming from the north should exit at 23rd Avenue, go straight through the intersection onto a special frontage road and then follow the directions to Lots H&I.

Vehicles coming from the south should exit at 17th Avenue, go under I-25, turn right onto Mile High Stadium Circle, and follow the directions to Lots H&I.

Lots H&I can also be accessed from Federal Boulevard and 20th Avenue.

Access to Lots J&K will be from Mile High Stadium Circle (East).

From the parking lot, media access is through the North Security Entrance between Gates 4 & 5.

BRONCOS STADIUM HISTORY

The Denver Broncos played nearly all of their home games for the first 41 seasons of club history in one building. Known since 1969 as Mile High Stadium, the facility opened in 1948 as Bears Stadium for the Denver Bears of baseball's old Western League with long range plans to utilize it for football as well. When Denver became a charter member of the American Football League in 1959, the south stands (8,100 seats) and portable east stands (9,616 seats) were added to give a capacity of 34,657 for football. The Broncos began play in 1960.

After Denver voters turned down a stadium bond issue to build an all-purpose metropolitan stadium in 1967, a non-profit group began a fundraising drive with the goal of purchasing the stadium for the city. In February 1968, the group bought the stadium from Rocky Mountain Empire Sports for \$1.8 million and pre-

sented it to the city of Denver. A 16,000-seat upper deck was immediately constructed over the west stands, raising the capacity to more than 50,000 for the 1968 season. In December 1968, the stadium was renamed Denver Mile High Stadium.

The Broncos posted a home record of 191-109-7 (.634) in 41 seasons of play from 1960-2000. With the exception of two games played at the University of Denver Stadium (1962 and '63 home openers; 1-1 record), every Broncos home game was played in the single facility known either as Bears Stadium or Mile High Stadium with the club posting a 190-108-7 (.638) record in the building. The Broncos went 19-40-2 (.328) from 1960-68 in Bears Stadium before posting a 171-68-5 (.711) record from 1969-2000 after the name was changed to Mile High Stadium.

The stadium was filled for every regular-season game from the beginning of the 1970 season through its final season in 2000. The Broncos sold out 237 consecutive regular-season games, and with postseason contests the total reached 250 over the 31-year period.

Expansion of Mile High Stadium, which began in 1975, was completed for the 1977 season to give the Broncos the seventh-largest home facility in the league. Denver voters passed a \$25 million bond issue in 1974 to expand and improve the stadium from its capacity of 51,706 to 75,100. The stadium held 63,532 for the 1976 season, halfway through the project.

FAST FACTS

Broncos Home Record, 1960-2000 (Bears Stadium/Mile High Stadium, University of Denver Stadium):

191-109-7 (.634)

Broncos Record at Bears Stadium/ Mile High Stadium:

190-108-7 (.638) 19-40-2 (.328) as Bears Stadium, 1960-68 171-68-5 (.711) as Mile High Stadium, 1969-2000

Broncos Record at U. of Denver Stadium

1-1 (.500)

First Broncos Game at Bears Stadium

Oct. 2, 1960 • Denver Broncos 31
Oakland Raiders 14

Last Broncos Game at Mile High Stadium

Dec. 23, 2000 • Denver Broncos 38 San Francisco 49ers 9

Bringing the stadium to its final capacity of 76,098 in 1986 was the construction of 60 penthouse suites atop the west stands.

One of the unique aspects of Mile High Stadium was its movable east stands. The massive single section, when fully extended, formed a horseshoe configuration for football, and when retracted, was in position for



The Broncos played their home games at Mile High Stadium from their inception in 1960 until 2000. The facility, built in 1948, was known as Bears Stadium until 1969.

baseball. The three-tiered structure, measuring 535 feet in length, 135 feet in height and 200 feet in depth, weighed nearly nine million pounds and was moved a distance of 145 feet between the two configurations. The move was facilitated by a process involving a thin layer of water on which the structure moved. Water was pumped onto more than 90,000 square feet of runways and formed a .003-inch sheet upon which the stands rested. Hydraulic rams then pushed the stands forward at the rate of three feet per minute, making the move last somewhere around two hours.

Demolition of Mile High Stadium was completed in March 2002.

INVESCO FIELD AT MILE HIGH SINGLE-GAME RECORDS (2001-2009)

INDIVIDUAL PERFORMANCES

	BY DEN	<u>IVER</u>
Statistic	No.	Player (Game)
Rushing Yards	. 228	Clinton Portis (Ari., 12/29/02)
		Clinton Portis (K.C., 12/7/03)
Receptions	. 18	Brandon Marshall (S.D., 9/14/08)
		Jabar Gaffney (K.C., 1/3/10)
Receiving Touchdowns .	. 3	Shannon Sharpe (S.D., 11/16/03)
		Jake Plummer (Atl., 10/31/04)
		5x, last: J. Cutler (S.D., 9/14/08)
		Brian Griese (NYG, 9/10/01)
		Jason Elam (Mia., 10/13/02)
		Elvis Dumervil (Cle., 9/20/09)
Interceptions	. 4	Deltha O'Neal (K.C., 10/7/01)

BY C	IPPONENT
No.	Player (Game)
259 .	Jamaal Charles (K.C., 1/3/10)
3	2x, last: L. Tomlinson (S.D., 11/19/06)
14	Marshall Faulk (Stl., 9/8/02)
154 .	Terrell Owens (Phi., 10/30/05)
3	2x, last: R. Wayne (Ind., 10/29/06)
421 .	Drew Brees (N.O., 9/21/08)
4	2x, last: B. Roethlisberger (Pit., 10/21/07)
149.1	JaMarcus Russell (Oak., 11/23/08)
4	5x, last: N. Kaeding (S.D., 11/22/09)
3	A. Kampman (G.B., 10/29/07) OT
2	3x, last: D. Johnson (K.C., 1/3/10)
	No. 259 . 3 14

TEAM PERFORMANCES

	BY	<u>DENVER</u>
Statistic	No.	Opponent (Date)
Points	49	Philadelphia (10/30/05)
Touchdowns	7	Philadelphia (10/30/05)
Total Net Yards	567	Atlanta (10/31/04)
Rushing Yards	270	Kansas City (12/7/03)
Rushing Touchdowns .	5 .	Kansas City (12/7/03)
Passing Yards (Net)	499	Atlanta (10/31/04)
Passing Touchdowns	4	5x, last: San Diego (9/14/08)
Sacks	7	Pittsburgh (10/12/03)
Interceptions	5 .	New England (10/28/01)
Fewest Points Allow	0	N.Y. Jets (11/20/05)
		San Diego (11/16/03)
Fewest Rush Yds. Allow.	.16	Kansas City (12/9/07)
Fewest Pass Yds. Allow.	.53	Oakland (9/16/07) OT

Turnover Ratio+42x, last: N.Y. Jets (11/20/05)

BY	OPPONENT
No.	Team (Date)
44 .	Kansas City (1/3/10)
5	4x, last: Kansas City (1/3/10)
524	Kansas City (1/3/10)
317	Kansas City (1/3/10)
3	5x, last: Kansas City (1/3/10)
414	New Orleans (9/21/08)
4	2x, last: Pittsburgh (10/21/07)
5	Baltimore (9/30/01)
3	4x, last: Kansas City (1/3/10)
3	2x: last: San Diego (11/22/09)
186	Washington (11/18/01)
14 .	Miami (11/2/08)
91 .	Oakland (10/15/06)
5	Seattle (12/3/06)
0	16x, last: San Diego (11/22/09)
+4 .	Seattle (12/3/06)

BRONCOS STATS CREW

The Denver Broncos' stats crew, regarded as one of the best in the NFL, is responsible for tracking all statistical information during home games. The seven-man crew has a combined 158 years of experience recording football statistics and is a vital part of the Broncos' gameday operation.



Gene DiTolla 34 Years Exp. Rushina



Dave Einspahr 27 Years Exp. Official Scorer



Jim Motsinger 25 Years Exp. Data Entry



Dan Rilev 18 Years Exp. "Catch All



Art Rosener 28 Years Exp. Passina



Jerry Valdes 7 Years Exp. Spotter/Defense



Sax Willson 19 Years Exp. Auditor

NFL NETWORK

NFL Network provides fans with a network to call their own. Seven days a week. 24 hours a day, 365 days a year, fans turn to NFL Network to receive information



and insight straight from team headquarters, league offices and wherever else the NFL is making news.

NFL Network gives fans unprecedented year-round access to all NFL events, including the preseason, regular season, playoffs, Super Bowl, Pro Bowl and Scouting Combine. The Pro Football Hall of Fame induction weekend, Senior Bowl, league meetings, playing schedule, NFL Draft, minicamps and training camps also are covered.

In addition, NFL Network is the only place on television for fans to view NFL games outside their initial live airings. From original broadcast versions of past Super Bowls, in-week replays of current games, original network telecasts of classic NFL regular season and postseason games, to preseason games and regular season NFL games-NFL Network is truly the year-round destination to see NFL games.

EXCLUSIVE LIVE PRIMETIME GAMES

NFL Network's eight-game primetime package, including seven Thursday contests and one Saturday game, features a live, two-hour pregame show and a live, one-hour postgame show following each contest.

NFL TOTAL ACCESS

NFL Network's signature show is THE football show of record. NFL Total Access is uniquely structured to see the game through the participants' eyes.

Covering all 32 teams with 32 team cams, NFL Total Access features interviews with players, coaches and other key league personnel. Using the most advanced technology, NFL Total Access has the ability to go live to any NFL team headquarters at any time.

NFL GAMEDAY MORNING & NFL GAMEDAY FINAL

The first pregame show on the air each Sunday, NFL GameDay Morning kicks off at 7 a.m. MST with complete coverage of all the news, notes and games from stadiums around the league. After each Sunday's final game, the 90-minute NFL GameDay Final delivers comprehensive coverage of the day's action.

NFL REPLAY

NFL games will be re-aired with the original television announcers and cameras. This offering features the most exciting games each week in a 90-minute format. Enhancements to each broadcast include additional camera angles, sideline sound and post-game interviews.

DENVER**B**RONCOS.COM

DenverBroncos.com is the official home of the Broncos on the Internet and provides complete coverage of everything related to the Denver Broncos. From the regular sea-



son to the postseason and throughout the offseason, DenverBroncos.com delivers stories, blogs, video, audio, photos and more on the Rocky Mountain region's most avidly followed sports franchise.

From the start of training camp to the final gun of the last game, from the start of free agency to the NFL Draft, DenverBroncos.com's staff brings users the latest news through a variety of blogs, daily notebooks, feature stories and historical flashbacks, allowing fans to follow their favorite NFL team.

On gamedays, fans can watch post-game press conferences, go interactive with the DenverBroncos.com live game blog and browse a collection of post-game stories, video highlights and audio snippets from the locker room.

Broncos TV, the video section of the site, enters its seventh season of bringing on-demand Broncos video to the desktops of fans around the world. Broncos TV's offerings include locker room interviews, video of every press conference, highlights of every game. training camp reports and one-on-one interviews with news-makers at Dove Vallev.

Broncos fans also can be a part of the conversation with BroncosCountry.com, an interactive website, by setting up a profile and interacting with Broncos fans across the world. Fans can also interact on the Broncos blogs. From Vice President of Corporate Communication Jim Saccomano's blog to cheerleader blogs to the DenverBroncos.com official blog, each offers a unique voice and allows readers the opportunity to add their comments.

The official site also includes numerous other features, including Spanish-language content, a community relations section, a calendar to keep up with player appearances around the region, message boards, chat rooms, ticket information, a kids' section and the DenverBroncos.com Media Room, where every press release, press conference transcript, weekly release and more can be accessed.

Even when the calendar flips to the offseason, DenverBroncos.com still provides daily coverage of everything Broncos, chronicling events such as all of the team's organized team activities, annual minicamps, the Senior Bowl and the NFL Scouting Combine.

DenverBroncos.com—the destination for everything Broncos

DENVERBRONCOS.COM CONTACTS:

KYLE SONNEMAN: Director of Team Media (303) 649-0590 / kyle.sonneman@broncos.nfl.net

CHRIS HALL: Multimedia Producer (303) 649-0535 / chris.hall@broncos.nfl.net

GRAY CALDWELL: Team Media Coordinator (303) 649-0540 / gray.caldwell@broncos.nfl.net

BRONCOS RADIO NETWORK



Dave Logan Play-by-Play

It's a Rocky Mountain tradition: 850 KOA and the Denver Broncos. For the 41st consecutive season, Denver's 50,000-watt station serves as the flagship for the Denver Broncos game broadcast network.

Dave Logan, who leads KOA's broadcast crew as the play-by-play announcer, is in his 14th full season as voice of the Broncos following seven years as color analyst on the broadcasts.

Logan's background reads like an All-American dream. A Colorado native and 1971 winner of *The Denver Post* Gold Helmet Award, he is one of two athletes (along with Dave Winfield) drafted by franchises in Major League Baseball, the NBA and the NFL. Logan chose the latter, starring for the Cleveland Browns from 1976-83 and ascending into the top five of virtually every receiving category in the franchise's record books. He played his final season in Denver in 1984.

Since then, Logan has brought his love for sports and knowledge of the games to Colorado radio listeners as co-host of 850 KOA's award-winning weekday afternoon talk show "The Ride Home" from 3-7 p.m. He was named 1997 Broadcast Citizen of the Year in Colorado and has been Colorado Sportscaster of the Year three times (1992-93 and '98).

Logan also is one of the most accomplished prep football coaches in the country as he is one of just two coaches in history to lead three different schools to a state title at the highest classification (five championships total). He currently is the head coach at Mullen High School, where he enters his eighth year coaching the Mustangs in 2010. Mullen, which won back-to-back Class 5A State Championships from 2008-09, advanced to the state semifinals in Logan's first year at the helm in 2003 and also won a state championship in 2004. He helped the school reach the state finals in 2005 and 2006 and the state semifinals in 2007. Additionally, Logan led Chatfield (2000-02) to a state title in 2001 and Arvada West (1993-99) to a title in 1997.

850 KOA

DENVER BRONCOS RADIO NETWORK • 2010 AFFILIATE STATIONS

FLAGSHIP STATION: KOA 850 AM. DENVER

			Audilii OlAllon. I	071 000	min, Denvi			
COLORADO			MONTANA (cont.)			WYOMING		
Alamosa	KALQ	93.5 FM	Deer Lodge*	KBCK	1400 AM	Buffalo*	KBBS	1450 AM
Aspen	KNF0	106.1 FM	Glendive*	KDZN	96.5 FM	Casper	KTW0	1030 AM
Buena Vista	KBVC	104.1 FM	Kalispell*	KOFI	1180 AM	Cheyenne	KFBC	1240 AM
Colorado Springs	KDZA	107.9 FM	Lewistown*	KXL0	1230 AM	Cody*	KODI	1400 AM
Craig	KRAI	550 AM	Malta*	KMMR	100.1 FM	Douglas*	KKTY	1470 AM
Durango	KRSJ	100.5 FM	Miles City	KMTA	1050 AM	Evanston*	KEVA	1240 AM
Fort Collins	KCOL	600 AM	NEBRASKA			Gillette*	KIML	1270 AM
Fort Morgan	KSIR	1010 AM	Alliance	KCOW	1400 AM	Green River*	KUGR	92.1 FM
Glenwood Springs	KMTS	99.1 FM	Chadron	KCSR	610 AM	Kemmerer*	KOAX	107.3 FM
Granby	KRKY	930 AM	North Platte	KOOQ	1410 AM	Lander*	KOVE	1330 AM
Grand Junction	KSTR	96.1 FM	Scottsbluff	KNEB	960 AM	Laramie	KOWB	1290 AM
Gunnison	KPKE	1490 AM	NEW MEXICO			Newcastle*	KASL	1240 AM
Lamar	KVAY	105.7 FM	Albuguerque	KDEF	1150 AM	Powell*	KPOW	1260 AM
Pagosa Springs	KWUF	1400 AM	Artesia	KSVP	990 AM	Rawlins*	KIQZ	92.7 FM
Pueblo	KCSJ	590 AM	Farmington	KDAG	96.9 FM	Riverton*	KVOW	1450 AM
Rifle	KNAM	1490 AM	· ·	RDAG	00.0 1 111	Sheridan	KWY0	1410 AM
Salida	KVRH	1340 AM	NORTH DAKOTA	KEND	550 484	Sundance*	KYDT	103.1 FM
Steamboat Springs		1230 AM	Bismarck	KFYR KPOK	550 AM 1340 AM	Thermopolis*	KDNO	101.7 FM
Trinidad	KCRT	92.5 FM	Bowman*	KPUK	1340 AW	Torrington*	KGOS	1490 AM
Vail	KVLE	610 AM	SOUTH DAKOTA			Wheatland*	KYCN	1340 AM
Walsenburg	KSPK	102.3 FM	Belle Fourche*	KBFS	1450 AM	Worland*	KWOR	1340 AM
MONTANA			Lemmon*	KBJM	1400 AM			
Billings*	KQBL	1340 AM	Rapid City	KOTA	1380 AM			
Bozeman*	KMMS	1450 AM				*Northern Sports N	ietwork	

662

Broncos Preseason Television Network



Gary Miller Play-by-Play

For the seventh season, KCNC is the primary television home of the Denver Broncos. As the Broncos' partner television station, the CBS affiliate will carry three of the team's preseason contests in 2010. KCNC will televise Denver's preseason games at Cincinnati on Sunday, Aug. 15 (7 p.m. EDT), vs. Detroit on Saturday, Aug. 21 (7 p.m. MDT) and at Minnesota on Thursday, Sept. 2 (7 p.m. CDT).

The broadcast team consists of Gary Miller (play-by-play), former Broncos fullback Reggie Rivers (color commentary) and Vic Lombardi (broadcast host).

Miller, who is a Brooklyn native, joined KCNC in June 1991 and has been covering the Broncos since the fall of that year. He has hosted various Broncos shows, including "Broncos Beat" and "Sports Extra with Terrell Davis" as well as Broncos pre and post-game shows and "The Mike Shanahan Show." He is a contributor to the station's pregame show, "Ford Countdown to Kickoff," on Sunday mornings and "Arby's All-Access" on Sunday nights, and he has co-hosted "John Lynch Live" and "Jay Cutler Live." The Long Island University graduate worked in California and Washington before joining KCNC in Denver.

Rivers, a Broncos fullback from 1991-96, has become a fixture in the Denver media landscape since arriving in Denver in 1991. He started with a weekly column in the *Rocky Mountain News* as a rookie, which was supposed to be a fourweek stint but turned into an eight-year relationship. Beginning in 1993, he served as a guest host on several local television and radio shows, including "Broncos Beat," "Sports Extra" and a weekly radio segment on 850 KOA called "Rolling with Rivers." Rivers served as weekend sports anchor at KCNC from 2006-2009, hosting Ford Countdown to Kickoff and contributing to other Broncos related programs. Rivers currently writes a weekly column for *Pro Football Weekly*, hosts a PBS show called "Global Agenda" and recently completed his master's degree in international studies at the University of Denver.

Lombardi, a Denver native, has wanted to be a sportscaster since he was 10 years old. He grew up on Denver's west side in the shadow of Mile High Stadium. After interning for KCNC as a student, he later joined the station in June 1998. After graduating from Holy Family High School in Denver, Lombardi attended the University of Colorado at Boulder before graduating from Notre Dame in 1991. He began his broadcasting career in South Bend, Ind., before moving to Austin, Texas. The 19-time Emmy Award winner took a job in Phoenix before returning to his roots in Denver. Lombardi is the station's lead sports anchor as well as a host of "Arby's All-Access" and a contributor to "Ford Countdown to Kickoff." He also has co-hosted "John Lynch Live" and "Jay Cutter Live."

KCNC's coverage of the 2005 and 2006 Broncos preseasons were recognized with Emmy Awards in the Sporting Event/Game (live) category.



Reggie Rivers Color Commentary



Vic Lombardi Broadcast Host



FUTURE SUPER BOWLS

Super Bowl XLV	February 6, 2011	Dallas Cowboys Stadium, Arlington, Texas
Super Bowl XLVI	February 5, 2012	Lucas Oil Stadium, Indianapolis
Super Bowl XLVII	February 3, 2013	Louisiana Superdome, New Orleans
Super Bowl XLVIII	February 2014 (Date TBA)	Meadowlands Stadium, New York/New Jersey

GAMES IN EXTREME TEMPERATURES IN DENVER BRONCOS HISTORY

(Note – Wind chill figures are included only when noted on the play-by-play)

Coldest Games	Warmest Games
COIUCSI GAIIICS	Wallical Gallic

Date Dec. 18, 1983 Dec. 17, 2000 Dec. 10, 1972 Dec. 20, 1981 Dec. 19, 2004 Dec. 3, 2006 Dec. 21, 2008 Nov. 28, 2004 Nov. 23, 2003 Jan. 1, 1978 Dec. 14, 1975	dame at Kansas City at Kansas City vs. San Diego at Chicago at Kansas City vs. Seattle vs. Buffalo vs. Oakland vs. Chicago vs. Oakland vs. Philadelphia Several tied at	Temp. 0 9 9 14 15 16 17 18 18 18 18 20	-1 -1 -1 -1 -1 -1 -1 -1 -1 -1 -1 -8 -7 -9 -8	Date Sept. 23, 2001 Sept. 11, 1983 Sept. 9, 1990 Sept. 3, 1995 Sept. 12, 1993 Sept. 27, 1998 Sept. 11, 1996 Sept. 3, 1978 Sept. 11, 2005 Sept. 16, 2007 Sept. 4, 1994 Oct. 3, 2004 Sept. 8, 1985 Sept. 17, 1967	at Arizona at Baltimore at Los Angeles Raiders vs. Buffalo vs. San Diego at Washington vs. N.Y. Jets vs. Oakland at Miami vs. Oakland vs. San Diego at Tampa Bay at Los Angeles Rams at Miams	91 90 90 90 89 87 87 86 86
				Sept. 17, 1967	at Miami	86

BRONCOS ALL-TIME TRAINING CAMP SITES

	DITOROGO MEL TIME THAINING	OAIIII OIILO
1960-61	Colorado School of Mines	Golden, Colo.
1962-64	Colorado State University	Fort Collins, Colo.
1965-66	Colorado School of Mines	Golden, Colo.
1967-71	Broncos headquarters	Adams County, Colo.
1972-75	California Poly-Pomona	Pomona, Calif.
1976-81	Colorado State University	Fort Collins, Colo.
1982-2002	University of Northern Colorado	Greeley, Colo.
2003-10	Paul D. Bowlen Memorial Broncos Centre	Englewood, Colo.

RECORD ON ADTICION TUDE

_	DRUNGUS ALL-TIME DECORD ON ARTIF	101112 1 0111	
Opponent	Stadium	Record	Postseason
Atlanta Falcons	Georgia Dome	2-0	
Baltimore Ravens	M&T Bank Stadium	0-2	
Buffalo Bills	Rich Stadium	6-6	0-1
Chicago Bears	Soldier Field	1-3	
Cincinnati Bengals	Riverfront Stadium/Paul Brown Stadium	4-4	
Dallas Cowboys	Texas Stadium/Superdome	2-2	0-1
Detroit Lions	Silverdome	2-2	
Houston Oilers	Astrodome	3-6	0-1
Indianapolis Colts	Hoosier Dome/RCA Dome/Lucas Oil Stadi		0-2
Kansas City Chiefs	Arrowhead Stadium	9-12	
Miami Dolphins	Orange Bowl	0-1	
Minnesota Vikings	Metrodome	2-3	
New England Patriots	Schaefer Stadium	0-2	
New Orleans Saints	Superdome	1-2	
New York Giants	Giants Stadium	1-3	
New York Jets	Giants Stadium	2-2	
Philadelphia Eagles	Veterans Stadium	1-4	
Pittsburgh Steelers	Three Rivers Stadium	5-4	1-1
San Francisco 49ers	Superdome		0-1
St. Louis Cardinals	Busch Stadium	0-0-1	
St. Louis Rams	Trans World Dome/Edward Jones Dome	0-2	
Seattle Seahawks	Seahawks/Kingdome/Husky Stadium	13-13	0-1
Total Division record Non-division record		57-77-1 (.426) 21-25 (.457) 36-52-1 (.410)	1-8 (.111)





MEDIA INFORMATION

The Broncos' media guide was prepared to assist in the coverage of Denver's 2010 NFL season. Regarding game credentials, please contact:

REBECCA VILLANUEVA Media Services Manager

Denver Broncos, 13655 Broncos Parkway, Englewood, CO 80112 Villanueva Office Private — (303) 649-0598 Denver Broncos Switchboard — (303) 649-9000

OTHER PUBLIC RELATIONS CONTACTS:

PATRICK SMYTH: Executive Director of Media Relations......(303) 649-0536 / patrick.smyth@broncos.nfl.net ERICH SCHUBERT: Media Relations Coordinator(303) 649-0503 / erich.schubert@broncos.nfl.net TRAY LITTLEFIELD: Graduate Intern......(303) 649-0537 / tray.littlefield@broncos.nfl.net

The Broncos have a media website (www.denverbroncos.com/mediaroom) designed to serve the needs of all media who cover the club. The site contains the most up-to-date and complete information on the team, as well as a photo database for convenient download of high-resolution images. The media website also serves as the primary means to request credentials for Broncos home games through our online credentialing process.

The Broncos do not deliver credentials by mail. Requests for game credentials must be formally made by Tuesday of the week of each home game, and credentials may be picked up at the media will call window in the North tunnel of INVESCO Field at Mile High on game day. Should transmission facilities be required, please arrange for same through local representatives.

As a general rule, the Denver Broncos do not issue any types of press credentials to weekly newspapers or magazines unless they are of national circulation on specific assignment.

It is understood that all credentials will be used for the purpose for which they were issued without exception. Violation of this policy will subject the bearer to ejection from INVESCO Field at Mile High.

WORKING PRESS: Admittance to the Broncos' press box is restricted to the WORKING PRESS ONLY. Credentials are marked with individual identification. Passes are non-transferable.

PHOTOGRAPHERS: Photographers are asked to take special note of the following conditions for use of press credentials, as set by the National Football League:

NOTICE OF CREDENTIAL USE CONDITIONS

"The terms and conditions governing use of this credential are set forth in the Notice of Credential Use and summarized in the 2010 Credential Memo, both of which are available at www.nflmedia.com and incorporated herein by reference. By accepting this credential, you acknowledge that you have read and are bound by the terms and conditions set forth in the Notice of Credential Use and summarized in the 2010 Credential Memo."

Sideline photo passes will be tightly controlled by the public relations department and are generally limited to photographers shooting for a major metropolitan daily newspaper, wire service, or magazine of national circulation on specific assignment. As a general rule, field photo passes used for still photography will not be granted locker room access postgame.

RADIO-TELEVISION: In making requests for broadcast credentials, please specify requirements for spotters and/or statisticians.

STADIUM ACCESS: To get to INVESCO Field at Mile High, which is located at 17th Avenue and Bryant Street, take Interstate 25 to the INVESCO Field at Mile High Exit (Southbound, it is the 23rd Ave. Exit; Northbound it is the 17th Avenue Exit). The press entrance and media will call are located at the north tunnel of the stadium.

DRIVING INSTRUCTIONS TO INVESCO FIELD AT MILE HIGH FROM DENVER INTERNATIONAL AIR-PORT: Exit airport on Pena Boulevard and continue to Interstate 70. Take Interstate 70 West to Interstate 25 South. Continue on I-25 South and exit at 23rd Ave. Go straight through the intersection onto a special frontage road, and then follow the directions to Lots H. I. J and K. If you do not already have a parking pass in hand, you will not be able to gain access to the frontage road.

DENVER BRONCOS HIGHLIGHT VIDEO

The Denver Broncos' highlight video for the 2009 season is titled, "A Team from the Start: The Story of the Denver Broncos' 50th Season." It is available through NFL Films and can be obtained by calling (856) 778-1600. The NFL Films address is 330 Fellowship Road. Mt. Laurel, N.J. 08054.

DRIVING INSTRUCTIONS TO DENVER INTERNATIONAL AIRPORT FROM INVESCO FIELD AT MILE HIGH: Depending on your lot location, follow signs to Interstate 25 North. To do so you can take 20th Avenue East to Clay Street, turning left at Clay and proceeding to 23rd Avenue. Take a right at 23rd Avenue and continue to Interstate 25 entrances. Another route would be to follow Bryant Street (which runs north-south on the east side of the stadium) to 17th Avenue East, which will continue beneath an overpass and take you directly to I-25 North. Take I-25 North to I-70 East. Follow the signs to DIA. Please allow 45 minutes from INVESCO Field at Mile High to DIA.

TRANSMISSION FACILITIES: The Broncos provide 60 complimentary telephones in the visitors area of the working pressbox for use by members of the media. Only collect, credit card or third-party billing calls can be made from these telephones. Should you wish a private telephone installed at your seat, please make arrangements in advance. The Broncos will be pleased to assign you a seat location and provide you with a contact for you to make the appropriate arrangements with the local telephone company.

POST-GAME TRANSPORTATION: Please advise Broncos PR personnel as soon as possible should you require transportation following the game. The amount of time you must wait will obviously decline as time goes by following the conclusion of the game. Should you wish to make your own arrangements, the numbers of local cab companies are 303-777-7777 and 303-333-3333.

NATIONAL FOOTBALL LEAGUE PUBLIC RELATIONS DIRECTORS



AMERICAN FOOTBALL CONFERENCE

Baltimore — Kevin Byrne	(410)	654-6200
Buffalo — Scott Berchtold		
Cincinnati — Jack Brennan	513	621-3550
Cleveland — Neil Gulkis	440)	891-5000
Denver — Patrick Smyth	(303	649-9000
Houston — Kevin Cooper	(832)	667-2000
Indianapolis — Craig Kelley	(317)	297-2658
Jacksonville — Dan Edwards	(904)	633-6000
Kansas City — Pete Moris	(816)	920-9300
Miami — Harvey Greene	(954)	452-7000
New England — Stacey James		
New York Jets — Bruce Speight	(516)	560-8100
Oakland — Mike Taylor	(510)	864-5000
Pittsburgh — Dave Lockett	(412)	432-7800
San Diego — Bill Johnston	(858)	874-4500
Tennessee — Robbie Bohren	(615)	565-4000



NATIONAL FOOTBALL CONFERENCE

Arizona — Mark Dalton	(602)	379-0101
Atlanta — Reggie Roberts	(770)	965-3115
Carolina — Charlie Dayton	(704)	358-7000
Chicago — Jim Christman	(847)	295-6600
Dallas — Rich Dalrymple	(972)	556-9900
Detroit — Matt Barnhart	(313)	216-4000
Green Bay — Jeff Blumb	(920)	569-7500
Minnesota — Bob Hagan	(952)	828-6500
New Orleans — Greg Bensel	(504)	733-0255
New York Giants — Pat Hanlon	(201)	935-8111
Philadelphia — Derek Boyko	(215)	463-2500
St. Louis — Ted Crews	(314)	982-7267
San Francisco — Bob Lange	(408)	562-4949
Seattle — Dave Pearson		
Tampa Bay — Jonathan Grella	(813)	870-2700
Washington — Tony Wyllie		

2010 NFL REGULAR-SEASON SCHEDULE

(ALL TIMES LOCAL AT GAME SITE)

Week One	
Thursday, September 9	
Minnesota at New Orleans	7:30p (ET)
	(= 1)
Sunday, September 12	
Miami at Buffalo	1:00p (ET)
Detroit at Chicago	
Indianapolis at Houston	
Denver at Jacksonville	1:00p (ET)
Cincinnati at New England	
Carolina at N.Y. Giants	1:00p (ET)
Atlanta at Pittsburgh	
Cleveland at Tampa Bay	1:00p (ET)
Oakland at Tennessee	
Green Bay at Philadelphia	
Arizona at St. Louis	
San Francisco at Seattle	
Dallas at Washington	
Monday, September 13	
Baltimore at N.Y. Jets	
San Diego at Kansas City	9:15p (CT)
WEEK TWO	
Sunday, September 19	
Arizona at Atlanta	1:00n (FT)
Tampa Bay at Carolina	
Baltimore at Cincinnati	
Kansas City at Cleveland	
Chicago at Dallas	
Philadelphia at Detroit	
Buffalo at Green Bay	
Miami at Minnesota	
Pittsburgh at Tennessee	
Seattle at Denver	
St. Louis at Oakland	
New England at N.Y. Jets	' ' '
Jacksonville at San Diego	
Houston at Washington	
N.Y. Giants at Indianapolis	8:20p (ET)
Monday, September 20	
New Orleans at San Francisco	5:30p (PT)
WEEK THREE	,
Sunday, September 26	
Cleveland at Baltimore	1:00p (ET)
Cincinnati at Carolina	
Dallas at Houston	
San Francisco at Kansas City	' ' '
Detroit at Minnesota	
Buffalo at New England	
Atlanta at New Orleans	
Tennessee at N.Y. Giants	
Pittsburgh at Tampa Bay	
Philadelphia at Jacksonville	
Washington at St. Louis	3:05p (CT)
Oakland at Arizona	1:15p (MST)
Indianapolis at Denver	
•	

San Diego at Seattle	
Monday, September 27 Green Bay at Chicago	7:30p (CT)
WEEK FOUR	
(Byes: Dallas, Kansas City, Minnesota,	Tampa Bay)
Sunday, October 3	4-00- (FT)
San Francisco at Atlanta N.Y. Jets at Buffalo	
Cincinnati at Cleveland	
Detroit at Green Bay	
Carolina at New Orleans	
Baltimore at Pittsburgh	
Seattle at St. Louis	
Denver at Tennessee	
Indianapolis at Jacksonville	4:05p (ET)
Houston at Oakland	
Washington at Philadelphia	
Arizona at San Diego	
Chicago at N.Y. Giants	8:20p (ET)
Monday, October 4	
New England at Miami	8:30p (ET)
-	
WEEK FIVE (Byes: Miami, New England, Pittsburg)	h Coattla)
Sunday, October 10	ii, Seallie)
Denver at Baltimore	1·00n (FT)
Jacksonville at Buffalo	
Chicago at Carolina	
Tampa Bay at Cincinnati	
Atlanta at Cleveland	
St. Louis at Detroit	1:00p (ET)
Kansas City at Indianapolis	1:00p (ET)
N.Y. Giants at Houston	
Green Bay at Washington	
New Orleans at Arizona	
Tennessee at Dallas	
San Diego at Oakland	
Philadelphia at San Francisco	5:20p (P1)
Monday, October 11	
Minnesota at N.Y. Jets	8:30p (ET)
WEEK SIX	
(Byes: Arizona, Buffalo, Carolina, Cinci	innati)
Sunday, October 17	,
Seattle at Chicago	12:00p (CT)
Miami at Green Bay	
Kansas City at Houston	
Baltimore at New England	
Detroit at N.Y. Giants	
Atlanta at Philadelphia	
Cleveland at Pittsburgh	
San Diego at St. Louis	
New Orleans at Tampa Bay	
N.Y. Jets at Denver	2:U5p (IVII)

Ooldond at Can Furnition	4,0E= /DT)	Manday Navarta 2	
Oakland at San Francisco		Monday, November 8 Pittsburgh at Cincinnati	0.20n /FT
Dallas at MinnesotaIndianapolis at Washington		r ittsburgii at GillGilliali	o.sup (E1)
,		WEEK TEN	
Monday, October 18 Tennessee at Jacksonville	0.20 ~ (DT)	(Byes: Green Bay, New Orleans, Oal	kland, San Diego)
Tennessee at Jacksonville	8:30p (P1)	Thursday, November 11	
Week Seven		Baltimore at Atlanta	8:20p (ET)
(Byes: Detroit, Houston, Indianapoli	s, N.Y. Jets)	Sunday, November 14	
Sunday, October 24		Detroit at Buffalo	1:00n (FT
Cincinnati at Atlanta		Minnesota at Chicago	
Buffalo at Baltimore	1 \ /	N.Y. Jets at Cleveland	
San Francisco at Carolina	,	Cincinnati at Indianapolis	
Washington at Chicago		Houston at Jacksonville	
Jacksonville at Kansas City		Tennessee at Miami	
Pittsburgh at Miami	,	Carolina at Tampa Bay	' '
Cleveland at New Orleans		Kansas City at Denver	
St. Louis at Tampa Bay		Dallas at N.Y. Giants	
Philadelphia at Tennessee		Seattle at Arizona	
Arizona at Seattle		St. Louis at San Francisco	
New England at San Diego	,	New England at Pittsburgh	
Oakland at Denver			
Minnesota at Green Bay	7:20p (CT)	Monday, November 15	
Monday, October 25		Philadelphia at Washington	8:30p (ET
N.Y. Giants at Dallas	7:30p (CT)		
WEEK EIGHT		WEEK ELEVEN	
(Byes: Atlanta, Baltimore, Chicag	no Cleveland N.Y	Thursday, November 18	
Giants, Philadelphia)	jo, olovolalia, iv. i.	Chicago at Miami	8:20p (ET
Sunday, October 31		Sunday, November 21	
Miami at Cincinnati	1:00n (FT)	Baltimore at Carolina	1:00p (ET
Jacksonville at Dallas		Buffalo at Cincinnati	
Washington at Detroit	' ' '	Detroit at Dallas	
Buffalo at Kansas City		Cleveland at Jacksonville	
Green Bay at N.Y. Jets		Arizona at Kansas City	
Carolina at St. Louis		Green Bay at Minnesota Houston at N.Y. Jets	
Denver at San Francisco (London)		Oakland at Pittsburgh	
Tennessee at San Diego		Washington at Tennessee	
Minnesota at New England		Seattle at New Orleans	
Seattle at Oakland		Atlanta at St. Louis	
Tampa Bay at Arizona		Tampa Bay at San Francisco	
Pittsburgh at New Orleans	,	Indianapolis at New England	
•		N.Y. Giants at Philadelphia	8:20p (E1
Monday, November 1 Houston at Indianapolis	0.20n (CT)	Monday, November 22	
·	o.sup (G1)	Denver at San Diego	5:30p (PT
WEEK NINE	- Francisco Tourscoop	Week Turne	
(Byes: Denver , Jacksonville, St. Louis, Sar Washington)	1 Francisco, Tennessee,	WEEK TWELVE	
Sunday, November 7		Thursday, November 25	10:20= /FT
Tampa at Atlanta	1:00n (ET)	New England at Detroit	
•		New Orleans at Dallas	
Miami at Baltimore Chicago at Buffalo (Toronto)		Cincinnati at N.Y. Jets	8:20p (E1
New Orleans at Carolina		Sunday, November 28	
New England at Cleveland		Green Bay at Atlanta	1:00p (ET
N.Y. Jets at Detroit		Tampa Bay at Baltimore	
N.Y. Jets at Detroit San Diego at Houston	1 \ /	Pittsburgh at Buffalo	' '
San Diego at HoustonArizona at Minnesota	,	Philadelphia at Chicago	
N.Y. Giants at Seattle		Carolina at Cleveland	
	' ' '	Tennessee at Houston	
Indianapolis at Philadelphia	,	Jacksonville at N.Y. Giants	
Kansas City at Oakland		Minnesota at Washington	
Dallas at Green Bay		Kansas City at Seattle	' '

St. Louis at Denver	
•	o.20p (E1
Monday, November 29 San Francisco at Arizona	6:30p (MT
WEEK THIRTEEN	
Thursday, December 2 Houston at Philadelphia	8:20p (ET
Sunday, December 5	
New Orleans at Cincinnati	
Chicago at Detroit	
San Francisco at Green Bay	
Denver at Kansas City Cleveland at Miami	
Buffalo at Minnesota	
Washington at N.Y. Giants	
Atlanta at Tampa Bay	
Jacksonville at Tennessee	
Oakland at San Diego	
St. Louis at Arizona	
Dallas at Indianapolis	
Carolina at Seattle	
Pittsburgh at Baltimore	
Monday, December 6 N.Y. Jets at New England	8:30p (ET
Thursday, December 9	
Indianapolis at Tennessee	7:20p (CT
Sunday, December 12	
New England at Chicago	
Cleveland at Buffalo	
Cincinnati at Pittsburgh	1.00n (FT
	1:00p (ET
Tampa Bay at Washington	1:00p (ET
Tampa Bay at Washington Green Bay at Detroit	1:00p (ET 1:00p (ET 1:00p (ET
Tampa Bay at Washington Green Bay at Detroit N.Y. Giants at Minnesota	1:00p (ET 1:00p (ET 1:00p (ET 12:00p (CT
Tampa Bay at Washington Green Bay at Detroit N.Y. Giants at Minnesota Atlanta at Carolina	1:00p (ET 1:00p (ET 1:00p (ET 12:00p (CT 1:00p (ET
Tampa Bay at Washington	1:00p (ET 1:00p (ET 1:00p (ET 12:00p (CT 1:00p (ET 3:05p (CT
Tampa Bay at Washington	1:00p (ET 1:00p (ET 1:00p (ET 12:00p (CT 1:00p (ET 3:05p (CT
Tampa Bay at Washington	1:00p (ET 1:00p (ET 1:00p (ET 1:00p (ET 1:00p (ET 1:00p (ET 1:00p (ET 1:00p (ET 1:05p (PT 1:05p (MT 1:05p
Tampa Bay at Washington	1:00p (ET 1:00p (ET 1:00p (ET 1:00p (CT 1:00p (CT 3:05p (CT 1:05p (PT 2:15p (MT
Tampa Bay at Washington	1:00p (ET 1:00p (ET 1:00p (ET 1:00p (CT 1:00p (CT 1:00p (CT 1:00p (CT 1:00p (CT 1:05p (PT 2:15p (MT 4:15p (ET
Tampa Bay at Washington	1:00p (ET 1:00p (ET 1:00p (ET 1:00p (ET 1:00p (ET 1:00p (ET 1:00p (ET 1:00p (ET 1:00p (ET 1:05p (ET 1:05p (PT 2:15p (MT 4:15p (ET 1:15p (PT 7:20p (CT
Tampa Bay at Washington	1:00p (ET 1:00p (ET 1:00p (ET 1:00p (ET 1:00p (ET 1:00p (ET 1:00p (ET 1:00p (ET 1:00p (ET 1:05p (ET 1:05p (PT 2:15p (MT 4:15p (ET 1:15p (PT 7:20p (CT
Tampa Bay at Washington	1:00p (ET 1:00p (ET 1:00p (ET 1:00p (CT 1:00p (CT 1:00p (CT 1:00p (CT 1:00p (CT 1:05p (PT 2:15p (MT 4:15p (ET 1:15p (PT 7:20p (CT
Tampa Bay at Washington Green Bay at Detroit N.Y. Giants at Minnesota Atlanta at Carolina St. Louis at New Orleans Seattle at San Francisco. Denver at Arizona Miami at N.Y. Jets Kansas City at San Diego Philadelphia at Dallas Monday, December 13 Baltimore at Houston WEEK FIFTEEN Thursday, December 16	1:00p (ET 1:00p (ET 1:00p (ET 1:00p (CT 1:00p (CT 1:00p (CT 1:00p (CT 1:00p (CT 1:05p (PT 1:05p (PT 1:15p (PT 1:15p (PT 7:20p (CT
Tampa Bay at Washington	1:00p (ET 1:00p (ET 1:00p (ET 1:00p (ET 1:00p (ET 1:00p (ET 1:00p (ET 1:00p (ET 1:00p (ET 1:00p (ET 1:00p (ET 1:00p (ET 1:00p (ET 1:10p
Tampa Bay at Washington	1:00p (ET 1:00p (ET 1:00p (ET 1:00p (ET 1:00p (ET 1:00p (ET 1:00p (ET 1:00p (ET 1:00p (ET 1:00p (ET 1:00p (ET 1:00p (ET 1:00p (ET 1:10p
Tampa Bay at Washington	1:00p (ET 1:00p (ET 1:00p (ET 1:00p (ET 1:00p (ET 1:00p (ET 1:00p (ET 1:00p (ET 1:00p (ET 1:00p (ET 1:00p (ET 1:00p (ET 1:15p
Oakland at Jacksonville Tampa Bay at Washington Green Bay at Detroit N.Y. Giants at Minnesota Atlanta at Carolina St. Louis at New Orleans Seattle at San Francisco Denver at Arizona Miami at N.Y. Jets Kansas City at San Diego Philadelphia at Dallas Monday, December 13 Baltimore at Houston WEEK FIFTEEN Thursday, December 16 San Francisco at San Diego Sunday, December 19 New Orleans at Baltimore Arizona at Carolina Cleveland at Cincinnati	1:00p (ET 1:00p (ET 1:00p (ET 1:00p (CT 1:00p (CT 1:00p (CT 1:00p (CT 1:00p (CT 1:00p (CT 1:05p (PT 2:15p (MT 1:15p (PT 7:20p (CT 7:30p (CT 1:00p (ET 1:00p (ET

Jacksonville at Indianapolis	1:00p (ET)
Buffalo at Miami	1:00p (ET)
Philadelphia at N.Y. Giants	
Kansas City at St. Louis	
Detroit at Tampa Bay	
Houston at Tennessee	
Atlanta at Seattle	
Denver at Oakland	
N.Y. Jets at Pittsburgh	
Green Bay at New England	8:20p (ET)
Monday, December 20	
Chicago at Minnesota	7:30p (CT)
WEEK SIXTEEN	
Thursday, December 23	
Carolina at Pittsburgh	8:30p (ET)
Thursday, December 23	
Dallas at Arizona	5:30n (MT)
Danias at Attizona	
Sunday, December 26	
New England at Buffalo	1:00n (FT)
N.Y. Jets at Chicago	
Baltimore at Cleveland	
Washington at Jacksonville	
Tennessee at Kansas City	12:00p (C1)
Detroit at Miami	
Minnesota at Philadelphia	
San Francisco at St. Louis	
Seattle at Tampa Bay	1:00n (FT)
Houston at Denver	
Houston at Denver	2:05p (MT)
Indianapolis at Oakland	2:05p (MT) 1:05p (PT)
Indianapolis at Oakland N.Y. Giants at Green Bay	2:05p (MT) 1:05p (PT) 3:15p (CT)
Indianapolis at Oakland	2:05p (MT) 1:05p (PT) 3:15p (CT)
Indianapolis at Oakland	2:05p (MT) 1:05p (PT) 3:15p (CT) 8:20p (ET)
Indianapolis at Oakland N.Y. Giants at Green Bay San Diego at Cincinnati	2:05p (MT) 1:05p (PT) 3:15p (CT) 8:20p (ET)
N.Y. Giants at Green Bay San Diego at Cincinnati Monday, December 27 New Orleans at Atlanta	2:05p (MT) 1:05p (PT) 3:15p (CT) 8:20p (ET)
Indianapolis at Oakland	2:05p (MT) 1:05p (PT) 3:15p (CT) 8:20p (ET)
Indianapolis at Oakland	2:05p (MT)1:05p (PT)3:15p (CT)8:20p (ET)8:30p (CT)
Indianapolis at Oakland	2:05p (MT)1:05p (PT)8:20p (ET)8:30p (CT)8:30p (ET)
Indianapolis at Oakland	2:05p (MT)1:05p (PT)8:20p (ET)8:30p (CT)8:30p (ET)
Indianapolis at Oakland	2:05p (MT)1:05p (PT)3:15p (CT)8:20p (ET)8:30p (CT)8:30p (CT)1:00p (ET)1:00p (ET)
Indianapolis at Oakland	2:05p (MT)1:05p (PT)8:20p (ET)8:30p (CT)8:30p (CT)1:00p (ET)1:00p (ET)1:00p (ET)
Indianapolis at Oakland	2:05p (MT)1:05p (PT)8:20p (ET)8:30p (CT)8:30p (CT)1:00p (ET)1:00p (ET)1:00p (ET)1:00p (ET)1:00p (ET)
Indianapolis at Oakland	2:05p (MT)1:05p (PT)8:20p (ET)8:30p (CT)8:30p (CT)1:00p (ET)1:00p (ET)1:00p (ET)1:00p (ET)1:00p (ET)1:00p (ET)1:00p (ET)
Indianapolis at Oakland	2:05p (MT)1:05p (PT)8:20p (ET)8:30p (CT)8:30p (CT)1:00p (ET)1:00p (ET)1:00p (ET)1:00p (ET)1:00p (ET)1:00p (ET)1:00p (ET)1:00p (ET)1:00p (ET)
Indianapolis at Oakland	2:05p (MT)1:05p (PT)8:20p (ET)8:30p (CT)8:30p (CT)1:00p (ET)1:00p (ET)1:00p (ET)1:00p (ET)1:00p (ET)1:00p (CT)1:00p (CT)1:00p (CT)1:00p (CT)
Indianapolis at Oakland	2:05p (MT)1:05p (PT)3:15p (CT)8:20p (ET)8:30p (CT)1:00p (ET)1:00p (ET)1:00p (ET)1:00p (ET)1:200p (CT)1:00p (CT)1:00p (ET)1:00p (ET)1:00p (ET)1:00p (CT)
Indianapolis at Oakland N.Y. Giants at Green Bay San Diego at Cincinnati Monday, December 27 New Orleans at Atlanta. WEEK SEVENTEEN Sunday, January 2 Carolina at Atlanta Cincinnati at Baltimore Pittsburgh at Cleveland Minnesota at Detroit Chicago at Green Bay Jacksonville at Houston Tennessee at Indianapolis Oakland at Kansas City Miami at New England	2:05p (MT)1:05p (PT)8:20p (ET)8:30p (CT)8:30p (CT)1:00p (ET)1:00p (ET)1:00p (ET)1:00p (CT)1:00p (CT)1:00p (CT)1:00p (ET)1:00p (ET)1:00p (ET)1:00p (ET)
Indianapolis at Oakland N.Y. Giants at Green Bay San Diego at Cincinnati Monday, December 27 New Orleans at Atlanta. WEEK SEVENTEEN Sunday, January 2 Carolina at Atlanta Cincinnati at Baltimore Pittsburgh at Cleveland Minnesota at Detroit Chicago at Green Bay Jacksonville at Houston Tennessee at Indianapolis Oakland at Kansas City Miami at New England Tampa Bay at New Orleans	2:05p (MT)1:05p (PT)3:15p (CT)8:20p (ET)8:30p (CT)1:00p (ET)1:00p (ET)1:00p (ET)1:00p (ET)1:00p (CT)1:00p (CT)1:00p (ET)1:00p (CT)1:00p (ET)1:00p (ET)1:00p (ET)
Indianapolis at Oakland	2:05p (MT)1:05p (PT)8:20p (ET)8:20p (ET)8:30p (CT)1:00p (ET)1:00p (ET)
Indianapolis at Oakland N.Y. Giants at Green Bay San Diego at Cincinnati Monday, December 27 New Orleans at Atlanta WEEK SEVENTEEN Sunday, January 2 Carolina at Atlanta Cincinnati at Baltimore Pittsburgh at Cleveland Minnesota at Detroit Chicago at Green Bay Jacksonville at Houston Tennessee at Indianapolis Oakland at Kansas City Miami at New England Tampa Bay at New Orleans Buffalo at N.Y. Jets Dallas at Philadelphia	2:05p (MT)1:05p (PT)8:20p (ET)8:30p (CT)8:30p (CT)1:00p (ET)1:00p (ET)1:00p (ET)1:00p (ET)1:00p (CT)1:00p (CT)1:00p (ET)1:00p (ET)1:00p (ET)1:00p (ET)1:00p (ET)1:00p (ET)1:00p (ET)1:00p (ET)1:00p (ET)1:00p (ET)
Indianapolis at Oakland N.Y. Giants at Green Bay San Diego at Cincinnati Monday, December 27 New Orleans at Atlanta WEEK SEVENTEEN Sunday, January 2 Carolina at Atlanta Cincinnati at Baltimore Pittsburgh at Cleveland Minnesota at Detroit Chicago at Green Bay Jacksonville at Houston Tennessee at Indianapolis Oakland at Kansas City Miami at New England Tampa Bay at New Orleans Buffalo at N.Y. Jets Dallas at Philadelphia N.Y. Giants at Washington	2:05p (MT)1:05p (PT)8:20p (ET)8:20p (ET)8:30p (CT)8:30p (CT)1:00p (ET)1:00p (ET)
Indianapolis at Oakland N.Y. Giants at Green Bay San Diego at Cincinnati Monday, December 27 New Orleans at Atlanta. WEEK SEVENTEEN Sunday, January 2 Carolina at Atlanta Cincinnati at Baltimore Pittsburgh at Cleveland Minnesota at Detroit Chicago at Green Bay Jacksonville at Houston Tennessee at Indianapolis Oakland at Kansas City Miami at New England Tampa Bay at New Orleans Buffalo at N.Y. Jets Dallas at Philadelphia N.Y. Giants at Washington San Diego at Denver	2:05p (MT)1:05p (PT)8:20p (ET)8:20p (ET)8:30p (CT)8:30p (CT)1:00p (ET)1:00p (ET)
Indianapolis at Oakland N.Y. Giants at Green Bay San Diego at Cincinnati Monday, December 27 New Orleans at Atlanta WEEK SEVENTEEN Sunday, January 2 Carolina at Atlanta Cincinnati at Baltimore Pittsburgh at Cleveland Minnesota at Detroit Chicago at Green Bay Jacksonville at Houston Tennessee at Indianapolis Oakland at Kansas City Miami at New England Tampa Bay at New Orleans Buffalo at N.Y. Jets Dallas at Philadelphia N.Y. Giants at Washington	2:05p (MT)1:05p (PT)8:20p (ET)8:20p (ET)8:30p (CT)8:30p (CT)1:00p (ET)1:00p (ET)
Indianapolis at Oakland N.Y. Giants at Green Bay San Diego at Cincinnati Monday, December 27 New Orleans at Atlanta. WEEK SEVENTEEN Sunday, January 2 Carolina at Atlanta Cincinnati at Baltimore Pittsburgh at Cleveland Minnesota at Detroit Chicago at Green Bay Jacksonville at Houston Tennessee at Indianapolis Oakland at Kansas City Miami at New England Tampa Bay at New Orleans Buffalo at N.Y. Jets Dallas at Philadelphia N.Y. Giants at Washington San Diego at Denver	2:05p (MT)1:05p (PT)8:20p (ET)8:20p (ET)8:30p (CT)8:30p (CT)1:00p (ET)1:00p (ET)
Indianapolis at Oakland N.Y. Giants at Green Bay San Diego at Cincinnati Monday, December 27 New Orleans at Atlanta WEEK SEVENTEEN Sunday, January 2 Carolina at Atlanta Cincinnati at Baltimore Pittsburgh at Cleveland Minnesota at Detroit Chicago at Green Bay Jacksonville at Houston Tennessee at Indianapolis Oakland at Kansas City Miami at New England Tampa Bay at New Orleans Buffalo at N.Y. Jets Dallas at Philadelphia N.Y. Giants at Washington San Diego at Denver Arizona at San Francisco St. Louis at Seattle	
Indianapolis at Oakland N.Y. Giants at Green Bay San Diego at Cincinnati Monday, December 27 New Orleans at Atlanta WEEK SEVENTEEN Sunday, January 2 Carolina at Atlanta Cincinnati at Baltimore Pittsburgh at Cleveland Minnesota at Detroit Chicago at Green Bay Jacksonville at Houston Tennessee at Indianapolis Oakland at Kansas City Miami at New England Tampa Bay at New Orleans Buffalo at N.Y. Jets Dallas at Philadelphia N.Y. Giants at Washington San Diego at Denver Arizona at San Francisco St. Louis at Seattle	
Indianapolis at Oakland N.Y. Giants at Green Bay San Diego at Cincinnati Monday, December 27 New Orleans at Atlanta WEEK SEVENTEEN Sunday, January 2 Carolina at Atlanta Cincinnati at Baltimore Pittsburgh at Cleveland Minnesota at Detroit Chicago at Green Bay Jacksonville at Houston Tennessee at Indianapolis Oakland at Kansas City Miami at New England Tampa Bay at New Orleans Buffalo at N.Y. Jets Dallas at Philadelphia N.Y. Giants at Washington San Diego at Denver Arizona at San Francisco	

2010 NFL POSTSEASON SCHEDULE

Saturday, January 8, 2011

AFC and NFC Wild Card Playoffs (NBC)

Sunday, January 9, 2011

AFC and NFC Wild Card Playoffs (CBS and FOX) **Saturday, January 15, 2011**

AFC and NFC Divisional Playoffs (CBS and FOX)

Sunday, January 16, 2011

AFC and NFC Divisional Playoffs (CBS and FOX)

Sunday, January 23, 2011

AFC and NFC Championship Games (CBS and FOX)

Sunday, January 30, 2011

AFC-NFC Pro Bowl in Hawaii (FOX)

Sunday, February 6, 2011

Super Bowl XLV In North Texas (FOX)

2010 NFL PRESEASON SCHEDULE

HALL OF FAME WEEKEND

Sunday	

Cincinnati at Dallas (NBC) 8:00p (ET)

WEEK ONE

Thursday, August 12

Carolina at Baltimore (ESPN) 8:00p (ET)
New Orleans at New England 7:30p (ET)
Oakland at Dallas 8:00p (CT)

Friday, August 13

Buffalo at Washington	7:30p (ET)
Jacksonville at Philadelphia	7:30p (ET)
Kansas City at Atlanta	8:00p (ET)

Saturday, August 14

Tampa bay at wilami	
Detroit at Pittsburgh7:30p (ET)	
Cleveland at Green Bay	
Houston at Arizona5:00p (MST)	
Minnesota at St. Louis7:00p (CT)	
Chicago at San Diego6:00p (PT)	
Tennessee at Seattle7:00p (PT)	

Sunday, August 15

	polis	
Denver at Cincinnati .	7:00p (ET)	

Monday, August 16

N.Y. Giants at N.Y. Jets (ESPN) 8:00p (ET)

WEEK TWO

Thursday, August 19

marcauj, magaci ic	
New England at Atlanta	(ABC) 1:00p (ET)
Indianapolis at Buffalo (Toronto)	(ET)

Friday, August 20

Philadelphia at Cincinnati(FOX) 8:00p (ET)

Saturday, August 21

Baltimore at Washington	7:00p	(ET)
Pittsburgh at N.Y. Giants	7:00p	(ET)
Kansas City at Tampa Bay	7:30p	(ET)
Miami at Jacksonville	7:30p	(ET)
St. Louis at Cleveland	7:30p	(ET)
Houston at New Orleans	7:00p	(CT)
N.Y. Jets at Carolina	3:00p	(ET)
Oakland at Chicago	7:30p	(CT)
Dallas at San Diego	3:00p	(PT)
Detroit at Denver	:00p (MT)
Green Bay at Seattle	7:00p	(PT)

Sunday, August 22

Minnesota at San Francisco (NBC) 5:00p (PT)

Monday, August 23

Arizona at Tennessee (ESPN) 7:00p (CT)

WEEK THREE

Thursday August 26

muraudy, August 20	
Indianapolis at Green Bay	(ESPN) 7:00p (CT
St. Louis at New England	7:30p (ET

Friday, August 27

San Diego at New Orleans	(CBS) 7:00p	(CT)
Atlanta at Miami		(ET)
Washington at N.Y. Jets		(ET)
Philadelphia at Kansas City		(CT)

Saturday, August 28

Dallas at Houston	(CBS) 7:00p (CT)
Cleveland at Detroit	
Cincinnati at Buffalo	
Jacksonville at Tampa Bay	
N.Y. Giants at Baltimore	
Seattle at Minnesota	7:00p (CT)
Tennessee at Carolina	
Arizona at Chicago	7:30p (CT)
San Francisco at Oakland	6:00p (PT)

Sunday, August 29

Pittsburgh at Denver	r												(FOX) 6:0U)p	(MT))
----------------------	---	--	--	--	--	--	--	--	--	--	--	--	------	--------	----	------	---

WEEK FOUR

670

7.00m (FT)

Thursday, September 2

NFL TIE-BREAKING PROCEDURES

The six postseason participants from each conference are seeded as follows:

- 1. The division champion with the best record.
- 2. The division champion with the second-best record.
- 3. The division champion with the third-best record.
- 4. The division champion with the fourth-best record.
- 5. The Wild Card club with the best record.
- 6. The Wild Card club with the second-best record.

The following procedures will be used to break standings ties for postseason playoffs and to determine regular-season schedules. Note that tie games count as one-half win and one-half loss for both clubs

TO BREAK A TIE WITHIN A DIVISION

If, at the end of the regular season, two or more clubs in the same division finish with identical won-lost-tied percentages, the following steps will be taken until a champion is determined.

Two Clubs

- Head-to-head (best won-lost-tied percentage in games between the clubs)
- 2. Best won-lost-tied percentage in games played within the divi-
- 3. Best won-lost-tied percentage in common games.
- Best won-lost-tied percentage in games played within the conference.
- 5. Strength of victory.
- 6. Strength of schedule
- Best combined ranking among conference teams in points scored and points allowed.
- 8. Best combined ranking among all teams in points scored and points allowed.
- 9. Best net points in common games.
- 10. Best net points in all games.
- 11. Best net touchdowns in all games.

Three or More Clubs

(Note: If two clubs remain tied after third or other clubs are eliminated during any step, tie breaker reverts to step 1 of the two-club format).

- 1. Head-to-head (best won-lost-tied percentage in games among the clubs).
- 2. Best won-lost-tied percentage in games played within the division.
- 3. Best won-lost-tied percentage in common games.
- Best won-lost-tied percentage in games played within the conference.
- 5. Strength of victory.
- 6. Strength of schedule
- Best combined ranking among conference teams in points scored and points allowed.
- 8. Best combined ranking among all teams in points scored and points allowed.
- 9. Best net points in common games.
- 10. Best net points in all games.
- 11. Best net touchdowns in all games

TO BREAK A TIE FOR THE WILD-CARD TEAM

If it is necessary to break ties to determine the two Wild-Card clubs from each conference, the following steps will be taken.

If the tied clubs are from the same division, apply division tie breaker

2. If the tied clubs are from different divisions, apply the following steps.

Two Clubs

- 1. Head-to-head, if applicable.
- 2. Best won-lost-tied percentage in games played within the conference.
- 3. Best won-lost-tied percentage in common games, minimum of four
- 4. Strength of victory.
- 5. Strength of schedule.
- Best combined ranking among conference teams in points scored and points allowed.
- Best combined ranking among all teams in points scored and points allowed.
- 8. Best net points in conference games.

- 9. Best net points in all games.
- 10. Best net touchdowns in all games.
- 11. Coin toss.

Three or More Clubs

(Note: If two clubs remain tied after third or other clubs are eliminated, tie breaker reverts to step 1 of applicable two-club format.)

- Apply division tie breaker to eliminate all but the highest ranked club in each division prior to proceeding to step 2. The original seeding within a division upon application of the division tie breaker remains the same for all subsequent applications of the procedure that are necessary to identify the two Wild-Card participants.

 2. Head-to-head sweep. (Applicable only if one club has defeated each of the others or if one club has lost to each of the others.)

 3. Best won-lost-tied percentage in games played within the con-
- 4. Best won-lost-tied percentage in common games, minimum of four
- 5. Strength of victory.

ference

- 6. Strength of schedule.
- 7. Best combined ranking among conference teams in points scored and points allowed.
- 8. Best combined ranking among all teams in points scored and points allowed.
- 9. Best net points in conference games.
- 10. Best net points in all games.
- 11. Best net touchdowns in all games.
- 12. Coin toss

When the first Wild-Card team has been identified, the procedure is repeated to name the second Wild-Card, i.e., eliminate all but the highest-ranked club in each division prior to proceeding to step 2. In situations where three or more teams from the same division are involved in the procedure, the original seeding of the teams remains the same for subsequent applications of the tie breaker if the top-ranked team in that division qualifies for a Wild-Card berth.

OTHER TIE-BREAKING PROCEDURES

- Only one club advances to the playoffs in any tie-breaking step. Remaining tied clubs revert to the first step of the applicable division or Wild-Card tie breakers. As an example, if two clubs remain tied in any tie-breaker step after all other clubs have been eliminated, the procedure reverts to step one of the two-club format to determine the winner. When one club wins the tie breaker, all other clubs revert to step 1 of the applicable two-club or three-club format.
- In comparing division and conference records or records against common opponents among tied teams, the best wonlost-tied percentage is the deciding factor since teams may have played an unequal number of games.
- 3. To determine home-field priority among division titlists, apply Wild-Card tie breakers.
- 4. To determine home-field priority for Wild-Card qualifiers, apply division tie breakers (if teams are from the same division) or Wild-Card tie breakers (if teams are from different Divisions).

TIE-BREAKING PROCEDURE FOR NFL DRAFT

If two or more clubs are tied in the selection order, the strengthof-schedule tie breaker is applied, subject to the following exceptions for playoff clubs:

- 1. The Super Bowl winner is last and the Super Bowl loser next-to-last
- 2. Any non-Super Bowl playoff club involved in a tie shall be assigned priority within its segment below that of non-playoff clubs and in the order that the playoff clubs exited from the playoffs. Thus, within a tied segment a playoff club that loses in the Wild-Card game will have priority over a playoff club that loses in the Divisional playoff game, which in turn will have priority over a club that loses in the Conference Championship game. If two tied clubs exited the playoffs in the same round, the tie is broken by strendth of schedule.

If any ties cannot be broken by strength of schedule, the divisional or conference tie breakers, whichever are applicable, are applied. Any ties that still exist are broken by a coin flip.

2010 DENVER BRONCOS COMPOSITE SCHEDULE

Wk.	1 - at Jacksonville (9/12)	2 - vs. Seattle (9/19)	3 - vs. Indianapolis (9/26)	4 - at Tennessee (10/3)	5 - at Baltimore (10/10)	6 - vs. N.Y. Jets (10/17)	7 - vs. Oakland (10/24)	8 - at San Francisco (10/31)
1	Sep 12 vs. Denver	Sep 12 vs. San Francisco	Sep 12 at Houston	Sep 12 vs. Oakland	Sep 13 at N.Y. Jets (Mon.)	Sep 13 vs. Baltimore (Mon.)	Sep 12 at Tennessee	Sep 12 at Seattle
2	Sep 19 at San Diego	Sep 19 at Denver	Sep 19 vs. N.Y. Giants	Sep 19 vs. Pittsburgh	Sep 19 at Cincinnati	Sep 19 vs. vs. New England	Sep 19 vs. St. Louis	Sep 20 vs. New Orleans (Mon.)
3	Sep 26 vs. Philadelphia	Sep 26 at Baltimore	Sep 26 at Denver	Sep 26 at N.Y. Giants	Sep 26 vs. Cleveland	Sep 26 at Miami	Sep 26 at Arizona	Sep 26 at Kansas City
4	Oct 3 vs. Indianapolis	Oct 3 at St. Louis	Oct 3 at Jacksonville	Oct 3 vs. Denver	Oct 3 at Pittsburgh	Oct 3 at Buffalo	Oct 3 vs. Houston	Oct 3 at Atlanta
5	Oct 10 at Buffalo	Oct 10 BYE WEEK	Oct 10 vs. Kansas City	Oct 10 at Dallas	Oct 10 vs. Denver	Oct 10 vs. Minnesota	Oct 10 vs. San Diego	Oct 10 vs. Philadelphia
6	Oct 18 vs. Tennessee (Mon.)	Oct 17 at Chicago	Oct 17 at Washington	Oct 18 at Jacksonville (Mon.)	Oct 17 at New England	Oct 17 at Denver	Oct 17 at San Francisco	Oct 17 vs. Oakland
7	Oct 24 at Kansas City	Oct 24 vs. Arizona	Oct 24 BYE WEEK	Oct 24 vs. Philadelphia	Oct 24 vs. Buffalo	Oct 24 BYE WEEK	Oct 24 at Denver	Oct 24 at Carolina
8	Oct 31 at Dallas	Oct 31 at Oakland	Nov 1 vs. Houston (Mon.)	Oct 31 at San Diego	Oct 31 BYE WEEK	Oct 31 vs. Green Bay	Oct 31 vs. Seattle	Oct 31 vs. Denver (London)
9	Nov 7 BYE WEEK	Nov 7 vs. N.Y. Giants	Nov 7 at Philadelphia	Nov 7 BYE WEEK	Nov 7 vs. Miami	Nov 7 at Detroit	Nov 7 vs. Kansas City	Nov 7 BYE WEEK
10	Nov 14 vs. Houston	Nov 14 at Arizona	Nov 14 vs. Cincinnati	Nov 14 at Miami	Nov 11 at Atlanta (Thur.)	Nov 14 at Cleveland	Nov 14 BYE WEEK	Nov 14 vs. St. Louis
11	Nov 21 vs. Cleveland	Nov 21 vs. New Orleans	Nov 21 at New ENgland	Nov 21 vs. Washington	Nov 21 at Carolina	Nov 21 at Houston	Nov 21 at Pittsburgh	Nov 21 vs. Tampa Bay
12	Nov 28 at N.Y. Giants	Nov 28 vs. Kansas City	Nov 28 vs. San Diego	Nov 28 at Houston	Nov 28 vs. Tampa Bay	Nov 25 vs. Cincinnati (Thu.)	Nov 28 vs. Miami	Nov 29 at Arizona (Mon.)
13	Dec 5 at Tennessee	Dec 5 vs. Carolina	Dec 5 vs. Dallas	Dec 5 vs. Jacksonville	Dec 5 vs. Pittsburgh	Dec 6 at New England (Mon.)	Dec 5 at San Diego	Dec 5 at Green Bay
14	Dec 12 vs. Oakland	Dec 12 at San Francisco	Dec 9 at Tennessee	Dec 9 vs. Indianapolis (Thur.)	Dec 13 at Houston (Mon.)	Dec 12 vs. Miami	Dec 12 at Jacksonville	Dec 12 vs. Seattle
15	Dec 29 at Indianapolis	Dec 19 vs. Atlanta	Dec 19 vs. Jacksonville	Dec 19 vs. Houston	Dec 19 vs. New Orleans	Dec 19 at Pittsburgh	Dec 19 vs. Denver	Dec 19 at San Diego
16	Dec 26 vs. Washington	Dec 26 at Tampa Bay	Dec 26 at Oakland	Dec 26 at Kansas City	Dec 26 at Cleveland	Dec 26 at Chicago	Dec 26 vs. Indianapolis	Dec 26 at St. Louis
17	Jan 2 at Houston	Jan 2 vs. St. Louis	Jan 2 vs. Tennessee	Jan 2 at Indianapolis	Jan 2 vs. Cincinnati	Jan 3 vs. Buffalo	Jan 2 at Kansas City	Jan 2 vs. Arizona
Wk.	9 - vs. Kansas City (11/14)	10 - at San Diego (11/22)	11 - vs. St. Louis (11/28)	12 - at Kansas City (12/5)		14 - at Oakland (12/19)	15 - vs. Houston (12/26)	16 - vs. San Diego (1/2)
Wk.	9 - vs. Kansas City (11/14) Sep 13 vs. San Diego (Mon.)		11 - vs. St. Louis (11/28) Sep 12 vs. Arizona	12 - at Kansas City (12/5) Sep 13 vs. San Diego (Mon.)		14 - at Oakland (12/19) Sep 12 at Tennessee)	15 - vs. Houston (12/26) Sep 12 vs. Indianapolis	16 - vs. San Diego (1/2)
Wk. 1 2	Sep 13 vs. San Diego (Mon.)		Sep 12 vs. Arizona	Sep 13 vs. San Diego (Mon.)				16 - vs. San Diego (1/2)
Wk. 1 2 3	Sep 13 vs. San Diego (Mon.) Sep 19 at Cleveland Sep 26 vs. San Francisco	Sep 12 at Kansas City Sep 19 vs. Jacksonville	Sep 12 vs. Arizona Sep 19 at Oakland Sep 26 vs. Washington	Sep 13 vs. San Diego (Mon.) Sep 19 at Cleveland Sep 26 vs. San Francisco	Sep 12 at St. Louis Sep 19 at Atlanta Sep 26 vs. Oakland	Sep 12 at Tennessee) Sep 19 vs. St. Louis Sep 26 at Arizona	Sep 12 vs. Indianapolis Sep 19 at Washington Sep 26 vs. Dallas	16 - vs. San Diego (1/2) Sep 12 at Kansas City Sep 19 vs. Jacksonville Sep 26 at Seattle
1	Sep 13 vs. San Diego (Mon.) Sep 19 at Cleveland Sep 26 vs. San Francisco	Sep 12 at Kansas City Sep 19 vs. Jacksonville	Sep 12 vs. Arizona Sep 19 at Oakland Sep 26 vs. Washington Oct 3 vs. Seattle	Sep 13 vs. San Diego (Mon.) Sep 19 at Cleveland Sep 26 vs. San Francisco	Sep 12 at St. Louis Sep 19 at Atlanta	Sep 12 at Tennessee) Sep 19 vs. St. Louis	Sep 12 vs. Indianapolis Sep 19 at Washington	16 - vs. San Diego (1/2) Sep 12 at Kansas City Sep 19 vs. Jacksonville Sep 26 at Seattle Oct 3 vs. Arizona
1	Sep 13 vs. San Diego (Mon.) Sep 19 at Cleveland Sep 26 vs. San Francisco Oct 3 BYE WEEK Oct 10 at Indianapolis	Sep 12 at Kansas City Sep 19 vs. Jacksonville Sep 26 at Seattle Oct 3 vs. Arizona Oct 10 at Oakland	Sep 12 vs. Arizona Sep 19 at Oakland Sep 26 vs. Washington	Sep 13 vs. San Diego (Mon.) Sep 19 at Cleveland Sep 26 vs. San Francisco	Sep 12 at St. Louis Sep 19 at Atlanta Sep 26 vs. Oakland Oct 3 at San Diego Oct 10 vs. New Orleans	Sep 12 at Tennessee) Sep 19 vs. St. Louis Sep 26 at Arizona Oct 3 vs. Houston Oct 10 vs. San Diego	Sep 12 vs. Indianapolis Sep 19 at Washington Sep 26 vs. Dallas	16 - vs. San Diego (1/2) Sep 12 at Kansas City Sep 19 vs. Jacksonville Sep 26 at Seattle Oct 3 vs. Arizona Oct 10 at Oakland
1 2 3 4	Sep 13 vs. San Diego (Mon.) Sep 19 at Cleveland Sep 26 vs. San Francisco Oct 3 BYE WEEK Oct 10 at Indianapolis Oct 18 at Houston	Sep 12 at Kansas City Sep 19 vs. Jacksonville Sep 26 at Seattle Oct 3 vs. Arizona Oct 10 at Oakland Oct 17 at St. Louis	Sep 12 vs. Arizona Sep 19 at Oakland Sep 26 vs. Washington Oct 3 vs. Seattle Oct 10 at Detroit Oct 17 vs. San Diego	Sep 13 vs. San Diego (Mon.) Sep 19 at Cleveland Sep 26 vs. San Francisco Oct 3 BYE WEEK Oct 10 at Indianapolis Oct 18 at Houston	Sep 12 at St. Louis Sep 19 at Atlanta Sep 26 vs. Oakland Oct 3 at San Diego Oct 10 vs. New Orleans Oct 17 BYE WEEK	Sep 12 at Tennessee) Sep 19 vs. St. Louis Sep 26 at Arizona Oct 3 vs. Houston Oct 10 vs. San Diego Oct 17 at San Francisco	Sep 12 vs. Indianapolis Sep 19 at Washington Sep 26 vs. Dallas Oct 3 at Oakland Oct 10 vs. N.Y. Giants Oct 17 vs. Kansas City	16 - vs. San Diego (1/2) Sep 12 at Kansas City Sep 19 vs. Jacksonville Sep 26 at Seattle Oct 3 vs. Arizona Oct 10 at Oakland Oct 17 at St. Louis
1 2 3 4	Sep 13 vs. San Diego (Mon.) Sep 19 at Cleveland Sep 26 vs. San Francisco Oct 3 BYE WEEK Oct 10 at Indianapolis Oct 18 at Houston Oct 24 vs. Jacksonville	Sep 12 at Kansas City Sep 19 vs. Jacksonville Sep 26 at Seattle Oct 3 vs. Arizona Oct 10 at Oakland	Sep 12 vs. Arizona Sep 19 at Oakland Sep 26 vs. Washington Oct 3 vs. Seattle Oct 10 at Detroit	Sep 13 vs. San Diego (Mon.) Sep 19 at Cleveland Sep 26 vs. San Francisco Oct 3 BYE WEEK Oct 10 at Indianapolis Oct 18 at Houston Oct 24 vs. Jacksonville	Sep 12 at St. Louis Sep 19 at Atlanta Sep 26 vs. Oakland Oct 3 at San Diego Oct 10 vs. New Orleans Oct 17 BYE WEEK Oct 24 at Seattle	Sep 12 at Tennessee) Sep 19 vs. St. Louis Sep 26 at Arizona Oct 3 vs. Houston Oct 10 vs. San Diego Oct 17 at San Francisco Oct 24 at Denver	Sep 12 vs. Indianapolis Sep 19 at Washington Sep 26 vs. Dallas Oct 3 at Oakland Oct 10 vs. N.Y. Giants Oct 17 vs. Kansas City Oct 24 BYE WEEK	16 - vs. San Diego (1/2) Sep 12 at Kansas City Sep 19 vs. Jacksonville Sep 26 at Seattle Oct 3 vs. Arizona Oct 10 at Oakland Oct 17 at St. Louis Oct 24 vs. New England
1 2 3 4	Sep 13 vs. San Diego (Mon.) Sep 19 at Cleveland Sep 26 vs. San Francisco Oct 3 BYE WEEK Oct 10 at Indianapolis Oct 18 at Houston Oct 24 vs. Jacksonville Oct 31 vs. Buffalo	Sep 12 at Kansas City Sep 19 vs. Jacksonville Sep 26 at Seattle Oct 3 vs. Arizona Oct 10 at Oakland Oct 17 at St. Louis Oct 24 vs. New England Oct 31 vs. Tennessee	Sep 12 vs. Arizona Sep 19 at Oakland Sep 26 vs. Washington Oct 3 vs. Seattle Oct 10 at Detroit Oct 17 vs. San Diego Oct 24 at Tampa Bay Nov 1 vs. Carolina	Sep 13 vs. San Diego (Mont) Sep 19 at Cleveland Sep 26 vs. San Francisco Oct 3 BYE WEEK Oct 10 at Indianapolis Oct 18 at Houston Oct 24 vs. Jacksonville Oct 31 vs. Buffalo	Sep 12 at St. Louis Sep 19 at Atlanta Sep 26 vs. Oakland Oct 3 at San Diego Oct 10 vs. New Orleans Oct 17 BYE WEEK Oct 24 at Seattle Oct 31 vs. Tampa Bay	Sep 12 at Tennessee) Sep 19 vs. St. Louis Sep 26 at Arizona Oct 3 vs. Houston Oct 10 vs. San Diego Oct 17 at San Francisco	Sep 12 vs. Indianapolis Sep 19 at Washington Sep 26 vs. Dallas Oct 3 at Oakland Oct 10 vs. N.Y. Giants Oct 17 vs. Kansas City Oct 24 BYE WEEK Nov 1 at Indianapolis (Mon.)	16 - vs. San Diego (1/2) Sep 12 at Kansas City Sep 19 vs. Jacksonville Sep 26 at Seattle Oct 3 vs. Arizona Oct 10 at Oakland Oct 17 at St. Louis Oct 24 vs. New England Oct 31 vs. Tennessee
1 2 3 4 5 6	Sep 13 vs. San Diego (Mon.) Sep 19 at Cleveland Sep 26 vs. San Francisco Oct 3 BYE WEEK Oct 10 at Indianapolis Oct 18 at Houston Oct 24 vs. Jacksonville Oct 31 vs. Buffalo Nov 7 at Oakland	Sep 12 at Kansas City Sep 19 vs. Jacksonville Sep 26 at Seattle Oct 3 vs. Arizona Oct 10 at Oakland Oct 17 at St. Louis Oct 24 vs. New England	Sep 12 vs. Arizona Sep 19 at Oakland Sep 26 vs. Washington Oct 3 vs. Seattle Oct 10 at Detroit Oct 17 vs. San Diego Oct 24 at Tampa Bay	Sep 13 vs. San Diego (Mon.) Sep 19 at Cleveland Sep 26 vs. San Francisco Oct 3 BYE WEEK Oct 10 at Indianapolis Oct 18 at Houston Oct 24 vs. Jacksonville	Sep 12 at St. Louis Sep 19 at Atlanta Sep 26 vs. Oakland Oct 3 at San Diego Oct 10 vs. New Orleans Oct 17 BYE WEEK Oct 24 at Seattle	Sep 12 at Tennessee) Sep 19 vs. St. Louis Sep 26 at Arizona Oct 3 vs. Houston Oct 10 vs. San Diego Oct 17 at San Francisco Oct 24 at Denver	Sep 12 vs. Indianapolis Sep 19 at Washington Sep 26 vs. Dallas Oct 3 at Oakland Oct 10 vs. N.Y. Giants Oct 17 vs. Kansas City Oct 24 BYE WEEK	16 - vs. San Diego (1/2) Sep 12 at Kansas City Sep 19 vs. Jacksonville Sep 26 at Seattle Oct 3 vs. Arizona Oct 10 at Oakland Oct 17 at St. Louis Oct 24 vs. New England
1 2 3 4 5 6 7 8	Sep 13 vs. San Diego (Mon.) Sep 19 at Cleveland Sep 26 vs. San Francisco Oct 3 BYE WEEK Oct 10 at Indianapolis Oct 18 at Houston Oct 24 vs. Jacksonville Oct 31 vs. Buffalo Nov 7 at Oakland Nov 14 at Denver	Sep 12 at Kansas City Sep 19 vs. Jacksonville Sep 26 at Seattle Oct 3 vs. Arizona Oct 10 at Oakland Oct 17 at St. Louis Oct 24 vs. New England Oct 31 vs. Tennessee Nov 7 at Houston Nov 14 BYE WEEK	Sep 12 vs. Arizona Sep 19 at Oakland Sep 26 vs. Washington Oct 3 vs. Seattle Oct 10 at Detroit Oct 17 vs. San Diego Oct 24 at Tampa Bay Nov 1 vs. Carolina Nov 7 BYE WEEK Nov 14 at San Francisco	Sep 13 vs. San Diego (Mon.) Sep 19 at Cleveland Sep 26 vs. San Francisco Oct 3 BYE WEEK Oct 10 at Indianapolis Oct 24 vs. Jacksonville Oct 31 vs. Buffalo Nov 7 at Oakland Nov 14 at Denver	Sep 12 at St. Louis Sep 19 at Atlanta Sep 26 vs. Oakland Oct 3 at San Diego Oct 10 vs. New Orleans Oct 17 BYE WEEK Oct 24 at Seattle Oct 31 vs. Tampa Bay Nov 7 vat Minnesota Nov 14 vs. Seattle	Sep 12 at Tennessee) Sep 19 vs. St. Louis Sep 26 at Arizona Oct 3 vs. Houston Oct 10 vs. San Diego Oct 17 at San Francisco Oct 24 at Denver Oct 31 vs. Seattle Nov 7 vs. Kansas City Nov 14 BYE WEEK	Sep 12 vs. Indianapolis Sep 19 at Washington Sep 26 vs. Dallas Oct 3 at Oakland Oct 10 vs. N.Y. Giants Oct 17 vs. Kansas City Oct 24 BYE WEEK Nov 1 at Indianapolis (Mon.) Nov 7 vs. San Diego Nov 14 at Jacksonville	16 - vs. San Diego (1/2) Sep 12 at Kansas City Sep 19 vs. Jacksonville Sep 26 at Seattle Oct 3 vs. Arizona Oct 10 at Oakland Oct 17 at St. Louis Oct 24 vs. New England Oct 31 vs. Tennessee Nov 7 at Houston Nov 14 BYE WEEK
1 2 3 4 5 6 7 8	Sep 13 vs. San Diego (Mon.) Sep 19 at Cleveland Sep 26 vs. San Francisco Oct 3 BYE WEEK Oct 10 at Indianapolis Oct 18 at Houston Oct 24 vs. Jacksonville Oct 31 vs. Buffalo Nov 7 at Oakland	Sep 12 at Kansas City Sep 19 vs. Jacksonville Sep 26 at Seattle Oct 3 vs. Arizona Oct 10 at Oakland Oct 17 at St. Louis Oct 24 vs. New England Oct 31 vs. Tennessee Nov 7 at Houston	Sep 12 vs. Arizona Sep 19 at Oakland Sep 26 vs. Washington Oct 3 vs. Seattle Oct 10 at Detroit Oct 17 vs. San Diego Oct 24 at Tampa Bay Nov 1 vs. Carolina Nov 7 BYE WEEK Nov 14 at San Francisco Nov 21 vs. Atlanta	Sep 13 vs. San Diego (Mont) Sep 19 at Cleveland Sep 26 vs. San Francisco Oct 3 BYE WEEK Oct 10 at Indianapolis Oct 18 at Houston Oct 24 vs. Jacksonville Oct 31 vs. Buffalo Nov 7 at Oakland	Sep 12 at St. Louis Sep 19 at Atlanta Sep 26 vs. Oakland Oct 3 at San Diego Oct 10 vs. New Orleans Oct 17 BYE WEEK Oct 24 at Seattle Oct 31 vs. Tampa Bay Nov 7 vat Minnesota	Sep 12 at Tennessee) Sep 19 vs. St. Louis Sep 26 at Arizona Oct 3 vs. Houston Oct 10 vs. San Diego Oct 17 at San Francisco Oct 24 at Denver Oct 31 vs. Seattle Nov 7 vs. Kansas City Nov 14 BYE WEEK Nov 21 at Pittsburgh	Sep 12 vs. Indianapolis Sep 19 at Washington Sep 26 vs. Dallas Oct 3 at Oakland Oct 10 vs. N.Y. Giants Oct 17 vs. Kansas City Oct 24 BYE WEEK Nov 1 at Indianapolis (Mon.) Nov 7 vs. San Diego	16 - vs. San Diego (1/2) Sep 12 at Kansas City Sep 19 vs. Jacksonville Sep 26 at Seattle Oct 3 vs. Arizona Oct 10 at Oakland Oct 17 at St. Louis Oct 24 vs. New England Oct 31 vs. Tennessee Nov 7 at Houston
1 2 3 4 5 6 7 8 9 10 11	Sep 13 vs. San Diego (Mon.) Sep 19 at Cleveland Sep 26 vs. San Francisco Oct 3 BYE WEEK Oct 10 at Indianapolis Oct 18 at Houston Oct 24 vs. Jacksonville Oct 31 vs. Buffalo Nov 7 at Oakland Nov 14 at Denver Nov 21 vs. Arizona Nov 28 at Seattle	Sep 12 at Kansas City Sep 19 vs. Jacksonville Sep 26 at Seattle Oct 3 vs. Arizona Oct 10 at Oakland Oct 17 at St. Louis Oct 24 vs. New England Oct 31 vs. Tennessee Nov 7 at Houston Nov 14 BYE WEEK Nov 22 vs. Denver (Mon.) Nov 28 at Indianapolis	Sep 12 vs. Arizona Sep 19 at Oakland Sep 26 vs. Washington Oct 3 vs. Seattle Oct 10 at Detroit Oct 17 vs. San Diego Oct 24 at Tampa Bay Nov 1 vs. Carolina Nov 7 BYE WEEK Nov 14 at San Francisco Nov 21 vs. Atlanta Nov 28 at Denver	Sep 13 vs. San Diego (Mon.) Sep 19 at Cleveland Sep 26 vs. San Francisco Oct 3 BYE WEEK Oct 10 at Indianapolis Oct 18 at Houston Oct 24 vs. Jacksonville Oct 31 vs. Buffalo Nov 7 at Oakland Nov 14 at Denver Nov 21 vs. Arizona Nov 28 at Seattle	Sep 12 at St. Louis Sep 19 at Atlanta Sep 26 vs. Oakland Oct 3 at San Diego Oct 10 vs. New Orleans Oct 17 BYE WEEK Oct 24 at Seattle Oct 31 vs. Tampa Bay Nov 7 vat Minnesota Nov 14 vs. Seattle Nov 21 at Kansas City Nov 29 vs. San Francisco (Mon.)	Sep 12 at Tennessee) Sep 19 vs. St. Louis Sep 26 at Arizona Oct 3 vs. Houston Oct 10 vs. San Diego Oct 17 at San Francisco Oct 24 at Denver Oct 31 vs. Seattle Nov 7 vs. Kansas City Nov 14 BYE WEEK Nov 21 at Pittsburgh Nov 28 vs. Miami	Sep 12 vs. Indianapolis Sep 19 at Washington Sep 26 vs. Dallas Oct 3 at Oakland Oct 10 vs. N.Y. Giants Oct 17 vs. Kansas City Oct 24 BYE WEEK Nov 1 at Indianapolis (Mon.) Nov 7 vs. San Diego Nov 14 at Jacksonville Nov 21 at N.Y. Jets Nov 28 vs. Tennessee	16 - vs. San Diego (1/2) Sep 12 at Kansas City Sep 19 vs. Jacksonville Sep 26 at Seattle Oct 3 vs. Arizona Oct 10 at Oakland Oct 17 at St. Louis Oct 24 vs. New England Oct 31 vs. Tennessee Nov 7 at Houston Nov 14 BYE WEEK Nov 22 vs. Denver (Mon.) Nov 28 at Indianapolis
1 2 3 4 5 6 7 8 9 10	Sep 13 vs. San Diego (Mon.) Sep 19 at Cleveland Sep 26 vs. San Francisco Oct 3 BYE WEEK Oct 10 at Indianapolis Oct 18 at Houston Oct 24 vs. Jacksonville Oct 31 vs. Buffalo Nov 7 at Oakland Nov 14 at Denver Nov 21 vs. Arizona Nov 28 at Seattle Dec 5 vs. Denver	Sep 12 at Kansas City Sep 19 vs. Jacksonville Sep 26 at Seattle Oct 3 vs. Arizona Oct 10 at Oakland Oct 17 at St. Louis Oct 24 vs. New England Oct 31 vs. Tennessee Nov 7 at Houston Nov 14 BYE WEEK Nov 22 vs. Denver (Mon.) Nov 28 at Indianapolis Dec 5 vs. Oakland	Sep 12 vs. Arizona Sep 19 at Oakland Sep 26 vs. Washington Oct 3 vs. Seattle Oct 10 at Detroit Oct 17 vs. San Diego Oct 24 at Tampa Bay Nov 1 vs. Carolina Nov 7 BYE WEEK Nov 14 at San Francisco Nov 21 vs. Atlanta	Sep 13 vs. San Diego (Mon.) Sep 19 at Cleveland Sep 26 vs. San Francisco Oct 3 BYE WEEK Oct 10 at Indianapolis Oct 18 at Houston Oct 24 vs. Jacksonville Oct 31 vs. Buffalo Nov 7 at Oakland Nov 14 at Denver Nov 21 vs. Arizona Nov 28 at Seattle Dec 5 vs. Denver	Sep 12 at St. Louis Sep 19 at Atlanta Sep 26 vs. Oakland Oct 3 at San Diego Oct 10 vs. New Orleans Oct 17 BYE WEEK Oct 24 at Seattle Oct 31 vs. Tampa Bay Nov 7 vat Minnesota Nov 14 vs. Seattle Nov 21 at Kansas City Nov 29 vs. San Francisco (Mon.) Dec 5 vs. St. Louis	Sep 12 at Tennessee) Sep 19 vs. St. Louis Sep 26 at Arizona Oct 3 vs. Houston Oct 10 vs. San Diego Oct 17 at San Francisco Oct 24 at Denver Oct 31 vs. Seattle Nov 7 vs. Kansas City Nov 14 BYE WEEK Nov 21 at Pittsburgh Nov 28 vs. Miami Dec 5 at San Diego	Sep 12 vs. Indianapolis Sep 19 at Washington Sep 26 vs. Dallas Oct 3 at Oakland Oct 10 vs. N.Y. Giants Oct 17 vs. Kansas City Oct 24 BYE WEEK Nov 1 at Indianapolis (Mon.) Nov 7 vs. San Diego Nov 14 at Jacksonville Nov 21 at N.Y. Jets Nov 28 vs. Tennessee Dec 2 at Philadelphia (Thu.)	16 - vs. San Diego (1/2) Sep 12 at Kansas City Sep 19 vs. Jacksonville Sep 26 at Seattle Oct 3 vs. Arizona Oct 10 at Oakland Oct 17 at St. Louis Oct 24 vs. New England Oct 31 vs. Tennessee Nov 7 at Houston Nov 14 BYE WEEK Nov 22 vs. Denver (Mon.) Nov 28 at Indianapolis Dec 5 vs. Oakland
1 2 3 4 5 6 7 8 9 10 11	Sep 13 vs. San Diego (Mon.) Sep 19 at Cleveland Sep 26 vs. San Francisco Oct 3 BYE WEEK Oct 10 at Indianapolis Oct 18 at Houston Oct 24 vs. Jacksonville Oct 31 vs. Buffalo Nov 7 at Oakland Nov 14 at Denver Nov 21 vs. Arizona Nov 28 at Seattle Dec 5 vs. Denver Dec 12 at San Diego	Sep 12 at Kansas City Sep 19 vs. Jacksonville Sep 26 at Seattlle Oct 3 vs. Arizona Oct 10 at Oakland Oct 17 at St. Louis Oct 24 vs. New England Oct 31 vs. Tennessee Nov 7 at Houston Nov 14 BYE WEEK Nov 22 vs. Denver (Mon.) Nov 28 at Indianapolis Dec 5 vs. Oakland Dec 12 vs. Kansas City	Sep 12 vs. Arizona Sep 19 at Oakland Sep 26 vs. Washington Oct 3 vs. Seattle Oct 10 at Detroit Oct 17 vs. San Diego Oct 24 at Tampa Bay Nov 1 vs. Carolina Nov 7 BYE WEEK Nov 14 at San Francisco Nov 21 vs. Atlanta Nov 28 at Denver Dec 5 at Arizona Dec 9 at New Orleans	Sep 13 vs. San Diego (Mon.) Sep 19 at Cleveland Sep 26 vs. San Francisco Oct 3 BYE WEEK Oct 10 at Indianapolis Oct 24 vs. Jacksonville Oct 31 vs. Buffalo Nov 7 at Oakland Nov 14 at Denver Nov 21 vs. Arizona Nov 28 at Seattle Dec 5 vs. Denver Dec 12 at San Diego	Sep 12 at St. Louis Sep 19 at Atlanta Sep 26 vs. Oakland Oct 3 at San Diego Oct 10 vs. New Orleans Oct 17 BYE WEEK Oct 24 at Seattle Oct 31 vs. Tampa Bay Nov 7 vat Minnesota Nov 14 vs. Seattle Nov 21 at Kansas City Nov 29 vs. San Francisco (Mon.) Dec 5 vs. St. Louis Dec 12 vs. Denver	Sep 12 at Tennessee) Sep 19 vs. St. Louis Sep 26 at Arizona Oct 3 vs. Houston Oct 10 vs. San Diego Oct 17 at San Francisco Oct 24 at Denver Oct 31 vs. Seattle Nov 7 vs. Kansas City Nov 14 BYE WEEK Nov 21 at Pittsburgh Nov 28 vs. Miami Dec 5 at San Diego Dec 12 at Jacksonville	Sep 12 vs. Indianapolis Sep 19 at Washington Sep 26 vs. Dallas Oct 3 at Oakland Oct 10 vs. N.Y. Giants Oct 17 vs. Kansas City Oct 24 BYE WEEK Nov 1 at Indianapolis (Mon.) Nov 7 vs. San Diego Nov 14 at Jacksonville Nov 21 at N.Y. Jets Nov 28 vs. Tennessee Dec 2 at Philadelphia (Thu.) Dec 13 vs. Baltimore (Mon.)	16 - vs. San Diego (1/2) Sep 12 at Kansas City Sep 19 vs. Jacksonville Sep 26 at Seattle Oct 3 vs. Arizona Oct 10 at Oakland Oct 17 at St. Louis Oct 24 vs. New England Oct 31 vs. Tennessee Nov 7 at Houston Nov 14 BYE WEEK Nov 22 vs. Denver (Mon.) Nov 28 at Indianapolis Dec 5 vs. Oakland Dec 12 vs. Kansas City
1 2 3 4 5 6 7 8 9 10 11 12	Sep 13 vs. San Diego (Mon.) Sep 19 at Cleveland Sep 26 vs. San Francisco Oct 3 BYE WEEK Oct 10 at Indianapolis Oct 18 at Houston Oct 24 vs. Jacksonville Oct 31 vs. Buffalo Nov 7 at Oakland Nov 14 at Denver Nov 21 vs. Arizona Nov 28 at Seattle Dec 5 vs. Denver Dec 12 at San Diego Dec 29 at St. Louis	Sep 12 at Kansas City Sep 19 vs. Jacksonville Sep 26 at Seattle Oct 3 vs. Arizona Oct 10 at Oakland Oct 17 at St. Louis Oct 24 vs. New England Oct 31 vs. Tennessee Nov 7 at Houston Nov 14 BYE WEEK Nov 22 vs. Denver (Mon.) Nov 28 at Indianapolis Dec 5 vs. Oakland Dec 12 vs. Kansas City Dec 16 vs. San Francisco (Thu.)	Sep 12 vs. Arizona Sep 19 at Oakland Sep 26 vs. Washington Oct 3 vs. Seattle Oct 10 at Detroit Oct 17 vs. San Diego Oct 24 at Tampa Bay Nov 1 vs. Carolina Nov 7 BYE WEEK Nov 14 at San Francisco Nov 21 vs. Atlanta Nov 28 at Denver Dec 5 at Arizona Dec 9 at New Orleans Dec 19 vs. Kansas City	Sep 13 vs. San Diego (Mon.) Sep 19 at Cleveland Sep 26 vs. San Francisco Oct 3 BYE WEEK Oct 10 at Indianapolis Oct 18 at Houston Oct 24 vs. Jacksonville Oct 31 vs. Buffalo Nov 7 at Oakland Nov 14 at Denver Nov 21 vs. Arizona Nov 28 at Seattle Dec 12 at San Diego Dec 29 at St. Louis	Sep 12 at St. Louis Sep 19 at Atlanta Sep 26 vs. Oakland Oct 3 at San Diego Oct 10 vs. New Orleans Oct 17 BYE WEEK Oct 24 at Seattle Oct 31 vs. Tampa Bay Nov 7 vat Minnesota Nov 14 vs. Seattle Nov 29 vs. San Francisco (Mon.) Dec 5 vs. St. Louis Dec 12 vs. Denver Dec 19 at Carolina	Sep 12 at Tennessee) Sep 19 vs. St. Louis Sep 26 at Arizona Oct 3 vs. Houston Oct 10 vs. San Diego Oct 17 at San Francisco Oct 24 at Denver Oct 31 vs. Seattle Nov 7 vs. Kansas City Nov 14 BYE WEEK Nov 21 at Pittsburgh Nov 28 vs. Miami Dec 5 at San Diego Dec 12 at Jacksonville Dec 19 vs. Denver	Sep 12 vs. Indianapolis Sep 19 at Washington Sep 26 vs. Dallas Oct 3 at Oakland Oct 10 vs. N.Y. Giants Oct 17 vs. Kansas City Oct 24 BYE WEEK Nov 1 at Indianapolis (Mon.) Nov 7 vs. San Diego Nov 14 at Jacksonville Nov 21 at N.Y. Jets Nov 28 vs. Tennessee Dec 2 at Philadelphia (Thu.) Dec 13 vs. Baltimore (Mon.) Dec 19 at Tennessee	16 - vs. San Diego (1/2) Sep 12 at Kansas City Sep 19 vs. Jacksonville Sep 26 at Seattle Oct 3 vs. Arizona Oct 10 at Oakland Oct 17 at St. Louis Oct 24 vs. New England Oct 31 vs. Tennessee Nov 7 at Houston Nov 14 BYE WEEK Nov 22 vs. Denver (Mon.) Nov 28 at Indianapolis Dec 5 vs. Oakland Dec 12 vs. Kansas City Dec 16 vs. San Francisco (Thu.)
1 2 3 4 5 6 7 8 9 10 11 12 13	Sep 13 vs. San Diego (Mon.) Sep 19 at Cleveland Sep 26 vs. San Francisco Oct 3 BYE WEEK Oct 10 at Indianapolis Oct 18 at Houston Oct 24 vs. Jacksonville Oct 31 vs. Buffalo Nov 7 at Oakland Nov 14 at Denver Nov 21 vs. Arizona Nov 28 at Seattle Dec 5 vs. Denver Dec 12 at San Diego Dec 29 at St. Louis Dec 26 vs. Tennessee	Sep 12 at Kansas City Sep 19 vs. Jacksonville Sep 26 at Seattle Oct 3 vs. Arizona Oct 10 at Oakland Oct 17 at St. Louis Oct 24 vs. New England Oct 31 vs. Tennessee Nov 7 at Houston Nov 14 BYE WEEK Nov 22 vs. Denver (Mon.) Nov 28 at Indianapolis Dec 5 vs. Oakland Dec 12 vs. Kansas City Dec 16 vs. San Francisco (Thu.) Dec 26 at Cincinnati	Sep 12 vs. Arizona Sep 19 at Oakland Sep 26 vs. Washington Oct 3 vs. Seattle Oct 10 at Detroit Oct 17 vs. San Diego Oct 24 at Tampa Bay Nov 1 vs. Carolina Nov 7 BYE WEEK Nov 14 at San Francisco Nov 21 vs. Atlanta Nov 28 at Denver Dec 5 at Arizon Dec 9 at New Orleans Dec 19 vs. Kansas City Dec 26 vs. San Francisco	Sep 13 vs. San Diego (Mon.) Sep 19 at Cleveland Sep 26 vs. San Francisco Oct 3 BYE WEEK Oct 10 at Indianapolis Oct 18 at Houston Oct 24 vs. Jacksonville Oct 31 vs. Buffalo Nov 7 at Oakland Nov 14 at Denver Nov 21 vs. Arizona Nov 28 at Seattle Dec 12 at San Diego Dec 29 at St. Louis	Sep 12 at St. Louis Sep 19 at Atlanta Sep 26 vs. Oakland Oct 3 at San Diego Oct 10 vs. New Orleans Oct 17 BYE WEEK Oct 24 at Seattle Oct 31 vs. Tampa Bay Nov 7 vat Minnesota Nov 14 vs. Seattle Nov 21 at Kansas City Nov 29 vs. San Francisco (Mon.) Dec 5 vs. St. Louis Dec 12 vs. Denver	Sep 12 at Tennessee) Sep 19 vs. St. Louis Sep 26 at Arizona Oct 3 vs. Houston Oct 10 vs. San Diego Oct 17 at San Francisco Oct 24 at Denver Oct 31 vs. Seattle Nov 7 vs. Kansas City Nov 14 BYE WEEK Nov 21 at Pittsburgh Nov 28 vs. Miami Dec 5 at San Diego Dec 12 at Jacksonville	Sep 12 vs. Indianapolis Sep 19 at Washington Sep 26 vs. Dallas Oct 3 at Oakland Oct 10 vs. N.Y. Giants Oct 17 vs. Kansas City Oct 24 BYE WEEK Nov 1 at Indianapolis (Mon.) Nov 7 vs. San Diego Nov 14 at Jacksonville Nov 21 at N.Y. Jets Nov 28 vs. Tennessee Dec 2 at Philadelphia (Thu.) Dec 13 vs. Baltimore (Mon.)	16 - vs. San Diego (1/2) Sep 12 at Kansas City Sep 19 vs. Jacksonville Sep 26 at Seattle Oct 3 vs. Arizona Oct 10 at Oakland Oct 17 at St. Louis Oct 24 vs. New England Oct 31 vs. Tennessee Nov 7 at Houston Nov 14 BYE WEEK Nov 22 vs. Denver (Mon.) Nov 28 at Indianapolis Dec 5 vs. Oakland Dec 12 vs. Kansas City