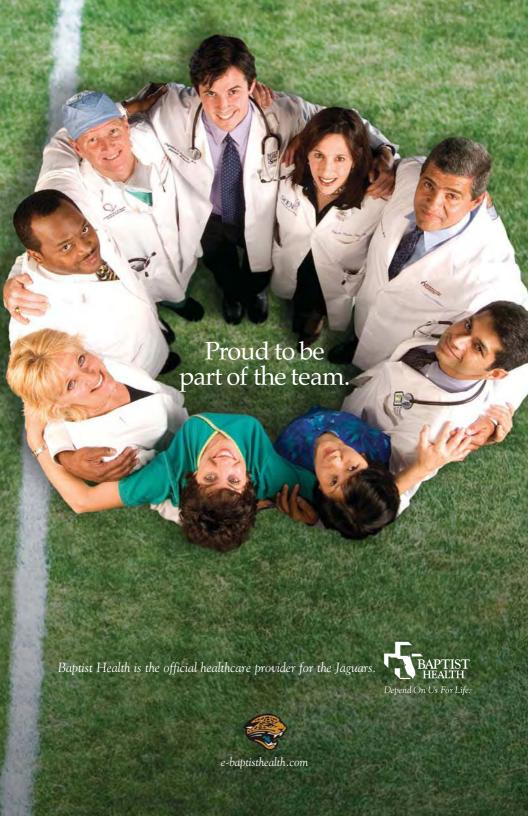
JACKSONVILLE JAGUARS 2008 MEDIA GUIDE







PRESEASON

Sat. Aug. 9	Atlanta Falcons	7:30 pm
Sat. Aug. 16	Miami Dolphins	7:30 pm
Sat. Aug. 23	at Tampa Bay Buccaneers	7:30 pm
Thurs. Aug. 28	at Washington Redskins	7:00 pm

REGULAR SEASON


//	The same of the sa	
Sun. Sept. 7	at Tennessee Titans	1:00 pm
Sun. Sept. 14	Buffalo Bills	1:00 pm
Sun. Sept. 21	at Indianapolis Colts	4:15 pm
Sun. Sept. 28	Houston Texans	1:00 pm
Sun. Oct. 5	Pittsburgh Steelers	8:15 pm
Sun. Oct. 12	at Denver Broncos	4:05 pm
Sun. Oct. 19	BYE	
Sun. Oct. 26	Cleveland Browns	4:05 pm
Sun. Nov. 2	at Cincinnati Bengals	1:00 pm
Sun. Nov. 9	at Detroit Lions	1:00 pm
Sun. Nov. 16	Tennessee Titans	1:00 pm
Sun. Nov. 23	Minnesota Vikings	1:00 pm
Mon. Dec. 1	at Houston Texans	8:30 pm
Sun. Dec. 7	at Chicago Bears	1:00 pm
Sun. Dec. 14	Green Bay Packers	1:00 pm
Thurs. Dec. 18	Indianapolis Colts	8:15 pm
Sun. Dec. 28	at Baltimore Ravens	1:00 pm

FOR TICKETS

call 904-633-2000 or visit jaguars.com

JACKSONVILLE JAGUARS LTD.

One Stadium Place, Jacksonville, Florida 32202 ◆ (904) 633-6000 (904) 633-2000 (Tickets) ◆ (904) 633-6050 (Fax) ◆ www.jaguars.com



THE 2008 JACKSONVILLE JAGUARS MEDIA GUIDE

The 2008 Jacksonville Jaguars Media Guide was written by Hunter Robinson and Ryan Robinson

Editorial assistance by Dan Edwards, Alisa Abbott, and Renzo Sheppard

Photography by Harry Scull, Jr. and Paul Figura; Cover photo by Dan Van Slyke Special thanks to the Jacksonville Zoo and Gardens and the Range of the Jaguar exhibit

> Design by Hunter Robinson Cover design by Sean Taylor

Printed by The Hartley Press, Jacksonville, FL

Copyright 2008 Jacksonville Jaguars Ltd.



TABLE OF CONTENTS

2007 IN REVIEW Game Summaries 1-16	Leaders (Career, Yearly)
NFL Standings	MISCELLANEOUS 100 Yards Rushing and Receiving
ALL-TIME RESULTS Home-Away Records 195 Overtime Games 193 Preseason 188 Prime-Time Games 194 Regular Season 189 Team-by-Team Series History 191 Vs. AFC South 195 Won-Loss Records 193	Games Started by Rookies
Attendance History	Undrafted Rookies on Opening Roster16
BIOGRAPHIES Administration 13 Assistant Coaches 20 Del Rio, Jack 18 Draft Choices 164 Rookie Free Agents 169 Harris, James 15 Scouts 32 Veteran Players 46 Weaver, Delores 8	NFL Schedule (2008 Weekly) .270 Partners .10 Playoff Game Summaries (1996-99, 05) .226 Preseason Television .266 Pride of the Jaguars .267 Pro Bowlers .200 Pronunciation Guide .108 Radio Broadcasters .266 Radio Network .266
Weaver, Wayne	RECORDS Individual Records
Colleges	Team Records
Draft Choices (All-Time) 196 Expansion Draft 196 Free-Agent History 198 Head Coaches (All-Time) 205	The ROAR 269 Rosters (2008) 173 Schedule (2008) 1 Staff Directory 4 Steff Photos 41
Injured Reserve (All-Time)	Staff Photos .41 Statistics (1995-2007) .212 Television Lineup .267 Year-by-Year Defense .260 Year-by-Year Offense .261
Last Time It Happened	Year-by-Year Statistics



STAFF DIRECTORY

EXECUTIVE

WAYNE WEAVER Chairman and Chief Executive Officer

SANDY DODD Manager, Executive Office

TRACEY VAN SLYKE Administrative Assistant to Executive Office Manager

COACHING

JACK DEL RIO Head Coach

DIRK KOETTER Offensive Coordinator

Defensive Coordinator/Assistant Head Coach, Defense GREGG WILLIAMS JOE DeCAMILLIS Special Teams Coordinator

MIKETICE Assistant Head Coach/Tight Ends MARK ASANOVICH Strength and Conditioning Coach

MARK DUFFNER Linebackers Coach LES EBERT Assistant Strength and Conditioning Coach

ANDY HECK Offensive Line Coach DONNIE HENDERSON Defensive Backs Coach

NATE KACZOR Assistant Special Teams Coach Assistant Defensive Backs Coach THOM KAUMEYER

TED MONACHINO Defensive Line Coach TODD MONKEN Wide Receivers Coach Running Backs Coach KENNEDY POLA

ROBERT PRINCE Assistant Wide Receivers Coach

MIKE SHULA Quarterbacks Coach TOM WILLIAMS Defensive Assistant

DEVIN BONIK Director, Football Development

PLAYER PERSONNEL

JAMES HARRIS Vice President, Player Personnel **GENE SMITH** Executive Director, College and Pro Personnel

LORI MASON Executive Assistant to Vice President, Player Personnel

LOUIS CLARK Assistant Director, Pro Personnel LARRY WRIGHT, JR. Assistant Director, Pro Personnel

TERRY McDONOUGH National Scout

TIM MINGEY Executive Scout ART PERKINS **Executive Scout** ANDY DENGLER **Executive Scout** CHRIS DRIGGERS Regional Scout

MARTY MILLER Regional Scout Regional Scout CHRIS PRESCOTT BLESTO Scout JASON DESJARLAIS JAKE PEETZ

Scouting Assistant, College and Pro Personnel DANA DESJARLAIS Administrative Assistant, College and Pro Scouting

FOOTBALL OPERATIONS

PAUL VANCE Sr. Vice President, Football Operations/General Counsel **PAM YONGE** Exec. Assistant to Senior Vice President, Football Operations **FOOTBALL OPERATIONS** SKIP RICHARDSON Executive Director, Football Operations/Facilities

TIM WALSH Director, Football Administration

BAHATI VAN PELT Manager, Player Relations and Youth Football MIKE GILLIAM Football Operations Assistant

MICHAEL RYAN Head Athletic Trainer/Physical Therapist

MIKE PERKINS Video Director

DREW HAMPTON **Equipment Manager** JOE SHEEHAN Assistant Athletic Trainer

Assistant Athletic Trainer ROD SCOTT BRETT GREENE Video Assistant

JEREMY POOL Video Assistant

GEORGE PELLICER Assistant Equipment Manager **CORY FANCHER** Assistant Equipment Manager GREG HANKTON Assistant Equipment Manager DR. CARLOS TANDRON Head Team Physician

DR. DAVID MURRAY Chief Medical Officer

COMMUNICATIONS AND MEDIA

DAN EDWARDS Vice President, Communications and Media ALISA ABBOTT

Executive Assistant to VP, Communications and Media RYAN ROBINSON Manager, Communications HUNTER ROBINSON Coordinator, Communications

NYREE BOWEN Coordinator, Community Relations RENZO SHEPPARD Communications Assistant

VIC KETCHMAN Senior Editor, jaguars.com

PRO PERSONNEL

COLLEGE SCOUTING

FOOTBALL SUPPORT

COMMUNICATIONS

INTERNET

COMMUNITY RELATIONS















BUSINESS DEVELOPMENT

TICKET SALES

TIM CONNOLLY
TERESA MICHAEL
SEVEC. Asst. to Sr. VP, Business Development
STEVE LIVINGSTONE
TIM BISHKO
Senior Vice President, Business Development
Sexec. Asst. to Sr. VP, Business Development & Operations
Director, Ticket Operations

NICOLA DRAKE
JIM SCOTT
Ticket Operations Manager
ERIC BRICKER
JEFF MIRANDA
WILL PARDEE
MICHAEL CHLEBOVEC
AIMEE HANNON
BRYAN KUPFER
GLEN EISLEP
Senior Manager, Fan Services
Ticket Sales Coordinator
Champions Club Coordinator
Fan Services Executive
Fan Services Executive
Senior Manager, Fan Services
Ticket Sales Coordinator
Champions Club Coordinator
Fan Services Executive
Senior Manager, Fan Services

AINCE HAINON

BRYAN KUPFER

GLEN FISHER

MARK SHAINBROWN

ROBERT TILKA

BRIAN FARMER

RUSSELL RENDON

Fan Services Executive

Senior Sales Executive

Senior Sales Executive

Sales Executive

Sales Executive

CREATIVE SERVICES AND

FINANCE

GAME DAY OPERATIONS KERRI SOLOMON Senior Manager, Creative Services & Game Operations

ADAM LANE Senior Producer, Game Operations
CURTIS DVORAK Mascot Coordinator

CHRISTY STECHMAN ZYNDA Manager, Cheerleading Program

KURT WISENBAUGH Events and Entertainment Coordinator

CORPORATE SPONSORSHIP

MACKY WEAVER Executive Director, Corporate Sponsorship

ROLLIN ISBELL Manager, Media Sales

BILL HOUSTON
TIM McCARTHY
RHONDA SHIELDS
MATT WOODS
ANNE COFER
NIKKI JACKSON
ACCOUNT Executive, Corporate Sponsorship
Account Executive, Media Sales
Account Executive, Corporate Sponsorship
Account Coordinator, Corporate Sponsorship
Account Coordinator, Corporate Sponsorship

KIM JACKSON-SELVIG

STADIUM OPERATIONS/FINANCE

BILL PRESCOTT Sr. Vice President, Stadium Operations/Chief Financial Officer KITTY CASH Exec. Asst. to Sr. VP, Stadium Operations/CFO

Administrative Assistant, Corporate Sponsorship

ANGELA GARRY Manager, Accounting

BRIAN D'ERRICO Assistant Controller
BLAKE BURDETT Staff Accountant
LEAH BUSH Payroll Specialist
LESLIE McCULLOUGH Junior Accountant

LESLIE McCULLOUGH
DEBRA SHAFFER
JESSE KNAPP
JUnior Accountant
Accounts Payable Clerk
Office Services

FACILITIES JESSE KNAPP Office Services

JIM ROLLINS Office Services/

JIM ROLLINS Office Services/Telex Coordinator Executive Director, Information Technology

MIKE WEBB Manager, Network Administration & Systems Securing

SHANNON GRAY
GREG READ
JASON DEAN
QUENTIN BULLOCK
STEVE HALL
SEANTAYLOR
Programmer Analyst
Programmer Analyst
Help Desk Coordinator
Help Desk Technician
Senior Web Designer
Web and Graphic Designer

SEAN TAYLOR Web and Graphic Designer
KATIE VAUGHN Administrative Assistant, Information Technology

HUMAN RESOURCES

DIANA GREENSTEIN Manager, Human Resources
BILLIE JO REYNOLDS Human Resources Generalist

LISA SAHI-KIRAL Receptionist

LEGAL

SASHI BROWN Assistant General Counsel

RHONDA CHARLES Executive Assistant, Legal Department

JACKSONVILLE JAGUARS FOUNDATION

DELORES BARR WEAVER Chair and Chief Executive Officer

PETER RACINE Executive Director

ANGELA MEANS Administrative Assistant, Jaguars Foundation

MARJORIE SABIO MARQUINEZ Program Officer

BONITA DOLL Executive Assistant to Delores Barr Weaver





MISSION STATEMENT

Believing that youth represent the community's future, the Jacksonville Jaguars Foundation is committed to serving the greater Jacksonville area through strategic financial, networking and volunteer support benefiting economically and socially disadvantaged youth and families. By building upon our city's strengths, we seek to realize the positive potential of our young people in need. In doing so, we aim to serve as a model to other sports ftranchises.

FOUNDATION'S GRANT AWARDS TOP \$11.6 MILLION

When the Jaguars were named as the 30th franchise in 1993, the Weaver's vision was to give back to the community in a substantial manner. The Foundation was announced on September 14, 1994, and awarded its first grants in March of 1995, well before the team played its first game. Through a fair and objective evaluation process, grants are allocated to serve the needs of economically and socially disadvantaged youth in Northeast Florida. Last year, 37grants totaling \$1,057,850 were awarded to local non-profit agencies, including grants for the Foundation's Straight Talk and Youth Anti-Obesity initiatives. Total grant making since 1995 is more than \$11.6 million. This level of giving is among the top few in professional sports.

PROGRAMS:

STRAIGHT TALKT: Straight Talk is a unique partnership with local media, the National Campaign to Prevent Teen Pregnancy and co-sponsor Blue Cross and Blue Shield of Florida to help prevent teen pregnancy, HIV/AIDS and other sexually transmitted infections. Under the

leadership of Foundation Chair and CEO, and Jaguars owner, Delores Barr Weaver; WJXT 4, WJCT PBS 7, WTLV ABC 12, WCWJ CW 17, WJXX ABC 25, WAWS FOX 30, WTEV CBS 47, Comcast Cable, The Florida Times-Union / Jacksonville.com, Clear Channel Outdoor and PRI Productions collaborate to produce an annual prime time television town hall forum, "Teens &



Sex...the Real Truth." The show offers candid information on teens and sex and the consequences faced by sexually active teenagers.

Broadcast each May (National Teen Pregnancy Prevention Month), the 2008 show was produced by WJCT PBS 7 and hosted by local broadcast personality Jennifer Candelino. Jaguars players Tony Pashos, Maurice "Mo" Williams, Joe Zelenka, Paul Spicer and Kenny Petway were featured along with ROAR Cheerleader, Laurie, radio personality DJ Dr. Doom, and panel of experts including adolescent health expert Dr. John Montgomery and Julie Schlax with the State Attorney's Office; with a special performance by Jacksonville native and Revolution Art national recording artist, "Jade", performing a song she wrote to close out the show. The show and other information can be accessed year-round at www.straighttalk.jacksonville.com created in partnership with The Florida Times-Union/jacksonville.com.

Additionally, the Foundation, as part of its grant making, has partnered with the Weaver Family Foundation to award more than \$1.9 million in Straight Talk grants to local programs specifically dealing with this issue.

HONOR ROWS®: This unique program, now in its 14th year, uses seats at Jaguars home games as incentives for youth ages 9 to 17 to set and achieve ambitious but realistic goals.

Youth can earn their seat to a game if they achieve specific goals in the areas of academic improvement, personal behavior, volunteer community service, and nutrition and physical fitness activities. In addition, all Honor Rows youth pledge to remain free from illegal drugs, alcohol and tobacco. Nearly 4,300 seats will be awarded in 2008 to 38 nonprofit agencies. A volunteer committee reviews all Honor Rows proposals. At HONOR ROWS



the game, participants receive a meal, Honor Rows t-shirt and hat, and special recognition by the Weavers and fans. The United Way of Northeast Florida mobilizes game-day volunteers who ensure the overall safety and enjoyment of the participants.

In addition to the Honor Rows, the Jaguars Foundation awards seats to other charitable organizations, including HabiJax for volunteer recognition; US Navy/Sailors Aweigh for youth whose parents are on deployment; inner-city youth football associations; Ronald McDonald House guest families and others that meet Foundation guidelines for support. Each season, the Foundation allocates approximately 11,800 seats for charitable purposes with an in-kind value exceeding \$430,000.

THE OFFICIAL PLAYBOOKS® READING PROGRAM: Through a partnership with Pepsi and local public libraries, this award winning innovative program inspires young people to read.



The 2008-09 Official Playbooks booklet features Jaguars owners, Head Coach, players and cheerleaders with books to "exercise your body and mind," focusing on books that promote healthy living. Youth can pick-up a copy of Playbooks during the football season at any area public library. Playbooks can also be accessed year-round at www.jaguars.com.

Also, many of the Foundation grants include reading components. Additionally, since 2003, through a partnership with the nonprofit FIRST BOOK, major book publishers and local co-sponsors, the Jaguars Foundation has distributed more than 450,000 new children's books into the homes of low-income families as part of Mayor Peyton's goal to distribute one million books to Jacksonville's children.

CHILDHOOD OBESITY PREVENTION: In partnership with Wolfson Children's Hospital, the NFL, the American Heart Association (AHA), and the Duval County Public Schools, the Jaguars Foundation is in year two of a three year pilot program to fund programs that address the risks of poor nutrition and lack of physical fitness which can lead to childhood obesity. Utilizing a fitness curriculum created by the NFL and the AHA entitled "What Moves U," and working with select local nonprofits and 6th grade students, programs offer both educational and hands-on activities designed to prevent and reduce the occurrence of childhood obesity.



ties designed to prevent and reduce the occurrence of childhood obesity. Part of the Foundation's grant making includes more than \$500,000 in youth anti-obesity grants that will be awarded over the three year pilot program.



ANTI-TOBACCO INITIATIVE: The team and the Foundation have taken a nationally recognized leadership position in the local and professional sports community against tobacco use. The signature "Jaguars Don't Smoke" logo, showing a vibrant Jaguar squashing a pack of cigarettes under its paw, appears on the scoreboard and signage throughout the stadium; Jaguars' publications and autograph cards; and on television.

The stadium has never engaged in tobacco advertising or product sales. The Jaguars set an exceptional precedent as the first team in the NFL to have tobacco advertising removed from their gameday program, since followed by the entire league.

AWARDS AND RECOGNITION: The Jaguars Foundation was the proud recipient of the 2006 Steve Patterson Sports Philanthropy Award from The Robert Wood Johnson Foundation and the Sports Philanthropy Project for outstanding leadership in philanthropy in professional sports, both for our work in Jacksonville and our leadership in guiding other professional teams in the development of grant making and other programs in their local markets. The Foundation's Straight Talk program received the 2005 Wilmer Shields Rich Bronze Award for Excellence in Communications by the Council on Foundations. In 2003, the Jaguars Foundation was named Jacksonville's Outstanding Foundation by the Association of Fundraising Professionals-Florida First Coast Chapter; and also received the Governor's Community Investment Award in recognition of its juvenile justice crime and youth violence prevention programs for youth. Other awards include: Florida Department of Education's Commissioner's Business Recognition Award (2001); Bridge Builder Award (1997); WTLV-12 Top of the Class Award (1996) for Playbooks; Governor's Community Investment Award (1996) for Honor Rows, and Grantmakers in Health Award (1996 and 1995). The Jaguars Foundation's innovative programs have been recognized in national media, including the January/February 2005 issue of FOUNDATION News and Commentary, as well as in articles in the New York Times, Forbes, Grantsmanship Center Magazine, St. Anthony Messenger, and on ESPN and the "Osgood File" radio program.

SPONSORS: The Jaguars Foundation's programs are supported in part by partnerships with Blue Cross Blue Shield of Florida, Baptist Health/Wolfson Children's Hospital, Pepsi and the Weaver Family Foundation.

Jacksonville Jaguars Foundation
One Stadium Place
Jacksonville, FL 32202
633-KIDS • 633-LOVE (fax)
www.jaguars.com/foundation

QUALITY EDUCATION FOR ALL
THE KEY TO JACKSONVILLE'S FUTURE

2









DELORES BARR WEAVER CHAIR/CEO, JAGUARS FOUNDATION

Delores Barr Weaver, a native of Columbus, Georgia and coowner/partner of the Jaguars, is a woman possessed by the opportunity to make a difference in her adopted hometown of Jacksonville. Delores has a sincere interest in many areas of need and through the Weaver Family Foundation, she and husband, Wayne, have supported the work of many local agencies. The Weavers have been married 53 years and have two children, Brad and Leigh, an eighteen-year-old granddaughter, Morgan and a five-year-old grandson, Nash. Leigh and her friend, Beau Gage, are the artists of TOUCHDOWN, the 16' long and 6' high bronze jaguar that stands outside the Crown Royal Touchdown Club located on the west side of Jacksonville Municipal Stadium.



Delores is committed to helping families and young people in the Jacksonville community lead self-sufficient, meaningful lives. Under her leadership, all seven local television stations and their affiliates along with Comcast Cable, Cox Radio, Clear Channel Radio and Outdoor, as well as the local newspaper and their website Jacksonville.com, have joined in partnership to address the problem of teen pregnancy, AIDS, and increased male responsibility. Teen pregnancy is a major personal concern for Delores and is being addressed by the Foundation and local media in the effort to develop a quality prevention program for teens and to heighten awareness of adults in Jacksonville. The annual Straight Talk program is broadcast each May during National Teen Pregnancy Prevention Month. In addition, the Jaguars Foundation, in partnership with the Weaver Family Foundation, has also awarded in excess of \$1.9 million dollars in grants to local programs specifically addressing the issue of teen pregnancy and sexually transmitted disease.

When asked about being a member of the public speaking circuit, Delores laughs and says, "It is interesting to note that until November 30, 1993, no one seemed to care what I was interested in, what good work I might be doing or what I had to say." Then she gives the credit to the Jaguars who "open the doors and I must walk through as many as I can." As to accomplishments, Delores is most proud of the Jaguars Foundation and the impact it has made on behalf of economically and socially disadvantaged children in the greater Jacksonville area. For Delores, the Foundation was a dream come true in September, 1994. In March 1995, six months before the Jaguars played their first game, grants to eight local agencies in the amount of \$140,000 were made and through June, 2008, the Foundation has allocated more than \$11.6 million in grants. When talking about the Foundation, she is quick to credit her Jaguars partners for their generous financial support and staff for their commitment to supporting programs that will have a long-term impact.

In addition to her concerns for Jacksonville's children, Delores has set a personal goal to help level the playing field of life for women and minorities. She is dedicated to eliminating racism, sexism and classism from the hearts, minds and vocabulary of our society.

Locally Delores served on the Governing Board of WJCT Public Broadcasting from 1996 to 2004 and is now an Honorary Board Member while serving on the WJCT Foundation Board. She is also Trustee Emeritus of the United Way of Northeast Florida and supports the Cathedral Arts Project, Inc., Dreams Come True, Ronald McDonald House and The Bridge of Northeast Florida as a member of their Advisory Boards.

As a very concerned citizen in regard to public education, she and husband, Wayne, have committed \$1.2 million to bring Teach for America to Jacksonville beginning in the 2008/09 school year. In addition and after a ten year tenure as a Board of Trustees member of the Community Foundation, she now serves as a member of its Quality Education for All Forum. Delores is a staunch supporter of the four local domestic violence shelters: Betty Griffin House, Hubbard House, Micah's Place and Quigley House, as well as Planned Parenthood, and is a member of the Women's Giving Alliance. She served as chair of the Delores Barr Weaver Golf Tournament benefiting HabiJax, Jacksonville's affiliate of Habitat for Humanity from 1996-2006. Since its inception in 1996, the tournament sponsored 65 houses, representing a cash contribution in excess of \$2.2 million.

Delores is the Founder of FRIENDS of HabiJax. Through the Florida Sales Tax Refund Program to build low-income housing, a total of 25 organizations are designated Charter Members of FRIENDS and together they have sponsored 148 houses with an additional 5 houses by other FRIENDS entities for a total of 153 houses. The golf tournament and FRIENDS sponsored a total of 218 houses, representing a cash contribution to HabiJax in excess of \$7.9 million. Delores says, "We can build houses for children, but then we must pray they will have a family to make it a home." Under Delores' guidance, the Weaver Family Foundation has contributed over \$18.6 million to Jacksonville agencies and organizations, of which \$1.5M has been contributed to United Way of Northeast Florida and an additional \$500,000 is committed over the next two years. The Weavers also contributed \$1 million to United Way of America for designated programs directed toward Hurricane Katrina Relief.

Nationally, Delores is a member of the Governing Boards of NFL Charities, New York, Taste of

the NFL/Hunger Related Events, Minnesota, the Dana-Farber Cancer Institute and the Dana-Farber Marathon Challenge, Boston. Delores and Wayne created the Claudia Adams Barr Program in Basic Cancer Research at the Dana-Farber in memory and honor of her mother who lost her battle with cancer in 1957. Delores refers to cancer as her only known enemy and believes the answer to cures, and the eventual elimination of that dreaded disease, will be found at the workbench of research. The Weavers were instrumental in creating the Marathon Challenge, which provides an opportunity for participants in the Boston Marathon to raise funds for the work of the Barr Program. Since its inception in 1990, the Challenge has raised over \$38 million.

And yes, Delores was a football fan long before the Jaguars; she has not missed a game in the thirteen year franchise history, and readily admits she is both nervous and excited on game day. She knows the best is yet to come on both the field of life and the football field.

PETER RACINE EXEC. DIRECTOR, JAGUARS FOUNDATION

Prior to joining the Foundation in September of 2000, Peter Racine developed and administered programs for abused, neglected, homeless and runaway children, including eight years as Executive Director of the Northeast Florida Exchange Club Center for the Prevention of Child Abuse. From 1987 to 1992, as Executive Director for Covenant House in Honduras, Central America, he established programs for Honduran street children. Prior to that, he helped begin Covenant House programs for homeless and runaway youth in Houston and Toronto after working at their New York City site. Racine has partnered with various national and international initiatives, including: Community Partnerships for Protecting Children with the Edna McConnell



Clark Foundation; Early Childhood Violence Prevention Project with the U. S. Centers for Disease Control and Prevention; Outreach to Urban Street Children with the European Economic Community and the Sports Philanthropy Project with The Robert Wood Johnson Foundation.

Racine received his B.A. at Rutgers University in New Jersey, and his M.T.S. at Catholic Theological Union in Chicago. He, his spouse Kelly and daughter Miriam reside in Jacksonville.

MARJORIE SABIO MARQUINEZ PROGRAM OFFICER

Marjorie Sabio Marquinez has been with the Jaguars Foundation since its inception in 1994. She served as Coordinator of Grants and Special Programs prior to being named a Program Officer. Her responsibilities include management of Straight Talk, the Foundation's teen pregnancy prevention initiative which includes grant making and an annual televised forum; Playbooks, the reading program which includes contests and an annual publication; and, Grant making and evaluation



Marquinez graduated from Boston College, with a degree in English and a concentration in Communication in 1990. She, her husband Rodnie and son Trevor live in Jacksonville.

FOUNDATION BOARD — Delores Barr Weaver (Chair/CEO), Lawrence J. DuBow (Treasurer), Elizabeth P. Petway, J. Wayne Weaver and Peter M. Racine (ex officio).

COMMUNITY ADVISORY BOARD — The Honorable Brian Davis, Circuit Court Judge, Nassau County; Elizabeth Means, R.N., Vice President, Community Relations and Education (retired), Shands Jacksonville; Pamela Y. Paul, Community Volunteer; Melanie Patz, Vice President of Community Impact, United Way of Northeast Florida; and Nina Waters, President, The Community Foundation.

HONOR ROWS VOLUNTEER COMMITTEE — Keri Corey, Richard Feacher, Noah Henderson, J. Greg Hurst, William Keator, Janet Owens, Sashi Brown, Kenneth Reddick, and Matthew Schellenberg.


STRAIGHT TALK ADVISORY COMMITTEE — John Montgomery, M.D., Blue Cross Blue Shield of Florida; Isaac Delke, M.D., Shands; and Linda Dinerman, M.D.


FOUNDATION STAFF - Peter M. Racine (Executive Director), Angela Means (Administrative Assistant), Marjorie Sabio Marquinez (Program Officer), and Bonita Doll (Executive Assistant to Delores Barr Weaver).

JAGUARS PARTNERS





















Wayne Weaver CHAIRMAN AND CHIEF EXECUTIVE OFFICER

With two playoff berths in the last three seasons, the Jaguars are becoming a regular once again in postseason play. Under Wayne Weaver's leadership, the team has established itself among the NFL's best, ranking sixth among the league's 32 teams over the last 12 seasons with a 109-83 (.568) regular season record. In the last four years the Jaguars also rank sixth in the league with a 40-24 mark, trailing only New England, Indianapolis, San Diego, Pittsburgh and Seattle during that time.

Advancing to the playoffs four times in the first five seasons, and adding two division titles and two appearances in the AFC Championship game, the Jaguars quickly became the most successful expansion franchise in league history after joining the league in 1995.

The 2007 season marked resurgence for the Jaguars as the team posted an 11-5 regular season record and advanced to the second round of the playoffs. Claiming the team's first postseason win in seven years, the Jaguars' 31-29 Wild Card victory over the Steelers marked the first time in league history that a visiting team won in Pittsburgh twice in one season. The promising campaign ended, however, the following week in a 31-20 Divisional Playoff loss to the 16-0 Patriots.

"Our resolve grows greater every year to compete for and win a championship," Weaver says. "I believe in what we are doing, and our recent success indicates that we are getting closer to achieving our goal, which is to win our division and win a championship. At the same time we strive to properly represent Jacksonville on the playing field and in our community."

In 2006 the Jaguars posted a third consecutive non-losing season, finishing at 8-8 with seven losses by seven points or less. In 2005 the Jaguars were 12-4 in the regular season, the second-best mark in franchise history, and qualified for the postseason after a five-year playoff drought.

On November 30, 1993, Weaver and his partners surprised the football world by winning an NFL expansion franchise for the city of Jacksonville. In 1994 Weaver presided over the building of one of the

NFL's showpiece stadiums, and in the 1995 inaugural season the expansion team took the field.



In 1996 Weaver saw his young team win seven consecutive late-season games, including two playoff victories in Buffalo and Denver, and advance to within one win of the Super Bowl. That year's playoff victory over the Broncos is regarded as one of pro football's greatest upsets.

The 1997 Jaguars won 11 games, more than any third-year NFL team had ever

"Our resolve grows greater every year to compete for and win a championship," Weaver says. "I believe in what we are doing, and our recent success indicates that we are getting closer to achieving our goal, which is to win our division and win a championship. At the same time we strive to properly represent Jacksonville on the playing field and in our community."

- Wayne Weaver

won, and in 1998 the Jaguars claimed their first AFC Central division title as the franchise hosted its first-ever home playoff game. In 1999 the Jaguars finished with the NFL's best record, a 14-2 regular season mark, as the team hosted the AFC Championship game in Jacksonville.

In hosting Super Bowl XXXIX in Jacksonville on February 6, 2005, Weaver put an exclamation point on the first decade of NFL football in Jacksonville. The smallest city to host the league's crown jewel, Jacksonville saw its leaders and citizens rally together to create a successful and memorable Super Bowl experience.

A highly successful entrepreneur throughout his business career, Weaver brought with him to Jacksonville great energy, enthusiasm and keen business acumen. He wanted a model football franchise and a team that would contend





for the playoffs in a short time. Weaver serves as the Jaguars' chairman and chief executive officer, overseeing the day-to-day operations of the team while allowing his staff the autonomy to do its jobs. That's the Weaver way, and it has long proven to be a winning way.

But if football is his passion, Weaver also takes pride and joy in his other businesses. He is chairman and the Weaver family is majority owner of Shoe Carnival, Inc., one of the nation's fastestgrowing shoe retailers that is based in Evansville, Ind. He also serves as chairman and CEO of Liz Claiborne Shoes, a wholesale distributor to upscale department stores across the country that is headquartered in Jacksonville. Previously Weaver was co-owner, president and CEO of Nine West Group, Inc., the leading designer and marketer of women's footwear.

Throughout his business career, Weaver has maintained a commitment to philanthropic endeavors. Since the

awarding of the Jaguars franchise, Wayne and Delores Weaver have focused their charitable efforts through the Weaver Family Foundation and the Jaguars Foundation.

Weaver is a member of four NFL committees: Finance, Investment, Business Ventures, and Compensation. He is past chairman of the Fashion Footwear Association of New York, and also serves on the boards of Stein Mart, the Jacksonville Zoo and the Alliance for World Class Education.

Weaver was born on January 14, 1935 in Columbus, Ga. A high-school graduate, he rose through the ranks of Brown Group, Inc., a major St. Louis-based shoe company. After serving as senior vice president, he departed in 1978 to become president and CEO of Nine West.

Wayne and Delores live in Jacksonville. They have been married for 53 years and have a daughter Leigh, a son Bradley, and two grandchildren, Morgan and Nash.

Paul Vance SENIOR VICE PRESIDENT, FOOTBALL OPERATIONS/GENERAL COUNSEL

Paul Vance has served as senior vice president of football operations since November, 2001 after serving as general counsel to the team since the inception of the Jaguars. He is one of 15 current staff members who joined the franchise in 1994. Vance is responsible for the Jaguars' salary cap strategy and player contract negotiations. He also oversees the team training, medical, video and equipment departments as well as team travel and logistics.

In 2002 he was credited with developing, with former Coach Tom Coughlin, the plan to solve the Jaguars salary cap problems for the 2002 season. The plan involved the drastic but necessary decision to offer Pro Bowl tackle Tony Boselli, Gary Walker and Seth Payne to the Houston Texans in the Expansion Draft, as well as the implementation of fiscal restraint in player contracts and acquisition for the 2002 and 2003 seasons.

Since taking over in 2001, Vance has been responsible for the negotiation of extensions to retain many current veterans who form the core of the team, such as Rashean Mathis, Fred Taylor, John Henderson, Vince Manuwai, Daryl Smith, Brad Meester, Maurice Williams, Rob Meier, Paul Spicer, Greg Jones and David Garrard, and contracts with free agents who joined the Jaquars, including Brian Williams, Reggie Hayward, Peterson, Tony Pashos, Jerry Porter and Drayton Florence. Notable rookies signed during this period include John Henderson, Reggie Williams, Matt Jones, Marcedes Lewis, Maurice Jones-Drew, Reggie Nelson and Justin Durant.

After the coaching change was announced at the end of the 2002 season, Vance assisted owner Wayne Weaver in the identification and interview of prospective candidates. The process led to the signing of head coach Jack Del Rio and vice president of player personnel James Harris. Del Rio, Harris and Vance have established a close working rela-

tionship that emphasizes consideration and balance of all coaching, player

personnel and salary cap aspects in the player acquisition and roster building process.

Prior to joining the Jaguars, Vance had been in private practice for 21 years in Connecticut. While there, he represented Wayne Weaver during the expansion process. Since coming to Jacksonville, he has been of counsel with the Jacksonville office of Foley & Lardner, which serves as the primary law firm of the Jaguars. He graduated from the University of Rochester in 1969 with a degree in economics. While at Rochester, he played varsity baseball and captained the school's basketball team. He received his J.D. in 1973 from Columbia, where he was a Harlan Fiske Stone Scholar.

Among his community activities, he is a member of the Advisory Board of the Florida Coastal School of Law, he has been a member of the board and the executive committee of the Alliance for World-Class Education, a coalition of business and charitable interests formed to support efforts to improve public school education in Jacksonville. He has also been a member of the Business Advisory Council of the University of North Florida's Coggin School of Business. He also previously served on the board and executive committee of Jacksonville's Museum of Science and History and of the MaliVai Washington Kids Foundation. He has also served as a member of the steering committee of Downtown Visions, Inc., which successfully organized a business improvement district in downtown Jacksonville.

A native of Buffalo, N.Y., Paul and his wife, Jane, live in Jacksonville. They have four children: daughters, Kerry and Jamie, and sons, Jordan and Derek.



Bill Prescott SENIOR VICE PRESIDENT, STADIUM OPERATIONS/CHIEF FINANCIAL OFFICER

Bill Prescott is the senior vice president, stadium operations/chief financial officer for the Jaguars. He is responsible for managing the Jaguars areas of Jacksonville Municipal Stadium as well as stadium concession operations on a year-round basis. Prescott serves as the liaison for the Jaguars and the City of Jacksonville on lease matters and SMG facility and game day operations issues.

Prescott oversaw the design and construction of the recent \$63 million renovation of Jacksonville Municipal Stadium. All of the renovations were completed in time for Super Bowl XXXIX, which was played on February 6, 2005.

As CFO, he oversees the financial operations and information technology of the team. Prescott interacts with the NFL on financial and business matters. He also serves on an NFL committee to review the best practices of financial and business operations.

Prescott is also responsible for the financial operations of other Wayne

Weaver-related entities, such as the DAR Group, the Jacksonville Jaguars

Foundation and the Weaver Family Foundation. He has been involved with the Jaguars since their inception and has also handled the Weavers' finances since 1980.

A native of the Bronx, N.Y., Prescott is a graduate of Pace University with a degree in accounting and a master's degree in taxation. Prescott is a member of the board of directors of Visit Jacksonville, a professor at the University of Phoenix, and former chairman for the Mohawk District of the Boy Scouts of North Florida, an urban scouting program serving the at-risk youth of Jacksonville. Prescott was born May 7, 1956. He has two sons, Christopher and Michael and a step-daughter Nikki. He and his wife, Kim, live in Ponte Vedra Beach.



Tim Connolly SENIOR VICE PRESIDENT, BUSINESS DEVELOPMENT

Tim Connolly joined the Jaguars in March of 2003 as the team's Vice President of Development. He was responsible for the Jaguars' Super Bowl XXXIX project, an initiative to help fund the capital improvements to Alltel Stadium for the 2005 Super Bowl. In October of 2004, Connolly was named senior vice president, business development and now directs the ticket sales/marketing, ticket operations/customer service, and the creative services and game day operations teams in addition to developing and sustaining new branding and business opportunities.

Connolly previously spent two years with the Minnesota Vikings and seven years with the Kansas City Chiefs. He served as executive vice president and general manager of the Vikings in 1998 and '99. The Vikings posted a 25-7 regular season mark (the most Vikings wins ever in back-to-back seasons), earned two playoff appearances and participated in the NFC championship game (1998 season). While a member of the Kansas City

Chiefs' front office from 1989 through 1995, the Chiefs won 72 regular sea-

72 regular sears on games and 3 playoff games. The Chiefs posted an 8-7-1 record in 1989; only their second winning season in 15 years, and then earned six consecutive playoff appearances between 1990-1995, including the AFC Championship Game in 1994. During this six year stretch, the Chiefs recorded more wins and playoff appearances than in any other six-year period in Chiefs history.

Connolly is recognized in NFL circles for building strong front office teams and delivering record-level stadium revenues. In 1999, the Vikings sold the most season tickets in the franchise's 39-year history-16,000 more than the previous season. In Kansas City, Connolly served as the Chiefs' executive vice president and chief operating officer. He played a key role in the franchise's turnaround effort. When Connolly arrived in Kansas City in 1989,



the Chiefs had 25,000 season ticket owners and an average attendance of 47,500 per game. By 1991 Arrowhead Stadium reached sold-out status, beginning a consecutive sell-out streak that has reached 100-plus games. By 1994 the Chiefs led all NFL teams in attendance, and would continue to do so through the end of the decade, averaging almost 77,000 per game.

Connolly began his business career in 1971 with the IBM Corporation and was recognized frequently as a top sales performer and manager. In January of 1986 he was named president and CEO of Bell Atlantic's Cellular Phone Company. In 1987 Bell Atlantic (now Verizon) became the first major cellular company in the world to achieve profitability.

Connolly is a 1971 graduate of George Washington University, is very active in the community and has served on several boards including the Ronald McDonald House (Jacksonville, FL and Washington, D.C.) and the Governors Small Business Advisory Board (New Jersey).

A native of San Diego, CA, Connolly resides in Jacksonville with his wife.

James Harris VICE PRESIDENT, PLAYER PERSONNEL

James Harris, vice president of player personnel for the Jaguars since early 2003, is affectionately known as "Shack" to almost everyone familiar with him. Harris is responsible for all player acquisitions, including the annual college draft, free agency, undrafted player signings and the scouting and signing of players from other professional leagues.

Harris and his personnel staff, working closely with Jack Del Rio and the coaching staff, have made significant contributions to the Jaguars roster through the acquisition of several key players. This includes notable first-round draft picks, Reggie Williams, Marcedes Lewis and Reggie Welson; second round picks Rashean Mathis, Greg Jones, Daryl Smith and Maurice Jones-Drew, as well as several key late-round selections and veteran free agents; including Josh Scobee, third round pick Vince Manuwai and Tony Pashos.

A veteran with over 30 years experience in the NFL, Harris was one of a handful of blacks drafted at quarterback. In 1969, he was selected in the eighth round by Buffalo, where he played quarterback His 12 seasons in the from 1969-71. league included time with the Los Angeles Rams (1973-76) and San Diego Chargers (1977-81). During his stint with the Bills, Harris was the first black in league history to open a regular season as a starting quarterback. In 1976, Harris led the NFC with an 89.8 passer rating, highlighted by a 436-yard passing day against the Miami Dolphins that season. He was named MVP of the 1975 Pro Bowl after throwing for two TDs in a 14-13 victory over the AFC. Following his active playing days, Harris embarked on a personnel career that spans over two decades. His NFL career began in 1987,



where he served as a scout for the Tampa Bay Buccaneers for five years. He then went on to serve as assistant general manager of the New York Jets (1993-96), before being named director of pro personnel for the Baltimore Ravens in 1997 where he spent six years and earned a Super Bowl ring with the Ravens' victory in Super Bowl XXXV in 2000.

Harris is the recipient of numerous awards from various sports entities and charitable organizations, including recognition by Sports Illustrated naming him as one of the top 50 most influential minorities in sports (May 2003; June 2004) and an award from Black Enterprise as one of the 50 most powerful blacks in sports. He was awarded the Fritz Pollard Alliance's Paul "Tank" Younger award in March, 2006 for his efforts to level the playing field and improve life for minorities. Also, later that year, he founded the Shack Harris Doug Williams Foundation, a nonprofit, tax-exempt organization dedicated to creating opportunities for economically disadvantaged youth. To date, the Shack Harris Doug Williams Foundation has raised over \$400,000 in support of underprivileged youth. In February 2007, he was featured along with other members of the Field Generals in ESPN's "Third and a Mile: The Trials and Triumphs of the Black Quarterback" by William Rhoden and in 2008, he was honored with the Onyx Awards Achievement in Sports by Onyx Magazine

Harris' early years in sports were equal-

ly impressive. He was recruited and played for one of college football's greatest coaches, the legendary Eddie Robinson of Grambling State. In each of Harris' four seasons with the Tigers (1965-68), the team won or shared the SWAC title. He was named MVP of the 1967 Orange Blossom Classic and was named Pittsburgh Courier Player of the Year in 1968. As a legendary athlete at Carroll High School in his hometown of Monroe, La., Harris received two-time All-State honors as guarterback of the Tigers. He also led Carroll to two undefeated seasons and a State Championship.

Harris earned a bachelor's degree in education and was subsequently nominated as a distinguished alumnus for his contributions to American society during his NFL career. He is an inductee of the SWAC Hall of Fame, the Grambling Athletic Hall of Fame and the Louisiana Sports Hall of Fame. He is a member of the Fritz Pollard Alliance and a founding member of the Field Generals: The African American Quarterbacks Club, a non-profit group founded by and composed of NFL greats dedicated to teaching and preserving the history of the African American quarterback.

Harris was born in Monroe, La. on July 20, 1947. He has two sons, James and Aaron and two daughters, Felicia and Ashley. Harris and his wife, Vickie, reside in Jacksonville.

Dan Edwards VICE PRESIDENT, COMMUNICATIONS AND MEDIA

Dan Edwards, the Jaguars' vice president of communications and media, marks his 25th NFL season and his 15th year with the Jaguars in 2008. He is responsible for overseeing all aspects of the Jaguars' communications division, which includes media relations, community relations, publications, broadcasting, and the team's web site, wwwjaguars.com.

Edwards joined the Jaguars on May 4, 1994 following nine years with the Pittsburgh Steelers. In 2003 the organization's community relations department and Internet content were added to his responsibilities when he was promoted to vice president. He is one of 15 current staff members who have been with the franchise since 1994.

Previously the public relations director for the Steelers (1987-93), Edwards began his career in 1984 as a public relations intern in the NFL office in New York. He spent the 1984 football season working in publicity for the Miami Dolphins before joining the Steelers in 1985. He has also worked for the NFL on its Super Bowl PR staff at 20 of the past 23 Super Bowls in

addition to the 1990 Pro Bowl.

Prior to entering the NFL, Edwards worked

in professional baseball as an administrative assistant with the Eugene (Ore.) Emeralds, a single-A affiliate of the Cincinnati Reds. He played football and baseball for Montgomery College (Md.) before transferring to the University of Oregon.

Edwards received his undergraduate degree in business administration/management from the Lundquist College of Business at the University of Oregon in 1981, and a master's degree in sports administration/facility management from Ohio University in 1984. Edwards has recently served as an adjunct professor in sport communication at the University of North Florida.

Born January 15, 1959 in Denver, Edwards and his wife Tricia have four children: sons Christian and Preston and daughters Danielle and Victoria.



UNDRAFTED ROOKIES ON OPENING DAY ROSTERS

The Jaguars had eight undrafted rookies make the opening day rosters from 1995-2002, but under head coach Jack Del Rio, the Jaguars had 10 undrafted rookies make the team.

YEAR	PLAYER
2003	PK Seth Marler, WR Cortez Hankton, DT Matt Leonard
2004	TE Brian Jones, CB David Richardson
2005	G Dan Connolly, RB/KR Derrick Wimbush
2006	OT Richard Collier, DE Tony McDaniel, RB Montell Owens
2007	None



- Largest Fleet in the State
- Group Charter Service
- Convention & Employee
- Shuttle Service

CELEBRATING OUR 33RD YEAR OF EXCELLENCE

www.americancoachlines.com

QUALITY EDUCATION FOR ALL THE KEY TO JACKSONVILLE'S FUTURE

- Airport Transfers
- Extensively Trained Drivers & Staff
- Cellphone & GPS Equipped
- Audio & Video/DVD Equipment

"Exclusive Motor Coach Provider of the Jacksonville Jaguars"



904 355-9999

800 488-6876

American Coach Lines of Jacksonville, FL 3501 W. Beaver Street, Jacksonville, FL

Jack Del Rio **HEAD COACH** NFL: 23RD SEASON JAGUARS: 6TH SEASON

The Jaquars' 40-24 regular season mark over the last four years ranks as the sixthhighest winning percentage in the National Football League. Through five seasons under Jack Del Rio, the Jacksonville defense ranks fourth in yards allowed (300.1 per game) and points allowed (18.2), while the offense is sixth in rushing yards (135.2) and second in fewest turnovers (114). In 2008 Del Rio's squad is coming off a resurgent campaign in which the team posted an 11-5 regular season record to earn its second playoff berth in three years, in addition to the franchise's first playoff win since the 1999 season.

Earning a league-wide reputation for playing smart and tough, the Jaguars in 2007 became the first team in NFL history to win in Pittsburgh twice in one season, and the club also finished the campaign with an all-time franchise low in penalties. Along the way the offense averaged 357.4 yards per game to rank seventh in the league while scoring a franchise-record 411 points including at least 24 points in 10 consecutive games. The offense turned in a team-record seven games with 400 or more yards while the defense held opponents to 17 points or less in 10 games.

"Each year as we continue to build this roster these players develop a greater concept of team," Del Rio says of his 2008 unit. "As the players continue to give great effort and great energy and great preparation, we get closer to our goal of becoming champions."

Del Rio was named the second head coach in Jaguars history on January 17, 2003. Now in his 23rd year in the NFL and his 12th in coaching, Del Rio has played for, coached with, and learned from some of the best coaches in all of football. He was recruited to play at Southern California by John Robinson, and in the NFL he played under Bum Phillips, Jim Mora, Frank Gansz, Jimmy Johnson and Dennis Green.

Among other notable coaches he teamed with during his 11-year playing career are Dom Capers, Dave Campo, Dave Wannstedt, Tony Dungy, Monte Kiffin, Tom Moore, Norv Turner, Butch Davis and Mike Tice. As an assistant coach for six seasons, Del Rio worked on the staffs of Hall of Famer Mike Ditka, Super Bowl winner Brian Billick, and Super Bowl participant John Fox. Among those he was on coaching staffs with are Marvin Lewis, Mike Nolan and Mike Smith.

Del Rio, 45, had the second-longest playing career among the league's nine current head coaches who played in the NFL. The others - which include all three AFC South rivals - are Jim Zorn (12), Herman Edwards (10), Gary Kubiak (9),

Ken Whisenhunt (9), Dick Jauron (8), Jeff Fisher (5), Tony Dungy (3) and Sean Payton

In 2006 Del Rio was appointed to serve as a member of the NFL Coaches Sub-committee to the powerful NFL Competition Committee. He has participated in many hours of committee meetings and discussions to help advance the game.

Del Rio led the 2006 Jaguars to their third consecutive non-losing season at 8-8, despite losing 15 players to injured reserve when nine key players missed a total of 100 games due to injury. The Jaguars were 5-3 against playoff teams and had seven losses by seven points or less. Among the highlights were a team-record 2,541 rushing yards (158.8 per game) and just 30 sacks allowed on offense. The defense registered the highest ranking in team history at second overall, made a teamrecord 20 interceptions, and posted two shutouts.

In 2005 the Jaguars won eight of their last nine regular season games, including four straight on the road, en route to a 12-4 record and a Wild Card playoff berth. Among the team's highlights was the league's sixthranked defense which was also sixth in points allowed, 19 defensive interceptions, and a first-place ranking in opponent starting field position. On offense the team increased scoring by 100 points over the previous year and had a team-record and NFL-low six interceptions thrown. The unit ranked fifth in the league in time of possession and second in turnovers.

Del Rio posted the team's first winning record in five seasons along with a secondplace finish in the division, the team's highest since 1999, in leading the Jaguars to a 9-7 mark in 2004. Among the notables that year were first-ever road wins at The Coliseum, The RCA Dome and Lambeau Field. The defense led the league in red zone efficiency, ranked seventh in scoring defense, and was 11th in yards allowed. The special teams, which ranked last in the NFL the year before, made significant improvement in jumping 16 spots to rank 16th.

In taking over the Jaguars in 2003, Del Rio was the architect of a defense that improved to sixth overall in the NFL and second against the run. He inherited a team that had not been in the top 10 in total defense since 1999, ranking 20th in 2002. The defense allowed only one 100-yard rusher in 2003, while the offense allowed just 28 sacks, the fewest in

JACK DEL RIO

les, 58 tackles for loss, five fumble recoveries and one interception.

Drafted out of high school by the Toronto

team history, and Fred Taylor rushed for a team-record 1,572 yards. The Jaguars' 5-11 record included six losses by seven points or less.

The improvement on defense was no coincidence since Del Rio was only one year removed from taking the Carolina Panthers defense from last in the league to second overall as defensive coordinator of the Panthers in 2002. Coming off a 1-15 season, the Panthers defense allowed 290.4 yards per game, led the NFL in fewest rushing yards per attempt, and ranked second in fewest yards per play, third down efficiency, and sacks. The Panthers allowed the fifth-fewest points in the league, did not allow a 300-yard passer, and didn't yield a 100-yard rusher until the season finale.

From 1999 to 2001, Del Rio served as linebackers coach for the Baltimore Ravens, helping the team win Super Bowl XXXV over the New York Giants. For those three years, in which the Ravens finished second in total defense three times, Del Rio coached the Ravens' talented linebacker corps which featured Peter Boulware, Jamie Sharper and Ray Lewis, the NFL's Defensive Player of the Year in 2000 and the MVP of Super Bowl XXXV. During the Ravens' 2000 season the defense set the NFL 16-game record by allowing only 165 points and recording four shutouts, one shy of the post-1970 record. The group also led the NFL with 49 forced turnovers. In the playoffs the unit allowed just one touchdown in four games.

Del Rio began his coaching career in New Orleans under Ditka, spending two seasons as assistant strength coach in 1997 and linebackers coach in 1998.

Del Rio was drafted in the third round (68th overall) by the Saints in 1985, when he was named to the NFL's All-Rookie team and earned the Saints' Rookie of the Year award. Following two seasons in New Orleans (1985-86), Del Rio played for the Kansas City Chiefs (1987-88), Dallas Cowboys (1989-91) and Minnesota Vikings (1992-95). He led the Vikings in tackles three straight years and played in the Pro Bowl following the 1994 season. Del Rio finished his career with 1,078 tackles, 12 quarterback sacks, 13 interceptions and more than 100 consecutive starts between 1989 and 1994. He went to the playoffs once with the Cowboys and three times with the Vikings.

Del Rio was a four-year starter from 1981-84 at Southern California, where he earned consensus All-America honors as a senior and was runner-up for the Lombardi Award. The Trojans were 30-15-1 during his four seasons, three times ranked among the top 15 teams in the country. He played in the 1982 Fiesta Bowl and was co-MVP of the 1985 Rose Bowl. He led the Trojans in tackles for a loss three years in a row and played in the East-West Shrine Game and the Japan Bowl. Del Rio finished his college career with 340 tack-

Drafted out of high school by the Toronto Blue Jays in 1981, Del Rio batted .340 while playing catcher on Southern California's baseball team in 1983 and '84. He was a teammate of current Arizona Diamondbacks pitcher Randy Johnson and former major league slugger Mark McGwire.

A graduate of Hayward (Calif.) High School, the alma mater of Bill Walsh, Del Rio starred in football, baseball and basketball. He holds a political science degree from the University of Kansas, which he earned while playing for the Chiefs. Born April 4, 1963 in Castro Valley, Calif., he and his wife, Linda, have three daughters, Lauren, Hope and Aubrey, and a son, Luke.

JACK DEL RIO FOUNDATION: The Jack Del

Rio Foundation was established this year to help improve the lives of children in Northeast Florida. The Foundation believes that every child deserves a safe, loving, happy, healthy environment in which



to flourish, and that ultimately our most valuable possessions are the things we give to others. Coach Del Rio recognizes the importance that so many people have had in his life and persistently strives to give something back, and he is driven to be a part of something greater than self. More information is available at www.jackdelriofoundation.com.

PHILANTHROPY: The Del Rio Family has been extremely active in Jacksonville since arriving in 2003. Together they have been instrumental in raising and distributing money for numerous organizations. The family supports the American Cancer Society and is a member of The Laureate Society of Jacksonville.

The Del Rios raised funds for the Seamark Ranch through sales of the 2003 JagNet Cookbook and through the 2004 Jack Del Rio Charity Golf Classic. A list of organizations and events the family has supported includes the American Cancer Society Relay for Life, Freedom Alliance Fund, Wolfson Children's Hospital, St. Jude Children's Hospital, St. Vincent's Hospital, Leukemia Lymphoma Society, Families First, The Salvation Army, Cystic Fibrosis, The Ronald McDonald House, Devereaux Day School, St. Catherine Laboure Manor, and Hubbard House. Del Rio participated in the 2006 Murray Brothers Caddyshack Charity Golf Tournament in St. Augustine to benefit St. Vincent's Foundation Mobile Health Outreach Ministry and Brave Kids.

In 2007 Del Rio was named to the University of North Florida Brooks College of Health Dean's Council. In addition, Del Rio supports numerous charities in his hometown of Hayward, Calif., and New Orleans, La., where

he spent time as a player and coach for the Saints. He serves as honorary chairman for the Football High Alumni Tournament, an effort headed by a group of former Hayward High School players for the purpose of supporting the academic and athletic development of the young men. In 2007 the group raised nearly \$60,000 and was able to pay for a new weight room, uniforms, and team travel to road games. This year's goals include supporting the academic development of memirk Koetter

bers of the football team through establishment of a study hall and tutoring program.

BACKGROUND: College: Linebacker, Southern California 1981-84. Pro Career: Linebacker, New Orleans Saints 1985-86, Kansas City Chiefs 1987-88, Dallas Cowboys 1989-91, Minnesota Vikings, 1992-95. Pro coach: New Orleans Saints 1997-98, Baltimore Ravens 1999-2001, Carolina Panthers 2002, Jacksonville Jaguars (head coach) 2003-08.

OFFENSIVE COORDINATOR NFL: 2ND SEASON JAGUARS: 2ND SEASON

Dirk Koetter is in his second season as the Jaquars offensive coordinator. Koetter was named to the post on January 10, 2007. Koetter, known for his expertise of the passing offense, has 26 years of coaching experience.

Prior to joining the Jaguars, Koetter spent nine seasons as a head coach at the collegiate level. He previously served as head coach at Arizona State from 2001-06 and at Boise State from 1998-2000.

In his first season with the Jaguars, Koetter directed a record-breaking season by the offense. The Jaguars set the franchise single-season record for points (411, 25.7 avg.), touchdowns (50), touchdown passes (28) and yards per play (5.6). The Jaguars ranked seventh in the NFL in offense (357.4), tied for the second-highest ranking in franchise history. The Jaguars totaled 400-plus yards in a team-record seven games and scored 24 or more points in 10 consecutive games for the first time in team history. Quarterback David Garrard thrived in his first season as the starter as he ranked third in the NFL with a 102.2 passer rating and threw a NFL-low three interceptions. Wide receiver Reggie Williams set the franchise single-season record with 10 touchdown receptions.

Koetter led Arizona State to four bowl games in his six seasons and finished with a 40-34 record. While also serving as offensive coordinator, Koetter helped the Sun Devils average nearly 30 points per game over six seasons and the team was ranked in the top 20 in the nation in passing offense in five of his six seasons.

Koetter molded Arizona State's all-time leading passer in Andrew Walter, its top career receiver in Derek Hagan and the top tight end in Sun Devils history in Zach Miller during his tenure. Walter, who played his final three seasons under Koetter, left as the Pac-10's career leader for touchdown passes with 85, surpassing John Elway who threw for 77 touchdowns while at Stanford from 1979-82. Hagan, who was a third-round pick

Miami the Dolphins in 2006. finished with a school-record 14 career 100-yard

receiving games. Miller finished the 2006 season as the school's all-time leader in receptions and receiving yards for a tight end and was one of three finalists for the John Mackey Award.

In 2005, ASU finished second in the nation in total offense, averaging 519.1 yards per game and third in the nation with 373.4 passing yards per game. In 2004, Koetter led ASU to a 9-3 record and finished the season ranked 19th in the Associated Press Poll. After finishing 4-7 in his first season at ASU, Koetter directed the program to an 8-6 mark in 2002 and a berth in the Holiday Bowl.

Prior to taking over ASU, Koetter spent three seasons as head coach at Boise State where he compiled a 26-10 mark and two consecutive bowl victories. He was a twotime Big West Coach of the Year honoree and two-time conference champion. He served two years as the offensive coordinator at the University of Oregon (1996-97).

A native of Pocatello, Idaho, Koetter played four seasons at Idaho State where he was part of the program that won a Division I-AA national championship. Following his graduation, he became head coach at Highland High at age 23 where he compiled a career record of 19-4 and won the 1984 state championship.

He spent the 1985 season as offensive coordinator at San Francisco State and from 1986-88 as offensive coordinator and quarterbacks coach at the University of Texas El-Paso. Prior to taking over at Boise State, Koetter served as offensive coordinator/quarterbacks coach at Missouri from 1989-93 and offensive coordinator at Boston College (1994-95) and Oregon (1996-

Koetter, 49, and his wife, Kim, have two daughters, Kaylee and Kendra, and two



sons, Derek and Davis.

COACHING BACKGROUND: San Francisco State 1985, UTEP 1986-88, Missouri 1989-93, Boston College 1994-95, Oregon 1996-97, Boise State (head coach) 1998-2000, Arizona State (head coach) 2001-06, Jacksonville Jaguars 2007-08

Gregg Williams DEFENSIVE COORDINATOR/ ASSISTANT HEAD COACH, DEFENSE NFL: 18TH SEASON JAGUARS: 1ST SEASON

Gregg Williams was named defensive coordinator/assistant head coach, defense for the Jaguars on January 31, 2008. Williams is a veteran of 18 years in the NFL including three as a head coach.

In five of the last eight years, Williams' defenses have ranked in the top 10 in the league - including three top three's in the past five years - with three different teams.

Williams spent four seasons (2004-07) as assistant head coach/defensive coordinator with the Washington Redskins. From 2004-07, the Redskins ranked sixth in the NFL in defense (306.6), second in the NFC, and seventh in rushing defense (103.8). The Redskins allowed only 19.4 points per game during that span, the ninth-fewest in the NFL.

In 2005, the Redskins defense propelled the club to its first postseason appearance since 1999. The defense allowed only 11.7 points per game in the last six games. The defense finished ranked ninth in the NFL and sixth in the NFC. In his first season with the Redskins, Williams' unit ranked third in the NFL and first in the NFC. They also finished third against the rush and seventh against the pass in the NFL.

Before joining the Redskins, Williams spent three seasons as head coach of the Buffalo Bills. During his tenure in Buffalo, his defenses improved each of the three seasons. In 2003, the defense finished second in the NFL, improving from 15th in 2002 and 21st in 2001. Overall, the Bills' 2003 defensive and special teams units finished among the NFL's top-five teams in nine categories.

Williams spent 11 seasons with the Tennessee organization (1990-2000), including four seasons as the defensive coordinator from 1997-2000. He was hired in 1990 as a defensive quality control coach and was promoted to special teams coach in 1993. Before taking over as defensive coordinator, Williams spent three seasons (1994-96) as linebackers coach.

In 2000, the Titans' defensive unit led the NFL in total defense for the first time since joining the NFL and the 191 points allowed were the third-fewest in the NFL since the league adopted a 16-game schedule in 1978. The team also established the franchise's

single-season records for sacks (55), fewest passing yards allowed

(2,424) and fewest touchdowns allowed (17). The Titans ranked first in the NFL from 1999-2000 with 109 sacks.

Prior to joining the NFL coaching ranks, Williams served as a graduate assistant at the University of Houston from 1988-89 under former Oilers and Redskins head coach Jack Pardee. From 1984-87, Williams was the head coach at Belton (MO) High School after beginning his coaching career as an assistant coach at Excelsior Springs (MO) High School.

At each stop along the way, Williams has

been heavily involved in the community. Williams created the Gregg Williams Foundation, Inc. in 2004 to benefit the children in his hometown of Excelsior Springs, Mo.



The foundation's host website is www.greggwilliamsfoundation.org. For the past four years, he has hosted the Gregg Williams Tiger Golf Classic as well as a coaching clinic and seven-on-seven tournament with a lineman challenge with funds raised going towards the installment of new scoreboards for the high school gym, college scholarship programs, recreation parks, a practice field irrigation system and a newly formed Robotics Team within the school's science department.

Williams played quarterback and also played baseball at Northeast Missouri State where he earned a bachelor of science degree. He later earned his master's degree in education from Central Missouri State. Williams and his wife, Leigh Ann, have a daughter, Amy, and two sons, Blake and Chase.

COACHING BACKGROUND: Excelsior Springs High School (MO) 1980-83, Belton High School (MO) 1984-87, Houston 1988-89, Houston Oilers/Tennessee Titans 1990-2000, Buffalo Bills (head coach) 2001-03, Washington Redskins 2004-07, Jacksonville Jaguars 2008

COAC







Joe DeCamillis SPECIAL TEAMS COORDINATOR NEL: 20TH SEASON JAGUARS: 2ND SEASON

Joe DeCamillis is in his second season as the Jaguars' special teams coordinator. DeCamillis, who is known as one of NFL's top special teams coaches, has 20 years of NFL coaching experience and he has spent the past 15 seasons as a NFL special teams coach.

The Jaguars ranked third in the NFL in 2007 in opponents average starting position after a kickoff (25.8) and fourth in fewest opponent kickoff returns of 20-plus yards (31). The Jaguars tied for first in the NFL by allowing only one punt return of 20-plus yards. Rookie Chad Nkang set a single-season franchise record with 30 special teams tackles while rookie Adam Podlesh assumed the role as the Jaguars punter to start the season.

A player on DeCamillis' special teams has returned either a punt or a kickoff for a touchdown in 13 of the last 14 seasons. Maurice Jones-Drew had a 100-yard kickoff return for a score at New Orleans in 2007.

DeCamillis, 42, previously directed the special teams for the Atlanta Falcons from 1997-2006 with the last three seasons as special teams coordinator. In DeCamillis' tenure, the Falcons punt coverage team allowed an NFL-low 6.1 yards per punt return and only one return for a touchdown. In addition, the Falcons had the third-most touchbacks (126), the second-most kickoff returns for touchdowns (8) and second-most total return touchdowns (13) during that span.

In 2006, the Falcons led the NFL as opponents had an average starting position of the 23.6-yard line. They ranked fourth in the NFL with 47 kickoff returns of 20-plus yards and second in allowing only 26 kickoff returns of 20-plus yards.

In 2005, the Falcons were one of four teams to be ranked in the NFL's top 10 in both kickoff coverage (1st) and punt coverage (8th). PKTodd Peterson made 18 consecutive field goals and had the second-highest percentage in



NFL for kickoff and punt return units in 2003. Jay Feely set the franchise record for most field goals (32) and most points (138) in a season in 2002 while punter Chris Mohr led the NFL in net punting average (38.7) in the same season. DeCamillis' punt return unit in 1999 had only 26 punts returned against them for 119 yards, which was the lowest in the NFL and 10th-lowest in the league since 1978. His 1998 unit surrendered only 112 punt return yards, the seventh-lowest in the NFL in a single season since 1978.

DeCamillis spent four seasons (1993-96) as special teams coach with the New York Giants under Dan Reeves. In 1996 with the Giants, his special teams led the NFL with 32 punts downed inside the 20-yard line and the punt return unit ranked sixth in the NFL (11.4 avg.) with two touchdowns scored.

DeCamillis started his coaching career in Denver as defensive quality control and assistant special teams coach from 1988-92.

DeCamillis was an all-state quarterback and wrestler at Arvada (Co.) High School and went on to become an All-America wrestler at Wyoming. DeCamillis and his wife, Dana, have two daughters, Caitlin and Ashley.

COACHING BACKGROUND: Denver Broncos 1988-92, New York Giants 1993-96, Atlanta Falcons 1997-2006, Jacksonville Jaguars 2007-08

Mike Tice ASSISTANT HEAD COACH/TIGHT ENDS NFL: 27TH SEASON JAGUARS: 3RD SEASON

Mike Tice is in his third season with the Jaguars as assistant head coach, his second season overseeing the tight ends. Tice joined the Jaguars on February 1, 2006 after spending 14 seasons with the Minnesota Vikings as a player and coach.

Tice, 49, has 27 years of experience in the NFL with 14 as a player and 13 in the coaching ranks. He has participated in 22 postseason games, 13 as a coach and nine as a player. He previously served as head coach of the Vikings from 2002-05. The Vikings posted

a winning record in three of four seasons under Tice including a playoff berth in 2004.



In Tice's two seasons with the Jaguars assisting the offense, the club has finished with the two highest offensive rankings since 2000. The Jaguars have rushed for the two highest totals in team history as they finished with 2,391 yards (149.4) in 2007 and

a franchise-record 2.541 (158.8) in 2006.

In 2007, the Jaguars finished the regular season ranked seventh in the NFL in offense (357.4), tied for the second-highest ranking in franchise history. The Jaguars set franchise single-season records for points (411, 25.7 avg.), yards per play (5.6 avg.) and touchdowns (50).

Tight end Marcedes Lewis emerged as a playmaker in 2007 as he finished with a career-high 37 receptions for 391 yards. In Tice's first season with the Jaguars, the club ranked 10th in offense, the highest ranking since 2000, and set the franchise record for rushing yards.

The Vikings finished in the top 10 in the NFL for total offense in six of the nine seasons Tice was on the staff. The Vikings set a NFL record for most consecutive games with 300-plus yards of offense (2002-04) with 36.

Tice had been associated with the Vikings since 1992 when he played three seasons (1992-93, 1995) as a tight end. He served as tight ends coach for Minnesota in 1996 and offensive line coach from 1997-2001 before being promoted to head coach.

Tice led the Vikings to the playoffs in 2004 and their first road playoff victory in franchise history with a win at Green Bay. Tice joined Jerry Burns as the only coaches in club history to win their playoff debuts. The Vikings set a team record in 2004 for net yards (6,339) and passing yards (4,754). Daunte Culpepper set numerous club passing records and produced one of the finest seasons in NFL history by a quarterback.

The Vikings finished with a winning record in 2003 for the first time since 2000. The Vikings led the NFL in offense for the first time in their history and sent four play-

ers to the Pro Bowl. In Tice's first season as head coach in 2002, the Vikings led the NFL in rushing for the first time in team history with 2,507 yards.

As an offensive line coach, Tice tutored five different players (Matt Birk, Jeff Christy, Randall McDaniel, Todd Steussie, Korey Stringer) to 10 Pro Bowl appearances. In 1998, the offensive line paved the way for a NFL-record 556 points and then-record 41 touchdown passes. Three offensive linemen from the Vikings started in the Pro Bowl in 1998, the first offensive line trio in club history ever selected to the Pro Bowl.

Tice had 107 receptions for 894 yards and 11 touchdowns in his 14-year career. In addition to playing for the Vikings, he spent 10 seasons with Seattle (1981-88, 1990-91) and one season with Washington (1989). Tice, who started 109 of 177 NFL games, played under legendary head coach Chuck Knox in his final eight seasons in Seattle. He originally retired following the 1993 season, but was signed by the Vikings in December of 1995 to help a tight end position decimated by injuries.

Tice was the recipient of the Byron "Whizzer" White Humanitarian Award in 1987. Tice played collegiately at Maryland where he started two seasons at quarterback. He was born February 2, 1959 in Bayshore, N.Y., and attended Central Islip High School in Long Island where he played for current Central Florida head coach George O'Leary. He and his wife Diane have two children, Adrienne and Nathan.

COACHING BACKGROUND: Minnesota Vikings 1996-2005, Jacksonville Jaguars 2006-08

Mark Asanovich STRENGTH & CONDITIONING COACH NFL: 14TH SEASON JAGUARS: 6TH SEASON

Mark Asanovich is in his sixth season as the strength and conditioning coach for the Jaguars and his 14th season as an NFL coach.

Asanovich, 49, oversees the Jaguars strength and conditioning program. The program emphasizes individual supervision of player workouts. It is his belief that players who are coached in the weight room will develop better results. The cornerstone of the program is to "maximize physical potential and minimize physical injury."

With the support of Jaguars owner Wayne Weaver, Asanovich oversaw a \$300,000 renovation of the Jaguars weight room before the 2003 offseason conditioning program. In 2008, several pieces of equipment were updated.

"Wayne Weaver has given us the

resources to win and Jack Del Rio and his staff have given us their support,"

Asanovich said.

"The players have responded and given great effort."

Asanovich has been a speaker for seven consecutive years at the Strong-S seminar in Tokyo that is organized by the renowned Japanese trainer Tatsuya Okawa. Several Jaguars players accompany Asanovich on the trip each year where they speak at selected universities and other venues.

In 2002, Asanovich was the assistant strength and conditioning coach of the Baltimore Ravens. He was the head strength and conditioning coach of the Tampa Bay



Buccaneers from 1996 through 2001, working under former coach Tony Dungy.

Asanovich spent the 1995 season as assistant strength and conditioning coach for the Minnesota Vikings. From 1987 to '95, he was the strength and conditioning coach at Anoka High School (Minneapolis, Minn.). In 1984, he began his coaching career as a graduate assistant coach at Ohio State, staying there two years. In 1986 he coached at The Citadel.

Asanovich has published several articles in his field of study and served as a member of the Minnesota Governor's Council on Health & Physical Fitness. He earned a bach-

elor's degree in education from St. Cloud State and a master's degree in exercise science from Ohio State.

Asanovich was born May 20, 1959 in Duluth, Minn. He played guard and line-backer at Duluth East High School and attended St. Cloud State. He and his wife, Allisen, have three children, Haley, Gracie and Wyatt.

COACHING BACKGROUND: Ohio State 1984-85, The Citadel 1986, Anoka High School (Minn.) 1987-95, Minnesota Vikings 1995, Tampa Bay Buccaneers 1996-2001, Baltimore Ravens 2002, Jacksonville Jaguars 2003-08

Mark Duffner LINEBACKERS COACH NFL: 12TH SEASON JAGUARS: 3RD SEASON

Mark Duffner is in his third season as the linebackers coach for the Jaguars. Duffner was named to the post on January 31, 2006 after spending the previous three seasons in the same capacity for the Green Bay Packers.

Duffner has more than 32 years of coaching experience, including 11 seasons as a college head coach.

In both previous seasons with the Jaguars, Duffner tutored a rookie who was in the starting lineup because of injuries. Justin Durant was inserted into the starting lineup in 2007 with an injury to Mike Peterson and started eight games. Durant led the Jaguars in the postseason with 31 tackles, including 17 against Pittsburgh in the AFC Wild Card Game. Daryl Smith ranked second on the club with 117 tackles.

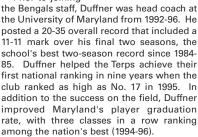
Clint Ingram stepped into a starting role as a rookie in 2006 and ranked second on the team and fourth among all rookies with 117 tackles. Smith ranked third in the NFL in 2006 with a career-high 170 tackles along with three sacks.

At Green Bay, Duffner played a major role in the development of 2003 first-round draft pick Nick Barnett. Green Bay's defense finished the 2005 season as the seventh ranked defense in the NFL (ranked No. 1 against the pass) and Barnett set the team record with 194 tackles (128 solo) and became the first Packer to lead the team in tackles for three consecutive seasons. In 2004, the Packers defense ranked first in the NFL in red zone defense, allowing only five conversions in 21 third down attempts (23.8 percent).

Duffner entered the NFL coaching ranks with the Cincinnati Bengals where he spent six seasons as linebackers coach (1997-2000) and defensive coordinator (2001-02). In 2001, the Bengals defense allowed the fewest points since 1989 and fewest yards per game since 1983. In addition, the

defense set a franchise singleseason record for sacks with 48 in 2001.

Prior to joining



Duffner also served as head coach at The College of Holy Cross where he compiled a 60-5-1 mark that included two 11-0 records (1987 and 1991) during his six seasons. He was named national coach of the year five times while at Holy Cross and 'New England Coach of the Year' five times. The 1987 Holy Cross team was ranked No. 1 in the nation in Division I-AA by the Associated Press. Duffner initially served as defensive coordinator at the school from 1981-1985. He was inducted into the College of the Holy Cross Athletic Hall of Fame in May of 2008.

Duffner's coaching career began as a graduate assistant under Woody Hayes at Ohio State (1975-76) before serving as defensive coordinator at the University of Cincinnati (1977-80).

Duffner played collegiately at William & Mary and was later inducted into the school's Hall of Fame in 1990. He and his wife, Kathy, have three children: daughters Christina and Carolyn and son, John.

COACHING BACKGROUND: Ohio State 1975-76, Cincinnati 1977-80, Holy Cross



(1981-91, head coach 1986-91), Maryland (head coach) 1992-96, Cincinnati Bengals 1997-2002. Green Bay Packers 2003-05. Jacksonville Jaguars 2006-08

Les Ebert ASSISTANT STRENGTH & CONDITIONING COACH

NFL: 8TH SEASON

JAGUARS: 5TH SEASON

Les Ebert is in his fifth season as Jacksonville's assistant strength and conditioning coach. Ebert is responsible for assisting strength and conditioning coach Mark Asanovich in all areas of the club's strength and conditioning program, which emphasizes individual supervision of player workouts.

Ebert, 35, spent the 2003 season as a parttime assistant strength and conditioning coach in Jacksonville. Prior to joining the Jaguars, Ebert spent three seasons, from 1999 to 2001, as the assistant strength and conditioning coach with the Tampa Bay Buccaneers.

In his three seasons in Tampa Bay, Ebert helped establish arguably one of the fittest squads in the NFL. During his three-year span, the Buccaneers sent 21 players to the Pro Bowl including Warren Sapp, Derrick Brooks, John Lynch and Mike Alstott, who made three consecutive trips each. Each year the team got stronger as the year progressed. In the final nine games of the regular season from 1999 to 2001 the teams' record was 8-1, 7-2. and 6-3. Those finishes led to three consecutive playoff appearances.

Born October 1, 1972 in Brainerd, Minn., Ebert was strength and conditioning coach at Blaine (Minn.) High School in 1998. In 1997, Ebert served as the Buccaneers' season long strength and conditioning intern.

Ebert earned a bachelor's degree in physical education from the University of Minnesota-Duluth and a master's degree in physical education from Emporia State University (Kan.). Ebert is a certified member of the National Strength and Conditioning Association.

Ebert played center and defensive end at Centennial (Minn.) High School. He and his wife, Rebecca reside in Orange Park with their son, Matthew.

COACHING BACKGROUND: Tampa Bav Buccaneers 1999-2001, Jacksonville Jaguars 2004-08

ndv Heck OFFENSIVE LINE COACH **NFL: 17TH SEASON JAGUARS: 5TH SEASON**

Former NFL player and collegiate coach Andy Heck is in his third season as offensive line coach and fifth season with the Jaguars.

Heck was promoted to offensive line coach for the Jaguars on February 1, 2006. Heck joined the Jaquars coaching staff on February 9, 2004 as the offensive assistant/assistant offensive line coach and spent the 2005 season as assistant offensive line coach.


In Heck's two seasons as offensive line coach, the line paved the way to the two highest single-season rushing totals in franchise history and two of three lowest sack totals. The Jaguars led the NFL from 2006-07 with an average of 154.1 rushing yards per game.

The Jaguars set the single-season frachise-record for rushing yards (2,541) in 2006 and allowed only 30 sacks, the secondfewest in team history. The Jaquars rushed for a franchise-record 375 vards against Indianapolis on December 10. In 2007, the line led the way for 2,391 rushing yards (149.4), the most in the AFC and second-highest total in the NFL. **Jaguars** The allowed only 31

sacks, the third-fewest in franchise history.

Heck served three seasons on the University of Virginia coaching staff, the first two seasons as a graduate assistant and the final year as tight ends coach. Heck tutored All-America tight end Heath Miller, who set numerous Atlantic Coast Conference records for a tight end in receiving and scoring. An outstanding blocker, Miller was a first round pick of the Pittsburgh Steelers in 2005.

Prior to joining the Virginia staff, Heck played in the NFL for 12 seasons (1989-2000)as a standout offensive lineman. He finished his playing career with the Washington Redskins, where he played for two seasons. As the starting left tackle in 1999, he blocked for an offense that ranked



second in the NFL. From 1994 to 1998, he was a five-year starter for the Chicago Bears. In 1995, he gave up no sacks as part of an offensive line that yielded the fewest sacks in the NFL.

Heck was drafted in the first round (15th overall) by the Seattle Seahawks, where he was a unanimous All-Rookie selection in 1989. A five-year starter with the Seahawks, he played five seasons including three without missing a snap.

Heck's fifth grade teacher, Marylou Winkler of Annandale, Va., was named NFL Teacher of the Year in January of 1994, after being nominated by Heck. She received \$5,000 from the NFL and the school

received a \$10,000 scholarship in both of their names.

A 1989 graduate of Notre Dame, Heck received a bachelor's degree in American studies. A first-team All-American, he cocaptained the 1988 national championship team that finished 12-0. Heck was a tight end for the first three seasons at Notre Dame before moving to tackle in spring drills in his senior season.

Heck was born January 1, 1967 in Fargo, North Dakota. He and his wife, Jennifer, have four children: Jonathan, Charlie, Molly and Evelyn, and live in Ponte Vedra Beach.

COACHING BACKGROUND: Virginia 2001-03, Jacksonville Jaguars 2004-08

Donnie Henderson **DEFENSIVE BACKS COACH NFL: 10TH SEASON JAGUARS: 1ST SEASON**

Donnie Henderson is in his first season as Jaguars' defensive backs coach. Henderson, a 25-year coaching veteran, was named to the post on January 25, 2008.

Henderson spent the 2007 season as a consultant to Cincinnati Bengals head coach Marvin Lewis. Henderson previously served as defensive coordinator for the Detroit Lions in 2006. The Lions ranked 10th in the NFL with 30 takeaways.

Henderson spent two seasons as the defensive coordinator for the New York Jets from 2004-05. In his first season with the Jets, the defense improved from 21st to seventh in NFL total defense, 23rd to fourth in points allowed and 28th to fifth in rushing defense. The team's 261 points allowed in 2004 was just 10 points more than the league-leading Pittsburgh Steelers, and it ranked third-best in team history. LB Jonanthan Vilma was named the 2004 Associated Press Defensive Rookie of the Year

In 2005, the Jets finished second in the NFL in total passing yards allowed (172.2) avg.) and ranked fifth with 21 interceptions. The Jets ranked fifth in the AFC, 12th in the NFL, as they allowed 308.8 yards per game.

Henderson, a Baltimore, Md. native, entered the NFL coaching ranks with the Baltimore Ravens where he spent five seasons (1999-2003). He was hired as the assistant defensive backs coach in 1999 and was promoted to defensive backs coach in 2000. From 2000-03, the Ravens ranked second in the NFL with 88 interceptions. He tutored a secondary that included three Pro Bowlers in S Rod Woodson, CB Chris McAlister and S

In 2000, Baltimore set NFL defensive standards as they went on to claim the Super Bowl title. The team established a NFL 16game record for fewest allowed (165) and

points

fewest rushing yards allowed (970). The team set a franchise record with 23 interceptions and led the NFL with 49 takeaways. The secondary was responsible for 12 interceptions, six forced fumbles and six fumble recoveries.

Prior to joining the NFL coaching ranks, Henderson served as defensive backs and assistant head coach at the University of Houston in 1998. Henderson spent six seasons (1992-97) at Arizona State, coaching safeties from 1992-94 and defensive backs from 1995-97. He spent two years (1990-91) on the University of California coaching staff and was defensive backs coach and recruiting coordinator at the University of Idaho in 1989.

Henderson began his coaching career at his alma mater, Utah State, in 1983 as a graduate assistant. He took over the Aggies' linebackers in 1986 and was an assistant coach at Utah State from 1983-88.

Henderson played two seasons at Santa Monica Junior College before transferring to Utah State, where he earned first-team allconference honors as a senior cornerback. He was selected by the Detroit Lions in the 1980 NFL Draft. He attended Locke High School in Los Angeles, Calif.

COACHING BACKGROUND: Utah State 1983-88, Idaho 1989, California 1990-91, Arizona State 1992-97, Houston 1998, Baltimore Ravens 1999-2003, New York Jets 2004-05. Detroit Lions 2006. Jacksonville Jaguars 2008

Nate Kaczor **ASSISTANT SPECIAL TEAMS COACH NFL: 1ST SEASON JAGUARS: 1ST SEASON**

Nate Kaczor joined the Jaguars in 2008 as assistant special teams coach after spending the past 17 seasons as an assistant on the collegiate level.

Kaczor previously spent two seasons at Louisiana-Monroe where he served as tight ends coach (2006) and co-offensive coordinator (2007). The club ranked second in the Sun Belt conference in rushing offense in 2007 and averaged 23.5 points per game. The 23.5 points per game were the most in school history since 1993. In 2006, Zeek Zacharie earned first-team all-conference honors at tight end and was twice named national tight end of the week.

Kaczor served as co-offensive coordinator/tight ends coach at Idaho from 2004-05. In 2005, the Vandals passing game ranked 28th in the nation as they averaged 257.3 yards per game. Wide receiver Bobby Bernal-Wood ranked second in the nation in receptions per game and earned all-conference honors while quarterback Michael Harrington recorded the second-highest single-season completion percentage in school

Prior to his stint at Idaho, Kaczor spent four seasons at Nebraska-Kearney as offen-

coordinasive tor/quarterbacks coach from 2000-The school broke or tied 31 offensive records

under Kaczor as they averaged 35 points and 442 yards per game during his tenure.

Kaczor began his coaching career at his alma mater, Utah State, in 1991. He spent nine seasons as an assistant at Utah State. During his tenure, the Aggies won three conference championships and participated in two bowl games.

Kaczor started at center for the Aggies as a senior and was team captain and earned all-conference honors in 1989. He earned his bachelor's degree in physical education from Utah State and later earned his master's degree in 2000.

A native of Scott City, Kan., Kaczor and his wife, Angie, have two children, daughter Kaylee, and son Micah.

COACHING BACKGROUND: Utah State 1991-99, Nebraska-Kearney 2000-03, Idaho Louisiana-Monroe Jacksonville Jaguars 2008



Thom Kaumeyer, whose experience includes stints as a college defensive coordinator, junior college head coach and NFL player and assistant coach, joined the Jaguars in 2007 as assistant defensive backs coach.

Kaumeyer, a 16-year coaching veteran, spent the past six seasons as an assistant coach on the collegiate level. He previously served as defensive coordinator at Tulane in 2007. He was named defensive backs coach at Kentucky in January of 2008 before joining the Jaguars. In his one season at Tulane, the defense improved its national rankings in scoring defense, total defense and rushing defense compared to the 2006 season.

Prior to his stint at Tulane, Kaumeyer spent five seasons at San Diego State where he served as defensive coordinator (2002-05) and defensive backs coach (2006). During his tenure at San Diego State, Kaumeyer developed the defense into one of the best in the Mountain West Conference. In 2003, the Aztecs had the biggest defensive improvement in the country as they climbed from 95th in total defense in 2002 to eighth in 2003, from 91st in pass defense to fourth and from 92nd in scoring defense to 13th.

The Aztecs finished second in the conference in

red zone defense from 2004-05. Five San Diego State players were drafted from 2004-06 including linebacker Kirk Morrison, a two-time MWC Defensive Player of the Year honoree.

Kaumeyer spent two seasons on the Atlanta Falcons staff as defensive quality control coach from 2001-02. He assisted in all facets of the defensive game plan and also served as assistant secondary coach.

Kaumever had two stints at Palomar College where he began his coaching career as an assistant coach in 1991 before being promoted to head coach in 1994. He returned in 1998 and spent three seasons as defensive coordinator and special teams coach. From 1995-96, he served as head coach and overfootball operations for Onward Kashiyama, LTD in Tokyo, Japan. The club advanced to the Tokyo Super Bowl in 1996.

A native of San Diego, Kaumeyer played



safety at Palomar College before transferring to Oregon where he played under former NFL head coach Rich Brooks for two seasons. At Oregon, he earned all-Pac 10 honors as a senior as he led the team with 101 tackles. He was selected in the sixth round of the 1989 NFL Draft by the Los Angeles Rams and spent time as a player with the Rams, Seattle and New York Giants over five seasons.

Kaumeyer, 40, earned a bachelor's degree

in American studies from Regents University and later obtained a master's degree in education at Azusa Pacific. He is married to the former Kayoko Yoshioka.

COACHING BACKGROUND: Palomar College 1991-94 (head coach 1994), Onward Kashiyama Ltd. (head coach, Tokyo, Japan) 1995-96, Palomar College 1998-2000, Atlanta Falcons 2001-02, San Diego State 2002-06, Tulane 2007, Kentucky 2008, Jacksonville Jaguars 2008

Ted Monachino **DEFENSIVE LINE COACH**

NFL: 3RD SEASON **JAGUARS: 3RD SEASON**

Ted Monachino was promoted to defensive line coach for the Jaguars on February 1, 2008. Monachino joined the Jaguars coaching staff as assistant defensive line coach on February 15, 2006.

Monachino, 41, has played a major role in the development of the Jaguars pass rushers the last two seasons. Paul Spicer tied his career-high with a team-high 7.5 sacks in 2007. In addition, the Jaguars defensive line led by Pro Bowler John Henderson helped the club rank seventh in NFL rushing defense in 2007 as they allowed 100.3 yards per game. The Jaguars allowed fewer than 100 rushing yards in nine of 16 games including a franchise-low 10 yards by Kansas City.

Prior to joining the Jaguars, Monachino spent five seasons as defensive line coach for Arizona State University from 2000-05. Monachino served on the staff at Arizona State under Jaguars offensive coordinator Dirk Koetter from 2001-05.

Terrell Suggs, a first-round draft choice of the Baltimore Ravens in 2003, played under Monachino and set the NCAA single-season record for sacks (24) and tackles for loss (31.5) in 2002. Suggs earned numerous national awards in 2002 including the Bronco Nagurski Award for the best defensive player in the nation, and the Rotary Lombardi Award for top interior lineman in the nation. In 2001, Suggs finished second in the Pac-10 in sacks with 10 and third in tackles for loss. In 2003, true freshman Caldwell was

named to The Sporting News Pac-10 All-Freshman team.

Monachino started his coaching career in the high school ranks in Missouri at Hannibal High School (1990, 1994-95) and Pacific High School (1991-93) before moving to the collegiate ranks. He served as an assistant coach at Texas Christian (1996-98), James Madison (1998-99), Southwest Missouri State (1999-2000) and Boise State (2000). In 2000, the defensive line helped Boise State lead the Big West in total defense, rushing defense and sacks.

A native of Council Bluffs, Monachino was a three-vear letterwinner in football at the University of Missouri where he graduated in 1990. Born October 15, 1966 in Council Bluffs, Monachino and his wife, Amy, have three children, daughter Mikalee and sons Sam and Michael.

COACHING BACKGROUND: Hannibal High 1990, 1994-1995, Pacific High 1991-93, Texas Christian 1996-98, James Madison 1998-99, Southwest Missouri State 1999-2000, Boise State 2000, Arizona State 2000-05, Jacksonville Jaguars 2006-08



Todd Monken WIDE RECEIVERS COACH NFL: 2ND SEASON JAGUARS: 2ND SEASON

Todd Monken is in his second season as the Jaquars wide receivers coach. Monken. an 18-year coaching veteran, previously served as wide receivers coach/passing game coordinator at LSU from 2005-2006.

In his first season with the Jaguars, Monken played a major role in the development of the club's wide receivers as they finished with the most receptions and receiving yards since 2005. Jaguars 2004 firstround pick Reggie Williams produced a sinale-season franchise record 10 touchdown catches and led the with team 629 career-high

receiving yards. Ernest Wilford had a careerhigh 45 receptions while Matt Jones and Dennis Northcutt ranked second on the club with four touchdowns.

During his tenure at LSU, Monken devel-



oped numerous receivers including Skyler Green, Dwayne Bowe and Craig Davis. Green was selected in the fourth round of the 2005 NFL draft by the Dallas Cowboys. Bowe combined with Davis and Early Doucet to form one of the nation's premier receiving corps in 2006. The trio combined for 180 receptions, 2,598 yards and 24 TDs. Bowe finished his career with 154 catches for 2,403 yards and a school-record 26 touchdowns. His 26 career TDs ranks eighth in SEC history.

Prior to his stint at LSU, Monken spent three seasons (2002-04) at Oklahoma State as pass game coordinator/wide receivers coach. In his three seasons at Oklahoma State, the Cowboys averaged over 32 points each season. Monken tutored 2004 first-round pick Rashaun Woods, who was selected with the 31st pick by the San Francisco 49ers. Woods was a two-time All-America honoree and concluded his career with 293 receptions for 4,414 yards and 42 touchdowns.

Monken helped engineer one of the nation's best passing attacks in his two sea-

sons (2000-01) at LouisianaTech - one year as the running backs coach and the other as wide receivers coach. In 2001, LouisianaTech ranked eighth in the nation in passing, averaging 313 yards through the air per game. A year earlier, Tech ranked seventh in the nation averaging 313 yards passing per game.

Monken, 42, spent seven seasons at Eastern Michigan (1993-99) with the last two as offensive coordinator and quarterbacks coach. He also spent time at Grand Valley State (1989-90) and Notre Dame (1991-92).

A native of Wheaton, Illinois, Monken was a three-year letterwinner at quarterback for Knox College. He earned a bachelor's degree in economics and followed with a master's degree in education leadership from Grand Valley State. Monken and his wife, Terri, have one son, Travis.

COACHING BACKGROUND: Grand Valley State 1989-90, Notre Dame 1991-92, Eastern Michigan 1993-99, Louisiana Tech 2000-01, Oklahoma State 2002-04, Louisiana State 2005-06, Jacksonville Jaguars 2007-08

Kennedy Pola RUNNING BACKS COACH NFL: 5TH SEASON JAGUARS: 4TH SEASON

Kennedy Pola is in his fourth season as the Jaguars' running backs coach and fifth season in the NFL. Pola joined the Jaguars coaching staff on January 28, 2005.

Pola, 44, completed his first season in the NFL with the Cleveland Browns in 2004. He joined the Browns after working as running backs coach (2000, 2002-03) and special teams coordinator (2001-03) at the University of Southern California.

Pola began his collegiate coaching career as a graduate assistant at UCLA (1992-93). He then spent three seasons as running backs coach at San Diego State and also worked as special teams coordinator in 1996. After two seasons as running backs coach at the University of Colorado, Pola returned to San Diego State and spent the 1999 season as linebackers coach.

A four-year standout at Southern California (1982-85), Pola started at fullback for four seasons after being moved from linebacker during his freshman year.

Pola comes from a big football family.

His brother, Au Polamalu, played collegiate football at Penn State (1985-87). He has two nephews,

Troy Polamalu (Pittsburgh Steelers) and Nicky Sualua (Dallas Cowboys, Cincinnati Bengals), who have played in the NFL, and three additional nephews who played Division I-A college football.

Pola was born on Nov. 22, 1963 in Pago, Pago, American Samoa, and was named after John F. Kennedy, who was assassinated the day Pola was born. He earned a bachelor's degree in history from USC in 1987. Pola and his wife, Diane, have three sons: Kennedy Christopher, Matthew Aoatoa and Raymond Tre.

COACHING BACKGROUND: UCLA 1992-93, San Diego State 1994-96, Colorado 1997-98, San Diego State 1999, Southern California 2000-03, Cleveland Browns 2004, Jacksonville Jaguars 2005-08

Robert Prince ASSISTANT WIDE RECEIVERS COACH NFL: 5TH SEASON JAGUARS: 2ND SEASON

Robert Prince is in his second season as the Jaguars' assistant wide receivers coach. He joined the staff after spending three seasons on the Atlanta Falcons coaching staff. In 2007, Reggie Williams totaled a single-season franchise record





10 touchdown receptions and led the team with a career-high 629 receiving yards. Ernest Wilford had a career-high 45 recep-

Prince, 43, spent two seasons as Falcons' offensive assistant (2004-05) before being promoted to assistant quarterbacks coach in 2006. Prince served under Falcons running backs coach Ollie Wilson from 2004-05 and the club led the NFL in rushing in each of those two seasons.

Prior to joining the NFL, Prince spent 15 seasons in the collegiate ranks. He served as wide receivers coach at Boise State in 2001-02 before adding the duties of passing game coordinator in 2003 under head coach Dan Hawkins. Boise State finished with a 13-1 record in 2003 and led the NCAA in scoring offense (43.0 points per game).

Prince spent three seasons (1998-2000) at Portland State in various capacities, including offensive coordinator, quarterbacks coach and wide receivers coach. During his time on the collegiate level. Prince also served NFL internships with San Francisco (2000), San Diego (2001) and the 49ers again in 2002.

Prince's coaching background includes stops at Humboldt State (graduate assistant, 1989-90), Montana State (assistant offensive line coach, 1991), Sacramento State (wide receivers coach, 1992-93), Fort Lewis College (offensive coordinator, 1994-95) and Recruit Seagulls, Japan (offensive coordinator, 1996-97).

Prince earned both his bachelor's (mathematics) and master's (physical education) degrees from Humboldt State. Prince and his wife, Susan, have three children, Havden, Tyson and Jasmin.

COACHING BACKGROUND: Humboldt State 1989-90, Montana State Sacramento State 1992-93, Fort Lewis College 1994-95, Recruit Seagulls, Japan 1996-97, Portland State 1998-2000, Boise State 2001-03, Atlanta Falcons 2004-06, Jacksonville Jaguars 2007-08

Mike Shula QUARTERBACKS COACH **NFL: 17TH SEASON JAGUARS: 2ND SEASON**

Mike Shula is in his second season as the Jaguars' quarterbacks coach. Shula has 20 years of coaching experience, 16 years in the NFL, and spent four seasons as head coach at Alabama.

Shula played a major role in the development of the Jaguars passing game in 2007 as the club set a single-season franchise record with 28 touchdown Quarterback David Garrard produced careerhigh numbers in his first season as the starter as he ranked third in the NFL with a 102.2 passer rating and threw a NFL-low three interceptions. Garrard set the franchise single-season record for passer rating and highest completion percentage (64.0). He finished with the second-lowest interception percentage in any season for any quarterback in NFL history with 300-plus attempts at 0.92 (3 interceptions in 325 attempts).

Shula, who finished with a 26-23 mark in four seasons at Alabama, led the Crimson Tide to three consecutive bowl games including a 10-2 mark and invitation to the Cotton Bowl in 2005. Shula played a major role in the development of quarterback Brodie Croyle at Alabama. Croyle holds the school's career record for pass attempts, completions and yards. He set the school's single-season record with 2,499 passing yards in 2005 and was drafted by the Kansas City Chiefs in the third round of the 2006 draft.

Prior to becoming a head coach, Shula spent three seasons as quarterbacks coach for the Miami Dolphins from 2000-02 under Dave Wannstedt. It was Shula's second stint with Miami as he spent two seasons (1991-92) as

Dolphins coaching assistant. Quarterback Jay Fiedler compiled a 21-10 record as a starter during Shula's tenure as Miami's quarterback coach. Fiedler became just the second quarterback in team history to surpass the 3,000-yard passing mark in 2002. He finished with a 60.7 completion percentage, the highest by a Dolphin since 1995.

Shula served four seasons as offensive coordinator with the Tampa Bay Buccaneers from 1996-99 under head coach Tony Dungy. The Buccaneers qualified for the playoffs in two of Shula's four seasons and in 1999 won the NFC Central Division and reached the NFC Championship game.

Shula began his NFL coaching career as offensive assistant for the Buccaneers from 1988-89 and spent the 1990 season as quarterbacks coach. He also spent time as tight ends coach for the Chicago Bears under Wannstedt from 1993-95.

A three-year letterman (1984-86) at guarterback for Alabama, Shula finished his career with a 32-15-1 record as a starter. He was a 12th-round pick of Tampa Bay in 1987 and remained on the roster for part of the 1987 season. He earned his bachelor's degree in labor relations in 1987. He is the son of former Miami Dolphins head coach Don Shula (1970-95), the winningest coach in NFL history, and brother of former Cincinnati Bengals head coach Dave Shula (1992-96).

Shula, 42, and his wife, Shari, have three daughters, Samantha, Brooke and Ryan.

COACHING BACKGROUND: Tampa Bav Buccaneers 1988-90. 1996-99. Dolphins 1991-92, 2000-02, Chicago Bears 1993-95, Alabama (head coach) 2003-06, Jacksonville Jaguars 2007-08

Tom Williams DEFENSIVE ASSISTANT

NFL: 2ND SEASON

JAGUARS: 2ND SEASON

Tom Williams is in his first season as defensive assistant and second season with the Jaguars. Williams joined the Jaguars in 2007 as assistant special teams coach after spending the previous 11 seasons as an assistant on the collegiate level.

Williams served as co-defensive coordinator and linebackers coach at San Jose State from 2005-06. While at San Jose State. Williams engineered a defense that saw its points allowed decrease by 21.8 points from 2004 to 2006. The Spartans gave up 20.8 points per game in 2006, the lowest since the 1990 season. The Spartans finished with a 9-4 mark and a win in the New Mexico Bowl. In his first season with San Jose State, three linebackers finished among the WAC's top-10 tacklers.

Among the players Williams coached was New Mexico Bowl Defensive Most Valuable Player Matt Castelo, a 2006 second team All-WAC selection. The Spartans' middle linebacker was third in the country in tackles per game in 2005 and second in 2006.

Prior to joining San Jose State, Williams spent three seasons at Stanford (2002-04). He coached linebackers, served as the codefensive coordinator in 2002 and 2003 and was the associate head coach in 2004. Williams, a standout linebacker at

Stanford, began

his coaching career as a graduate assistant at Stanford in 1994 under Pro Football Hall of Fame coach Bill Walsh. Williams spent the 1993 season on the 49ers' practice squad.

Williams, 38, spent three seasons (1996-98) at Hawaii including one season as defensive coordinator. At Hawaii, he was the youngest linebackers coach in 1996 and 1997 and one of the youngest defensive coordinators in 1998. Williams served as linebackers coach at the University of Washington from 1999-2001 and helped the Huskies to three consecutive bowl games including a win in the 2001 Rose Bowl.

Williams earned his master's degree from Stanford in university administration. He and his wife, Tonya, have three children, Grace, Ana and Tre.

COACHING BACKGROUND: Hawaii 1996-98, Washington 1999-2001, Stanford 2002-04, San Jose State 2005-06, Jacksonville Jaguars 2007-08

Devin Bonik DIRECTOR, FOOTBALL DEVELOPMENT

Devin Bonik joined the Jaguars on April 10, 2003. He works closely with Jaguars Head Coach Jack Del Rio on all operational aspects of the football team. Bonik is involved in a number of areas including personnel evaluation, coaching staff decisions and coordination of all schedules for minicamps, training camp and the regular season, as well as the calendar for the entire year. He also works with the assistant coaches in providing statistical analysis and compiling the scouting reports for upcoming opponents.

Bonik came to the Jaguars from Forever Sports Inc., a company he founded in 1987 that operates residential youth football camps featuring instruction from NFL players and college coaches. In years, more than 25,000 youth attended football camps held in 14

NFL cities. Bonik

was a graduate assistant coach at Oklahoma State in 1985 and '86, after serving as an administrative assistant at Conoco Oil from 1982 to '84. He received a degree in business administration in 1982 from Oklahoma State, where he played outside linebacker under Jimmy Johnson. Bonik was born May 16, 1961 in Corning, N.Y. He is single and lives in Jacksonville.






Gene Smith **EXECUTIVE DIRECTOR, COLLEGE AND** PRO PERSONNEL

Gene Smith was promoted to executive director, college and pro personnel this past January. He'll lead a staff of eleven scouts and assume the responsibilities of both the college and pro departments. His duties include the scouting and evaluation of hundreds of college and pro players on an annual basis, and the continued orchestration of the college draft process, along with directing pro free agency.

Smith is one of 15 staff members who joined the franchise in 1994. He has been a part of building Jaguars teams that have made eleven playoff game appearances, including two AFC Championship games.

After six years as a Jaguars college scout, Smith became the director of college scouting in 2000, and he has guided the team's NFL draft for the last seven years. Smith was previously the team's college scout responsible for the southeast United States. He joined the Jaguars on May 1, 1994 and was originally the team's scouting representative for the northeast with the BLESTO scouting combine, which he joined in February 1994. He was the southeast regional scout for BLESTO in 1995 before becoming solely the southeast regional scout for the Jaguars.

Smith had previously been an assistant coach at the college level for eight years. worked



later served as an assistant coach.

graduated from Smith Heidelberg College, serving as a captain of the football team while playing as a defensive lineman. He graduated in 1986 with a degree in education and in 1987 received his master's degree with emphasis in athletic administration from Ohio University. He also served as a captain of the Monroeville (Ohio) High School football team, under head coach Steve Ringholz.

Born December 31, 1963, Smith is a native of Monroeville, Ohio. He and his wife, Debbie, have two daughters, Alana and Carlie. They live in Fleming Island.

ouis Clark. ASSISTANT DIRECTOR, PRO PERSONNEL

Louis Clark was promoted to assistant director, pro personnel on May 13, 2003, after serving as a college scout for the Jaguars since 1997. A former wide receiver for the Seattle Seahawks and Green Bay Packers, Clark handles the advance scouting, and also assists in college player evaluation.

Clark attended Mississippi State, where he played wide receiver from 1983 to '86. He graduated with a degree in educational psychology in 1994. Clark was selected in the 10th round of the 1987 college draft by the Seahawks. He played six seasons in Seattle.

1993. Clark signed with Green Bay as an unrestricted free agent and spent his final season with the Packers.

Following his playing career, he spent four years in private business. Clark was born July 3, 1964 in Tupelo, Miss. He and his wife, Carla, have a son, Antonio, and a Antonece. They daughter, live Jacksonville.



ASSISTANT DIRECTOR, PRO PERSONNEL

Larry Wright Jr. joined the Jaguars on February 1, 2003. As assistant director, pro personnel, Wright is responsible for evaluating players on NFL rosters, street free agents, college players, as well as players in other professional football leagues. He also assists in coordinating unrestricted free

agency coverage and assisting in advanced scouting of Jaguars' opponents.

Wright was the

head coach at Ringgold (La.) High School in



2001 and '02, and previously was a graduate assistant at Grambling, a scouting intern with the Baltimore Ravens, and a volunteer strength and conditioning coach for the Grambling basketball team.

He earned a degree in sociology at

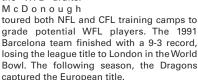
Louisiana Tech, where he was a three-year letterman and team captain, and received a master's degree in Sport Administration at Grambling. He and his wife, Vincincia, have two daughters, Victoria and Lauryn. They live in Jacksonville.

Terry McDonough

Terry McDonough was promoted to national scout on May 30, 2008. He scouts the top collegiate players throughout the Additionally, McDonough does crosschecks, attends all major all-star practices and selective spring player workouts of the top draft-eligible players. He also has some additional pro personnel responsibili-

McDonough joined the Jaguars in 2003 from the Baltimore Ravens, for whom he scouted the eastern half of the country for the previous three years as the Ravens' eastern college supervisor. He also helped evaluate free agent prospects for the pro personnel department during the free agency period, working with James Harris.

A Boston native, McDonough began his NFL scouting career with an internship with the San Francisco 49ers in 1989. Following his graduation from Massachusetts with a sports management degree, he was named player personnel director of the Barcelona Dragons of the World League in 1990. While with the Dragons (1990-92), McDonough handled a variety of personnel assignments, serving as West Coast scout for the league and helpina each team prepare for the WFL drafts.



In 1992, McDonough was hired by the Cleveland Browns as the southeast area scout, and he moved to Baltimore with the franchise in 1996.

At Hingham (Mass.) High School, McDonough was All-Conference as a running back in football as well as in baseball, and he also lettered in basketball. He transferred to Bridgton Academy, where a serious knee injury that required reconstructive surgery ended his playing career. McDonough has three children, Patrick, Caroline, and Brendan, and lives in Raleigh, N.C.



Tim Mingey has been with the Jaguars since 1994, serving as a college scout for nine years before being named executive scout in 2003. He has the responsibility of scouting the southeast region of the United States. Additionally, Mingey does selective crosschecks and attends all major all-star practices and spring player workouts of the top draft-eligible players. He also coordinates the post-draft college free agency process and has some additional pro personnel responsibilities.

Mingey is one of 15 staff members who joined the franchise in 1994. Before joining the Jaguars, Mingey spent 11 years as a college assistant coach and then 10 years as a recruiting coordinator. His college coaching career began in 1973 as defensive coordinator/ inside linebackers coach at St. Joseph College (Ind.), where he had been a threeyear varsity letterman as defensive back. He was a graduate assistant at Western Michigan from 1974 to '75,

then served as defensive coordinator at Loyola Academy in 1976 before returning to Western Michigan as an assistant coach from 1977 to '81. In 1982, Mingey was coach of the secondary at East Carolina, and in 1983 he coached at Miami (Ohio) University as defensive coordinator/inside linebackers coach.

In 1984, he was named the recruiting coordinator at the United States Military Academy. He served there until 1987, and then spent 1988 to '90 as recruiting coordinator at Tennessee. In 1991, Mingey



returned for three more years at the U.S. Military Academy before joining the Jaguars.

Mingey received a bachelor of science degree in physical education from St.

Joseph College in 1972 and a master of arts in physical education in 1976 from Western Michigan. Mingey was born January 1, 1950 in Chicago.

Art Perkins EXECUTIVE SCOUT

Art Perkins is in his sixth season with the Jaguars, joining as their west coast regional scout on May 13, 2003. He begins his second season as an executive scout of the west region, scouting the top collegiate players throughout the region. The previous six years were spent as a regional scout with the Baltimore Ravens, Perkins' experience as a professional football player, coach, and administrator spans more than 30 years. He also has some additional pro personnel responsibilities.

A fourth-round draft choice of the Los Angeles Rams in 1962, Perkins was named to the All-Rookie team as a running back. His playing career lasted nine years as a running back for the Rams (1962-64) and in the CFL with the Winnipeg Blue Bombers from 1964 to '66 and Edmonton Eskimos from 1967 to '70.

Perkins landed his first coaching job in 1972 as offensive coordinator for the semipro L.A. Mustangs. He directed the Mustangs' offense before joining Compton (Calif.) College, where he spent 24 years. Perkins started out as an offensive coach (1974-77) before being promoted to director

cooperative education. In that position (1977-79), he coordinated a program between upper level manage-

ment of large American companies and college students to provide the students with practical experience and training that would enhance their employment opportunities after graduation.

Beginning in 1979, Perkins served as a physical education professor and head football coach at Compton College. He also held the title of athletic director from 1979 to '89. Perkins served as a personnel scout for the New York Jets (1994-96) before joining the Ravens in 1997. With both the Jets and Ravens, he worked closely with James Harris. He received a master's degree from Pepperdine University and also attended California State University at Dominguez Hills and North Texas State. He and his wife, Elise, have a son, Jacque. They live in Los Angeles.



ndy Dengler EXECUTIVE SCOUT

Andy Dengler has been a Jaguars college scout since 1998. Since 2003, he has been responsible for scouting the midwest United States. Dengler joined the Jaguars from the National Football Scouting combine, where he was an area scout in the northeast and mid-Atlantic regions the previous four years. He has some additional pro personnel responsibilities as well.

Previously, he was an assistant head coach, offensive line coach and defensive backfield coach at St. Joseph's (Ind.) College (1992-95); offensive coordinator, interim head coach and offensive line coach at Tiffin University (1990-92); a graduate assistant at Bowling Green (1988-90); and an assistant high school coach in Circleville, Ohio.



He received a degree in history at Heidelberg College and a master's in secondary education at Bowling Green. He was born Sept. 9, 1963 in Berea, Ohio. He and his wife, April, live in Circleville, Ohio, with their daughters Emily and Abigail.

Chris Driggers REGIONAL SCOUT

Chris Driggers is in his eleventh year in scouting and 14th year overall with the Jaguars. He has been a college scout for nine years following two years as a scouting assistant and three years in football operations. He scouts the southwest United States for the Jaguars and has some additional pro personnel responsibilities.

Originally hired in October, 1994, Driggers worked his way up to salary cap administrator, assisting in preparing player contract proposals, salary cap administration and negotiating player contracts. He became a

scouting assistant in 1998, assisting in the evaluation of free agents along with college and pro play-

ers. He is one of 15 staff members who joined the franchise in 1994.


Driggers, a native of Jacksonville, graduated from the University of Alabama with a degree in finance. He and his wife, Alyson, have three sons, Thomas, Travis and Tyler.



Marty Miller REGIONAL SCOUT

Marty Miller is in his seventh season with the Jaquars, joining the organization on February 21, 2002. He begins his second season as the West Coast regional scout for the Jaguars. As well as covering the West Coast, he has some additional pro personnel responsibilities scouting select free agents on NFL rosters. The previous four seasons. he worked the northeast United States as a regional scout. His initial season in Jacksonville, he worked as the team's scouting assistant. In that capacity he assisted the pro scouting department, evaluating players in the NFLEL, the CFL, the Arena League and doing some advance scouting of NFL teams and their practice squads.

Miller previously worked as coordinator football administration for the Los Angeles Xtreme





Chris Prescott **REGIONAL SCOUT**

Chris Prescott was promoted to regional scout on May 18, 2008 after serving as a pro/college scout for the 2007 season. He has been with the department since 2002. He is responsible for the northeast region, evaluating college players from Maine down to North Carolina. He is responsible for three NFL teams including the evaluation of their unrestricted NFL free agents. He also works with and hosts draft-eligible players' visits in the spring.

Prescott played safety for four years at Western New England College (Springfield, Mass.), where he holds a degree in sports management and a master's in business

administration. A native Bridgeport, Conn., he worked for the Bridgeport Bluefish minorleague baseball

and son, Gannon.



team (1999) and for Madison Square Garden (2000), where he worked for the Hartford Wolfpack (New York Rangers minor-league hockey affiliate) and the New England Seawolves (Arena League). Prescott was born on October 28, 1979. He is single and lives in Jacksonville.

Jason DesJarlais **BLESTO SCOUT**

Jason DesJarlais joined the Jaguars as their BLESTO scout for the southeast area on May 18, 2007. Prior to joining the Jaguars. DesJarlais was the Special Teams Coordinator/Defensive Assistant at Yale University, While at Yale, Jason served as an intern for scouting during the Jaguars 2006 Training Camp.

Jason's college football experience includes stints at Jacksonville University (2005-06 Special Teams/Recruiting Coordinator and Secondary). The University San Diego (2002-05 Defensive Coordinator/Recruiting Coordinator, Linebackers Coach, Secondary Coach and Interim Head Coach, 1999-2000), Bates

College Lewiston, Maine (2000-02 Defensive and Strength Coach), Humboldt State University



(1997-99 Defensive Line), and the University of Montana (Western) (1996-97 Defensive Line). As a collegiate, Jason twice earned All-American honors (1994-95). He was also named Defensive MVP of the National All-Star Game (1996). Jason holds both a B.S., in Education and a Masters in Science. Jason and his wife Dana have a daughter Makala, and live in Jacksonville.

Jake Peetz **SCOUTING ASSISTANT**

Peetz was named Scouting Assistant, College/Pro Personnel on May 27, 2008. His duties include assisting in the dayto-day operations of the scouting department. He is responsible for the evaluation of assigned college players and NFL teams, including the evaluation of unrestricted NFL free agents and players in Canadian Football League and Arena Football League. He also works with draft-eligible player visits in the spring and workout players throughout the regular and off-season.

Prior to joining the Jaguars, Peetz was at UCLA serving as the offensive intern for Coordinator Norm Chow (Spring 2008) and defensive intern for Coordinator DeWayne Walker (Fall 2007). In the fall of 2006 Peetz served as the Safeties coach and Assistant Strength & Conditioning coach at Santa Barbara City College, before joining the Indiana Pacers of the NBA for the 2006-2007

season as a part of their performtraining ance staff.

native O'Neill, NE, Jake was born on April



5, 1983. Peetz served in a reserve role on the Husker special teams and in the secondary in his Nebraska career and also made an impact in the community. He was one of the most active student-athletes off the field, twice being named to the Brook Berringer Citizenship Team for his extensive community outreach work. He also was a football representative to Nebraska's Student-Athlete Advisory Committee, and volunteered his time with the Special Olympics, the Dads of Kids with Disabilities Program, in addition to devoting time visiting hospitals and schools in the area. He earned his bachelor's degree in exercise science in 2005.

Mike Perkins VIDEO DIRECTOR

Mike Perkins is the Jaguars' video director, and his primary responsibilities include compiling and editing all game and practice video for coaches' analysis, cataloging NFL game video and producing "cut-ups." He also manages all video equipment and design of the Jaguars' video department, including implementing the team's state-ofthe art XOS editing system. He is one of 15 staff members who joined the franchise in

Perkins was hired by the Jaguars on May

12, 1994 after serving as video coordinator for three years at Syracuse University. Prior to that, he served



with the Tampa Bay Buccaneers as assistant video director from 1987 to '90. Perkins was born May 24, 1967 in Tuscaloosa, Ala. Perkins and his wife, Jennifer, and son Tyler live in Jacksonville.

Drew Hampton EQUIPMENT MANAGER

Drew Hampton was named equipment manager on July 2, 1998 after serving one year as assistant equipment manager. His responsibilities include ordering, issuing and maintaining all uniforms and footwear, players' protective equipment, coaches' and support staff apparel, as well as ordering and maintaining all field equipment and supervising its transport for home and away games.

In 2004, Hampton was named the National Football League's "Equipment Manager of the Year" by vote of his peers, and was presented the Whitey Zimmerman Award.

Before coming to Jacksonville, Hampton

had worked in the New York Jets' equipment room on a part-time full-time and hasis since he was 13 years old.

His father, Bill Hampton, was the Jets' equipment manager for 39 years until retiring in 2001 (he moved to Florida and now assists his son on game days). Drew's brother, Clay, is the senior director of football operations for the Jets. Hampton was born July 29, 1966 in Long Island, N.Y. He and his wife, Janine, have three daughters: Paige, Peyton and Haley.

Mike Ryan HEAD ATHLETIC TRAINER/ PHYSICAL

Michael Ryan has been the Jaguars' head athletic trainer since June 1, 1994, after serving as assistant athletic trainer/physical therapist for the New York Giants for six seasons starting in April 1988. His NFL career started by working as an athletic training intern with the Giants during preseason training camps from 1984 to '86.

This is his 21st season in the NFL and Ryan is one of 15 staff members who joined the franchise in 1994.


In 2003, Ryan and his staff won the prestigious Ed Block Courage Award's NFL Athletic Training Staff of the Year.

Ryan is President of the Professional Football Athletic Trainers' Society Research and Education Foundation and the author of numerous sports medicine articles. Ryan is a member of the National Football League Foot & Ankle Committee. He has lectured on various sports medicine and athletic performance topics throughout the United States and in Mexico and Europe. Michael serves as the Heat Illness and Fitness Advisor for the Jacksonville Fire & Rescue Unit.

Michael has served as a volunteer athletic trainer/physical therapist at the United States Olympic Training Center in the spring of 2008 to assist the Olympic athletes as they prepared for the 2008 Summer Olympics in Beijing, China.

Ryan attended Central Connecticut State University, where he received a bachelor's

degree in athletic training in 1985. He was a scholarathlete in cross country and a miler in indoor



Ryan is the founder of the Sports Medicine Leaders for Tomorrow Foundation to support and mentor teenagers interested in careers in the sports medicine profession.

An avid fitness enthusiast, Ryan has participated in countless unique races and triathlons, including Ironman Triathlons in Hawaii (1994), New Zealand (1996), Canary Island (1998), Brazil (2000) and Idaho (2004), the Escape from Alcatraz Triathlon, and the 2002 World Championship Duathlon, in which he finished 14th in his age group. Other races include the famous Running with the Bulls in Pamplona, Spain, the Race Up the Empire State Building in New York and the Boston Marathon. Ryan was born February 5, 1963 in Framingham, Mass. He and his wife, Samantha, live in Ponte Vedra Beach.









Dr. Carlos Tandron **HEAD TEAM PHYSICIAN**

Dr. Carlos Tandron is in his eighth season as the Jaguars' head team physician after serving as the Jaguars' associate orthopaedic surgeon from 1995 to 2000. He is responsible for all orthopaedic matters dealing with injuries to joints and muscles, as well as surgical procedures.

Dr. Tandron is a graduate of Georgia Tech University and Emory Medical School in Atlanta, and he did his internship and residency at Emory University Affiliated Hospitals. He maintains a private practice at Jacksonville Orthopaedic Institute and is a member of the active staff at Baptist Medical Center. He is a member of the NFL Team

Physician Society, the American Board Orthopaedic Surgeons and American Medical Association, Dr.




Tandron is a team physician for Jacksonville University, Florida Community College-Jacksonville and Bishop Kenny High School. Dr. Tandron was born July 3, 1958 in Santa Clara, Cuba. He and his wife, Jenny, have two sons, Carlos and Max, and two daughters, Alexia and Marissa.

<u> Dr. David Murray</u> CHIEF MEDICAL OFFICER

Dr. David Murray is in his 14th season as the team's chief medical officer. He is responsible for all matters dealing with illnesses and non-orthopaedic injuries for the players, coaching and administrative staffs.

Dr. Murray is a graduate of Yale University and the West Virginia University School of Medicine. He did his internship and residenin internal medicine at Shands Jacksonville, and is board certified in internal medicine, sports medicine and geriatrics. A director of Emergency Resources Group, Dr. Murray actively practices emergency medicine at its six hospitals in northeast Florida. Sports medicine has long been an interest of Dr. Murray. He was involved with the Jacksonville Tea Men of the North American Soccer League (1980 to '81) and

the Jacksonville Bulls of the USFL (1984 to '86). Presently a member of the Jacksonville Sports Medicine



Born July 7, 1947 in Spencer W. Va., Dr. Murray and his wife, Cynthia are active in the preservation of the historic San Marco section of Jacksonville. They are the parents of a son, David, and a daughter, Lida.



Dr. Andy Ruffett TEAM NEURÓPSYCHOLOGIST

Dr. Andy Ruffett received his Bachelor's degree from Dartmouth College in 1974 (magna cum laude) and received his Ph.D in Clinical Psychology from Purdue University in 1980. Since completing his internship training at the Indiana University Medical Center, he has worked as a clinical psychologist and neuropsychologist in a variety of inpatient and outpatient settings.

He has been in full-time private practice in Jacksonville since 1988, specializing in adult neuropsychological assessment.

Dr. Ruffett has been married for 34 years to his wife, Susan, who is a reading coach



for teachers in the Duval County School System. He and his wife have two children. Katharine and Michael.



DR. HIRAM CARASQUILLO ASSOCIATE ORTHOPAEDIC



ASSOCIATE ORTHOPAEDIC



ASSOCIATE ORTHOPAEDIC



DR. BRUCE STEINBERG ASSOCIATE



DR. RICHARD SALKO

DENTIST

Skip Richardson EXECUTIVE DIRECTOR, FOOTBALL OPERATIONS/FACILITIES

After serving four years as director of security for the Jaguars, Skip Richardson was named director of football operations in 1999 before being promoted to executive director in 2005. He oversees all administrative matters for the football operations department, including player programs, team travel and security, as well as coordination and management of the team's facilities. He is a member of the NFL security task force that was established after September 11, 2001. Richardson also worked with Paul Tagliabue's staff regarding security for Super Bowl XXXIX in Jacksonville.

In 2000, the Jaguars were honored with the "Most Outstanding Player Development Program" award at NFL meetings in San Diego.

A veteran of 23 years in law enforcement, Richardson joined the Jaguars on July 21, 1995. He still directs every phase of security for the team, as well as handling security matters involving the NFL office. He works closely with local, state and federal law

enforcement a gencies. Richardson was previously a police S.W.A.T. team supervisor

for the Jacksonville Sheriff's Office and planned security for all special events held in Jacksonville, such as the annual Florida-Georgia game, the Gator Bowl and the Jazz Festival. Richardson retired as a supervisor from the Jacksonville Sheriff's Office in 1995.

He received a degree in criminology from Florida State University. A native of Jacksonville, Richardson is active in the Police Athletic League. Richardson in past years has been active in Big Brothers/Big Sisters and the Jacksonville Symphony Guild. He is a member of the American Society for Industrial Security, National Association of Chiefs of Police, and the Florida Association of Licensed Investigators. Richardson and his wife, Ann, have a son, Brett, and a daughter, Kristen.



Bruce Swindell EXECUTIVE DIRECTOR, INFORMATION TECHNOLOGY

Bruce Swindell is responsible for the development, procurement, implementation and management of computer-related technology and training within the Jaguars organization. This support extends to all facets of the organization, and includes database and application development and support, network administration, help desk support and hardware maintenance.

Swindell has guided the development of the team's award-winning website (www.jaguars.com) since it went online in 1996. Swindell joined the Jaguars on November 29, 1994, following 21 years of service in the U.S. Navy. During his Naval career, he served in various locations throughout the United States and the world, including Iceland,

Puerto Rico and the British Indian Ocean Territories. He is one of 15 staff members who joined the franchise in 1994.

Swindell was born December 1, 1954 in Woodbury, N.J., and received a degree in business administration from Limestone College in Gaffney, S.C. He and his wife, Jane, have a son, Wade, and a daughter, Erica.



HIG







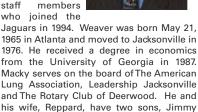


Macky Weaver EXECUTIVE DIRECTOR, CORPORATE SPONSORSHIP

Macky Weaver was named to the position of executive director in May of 2004. He is responsible for overseeing the sales and service of all sponsor inventory associated with the Jaguars and Jacksonville Municipal Stadium.

In addition, he is responsible for the sales of the Jaguars media department, including Jaguars radio and TV broadcasting as well as jaguars.com, the team's website. Unique to the NFL, this allows the Jaguars unprecedented control of the sales efforts of the team.

He originally joined the Jaguars on May 15, 1994 as an account executive in corporate sponsorship. He was promoted director of corporate sponsorship in December of 1997. He is one of 15 staff members who joined the





Tim Bishko director, ticket operations

Timothy Bishko has been the director of ticket operations for the Jaguars since 2000. He is responsible for ticket operations and ticket distribution. Bishko joined the Jaguars in September 1994 as a ticket specialist, and he worked his way up the ranks to his current position. He is one of 15 staff members who joined the franchise in 1994. Prior to joining the Jaguars, he was an intern in the athletic department at Jacksonville University.

He received an associate degree in sports administration from Becker College in 1991 and a bachelor's degree in

and Evans.



sport management from the University of Massachusetts in 1994. He was born November 3, 1971 in Hadley, Mass. Bishko is single and lives in Jacksonville.

Sashi Brown ASSISTANT GENERAL COUNSEL

Sashi Brown joined the Jaguars as Assistant General Counsel prior to the 2005 NFL season. Now in his fourth season with the Jaguars, Brown advises the Jaguars in a variety of legal and business matters confronting the franchise. His responsibilities include contract negotiation, litigation management, league matters, risk management, licensing issues, and employment matters.

Prior to joining the Jaguars, Brown was an attorney with Wilmer, Cutler, Pickering, Hale and Dorr, a private law firm based in Washington, D.C. As a member of the firm's corporate law practice group, Brown advised companies in a variety of business transactions.

Brown earned a bachelor's degree in communications from Hampton University

in 1998. He then went on to enroll at Harvard Law School where he earned his juris doctorate in 2002. Brown is a mem-



ber of the New York, District of Columbia and Florida bars.

In addition to his duties with the Jaguars, Brown participates in mentoring programs with Duval County Public Schools. He also serves on the Board of Directors of the Jacksonville Housing Authority and the MaliVai Washington Kids Foundation. Brown resides in Jacksonville and is a native of Boston, Mass., where he was born on May 15, 1976.

Tim Walsh DIRECTOR, FOOTBALL ADMINISTRATION

Tim Walsh was named the Jaguars' Director of Football Administration in 2007. He is in his 12th year with the Jaguars organization. He works closely with Senior Vice President of Football Operations Paul Vance in managing the Jaguars salary cap and developing their strategic planning. His other responsibilities include crafting contract proposals and parameters, negotiating player contracts, budgeting and coordinating the Jaguars compliance with the NFL's Collective Bargaining Agreement and NFL Player Personnel rules.

Walsh started his NFL career in 1996 with the NFL Management Council, for which he monitored the

league-wide salary cap and analyzed NFL player contracts. Walsh graduated summa cum laude in accountancy from the University of Notre Dame and earned his master's degree in sport management from the University of Richmond.

JAGUARS STAFF









Quentin Bullock







Exec. Assistant to Sr. VP, Stadium Ops/CFO



Executive Assistant Legal Department



Fan Services Executive





Help Desk Coordinator



Assistant Controller



Admin. Assistant College/Pro Scouting



Manager ecutive Office



Executive Assistant Delores Barr Weaver





Mascot Coordinator



Assistant Equipment Manager





Senior Sales Executive

JAGUARS STAFF



Angela Garry Manager Accounting



Mike Gilliam Football Operations Assistant



Shannon Gray Programmer Analyst



Brett Greene Video Assistant



Manager Human Resources



Steve Hall



Greg Hankton Assistant Equipment Manager



Bill Houston



Manager Media Sales



Nikki Jackson Account Coordinator Corporate Sponsorshi



Admin. Assistant Corporate Sponsorship



Vic Ketchman Senior Editor, jaguars.com



Jesse Knapp Office Services



Bryan Kupfer Fan Services Executive



Senior Producer Game Operations



Steve Livingstone
Senior Manager
Business Development







Leslie McCullough Junior Accountant



lministrative Assistan Jaguars Foundation



Exec. Asst. to Sr. VP, Business Development



Jeff Miranda





Assistant Equipment Manager





Programmer Analyst



Billie Jo Reynolds
Human Resources
Generalist



Ryan Robinson Manager Communications

JAGUARS STAFF



Jim Rollins Office Services/ Telex Coordinator



Receptionist



Jim Scott Ticket Operations Manager



unts Athletic Trainer



Debra Shaffer Accounts Payable Clerk



Senior Sales Executive



Joe Sheehan Assistant Athletic Trainer



Renzo Sheppard
Communications
Assistant



Senior Account Executive Media Sales



Kerri Solomon Sr. Manager, Creative Services & Game Op.



Zynda Mgr. Cheerleading Pro



Sean Taylor Web and Graphic Designer



Senior Sales Executive



Manager, Player Relations & Youth FB



min. Asst. to Exec Office Manager



Katie Vaughn Admin. Assistant Information Technology



Archtics Operations Specialist



Mike Webb Manager, Network Adm. & Systems Securing



Events & Entertainmer Coordinator



Account Executive Corporate Sponsorship



Exec. Assistant to Sr. VP, Football Operation

JAGUARS RANK AMONG NFL'S BEST FROM 2004-07

The Jaguars have a 40-24 mark in the last four seasons under head coach Jack Del Rio, the sixth-best mark in the NFL. Here is a list of NFL teams with the top records from 2004-07:

<u>RK</u>	<u>TEAM</u>	<u>2004</u>	<u>2005</u>	2006	2007	<u>OVERALL</u>
1.	New England Patriots	14-2	10-6	12-4	16-0	52-12
2.	Indianapolis Colts	12-4	14-2	12-4	13-3	51-13
3.	San Diego Chargers	12-4	9-7	14-2	11-5	46-18
4.	Pittsburgh Steelers	15-1	11-5	8-8	10-6	44-20
5.	Seattle Seahawks	9-7	13-3	9-7	10-6	41-23
6.	Jacksonville Jaguars	9-7	12-4	8-8	11-5	40-24
7.	Denver Broncos	10-6	13-3	9-7	7-9	39-25
8.	Dallas Cowboys	6-10	9-7	9-7	13-3	37-27
	Philadelphia Eagles	13-3	6-10	10-6	8-8	37-27









6-8 • 266 LBS. • WESTERN NEW MEXICO • EXP. 5TH YEAR BORN NOVEMBER 30, 1980 • ALBUQUERQUE, NEW MEXICO ACQ. VETERAN FREE AGENT 2007

GAMES PLAYED/STARTED: 2003 (6/0), 2004 (IR), 2005 (2/0), 2006 (0/0), 2007 (5/0, 2/1)

NFL TOTALS: 13 games, 0 starts
JAGUARS TOTALS: 5 games, 0 starts
POSTSEASON TOTALS: 2 games, 1 start

TRANSACTIONS: Originally drafted by St. Louis in the seventh round (254th overall) of the 2003 draft ... Waived by St. Louis 11/24/03 ... Claimed by Minnesota 11/25/03 ... Waived by Minnesota 9/2/06 ... Signed to Chicago practice squad on 11/28/06 ... Signed by Jacksonville as a veteran free agent 5/21/07 ... Waived on 9/5/07 ... Re-signed on 11/26/07.

PRO: Physical blocker who provides depth at tight end ... Tallest player on Jaguars roster at 6-8 ... Has played in 13 career games including five with the Jaguars in 2007 ... Career totals include nine receptions for 92 yards and one touchdown ... Scored first career touchdown in 2007 ... Only Western New Mexico player currently in the NFL ... Originally a seventh round pick by St. Louis in 2003 draft ...

2007: Played in five games and recorded a career-high eight receptions for 81 yards and one touchdown ... Spent training camp with the Jaguars and was resigned on Nov. 26 following season-ending injuries to George Wrighster and Greg Estandia ... 12/23 vs. OAK: Had two receptions for 29 yards and first career touchdown on seven-yard pass from Quinn Gray ... 12/30 at HOU: Set careerhighs with three receptions for 33 yards in regular season finale ... 1/5 at PIT: Started at tight end in AFC Wild Card Game. Did not record a reception ... 1/12 at NE: Saw action at tight end in AFC Divisional Playoff Game ...

2006: Did not play, but signed to Chicago Bears' practice squad on Nov. 28 ... Spent training camp with Minnesota ...

2005: Saw action in final two games for Minnesota ... Spent first nine weeks on Vikings practice squad before moving to active roster on Nov. 15 ... Inactive for first five games on active roster ... 12/25 at BAL: Made first career reception, an 11-yard catch ... Had one special teams tackle on 1/1 vs. CHI ...

COLLEGE: Started 15 of 17 career games ... Recorded 12 career touchdowns and 52 receptions ... As a senior was named Little All-America third-team choice by The NFL Draft Report and honorable mention All-America honoree by the Independent Football Alliance ... Majored in occupational therapy.

PERSONAL: Single ... Resides in Albuquerque, N.M. ... Attended Sandia High (New Mexico) ... Lettered in football and basketball ... Participates in a variety of community outreach activities ... Full name: Richard Angulo.

RICHARD ANGULO'S REGULAR SEASON STATISTICS										
RECEIVING	GP/GS	NO	YDS	AVG	LG	TD				
2003 St. Louis	6/ 0	0	0	0.0	0	0				
2004 Minnesota	Injured	d reserve	(knee)							
2005 Minnesota	2/ 0	1	11	11.0	11	0				
2007 Jacksonville	5/ 0	8	81	10.1	22	1				
NFL totals: 4 years	13/ 0	9	92	10.2	22	1				

RECEIVING	GP/GS	NO	YDS	AVG	LG	TD
2007 Jacksonville	2/ 1	0	0	0.0	0	0



69 BARNES OFFENSIVE TACKLE

6-5 • 325 LBS. • WASHINGTON • EXP. 4TH YEAR BORN APRIL 21, 1982 • SAN DIEGO, CALIFORNIA ACQ. 2ND ROUND OF 2005 DRAFT

GAMES PLAYED/STARTED: 2005 (13/12, 1/1), 2006 (15/15), 2007 (16/14, 2/2)

NFL TOTALS: 44 games, 41 starts

POSTSEASON TOTALS: 3 games, 3 starts

TRANSACTIONS: Originally drafted in the second round (52nd overall) of the 2005 draft.

PRO: Has been a mainstay at left tackle in his first three seasons with 41 starts ... Part of offensive line that helped Jaguars rush for the two highest single-season totals in franchise history the last two seasons ... Jaguars led NFL in rushing yards from 2006-07 with 154.1 average ... Jaguars set a single-season franchise record for rushing yards in 2006 with 2,541 (158.8) including a single-game record of 375 rushing yards vs. Indianapolis in 2006 ... Started final 12 games of the 2005 season as a rookie ... Is one of just six offensive linemen in Jaguars history to start 12 or more games as a rookie ... Teammate of wide receiver Reggie Williams at Washington ... Was 52nd overall selection in the 2005 draft, the fourth offensive tackle drafted behind Jamaal Brown, Alex Barron and Michael Roos ...

2007: Played in a career-high 16 games with 14 starts ... Was only offensive lineman to play in all 16 games ... Part of offensive line that allowed only 31 sacks, the third-fewest in team history ... Protected QB David Garrard who set single-season franchise record for passer rating (102.2) and highest completion percentage (64.0) ... Jaguars ranked second in the NFL with 2,391 rushing yards (149.4 avg.), the second-most in team history ... Helped pave the way for a 4.7 average per rush, first in the AFC and third in the NFL, and the Jaguars led the NFL with six rushes of 50-plus yards and ranked second with 68 rushes of 10-plus yards ... 9/23 at DEN: Suffered ankle injury in the second quarter ... 10/7 at KC: Played only on FG/PAT unit due to ankle injury ... 10/14 vs. HOU: Blocked for running game that produced 244 yards on 26 carries (9.4 avg.), the highest single-game average in franchise history ... Member of offensive line that did not allow a sack in back-toback games for the first time in franchise history as they accomplished the feat on 12/9 vs. CAR and 12/16 at PIT ... Started AFC Wild Card Game on 1/5 at PIT and AFC Divisional Playoff Game on 1/12 at NE ...

2006: Started career-high 15 games at left tackle ... Jaguars set a single-season franchise record for rushing yards with 2,541 as they averaged 158.8 yards per game ... Helped pave the way for a franchise record 5.0-yard rushing average ... As a unit, the Jaguars allowed only 30 sacks, the second-fewest in team history ... 11/12 vs. HOU: Was inactive ending a streak of 20 consecutive starts ... 12/10 vs. IND: Part of an offensive line that led Jaguars to a franchise-record 375 rushing yards, one of two 200-yard rushing games. Jaguars surpassed the previous high of 244 rushing yards on Dec. 3, 2000 at Cleveland ...

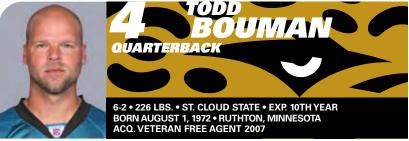
2005: Started 12 of 13 games at left tackle as a rookie ... Did not allow a sack in his first 11 starts ... Was the only rookie in 2005 to start more than two games ... Tied Tony Boselli (1995) for the fifth-most starts for a rookie offensive lineman in team history with 12 ... 1/7 at NE: Started the AFC Wild Card Game and played the entire second half with a broken leg ...

COLLEGE: Only allowed three sacks in final two seasons ... Started at both right and left tackle after moving from defensive tackle as a redshirt freshman ... Anchored offensive line from the left tackle position the first five games of senior season before fracturing wrist ... Was All-Pac 10 Conference honorable mention as a junior left tackle ... Graduated with a degree in criminal justice.

PERSONAL: Single ... Lives in Spring

Valley, Calif. ... Attended Mount Miguel (Spring Valley, Calif.) High ... Recorded 120 tackles and nine sacks at DL as a senior ... Member of the San Diego Union-Tribune's All-Academic first-team ... Named All-League and All-CIF in 1998 and 1999 ... Voted the conference's Defensive MVP ... Also lettered in basketball ... Sister, Ijlal, plays basketball at San Diego State and brother, Ahmad, plays football at Texas Southern ... Participates in a vari-NFL TOTALS: 42 games, 6 starts

ety of community outreach activities which include time spent at a local YMCA where he along with other teammates helped pass out sporting goods equipment to the youth ... Attended the annual Food Drive Kickoff event ... Joined teammates by making a contribution toward Thanksgiving and holiday outreach events ... Supports and attends teamsponsored events ... Full name: Khalif Ehmad Barnes.



GAMES PLAYED/STARTED: 1997 (0/0, 0/0), 1998 (0/0, 0/0), 1999 (0/0, 0/0), 2000 (0/0, 0/0), 2001 (5/3), 2002 (1/0), 2003 (4/0), 2004 (16/0), 2005 (16/3), 2006 (0/0), 2007 (0/0)

POSTSEASON TOTALS: 0 games, 0 starts

TRANSACTIONS: Originally signed by Minnesota as an undrafted rookie free agent on 4/25/97 ... Assigned by Minnesota to Barcelona Dragons in NFL Europe on 2/22/99 ... Traded to the Saints from the Minnesota Vikings in exchange for a sixth-round draft choice on 3/13/03 ... Released by New Orleans on 9/3/06 ... Signed by Green Bay on 11/21/06 ... Signed by Jacksonville as a veteran free agent on 10/25/07 ... Released on 11/20/07 ... Re-signed on 2/25/08.

PRO: Experienced veteran guarterback who has played in 42 games with six starts ... Has spent time with Minnesota, New Orleans and Green Bay ... Spent a month with the Jaquars in 2007 as a backup after injury to David Garrard ... Started three games in 2001 for Minnesota and three games in 2005 with New Orleans ... Has served as holder on field goals ... Allocated to Barcelona Dragons of NFL Europe in 1999 ...

2007: Signed on Oct. 25 to serve as backup quarterback after injury to David Garrard ... Was active but did not play on 10/28 at TB, 11/4 at NO and 11/11 at TEN ... 11/18 vs. SD: Was inactive as third QB ... Was released on Nov. 20 ...

2006: Signed with Green Bay and served as backup quarterback for final six games of season but did not play ... Spent training camp with New Orleans ...

2005: Started final three games for Saints and completed 68 of 122 passes for 722 yards with two touchdowns and seven interceptions ... Tied career-high with three starts ... Served as holder for all 16

games and was the primary backup QB for the first 13 games ... 10/9 at GB: Saw first action at quarterback in relief of Aaron Brooks in the second half, completing 5 of 13 passes for 31 yards and an interception ... 12/18 vs. CAR: Got the start and completed 17 of 34 passes for 193 yards with a TD pass and four interceptions. Added four rushes for 10 yards ... 12/24 vs. DET: Completed 21 of 38 passes for 233 yards, tying career high for attempts ... 1/1 at TB: Completed careerhigh 25-of-37 passes for 265 yards with a TD and two INTs in season-finale ...

2004: Appeared in all 16 games, serving as the holder ... Was the backup QB for every game ...

2003: Played in four games for Saints was active for all 16 as backup QB ... 9/28 vs. IND: Saw most extensive action, completing five of eight passes for 62 yards with aTD for a 126.0 passer rating ... 12/14 vs. **NYG**: Saw action in the fourth guarter in win, completing two of four passes for 50 vards ...

2002: Played in one game for Vikings ...

11/10 vs. NYG: Entered in third quarter and connected on three of six passes for 85 yards with a long of 48. Engineered a pair of touchdown drives and finished with a 95.8 passer rating. Added a nine-yard rush ...

2001: Played in five games with careerhigh three starts ... Entered season as backup to Daunte Culpepper Completed 51 of 89 passes for 795 yards with eight touchdowns and four interceptions for a 98.3 passer rating ... 10/28 at TB: Saw first NFL action ... 12/2 at PIT: Entered the game in the fourth quarter after injury to Culpepper. Finished 11 of 15 passing for 200 yards with two touchdowns and one interception. Hooked up with Michael Bennett for 80-yard touchdown, the longest pass play to a running back in franchise history, and fired a 12yard scoring strike to Randy Moss ... 12/9 vs. TEN: Led Vikings to win in his first career start as he completed 21 of 31 passes for 348 yards and four touchdowns, including a 73-yard TD pass to Randy Moss to seal the win in the fourth quarter. Earned NFL Player of the Week honors ... 12/16 at DET: Started and completed 18 of 38 passes for 243 yards with touchdown passes of 66 and 13 yards. Became only quarterback in franchise history to have a 60-yard completion in three consecutive games ... 12/23 vs. JAX: Started and was forced to leave game after injuring his right thumb following three attempts ... Was inactive for final two games ...

2000: Inactive but dressed as the third QB for all 16 regular season games and both playoff contests ...

1999: Was inactive for 15 regular season games and both playoff games ... 10/31 at DEN: Inactive but dressed as third QB ...

1998: Was inactive but dressed as the third QB in 12 regular season games ... Inactive for playoff games 1/10 vs. ARZ and 1/17 vs. ATL ...

1997: Was inactive as third QB for three regular season games and two playoff contests... Signed as a rookie free agent by Minnesota on April 25 ... Signed to practice squad after training camp on Aug. 25 ... Signed to active roster on Dec. 5.

COLLEGE: Three-year starter at St. Cloud State ... Ranked second in school history in total offense (5,050), third in passing yards (4,354), fourth in completions (326) and touchdown passes (30) ... Named honorable-mention All-North Central Conference ... Threw only six interceptions in 206 attempts as a junior ... Sat out one season after transferring from South Dakota State to St. Cloud State in 1992 ... Also played basketball for three years at St. Cloud State ... Ranked seventh in school's basketball history in 3point field goals (68) and ninth in steals (94) while he scored 563 career points ... Majored in sports sociology.

PERSONAL: Married to Courtney and they have a daughter, Aivary, and a son, Aidan ...Attended Russell Tyler-Ruthton (Minnesota) High ... Earned all-state honors as a senior ... Also earned all-state honors in basketball ... Won National High School Slam Dunk Contest in Arizona ... Brothers, Shane and Troy, were starters on the football and basketball teams at South Dakota State ... Full name: Todd Bouman.


DECODO

|--|

PASSING	GP/GS	ATT	CMP	PCT	YDS	TD	INT	LG	RTG	
1997 Minnesota	0/ 0	0	0	0.0	0	0	0	0	0.0	
1998 Minnesota	0/ 0	0	0	0.0	0	0	0	0	0.0	
1999 Minnesota	0/ 0	0	0	0.0	0	0	0	0	0.0	
2000 Minnesota	0/ 0	0	0	0.0	0	0	0	0	0.0	
2001 Minnesota	5/3	89	51	57.3	795	8	4	80t	98.3	
2002 Minnesota	1/ 0	6	3	50.0	85	0	0	48	95.8	
2003 New Orleans	4/ 0	13	7	53.8	81	1	0	19	98.6	
2004 New Orleans	16/ 0	0	0	0.0	0	0	0	0	0.0	
2005 New Orleans	16/3	122	68	55.7	722	2	7	43	54.7	
2006 Green Bay	0/ 0	0	0	0.0	0	0	0	0	0.0	
2007 Jacksonville	0/ 0	0	0	0.0	0	0	0	0	0.0	
NFL totals: 10 years	s 42/6	230	129	56.1	1,683	11	11	80t	75.3	

RUSHING	GP/GS	NO	YDS	AVG	LG	TD	AS STARTER
2001 Minnesota	5/ 3	9	61	6.8	21	0	1-2
2002 Minnesota	1/ 0	1	9	9.0	9	0	
2003 New Orleans	4/ 0	3	1	0.3	2	0	
2005 New Orleans	16/3	8	15	1.9	6	0	0-3
NFL totals: 10 years	42/6	21	86	4.1	21	0	1-5

SACKED-YARDS: 2001: 4-27; 2002: 2-22; 2003: 2-8; 2005: 8-59 (Totals 16-116)





6-1 • 176 LBS. • SAN JOSE STATE • EXP. 2ND YEAR BORN DECEMBER 18, 1983 • KINGWOOD, TEXAS ACQ. 7TH ROUND OF 2007 DRAFT

GAMES PLAYED/STARTED: 2007 (8/0)

NFL TOTALS: 8 games, 0 starts

POSTSEASON TOTALS: 0 games, 0 starts

TRANSACTIONS: Originally drafted in the seventh round (229th overall) of the 2007 draft.

PRO: Big play threat in the passing game ... Appeared in eight games as a rookie in 2007 before suffering an ankle injury ... Scored on a 47-yard reception in season-opener against Tennessee ... Led team in the preseason in receptions and receiving yards ... Was first of three seventh round draft picks for the Jaguars ... First Jaguars played drafted from San Jose State ...

2007: Played in eight games as a rookie and finished with four receptions for 126 yards and one touchdown ... Injured his ankle on Nov. 11 at Tennessee and was inactive for six games before being placed on injured reserve on Dec. 28 ... Two of his four receptions were for 40plus yards ... 9/9 vs. TEN: Scored first career touchdown in the season-opener on a 47-yard pass from David Garrard, the longest by a Jaguars rookie wide receiver in team history. Finished with two receptions for 55 yards ... Saw action in next four games but did not record a catch ... Was inactive on 10/28 at TB ... 11/4 at NO: Made two receptions for 71 yards including a 56-yard catch. Both receptions led to scores. Returned first career kickoff for 20 yards ... 11/11 at TEN: Left game in the third guarter with an ankle injury.

college: Four-year letterman as receiver and kick returner ... Career totals included 103 receptions for 1,566 yards (15.2 avg.) and 13 touchdowns ... Ranked third in school history with 72 kickoff

returns and fourth with 1,546 kickoff return yards ... Recorded 20 plays of 40plus yards in three seasons (14 receptions and six kickoffs) ... Recorded a reception in 31 consecutive games ... Totaled careerhigh 52 receptions for 844 yards and seven touchdowns as a senior ... Returned 11 kickoffs for 236 yards (21.5) avg.) ... Posted three 100-yard receiving games ... Finished with 26 receptions for 361 yards and five touchdowns as a junior ... Returned 25 kickoffs for 449 yards ... Scored on a 90-yard reception against Boise State, the third-longest pass play in school history ... As sophomore, returned 34 kickoffs for 850 yards (25.0) and one touchdown along with grabbing 20 receptions for 343 yards and one touchdown ... Led team with 115.2 all-purpose yards per game ... Had five receptions for 18 yards and returned two kickoffs for 11 vards as a true freshman.

PERSONAL: Single ... Resides in Kingwood, Texas ... Attended Kingwood (Texas) High ... Set eight school records ... Named All-Houston Metro for class 5A schools by Dave Campbell's Texas Football ... Finished career with 69 receptions for 1,450 yards and 22 touchdowns ... Older brother Jamall was a two-year starter at San Jose State and finished his career with 117 receptions ... Jamall plays in Arena Football League with San Jose Sabercats ... Partcipated in the 2007 Jaguars Rookie Club ... Full name: John Broussard.

JOHN BROUSSARD'S REGULAR SEASON STATISTICS

RECEIVING	GP/GS	NO	YDS	AVG	LG	TD
2007 Jacksonville	8/ 0	4	126	31.5	56	1





6-7 • 345 LBS. • VALDOSTA STATE • EXP. 3RD YEAR BORN OCTOBER 23, 1981 • SHREVEPORT, LOUISIANA ACQ. ROOKIE FREE AGENT 2006

GAMES PLAYED/STARTED: 2006 (4/0), 2007 (4/1, 2/0)

NFL TOTALS: 8 games, 1 start

POSTSEASON TOTALS: 2 games, 0 starts

TRANSACTIONS: Signed as an undrafted rookie on 4/30/06.

PRO: Will compete for playing time at tackle ... Physical blocker with great upside ... Has played in eight games and made only career start in the 2007 regular season finale at Houston ... One of three undrafted free agents to make the 2006 opening day roster along with Montell Owens and Tony McDaniel ...

2007: Saw action in four games with one start ... 12/9 vs. CAR: Saw first action of the season as he split time with Khalif Barnes at left tackle ... 12/23 vs. OAK: Played on special teams and played in the second half at right tackle ... 12/30 at HOU: Started regular season finale at right tackle ... Saw action on special teams in both postseason games on 1/5 at PIT and

1/12 at NE ...

2006: Played in four games mainly on special teams ... **10/22 at HOU:** Had one kick-off return for eight yards.

COLLEGE: Spent final two seasons at Valdosta State after beginning career at Tyler Junior College ... Earned honorable mention All-America and first-team All-conference as a senior.

PERSONAL: Single ... Lives in Shreveport, La. ... Attended Northwood High in Shreveport ... Was active participant of the Jaguars Rookie Club in 2006 ... Enjoys visits to elementary schools where he reads to students ... Full name: Richard Bernard Collier.



56 DURANT LINEBACKER

6-1 • 232 LBS. • HAMPTON • EXP. 2ND YEAR BORN SEPTEMBER 20, 1985 • FLORENCE, SOUTH CAROLINA ACQ. 2ND ROUND OF 2007 DRAFT

GAMES PLAYED/STARTED: 2007 (13/8, 2/2)

NFL TOTALS: 13 games, 8 starts

POSTSEASON TOTALS: 2 games, 2 starts

TRANSACTIONS: Originally drafted in the second round (48th overall) of the 2007 draft.

PRO: Fast playmaking linebacker who excelled as a rookie ... Joined Reggie Nelson as the only two rookies to start more than eight games last season ... Finished tied for fifth on the team with 70 tackles in the regular season and led team with 31 postseason tackles ... Team record was 6-2 while in the starting rotation ...

Finished with 17 tackles against Pittsburgh in AFC Wild Card Game, the second-most by a Jaguar in postseason history (23, Kevin Hardy, 1/10/99 at N.Y. Jets) ... While at Hampton was the only player to be named Conference Defensive Player of the Year in three consecutive seasons ...

2007: Played in 13 games and started

eight ... Recorded 70 tackles (50 solo), one sack, one interception and one forced fumble ... Led team in tackles in the postseason with 31 ... Was inactive for two games (11/4 at NO and 11/11 at TEN) ... 9/16 vs. ATL: Made first career start at OLB and recorded six tackles ... 11/25 vs. BUF: Moved into the starting lineup after season-ending injury to Mike Peterson and recorded first career interception ... 1/5 at PIT: Started at OLB in AFC Wild Card Game. Led team with 17 tackles which ranked second-most in team history ... 1/12 at NE: Started at OLB in AFC Divisional Playoff Game and ranked second on team with 14 tackles.

COLLEGE: Became first player in Mid-Eastern Athletic Conference history to earn MEAC Defensive Player of the Year honors three times ... Started 39 of 43 games at middle linebacker and ranked second in school history with 353 tackles (185 solo) ... Contributed 10 sacks, three fumble recoveries and four interceptions ... Was selected as Sheridan Broadcasting Network Black College All-American three times, joining the likes of Steve McNair (Alcorn State/Baltimore Ravens), linebacker Tracy White (Howard/Green Bay Packers), safety Antoine Bethea (Howard/Indianapolis Colts) and tight end Shannon Sharpe (Savannah State/ex-Denver Broncos) as three-time members of that prestigious post-season team ... Majored in sports management.

PERSONAL: Single ... Resides in Florence, S.C. ... Active participant in Jaguars Rookie Club ... Brother of former North Carolina quarterback Darian Durant ... Full name: Justin Durant.

JUSTIN DURANT'S REGULAR SEASON STATISTICS

TACKLES SOLO FR GP/GS **ASST** 2007 Jacksonville 13/8 70 50 20 1.0 0

NO **YDS INTERCEPTIONS GP/GS** AVG LG TD 2007 Jacksonville 13/8 2 2.0 0

JUSTIN DURANT'S POSTSEASON STATISTICS

TACKLES 2007 Jacksonville GP/GS **TKL** SOLO **SACKS** FR ASST ST 2/2 31 23 8 0 Λ 0.0



GAMES PLAYED/STARTED: 2007 (10/0) NFL TOTALS: 10 games, 0 starts

POSTSEASON TOTALS: 0 games, 0 starts

TRANSACTIONS: Originally signed by Cincinnati as an undrafted rookie on 5/1/06 ... Waived by Cincinnati on 5/29/06 ... Claimed off waivers by Jacksonville on 5/30/06.

PRO: Former undrafted free agent who saw his first career action in 2007 as he played in 10 games ... Finished with nine receptions and also contributed seven special teams tackles ... Suffered shoulder injury on Nov. 25 vs. Buffalo and was placed on injured reserve ... Former basketball player impressed coaching staff with pass catching ability in training camp to make opening day roster ... Claimed off waivers by Jaguars on May 30, 2006 and spent the

2006 season on their practice squad ...

2007: Saw action in 10 games at tight end and had nine receptions for 136 yards (15.1 avg.) with a long of 30 yards ... Added seven special teams tackles ... Played in first 10 games before suffering shoulder injury in the second guarter on 11/25 vs. BUF and was placed on injured reserve ... 9/9 vs. TEN: Made first career reception, a six-yard catch ... 10/7 at KC:

Finished with career-high three receptions for 38 yards ... 10/28 at TB: Recorded career-long 30-yard reception from Quinn Gray... 11/11 at TEN: Contributed career-high three special teams tackles ...

2006: Spent the entire season on the Jaguars practice squad.

COLLEGE: Began career at Moorpark Junior College (Calif.) before transferring to UNLV ... Entered senior season in 2005 as Mackey Award candidate ... Led team with 49 receptions for 563 yards and seven touchdowns as a senior ... Set a school record for touchdowns by a tight end ... Injured knee in the preseason as a junior and was granted a medical redshirt ... Played in all 12 games in 2003 with four starts at tight end ... Ranked fourth on the team with 20 receptions for

234 yards and three touchdowns ... Recorded at least one reception in 10 games ... Blocked two kicks and was named Mountain West Conference Special Teams Player of the Week after blocking a field goal vs. Toledo ... Spent 2001-02 seasons at Moorpark J.C. ... Had 22 receptions for 10 touchdowns as a sophomore ... Majored in social science studies at UNLV.

PERSONAL: Single ... Lives in Moorpark, Calif. ... Attended Moorpark (Calif.) High ... Lettered in both basketball and football and earned All-Miramonte honors in both sports as a senior ... Participates in a variety of community outreach activities and supports team-sponsored events including Operation Blessing and Food Drive Kick-off event ... Full name: Gregory Michael Estandia.

GREG ESTANDIA'S REGULAR SEASON STATISTICS

 RECEIVING
 GP/GS
 NO
 YDS
 AVG
 LG
 TD

 2007 Jacksonville
 10/0
 9
 136
 15.1
 30
 0

ADDITIONAL STATISTICS: Special teams tackles: 7 in 2007



GAMES PLAYED/STARTED: 2003 (16/0), 2004 (13/5, 1/1), 2005 (13/12), 2006 (16/16, 1/1), 2007 (16/10, 3/1)

NFL TOTALS: 74 games, 43 starts

POSTSEASON TOTALS: 5 games, 3 starts

TRANSACTIONS: Originally drafted by San Diego in the second round (46th overall) of the 2003 draft ... Signed by Jacksonville as unrestricted free agent on 3/1/08.

PRO: Veteran cornerback who has played in 74 games with 43 starts in five seasons ... Spent the past five seasons with the San Diego Chargers ... Career totals include 231 tackles (196 solo), 10 interceptions and 47 passes defensed ... Has four kickoff returns ... Has played in five career postseason games with three starts and has recorded three interceptions ... Started 10 of 16 games in 2007 and posted career-high 66 tackles and had two interceptions in three postseason games ... Native of Ocala, Fla. ... Former second-round pick, the 46th player taken overall ... Highest drafted player from Tuskegee ...

2007: Played in all 16 games with 10 starts

... Finished with a career-high 66 tackles (54 solo), two interceptions, 10 passes defensed, three tackles for loss and one fumble recovery ... 10 passes defensed ranked second on team ... Played in all three postseason games and finished with two interceptions ... Started first 10 games ... 10/14 vs. OAK: Recorded first interception of the season and also had a tackle for loss ... 12/2 vs. KC: Intercepted a pass by Damon Huard late in the fourth guarter ... 1/6 vs. TEN: Made key fourth quarter interception in the AFC Wild Card Game to seal the victory and added four tackles (three solo) ... 1/13 at IND: Started at CB in AFC Divisional Playoff Game and finished with five tackles and two passes

defensed ... 1/20 at NE: Intercepted Tom Brady in AFC Championship Game ...

2006: Started all 16 games for the first time in his career ... Finished with 63 tackles (51 solo), three interceptions and 16 passes defensed ... 9/11 at OAK: Led secondary with five tackles ... 10/8 at PIT: Made interception off attempted flea-flicker in win on Sunday night ... 11/19 at DEN: Recorded fourth quarter interception off Jake Plummer on a fourth-and-four play with 3:13 remaining and returned it 23 yards ... 11/26 vs. OAK: Sealed win with an interception on the first play after the twominute warning ... Had team-high three passes defensed on 12/3 at BUF and 12/10 vs. DEN ... 1/14 vs. NE: Started in AFC Divisional Playoff Game and recorded firstcareer postseason interception as he picked offTom Brady ...

2005: Played in 13 games with 12 starts ... Was inactive with ankle injury for two games ... Recorded 54 tackles (47 solo), 11 passes defensed and one interception ... 9/25 vs. NYG: Registered two passes defensed and had apparent 30-yard interception return of Eli Manning negated by roughing the passer penalty ... 11/20 vs. BUF: Led team with two passes defensed along with five tackles ... 12/4 vs. OAK: Ranked second on team with seven tackles ... 12/18 at IND: Recorded first interception of the season ...

2004: Appeared in 13 games with five starts ... Finished with 32 tackles (28 solo) and eight passes defensed ... Ranked second on the team with career-high four interceptions and led team with 54 return yards ... 10/10 vs. JAX: Recorded first career interception and returned it 40 yards to set up a touchdown. Also had two passes defensed and two special teams tackles ... 10/17 at ATL: interception late in the second quarter that resulted in a Chargers touchdown ... 10/24 at CAR: Moved into starting lineup but left game early with an ankle injury ... Was inactive on 10/31 vs. OAK and 11/7 vs NO ... Was active but did not play on 11/21 at OAK ... 12/5 vs. DEN: Started and recorded interception of Jake Plummer on opening series of the game. Tipped a Plummer pass late in the fourth quarter

that was intercepted by Jerry Wilson to seal the victory. Finished with three tackles, one for a loss and two passes defensed. Was named AFC Defensive Player of the Week ... 12/26 at IND: Finished with career-high seven tackles ... 1/2 vs. KC: Helped seal the victory with a fourth quarter interception of Trent Green ... 1/8 vs. NYJ: Made three tackles and broke up a pass in AFC Wild Card Playoff Game ...

2003: Played in all 16 games as a rookie and finished with 16 solo tackles and two passes defensed ... **9/28 at OAK:** Finished with season-high six tackles.

COLLEGE: Registered school-record three returns for touchdowns on interceptions ... First-team Division II All-America selection by Associated Press, Sheridan Black Network, Football Gazette and American Football Coaches Association as senior ... Was two-time conference player of the week ... Played at Tennessee-Chattanooga from 1999-2000 and Tuskegee from 2001-02 ... Majored in social work.

PERSONAL: Lives in Ocala, Fla. with his son, Jaden, and daughter, Jaelynn ... Attended Vanguard High in Ocala, Fla. ... Spent his sophomore year at Richland Northeast High in Columbia, S.C. ... Father, Drayton, Sr., spent 20 years in the Army and retired with a rank of E7 ... Sister, Lakisha, is currently serving in the Army and carries the rank of E4 ... Established the Drayton Florence Foundation in 2004 to develop programs that help disadvantaged youth in his hometown of Ocala, Fla. Hosted football camps at his alma mater, Vanguard High, a celebrity golf classic and a celebrity basketball shootout ... Opened the Drayton Florence LABS program in 2007 to strengthen the educational preparation and motivation of socio-economically disadvantaged youth and young adults in Marion County. More than 50 computers have been donated to the program and a computer center was opened at the Lillian Bryant Recreation Center in 2008 ... Purchased tickets for each Chargers home game for inner-city youth through the Boys and Girls Club of San Diego ... Full name: Drayton Florence.

DRAYTON FLORENCE'S REGULAR SEASON STATISTICS

TACKLES	GP/GS	TKL	SOLO	ASST	ST	SACKS	FF	FR
2003 San Diego	16/ 0	16	16	0	4	0.0	0	0
2004 San Diego	13/ 5	32	28	4	4	0.0	0	0
2005 San Diego	13/12	54	47	7	0	0.0	0	0
2006 San Diego	16/16	63	51	12	2	0.0	0	0
2007 San Diego	16/10	66	54	12	0	0.0	0	1

NFL totals: 5 years	74/43	231	196	35	10	0.0	0	1
INTERCEPTIONS	GP/GS	NO	YDS	AVG	LG	TD		
2003 San Diego	16/ 0	0	0	0.0	0	0		
2004 San Diego	13/ 5	4	54	13.5	40	0		
2005 San Diego	13/12	1	9	9.0	9	0		
2006 San Diego	16/16	3	24	8.0	23	0		
2007 San Diego	16/10	2	4	2.0	4	0		
NFL totals: 5 years	74/43	10	91	9.1	40	0		

ADDITIONAL STATISTICS: 4 kickoff returns for 47 yards in 2003; 1 punt return for 0 yards in 2004

DRAYTON FLORENCE'S POSTSEASON STATISTICS

TACKLES	GP/GS	TKL	SOLO	ASST	INT	SACKS	FF	FR
2004 San Diego	1/ 1	3	3	0	0-0	0.0	0	0
2006 San Diego	1/ 1	5	5	0	1-17	0.0	0	0
2007 San Diego	3/ 1	9	8	1	2-17	0.0	0	0
NFL totals: 5 years	5/ 3	17	16	1	3-34	0.0	0	0



GAMES PLAYED/STARTED: 2006 (6/0), 2007 (14/0, 2/0)

NFL TOTALS: 20 games, 0 starts

POSTSEASON TOTALS: 2 games, 0 starts

TRANSACTIONS: Signed as an undrafted rookie on 4/30/06.

PRO: Native of Jacksonville has played in 20 games over first two seasons as backup safety and on special teams ... Originally signed as a rookie free agent in 2006 after starting for three seasons at Clemson ... Career totals include 15 tackles (12 solo), one forced fumble, one fumble recovery, one interception and 13 special teams tackles ... Saw extensive action on defense in 2007, playing in 14 games ... Spent the first 10 weeks on the practice squad as a rookie before being moved to the active roster ... One of two Jaguars who played high school football in Jacksonville area, joining Rashean Mathis (Englewood) ...

2007: Played in career-high 14 games, seeing action on special teams and as backup safety ... Spent training camp with the Jaguars and was waived on final cuts. Re-signed on Sept. 19 after Gerald Sensabaugh was placed on injured reserve ... Finished with 10 tackles (seven solo), one forced fumble, one fumble recovery and one interception ... Added 10 special teams tackles ... Had one spe-

cial teams tackle on 9/23 at DEN and 10/7 at KC ... 10/28 at TB: Recorded two special teams tackles ... 11/11 at TEN: Saw action on 14 plays on defense and finished with three tackles (two solo) and one pass defensed. Added one special teams tackle ... 11/18 at SD: Played nine snaps on defense and had one solo tackle ... 11/25 vs. BUF: Saw action on 32 plays on defense and registered three solo tackles. Stopped J.P. Losman on a third-and-one play by forcing a fumble and recovering the football. Added one special teams tackle ... 12/2 at IND: Saw action on four plays on defense and finished with one solo tackle ... 12/9 vs. CAR: Played 10 snaps on defense and had one assisted tackle ... 12/23 vs. OAK: Played 25 snaps on defense and finished with two passes defensed, one special teams tackle and recorded first career interception. Intercepted JaMarcus Russell in the third guarter and led to a Jaguars touchdown Saw action on special teams in AFC Wild Card Game on 1/5 at PIT and AFC Divisional Playoff Game on 1/12 at NE ...

63

2006: Played in six games as a rookie, mainly on special teams ... Finished with five solo tackles and three special teams tackles ... Was moved to active roster on Nov. 20 after spending the first 10 weeks on the practice squad ... 11/26 at BUF: Saw first career action ... 12/24 vs. NE: Saw extensive action at FS for injured starter Deon Grant and finished with five solo tackles ...

COLLEGE: Three-year starter and four-year letterman at Clemson ... Played in 49 consecutive games, including 12 games as a senior ... Totaled 74 tackles and three interceptions in 2005 ... Started all 11 games as a junior and finished with three

interceptions and 10 passes defensed ... Posted career-high 116 tackles and four interceptions as a sophomore ... Played in 13 games as a true freshman ... Majored in sports management.

PERSONAL: Single ... Lives in Jacksonville ... Attended Ed White High School in Jacksonville ... Recorded 81 career tackles and nine interceptions ... Named All-Area and All-Conference as a junior and senior ... Active participant of the Jaguars Rookie Club in 2006 ... Took classes at Clemson in spring of 2008 to finish up degree requirements ... Full name: Jamaal Jay Fudge.

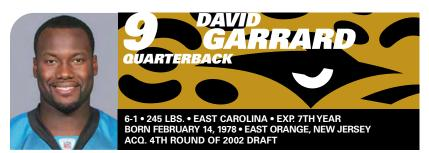
JAMAAL	FUDGE'S	REG	ULAR SI	EASON	STA	TISTICS		
TACKLES	GP/GS	TKL	SOLO	ASST	ST	SACKS	FF	FR
2006 Jacksonville	6/ 0	5	5	0	3	0.0	0	0
2007 Jacksonville	14/0	10	7	3	10	0.0	1	1
NFL totals: 2 years	20/ 0	15	12	3	13	0.0	1	1

ADDITIONAL STATISTICS: 1 interception for 0 yards vs. OAK on 12/23/07.

JAMAAL FUDGE'S POSTSEASON STATISTICS

 TACKLES
 GP/GS
 TKL
 SOLO
 ASST
 ST
 SACKS
 FF
 FR

 2007 Jacksonville
 2/ 0
 0
 0
 0
 1
 0.0
 0
 0



GAMES PLAYED/STARTED: 2002 (4/1), 2003 (2/0), 2004 (4/2), 2005 (7/5, 1/0), 2006 (11/10), 2007 (12/12, 2/2)

NFL TOTALS: 40 games, 30 starts

POSTSEASON TOTALS: 3 games, 2 starts

TRANSACTIONS: Originally drafted in the fourth round (108th overall) of the 2002 draft.

PRO: Named starter for first time on Aug. 31, 2007 and emerged as one of the NFL's top signal callers ... Owns career record of 19-11 as a starter and has played in 40 games over six seasons ... Career totals include 521 of 864 passing for 6,052 yards with 36TDs/16 ints. for a 87.7 passer rating ... Has 164 career rushes for 822 yards and seven touchdowns ... Ranked first in franchise history with 87.7 career passer rating ... Has produced 15 100-plus rating games, 13 as a starter, and 11 games with multiple touchdowns ... Jaguars are 9-2 when he throws for multiple touchdowns ... Ranked third in the NFL in 2007 with a franchise record 102.2 passer rating and

finished as the NFL's best in third down passing (128.8) ... Led Jaguars to a 9-3 mark as a starter in 2007, the most wins by a Jaguars starter since Mark Brunell posted a 13-2 record in 1999 ... Led Jaquars to first postseason win since 1999 ... Set the franchise single-season record in 2007 with 64.0 completion percentage and ranked second in franchise history with 60.3 career completion percentage Finished with second lowest interception percentage in a season for any quarterback in NFL history with 300plus attempts at 0.92 (3 ints. in 325 atts.) ... Ranked first in franchise postseason history with 76.4 career passer rating and

franchise history ... Jaguars totaled 400plus yards in a team-record seven games and scored 24 or more points in 10 consecutive games for the first time in team history ... Named to USA Today All-Joe Team which goes to players and coaches who have overachieved and are often overlooked ... Was named second alternate for Pro Bowl despite playing in only 12 games ... 9/9 vs. TEN: Opened season as the starter and completed 17 of 30 passes for 204 yards with one TD for 88.8 passer rating. Connected with rookie John Broussard on a 47-yard TD pass, then the longest TD pass of his career ... 9/16 vs. ATL: Was 17 of 25 passing for 272 yards with one TD for a 117.4 rating, the third-most passing yards of his career. Hooked up with Reggie Williams on 14yard touchdown pass for game-winning score in fourth quarter ... 9/23 at DEN: Completed 14 of 20 passes (70.0 pct.) for 154 yards and one TD and had career-high 12 rushes for 52 yards ... 10/7 at K.C.: Completed 74.1 percent of passes as he was 20 of 27 for 218 yards with a threetouchdown pass to Northcutt. Finished with 109.8 passer rating, his third consecutive game with a 100-plus passer rating ... 10/14 at HOU: Was 22 of 34 passing for 221 yards with two TDs for a 102.7 passer rating, his fourth consecutive game with a 100-plus passer rating. Had touchdown passes to George Wrighster and Reggie Williams and tied Byron Leftwich and Mark Brunell for fourth in team history with his eighth consecutive game with a passing touchdown ... 10/22 vs. IND: Completed eight of 12 passes for 72 yards in ESPN Monday Night Football Game, but left game in the second quarter with an injured left ankle ... Was inactive for next three games on 10/28 at TB, 11/4 at NO and 11/11 at TEN (3rd QB) ... 11/18 vs. SD: Returned to starting lineup and finished 15 of 24 passing (62.5 pct.) for 189 yards and two TDs for 114.8 passer rating. Connected with Reggie Williams on 36-yard scoring play and hit Marcedes Lewis with one-yard touchdown pass ... 11/25 vs. BUF: Set career-high with 296 passing yards, completing 23 of 37 passes with a career-long 59-yard touchdown pass to Reggie Williams. Extended his team record with his eighth consecutive game without an interception, and surpassed his own team record of 209 consecutive pass attempts

without an interception ... 12/2 at IND:

Was 24 of 29 passing (82.8 pct.) for 257

yards with two TDs and one interception

ranked seventh in the NFL at 357.4 yards

per game, the second-highest ranking in

ranked second with 486 passing yards, 62 attempts, 34 completions, three touchdowns and 54.8 completion percentage ... Is perfect 6-0 in starts against NFC opponents ... Has 74 completions of 20plus yards with 11 TDs ... Has thrown two or more interceptions in only two of 40 games ... Battled back from offseason surgery in his fight against Crohn's disease in 2004 ... One of only 10 players who have started at quarterback for Jaguars ... Third of four quarterbacks drafted by Jaguars, following Rob Johnson (fourth round, 1995) and Jonathan Quinn (third round, 1998) and before Byron Leftwich (first round, 2003) ... Ranks second among Jaguars rookie quarterbacks in attempts, completions and passing yards ...

2007: Entered season as the club's starter for the first time in his career and led the Jaguars to a 9-3 mark in career-high 12 starts, joining Mark Brunell as the only two Jaguars quarterbacks to win nine games as a starter in a season ... Missed three games with an ankle injury and was healthy deactivation for regular season finale at Houston Dec. 30 ... Started both postseason games ... Named team captain along with Fred Taylor and Paul Spicer ... Established career-highs as he completed 208 of 325 passes for 2,509 yards with 18 touchdowns and a NFL-low three interceptions for a 102.2 passer rating ... Ranked third on team with 49 rushes for 185 yards and one touchdown ... Set franchise single-season record for highest passer rating and completion percentage (64.0) ... Led NFL in third down passing (128.8) and ranked third in passer rating and fifth in fourth quarter passing (103.9) ... Finished with second lowest interception percentage in a season for any quarterback in NFL history with 300plus attempts at 0.92 (3 ints. in 325 atts.). The lowest was 0.90 by Steve DeBerg in 1990 (4 ints. in 444 att.) ... Threw an interception in only three of 12 games ... Set team records by starting season with 230 consecutive passes without an interception over a span of eight games ... Recorded a 100-plus passer rating in career-high seven games and threw for multiple touchdowns in five of the last six games ... Had career-high 34 completions of 20-plus yards with six touchdowns ... Recorded a 60.0 completion percentage in nine of the last 11 regular season games ... Directed offense that set the franchise single-season record for points (411, 25.7 avg.), touchdowns (50), touchdown passes (28) and yards per play (5.6) ... Offense

GARRARD

63

32

record streak of eight consecutive games without an interception, and ended his own team record with 230 consecutive pass attempts without an interception by Antoine Bethea on 22nd pass attempt of the game. Posted career-high 82.8 completion percentage which ranked fourthbest in team history. Connected with Marcedes Lewis on a two-yard touchdown pass in the third quarter and with Dennis Northcutt on a 17-yard touchdown in the fourth quarter. Rushed for a twopoint conversion on final touchdown in the fourth quarter ... 12/9 vs. CAR: Connected on 20 of 36 passes for 230 yards with two TDs for a 93.5 rating along with an eight-yard rush. Hit Regaie Williams for 22-yard score and Matt Jones for an eight-yard touchdown pass. Was replaced by Quinn Gray for the final two series of the fourth quarter with the Jaguars leading 34-6 ... 12/16 at PIT: Tied his career-high with three touchdown passes as he completed 17 of 33 passes for 197 yards and was named NFL FedEx Express Player of the Week for his performance. Connected with Dennis Northcutt for 55-yard touchdown, the second-longest completion of his career. Was not sacked for second straight week ... 12/23 vs. OAK: Notched his fifth consecutive game with at least two TD passes as he finished 11 of 18 for 199 yards with one interception for a 113.0 passer rating. Scored lone rushing touchdown of the season. Did not play majority of the second half after Jaguars posted a 32-point lead ... 12/30 at HOU: Dressed but did not play in regular season finale ... 1/5 at PIT: Made first career postseason start in AFC Wild Card Game and directed club to first postseason win since 1999 and first road playoff win since Jan. 4, 1997 at Denver. Completed nine of 21 passes for 140 yards with one TD and two interceptions for a 41.9 rating. Rushed five times for 58 vards including a 32-vard run in the fourth quarter on fourth-and-two to set up the game-winning field goal. Connected with Maurice Jones-Drew on a 43-yard touchdown pass in the second quarter, a careerlong postseason completion ... 1/12 at **NE**: Set postseason career-highs in AFC Divisional Playoff Game as he completed 22 of 33 passes (66.7 pct.) for 278 yards with 2 TDs and one interception for 100.3 passer rating. Set franchise single-game postseason records for completions and passing yards and set team postseason mark with eight consecutive completions in the first half. Had eight-yard touchdown pass to Matt Jones and hit Ernest

for a 112.2 passer rating. Snapped team

Wilford on a six-yard touchdown pass ...

2006: Set then career-highs by playing in 11 games while starting 10 contests, compiling a 5-5 mark as a starter ... Completed 145 of 241 passes for 1,735 yards and 10 touchdowns and 9 interceptions for a passer rating of 80.5 ... Ranked third on the team in rushing with 47 carries for 250 yards ... Had 24 completions of 20-plus yards and posted 100-plus rating in four games ... Recorded multiple touchdowns in three games including a three touchdowns career-high Tennessee on Nov. 5 ... 10/8 vs. NYJ: Saw action on one play ... 10/29 at PHI: Made first start of the season and was 10 of 17 passing for 87 yards along with eight rushes for 36 yards ... 11/5 vs. TEN: Had a career-high three touchdown passes and 120.6 passer rating, his highest career rating as a starter. Finished 12 of 22 passing for 177 yards ... 11/20 vs. NYG: Led Jaguars to a victory on Monday Night Football as he completed 19 of 32 passes for 249 yards, including a pass of 49 yards to Matt Jones ... 11/26 at BUF: Completed 16 of 22 passes (72.7 pct.) for 132 yards and two touchdowns ... 12/3 at MIA: Earned AFC Offensive Player of the Week honors as he totaled 16 of 22 passing (72.7 pct.) for 229 vards and two touchdowns for a career-best rating of 136.4 ...

2005: Played in seven games while starting five contests ... Completed 98 of 168 passes for 1,117 yards and four touchdowns with only one interception for a passer rating of 83.9 ... Had 31 rushes for 172 vards and three touchdowns ... Started final five regular season games for injured starter Byron Leftwich ... 11/27 at ARI: Played all but four offensive plays when Leftwich was injured. Threw for 115 yards and rushed for 61 yards and a touchdown ... 12/4 at CLE: Tossed two touchdown passes in first start of the season and led team to third consecutive road win ... 12/11 vs. IND: Was 26 of 35 for 250 yards for a 103.3 rating, a career-high completions total ... 12/18 vs. SF: Set career-high with 40 passing attempts ... 12/24 at HOU: Threw for 292 yards against Houston with a 17-yard touchdown to Ernest Wilford as he finished with a 100.5 rating. The 292 yards were the second-most of his career ... 1/7 at NE: Saw action as a reserve in AFC Wild Card Game and completed three of eight passes for 68 yards with a long of 41 yards to Matt Jones ...

2004: Appeared in four games, while making two starts ... Finished 38 of 72

GARRARD Veterans

passing for 374 yards and two touch-downs for a passer rating of 71.2 ... Added 12 rushes for 76 yards and one score ... 11/14 vs. DET: Started for an injured Byron Leftwich (knee) and completed 19 of 36 passes for 198 yards and two touchdowns. Directed the game-winning drive in overtime, adding seven rushes for 42 yards ... 11/21 vs. TEN: Started the following week and completed 13 of 27 passes for 129 yards and one interception. Rushed five times for 34

2003: Appeared in two games, completing nine of 12 passes for 86 yards and one touchdown for a passer rating of 122.2 ... Was the backup to Byron Leftwich for final 12 weeks of the season after starter Mark Brunell injured his elbow at Indianapolis Sept. 21 ... 10/26 vs. TEN: Made first appearance of the season on final drive of game. Completed nine of 12 passes for 86 yards, including five-yard touchdown pass to George Wrighster ... 11/30 vs. TB: Saw action on one play in second quarter when Leftwich left game ...

yards and one touchdown ...

2002: Appeared in four games in rookie season as team's backup quarterback, starting the season-finale ... Finished 23 of 46 passing for 231 yards with one touchdown and two interceptions for a 53.8 passer rating ... Ranked fourth on team with 25 rushes for 139 yards (5.6 avg.) and two touchdowns ... Dressed as No. 2 QB but did not play in five games and was inactive as third QB in seven games ... 9/29 vs. NYJ: Saw first NFL action on team's final two drives, taking five snaps ... 10/13 at TEN: Played final three quarters after Mark Brunell was injured. Was four of seven for 53 yards with two interceptions. Also ran seven times for team-high 71 yards and two TDs, becoming team's first quarterback to score two TDs in a game. His 41-yard TD run is the longest ever by a Jaguars QB, and his 71 yards rushing is the most ever by a Jaguars QB. Threw an interception on his first NFL pass attempt and was sacked three times ... 12/22 vs. TEN: Played in fourth quarter after Brunell's injury and played final two series, completing six of 13 passes for 43 yards and one TD for a 80.0 passer rating. Hooked up with Jimmy Smith for his first career touchdown pass, a four-yarder ... 12/29 at IND: Made first NFL start in regular season finale and completed 13 of 26 passes for 135 yards for 65.4 passer rating. Also had 11 rushes for 44 yards. Became only eighth player to start a game at quarterback for Jaguars.

COLLEGE: Rewrote school's record books in four seasons as he finished with 60 touchdown passes and ran for 21 scores ... Started since midway through his freshman year ... Holds school's career records with 10,238 yards in total offense (second in Conference USA history behind Chris Redman), 666 completions (fourth) and 60 touchdown passes (third) ... Attempted 1,169 passes and rushed 516 times for 1,209 yards and 21 touchdowns ... Started 38 of 44 games, throwing for at least 2,000 yards in four straight seasons ... Second-team All-Conference USA in final three seasons ... Played in three bowl games: 2001 GMAC, 2000 Galleryfurniture.com Bowl and 1999 Mobile Alabama Bowl ... Redshirted as a true freshman in 1997 ... Majored in construction management.

PERSONAL: Married (Mary) with son, Justin Thomas ... Lives in Jacksonville ... Attended Southern Durham (N.C.) High, where he was a Prep Stars All-America choice and rated best quarterback in the state ... Started 40 games, gaining 9,023 yards in total offense with 113 touchdowns ... Responsible for 31 touchdowns as a senior ... As a junior, threw for 1,800 yards with 32 TDs and rushed for 1,400 vards with 24 scores ... Served as the Jaguars' 2002 spokesman for American Lung Association of Florida's Unpuffables anti-tobacco program geared toward fifth-graders ... Involved with Baptist Cancer Institute in Jacksonville to promote breast cancer education research ... Supports programs of the Jaguars Foundation including Playbooks reading initiative and will be featured on the cover in 2008 ... Made frequent visits to local children's hospital local elementary schools Participates in charity golf tournaments ... Actively supports the charitable efforts of his teammates ... Spent part of 2006 offseason visiting youth camps across the country for kids suffering with Crohn's. He made stops in Rutledge, Ga, Los Angeles, Calif. and Detroit, Mich. within a 10-day period ... Partnered with the Crohn's and Colitis Foundation of America in 2005 to help raise awareness for the disease ... Served as co-chair of the Race for the Cure to help raise funds awareness for breast cancer research. He lost his mother to breast cancer when he was 14 years old ... Full name: David Douglas Garrard ... Last name pronounced: guh-RARD.

DAVID GARRARD'S REGULAR SEASON STATISTICS

PASSING	GP/GS	ATT	СМР	PCT	YDS	TD	INT	LG	RTG
2002 Jacksonville	4/ 1	46	23	50.0	231	1	2	22	53.8
2003 Jacksonville	2/ 0	12	9	75.0	86	1	0	28	122.2
2004 Jacksonville	4/ 2	72	38	52.8	374	2	1	36t	71.2
2005 Jacksonville	7/ 5	168	98	58.3	1,117	4	1	37	83.9
2006 Jacksonville	11/10	241	145	60.2	1,735	10	9	49	80.5
2007 Jacksonville	12/12	325	208	64.0	2,509	18	3	59t	102.2
NFL totals: 6 years	40/30	864	521	60.3	6,052	36	16	59t	87.7

RUSHING	GP/GS	NO	YDS	AVG	LG	TD	AS STARTER	
2002 Jacksonville	4/ 1	25	139	5.6	41t	2	0-1	
2003 Jacksonville	2/ 0	0	0	0.0	0	0		
2004 Jacksonville	4/ 2	12	76	6.3	12	1	1-1	
2005 Jacksonville	7/ 5	31	172	5.5	28	3	4-1	
2006 Jacksonville	11/10	47	250	5.3	20	0	5-5	
2007 Jacksonville	12/12	49	185	3.8	19	1	9-3	
NFL totals: 6 years	40/30	164	822	5.0	41t	7	19-11	

SACKED-YARDS: 2002: 7-40; 2003: 0-0; 2004: 6-35; 2005: 8-45; 2006: 20-119; 2007: 21-99 (Totals 62-338)

DAVID GARRARD'S POSTSEASON STATISTICS

PASSING	GP/GS	ATT	СМР	PCT	YDS	TD	INT	LG RTG
2005 Jacksonville	1/0	8	3	37.5	68	0	0	41 68.8
2007 Jacksonville	2/2	54	31	57.4	418	3	3	43t 77.5
NFL totals: 6 years	3/ 2	62	34	54.8	486	3	3	43t 76.4

RUSHING	GP/GS	NO	YDS	AVG	LG	TD	RECORD AS STARTER
2005 Jacksonville	1/ 0	2	14	7.0	9	0	
2007 Jacksonville	2/ 2	8	72	9.0	32	0	1-1
NFL totals: 6 years	3/ 2	10	86	8.6	32	0	1-1

SACKED-YARDS: 2005: 2-12; 2007: 5-44 (Totals 7-56)

DAVID GARRARD'S REGULAR SEASON SINGLE-GAME HIGHS

Pass attempts: 40 (12/18/05 vs. San Francisco) Pass completions: 26 (12/11/05 vs. Indianapolis)

Yards passing: 296 (11/25/07 vs. Buffalo)

Touchdowns passing: 3 (11/5/06 vs. Tennessee; 12/16/07 at Pittsburgh) Longest pass completion: 59t (11/25/07 to Reggie Williams vs. Buffalo)

Longest rush: 41t (10/13/02 at Tennessee)

DAVID GARRARD'S GAME-BY-GAME PASSING

2002 P	ASSING	ATT	CMP	YDS	PCT	TD	INT	LG	SACKS	RTG	
9/ 8	vs. INDIANAPOLIS		Did	not pla	ay						_
9/15	at Kansas City		Did	not pla	ay						
9/29	vs. NEW YORK JETS	0	0	0	0.0	0	0		0-0	0.0	
10/6	vs. PHILADELPHIA		Did	not pla	ay						
10/13	at Tennessee	7	4	53	57.1	0	2	22	3-16	41.7	
10/20	at Baltimore		Ina	ctive (3	rd QB)						
10/27	vs. HOUSTON		Ina	ctive (3	rd QB)						
11/ 3	at New York Giants		Ina	ctive (3	rd QB)						
11/10	vs. WASHINGTON		Ina	ctive (3	rd QB)						
11/17	at Houston		Ina	ctive (3	rd QB)						
11/24	at Dallas		Ina	ctive (3	rd QB)						
12/ 1	vs. PITTSBURGH		Ina	ctive (3	rd QB)						
12/8	vs. CLEVELAND		Did	not pla	ay						
12/15	at Cincinnati		Did	not pla	ay						
12/22	vs. TENNESSEE	13	6	43	46.2	1	0	11	1-1	80.0	
12/29	at Indianapolis *	26	13	135	50.0	0	0	21	3-23	65.4	
Totals		46	23	231	50.0	1	2	22	7-40	37.5	_

_			

2003 P	ASSING	ATT	CMP	YDS	PCT	TD	INT	LG	SACKS	RTG
9/ 7	at Carolina			ctive (3					0,10,10	
9/14	vs. BUFFALO			ctive (3						
9/21	at Indianapolis		Ina	ctive (3	rd QB)					
9/28	at Houston		Did	not pla	ay					
10/5	vs. SAN DIEGO			not pla						
10/12	vs. MIAMI	40		not pla	-	_	_	00	0.0	400.0
10/26	vs. Tennessee	12	9	86	75.0	1	0	28	0-0	122.2
11/ 2 11/ 9	at Baltimore vs. INDIANAPOLIS			not pla	•					
11/16	at Tennessee			not pla not pla						
11/23	at New York Jets			not pla						
11/30	vs. TAMPA BAY	0	0	0	0.0	0	0		0-0	0.0
12/ 7	vs. HOUSTON		Did	not pla	ay					
12/14	at New England		Did	not pla	ay					
12/21	vs. NEW ORLEANS			not pla	•					
12/28	at Atlanta	40		not pla			_			100.0
Totals		12	9	86	75.0	1	0	28	0-0	122.2
	ASSING of Puffolo	ATT	CMP	YDS	PCT	TD	INT	LG	SACK	S RTG
9/12 9/19	at Buffalo vs. DENVER			not pla not pla						
9/26	at Tennessee			not pla						
10/ 3	vs. INDIANAPOLIS			not pla	-					
10/10	at San Diego			not pla						
10/17	vs. KANSAS CITY			not pla						
10/24 10/31	at Indianapolis at Houston	2	2	not pla 28	100.0	0	0	20	0-0	118.8
11/14	vs. DETROIT *	36	19	198	52.8	2	0	36t	3-22	87.5
11/21	vs. TENNESSEE *	27	13	129	48.1	0	1	18	2-6	46.1
11/28	at Minnesota			not pla						
12/ 5	vs. PITTSBURGH			not pla						
12/12 12/19	vs. CHICAGO at Green Bay			not pla not pla						
12/19	vs. HOUSTON	7	4	19	57.1	0	0	12	1-7	62.2
1/ 2	at Oakland	·		not pla						02.2
Totals		72	38	374	52.8	2	1	36t	6-35	71.2
	ASSING	ATT	CMP	YDS	PCT	TD	INT	LG	SACK	S RTG
9/11	vs. SEATTLE			not pla						
9/18 9/25	at Indianapolis at New York Jets			not pla not pla						
10/ 2	vs. DENVER			not pla						
10/ 9	vs. CINCINNATI			not pla						
10/16	at Pittsburgh		Did							
				not pla						
10/30	at St. Louis		Did	not pla	ay					
11/ 6	at St. Louis vs. HOUSTON		Did Did	not pla not pla	ay ay					
	at St. Louis	0	Did Did	not pla	ay ay	0	0		0-0	0.0
11/ 6 11/13	at St. Louis vs. HOUSTON vs. BALTIMORE	0 26	Did Did Did	not pla not pla not pla	ay ay ay	0	0	 17	0-0 0-0	0.0 59.0
11/ 6 11/13 11/20 11/27 12/ 4	at St. Louis vs. HOUSTON vs. BALTIMORE at Tennessee at Arizona * at Cleveland *	26 20	Did Did O 12 11	not pla not pla not pla not pla 115 116	0.0 46.2 55.0	0	0	17 22	0-0 3-14	59.0 84.6
11/ 6 11/13 11/20 11/27 12/ 4 12/11	at St. Louis vs. HOUSTON vs. BALTIMORE at Tennessee at Arizona * at Cleveland * vs. INDIANAPOLIS *	26 20 35	Did Did 0 12 11 26	not pla not pla not pla 0 115 116 250	0.0 46.2 55.0 74.2	0 2 1	0 1 0	17 22 31	0-0 3-14 0-0	59.0 84.6 103.3
11/ 6 11/13 11/20 11/27 12/ 4 12/11 12/18	at St. Louis vs. HOUSTON vs. BALTIMORE at Tennessee at Arizona * at Cleveland * vs. INDIANAPOLIS * vs. SAN FRANCISCO	26 20 35 0 *40	Did Did 0 12 11 26 21	not pla not pla not pla 0 115 116 250 216	0.0 46.2 55.0 74.2 52.5	0 2 1 0	0 1 0 0	17 22 31 30	0-0 3-14 0-0 2-14	59.0 84.6 103.3 68.3
11/ 6 11/13 11/20 11/27 12/ 4 12/11 12/18 12/24	at St. Louis vs. HOUSTON vs. BALTIMORE at Tennessee at Arizona * at Cleveland * vs. INDIANAPOLIS * vs. SAN FRANCISCO at Houston *	26 20 35 0 *40 31	Did Did 0 12 11 26 21	not pla not pla not pla not pla 0 115 116 250 216 292	0.0 46.2 55.0 74.2 58.1	0 2 1 0 1	0 1 0 0	17 22 31 30 37	0-0 3-14 0-0 2-14 3-16	59.0 84.6 103.3 68.3 100.5
11/ 6 11/13 11/20 11/27 12/ 4 12/11 12/18 12/24 1/ 1	at St. Louis vs. HOUSTON vs. BALTIMORE at Tennessee at Arizona * at Cleveland * vs. INDIANAPOLIS * vs. SAN FRANCISCO at Houston *	26 20 35 35 31 16	Did Did 0 12 11 26 21 18	not pla not pla not pla 0 115 116 250 216 292 128	9 0.0 46.2 55.0 74.2 52.5 58.1 62.5	0 2 1 0 1 0	0 1 0 0	17 22 31 30 37 32	0-0 3-14 0-0 2-14 3-16 2-14	59.0 84.6 103.3 68.3 100.5 87.5
11/ 6 11/13 11/20 11/27 12/ 4 12/11 12/18 12/24	at St. Louis vs. HOUSTON vs. BALTIMORE at Tennessee at Arizona * at Cleveland * vs. INDIANAPOLIS * vs. SAN FRANCISCO at Houston *	26 20 35 0 *40 31	Did Did 0 12 11 26 21 18	not pla not pla not pla not pla 0 115 116 250 216 292	0.0 46.2 55.0 74.2 58.1	0 2 1 0 1	0 1 0 0 0	17 22 31 30 37	0-0 3-14 0-0 2-14 3-16	59.0 84.6 103.3 68.3 100.5
11/ 6 11/13 11/20 11/27 12/ 4 12/11 12/18 12/24 1/ 1 Totals	at St. Louis vs. HOUSTON vs. BALTIMORE at Tennessee at Arizona * at Cleveland * vs. INDIANAPOLIS * vs. SAN FRANCISCO at Houston * vs. TENNESSEE *	26 20 35 *40 31 16	Did Did 0 12 11 26 21 18 10	not pla not pla not pla 0 115 116 250 216 292 128	9 0.0 46.2 55.0 74.2 52.5 58.1 62.5	0 2 1 0 1 0 4	0 1 0 0 0 0	17 22 31 30 37 32 37 41	0-0 3-14 0-0 2-14 3-16 2-14 8-45 2-12	59.0 84.6 103.3 68.3 100.5 87.5
11/ 6 11/13 11/20 11/27 12/ 4 12/11 12/18 12/24 1/ 1 Totals 1/ 7	at St. Louis vs. HOUSTON vs. BALTIMORE at Tennessee at Arizona * at Cleveland * vs. INDIANAPOLIS * vs. SAN FRANCISCO at Houston * vs. TENNESSEE * at New England ASSING vs. DALLAS	26 20 35 *40 31 16 168	Did	not pla not pla not pla 0 115 116 250 216 292 128 1,117 68 YDS	24y 24y 24y 0.0 46.2 55.0 74.2 52.5 58.1 62.5 58.3 PCT	0 2 1 0 1 0 4	0 1 0 0 0 0 0	17 22 31 30 37 32 37 41	0-0 3-14 0-0 2-14 3-16 2-14 8-45 2-12	59.0 84.6 103.3 68.3 100.5 87.5 83.9 68.8
11/ 6 11/13 11/20 11/27 12/ 4 12/11 12/18 12/24 1/ 1 Totals 1/ 7 2006 P 9/10 9/18	at St. Louis vs. HOUSTON vs. BALTIMORE at Tennessee at Arizona * at Cleveland * vs. INDIANAPOLIS * vs. SAN FRANCISCO at Houston * vs. TENNESSEE * at New England ASSING vs. DALLAS vs. PITTSBURGH	26 20 35 *40 31 16 168	Did	not pla not pla not pla 0 115 116 250 216 292 128 1,117 68 YDS	24y 24y 0.0 46.2 55.0 74.2 52.5 58.1 62.5 58.3 PCT	0 2 1 0 1 0 4	0 1 0 0 0 0 0	17 22 31 30 37 32 37 41	0-0 3-14 0-0 2-14 3-16 2-14 8-45 2-12	59.0 84.6 103.3 68.3 100.5 87.5 83.9 68.8
11/ 6 11/13 11/20 11/27 12/ 4 12/11 12/18 12/24 1/ 1 Totals 1/ 7 2006 P 9/10 9/18 9/24	at St. Louis vs. HOUSTON vs. BALTIMORE at Tennessee at Arizona * at Cleveland * vs. INDIANAPOLIS * vs. SAN FRANCISCO at Houston * vs. TENNESSEE * at New England PASSING vs. DALLAS vs. PITTSBURGH at Indianapolis	26 20 35 *40 31 16 168	Did	not pla not pla not pla 0 115 116 250 216 292 128 1,117 68 YDS	1 Ay ay ay 0.0 46.2 55.0 74.2 52.5 58.1 62.5 58.3 PCT	0 2 1 0 1 0 4	0 1 0 0 0 0 0	17 22 31 30 37 32 37 41	0-0 3-14 0-0 2-14 3-16 2-14 8-45 2-12	59.0 84.6 103.3 68.3 100.5 87.5 83.9 68.8
11/ 6 11/13 11/20 11/27 12/ 4 12/11 12/18 12/24 1/ 1 Totals 1/ 7 2006 P 9/18 9/24 10/ 1	at St. Louis vs. HOUSTON vs. BALTIMORE at Tennessee at Arizona * at Cleveland * vs. INDIANAPOLIS * vs. SAN FRANCISCO at Houston * vs. TENNESSEE * at New England PASSING vs. DALLAS vs. PITTSBURGH at Indianapolis at Washington	26 20 35 35 40 31 16 168 8	Did	not pla not pla not pla 1 not pla 0 115 116 250 216 292 128 1,117 68 YDS not pla 1 not pla 1 not pla 1 not pla	949 40.0 46.2 55.0 74.2 52.5 58.1 62.5 58.3 PCT	0 2 1 0 1 0 4 0	0 1 0 0 0 0 0 1 0	17 22 31 30 37 32 37 41	0-0 3-14 0-0 2-14 3-16 2-14 8-45 2-12	59.0 84.6 103.3 68.3 100.5 87.5 83.9 68.8
11/ 6 11/13 11/20 11/27 12/ 4 12/11 12/18 12/24 Totals 1/ 7 2006 P 9/10 9/18 9/24	at St. Louis vs. HOUSTON vs. BALTIMORE at Tennessee at Arizona * at Cleveland * vs. INDIANAPOLIS * vs. SAN FRANCISCO at Houston * vs. TENNESSEE * at New England PASSING vs. DALLAS vs. PITTSBURGH at Indianapolis	26 20 35 35 40 31 16 168 8	Did Did Did O 12 11 26 21 18 10 98 3 CMP Did Did Did Did O 0	not pla not pla not pla 0 115 116 250 216 292 128 1,117 68 YDS	9 0.0 46.2 55.0 74.2 52.5 58.1 62.5 58.3 PCT	0 2 1 0 1 0 4	0 1 0 0 0 0 0	17 22 31 30 37 32 37 41	0-0 3-14 0-0 2-14 3-16 2-14 8-45 2-12	59.0 84.6 103.3 68.3 100.5 87.5 83.9 68.8
11/ 6 11/13 11/20 11/27 12/ 4 12/11 12/18 12/24 1/ 1 Totals 1/ 7 2006 P 9/10 9/18 9/24 10/ 1 10/ 8	at St. Louis vs. HOUSTON vs. BALTIMORE at Tennessee at Arizona * at Cleveland * vs. INDIANAPOLIS * vs. SAN FRANCISCO at Houston * vs. TENNESSEE * at New England PASSING vs. DALLAS vs. PITTSBURGH at Indianapolis at Washington vs. NEW YORK JETS	26 20 35 35 40 31 16 168 8	Did Did Did O 12 11 26 21 18 10 98 3 CMP Did Did Did Did O 0	not pla not pla not pla 0 115 116 250 216 292 128 1,117 68 YDS not pla not pla not pla not pla	9 0.0 46.2 55.0 74.2 52.5 58.1 62.5 58.3 PCT	0 2 1 0 1 0 4 0	0 1 0 0 0 0 0 1 0	17 22 31 30 37 32 37 41	0-0 3-14 0-0 2-14 3-16 2-14 8-45 2-12	59.0 84.6 103.3 68.3 100.5 87.5 83.9 68.8











11/	5 vs. TENNESSEE *	22	12	177	54.5	3	0	26	2-8	120.6
11/1	2 vs. HOUSTON *	34	15	214	44.1	0	4	36	2-10	25.5
11/2	0 vs. NEW YORK GIANTS	* 32	19	249	59.4	0	0	49	0-0	84.0
11/2	6 at Buffalo *	22	16	132	72.7	2	0	28	3-16	118.0
12/	3 at Miami *	22	16	229	72.7	2	0	33	4-26	136.4
12/1	0 vs. INDIANAPOLIS *	14	8	79	57.1	0	1	19	1-7	43.5
12/1	7 at Tennessee *	37	22	233	59.5	1	3	37	4-30	53.1
12/2	4 vs. NEW ENGLAND *	23	17	195	73.9	1	0	41	1-0	113.5
12/3	1 at Kansas City *	18	10	140	55.6	1	1	39	2-11	76.2
12/3 Tota		18 241	10 145	140 1,735	55.6 60.2	10	9	39 49	2-11 20-119	76.2 80.5
						1 10	9			
Tota							1 9 INT			80.5
Tota 2007	ls	241	145	1,735	60.2		·	49	20-119	80.5
Tota 2007	7 PASSING 9 vs. TENNESSEE *	241 ATT	145 CMP	1,735 YDS	60.2 PCT		INT	49 LG	20-119 SACK	80.5 S RTG
Tota 2007 9/	7 PASSING 9 vs. TENNESSEE * 6 vs. ATLANTA * 3 at Denver *	241 ATT 30 25 20	145 CMP 17	1,735 YDS 204	PCT 56.7 68.0 70.0	TD	<u>INT</u> 0	49 LG 47t	20-119 SACK 3-7	80.5 S RTG 88.8 117.4 109.2
2007 9/ 9/1 9/2 10/	7 PASSING 9 vs. TENNESSEE * 6 vs. ATLANTA * 3 at Denver * 7 at Kansas City *	241 ATT 30 25	145 CMP 17 17	1,735 YDS 204 272 154 218	PCT 56.7 68.0	TD 1 1	INT 0 0	49 LG 47t 33	20-119 SACK 3-7 4-21	80.5 S RTG 88.8 117.4 109.2 109.8
2007 9/ 9/1 9/2	7 PASSING 9 vs. TENNESSEE * 6 vs. ATLANTA * 3 at Denver * 7 at Kansas City *	241 ATT 30 25 20	145 CMP 17 17 14	1,735 YDS 204 272 154	PCT 56.7 68.0 70.0	TD 1 1 1 1	0 0 0	49 LG 47t 33 23	20-119 SACK 3-7 4-21 3-14	80.5 S RTG 88.8 117.4 109.2

3/10	VS. ALLANIA	20	17	212	00.0		U	00	4-21	117.4	
9/23	at Denver*	20	14	154	70.0	1	0	23	3-14	109.2	
10/ 7	at Kansas City *	27	20	218	74.1	1	0	40	4-17	109.8	
10/14	vs. HOUSTON *	34	22	221	64.7	2	0	27	1-8	102.7	
10/22	vs. INDIANAPOLIS *	12	8	72	66.7	0	0	22	1-6	82.6	
10/38	at Tampa Bay		Ir	nactive (a	ınkle)						
11/4	at New Orleans		Ir	nactive (a	ınkle)						
11/11	at Tennessee		Ir	nactive (3	rd QB)						
11/18	vs. SAN DIEGO *	24	15	189	62.5	2	0	36t	0-0	114.8	
11/25	vs. BUFFALO *	37	23	296	62.2	1	0	59t	1-4	96.2	
12/ 2	at Indianapolis *	29	24	257	82.8	2	1	35	3-14	112.2	
12/ 9	vs. CAROLINA *	36	20	230	55.6	2	0	27	0-0	93.5	
12/16	at Pittsburgh *	33	17	197	51.5	3	1	55t	0-0	87.6	
12/23	vs. OAKLAND *	18	11	199	61.1	2	1	43	1-8	113.0	
12/30	at Houston *		D	id not pl	ay						
Totals		325	208	2,509	64.0	18	3	59t	21-99	102.2	_
1/ 5	at Pittsburgh *	21	9	140	42.9	1	2	43t	4-46	41.9	
1/12	at New England *	33	22	278	66.7	2	1	34	1-8	100.3	

	DAVI	D GAR	RARD'S	PASSI	ng VS. 1	iiie Nie	L		
OPPONENT	GAMES	ATT	COMP	YDS	PCT	TD	INT	RATING	
Arizona	1	26	12	115	46.2	0	0	59.0	
Atlanta	1	25	17	272	68.0	1	0	117.4	
Buffalo	2	59	39	428	66.1	3	0	104.3	
Carolina	1	36	20	230	55.5	2	0	93.5	
Cleveland	1	20	11	116	55.0	2	1	84.6	
Denver	1	20	14	154	70.0	1	0	109.2	
Detroit	1	36	19	198	52.8	2	0	87.5	
Houston	5	108	61	774	56.5	3	4	72.8	
Kansas City	2	45	30	358	66.7	2	1	96.3	
Indianapolis	5	116	79	793	68.1	3	2	88.7	
Miami	1	22	16	229	72.7	2	0	136.4	
New England	1	23	17	195	73.9	1	0	113.5	
New York Giants	1	32	19	249	59.4	0	0	84.0	
New York Jets	2	0	0	0	0.0	0	0	0.0	
Oakland	1	18	11	199	61.1	2	1	113.0	
Philadelphia	1	17	10	87	58.8	0	0	72.4	
Pittsburgh	1	33	17	197	51.5	3	1	87.6	
San Francisco	1	40	21	216	52.5	0	0	68.3	
San Diego	1	24	15	189	62.5	2	0	114.8	
Tampa Bay	1	0	0	0	0.0	0	0	0.0	
Tennessee	9	164	93	1,053	56.7	7	6	75.1	

DAVID GARRARD'S TOUCHDOWN TARGETS									
PLAYER	TDS	PLAYER	TDS						
WR Reggie Williams	7	WR Dennis Northcutt	3						
WR Matt Jones	6	RB LaBrandon Toefield	1						
TE George Wrighster	5	RB Fred Taylor	1						
WR Jimmy Smith	4	WR John Broussard	1						
WR Ernest Wilford	4	RB/FB Greg Jones	1						
TE Marcedes Lewis	3	TOTAL	36						

GAMES PLAYED/STARTED: 2003 (8/0), 2004 (16/0), 2005 (16/0, 1/0), 2006 (16/0), 2007 (IR)

NFL TOTALS: 56 games, 0 starts

POSTSEASON TOTALS: 1 game, 0 starts

TRANSACTIONS: Originally drafted by Arizona in the sixth round (210 overall) of the 2003 draft ... Released by Arizona on 9/1/03 ... Signed to Arizona practice squad on 9/2/03 ... Signed off the Arizona practice squad on 10/29/03.

PRO: Sixth-year linebacker who re-signed with the team after missing the entire 2007 season on injured reserve ... Dominant special teams player who has served as a backup middle linebacker ... Has played in 56 career games with Jacksonville and has career totals of 23 tackles, one sack and one fumble recovery ... Ranked tied for sixth with DaveThomas in team history with 38 special teams tackles and led team in 2006 ... Signed by the Jaguars on Oct. 29, 2003 off the Arizona practice squad ... Waived in final cuts with Arizona after being drafted in the sixth round of the 2003 NFL draft ... Allocated to NFL Europe in 2005 by the Jaguars to the Rhein Fire ... Led team and was second in the league with 67 tackles ...

2007: Missed entire regular season after suffering a biceps injury in a preseason game at Green Bay and was placed on injured reserve on Aug. 26 ...

2006: Played in all 16 games for the third consecutive season ... Led team with 16 special teams tackles ... Recorded a career-high 16 tackles and one sack ... Recorded a special teams tackle in 14 of 16 games ... 10/8 vs. NYJ: Saw extensive action at LB and totaled six tackles and first career sack ... 11/5 vs. TEN: Played in 21 plays at LB and finished with four tackles, including one tackle for loss ...

2005: Appeared in all 16 games for the second consecutive season, playing primarily on special teams ... Ranked fifth on the team with nine special teams tackles for the season ... Finished season with seven tackles and one fumble recovery on defense ... 1/1 vs. TEN: Saw action on defense in the regular season finale at MLB and recorded six tackles (three solo)

and a fumble recovery in 39 plays. Also recorded season-high three special teams tackles ... 1/7 at NE: Recorded one special teams tackle in AFC Wild Card Playoff Game ...

2004: Appeared in all 16 games playing primarily on special teams ... Made six special teams tackles for the season ... 9/19 vs. DEN: Saw action on defense for seven plays at MLB and had two special teams tackles ...

2003: Appeared in eight games playing primarily on special teams ... Notched seven special teams tackles for the season ... 11/9 vs. IND: Played on special teams, making two tackles, one of them on the opening kickoff of his first NFL game ... 11/30 vs. TB: Played on special teams making one tackle and served as special teams captain.

COLLEGE: Earned All-SEC second-team honors as a senior as he tied for the team lead with 114 tackles ... Voted team's most valuable player as a junior middle linebacker ... Majored in special education.

PERSONAL: Married with son ... Lives in Macon, Ga. ... Attended Central (Macon, Ga.) High ... As a senior named 4-A all-state first-team by the Atlanta Journal-Constitution and the Georgia Sports Writers Association ... Named one of the top 50 in Georgia by the Atlanta Journal-Constitution and all-middle Georgia first-team as a junior and senior ... Also earned first-team All-City honors after being named team's captain as a senior, recording 105 tackles and two interceptions ... Played on the varsity basketball team and threw the shot put for the track team ... Selected to play in the 1998 Georgia-

Florida All-Star game ... Enjoys reading to elementary kids ... Along with NFL player George Foster, heads the Macon Kids A Priority Foundation in his hometown which consists of a Macon Kids Day each spring ... Enjoys working with special needs kids ... Attends team-sponsored

events such as Operation Blessing ... Supports programs of the Jacksonville Jaguars Foundation including Playbooks reading initiative ... Served as celebrity shopper for holiday shopping event benefitting local community agencies ... Full name: Antonio C. Gilbert.

TONY G	ILBERT'S	REG	ULAR SI	EASON	STA	TISTICS		
TACKLES	GP/GS	TKL	SOLO	ASST	ST	SACKS	FF	FR
2003 Jacksonville	8/ 0	0	0	0	7	0.0	0	0
2004 Jacksonville	16/ 0	0	0	0	6	0.0	0	0
2005 Jacksonville	16/ 0	7	3	4	9	0.0	0	1
2006 Jacksonville	16/ 0	16	12	4	16*	1.0	0	0
2007 Jacksonville	Injur	ed rese	erve (bice	eps)				
NFL totals: 5 years	56/ 0	23	15	8	38	1.0	0	1

TONY GILBERT'S POSTSEASON STATISTICS

TACKLES GP/GS **ASST** 2005 Jacksonville 1/0 0 0 * Team leader



GAMES PLAYED/STARTED: 2006 (6/0), 2007 (14/0, 2/0)

NFL TOTALS: 20 games, 0 starts

POSTSEASON TOTALS: 2 games, 0 starts

TRANSACTIONS: Originally drafted in the fifth round (160th overall) of the 2006 draft.

PRO: Moving to OLB after two seasons at DE ... Has played in 20 games in first two seasons and totaled 5.5 sacks ... Finished with two multi-sack games in 2007 ... Played in six games as a rookie before being placed on injured reserve with a groin injury ... Had sacks in back-to-back games in 2006 ... Drafted in fifth round of 2006 NFL Draft, the first Illinois State player to be drafted by the Jaguars ... Was runner-up for Buck Buchanan Award, presented annually to the top defensive player in Division I-A football ...

2007: Appeared in a career-high 14 games at DE and also saw action on special teams ... Finished with 13 tackles (11 solo), a career-high 3.5 sacks, one fumble recovery and 14 QB pressures ... 3.5 sacks ranked tied for third on team and helped team rank tied for fourth in AFC with 37 sacks ... Added nine special teams tackles ... 9/16 vs. ATL: Saw action on 15 plays and recorded 1.5 sacks and four solo tackles. Sacked Joey Harrington twice in the fourth quarter with losses of eight and three yards. Second sack was split with Marcus Stroud ... 9/23 at DEN: Played 13 snaps and had three QB pressures ... 10/14 at HOU: Saw action on 31 plays and was credited with a punt return and a fumble when a punt hit him ... Inactive on 10/22 vs. IND (foot) and 11/11 at TEN (hamstring) ... 12/16 at PIT: Played 21 snaps at DE and registered career-high two sacks of Ben Roethlisberger with four solo tackles and one QB pressure ... 12/23 vs. OAK: Recovered a fumble that led to a Jaguars touchdown ... 1/5 at PIT: Saw action on special teams and at DE in AFC Wild Card Game and made two tackles (one solo) and one special teams tackle ... 1/12 at NE: Saw action on special teams in AFC Divisional Playoff Game ...

2006: Played in six games before he was placed on injured reserve on Nov. 8 with a groin injury ... Finished with eight tackles

he played on the basketball team in the preseason .. Appeared in 10 games as a reserve defensive end for Purdue in 2002 ... Was medical redshirt as a freshman ... Majored in political science.

(seven solo), two sacks and three special teams tackles ... Started the preseason at linebacker before making move to collegiate position of defensive end ... 10/22 at HOU: Saw action at DE on five plays and recorded a sack of David Carr ... 10/29 at PHI: Followed with four tackles, one sack and one QB pressure. Became first Jaguars rookie since John Henderson in 2002 to have a sack in back-to-back

COLLEGE: Began career at Purdue before transferring and playing his final two seasons at Illinois State ... Was runner-up as a senior for Buck Buchanan Award, presented annually to the top defensive player in I-AA football ... Ranked second in the nation with 17 sacks as a senior, setting school and Gateway Conference record ...Set school and conference record with five sacks vs. Northern Iowa ... Played in eight games with five starts as a junior and led team with 12 tackles for loss ... Spent 2003 season at Lewis and Clark Community College in Godfrey, III., where PERSONAL: Single ... Lives in Alton, III. ... Attended Jersey (Godfrey, III.) High ... Recorded career totals of 159 tackles, three sacks, 12 passes defensed, two interceptions and two fumble recoveries ... Selected as first-team all-state and allconference as a senior ... Named Metro East Area Player of the Year by St. Louis Post-Dispatch in 2000 ... Saw action as quarterback, wide receiver and defensive end ... Also excelled in basketball and track ... Active participant of the Jaguars Rookie Club in 2006 ... Supports and attends team sponsored events like Jaguars Taste of the NFL dinner ... Made frequent visits to elementary and middle schools to read and participate in field activities ... Supports the YMCA's healthy kids day initiative ... Full name: Brent Lee Hawkins.

BRENT HAWKINS' REGULAR SEASON STATISTICS

TACKLES	GP/GS	TKL	SOLO	ASST	ST	SACKS	FF	FR
2006 Jacksonville	6/ 0	8	7	1	3	2.0	0	0
2007 Jacksonville	14/ 0	13	11	2	9	3.5	0	1
NFL totals: 2 years	20/0	21	18	3	12	5.5	0	1

Brent Hawkins' Postseason Statistics

TACKLES 2007 Jacksonville GP/GS TKL SOLO ASST ST SACKS FF FR 2/ 0 2 Λ



GAMES PLAYED/STARTED: 2001 (6/2), 2002 (9/0), 2003 (16/2, 1/0), 2004 (16/15, 1/1), 2005 (15/15, 1/1), 2006 (1/1), 2007 (12/10, 2/0)

NFL TOTALS: 75 games, 45 starts

JAGUARS TOTALS: 28 games, 26 starts POSTSEASON TOTALS: 5 games, 2 starts

TRANSACTIONS: Originally drafted by Denver in the third round (87th overall) of the 2001 draft ... Signed by Jacksonville as an unrestricted free agent on 3/2/05.

PRO: Eighth-year defensive end who has recorded 34 career sacks ... Career totals include 210 tackles (163 solo), six forced fumbles, four fumble recoveries and one interception ... Has started 45 of 75

games and has at least three sacks in five of seven seasons ... Returned to action in 2007 after missing 15 games in 2006 with Achilles tendon injury suffered against Dallas in the season-opener ... Registered DAMMARD

215

A

63

32

a team-high 8.5 sacks in 2005 in his first season with the Jaguars ...Signed with the Jaguars in 2005 as an unrestricted free agent after spending four seasons with Denver... Recorded a 76-yard interception return at New Orleans in 2004 that marked the longest non-scoring interception return in Broncos history ... Totaled two three-sack games in career and tied a Broncos rookie record with his three sacks against Seattle in 2001 ... Has eight multisack games and has recorded more sacks against Tennessee (5.5 sacks) than any other team ...Third-round pick of the Broncos in 2001 ...

2007: Played in 12 games with 10 starts ... Missed four games with injuries ... Totaled 24 tackles (23 solo), 3.5 sacks, two tackles for loss, one forced fumble and 18 QB pressures (fourth on team) ... 3.5 sacks ranked tied for third on team and helped team rank tied for fourth in AFC with 37 sacks ... 9/9 vs. TEN: Recorded three solo tackles including one tackle for loss ... 9/23 at DEN: Had five solo tackles, one for a loss, one sack and two QB pressures ... 10/14 vs. HOU: Inactive (hamstring) ... 10/22 vs. IND: Saw action on 35 plays and made four solo tackles and three QB pressures ... 11/11 at TEN: Collected a season-high 2.5 sacks of Vince Young along with eight tackles (seven solo), one forced fumble and one pass defensed. The 2.5 sacks tied for the second-most of his career ... Was inactive 12/9 vs. CAR, 12/16 at PIT and 12/23 vs. OAK with groin injury ... 12/30 at HOU: Returned to starting lineup in regular season finale and had one solo tackle and two QB pressures ... 1/5 at PIT: Saw extensive action in defensive line rotation in AFC Wild Card Game and registered four tackles (two solo), one for a loss and one QB pressure ... 1/12 at NE: Made two solo tackles in reserve role in AFC Divisional Playoff Game ...

2006: Started at left defensive end on Sept. 10 against Dallas in the season-opener. Left game in the third quarter with a torn Achilles tendon and was placed on injured reserve on Sept. 12 ...

2005: Started all 15 games he played in his first season with the Jaguars and started playoff game at New England ... Led Jaguars with 8.5 sacks, the highest total by a Jaguars player since 2001 ... Also led team with 57 QB pressures and had 49 tackles (39 solo), four passes defensed, two forced fumbles and one fumble recovery ... 9/11 vs. SEA: In first game as a Jaguar, recorded a sack of Matt Hasselbeck, a season-high nine QB pres-

sures and a forced fumble ... 9/25 vs. NYJ: Notched one sack and one forced fumble ... 10/2 vs. DEN: Registered 1.5 sacks of Jake Plummer ... 10/16 at PIT: Posted season-high two sacks of Tommy Maddox ... 12/11 vs. IND: Tied season-high with two sacks of Peyton Manning ... 1/7 at NE: Started against Patriots in AFC Wild Card Game and recorded a sack of Tom Brady and forced one fumble ...

2004: Played in all 16 games with 15 starts, and led the Broncos in sacks with 10.5 ... Sack total set career-high and ranked third in the AFC ... Finished with career-best 60 tackles (45 solo), one 76-yard interception return, five passes defensed, one forced fumble and one fumble recovery ... Posted a four-game streak with at least one sack to mark the longest such streak by a Bronco since 1996 (DE Alfred Williams) ... 9/19 at JAX: Totaled six tackles and one sack against Jaguars ... 11/21 at NO: Made first career interception in the fourth quarter and took it 76 yards to the Saints' five-yard line. His 76-yard interception return was the longest non-scoring interception return in team history and was the fourth longest overall interception return by a Bronco ... 12/25 at TEN: Tallied three sacks, tying a career-high set Dec. 9, 2001 vs. Seattle ... 1/9 at IND: Recorded the teams' only sack in their AFC Wild Card Game ...

2003: Played in all 16 games with two starts ... Registered 44 tackles (32 solo) with a then career-high 8.5 sacks ... Added five passes defensed, two forced fumbles and two fumble recoveries ... 9/7 vs. CIN: Posted one sack and had eight tackles while adding a pass defensed, a forced fumble and recovered a fumble ... 9/22 vs. OAK: Made first start of the season and collected a season-high 2.5 sacks ... 1/9 at IND: Made three solo tackles and one fumble recovery in AFC Wild Card Game ...

2002: Played in a reserve role in nine games and made 10 tackles (seven solo) before being placed on injured reserve with a fractured right hand on Dec. 4 ... Was declared inactive for three games ...

2001: Played in each of the final six games as a rookie after being declared inactive for the first 10 ... Totaled 22 tackles (16 solo) with three sacks ... 11/22 at DAL: Played in first NFL game and had two solo tackles ... 12/9 vs. SEA: Registered a career-high three sacks in a reserve role, the most sacks in a game by a Bronco in 2001. The three sacks tied the franchise record for a rookie held by Rulon Jones ...

COLLEGE: Three-year starter who never

missed a game (44 games with 33 starts) ... Totaled 229 career tackles (147 solo), 16.5 sacks, four passes defensed, five forced fumbles and five fumble recoveries ... Earned First-Team All-Big 12 honors as a senior ... Majored in sociology.

PERSONAL: Single ... Lives in Chicago. ... All-America selection by Reebok, Prep Football Report and Super Prep at Thornridge High in Dolton, Ill., as a senior ... Named one of the top players nationally by Prep Football Report and earned first-team All-State honors ... Also played tight end and served as the team's punter, as well as lettering in basketball, earning All-Conference honors as a junior and a sen-


ior ... Also lettered in track ... Served as celebrity spokesperson for Prostate Cancer Awareness along with teammate Maurice Williams for two consecutive seasons ... Supports programs of the Jacksonville Jaguars Foundation including the Playbooks reading initiative ... Participated in Children's Miracle Network fundraiser as a celebrity waiter ... Actively supports the charitable efforts of his teammates ... Served as a celebrity shopper for teammate's holiday shopping event benefiting local community agencies ... Full name: Reginald Joseph Hayward Jr.

REGGIE I	JAYWAI:	D'S R	EGULAF	i SEAS	DN S	TATIST(CS	
TACKLES	GP/GS	TKL	SOLO	ASST	ST	SACKS	FF	FR
2001 Denver	6/ 2	22	16	6	0	3.0	0	0
2002 Denver	9/ 0	10	7	3	0	0.0	0	0
2003 Denver	16/ 2	44	32	12	0	8.5	2	2
2004 Denver	16/15	60	45	15	0	*10.5	1	1
2005 Jacksonville	15/15	49	39	10	0	*8.5	2	1
2006 Jacksonville	1/ 1	1	1	0	0	0.0	0	0
2007 Jacksonville	12/10	24	23	1	0	3.5	1	0
NFL totals: 7 years	75/45	210	163	47	0	34.0	6	4
Jaguars totals: 3 yrs	28/26	74	63	11	0	12.0	3	1
INTERCEPTIONS	GP/GS	NO	YDS	AVG	LG	TD		
2004 Denver	16/15	1	76	76.0	76	0		

IACKLES	GP/G5	IKL	SULU	A551	21	SACKS		FK	
2003 Denver	1/ 0	3	3	0	0	0.0	0	1	
2004 Denver	1/ 1	2	2	0	0	1.0	0	0	
2005 Jacksonville	1/ 1	3	2	1	0	1.0	1	0	
2007 Jacksonville	2/ 0	6	4	2	0	0.0	0	0	
NFL totals: 7 years	5/ 2	14	11	3	0	2.0	1	1	

^{*} Team leader # Shared team lead

THE TURNSTILE COUNT										
TOP HOME ATTENDANCES										
ATTENDANCE	DATE	OPPONENT	W/L	SCORE						
76,877	Dec. 5, 2004	Pittsburgh Steelers	L	16-17						
75,206	Jan. 23, 2000 *	Tennessee Titans	L	14-33						
75,173	Jan. 15, 2000 *	Miami Dolphins	W	62-7						
74,143	Dec. 28, 1998	Pittsburgh Steelers	W	21-3						
74,051	Oct. 12, 1998									
73,446	Dec. 7, 1997	New England Patriots	L	20-26						
	TOP R	OAD ATTENDANCES								
ATTENDANCE	DATE	OPPONENT	W/L	SCORE						
89,450	Oct. 1, 2006	Washington Redskins	L (ot)	30-36						
78,817	Jan. 10, 1999 *	New York Jets	L	24-34						
78,337	Nov. 3, 2002	New York Giants	L	24-17						
78,216	Oct. 11, 1999	New York Jets	W	16-6						
77,934	Sept. 15, 2002	Kansas City Chiefs	W	23-16						
77,924	Dec. 23, 2000	New York Giants	L	25-28						
		* Playoff game								



OHN HENDERSON

6-7 • 335 LBS. • TENNESSEE • EXP. 7TH YEAR BORN JANUARY 9, 1979 • NASHVILLE, TENNESSEE ACQ. 1ST ROUND OF 2002 DRAFT

GAMES PLAYED/STARTED: 2002 (16/13), 2003 (16/16), 2004 (16/16), 2005 (16/15, 1/1), 2006 (16/16), 2007 (15/15, 2/2)

NFL TOTALS: 95 games, 91 starts

POSTSEASON TOTALS: 3 games, 3 starts

TRANSACTIONS: Originally drafted in the first round (ninth overall) of the 2002 draft.



PRO: Two-time Pro Bowl tackle who has played in 95 games with 91 starts over six seasons ... Anchors the interior of the Jaquars defensive line and is a menace to opposing running backs ... Ranked fifth in franchise history with 24 sacks and has three multi-sack games ... Career totals include 451 tackles (349 solo), four forced fumbles, three fumble recoveries, 124 QB pressures and 34 tackles for loss ... Missed the first game of his career in 2007 with a head injury ending a streak of 82 consecutive games played with 78 starts ... Recorded a sack in back-to-back postseason games in 2007 ... Played major role on defense that ranked fourth in the NFL from 2003-07 as they allowed 300.1 yards per game and 18.2 points per game ... Jaguars posted the NFL's fourth-best rushing defense in 2006, the second-highest ranking in team history ... Earned first trip to the Pro Bowl in 2004 and also earned a spot in 2006 ... Has more sacks against Houston (5.5) than any other team ... Jaguars No. 1 draft choice in 2002, tied a single-game record with three sacks in his first NFL start and finished with 6.5 sacks for the year (tops among rookie defensive tackles) ... Highest-drafted defensive lineman in franchise history ... Outland Trophy winner in 2000, would have been selected among top five picks in 2001 draft but returned for senior year to have a chance to win NCAA national championship ...

2007: Started all 15 games played, the most starts by a defensive lineman ... Missed first career game 9/23 at DEN with a concussion, ending a streak of 82 consecutive games played ... Finished season with 49 tackles (38 solo), two sacks, four passes defensed, two tackles for loss, one forced fumble and 13 QB pressures ... 49

tackles ranked second among defensive linemen ... Registered a sack in both playoff games ... Anchor of defense that ranked sixth in the AFC, 12th in the NFL, as they allowed 313.8 yards per game ... Unit held opponents to 17 points or less in 10 of 16 games, tied for the most in the NFL (New England, Green Bay, San Diego) ... 9/9 vs. TEN: Had seven solo tackles in season-opener ... 9/16 vs. ATL: Posted first sack of the season. Left game after suffering a blow to the head ... 10/14 vs. HOU: Recorded four tackles (three solo), two for a loss and one pass defensed in 80th career start ... 10/28 at TB: Had three QB pressures including a hit on Jeff Garcia that forced an interception caught by Sammy Knight ... 11/4 at NO: Made three tackles (two solo), four QB pressures and one pass defensed ... 12/2 at IND: Registered season-high eight tackles (six solo) ... 12/9 vs. CAR: Forced a fumble off DeShaun Foster which was recovered by Daryl Smith ... 12/16 at PIT: Recorded second sack of the season as he finished with six tackles (four solo) ... 1/5 at PIT: Started at DT in AFC Wild Card Game and collected his first career postseason sack. Left game in the first quarter with a hamstring injury and did not play in the second half ... 1/12 at NE: Made nine tackles (eight solo) with one sack in AFC Divisional Playoff Game ...

2006: Started all 16 games for the third time in five seasons ... Registered 64 tackles (52 solo), 3.5 sacks, six tackles for loss, seven passes defensed and 12 QB pressures ... Anchored a Jaguars defense that finished second in the NFL, the highest ranking in team history ... Ranked fifth among AFC defensive tackles in sacks ... 9/18 at PIT: Sacked Ben Roethlisberger ... 9/24 at IND: Recorded a sack for the second consecutive game as he sacked Peyton Manning, becoming only the fifth Jaguar to record at least 20 career sacks ... 10/1 at WAS: Tallied season-high nine tackles along with two QB pressures ... 10/8 vs. NYJ: Registered one sack ... 10/29 at PHI: Split a sack ... 12/24 vs. NE: Surpassed 400 career tackles ...

2005: Made 15 starts and played in all 16 games for the fourth consecutive season ... Led the defensive line with 83 tackles (62 solo) which ranked fifth on the team ... Finished tied for third on the team with nine passes defensed and 20 QB pressures ... Also recorded three sacks, four tackles for loss and one forced fumble ... 9/18 at IND: Tallied season-high 12 tackles (eight solo), two for a loss and two passes defensed ... 12/4 at CLE: Recorded first sack of the season off Charlie Frye along with eight solo tackles ... 12/24 at HOU: Had two sacks of David Carr and forced a fumble along with seven tackles ... 1/7 at NE: Made five tackles (two solo), one for a loss in AFC Divisional Playoff Game ...

2004: Started all 16 games for the second consecutive season and ranked fourth on the team with a career-high 98 tackles (78 solo) ... Tied for the team lead with 5.5 sacks along with Greg Favors ... Also had 39 QB pressures, five passes defensed, five tackles for loss and recovered a fumble ... 9/26 at TEN: Recorded seven tackles, six QB pressures and a half sack ... 11/17 vs. DET: Received defensive game ball with seven tackles, one pass defensed and three pressures ... 11/28 at MIN: Registered second career multi-sack game with two sacks of Daunte Culpepper along with nine tackles ... 12/12 vs. CHI: Received second defensive game ball of the season, tallying 10 tackles, one tackle for loss, one sack and two pressures ... 12/26 vs. HOU: Set season-high with 11 tackles (seven solo), one sack of David Carr and two pressures in home seasonfinale ... 1/2 at OAK: Recovered a fumble in season-finale ...

2003: Started all 16 games for the first time in career ... Ranked sixth on team with 77 tackles (60 solo), 3.5 sacks (tied for third) and 33 QB pressures ... Led team with 13 tackles for loss ... 9/28 at HOU: Had most productive game, making 12 tackles (six solo), including a half sack (of David Carr), two tackles for loss, two passes defensed and a forced fumble ... 10/12 vs. MIA: Recorded forced fumble (first of career) and made four solo tackles ...

2002: Played in all 16 games as a rookie,

making 13 starts ... Totaled 79 tackles and 6.5 sacks (tied for lead with Marcus Stroud) ... Led all NFL rookie defensive tackles in sacks ... Added six passes defensed, four tackles for loss, eight QB pressures, one fumble recovery and a blocked field goal attempt ... 10/6 vs. PHI: Made three sacks in his first NFL start, tying a single-game record, along with seven tackles.

COLLEGE: Three-year starter who finished with 165 career tackles (130 solo) and 20.5 sacks, fifth on the school's all-time list ... Also registered 39 stops behind the line and deflected seven passes, while recovering five fumbles and causing four others ... Played in three bowl games: 2001 Citrus, 2000 Cotton and 1999 Fiesta ... Consensus All-America first-team team selection as a senior ... Started 10 games at left defensive tackle and recorded 48 tackles (33 solo) with 4.5 sacks and nine tackles for loss ... Outland Trophy Winner as a junior along with All-America firstteam selection by Associated Press ... Recorded 71 tackles (64 solo) with a career-high 12 sacks (third-best total in school history) and 21 tackles for loss ... Only Jonathan Brown (13.5 in 1997) and Reggie White (15 in 1983) had more sacks in a season at Tennessee ... Started the last seven games at left defensive tackle as a sophomore and finished with 43 tackles (30 solo) and four sacks ... As a partial qualifier as a freshman in 1998, was a member of the squad but ineligible for competition ... Majored in psychology.

PERSONAL: Married (Alivian Cawley) with a son, Ja'Mari (5) and daughter, Talia (3) ... Lives in Jacksonville ... Attended Pearl-Cohn High in Nashville, where he was an All-America selection as a senior in 1997 by Parade, USA Today, Blue Chip Illustrated, National Recruiting Advisor and Super Prep ... Ranked No. 7 in The Sporting NewsTop 100 ... Ranked No. 1 in state by Knoxville News-Sentinel and Chattanooga Times ... First-team All-State as picked by the Associated Press and state sports writers ... All-District, All-Region and All-Metro pick ... Named Gatorade Player of the Year for Tennessee ... Selected to play in Tennessee-Kentucky All-Star game ... As a senior, made 150 tackles and two sacks ... Also played tight end, catching 45 passes for 560 yards and 11 touchdowns ... School won back-toback state championships his final two years ... All-State as a junior, making 145 tackles and 15 sacks, while adding 37 catches for 470 yards and nineTDs at tight end ... All-State in basketball, but was

injured much of his senior season ... Owns and operates clothing store, 4Big Men by Big Hen, in Jacksonville (www.4bigmen.com) ... Through his partnership with Baptist Heart Hospital in 2006, Henderson taped a PSA encouraging people to keep a healthy heart ... Supports the Jacksonville Jaguars Foundation Playbooks reading initiative ... Actively supports the charitable efforts of his teammates ... Visited several local libraries during rookie season to promote Jaguars Foundation reading initiative ... Has volunteered with Big Brothers and

Big Sisters ... In 2003, participated in the Campbell's Chunky Soup "Tackling Hunger" program, donating 427 cans of soup to Second Harvest Food Bank ... Featured with teammates Rob Meier and Paul Spicer on 2006 cover of BellSouth Yellow Pages in Jacksonville ... Served as celebrity shopper in inaugural Shop With the Jaguars holiday event benefitting local community agencies ... Full name: John Nathan Henderson.

JOHN HENDERSON'S REGULAR SEASON STATISTICS								
TACKLES	GP/GS	TKL	SOLO	ASST	ST	SACKS	FF	FR
2002 Jacksonville	16/13	79	59	20	0	6.5	0	1
2003 Jacksonville	16/16	77	60	17	0	3.5	2	1
2004 Jacksonville	16/16	98	78	20	0	5.5	0	1
2005 Jacksonville	16/15	83	62	21	0	3.0	1	0
2006 Jacksonville	16/16	64	52	12	0	3.5	0	0
2007 Jacksonville	15/15	49	38	11	0	2.0	1	0
NFL totals: 6 years	95/91	450	349	101	0	24.0	4	3

ADDITIONAL STATISTICS: 1 blocked field goal in 2002

JOHN .	HENDERS	SON'S	POSTS	EASON	ST!	TISTICS			
TACKLES	GP/GS	TKL	SOLO	ASST	ST	SACKS	FF	FR	
2005 Jacksonville	1/ 1	5	2	3	0	0.0	0	0	
2007 Jacksonville	2/2	11	10	1	0	2.0	0	0	
NFL totals: 6 years	3/ 3	16	12	4	0	2.0	0	0	_



GAMES PLAYED/STARTED: 2006 (14/11), 2007 (13/11, 2/1)

NFL TOTALS: 27 games, 22 starts

POSTSEASON TOTALS: 2 games, 1 start

TRANSACTIONS: Originally drafted in the third round (80th overall) of the 2006 draft.

PRO: Young and promising linebacker who has started 22 of 27 career games ... Former third round pick has mix of power and speed at the outside linebacker position ... Has tallied 182 tackles, 2.5 sacks and two interceptions including his first touchdown off an interception last season ... As a rookie, ranked second on the team and fourth among NFL rookies with 117 tackles ... Total of 117 tackles ranked third in team history for rookies behind Bryan

Schwartz (161, 1995) and Kevin Hardy (130, 1996) ... Named NFL's Defensive Rookie of the Month for November ... First Oklahoma player drafted by the Jaguars ... Nephew of former Dallas Cowboys running back Robert Newhouse ...

2007: Started 11 of his 13 games after missing the first three games of the season with an ankle sprain ... Ranked tied for eighth on the squad with 65 tackles (41 solo) and added one sack and one inter-

ception which was returned for a touchdown ... 11/11 at TEN: Started at OLB and recorded three tackles and a sack of Vince Young ... 12/2 at IND: Started at OLB and registered nine tackles and one for a loss ... 12/9 vs. CAR: Started at OLB and returned an interception off Vinny Testaverde 39 yards for a touchdown ... Recorded seven tackles in both postseason games ...

2006: Played in 14 games with 11 starts ... Ranked second on team with 117 tackles along with 1.5 sacks and one INT ... Was inactive for first two games ... Moved into the starting lineup in week six following season-ending injury to Mike Peterson ... 10/22 at HOU: Started first career game and recorded nine tackles ... 10/29 at PHI: Recorded first career sack and added 10 tackles and one pass defensed ... 11/5 vs. TEN: Had best game of the season as he led team with a career-high 14 tackles while playing all 70 plays ... 11/20 vs. NYG: Tied for team-lead with 10 tackles and picked off Eli Manning for first career interception ... 12/10 vs. IND: Registered eight tackles and tied for a team-high with three passes defensed ... 12/17 at TEN: Split a sack and led team with nine tackles ... 12/24 vs. NE: Had 13 tackles.

college: Two-year starter under head coach Bob Stoops ... Started 22 of 46 games and recorded 127 tackles (77 solo), seven sacks, 16 tackles for loss, five interceptions, four forced fumbles and two fumble recoveries ... Was named All-Big 12 Conference second-team by the coaches as a senior ... Started all 11 games as a senior and was team captain ... Graduated with a degree in sociology-criminology.

PERSONAL: Single ... Lives in Longview, Texas ... Attended Hallsville (Texas) High ... Rated sixth-best linebacker in the Midlands by Prep Star as a senior ... Registered 100 tackles, three forced fumbles and one interception ... Inducted into "H" (Hallsville) Association Hall of Fame in May of 2005 ... Was first-team all-district (Class 17-4A) as senior ... Active participant of the Jaguars Rookie Club in 2006 ... Attended Jaguars Taste of the NFL dinner, Jaguars annual golf tournament, Food Drive Kick-off and Hometown Huddle ... Participates in a variety of community outreach activities including visits to elementary and middle schools to promote reading ... Served as celebrity shopper for holiday shopping event benefitting local community agencies ... Nickname is "Country" ... Full name: Clint Ingram.

|--|

TACKLES	GP/GS	TKL	SOLO	ASST	ST	SACKS	FF	FR
2006 Jacksonville	14/11	117	67	50	4	1.5	0	0
2007 Jacksonville	13/11	65	41	24	2	1.0	0	0
NFL totals: 2 years	27/22	182	108	74	6	2.5	0	0
INTERCEPTIONS	GP/GS	NO	YDS	AVG	LG	TD		
2006 Jacksonville	GP/GS 14/11	NO	YDS 0	0.0	0	0		
		NO 1 1				0 1		


CLINT INGRAM'S POSTSEASON STATISTICS

TACKLES	GP/GS	TKL	SOLO	ASST	ST	SACKS	FF	FR
2007 Jacksonville	2/1	14	9	5	0	0.0	0	0

JAGUARS DEFENSIVE SCORES

In 13 seasons, the Jaguars have scored 16 regular season touchdowns on defense and three in the playoffs. Here are the eight scored under Jack Del Rio (* denotes playoff game).

DATE	OPPONENT	PLAYER	SCORE
Nov. 2, 2003	at Baltimore	Akin Ayodele	15-yard fumble return
Oct. 16, 2005	at Pittsburgh	Rashean Mathis	41-yard interception return
Nov. 13, 2005	vs. Baltimore	Mike Peterson	26-yard interception return
Nov. 5, 2006	vs. Tennessee	Scott Starks	55-yard interception return
Oct. 28, 2007	at Tampa Bay	Aaron Glenn	28-yard interception return
Dec. 9, 2007	vs. Carolina	Clint Ingram	39-yard interception return
Oct. 14, 2007	vs. Houston	Daryl Smith	77-yard fumble return
Jan. 5, 2008	at Plttsburgh*	Rashean Mathis	63-yard interception return





6-0 • 235 LBS. • COLORADO • EXP. 3RD YEAR BORN MARCH 8, 1984 • HOUSTON, TEXAS ACQ. ROOKIE FREE AGENT 2006

GAMES PLAYED/STARTED: 2006 (12/0), 2007 (16/1, 2/0)

NFL TOTALS: 28 games, 1 start

POSTSEASON TOTALS: 2 games, 0 starts

TRANSACTIONS: Signed as an undrafted rookie 4/30/06.

PRO: Valuable contributor to special teams unit and reserve at linebacker ... Third-year linebacker played in all 16 games last season after seeing action in 12 as an undrafted rookie in 2006 ... Ranked second on team in 2007 with 22 special teams tackles behind only Chad Nkang's 30 and recorded one fumble recovery ... Started first career game at MLB in regular season finale ... Ranked fifth on the team with 10 special teams tackles as a rookie ... Spent first two weeks of rookie season on practice squad before being promoted to active roster ... Originally signed as undrafted free agent from Colorado ...

2007: Played in all 16 games for the first time in career and made first start in regular season finale at Houston ... Ranked second on the team with 22 special teams tackles and added one fumble recovery ... Tallied 17 tackles (10 solo) and one forced fumble on defense ... 9/9 vs. TEN: Registered a forced fumble in season opener on defense and two special teams tackles ... 9/23 at DEN: Recovered a fumble on special teams which led to a field goal ... 10/28 at TB: Recorded a team-high three special teams tackles ... 12/30 at HOU: Started first career game at MLB in place of rested Daryl Smith and led team with nine tackles ... Saw action in both postseason games ... 1/5 at PIT: Saw action on special teams in AFC Wild Card Game and tied for team-lead with two

tackles ... 1/12: Saw action on special teams and on three plays on defense in AFC Divisional Playoff Game and recorded two assisted tackles ...

2006: Played in 12 games mainly on special teams ... Signed to the active roster from the practice squad on Sept. 22 ... Ranked fifth on the team with 10 special teams tackles ... 11/24 at IND: Saw first career action ... 10/8 vs. NYJ: Played as reserve LB and recorded four tackles (three solo) along with one special teams tackle ... 10/22 at HOU: Saw action on defense for 14 plays and had one solo tackle ... 11/5 vs. TEN: Tied for team-lead with two special teams tackles ... 12/17 at TEN: Was inactive ... 12/24 vs. NE: Had two special teams tackles.

COLLEGE:Two-year starter at Colorado and finished with 216 tackles, 23 sacks and five interceptions ... Earned All-Big 12 Conference honors as a senior after recording 65 tackles, five sacks and eight fumble recoveries ... Majored in economics.

PERSONAL: Single ... Lives in Houston, Texas. ... Attended Worthing High in Houston ... Earned All-League honors three straight years ... Also lettered in track, basketball and swimming ... Distant cousin of former NFL player Russell Maryland ... Active participant of the Jaguars Rookie Club in 2006 ... Supports team initiatives ... Full name: Brian lwuh.

BRIAN IWUH'S REGULAR SEASON STATISTICS

TACKLES	GP/GS	TKL	SOLO	ASST	ST	SACKS	FF	FR
2006 Jacksonville	12/0	7	4	3	10	0.0	0	0
2007 Jacksonville	16/ 1	17	10	7	22	0.0	1	1
NFL totals: 2 years	28/ 1	24	14	10	32	0.0	1	1

BRIAN IWUH'S POSTSEASON STATISTICS

 TACKLES
 GP/GS
 TKL
 SOLO
 ASST
 ST
 SACKS
 FF
 FR

 2007
 Jacksonville
 2/0
 2
 0
 2
 3
 0.0
 0
 0



JONES FULLBACK/RUNNING BACK

6-1 • 254 LBS. • FLORIDA STATE • EXP. 5TH YEAR BORN MAY 9, 1981 • COLUMBIA, SOUTH CAROLINA ACQ. 2ND ROUND OF 2004 DRAFT

GAMES PLAYED/STARTED: 2004 (16/3), 2005 (14/13, 1/1), 2006 (IR), 2007 (16/11, 2/2)

NFL TOTALS: 46 games, 27 starts

POSTSEASON TOTALS: 3 games, 3 starts

TRANSACTIONS: Originally drafted in the second round (55th overall) of the 2004 draft.

PRO: Strong, physical back who can play both fullback and running back ... Resigned with the Jaguars in February ... Has started 27 of 46 games ... Career totals include 255 carries for 856 yards and nine touchdowns along with 24 receptions for 177 yards and two touchdowns ... Returned to the lineup after missing all of 2006 with a torn ACL in his left knee... Named first alternate to the Pro Bowl and was voted team's Ed Block Courage Award winner in 2007 ... Filled in for injured Fred Taylor in 2005 and rushed for a career-high 575 yards and four touchdowns ... Posted two 100-yard rushing games in 2005 ... Third-highest drafted running back by Jacksonville (55th overall) behind FredTaylor and James Stewart, both first round picks ... Selected with choice obtained from Green Bay in exchange for third and fourth round picks ...

2007: Played in all 16 games with 11 starts ... Finished with 42 carries for 119 yards and two touchdowns and career-high 11 receptions for 99 yards and two touchdowns ... Named first alternate to the Pro Bowl ... Played major role for running game that ranked second in the NFL as it averaged 149.4 yards per game ... 9/16 vs. ATL: Had two rushes for six yards and one reception for nine yards ... 9/23 at DEN: Scored first touchdown of the season on a four-yard run ... 10/7 at KC: Rushed six times for 14 vards and had one reception for 11 yards ... 10/14 vs. HOU: Hauled in career-long 27-yard reception and gained four yards on two rushes ... 11/4 at NO: Had one special teams tackle ... 11/11 at TEN: Scored a career-high two touchdowns on a three-yard run and two-yard pass from Quinn Gray. Added one special teams tackle ... Had one special teams tackle on 11/18 vs. SD and 11/25 vs. BUF ... 12/2 at IND: Had one rush for three yards and one reception for five yards ... 12/9 vs. CAR: Had four rushes for one yard

... 12/23 vs. OAK: Recorded five carries for 11 yards and caught his second touchdown pass of the season on a two-yard pass from David Garrard. Added one special teams tackle ... 12/30 at HOU: Led team in rushing with 14 carries for 71 yards (5.1 avg.) with long of 11, all season-highs. Set career-high with three receptions for 27 yards ... 1/5 at PIT: Started at FB in AFC Wild Card Game. Was credited with one kickoff return for no yards ... 1/12 at NE: Started at FB in AFC Divisional Playoff Game and recorded one reception for 12 yards ...

2006: Missed the entire season after suffering ACL injury in left knee in the third preseason game against Tampa Bay on Aug. 26 ...

2005: Split time between running back and fullback for the second consecutive season ... Played in 14 games, making career-high 13 starts (10 at FB, 3 at RB) ... Set careerhighs in rushing and receiving ... Had 151 carries for 575 yards and four touchdowns to rank second on the team behind Fred Taylor ... Tied for team lead with four rushing touchdowns ... Hauled in 10 receptions for 65 yards ... Added five special teams tackles ... 10/16 at PIT: Made first start of the season for injured FredTaylor and helped Jaguars to overtime win with 18 carries for 77 yards and a seven-yard touchdown run ... 11/6 vs. HOU: Recorded 27 rushing yards and one touchdown ... 11/13 vs. BAL: Recorded 25 carries for career-high 106 yards and one touchdown ... 11/27 at ARZ: Totaled 78 rushing yards and scored on a 25-yard run ... 12/4 at CLE: Tallied career-high 27 carries for 103 yards ... 12/18 vs. SF: Left game with a neck injury and was inactive for final two regular season games ... 1/7 at NE: Started at FB in AFC Wild Card Game and had two carries for 15 yards ...

2004: Split time between running back and fullback ... Started three of 16 games and

S

had 62 rushes for 162 yards and three touchdowns ... 9/26 at TEN: Had two rushes for seven yards including a key fourth-and-one conversion on the fourth quarter game-winning drive ... 10/10 at SD: Made first NFL start and recorded first career reception for one yard ... 11/14 vs. DET: Posted eight carries for 12 yards including first career rushing touchdown. Added one reception for nine yards ... 12/19 at GB: Registered nine carries for 20 yards and one touchdown in the win at Lambeau Field ... 12/26 vs. HOU: Made second start of the season, first at RB for injured Fred Taylor, and rushed nine times for 38 yards ... 1/2 at OAK: Started in season finale and rushed 16 times for 30 yards and one touchdown.

COLLEGE: Started 21 of 42 games and finished with 480 rushes for 2,535 yards and 23 touchdowns along with 24 receptions for 153 yards ... Served as team captain as a senior and led team with 618 rushing yards and seven touchdowns on 144 car-

ries ... Had nine receptions for 52 yards ... Graduated with a degree in sports management.

PERSONAL: Married (Dana) with sons, Greg Jones, Jr. and Caden ... Resides in Beaufort, S.C. ... Cousin of boxing great Joe Frazier ... Attended Battery Creek High (Beaufort, S.C.) ... Rushed for over 1,600 yards and 10 touchdowns as a senior and registered seven sacks ... Named All-State as a senior ... Competed in sprints on the track team ... Attended Christmas party in 2005 sponsored by Jacksonville Sheriff's Office for children of family members who have tragically died ... Actively supports the charitable efforts of his teammates ... Enjoys interacting with children and reading to elementary students ... Attends and supports team sponsored events including the Jacksonville Jaguars Foundation Playbooks reading initiative ... Supports local military and attends Christmas parties for terminally-ill children ... Full name: Greg Jones.

CDEC	JONES' R		D CEACO	N CTATI	CTIOC		
GH-G	JUNES' R	1-90/7:1	R SEASU	N STATE	91165		
RUSHING	GP/GS	NO	YDS	AVG	LG	TD	
2004 Jacksonville	16/3	62	162	2.6	12	3	
2005 Jacksonville	14/13	151	575	3.8	27	4	
2006 Jacksonville	Injured	d reserve	(knee)				
2007 Jacksonville	16/11	42	119	2.8	11	2	
NFL totals: 4 years	46/27	255	856	3.4	27	9	
RECEIVING	GP/GS	NO	YDS	AVG	LG	TD	
2004 Jacksonville	16/3	3	13	4.3	9	0	
2005 Jacksonville	14/13	10	65	6.5	10	0	
2006 Jacksonville	Injured	d reserve	(knee)				
2007 Jacksonville	16/11	11	99	9.0	27	2	_
NFL totals: 4 years	46/27	24	177	7.4	27	2	

ADDITIONAL STATISTICS: 5 kickoff returns for 90 yards in 2004; Special teams tackles: 7 in 2004; 5 in 2005; 5 in 2007

GR	EG JONES	' POSTS	SEASON	STATISTI	CS		
RUSHING	GP/GS	NO	YDS	AVG	LG	TD	
2005 Jacksonville	1/ 1	2	15	7.5	11	0	
2007 Jacksonville	2/2	0	0	0.0	0	0	_
NFL totals: 4 years	3/3	2	15	7.5	11	0	
RECEIVING	GP/GS	NO	YDS	AVG	LG	TD	
2005 Jacksonville	1/ 1	0	0	0.0	0	0	
2007 Jacksonville	2/2	1	12	12.0	12	0	_
NFL totals: 4 years	3/3	1	12	12.0	12	0	

	GR	eg Jones'	100-YARD	GAMES			
DATE	OPPONENT	NO	YDS	AVG	LG	TD	
10/16/05	at Pittsburgh	25	106	4.2	20	1	
12/4/05	at Cleveland	27	103	3.8	22	0	

GREG JONES' REGULAR SEASON SINGLE-GAME CAREER HIGHS

Rushes: 27 (12/4/05 at Cleveland)

Yards rushing: 106 (11/13/05 at Pittsburgh) Longest rush: 27 (9/18/05 at Indianapolis)

Rushing touchdown: 1 (7 times, last 11/27/05 at Arizona) Longest rushing touchdown: 25 (11/27/05 at Arizona) Longest reception: 27 (10/14/07 vs. Houston)

Total touchdowns: 2 (11/11/07 at Tennessee)

18 JONES WIDE RECEIVER

6-6 • 218 LBS. • ARKANSAS • EXP. 4TH YEAR BORN APRIL 22, 1983 • FORT SMITH, ARKANSAS ACQ. 1ST ROUND OF 2005 DRAFT

GAMES PLAYED/STARTED: 2005 (16/1, 1/0), 2006 (14/4), 2007 (12/0, 2/0)

NFL TOTALS: 42 games, 5 starts

POSTSEASON TOTALS: 3 games, 0 starts

TRANSACTIONS: Originally drafted in the first round (18th overall) of the 2005 draft.

PRO: Fourth-year receiver who has played in 42 games with five starts since being selected in the first round of 2005 draft ... Made the switch from collegiate quarterback to NFL wide receiver as a rookie in 2005 ... Career totals include 101 receptions for 1,392 yards (13.8 avg.) with 13 touchdowns along with 14 rushes for 36 yards ... Has posted four 100-yard receiving games ... Only third player in team history to record three-plus 100-yard games (Jimmy Smith, 46; Keenan McCardell, 19) ... Ranks tied for fourth in team history with 13 receiving touchdowns ... Has recorded at least four touchdowns in each of his first three seasons ... Ranks fourth in franchise history with 13.8 average yards per reception ... Athletic playmaker who has ability to rush and pass the football ... Has played in three postseason games and has nine receptions for 142 yards and one touchdown ... Ranked first in franchise postseason history with 16.4 average per reception ... Led team in 2006 with a careerhigh 643 receiving yards on 41 receptions and four touchdowns ... Surpassed 1,000 yards receiving in his 30th game, the fastest player in team history to accomplish the feat ... Has completed 2 of 3 passes for 12 yards ... Became the first Jaguars position player to complete two passes in his career and joined only LaBrandon Toefield and Bryan Barker as the three non-quarterbacks to complete a pass in a regular season game ... Selected with the 18th overall pick in the 2005 NFL draft ... Was the fourth overall wide receiver drafted behind Braylon Edwards, Troy Williamson and Mike Williams ... Ranked fifth among NFL rookies in yards (432), third in receptions (36) and second in receiving touchdowns (5) in 2005 ...

2007: Played in 12 games and finished

with 24 receptions for 317 yards and four touchdowns ... Marked third straight season with at least four touchdown receptions ... Scored a touchdown in three of the last four regular season games ... 9/16 vs. ATL: Had three receptions for 36 yards ... 9/23 at DEN: Was inactive as third QB ... 10/7 at KC: Recorded two receptions for 20 yards ... 10/14 vs. HOU: Made three catches for 18 yards ... 10/22 vs. IND: Was inactive as third QB ... 10/28 at TB: Caught game-winning eight-yard touchdown pass from Quinn Gray in the fourth quarter ... Was inactive on 11/11 at TEN and dressed but did not play on 11/18 vs. SD ... 12/9 vs. CAR: Hauled in a six-yard touchdown pass from David Garrard in the third quarter ... 12/30 at **HOU**: Set career-highs in regular season finale with eight receptions for 138 yards (17.3 avg.) with a long of 48 yards. Scored on a five-yard pass from Gray in the third quarter. Surpassed 100 career receptions ... 1/5 at PIT: Saw limited action at WR in AFC Wild Card Game and did not record a catch ... 1/12 at NE: Made three receptions for 48 yards and one touchdown in AFC Divisional Playoff Game. Hooked up with David Garrard for a 49-yard reception and an eight-yard touchdown grab in the first quarter ...

2006: Played in 14 games with a careerhigh four starts ... Was inactive for two games with hamstring injury ... Led team with 643 receiving yards along with a career-high 41 receptions for four touchdowns ... Posted two 100-yard receiving games and had 13 receptions of 20-plus yards ... Had career-best and team-high 15.7-yards average per reception ... 9/10 vs. DAL: Led team with 71 yards receiving on five receptions in season-opener ... 9/18 vs. PIT: Finished with six receptions for 73 yards in Monday night game ... 11/5 vs. TEN: Led team with 66 receiving

26







yards on three receptions with all three receptions resulting in first downs ... 11/20 vs. NYG: Recorded career-long 49yard reception from David Garrard ... 11/26 at BUF: Made three-yard gametying touchdown reception ... 12/3 at MIA: Set then career-highs in receiving with six receptions for 128 yards and one touchdown, his first 100-yard game of the season. Scored on a 15-yard touchdown pass from Garrard ... 12/17 at TEN: Had three-yard touchdown grab in starting role ... 12/24 vs. NE: Finished with four receptions for a team-high 69 yards, including a 33-yard touchdown reception ... 12/31 at KC: Recorded five receptions for 104 yards in season-finale ...

2005: Played in all 16 games with one start as a rookie ... Ranked third on the team with 36 receptions for 432 yards and five touchdowns ... Ranked fifth among NFL rookies in yards, third in receptions and second in receiving touchdowns ... 24 of his 36 receptions resulted in first downs ... Set Jaquars rookie record with five receiving touchdowns ... 9/11 vs. SEA: Had career-long rush of 25 yards in first NFL action ... Scored a touchdown in back-to-back games on 10/16 at PIT and 10/30 at STL ... 11/13 vs. BAL: Registered five receptions for 117 yards and a touchdown. The 117 yards marked first career 100-yard game ... 11/20 at TEN: Made

first career start and recorded three receptions for 46 yards and a touchdown ... 1/1 vs. TEN: Finished regular season with three receptions for 55 yards and a touchdown ... 1/7 at NE: Caught a teambest six receptions for 94 yards with a long of 41 yards in AFC Wild Card Game. The six receptions are tied for secondmost in a postseason game in team history while the 94 yards rank as the third-highest total.

COLLEGE: Four-year letterman at quarterback ... Finished career with 417 of 755 passes for 5,857 yards, 53 touchdowns and 30 interceptions ... Only Clint Stoerner (57 scores, 7,422 yards, 1996-99) had more touchdown passes and more yards throwing in school history ... 55.2 pass completion percentage was fifth on the school's career-record list while the 417 completions of 755 attempts both rank third in Arkansas annals ... Gained 8,392 yards in total offense and was responsible for 77 touchdowns, shattering the previous Razorbacks all-time records of 7,049 yards and 62 scores by Stoerner ... Rushed 382 times for 2,535 yards and 24 touchdowns, topping the old SEC career-record of 2,280 yards on the ground by John Bond of Mississippi State (1980-83) ... His 2,535 yards rank sixth among all players on Arkansas' all-time record list ... In 2003 set school season

100 YARDS RUSHING AND RECEIVING IN A GAME

The Jaguars had players surpass 100 yards rushing and 100 yards receiving in a game 18 times in 13 seasons. Here are the games when the Jaguars eclipsed 100-yards rushing and receiving in a game:

N	<u>O.</u>	<u>100-RUSH</u>	<u>100-REC.</u>	300-PASS	GAME
	1.	James Stewart 112	Keenan McCardell 232	Mark Brunell 421	10/20/96 at StL (L)
	2.	Fred Taylor 128	McCardell 108	Brunell 376	9/20/98 vs. Balt. (W)
	3.	Taylor 183	Jimmy Smith 112		12/6/98 vs. Det. (W)
	4.	Stewart 124	Smith 115		9/19/99 at Car. (W)
	5.	Stewart 145	Smith 124,	Brunell 308	12/2/99 vs. Pit. (W)
			McCardell 113		
	6.	Taylor 136	Smith 134		12/19/99 at Clev. (W)
		Taylor 135	Smith 136		1/15/00 vs. Mia. (playoff W)
	7.	Taylor 124	Kyle Brady 111		10/22/00 vs. Was. (L)
	8.	Taylor 107	Brady 138		10/29/00 at Dal. (W/OT)
	9.	Taylor 103	Smith 117,	Brunell 340	11/12/00 vs. Sea. (L)
			McCardell 156		
	10.	Taylor 181	Smith 104		12/3/00 vs. Clev. (W)
	11.	Taylor 137	Smith 147		12/10/00 vs. Ariz. (W)
	12.	Stacey Mack 111	Smith 122		12/23/01 at Minn. (W)
	13	Mack 125	McCardell 132		12/30/01 vs. K.C. (L)
	14.	Taylor 118	Smith 136		11/30/03 vs. T.B. (W)
	15.	Taylor 107	Smith 113	Byron Leftwich 300	10/24/04 at Ind. (W)
		Taylor 144	Smith 109		11/14/04 vs. Det. (W)
		Taylor 165	Ernest Wilford 145		10/30/05 at StL (L)
	18.	Greg Jones 106	Matt Jones 117		11/13/05 vs. Balt. (W)

and career rushing records for quarterback, totaling 633 yards with eight touchdowns on 89 carries, while connecting on 132 of 230 passes for 1,917 yards, 18 touchdowns and only seven interceptions ... All-Conference second-team honors as a guarterback by the league's coaches ... As a senior completed 151 of 264 passes for a career-high 2,073 yards and 15 touchdowns and rushed 83 times for 622 yards and six scores ... Completed 132 of 230 passes for 1,917 yards and 18 touchdowns as a junior ... Started all 14 games with 13 of those starting nods coming at quarterback as a sophomore ... Completed 122 of 234 passes for 1,592 yards and 16 touchdowns ... Majored in education.

PERSONAL: Single ... Lives in Van Buren. Ark. ... Attended Northside (Fort Smith, Ark.) High as a senior ... All-Arkansas and All-State quarterback who completed 62 of 137 passes for 830 yards and seven touchdowns as a senior and earned 939 vards and 13 touchdowns on 105 rushing

attempts ... Ranked in the top five in the state in punt returns ... Spent the first three years of his prep career at Van Buren (Ark.) High ... Split time as a junior between quarterback and wide receiver, recording 520 receiving yards and five touchdowns on 22 catches ... Finalist for McDonald's All-America honors in basketball ... As a junior in basketball, broke former All-America basketball player Corliss Williamson's conference record for season scoring average (24.5 points per game) ... Avid hunter and fisherman ... Enjoys reading to elementary students ... Participated in Designs from the Heart home visit in 2006 ... Supports and attends team sponsored events including Operation Blessing, Jaguars annual Taste of the NFL dinner, Jacksonville Jaguars Foundation Playbooks reading initiative and Jaguars readers party ... Supports the charitable efforts of his teammate ... Participated in youth football camps as a rookie in 2005 ... Attended annual Jaguars food drive ... Full name: Matthew Jones.

					25/202		
MATT	JONES' R	EGUL/A	R SEASU	N STATE	STICS		
RECEIVING	GP/GS	NO	YDS	AVG	LG	TD	
2005 Jacksonville	16/ 1	36	432	12.0	42	5	
2006 Jacksonville	14/ 4	41	643	15.7	49	4	
2007 Jacksonville	12/ 0	24	317	13.2	48	4	
NFL totals: 3 years	42/ 5	101	1,392	13.8	49	13	
RUSHING	GP/GS	NO	YDS	AVG	LG	TD	
2005 Jacksonville	16/ 1	12	51	4.3	25	0	
2006 Jacksonville	14/ 4	2	-15	-7.5	-6	0	
2007 Jacksonville	12/ 0	0	0	0.0	0	0	
NFL totals: 3 years	42/ 5	14	36	2.6	25	0	

ADDITIONAL STATISTICS: 2 of 3 passing for 12 yards in 2005

MATT JONES' POSTSEASON STATISTICS								
RECEIVING	GP/GS	NO	YDS	AVG	LG	TD		
2005 Jacksonville	1/0	6	94	15.7	41	0		
2007 Jacksonville	2/0	3	48	16.0	29	1		
NFL totals: 3 years	3/ 0	9	142	15.8	41	1		
RUSHING	GP/GS	NO	YDS	AVG	LG	TD		
2005 Jacksonville	1/0	0	0	0.0	0	0		
2007 Jacksonville	2/0	0	0	0.0	0	0		
NFL totals: 3 years	3/ 0	0	0	0.0	0	0		
	_, -						_	

NG GAMES	
VG LG TD	
3.4 42 1	
1.3 33 1	
0.8 49 0	
7.3 48 1	
	33.4 42 1 11.3 33 1 10.8 49 0

MATT JONES' REGULAR SEASON SINGLE-GAME CAREER

Receptions: 8 (12/30/07 at Houston) Yards receiving: 138 (12/30/07 at Houston)

Longest reception: 49 (11/20/06 from David Garrard vs. New York Giants)

Receving touchdowns: 1 (13 times, last 12/30/07 at Houston)

Longest receiving touchdown: 37t (from David Garrard on 12/23/07 vs. Oakland)





5-7 • 208 LBS. • UCLA • EXP. 3RD YEAR BORN MARCH 23, 1985 • PINOLE, CALIFORNIA ACQ. 2ND ROUND OF 2006 DRAFT

GAMES PLAYED/STARTED: 2006 (16/1), 2007 (15/0, 2/0)

NFL TOTALS: 31 games, 1 start

POSTSEASON TOTALS: 2 games, 0 starts

TRANSACTIONS: Originally drafted in the second round (60th overall) of the 2006 draft.

PRO: A threat every time he touches the ball ... Averaged 82.3 yards from scrimmage and 137.5 all-purpose yards per game in first two seasons ... Career totals include 333 rushes for 1,709 yards and 22 touchdowns, 86 receptions for 843 yards and two touchdowns and 62 kickoff returns for 1.671 vards (27.0) with two touchdowns ... Also has four punt returns for 41 yards ... Owns highest career average per rush (5.1) by a Jaguars running back (min. 100 atts.) ... Ranks fifth in franchise history with 26 touchdowns (22 rushing, 2 receiving, 2 kickoff returns) in only 31 games and ranks tied for fourth in the NFL in overall touchdowns from 2006-07 ... Ranked third in NFL from 2006-07 with 22 rushing touchdowns ... Ranks fourth in team history in rushing yards and yards from scrimmage (2.552) and third in rushing touchdowns ... Owns four of the franchise's top eight marks for all-purpose yards including a team-record 303 against Indianapolis on 12/10/06 ... Posted seven games with 200-plus all-purpose yards ... Only player in NFL with 2,000-plus combined yards in each of the last two seasons ... Only player in team history to record two career kickoff returns for touchdowns ... Ranked first in career kickoff return yards in team history and second in kickoff returns ... Along with Fred Taylor, formed the NFL's second-best rushing duo for two consecutive seasons ... Helped Jaguars set a single-season franchise record for rushing yards in 2006 with 2,541 (158.8 yards per game) and the club posted the secondhighest total in 2007 with 2,391 (149.4) ... Has 40 career rushes of 10-plus yards, 15 of 20-plus yards and three of 50-plus yards ... Has scored two-plus touchdowns in four career games ... Has five career 100yard rushing games, the third-most in team history ... Was one of six running backs selected in the first two rounds of

the 2006 NFL Draft and ranked first among the group in first two seasons in total TDs (26), total yards (4,264), average per touch (8.8) and average per rush (5.1) ... Broke 10 team records as a rookie running back and kickoff returner ... Finished with 2,250 allpurpose yards, the third-most by a rookie in NFL history, and set a team record for all-purpose yards in a season and in a game (303, vs. Indianapolis, Dec. 10) ... Set team rookie-record with 46 receptions for 436 yards and two touchdowns ... Led all NFL rookies and ranked tied for third in the NFL with 16 touchdowns (13 rushing, 2 receiving, 1 kickoff return), including a rushing touchdown in a NFL-record (by a rookie) eight consecutive games ... Led all NFL running backs with a 5.7 average per carry, the highest in team history ... Fourth-highest drafted running back by Jacksonville (60th overall), behind Fred Taylor and James Stewart, both first round picks, and Greg Jones (2004, 55th overall) ... Became only fifth player in UCLA history to lead the team in rushing in all three seasons and left with the school record 4,688 all-purpose yards ...

2007: Played in 15 games and both postseason games ... Missed regular season finale as a healthy deactivation ... Tied for team-lead with 10 total touchdowns (9 rush., 1 ret.) and ranked seventh in the NFL with team-high 2,104 all-purpose yards ... Ranked second on team in rushing with 768 yards on a career-high 167 carries for nine touchdowns and third in receptions with 40 for 407 yards (10.2 avg.) ... Led team with a career-high 31 kickoff returns for 811 vards (26.2) with one touchdown, a 100-yard return at New Orleans ... 26.2 KOR average ranked sixth in NFL ... Added three punt returns for 28 yards ... Ranked tied for fourth in NFL with two rushes of 50plus yards and tied for seventh with eight rushes of 20-plus vards ... Had three scor-

ing plays of 50-plus yards ... Led Jaguars in the postseason with seven receptions for 192 yards, 140 yards from scrimmage and 297 all-purpose yards ... 9/9 vs. TEN: Led team with seven carries for 32 yards in season-opener along with three receptions for 28 yards. Added two kickoff returns for 71 yards (35.5 avg.) ... 9/16 vs. ATL: Became sixth player in team history to surpass 1,000 career rushing yards as he finished with 11 carries for 31 yards and had one reception for nine yards ... 9/23 at DEN: Registered 144 all-purpose yards as he rushed 15 times for 37 yards, caught two passes for 18 yards and returned three kickoffs for 89 yards (29.7 avg.) with a long of 42 yards ... 10/7 at KC: Led team with 82 rushing yards on nine carries (9.1 avg.) and scored first touchdown of the season on a 52-yard run in the second quarter. Added three receptions for 30 yards and one kickoff return for 29 yards for 141 all-purpose yards ... 10/14 vs. HOU: Recorded 260 allpurpose vards, the second-most of his career and third-most in team history. Rushed 12 times for 125 yards and scored on seven-yard and 57-yard runs in the fourth quarter. The 57-yard rush was his longest of the season and he was the only Jaguar to post two rushing TDs in a game in 2007. Had four receptions for team-leading 59 yards and returned four kickoffs for 76 yards ... 10/22 vs. IND: Led team with 13 carries for 52 yards with one touchdown and had three receptions for 17 yards. Returned four kickoffs for 133 vards (33.3) avg.). Marked fourth consecutive game with 140-plus all-purpose yards ... 10/28 at TB: Led team with two receptions for 14 yards and rushed 10 times for 48 yards ... 11/4 at NO: Returned kickoff 100 yards for a touchdown, the longest return in team history. Became only player in team history to record two career kickoff returns for touchdowns as he scored on a 93-yard kickoff on December 10, 2006 Indianapolis. Finished with five carries for 28 vards, two receptions for 31 vards and three kickoff returns for 142 yards (47.3 avg.) for 201 all-purpose yards ... 11/11 at TEN: Posted his second 100-yard rushing game of the season with 19 carries for 101 yards with an eight-yard touchdown run. Led team with three receptions for 28 yards. Returned two kickoffs (14.5 avg.) and two punts (14.0 avg.) and finished with 186 all-purpose yards ... 11/18 vs. SD: Had 33 yards on 12 rushes with one touchdown, one reception for four yards and four kickoff returns for 71 yards ... 11/25 vs. BUF: Scored 20th career rushing touchdown on a 17-yard scamper and averaged 26.5 on two kickoff returns ... 12/2 at IND:

Recorded 11 carries for 52 yards with a touchdown ... 12/9 vs. CAR: Had 11 carries for 24 yards and two receptions for 21 yards ... 12/16 at PIT: Led team with five receptions for 30 yards and rushed 12 times for 69 yards ... 12/23 vs. OAK: Carried the ball a team-high 10 times for 44 yards and scored on a 14-yard run in the first quarter. Added team-leading six receptions for a career-high 96 yards with a season-long 43-yard catch ... 12/30 at HOU: Was inactive as healthy deactivation in season finale ... 1/5 at PIT: Registered 168 all-purpose yards in his first career postseason game and became only the third player in team history to record two touchdowns in a playoff game. Finished with eight carries for 29 yards with 10-yard touchdown and caught a 43-yard touchdown pass from David Garrard in the second quarter. Returned first quarter kickoff a franchise postseason record 96 yards to the Steelers' one-yard line which led to a Jaguars touchdown. The 96-vard return was the seventh-longest in postseason history and longest since 2001 ... 1/12 at NE: Rushed six times for 19 yards and had team-high six receptions for 49 yards in AFC Divisional Playoff Game. Returned five kickoffs for 61 vards ...

2006: Played in all 16 games as a rookie with one start ... Finished with team-record 2,250 all-purpose yards and led team with 16 total touchdowns ... Ranked second on the team in rushing with 166 carries for 941 yards with a team-high 13 rushing touchdowns and also ranked second with 46 receptions (team rookie record) for 436 yards and two touchdowns ... Finished with 31 kickoff returns for 860 yards (27.7 avg.) and one touchdown ... Ranked 3rd in the NFL with a 27.7 kickoff return average, the highest single-season mark in team history ... Produced three of the top seven single-game all-purpose yards totals in team history ... Registered three 100-yard rushing games and joined Fred Taylor (1998, six 100-yard games) as the only rookies in team history to rush for 100-plus yards ... Scored a touchdown in eight consecutive games, tying Fred Taylor (8, 1998) for most in team history, and registered at least one score in 12 of the last 14 games ... Ranked second in team history with 16 touchdowns (Taylor, 17, 1998) in a season and was also second to Taylor (14) for most rushing touchdowns as a rookie with 13 ... Tied for NFL-lead with six touchdowns of 10-plus yards and ranked tied for third with three touchdowns of 20-plus yards ... Ranked 3rd in the NFL in all-purpose yards, trailing only Steven Jackson of St. Louis ONES-DREV









(2,334) and NFL MVP LaDainian Tomlinson of San Diego (2,323) ... Ranked 8th in the AFC and 15th in the NFL with 1,377 yards from scrimmage ... Along with Fred Taylor (231-1,146, 5 TDs), formed the NFL's second-best rushing duo and best in team history with 2,087 rushing yards ...9/24 at IND: Recorded first career 100-yard rushing game with 103 yards on 13 carries along with four receptions for 32 yards and a seven-yard touchdown reception from Byron Leftwich. Returned four kickoffs for 109 yards (27.3 avg.) and finished with 244 all-purpose yards ... 10/1 at WAS: Scored on a 51-yard touchdown pass from Leftwich, the longest completion of the season for the Jaguars ... 10/8 vs. NYJ: Led team with two rushing touchdowns ... 10/22 at HOU: Led team with a career-high seven receptions for 58 yards and added a one-yard touchdown run ... 10/29 at PHI: Carried the ball 21 times for 77 yards ... 11/12 vs. HOU: Had four receptions for 56 vards and a three-vard touchdown run ... 11/20 vs. NYG: Finished with nine carries for 45 yards and one touchdown rushing, two receptions for 16 yards and two kickoff returns for 38 yards ... 11/26 at BUF: Rushed eight times for 78 yards with runs of 24, 17, 14t and 13 yards. Led team with five receptions for 47 yards and recorded three kickoffs for 101 yards with a long of 50 yards ... 12/3 at MIA: Scored on a 32-yard run ... 12/10 vs. IND: Set a team-record for all-purpose yards in a game with 303, finishing with 15 rushes for a career-high 161 yards and two touchdowns, one reception for 15 yards, two kickoffs for 109 yards (54.5 avg.) and one touchdown and one punt return for 13 yards. The 303 all-purpose yards ranked fourth in NFL history by a rookie and were the most since Tim Brown had 306 on November 28, 1998 for Oakland. Had a 93-yard kickoff return, the third-longest in team history, and also scored on a 18-yard run on the second offensive play and a 48-yard scamper in the second quarter. Named AFC Special Teams Player of the Week and was presented the NFL Player of the Day Golden Peacock Award by NBC following the game .. 12/17 at TEN: Led team with a careerhigh 25 carries for 98 yards and one touchdown along with three receptions for 47 yards ... 12/24 vs. NE: Made first career start and led team with 19 carries for 131 yards and two touchdowns along with six receptions for 41 yards. Scored on a 74yard run against the Patriots, then the second-longest touchdown run in team history ... 12/31 at KC: Led team with 12 rushes for 46 yards and one touchdown in seasonfinale, surpassing former Baltimore Colt

Curtis Dickey (1980) for the NFL rookie record with a rushing touchdown in his eighth consecutive game.

COLLEGE: Started 22 of 36 games in three seasons and finished with 2,503 rushing yards on 481 carries along with 26 touchdowns ... Recorded 64 career receptions for 819 yards and seven touchdowns ... Left school following his junior season and was only the fifth player in school history to lead the team in rushing in all three seasons and also served as a punt and kickoff returner where he set the school record with 4,688 all-purpose yards ... As a junior, was consensus All-America selection as allpurpose back and All-Pac 10 first-team selection as punt returner ... Started all 12 games and led the team in rushing with 914 vards and 13 touchdowns on 186 carries ... Set NCAA single-season record with a 28.5 average on 15 punt returns and compiled a school single-season record 427 yards and three touchdowns on punt returns ... Named second-team All-Pac 10 conference as he averaged 91.5 rushing yards per game ... Scored 12 touchdowns (eight rushing, three receiving and one on a punt return) ... Saw action in all 13 games as a true freshman ... Named first-team All-Pac 10 Conference as a kick returner by The Sporting News ... Led team in rushing with 582 yards on 125 attempts with five touchdowns, becoming the first true freshman to lead the Bruins in rushing since DeShaun Foster in 1998 ... Majored in history.

PERSONAL: Single with son (Maurice III)... Lives in Antioch, Calif. ... Attended De La Salle (Concord, Calif.) High ... Lettered three times in football ... Parade, Prep Star and Super Prep All-America selection who was also a member of the Super Prep Elite 50 team, in addition to earning that publication's FarWest Offensive Player of the Year honors ... Added All-West accolades from Tom Lemming's Prep Football Report and was a Max Emfinger six-star selection as all-purpose back ... Earned Tacoma News Tribune Western 100, first-team All-State, State Running Back of the Year and Long Beach Press-Telegram Best in the West honorable mention recognition ... Member of team that extended the school's game winning streak to 138 games ... Gained 1,457 yards rushing, averaging 11.9 yards per attempt, and had 26 total touchdowns in 12 games as a senior ... Four-year member of the track team as a sprinter ... Has worn a Superman tshirt underneath his jersey since he was 10years old playing Pop Warner football in Pinole, Calif. ... Hosted a football camp for youth the last three years in Jacksonville

and hosted second-annual youth camp in Antioch, Calif. in spring of 2008 ... Serves as spokesperson for the Jacksonville Commitment, a program that provides college scholarships to local colleges and universities ... Established relationship with I.M. Sulzbacher Center for the Homeless where he hosted a Children's Christmas Party in 2007 ... Active participant of the Jaguars Rookie Club in 2006 ... Attended surprise birthday party in 2007 for 20-year old JT Townsend ... Taped PSA for Florida/Georgia Blood Alliance to promote annual blood drive ... Partnered with local chapter of Character Counts Represented Jaguars during Super Bowl XLI in South Florida for annual Taste of the NFL hunger-relief fundraiser ... Supports and attends team sponsored events like Operation Blessing, Food Drive Kick-off, Jaguars annual golf tournament, Jaguars Taste of the NFL dinner and the Jacksonville Jaguars Foundation Playbooks reading initiative where he was featured on the cover in 2007 ... Participates in the charitable efforts of teammates ... Full name: Maurice Christopher Jones-Drew.

MAURICE	JONES-D	REW'S	REGULAI	R SEASO	N STATI	STICS
RUSHING	GP/GS	NO	YDS	AVG	LG	TD
2006 Jacksonville	16/ 1	166	941	5.7	74t*	13*
2007 Jacksonville	15/0	167	768	4.6	57t	9*
NFL totals: 2 years	31/1	333	1,709	5.1	74t	22
RECEIVING	GP/GS	NO	YDS	AVG	LG	TD
2006 Jacksonville	16/ 1	46	436	9.5	51t*	2
2007 Jacksonville	15/ 0	40	407	10.2	43	0
NFL totals: 2 years	31/1	86	843	9.8	51t	2

PUNT RETURNS							K	KICKOFF RETURNS			
RETURNS	NO	FC	YDS	AVG	LG	TD	NO	YDS	AVG LG TD		
2006 Jacksonville	1	0	13	13.0	13	0	31*	860*	27.7# 93t* 1	1	
2007 Jacksonville	3	0	28	9.3	17	0	31*	811*	26.2* 100t# 1	1	
NFL totals: 2 years	4	0	41	10.3	17	0	62	1,671	27.0 100t 2	2	
MAUR	ICE J	ONE	S-DRI	WS I	205	193	SON ST	AHST	CS		

11/2													
RUSHING	GP/GS	NO	YDS	AVG	LG	TD							
2007 Jacksonville	2/0	14	48	3.4	10t	1							
RECEIVING	GP/GS	NO	YDS	AVG	LG	TD							
RECEIVING	GP/G5	NO	IDS	AVG	LU	שו							
2007 Jacksonville	2/0	7	92	13.1	43t	1							

KICKOFF RETURNS PUNT RETURNS **RETURNS** FC YDS AVG LG TD NO YDS AVG LG TD 2007 Jacksonville 0.0 157 26.2 96# 0

> #Team record * Team leader

	MAURICE JON	ES-DRE	W'S 100-YA	ARD RUSI	HING GAR	MES	
DATE	OPPONENT	NO	YDS	AVG	LG	TD	
9/24/06	at Indianapolis	13	103	7.9	26	0	
12/10/06	vs. Indianapolis	15	166	11.1	48t	2	
12/24/06	vs. New England	19	131	6.9	74t	2	
10/14/07	vs. Houston	12	125	10.4	57t	2	
11/11/07	at Tennessee	19	101	5.3	30	1	

MAURICE JONES-DREW'S REGULAR SEASON SINGLE-GAME CAREER HIGHS

Rushing attempts: 25 (12/17/06 at Tennessee) Rushing yards: 166 (12/10/06 vs. Indianapolis) Longest run: 74t (12/24/06 vs. New England)

Rushing touchdowns: 2 (4 times, last 10/14/07 vs. Houston) **Longest rushing touchdown:** 74t (12/24/06 vs. New England)

Receptions: 7 (10/22/06 at Houston) Receiving yards: 96 (12/23/07 vs. Oakland) Longest reception: 51t (10/1/06 at Washington) Receiving touchdowns: 1 (9/24/06 at Indianapolis, 10/1/06 at Washington)

All-purpose yards: 303 (12/10/06 at Indianapolis)

Combined yards: 184 (10/14/07 vs. Houston)





6-4 • 320 LBS. • PENN STATE • EXP. 5TH YEAR BORN JANUARY 15, 1979 • YONKERS, NEW YORK ACQ. UFA 2008 (CHICAGO)

GAMES PLAYED/STARTED: 2003 (13/0), 2004 (9/5, 2/2), 2005 (15/9), 2006 (16/16), 2007 (3/0)

NFL TOTALS: 56 games, 30 starts
POSTSEASON TOTALS: 2 games, 2 starts

TRANSACTIONS: Originally drafted by St. Louis in the first round (12th overall) of the 2003 draft ... Traded to Denver on 6/8/07 ... Released by Denver on 9/1/07 ... Signed by Chicago on 12/11/07 ... Signed by Jacksonville as unrestricted free agent on 3/5/08.

PRO: Fifth-year defensive tackle who has played in 56 games with 30 starts ... Career totals include 152 tackles (78 solo), four sacks, five passes defensed, two forced fumbles and two fumble recoveries ... Played four seasons (2003-06) with St. Louis, spent 2007 training camp with Denver and joined Chicago for final three games of 2007 season ... Joined Denver via a trade from St. Louis in exchange for draft pick in 2008 draft ... Started all 16 games for Rams in 2006 and finished with career-high 55 tackles ... Registered a career-high three sacks in 2005 ... Former 12th overall pick in the 2003 draft by St. Louis ...

2007: Spent training camp with Denver before being released on final cuts ... Signed by Chicago on Dec. 11 and played in final three games ... Finished with three tackles (two solo) ...

2006: Started all 16 games at nose tackle for the Rams for the first time in his career ... Recorded career-high 55 tackles (32 solo), one sack, one pass defensed, one forced fumble and two fumble recoveries ... Made at least four tackles in 10 games ... 10/8 at GB: Posted six tackles (five solo) and one forced fumble ... 11/5 vs. KC: Made five solo tackles ... 11/19 at CAR: Tied his season-high with six tackles ... 12/31 at MIN: Posted a sack for a fiveyard loss along with four tackles in the season-finale ...

2005: Played in 15 games with nine starts ... Registered a career-high three sacks along with 53 tackles (26 solo), two passes defensed and one forced fumble ... Started first nine games ... 9/18 at ARI: Posted four tackles with two sacks of Kurt

Warner along with first career forced fumble. Marked first career multi-sack game ... 10/17 at IND: Led the defensive line with six tackles ... 10/23 vs. NO: Recorded six tackles and one sack for a six-yard loss ...

2004: Appeared in nine games with five starts ... Was inactive for first seven games with a foot injury ... Finished with 31 tackles (16 solo) and one pass defensed ... Started both postseason games where he registered nine tackles and one sack ... 11/7 vs. NE: Made season debut and finished with three tackles ... 11/29 at GB: Had five tackles ... 12/5 vs. SF: Made first career start and registered a season-high six tackles ... 1/8 at SEA: Started in NFC Wild Card Game and recorded two tackles and one sack. Tracked down Matt Hasselbeck for a sixvard loss in the last minute of the fourth guarter of the Rams' 27-20 win ... 1/15 at SEA: Finished with seven tackles (four solo) in NFC Divisional Playoff Game ...

2003: Played in 13 games as a rookie and totaled 10 tackles (two solo) and one pass defensed ... Was inactive for first two weeks ... 9/21 at SEA: Played on special teams in first career game ... 9/28 vs. ARI: Posted a QB pressure as he saw his first defensive action ... 11/2 at SF: Blocked a Todd Peterson extra-point attempt ... 11/9 vs. BAL: Notched a season-high five tackles ... 11/23 at ARI: Added one tackle and one pass defensed ...

COLLEGE: Four-year letterman at Penn State and finished career with 213 tackles (128 solo), 14 sacks and 39 tackles for loss ... As a senior, was named first-team All-America by the Walter Camp Foundation,

The Sporting News and NFL Draft Report ... Posted a career-high 87 tackles (52 solo) and ranked second on team with 5.5 sacks to earn first-team All-Big Ten honors and named Defensive Lineman of the Year ... Started every game as a junior and finished with 51 tackles (30 solo) and 1.5 sacks to earn honorable mention All-Big Ten ... Registered 42 tackles (28 solo) and six sacks as a sophomore ... Played in every game as a redshirt freshman, making six starts ... Totaled 33 tackles (18 solo)

NFL totals: 5 years

and half a sack ... Graduated with a degree in rehabilitation services education.

PERSONAL: Single ... Resides in Yonkers, N.Y. ... Attended Roosevelt High (N.Y.) and helped football program to a 30-3 record in three seasons ... Won High School Heisman award sponsored by the Downtown Athletic Club ... Led team to a 12-0 mark and the New York state title as a junior ... Full name: Jimmy Wayne Kennedy.

JIMMY KENNEDY'S REGULAR SEASON STATISTICS													
TACKLES	GP/GS	TKL	SOLO	ASST	ST	SACKS	FF	FR					
2003 St. Louis	13/ 0	10	2	8	0	0.0	0	0					
2004 St. Louis	9/ 5	31	16	15	0	0.0	0	0					
2005 St. Louis	15/9	53	26	27	0	3.0	1	0					
2006 St. Louis	16/16	55	32	23	0	1.0	1	2					
2007 Chicago	3/ 0	3	2	1	0	0.0	0	0					

ADDITIONAL STATISTICS: Blocked an extra point at San Francisco on 11/2/03.

56/30

GP/GS TKL SOLO ASST ST SACKS FF FR **TACKLES** 9 6 3 2004 St. Louis 2/2 0 1.0 0

JIMMY KENNEDY'S POSTSEASON STATISTICS



GAMES PLAYED/STARTED: 2007 (13/0, 2/0)

NFL TOTALS: 13 games, 0 starts

POSTSEASON TOTALS: 2 games, 0 starts

TRANSACTIONS: Originally drafted in the fifth round (166th overall) of the 2007 draft.

PRO: Diligent worker who saw extensive action in the defensive line rotation as a rookie ... Solidified a roster spot after a strong preseason ... Played in 13 games ... Shined in the postseason as he recorded a sack, interception and fumble recovery in AFC Wild Card Game at Pittsburgh ... High school teammate of Maurice Jones-Drew at De La Salle where the duo never lost a game ... Third player to be drafted by the Jaguars from Notre Dame, joining DT Renaldo Wynn (1997) and LB Anthony Denman (2001) ...

2007: Appeared in 13 games as a rookie and saw action on a least 30 plays in the last five regular season games ... Played on kickoff return unit on special teams ... Finished with 14 tackles (12 solo) and 14 QB pres-

sures ... Tied for third on team with three tackles for loss ... 9/23 at DEN: Had two QB pressures in limited action ... Was inactive on 10/7 at KC, 10/28 at TB and 11/4 at NO ... 11/11 at TEN: Recorded two solo tackles, one for a loss and three QB pressures ... 12/2 at IND: Totaled three tackles (two solo) and returned a kickoff ... 1/5 at PIT: Saw action in 51 plays in AFC Wild Card Game, the second-most among Jaguars defensive linemen (Rob Meier, 73 plays). Finished with a sack, interception, fumble recovery and three QB pressures. Intercepted Ben Roethlisberger with 57 seconds remaining in the first half and recovered a fumble on the Steelers final offensive play of the game on a sack by Bobby McCray ... 1/12 at NE: Had one assisted tackle in AFC Divisional Playoff Game.

COLLEGE: Played in 47 games with 38 starts at nose guard ... Finished with 34.5 tackles for loss and 10.5 sacks along with 161 tackles (76 solo) ... Started 37 consecutive games to finish his career ... Ranked ninth in school history for tackles for loss ... Earned All-Major Independent first-team honors from The NFL Draft Report as a senior ... Set school single-season record with four blocked kicks as a senior and ranked fourth on the team with 65 tackles (34 solo) along with seven sacks and led team with 15.5 tackles for loss ... Became just the second player in NCAA history to block two extra point attempts in the same game as he accomplished the feat vs. North Carolina ... Started all 12 games as a junior at right tackle/nose guard and ranked second among linemen with 43 tackles (16 solo) ... Started all 12 games at nose guard as a sophomore and played in 10 games with one start as a redshirt freshman ... Sat out the 2002 season on medical hardship after suffering a shoulder injury in October ... Graduated with a degree in his-

tory and computer applications from Notre Dame's College of Arts and Letters.

PERSONAL Single Resides ... Huntington Beach, Calif. ... Attended De La Salle (Concord, Calif.) High ... Three-year starter on offensive and defensive line ... Recorded 130 tackles and 9.5 sacks as a defensive lineman as a senior ... Only third De La Salle player to ever receive California Player of the Years honors, joining D.J. Williams (1999) and Amani Toomer (1991) ... Named first-team USA Today and Parade All-America ... Rated as top lineman in the country by Parade ... First-team All-State selection ... Member of team that extended the school's overall winning streak to a national high school record 125 consecutive games ... Helped team to a 12-0 mark as a senior and consensus national championship ... Participated in Laterra Links Celebrity Shootout at King and Bear in May of 2008 to benefit the St. Johns County Council on Aging ... Active participant of 2007 Jaguars Rookie Club ... Full name: Derek Landri.

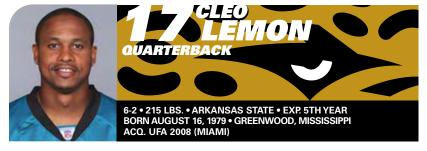
SOLO ASST ST SACKS **TACKLES GP/GS TKL** FR 2007 Jacksonville 13/0 14 0.0 0

ADDITIONAL STATISTICS: 1 kickoff return for 0 yards at Indianapolis on 12/2/07.

DEREK LANDRI'S POSTSEASON STATISTICS

TACKLES 2007 Jacksonville GP/GS SOLO **ASST ST SACKS** 2/0 2 2 1.0 1

ADDITIONAL STATISTICS: 1 interception for 3 yards at Pittsburgh on 1/5/08.



GAMES PLAYED/STARTED: 2004 (0/0, 0/0), 2005 (0/0), 2006 (4/1), 2007 (9/7)

NFL TOTALS: 13 games, 8 starts

POSTSEASON TOTALS: 0 games, 0 starts

TRANSACTIONS: Originally signed as undrafted rookie free agent by Baltimore on 2/10/02 ... Waived on 8/26/02 ... Signed as free agent by San Diego on 4/4/03 ... Waived on 8/31/03 ... Signed to San Diego's practice squad on 9/2/03 ... Acquired by Miami via trade on 10/18/05 ... Signed by Jacksonville as unrestricted free agent on 2/29/08.

PRO: Fifth-year quarterback who has appeared in 13 games with eight starts ... Originally signed as rookie free agent with Baltimore and has spent time with San Diego and Miami ... Career totals

include 211 of 377 passing for 2,185 yards with eight touchdowns and seven interceptions for a 72.2 passer rating ... Started a career-high seven games for Miami in 2007 ... Threw for career-high 315 yards on 12/16/07 vs. BAL ...

2007: Played in career-high nine games with seven starts ... Completed 173 of 309 passes for 1,773 yards with six touchdowns and six interceptions for a 71.0 passer rating ... Also had 31 carries for 105 vards and four touchdowns ... Four rushing touchdowns tied for the most by a Dolphin quarterback in franchise history, joining David Woodley (1981) and Jay Fiedler (2001) ... Became first quarterback since Minnesota's Daunte Culpepper in 2000 to have three rushing touchdowns in first three NFL starts ... 10/7 at HOU: Entered the game in the first quarter when Trent Green suffered a concussion and was 15 of 27 passing for 151 yards with one interception ... 10/14 at CLE: Made first start of the season and completed 24 of 43 passes for 256 yards with two touchdowns and two interceptions. Connected with David Martin on touchdown passes of 14 and four yards. Also had four carries for nine yards and two touchdowns, the first two rushing touchdowns of his career ... 10/21 vs. NE: Started and finished 24 of 37 passing for 236 yards with one interception. Added three rushes for 16 yards and one touchdown ... 10/28 vs. NYG: Completed 17 of 30 passes for 149 yards with a 21-vard touchdown pass to Ted Ginn ... 11/11 vs. BUF: Finished 16 of 29 passing for 131 yards and added six carries for 17 vards and one touchdown ... 12/9 at BUF: Relieved John Beck in the first guarter and finished 22 of 42 passing for 241 yards and two interceptions. Hooked up with Ted Ginn on 54-yard pass completion ... 12/16 vs. BAL: Completed 23 of 39 passes for career-high 315 yards with one touchdown to earn his first victory as a starting quarterback. Connected with Greg Camarillo for a 64-vard touchdown in overtime to get the win, the longest completion of his career. Became the 14th different Dolphin quarterback in team history to throw for 300-plus yards. Was named AFC Offensive Player of the Week for his performance ... 12/23 at NE: Was 18 of 41 passing for 171 yards with one touchdown, a 21-yard pass to Greg Camarillo. Added three rushes for nine yards ... 12/30 vs. CIN: In season finale, finished 14 of 21 for 123 yards with one touchdown. Left game with a hip injury ...

2006: Played in four games with one start ... Was inactive as third quarterback in first four games and served as the backup for next 11 games ... Completed 38 of 68 passes for 412 yards with two touchdowns and one interception ... Added three rushes for seven yards ... 11/23 at **DET**: Saw first NFL action in Thanksgiving Day game when he entered the game on the final offensive series ... 12/17 at BUF: Entered game in fourth quarter and completed nine of 16 passes for 98 yards ... 12/25 vs. NYJ: Opened second half of Monday Night game and was 11 of 16 passing for 104 yards with one touchdown for a 107.3 rating. Threw seven-yard strike to Randy McMichael for first career touchdown pass ... 12/31 at IND: Made first career NFL start in season finale and completed 18 of 36 passes for 210 yards with one touchdown and one interception

2005: Spent first six games with San Diego and was inactive as third quarterback for every game ... Traded to Miami on Oct. 18 and served as third quarterback in 11 games ...

2004: Was inactive for all 16 regular season games and Wild Card playoff game ...

2003: Served on the practice squad for the entire season.

COLLEGE: Four-year letterman at Arkansas State from 1997-2000 ... Owns 16 school records ... Career totals included 551 of 1,228 passing for 7,706 yards with 48 touchdowns and 33 interceptions ... Ranked first in school history in attempts, completions, passing yards and touchdown passes ... Had his most productive season as a sophomore, completing 183 of 387 passes for 2,721 yards and 14 touchdowns ... Majored in business management.

PERSONAL: Married (Cherese) ... Attended Greenwood High (Miss.) ... Member of Kappa Alpha Psi fraternity ... Mother is a professor in the business department at Mississippi Valley State University while his father is a teacher and varsity basketball coach at Greenwood High ... Participated in Laterra Links Celebrity Shootout at King and Bear in May of 2008 to benefit the St.

.ΙΔ	GUA	RS	IN 7	ГНЕ	AIR	
O/E/	мол		LIN I		- /4111	

The Jaguars will travel approximately 7,700 miles to all their road games in 2008.

Johns County Council on Aging ... Visited Jacksonville elementary school in 2008 to congratulate the school's top readers ...

Participated in HabiJax ... Full name: Cleo Lemon

CLEO LEMON'S REGULAR SEASON STATISTICS											
PASSING	GP/GS	ATT	CMP	PCT	YDS	TD	INT	LG	RTG		
2004 San Diego	0/ 0	0	0	0.0	0	0	0		0.0		
2005 S.D./Miami	0/ 0	0	0	0.0	0	0	0		0.0		
2006 Miami	4/ 1	68	38	55.9	412	2	1	38	77.6		
2007 Miami	9/ 7	309	173	56.0	1,773	6	6	64t	71.0		
NFL totals: 4 years	13/8	377	211	56.0	2,185	8	7	64t	72.2		

RUSHING	GP/GS	NO	YDS	AVG	LG	TD	RECORD AS STARTER
2004 San Diego	0/ 0	0	0	0.0		0	
2005 S.D./Miami	0/ 0	0	0	0.0		0	
2006 Miami	4/ 1	3	7	2.3	6	0	0-1
2007 Miami	9/ 7	31	105	3.3	11	4	1-6
NFL totals: 4 years	13/8	34	112	3.6	11	4	1-7

SACKED-YARDS: 2006: 5-24; 2007: 25-166 (Totals 30-190)



GAMES PLAYED/STARTED: 2006 (15/3), 2007 (16/16, 2/2)

NFL TOTALS: 31 games, 19 starts

POSTSEASON TOTALS: 2 games, 2 starts

TRANSACTIONS: Originally drafted in the first round (28th overall) of the 2006 draft.

PRO: Emerged as a complete tight end in his second season as he posted careerhigh numbers with 37 receptions for 391 yards and two touchdowns ... Has great size and athletic ability ... Career totals include 50 receptions for 517 yards and three touchdowns for a 10.3 average ... Was hampered by injuries as a rookie but was only player in 2007 to start all 16 games ... Highest drafted tight end in Jaguars history, only fourth overall, and first since George Wrighster in 2003 ... Winner of 2005 Mackey Award, given to nation's top collegiate tight end ... Second tight end taken in the draft behind Maryland's Vernon Davis (6th overall) ... Was teammate with Jaguars RB/KR Maurice Jones-Drew at UCLA ... Former basketball player who was heavily recruited in college ...

2007: Started all 16 games and both playoff games ... Finished with career-high 37 receptions for 391 yards and two touchdowns, the most receiving yards by a Jaguars tight end since 2002 (Kyle Brady, 461) ... Started season with at least two receptions in seven of the first eight games ... Only player to start all 16 games ... Helped pave the way for the Jaguars to rank second in the NFL with 2,391 rushing yards (149.4 avg.), the second-most in team history ... 9/9 vs. TEN: Tied for teamlead with four receptions for 35 yards in season-opener ... 9/23 at DEN: Led team with three receptions for 44 yards ... 11/4 at NO: Had four receptions for 46 yards with a long of 21 yards ... 11/18 vs. SD: Scored his first touchdown of the season on a one-yard pass from David Garrard ... 11/25 vs. BUF: Recorded career-high five receptions for 57 yards ... 12/2 at IND: Tied career-high with five receptions including a two-yard touchdown pass ... 1/5 at PIT: Started at tight end in AFC Wild Card Game and totaled two receptions for 16 yards in his first career postseason game ... 1/12 at NE: Led team with 74

receiving yards on four receptions in AFC Divisional Game ...

2006: Played in 15 games with three starts ... Totaled 13 receptions for 126 yards and one touchdown ... Missed final three preseason games after suffering ankle injury in preseason opener 8/12 at MIA ... Was inactive for season-opener on 9/10 vs. DAL ... 10/1 at WAS: Registered seasonlong 31-yard yard catch ... 10/8 vs. NYJ: Made first career start ... 11/5 vs. TEN: Had two receptions for 11 yards ... 11/26 at BUF: Scored first career touchdown on one-yard pass from David Garrard ... 12/17 at TEN: Made three catches for 27 yards with a long of 14.

COLLEGE: Winner of 2005 Mackey Award, given to nation's top tight end ... Started 32 of 49 games in four seasons ... Holds school record for tight ends with career totals of 126 receptions for 1,571 yards and 21 touchdowns ... Unanimous All-America and All-Pac 10 selection as a senior, finishing with 59 receptions for 741 yards and 10 touchdowns ... Was second among Division I-A tight ends with 4.8

receptions per game as a senior ... Started 10 of 12 games as a junior and recorded team-high seven receiving touchdowns .. Started eight of 13 games as a sophomore and ranked second on team with 30 receptions for 377 yards and three touchdowns ... Appeared in all 12 games with two starts as a true freshman ... Majored in history.

PERSONAL: Single ... Resides in Long Beach, Calif. ... Attended Poly (Long Beach, Calif.) High ... Was heavily recruited in basketball where he lettered for three years ... Played quarterback as a freshman before moving to tight end for final three seasons ... Earned Parade All-America, Super Prep Elite 50 and Super Prep All-America as senior ... Had 44 receptions for 710 yards and seven sacks as a defensive end as a senior ... Active participant of the Jaguars Rookie Club in 2006 ... Supports the charitable efforts of teammates ... Supports his Jacksonville Jaguars Foundation Playbooks reading initiative ... Full name: Marcedes Alexis Lewis.

MARCEDES LEWIS' REGULAR SEASON STATISTICS											
GP/GS	NO	YDS	AVG	LG	TD						
15/ 3	13	126	9.7	31	1						
16/16	37	391	10.6	25	2						
31/19	50	517	10.3	31	3						
	GP/GS 15/ 3 16/16	GP/GS NO 15/ 3 13 16/16 37	GP/GS NO YDS 15/ 3 13 126 16/16 37 391	GP/GS NO YDS AVG 15/ 3 13 126 9.7 16/16 37 391 10.6	GP/GS NO YDS AVG LG 15/ 3 13 126 9.7 31 16/16 37 391 10.6 25						

MARCEDES LEWIS' POSTSEASON STATISTICS RECEIVING GP/GS NO YDS AVG LG TD 2007 Jacksonville 2/ 2 6 90 15.0 34 0



GAMES PLAYED/STARTED: 2003 (15/14), 2004 (16/16), 2005 (16/16), 2006 (16/16), 2007 (15/15, 2/2)

NFL TOTALS: 78 games, 77 starts

POSTSEASON TOTALS: 3 games, 3 starts

TRANSACTIONS: Originally drafted in the third round (72nd overall) of the 2003 draft.

PRO: Veteran guard who has started 77 of 78 games in five seasons ... Has missed only two career games ... Jaguars ranked fourth in the NFL in rushing from 2003-07 with a 135.2 average ... Played major role

on offensive line that helped Jaguars rush for the two highest single-season totals in franchise history the last two seasons including a single-season franchise record 2,541 rushing yards in 2006 ...

MAINUWAI

63

32

Jaguars set single-game record for rushing yards (375) vs. Indianapolis on Dec. 10, 2006 ... Considered one of the steals of the 2003 draft ... Third-round pick was the second guard drafted after Eric Steinbach (second round, Bengals) ... First player drafted by the Jaguars out of Hawaii ... Second-highest drafted guard ever by Jaguars (Brad Meester, 60th in 2000) ...

2007: Started 15 games at left guard and did not miss a snap ... Dressed but was rested in regular season finale at Houston on Dec. 30, ending his then longest active streak of 66 consecutive starts ... Named to USA Today All-Joe Team which honors coaches and players who have overachieved and are often overlooked ... Part of offensive line that allowed only 31 sacks, the third-fewest in team history ... Jaguars ranked second in the NFL with 2,391 rushing yards (149.4 avg.), the second-most in team history ... 10/14 vs. HOU: Helped offense rush for 244 yards on only 26 carries (9.4 avg.), the highest single-game average in franchise history. Jaguars had three games with 200-plus rushing yards ... Member of offensive line that did not allow a sack in back-toback games for the first time in franchise history as they accomplished the feat on 12/9 vs. CAR and 12/16 at PIT ... Protected QB David Garrard who set single-season franchise record for passer rating (102.2) and highest completion percentage (64.0) ... Helped Fred Taylor earn the first Pro Bowl trip of his 10-year career ... Started AFC Wild Card Game on 1/5 at PIT and AFC Divisional Playoff Game on 1/12 at NE ...

2006: Started all 16 games at left guard ... Did not miss a snap in 14 games ... Jaguars set a single-season franchise record for rushing yards with 2,541 as they averaged 158.8 yards per game ... Helped pave the way for a franchise-record 5.0-yard rushing average ... As a unit, the Jaguars allowed only 30 sacks ... 12/10 vs. IND: Part of offensive line that led Jaguars to a franchise-record 375 rushing yards, one of two 200-yard rushing games. Jaguars surpassed the previous high of 244 rushing yards on Dec. 3, 2000 against Cleveland ...

2005: Started every game at left guard for the second consecutive year ... One of only two offensive linemen who started every game, along with RT Maurice Williams (RG Chris Naeole was a healthy deactivation in the regular season finale after starting the first 15 games) ... 11/20 at TEN: Caught first career pass for minus-one yard on a deflection ... 1/7 at NE: Made first career playoff start in AFC Wild Card Game ...

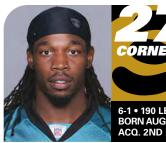
2004: Started every game at left guard ... One of four offensive linemen who started every game, along with RT Maurice Williams, RG Chris Naeole and C Brad Meester ... 10/17 vs. KC: Started first half but left after suffering a knee sprain ... 11/28 at MIN: Missed two series at Minnesota with an ankle sprain ...

2003: Only sixth Jaguars rookie to start season-opener on offense ... Started 14 of 15 games played ... Allowed only five sacks and had just three penalties called against him ... Part of offensive line that surrerended a franchise-low 28 sacks and paved the way for running back Fred Taylor to rush for a franchise-record 1,572 yards ... Became only sixth Jaguars rookie to start on opening day. Rotated in lineup with Jamar Nesbit ... Missed game for the first time Nov. 16 at Tennessee ...

COLLEGE: Three-year starter who could play any position on the line ... Did not allow a quarterback sack in his last 35 games as a starter ... All-America first-team choice by College Football News as a senior ... Majored in sociology.

PERSONAL: Married (Jaime) with daugh-Kawaipiilama (5) and sons Kalamaikapo (9), Lototoa (3) and Taimua (2) ... Lives in Jacksonville ... Attended Farrington High in Honolulu ... Earned three letters in both football and track and two letters in basketball and one in paddling ... All-State pick in football ... Firstteam All-League in discus ... Supports and attends team sponsored events including Draft Day Fan Fest, Jaguars Readers party, annual Pep Rally, Food Drive and Operation Blessing ... Actively supports the charitable efforts of his teammates ... Supports Jacksonville Jaguars Foundation Playbooks reading initiative ... Enjoys interacting with kids and visiting local community agencies ... Supports and attends annual youth football camp in Honolulu ... Full name: Vincent Keoni Manuwai ... Last name pronounced: MAH-new-why.

ADDITIONAL STATISTICS: 1 reception for minus-1 yard on 11/20/05 at Tennessee





6-1 • 190 LBS. • BETHUNE-COOKMAN • EXP. 6TH YEAR BORN AUGUST 27, 1980 • NASHVILLE, GEORGIA ACQ. 2ND ROUND OF 2003 DRAFT

GAMES PLAYED/STARTED: 2003 (16/16), 2004 (16/16), 2005 (16/16, 1/1), 2006 (16/16), 2007 (14/14, 2/2)



NFL TOTALS: 78 games, 78 starts

POSTSEASON TOTALS: 3 games, 3 starts

TRANSACTIONS: Originally drafted in the second round (39th overall) of the 2003 draft.

PRO: Veteran cornerback who owns team records with 21 career interceptions, 290 interception return yards and 22 takeaways ... Has led Jaguars in interceptions in three of the last four seasons ... Became first Jaguars cornerback to be voted to the Pro Bowl as he was named a starter in 2006 ... Started 74 consecutive games after being drafted in the second round of 2003 draft ... Missed first two games of his career in 2007 with a groin injury ... Career totals include 370 tackles (273 solo), 21 interceptions, 72 passes defensed, one forced fumble, two fumble recoveries and 10 special teams tackles ... Added one kickoff return and six punt returns ... Had two interceptions on back-toback possessions including one for a touchdown in postseason win at Pittsburgh, the Jaguars' first postseason win since 1999 ... Part of defense that set the franchise record for interceptions the last two seasons with 20 ... Ranked tied for third in the NFL with a team-record eight interceptions in 2006 ... Has more interceptions against Tennessee than any other team with six ... One of five Jaguars defenders to return an interception for a touchdown as he scored in an overtime win at Pittsburgh on Oct. 16, 2005 ... Became only fifth Jaguar to make 16 starts as a rookie, starting six games at free safety and 10 at cornerback ... Joined OT Brian DeMarco (1995), CB Fernando Bryant (1999), G Brad Meester (2000) and OT Maurice Williams (2001) as the only Jaguars rookies who started 16 games ... Native of Jacksonville and first player chosen by Jaguars out of Bethune-Cookman ... Fourth-highest defensive back ever chosen by Jaguars after Donovin Darius (No. 25 in 1999), Fernando Bryant (No. 26 in 1999), and Reggie Nelson (No. 21 in 2007) ... Was one of college football's best ever at intercepting the football (14 in 2002, 31 total) ... Native of Jacksonville played football at Englewood High School ...

2007: Started all 14 games played and both postseason games ... Finished with 67 tackles (47 solo), one interception, seven passes defensed, one fumble recovery and two tackles for loss ... Named first alternate for Pro Bowl ... Did not miss a snap in 10 of 14 games ... 9/9 vs. TEN: Registered six tackles and first interception of the season as he picked off Vince Young and returned it 23 yards ... 9/23 at DEN: Had three solo tackles and recovered one fumble ... 10/14 vs. HOU: Did not miss a snap as he made eight solo tackles ... 10/22 vs. IND: Recorded seven tackles and one pass defensed ... 10/28 at **TB**: Made five solo tackles and led team with three passes defensed. Broke up pass attempt on fourth down to end the game and tipped a ball earlier in the game that was intercepted by Reggie Nelson ... 11/14 at NO: Totaled nine tackles and did not miss a snap ... 11/18 vs. SD: Left game with a groin injury and did not play in the second half ... 11/25 vs. BUF: Was inactive with groin injury, ending a streak of 74 consecutive starts. Marked first time he missed a game ... 12/2 at IND: Returned to lineup and made two tackles ... 12/30 at HOU: Was healthy deactivation in regular season finale ... 1/5 at PIT: Started at LCB in AFC Wild Card Game and tied a team-record with two interceptions. Returned first interception of Roethlisberger a team-record 63 yards for a touchdown. Intercepted his second pass on the ensuing possession. Totaled four tackles (three solo) and one pass defensed. Joined Aaron Beasley (1/15/00) as the only Jaguars to have two interceptions in a postseason game ... 1/12 at NE: Started at LCB and recorded six solo tackles in AFC Divisional Playoff Game ...

2006: Started all 16 games at LCB for the fourth straight season ... Voted as starter for Pro Bowl and was named to

MATHIS

63

32

Associated Press All-Pro team Recorded 71 tackles (54 solo) and teamrecord eight interceptions for 146 interception return yards ... The eight interceptions surpassed the previous single-season record of six set by Aaron Beasley (1999) and Marlon McCree (2002) ... The 146 interception return yards ranked second in team history ... Helped club set a franchise record with 20 interceptions in 2006, one year after tying the franchise record of 19 interceptions in 2005 ... Added two punt returns for nine yards ... 9/10 vs. DAL: Had eight tackles and one interception in the season-opener ... 9/18 vs. PIT: Put together one of the best games of his career with two fourth quarter interceptions. Named AFC Defensive Player of the Week for his performance ... 10/1 at WAS: Had one interception along with five tackles ... 11/5 vs. TEN: Posted second multi-interception game of the season as he intercepted Tennessee QB Vince Young twice. Returned second interception 55 yards to the Titans' one-yard line ... 12/3 at MIA: Collected his team-record seventh interception along with seven tackles and three passes defensed, including a deflection in the end zone that was intercepted by Gerald Sensabaugh ... 12/31 at KC: Concluded season with five tackles and one interception ...

2005: Started all 16 games for the third consecutive season and 48 consecutive games to begin his career ... Team leader with five interceptions and 13 passes defensed ... Recorded 70 tackles (46 solo), four special teams tackles and blocked a field goal ... Added one punt return ... 9/11 vs. SEA: Recovered a fumble on the opening kickoff in season-opener ... 9/18 at IND: Recorded six tackles (five solo) and a pass defensed ... 9/25 at NYJ: Collected first interception of the season off Chad Pennington in overtime to help Jaguars to 26-20 win ... 10/2 vs. DEN: Blocked a Jason Elam field goal and added seven tackles (two solo) ... 10/16 at PIT: Partially blocked a Chris Gardocki punt to help set up a field goal and returned a Tommy Maddox pass 41 yards for the gamewinning touchdown in overtime ... 10/30 at STL: Recorded second career two-interception game as he picked off Jamie Martin twice ... 12/4 at CLE: Led secondary with 11 tackles (six solo) before suffering a broken finger in the fourth quarter ... 12/11 vs. IND: Recorded eight tackles (five solo) and two passes defensed ... 1/1 vs. TEN: Notched fifth interception of the season in regular season finale off Matt Mauck ... 1/7 at NE: Started AFC Wild Card Game and tallied six tackles (three solo) and one pass defensed 2004: Started all 16 games for the second consecutive season ... Shared team lead with five interceptions and 22 passes defensed ... Recorded 71 tackles (54 solo), one forced fumble and returned one punt for eight yards ... Settled into the left cornerback spot after switching from safety in rookie season ... Missed only two snaps all season ... Had one punt return for eight yards ... 9/26 at TEN: Received defensive game ball for best performance of the season, finishing with six solo tackles, one tackle for loss, one interception, one pass defensed, one forced fumble and a QB pressure ... 11/14 vs. DET: Received second defensive game ball, recording three solo tackles, six passes defensed and one interception ... 12/19 at GB: Had career day at Lambeau Field. Tallied six tackles, five passes defensed and a career-high two interceptions off Brett Favre ... 1/2 at OAK: Finished season with six tackles, four passes defensed and an interception off Kerry Collins ...

2003: Started all 16 games with six at free safety and 10 at cornerback ... Started final 10 games at RCB ... Second-round draft choice finished fifth on team with 91 tackles (72 solo) ... Added two interceptions and one fumble recovery ... Totaled one kickoff return and two punt returns ... 9/7 at CAR: Started at FS in first NFL game, seeing action on all 61 plays. Became only the sixth Jaguars defensive rookie to start on opening day. Made two solo tackles, one interception (of Jake Delhomme) and one pass defensed. Added one punt return for one yard and one fair catch ... 10/12 vs. MIA: Started at FS, but played final third of game at RCB in place of injured Jason Craft ... 10/26 vs. TEN: Made first NFL start at RCB in place of injured Jason Craft and played on all 65 plays. ... 11/21 at IND: Had season-high 10 solo tackles and two passes defensed ... 11/16 at TEN: Recorded an interception off Steve McNair ... 12/21 vs. NO: Started at RCB and played on all 64 plays, making eight tackles (five solo), a fumble recovery and three passes defensed.

COLLEGE: Three-time Division I-AA All-America who intercepted 31 passes in four seasons ... Played both cornerback and free safety, in addition to excelling as a punt returner and a sprinter on track team ... Three-time All-Conference ... First defensive back to win the Buck Buchanan Award (Division I-AA's top defensive player), after shattering I-AA season records for interceptions and interception return yards as a senior ... Finished career with 200 tackles (144 solo), 41 pass deflections,

fumbles ... Started 43 of 45 games played ... 31 interceptions topped I-AA careerrecord of 28 by Dave Murphy of Holy Cross (1986-89) and 667 interception return vards broke all-time record of 488 yards by William & Mary's Darren Sharper (1993-96) ... Unanimous All-America and All-Mid-Eastern Athletic Conference firstteam pick as a senior. MEAC Player of the Year, team MVP and captain. ... Started every game at free safety, setting NCAA season records with 14 interceptions for 455 yards and three TDs, breaking marks of 12 pass thefts by Dean Cain of Princeton (1987) and 280 yards by Murray State's William Hampton (1995) ... All-America third-team selection by Football Gazette and All-MEAC first team as a junior ... Played free safety, making 44 tackles (29 solo) ... Made four interceptions for 65 yards and seven pass deflections, and recovered and forced a fumble ... Secondteam All-America choice as a sophomore and All-MEAC first-team selection in first season at free safety ... Led Division I-AA

three fumble recoveries and three forced

PERSONAL: Single ... Lives in Jacksonville ... Attended Englewood High

with 11 interceptions for 157 yards ...

Majored in physical education.

in Jacksonville ... Second-team All-State, first-team All-Conference and All-City selection ... Avid golfer ... Served as spokesperson for the RealSense Prosperity campaign from 2007-08, a program that encourages people to take advantage of free tax preparation offered by volunteers ... Partnered with Home Depot and KaBoom! on a project to refurbish and build a new playground at a local YMCA ... Serves on the Jacksonville Parks, Recreation, Entertainment and Conservation Advisory Board ... Enjoys speaking to elementary and high school students ... Participated in Laterra Links Celebrity Shootout at King and Bear in May of 2008 to benefit the St. Johns County Council on Aging ... Supports and attends team sponsored events including annual Jaguars golf tournament, Draft Day Fan Fest and the Jacksonville Jaguars Foundation Playbooks reading initiative ... Actively supports the charitable efforts of his teammates ... Served as a contestant on Wheel of Fortune NFL Week ... Hosted a local television show in Jacksonville ... Brother, Jerry Williams, played for Jacksonville Jam of the American Basketball Association in 2006-08 ... Full name Rashean Jamil Mathis.

RASHFA	N MATH	IS' RE	GIII A:	SEASI	ON ST	7416116	5	
TACKLES	GP/GS	TKL	SOLO	ASST	ST	SACKS	FF	FR
2003 Jacksonville	16/16	91	72	19	3	0.0	0	1
2004 Jacksonville	16/16	71	54	17	1	0.0	1	0
2005 Jacksonville	16/16	70	46	24	4	0.0	0	Ō
2006 Jacksonville	16/16	71	54	17	2	0.0	0	0
2007 Jacksonville	14/14	67	47	20	0	0.0	0	1
NFL totals: 5 years	78/78	370	273	97	10	0.0	1	2
INTERCEPTIONS	GP/GS	NO	YDS	AVG	LG	TD		
2003 Jacksonville	16/16	2	0	0.0	0	0		
2004 Jacksonville	16/16	#5	42	8.4	21	0		
2005 Jacksonville	16/16	*5	79	15.8	41t	1		
2006 Jacksonville	16/16	@8	146	18.3	55	0		
2007 Jacksonville	14/14	1	23	23.0	23	0		
NFL totals: 5 years	78/78	@21	290	13.8	55	1		
PUNT RETURNS	GP/GS	NO	FC	YDS	AVG	LG	TD	
2003 Jacksonville	16/16	2	3	7	3.5	6	0	
2004 Jacksonville	16/16	1	0	8	8.0	8	0	
2005 Jacksonville	16/16	1	0	-1	-1.0	-1	0	
2006 Jacksonville	16/16	2	1	9	4.5	9	0	
NFL totals: 5 years	78/78	6	4	23	3.8	9	0	

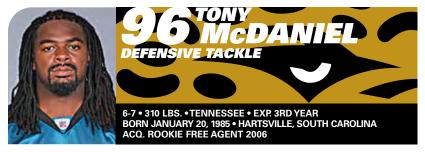
ADDITIONAL STATISTICS: 1 kickoff return for 7 yards in 2003; Had fumble recovery on kickoff 9/11/05 vs. Seattle, blocked FGA 10/2/05 vs. Denver; deflected punt on 10/16/05 at Pittsburgh, recovered muffed kickoff 12/11/05 vs. Indianapolis.

* Team leader # Shared team lead @ Team record

RASHEAN MAINIS PUSISEASUN SIAIISIICS											
TACKLES	GP/GS	TKL	SOLO	ASST	ST	SACKS	FF	FR			
2005 Jacksonville	1/ 1	6	3	3	1	0.0	0	0			

INTERCEPTIONS	CD/CC	NO	VDC	AVC	1.0	TD			
NFL totals: 2 years	3/3	16	12	4	1	0.0	0	0	
2007 Jacksonville	2/2	10	9	1	0	0.0	0	0	

2007 Jacksonville 2/2 64 32.0 63t



GAMES PLAYED/STARTED: 2006 (11/0), 2007 (4/0)

NFL TOTALS: 15 games, 0 starts

POSTSEASON TOTALS: 0 games, 0 starts

TRANSACTIONS: Signed as an undrafted rookie 4/30/06.

PRO: Strong, physical defensive tackle who has battled injuries his first two seasons ... Has played in 15 games and totaled 25 tackles (19 solo) and one sack ... Missed final 10 games of 2007 season with a wrist injury ... Was one of only three undrafted rookies to make the opening day roster in 2006 along with Montell Owens and Richard Collier ... Lettered three seasons at Tennessee before leaving school early as a junior ...

2007: Played in four games before being placed on injured reserve on Oct. 31 with a broken wrist ... Finished with four solo tackles and two QB pressures ... Suffered knee injury in third preseason game against Tampa Bay and was inactive for first two regular season games ... 9/23 at DEN: Saw first action of the season and had one solo tackle and one QB pressure ... 10/7 at KC: Saw action on 10 plays and recorded two solo tackles ... 10/14 vs. HOU: Played season-high 25 snaps and had one QB pressure ... 10/22 vs. IND: Recorded one solo tackle on 12 plays before leaving with wrist injury ... 10/28 at TB: Was inactive with wrist injury and was placed on injured reserve three days later ...

2006: Played in 11 games as reserve DT and also on special teams ... Finished with 21 tackles and one sack ... 9/10 vs. DAL: Saw action in first career game in seasonopener ... 9/18 vs. PIT: Participated in 10 plays and recorded one solo tackle ... 10/8 vs. NYJ: Recorded half sack and registered four tackles in extensive action ... 10/22 at HOU: Had four tackles and one QB pressure in 43 plays ... 11/5 vs. TEN: Recorded career-high 10 tackles (nine solo) and split a sack of Vince Young with Rob Meier ... Was inactive for final five games as he battled a hip injury.

COLLEGE: Three-year letterman at defensive tackle ... Left school following his junior season ... Collected 33 career tackles, six for a loss, and one sack ... Played in nine games as a junior and finished with 13 tackles ... Appeared in 13 games with one start as a sophomore ... Played in 11 games as a true freshman ... Majored in arts and sciences.

PERSONAL: Single with sons Ataeous and Anthony ... Lives in Columbia, S.C. ... Attended W.J. Keenan (Columbia, S.C.) High ... Named to All-State team as a senior ... Recorded nearly 100 tackles and 15 sacks as a senior ... Active participant of the Jaguars Rookie Club in 2006 ... Participated in the second annual Shop with the Cops sponsored by the Nassau County Police Department ... Attends team-sponsored events Hometown Huddle ... Full name: Anthony Dewayne McDaniel.

TONY McDANIEL'S REGULAR SEASON STATISTICS

TACKLES	GP/GS	TKL	SOLO	ASST	ST	SACKS	FF	FR	
2006 Jacksonville	11/ 0	21	15	6	0	1.0	0	0	
2007 Jacksonville	4/ 0	4	4	0	0	0.0	0	0	
NFL totals: 2 years	15/ 0	25	19	6	0	1.0	0	0	



6-3 • 295 LBS. • NORTHERN IOWA • EXP. 9TH YEAR BORN MARCH 23, 1977 • IOWA FALLS, IOWA ACQ. 2ND ROUND OF 2000 DRAFT

GAMES PLAYED/STARTED: 2000 (16/16), 2001 (16/16), 2002 (16/16), 2003 (16/16), 2004 (16/16), 2005 (12/12), 2006 (16/16), 2007 (11/11, 2/2)

NFL TOTALS: 119 games, 119 starts

POSTSEASON TOTALS: 2 games, 2 starts

TRANSACTIONS: Originally drafted in the second round (60th overall) of the 2000 draft.

PRO: Ranks third in franchise history with 119 starts and is one of only six players in team history to start at least 100 games ... Directed signals for Jaguars offense that ranked fourth in the NFL in rushing from 2003-07 with a 135.2 average and second during that same span with 309 rushes of 10-plus yards ... Played major role on offensive line that helped Jaguars rush for the two highest single-season totals in franchise history the last two seasons including a single-season franchise record 2,541 rushing yards in 2006 ... Part of an offensive line that led Jaquars to a franchise-record 375 rushing yards against Indianapolis on Dec. 10, 2006, one of two 200-yard rushing games. Jaguars surpassed the previous high of 244 rushing yards on Dec. 3, 2000 against Cleveland, a game which he started at guard ... Is the only Jaguars player to start the first 92 regular season games after being drafted ... Streak ended when he tore his biceps tendon at Cleveland on Dec. 4, 2005 and was placed on injured reserve ... Missed first four games of 2007 season after suffering a broken ankle in training camp ... Made the transition from guard to center in 2003 after three years as a starter at left guard ... Returned to his collegiate position, though he had never played center in a NFL game, and anchored one of the best offensive lines in the NFL in 2003 ... Second-round draft choice in 2000 was the eighth rookie in franchise history to start the season opener and the third rookie to start all 16 games ... First center chosen in the 2000 draft, selected with the 60th overall pick ... Tied with Michael Cheever (1996) as the highest-drafted centers ever by the team ...

2007: Started 11 games at center and both

postseason games ... Missed all of the preseason and first four games of the regular season after breaking a bone in his ankle during training camp ... Returned to the starting lineup in Week Five vs. Houston on Oct. 14 ... Did not commit a penalty in the regular season ... Part of offensive line that allowed only 31 sacks. the third-fewest in team history ... Jaguars ranked second in the NFL with 2,391 rushing yards (149.4 avg.), the second-most in team history ... Helped Fred Taylor earn the first Pro Bowl trip of his 10-vear career ... Protected QB David Garrard who set single-season franchise record for passer rating (102.2) and highest completion percentage (64.0) ... 10/14 vs. HOU: Helped offense rush for 244 yards on only 26 carries (9.4 avg.), the highest single-game average in franchise history. Jaguars had three games with 200-plus rushing yards ... Member of offensive line that did not allow a sack in back-to-back games for the first time in franchise history as they accomplished the feat on 12/9 vs. CAR and 12/16 at PIT ... 12/30 at HOU: Dressed but did not play in regular season finale ... Started at center and played the entire game in AFC Wild Card Game on 1/5 at PIT and AFC Divisional Game on 1/12 at NE ...

2006: Started all 16 games at center and did not miss a snap ... Sixth time in seven seasons he did not miss a game ... Jaguars set a single-season franchise record for rushing yards with 2,541 as they averaged 158.8 yards per game ... Helped pave the way for a franchise record 5.0-yard rushing average ... As a unit, the Jaguars allowed only 30 sacks ... 12/10 vs. IND: Part of an offensive line that led Jaguars to a franchise-record 375 rushing yards, one of two 200-yard rush-

ing games. Jaguars surpassed the previous high of 244 rushing yards on 12/3/00 vs. CLE ...

2006: Started the first 12 games of the season before missing the final four games with a torn left biceps tendon ... Was placed on injured reserve and ended his team record of 92 consecutive starts to begin his career ... Did not miss one play in his 12 starts at center ... 11/27 at ARZ: Surpassed Tony Boselli for the most starts in team history with 91 ...

2004: Started all 16 games for the fifth consecutive season and extended his team record of 80 consecutive starts ... Did not miss one play the entire season at center ... Was one of four offensive linemen to start all 16 contests ...

2003: Started all 16 games for fourth consecutive season and missed only 14 snaps all year, breaking Kevin Hardy's team record of 58 consecutive starts ... Moved to center to start the season after making 48 consecutive starts at left guard ... Allowed only half a sack and had just two penalties called against him ... Anchored offensive line that gave up a franchise-record-ow 28 sacks ...

2002: One of six offensive players to start every game, doing so for the third straight season ... Did not miss a snap the entire season at left guard, one of only two Jaguars players to do so ...

2001: Started all 16 games for the second straight season at left guard ... Was one of seven players on offense and 10 on team to start every game ... Became the first Jaguars player to start his first 32 games after being drafted ... One of four Jaguars offensive linemen to start every game ... Played all but three snaps all season ... 11/4 at TEN: Missed three plays with a finger injury, marking his first missed plays since college ... 12/23 at MIN: Received an offensive game ball along with rest of offensive line as team rushed for 214 yards, tied for third-most in team history ...

2000: Started all 16 games at left guard as


a rookie ... Named to All-Rookie teams by Pro Football Writers, Pro Football Weekly and Football News ... Ranked fifth-best rookie offensive lineman in the NFL by Pro Football Weekly ... Played every snap of every game, the only player on the team to do so ... One of three Jaguars offensive linemen to start every game in 2000, joining Tony Boselli and Brenden Stai.

COLLEGE: Four-year starter at center and three-time Gateway Conference first-team honoree ... Named to Division I-AA Associated Press and Coaches All-America team as a senior ... Named to the 1999 GTE Academic All-America team ... Graduated with a degree in business management and 3.76 G.P.A.

PERSONAL: Married (Jamie) with daughters Lilv, Emma and Chloe ... Lives in Jacksonville ... Two-time All-District selection as a linebacker, adding All-State firstteam honors as a lineman in his senior year at Aplington-Parkersburg (lowa) High ... Helped lead team to state title as a junior ... Lettered in football, basketball, baseball and track ... Graduated with a 3.8 grade point average ... Participates in numerous charity golf events during the offseason ... Led Jaguars effort to raise more than \$90,000 for tornado relief in hometown of Parkersburg, Iowa. The club sold an A-P (Aplington-Parkersburg High School) Falcons Tornado Relief Hat at 2008 minicamp and on jaguars.com ... Actively supports numerous team community programs, including Jaguars Foundation's ongoing reading initiative (Playbooks) and the Honor Rows program, in which local atrisk youth earn seats to Jaguars games after achieving academic and/or behavioral goals ... Participated in HabiJax build, Draft Day Fan Fest and Jaguars annual golf tournament ... Participated in Laterra Links Celebrity Shootout at King and Bear in May of 2008 to benefit the St. Johns County Council on Aging ... Served as honorary chairman for the annual Children's Miracle Network golf tournament ... Full name: Bradlev Rvan Meester.

MOST GAMES PLAYED BY JAGUARS (ALL TEAMS)

1.	LS Joe Zelenka	141	6.	WR Dennis Northcutt	114							
2.	RB Fred Taylor*	127	7.	S Pierson Prioleau	113							
3.	DT Rob Meier*	123	8.	WR Jerry Porter	104							
4.	LB Mike Peterson	120	9.	DE Paul Spicer	101							
5.	C Brad Meester*	119	10.	OL Maurice Williams*	100							
	*All games played for Jaguars											



PAROB MEIER DEFENSIVE END

6-5 • 308 LBS. • WASHINGTON STATE • EXP. 9TH YEAR BORN AUGUST 29, 1977 • VANCOUVER, BRITISH COLUMBIA ACQ. 7TH ROUND OF 2000 DRAFT

GAMES PLAYED/STARTED: 2000 (16/0), 2001 (16/0), 2002 (16/7), 2003 (16/0), 2004 (11/8), 2005 (16/2, 1/0), 2006 (16/8), 2007 (16/9, 2/2)

NFL TOTALS: 123 games, 34 starts

POSTSEASON TOTALS: 3 games, 2 starts

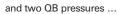
TRANSACTIONS: Originally drafted in the seventh round (241st overall) of the 2000 draft.

PRO: Veteran defensive lineman who has ability to play both tackle and end ... Has played in 123 games in eight seasons with 34 starts including 17 in the last two seasons ... Ranks third in franchise history with 123 games played, trailing only Jimmy Smith (171) and Fred Taylor (127) ... Career totals include 261 tackles (182 solo), 19.5 sacks, three forced fumbles and three fumble recoveries ... Contributes on special teams with 23 tackles ... Has rotated with starters at DT but 19 of 34 career starts have been at DE ... Played in all 16 games in seven of eight seasons and has recorded at least four sacks in each of the last three seasons ... Named to USAToday All-Joe Team in 2005 and 2007 which goes to the players and coaches who have overachieved and are often overlooked ... Helped Jaguars defense rank fourth in the NFL from 2003-07 as they allowed 300.1 yards per game ... Ranked second on the team in 2006 with five sacks, third-most among AFC defensive tackles ... Led all AFC defensive tackles with a career-high six sacks in 2005 and ranked third in the NFL ... Had streak of four consecutive games with a sack in 2005 ... Started eight games at defensive end before being placed on injured reserve with a broken leg in 2004 ... Ended streak of 75 consecutive games played since being drafted in 2000 ... One of two foreign born players on the roster (Reggie Williams, Landstuhl, Germany) ...

2007: Played in all 16 games with a careerhigh nine starts ... Started both postseason games ... Finished with 37 tackles (21 solo), two tackles for loss and one pass defensed ... Ranked second on team with four sacks and 29 QB pressures ... Moved into starting rotation with injuries along the defensive line and was only defensive lineman to play in all 16 regular season games ... 9/16 vs. ATL: Saw extensive action at DT and recorded one tackle for loss and four QB pressures ... 9/23

at DEN: Started at DT in place of injured John Henderson and made three tackles (one solo) ... 10/7 at KC: Picked up first sack of the season and helped defense hold Chiefs to 10 rushing yards, the fewest by an opponent in team history ... 10/28 at TB: Collected career-high 1.5 sacks with three tackles (two solo) and one QB pressure. Second sack split with Marcus Stroud ... 11/11 at TEN: Started at DT for suspended Marcus Stroud for four games beginning against the Titans where he had three tackles (one solo) and team-high five QB pressures ... 12/23 vs. OAK: Recorded seven tackles (four solo), three QB pressures and one sack. Sacked JaMarcus Russell for four-vard loss in the fourth guarter ... 12/30 at HOU: Split a sack with Jeremy Mincey in regular season finale ... 1/5 at PIT: Started at DT in AFC Wild Card Game and finished with three tackles and one sack. Sacked Ben Roethlisberger for a 10-yard loss in the third guarter ... 1/12 at NE: Made start at DT in AFC Divisional Playoff Game and made two solo tackles, one for a loss and one QB pressure ...

2006: Started a then career-high eight of 16 games ... Posted 45 tackles (37 solo), five sacks and one fumble recovery ... Started three games at LDE after the opening day injury to Reggie Hayward and moved back inside and started at DT for five games with Marcus Stroud out with an injury ... 9/18 vs. PIT: Started at LDE and recorded two solo tackles and one QB pressure ... 10/8 vs. NYJ: Started at RDT in place of injured Marcus Stroud and had five solo tackles, one for a loss and one sack of Chad Pennington ... 10/29 at PHI: Started at RDT and made seven tackles, splitting a sack of Donovan McNabb with Bobby McCray ... 11/5 vs. TEN: Started at LDT and recorded three tackles and split a sack of Vince Young with Tony McDaniel ... 12/3 at MIA: Registered sack of Joey Harrington ... 12/17 at TEN: Had one sack



2005: Played in all 16 games for the fifth time and made two starts at DT ... Recorded a career-high six sacks and 47 tackles (35 solo) ... Added four tackles for loss, one forced fumble and one fumble recovery ... Posted a career-best four consecutive games with a sack ... Named to USA Today's All-Joe Team ... 10/2 vs. DEN: Totaled five solo tackles and one sack of Jake Plummer ... 11/6 vs. HOU: Collected a season-high six tackles (five solo), a forced fumble and a sack of David Carr ... 11/13 vs. BAL: Followed with a sack of Kyle Boller along with five tackles ... 11/20 at TEN: Third consecutive game with a sack came off Steve McNair ... 11/27 at ARI: Concluded streak of four straight games with a sack. Added a fumble recovery to seal the victory on the final play ... 1/7 at NE: Registered five tackles (four solo) and sack of Tom Brady in AFC Wild Card Game ...

2004: Played in first 11 games before being placed on injured reserve with fractured left fibula ... Ended streak of 75 consecutive games played since being drafted in 2000 ... Started a then career-high eight games at defensive end, making 33 tackles (21 solo), a half sack, three tackles for loss and nine QB pressures ... 9/26 at TEN: Made first start of the season and recorded five tackles and split a sack of Steve McNair with John Henderson ... 11/28 at MIN: Started and played in 75th consecutive game before leaving with injury in the second half ...

2003: Played in all 16 games for the fourth straight season, making 30 tackles (25 solo), 1.5 sacks, one forced fumble and one fumble recovery at both DT and DE ... 11/16 at TEN: Played as reserve DT on 15 plays, making two tackles, including a shared sack with Hugh Douglas (of Steve McNair) ... 12/7 vs. HOU: Had most productive game of the season as he collected three solo tackles, including a sack of Dave Ragone, one forced fumble, one tackle for loss and one QB pressure ...

2002: Played in all 16 games for third straight season, making seven starts at right defensive end after injury to Tony Brackens ... Produced 32 tackles (20 solo), two sacks, two tackles for loss, eight QB pressures and one forced fumble ... Picked up sacks on 9/15 at KC and 10/13 at TEN ... 10/20 at BAL: Made first NFL start ...

2001: Played in all 16 games and backed up Renaldo Wynn at LDE ... Finished with 21 tackles (12 solo), one for loss and three QB pressures ... Ranked third on the team with 16 special teams tackles ... As blocking back on kickoff returns, returned two kickoffs for 14 yards ...

2000: Appeared in all 16 games as a rookie ... Collected 17 tackles (six solo), adding half a sack and four tackles for loss ... Had seven special teams tackles.

COLLEGE: Started 25 games (including the last 23 straight) in four seasons, never missing a game ... Played both defensive end and defensive tackle, making 133 career tackles ... Started all 12 games as a senior and earned All-Pac 10 Conference honorable mention ... Started 11 games as a junior and and finished with 51 tackles and eight for loss .. Played in all 12 games as a sophomore, making two starts ... Saw action in 12 games as a redshirt freshman ... Graduated with a degree in business.

PERSONAL: Married ... Lives in Jacksonville ... Played defensive end and tight end at Sentinel High in West Vancouver, British Columbia, Canada ... Also played basketball and rugby ... Offensive Most Valuable Player and team captain as a senior in football and captain of basketball team ... All-Provincial Leadue selection as a senior, making 58 tackles ... Also played club hockey ... Supports the Jaguars Foundation Playbooks reading initiative ... Attends numerous team-related fundraisers ... Represented Jaguars during Super XXXVIII in San Diego for annual Taste of the NFL hunger-relief fundraiser ... Was first overall pick of CFL draft by British Columbia Lions ... Full name: Robert Jack Daniel Meier.

ROB MEIER'S REGULAR SEASON STATISTICS

TACKLES	GP/GS	TKL	SOLO	ASST	ST	SACKS	FF	FR
2000 Jacksonville	16/ 0	17	11	6	7	0.5	0	0
2001 Jacksonville	16/ 0	21	12	9	16	0.0	0	0
2002 Jacksonville	16/ 7	32	20	12	0	2.0	1	0
2003 Jacksonville	16/ 0	30	25	5	0	1.5	1	1
2004 Jacksonville	11/8	33	21	12	0	0.5	0	0
2005 Jacksonville	16/ 2	47	35	12	0	6.0	1	1
2006 Jacksonville	16/8	45	37	8	0	5.0	0	1
2007 Jacksonville	16/ 9	37	21	16	0	4.0	0	0
NFL totals: 8 years	123/34	262	182	80	23	19.5	3	3

ADDITIONAL STATISTICS: 2 kickoff returns for 14 yards in 2001; 1 safety in 2002

ROB MEIER'S POSTSEASON **SOLO SACKS** FR GP/GS ASST 1/0 2005 Jacksonville 5 4 1 0 1.0 0 0 2/2 5 0 2007 Jacksonville 4 1 1.0 0 0

2

0

2.0

0



8

GAMES PLAYED/STARTED: 2007 (6/0, 2/0)

3/2

10

NFL TOTALS: 6 games, 0 starts

TACKLES

NFL totals: 2 years

POSTSEASON TOTALS: 2 games, 0 starts

TRANSACTIONS: Originally selected in the sixth round (191st overall) by New England in the 2006 draft ... Waived 9/1/06 ... Signed to San Francisco practice squad 9/4/06 ... Signed by Jacksonville as free agent 12/14/06.

PRO: Slowed by injuries in the 2007 preseason but returned to see action in six regular season games and two postseason games ... Will compete for playing time in defensive line rotation ... Signed by the Jaguars on Dec. 14, 2006 off the San Francisco 49ers practice squad ... Originally selected in sixth round (191st overall) by New England in the 2006 draft ... Started 24 games over two seasons with Florida ...

2007: Played in six games and two postseason games ... Finished with 12 tackles (seven solo), one sack and six QB pressures ... Added one special teams tackle ... 11/11 at TEN: Saw action on 26 plays in first career NFL game and split a sack of QB Vince Young with Reggie Hayward ... 11/18 vs. SD: Had three tackles and one QB pressure ... 12/9 vs. CAR: Left game with a hamstring injury and was inactive the next two weeks ... 12/30 at HOU: Returned to action and recorded four tackles, two QB pressures and split a sack of Sage Rosenfels with Rob Meier for an eight-yard loss ... 1/5 at PIT: Saw action on 23 plays in AFC Wild Card Game and registered three tackles (two solo) and one sack. Sacked Ben Roethlisberger in the third quarter ... 1/12 at NE: Saw action on 15

plays in AFC Divisional Playoff Game ...

2006: Spent three weeks on active roster after being signed off San Francisco 49ers practice squad on Dec. 14 ... Was inactive on 12/17 at TEN, 12/24 vs. NE and 12/31 at KC.

COLLEGE: Spent final two seasons at Florida after transferring from Butler County (Kansas) Community College ... Started all 24 games played for the Gators ... Earned second-team All-SEC honors as a senior as he ranked fourth on the team with 62 tackles (31 solo) and second with 10.5 tackles for loss ... Earned degree in recreation and tourism.

PERSONAL: Sinale Lives in Statesboro, Ga. ... Attended Statesboro (Ga.) High ... Lettered two years in football ... Played on the basketball team as a sophomore before trying out for the football squad ... Earned his bachelor's degree at Florida in the 2006 offseason ... Was honored in 2008 with the NFL's Continuing Education Recognition Award by the National Association of Academic Advisors for Athletes ... Full name: Jeremy Mincey.

IEDEMV M	INCEV'S REGIII	AR SEASON	CTATISTICS

TACKLES	GP/GS	TKL	SOLO	ASST	ST	SACKS	FF	FR
2007 Jacksonville	6/ 0	12	7	5	1	1.0	0	0

JEREMY MINCEY'S POSTSEASON STATISTICS

TACKLES GP/GS SOLO FR 2/0 2007 Jacksonville 0





5-11 • 202 LBS. • FLORIDA • EXP. 2ND YEAR BORN SEPTMEBER 21, 1983 • MELBOURNE, FLORIDA ACQ. 1ST ROUND OF 2007 DRAFT

GAMES PLAYED/STARTED: 2007 (16/15, 2/2)

NFL TOTALS: 16 games, 15 starts

POSTSEASON TOTALS: 2 games, 2 starts

TRANSACTIONS: Originally drafted in the first round (21st overall) of the 2007 draft.

PRO: Explosive playmaker who made immediate impact as a rookie ... Played in all 16 games with 15 starts at free safety and started both postseason games ... Set team rookie record with five interceptions, tied for the most by a NFL rookie in 2007 ... Ranked fourth on the team with 82 tackles and had at least four tackles in 12 of 16 games ... Florida native who played high school and collegiately in the state ... Consensus All-America first-team choice in 2006 ... Left school following his junior season ... Sixth player drafted by the Jaguars from the University of Florida ... Highest drafted defensive back in team history and second safety chosen in the first round, joining Donovin Darius in 1998 ...

2007: Started 15 of 16 games as a rookie ... Tied Kevin Hardy (1996) for third-most starts in a season by a Jaguars rookie ... Set team rookie record with five interceptions, tying with Leon Hall of Cincinnati for the most among NFL rookies ... Ranked tied for sixth in the AFC, tied for ninth in the NFL, in interceptions ... Named to Pro Football Weekly All-Rookie Team ... Ranked fourth on the club with 82 tackles (57 solo) and had two forced fumbles, one sack, one tackle for loss and one QB pressure ... Ranked tied for second on club with 12 passes defensed ... Added nine special teams tackles ... Injured his ankle in second preseason game at Tampa Bay on Aug. 18 and sat out final two preseason games ... 9/9 vs. TEN: Saw action at safety in nickel defense in season-opener and led secondary with nine tackles (seven solo) with one for a loss. Recorded first career sack and forced a fumble off Vince Young in the fourth quarter ... 9/16 vs. ATL: Made first career start and did not miss a snap ... 9/23 at DEN: Recorded five tackles and two passes defensed and added one special teams tackles ... 10/7 at KC: Made five tackles and recorded first career interception off Damon Huard in the fourth quarter ... 10/14 vs. HOU: Had seven tackles (three solo) and one special teams tackle ... 10/22 vs. IND: Finished with eight tackles and two passes defensed in first Monday night game ... 10/28 at TB: Had six solo tackles, one QB pressure and one pass defensed. Intercepted Jeff Garcia in the fourth guarter to seal the victory ... 11/4 at NO: Tied for team lead with a career-high 12 tackles (10 solo) and added two passes defensed and forced a fumble ... 11/18 vs. SD: Intercepted a Philip Rivers pass in the fourth guarter and returned it 34 yards. Set team single-season record for interceptions by a rookie ... 12/2 at IND: Recorded an interception in his second consecutive game as he picked off Peyton Manning in the end zone in the fourth quarter and returned it 37 yards ... 12/9 vs. CAR: Recorded four tackles and led team with two special teams tackles ... 12/23 vs. OAK: Had team-high three passes defensed and intercepted JaMarcus Russell pass in the second quarter but fumbled the ball ... 12/30 at HOU: Had three tackles in season finale ... 1/5 at PIT: Started at FS and recorded three solo tackles in AFC Wild Card Game ... 1/12 at NE: Started at FS in AFC Divisional Playoff Game and finished with seven tackles (six solo) and missed only two plays on defense.

COLLEGE: Played in 25 games at Florida with 18 starts over two seasons ... Career totals included 97 tackles (66 solo), four sacks, two fumble recoveries and seven interceptions including one for a touchdown ... Blocked two kicks on special teams ... Was unanimous All-Southeastern Conference and consensus All-America first-team choice in 2006 ... Started all 14 games at free safety as a junior and led team with six interceptions as part of BCS National Championship Team ... Finalist for Nagurski Trophy

(nation's top defensive player) and Thorpe Award (nation's top defensive back) ... Honored with 2006 Jack Tatum Award as the nation's top defensive back by the Touchdown Club of Columbus ... Played in 11 games with four starts as a sophomore and finished with 46 tackles and four sacks ... Played at Coffeyville Community College in Kansas in 2004 and set school record for interception return yards with 175 on six interceptions ... Attended Coffeyville Community College and sat out the 2003 season ... Majored in sociology at Florida.

PERSONAL: Single ... Resides in Melbourne, Fla. ... Son of the late Mary Lakes ... Attended Palm Bay (Melbourne) High and was a two-time first team All-State selection at defensive back ... Held football camp at Jacksonville University in June of 2008 ... Actively supports the charitable efforts of his teammates ... Served as a celebrity shopper for holiday fundraising event benefitting local community agencies ... Participated in Children's Miracle Network fundraiser as celebrity waiter ... Full name: Reggie Nelson.

REGGIE NELSON'S REGULAR SEASON STATISTICS

TACKLES	GP/GS	TKL	SOLO	ASST	ST	SACKS	FF	FR
2007 Jacksonville	16/15	82	57	25	9	1.0	2	0
INTERCEPTIONS	GP/GS	NO	YDS	AVG	LG	TD		

16/15

* 76* 1 * Team leader

15.2

37

0

REGGIE NELSON'S POSTSEASON STATISTICS

 TACKLES
 GP/GS
 TKL
 SOLO
 ASST
 ST
 SACKS
 FF
 FR

 2007
 Jacksonville
 2/2
 10
 9
 1
 0
 0.0
 0
 0



GAMES PLAYED/STARTED: 2007 (16/0, 2/0)

NFL TOTALS: 16 games, 0 starts

2007 Jacksonville

POSTSEASON TOTALS: 2 games, 0 starts

TRANSACTIONS: Originally drafted in the seventh round (251st overall) of the 2007 draft.

PRO: Ballhawking, ferocious, special teams standout ... Played in all 16 games as a rookie and both postseason games ... Set the franchise-record for special teams tackles with 30, surpassing the previous mark of 25 set by Brant Boyer (1997) and Danny Clark (2000) ... Had season-high six special teams tackles against Oakland on Dec. 23 ... Joined safety Reggie Nelson and punter Adam Podlesh as only rookies to play in all 16 games ... Selected in the seventh round of the 2007 draft after starting for four seasons at LB at Elon ... Two-time consensus All-America selection ...

2007: Played in all 16 games as a rookie and excelled on special teams ... Set franchise single-season record with 30 special

teams tackles ... Had at least one tackle in 13 of 16 games ... Recorded two special teams tackles on 9/9 vs. TEN and 9/16 vs. ATL ... 10/14 vs. HOU: Led team with three tackles ... 10/28 at TB: Tied for teamlead with three tackles ... 11/11 at TEN: Collected team-high five tackles ... 11/25 vs. BUF: Recorded two tackles and was credited with a punt return and a fumble when a Bills' punt hit him ... 12/23 vs. OAK: Set season-high with six tackles. Set franchise single-season record with 29 special teams tackles, surpassing Brant Boyer (25, 1997) ... 1/5 at PIT: Tied for team-lead with two special teams tackles in AFC Wild Card Game ... 1/12 at NE: Saw action on special teams in AFC Divisional Playoff Game.

COLLEGE: Two-time consensus All-America and All-Southern Conference selection as a linebacker... Did not miss a game in his career, starting all 45 games ... Recorded school-record 414 tackles (181 solo) along with 8.5 sacks, 49.5 tackles for loss, three interceptions, seven forced fumbles and three fumble recoveries ... Started at fullback as a freshman before moving to linebacker his final three seasons ... Led team as a senior with 127 tackles. 16.5 tackles for loss, three sacks and three forced fumbles ... Ranked fourth in the nation in tackles ... Was finalist for Buck Buchanan Award, given to the nation's top defensive player in the NCAA Division I-AA ranks ... Named Southern

Conference Defensive Player of the Year as a junior as he led the nation with a schoolrecord 152 tackles ... Moved to linebacker as a sophomore and led team with 135 tackles with 14.5 tackles for loss along with three fumble recoveries and two forced fumbles ... Started all 12 games at fullback as a freshman and finished with 68 carries for 307 yards and one touchdown.

PERSONAL: Single ... Resides Hyattsville, MD ... Attended Northwestern High in Hyattsville ... Participated in the Washington D.C. All-Star Game, earning Defensive Player of the Game honors ... Attends team-sponsored events including Operation Blessing ... Full name: Derek Chad Nkang.

CHAD NKANG'S REGULAR SEASON STATISTICS

GP/GS SOLO 0.0 2007 Jacksonville 16/00 0 30# 0

#Team record

CHAD NKANG'S POSTSEASON STATISTICS

TACKLES GP/GS **SOLO ASST** ST **SACKS** FR 2007 Jacksonville 2/2 0



GAMES PLAYED/STARTED: 2001 (0/0), 2002 (0/0), 2003 (1/0, 1/0), 2004 (0/0), 2005 (16/4, 1/1), 2006 (16/1), 2007 (15/5, 2/0)

NFL TOTALS: 48 games, 10 starts

JAGUARS TOTALS: 47 games, 10 starts

POSTSEASON TOTALS: 4 games, 1 start

TRANSACTIONS: Originally drafted by Seattle in the seventh round (222nd overall) of the 2001 draft ... Waived by Seattle on 10/15/04 ... Signed by Jacksonville as a veteran free agent on 12/7/04.

PRO: Veteran offensive lineman has played in 48 career games with 10 starts ... Can play multiple positions along the line ... Has started at least one game for the Jaguars the last three seasons ... Started final four games of 2005 season and first four games of 2007 season at center replacing an injured Brad Meester ... Spent three seasons in Seattle after being drafted in the seventh round in 2001 ... Only tackle ever drafted from Princeton and first player chosen since 1990 ...

2007: Played in 15 games with five starts

and also saw action on special teams ... Started first four games at center and did not miss a snap after injury to Brad Meester in the preseason. Directed club to 3-1 mark in those four games and Jaguars had 100-plus rushing yards in three of four games ... 11/4 at NO: Filled in at guard after Chris Naeole left game in the second quarter with a quadriceps injury. Injured shoulder in third quarter against Saints and did not return ... 11/11 at TEN: Was inactive with shoulder injury ... 12/9 vs. CAR: Split time at right guard with Maurice Williams ... 12/23 vs. OAK:

Saw extensive action along the offensive line ... 12/30 at HOU: Started at center in regular season finale ... Saw action on special teams in AFC Wild Card Playoff Game on 1/12 at PIT and AFC Divisional Playoff Game on 1/12 at NE ...

2006: Played in all 16 games with one start ... 11/12 vs. HOU: Started at left tackle replacing Khalif Barnes. Marked first career NFL game at left tackle ... 9/24 at IND: Saw action on special teams and at guard ... 12/31 at KC: Saw action at guard in season-finale ...

2005: Played in all 16 games and started last four contests at center when Brad Meester was lost to injury ... 1/7 at NE: Started at center in AFCWild Card Game ...

2004: Signed by Jacksonville on Dec. 7 after being waived by Seattle on Oct. 15 ... Did not see any action for either team ... Was inactive for the first four games with Seattle and inactive for final four for Jacksonville ...


2003: Played in one regular season game and one postseason game ... Was declared inactive for 15 regular season games ... 10/5 at GB: Made his NFL debut on the field goal unit ... 1/4 at GB: Played on special teams unit in the NFC Wild Card Game ...

2002: Dressed, but did not play, on 12/22 vs. STL and 12/29 at SD ... Declared inactive the other 14 games of the season ...

2001: Declared inactive for all 16 games.

COLLEGE: A three-year letterwinner who was named first-team All-lvy League his final three seasons ... Started 26 of 29 career games played after missing his freshman year due to a broken left leg ... Won the Heptagonal championship in discus (168-8) as a sophomore ... Graduated with degree in computer science engineering.

PERSONAL: Married (Anayi) ... Lives in Marietta, Ga. ... A three-time letterwinner in track, two-time letterwinner in basketball and football at Cherokee (N.J.) High ... Won Group IV discus championship as a senior and was named All-South Jersey in track ... Member of the National Honor Society and National Merit Scholar ... Attended classes in 2005 and 2008 at the Wharton School of Business at the University of Pennsylvania as part of the Business Management Entrepreneurial program. The program is a joint partnership between the NFL, the NFLPA and the country's most elite business schools ... Established a relationship with the Jacksonville Urban League ... Participated in a variety of community outreach activities including visits to children's hospital ... Participated in the 2nd annual Shop with the Cops sponsored by the Nassau County Police Department ... Supports local military ... Actively supports the charitable efforts of his teammates and attends team sponsored events including Operation Blessing ... Full name: Dennis M. Norman.



GAMES PLAYED/STARTED: 2000 (15/8), 2001 (11/7), 2002 (13/0, 1/0), 2003 (15/6), 2004 (16/11), 2005 (16/7), 2006 (13/6), 2007 (15/11, 2/1)

NFL TOTALS: 114 games, 56 starts
JAGUARS TOTALS: 15 games, 11 starts
POSTSEASON TOTALS: 3 games, 1 start

TRANSACTIONS: Originally drafted by Cleveland in the second round (32nd overall) of the 2000 draft ... Signed by Jacksonville as an unrestricted free agent 3/5/07.

PRO: Ninth-year veteran receiver and punt returner ... Joined Jaguars as an unrestricted free agent in 2007 and

played in 15 games with 11 starts in his first season ... Career totals include 320 receptions for 4,039 yards and 15 touch-

25

A

63

32

downs along with 228 punt returns for 10.5 average and three touchdowns ... Also has 51 rushes for 357 yards and one score ... Has played in 114 games with 56 starts ... Ranked second on the team in 2007 with 44 receptions for 601 yards and four touchdowns ... Spent his first seven NFL seasons with Cleveland where he was a second round draft pick in 2000 ... Holds the Browns franchise record for career punt returns and career punt return vardage ... Has registered a 10.0yard punt return average or higher in five of eight seasons and has recorded punt return touchdowns of 87, 74, and 62 yards ... Ranked fourth in the NFL in 2006 with a 11.1 punt return average ... Scored two receiving touchdowns in AFC Wild Card Game at Pittsburgh in 2002 ... Had breakout year in 2002 for the Browns as he led the club with 8 touchdowns (5 receiving, 2 punt returns, 1 rush) ... Played collegiately at Arizona where he still holds 12 school records, including the school's record for all-purpose yards (5,392) ...

2007: Played in 15 games with 11 starts in his first season with the Jaguars ... Ranked second on the team with 44 receptions for 601 yards and four touchdowns ... Returned 26 punts for 240 yards (9.2 avg.) ... Ranked eighth in the AFC and 12th in the NFL in punt return average ... Had nine receptions for 20-plus yards and 30 of his 44 receptions went for first downs ... 9/9 vs. TEN: Led team with 57 receiving yards in season-opener on four receptions. Marked 100th career game ... 9/16 vs. ATL: Led team with five receptions for 75 yards with a long of 22 ... **9/23 at DEN**: Finished with two receptions for 37 yards and had two rushes for nine yards ... 10/7 at KC: Totaled four receptions for 73 yards and one touchdown. Made season-long 40-vard reception and scored on a threeyard pass from David Garrard. Had four punt returns for 28 yards ... 10/14 vs. HOU: Made 50th career start and registered four receptions for 46 yards ... 10/28 at TB: Returned three punts for 30 yards and had one rush for five yards in reserve role ... 11/4 at NO: Lone reception was 15-yard touchdown in the fourth quarter... 11/18 vs. SD: Made three receptions for 36 yards and returned two punts for 38 yards. Recorded 25-yard punt return ... 11/25 vs. BUF: Led team with 65 yards on five receptions with a long of 24 ... 12/2 at IND: Caught four passes for 37 yards including a 17-yard touchdown reception ... 12/9 vs. CAR: Returned three punts for 60 yards with a season-long of 37 yards and added three receptions for 37 yards ... 12/16 at PIT: Finished with four receptions for team-high 81 yards and one touchdown.

Hooked up with Garrard for a 55-yard scoring play in the third quarter, his longest reception of the season ... 12/23 vs. OAK: Had one reception for 18 yards in reserve role. Returned four punts for 11 yards including one return that was lateralled to Scott Starks for a 56-yard return ... 12/30 at HOU: Was healthy deactivation in regular season finale ... 1/5 at PIT: Saw extensive action at WR and as punt returner in AFC Wild Card Game. Had one reception for 17 yards and returned three punts for 31 yards. Recorded a 16-yard punt return in the fourth quarter that helped set up the game-winning field goal ... 1/12 at NE: Started AFC Divisional Playoff Game and totaled four receptions for 42 yards with a long of 19 ...

2006: Played in 13 games with six starts for Cleveland ... Finished with 22 receptions for 228 yards (10.4) avg. and 28 punt returns for 312 yards ... Ranked fourth in the NFL with 11.1 punt return average ... 9/10 vs. NO: Had two punt returns for 41 yards (20.5 avg.), including a long of 31 yards ... 9/24 vs. BAL: Started and finished with three receptions for 32 yards, including a long 27 yards ... 10/1 at OAK: Recorded three punt returns for 73 yards (24.3 avg.) with a long of 58 yards ... Was inactive on 10/22 vs. DEN and 10/29 vs. NYJ with rib injury ... 11/5 at SD: Finished with three punt returns for 104 yards (34.7 avg.). Set up a Cleveland score with a 81yard punt return, the second-longest of his career and fifth-longest in franchise history ... 11/26 vs. CIN: Had 43-yard reception ...

2005: Played in all 16 games with seven starts and ranked third on the team with 42 receptions for 441 yards (10.5 avg.) and two touchdowns ... Had 35 punt returns for 368 yards (10.5 avg.) and one touchdown ... 10/23 vs. DET: Did not record a reception, snapping a streak of 37 consecutive games with at least one reception (dating back to 2002) ... 11/6 vs. TEN: Established season-high with 80 receiving yards, including a 58-yard touchdown ... 11/27 at MIN: Had nine-yard touchdown reception ... 1/1 vs. BAL: Recorded third career punt return for a touchdown with a game-winning 62-yard score. Added season-high six receptions ...

2004: Led team with 55 receptions and a career-high 806 receiving yards (14.7 avg.) and two touchdowns ... Played in all 16 games with 11 starts ... Added 36 punt returns for 432 yards (12.0 avg.), including a long of 44 yards ... Had at least one reception in all 16 games and recorded 11 receptions of 20-plus yards and eight receptions of 30-plus yards ... 9/26 at

NYG: Recorded a career-high nine receptions for 50 yards ... 10/24 vs. PHI: Had team-high 70 receiving yards on four receptions and two punt returns for 34 yards ... 11/21 vs. NYJ: Recorded five punt returns for 81 yards ... 11/28 at CIN: Totaled five receptions for 87 yards ... 12/5 vs. NE: Recorded five receptions for 93 yards ... 12/26 at MIA: Registered 114 yards receiving on four receptions ... Matched a career-high with a 58-yard reception on 11/14 vs. PIT and 12/26 at MIA ... 1/2 at HOU: Started and finished with five receptions for 85 yards in regular season finale ...

2003: Played in 15 games with six starts ... Led club with a career-high 62 receptions for 729 receiving yards (11.8 avg.) and two touchdowns ... Recorded team-high 36 punt returns for 295 yards (8.2 avg.) with a long of 38 yards ... Added 12 rushes for 83 yards (6.9 avg.) ... 41 of his 62 receptions were for first downs ... 9/14 vs. BAL: Totaled five receptions for 62 yards ... 10/12 vs. OAK: Led team with five receptions for 54 yards ... 10/19 vs. SD: Had sixyard touchdown reception ... 11/23 vs. PIT: Recorded six punt returns for 47 yards ... 12/14 at DEN: Totaled career-high 115 receiving yards on three receptions along with season-long 38-yard punt return ... 12/21 vs. BAL: Led team with seven receptions for 67 yards ...

2002: Played in 13 games and established himself as a playmaker as he led the Browns with eight touchdowns (5 receiving, 2 punt returns, 1 rushing) ... Finished with 38 receptions for 601 yards (15.8 avg.) and five touchdowns, and eight rushes for 104 yards (13.0 avg.) and one touchdown ... Added 25 punt returns for 367 yards (14.7 avg.) and two touchdowns ... Ranked third in the NFL with a 14.7 punt return average and his average was the secondhighest in franchise history behind Leroy Kelly (15.6 avg. in 1965) ... Became only the fifth player in team history with a touchdown via a reception, rush and punt return in the same season ... Established career-highs in receiving touchdowns (5), rushing yards (104), rushing touchdowns (1), punt return yards (367) and punt returns for touchdowns (2) ... 31 of his 38 receptions resulted in first downs ... 9/8 vs. KC: Recorded first career receiving touchdown with a 43-yard score ... 9/22 at **TEN:** Had 74-yard punt return for a touchdown and also recovered an onside kick late in the fourth quarter and scored the game-tying touchdown with an eight-yard reception with 12 seconds remaining. Finished with 105 punt return yards, the fourth-most in franchise history and the

punt return score was the first by the Browns since 1995 ... 10/6 vs. BAL: Posted a career-high eight receptions for 165 yards (20.6 avg.) and two touchdowns ... 11/3 vs. PIT: Scored on a 87-yard punt return, his second of the season ... 11/17 at CIN: Led club with six receptions for 71 yards, including a 13-yard touchdown reception .. 11/24 at NO: Scored on a 36yard rush ... Suffered a knee injury on 12/1 vs. CAR and missed the next three games ... 1/5 at PIT: Led team with six receptions for 92 yards and two touchdowns in AFC Wild Card Game with scores from 32 and 15 yards. Returned a punt 59 yards and finished with 70 punt return yards, the second-most punt return yards in team history in a postseason game (71, Leroy Kelly, 12/26/71, vs. Baltimore) ...

2001: Played in 11 games with seven starts as he was slowed by injuries ... Finished with 18 receptions for 211 yards (11.7 avg.) and 15 punt returns for 86 yards (5.7 avg.) ... Added three rushes for 26 yards (8.7 avg.) ... Suffered a clavicle injury during the summer prior to training camp and missed the majority of the preseason ... 10/7 vs. SD: Made his season debut ... 11/4 at CHI: Had four punt returns for 49 yards with a season-long 32-yard return ... 12/2 vs. TEN: Posted season-high six receptions for 65 yards ...

2000: Appeared in 15 games with eight starts as a rookie ... Ranked fourth among NFL rookie receivers with 39 receptions for 422 yards ... Served as punt returner and finished with 27 returns for 289 yards (10.7 avg.) ... 10/1 vs. BAL: Made first career start and posted four receptions for 43 yards ... 10/15 at DEN: Finished with five receptions for a season-high 80 yards with a season-long 37-yard reception ... 12/10 vs. PHI: Lined up under center and had seven rushing attempts for 37 yards and also recorded five receptions for 44 yards ...

COLLEGE: Holds 12 school records as he finished with 223 career receptions for 3,252 yards ... Ranks second on the Pac-10 Conference career record lists for receptions and receiving yards ... Set school record with 5,392 career all-purpose yards ... Started career as a cornerback ... As a senior, he set school single-season record with 88 receptions for 1,422 yards (16.8 avg.) and 8 TDs ... Led conference and ranked second in the nation with 23 punt returns for 436 yards (19.0 avg.) and 2TDs ... Averaged 187.4 all-purpose yards per game ... Earned All-America first-team honors as an all-purpose back by SportsPage.com, the Associated Press and Football Writers Association ... Finalist for

the Mosi Tatupu Award, given to the top special teams player in the nation ... Was All-Pac 10 Conference first-team selection as a junior by The Sports Network ... Led team with 63 receptions for 916 yards (15.8 avg.) and 9 TDs ... Returned 38 punts for 437 yards and added 11 kickoff returns for 219 yards ... Earned a bachelor's degree in communications.

PERSONAL: Single ... Lives in Los Angeles, Calif. ... Attended Dorsey (Los Angeles) High ... All-City and All-Conference selection and lettered twice in both football and track ... Named City Offensive Player of the Year as a senior as he rushed for 900 yards on 74 carries, averaged 34.2 yards per kickoff return and set a school-record with 23 touchdowns

... Cousin, Greg Gales, played football at UNLV ... Attended same high school as former NFL players Keyshawn Johnson and Na'il Diggs ... Was active in the Cleveland community by speaking to students about non-violence and visiting children in local hospitals ... Helped build a home for Habitat for Humanity ... Supported the Make-A-Wish Foundation ... Distributed turkeys to Cleveland residents during the holiday season and hosted a toy drive during the holidays for Toys for Tots ... Enjoys giving motivational talks to middle school and high school students about making the key choices in life and the outcome of those choices ... Visits elementary schools to read to students ... Full name: Dennis Northcutt.

DENNIS	NORTHCU	TT'S R	EGULAR	SEASON	STATIST	TICS	
RECEIVING	GP/GS	NO	YDS	AVG	LG	TD	
2000 Cleveland	15/8	39	422	10.8	37	0	
2001 Cleveland	11/ 7	18	211	11.7	26	0	
2002 Cleveland	13/ 0	38	601	15.8	43t	5	
2003 Cleveland	15/ 6	62	729	11.8	44	2	
2004 Cleveland	16/11	55	806	14.7	58t	2	
2005 Cleveland	16/ 7	42	441	10.5	58t	2	
2006 Cleveland	13/ 6	22	228	10.4	43	0	
2007 Jacksonville	15/11	44	601	13.7	55t	4	
NFL totals: 8 years	114/56	320	4,039	12.6	58t	15	
RUSHING	GP/GS	NO	YDS	AVG	LG	TD	
2000 Cleveland	15/8	9	33	3.7	13	0	
2001 Cleveland	11/ 7	3	26	8.7	12	0	
2002 Cleveland	13/ 0	8	104	13.0	36t	1	
2003 Cleveland	15/ 6	12	83	6.9	23	0	
2004 Cleveland	16/11	8	19	2.4	8	0	
2005 Cleveland	16/ 7	2	33	16.5	31	0	
2006 Cleveland	13/ 6	3	32	10.7	16	0	
2007 Jacksonville	15/11	6	27	4.5	8	0	
NFL totals: 8 years	114/56	51	357	7.0	36t	1	
PUNT RETURNS	GP/GS	NO	FC	YDS	AVG	LG	TD
2000 Cleveland	15/ 8	27	12	289	10.7	30	0
2001 Cleveland	11/ 7	15	7	86	5.7	32	0
2002 Cleveland	13/ 0	25	10	367	14.7	87t	2
2003 Cleveland	15/ 6	36	8	295	8.2	38	0
2004 Cleveland	16/11	36	12	432	12.0	44	0
2005 Cleveland	16/ 7	35	13	368	10.5	62t	1
2006 Cleveland	13/ 6	28	13	312	11.1	81	0
2007 Jacksonville	15/11	26	13	240	9.2	37	0
NFL totals: 8 years	114/56	228	88	2,389	10.5	87t	3

DENNIS NORTHCUTT'S POSTSEASON STATISTICS											
RECEIVING	GP/GS	NO	YDS	AVG	LG	TD					
2002 Cleveland	1/0	6	92	15.3	32	2					
2007 Jacksonville	2/ 1	5	59	11.8	19	0					
NFL totals: 2 years	3/ 1	11	151	13.7	32	2					
RUSHING	GP/GS	NO	YDS	AVG	LG	TD					
2002 Cleveland	1/0	1	5	5.0	5	0					
2007 Jacksonville	2/ 1	0	0	0.0	0	0					
NFL totals: 2 years	3/ 1	1	5	5.0	5	0					

PUNT RETURNS	GP/GS	NO	FC	YDS	AVG	LG	TD
2002 Cleveland	1/0	2	0	70	35.0	59	0
2007 Jacksonville	2/ 1	3	0	31	10.3	16	0
NFL totals: 2 years	3/ 1	5	0	101	20.2	59	0

DENNIS NORTHCUTT'S 100-YARD GAMES								
DATE	OPPONENT	NO	YDS	AVG	LG	TD		
9/22/02	at Tennessee	4	105	26.3	74t	1		
10/6/03	vs. Baltimore	8	165	20.6	43	2		
12/14/03	at Denver	3	115	38.3	44	0		
12/26/04	at Miami	4	114	28.5	58t	1		

DENNIS NORTHCUTT'S REGULAR SEASON SINGLE-GAME CAREER HIGHS

Receptions: 9 (9/26/04 at New York Giants) Receiving yards: 165 (10/6/02 vs. Baltimore) Longest reception: 58t (12/26/04 at Miami)

58 (11/14/04 vs. Pittsburgh; 11/6/05 vs. Tennessee)

Receiving touchdowns: 2 (10/6/02 vs. Baltimore) Rushing attempts: 7 (12/10/00 vs. Philadelphia) Rushing yards: 37 (12/10/00 vs. Philadelphia) Longest rush: 36t (11/24/02 at New Orleans) Rushing touchdowns: 1 (11/24/02 at New Orleans)



GAMES PLAYED/STARTED: 2007 (9/1, 0/0)

NFL TOTALS: 9 games, 1 start

POSTSEASON TOTALS: 0 games, 0 starts

TRANSACTIONS: Originally drafted in the fifth round (149th overall) of the 2007 draft.

PRO: Strong and heady interior lineman who provides depth at guard ... Played in nine games with one start as a rookie ... Regarded as one of the sleepers of the draft ... Joined linebacker Akin Ayodele (2002) as only two players drafted from Purdue by the Jaguars ...

2007: Appeared in nine games with one start ... Saw extensive action on special teams ... Was inactive for both postseason games ... Saw action on special teams in first four games ... Was inactive for seven games ... 12/30 at HOU: Made first career start at left guard in place of rested starter Vince Manuwai in regular season finale.

COLLEGE: Played in 29 games at Purdue at left guard ... Offense ranked among nation's best in total offense during his career ... Started all 14 games at left guard as a senior and helped team rank

13th in the nation in total offense, averaging 415.7 yards per game ... Was suspended for the entire 2005 season and enrolled at Ivy Tech Community College in Indianapolis before re-enrolling at Purdue ... Started all 12 games at left guard in 2004 and produced 44 knockdowns as part of an offensive line that helped the team rank fourth in the nation in passing offense at 321.2 yards per game ... Appeared in three games as a redshirt freshman ... Started his career at defensive tackle before making the switch to the offensive line ... Majored in law and society.

PERSONAL: Single ... Resides in Garland, Texas. ... Was born in Dallas, but his parents are Nigerian ... Attended Naaman Forest (Garland, Texas) High ... Rated the 48th-best defensive tackle in the nation by Student Sports Magazine as a senior ... Recorded 57 tackles, three sacks and two

fumble recoveries as a senior ... Played in the Coca-Cola Classic All-Star Game ... Also participated in track. Cousin, Ike Diogu, plays for the Indiana Pacers of the NBA ...Joined teammate Scott Starks to feed the homeless at Clara White Mission

... Participated in fundraiser as a celebrity bowler for Big Brothers & Big Sisters of Northeast Florida ... Name pronounced: OO-chay wah-NEHR-ee ... Full name: Uchechukwu Nwaneri.



GAMES PLAYED/STARTED: 2006 (14/0), 2007 (16/0, 2/0)

NFL TOTALS: 30 games, 0 starts

POSTSEASON TOTALS: 2 games, 0 starts

TRANSACTIONS: Signed as an undrafted rookie 4/30/06.

PRO: A standout on special teams in first two seasons and sees action as backup running back ... Has totaled 27 special teams tackles in 30 games ... Had four special teams tackles in 2007 postseason ... One of only three undrafted rookies to make the Jaguars 2006 opening day roster joining Richard Collier and Tony McDaniel ... Finished rookie season with eight special teams tackles, including at least one tackle in the first five games ... Four-year letterman at Maine and only the fifth player in school history to play in the NFL ...

2007: Played in all 16 games, mainly on special teams ... Ranked fourth on the team with a career-high 19 special teams tackles ... 9/9 vs. TEN: Recorded one special teams tackle in season-opener ... 9/16 vs. ATL: Led team with three special teams tackles ... 9/23 at DEN: Recorded one special teams tackle and forced a fumble on the opening kickoff of the second half that was recovered by the Jaquars ... Recorded two special teams tackles on 10/14 vs. HOU, 11/25 vs. BUF and 12/16 at PIT ... 12/23 vs. OAK: Saw action on special teams and at fullback in the second half. Collected one special teams tackle ... 12/30 at HOU: Recorded one special teams tackle and left game in the second quarter with a sprained ankle and did not return ... 1/5 at PIT: Saw action action on special teams in AFC Wild Card Game, Recorded one tackle and returned two kickoffs for 15 yards ... 1/12 at NE: Posted a team-high three special teams tackles in AFC Divisional Playoff Game ...

2006: Played in 14 games, primarily on special teams ... Tied for sixth on team with eight special teams tackles ... 9/10 vs. DAL: Recorded one solo special teams tackle and returned an onsides kick four yards in season-opener ... 9/18 vs. PIT: Made team-high two special teams tackles ... 9/24 at IND: Saw action at FB and helped Jaguars rush for 191 yards ... Also saw action at FB on 10/1 at WASH ... Inactive on 12/3 at MIA and 12/24 vs. NE.

COLLEGE: Four-year letterman who played in 38 games at tailback ... Set career-highs with 184 carries for 779 vards and nine touchdowns as a senior ... Played in nine games as a junior and had 49 carries for 187 yards and two touchdowns ... Appeared in nine games as a sophomore tailback and rushed for 32 yards on 15 carries ... Played in 10 games as a freshman ... Majored in kinesiology.

PERSONAL: Sinale Lives Wilmington, Del. ... Attended Concord High in Wilmington, Del. ... Rushed for more than 1,100 vards and 20 touchdowns ... Also lettered in baseball and track ... Took classes toward his bachelor's degree at Maine in the 2007 offseason ... Active participant of the Jaguars Rookie Club in 2006 ... Enjoys spending time at local community agencies where he encourages kids to live a healthy lifestyle ... Supports local military ... Is a musician in his spare time and is an accomplished trumpet player ... Full name: Montell Ernest Owens.



RUSHING	GP/GS	NO	YDS	AVG	LG	TD	
2006 Jacksonville	14/0	0	0	0.0	0	0	
2007 Jacksonville	16/0	0	0	0.0	0	0	
NFI totals: 2 years	30/0	n	Ω	0.0	0	n	

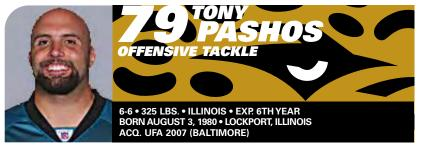
ADDITIONAL STATISTICS: 1 kickoff return for 4 yards in 2006; 8 special teams tackles in 2006; 19 special teams tackles in 2007; 1 forced fumble on 9/23/07 at Denver

MONTELL OWENS' POSTSEASON STATISTICS

RUSHING GP/GS NO YDS AVG LG TD

2007 Jacksonville 2/0 0 0 0.0 0 0

ADDITIONAL STATISTICS: 2 kickoff returns for 15 yards in 2007



GAMES PLAYED/STARTED: 2003 (IR), 2004 (6/0), 2005 (16/7), 2006 (16/16, 1/1), 2007 (15/15, 2/2)

NFL TOTALS: 53 games, 38 starts

POSTSEASON TOTALS: 3 games, 3 starts

TRANSACTIONS: Originally drafted by Baltimore in the fifth round (173rd overall) of the 2003 draft ... Signed by Jacksonville as an unrestricted free agent 3/2/07.

PRO: Underrated and smart offensive tackle who works extremely hard ... Has started 38 of 53 games ... Joined Jaguars on first day of free agency in 2007 after spending four seasons with Baltimore ... Started 15 games and two postseason games in first season with the Jaguars ... Started 23 of 38 games with the Ravens and was part of offensive line that allowed a franchise-low 17 sacks in 2006 ... Became a mainstay at RT after starting the final seven games of the 2005 season ... Missed rookie season when he was placed on injured reserve due to a hand injury ... Allocated to Cologne Centurions of NFL Europe in 2003 ...

2007: Started 15 games at right tackle in first season with the Jaguars and did not miss a snap in 14 of 15 games ... Was healthy deactivation in regular season finale at Houston on Dec. 30 ... Played major role on offensive line that led the AFC and ranked second in the NFL in rushing with a 149.4 average and helped FredTaylor to the first Pro Bowl trip of his 10-year career ... Protected QB David Garrard who set single-season franchise record for passer rating (102.2) and high-

est completion percentage (64.0) ... Jaguars ranked seventh in offense (357.4), tied for the second-highest ranking in franchise history ... 10/14 vs. HOU: Helped offense rush for 244 yards on only 26 carries (9.4 avg.), the highest singlegame average in franchise history. Jaguars had three games with 200-plus rushing yards ... Member of offensive line that did not allow a sack in back-to-back games for the first time in franchise history as they accomplished the feat on 12/9 vs. CAR and 12/16 at PIT ... 1/5 at PIT: Started at right tackle in AFC Wild Card Game ... 1/12 at NE: Started at right tackle in AFC Divisional Game ...

2006: Started all 16 games at right tackle for the first time in his career ... Part of an offensive line that allowed a franchise-low 17 sacks, breaking the previous mark of 35 allowed in 2004 ... Ranked second in the NFL for fewest sacks allowed and the offensive line gave up only five sacks in the last 10 games ... Ravens finished 11th in passing offense, averaging 214.7 yards per game ...

2005: Appeared in all 16 games with











seven starts at right tackle ... Took over for injured Orlando Brown and started final seven games ... Part of an offensive line that helped Ravens guarterbacks complete a franchise-record 59.6 percent of their passes ... Helped pave the way for 1,605 rushing yards, averaging 3.6 yards per carry ... 11/20 vs. PIT: Started first career game as club rushed for 104 yards in an overtime win ... 12/19 vs. GB: Started at right tackle and helped Ravens rush for season-high 182 yards and offensive line did not allow a sack ...

2004: Played in six games and saw action on special teams ... Inactive for 10 games ... Saw action along the offensive line on 9/12 at CLE and 12/5 vs. CIN ...

2003: Placed on injured reserve on August 25 with a hand injury suffered during training camp.

COLLEGE: Started 47 games at RT during his career ... Two-time first-team All-Big Ten honoree ... Averaged 9.2 knockdown blocks his last two seasons ... Started every game as a senior, registering 114 knockdowns for an offense that gained 5,356 yards ... Earned first-team All-Big Ten honors and Academic All-Big Ten accolades ... Selected first-team All-Big Ten as a junior ... Offense produced over 5,000 yards for the first time in school history ... Moved into the starting lineup as a freshman ... Redshirted in 1998 ... Graduated with degree in history with minor in political science.

PERSONAL: Single ... Resides in Chicago, III. ... Attended Lockport (Illinois) High ... Played OT and led team to IHSA Class 6A playoff berth as a senior ... Selected second-team All-State by the Chicago Tribune and received first-team all-area honors from the Star and Herald News ... Earned nine varsity letters, including four in football, three in track and two in powerlifting ... Earned MVP honors in Rudy's 1997 Powerlifting meet, breaking the meet record for the dead-lift at 660 pounds and total weight at 1,610 pounds ... Enjoys studying Greek mythology and speaks fluent Greek ... Helped Illinois college team-

mates conduct the 7th-inning stretch at Wrigley Field in 2002 ... Founded "Pashos Pals" in 2007 in Jacksonville to provide opportunities for abused and neglected children in the city. The group holds an event each month and past events include dinner at Maggiano's, a shopping spree at Dick's Sporting Goods, private tour of Jacksonville Municipal Stadium and a visit to the North Florida campus ... Enjoys interacting with children and giving motivational talks to encourage them and inspire them to reach their goals ... Actively supports team sponsored events including the annual Jaguars golf tournament, HabiJax and the Jacksonville Jaguars Foundation Playbooks reading initiative ... Served as co-host of the 2008 Straight Talk program ... Serves on Board of Directors of the HEAL Foundation Healing Every Autistic Life, a local foundation serving the greater Jacksonville area ... Makes regular visits to elementary and middle schools ... Along with other Baltimore teammates, helped paint, frame and rebuild homes in 2003 and 2004 as part of the fifth-annual NFL and United Way Hometown Huddle ... At Living Classrooms in 2004, he spoke to Crossroads Middle School students and spent time with participants in the Fresh Start and Project S.E.R.V.E. program ... Visited the Hamilton Center in Baltimore in 2004, an assisted living facility ... Dressed up as Santa Claus for the Big Brothers/Big Sisters Holiday Party at M&T Bank Stadium in Dec. 2004 ... Also participated in the ESPNZone Holiday Party for Police Athletic League members in Dec. 2004 ... Has a special interest in history and politics and toured the White House in 2004 ... Is certified real estate agent after completing classes in 2004 offseason ... Partnered with teammate Brian Rimpf in 2005 and visited Jenna Hostetler in the Kennedy Krieger Institute Spinal Cord Injury unit. Jenna is paralyzed from the neck down after suffering a diving injury ... Participated in the "Walk for Autism

Research" in Baltimore to help raise funds ... Name is pronounced: PAH-shos ... Full name: Anthony George Pashos.

PRONUNCIATION GUIDE

Khalif Barnes kah-LEEF David Garrard.....guh-RARD Brian Iwuh..... EE-woo Vince Manuwai MAH-new-why Rashean Mathis rah-SHEEN Ted Monachino mon-ah-KEEN-oh Chad Nkang N-kang

Uche Nwaneri ..OO-chay wah-NEHR-ee Tony PashosPAH-shos Pierson Prioleau ...PEER-sun PRAY-low Josh ScobeeSKO-bee Gerald SensabaughSENS-uh-bah Joe Zelenkazuh-LINK-uh





GAMES PLAYED/STARTED: 1999 (16/13, 1/1), 2000 (16/16, 1/1), 2001 (9/9), 2002 (16/16, 1/1), 2003 (16/16), 2004 (16/16), 2005 (16/16, 1/1), 2006 (5/5), 2007 (10/10, 0/0)

NFL TOTALS: 120 games, 117 starts JAGUARS TOTALS: 63 games, 63 starts POSTSEASON TOTALS: 4 games, 4 starts

TRANSACTIONS: Originally drafted by Indianapolis in the second round (36th overall) of the 1999 draft ... Signed by Jacksonville as an unrestricted free agent on 3/13/03.

PRO: Playmaking linebacker who returns to the lineup after missing last six regular season games and two playoff games with a broken hand ... Ten-year veteran ranks among the elite middle linebackers in the league ... Has started 117 of 120 games in nine seasons with career totals of 1,226 tackles (704 solo), 18.5 sacks, 15 interceptions, five forced fumbles and seven fumble recoveries ... Has collected 698 tackles with the Jaguars which ranks third in team history behind Donovin Darius (858) and Kevin Hardy (789) ... Has double-digit tackles in 67 career games and 15-plus tackles in 20 games ... Produced career-best numbers in 2005 with 190 tackles, six sacks and three interceptions ... Ranked second among AFC linebackers and fourth among NFL linebackers for tackles in 2005 ... Led the Jaguars in tackles for the first 10 games in 2005, surpassing the team record he set in 2004 ... Recorded 11 takeaways as a Jaguar, tied for the sixth-most in team history ... Signed with Jaguars as unrestricted free agent on March 13, 2003, starting at middle linebacker for the first time in his career ... Spent four seasons at weakside linebacker with Indianapolis Colts from 1999-2002 ... Has led his team's defense in tackles in five of nine seasons (3 in Jacksonville, 2 Indianapolis) ... Started all 16 games in 2000, 2002-'05 ... Second-round draft choice (36th overall) of the Indianapolis Colts in 1999 draft ... Recorded careerhigh 19 tackles (11 solo) against Indianapolis on Dec. 11, 2005 ... Has recorded at least one interception in seven of nine seasons ... Scored first career touchdown in 2005 on a 26-yard interception return against Baltimore on

Nov. 13 ... Has played against all 32 NFL teams ... Has started 19 games as a Jaguar against AFC South opponents and has double-digit tackles in 13 of those games ... Drafted in the second round, the 36th choice overall (and fifth linebacker selected after Chris Claiborne, Andy Katzenmoyer, Al Wilson and Barry Gardner) on a pick obtained in a trade with St. Louis for Marshall Faulk.

2007: Started the first 10 games of the season at MLB before suffering a broken right hand against San Diego on Nov. 18 ... Was inactive for the final six games of the regular season and both playoff contests after undergoing surgery on Nov. 27 ... Finished third on the team with 116 tackles (71 solo) along with two sacks, one interception, one forced fumble and one fumble recovery ... 9/9 vs. TEN: Led team with a season-high 16 tackles and forced one fumble ... 9/16 vs. ATL: Set a career high with two sacks and led team with 12 tackles. Became the third player in team history to surpass 600 career tackles while starting his 55th career game in Jacksonville ... 11/4 at NO: Collected a team-high tying 12 tackles and surpassed 1,200 career tackles in his 115th career start ... 11/11 at TEN: Recorded a teamhigh 15 tackles and registered his first interception of the season off Vince Young and first fumble recovery of season. Surpassed 100 tackles in a season for the seventh time in nine NFL seasons. Tied Chris Hudson for fourth place in team history with eight interceptions and surpassed Hudson (12) for fifth in team history with 13 career takeaways ... 11/18 vs. SD: Played in his 120th career game and led the team with eight tackles despite

PETERSON VETER ANS

25









playing most of the second half with a broken hand ...

2006: Started five games before suffering a torn left pectoral muscle on Oct. 8 against the New York Jets ... Was placed on injured reserve on Oct. 11 ... 9/10 vs. DAL: Led team with 11 tackles (seven solo) and one interception in season-opening win ... 9/18 vs. PIT: Followed with teamhigh 11 tackles (four solo) and one quarterback pressure, his 50th consecutive start with the Jaguars and 66th overall ... 10/1 at WAS: Finished with 11 tackles (seven solo) ... 10/8 vs. NYJ: Recorded five tackles, two for a loss before suffering an injury ...

2005: Started all 16 games for the fourth consecutive season, fifth season overall ... Put together the best season of his career with a career-high 190 tackles, six sacks and three interceptions ... Led the team in tackles in 13 games, including double-digit tackles in 12 games ... Ranked tied for third with three interceptions and had one forced fumble, one fumble recovery, four passes defensed, three tackles for loss and four quarterback pressures ... Led the team in tackles for first 10 games which was a team record, surpassing his own mark of nine games in 2004 ... Named to USA Today's All-Joe Team, which goes to players and coaches who overachieve ... 9/11 vs. SEA: Led team with seven tackles, one tackle for loss, and recovered a fumble late in the fourth guarter ... 9/18 at IND: Posted one of his top career games with 16 tackles (11 solo) and one interception. Picked off Peyton Manning pass in the red zone and returned it 14 yards ... 10/2 vs. DEN: Led team with 15 tackles ... 10/16 at PIT: Had second interception of the season with a pick of Tommy Maddox and added 10 tackles ... 10/30 at STL: Did not miss a snap and finished with 13 tackles, one sack and one tackle for loss ... 11/6 vs. HOU: Collected 14 tackles along with one sack and one forced fumble. Sacked and forced a fumble on David Carr on third down on the Texans final drive for a seven-yard loss ... 11/13 vs. BAL: Intercepted Kyle Boller and returned it 26 vards for his first career touchdown. Posted a sack for the third consecutive game and was named AFC Defensive Player of the Week for his performance ... 11/27 at ARZ: Surpassed 1,000 career tackles (1,005) in his 100th game with eight tackles ... 12/4 at CLE: Made teamhigh 18 tackles along with one sack .. 12/11 vs. IND: Collected a season-high 19 tackles, the sixth-most tackles in a game

in team history. Surpassed 500 tackles with Jacksonville and joined Donovin Darius (798) and Kevin Hardy (789) as the only Jaguars with 500-plus tackles ... 12/18 vs. SF: Started his 100th game ... 12/24 at HOU: Had 11 tackles and one sack, setting a career-high for tackles and sacks ... 1/2 vs. TEN: Left game after 11 plays with a sprained right wrist ... 1/7 at NE: Started at MLB in AFC Wild Card Game and tied for team-lead with 10 tackles. Added a sack of Tom Brady and a forced fumble while playing the entire game with a cast on his right wrist ...

2004: Started all 16 games for the Jaguars at middle linebacker for the second consecutive season ... Led the team with 178 tackles (102 solo) and five sacks. The five sacks marked only the second time in Jaguars history that a linebacker had five or more sacks, joining Kevin Hardy, and the 178 tackles ranked fourth in team history ... Started all 16 games for the fourth time in career ... Totaled 10 or more tackles 10 times ... Named defensive captain by teammates ... 9/12 at BUF: Began season with a 15-tackle performance ... 9/26 at TEN: Recorded 14 tackles and a sack of Steve McNair ... 10/17 vs. KC: Received defensive game ball with 15 tackles, one sack of Trent Green, one forced fumble and a pass defensed. ... 11/14 vs. DET: Broke Jaguars record for most consecutive games leading the team in tackles (nine) with 12 tackles and one sack of Joey Harrington. The previous record was eight straight games by Hardy Nickerson ... 12/26 vs. HOU: Had season-high of 18 tackles along with a sack of David Carr ...

2003: Started all 16 games for the Jaguars at middle linebacker after signing as an unrestricted free agent from Indianapolis ... Led team with 167 tackles (87 solo) and three interceptions ... Had five total take-aways (three interceptions and two fumbles) which ranked third in team history ... Started all 16 games for the third time in career ... 11/23 at NYJ and 11/30 vs.TB: Had back-to-back games with an interception ... 12/14 at NE: Finished with a teamhigh 18 tackles and a sack (first as a Jaguar) ... Totaled 10 or more tackles nine times ...

2002: Started all 16 games at outside linebacker in his final season with the Colts ... Made team-leading 173 tackles (99 solo) ... Added three interceptions (returned for 96 yards, with a long of 53) and seven passes defensed ... Also played special teams, making 16 tackles ... Led team in tackles in nine games and had at least 10

Ranked second on team with 110 tackles (68 solo) ... Tied for fourth on team with three sacks ... Added seven QB pressures. one pass defensed, one fumble recovery and 15 special teams tackles ... 10/10 vs. MIA: Earned first career start at right linebacker, making 11 tackles ... 10/17 at NYJ: Posted 10 tackles, two QB pressures and two special teams tackles ... 10/24 vs. CIN: Made first career sack, adding seven tackles ... 11/7 vs. KC: Had season-high 14 tackles ... 11/28 vs. NYJ: Made team-high 10 tackles and one sack ... 12/5 at MIA: Recorded 10 tackles, one first NFL fumble recovery and one pass defensed ... 12/12 vs. NE: Made six tackles, one sack and three QB pressures ... 1/6 vs. TEN: In Divisional Playoff game, started at right

COLLEGE: Started 24 of 42 games ... Helped school to four consecutive bowl games, including 1999 Orange Bowl ... Career totals included 249 tackles (141 solo), three forced fumbles, 13 tackles for loss and 8.5 sacks ... Named to Associated Press All-SEC first-team as a senior ... Majored in sociology.

linebacker and made 10 tackles.

PERSONAL: Married (Chantal) with son, Mike Jr. ... Lives in Gainesville, Fla. ... Attended Santa Fe (Fla.) High, where he was a two-time All-State selection and member of Blue Chip Illustrated All-Southeast regional team as a defensive back ... Started the Mike Peterson Foundation in 2005 to benefit Gainesville and Jacksonville children ... Started the "Just Read It" Star of the Month program in 2007, an incentive and recognition program designed to award outstanding students at the elementary and middle school levels in Duval County Public Schools ... Hosted a free football clinic for more than 300 children in 2007 and 2008 at Ribault High School ... Hosted a free football clinic in 2008 at Citizens Field in Gainesville ... Brother, Adrian, played running back at Georgia Southern where he received the Walter Payton Award in 1999 ... Adrian was drafted by Chicago Bears in 2002 ... Cousin, Freddie Solomon played wide receiver for Philadelphia Eagles (1995-99) ... Hosts special events for inner-city kids through his foundation from his hometown of Alachua ... Hosted the Health & Family Fun Weekend in June of 2008 along with the city of Alachua and the St. Luke AMEC Women in Ministry ... Collaborated with Dick's Sporting Goods for the Peterson's MVP Shopping Spree with DICK'S Sporting Goods for children from Jacksonville and Alachua ... Served Christmas morning breakfast with a cou-

tackles in nine games ... In two games against Jaguars, made 24 tackles (12 in each game) ... 10/13 vs. BAL: Got fifth career interception and also led team with 10 tackles ... 10/21 at PIT: Grabbed second interception in two games, returning it 31 yards ... 11/24 at DEN: Made third interception of the season and returned it 53 yards to set up a touchdown. Also led team with 10 tackles ... 12/8 at TEN: Registered a season- and career-high 18 tackles ... 1/4 at NYJ: Started in AFC Wild Card Game, making eight tackles ...

2001: Started first eight games of the season before suffering a knee injury in eighth game ... Despite limited playing time, finished fifth on team in tackles with 85 (51 solo), adding 1.5 sacks, one fumble recovery, two interceptions, four passes defensed and four QB pressures ... Had three games with 10 or more tackles ... Led team in tackles in four games ... 9/23 vs. BUF: Recorded team-high 16 tackles and a half-sack ... 10/25 at KC: Totaled team-high 12 tackles, one QB pressure and one interception (13 yards) ... 11/4 at **BUF**: Had nine tackles, one sack, one QB pressure, two passes defensed and one fumble recovery ... 11/11 vs. MIA: Led team in tackles before suffering a knee injury ... Was not placed on injured reserve, but listed as inactive seven of the next eight games, starting only on Dec. 30 at St. Louis ...

2000: Started all 16 games at right linebacker ... Led team with then-career-high 160 tackles (95 solo) ... Added six QB pressures, two interceptions, three passes defensed and three special teams tackles ... Recorded double-digit tackles in eight games ... 9/25 vs. JAX: Recorded first career interception in Sept. 25 Monday night game (off Mark Brunell), along with six tackles ... 10/1 at BUF: Tallied then-career-high 16 tackles ... 10/22 vs. NE: Added 15 more tackles ... 11/19 at GB: Recorded 14 tackles and two QB pressures ... 12/3 at NYJ: Recorded fourth consecutive double-digit tackle outing with 15 tackles ... 12/24 vs. MIN: Made one interception and seven tackles ... 12/30 at MIA: Started AFC Wild Card Game, making 14 tackles and deflecting two passes ...

1999: Named to All-Rookie teams chosen by Pro Football Writers of America/Pro Football Weekly, Football News and Football Digest ... Played in all 16 games, starting the final 13 contests (played only on special teams in first three games) ...

ple of his teammates at the I.M. Sulzbacher Center for the Homeless ... Actively supports and attends team sponsored events including Jaguars Taste of the NFL dinner and the Jacksonville Jaguars Foundation Playbooks reading initiative ... Participates in the charitable

efforts of his teammates ... Participated in Children's Miracle Network fundraiser as a celebrity waiter ... Full name: Porter Michael Peterson.

MIKE PI	ETERSO	VS RE	GULAR	SEAS0	N S	TATISTIC	5	
TACKLES	GP/GS	TKL	SOLO	ASST	ST	SACKS	FF	FR
1999 Indianapolis	16/13	110	68	42	14	3.0	0	1
2000 Indianapolis	16/16	*160	95	65	3	0.0	0	0
2001 Indianapolis	9/9	85	51	34	0	1.5	0	1
2002 Indianapolis	16/16	173	99	74	0	0.0	0	0
2003 Jacksonville	16/16	*167	87	80	0	1.0	2	2
2004 Jacksonville	16/16	*178	102	76	0	5.0	1	1
2005 Jacksonville	16/16	*190	104	86	0	6.0	1	1
2006 Jacksonville	5/5	47	27	20	0	0.0	0	0
2007 Jacksonville	10/10	116	71	45	0	2.0	1	1
NFL totals: 9 years	120/117	1,226	704	522	17	18.5	5	7
Jaguars totals: 5 yrs	63/63	698	391	307	0	14.0	5	5
INTERCEPTIONS	GP/GS	NO	YDS	AVG	LG	TD		
1999 Indianapolis	16/13	0	0	0.0	0	0		
2000 Indianapolis	16/16	2	8	4.0	5	0		
2001 Indianapolis	9/9	2	18	9.0	13	0		
2002 Indianapolis	16/16	3	96	32.0	53	0		
2003 Jacksonville	16/16	3	8	2.7	7	0		
2004 Jacksonville	16/16	0	0	0.0	0	0		
2005 Jacksonville	16/16	3	54	18.0	26t	1		
2006 Jacksonville	5/5	1	15	15.0	15	0		
2007 Jacksonville	10/10	1	12	12.0	12	0		
NFL totals: 9 years	120/117	15	211	14.1	53	1		
Jaguars totals: 5 yrs	63/63	8	89	11.1	26t	1		

Shared team lead * Team leader

1771111			ω	7. 001	u.				
TACKLES	GP/GS	TKL	SOLO	ASST	ST	SACKS	FF	FR	
1999 Indianapolis	1/ 1	10	4	6	1	0.0	0	0	
2000 Indianapolis	1/ 1	14	5	9	0	0.0	0	0	
2002 Indianapolis	1/ 1	8	7	1	0	0.0	0	0	
2005 Jacksonville	1/ 1	#10	6	4	0	1.0	1	0	
2007 Jacksonville	0/ 0	0	0	0	0	0.0	0	0	
NFL totals: 9 years	4/ 4	42	22	20	1	1.0	1	0	_



GAMES PLAYED/STARTED: 2005 (0/0), 2006 (7/0), 2007 (10/0, 2/0)

NFL TOTALS: 17 games, 0 starts

POSTSEASON TOTALS: 2 games, 0 starts

PRO: Fourth-year defensive end with ability to rush the quarterback ... Career totals include three sacks in 17 games played ... Signed to practice squad by Jacksonville on Oct. 18, 2006 and was activated to 53-man roster for final eight games ... Played in 10 games in 2007 after missing first five games with quadriceps injury ... Originally a seventh-round pick (237th overall) of Houston in 2005 NFL draft ...

2007: Played in 10 games ... Was inactive for five games with a quadriceps injury ... Finished with seven tackles (four solo), one sack, one forced fumble and four QB pressures ... Added seven special teams tackles ... 10/22 vs. IND: Saw first action of the season and had two tackles (one solo) ... 10/28 at TB: Played 30 snaps and recorded four QB pressures, one solo tackle and one special teams tackle ... 11/4 at NO: Totaled one sack and one forced fumble off Drew Brees and added one special teams tackle ... 11/11 at TEN: Made season-high three special teams tackles ... 1/5 at PIT: Saw action on five plays at DE and recorded one special teams tackle in AFC Wild Card Game ... 1/12 at NE: Saw action on special teams in AFC Divisional Playoff Game ...

2006: Signed to active roster on Nov. 8 after spending time on practice squad ... Played in seven games and finished with five tackles and two sacks ... 11/20 vs. NYG: Recorded one QB pressure ... 11/26 at BUF: Was inactive with groin injury ... 12/3 at MIA: Saw action on 17 plays and recorded first career sack along with two solo tackles and three QB pressures ... 12/10 vs. IND: Recovered a blocked punt and recorded one tackle ... 12/24 vs. NE:

Had one special teams tackle ... 12/31 at KC: Recorded two solo tackles, one sack and one QB pressure in season-finale.

2005: Spent majority of the season on the Houston practice squad after being a seventh-round pick by the Texans.

COLLEGE: Spent two seasons at Southern Arkansas before transferring to Grambling State, sitting out the 2002 season ... Totaled 52 tackles, 10 sacks and 18 tackles for loss in 16 games at Southern Arkansas ... Finished his career at Grambling with 115 tackles, 13.5 sacks, 30 tackles for loss, three forced fumbles and two blocked kicks in 23 games ... Majored in business management.

PERSONAL: Single ... Lives in Houston ... Attended Gilmer (Texas) High School where he was a four-sport performer in football, basketball, track and baseball ... Was a two-time All-East Texas and All-District selection in football ... Won school's defensive MVP honors as a senior ... Holds the school record in the discus ... Enjoys hunting, fishing and working on cars in his free time ... Took classes his bachelor's degree toward Grambling in the 2006 offseason ... Participates in a variety of community outreach activities including visits to the Bridge of Northeast Florida's afterschool program ... Enjoys giving motivational talks to elementary, middle and high school students ... Supports and attends sponsored events including team Operation Blessing, Food Drive Kick-Off and Hometown Huddle ... Hosts an annual youth football camp in Houston, Texas ... Full name: Kenneth Aaron Pettway.

KENNY	PETTWA	Y'S RE	GULAR	SEASO	n s	TATISTIC	5	
TACKLES	GP/GS	TKL	SOLO	ASST	ST	SACKS	FF	FR
2006 Jacksonville	7/ 0	5	5	Ο	3	2.0	Λ	Λ

 2006 Jacksonville
 7/ 0
 5
 5
 0
 3
 2.0
 0
 0

 2007 Jacksonville
 10/ 0
 7
 4
 3
 7
 1.0
 1
 0

 NFL totals: 2 years
 17/ 0
 12
 9
 3
 10
 3.0
 1
 0

ADDITIONAL STATISTICS: Recovered blocked punt vs. Indianapolis on 12/10/06

7	7	4	J	Τ.	17	V	4	•	Ε	-		1	77	7	Г	Z	Z	7		,	7	•	Ġ	Ŧ	7	3	-	7,	T	7	7	۲.	17	r	4		7,		7		٠.	П	7	C	1
•	•	-	1'.	11			•	_		•	•	1	.,	•			•	. 1	•		4 '	• 1	•			•	-	•	-	• 1	•	<i>1</i>		-	. 1	•	•	•		-	,,,,,,,,,,,,,,,,,,,,,,,,,,,,,,,,,,,,,,,	11	-	-	2

TACKLES	GP/GS	TKL	SOLO	ASST	ST	SACKS	FF	FR
2007 Jacksonville	2/0	0	0	0	1	0.0	0	0





5-11 • 198 LBS. • MARYLAND • EXP. 2ND YEAR BORN AUGUST 11, 1983 • PITTSFORD, NEW YORK ACQ. 4TH ROUND OF 2007 DRAFT

GAMES PLAYED/STARTED: 2007 (16/0, 2/0)

NFL TOTALS: 16 games, 0 starts

POSTSEASON TOTALS: 2 games, 0 starts

TRANSACTIONS: Originally drafted in the fourth round (101st overall) of the 2007 draft.

PRO: Second-year punter with strong leg and great directional kicking abilities ... Finished rookie season with outstanding December and January performances ... Finished rookie season ranked seventh in the AFC with a 36.9-yard net average with 14 punts downed inside the 20 and only two touchbacks ... Played in all 16 games and both postseason games ... Also serves as holder on placekicks ... Was first punter taken in the 2007 draft and highest drafted punter in Jaguars history ... Four-time All-Atlantic Coast Conference performer who finished with 43.1 career average ... First Maryland player drafted by the Jaguars ...

2007: Played in all 16 games and both postseason games at Pittsburgh and at New England ... Ranked seventh in the AFC and 17th in the NFL with a 36.9-yard net average ... Recorded 54 punts for a 41.6-yard gross average and a 36.9-yard net average with 14 punts inside the 20 and two touchbacks ... Had a long punt of 76 yards and did not have a punt blocked ... Had five punts for a 41.6-yard net average in the playoffs ... 9/9 vs. TEN: In his first career game, punted five times for 211 yards with a 42.2-yard average (36.8 net) with a long of 49. Filled in on kickoff duties after pre-game injury to Josh Scobee ... 10/7 at KC: Recorded great game after punting four times for 180 yards with a 45.0-yard average (45.0 net) with a careerlong of 56. Had three In20 and no touchbacks. Had punts downed at the 3, 8, 5-yard line. All four punts came in the second half to help preserve the lead. ... 10/28 at TB: Punted eight times for 364 yards with a 45.5-yard average (37.3 net) with a careerlong 76 yarder. The 76-yard punt was the second longest in team history and the second-longest punt of the season in the NFL ... 11/11 at TEN: Punted five times for 215 yards with a 43.0-yard average (34.2 net) with a long of 49. Had one In20 and one

touchback. Rushed two times for minustwo yards. Ran a fake field goal in the third guarter for no gain and lost a fumble on a punt attempt in the fourth quarter. ... 12/16 at PIT: Punted five times for 145 yards with a 29.0-yard average (26.6 net) with a long of 44. Had three In20 and no touchbacks ... 12/23 vs. OAK: Punted four times for 201 yards with a 50.3-yard average (49.8 net) with a long of 57. Had two In20 and no touchbacks. ... 1/5 at PIT: In the Wild-Card playoff game, punted four times for 200 yards with a 50.0-yard average (43.0 net) with a long of 54. Had one In20 and one touchback. 1/12 at NE: In the Divisional playoff game, punted once for 50 yards with a 36.0-yard net average.

COLLEGE: Was only four-time All-ACC selection in school history ... Ranked fourth in school history with 216 punts for 9,314 yards (43.1 avg.), the second-best average in school history and ninth-best in ACC history ... Ranked second in school history for career punting yards ... Had 83 career punts downed inside the 20 (38 pct.), including 35 inside the 10 ... Recorded career net yard average of 38.4 ... Did not have a punt blocked in his career ... Recipient of the team's Terrapin Club Award, given to the player that gave the greatest career contribution to football ... As a senior, punted 56 times for 2,400 yards (42.9 avg.) with 23 punts inside the 20, including nine inside the 10 ... Second-team All-ACC selection and honorable mention All-America by Pro Football Weekly ... Ranked 22nd in nation and second in ACC with 42.9 average ... Semifinalist for Draddy Award, honoring the top student-athlete in the nation ... Earned first-team Academic All-ACC honors ... Graduated with a degree in marketing.

PERSONAL: Single ... Resides in Pittsford, N.Y. ... Attended Pittsford (N.Y.) Sutherland High ... Three-year letterman in football as

a punter, fullback and linebacker ... Named first-team All-State as a scholar-athlete by the New York Coaches' Association and earned All-Region honors from Super Prep ... Earned first-team All-State honors as a senior punter from the New York State Writers Association ... Also competed in track, posting the fastest 200-meter (21.58) and 400-meter times (50.5) in the state as a junior ... Ran the third leg of the state title-


winning 4x100 relay team in 2000 ... Participated in and won the Laterra Links Celebrity Shootout at King and Bear in May of 2008 to benefit the St. Johns County Council on Aging ... Supports and attends team-sponsored events including Food-Drive Kick-off and Jaguars Taste of the NFL dinner ... Was inducted into the Rochester Jewish Sports Hall of Fame in June of 2008 ... Full name: Adam Podlesh.

ADAM PODLESH'S REGULAR SEASON STATISTICS

GROSS MET IM **PUNTING YDS AVG** 20 GP/GS **AVG** LG RK 2,249 41.6 2007 Jacksonville 16/0 54 36.9 14 76 0

ADAM PODLESH'S POSTSEASON STATISTICS

GROSS MET IN **PUNTING AVG** AVG 20 2007 Jacksonville 2/ 0 5 250 50.0 2 41.6 1 54 0 1



GAMES PLAYED/STARTED: 2000 (12/0, 2/0), 2001 (15/1, 2/0), 2002 (16/14, 3/3), 2003 (9/1), 2004 (16/16), 2005 (16/15), 2006 (4/0), 2007 (16/16)

NFL TOTALS: 104 games, 63 starts

POSTSEASON TOTALS: 7 games, 3 starts

TRANSACTIONS: Originally drafted by Oakland in the second round (47th overall) of the 2000 draft ... Signed by Jacksonville as unrestricted free agent on 2/29/08.

PRO: Talented veteran receiver who has played in 104 games with 63 starts over eight seasons with the Raiders ... Career totals include 284 receptions for 3,939 yards (13.9 avg.) and 30 touchdowns ... Has six career 100-yard receiving games in the regular season and one in postseason action ... Has 40 career receptions of 25-plus yards ... Recorded two career 100yard receiving halves with 122 in the first half vs. Tennessee on 12/19/04 and 100 yards in the first half at Washington on 11/20/05 ... Has played in seven postseason games including one Super Bowl ... Led the NFL in postseason receiving yards in 2002 with 237 and tied for the league lead in postseason touchdowns with three ... Former second-round draft pick from West Virginia ...

2007: Started all 16 games ... Ranked second on the team with 44 receptions for 705

yards with a team-high six touchdowns ... 9/16 at DEN: Had 46-yard touchdown pass from Josh McCown ... 9/30 at MIA: Made team-high three receptions for 52 yards and two touchdowns ... 10/21 vs. KC: Had career-long 59-yard reception from Daunte Culpepper to set up a touchdown ... 10/28 at TEN: Led team with four catches for 46 yards ... 11/4 vs. HOU: Led team for second consecutive week as he finished with four reception for 55 yards including a 32yard catch ... 11/18 at MIN: Made teamleading five receptions for season-high 88 Marked third consecutive game with at least four receptions ... 11/25 at KC: Finished with three receptions for 75 yards including catches of 25 and 35 yards ... 12/2 vs. DEN: Caught five passes for 49 yards with a 13-yard touchdown reception ... 12/9 at GB: Recorded 25-yard touchdown reception ... 12/23 at JAX: Finished with two receptions for 26 yards ... 12/30 PORTER Eterans

25

A

63

32

vs. SD: Scored on 32-yard touchdown pass and finished with two receptions ...

2006: Played in four games and was inactive for nine games ... Was on reserve/suspended list for two games and placed on injured reserve during final week of the regular season ... 10/29 vs. PIT: Had only reception of the season for 19 yards ... Also saw action on 11/6 at SEA, 11/12 vs. DEN and 11/19 at KC ...

2005: Played in all 16 games with 15 starts ... Led team with a career-high 76 receptions for 942 yards and five touchdowns ... Registered two 100-vard receiving games ... 9/18 at KC: Caught five passes for 48 yards ... 9/25 at PHI: Recorded five receptions for 40 yards ... 10/16 vs. SD: Recorded 63 yards on five receptions ... 10/30 at TEN: Registered 123 yards on six receptions for two touchdowns. Scored his first touchdown of the season on a 26yard pass then a 44-yard scoring grab in the fourth quarter to seal the win ... 11/6 at KC: Led team with seven receptions for 68 yards including a four-yard touchdown catch ... 11/20 at WAS: Had most productive day of the season with 142 yards on six receptions with one touchdown. Posted 49-yard touchdown reception in the third quarter for team's only score ... 12/4 at SD: Caught six passes for 50 yards ... 12/11 at NYJ: Had four receptions for 36 yards in reserve role with a 20-yard touchdown reception in the fourth quarter ... Finished with six receptions on 12/18 vs. CLE and 12/31 vs. NYG ...

2004: Started all 16 games for first time in his career ... Finished with 64 receptions for a career-high 998 yards and tied a career-high with nine touchdowns ... Led the team in all three categories and also set career-high with 15.9 average per reception ... Registered three 100-yard receiving games ... Had at least two receptions in all 16 games ... 9/12 at PIT: Led team with four receptions for 44 yards ... 9/26 vs. TB: Recorded team-high five receptions for 84 yards ... 10/24 vs. NO: Caught six passes for 113 yards with his first touchdown reception of the season on a 13-yard strike in the fourth quarter ... 10/31 at SD: Led team with 50 receiving yards on four receptions ... 11/21 vs. SD: Made teamleading five receptions for 63 yards ... 11/28 at DEN: Totaled six receptions for 135 yards and three touchdowns, including the game-winning score with 1:49 remaining. Had career-long 52-yard reception in the fourth quarter ... 12/5 vs. KC: Posted 50plus yard reception in second consecutive week as he hauled in a 51-yard touchdown catch ... 12/19 vs. TEN: Set career-highs with eight receptions for 148 yards and three touchdowns. Had five receptions of at least 18 yards, including touchdowns of 18 and 32 yards in the first half. Registered first 100-yard receiving half of his career, finishing with six receptions for 122 yards and two touchdowns in the first half. Had three touchdowns for the second time in four games ... 12/25 at KC: Led team with 57 yards on four receptions with one touchdown. Made 43-yard reception in the third quarter ...

2003: Played in nine games with one start, missing action due to injury ... Was inactive for six games and dressed but did not play in one game ... Totaled 28 receptions for 361 yards (12.1 avg.) and one touchdown ... 10/20 vs. KC: Had four receptions for 69 yards in his first action since the season-opener ... 11/23 at KC: Finished with seven receptions for team-high 89 yards with a long of 22 and added one rush for 10 yards ... 11/30 vs. DEN: Caught three passes for team-high 49 yards ...

2002: Appeared in all 16 games with 14 starts and led team with career-high nine receiving touchdowns ... Started all three playoff games ... Recorded 51 receptions for 688 yards and led team with 13.5 average per reception ... Had at least one reception in 15 games and posted seven games with 50-plus yards receiving ... Added four rushes for six yards ... Part of offense that ranked first in NFL total offense (389.8 avg.), passing offense (279.7 avg.) and total first downs (366), and second in points per game (28.1 avg.) ... 9/15 at PIT: Made six catches for 62 yards with first career touchdown ... 10/6 at BUF: Caught team-high seven passes for 117 yards, the first 100-yard receiving game of his career, with one touchdown. Marked third consecutive game with a touchdown ... 11/13 vs. SF: Tied a teamhigh with six receptions for 53 yards with one touchdown ... 11/11 at DEN: Made three receptions for 56 yards with one touchdown and converted a two-point conversion with a reception ... 11/24 at ARI: Scored two touchdowns as he finished with five receptions for 67 yards ... Started all three postseason games and led the NFL with 237 receiving yards and tied for first with three receiving touchdowns as he scored in all three postseason games ... 1/12 vs. NYJ: Caught a team-high six passes for 123 yards and one touchdown in AFC Divisional Playoff Game. Had a 50-yard reception ... 1/19 vs. TEN: Had four receptions for 52 yards touchdown **AFC** with one in

Championship Game ... 1/26 vs. TB: Recorded four receptions for 62 yards and one touchdown in Super Bowl XXXVII ...

2001: Saw action in 15 games with one start ... Played in both postseason games ... Finished with 19 receptions for 220 yards and added two rushes for 13 yards ... Contributed three special teams tackles ... 12/2 vs. ARI: Made season-high four receptions for 53 yards ... 1/12 vs. NYJ: Saw action at WR in AFC Wild Card Game and had two receptions for 32 yards and made one special teams tackle ... 1/19 at NE:Totaled one reception for four yards in AFC Championship Game before leaving with shoulder injury ...

2000: Appeared in 12 games, mainly on special teams, and played in both postseason games ... Recorded one reception for six yards and had eight special teams tackles ... 9/3 vs. SD: Made NFL debut and registered six-yard reception ... 1/6 vs. MIA: Played on special teams in AFC Divisional Playoff Game ... 1/14 vs. BAL: Had one reception for 19 yards and one special teams tackle in AFC Championship Game.

COLLEGE: Three-year letterman at West Virginia ... All-Big East Conference selection as a senior all-purpose back ... Saw action at free safety in the first five games as a sen-

ior, filled in as emergency quarterback vs. Rutgers and finished the second half of the season as a flanker ... Made 28 tackles with a 68-yard interception return for a touchdown and had 15 receptions for 311 yards and four touchdowns ... Added six rushes for 52 yards and completed three of six passes for 20 yards ... Was All-Big East Conference selection as a junior free safety ... Started every game and finished with 63 tackles, five interceptions and five passes defensed ... Appeared in every game as a sophomore at flanker ... Made 13 receptions for 280 yards and three touchdowns ... Added 10 tackles, three receptions for 33 yards and blocked a field goal ... Also member of track team, running in the 50 and 60 meters and also participating in the long jump ... Majored in education.

PERSONAL: Single ... Attended Coolidge High (Washington, D.C.) ... Blue Chip All-America selection ... Played fullback, quarterback, wide receiver, defensive end, cornerback and free safety during three-year career ... Also lettered as a forward in basketball, winning the Washington D.C. 1AA city slam dunk title ... Played centerfield for the baseball team and also lettered in track ... Participated in 2008 Jaguars golf tournament ... Full name: Jerry Porter.

JERR	Y PORTER	'S REG	ULAR SE	ASON ST	AISTC	5
RECEIVING	GP/GS	NO	YDS	AVG	LG	TD
2000 Oakland	12/ 0	1	6	6.0	6	0
2001 Oakland	15/ 1	19	220	11.6	21	0
2002 Oakland	16/14	51	688	13.5	36	9
2003 Oakland	9/ 1	28	361	12.9	35	1
2004 Oakland	16/16	64	998*	15.9*	52	9*
2005 Oakland	16/15	76*	942	12.4	49t	5
2006 Oakland	4/ 0	1	19	19.0	19	0
2007 Oakland	16/16	44	705	16.0	59	6*
NFL totals: 8 years	104/63	284	3,939	13.9	59	30
RUSHING	GP/GS	NO	YDS	AVG	LG	TD
2000 Oakland	12/ 0	0	0	0.0	0	0
2000 Oakland 2001 Oakland	12/ 0 15/ 1	0 2	0 13	0.0 6.5	0 7	0 0
			-			
2001 Oakland	15/ 1	2	13	6.5	7	0
2001 Oakland 2002 Oakland	15/ 1 16/14	2	13 6	6.5 1.5	7	0
2001 Oakland 2002 Oakland 2003 Oakland	15/ 1 16/14 9/ 1	2 4 1	13 6 10	6.5 1.5 10.0	7 4 10	0 0 0
2001 Oakland 2002 Oakland 2003 Oakland 2004 Oakland	15/ 1 16/14 9/ 1 16/16	2 4 1 1	13 6 10 -4	6.5 1.5 10.0 -4.0	7 4 10 -4	0 0 0
2001 Oakland 2002 Oakland 2003 Oakland 2004 Oakland 2005 Oakland	15/ 1 16/14 9/ 1 16/16 16/15	2 4 1 1	13 6 10 -4 -8	6.5 1.5 10.0 -4.0 -8.0	7 4 10 -4 -8	0 0 0 0
 2001 Oakland 2002 Oakland 2003 Oakland 2004 Oakland 2005 Oakland 2006 Oakland 	15/ 1 16/14 9/ 1 16/16 16/15 4/ 0	2 4 1 1 1 0	13 6 10 -4 -8 0	6.5 1.5 10.0 -4.0 -8.0 0.0	7 4 10 -4 -8 0	0 0 0 0 0

J	erry por	TER'S I	OSTSEA	SON STA	TISTICS	;	
RECEIVING	GP/GS	NO	YDS	AVG	LG	TD	
2000 Oakland	2/ 0	1	19	19.0	19	0	
2001 Oakland	2/ 0	3	36	12.0	20	0	
2002 Oakland	3/ 3	14	237	16.9	50	3	
NFL totals: 3 years	7/ 3	18	292	16.2	50	3	
		*Tea	ım leader				



	JERR	Y PORTI	ER'S 100-Y	ARD GAI	MES		
DATE	OPPONENT	NO	YDS	AVG	LG	TD	
10/6/02	at Buffalo	7	117	16.7	36	1	
1/12/03	vs. N.Y. Jets (play	offs) 6	123	20.5	50	1	
10/24/04	vs. New Orleans	6	113	18.8	29	1	
11/28/04	at Denver	6	135	22.5	52	3	
12/19/04	vs. Tennessee	8	148	18.5	36	3	
10/30/05	at Tennessee	6	123	20.5	44t	2	
11/20/05	at Washington	6	142	23.7	49t	1	

JERRY PORTER'S REGULAR SEASON SINGLE-GAME CAREER HIGHS

Receptions: 8 (12/19/04 vs. Tennessee)
Receiving yards: 148 (12/19/04 vs. Tennessee)
Longest reception: 59 (10/21/07 vs. Kansas City)

Receiving touchdowns: 3, twice (11/28/04 at Denver, 12/19/04 vs. Tennessee)



GAMES PLAYED/STARTED: 1999 (14/5), 2000 (14/6), 2001 (6/2), 2002 (16/16), 2003 (16/6), 2004 (16/2), 2005 (15/6, 2/0), 2006 (1/0), 2007 (15/4, 1/0)

NFL TOTALS: 113 games, 47 starts

POSTSEASON TOTALS: 3 games, 0 starts

TRANSACTIONS: Originally drafted by San Francisco in the fourth round (110th overall) of the 1999 draft ... Signed as veteran free agent by Buffalo on 11/7/01 ... Signed as veteran free agent by Washington on 3/16/05 ... Signed by Jacksonville as unrestricted free agent on 4/29/08.

PRO: Veteran safety is in his 10th season in the NFL ... Has played in 113 games with 47 starts with San Francisco, Buffalo and Washington ... Career totals include 353 tackles (250 solo), 5.5 sacks, six forced fumbles, two fumble recoveries and one interception ... Has played major role on special teams, totaling 108 career special teams tackles including a career-high 28 in 2004 ... Played under current Jaquars defensive coordinator Gregg Williams at Buffalo and Washington ... Started all 16 games for the first time in 2002 with Buffalo, finishing with a career-high 86 tackles ... Originally drafted by San Francisco in the fourth round of the 1999 draft ...

2007: Played in 15 games with four starts at safety for Washington ... Was inactive on Dec. 23 at Minnesota ... Finished with 38 tackles (24 solo) and added 16 special teams tackles ... 9/23 vs. NYG: Recorded three tackles in 100th career game ... Made first start of the season at strongside line-backer on Oct. 21 vs. Arizona and had five

tackles and one special teams tackle ... 10/28 at NE: Started at defensive back and finished with season-high seven tackles and led the team with two special teams tackles ... 12/2 vs. BUF: Registered three special teams tackles ... 1/5 at SEA: Had one special teams tackle in NFC Wild Card Game ...

2006: Injured his knee in the first game of the season and was placed on injured reserve on Sept. 12 ...

2005: Appeared in 15 games with six starts in his first season with Washington ... Recorded 39 tackles (31 solo) with a career-high three sacks ... Added four passes defensed, one forced fumble and one fumble recovery ... Ranked fourth on the team with 21 special teams tackles ... 12/11 at ARZ: Had season-high seven solo tackles in start ... Played in both postseason games ...

2004: Played in all 16 games for the third consecutive season and made two starts

... Finished with 37 tackles (14 solo), one pass defensed and one fumble recovery ... 10/10 at NYJ: Made first start of the season and recorded 11 tackles and added a fumble recovery ... 10/17 vs. MIA: Had 11 tackles ... 12/26 at SF: Recorded season-high five special teams tackles ...

2003: Played in all 16 games for second consecutive season with six starts ... Posted 37 tackles (23 solo), five passes defensed, one forced fumble and 0.5 sacks ... 10/26 at KC: Blocked a punt which resulted in a safety ... Recorded seasonhigh nine tackles in back-to-back games on 9/21 at MIA and 9/28 vs. PHI ...

2002: Started all 16 games for the only time in his career in his first full season with Buffalo ... Registered career-high 86 tackles (64 solo), one sack and four passes defensed ... 9/15 at MIN: Posted season-high 12 tackles (10 solo) ...

2001: Signed with Buffalo on Nov. 7 ... Appeared in six games with two starts and finished with 30 tackles (21 solo), one sack, one forced fumble and one pass defensed ... Was inactive for first three games after joining the team ... **1/6 at MIA:** Led team with career-high 13 tackles (10 solo), one sack and forced a fumble ...

2000: Played in 14 games, making six starts at free safety ... Registered 38 tackles (33 solo) and made first career interception ... 9/10 vs. CAR: Recorded season-high eight tackles (six solo) ... 10/8 vs. OAK: Had first career interception ...

1999: Appeared in 14 games with five starts ... Led all 49ers rookies with 48 tackles (40 solo) along with 10 passes defensed and one forced fumble ... Had season-high eight tackles on 10/24 at MIN and 12/26 vs. WAS ... 12/18 at CAR:

2000 San Francisco

Forced a fumble.

COLLEGE: Four-year letterman at Virginia Tech, playing rover back and outside line-backer ... Started every game as a senior and finished with 61 tackles (41 solo) and two interceptions ... Had 85-yard interception return for a touchdown vs. Boston College ... Registered 81 tackles (41 solo) and one sack as first-team All-Big East performer as a junior ... Started every game as a sophomore at the rover position ... Recorded 71 tackles (41 solo), three tackles for loss and two sacks ... Played mostly on special teams and as reserve defensive back as a freshman and made 24 tackles ... Majored in interdisciplinary studies.

PERSONAL: Married (Alicia) with sons, Pierson Jalen (P.J.) and Parker Jayden ... Resides in Radford, VA ... Attended Macedonia High in Alvin, S.C. ... Played both sides of the ball and finished with 927 rushing yards and 18 touchdowns and amassed 800 receiving yards for five touchdowns ... Added 77 tackles and one interception as a senior defensive back ... Earned All-Region honors as a junior and senior ... Holds school record with 43' 1/2" vertical jump ... Participated in Harvest Feast Program where he distributed Thanksgiving food baskets at FedExField for Prince George's County residents in need ... Served as coat distributor at Randle El's Antwaan Warms Washington Youth program where 300 underserved children attended a holiday party and coat giveaway held at FedExField ... Helped launch the NFL Atlas & Athena Schools Program to combat the use of steroids and human growth hormone (HGH) at the high school level ... Nickname is "P-Low" Name pronounced "PEER-sun PRAY-low" ... Full name: Pierson Prioleau.

PIERSON	PRIOLE	AU'S I	REGULA	R SEAS	ON	STATIST	CS	
TACKLES	GP/GS	TKL	SOLO	ASST	ST	SACKS	FF	FR
1999 San Francisco	14/ 5	48	40	8	5	0.0	1	0
2000 San Francisco	14/6	38	33	5	10	0.0	2	0
2001 Buffalo	6/ 2	30	21	9	6	1.0	1	0
2002 Buffalo	16/16	86	64	22	10	1.0	0	0
2003 Buffalo	16/6	37	23	14	12	0.5	1	0
2004 Buffalo	16/ 2	37	14	23	28	0.0	0	1
2005 Washington	15/6	39	31	8	21	3.0	1	1
2006 Washington	1/ 0	0	0	0	0	0.0	0	0
2007 Washington	15/ 4	38	24	14	16	0.0	0	0
NFL totals: 9 years	113/47	353	250	103	108	5.5	6	2
INTERCEPTIONS	GD/GS	NO	VDS	AVG	ıc	TD		

PIERS	ON PRIO	LEAU's	S POST	SEASOI	I ST	AISTICS	•	
TACKLES	GP/GS	TKL	SOLO	ASST	ST	SACKS	FF	FR
2005 Washington	2/ 0	7	6	1	3	0.0	0	0
2007 Washington	1/ 0	0	0	0	1	0.0	0	0

13

13.0

14/6



IVE LINEMAN

6-3 • 310 LBS. • MISSISSIPPI • EXP. 9TH YEAR BORN OCTOBER 28, 1977 • QUEENS, NEW YORK ACQ. VETERAN FREE AGENT 2007

GAMES PLAYED/STARTED: 2000 (0/0), 2001 (1/0), 2002 (0/0), 2003 (0/0), 2004 (14/12), 2005 (16/16, 3/3), 2006 (6/6), 2007 (1/0, 0/0)

NFL TOTALS: 38 games, 34 starts JAGUARS TOTALS: 1 game, 0 starts POSTSEASON TOTALS: 3 games, 3 starts

TRANSACTIONS: Originally drafted by New Orleans in the fifth round (131st overall) of the 2000 draft ... Waived by New Orleans on 9/10/02 ... Signed by New Orleans to practice squad on 9/12/02 ... Signed as free agent by Tampa Bay from New Orleans practice squad on 10/1/02 ... Waived by Tampa Bay on 11/5/02 ... Signed by Tampa Bay to practice squad on 11/7/02 ... Signed as free agent on 11/18/02 ... Waived by Tampa Bay on 11/23/02 ... Claimed off waivers by Carolina on 11/25/02 ... Signed as an unrestricted free agent by Carolina on 3/4/04 ... Signed as an unrestricted free agent by Buffalo on 4/27/06 ... Signed by Jacksonville as free agent on 8/20/07 ... Waived on 9/11/07 ... Re-signed on 11/6/07.

PRO: Nine-year veteran offensive lineman who adds depth along the line ... Has played in 38 games with 34 starts and started threeplayoff games with Carolina in 2005 ... Has spent time with New Orleans, Carolina and Buffalo ... Played in one game for the Jaguars in 2007 ...

2007: Originally signed with Jaguars as veteran free agent on Aug. 20 and was waived on Sept. 11 following the seasonopener ... 9/9 vs.TEN: Dressed but did not play in season-opener ... Was re-signed on Nov. 6 after season-ending injury to Chris Naeole ... 12/30 at HOU: Played in only game in season-finale, replacing Maurice Williams at right guard in the second half ... Was inactive for both postseason games ...

2006: Started first six games at left guard for Buffalo after signing as an unrestricted free agent in April ... Inactive for final 10 games of the season ...

2005: Started all 16 games at left guard for Carolina ... Started three playoff games against the New York Giants, Chicago and Seattle ... Part of offensive line that allowed only 28 sacks, tied for the seventh-fewest in the NFL ... Offense ranked third in the NFC as they averaged 24.1 points per game ...

2004: Started 12 of 14 games played ... Missed two games with an injured left ankle ... Started four games at left guard and eight games at right guard ...

2003: Inactive for all 16 regular season games and four postseason contests ...

2002: Claimed off waivers by Carolina on Nov. 25 ... Inactive for final five games ... Also spent time with New Orleans and Tampa Bay before joining Carolina ...

2001: Appeared in one game for New Orleans ... Did not play in four contests and was inactive for 11 others ... 12/2 vs. CAR: Played in his first NFL game and saw action on special teams ...

2000: Inactive for all 16 games as a rookie ... Originally drafted in the fifth round (131st overall) of the 2000 draft.

COLLEGE: Former tight end who shifted to the offensive line prior to his sophomore season ... Made 25 starts, including 24 in a row at left tackle during final two seasons ... Three-time member of the University of Mississippi Association Honor Roll ... Second-team All-SEC choice by coaches and a member of the SEC Academic Honor Roll as a senior in 1999 ... Helped the Rebels finish third in the SEC with a 7-4 record and defeat Oklahoma in the Independence Bowl ... Offense ranked second in the SEC with 182.5 rushing yards per game and running back Deuce McAllister led the conference with 169.2 all-purpose yards

per game ... Part of an offense as a junior in 1998 that ranked second in the conference with 176.2 rushing yards per game and cleared the way for McAllister to total 1,082 yards rushing to become the second player in school history to rush for more than 1,000 yards in a single season ... Appeared in all 12 games as a sophomore in 1997 including the Motor City Bowl ... Contributed at tight end on the offensive line in 11 games in 1996 as a redshirt freshman behind current NFL player Kris Mangum ... SEC All-Academic Honor Roll as a freshman ... Majored in management.

PERSONAL: Married with son Tyriq Marques ... Attended August Martin High (Queens, N.Y.) ... Garnered All-Queens honors and was selected to the Coaches All-City Team as a senior ... Recorded 18 receptions for 413 yards and five touchdowns as a tight end ... Lettered twice in basketball, earning All-Queen honors ... Active in NFL Junior Player Development League in Queens, which stresses the importance of education and the fundamentals of football ... Resides in Queens, N.Y. ... Full name: Tutankhamen Margues Reves.



GAMES PLAYED/STARTED: 2004 (16/0), 2005 (16/0, 1/0), 2006 (16/0), 2007 (8/0, 2/0) NFL TOTALS: 56 games, 0 starts POSTSEASON TOTALS: 3 games, 0 starts

TRANSACTIONS: Originally drafted in the fifth round (137th overall) of the 2004 draft.

PRO: Accurate placekicker with a strong leg, has established himself among the elite placekickers in the NFL ... Has served as the team's placekicker for the past four seasons after being drafted in the fifth round of the 2004 NFL draft ... Has connected on 85 of 106 career field goals (80.2 percent) and 126 of 128 extra points for 381 points ... Owns second-highest field goal percentage in team history (Mike Hollis, 80.2 pct.) and ranks fourth in team history in scoring behind Hollis (764), Jimmy Smith (418) and Fred Taylor (418) ... One of the NFL's top kickoff specialists with a team-record 62 career touchbacks ... Has led the team in points the last four seasons and is only the third player in Jaguars history to score over 100 points in a season (Mike Hollis, FredTaylor) ... Had career-best streak of 15 consecutive made field goals snapped at Buffalo on Nov. 26, 2006, the third-longest streak in team history ... Set career-high with five field goals Nov. 25, 2007 against Buffalo along with a careerhigh 18 points ... Ranked fourth in the AFC and ninth in the NFL in 2007 with 12 touchbacks, even after missing eight full games ... Had a field goal in 10 consecutive games from 2005-06, tying the team record set by Hollis in 1999 ... Has been named AFC Special Teams Player of the Week three times in four seasons ... Was the second placekicker taken in the 2004 draft after Nate Kaeding in the third round ...

2007: Played in only eight games after injuring his right quadriceps in pregame warm-ups in the opening game ... Connected on 12 of 13 field goals and 26 of 27 extra points for a team-leading 62 points ... Has led the team in scoring for four straight seasons ... Missed eight games after playing in the season opener and ended a streak of 49 consecutive games played ... 9/9 vs.TEN: Injured quadriceps in pre-game warmups. Connected on only FG attempt, hitting from 22 yards. Converted one PAT. Did not kickoff for first time in career. ... 9/16 vs. ATL: Missed game and ended streak of 49 consecutive games played ... 11/18 vs. SD: Returned to action after missing previous eight games with a quadriceps injury and played in his 50th career game. Connected on only FG attempt of 48 yards and all three PATs. Had five kickoffs with two touchbacks. ... 11/25 vs. BUF: Connected on a career-high and tied team record with five of five field

SCOBEE /ETERANS

24

A

63

32

goals, hitting from 46, 33, 22, 23, 20. Converted three PATs. Had nine kickoffs with two touchbacks. Attempted his 100th career field goal. ... 12/16 at PIT: Connected on only field goal attempt from 36 yards and converted two of three PATs. Missed wide left on the failed attempt. Did not attempt a PAT on the Jaguars second touchdown after a mishandled snap. ... 12/23 vs. OAK: Did not attempt a field goal but connected on a team-record seven PATs ... 1/5 at PIT: In Wild-Card playoff game, connected on one of two field goals, missing from 46 yards and hitting from 25. Converted all four PAT attempts. Made game-winning field goal with less than a minute remaining in the fourth quarter. Had six kickoffs with one touchback, ... 1/12 at NE: In Divisional playoff game, connected on both field goal attempts from 39 and 25 yards. Converted both PAT attempts. ...

2006: Played in all 16 games and connected on 81.3 percent (26 of 32) of field goals and hit on all 41 PATs ... Ranked third in the AFC and fifth in the NFL with a careerhigh 119 points ... Finished with career-high 21 touchbacks which ranked second in the NFL ... Was 14 of 19 from 40-plus yards in 2006 and hit a NFL-best 14 field goals from 40-49 vards ... Selected to USA Today All-Joe Team which goes to players who have overachieved and are often overlooked ... 9/18 vs. PIT: Connected on all three field goal attempts (31, 32, 42) which accounted for all the Jaguars scoring ... 10/1 at WAS: Was three-for-three on field goals with all three from 40-plus yards, marking the first time in his career with three 40-plus yard field goals in a game ... 10/8 vs. NYJ: Finished with 11 points on two field goals and five PATs ... 10/29 at PHI: Had three touchbacks on four kickoffs and was two for two on field goals ... 11/5 vs. TEN: Connected on three field goal attempts (47, 21, 39) and four PATs for 13 points ... 11/20 vs. NYG: Tied his career-high with four field goals and finished with a season-high 14 points ... 11/26 at BUF: Was one of two on field goals, ending a streak of 15 consecutive field goals made ... 12/3 at MIA: Tied his season-long with a 48-yard field goal ... 12/10 vs. IND: Tied his season-high with 14 points as he finished three of four on field goals (48, 34, 46), five of five PATs and recorded four touchbacks on eight kickoffs ... 12/17 at TEN: Registered two special teams tackles ...

2005: Led the AFC and ranked second in the NFL with a career-high 20 touchbacks on 77 kickoffs (26.0 pct.) ... Led the team in scoring with 107 points after connecting on 23 of 30 field goals and 38 of 39 extra points ... Ranked 10th in the AFC in points ... Became third Jaguar to score over 100 points, joining Mike Hollis and Fred Taylor ... Won AFC Special Teams Player of the Week twice ... 9/11 vs. SEA: Tied career-high with four field goals on five attempts in season-opener, surpassing the 100 point mark in only his 17th career game. Also had four touchbacks, the only NFL player in Week One with multiple touchbacks ... 9/25 at NYJ: Placed three of six kickoffs in the end zone for touchbacks and was two for two on field goals ... 10/9 vs. CIN: Was three for three on field goals and two for two on extra points for 11 points, including a 53yard field goal that matched the team record. Added one solo special teams tackle ... 11/13 vs. BAL: Connected on three of three field goals, including a 48yarder, and had two touchbacks ... 12/11 vs. IND: Hit on only field goal attempt and had one touchback. Also had one onsides kick that was recovered by Rashean Mathis ... 12/24 at HOU: Recorded one special teams tackle ... 12/30 vs. TEN: Was two for two on field goals and four of five on extra points, snapping streak of 59 straight made extra points ... 1/7 at NE: Hit on one of two field goals in AFC Wild Card Game ...

2004: Led team in scoring with 93 points after connecting on 24 of 31 field goals and 21 of 21 extra points ... Finished season ranked 13th in the AFC in field goal percentage and tied for third in touchbacks ... Registered 11 touchbacks on 58 kickoffs ... 9/12 at BUF: Scored seven points on two of two field goals and notched one touchback in the season opening win ... 10/24 at IND: Collected a season-high 13 points on four of four field goals and one extra point including the game-winning 53-yard field goal with 38 seconds remaining in the game and was named AFC Special Teams Player of the Week ... 11/28 at MIN: Registered 10 points on three of three field goals, and one extra point and placed four of five kickoffs in end zone for touchbacks ... 1/2 at OAK: Scored seven points on two of two field goal attempts in the season finale.

college: One of the premier placekickers in the country ... Won the kicking job as a true freshman and went on to set school career records, connecting on 66 of 92 field goals and 145 of 153 extra point attempts for 343 points ... Ranked second in field goal attempts in Western Athletic Conference history ... First-team All-WAC choice as a senior and earned second-

team honors as a junior and sophomore ... Majored in sociology.

PERSONAL: Married (Melissa) ... Lives in Longview, Texas ... Attended Longview (Texas) High ... Handled punting and placekicking chores, earning first-team All-District honors as a kicker and second-team All-East Texas accolades as a punter ... Converted 23 of 23 extra points and six of nine field goals as a senior ... Participates in school visits and celebrity golf tournaments ... Avid golfer ... Participated in the Laterra Links Celebrity Shootout at King and Bear in May

of 2008 to benefit the St. Johns County Council on Aging ... Participates in a variety of community outreach activities which includes time spent at the local children's hospital and reading to elementary students ... Supports and attends team sponsored events including Food Drive Kick-off, Jaguars annual golf tournament, Jaguars Taste of the NFL dinner and the Jacksonville Jaguars Foundation Playbooks reading initiative ... Served as celebrity chef at the Salvation Army's Celebrity Chef's fundraiser in 2008 ... Full name: Joshua Taylor Scobee.

IOSI	I SCORI	EE'S RE	GULAR S	946	ON 6	171116	TICS				
SCORING	GP/GS	PAT	ATT	FG	FGA	PCT		PTS			
2004 Jacksonville	16/0	21	21	24	31	77.4		93*			
2005 Jacksonville	16/0	38	39	23	30	76.7	53	107*			
2006 Jacksonville	16/0	41	41	26	32	81.3	48	119*			
2007 Jacksonville	8/0	26	27	12	13	92.3	48	62*			
NFL totals: 4 years	56/0	126	128	85	106	80.2	53	381			
FG ACCURACY	1-19	20-29	30-39	40	-49	50 +	TOTAL	PCT			
2004 Jacksonville	0/0	10/10	8/11	5	/7	1/3	24/31	77.4			
2005 Jacksonville	0/0	9/9	7/8	5/	10	2/3	23/30	76.7			
2006 Jacksonville	0/0	5/6	7/7	14	/18	0/1	26/32	81.3			
2007 Jacksonville	0/0	6/6	3/3	3	/4	0/0	12/13	92.3			
NFL totals: 4 years	0/0	30/31	25/29	27	/39	3/7	85/106	80.2			
*Team leader											

ADDITIONAL STATISTICS: Special teams tackles: 3 in 2004, 2 in 2005, 4 in 2006; 11 touchbacks on 58 kickoffs in 2004; 20 touchbacks on 77 kickoffs in 2005; 21 touchbacks on 83 kickoffs in 2006

Ju	en eu	<i>9</i> 5	PU313	7:50		191163			
SCORING	GP/GS	PAT	ATT	FG	FGA	PCT	LG	PTS	
2005 Jacksonville	1/0	0	0	1	2	50.0	36	3	
2007 Jacksonville	2/0	6	6	3	4	75.0	39	15	
NFL totals: 2 years	3/0	6	6	4	6	66.7	39	18	

JOSH SCOBEE'S SINGLE-GAME CAREER HIGHS

Points: 18 (11/25/07 vs. Buffalo) Extra points: 7 (12/23/07 vs. Oakland) Field goals: 5 (11/28/07 vs. Buffalo)

Field goal attempts: 5 (12/5/04 vs. Pittsburgh; 9/11/05 vs. Seattle; 11/28/07 vs. Buffalo)

Longest field goal: 53 (10/24/04 at Indianapolis; 10/9/05 vs. Cincinnati)



GAMES PLAYED/STARTED: 2005 (16/2, 1/1), 2006 (16/7), 2007 (2/2)

NFL TOTALS: 34 games, 11 starts
POSTSEASON TOTALS: 1 game, 1 start

TRANSACTIONS: Originally drafted in the fifth round (157th overall) of the 2005 draft.



13





321

PRO: Returns from shoulder injury in 2007 that forced him to miss final 14 regular season games and both postseason games ... Will compete for starting safety job ... Strong and athletic safety who also excels on special teams ... Has started 11 of 34 games in three seasons and recorded 86 tackles (58 solo), two interceptions, one fumble recovery, one forced fumble and 17 special teams tackles ... Started final three games as a rookie and made seven starts in 2006 at strong safety after Donovin Darius suffered season-ending injuries ... Sixth-highest drafted safety by the Jaguars ... Played three seasons at East Tennessee State, but was forced to transfer to North Carolina after ETSU dropped its football program ...

2007: Opened season as starting safety, but was placed on injured reserve on Sept. 19 after suffering shoulder injury in week two against Atlanta ... 9/9 vs. TEN: Started at free safety in season-opener and recorded eight tackles (four solo) and one fumble recovery. Did not miss a snap ... 9/16 vs. ATL: Started at strong safety but left game in the first quarter with a shoulder injury ...

2006: Played in all 16 games with a careerhigh seven starts ... Assumed starting role at strong safety after Donovin Darius was placed on injured reserve on Nov. 22 ... Finished with a career-high 47 tackles (33 solo), two interceptions and one fumble recovery ... Ranked third on the team with 11 special teams tackles ... Missed the entire preseason after suffering a sprained ankle in training camp ... Recorded team-high four special teams tackles on Oct. 1 at Washington ... Blocked a punt which was recovered by the Jaguars and led to a touchdown on Oct. 8 vs. New York Jets ... On Oct. 29 at Philadelphia, made first start of the season as team opened up in nickel package ... Recorded six tackles (four solo), one for a loss, one fumble recovery and a teamhigh three passes defensed in expanded role on Nov. 20 vs. New York Giants ... Started at SS and did not miss a snap on Dec. 3 at Miami and led secondary with 10 tackles. Made first career interception against the Dolphins ... Started at SS on Dec. 10 vs. Indianapolis and recorded an interception off Peyton Manning, his second consecutive game with an interception ... Recorded six tackles (four solo) in start on Dec. 24 vs. New England ... Finished season with five tackles (two solo) and one pass defensed at Kansas City on Dec. 31.

COLLEGE: Played three seasons at Division I-AA East Tennessee State before transferring to North Carolina after ETSU dropped its football program ... Was two-time All-Southern Conference selection ... Started every game at strong safety as a senior, leading the team with 78 tackles ... Majored in exercise and sport science.

PERSONAL: Single ... Lives in Kingsport, Attended Dobyns-Bennett (Kingsport, Tenn.) High, playing football ... All-Big East Conference defensive back as a senior, serving as team captain ... Also played on offense, catching 42 passes for 420 vards and seven touchdowns in his final year ... Competed in track, winning the state long jump title ... Participates in a variety of community outreach activities which include visits to local children's hospital, visits to Boys & Girls Clubs and reading to elementary school students ... Supports local military ... Participates in charitable efforts of his teammates ... Supports and attends team sponsored events including Draft Day Fan Fest ... Full name: Gerald Lind Sensabaugh, Jr.

GERALD S	BENSABA	UGH'S	S REGU	ILAR S	EASON	I STATIST	iics	
TACKLES	GP/GS	TKL	SOLO	ASST	ST	SACKS	FF	FR
2005 Jacksonville	16/ 2	31	21	10	6	0.0	0	0
2006 Jacksonville	16/ 7	47	33	14	11	0.0	0	1
2007 Jacksonville	2/ 2	8	4	4	0	0.0	1	0
NFL totals: 2 years	34/11	86	58	28	17	0.0	1	1
INTERCEPTIONS	GP/GS	NC) YI	DS	AVG	LG	TI	
2006 Jacksonville	16/ 7	2	8	3	4.0	8	0	

ADDITIONAL STATISTICS: 1 fumble recovery on a punt in 2005; blocked punt on 10/8/06 vs. New York Jets

TACKLES	GP/GS	TKL	SOLO	ASST	ST	SACKS	FF	FR
2005 Jacksonville	1/ 1	4	2	2	1	0.0	0	0



52 SMITH LINEBACKER

6-2 • 245 LBS. • GEORGIA TECH • EXP. 5TH YEAR BORN MARCH 14, 1982 • ALBANY, GEORGIA ACQ. 2ND ROUND OF 2004 DRAFT

GAMES PLAYED/STARTED: 2004 (15/13), 2005 (16/16, 1/1), 2006 (16/16), 2007 (15/15, 2/2)

NFL TOTALS: 62 games, 60 starts

POSTSEASON TOTALS: 3 games, 3 starts

TRANSACTIONS: Originally drafted in the second round (39th overall) of the 2004 draft.

PRO: Strong and fast linebacker who is in his fifth straight season as a starter at both outside and middle linebacker... Among the NFL's elite young linebackers ... Has started 60 of 62 games since being selected in the second round (39th overall) of the 2004 draft ... Career totals include 482 tackles (297 solo), 10.5 sacks, three interceptions, two forced fumbles and three fumble recoveries ... Of 60 career starts 45 have been at OLB and 15 at MLB Assumed MLB position after injuries to Mike Peterson in 2006 and 2007 ... Ranked second on team last season with 117 tackles and first with six tackles for a loss ... Surpassed 100 tackles in a season for the third straight year ... Recorded his first career touchdown on a 77-yard fumble return vs. Houston ... Led team in tackles for the first time in career with career-high 170 tackles in 2006 and was second on team with seven tackles for a loss ... Made 13 starts as a rookie at outside linebacker in 2004, tying for fourth most in team history ...

2007: Started the first 15 games of the season before being rested in the regular season finale at Houston ... Started both playoff games ... After beginning the first 10 games of the season at OLB moved to MLB after season-ending injury to Mike Peterson ... Ranked second on the team with 117 tackles (79 solo) and tops with six tackles for a loss ... Added 1.5 sacks, eight passes defensed, two fumble recoveries and scored his first career touchdown on a fumble recovery against Houston ... Surpassed 100 tackles for the third consecutive season ... 9/9 vs. TEN: Started at OLB and recorded a team-high two tackles for loss and was second on the team with 12 tackles ... 9/23 at DEN: Started at OLB and recorded five solo tackles while playing in his 50th career game ... 10/14 vs. HOU: Started at OLB and recorded career game.

Tallied nine tackles (four solo) and recovered a fumble for 77 yards to score his first career touchdown. Started 50th career game ... 10/22 vs. IND: Started at OLB and recorded 10 tackles (seven solo) and one quarterback pressure ... 11/25 vs. BUF: Made first start of the season at MLB replacing injured Mike Peterson. Led team with 12 tackles (10 solo) ... 12/2 at IND: Started at MLB and recorded 10 tackles (eight solo) with two tackles for loss. Split sack of Peyton Manning with Paul Spicer ... 12/9 vs. CAR: Started at MLB and led team with 10 tackles (eight solo), one sack and two passes defensed. Also recovered a fumble forced by John Henderson which led to a touchdown. Sacked Vinny Testaverde in the fourth quarter for a sixyard loss. Played in his 60th career game ... 12/23 vs. OAK: Started at MLB and recorded seven tackles (six solo), one for a loss and one quarterback pressure. Made his 60th career start in Jacksonville ... 12/30 at HOU: Inactive. Was rested in regular season finale ... 1/5 at PIT: Started at MLB in the Wild-Card playoff game and finished third on the team with 11 tackles (seven solo) and one for a loss ... 1/12 at NE: Started at MLB in the Divisional playoff game and led the team with 15 tackles (11 solo). The 15 tackles tied for the fourth most in team postseason history ...

2006: Started all 16 games with five at OLB and 11 at MLB ... Moved from the outside to the middle due to a season-ending injury to Mike Peterson ... Led team with a career-high 170 tackles (107 solo), three sacks, one interception and one forced fumble ... Recorded double-digit tackles in nine games, including 17 tackles in two games (11/12 vs. HOU, 12/10 vs. IND) ... 9/18 vs. PIT: Had nine tackles ... 10/22 at HOU: Made first start at MLB and registered a team-high 16 tackles, one for a loss, one quarterback pres-

sure and one pass defensed ... 10/29 at PHI: Followed with 12 tackles (seven solo) ... 11/12 vs. HOU: Made season-high 17 tackles along with one sack and one forced fumble ... 11/20 vs. NYG: Led team with 10 tackles (six solo) ... 12/10 vs. IND: Posted team-high 17 tackles and recorded a sack of RB Joseph Addai on an attempted pass play ... 12/31 at KC: Led team with 12 tackles (nine solo) along with one sack and one interception offTrent Green in the third quarter ...

2005: Started all 16 games in second NFL season ... Ranked second on the team behind LB Mike Peterson (190) with a career-high 117 tackles (68 solo) ... Led team with seven tackles for loss and registered career-high four sacks ... 9/11 vs. SEA: In season-opener, made crucial interception in the fourth guarter and finished with five tackles (four solo), one pass defensed and one quarterback pressure ... 9/25 at NYJ: Played all 58 snaps and had seven tackles (six solo) ... 10/9 vs. CIN: Had best all-around game with nine tackles, one sack, one forced fumble and one quarterback pressure. Picked up sack of Carson Palmer with 1:28 remaining in the game and forced a fumble to seal the victory ... 10/16 at PIT: Made nine tackles for the second consecutive game and a team-high two tackles for loss ... 11/6 vs. HOU: Registered 10 tackles along with one sack ... 11/13 vs. BAL: Posted 12 tackles in 50 plays ... 12/4 at CLE: Had one sack ... 12/24 at HOU: Recorded a careerhigh 18 tackles (10 solo) ... 1/7 at NE: Started at OLB in AFC Wild Card Game and finished with eight solo tackles and one sack. Sacked Tom Brady on the final play of the first half. ...

2004: Started 13 games and played in 15 ... Was slowed by a knee injury in the middle of the season, but still managed to finish eighth on the team in tackles with 78, and recorded two sacks, one interception and one fumble recovery ... 9/12 at BUF:

Started at outside linebacker in his first NFL game and collected eight tackles ... 10/3 vs. IND: Grabbed first career interception off Peyton Manning ... 10/31 at HOU: Suffered sprained knee and was inactive the next week vs. Detroit ... 12/12 vs. CHI: Made nine tackles including the first sack and safety of his career ... 12/19 at GB: Totaled five tackles, one sack and one fumble recovery ... 1/2 at OAK: Notched a seasonhigh 11 tackles, three pass defensed, including one in the endzone in the fourth quarter that saved a game-tying touchdown in the season finale.

COLLEGE: Four year letterman who led the team in tackles twice in four seasons ... Started 44 of 46 games, recording 383 tackles (207 solo) with 15 sacks, 48 tackles for loss, three interceptions, four fumble recoveries and three forced fumbles ... Finished second on the team as a senior with a career-high 129 tackles ... Majored in biology.

PERSONAL: Married (Ramee) ... Lives in Albany, Ga. ... Attended Dougherty County (Albany, Ga.) High ... Named to the Atlanta Journal-Constitution's Top 75 in Georgia ... Recorded 103 tackles, five sacks, four forced fumbles and two interceptions as a senior ... Added 117 tackles and seven sacks as a junior ... Played in the Georgia-Florida All-Star Game ... Also lettered in baseball ... Enjoys visiting elementary schools to read to second graders ... Participated in Children's Miracle Network fundraiser as a celebrity waiter ... Actively supports and attends team sponsored events like Operation Blessing, Food Drive, Jaguars Taste of the NFL dinner, HabiJax, Draft Day Fan Fest and Jaguars annuannual golf tournament ... Participates in the charitable efforts of his teammates ... Annual supporter of Foundations' Playbook initiative Attended HabiJax home dedication ... Full name: Daryl Lamont Smith.

DARYL	SMITH'	S REG	ULAR S	5EASO	N STA	ISIGS		
TACKLES	GP/GS	TKL	SOLO	ASST	ST	SACKS	FF	FR
2004 Jacksonville	15/13	78	43	35	3	2.0	0	1
2005 Jacksonville	16/16	117	68	49	0	4.0	1	0
2006 Jacksonville	16/16	*170	107	63	1	3.0	1	0
2007 Jacksonville	15/15	117	79	38	0	1.5	0	2
NFL totals: 4 years	62/60	482	297	185	4	10.5	2	3
INTERCEPTIONS	GP/GS	NO) YI	os	AVG	LG	TI	
2004 Jacksonville	15/13	1	()	0.0	0	0	
2005 Jacksonville	16/16	1	()	0.0	0	0	
2006 Jacksonville	16/16	1	4	1	4.0	4	0	
2007 Jacksonville	15/15	0	()	0.0	0	0	
NFL totals: 4 years	62/60	3	4	1	1.3	4	0	

ADDITIONAL STATISTICS: 1 safety on 12/12/04 vs. Chicago; Returned a fumble 77 yards for a touchdown vs. Houston on 10/14/07

DARY	L SMITH	1'S PU	SISFA	SON ST.	305	ICS			
TACKLES	GP/GS	TKL	SOLO	ASST	ST	SACKS	FF	FR	
2005 Jacksonville	1/1	8	8	0	0	1.0	0	0	
2007 Jacksonville	2/2	26	18	8	0	0.0	0	0	
NFL totals: 2 years	3/3	34	26	8	0	1.0	0	0	-

* Team leader



GAMES PLAYED/STARTED: 1998 (CFL), 1999 (2/0), 2000 (3/0), 2001 (16/4), 2002 (16/4), 2003 (16/1), 2004 (2/2), 2005 (15/14, 1/1), 2006 (16/16), 2007 (15/12, 2/2)

NFL TOTALS: 101 games, 53 starts JAGUARS TOTALS: 99 games, 53 starts POSTSEASON TOTALS: 3 games, 3 starts

TRANSACTIONS: Signed as an undrafted rookie free agent by Seattle on 4/28/98 ... Waived by Seattle on 8/26/98 ... Signed by Detroit on 2/23/99 ... Waived by Detroit on 8/23/00 ... Signed as a free agent 8/30/00.

PRO: Team captain and leader of defensive line with a team-high 18 sacks from 2005-07 ... Named one of three team captains in 2007 (Fred Taylor, David Garrard) and joins Taylor (1998) and Rob Meier (2000) as the longest tenured Jaguars ... Tied his career-high with team-high 7.5 sacks in 2007 and led team with 41 QB pressures ... Career totals include 300 tackles (208 solo), 25 sacks, five forced fumbles, three fumble recoveries and one interception ... Has played in 101 games with 53 starts ... Ranked fourth in team history with 25 sacks which also leads all active Jaguars ... Named to USA Today's All-Joe Team for three consecutive seasons (2005-07), which goes to players and coaches who overachieve or are often overlooked ... Ranked second on the team in 2005 with then career-high 7.5 sacks ... Played in all 48 games from 2001-03 including nine starts, before missing 14 games in 2004 after being placed on injured reserve with a fractured right leg ... Made first career interception in 2003, joining Tony Brackens as the only two Jaguars defensive linemen with a regular season interception ... Spent parts of 1998-2000 seasons playing in Seattle, Saskatchewan, Detroit and Jacksonville ... On Lions' 53-man roster and practice

squad for parts of the 1999 season ... Played portions of 1998 season with the Saskatchewan Rough Riders of the Canadian Football League after being released by Seattle in training camp ...

2007: Played in 15 games with 12 starts ... Led team with 7.5 sacks, 41 QB pressures and a career-high three forced fumbles and ranked second with four tackles for loss despite missing majority of the preseason with a back injury ... Led defensive line with 50 tackles (36 solo) ... Added one fumble recovery ... Had a sack in three of the last five games ... Led unit that ranked 12th in the NFL (313.8 avg.) and 10th in scoring defense at 19.0 points per game ... 9/16 vs. ATL: Had three solo tackles with one sack and two QB pressures ... 10/7 at KC: Registered five tackles (three solo), three QB pressures and one sack and helped defense hold Chiefs to 10 rushing yards, the fewest by an opponent in team history ... 10/14 vs. HOU: Posted seven tackles (six solo), one for a loss, one sack, one forced fumble and four QB pressures and earned AFC Defensive Player of the Week honors. Sacked Matt Schaub in the fourth guarter and forced a fumble that was returned by Daryl Smith for a touchdown ... 10/22 vs.

SPICER

tive game as he sacked Peyton Manning twice and forced a fumble. Added eight tackles (five solo) and three QB pressures. The two sacks were the second-most of his career ... 11/4 at NO: Recovered a fumble ... 11/18 vs. SD: Totaled four solo tackles, one pass defensed and six QB pressures ... 11/25 vs. BUF: Notched his sixth sack of the season along with four solo tackles ... 12/2 at IND: Missed only three plays in start and split a sack with Daryl Smith and added four QB pressures ... 12/16 at PIT: Collected two solo tackles, one sack, one forced fumble and four QB pressures. Sacked Ben Roethlisberger for a five-yard loss after forcing him to fumble the ball ... 12/23 vs. OAK: Suffered ankle injury on the last play of the second quarter and did not return ... 12/30 at HOU: Was inactive in regular season finale with ankle injury ... 1/5 at PIT: Started at DE in AFC Wild Card Game and had two solo tackles, one sack and teamhigh three QB pressures. Sacked Ben Roethlisberger on third down in the second quarter to force a Steelers punt, his first career postseason sack ... 1/12 at NE: Recorded three tackles (two solo) in start at in AFC Divisional Playoff Game ...

IND: Recorded a sack in his third consecu-

2006: Started all 16 games for the first time in his career, 10 at RDE and six at LDE ... Finished with career-high 59 tackles along with three sacks ... Named to USA Today All-Joe Team for the second consecutive season ... 9/10 vs. DAL: Registered five solo tackles, two for a loss, one sack and three QB pressures in season-opener ... 10/1 at WAS: Had seven tackles and team-high five QB pressures ... 11/12 vs. HOU: Tallied four solo tackles, one sack, two passes defensed and two QB pressures ... 11/26 at BUF: Led all defensive linemen with six tackles (four solo) ... 12/24 vs. NE: Recorded a sack of Tom Bradv ...

2005: Played in 15 games with 14 starts ... Ranked second on the team behind DE Reggie Hayward (8.5) with a career-high 7.5 sacks, more than double his career sack total heading into the season ... Added 56 tackles, one forced fumble and one fumble recovery ... Named to USA Today All-Joe Team ... 9/11 vs. SEA: Had fumble recovery late in the fourth quarter in season-opener that helped seal the victory ... 9/25 vs. NYJ: Recorded careerhigh three sacks along with eight tackles and one forced fumble. Became first Jaguar since John Henderson (vs. Phil., Oct. 6, 2002) to post three-plus sacks in a game ... 1/2 vs. TEN: Was inactive (hand)

in regular season finale ... 1/7 at NE: Started at RE in AFC Wild Card Game and finished with two tackles and one QB pressure ...

2004: Played in first two games before being placed on injured reserve on Sept. 23 ... Ended streak of 50 consecutive games played for Jacksonville ... Finished with seven tackles and three QB presures ... **9/19 vs. DEN:** Started and played 43 snaps before fracturing right leg in third quarter ...

2003: Played in all 16 games for the third consecutive year, a streak of 48 consecutive games for the Jaguars ... Finished with 37 tackles (24 solo), 21 QB pressures, five tackles for loss, five passes defensed and one fumble recovery ... 12/7 vs. HOU: Recorded first career interception and marked only the second time in franchise history that a defensive lineman intercepted a pass, joining Tony Brackens ... 12/28 at ATL: Made lone start in season finale for injured Tony Brackens and had six tackles and three QB pressures ...

2002: Appeared in all 16 games with four starts ... Registered 45 tackles (28 solo), four sacks, one forced fumble, two passes defensed and eight QB pressures ... Saw extensive action in DE rotation when not starting ... Posted season-high five tackles in three games ... 9/8 vs. IND: Had sack of Peyton Manning ... 11/3 at NYG: Returned first NFL kickoff for 12 yards in Sunday night game ... Recorded a sack in successive weeks on 12/8 vs. CLE and 12/15 vs. CIN ...

2001: Played in all 16 games for the first time in his career with four starts ... Totaled 41 tackles, two sacks, two passes defensed, three tackles for loss, five QB pressures and one fumble recovery ... Started season's first four games when Tony Brackens was injured ... **9/9 vs. PIT:** Made first NFL start in season-opener and recorded six tackles, one sack (of Kordell Stewart) and one pass defensed ...

2000: Played in three games (inactive for eight others) and made four tackles, one sack and one forced fumble ... Spent the preseason with Detroit, but was waived on Aug. 22 ... Signed to Jaguars' practice squad on Aug. 30, staying there for five weeks ... Activated to 53-man roster on Oct. 4 ... 10/8 vs. BAL: Played on special teams in his first game as a Jaguar ...

1999: Signed by Detroit on Feb. 23 and spent parts of the season on team's practice squad and active roster ... Went to

Lions' training camp, which was held at his alma mater ... Waived on Sept. 5 in final cuts and signed to team's practice squad on Sept. 7 ... Activated to 53-man roster on Oct. 8 and played in first NFL game two days later vs. San Diego ... Waived on Nov. 6 and re-signed three days later back to team's practice squad, where he spent the remainder of the season ...

1998: Signed as an undrafted rookie by Seattle Seahawks on April 28 and was waived following training camp on Aug. 25 ... Joined the Saskatchewan Rough Riders and made 12 tackles and four sacks in seven games.

COLLEGE: Played his final two years (1996-97) at Saginaw Valley State ... Set a school record with 21.5 sacks as a senior and named Conference Player of the Year ... Transferred from College of DuPage (Glen Ellyn, III.), where he was a JUCO All-

America linebacker in 1995 ... Graduated with a degree in history education.

PERSONAL: Married (Shariffa) with four children Attended Northwest (Indianapolis) High ... Heavily involved in local non-profit agency Community Rehabilitation Center, which provides those affected by mental health and other medical conditions the opportunity to remain productive in their communities ... Represents the Jaguars at numerous local fundraisers ... Hosts local radio show ... Hosted weekly "Jaguars Spotlight" on local cable affiliate ... Participates in a variety of community outreach activities including visits to local elementary, middle and high schools ... Supports team activities and program including the Jacksonville Jaquars Foundation Playbooks reading initiative and Straight Talk program ... Has partnered with Justice Coalition ... Full name: Paul Spicer.

PAUL S	PICERS	S RIEC	ULAR S	EASON	STAT	ISTICS			
TACKLES	GP/GS	TKL	SOLO	ASST	ST	SACKS	FF	FR	
1999 Detroit	2/ 0	0	0	0	2	0.0	0	0	
2000 Jacksonville	3/ 0	4	2	2	0	1.0	1	0	
2001 Jacksonville	16/4	41	22	19	0	2.0	0	1	
2002 Jacksonville	16/ 4	45	28	17	0	4.0	1	0	
2003 Jacksonville	16/ 1	37	24	13	0	0.0	0	1	
2004 Jacksonville	2/ 2	7	5	2	0	0.0	0	0	
2005 Jacksonville	15/14	56	43	13	0	7.5	1	1	
2006 Jacksonville	16/16	59	47	12	0	3.0	0	0	
2007 Jacksonville	15/12	50	36	14	0	7.5*	3	1	
NFL totals: 9 years	101/53	299	207	92	2	25.0	6	4	_
Jaguars totals: 8 yrs	99/53	299	207	92	0	25.0	6	4	_

ADDITIONAL STATISTICS: 1 interception for 2 yards on 12/7/03 vs. Houston; 1 kickoff return for 12 yards in 2002 * **Team leader**

PAU	IL SPICE	r'S P	OSTSE/	SON ST	AB	TICS			
TACKLES	GP/GS	TKL	SOLO	ASST	ST	SACKS	FF	FR	
2005 Jacksonville	1/ 1	2	1	1	0	0.0	0	0	
2007 Jacksonville	2/ 2	5	4	1	0	1.0	0	0	
NFL totals: 2 years	3/ 3	7	5	2	0	1.0	0	0	_

	REGUL	AR-SEA	SON ATTE	ENDANC	E HISTC	PRY
	HOME TOTAL	HOME AVG	ROAD TOTAL	ROAD AVG	TOTAL	AVERAGE
1995	554,814	69,352	467,619	58,452	1,022,433	63,902
1996	533,533	66,692	382,383	47,798	915,916	57,245
1997	557,547	69,693	420,543	52,568	978,090	61,130
1998	561,472	70,184	490,956	61,370	1,052,428	65,777
1999	540,805	67,601	524,545	65,568	1,065,350	66,584
2000	482,510	60,314	509,447	53,681	991,957	61,997
2001	483,542	60,443	504,237	63,030	987,779	61,736
2002	450,216	56,277	525,010	65,626	975,226	60,952
2003	449,700	56,213	552,556	69,070	1,002,256	62,641
2004*	555,464	69,433	496,092	62,012	1,051,556	65,722
2005*	525,519	65,690	512,337	64,042	1,037,856	64,866
2006*	534,866	66,858	569,186	71,148	1,104,052	69,003
2007*	522,261	65,283	544,420	68,053	1,066,681	66,668
			* Tickets Distri	buted		



GAMES PLAYED/STARTED: 2005 (16/0, 1/0), 2006 (16/1), 2007 (16/0, 2/0)

NFL TOTALS: 48 games, 1 start

POSTSEASON TOTALS: 3 games, 0 starts

TRANSACTIONS: Originally drafted in the third round (87th overall) of the 2005 draft.

PRO: Standout special teams performer who has not missed a game in three seasons, playing in 48 games with one start ... Has played role as cornerback in nickel defense ... Career totals include 48 tackles (29 solo), two forced fumbles, two interceptions and 44 special teams tackles ... Saw first career action as a kickoff returner in 2007 ... Has ranked among top three on the team in special teams tackles each of his three seasons including a careerhigh 20 in 2007 ... Posted a career-high 27 defensive tackles in 2006 along with his first career interception as he picked off Tennessee QB Vince Young on Nov. 5 and returned the interception 55 yards for a touchdown ... Selected in the third round (87th overall) in 2005 draft ...

2007: Played in all 16 games for the third consecutive season ... Recorded 16 tackles (11 solo) and one interception ... Ranked third on team with career-high 20 special teams tackles ... Added four kickoff returns for 71 yards ... 10/7 at KC: Saw action on special teams and downed two punts in the second half on the eight and five-yard line ... 10/14 vs. HOU: Recorded two special teams tackles ... 10/28 at TB: Tied for team-lead with three special teams tackles. Returned kickoffs for the first time in his career with two returns for 33 yards (16.5 avg.) ... 11/4 at NO: Led team with three special teams tackles ... 11/11 at TEN: Finished with season-high four special teams tackles ... 11/18 vs. SD: Saw extensive action at CB after Rashean Mathis left with a groin injury. Saw action on 40 plays and had two solo tackles and one pass defensed ... 11/25 vs. BUF: Played 10 snaps in the secondary and recorded two solo tackles. Added two special teams tackles ... 12/2 at IND: Returned one kickoff for 20 yards ... 12/9 vs. CAR: Saw action on 29 plays on

defense and had two tackles and one pass defensed. Added one special teams tackle ... 12/16 at PIT: Saw action on special teams and had one tackle along with one kickoff return for 18 yards ... 12/23 vs. OAK: Saw action for 25 plays on defense and finished with three tackles. Collected three special teams tackles and returned a lateral on a punt return 56 yards which led to a Jaguars touchdown ... 12/30 at HOU: Saw extensive action on defense in regular season finale and recorded seasonhigh six tackles and intercepted Sage Rosenfels in the fourth quarter ... 1/5 at PIT: Saw action on special teams in AFC Wild Card Game and recorded one tackle. Recorded two kickoff returns for 29 yards with a long of 15 ... 1/12 at NE: Saw action on special teams and played five snaps on defense in AFC Divisional Playoff Game. Finished with two solo tackles and one pass defensed. Added two kickoff returns on a lateral from Maurice Jones-Drew and one special teams tackle ...

2006: Played in all 16 games for the second consecutive season and made his first career start on Nov. 12 vs. Houston ... Finished with career-high 27 tackles (14 solo), two forced fumbles, one interception and 14 special teams tackles ... 9/10 vs. DAL: Had two special teams tackles in season-opener ... 9/24 at IND: Saw action for 10 plays on defense after Brian Williams left with an injury in the fourth guarter ... 10/29 at PHI: Participated in 24 plays on defense, finishing with three tackles and a team-high two special teams tackles ... 11/5 vs. TEN: Had best game of his career as he recorded seven tackles, one forced fumble and first career interception. Intercepted Vince Young in the third quarter and raced 55 yards for his first career touchdown ... 11/20 vs.

NYG: Played in 43 plays and made four tackles and forced a fumble in the fourth quarter that stalled a drive ... 11/26 at BUF: Registered four tackles, one for a loss and one special teams tackle ...

2005: Played in all 16 games as a rookie, mainly on special teams ... Ranked third on the team with 10 special teams tackles ... Finished with four tackles (three solo) and three passes defensed ... 9/11 vs. SEA: Saw action in nickel defense in season-opener ... 9/18 at IND: Replaced starting RCB Kenny Wright for one play and made first career tackle ... 11/13 vs. BAL: Led team with three special teams tackles and also saw action at CB ... 11/20 at TEN: Had three special teams tackles ... Saw limited action at CB on 11/27 at ARI and 12/4 at CLE ... 1/2 vs. TEN: Saw extensive action, 54 plays, in season-finale and finished with career-high three solo tackles and three passes defensed ... 1/7 at NE: Played on special teams in AFC Wild Card Game.

COLLEGE: Started 48 of 51 games and finished with six career interceptions ... Ranked third in school history with 52 passes defensed ... Led team with 10 passes defensed as a senior and was part of nation's No. 1 scoring defense ... Started 12 of 13 games as a junior and finished in the control of the

ished second in the Big 10 with 19 passes defensed ... Also a member of track squad's 2004 outdoor Big Ten champion 4x100 relay team as a senior ... Majored in family and consumer journalism.

PERSONAL: Married (Teresa) ... Lives in St. Louis, Mo. ... Attended Hazelwood East (St. Louis) High and was an All-America honoree as a senior ... Recorded 39 tackles and four interceptions and rushed for 1,191 yards and scored 24 TDs as a senior in 2000 ... Finished with 4,633 career all-purpose yards (including 2,521 yards rushing) with 49 touchdowns ... Frequent visitor and supporter of Clara White Mission ... 2006 Jaguars nominee for the Walter Payton Man of the Year Award Named the Jaguars/Morgan Stanley Community Leader of the Year ... Participates in a variety of community outreach activities including visits to local hospital ... Participates in charitable efforts of his teammates .. Participated as a celebrity bowler for Big Brothers & Big Sisters of Northeast Florida fundraiser ... Supports team sponsored events including Jaguars Taste of the NFL dinner and Jaguars annual Pep Rally ... Full name: Scott Doyle Starks.

SCO1	TT STARI	(S' R	EGULAR	SEASO	N ST	ATISTICS	;	
TACKLES	GP/GS	TKL	SOLO	ASST	ST	SACKS	FF	FR
2005 Jacksonville	16/ 0	4	3	1	10	0.0	0	0
2006 Jacksonville	16/ 1	27	14	13	14	0.0	2	0
2007 Jacksonville	16/ 0	16	11	5	20	0.0	0	0
NFL totals: 3 years	48/ 1	47	28	19	44	0.0	2	0
INTERCEPTIONS	GP/GS	NO	YDS	AVG	LG	TD		
2006 Jacksonville	16/ 1	1	55	55.0	55t	1		
2007 Jacksonvile	16/ 0	1	7	7.0	7	0		
NFL totals: 3 years	48/ 1	2	62	31.0	55t	1		

ADDITIONAL STATISTICS: Gained 56 punt return yards on a lateral on 12/23/07 vs. OAK; Returned four kickoffs for 71 yards in 2007.

56	UII SIA		PUSIS	EASUN :	<u> </u>	51165			
TACKLES	GP/GS	TKL	SOLO	ASST	ST	SACKS	FF	FR	
2005 Jacksonville	1/ 0	0	0	0	0	0.0	0	0	
2007 Jacksonville	2/ 0	2	2	0	2	0.0	0	0	
NFI totals: 2 years	3/ 0	2	2	0	2	0.0	0	0	

ADDITIONAL STATISTICS: Gained 2 kickoff return yards on a lateral on 1/12/07 at NE.

JAGUARS SPECIAL TEAMS KAMIKAZIES

Here's how the Jaquars' special teams stars rank in career tackles dating back to 1995.

1.	Brant Boyer (1996-2000)	94	1	4.	Kiwaukee Thomas (2000-04)	50
2.	Danny Clark (2000-03)	55		5.	Scott Starks (2005-07)	44
3.	Nick Sorensen (2003-06)	53		6.	Joe Tuipala (2001-02)	42



GAMES PLAYED/STARTED: 1998 (15/12, 2/2), 1999 (10/9, 2/2), 2000 (13/13), 2001 (2/2), 2002 (16/16), 2003 (16/16), 2004 (14/14), 2005 (11/11, 1/1), 2006 (15/15), 2007 (15/15, 2/2)



NFL TOTALS: 127 games, 123 starts
POSTSEASON TOTALS: 7 games, 7 starts

TRANSACTIONS: Originally drafted in the first round (ninth overall) of the 1998 draft.

PRO: Veteran running back and team captain who ranks among the NFL's all-time best ... Longest tenured Jaguar as he is in his 11th season with the club ... Played in Pro Bowl in 2007 for the first time in his career ... Has led the Jaguars in rushing in eight of his 10 seasons ... Has started 123 of 127 games in 10 seasons, the secondmost in team history in both categories ... Enters the season with the second-most rushing yards (10,715) by an active running back and ranks 17th all-time ... Has career rushing totals of 2,285 carries for 10,715 yards (4.7-yard average) and 61 touchdowns ... Has recorded 100-plus yards in 47 games and 20 of his last 26 100-yard games have come after Nov. 1 ... Has 270 career receptions for 2,263 yards and eight touchdowns ... Jaquars' career. single-season and single-game rushing leader and career yards from scrimmage leader ... Owns the top seven single-season club marks for rushing yards and top four longest runs in franchise history ... Tied with Jimmy Smith for most career touchdowns in franchise history with 69 ... Owns franchise record for most all-purpose yards and most yards from scrimmage with 12,978 ... Has played in seven of the club's 11 playoff games ... Selected with the ninth overall pick in 1998 draft, the highest drafted running back and secondhighest drafted skill-position player ever by Jaguars, on a pick acquired from Buffalo ... Now holds 34 Jaguars records ... Ranks fifth in NFL history and leads all active players with 311 rushes of 10-plus vards and ranks fourth in NFL history with 13 rushes of 50-plus yards ... Ranks eighth in NFL history in rushing yards per game (84.4) and 10th in yards from scrimmage per game (102.2) ... Became the 21st player in NFL history to reach 10,000 career

rushing yards as he accomplished the feat on Nov. 11, 2007 at Tennessee ... One of 28 players in NFL history with 2,000-plus carries and 4.7 yards per carry average ranks tied for third-best among the top 25 rushers in NFL history ... Surpassed the 1,000yard mark in 2007 for the seventh time in 10 seasons, tied for the ninth-most in the NFL, and is the only 1,000-yard rusher in Jaguars history ... One of only 11 players to rush for 1,000 yards at the age of 31 or older since 2000 ... Teamed with Maurice Jones-Drew from 2006-07 for the secondmost rushing vards by a duo in the NFL ... Led a Jaguars rushing attack that rushed for the two highest totals in team history the last two seasons with 2,391 yards in 2007 and a franchise-record 2,541 in 2006 ... Owns the top seasonal marks in team history for rushing yards (1,572, 2003), rushing attempts (345, 2003) and most 100-plus rushing games (9, 2000) ... Holds the single-game club record for rushing yards (234, 11/19/00 at Pittsburgh, 30 att.), rushing attempts (37, 9/25/05 at NYJ, 98 yards), rushing average (8.5, 10/31/99 at Cincinnati, 15-128) and longest run from scrimmage (80t, 12/9/07 vs. Carolina) ... Also has two of the five longest pass receptions in Jaguars' history (78t and 72 yards) ... Developed into one of the NFL's top backs in his rookie season of 1998, and by 2000 was already breaking records held by O.J. Simpson and approaching others held by Barry Sanders ... Missed 14 games in 2001 with groin injury ... Rushed for three consecutive 1,000-yard seasons from 2002-04 ... Rushed for a team-record 1,572 yards in 2003, ranking fourth in the AFC and sixth in the NFL ... Because of injuries, had missed 24 full games and parts of nine others in first four NFL seasons until starting 46 consecutive games

in 2002, 2003 and 2004. Missed final two games of 2004 with a knee injury ... Bigplay performer who set 29 team records in 1998, set an NFL postseason record in '99 (longest run) and shattered most Jaguars rushing records by 2000 ... Has rushed for 100-plus yards in 24 games in five seasons under Jack Del Rio and the Jaguars are 17-7 in those games ... Jaguars have a 8-4 record when Taylor touches the ball 30plus times and 3-0 mark with 35 touches ... Has recorded runs of 10 vards or more in 114 of 127 games and runs of 15 yards or more in 81 of 127 games ... Has 311 rushes of 10-plus yards, 70 of 20-plus yards and 13 of 50-plus yards ... Has at least one 50plus yard run in eight of 10 seasons ... Has scored two or more total TDs in 11 games and two or more rushing touchdowns in eight games (Jaguars are 8-0 in those games) ... 11 of his 61 career rushing touchdowns are from 40-plus yards ... Has 612 rushing yards and four touchdowns in seven postseason games ... Second Jaguar to have back-to-back 100-yard rushing games in the postseason, joining Natrone Means (1996) ... Has scored touchdowns against 26 of 32 NFL teams and has 100-yard rushing games against 24 different teams ... Has more 100-yard rushing games on the road (24 in 63 games) than at home (23 in 64 games) ... Has recorded 150-plus yards from scrimmage in 23 games and 200-plus yards from scrimmage in five games ...Rushed for 100 yards in nine consecutive games in 2000, tied with Walter Payton for the thirdlongest streak in NFL history behind Barry Sanders (14) and Marcus Allen (11) ... Was only player in NFL in 2007 to record five consecutive 100-yard rushing games ... Scored 37 touchdowns from 1998-2000. tied for the third-most in the league at that time (Marshall Faulk, 48, Randy Moss, 44 and Emmitt Smith also 37) ... Rushed for a then-team record 1,399 yards in 2000, despite missing three full games ... Owns the record for most rushing vards by an opponent at Three Rivers Stadium and Heinz Field. Had the then 12th-best rushing performance in NFL history on Nov. 12, 2000 at Pittsburgh, when he gained 234 yards, a Three Rivers Stadium record. Finished with 147 rushing yards at Pittsburgh on Dec. 16, 2007, the most by an opposing back in Heinz Field history ... In 1999, played with a strained hamstring most of the season (missed six games entirely) but exploded in the playoffs with two 100-yard games, including an NFL postseason-record 90-yard TD run ... In 1998, scored a team-record 17 touchdowns (second in the NFL), tied for third-most by

a rookie in NFL history. The record is 22 held by Gale Sayers (1965), followed by Eric Dickerson with 20 (1983). Randy Moss also had 17 in '98 ... Scored 14 rushing touchdowns in 1998, tied for the third-most by a rookie in NFL history. The record is 18 by Eric Dickerson (1983), followed by Ickey Woods with 15 (1988). Gale Sayers (1965), Barry Sanders (1989) and Curtis Martin (1995) also had 14 ... Led all NFL rookies with 1,223 rushing yards and 1,644 total vards, and had six 100-vard rushing games, the most by an NFL rookie since 1995 (Curtis Martin, 9) ... Drafted with pick in 1998 on a choice obtained from Buffalo in the Rob Johnson trade ... Second running back chosen behind Curtis Enis ...

2007: Started 15 games as team captain and led team in rushing with 223 carries for 1,202 vards and five touchdowns ... Added nine receptions for 58 yards ... Finished with five 100-yard games and was only player in the NFL to record five straight 100-plus yard rushing games ... Earned first Pro Bowl trip of his career as first alternate and was named to secondteam Associated Press All-Pro Team ... Named to NFL All-Interview Team by NFL.com writer Vic Carucci ... Became the 21st player in NFL history to reach 10,000 career rushing vards and set the franchise's career record for vards from scrimmage and all-purpose yards ... Ranked fifth in the AFC in rushing yards and led the AFC with a career-best 5.4 average per rush ... Had more than 15 rushes in only eight of 15 games ... Tied for first in NFL with career-high four rushes of 50-plus yards and finished with two of the four longest rushes in the NFL ... Set team record with 80-yard touchdown run on Dec. 9 against Carolina ... Ranked second in the NFL with 36 rushes of 10-plus vards and tied for fourth with eight rushes of 20plus yards ... Teamed with Maurice Jones-Drew (167-768, 9TDs) to rank second in the NFL as a duo for the second consecutive year with 1,970 rushing yards 9/16 vs. ATL: Led team with 16 carries for 56 vards with a long of 29 yards ... 9/23 at DEN: Recorded 84 rushing yards on 17 carries ... 10/14 vs. HOU: Rushed for 90 yards on six carries (15.0 avg.) and had a 76-yard rush on the second offensive play of the game. The 76-vard run was third-longest of his career ... 10/28 at TB: attempts for 68 yards ... 11/4 at NO: Led team with 54 rushing yards on 13 carries with a long of 15 ... 11/11 at TEN: Became 21st player in NFL history to surpass 10.000 career rushing vards as he finished with 45 yards on 16 carries. Set mark on a TAYLOR



32

career vards from scrimmage in team history ... 11/25 vs. BUF: Registered first 100yard rushing game of the season as he totaled 104 yards on 14 carries with one touchdown. Scored on a 50-yard run in the first quarter and became only the third Jaguar to reach 400 career points (Mike Hollis, Jimmy Smith). Added two receptions for 14 yards ... 12/2 at IND: Led team with 14 rushes for 104 yards (7.4 avg.) with a long of 29. Surpassed Ottis Anderson (10,273) for 20th place in NFL history for rushing yards ... 12/9 vs. CAR: Posted third consecutive 100-vard rushing game as he finished with 132 yards on 18 carries despite losing 21 yards on a fumble in the second quarter. Set franchise record with an 80-yard run, the secondlongest run from scrimmage in the NFL in 2007. Added two receptions for 24 vards season-long of 18 yards. Surpassed Eddie George (10,441) and Tiki Barber (10,449) and moved into 18th place in NFL history for rushing yards ... 12/16 at PIT: Rushed for a season-high 147 yards on 25 carries, the most rushing yards since he had 165 on Oct. 30, 2005 at St. Louis. The 147 yards were the most by an opponent in Heinz Field history and most by a Jaguar in 2007. Recorded his second consecutive 1,000-yard season. on a 12-vard run during the final drive for game-winning score and finished with season-high six rushes of 10-plus yards ... 12/23 vs. OAK: Became only player in NFL in 2007 to record 100-plus rushing yards in five consecutive games as he finished with 111 rushing yards on only seven carries (15.9 avg.). Five straight games with 100-plus rushing yards ranked as secondlongest streak in team history. Ignited the Jaguars with a 62-yard touchdown run on their first offensive play which tied Jimmy Smith's team record with 69 career touchdowns. Surpassed Smith (12,875) for the team record for all-purpose yards. Moved into 17th place in NFL history for rushing yards, surpassing Ricky Watters (10,643) ... 12/30 at HOU: Was healthy deactivation in regular season finale ... 1/5 at PIT: Finished with 16 rushes for 48 yards and one touchdown and added one reception for two yards in AFC Wild Card Game. Scored on a one-yard run in the first quarter and tied team's postseason record with three career rushing touchdowns ... 1/12 at NE: Led team with 13 rushes for 47 yards in AFC Divisional Playoff Game. Surpassed Jimmy Smith (647) for the

15-yard run and scored his first touch-

down of the season ... 11/18 vs. SD:

Recorded 20 carries for 85 yards and sur-

passed Jimmy Smith (12,285) for most

team record with 682 career postseason yards from scrimmage ...

2006: Started 15 games and finished with team-high 231 carries for 1,146 yards and five touchdowns ... Posted career-high 5.0-yards per carry average and had four games with 100-plus vards ... Added 23 receptions for 242 yards and one touchdown ... Teamed with Maurice Jones-Drew (166-941-13 TDs) for the most rushing yards by a duo in team history with 2,087 ... Jaguars came within 59 yards of becoming only the fifth team in NFL history to have two 1,000-yard rushers in a season ... Was first alternate for the Pro Bowl ... Was inactive on Dec. 24 vs. New England with a hamstring injury ... 9/10 vs. DAL: Led team with 21 carries for 74 vards and one touchdown along with six receptions for 41 yards in season-opener ... 10/8 vs. NYJ: Notched first 100-yard rushing game of the season as he finished with 111 yards on 21 carries and scored on a 13-yard run. Hauled in a 32-yard reception vs. Jets ... 10/29 at PHI: Led club with 103 yards on 15 carries and surpassed 11,000 career yards from scrimmage, joining Jimmy Smith (12,285) as the only Jaguars with 11,000 career yards from scrimmage ... 11/5 vs.TEN: Reached 9,000 career rushing vards as he rushed 13 times for 79 vards ... 11/12 at HOU: Led team with five receptions for 71 yards including a season-long 36-yard reception ... **11/20 vs. NYG:** Totaled 79 yards and one touchdown on 24 carries on Monday night ... 11/26 at BUF: Finished with 101 vards on 22 carries ... 12/10 vs. IND: Totaled 131 rushing yards and one touchdown on nine carries, including a 76-yard run on the Jaguars first offensive play which was the second-longest run in team history. Missed the entire second half with a sore hamstring. Jaguars finished with teamrecord 375 rushing yards and Maurice Jones-Drew finished with 166 yards on 15 carries as he joined Taylor as the first running back duo in team history to each record 100-plus rushing yards in the same game and became only the second pair of teammates over the last 30 seasons with 130 or more rushing yards in the same game (St. Louis' Marshall Faulk, 183 and Trung Candidate, 145 vs. Carolina in 2001) ... 12/17 at TEN: Re-aggravated hamstring with a 35-yard run ... 12/31 at KC: In season-finale, totaled seven rushes for 26 yards and scored on a 26-yard reception

2005: Started and played in 11 games and was inactive for five games with injuries ... Led team with 787 yards on 194 carries

TAYLOR Veterans

at SD: Caught 200th career reception with season-high seven catches for 44 yards ... 10/17 vs. KC: Had season-long reception of 64 vards for a touchdown ... 10/24 at IND: Recorded first 100-yard game of the season in his 75th career start with 20 rushes for 107 yards ... Rushed for three consecutive 100-yard games on 11/14 vs. DET (23 rushes for 144 yards), 11/21 vs. TEN (21 rushes for 103 vards) and 11/28 at MIN with 147 yards on 22 carries ... 12/12 vs. CHI: Surpassed 1,000 yards on the season with 21 rushes for 79 yards ... 12/19 at GB: Had best game of the season with season-high 165 yards (fifth-most in career and team history) on 22 carries. Left in the second half with a knee injury ... 12/26 vs. HOU: Ended streak of 46 consecutive games started as inactive ...

remaining for first win ever at the

Coliseum and rushed for 81 yards ... 10/10

2003: Started and played in all 16 games for the second consecutive season ... Rushed for 1,572 yards on 345 carries, both team-records ... Ranked fourth in the AFC and sixth in the NFL in yards rushing and fourth in the AFC and sixth in the NFL in total yards from scrimmage with 1,942 yards (1,572 rushing, 370 yards receiving) ... Had second-most receptions in career with 48 for 370 vards and one touchdown ... Went over 6,000 yards rushing ... Rushed for over 100 yards in seven games and in six of the final eight games of the season ... 9/7 at CAR: Began season with team-high 122 yards from scrimmage (71 rushing and 51 vards receiving) ... 9/21 at IND: Recorded 24th career 100-yard rushing game with 126 yards on 17 carries. The 7.4 yard average was the fourth-highest in team history. Surpassed 5,000 yards rushing in the third quarter ... 9/28 vs. HOU: In 60th career game scored first rushing touchdown of season ... 10/5 vs. SD: Rushed for 87 yards and one score and had 77 yards receiving including a 60-yard touchdown reception from Leftwich, marking his first two-touchdown game since Dec. 10, 2000 vs. Arizona ... 11/9 vs. IND: Finished with 152 rushing yards and scored two rushing touchdowns ... 11/23 at NYJ: Tied for secondmost carries in team history with 32 and finished with 119 yards ... 11/30 vs. TB: Surpassed 1,000 vards rushing for the fourth time in his career. Recorded his fourth 100-yard game with 118 yards on 29 carries. His 61 carries over those two weeks marked the most in any two week span in team history ... 12/7 vs. HOU: Rushed for the fourth-highest total in team history with 163 rushing yards and one touchdown. Had a 62 yard run that

and tied for third with three rushing touchdowns ... Rushed for 100-plus yards in three games ... Added 13 receptions for 83 yards ... Surpassed 8,000 career rushing yards, , becoming only the seventh active player to do so ... 9/11 vs. SEA: Returned to starting lineup in seasonopener after missing final two games of 2004. Finished with 20 carries for 76 yards and two receptions for 14 yards ... 9/25 at NYJ: Set team record with 37 carries for 98 yards and one touchdown, breaking his previous high of 34 rushes on Dec. 21, 2003 vs. New Orleans. Was also most rushes by a NFL player in 2005 ... 10/9 vs. CIN: Registered first 100-yard rushing game of the season with 24 carries for 132 Marked fourth career 100-vard vards. rushing game against Cincinnati in seven career games ... 12/16 at PIT: Was inactive with ankle injury ... 10/30 at STL: Recorded his second consecutive 100yard rushing game with season-high 165 vards on 22 carries with one touchdown. the fifth-highest rushing total in team history. Broke free for a 71-yardTD run in the first quarter, tied for the second-longest rush in team history, and one of his five runs of 10-plus yards in the game ... 11/6 vs. HOU: Finished with 12 carries for 48 yards and missed second half with right ankle injury ... Inactive with ankle injury on 11/13 vs. BAL, 11/27 at ARI and 12/4 at CLE ... 12/24 at HOU: Collected third 100yard rushing game of the season with 101 vards on 22 carries with one touchdown. Had one reception for 11 yards ... 1/2 vs. TEN: Was inactive (coaches decision) for season-finale ... 1/7 at NE: Started in AFC Wild Card Game and rushed eight times for 24 yards. Added three receptions for 13 vards ...

2004: Started and played in 14 games ... Ended a streak of 46 consecutive starts after injuring his left knee in Week 15. 46 game streak was the third-longest active streak in the NFL for running backs ... Rushed for team-high 1,224 yards on 260 carries ... Ranked seventh in the AFC and 10th in the NFL in rushing yards and sixth in the AFC and ninth in the NFL in total yards from scrimmage with 1,569 yards (1,224 rushing, 345 yards receiving) ... Caught 36 passes for 345 yards and one touchdown ... Went over 7.500 vards rushing and finished season 552 yards shy of 10,000 all-purpose yards for career ... Rushed for over 100 yards in five games and team was 3-2 in those games ... For the fifth time in seven seasons went over 1,000 yards (1998, 2000, 2002, 2003 and 2004) ... 9/26 at TEN: Scored game-winning touchdown with nine seconds TAYLOR

was the team's fifth longest ... 12/14 at NE: Surpassed 6,000 yards rushing and became the 64th NFL player to do so ... 12/21 vs. NO: Had career game in home finale, rushing a then career-best 34 times for 194 yards, good for second-highest rushing total in team history. The 225 combined yards marked the fourth highest total in team history ... 12/28 at ATL: Rushed for 30th career 100-yard game in 68 starts and seventh of the season. Totaled 121 yards on 22 carries in season-finale ...

2002: Started and played in all 16 games for first time in career ... Finished season with team-leading 1,314 yards rushing, the third-highest total in team history ... Also totaled 1,722 total yards from scrimmage, setting a then team single-season record ... Rushed 287 times for 4.6-yard average and eight touchdowns ... Set career high with 49 receptions (second on team) for 408 yards (8.3 average, 72 long) ... Ranked seventh in AFC in rushing and ninth in AFC in yards from scrimmage ... One of six players on offense to start every game ... Led team in rushing in 14 games and in receiving in three games ... His 4.6-yard average per carry ranked fifth among AFC backs ... 9/8 vs. IND: Led team in season-opener with 24 carries for 83 yards and one touchdown and caught four passes for 35 yards. Marked first TD scored since 12/23/00 ... 9/15 at KC: Led team with 114 yards rushing on 20 carries, including 63-yard scoring run in fourth quarter to give team 23-9 lead. Score gave him 39 careerTDs, passing James Stewart for second behind Jimmy Smith on team's all-time list ... 9/26 vs. NYJ: Rushed 21 times for 142 yards and caught team-high three passes for 95 yards. Totaled 237 vards from scrimmage for third most in team history, 142 yards rushing were fourth most in team history, 95 yards receiving were the most ever for a Jaguars running back, and 72-yard pass reception on team's first offensive play ranks as second-longest non-scoring play in franchise history ... 10/20 at BAL: Rushed 25 times for season-high 151 yards and a TD, while also catching a team-high eight passes for 46 yards. Accounted for 197 yards from scrimmage, the fifth-highest total of his career. Became only second player in Ravens' last 61 games to rush for 100 yards when he got his third 100-yard game of season. Also surpassed 4,000 career rushing yards in the game ... 11/3 at NYG: Suffered back contusion in second quarter of Sunday night game. Returned but missed most of second half ... 11/10 vs.

WAS: Led team with 82 yards rushing on 21 carries, including 12-yard TD run. Also led team with seven receptions for 27 yards ... 11/24 at DAL: Rushed 20 times for team-high 100 yards and caught three passes for 29 yards ... 12/1 vs. PIT: Rushed for 80 yards on 13 carries, including 18yard TD run. Surpassed 1,000 rushing yards for the season for third time ... 12/8 vs. CLE: Rushed for 145 yards, marking his fifth 100-yard game of the season. Scored on a 44-vard TD run for the 44th TD of his career ... 12/29 at IND: Started 16th game for first time in career in season finale. Rushed for team-high 73 yards on 15 carries, including a nine-yard TD run for team's only touchdown. ...

2001: Missed the final 14 games of the season with a groin injury ... Played in two games, rushing 30 times for 116 yards (3.9 average) and catching two passes for 13 yards ... 9/9 vs. PIT: Started in season opener and rushed 24 times for 96 yards and caught one pass for two yards. Had his streak of eight straight games with a touchdown snapped ... 9/23 vs. TEN: Suffered groin injury (partial detachment of adductor tendon from bone) while making a cut in the second quarter and did not return ... Inactive for season's final 14 games ...

2000: Finished season with 1,399 vards rushing (fifth in AFC and sixth in NFL) despite missing three-and-a-half games ... His 4.8-yard average per carry ranked third among AFC backs, and his 14 touchdowns tied for fifth in AFC ... Carried then team-record 292 times ... Scored 14 touchdowns (12 rushing, two receiving), the second-highest total in Jaguars history ... Also had 36 receptions for 240 yards (19 long) ... Missed season's first three games with a strained MCL suffered in second preseason game vs. N.Y. Giants. and was not 100 percent for next few games ... 9/25 at IND: Saw his first action of the season in Monday night game, leading the team with 57 yards on 14 carries ... 10/8 vs. BAL: Carried 17 times for game-high 54 yards and scored his first touchdown of season. Also caught season-high seven passes for 45 yards, his most receptions in a game since 9/20/98 ... 10/16 at TEN: Had his first 100-yard game of season and started what would become a nine-game streak, rushing 20 times for 112 yards. Had 71-yard run that was his second longest in regular season ... 10/22 vs. WAS: Ran 22 times for 124 yards and caught four passes for 33 yards ... 10/29 at DAL: Rushed 31 times for 107 vards and caught two passes for nine

yards. Marked team-record third straight 100-yard game, breaking a record he had

set three times previously and shared with James Stewart ... 11/12 vs. SEA: Had fourth consecutive 100-yard game when he rushed 21 times for 103 yards. Also scored on a 10-yard run for his second TD of the season, and caught five passes for 34 yards ... 11/19 at PIT: Had career-high and franchise single-game record 234 yards rushing on 30 carries, then the 12th most in a game in NFL history and most ever in Three Rivers Stadium. Scored career-high four touchdowns (three rushing, one receiving) for the second-most TDs ever by a Jaguar (5, James Stewart), and his 7.8-yard average ranked second on team's single-game list. Rushing yards were most ever allowed by Steelers, breaking O.J. Simpson's Three Rivers Stadium record of 227 yards, and his four TDs tied Jim Brown's high vs. the Steelers. His 234 yards fell only 44 yards short of Corev Dillon's NFL single-game rushing record. Received an offense game ball along with TE Kyle Brady and the offensive line, and was named AFC Offensive Player of the Week and Miller Lite NFL Player of the Week ... 11/26 vs. TEN: Had 24 carries for 104 yards and caught team-high four passes for 22 yards, including a 10-yard TD pass from Mark Brunell in the first quarter for a 10-7 lead. Marked his 15th 100-yard game in his first 30 NFL starts ... 12/3 vs. CLE: Sat out the fourth quarter but still gained 181 yards on 30 carries, scoring three TDs to earn another offense game ball. Marked his seventh consecutive 100-yard game, breaking his own team record. His 181 yards marked the third-best rushing game in team history, surpassing the 1,000-yard mark for the second time in three years. Surpassed James Stewart as team's career rushing leader with 3,055 yards (Stewart had 2,955 from 1995-99). Also was his third game with three rushing TDs ... 12/10 vs. ARZ: Rushed 23 times for 137 yards, scoring two TDs. Received third offense game ball in four weeks. Marked eighth consecutive 100-yard game. Broke team's single-season record of 1,223 rushing yards he set in 1998. Scored a rushing TD in fifth straight game, breaking the team record of four set five times previously (three times by Taylor, once each by James Stewart and Natrone Means) ... 12/17 at CIN: Had ninth consecutive 100-

yard game, rushing 32 times for 110 yards

and one TD. Extended his team record for

100-yard games and tied for the third-

longest streak in NFL history with Walter

Payton behind Barry Sanders (14) and

Marcus Allen (11). Had 1,010 yards in those nine games, an average of 112.2 per game. Extended his team record for 100yard games in a season with nine. His 32 carries tied his single-game mark set 12/6/98 vs. Detroit, and with 279 attempts through the game broke his season mark of 264 set in 1998. Marked his sixth straight game with a touchdown, extending another team record ... 12/23 at NYG: Had 100-yard game streak stopped in season finale. Started but was injured two plays into the second half (hip pointer) and did not return. Rushed 13 times for 52 yards, with a 44-yardTD run, scoring in his seventh straight game, extending his team record ...

1999: Started nine of 10 games played, missing six entirely with a hamstring injury and was limited in several others ... Ranked second on team with 732 yards on 159 carries (4.6-yard average, 52 long) and six touchdowns ... Was healthy in the postseason, turning in two 100-yard games and finishing with 245 yards on 37 carries (6.6 average, 90t long) and one TD, as well as three receptions for 55 yards (18.3 average, 39t long) and one TD ... Had three 100-yard games during the regular season, in addition to two in the playoffs ... 9/19 at CAR: Gained 27 vards on five carries before suffering a strained left hamstring in the first quarter (did not return) ... 9/26 vs. TEN: Inactive ... 10/3 at PIT: Started and ran eight times for 28 yards before aggravating his hamstring strain in the second quarter. Did not play in the second half ... Was inactive next two games on 10/11 at NYJ and 10/17 vs. CLE ... 10/31 at CIN: Returned to the starting lineup and erupted for 128 yards on 15 carries (8.5 average), including 126 yards in the first half to earn the offense game ball. Scampered 35 yards on his first carry of the game and capped that drive with a one-yard TD plunge for his first score of the year. Later had a season-long 52-yard run to set up aTD ... 11/7 at ATL: Turned in his second-straight 100-vard game, rushing for 124 yards on a season-high 27 carries. Also gained 54 yards on two receptions for 178 combined yards ... 11/14 vs. BAL: Started and ran seven times for 12 yards and caught one pass for three yards before aggravating his left hamstring strain late in the first quarter (did not return) ... Inactive for next three games on 11/21 vs. NO, 11/28 at BAL and 12/2 vs. PIT ... Returned to action for the first time in a month in Monday night game vs. Denver as the backup and set up the game-winning field goal after scoring the

Had nine carries for 74 yards, all in the second half after starter James Stewart was injured ... 12/19 at CLE: Sparked win with a game-clinching 41-yard TD run in the fourth quarter. Had 26 carries for 136 vards and one touchdown ... 1/2 vs. CIN: Rushed for 85 yards and scored two touchdowns on 22 carries in season finale ... 1/15 vs. MIA: Rushed for 135 yards and one score on 18 carries (7.5 average) in AFC Divisional Playoff Game. Scored on NFL postseason-record 90-yard run in the first quarter, then scored on a 39-yard reception after taking a short pass from Mark Brunell. Did not play in the second half after Jaguars took a 41-0 lead ... 1/23 vs. TEN: Posted his third 100-yard outing in four postseason games as he finished with 110 yards on 19 carries (5.8 average). Became the second Jaguar to have backto-back 100-yard rushing games in the

go-ahead TD on a 38-yard run with 2:35

remaining. Then, after Denver tied the

game, had three carries for 22 yards on

the game-winning drive to move the ball

to Broncos' five-yard line, setting up the

winning field goal on game's final play.

1998: Had at the time the best season by a running back in Jaguars history, setting 29 team records ... Rushed 264 times for 1,223 yards (4.6-yard average) and 14 touchdowns and caught 44 passes for 421 yards and three touchdowns ... Led all NFL rookies with 1,223 rushing yards and 1,644 total yards despite having fewer than seven carries in a game five times ... Finished rookie campaign as the sixthleading rusher in AFC and 10th in NFL ... Led all rookie rushers despite starting only 12 of 15 games ... Posted then-teamrecord six 100-yard rushing games, the most by an NFL rookie since 1995 (Curtis Martin, nine) ... Was the only NFL player with touchdowns of more than 75 yards both running and receiving ... Scored 17 total touchdowns (tied for second in NFL) and 14 rushing TDs, team single-season records ... Tied for the second-most TDs in the NFL behind Terrell Davis (23) ... Only player in NFL with more than 1,200 yards rushing, 12 rushing TDs, a 4.5-yard average per carry, 40 or more receptions and 1,600 vards total offense ... Finished fourth in AFC with 1,644 total yards from scrimmage ... His 4.6-yard rushing average was fifth in NFL ... Finished third in voting for Rookie of the Year by Associated Press, despite having 327 more total yards, two more 100-yard games and as many touchdowns as Minnesota's Randy Moss ... Selected as second alternate for

postseason, joining Natrone Means (1996)

the Pro Bowl ... In his first three games as the main ballcarrier, had runs of 52, 49 and 77 yards, making him only the 11th player in the NFL since 1950 to have runs of 40 or more yards in three consecutive games. The other 10 players were: Lenny Moore (1956), Jim Brown (1958), Clarence Peaks (1960), Curtis McClinton (1962), Gale Sayers (1965), Franco Harris (1972), O.J. Simpson (1976), Ottis Anderson (1980), Bo Jackson (1990) and Barry Sanders (1997) ... Named NFL Offensive Rookie of the Month in both September and December, becoming the first player to win the award twice, and was the Miller Lite NFL Player of the Week for his November 15 performance vs. Tampa Bay ... Missed approximately 10 quarters of action because of injuries (did not start the first two games while playing sparingly behind James Stewart; missed the fourth quarter Oct. 12 vs. Miami with a shoulder injury; did not play Oct. 18 at Buffalo because of a shoulder injury; missed more than a quarter on Oct. 25 at Denver with a mild concussion: and missed three quarters on Nov. 29 at Cincinnati after reaggravating his shoulder injury) ... Selected as the recipient of the Jasper Award for Florida Pro Football Player of the Year ... Started the season as the backup to James Stewart, who rushed for more than 100 yards in the first two games before being injured early in Game 3 ... 9/6 at CHI: Saw limited action in the season-opener and ran once for two yards ... 9/20 vs. BAL: Replaced the injured James Stewart and responded with a then-team-record 128 yards rushing and 85 receiving for 213 combined yards to earn AFC Offensive Player of the Week honors, in addition to receiving the offense game ball. Ran 23 times for a 5.6yard average, including a 52-yard touchdown run on his first carry for the thenlongest rushing TD in team history. Also led team with nine receptions for 85 yards (41 long) ... 9/27 at TEN: Made first NFL start and turned in his second straight 100-yard outing, finishing with 116 yards and one touchdown on 25 carries (4.6 average) to earn the offense game ball for the second straight week ... 10/12 vs. MIA: Scored two TDs in Monday night game before suffering a sprained left shoulder in the third quarter and leaving the game. On the first play from scrimmage, broke free for a 77-yard TD run that marked the longest run from scrimmage in team history. Added a two-yard TD run in the second guarter to break the team record for TDs by a rookie, eclipsing Stewart's previous mark (three) and rookie rushing TD mark (two) set in 1995 ... Was inactive on

10/18 at BUF ... 11/1 at BAL: Scored two TDs for the second time with a franchisebest 78-yard receiving touchdown and a one-yard run. The 78-yard catch topped the previous record 75-yard non-scoring catch by Jimmy Smith on 11/9/97 vs. Kansas City ... 11/8 vs. CIN: Finished with 118 yards on 27 carries and his sixth rushing score. Became the first player in Jaguars history to have three 100-yard rushing games in a season ... 11/15 vs.TB: Broke free for a 70-vard game-winning TD run with 2:40 left to clinch a 29-24 comeback win. Finished with 128 rushing yards (fourth 100-yard game) to tie his own team record for rushing yardage and scored three times for the first time in his career (also scored on runs of six and three yards). Broke two team records: total touchdowns scored in a season (11, topping Stewart's 10 in 1996) and singleseason rushing attempts by a rookie (142, topping Stewart's 137 in 1995). Tied two team records: rushing touchdowns in a season (nine, matching Natrone Means' in 1997) and consecutive games scoring a touchdown (four, matching Means' in 1997). Marked the seventh straight game in which he played that he scored at least one TD ... 11/22 at PIT: Scored a teamrecord 10th rushing touchdown of the season on a two-yard run, breaking Means' record. Also broke Mean's team mark for consecutive games scoring a rushing TD, with five ... 12/6 vs. DET: Had a breakout game with a then-franchise-record 183 rushing yards on a record 32 carries and scored twice, becoming the first 1,000yard rusher in team history with 1,005 yards. Turned in his fifth 100-yard rushing game to earn another offense game ball. Finished with 206 combined yards, including 23 on three receptions. On his first carry, broke Means' team record for single-season rushing yards (823 in 1997), and later broke Jimmy Smith's record for combined yards from scrimmage in a season (1.324 in 1997). Marked his fourth game with two or more TDs ... 12/28 vs. PIT: Scored two touchdowns in season finale and finished his rookie season with 17 total TDs to tie for third among rookies in NFL history, both for rushing TDs and total TDs. Rushed for 71 yards on 21 carries, with a 12-yard TD run, and caught two passes for 21 yards and a nine-yard TD. His 17TDs tied Randy Moss for second in the NFL behind Terrell Davis (23). Received his seventh offense game ball. ... 1/3 vs. NE: Rushed for 162 vards on 33 carries in AFC Wild Card Game. Scored on 13-yard run in the second quarter for a 12-0 lead and had 46-yard run in the first

guarter, which was the second-longest run in team's postseason history. Also turned in the third 100-yard rushing game by a Jaguar in postseason (Means had two), and his 162 yards were the second most in team postseason history to Means' 175 on 12/28/96 at Buffalo. His rushing total of 162 ranked third in NFL postseason history for a rookie, trailing only 204 by Washington's Timmy Smith (1/31/88 vs. Denver) and 165 by L.A. Chargers' Paul Lowe (1/1/61 vs. Houston). With 33 carries broke Means' team postseason record of 31 on 12/28/96 at Buffalo. Named NFL Offensive Player of the Week for the Wild Card weekend, becoming the first rookie to win the award ... 1/10 at NYJ: Limited to 86 yards on 20 carries in the AFC Divisional Playoff Game ... His 248 rushing yards in two postseason games moved him to fifth in NFL history for rushing yards by a rookie in postseason behind Washington's Timmy Smith (342 in 1987), Dallas' Duane Thomas (313 in 1970), Cincinnati's Ickey Woods (307 in 1988) and Houston's Earl Campbell (264 in 1978).

COLLEGE: Ranked fourth on school's alltime rushing list with 3,075 yards ... Carried 537 times for a 5.7-yard average and 31 touchdowns ... Played in three bowl games in four years ... Team was 14-0 when he rushed for 100 yards ... Thirdteam All-America selection by Associated Press and The Sporting News as a senior in 1997, when he was a consensus All-Southeastern Conference first-team pick and team captain ... Team's leading rusher with 1,292 yards on 214 carries (6.0yard average) and 13 touchdowns ... Ranked second in conference and 12th in nation, averaging 117.5 yards per game ... Yardage total ranked fourth on school's single-season list, and only Emmitt Smith (14 in 1989) and Buford Long (14 in 1952) scored more rushing touchdowns in a season ... Joined Smith (1988) as the only players in school history to begin the season with five straight 100-yard rushing performances ... Caught 24 passes (top among running backs and tied for third on team) for 238 yards (9.9 average) ... Closed out his career with 234 yards on 43 carries vs. Penn State in the Citrus Bowl, setting a school bowl-game record for rushing vardage ... As a junior in 1996. appeared in nine games with two starts ... Rushed for 629 yards and five touchdowns on 104 carries (6.0-yard average) and caught eight passes for 120 yards (15.0 average) ... Ran for two touchdowns in a victory over Florida State in the Sugar Bowl for the national championship ... Played in six games as a sophomore,

32

rushing for 281 yards and five TDs on 48 carries (5.9 average) ... Named team's Most Outstanding Running Back as a true freshman in 1994 ... Played in every game, with two starts ... Carried 171 times for 873 yards (5.1-yard average) and eight touchdowns ... Majored in sociology.

PERSONAL: Married (Andrea) with daughter Nataajah (9) and son Inari (3) ... Lives in Jacksonville and West Palm Beach, Fla. ... Parade, USAToday and Blue Chip Illustrated All-America selection at Glades Central High in his native Belle Glade, Fla. ... Also named Florida "Super Senior," as well as All-State and Class 3A Player of the Year and finished second in the voting for Florida's "Mr. Football" accolades in 1993 ... Rushed 150 times for 1,545 yards (10.3 average), scoring 20 touchdowns as a senior ... Works out in the offseason at Perfect Competition in Davie, Fla. ... Represented the Jaguars in 2007 NFL Take a Player to School program ... Served as team spokesperson for holiday food distribution program, Operation Blessing ... Supports the Jacksonville Jaguars Foundation Playbooks reading initiative where he was featured on the cover in 2007 ... Partnered with the Dairy Farmers Inc. to promote nutrition and healthy eating habits in local elementary schools ... Served Christmas morning

breakfast with a couple of his teammates at the I.M. Sulzbacher Center for the Homeless ... Recruited several of his teammates to go with him to talk about the dangers of drugs to middle school students during Red Ribbon Week ... Participates in charitable efforts of his teammates ... Made a contribution towards the purchase of turkeys for the Thanksgiving holiday ... Serves as the spokesman for the Leukemia Society of America and Lymphona Society of America ... Supports the Jacksonville Housing Partnership, which provides a variety of services to assist low-income families with home ownership ... Serves as spokesman for the Glades Asthma Project, aimed at improving the functioning of children living with asthma in his hometown of Belle Glade, Fla. ... Appeared in posters with an asthma education message designed to promote community awareness and asthma screenings in schools, and to assist parents with home assessments. The twoyear project was funded by the Quantum Foundation of Palm Beach County and the American Lung Association of Southeast Florida ... Visited local schools to encourage healthy living ... Served as celebrity shopper at the Shop with a Jaguars event ... Full name: Frederick Antwon Taylor.

FRA	D TAYLO	R'S REG	ULAR SE	ASON ST	MSIC	<i>S</i>	
RUSHING	GP/GS	NO	YDS	AVG	LG	TD	
1998 Jacksonville	15/12	*264	*1,223	4.6	77t	#14	
1999 Jacksonville	10/9	159	732	4.6	52	6	
2000 Jacksonville	13/13	*292	*1,399	4.8	71	*12	
2001 Jacksonville	2/ 2	30	116	3.9	24	0	
2002 Jacksonville	16/16	*287	*1,314	4.6	63t	8	
2003 Jacksonville	16/16	#345	#1,572	4.6	62	*6	
2004 Jacksonville	14/14	*260	*1,224	4.7	46	2	
2005 Jacksonville	11/11	*194	*787	4.1	71t	3	
2006 Jacksonville	15/15	*231	*1,146	5.0	76	5	
2007 Jacksonville	15/15	*223	*1,202	5.4	#80t	5	
NFL totals: 10 years	127/123	#2,285	#10,715	4.7	#80t	#61	
RECEIVING	GP/GS	NO	YDS	AVG	LG	TD	
1998 Jacksonville	15/12	44	421	9.6	78t	3	
1999 Jacksonville	10/ 9	10	83	8.3	41	0	
2000 Jacksonville	13/13	36	240	6.7	19	2	
2001 Jacksonville	2/ 2	2	13	6.5	11	0	
2002 Jacksonville	16/16	49	408	8.3	72	0	
2003 Jacksonville	16/16	48	370	7.7	60t	1	
2004 Jacksonville	14/14	36	345	9.6	64t	1	
2005 Jacksonville	11/11	13	83	6.4	13	0	
2006 Jacksonville	15/15	23	242	10.5	36	1	
2007 Jacksonville	15/15	9	58	6.4	18	0	
NFL totals: 10 years	127/123	270	2,263	8.4	78t	8	

2-pt conversions: 2 in 2002

FRED TAYLOR'S POSTSEASON STATISTICS

RUSHING	GP/GS	NO	YDS	AVG	LG	TD	
1998 Jacksonville	2/ 2	53	*248	4.7	46	1	
1999 Jacksonville	2/ 2	37	*245	6.6	@90t	2	
2005 Jacksonville	1/ 1	8	24	3.0	7	0	
2007 Jacksonville	2/ 2	29	*95	3.3	15	1	
NFL totals: 10 years	7/ 7	#127	#612	#4.8	@90t	4	

RECEIVING	GP/GS	NO	YDS	AVG	LG	TD	
1998 Jacksonville	2/ 2	0	0	0.0	0	0	
1999 Jacksonville	2/ 2	3	55	18.3	39t	1	
2005 Jacksonville	1/ 1	3	13	4.3	12	0	
2007 Jacksonville	2/ 2	1	2	2.0	2	0	
NFL totals: 10 years	7/ 7	7	70	10.0	39t	1	

^{*} Team leader # Team record @ NFL record

FRED TAYLOR'S REGULAR SEASON SINGLE-GAME CAREER

Rushing yards: 234 (11/19/00 at Pittsburgh) Rushing attempts: 37 (9/25/05 at New York Jets)

Longest run: 80t (12/9/07 vs. Carolina)

TDs rushing: 3 (3 times: 11/15/98 vs. T.B.; 11/19/00 at Pitt.; 12/3/00 vs. Cle.)

Receptions: 9 (9/20/98 vs. Baltimore)

Yards receiving: 95 (9/29/02 vs. New York Jets)

Longest reception: 78t (11/1/98 from Mark Brunell at Baltimore) Touchdowns receiving: 1 (8 times; last time 12/31/06 at Kansas City) Combined yards: 248 (11/19/00 at Baltimore, 234 rushing, 14 receiving)

FRED TAYLOR'S POSTSEASON SINGLE-GAME CAREER HIGHS

Rushing yards: 162 (1/3/99 vs. New England) Rushing attempts: 33 (1/3/99 vs. New England)

Longest run: 90t (1/15/00 vs. Miami)

TDs rushing: 1 (1/3/99 vs. New England, 1/15/00 vs. Miami, 1/5/08 at Pittsburgh)

Receptions: 2 (1/23/00 vs. Tennessee) Yards receiving: 39 (1/15/00 vs. Miami)

Longest reception: 39t (1/15/00 from Mark Brunell vs. Miami)

Touchdowns receiving: 1 (1/15/00 vs. Miami)
Combined yards: 174 (1/15/00 vs. Miami, 135 rushing, 39 receiving) * Toom looder # Toom record

ream leader	# Team record	W NFL record

FRED TAYLOR'S 100-YARD RUSHING GAMES										
DATE	OPPONENT	ATT	YDS	AVG	LG	TD	W/L			
9/20/98	vs. Baltimore	23	128	5.6	52t	1	W			
9/27/98	at Tennessee	25	116	4.6	49	1	W			
11/8/98	vs. Cincinnati	27	118	4.4	17	1	W			
11/15/98	vs. Tampa Bay	20	128	6.4	70t	3	W			
12/6/98	vs. Detroit	32	183	5.7	31	2	W			
12/20/98	at Minnesota	23	105	4.6	23	0	L			
1/3/99	vs. New England (playoffs)	33	162	4.9	46	1	W			
10/31/99	at Cincinnati	15	128	8.5	52	1	W			
11/7/99	at Atlanta	27	124	4.6	23	0	W			
12/19/99	at Cleveland	26	136	5.2	41t	1	W			
1/15/00	vs. Miami (playoffs)	18	135	7.5	90t	1	W			
1/23/00	vs. Tennessee (playoffs)	19	110	5.8	31	0	L			
10/16/00	at Tennessee	20	112	5.6	71	0	L			
10/22/00	vs. Washington	22	124	5.6	21	0	L			
10/29/00	at Dallas	31	107	3.5	14	0	W			
11/12/00	vs. Seattle	21	103	4.9	19	1	L			
11/19/00	at Pittsburgh	30	234	7.8	34	3	W			
11/26/00	vs. Tennessee	24	104	4.3	16	0	W			
12/3/00	vs. Cleveland	30	181	6.0	28	3	W			
12/10/00	vs. Arizona	23	137	6.0	24	2	W			
12/17/00	at Cincinnati	32	110	3.4	15	1	L			
9/15/02	at Kansas City	20	114	5.7	63t	1	W			
9/29/02	vs. New York Jets	21	142	6.8	25	1	W			
10/20/02	at Baltimore	25	151	6.0	30	1	L			
11/24/02	at Dallas	20	100	5.0	13	0	L			













12/8/02 9/21/03 11/9/03 11/23/03 11/30/03 12/7/03 12/21/03 12/28/03 10/24/04 11/14/04 11/21/04 11/21/04 11/21/04 10/9/05 10/30/05 12/24/05 10/8/06 11/26/06 11/26/06 11/25/07	vs. Cleveland at Indianapolis vs. Indianapolis at New York Jets vs. Tampa Bay vs. Houston vs. New Orleans at Atlanta at Indianapolis vs. Detroit vs. Tennessee at Minnesota at Green Bay vs. Cincinnati at St. Louis at Houston vs. New York Jets at Philadelphia at Buffalo vs. Indianapolis vs. Buffalo at Indianapolis	23 17 28 32 29 24 34 22 20 23 21 22 22 24 22 22 21 15 22 9 14	145 126 152 119 118 163 194 121 107 144 103 147 165 132 165 101 111 103 101 131 104 104	6.3 7.4 5.4 3.7 4.1 6.8 5.7 5.5 5.4 6.7 7.5 5.5 7.5 4.6 5.3 6.9 4.6 14.6 7.4	44t 42 32t 13 25 62 27 15 29 42 24 31 46 17 71t 18 14 16 13 76 50t 29	1 0 2 0 0 1 1 0 0 0 0 1 1 1 0 0 0 1 1 1 1	
11/25/07	vs. Buffalo	14	104	7.4	50t	1	W
12/9/07 12/16/07	vs. Carolina at Pittsburgh	18 25	132 147	7.3 5.9	80t 38	1	W
12/23/07	vs. Oakland	7	111	15.9	62t	1	W

FRED TAYLOR VS. THE NFL (REGULAR SEASON)												
				R	USHIN	IG	100-YD		F	RECEIV	VING	
OPP	GAMES		YDS	AVG	LG	TD	GAMES	NO	YDS	AVG	LG	TD
Arizona	1	23	137	6.0	24	2	1	1	14	14.0	14	0
Atlanta	3	65	301	4.6	23	0	2	4	69	17.3	41	0
Baltimore	6	116	510	4.4	52t	4	2	32	287	9.0	78t	1
Buffalo	4	67	337	5.0	50t	1	2	7	24	3.4	10	0
Carolina	3	45	230	5.1	80t	1	1	7	75	10.7	18	0
Chicago	2	22	81	3.7	20	0	0	4	23	5.8	11	0
Cincinnati	7	144	660	4.6	52	5	4	9	81	9.0	23	0
Cleveland	3	79	462	5.8	44t	5	3	5	31	6.2	11	0
Dallas	3	72	281	3.9	14	1	2	11	79	7.2	14	0
Denver	5	56	253	4.5	38t	1	0	6	63	10.5	17	1
Detroit	2	55	327	5.9	42	2	2	6	44	7.3	12	0
Green Bay	1	22	165	7.5	46	1	1	0	0	0.0	0	0
Houston	10	152	765	5.0	76	3	2	18	173	9.6	36	0
Kansas City	5	68	301	4.4	63t	1	1	11	151	13.7	64t	2
Indianapolis	13		1,130	5.1	76	5	5	21	173	8.2	31	0
Miami	3	47	200	4.2	77t	2	0	9	66	7.3	17	0
Minnesota	2	45	252	5.6	31	0	2	5	38	7.6	13	0
New England		16	57	3.6	10	0	0	4	32	8.0	13	0
New Orleans		47	248	5.3	27	1	1	3	35	11.7	23	0
New York Gi		43	140	3.2	44t	2	0	5	25	5.0	9	0
New York Je	ts 4	111	470	4.2	25	3	3	4	127	31.7	72	0
Oakland	1	7	111	15.9	62t	1	1	0	0	0.0	0	0
Philadelphia	2	36	151	4.2	16	1	1	3	17	5.7	8	0
Pittsburgh	10	205	915	4.5	38	7	2	24	148	6.2	20	2
San Diego	3	58	236	4.1	18	1	0	10	121	12.1	60t	1
San Francisc		41	135	3.3	18	0	0	4	6	1.5	9	0
Seattle	2	41	179	4.4	19	1	1	7	48	6.9	15	0
St. Louis	1	22	165	7.5	71t	1	1	2	-1	-0.5	3	0
Tampa Bay	3	73	314	4.3	70t	3	2	8	80	10.0	30	0
Tennessee	17	237	980	4.1	71	5	4	28	167	6.0	19	1
Washington	3	50	222	4.4	21	1	1	12	67	5.6	13	0

1998		RUSHING							RECEIVING					
DATE	OPPONENT	ATT	YDS	AVG	LG	TD	NO	YDS	AVG	LG	TD			
9/ 6	at Chicago	1	2	2.0	2	0	0	0	0.0	0	0			
9/13	vs. KANSAS CITY	6	44	7.3	20	0	0	0	0.0	0	0			
9/20	vs. BALTIMORE	23	128	5.6	52t	1	9	85	9.4	41	0			
9/27	at Tennessee	25	116	4.6	49	1	2	-7	-3.5	-2	0			
10/12	vs. MIAMI	12	89	7.4	77t	2	1	2	2.0	2	0			
10/18	at Buffalo	ll l	nactive	(should	der)									
10/25	at Denver	6	27	4.5	25	0	5	50	10.0	17	1			
11/ 1	at Baltimore	22	87	4.0	13	1	1	78	78.0	78t	1			
11/8	vs. CINCINNATI	27	118	4.4	17	1	1	23	23.0	23	0			
11/15	vs. TAMPA BAY	20	128	6.4	70t	3	5	68	13.6	30	0			
11/22	at Pittsburgh	20	67	3.4	15	1	4	21	5.3	12	0			
11/29	at Cincinnati	6	16	2.7	5	0	0	0	0.0	0	0			
12/ 6	vs. DETROIT	32	183	5.7	31	2	3	23	7.7	12	0			
12/13	vs. TENNESSEE	20	42	2.1	18	1	7	32	4.6	11	0			
12/20	at Minnesota	23	105	4.6	23	0	4	25	6.3	13	0			
12/28	vs. PITTSBURGH	21	71	3.4	15	1	2	21	10.5	12	_1			
Totals		*264 *		4.6	#77t	#14	44	421	9.6	78t	3			
1/ 3	vs. NEW ENGLAND	33	162	4.9	46	1	0	0	0.0	0	0			
_1/10	at New York Jets	20	86	4.3	29	0	0	0	0.0	0	0			
Postse	ason totals	53	248	4.7	46	1	0	0	0.0	0	0			

1999			R	USHIN	G				RECE	IVING	
DATE	OPPONENT	ATT	YDS	AVG	LG	TD	NO	YDS	AVG	LG	TD
9/12	vs. SAN FRANCISCO	24	74	3.1	18	0	2	-7	-3.5	1	0
9/19	at Carolina	5	27	5.4	12	0	0	0	0.0	0	0
9/26	vs. TENNESSEE	li li	nactive	(hamst	ring)						
10/3	at Pittsburgh	8	28	3.5	12	0	0	0	0.0	0	0
10/11	at NEW YORK JETS	lı lı	nactive	(hamst	ring)						
10/17	vs. CLEVELAND	li li	nactive	(hamst	ring)						
10/31	at Cincinnati	15	128	8.5	52	1	1	3	3.0	3	0
11/ 7	at Atlanta	27	124	4.6	23	0	2	54	27.0	41	0
11/14	vs. BALTIMORE	7	12	1.7	11	0	1	3	3.0	3	0
11/21	vs. NEW ORLEANS	li li	nactive	(hamst	ring)						
11/28	at Baltimore	1l	nactive	(hamst	ring)						
12/ 2	vs. PITTSBURGH	li li	nactive	(hamst	ring)						
12/13	vs. DENVER	9	74	8.2	38t	1	0	0	0.0	0	0
12/19	at Cleveland	26	136	5.2	41t	1	2	13	6.5	7	0
12/26	at Tennessee	16	44	2.8	19	1	1	18	18.0	18	0
1/ 2	vs. CINCINNATI	22	85	3.9	17	2	1	-1	-1.0	-1	0
Totals		159	732	4.6	52	6	10	83	8.3	41	0
1/15	vs. MIAMI	18	135	7.5	90t	1	1	39	39.0	39t	1
1/23	vs. TENNESSEE	19	110	5.8	31	0	2	16	8.0	9	0
Postse	ason totals	37	245	6.6	@90t	1	3	55	18.3	39t	1

2000 RUSHING

RECEI	VING										
DATE	OPPONENT	ATT	YDS	AVG	LG	TD	NO	YDS	AVG	LG	TD
9/ 3	at Cleveland		nactive	(knee)							
9/10	at Baltimore	- 1	nactive	(knee)							
9/17	vs. CINCINNATI	- 1	nactive	(knee)							
9/25	at Indianapolis	14	57	4.1	12	0	0	0	0.0	0	0
10/ 1	vs. PITTSBURGH	15	24	1.6	13	0	4	14	3.5	11	0
10/8	vs. BALTIMORE	17	54	3.2	13	1	7	45	6.4	15	0
10/16	at Tennessee	20	112	5.6	71	0	2	27	13.5	19	0
10/22	vs. WASHINGTON	22	124	5.6	21	0	4	33	8.3	13	0
10/29	at Dallas	31	107	3.5	14	0	2	9	4.5	5	0
11/12	vs. SEATTLE	21	103	4.9	19	1	5	34	6.8	15	0
11/19	at Pittsburgh	30	#234	7.8	34	3	3	14	4.7	16t	1
11/26	vs. TENNESSEE	24	104	4.3	16	0	4	22	5.5	10t	1
12/ 3	vs. CLEVELAND	30	181	6.0	28	3	1	6	6.0	6	0
12/10	vs. ARIZONA	23	137	6.0	24	2	1	14	14.0	14	0
12/17	at Cincinnati	32	110	3.4	15	1	2	13	6.5	8	0
12/23	at N.Y. GIANTS	13	52	4.0	44t	1	1	9	9.0	9	0

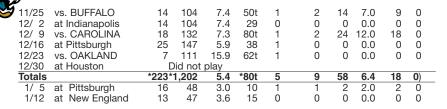
_												
Totals		*292	1,399	4.8	71	12	36	240	6.7	19	2	
2001			R	USHING	3			R	ECEIV	/ING		
DATE	OPPONENT	ATT	YDS	AVG	LG	TD	NO	YDS	AVG	LG	TD	
9/ 9	vs. PITTSBURGH	24	96	4.0	24	0	1	2	2.0	2	0	Т
9/23	vs. TENNESSEE	6	20	3.3	9	0	1	11	11.0	11	0	
9/30	vs. CLEVELAND	lı lı	nactive	(groin)								
10/ 7	at Seattle	- II	nactive	(groin)								
10/18	vs. BUFFALO	lı lı	nactive	(groin)								
10/28	at Baltimore	- II	nactive	(groin)								
11/ 4	at Tennessee	- In	nactive	(groin)								
11/11	vs. CINCINNATI	li	nactive	(groin)								
11/18	at Pittsburgh	- II	nactive	(groin)								
11/25	vs. BALTIMORE	- II	nactive	(groin)								
12/ 3	vs. GREEN BAY	li	nactive	(groin)								
12/9	at Cincinnati	- In	nactive	(groin)								
12/16	at Cleveland	- II	nactive	(groin)								
12/23	at Minnesota	- II	nactive	(groin)								
12/30	vs. KANSAS CITY	- II	nactive	(groin)								
1/6	at Chicago	- II	nactive	(groin)								
Totals		30	116	3.9	24	0	2	13	6.5	11	0	
2002				USHIN					RECEI	VING		
DATE	OPPONENT	ATT	YDS	AVG	LG	TD	NO	YDS	AVG	LG	TD	
0/0	VC INDIANADOLIC	24	02	2.5	10	- 1	1	25	0 0	12	Λ	

DATE	OPPONENT	ATT	YDS	AVG	LG	TD	NO	YDS	AVG	LG	TD
9/8	vs. INDIANAPOLIS	24	83	3.5	12	1	4	35	8.8	13	0
9/15	at Kansas City	20	114	5.7	63t	1	6	45	7.5	14	0
9/29	vs. NEW YORK JET	ΓS 21	142	6.8	25	1	3	95	31.7	72	0
10/6	vs. PHILADELPHIA	21	48	2.3	10	0	2	15	7.5	8	0
10/ 13	at Tennessee	19	59	3.1	19	0	1	5	5.0	5	0
10/20	at Baltimore	25	151	6.0	30	1	8	46	5.8	16	0
10/27	vs. HOUSTON	25	84	3.4	16	0	3	22	7.3	9	0
11/ 3	at N.Y. Giants	6	9	1.5	7	0	1	0	0.0	0	0
11/10	vs. WASHINGTON	21	82	3.9	14	1	7	27	3.9	8	0
11/17	at Houston	13	56	4.3	18	0	0	0	0.0	0	0
11/24	at Dallas	20	100	5.0	13	0	3	29	9.7	14	0
12/ 1	vs. PITTSBURGH	13	80	6.2	18t	1	2	13	6.5	17	0
12/8	vs. CLEVELAND	23	145	6.3	44t	1	2	12	6.0	11	0
12/15	at Cincinnati	18	71	3.9	12	0	4	43	10.8	20	0
12/22	vs. TENNESSEE	3	17	5.7	6	0	2	7	3.5	5	0
12/29	at Indianapolis	15	73	4.9	12	1	1	14	14.0	14	0
Totals		*287*	1,314	4.6	63t	8	49	408	8.3	72	0

2003			R		RECEIVING						
DATE	OPPONENT	ATT	YDS	AVG	LG	TD	NO	YDS	AVG	LG	TD
9/ 7	at Carolina	22	71	3.2	11	0	5	51	10.2	18	0
9/14	vs. BUFFALO	14	71	5.1	28	0	5	10	2.0	10	0
9/21	at Indianapolis	17	126	7.4	42	0	3	11	3.7	5	0
9/28	at Houston	19	67	3.5	16	1	4	27	6.8	11	0
10/5	vs. SAN DIEGO	27	87	3.2	12	1	3	77	25.7	60t	1
10/12	vs. MIAMI	16	35	2.2	6	0	8	64	8.0	17	0
10/26	vs. TENNESSEE	9	48	5.3	15	0	4	21	5.3	8	0
11/ 2	at Baltimore	22	78	3.5	15	0	6	30	5.0	8	0
11/ 9	vs. INDIANAPOLIS	28	152	5.4	32t	2	0	0	0.0	0	0
11/16	at TENNESSEE	14	65	4.6	16	0	0	0	0.0	0	0
11/23	at New York Jets	32	119	3.7	13	0	0	0	0.0	0	0
11/30	vs. TAMPA BAY	29	118	4.1	25	0	3	12	4.0	4	0
12/ 7	vs. HOUSTON	24	163	6.8	62	1	0	0	0.0	0	0
12/14	at New England	16	57	3.6	10	0	4	32	8.0	13	0
12/21	vs. NEW ORLEANS	34	*194	5.7	27	1	2	31	15.5	23	0
12/28	at Atlanta	22	121	5.5	15	0	1	4	4.0	4	0
Totals		#345#	1.572	4.6	62	6	48	370	7.7	60t	1

2004			R	USHIN	G			F	RECEI	VING	
DATE	OPPONENT	ATT	YDS	AVG	LG	TD	NO	YDS	AVG	LG	TD
9/12	at Buffalo	17	61	3.6	12	0	0	0	0.0	0	0
9/19	vs. DENVER	16	54	3.4	10	0	0	0	0.0	0	0
9/26	at Tennessee	17	81	4.8	25	1	1	11	11.0	11	0
10/ 3	vs. INDIANAPOLIS	21	68	3.2	17	0	3	31	10.3	15	0

10/10 10/17 10/24 10/31 11/14 11/21 11/28 12/ 5 12/12 12/19 12/26 1/ 2	at San Diego vs. KANSAS CITY at Indianapolis at Houston vs. DETROIT vs. Tennessee at Minnesota vs. PITTSBURGH vs. CHICAGO at Green Bay vs. HOUSTON at Oakland	- I	64 66 107 9 144 103 147 76 79 165 nactive		18 14 29 5 42 24 31 18 20 46	0 0 0 0 0 0 0 0 0	7 3 5 1 3 3 1 5 4 0	44 71 67 10 21 20 13 34 23 0	6.3 23.7 13.4 10.0 7.0 6.7 13.0 6.8 5.8 0.0	14 64t 31 10 11 11 13 11 11 0	0 1 0 0 0 0 0 0 0	_
2005			•	USHIN					RECEI			
DATE	OPPONENT	ATT	YDS	AVG	LG	TD	NO	YDS	AVG	LG	TD	_
9/11 9/18	vs. SEATTLE at Indianapolis	20 16	76 81	3.8 5.1	9 18	0	2	14 18	7.0 6.0	9 11	0	
9/25	at New York Jets	#37	98	2.6	14	Ĭ.	0	0	0.0	0	0	
10/ 2 10/ 9	vs. DENVER vs. CINCINNATI	8 24	14 132	1.8 5.5	5 17	0	1	13 0	13.0	13 0	0	
10/16	at Pittsburgh	27		nactive		O	O	U	0.0	U	O	
10/30	at St. Louis	22	165	7.5	71t	1	2	-1	-0.5	3	0	
11/ 6 11/13	vs. HOUSTON vs. BALTIMORE	12	48 Ir	4.0 nactive	14 (ankle)	0	2	15	7.5	12	0	
11/20	at Tennessee	6	-8	-1.3	2	0	0	0	0.0	0	0	
11/27 12/ 4	at Arizona at Cleveland			nactive nactive	`							
12/11	vs. INDIANAPOLIS	10	19	1.9	6	0	0	0	0.0	0	0	
12/18	vs. SAN FRANCISCO		61	3.6	8	0	2	13	6.5	9	0	
12/24 1/ 1	at Houston vs. TENNESSEE	22	101 Ir	4.6 nactive	18 (ankle)	1	1	11	11.0	11	0	
Totals		*194	*787	4.1	*71t	3	13	83	6.4	13	0	_
1/ 7	at New England	8	24	3.0	7	0	3	13	4.3	12	0	
2006 DATE	OPPONENT	ATT	YDS	USHIN AVG	G LG	TD	NO	YDS	RECEI'	VING	TD	
	vs. DALLAS	21	74	3.5	10	1	6	41	6.8	10	0	-
9/10	VO. D/ (LL) (O					^					0	
9/18	vs. PITTSBURGH	22	92	4.2	25	0	3	29	9.7	20		
9/18 9/24	vs. PITTSBURGH at Indianapolis	22 21	74	4.2 3.5	25 12	0	1	-1	-1.0	-1	0	
9/18 9/24 10/ 1 10/ 8	vs. PITTSBURGH at Indianapolis at Washington vs. NEW YORK JETS	22 21 7 S 21	74 16 111	4.2 3.5 2.3 5.3	25 12 6 14	0 0 1	1 1 1	-1 7 32	-1.0 7.0 32.0	-1 7 32	0 0	
9/18 9/24 10/ 1 10/ 8 10/22	vs. PITTSBURGH at Indianapolis at Washington vs. NEW YORK JETS at Houston	22 21 7 8 21 16	74 16 111 84	4.2 3.5 2.3 5.3 5.3	25 12 6 14 32	0 0 1 0	1 1 1 1	-1 7 32 19	-1.0 7.0 32.0 19.0	-1 7 32 19	0 0 0	
9/18 9/24 10/ 1 10/ 8	vs. PITTSBURGH at Indianapolis at Washington vs. NEW YORK JETS	22 21 7 S 21	74 16 111	4.2 3.5 2.3 5.3	25 12 6 14	0 0 1	1 1 1	-1 7 32	-1.0 7.0 32.0	-1 7 32	0 0	
9/18 9/24 10/ 1 10/ 8 10/22 10/29 11/ 5 11/12	vs. PITTSBURGH at Indianapolis at Washington vs. NEW YORK JETS at Houston at Philadelphia vs. TENNESSEE vs. HOUSTON	22 21 7 8 21 16 15 13 12	74 16 111 84 103 79 63	4.2 3.5 2.3 5.3 5.3 6.9 6.1 5.3	25 12 6 14 32 16 18 24	0 0 1 0 1 0	1 1 1 1 0 5	-1 7 32 19 2 0 71	-1.0 7.0 32.0 19.0 2.0 0.0 14.2	-1 7 32 19 2 0 36	0 0 0 0 0 0 0	
9/18 9/24 10/ 1 10/ 8 10/22 10/29 11/ 5 11/12 11/20	vs. PITTSBURGH at Indianapolis at Washington vs. NEW YORK JETS at Houston at Philadelphia vs. TENNESSEE vs. HOUSTON vs. NEW YORK GIANT	22 21 7 6 21 16 15 13 12 7 8 24	74 16 111 84 103 79 63 79	4.2 3.5 2.3 5.3 5.3 6.9 6.1 5.3 3.3	25 12 6 14 32 16 18 24 10	0 0 1 0 1 0 0	1 1 1 1 1 0 5 3	-1 7 32 19 2 0 71 16	-1.0 7.0 32.0 19.0 2.0 0.0 14.2 5.3	-1 7 32 19 2 0 36 9	0 0 0 0 0 0 0	
9/18 9/24 10/ 1 10/ 8 10/22 10/29 11/ 5 11/12	vs. PITTSBURGH at Indianapolis at Washington vs. NEW YORK JETS at Houston at Philadelphia vs. TENNESSEE vs. HOUSTON	22 21 7 8 21 16 15 13 12	74 16 111 84 103 79 63	4.2 3.5 2.3 5.3 5.3 6.9 6.1 5.3	25 12 6 14 32 16 18 24	0 0 1 0 1 0	1 1 1 1 0 5	-1 7 32 19 2 0 71	-1.0 7.0 32.0 19.0 2.0 0.0 14.2	-1 7 32 19 2 0 36	0 0 0 0 0 0 0	
9/18 9/24 10/ 1 10/ 8 10/22 10/29 11/ 5 11/12 11/20 11/26 12/ 3 12/10	vs. PITTSBURGH at Indianapolis at Washington vs. NEW YORK JETS at Houston at Philadelphia vs. TENNESSEE vs. HOUSTON vs. NEW YORK GIANT at Buffalo at Miami vs. INDIANAPOLIS	22 21 7 8 21 16 15 13 12 7 8 24 22 19	74 16 111 84 103 79 63 79 101 76 131	4.2 3.5 2.3 5.3 5.3 6.9 6.1 5.3 3.3 4.6 4.0	25 12 6 14 32 16 18 24 10 13 13 76	0 0 1 0 1 0 0 1 0 0	1 1 1 1 0 5 3 0 0	-1 7 32 19 2 0 71 16 0	-1.0 7.0 32.0 19.0 2.0 0.0 14.2 5.3 0.0 0.0	-1 7 32 19 2 0 36 9 0	0 0 0 0 0 0 0	
9/18 9/24 10/ 1 10/ 8 10/22 10/29 11/ 5 11/12 11/20 11/26 12/ 3	vs. PITTSBURGH at Indianapolis at Washington vs. NEW YORK JETS at Houston at Philadelphia vs. TENNESSEE vs. HOUSTON vs. NEW YORK GIANT at Buffalo at Miami vs. INDIANAPOLIS at Tennessee	22 21 7 8 21 16 15 13 12 7 8 24 22 19	74 16 111 84 103 79 63 79 101 76 131 37	4.2 3.5 2.3 5.3 5.3 6.9 6.1 5.3 3.3 4.6 4.0 14.6 18.5	25 12 6 14 32 16 18 24 10 13 76 35	0 0 1 0 1 0 0 1 0 0	1 1 1 1 0 5 3 0	-1 7 32 19 2 0 71 16 0	-1.0 7.0 32.0 19.0 2.0 0.0 14.2 5.3 0.0 0.0	-1 7 32 19 2 0 36 9 0	0 0 0 0 0 0 0	
9/18 9/24 10/ 1 10/ 8 10/22 10/29 11/ 5 11/12 11/20 11/26 12/ 3 12/10 12/17 12/17 12/24 12/31	vs. PITTSBURGH at Indianapolis at Washington vs. NEW YORK JETS at Houston at Philadelphia vs. TENNESSEE vs. HOUSTON vs. NEW YORK GIANT at Buffalo at Miami vs. INDIANAPOLIS	22 21 7 8 21 16 15 13 12 7 24 22 19 9 2	74 16 111 84 103 79 63 79 101 76 131 37 Ir	4.2 3.5 2.3 5.3 5.3 6.9 6.1 5.3 4.6 4.0 14.6 18.5 nactive 3.7	25 12 6 14 32 16 18 24 10 13 76 35 (hamst	0 0 1 0 1 0 0 1 0 0 1 0 cring)	1 1 1 1 1 0 5 3 0 0 0 0	-1 7 32 19 2 0 71 16 0 0	-1.0 7.0 32.0 19.0 2.0 0.0 14.2 5.3 0.0 0.0 0.0	-1 7 32 19 2 0 36 9 0 0 0	0 0 0 0 0 0 0 0 0	_
9/18 9/24 10/ 1 10/ 8 10/22 10/29 11/ 5 11/12 11/26 12/ 3 12/10 12/17 12/24	vs. PITTSBURGH at Indianapolis at Washington vs. NEW YORK JETS at Houston at Philadelphia vs. TENNESSEE vs. HOUSTON vs. NEW YORK GIANT at Buffalo at Miami vs. INDIANAPOLIS at Tennessee vs. NEW ENGLAND	22 21 7 8 21 16 15 13 12 7 24 22 19 9 2	74 16 111 84 103 79 63 79 101 76 131 37	4.2 3.5 2.3 5.3 5.3 6.9 6.1 5.3 3.3 4.6 4.0 14.6 18.5 nactive	25 12 6 14 32 16 18 24 10 13 76 35 (hamst	0 0 1 0 1 0 0 1 0 0 1 0 0 tring)	1 1 1 1 1 0 5 3 0 0 0	-1 7 32 19 2 0 71 16 0 0	-1.0 7.0 32.0 19.0 2.0 0.0 14.2 5.3 0.0 0.0 0.0	-1 7 32 19 2 0 36 9 0 0	0 0 0 0 0 0 0 0 0 0 0 0 0 0 0 0 0 0 0 0	_
9/18 9/24 10/ 1 10/ 8 10/22 10/29 11/ 5 11/120 11/26 12/ 3 12/10 12/17 12/24 12/31 Totals	vs. PITTSBURGH at Indianapolis at Washington vs. NEW YORK JETS at Houston at Philadelphia vs. TENNESSEE vs. HOUSTON vs. NEW YORK GIANT at Buffalo at Miami vs. INDIANAPOLIS at Tennessee vs. NEW ENGLAND at Kansas City	22 21 7 6 21 16 15 13 12 7 22 19 9 2 7 *231*	74 16 111 84 103 79 63 79 101 76 131 37 Ir 26	4.2 3.5 2.3 5.3 5.3 6.9 6.1 5.3 3.3 4.6 4.0 14.6 18.5 nactive 3.7 5.0	25 12 6 14 32 16 18 24 10 13 13 76 35 (hamst	0 0 1 0 1 0 0 1 0 0 1 0 cring) 0	1 1 1 1 1 0 5 3 0 0 0 0 0 0	-1 7 32 19 2 0 71 16 0 0 0 26	-1.0 7.0 32.0 19.0 2.0 0.0 14.2 5.3 0.0 0.0 0.0 0.0 10.5	-1 7 32 19 2 0 36 9 0 0 0 0 26t 36	0 0 0 0 0 0 0 0 0 0 0	_
9/18 9/24 10/ 1 10/ 8 10/22 10/29 11/ 5 11/12 11/26 12/ 3 12/10 12/17 12/24 Totals	vs. PITTSBURGH at Indianapolis at Washington vs. NEW YORK JETS at Houston at Philadelphia vs. TENNESSEE vs. HOUSTON vs. NEW YORK GIANT at Buffalo at Miami vs. INDIANAPOLIS at Tennessee vs. NEW ENGLAND	22 21 7 8 21 16 15 13 12 7 24 22 19 9 2	74 16 111 84 103 79 63 79 101 76 131 37 Ir 26	4.2 3.5 2.3 5.3 5.3 6.9 6.1 5.3 3.3 4.6 4.0 14.6 5.1 5.3 5.3 5.3	25 12 6 14 32 16 18 24 10 13 13 76 35 (hamst	0 0 1 0 1 0 0 1 0 0 1 0 cring)	1 1 1 1 1 0 5 3 0 0 0 0	-1 7 32 19 2 0 71 16 0 0 0	-1.0 7.0 32.0 19.0 2.0 0.0 14.2 5.3 0.0 0.0 0.0 0.0 10.5	-1 7 32 19 2 0 36 9 0 0 0 0	0 0 0 0 0 0 0 0 0 0 0	_
9/18 9/24 10/ 1 10/ 8 10/22 10/29 11/ 5 11/12 11/26 12/ 3 12/10 12/17 12/24 Totals 2007 DATE 9/ 9 9/16	vs. PITTSBURGH at Indianapolis at Washington vs. NEW YORK JETS at Houston at Philadelphia vs. TENNESSEE vs. HOUSTON vs. NEW YORK GIANT at Buffalo at Miami vs. INDIANAPOLIS at Tennessee vs. NEW ENGLAND at Kansas City OPPONENT vs. TENNESSEE vs. ATLANTA	22 21 7 6 21 15 13 12 7 22 19 9 2 7 *231*	74 16 111 84 103 79 63 79 101 76 131 37 Ir 26 1,146 FYDS 16 56	4.2 3.5 2.3 5.3 5.3 6.9 6.1 5.3 4.6 4.0 14.6 18.5 pactive 3.7 5.0 8USHIN AVG 2.7 3.5	25 12 6 14 32 16 18 24 10 13 76 35 (hamst 9 *76 G LG	0 0 1 0 1 0 0 1 0 0 tring) 0 5	1 1 1 1 1 1 0 5 3 3 0 0 0 0 0 1 23	-1 7 32 19 2 0 71 16 0 0 0 0 26 242 FYDS 0 11	-1.0 7.0 32.0 19.0 2.0 0.0 14.2 5.3 0.0 0.0 0.0 10.5 RECEL AVG 0.0 11.0	-1 7 32 19 2 0 36 9 0 0 0 0 0 26t 36 VING LG	0 0 0 0 0 0 0 0 0 0 0 1 1	_
9/18 9/24 10/ 1 10/ 8 10/22 10/29 11/ 5 11/12 11/26 12/ 3 12/10 12/17 Totals 2007 DATE 9/ 9	vs. PITTSBURGH at Indianapolis at Washington vs. NEW YORK JETS at Houston at Philadelphia vs. TENNESSEE vs. HOUSTON vs. NEW YORK GIANT at Buffalo at Miami vs. INDIANAPOLIS at Tennessee vs. NEW ENGLAND at Kansas City OPPONENT vs. TENNESSEE vs. ATLANTA at Denver	22 21 7 6 21 16 15 13 12 7 22 19 9 2 7 *231* ATT 6 16 16 17	74 16 111 84 103 79 63 79 101 76 131 37 11 26 1,146	4.2 3.5 2.3 5.3 6.9 6.1 5.3 3.3 4.6 4.0 18.5 nactive 3.7 5.0 8USHIN AVG 2.7 3.5 4.9	25 12 6 14 32 16 18 24 10 13 76 35 (hamst 9 *76 G LG 19	0 0 1 0 1 0 0 1 0 0 5 5	1 1 1 1 1 1 0 5 3 3 0 0 0 0 0 1 23	-1 7 32 19 2 0 71 16 0 0 0 0 26 242 FYDS 0 11 0	-1.0 7.0 32.0 19.0 2.0 0.0 14.2 5.3 0.0 0.0 0.0 10.5 RECEI' AVG 0.0 11.0 0.0	-1 7 32 19 2 0 36 9 0 0 0 0 0 0 0 0 0 0 0 0 0 0 0 0 0 0	0 0 0 0 0 0 0 0 0 0 0 0 0 0 1 1	_
9/18 9/24 10/ 1 10/ 8 10/22 10/29 11/ 5 11/120 11/26 12/ 3 12/10 12/17 Totals 2007 DATE 9/ 9 9/16 9/23 10/ 7 10/14	vs. PITTSBURGH at Indianapolis at Washington vs. NEW YORK JETS at Houston at Philadelphia vs. TENNESSEE vs. HOUSTON vs. NEW YORK GIANT at Buffalo at Miami vs. INDIANAPOLIS at Tennessee vs. NEW ENGLAND at Kansas City OPPONENT vs. TENNESSEE vs. ATLANTA at Denver at Kansas City vs. HOUSTON	22 21 7 8 21 16 15 13 13 12 18 22 19 9 2 7 7 **231** **231** **42 16 16 15 13 13 14 16 15 15 13 14 16 15 15 16 16 16 16 16 16 16 16 16 16 16 16 16	74 16 111 84 103 79 63 79 101 76 131 37 1r 26 1,146 FYDS 16 56 84 51 90	4.2 3.5 2.3 5.3 5.3 6.9 6.1 5.3 4.6 4.0 14.6 5.0 14.6 2.7 5.0 8USHIN AVG 2.7 3.5 4.9 9.1 9.1 9.1 9.1 9.1 9.1 9.1 9.1 9.1 9	25 12 6 14 32 16 18 24 10 13 13 76 35 (hamst 9 *76 G LG 17 29 19 11 76	0 0 1 0 1 0 0 1 0 0 1 0 0 5 5	1 1 1 1 1 1 1 0 5 3 3 0 0 0 0 0 1 2 3 1 1 1 1 1 1 1 1 1 1 1 1 1 1 1 1 1	-1 7 32 19 9 2 0 0 71 16 0 0 0 0 266 242 FYDS 0 11 0 9 9 -2	-1.0 7.0 32.0 19.0 2.0 0.0 14.2 5.3 0.0 0.0 0.0 0.0 10.5 RECEI AVG 0.0 11.0 0.0 9.0 -2.0	-1 7 32 19 2 0 36 9 0 0 0 0 0 26t 36 VING LG 0 11 0 9 -2	0 0 0 0 0 0 0 0 0 0 0 0 0 0 0 0 0 0 0	_
9/18 9/24 10/ 1 10/ 8 10/22 10/29 11/ 5 11/12 11/26 12/ 3 12/10 12/17 Totals 2007 DATE 9/ 9 9/16 9/23 10/ 7 10/14 10/22	vs. PITTSBURGH at Indianapolis at Washington vs. NEW YORK JETS at Houston at Philadelphia vs. TENNESSEE vs. HOUSTON vs. NEW YORK GIANT at Buffalo at Miami vs. INDIANAPOLIS at Tennessee vs. NEW ENGLAND at Kansas City OPPONENT vs. TENNESSEE vs. ATLANTA at Denver at Kansas City vs. HOUSTON vs. INDIANAPOLIS	22 21 7 5 21 16 15 13 12 12 19 9 2 7 *231** ATT 6 16 17 16 16 17 16 16 15 13 12 12 19 19 2 19 19 19 19 19 19 19 19 19 19 19 19 19	74 16 111 84 103 79 63 79 101 76 131 37 1r 26 1,146 FYDS 16 56 84 51 90 55	4.2 3.5 2.3 5.3 5.3 6.9 6.1 5.3 3.3 4.6 4.0 14.6 5.0 active 3.7 5.0 8USHIN AVG 2.7 3.5 4.9 4.9 5.0 5.0 5.0 5.0 5.0 5.0 5.0 5.0 5.0 5.0	25 12 6 14 32 16 18 24 10 13 13 76 35 (hamst 9 *76 G LG 17 29 19 11 76 17	0 0 1 0 1 0 0 1 0 0 1 0 0 1 0 0 5 5 5 5	1 1 1 1 1 1 0 5 3 3 0 0 0 0 0 0 1 2 3 1 0 1 1 0 1 1 1 1 1 1 1 0 1 1 1 1 1 1	-1 7 32 19 2 2 0 71 16 0 0 0 0 26 242 FF YDS 0 11 0 9 9 -2 -2 -2	-1.0 7.0 32.0 19.0 2.0 0.0 14.2 5.3 0.0 0.0 0.0 0.0 10.5 RECEL AVG 0.0 11.0 0.0 9.0 -2.0 -2.0	-1 7 32 19 2 0 36 9 0 0 0 0 0 0 0 0 0 0 0 0 0 0 0 0 0 0	0 0 0 0 0 0 0 0 0 0 0 0 0 0 0 0 0 0 0	
9/18 9/24 10/ 1 10/ 8 10/22 10/29 11/ 5 11/120 11/26 12/ 3 12/10 12/17 Totals 2007 DATE 9/ 9 9/16 9/23 10/ 7 10/14	vs. PITTSBURGH at Indianapolis at Washington vs. NEW YORK JETS at Houston at Philadelphia vs. TENNESSEE vs. HOUSTON vs. NEW YORK GIANT at Buffalo at Miami vs. INDIANAPOLIS at Tennessee vs. NEW ENGLAND at Kansas City OPPONENT vs. TENNESSEE vs. ATLANTA at Denver at Kansas City vs. HOUSTON	22 21 7 8 21 16 15 13 13 12 18 22 19 9 2 7 7 **231** **231** **42 16 16 15 13 13 14 16 15 15 13 14 16 15 15 16 16 16 16 16 16 16 16 16 16 16 16 16	74 16 111 84 103 79 63 79 101 76 131 37 1r 26 1,146 FYDS 16 56 84 51 90	4.2 3.5 2.3 5.3 5.3 6.9 6.1 5.3 4.6 4.0 14.6 5.0 14.6 2.7 5.0 8USHIN AVG 2.7 3.5 4.9 9.1 9.1 9.1 9.1 9.1 9.1 9.1 9.1 9.1 9	25 12 6 14 32 16 18 24 10 13 13 76 35 (hamst 9 *76 G LG 17 29 19 11 76	0 0 1 0 1 0 0 1 0 0 1 0 0 5 5	1 1 1 1 1 1 1 0 5 3 3 0 0 0 0 0 1 2 3 1 1 1 1 1 1 1 1 1 1 1 1 1 1 1 1 1	-1 7 32 19 9 2 0 0 71 16 0 0 0 0 266 242 FYDS 0 11 0 9 9 -2	-1.0 7.0 32.0 19.0 2.0 0.0 14.2 5.3 0.0 0.0 0.0 0.0 10.5 RECEI AVG 0.0 11.0 0.0 9.0 -2.0	-1 7 32 19 2 0 36 9 0 0 0 0 0 26t 36 VING LG 0 11 0 9 -2	0 0 0 0 0 0 0 0 0 0 0 0 0 0 0 0 0 0 0	_
9/18 9/24 10/ 1 10/ 8 10/22 10/29 11/ 5 11/12 11/26 12/ 3 12/10 12/17 12/24 12/31 Totals 2007 DATE 9/ 9 9/16 9/23 10/ 7 10/14 10/22 10/28	vs. PITTSBURGH at Indianapolis at Washington vs. NEW YORK JETS at Houston at Philadelphia vs. TENNESSEE vs. HOUSTON vs. NEW YORK GIANT at Buffalo at Miami vs. INDIANAPOLIS at Tennessee vs. NEW ENGLAND at Kansas City OPPONENT vs. TENNESSEE vs. ATLANTA at Denver at Kansas City vs. HOUSTON vs. INDIANAPOLIS at Tampa Bay	22 21 7 7 8 21 16 15 13 12 22 19 9 2 2 7 7 *231** 6 16 15 13 12 2 7 7 7 7 7 16 16 15 17 18 18 18 18 18 18 18 18 18 18 18 18 18	74 16 111 84 103 79 63 79 101 76 131 37 1r 26 1,146 FYDS 16 84 51 90 55 68	4.2 3.5 2.3 5.3 6.9 6.1 5.3 3.3 4.6 4.0 18.5 nactive 3.7 5.0 8USHIN AVG 2.7 3.5 4.9 3.2 15.0 2.8	25 12 6 14 32 16 18 24 10 13 35 (hamst) 9 *76 G LG 17 29 19 11 76 17 12	0 0 1 0 1 0 0 0 1 0 0 0 1 0 0 5 5 5	1 1 1 1 1 0 5 3 3 0 0 0 0 0 1 2 3 8 8 9 1 1 1 1 0 1 1 1 0 1 1 1 1 1 1 1 1 1 1	-1 7 32 19 2 2 0 71 166 0 0 0 0 266 242 FF YDS 0 11 0 9 9 -2 -2 0 0	-1.0 7.0 32.0 19.0 0.0 14.2 5.3 0.0 0.0 0.0 0.0 10.5 RECEIVAVG 0.0 11.0 9.0 -2.0 0.0 0.0	-1 7 32 19 2 0 366 9 0 0 0 0 0 0 0 0 0 0 0 0 0 0 0 0 0 0	0 0 0 0 0 0 0 0 0 0 0 0 0 0 0 0 0 0 0	





GAMES PLAYED/STARTED: 2007 (IR)

NFL TOTALS: 0 games, 0 starts

POSTSEASON TOTALS: 0 games, 0 starts

TRANSACTIONS: Originally drafted in the third round (79th overall) of the 2007 draft.

PRO: Promising young receiver who did not play as a rookie due to knee injury ... Missed the entire 2007 season after suffering a setback on his knee in the preseason ... Selected in the third round of the 2007 draft after playing four seasons at Central Florida ... Precise route runner who ranked third in the nation as a senior with 90 receptions ... Only fourth receiver selected on the first day by the Jaguars in franchise history, joining R. Jay Soward (2000), Reggie Williams (2004) and Matt Jones (2005) ... First Central Florida player drafted by the Jaguars ...

2007: Was placed on injured reserve on Sept. 1 with a knee injury ... Played in all four preseason games ... Re-aggravated a left knee injury in preseason finale against Washington ...

college: Two-time All-Conference USA selection ... Played in 46 career games and had 184 receptions for 2,561 yards (13.9 avg.) and 17 touchdowns ... Recorded 100-plus yards in nine games ... Ranked third in school history in receiving yards and fourth in receptions ... Set school single-season record with 90 receptions as a senior, the third-highest in the nation and fourth-most in Conference USA history ... Averaged 98.2 receiving yards per game, the second-best total in

the conference and seventh-best in the nation ... Posted five 100-yard receiving games ... Saw action full-time at wide receiver as a junior and ranked second on the team with 64 receptions for 855 yards and nine touchdowns ... Missed final two games of the season with a torn ACL in his left knee ... Started the first six games as a sophomore at left cornerback before switching back to split end for the final five games ... Had nine catches for 191 yards (21.2 avg.) with one touchdown and led team with three interceptions ... Played in 12 games as a true freshman and had 21 receptions for 337 yards (16.0) avg.) ... Graduated with a degree in liberal studies.

PERSONAL: Single ... Resides in Orlando, Fla. ... Attended Edgewater (Orlando, Fla.) High ... Two-way starter and helped team to a 24-4 mark his final two seasons ... Recorded 40 receptions for 812 yards (20.3 avg.) and 10 touchdowns as a senior and registered 13 interceptions in his final two seasons ... Selected to play in the Calif-Florida Bowl and had five receptions for 75 yards ... Earned All-District, All-County and All-Central Florida honors as a senior ... Active participant of Jaguars Rookie Club in 2007 ... Full name: Mike Walker.

BORN JULY 2, 1979 • HIGH POINT, NORTH CAROLINA ACQ. UFA 2006 (MINNESOTA)

GAMES PLAYED/STARTED: 2002 (16/7), 2003 (16/16), 2004 (16/16, 2/2), 2005 (14/9),

5-11 • 202 LBS. • NORTH CAROLINA STATE • EXP. 7TH YEAR

2006 (15/15), 2007 (14/14, 2/2)

NFL TOTALS: 91 games, 77 starts

JAGUARS TOTALS: 29 games, 29 starts

POSTSEASON TOTALS: 4 games, 4 starts

TRANSACTIONS: Originally drafted in the fourth round (105th overall) by Minnesota in the 2002 draft ... Signed by Jacksonville as unrestricted free agent on 3/11/06.

PRO: Seventh-year veteran defender who has played in 91 games with 77 starts ... Career totals include 396 tackles (310 solo), four sacks, nine forced fumbles, one fumble recovery and 42 special teams tackles ... Has 16 career interceptions and set Jaguars' team record in 2007 with an interception in three consecutive games ... Started on the right side opposite Rashean Mathis and led team with 14 passes defensed in 2007 ... Hardhitting corner who has recorded nine forced fumbles ... Signed as unrestricted free agent from Minnesota in 2006 ... Has started four postseason games ... Was originally a fourth-round pick (105th overall) of Minnesota in 2002 draft ... Tied Minnesota's single-game record with three interceptions against Detroit on Nov. 23, 2003 ... Only the fourth player in Vikings history to post 200-plus yards on interception returns in a season (2003) ... Holds Vikings record for single-season sacks by a cornerback with three in 2003 ... Has started at least seven games in each of his first six seasons ...

2007: Started 14 games at RCB opposite Rashean Mathis ... Finished with 71 tackles (51 solo), one forced fumble, three interceptions and team-high 14 passes defensed ... Set team record with an interception in three consecutive games ... Ranked fifth on the team in tackles ... Missed two games with hamstring injury ... Did not miss a snap in nine of 14 games ... 9/9 vs. TEN: Recorded seasonhigh eight tackles (seven solo) and one pass defensed in season-opener. Did not miss a snap ... 9/23 at DEN: Did not miss a snap and recorded six tackles (three solo) ... 10/14 vs. HOU: Registered six

solo tackles, team-high three passes defensed and intercepted Matt Schaub ... 10/22 vs. IND: Posted six tackles and intercepted Peyton Manning, his second consecutive game with an interception ... Was inactive on 10/28 at TB and 11/4 at NO with hamstring injury ... 11/11 at TEN: Returned to lineup and set a franchise record with an interception in his third consecutive game. Picked off Vince Young in the fourth quarter at Jaguars' one-yard line to end the Titans' final drive. Added five tackles (three solo) and one pass defensed that led to a Mike Peterson interception ... 11/25 vs. BUF: Did not miss a snap and finished with six tackles (four solo) ... 12/16 at PIT: Finished with five tackles and forced a fumble off Santonio Holmes on last play of the first half. Made his 75th career start ... 12/23 vs. OAK: Tied season-high with eight tackles (four solo) and added two passes defensed ... 12/30 at HOU: Played first half in season finale and had three tackles and one pass defensed ... 1/5 at PIT: Started in AFC Wild Card Game and finished with nine tackles (six solo) and one pass defensed ... 1/12 at NE: Recorded one tackle in AFC Divisional Playoff Game and held Randy Moss to only reception. One of only two defensive players (LB Justin Durant) to not miss a snap ...

2006: Started 15 games in first season in Jacksonville and totaled 63 tackles (47 solo), one forced fumble, one interception and six special teams tackles ... 9/10 vs. DAL: Registered six tackles and two passes defensed in season-opener ... 9/18 vs. PIT: Led team with four passes defensed ... 10/1 at WAS: Made seven tackles and forced a fumble ... 10/8 vs. NYJ: Collected

215

A

63

32 (

first interception as a Jaguar as he picked off Chad Pennington ... 11/12 vs. HOU: Tallied seven tackles (four solo) and one pass defensed ... 11/26 at BUF: Was inactive with hamstring injury ... 12/3 at MIA: Returned to the lineup and finished with five tackles while not missing a snap ... 12/24 vs. NE: Made seven solo tackles ...

2005: Played in 14 games with nine starts ... Was inactive for two games with injuries ... 10/23 vs. GB: Totaled four tackles (three solo) ... 11/6 vs. DET: Had five tackles, one sack, and one forced fumble ... 11/13 at NYG: Picked off Eli Manning and had five tackles ... 11/21 at GB: Recorded interception in second consecutive game with pick of Brett Favre at Lambeau Field ... 11/27 vs. CLE: Finished with four solo tackles and two passes defensed ... 12/11 vs. STL: Made seasonhigh two interceptions and six tackles along with one forced fumble ...

2004: Started all 16 games and two postseason games ... Ranked sixth on the team with a career-high 92 tackles and led team with 16 passes defensed ... Finished with two interceptions, two forced fumbles and led secondary with four tackles for loss ... Suffered knee injury in training camp, but was forced into starting role to start the season ... 9/12 vs. DAL: Started at CB following Ken Irvin's pre-game warmup Achilles injury in season opener and finished with eight tackles ... 9/20 at PHI: Forced a fumble in first Monday Night game ... 10/10 at HOU: Tied seasonhigh with nine tackles ... 11/28 vs. JAC: Recorded nine tackles, one forced fumble and two passes defensed ... 12/12 vs. SEA: Picked off Matt Hasselbeck for his first interception of the season ... 12/19 at **DET**: Recorded interception for second consecutive game to go along with seven tackles ... 1/2 at WAS: Concluded regular season with seven solo tackles ... 1/9 at GB: Made eight tackles and first postseason interception in NFC Wild Card Game

2003: Started all 16 games for the first time in his career ... Totaled 80 tackles (63 solo), five interceptions, three sacks and two forced fumbles ... Helped club rank second in the NFL with 28 interceptions, trailing only New England (29) ... Three sacks set a team record for a cornerback ... Ranked fifth on the team in tackles and led team with 20 passes defensed ... Totaled 205 interception return yards, becoming only the fourth player in team history with 200-plus yards on interception returns ... 9/7 at GB: Picked off Brett Favre in season-

opener and returned it 77 yards ... 9/21 at DET: Set a career-high with 10 tackles (seven solo) ... 9/28 vs. SF: Posted six tackles and one interception along with three passes defensed ... 10/5 at ATL: Took a lateral from Brian Russell on an interception of Doug Johnson after a 28-yard return and returned the ball another 50 yards to set up a Vikings score ... 11/16 at OAK: Finished with six tackles, one sack and one forced fumble ... 11/23 vs. DET: Tied club's single-game record with three interceptions, earning NFC Defensive Player of the Week honors ... 12/7 vs. SEA: Totaled seven tackles and one sack ...

2002: Stepped in as a rookie and played in all 16 games with seven starts ... Led the team with 12 passes defensed ... Finished with 44 tackles, one forced fumble, one fumble recovery and one interception ... Added 12 special teams tackles ... Had five solo tackles on 9/15 vs. BUF and 12/12 at NO ... 9/29 at SEA: Recovered a fumble by Seahawks' punter Jeff Feagles that set up a Vikings TD ... 11/17 vs. GB: Earned first career start and finished with four tackles and one pass defensed ... 12/29 at DET: Started in season-finale and recorded first career interception and first career forced fumble.

COLLEGE: Three-year starter for North Carolina State at free safety and cornerback ... Also excelled on special teams ... Started 10 of 11 games as a senior at right cornerback ... Moved from free safety to right cornerback prior to junior season ... Started all 12 games at free safety as sophomore ... Led team as a sophomore and ranked fifth in the ACC with a careerhigh 131 tackles, the best single-season total by a Wolfpack player since 1994 ... Majored in sociology.

PERSONAL: Single ... Resides in Raleigh, N.C. ... Attended Southwest Guilford High (High Point, N.C.) ... Selected as Piedmont Triad 3A 1997 Player of the Year ... Named to Raleigh News and Observer Carolinas' Top 25 prospect recognition ... Played in 1997 Shrine Bowl Game ... Participates in charity golf tournaments ... Enjoys reading to kids and visiting elementary schools ... Supports the Jacksonville Jaguars Foundation Playbooks reading initiative ... Participates in charitable efforts of his teammates ... Supports and attends team sponsored events including Draft Day Fan Fest and annual Jaguars golf tournament ... Full name: Brian Williams.

42.5	
2000	
125	4

BRIAN WILLIAMS' REGULAR SEASON STATISTICS

TACKLES	GP/GS	TKL	SOLO	ASST	ST	SACKS	FF	FR
2002 Minnesota	16/ 7	44	38	6	12	0.0	1	1
2003 Minnesota	16/16	80	63	17	13	3.0	2	0
2004 Minnesota	16/16	92	71	21	2	0.0	2	0
2005 Minnesota	14/ 9	46	40	6	9	1.0	2	0
2006 Jacksonville	15/15	63	47	16	6	0.0	1	0
2007 Jacksonville	14/14	71	51	20	0	0.0	1	0
NFL totals: 6 years	91/77	396	310	86	42	4.0	9	1
Jaguars totals: 2 yrs	29/29	134	98	36	6	0.0	2	0
INTERCEPTIONS	GP/GS	NO	YDS	AVG	LG	TD		
2002 Minnesota	16/ 7	1	2	2.0	2	0		
2003 Minnesota	16/16	5	205	41.0	77	0		
2004 Minnesota	16/16	2	14	7.0	14	0		
2005 Minnesota	14/9	4	59	14.8	31	0		
2006 Jacksonville	15/15	1	4	4.0	4	0		
2007 Jacksonville	14/14	3	10	3.3	6	0		
NFL totals: 6 years	91/77	16	294	18.4	77	0		
Jaquars totals: 2 vrs	29/29	4	14	3.5	6	0		

ADDITIONAL STATISTICS: Returned a lateral 50 yards on interception on 10/5/03 at Atlanta

BRIA	N WILLIA	MS'	POSTSE	ASON S	1/:1/6	STICS		
TACKLES	GP/GS	TKL	SOLO	ASST	ST	SACKS	FF	FR
2004 Minnesota	2/2	12	10	2	0	0.0	0	0
2007 Jacksonville	2/2	10	7	3	0	0.0	0	0
NFL totals: 6 years	4/ 4	22	17	5	0	0.0	0	0
INTERCEPTIONS	GP/GS	NO	YDS	AVG	LG	TD		
2004 Minnesota	2/ 2	1	0	0.0	0	0		
2007 Jacksonville	2/ 2	0	0	0.0	0	0		
NFL totals: 6 years	4/ 4	1	0	0.0	0	0		



GAMES PLAYED/STARTED: 2001 (16/16), 2002 (5/5), 2003 (16/16), 2004 (16/16), 2005 (16/16, 1/1), 2006 (16/16), 2007 (15/10, 2/2)

NFL TOTALS: 100 games, 95 starts

POSTSEASON TOTALS: 3 games, 3 starts

TRANSACTIONS: Originally drafted in the second round (43rd overall) of the 2001 draft.

PRO: Eighth-year veteran who has ability to play both guard and tackle, making 85 starts at RT, 2 at LT and 8 at RG ... Resigned with the Jaguars in the offseason ... Has started 95 of 100 games including 64 consecutive and every game in five of seven seasons ... Played major role on offensive line that helped Jaguars rush for the two highest single-season totals in franchise history the last two seasons including a single-season franchise record 2,541 rushing yards in 2006 ... Part of an offensive line that led Jaguars to a franchise-record 375 rushing vards against Indianapolis on Dec. 10, 2006. Jaguars surpassed the previous high of 244 rushing yards on Dec. 3, 2000 against Cleveland ... Member of offensive line in 2003 that allowed the fewest sacks in team history (23) and helped FredTaylor rush for a teamrecord 1,572 yards ... Second-round draft choice who started all 16 games in 2001

and 2003 and first five games of 2002 before suffering a season-ending leg injury ... Became only fourth Jaguar to start every game in his rookie season ... Was the fourth offensive tackle drafted in 2001 ...

2007: Started 10 of 15 games (2 at left tackle, 8 at right guard) ... Part of offensive line that allowed only 31 sacks, the third-fewest in team history ... Jaguars ranked second in the NFL with 2,391 rushing yards (149.4 avg.), the second-most in team history ...Streak of 64 consecutive starts at RT ended on opening day ... Saw action on special teams on 9/9 vs. TEN and 9/16 vs. ATL ... 9/23 at DEN: Saw action at left tackle when Khalif Barnes left the game in the second quarter with an ankle injury ... 10/7 at KC: Started at left tackle for the first time in his career after making 85 starts at right tackle ... Saw action on special teams on 10/14 vs. HOU and 10/22 vs. IND and dressed but did not play on 10/28 at TB ... 11/4 at NO: Started at left tackle but moved to right guard after Chris Naeole left with a quadriceps injury. Did not miss a snap ... Started final eight regular season games at right guard for Naeole ... Member of offensive line that did not allow a sack in backto-back games for the first time in franchise history as they accomplished the feat on 12/9 vs. CAR and 12/16 at PIT ... 1/5 at PIT: Started at right guard and did not miss a snap in AFC Wild Card Game ... 1/12 at NE: Started at right guard and did not miss a snap in AFC Divisional Playoff Game ...

2006: Started all 16 games at right tackle for the fourth consecutive season ... Did not miss a snap in 14 games ... Jaguars set a single-season franchise record for rushing yards with 2,541 as they averaged 158.8 yards per game ... Helped pave the way for a franchise record 5.0yard rushing average ... As a unit, the Jaguars allowed only 30 sacks ... 12/10 vs. IND: Part of an offensive line that led Jaguars to a franchise-record 375 rushing yards, one of two 200-yard rushing games. Jaguars surpassed the previous high of 244 rushing yards on Dec. 3, 2000 against Cleveland ...

2005: Started all 16 games at right tackle for the fourth time in five seasons ... Played major role on offensive line that helped Jaguars rush for 1,959 yards and 18 touchdowns ... Jaguars quarterbacks were sacked only 32 times for the second consecutive season ... Helped a Jaguars running back rush for 100 yards in six of the last 12 games. Fred Taylor had three Greg Jones had two and games, LaBrandonToefield had one. Jaguars averaged 141.9 rushing yards a game during that stretch ... 9/25 at NYJ: Missed final three plays of overtime with a leg injury ... Part of an offensive line that did not allow any sacks on 10/9 vs. CIN, 11/27 at ARI and 12/11 vs. IND ... 1/7 at NE: Started at right tackle in AFC Wild Card Game ...

2004: Started all 16 games for the third time in four seasons ... Anchored offensive line that gave up only 32 sacks all year and paved the way for Jaguars to rush for 1,850 yards ... 10/3 vs. IND: Missed only action of the season as he sat out a guarter when he had cramps in the second half ... 11/14 vs. DET: Helped the offense rush for 239 yards ... 12/12 vs. CHI: Started his 50th game and was one of five offensive linemen that did not allow a sack. Received a game ball for his performance against Pro Bowler Adewale Ogunleye ... 12/19 at GB: Helped the offense rush for 197 yards ...

2003: Started all 16 games for the second time in three seasons ... Played every offensive snap during season except two in season finale at Atlanta on Dec. 28 when his shoe came off ... Member of an offensive line that allowed fewest sacks in team history with 28 allowed, while blocking for a rookie quarterback in Byron Leftwich ...

2002: Started first five games before a broken leg ended his season ... Played every offensive snap in first two games ... 9/29 vs. NYJ: Left game in fourth guarter with heat cramps. Marked first time in 19 NFL games that he did not play every snap ... 10/6 vs. PHI: Started and played all but two plays because of heat cramps ... 10/13 at TEN: Suffered broken right leg in first guarter and was placed on injured reserve the next day and underwent surgery on Oct. 14 ...

2001: Started all 16 games at right tackle ... Won starting job on first day of training camp and played every offensive snap ... One of seven players on offense and 10 on team to start every game ... Fourth Jaguars rookie to start all 16 games ... 9/9 vs. PIT: Started at right tackle in first NFL game, becoming one of only 10 Jaguars rookies to start on opening day ... 12/23 at MIN: Received an offense game ball after team rushed for 214 yards (third most in team history) ... Drafted in the second round, the 43rd choice overall and the fourth offensive tackle selected following Leonard Davis, Kenyatta Walker and college teammate Jeff Backus.

COLLEGE: Started every game as a senior after playing as a reserve for two years ... Played on defensive line as a freshman

Press' "Best of the Midwest" list ... Named All-America by Street & Smith's, Gatorade and Reebok as a senior ... First-team All-USA by USAToday ... Three-vear starter as a two-way lineman ... Made 283 tackles and 31 sacks during his career, adding 31 forced fumbles and 15 deflected passes ... Recorded 102 tackles as a senior while making 11 sacks ... Also lettered four times on volleyball team ... Attended classes in 2007 at the Stanford School of Business as part of the NFL Business Management and Entrepreneurial program ... Spent 2005 offseason as an intern for Merrill-Lynch in Jacksonville ... Partnered with Dignity U Wear in 2006-07 ... Supports numerous team-related community causes. including Gift of Life Blood Drive, Habijax, Operation Blessing and Jaguars Taste of NFL dinner ... Makes visits to local schools ... Supports Jaguars Foundation's Playbooks

and served as co-host of 2008 Straight Talk

program... Recipient of 2005 Community Champion Award and spokesman for

Prostate Awareness ... Member of the

Jaguars HabiJax build team ... Nickname: Big

Mo ... Full name: Maurice Carlos Williams.

best offensive lineman in the country by

Super Prep and second overall on Detroit Free

before being converted into an offensive lineman ... Played on an offensive line with first-round draft picks Steve Hutchinson and Jeff Backus, and blocked for Anthony Thomas, Chicago's second-round pick ... Played in Citrus Bowl as a junior and senior ... All-Big Ten Conference honorable mention as a senior in 2000 ... Shared the Hugh Rader Award, given annually to school's top offensive lineman, with tackle Jeff Backus ... Moved into starting lineup at right tackle and was one of the major reasons for team's rushing success (220.2 yards per game) ... Played in every game as a junior with second unit at right offensive tackle, entering after first play of each game (also saw action at right guard) ... Converted to offensive line from defensive tackle in 1998 preseason, playing in five games ... Shifted to right guard, playing final five games ... Played in five games as a reserve defensive end/tackle, making one tackle ... Graduated in 2001 with a degree in sports management and communications.

PERSONAL: Married (Reulonda) with son. Mason ... Lives in Jacksonville ... Attended Pershing High in Detroit, where he was chosen first-team All-America and rated the sixth-



GAMES PLAYED/STARTED: 2004 (16/15), 2005 (16/7, 1/0), 2006 (16/14), 2007 (15/6, 2/0) NFL TOTALS: 63 games, 42 starts POSTSEASON TOTALS: 3 games, 0 starts TRANSACTIONS: Originally drafted in the first round (ninth overall) of the 2004 draft.

PRO: Former first round pick is coming off the best season of his career ... Has played in 63 games with 42 starts for the Jaguars since being selected with the ninth overall pick in 2004 draft ... Has missed only one game in four seasons ... Career totals include 152 receptions for 1,958 yards and 15 touchdowns ... Set the franchise single-season record with 10 touchdown receptions in 2007, surpassing the previous high of eight set by Jimmy Smith in three different seasons (1998, 2000, 2001) ... Ranked third in team history with 15 career touchdown receptions, trailing only Jimmy Smith (67) and

Keenan McCardell (30) ... Had two touchdowns receptions of 50-plus yards in 2007, marking only the second player in team history to accomplish the feat (Keenan McCardell, 1998) ... Led team in 2007 with 11 receptions of 20-plus yards ... Led team in 2006 with a career-high 52 receptions and had a career-high 629 receiving yards in 2007 ... Started 15 games as a rookie, more than any other rookie receiver in team history ... Highest drafted receiver in team history ... One of two foreign born players on the roster (Rob Meier, Vancouver, British Columbia) ...

2007: Played in 15 games with six starts

R. WILLIAMS

A

63

32

career-high 629 yards and 10 touchdowns ... Set franchise single-season record with 10 touchdown receptions, surpassing Jimmy Smith who had eight in 1998, 2000 and 2001 ... Ranked tied for fifth in AFC receiving touchdowns and third with 16.6 per yards reception average Concluded the regular season with a touchdown reception in four consecutive games, the longest streak in team history ... Led team in receiving vards and in receptions of 20-plus yards with 11 ... Joined Keenan McCardell (1998) as the only players in franchise history to record two touchdown receptions of 50-plus yards in a season ... 10 touchdowns tied Maurice Jones-Drew for team-lead ... Of his 38 receptions, 29 were for first downs ... 9/9 vs. TEN: Was inactive and ended a streak of 48 consecutive games played ... 9/16 vs. ATL: Saw extensive action and made game-winning 14-yard touchdown catch from David Garrard in the fourth guarter ... 9/23 at DEN: Scored on a three-yard touchdown reception in the second quarter ... 10/14 vs. HOU: Led team with five receptions for 28 yards and had a nine-yard touchdown catch in the third quarter ... 11/4 at NO: Recorded his first career 100-yard receiving game as he finished with six receptions for 128 yards and a touchdown. Hooked up with Quinn Gray for a career-long 80-yard touchdown in the first quarter, the second-longest pass play in team history and sixthlongest in the NFL in 2007... 11/11 at TEN: Made first start of the season and had one reception for 13 yards ... 11/18 vs. SD: Led team with 62 yards on two receptions in starting role. Caught a 36-yard touchdown pass from Garrard in the second quarter and had a 26-yard reception that led to another score ... 11/25 vs. BUF: Took a short pass from Garrard and raced 59 yards for a touchdown in the fourth quarter ... 12/2 at IND: Started and registered four receptions for 69 yards (17.3) avg.) ... 12/9 vs. CAR: Started and led team with five receptions and 90 receiving yards, including a 22-yard touchdown in the first quarter. Finished with three receptions of 20-plus yards ... 12/16 at PIT: Scored on a three-yard pass for his only reception. Tied Jimmy Smith (1998, 2000, 2001) for the most touchdown catches in team history in a season with eight ... 12/23 vs. OAK: Set franchise single-season record with his ninth touchdown reception of the season on a nineyard pass from Gray ... 12/30 at HOU: Started in regular season finale and had three receptions for 37 yards and one

Finished with 38 receptions for a

touchdown. Scored on a 22-yard pass from Gray in the first quarter and became the first Jaguars receiver to have 10 touchdown receptions in team history ... 1/5 at PIT: Recorded two receptions for 23 yards in AFC Wild Card Game ... 1/12 at NE: Made one reception for 25 yards in AFC Divisional Game ...

2006: Started 14 of 16 games ... Posted then career-highs in receptions (52) and receiving yards (616) along with four touchdowns ... Led team in receptions and ranked second in receiving yards ... Recorded 16 receptions in the first three games, the most by a Jaguar to start the season since 2002 ... 9/10 vs. DAL: Opened the season with six receptions for 47 yards and one touchdown ... 9/18 vs. PIT: Registered a career-high eight receptions for 95 yards, including a then career-long of 48 yards ... 10/1 at WAS: Registered first career two-touchdown game as he caught four passes for 94 yards including three 20-plus receptions (35, 33t, 21t) ... 10/8 vs. NYJ: Led team with four receptions for 53 yards and a touchdown ... 11/20 vs. NYG: Had a rush for 10 yards ... 12/3 at MIA: Recorded five receptions for 43 yards ... 12/10 vs. IND: Finished with a team-high three receptions for 16 yards ... 12/17 at TEN: Led team with 88 vards on four receptions with a long of 35 yards ... 12/31 at KC: Finished with six receptions for 90 yards in season-finale ...

2005: Played in all 16 games with seven starts ... Ranked fourth on the team with 35 receptions for 445 yards ... 9/11 vs. SEA: Started in season-opener and had four receptions for 41 yards ... 9/18 at IND: Recorded four receptions for 38 yards in starting role ... 9/25 at NYJ: Started and registered season-high five receptions for 54 yards ... 10/9 vs. CIN: Had one rush for 10 vards on a reverse along with two receptions for 41 yards ... 10/16 at PIT: Grabbed three receptions for 50 yards, including a season-long 41-yard reception in the third quarter that set up a Jaguars score ... 10/30 at STL: Missed majority of the game after suffering a concussion ... 12/18 vs. SF: Recorded four receptions for season-high 65 yards ... 1/7 at NE: Saw action as third WR in AFC Wild Card Game and had four receptions for 56 yards ...

2004: Played in all 16 games and started 15, which tied Kevin Hardy for the sixthmost starts for a rookie in team history ... Ranked fifth on team with 27 receptions for 268 yards and a score ... Added two

two-point conversions in two Jaguars wins on 9/26 at TEN and 10/17 vs. KC ... 10/31 at HOU: Caught season-high five passes ... 12/12 vs. CHI: Had best game of the season with four receptions for 62 yards along with a six-yard touchdown catch ... 1/2 at OAK: Ended 15-game starting streak when team opened up with a one-wide receiver set.

COLLEGE: Declared for the 2004 NFL Draft on December, 15, 2003 as a junior ... The most decorated prep recruit in school history continued to reap postseason honors at Washington ... Born overseas in Germany, moving to Tacoma, Washington as a child, earning Associated Press State Player of the Year and unanimous All-America honors at Lakes High ... Re-wrote most of the school's receiving records ... Started 32 of 36 games, hauling in 238 passes for 3,536 yards and 22 TDs, shattering the previous school records of 138 catches by Paul Skansi (1979-82) and 2,093 yards by Mario Bailey (1988-91) ... 22 touchdown catches are surpassed only by Bailey's 26 in school annals ... Only player in school history to gain over 1,000 yards receiving twice in a career and only player in school history to gain over 900 yards receiving in a season three times ... Added All-Conference first-team honors as a junior and sophomore ... Shared team Offensive Most Valuable Player honors with Charles Frederick ... Majored in psychology.

PERSONAL: Single ... Lives in Lakewood, Wash. ... Attended Lakes (Tacoma, Wash.) High, earning Washington's AP State Player of the Year honors ... Led Lakes to the state championship game with 45 catches for 881 vards and 16 touchdowns ... Also rushed 34 times for 512 yards and seven scores, and made eight interceptions on defense ... Supports teammates community efforts and team initiatives ... Participates in a variety of community outreach activities ... Helped out at a local YMCA where he along with other teammates helped pass out sporting goods equipment to the youth ... Makes frequent visits to local children's hospital ... Supports and attends team related events like Draft Day Fan Fest, Operation Blessing, Jaguars Taste of the NFL and the Foundation Jacksonville Jaguars Playbooks reading initiative ... Full name: Reginald Williams, Jr.

REGGIE	WILLIAM	S' REG	ULAR SE	ASON ST	ATISTIC	S	
RECEIVING	GP/GS	NO	YDS	AVG	LG	TD	
2004 Jacksonville	16/15	27	268	9.9	26	1	
2005 Jacksonville	16/ 7	35	445	12.7	41	0	
2006 Jacksonville	16/14	*52	616	11.8	48	*4	
2007 Jacksonville	15/6	38	629	16.6	*80t	#10	
NFL totals: 4 years	63/42	152	1,958	12.9	80t	15	_
RUSHING	GP/GS	NO	YDS	AVG	LG	TD	
2004 Jacksonville	16/15	0	0	0.0	0	0	
2005 Jacksonville	16/ 7	2	3	1.5	10	0	
2006 Jacksonville	16/14	7	33	4.7	10	0	
2007 Jacksonville	15/6	1	8	8.0	8	0	
NFL totals: 4 years	63/42	10	44	4.4	10	0	

ADDITIONAL STATISTICS: 2 2-pt. conversions in 2004

* Team leader # Team record

REGO	GIE WILLIA	MS' PO	DSTSEAS	ON STAT	ISTICS		
RECEIVING	GP/GS	NO	YDS	AVG	LG	TD	
2005 Jacksonville	1/ 0	4	56	14.0	24	0	
2007 Jacksonville	2/ 0	3	48	16.0	25	0	
NFL totals: 4 years	3/ 0	7	104	14.9	25	0	

REGGIE WILLIAMS' REGULAR SEASON SINGLE-GAME CAREER HIGHS

Receptions: 8 (9/18/06 vs. Pittsburgh)

Receiving yards: 128 (11/4/07 at New Orleans) Longest reception: 80t (11/4/07 at New Orleans) Most receiving touchdowns: 2 (10/1/06 at Washington)

	REGGIE WILLIAM	IS' 100-YAF	RD RECE	IVING G	AMES	
DATE	OPPONENT	REC	YDS	AVG	LG	TD
11/4/07	at New Orleans	6	128	21.3	80t	1





6-1 • 203 LBS. • SOUTH CAROLINA • EXP. 4TH YEAR BORN APRIL 30, 1983 • AIKEN, SOUTH CAROLINA ACQ. TRADE 2008 (MINNESOTA)

GAMES PLAYED/STARTED: 2005 (14/3), 2006 (14/11), 2007 (11/8)

NFL TOTALS: 39 games, 22 starts

POSTSEASON TOTALS: 0 games, 0 starts

TRANSACTIONS: Originally drafted by Minnesota in the first round (7th overall) of the 2005 draft ... Acquired by Jacksonville via trade with Minnesota on 2/29/08.

PRO: Speedy receiver who has played in 39 games with 22 starts over three seasons with Minnesota ... Former seventh overall pick in 2005 draft, the highest drafted wide receiver in Vikings history ... Career totals include 79 receptions for 1,067 yards and three touchdowns ... Also sees action as a kickoff returner with 43 career returns for 903 yards (21.0 avg.) ... Added five rushes for 57 yards ... Two of his three career touchdown receptions have been for 50plus yards ... Posted career-best numbers in 2006 with 37 receptions for 455 yards ... Joins former Green Bay Packer star Sterling Sharpe (1988) as the only first round wide receivers selected from South Carolina, both going with the 7th overall pick ... Entered NFL Draft following his junior season ... Scored 13 touchdowns and averaged 19.3 vards per reception as a three-year starter at South Carolina ...

2007: Played in 11 games with eight starts ... Recorded 18 receptions for 240 yards with a 60-yard touchdown reception ... Nine of his receptions resulted in first downs ... Ranked second on team with 17 kickoff returns for 387 yards (22.8 avg.) with a long of 56 yards ... Added two rushes for 29 yards with a long of 26 yards ... Was inactive for five games ... 9/9 vs. ATL: Had two receptions for 19 yards in season-opener ... 9/16 at DET: Made two receptions for 23 yards and had a career-long 56-yard kickoff return ... 10/14 at CHI: Made two receptions for a season-high 69 yards with a career-long 60-yard touchdown reception from Tarvaris Jackson ... 10/22 vs. PHI: Returned season-high four kickoffs for 99 vards ... 11/18 vs. OAK: Caught three passes for 34 yards and went over the 1,000yard career receiving mark ... 12/23 vs. WAS: Finished with season-high five receptions for 39 yards ...

2006: Played in 14 games with a careerhigh 11 starts ... Totaled 37 receptions for 455 yards ... Ranked third on team in receiving yards ... Also returned 14 kickoffs for 324 yards (23.1 avg.) with a long of 44 yards ... Added three rushes for 28 yards ... 9/11 at WAS: Started season-opener and finished with 77 receiving yards. Also had 44-yard kickoff return in the game ... 9/17 vs. CAR: Recorded first career 100-yard receiving game with six receptions for 102 yards ... 12/17 vs. NYJ: Tied season-high and career-high with six receptions for 74 yards ... Was inactive on 12/3 at CHI and 12/31 vs. STL ...

2005: Finished with 24 receptions for 372 yards as a rookie, the third-most receiving yards by a NFC rookie ... Played in 14 games with three starts ... Had two receptions of 50-plus yards ... Added 12 kickoff returns for 192 yards (16.0 avg.) ... 9/18 at CIN: Recorded first career reception and had three touches of 20-plus yards with catches of 23 and 21 yards and a 25-yard kickoff return ... 9/25 vs. NO: Scored first career touchdown on a 53-yard pass from Daunte Culpepper and finished with 83 receiving yards ... 10/2 at ATL: Finished with four receptions for 39 yards with a 16yard touchdown reception ... 11/21 at GB: Posted first career rush for an eight-yard gain ... Was inactive on 11/27 vs. CLE and 12/4 at DET ... 12/25 at BAL: Recorded season-long 56-yard reception from Brad Johnson.

COLLEGE: Three-year starter ... Declared for the NFL Draft following his junior season ... Played under legendary coach Lou Holtz and was on his final team in 2004 before his retirement ... Ranked third in school history with six career 100-yard receiving games ... Career totals included 91 receptions for 1,754 yards and 13TDs ...

Named first-team All-SEC as a junior after leading the conference in touchdown receptions (7) and receiving yards per game (83.5) ... Finished with 835 receiving yards, the fourth-highest single-season total in school history ... Set a schoolrecord and tied conference mark with a 99yard touchdown reception against Virginia ... Had 31 receptions for 428 yards and two touchdowns as a sophomore ... Led team in receiving yards (491) and touchdowns (4) as a true freshman ... Named to SEC All-Freshman team ... Majored in hotel, restaurant and tourism management.

PERSONAL: Married in 2007 offseason ... Attended Silver Bluff High (S.C.) ... Played on back-to-back state championship teams

... All-State honoree and finalist for South Carolina Mr. Football as a senior ... Also lettered in track where he won state titles in the 100 and 200 meters as a junior and senior ... Grew up in large family with nine siblings in Jackson, S.C., population 1,600 ... Older sister is a graduate of the U.S. Naval Academy and older brother is a career U.S. Marine ... Biological father died in August 2004 after battling Lou Gehrig's Disease .. Mentored as a youth and taken into home of his godfather, Douglas Bates ... Suffered severe burns over 17 percent of his body as an eight-year old due to a childhood accident ... Remains active with New Beginning Ministry in hometown ... Full name: Troy Williamson.

TROY WILL	IAMSON'S	S REGU	JLAR SEA	SON STA	TISTIC	\$
RECEIVING	GP/GS	NO	YDS	AVG	LG	TD
2005 Minnesota	14/ 3	24	372	15.5	56	2
2006 Minnesota	14/11	37	455	12.3	46	0
2007 Minnesota	11/8	18	240	13.3	60t	1
NFL totals: 3 years	39/22	79	1,067	13.5	60t	3
KICKOFF RETURNS	GP/GS	NO	YDS	AVG	LG	TD
2005 Minnesota	14/ 3	12	192	16.0	28	0
2006 Minnesota	14/11	14	324	23.1	44	0
2007 Minnesota	11/8	17	387	22.8	56	0
NFL totals: 3 years	39/22	43	903	21.0	56	0

ADDITIONAL STATISTICS: 3 rushes for 28 yards (11 long) in 2005; 2 rushes for 29 yards (26 long) in 2007



GAMES PLAYED/STARTED: 2003 (15/1), 2004 (4/3), 2005 (16/6, 1/0), 2006 (16/10), 2007 (11/6)

NFL TOTALS: 62 games, 26 starts POSTSEASON TOTALS: 1 game, 0 starts

TRANSACTIONS: Originally drafted in the fourth round (104th overall) of the 2003 draft.

PRO: Veteran tight end who has played in 62 career games with 26 starts ... Missed final five games and both playoff games in 2007 after suffering knee injury ... Career totals include 92 receptions for 815 yards and nine touchdowns ... Posted career-best numbers in 2006 with 39 receptions for 353 yards and three touchdowns ... Ranks third in receiving in Jaguars history for tight ends behind Kyle Brady and Pete Mitchell ... Played in only four games in 2004 due to back injury ... Second-highest drafted tight end ever by the Jaguars (2006, Marcedes Lewis, first round) ...

2007: Played in 11 games with six starts ... Totaled 17 receptions for 123 yards and one touchdown ... Suffered torn ACL against Buffalo on Nov. 25 and missed the final five regular season games and both playoff contests ... 10/14 vs. HOU:

Recorded one-yard touchdown reception ... 10/28 at TB: Had one kickoff return for 29 yards ... 11/11 at TEN: Tied for team-high with three receptions for 13 yards ... 11/18 vs. SD: Led team with five receptions for 47 yards including a career-long reception of 36 yards ... 11/25 vs. BUF: Had two receptions for 12 yards before suffering knee injury in the second quarter ...

2006: Played in all 16 games for the second consecutive season with a careerhigh 10 starts ... Finished with career-high receiving numbers as he had 39 receptions for 353 yards and three touchdowns ... Selected to USA Today All-Joe Team which goes to the players and coaches who have overachieved and are often overlooked ... 10/1 at WAS: Led team with five receptions for 53 yards including a season-long 23-yarder ... 10/8 vs. NYJ: Had one-yard touchdown reception from Byron Leftwich ... 11/20 vs. NYG: Posted four receptions for 54 yards in Monday night game ... 12/3 at MIA: Hooked up with David Garrard for 16-yard touchdown reception ... 12/17 at TEN: Finished with team-high five receptions for 27 vards ...

2005: Played in all 16 games for the first time in his career and made six starts ... Ranked second among Jaguars' tight ends with 13 receptions for 120 yards. and led group with two touchdowns ... 10/9 vs. CIN: Scored on the Jaguars' first possession on a 26-yard touchdown pass from Byron Leftwich ... 12/4 at CLE: Started at tight end and recorded two receptions for nine vards and one touchdown. Scored on a nine-yard pass from David Garrard in the third quarter ... 12/11 vs. IND: Posted season-high four receptions for 21 yards ... 1/7 at NE: Saw action at tight end in AFC Wild Card Game, but did not record a catch ...

2004: Played in four games with three starts ... Inactive in 10 games because of a back injury and was placed on injured

reserve on Dec. 21 ... Finished season with 10 receptions for 69 yards and one touchdown ... **9/26 at TEN**: Set seasonhighs with five receptions for 30 yards and a score ...

2003: Played in 15 games, starting one as a rookie ... Had 13 receptions for 150 yards and two touchdowns ... Added four special teams tackles ... 9/14 vs. BUF: Had touchdown reception in home-opener ... 10/26 vs. TEN: Made first career start and caught three passes for 23 yards and a score.

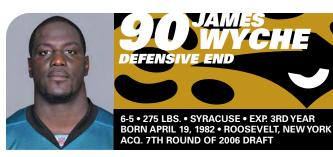
COLLEGE: Used mostly in two-tight end formations until taking over as the starter as a junior ... Had career totals of 53 receptions for 694 yards and seven touchdowns in 37 games ... Played in two bowl games: 2002 Seattle Bowl, 2001 Fiesta ... All-Conference second-team selection as a junior ... Started every game, finishing second on team with 41 receptions for 568 yards and six touchdowns ... Also had one rushing score ... Can get deep, as evidenced by 50-yardTD catch ... Caught 12 passes for 126 yards and one touchdown as a sophomore, seeing action in every game ... Majored in economics.

PERSONAL: Single with son, Damon ... Lives in Los Angeles ... Attended Sylmar (Calif.) Magnet High ... All-City honoree and Valley Pac-Eight League MVP ... Caught 32 passes for 582 yards and six touchdowns as a senior ... As a linebacker, made 72 tackles, forced four fumbles, recovered two fumbles, intercepted two passes and registered 16 sacks ... Serving as mentor through Big Brothers Big Sisters ... Participates in a variety of community outreach activities including visits to local Boys & Girls Club and local elementary schools ... Supports and attends team sponsored events like Operation Blessing, Food Drive Kick-off and Jaguars Taste of the NFL dinner ... Participates in charity golf tournaments ... Last name pronounced: RYE-ster ... Full name: George Fredrick Wrighster III.

GEORGE WI	RIGHSTER	III'S R	EGULAR S	SEASON	STATIST	TICS
RECEIVING	GP/GS	NO	YDS	AVG	LG	TD
2003 Jacksonville	15/ 1	13	150	11.5	30	2
2004 Jacksonville	4/ 3	10	69	6.9	12	1
2005 Jacksonville	16/ 6	13	120	9.2	27	2
2006 Jacksonville	16/10	39	353	9.1	23	3
2007 Jacksonville	11/6	17	123	7.2	36	1
NFL totals: 5 years	62/26	92	815	8.9	36	9

ADDITIONAL STATISTICS: Special teams tackles: 4 in 2003, 4 in 2004; 2 kickoff returns for 35 yards (29 long) in 2007

GEORGE	WRIGHST	er III's	POSTSE	ASON ST	ATISTIC	5	
RECEIVING	GP/GS	NO	YDS	AVG	LG	TD	
2005 Jacksonville	1/ 0	0	0	0.0	0	0	



GAMES PLAYED/STARTED: 2006 (0/0), 2007 (IR)

NFL TOTALS: 0 games, 0 starts

POSTSEASON TOTALS: 0 games, 0 starts

TRANSACTIONS: Originally drafted in the seventh round (213th overall) of the 2006 draft.

PRO: Missed the entire 2007 season after being placed on injured reserve with a groin injury suffered in the final preseason game ... Drafted by the Jaguars with the first of two seventh-round picks in 2006 draft ... Spent first 10 weeks on the practice squad as a rookie before being activated to 53-man roster ... Four-year starter at Syracuse ... Only third player from Syracuse drafted by the Jaguars (Donovin Darius. 1998 and Mark Baniewicz, 2000) ...

2007: Was placed on injured reserve on Sept. 1 with a groin injury suffered in final preseason game against Washington ... Played in all four preseason games and had 13 tackles, one sack and one forced fumble ...

2006: Spent first 10 weeks on practice squad before being activated to 53-man roster on Nov. 15 ... Was inactive for seven games.

COLLEGE: Four-year starter ... Ranked

fifth on the school's all-time tackles list by a down lineman with 203 ... Started all 11 games as a senior and led club's defensive linemen with 58 tackles and led team with four forced fumbles ... Totaled 68 tackles and 5.5 sacks as a junior ... Started all 12 games as a sophomore and finished with 37 tackles, four tackles for loss and two sacks ... Played in nine games as a redshirt freshman and made 40 tackles, 4.5 tackles for loss and 1.5 sacks ... Graduated with a degree in child family studies.

PERSONAL: Single ... Lives in Roosevelt, N.Y. ... Attended Roosevelt (N.Y.) High ... Was all-state and Newsday All-Long Island selection ... Finished career with 162 tackles, 34 sacks, two blocked punts and two interceptions ... Two-year starter ... Played tight end as a senior and recorded 11 receptions for 372 yards and six touchdowns ... Active participant of the Jaguars Rookie Club in 2006 ... Full name: James Joseph Wyche.

THE TEMPERATURE GAUGE

		WARME	ST GAME	≣S	COLDEST GAMES						
h	ГЕМР	DATE	OPP	RESULT	TEMP	DATE	OPP	RESULT			
	88	9/16/07	vs. ATL	W 13-7	9	12/17/00	at CIN	L 14-17			
	88	9/6/98	at CHI	W 24-23	12	12/19/04	at GB	W 28-25			
	88	9/20/98	at TEN	W 27-22	23	12/23/00	at NYG	L 25-28			
	87	9/8/96	vs. HOU	L 27-34	24	1/7/05	at NE	L 28-3			
	87	9/29/02	vs. NYJ	W 28-3	25	12/14/03	at NE	L 13-27			
	87	10/602	vs. PHI	W 28-25	26	1/10/99 *	at NYJ	L 24-34			
	86	9/14/03	vs. BUF	L 38-17	27	1/12/97 *	at NE	L 6-20			
	86	9/9/07	vs. TEN	L 10-13	28	12/4/05	at CLE	W 20-14			
	* [Playoff ga	me								

6-3 • 256 LBS. • WAKE FOREST • EXP. 10TH YEAR BORN MARCH 9, 1976 • CLEVELAND, OHIO ACQ. VETERAN FREE AGENT 2001

GAMES PLAYED/STARTED: 1999 (13/0), 2000 (16/0), 2001 (16/0), 2002 (16/0), 2003 (16/0), 2004 (16/0), 2005 (16/0, 1/0), 2006 (16/0), 2007 (16/0, 2/0)

NFL TOTALS: 141 games, 0 starts JAGUARS TOTALS: 112 games, 0 starts POSTSEASON TOTALS: 3 games, 0 starts

TRANSACTIONS: Originally signed as an undrafted rookie free agent by San Francisco on 4/23/99 ... Traded to Washington from San Francisco on 4/17/00 ... Waived by Washington on 3/14/01 ... Signed by Jacksonville as a veteran free agent on 8/13/01.

PRO: One of NFL's best long snappers and a reserve tight end ... Broke the Jaguars' team record with his 97th consecutive game played in Week One last season surpassing Bryan Barker (96 games) ... Has played in 141 career games and 112 with Jacksonville ... Became fourth active player and 10th in team history to play in 100 games as a Jaguar on Oct. 7, 2007 at Kansas City ... Signed as undrafted free agent by San Francisco in 1999 and spent two seasons with 49ers ... Joined team midway through 2001 training camp and took over all snapping duties for entire season ... Has missed only three games in nine

2007: Played in all 16 games for the eighth straight season with the last seven in Jacksonville ... Saw action at LS in both playoff contests ... Holds team record for most consecutive games played with 112 games. Surpassed Bryan Barker's mark of 96 games in Week One ... Recorded two special teams tackles ... 9/9 vs. TEN: Saw action at LS and broke the Jaquars' team record with his 97th consecutive game played surpassing Bryan Barker (96 games) ... 10/7 at KC: Played in his 100th career game in Jacksonville becoming 10th player in team history to do so ... 12/16 at PIT: Saw action at LS and recorded one special teams tackle. Played in his 110th career game in Jacksonville. ... 12/23 vs. OAK: Played in his 140th career game ...

2006: Served as team's long snapper for placekicks and punts for all 16 games for the sixth consecutive season ... Finished

with four special teams tackles ... 9/10 vs. DAL: Recorded a team-high two solo special teams tackles ... 11/12 vs. HOU: Had one special teams tackle ... 11/20 vs. NYG: Had one special teams tackle ...

2005: Served as team's long snapper for placekicks and punts in 16 games for the fifth consecutive season without missing a game ... Snapped to Josh Scobee for all placekicks and veteran Chris Hanson punted in all 16 games and playoff game ... Recorded two special teams tackles ... 9/18 at IND: Had one special teams tackle ... 10/6 vs. HOU: Played in 100th career game ... 11/20 at TEN: Had one special teams tackle ...

2004: Played as long snapper for placekicks and punts in all 16 games for the fourth consecutive season without missing a game ... Snapped to rookie Josh Scobee for all placekicks and veteran Chris Hanson punted in all 16 games after returning from injury in 2003 ... Snapped for a rookie placekicker for the third-consecutive season (Seth Marler in 2003 and Hayden Epstein in 2002) ... Recorded two special teams tackles ... 12/12 vs. CHI: Played in 90th career game ...

2003: Played as long-snapper for placekicks and punts in all 16 games for the third consecutive season ... Snapped to rookie Seth Marler for all placekicks, but had two punters. Chris Hanson punted in the first five games and Mark Royals played in the final 11 games ...

2002: Played as long snapper for placekicks and punts in all 16 games ... Marked second straight Jaguars season and third consecutive NFL season in which he had not missed a game ... Snapped to Chris Hanson all season (team's punter who held for placekicks), but had four placekickers to work with throughout the year (Hayden Epstein, Tim Seder, Richie Cunningham and Danny Boyd) ... 12/15 at CIN: Only offensive action all season, when he played as second tight end in the goal-line offense ... 12/29 at IND: Made one tackle on special teams ...

2001: Handled all snapping duties for placekicks and punts ... Played in all 16 games for second straight season ... Signed by Jaguars on Aug. 13, midway through training camp ... Made careerhigh five special teams tackles (10/7 at SEA, 10/28 at BAL, 11/18 at PIT, 11/25 vs. BAL, 12/9 at CIN) ... Saw limited action at tight end in two games (12/9 at CIN and 12/23 at MIN) ... Had been waived by Washington Redskins on March 15 ...

2000: Played in all 16 games for first time in career ... Handled long-snapping duties all season for Washington Redskins (138 total snaps) ... Made four special teams tackles ... Acquired by Redskins in a trade with 49ers on Draft Day (April 17) in exchange for TE Eric Johnson ...

1999: Played in 13 games for San Francisco 49ers handling long-snapping duties ... 9/27 at ARZ: Recovered a muffed punt ... 10/4 vs. TEN: Had one special teams tackle ... 12/12 vs. ATL: Suffered a compound dislocation of his left thumb and was inactive for season's final three games ... Signed as an undrafted rookie by 49ers on April 23.

COLLEGE: Four year letterman ... Totaled 25 career receptions for 217 yards ... Saw extensive playing time on special teams as a long snapper ... Graduated in 1999

Saturday, Aug. 9

with a degree in history.

PERSONAL: Married (Rebekah) with twins, Benjamin and Grace ... Lives in Jacksonville ... Attended Cleveland Benedictine High, where he played six different positions during his tenure ... Earned second-team All-State honors as a senior and received Coaches Award for overall effort ... Hosted fifth-annual Celebrity Bowling Classic in 2008 to benefit the Ronald McDonald House where he and his wife are regular visitors ... Partnered with Jacksonville Humane Society in 2008 ... Frequent visitor to Wolfson Children's Hospital where he enjoys visiting and pushing around a snack cart filled with candy, balloons, teddy bears, snacks and drinks each time he visits. The cart is known as the "Wolfie Wagon" ... Supports and attends team sponsored events like HabiJax, Food Drive Kick-off, Jaguars golf tournament and Jaguars Taste of the NFL dinner ... Named the 2003 Jaguars/Morgan Stanley Community Leader of the Year. As a result. the University of Florida Foundation received a \$3,000 donation on his behalf ... Plays an active role in supporting our armed forces both locally and internationally. Spent 10 days in 2004 at Thule Air Base in Greenland visiting with troops, and spearheads an initiative encouraging his teammates to join him in honoring military personnel based in Jacksonville ... On Tuesdays in 2004, he helped construct homes for HabiJax, the world's largest Habitat for Humanity affil-Co-hosted the iate Jaquars Foundation's Straight Talk program, which seeks to reduce teen pregnancy and HIV/AIDS, in collaboration with local affiliates ... Supports Jaguars Foundation's Playbooks ... Full name: Joseph John Zelenka.

NFL STATISTICS: Special teams tackles: 1 in 1999, 4 in 2000, 5 in 2001, 1 in 2002, 5 in 2003, 2 in 2004, 2 in 2005, 4 in 2006; 1 fumble recovery in 1999

1100	DC		N	
HVI	PU	піа	יי או	

First preseason game, Jaguars vs. Falcons

Tuesday, Aug. 20	nosiers cut to 75
Saturday, Aug. 30	Rosters cut to 53
Sunday, Sept. 7	Regular-season opener, Jaguars at Titans
Tuesday, Oct. 14	Trading deadline
Sunday, Dec. 28	Regular season ends, Jaguars at Ravens
Sat./Sun. Jan. 3/4	Wild-Card Weekend
Sat./Sun. Jan. 10/11	Divisional Playoffs
Sunday, Jan. 18	AFC and NFC Conference Championships
Sunday, Feb. 1	Super Bowl XLIII in Tampa
Sunday, Feb. 8	AFC-NFC Pro Bowl in Honolulu





75 CARNAHAN

OFFENSIVE TACKLE

6-7 • 305 LBS. • ARIZONA STATE • EXP. 1ST YEAR BORN SEPTEMBER 8, 1983 • HEREFORD, TEXAS ACQ. 7TH ROUND OF 2007 DRAFT

GAMES PLAYED/STARTED: 2007 (ps)

TRANSACTIONS: Originally drafted in the seventh round (252nd overall) of the 2007 draft.

PRO: Young offensive tackle who will compete for roster spot in training camp ... Spent rookie season on practice squad ... Played for Jaguars offensive coordinator Dirk Koetter at Arizona State ... First ASU player drafted by the Jaguars ...

2007: Spent the entire season on the practice squad ...

COLLEGE: Started all 37 games in which he played, including 29 consecutive starts to begin his career ... Missed most of senior season with a knee injury ... Anchored an offensive line that blocked for one of nation's best passing attacks ... Four-time Pac-10 All-Academic honoree ... Started the first four games as a senior before suffering a season-ending knee injury on

Sept. 21 vs. California ... Helped club rush for season-high 237 yards at California ... Named a semifinalist for the Draddy Trophy ... Earned second-team Pac-10 All-Academic honors ... Earned a degree in construction.

PERSONAL: Single ... Resides in Hereford, Texas ... Attended Hereford High ... Earned first-team All-District 3-4A on offense as a senior ... Named to the Amarillo Globe News' "Super Team" ... Named to the Lubbock Avalanche Journal's "All South Plains Team" ... Started on basketball team ... Ranked No. 10 out of 270 students in his graduating class ... Won first-place honors in the state woodworking tournament during sophomore and junior years ... Full name: Andrew Carnahan.



46 CHARLES DAVIS

TIGHT END

6-6 • 260 LBS. • PURDUE • EXP. 1ST YEAR BORN MARCH 13, 1983 • FRASER, MICHIGAN ACO. FIRST-YEAR FREE AGENT 2007

GAMES PLAYED/STARTED: 2006 (ps), 2007 (ps)

TRANSACTIONS: Originally drafted by Pittsburgh in the fifth round (167th pick) of the 2006 draft ... Waived on 9/2/06 ... Signed to NewYork Giants practice squad 9/4/06 ... Waived 11/8/06 ... Signed to Carolina practice squad 12/6/06 ... Waived 12/27/06 ... Re-signed with New York Giants 2/13/07 ... Waived 9/1/07 ... Signed by Jacksonville as a first-year free agent on 12/3/07.

PRO: Large framed tight end who was drafted by the Steelers and spent time with the New York Giants and Carolina Panthers practice squads before being signed to the Jaguars practice squad ... Allocated to the Berlin Thunder in NFL Europa in 2007 ...

2007: Re-signed with the Giants before being waived in the preseason ... Spent final five weeks on the Jaguars practice squad ...

2006: Originally drafted by the Steelers in the fifth round but was waived in the preseason ... Spent time on New York Giants and Carolina practice squads.

COLLEGE: Played in 49 games with 33 starts at Purdue and finished his career with 78 receptions for 865 yards and four touchdowns ... Played in all 11 games as a senior, totaling 26 catches for 311 yards and a touchdown ... Named to the John Mackey Award Watch List as one of the nation's top tight ends ... Also played on the basketball team ... Majored in organizational communications.

PERSONAL: Single ... Lives in Fraser, Mich. ... Played for two state championship football teams and on the basketball team at St. Mary's (Mich.) High ... Full name: Charles Davis.



68 McMAHON

GUARD

6-8 • 330 LBS. • IOWA • EXP. 1ST YEAR BORN OCTOBER 15, 1981 • DUBUQUE, IOWA ACQ. FIRST-YEAR FREE AGENT 2006

GAMES PLAYED/STARTED: 2005 (ps)

TRANSACTIONS: Originally drafted by Oakland in the sixth round (214th overall) of the 2005 draft ... Waived on 8/29/05 ... Signed by Cleveland on 1/4/06 ... Waived on 7/21/06 ... Signed by New York Jets on 7/27/06 ... Waived on 8/29/06 ... Signed to practice squad on 12/12/06.

PRO: Young offensive lineman who was allocated to NFL Europa and won the 2007 World Bowl as a member of the Hamburg Sea Devils ... Started at left guard in all 11 games ...

2007: Spent the preseason with the team before being waived on Sept. 1.

COLLEGE: Began career as a walk-on ... Started at right guard as a senior and posted 60 knockdown blocks ... Selected honorable mention All-Big 10 ... Earned full-time starting role as a junior ... Started first two games at right tackle

before moving to right guard for the final 11 games ... Majored in economics.

HIGH SCHOOL: Attended Wahlert (Dubuque, lowa) High ... Two-year letterman as an offensive and defensive lineman ... Recorded 27 tackles, including five sacks as a senior while seeing action in just the last four games of the season ... Four-time honor roll student ...

PERSONAL: Single ... Resides in Dubuque, Iowa ... Full name: Pete McMahon.



39 RASHOD MOULTON

JURNERBACK

5-11 • 184 LBS. • FORT VALLEY ST. • EXP. 1ST YEAR BORN NOVEMBER 6, 1980 • ST. PETERSBURG, FLA. ACQ. ROOKIE FREE AGENT 2007

GAMES PLAYED/STARTED: 2007 (ps)

TRANSACTIONS: Signed as an undrafted rookie free agent 5/14/06.

PRO: Developmental young defensive back who spent rookie season on the Jaguars practice squad after being signed as an undrafted rookie out of Fort Valley State ...

2007: Spent the preseason with the team but was waived and signed to the practice squad.

COLLEGE: Played both offense and defense in college as well as returning punts and kicks ... Played cornerback, safety and wide receiver ... Finished career as one of the top kick returners in the country ... Played in 10 games as a senior and finished with 28 tackles and five interceptions ... Started the season at running back before seeing majority of action at defensive back ... Rushed for

109 yards on 20 carries and returned 19 punts for 151 yards (7.9 avg.) and 19 kickoffs for 358 yards (18.8) ... Started at safety as a junior and finished with careerhigh 34 tackles (20 solo) and two interceptions ... Led club with 25.1 kickoff return average and 12.0 punt return average ... Named to the All-SIAC team as a defensive back and kick returner ... Posted 28 tackles and two interceptions as a sophomore ... Posted a 16.1 punt return average ... Consensus All-Conference, All-America and All-Region selection as a defensive back and kick returner ... Majored in business.

PERSONAL: Single ... Three-year starter at Lakewood (St. Petersburgh) High ... Lives in St. Petersburg, Fla. ... Full name: Rashod Moulton.









14 WOODS

WIDE RECEIVER

6-1 • 210 LBS. • OKLAHOMA ST. • EXP. 1ST YEAR BORN JUNE 11, 1984 • OKLAHOMA STATE ACQ. ROOKIE FREE AGENT 2007

GAMES PLAYED/STARTED: 2007 (ps)

TRANSACTIONS: Signed as an undrafted rookie free agent 4/30/07.

PRO: Productive collegiate wide receiver who spent most of rookie season on the Jaguars practice squad ... Will compete for a spot in the rotation and on special teams ...

2007: Spent training camp with the Jaguars before being waived in the preseason.

COLLEGE: One of the most prolific receivers in school history ... Career totals included 163 receptions for 2,751 yards and 20 touchdowns ... Played in 51 games with 44 starts ... Ranked third in school history for receptions and receiving yards ... Two-time All-Big 12 performer ... Ranked second on the team as

LB Justin Durant

CB Aaron Beasley

LB T.J. Slaughter

7

a senior with 41 receptions for 647 yards (15.8 avg.) ... Graduated with a degree in education.

PERSONAL: Single ... Lives in Oklahoma City, Ok. ... Brother, Rashaun, played at Oklahoma State and was a first round pick of San Francisco in 2004 ... Attended Millwood (Oklahoma City, Ok.) High ... Named All-State as a senior by the Tulsa World as a receiver and also earned All-State as a defensive back by The Oklahoman ... Led team to a state championship as a senior, finishing with 52 receptions for 988 yards and 21 touchdowns ... Active participant of the Jaguars Rookie Club in 2007 ... Full name: D'Juan Woods.

RB/KR Maurice Jones Drew 2006

2006

2007

CB Dee Webb

OL Uche Nwaneri

16 OT Brian DeMarco 1995 7 DE Bobby McCray 2004 16 CB Fernando Bryant 1999 6 FB Patrick Washington 2001 16 C Brad Meester 2000 5 S Travis Davis 1995 16 OT Maurice Williams 2001 5 TE Pete Mitchell 1995 16 CB/S Rashean Mathis 2003 5 DT Seth Payne 1997 15 LB Kevin Hardy 1996 3 TE Damon Jones 1997 15 WR Reggie Williams 2004 3 CB Kiwaukee Thomas 2000 15 S Reggie Nelson 2007 3 LB Akin Ayodele 2002 14 S Donovin Darius 1998 3 WR Ernest Wilford 2004 14 G Vince Manuwai 2003 3 RB Greg Jones 2004 13 DT John Henderson 2002 3 TE Marcedes Lews 2006 13 QB Byron Leftwich 2003 2 C Michael Cheever 1996	NO.	PLAYER	YEAR	NO.	PLAYER	YEAR
16 C Brad Meester 2000 5 S Travis Davis 1995 16 OT Maurice Williams 2001 5 TE Pete Mitchell 1995 16 CB/S Rashean Mathis 2003 5 DT Seth Payne 1997 15 LB Kevin Hardy 1996 3 TE Damon Jones 1997 15 WR Reggie Williams 2004 3 CB Kiwaukee Thomas 2000 15 S Reggie Nelson 2007 3 LB Akin Ayodele 2002 14 S Donovin Darius 1998 3 WR Ernest Wilford 2004 14 G Vince Manuwai 2003 3 RB Greg Jones 2004 13 DT John Henderson 2002 3 TE Marcedes Lews 2006 13 QB Byron Leftwich 2003 2 C Michael Cheever 1996 13 LB Daryl Smith 2004 2 LB Eric Westmoreland 2001 12 OT Tony Boselli 1995 2 QB Jonathan Quinn 1998 <	16	OT Brian DeMarco	1995	7	DE Bobby McCray	2004
16 OT Maurice Williams 2001 5 TE Pete Mitchell 1995 16 CB/S Rashean Mathis 2003 5 DT Seth Payne 1997 15 LB Kevin Hardy 1996 3 TE Damon Jones 1997 15 WR Reggie Williams 2004 3 CB Kiwaukee Thomas 2000 15 S Reggie Nelson 2007 3 LB Akin Ayodele 2002 14 S Donovin Darius 1998 3 WR Ernest Wilford 2004 14 G Vince Manuwai 2003 3 RB Greg Jones 2004 13 DT John Henderson 2002 3 TE Marcedes Lews 2006 13 QB Byron Leftwich 2003 2 C Michael Cheever 1996 13 LB Daryl Smith 2004 2 LB Eric Westmoreland 2001 12 OT Tony Boselli 1995 2 QB Jonathan Quinn 1998 12 RB Fred Taylor 1998 2 WR R. Jay Soward 2000	16	CB Fernando Bryant	1999	6	FB Patrick Washington	2001
16 CB/S Rashean Mathis 2003 5 DT Seth Payne 1997 15 LB Kevin Hardy 1996 3 TE Damon Jones 1997 15 WR Reggie Williams 2004 3 CB Kiwaukee Thomas 2000 15 S Reggie Nelson 2007 3 LB Akin Ayodele 2002 14 S Donovin Darius 1998 3 WR Ernest Wilford 2004 14 G Vince Manuwai 2003 3 RB Greg Jones 2004 13 DT John Henderson 2002 3 TE Marcedes Lews 2006 13 QB Byron Leftwich 2003 2 C Michael Cheever 1996 13 LB Daryl Smith 2004 2 LB Eric Westmoreland 2001 12 OT Tony Boselli 1995 2 QB Jonathan Quinn 1998 12 RB Fred Taylor 1998 2 WR R. Jay Soward 2000 12 OT Khalif Barnes 2005 2 S Gerald Sensabaugh 2005	16	C Brad Meester	2000	5	S Travis Davis	1995
15 LB Kevin Hardy 1996 3 TE Damon Jones 1997 15 WR Reggie Williams 2004 3 CB Kiwaukee Thomas 2000 15 S Reggie Nelson 2007 3 LB Akin Ayodele 2002 14 S Donovin Darius 1998 3 WR Ernest Wilford 2004 14 G Vince Manuwai 2003 3 RB Greg Jones 2004 13 DT John Henderson 2002 3 TE Marcedes Lews 2006 13 QB Byron Leftwich 2003 2 C Michael Cheever 1996 13 LB Daryl Smith 2004 2 LB Eric Westmoreland 2001 12 OT Tony Boselli 1995 2 QB Jonathan Quinn 1998 12 RB Fred Taylor 1998 2 WR R. Jay Soward 2000 12 OT Khalif Barnes 2005 2 S Gerald Sensabaugh 2005 11 S Marlon McCree 2001 1 DE Tony Brackens 1998	16	OT Maurice Williams	2001	5	TE Pete Mitchell	1995
15 WR Reggie Williams 2004 3 CB Kiwaukee Thomas 2000 15 S Reggie Nelson 2007 3 LB Akin Ayodele 2002 14 S Donovin Darius 1998 3 WR Ernest Wilford 2004 14 G Vince Manuwai 2003 3 RB Greg Jones 2004 13 DT John Henderson 2002 3 TE Marcedes Lews 2006 13 QB Byron Leftwich 2003 2 C Michael Cheever 1996 13 LB Daryl Smith 2004 2 LB Eric Westmoreland 2001 12 OT Tony Boselli 1995 2 QB Jonathan Quinn 1998 12 RB Fred Taylor 1998 2 WR R. Jay Soward 2000 12 OT Khalif Barnes 2005 2 S Gerald Sensabaugh 2005 11 S Marlon McCree 2001 1 DE Tony Brackens 1996 11 OT Mike Pearson 2002 1 RB Tavian Banks 1998	16	CB/S Rashean Mathis	2003	5	DT Seth Payne	1997
15 S Reggie Nelson 2007 3 LB Akin Ayodele 2002 14 S Donovin Darius 1998 3 WR Ernest Wilford 2004 14 G Vince Manuwai 2003 3 RB Greg Jones 2004 13 DT John Henderson 2002 3 TE Marcedes Lews 2006 13 QB Byron Leftwich 2003 2 C Michael Cheever 1996 13 LB Daryl Smith 2004 2 LB Eric Westmoreland 2001 12 OT Tony Boselli 1995 2 QB Jonathan Quinn 1998 12 RB Fred Taylor 1998 2 WR R. Jay Soward 2000 12 OT Khalif Barnes 2005 2 S Gerald Sensabaugh 2005 11 S Marlon McCree 2001 1 DE Tony Brackens 1996 11 OT Mike Pearson 2002 1 RB Tavian Banks 1998 11 LB Clint Ingram 2006 1 QB David Garrard 2002 <tr< td=""><td>15</td><td>LB Kevin Hardy</td><td>1996</td><td>3</td><td>TE Damon Jones</td><td>1997</td></tr<>	15	LB Kevin Hardy	1996	3	TE Damon Jones	1997
14 S Donovin Darius 1998 3 WR Ernest Wilford 2004 14 G Vince Manuwai 2003 3 RB Greg Jones 2004 13 DT John Henderson 2002 3 TE Marcedes Lews 2006 13 QB Byron Leftwich 2003 2 C Michael Cheever 1996 13 LB Daryl Smith 2004 2 LB Eric Westmoreland 2001 12 OT Tony Boselli 1995 2 QB Jonathan Quinn 1998 12 RB Fred Taylor 1998 2 WR R. Jay Soward 2000 12 OT Khalif Barnes 2005 2 S Gerald Sensabaugh 2005 11 S Marlon McCree 2001 1 DE Tony Brackens 1996 11 OT Mike Pearson 2002 1 RB Tavian Banks 1998 11 LB Clint Ingram 2006 1 QB David Garrard 2002 9 LB Bryan Schwartz 1995 1 TE George Wrighster 2003 8 RB James Stewart 1995 1 WR Matt Jones 20	15	WR Reggie Williams	2004	3	CB Kiwaukee Thomas	2000
14 G Vince Manuwai 2003 3 RB Greg Jones 2004 13 DT John Henderson 2002 3 TE Marcedes Lews 2006 13 QB Byron Leftwich 2003 2 C Michael Cheever 1996 13 LB Daryl Smith 2004 2 LB Eric Westmoreland 2001 12 OT Tony Boselli 1995 2 QB Jonathan Quinn 1998 12 RB Fred Taylor 1998 2 WR R. Jay Soward 2000 12 OT Khalif Barnes 2005 2 S Gerald Sensabaugh 2005 11 S Marlon McCree 2001 1 DE Tony Brackens 1996 11 OT Mike Pearson 2002 1 RB Tavian Banks 1998 11 LB Clint Ingram 2006 1 QB David Garrard 2002 9 LB Bryan Schwartz 1995 1 TE George Wrighster 2003 8 RB James Stewart 1995 1 WR Matt Jones 2005	15	S Reggie Nelson	2007	3	LB Akin Ayodele	2002
13 DT John Henderson 2002 3 TE Marcedes Lews 2006 13 QB Byron Leftwich 2003 2 C Michael Cheever 1996 13 LB Daryl Smith 2004 2 LB Eric Westmoreland 2001 12 OT Tony Boselli 1995 2 QB Jonathan Quinn 1998 12 RB Fred Taylor 1998 2 WR R. Jay Soward 2000 12 OT Khalif Barnes 2005 2 S Gerald Sensabaugh 2005 11 S Marlon McCree 2001 1 DE Tony Brackens 1996 11 OT Mike Pearson 2002 1 RB Tavian Banks 1998 11 LB Clint Ingram 2006 1 QB David Garrard 2002 9 LB Bryan Schwartz 1995 1 TE George Wrighster 2003 8 RB James Stewart 1995 1 WR Matt Jones 2005	14	S Donovin Darius	1998	3	WR Ernest Wilford	2004
13 QB Byron Leftwich 2003 2 C Michael Cheever 1996 13 LB Daryl Smith 2004 2 LB Eric Westmoreland 2001 12 OT Tony Boselli 1995 2 QB Jonathan Quinn 1998 12 RB Fred Taylor 1998 2 WR R. Jay Soward 2000 12 OT Khalif Barnes 2005 2 S Gerald Sensabaugh 2005 11 S Marlon McCree 2001 1 DE Tony Brackens 1996 11 OT Mike Pearson 2002 1 RB Tavian Banks 1998 11 LB Clint Ingram 2006 1 QB David Garrard 2002 9 LB Bryan Schwartz 1995 1 TE George Wrighster 2003 8 RB James Stewart 1995 1 WR Matt Jones 2005	14	G Vince Manuwai	2003	3	RB Greg Jones	2004
13 LB Daryl Smith 2004 2 LB Eric Westmoreland 2001 12 OT Tony Boselli 1995 2 QB Jonathan Quinn 1998 12 RB Fred Taylor 1998 2 WR R. Jay Soward 2000 12 OT Khalif Barnes 2005 2 S Gerald Sensabaugh 2005 11 S Marlon McCree 2001 1 DE Tony Brackens 1996 11 OT Mike Pearson 2002 1 RB Tavian Banks 1998 11 LB Clint Ingram 2006 1 QB David Garrard 2002 9 LB Bryan Schwartz 1995 1 TE George Wrighster 2003 8 RB James Stewart 1995 1 WR Matt Jones 2005	13	DT John Henderson	2002	3	TE Marcedes Lews	2006
12 OT Tony Boselli 1995 2 QB Jonathan Quinn 1998 12 RB Fred Taylor 1998 2 WR R. Jay Soward 2000 12 OT Khalif Barnes 2005 2 S Gerald Sensabaugh 2005 11 S Marlon McCree 2001 1 DE Tony Brackens 1996 11 OT Mike Pearson 2002 1 RB Tavian Banks 1998 11 LB Clint Ingram 2006 1 QB David Garrard 2002 9 LB Bryan Schwartz 1995 1 TE George Wrighster 2003 8 RB James Stewart 1995 1 WR Matt Jones 2005	13	QB Byron Leftwich	2003	2	C Michael Cheever	1996
12 RB Fred Taylor 1998 2 WR R. Jay Soward 2000 12 OT Khalif Barnes 2005 2 S Gerald Sensabaugh 2005 11 S Marlon McCree 2001 1 DE Tony Brackens 1996 11 OT Mike Pearson 2002 1 RB Tavian Banks 1998 11 LB Clint Ingram 2006 1 QB David Garrard 2002 9 LB Bryan Schwartz 1995 1 TE George Wrighster 2003 8 RB James Stewart 1995 1 WR Matt Jones 2005	13	LB Daryl Smith	2004	2	LB Eric Westmoreland	2001
12 OT Khalif Barnes 2005 2 S Gerald Sensabaugh 2005 11 S Marlon McCree 2001 1 DE Tony Brackens 1996 11 OT Mike Pearson 2002 1 RB Tavian Banks 1998 11 LB Clint Ingram 2006 1 QB David Garrard 2002 9 LB Bryan Schwartz 1995 1 TE George Wrighster 2003 8 RB James Stewart 1995 1 WR Matt Jones 2005	12	OT Tony Boselli	1995	2	QB Jonathan Quinn	1998
11 S Marlon McCree 2001 1 DE Tony Brackens 1996 11 OT Mike Pearson 2002 1 RB Tavian Banks 1998 11 LB Clint Ingram 2006 1 QB David Garrard 2002 9 LB Bryan Schwartz 1995 1 TE George Wrighster 2003 8 RB James Stewart 1995 1 WR Matt Jones 2005	12	RB Fred Taylor	1998	2	WR R. Jay Soward	2000
11 OT Mike Pearson 2002 1 RB Tavian Banks 1998 11 LB Clint Ingram 2006 1 QB David Garrard 2002 9 LB Bryan Schwartz 1995 1 TE George Wrighster 2003 8 RB James Stewart 1995 1 WR Matt Jones 2005	12	OT Khalif Barnes	2005	2	S Gerald Sensabaugh	2005
11 LB Clint Ingram 2006 1 QB David Garrard 2002 9 LB Bryan Schwartz 1995 1 TE George Wrighster 2003 8 RB James Stewart 1995 1 WR Matt Jones 2005	11	S Marlon McCree	2001	1	DE Tony Brackens	1996
9 LB Bryan Schwartz 1995 1 TE George Wrighster 2003 8 RB James Stewart 1995 1 WR Matt Jones 2005	11	OT Mike Pearson	2002	1	RB Tavian Banks	1998
8 RB James Stewart 1995 1 WR Matt Jones 2005	11	LB Clint Ingram	2006	1	QB David Garrard	2002
	9	LB Bryan Schwartz	1995	1	TE George Wrighster	2003
8 DT Renaldo Wynn 1997 1 FB Derrick Wimbush 2005	8	RB James Stewart	1995	1	WR Matt Jones	2005
	8	DT Renaldo Wynn	1997	1	FB Derrick Wimbush	2005

GAMES STARTED BY JAGUARS ROOKIES

2007

1996



JAGUARS 2008 DRAFT CLASS

RD	PICK	PLAYER	POS	COLLEGE
1	8	Derrick Harvey	DE	Florida
2	52	Quentin Groves	DE	Auburn
5a	155	Thomas Williams	LB	Southern California
5b	159	Trae Williams	DB	South Florida
7	213	Chauncey Washington	RB	Southern California

QUALITY EDUCATION FOR ALL THE KEY TO JACKSONVILLE'S FUTURE



6-5 • 271 LBS. • FLORIDA • EXP. ROOKIE BORN NOVEMBER 9, 1986 • GREENBELT, MARYLAND ACQ. 1ST ROUND OF 2008 DRAFT (8TH OVERALL)

Only defensive end chosen by the Jaguars in the first round in franchise history ... Was selected with eighth overall pick, the fourth-highest draft pick in franchise history ... The eighth pick was part of first-round trade with Baltimore ... Was one of three defensive ends chosen in the first round of 2008 draft and second overall (Chris Long, St. Louis) ... Became seventh player drafted by the Jaguars from Florida, the most from any college, and second straight in the first round ... Highest drafted underclassman for the Jaguars in franchise history.

COLLEGE: Started 18 of 36 games in three seasons and finished career ranked ninth in school history with 20.5 quarterback sacks ... Declared for draft following his junior season ... Career totals included 90 tackles (59 solo), three fumble recoveries, two forced fumbles, 31 tackles for loss, six passes defensed and 11 quarterback pressures ... Named Defensive Most Valuable Player of the 2007 BCS National Championship Game against Ohio State ... Posted 19.5 sacks in final two seasons ... Majored in anthropology ...

2007: Started all 13 games at left defensive end and recorded 49 tackles (31 solo) ... Led team and ranked tied for fifth in the SEC with 8.5 sacks ... Named team captain and served as member of the Leadership Committee ... Named second-team All-SEC by the league's coaches ... Selected thirdteam All-America by The NFL Draft Report ... Played major role on defense that led the SEC and ranked 10th in the nation at 103.3 yards per game ... Led team and ranked fifth in the conference with 17 tackles for loss and added three quarterback pressures and one forced fumble ... Delivered six tackles (four solo) with two sacks and three tackles for loss against Auburn ... Closed out career with two sacks, three tackles for loss, one forced fumble and eight tackles against Michigan in Capital One Bowl ...

2006: Saw action in 14 games at left defensive end with five starts ... Finished with 35 tackles (24 solo) and led team with 11 sacks and 13 tackles for loss ... Added three fum-

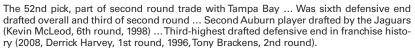
ble recoveries and one forced fumble ... Eleven sacks ranked as fifth-best single season total in school history ... Named second-team All-SEC ... Helped team rank sixth in the nation in total defense (255.4), sixth in scoring defense (13.5 ppg) and fifth in rush defense (72.5 ypg) ... Named Defensive Most Valuable Player of the BCS National Championship Game. Had four solo tackles, one sack, three tackles for loss and one fumble recovery vs. Ohio State ...

2005: Appeared in nine games at defensive end ... Recorded six tackles, one sack and one pass defensed ... Recorded first career sack against Louisiana Tech ... Redshirted as freshman.

HIGH SCHOOL: Attended Eleanor Roosevelt (Greenbelt, Mary.) High ... Never played organized football until his junior season ... As a senior, led team to 12-1 record as he played defensive end and tight end ... Recorded 150 tackles and a state-record 31 sacks ... All-America selection by Tom Lemming, EA Sports, Riddell and Super Prep, adding second-team All-USA honors from USA Today ... Named Maryland Gatorade Player of the Year ... Was two-year letterman on basketball team.

PERSONAL: Single ... Active member of the Goodwill Gators who participated in the Adopt-A-Team event ... Active participant of 2008 Jaguars Rookie Club ... Resides in Greenbelt, Mary. ... Full name: Derrick Harvey.

	DERRICK HARVEY'S STATISTICS										
		GP/GS	TKL	SOLO	ASST	SACKS	TFL	INT	TD	FF	FR
200	05	9/ 0	6	4	2	1.0	1	0	0	0	0
200	06	14/ 5	35	24	11	11.0	13	0	0	1	3
200	07	13/13	49	31	18	8.5	17	0	0	1	0
TO	TALS	36/18	90	59	31	20.5	31	0	0	2	3



COLLEGE: Played in 49 games with 23 starts in four seasons at Auburn ... Career totals included 117 tackles (74 solo), 26 sacks, 37 tackles for loss, eight forced fumbles and 38 quarterback pressures ... Tied Auburn's 22-year old career record of 26 guarterback sacks held by Gerald Robinson ... One of four players in school history to record 20 or more career sacks ... Tied school's single-game record with four sacks against Kentucky in 2004 ... Named one of 10 finalists in 2007 for the Awards and Recognition Association Sportsmanship Award, which is given annually to one outstanding NCAA Division I football player who best personifies the spirit of sportsmanship ... Graduated with a degree in criminology ...

2007: Started seven of 11 games and recorded 38 tackles with three sacks and led SEC with 23 quarterback pressures ... Saw action at defensive end and outside linebacker ... Added seven tackles for loss and two forced fumbles ... Part of team that ranked sixth in the nation in total defense (297.9) ... Opened season against Kansas State with five tackles, two sacks, three tackles for loss and one forced fumble ... Recorded a sack and forced fumble against LSU ... Given the defensive Pat Dye Leadership Award after spring practice ...

2006: Started all 13 games at right defensive end ... Totaled 35 tackles, 9.5 sacks, 11 tackles for loss and three forced fumbles ... Tied for sixth on school's single season record list with 9.5 sacks ... All-America third-team selection by The NFL Draft Report and

Rivals.com ... All-SEC first-team choice by the league's coaches and Associated Press ... Had two sacks and two forced fumbles vs. Alabama ... Named Bednarik Award National Player of the Week and SEC Defensive Player of the Week following Florida game where he had three sacks and a forced fumble ...


2005: Appeared in all 12 games with three starts at defensive end ... Finished with 21 tackles, six sacks, eight tackles for loss and one forced fumble ... All-SEC third-team choice ... Named the team's Most Improved Defensive Lineman ...

2004: Played in all 13 games in defensive end rotation ... Recorded 23 tackles and tied for third in the SEC with 7.5 sacks and 10 tackles for loss ... Added four quarterback pressures and two forced fumbles ... Registered four sacks and two forced fumbles against Kentucky, earning SEC Defensive Player of the Week honors ... Saw action in two games in 2003 before being redshirted.

HIGH SCHOOL: Attended Greenville-Weston (Miss.) High ... Four-year starter and finished senior season with 86 tackles, 22 sacks and three fumble recoveries ... Also played tight end ... Earned USAToday All-USA second team honors ... Also lettered in basketball and competed in the discus and long jump in track and was member of the powerlifting team.

PERSONAL: Married (Treska) ... Wife was member of Auburn track team ... Active participant of 2008 Jaguars Rookie Club ... Resides in Greenville, Miss. ... Full name: Quentin Groves.

QUENTIN GROVES' STATISTICS										
	GP/GS	TKL	SOLO	ASST	SACKS	TFL	INT	TD	FF	FR
2004	13/ 0	23	19	4	7.5	10	0	0	2	0
2005	12/3	21	8	13	6.0	8	0	0	1	0
2006	13/13	35	24	11	9.5	12	0	0	3	0
2007	11/7	38	23	15	3.0	7	0	0	2	0
TOTALS	49/23	117	74	43	26.0	37	0	0	8	0





6-1 • 225 LBS. • SOUTHERN CALIFORNIA • EXP. ROOKIE BORN DECEMBER 25, 1984 • VACAVILLE, CALIFORNIA ACQ. 5TH ROUND OF 2008 DRAFT (155TH OVERALL)

Fifth player from USC drafted by the Jaguars and first since fullback Malaefou MacKenzie was picked in the seventh round in 2003 ... Was teammate of Jaguars' 2008 seventh-round pick Chauncey Washington at USC.

COLLEGE: Started 14 of 49 games at three linebacker positions and fullback in four seasons at USC and was standout special teams performer ... Finished career with 117 tackles, three sacks, 12.5 tackles for loss, four forced fumbles and three interceptions ... Participated in East-West Shrine Game and Hula Bowl ... Coached at USC by former NFL player Ken Norton, Jr. ... Majored in sociology ...

2007: Appeared in 13 games with four starts at linebacker and played major role on special teams ... Finished with careerhigh 56 tackles, five tackles for loss, one interception, five passes defensed and two forced fumbles ... Made starts against Washington, Stanford, Arizona and at Notre Dame ... Named 2007 All-Pac-10 honorable mention ... Won USC's Most Inspirational Award and Co-Special Teams Player of the Year Award ... Had five tackles, one forced fumble and a pass defensed against Washington and recorded six tackles and an interception at Washington State ...

2006: Began season as backup linebacker, but was moved to fullback in midseason ... Played in 13 games with two starts ... Played key role on special teams ... Did not carry the ball, but made 18 tackles, 1.5 tackles for loss, one sack, one interception and one forced fumble ... Made first appearance at fullback vs. Arizona State ... Recorded one interception at Arkansas ... Missed portion of 2006 spring drills while recuperating from a 2005 knee injury and had surgery for an abdominal strain prior to season ...

2005: Started eight of 10 games at line-backer as a sophomore ... Served as back-up for first two games and then took over starting role at strong side linebacker for six games before moving inside for two starts ... Sprained left kneecap at California and was sidelined for last three games ... Finished with 29 tackles, four tackles for loss, one sack, three passes defensed, one forced fumble and one interception ...

2004: Played in all 13 games as backup linebacker and on special teams ... Made 14 tackles, two tackles for loss and one sack ... Won USC's John McKay Award for the underclassman with the most competitive spirit ... Redshirted as a freshman.

HIGH SCHOOL: Attended Vacaville High School (Calif.) ... Named 2002 Parade All-America, Super Prep All-America, Prep Star All-America, Tom Lemming All-America, Super Prep All-Farwest, Prep Star All-West, Tom Lemming All-West, Long Beach Press-Telegram Best in the West first team, Tacoma News Tribune Western 100, Orange County Register Fab 15 second team, Cal-Hi Sports All-State first team and Sacramento Bee All-Sacramento first team selection as a senior fullback ... Had 125 tackles, 12 sacks, two interceptions, six forced fumbles and four fumble recoveries as a senior ... Also lettered in baseball.

PERSONAL: Single ... Active participant of 2008 Jaguars Rookie Club ... Favorite athletes are Muhammad Ali and Jackie Robinson ... Resides in Los Angeles, Calif. ... Full name: Thomas Washington Williams.

THOMAS WILLIAMS' STATISTICS											
	GP/GS	TKL	SACKS	TFL	INT	TD	FF	FR			
2004	13/ 0	14	1.0	2.0	0	0	0	0			
2005	10/8	29	1.0	4.0	1	0	1	0			
2006	13/ 2	18	1.0	1.5	1	0	1	0			
2007	13/ 4	56	0.0	5.0	1	0	2	0			
TOTALS	49/14	117	3.0	12.5	3	0	4	0			

5-10 • 195 LBS. • SOUTH FLORIDA • EXP. ROOKIE BORN JANUARY 30, 1985 • PLANT CITY, FLORIDA ACQ. 5TH ROUND OF 2008 DRAFT (159TH OVERALL)

One of two fifth-round picks by the Jaguars ... First South Florida player drafted by the Jaguars ... Highest-drafted cornerback by the Jaguars since 2005 (Scott Starks, 3rd round).

COLLEGE: Finished as one of the premier pass coverage defenders in the history of the school and Big East Conference ... Four-year starter ... Ranked second in school history with 16 interceptions and holds school records for interception return yards (219) and interception touchdown returns (4) ... Played alongside 2008 Dallas Cowboys first-round pick Mike Jenkins at South Florida ... School did not join the Big East until 2005, but in three seasons, he finished third in Big East history with 15 interceptions ... Career totals included 165 tackles (116 solo), 28 passes defensed, 2.5 tackles for loss and one sack.

2007: Started all 13 games at left cornerback ... Totaled career-high 55 tackles (47 solo), six interceptions, 11 passes defensed, two tackles for loss and one sack ... All-Big East Conference second-team selection ... Returned his six interceptions for 164 yards and three touchdowns ... Joined Alphonso Smith of Wake Forest as the only players in the nation to return three interceptions for touchdowns in 2007 ... Helped team rank eighth in the nation in pass efficiency defense ... Had 73-vard interception return for a touchdown against Cincinnati ... Picked off Brian Brohm for a 64-yard touchdown return in the first half against Louisville ... Tied the Big East Conference record with his third interception return for a touchdown against Pittsburgh ...

2006: Started all 13 games at left cornerback and led the Big East with a schoolrecord seven interceptions ... Added 49 tackles (32 solo), nine passes defensed and returned three kickoffs for 40 yards ... Earned first-team All-Big East honors and was named the team's Defensive Player of the Year ... Made two interceptions along with six tackles against Central Florida ... Named Big East Conference Player of the Week following Pittsburgh game after making seven tackles and one interception ...

2005: Started 11 of 12 games at left cornerback, allowing D'Juan Brown start on Senior Night ... Recorded 39 tackles (23 solo), three passes defensed and two interceptions ... Added three kickoff returns for 63 yards ... Recipient of the team's Outstanding Special Teams Player Award ...

2004: Appeared in all 11 games with eight starts ... Started final seven games at left cornerback ... Collected 22 tackles (14 solo) with five passes defensed ... Recorded a 37-yard interception return for a touchdown in collegiate debut against Tennessee Tech ... Returned nine kickoffs for 21.9 avg. ...

2003: Redshirted as a freshman and was team's Golden Bull Award winner as the top scout team player on offense, competing as a running back.

HIGH SCHOOL: Attended Durant High School in Plant City, Fla. ... Earned Class 5A All-State second-team honors as a running back ... Scored a school-record 22 touchdowns as a senior, including six on punt returns ... Earned Most Valuable Player honors in the Hillsborough County All-Star Game following senior season.

PERSONAL: Single ... Resides in Plant City, Fla. ... Active participant of 2008 Jaguars Rookie Club ... Full name: Trae Williams.

TRAE WILLIAMS' STATISTICS											
	GP/GS	TKL	SOLO	ASST	SACKS	TFL	INT	TD	FF	FR	
2004	11/8	22	14	8	0.0	0.0	1	1	0	0	
2005	12/11	39	23	16	0.0	0.0	2	0	0	0	
2006	13/13	49	32	17	0.0	0.5	7	0	0	0	
2007	13/13	55	47	8	1.0	2.0	6	3	0	0	
TOTALS	49/45	165	116	49	1.0	2.5	16	4	0	0	





5-11 • 224 LBS. • SOUTHERN CALIFORNIA • EXP. ROOKIE BORN APRIL 29, 1986 • TORRANCE, CALIFORNIA ACQ. 7TH ROUND OF 2008 DRAFT (213TH OVERALL)

Teammate of Jaguars' 2008 fifth-round pick Thomas Williams at USC ... Only offensive player drafted by the Jaguars in 2008 ... Became sixth USC player drafted by the Jaguars.

COLLEGE: Started 14 of 32 games and totaled 1,778 rushing yards on 371 carries with 19 touchdowns ... Added 17 receptions for 158 yards and two touchdowns ... Led USC in rushing his final two seasons ... Concluded career ranked 22nd on USC's all-time rushing list with 1,778 career rushing yards ... Rushed for a career-high 202 yards at California in 2007 ... Finished with four career 100-yard rushing games ... Was invited to Senior Bowl ... Majored in sociology ...

2007: Played in all 12 games with 10 starts at tailback ... Led team with 969 rushing yards on 195 carries (5.0 avg.) with 10 touchdowns and had seven receptions for 59 yards and two touchdowns ... Averaged 80.7 rushing vards per game ... Sat out season-opener after spraining his right shoulder in the preseason ... Earned All-Pac-10 honorable mention and Rivals.com All-Pac-10 second-team ... Led team with 84 rushing yards on 11 carries along with one touchdown against Washington ... Posted 106 yards on 21 carries at Washington including a career-long 53yard run ... Rushed for career-high 220 yards on 29 carries with a 36-yard touchdown run at California, including 64 on a game-winning 96-vard scoring drive in the fourth quarter. Earned Pac-10 Offensive Player of the Week honors ...

2006: Led team in rushing with 744 yards on 157 carries with nine touchdowns ... Appeared in all 13 games with four starts ... Had 157 carries which went for nine touchdowns ... Added nine receptions for 93 yards ... Led team in rushing in six

games despite being hampered early in the season with a hamstring injury ... Scored first career touchdowns vs. Nebraska as he finished with 52 rushing yards on 12 carries ... Recorded 22 carries for 108 yards vs. Arizona State and scored game-winning touchdown on a two-yard run ... Recorded three rushing touchdowns against Oregon as he gained a then careerhigh 119 yards on 15 carries ...

2004-05: Did not play as he was ruled academically ineligible ...

2003: Played in seven games as backup tailback and on special teams ... Finished with 65 rushing yards on 19 carries and added a six-yard reception ...

HIGH SCHOOL: Attended South Torrance (Calif.) High ... Earned 2002 Super Prep All-America, Prep Star All-America, Tom Lemming All-America, Super Prep All-Farwest, Prep Star All-West, Tom Lemming All-West, Long Beach Press-Telegram Best in the West first team, Los Angeles Times All-South Bay/Westside first team, and All-Pioneer League Co-MVP honors as a senior running back ... As a senior, rushed for 1,549 yards on 140 carries (11.1 avg.) with 23TDs and caught 13 passes for 200 yards (15.4 avg.) with two touchdowns despite missing five games with a knee injury ... Also competed for soccer and track (with a best of 10.5 in the 100 meters) teams.

PERSONAL: Single ... Resides in Torrance, Calif. ... Active participant of 2008 Jaguars Rookie Club ... Full name: Chauncey Washington.

	Ch	IAUNC	EY W	ASHIN	GO	DN'S S	TATIST	ICS			
			RU	SHING			I	REC	CEIVIN	1G	
	GP/GS	NO	YDS	AVG	LG	TD	NO	YDS	AVG	LG	TD
2003	7/ 0	19	65	3.4	10	0	1	6	6.0	6	0
2004-05			Dic	d not p	lay		Did not play				
2006	13/ 4	157	744	4.7	43	9	9	93	10.	27	0
2007	12/10	195	969	5.0	53	10	7	59	8.4	26	2
TOTALS	32/14	371	1,778	4.8	53	19	17	158	9.3	27	2



40 ADAM BISHOP

TIGHT END

6-5 • 248 LBS. • NEVADA • ROOKIE FREE AGENT 2008 BORN DECEMBER 11, 1984 • ROHNERT PARK, CALIFORNIA

COLLEGE: Played in 21 games at tight end in final two seasons and recorded 25 receptions for 352 yards and eight touchdowns ... Missed second half of junior season with a hip injury but returned for bowl game ... In 42 career games, caught 34 passes for 417 yards and 10 touchdowns ... Majored in business management.

HIGH SCHOOL: Two-time All-Empire League selection as a tight end and

defensive end at Rancho Cotate High in Santa Rosa, Calif. ... Earned second-team All-Bay Area honors as a tight end ... Had 12 catches for 176 yards and a touchdown and added a school-record 17 sacks in 2002.

PERSONAL: Single ... Lives in Santa Rosa, Calif. ... Active participant of 2008 Jaguars Rookie Club ... Full name: Adam Bishop.



64 BOSTON

DEFENSIVE END

6-3 • 261 LBS. • FLORIDA STATE • ROOKIE FREE AGENT 2008 BORN NOVEMBER 3, 1984 • BARTOW, FLORIDA

COLLEGE: A four-year letterman who played in 48 career games at Florida State including starting six of his 13 games as a starter at defensive end ... Recorded 23 tackles, 6.5 for a loss and three sacks as a senior ... Was a two-sport athlete while playing outfield on the baseball team ... Majored in social science.

HIGH SCHOOL: Attended Bartow (Fla.) High ... As a senior had 65 tackles and 12

sacks ... Earned All-Lakeland Ledger honors after recording 15 sacks as a junior ... One of the top outfield prospects in the country and was ranked by Team One Baseball as the No. 72 player in the nation.

PERSONAL: Single ... Lives in Bartow, Fla. ... Active participant of 2008 Jaguars Rookie Club ... Full name: Alex Boston.



45 CHRIS BROWN

TIGHT END

6-0 • 239 LBS. • TENNESSEE • ROOKIE FREE AGENT 2008 BORN JUNE 23, 1986 • DESTREHAN, LOUISIANA

COLLEGE: A three-year starter at tight end at Tennessee ... Started 39 of his 50 career games including all 14 as a senior ... Recorded six receptions for 74 yards and one touchdown as a senior and finished career with 92 receptions for 736 yards and eight touchdowns ... Majored in communications.

HIGH SCHOOL: Named All-Captain's

League and All-Metro at Jesuit High as a senior ... As senior, caught 43 passes for 900 yards and seven touchdowns ... Starting basketball forward, averaging 17 points and 12 rebounds.

PERSONAL: Single ... Lives in Destrehan, La. ... Active participant of 2008 Jaguars Rookie Club ... Full name: Christopher Michael Brown.



44 ANTHONY COTRONE

FULLBACK

6-2 • 260 LBS. • MAINE • ROOKIE FREE AGENT 2008 BORN SEPTEMBER 14, 1985 • VALLEY STREAM, NEW YORK

COLLEGE: A four-year letterman at Maine, who played in 36 career games at running back and as the team's primary

holder ... Recorded 15 rushes for 96 yards and eight receptions for 55 yards as a senior ... Majored in communications.

HIGH SCHOOL: Three-year starting quarterback at Holy Trinity High ... Two-year team captain who passed for over 3,000 vards with 39 touchdowns ... Rushed for 1,200 vards in three seasons ... Earned All-State honors and a selection to the

Senior Bowl in 2002.

PERSONAL: Single ... Lives in Valley Stream, N.Y. ... Active participant of 2008 Jaguars Rookie Club ... Full name: Anthony Cotrone.



5-10 • 181 LBS. • GRAMBLING ST. • ROOKIE FREE AGENT 2008 **BORN AUGUST 14, 1986 • HOUSTON, TEXAS**

COLLEGE: Holds school records with 197 receptions and 35 touchdowns while playing in 46 games... Ranked second on the squad with 57 receptions for 804 yards with 12 touchdowns in 12 games as a senior ... Recorded 10 kickoff returns for 211 vards and four punt returns for 49 yards ... Majored in marketing.

HIGH SCHOOL: Attended Westbury High in Houston, Texas.

PERSONAL: Single ... Lives in Houston, Texas ... Active participant of 2008 Jaguars Rookie Club ... Full name: Clyde Eugene Edwards.



5-11 • 197 LBS. • MARYLAND • ROOKIE FREE AGENT 2008 BORN JANUARY 16, 1985 •VIRGINIA BEACH, VIRGINIA

COLLEGE: A two-year starter at cornerback who transferred from Notre Dame after freshman season ... Started 26 games in final two seasons and recorded career totals of 147 tackles, three interceptions and one fumble recovery ... Tallied 69 tackles and two INTs as a senior ... Graduated with a degree in criminal justice.

HIGH SCHOOL: Three-year starter at running back at Salem (Va.) High and rushed for 1,068 yards and 18 touchdown as a senior ... Finished career with 2,415 rushing vards and 47 TDs ... Also started at cornerback as a senior ... Competed in sprints on track team.

PERSONAL: Single ... Lives in Virginia Beach, Va. ... Full name: Isaiah Gardner.



RUNNING BACK

6-1 • 220 LBS. • JACKSON STATE • ROOKIE FREE AGENT 2008 **BORN FEBRUARY 15, 1986 • GREENVILLE, MISSISSIPPI**

COLLEGE: Played in all 12 games as a senior and finished with five touchdowns and 514 yards on 87 carries ... Concluded career with back-to-back 100-yard rushing games ... Added 17 receptions for 160 yards ... Also participated on the track and field team ... Won the 100 and 200 meter dash in 2007 SWAC Conference Championships ... Originally signed with Alabama ... Majored in education.

HIGH SCHOOL: Attended Ray Brooks (Miss.) High ... Rushed for 1,500 yards and 30 touchdowns as a senior ... Finished first in the state 100-meter competition ... Also excelled at basketball where he led team to state championship.

PERSONAL: Single ... Resides in Benoit, Miss. ... Full name: Lavarus Lakeith Giles.



26 MICHAEL GRANT

CORNERBACK

5-10 • 193 LBS. • ARKANSAS • ROOKIE FREE AGENT 2008 BORN MARCH 30, 1986 •STONE MOUNTAIN, GEORGIA

COLLEGE: Started 12 of 13 games as senior at cornerback after returning from ACL injury as a junior ... Recorded 75 tackles, three INTs, 20 passes defensed and one forced fumble ... Played in 44 career games ... Majored in sociology.

HIGH SCHOOL: A football and track standout at Stephenson High ... Was named to The Atlanta Journal-Constitution's Super 11 and all-state team ... Played both cornerback and safety ... As a senior, scored two rushing TDs, one punt return TD, one kickoff return TD and one interception return for a TD ... Won the state title in the 100-meter as a junior and senior.

PERSONAL: Single ... Lives in Stone Mountain, Ga.Full name: Michael Grant.



19 JERON HARVEY

WIDE RECEIVER

6-5 • 224 LBS. • HOUSTON • ROOKIE FREE AGENT 2008 BORN JUNE 25, 1984 • JACKSONVILLE, FLORIDA

COLLEGE: Started all 13 games at wide receiver for Houston and finished second on the squad with 55 receptions for 673 yards and three touchdowns ... Started 11 contests as a junior and finished third on the team in receiving with 41 catches for 671 yards ... Transferred from Dodge City Community College ... Majored in sociology.

HIGH SCHOOL: Attended Jackson High in Jacksonville where he had 20 receptions for 400 yards and six touchdowns as a senior ... Named First-Team, All-Gateway Conference after leading team to 11-1 record in 2001.

PERSONAL: Single ... Lives Jacksonville ... Full name: Jeron E. Harvey.



99 HORROCKS

DEFENSIVE TACKLE

6-3 • 282 LBS. • VANDERBILT • ROOKIE FREE AGENT 2008 BORN DECEMBER 19, 1985 • FAYETTEVILLE, TENNESSEE

college: A two-year starter at defensive tackle who served as defensive co-captain ... As a senior recorded 39 tackles, six for a loss, two sacks and one fumble recovery ... Earned team's postseason Defensive Lineman MVP for final two seasons ... Graduated with a degree in human and organizational development.

sides of line at Lincoln County (Tenn.) High ... Started at defensive tackle and offensive guard as junior and senior ... Named co-winner of 5A Region 3 Defensive Player of the Year honors.

PERSONAL: Single ... Lives in Fayetteville, Tenn. ... Full name: Michael Theo Horrocks.

HIGH SCHOOL: Two-year starter on both



61 MILLER

CENTER/GUARD

6-5 • 303 LBS. • FLORIDA • ROOKIE FREE AGENT 2008 BORN JULY 6, 1985 • PADUCAH, KENTUCKY

COLLEGE: A two-year starter at center and right guard ... Starter on the 2006 National Champion squad along with current teammates Derrick Harvey and Reggie Nelson ... Started 31 of his 39 career games and was one of only 14 true freshman to play on opening day for the Gators ... Majored in anthropology.

HIGH SCHOOL: Played tackle at Riverview

High in Sarasota, Fla. ... Member of the 2003 USA Today All-America secondteam ... Named to Florida's Class 5A firstteam All-State ... Also competed in shot put, discuss and powerlifting ... Holds the Florida state records in snatch and clean and ierk.

PERSONAL: Single ... Lives in Sarasota, Fla. ... Full name: Drew Miller.



LINEBACKER

5-11 • 230 LBS. • LOUISVILLE • ROOKIE FREE AGENT 2008 **BORN JANUARY 7, 1986 • WINTERHAVEN, FLORIDA**

COLLEGE: A three-year letterman who started all 12 games as a junior last season at middle linebacker ... Led team with 128 tackles (76 solo), eight for a loss, two sacks, three forced fumbles and three fumble recoveries ... Started 17 of 36 career games with 196 career tackles, four sacks and seven forced fumbles ...

Majored in justice administration.

HIGH SCHOOL: Recorded over 400 career

tackles while at Lake Region High ... Fouryear starter and was selected to the Class 4A All-State squad ... Voted the District 12 Player of the Year and the Most Valuable Player while setting the school record for tackles ... Won the state weightlifting title as a junior.

PERSONAL: Lives Single in Winterhaven, Fla. ... Full name: Lamar Myles.



QUARTERBACK

6-1 • 208 LBS. • TULSA • ROOKIE FREE AGENT 2008 **BORN JULY 2, 1984 • OWASSO, OKLAHOMA**

COLLEGE: Conference USA's Player of the Year after starting all 13 games at quarterback ... Completed 300 of 499 passes for 4,753 yards with 42 touchdowns and 19 interceptions ... Averaged 365.6 yards per game and rushed for 12 touchdowns on 96 carries ... Graduated with a degree in communications.

HIGH SCHOOL: Two-year starter at

Owasso (Okla.) High ... Became the state of Oklahoma's all-time passing leader as a senior with 9,574 career yards, completing 583 of 1,009 passes ... Had 975 rushing yards, 83 passing touchdowns and 23 rushing TDs in his career ... Also punted as a senior.

PERSONAL: Married (Krista) ... Lives in Owasso, Okla. ... Full name: Paul Smith.



THERSPOON

CORNERBACK

5-10 • 175 LBS. • STILLMAN • ROOKIE FREE AGENT 2008 **BORN JUNE 5, 1985 • BUTLER, ALABAMA**

COLLEGE: Named First team All-America by D2football.com as a senior ... Recorded three interceptions with 14 tackles in 2006 despite missing six games due to injury ... Also earned Division II All-America honors as a 100-meter track sprinter ... Lettered on the school's baseball team ... Majored in business.

HIGH SCHOOL: Attended Choctaw County (Ala.) High.

PERSONAL: Single ... Lives in Butler, Ala. ... Full name: Brian Witherspoon.

SHLISON

2008 ALPHABETICAL TRAINING CAMP ROSTER

NO	NAME	POS	нт	WT	AGE	FYD	COLLEGE	HOMETOWN
85		TE	6-8	266	27	5	W. New Mexico	Albuquerque, N.M.
	Barnes, Khalif	OT	6-5	325	26	4	Washington	Spring Valley, Calif.
	Bishop, Adam	TE	6-5	248	23	R	Nevada	Santa Rosa, Calif.
	Boston, Alex	DE	6-3	261	23	R	Florida State	Bartow, Fla.
4		QB	6-2	226	35	10	St. Cloud State	Ruthton, Minn.
	Broussard, John	WR	6-1	176	24	2	San Jose State	Kingwood, Texas
	Brown, Chris	TE	6-0	239	22	R	Tennessee	Destrehan, La.
	Carnahan, Andrew	OT	6-7	305	24	1	Arizona State	Hereford, Texas
76	Collier, Richard	OT	6-7	345	26	3	Valdosta State	Shreveport, La.
44	Cotrone, Anthony	FB	6-2	260	22	R	Maine	Valley Stream, N.Y.
46	Davis, Charles	TE	6-6	260	25	1	Purdue	Fraser, Michigan
56	Durant, Justin	LB	6-1	232	22	2	Hampton	Florence, S.C.
16	Edwards, Clyde	WR	5-10	181	21	R	Grambling State	Houston, Texas
83	Estandia, Greg	TE	6-8	265	25	2	UNLV	Moorpark, Calif.
21	Florence, Drayton	CB	6-0	195	27	6	Tuskegee	Ocala, Fla.
23	Fudge, Jamaal	S	5-9	194	24	3	Clemson	Jacksonville, Fla.
36	Gardner, Isaiah	CB	5-11	197	23	R	Maryland	Virginia Beach, Va.
9	Garrard, David	QB	6-1	245	30	7	East Carolina	Durham, N.C.
50	Gilbert, Tony	LB	6-0	248	28	6	Georgia	Macon, Ga.
37	Giles, Lavarus	RB	6-1	220	22	R	Jackson State	Benoit, Miss.
26	Grant, Michael	CB	5-10	193	22	R	Arkansas	Stone Mountain, Ga.
93	Groves, Quentin	DE	6-3	259	24	R	Auburn	Greenville, Miss.
91	Harvey, Derrick	DE	6-5	271	21	R	Florida	Greenbelt, Mary.
19	Harvey, Jeron	WR	6-5	224	24	R	Houston	Jacksonville, Fla.
57	Hawkins, Brent	LB	6-2	247	24	3	Illinois State	Godfrey, III.
97	Hayward, Reggie	DE	6-5	275	29	8	Iowa State	Dolton, III.
98	Henderson, John	DT	6-7	335	29	7	Tennessee	Nashville, Tenn.
99	Horrocks, Theo	DT	6-3	282	22	R	Vanderbilt	Fayetteville, Tenn.
51	Ingram, Clint	LB	6-2	238	25	3	Oklahoma	Hallsville, Texas
59	Iwuh, Brian	LB	6-0	235	24	3	Colorado	Houston, Texas
33	Jones, Greg	FB/RB	6-1	254	27	5	Florida State	Beaufort, S.C.
18	Jones, Matt	WR	6-6	218	25	4	Arkansas	Fort Smith, Ark.
32	,	RB/KR	5-7	208	23	3	UCLA	Antioch, Calif.
73	Kennedy, Jimmy	DT	6-4	320	29	5	Penn State	Yonkers, N.Y.
	Landri, Derek	DT	6-2	282	24	2	Notre Dame	Huntington Beach, Cali
	Lemon, Cleo	QB	6-2	215	28	5	Arkansas State	Greenwood, Miss.
	Lewis, Marcedes	TE	6-6	275	24	3	UCLA	Lakewood, Calif.
67	,	G	6-2	329	27	6	Hawaii	Honolulu, Hawaii
27		CB	6-1	190	27	6	BethCookman	Jacksonville, Fla.
	McDaniel, Tony	DT	6-7	310	23	3	Tennessee	Columbia, S.C.
	McMahon, Pete	G	6-8	330	26	1	lowa	Iowa City, Iowa
	Meester, Brad	С	6-3	295	31	9	Northern Iowa	Parkersburg, Iowa
	Meier, Rob	DT/DE	6-5	308	30	9	•	W. Vancouver, B.C.
61	Miller, Drew	C/G	6-5	303	23	R	Florida	Sarasota, Fla.
94	Mincey, Jeremy	DE	6-3	272	24	2	Florida	Statesboro, Ga.
39	Moulton, Rashod	CB	5-11	184	27	1	Fort Valley State	St. Petersburg, Fla.
	Myles, Lamar	LB	5-11	230	22	R	Louisville	Winterhaven, Fla.
	Nelson, Reggie	S	5-11		24	2	Florida	Melbourne, Fla.
	Nkang, Chad	DB	5-11		23	2	Elon	Hyattsville, Mary.
	Norman, Dennis	C/G	6-5	322	28	8	Princeton	Marlton, N.J.
	Northcutt, Dennis	WR/KR	5-11	172	30	9	Arizona	Los Angeles, Calif.
77		G	6-3	330	24	2	Purdue	Garland, Texas
24	Owens, Montell	FB	5-10	225	24	3	Maine	Wilmington, Del.
79 54		OT	6-6	325	27	6	Illinois	Lock Port, III.
54	,	LB	6-1	238	32	10	Florida	Gainesville, Fla.
55	Pettway, Kenny	DE B	6-4	248	25	3	Grambling State	Gilmer, Texas Pittsford, N.Y.
3	Podlesh, Adam	Р	5-11	198	24	2	Maryland	riusiora, in. Y.





NO	NAME	POS	NO	NAME	POS	NO	NAME	POS
3	Podlesh. Adam	P	37	Giles. Lavarus	RB	73	Kennedy, Jimmy	DT
4	Bouman, Todd	QB	38	Witherspoon, Brian		74	Williams, Maurice	OT/G
9	Garrard, David	QB	39	Moulton, Rashod	CB	75	Carnahan, Andrew	OT
10	Scobee, Josh	PK	40	Bishop, Adam	TE	76	Collier, Richard	OT.
11	Williams, Reggie	WR	42	Nkang, Chad	DB	77	Nwaneri, Uche	G.
12	Smith, Paul	QB	43	Sensabaugh, Gerald		78	Reves, Tutan	OL
14	Woods, D'Juan	WR	44	Cotrone, Anthony	FB	79	Pashos, Tony	ОТ
15	Broussard, John	WR	45	Brown, Chris	TE	80	Porter, Jerry	WR
16	Edwards, Clyde	WR	46	Davis, Charles	TE	81	Walker, Mike	WR
17	Lemon, Cleo	QB	50	Gilbert, Tony	LB	83	Estandia, Greg	TE
18	Jones, Matt	WR	51	Ingram, Clint	LB	84	Williamson, Troy	WR
19	Harvey, Jeron	WR	52	Smith, Daryl	LB	85	Angulo, Richard	TE
20	Prioleau, Pierson	S	53	Williams, Thomas	LB	86	Northcutt, Dennis	WR/K
21	Florence, Drayton	СВ	54	Peterson, Mike	LB	87	Wrighster III, Georg	eTE
22	Williams, Trae	DB	55	Pettway, Kenny	DE	88	Zelenka, Joe	LS/TE
23	Fudge, Jamaal	S	56	Durant, Justin	LB	89	Lewis, Marcedes	TE
24	Owens, Montell	FB	57	Hawkins, Brent	LB	90	Wyche, James	DE
25	Nelson, Reggie	S	58	Myles, Lamar	LB	91	Harvey, Derrick	DE
26	Grant, Michael	СВ	59	Iwuh, Brian	LB	92	Meier, Rob	DE/DT
27	Mathis, Rashean	СВ	61	Miller, Drew	C/G	93	Groves, Quentin	DE
28	Taylor, Fred	RB	62	Norman, Dennis	C/G	94	Mincey, Jeremy	DE
29	Williams, Brian	DB	63	Meester, Brad	С	95	Spicer, Paul	DE
31	Starks, Scott	CB	64	Boston, Alex	DE	96	McDaniel, Tony	DT
32	Jones-Drew, Maurice	RB/KR	66	Landri, Derek	DT	97	Hayward, Reggie	DE
33	Jones, Greg	FB/RB	67	Manuwai, Vince	G	98	Henderson, John	DT
34	Washington, Chauncey	RB	68	McMahon, Pete	G	99	Horrocks, Theo	DT
36	Gardner, Isaiah	СВ	69	Barnes, Khalif	ОТ			







AMERICAN FOOTBALL CONFERENCE

AFC EAST New England Buffalo New York Jets Miami	W 16 7 4 1	L 0 9 12 15	T 0 0 0	PCT 1.000 .438 .250 .063	PTS 589 252 268 267	OPP 274 354 355 437	AFC 12-0 6-6 4-8 1-11	DIV. 4-0 4-2 2-4 0-6
AFC NORTH Pittsburgh Cleveland Cincinnati Baltimore	W 10 10 7 5	L 6 6 9	T 0 0 0	PCT .625 .625 .438 .313	PTS 393 402 380 275	OPP 269 382 385 384	AFC 7-5 7-5 6-6 2-10	DIV. 5-1 3-3 3-3 1-5
AFC SOUTH Indianapolis Jacksonville* Tennessee* Houston	W 13 11 10 8	L 3 5 6 8	T 0 0 0 0	PCT .813 .688 .625 .500	PTS 450 411 301 379	OPP 262 304 297 384	9-3 8-4 7-5 5-7	DIV. 5-1 2-4 4-2 1-5
AFC WEST San Diego Denver Kansas City Oakland	W 11 7 4 4	L 5 9 12 12	T 0 0 0 0	PCT .688 .438 .250 .250	PTS 412 320 226 283	OPP 284 409 335 398	9-3 6-6 3-9 4-8	DIV. 5-1 3-3 2-4 2-4

NATIONAL FOOTBALL CONFERENCE

				D/ (0 0		_		
NFC EAST Dallas New York Giants* Washington* Philadelphia	W 13 10 9	L 3 6 7 8	T 0 0 0	PCT .813 .625 .563 .500	PTS 455 373 334 336	OPP 325 351 310 300	NFC 10-2 7-5 7-5 5-7	DIV. 4-2 3-3 3-3 2-4
NFC NORTH Green Bay Minnesota Detroit Chicago	W 13 8 7 7	L 3 8 9 9	T 0 0 0	PCT .813 .500 .438 .438	PTS 435 365 346 334	OPP 291 311 444 348	9-3 6-6 4-8 4-8	DIV. 4-2 3-3 3-3 2-4
NFC SOUTH Tampa Bay Carolina New Orleans Atlanta	W 9 7 7 4	L 7 9 9	T 0 0 0	PCT .563 .438 .438 .250	PTS 334 267 379 259	OPP 270 347 388 414	NFC 8-4 7-5 6-6 3-9	DIV. 5-1 3-3 3-3 1-5
NFC WEST Seattle Arizona San Francisco St. Louis	W 10 8 5 3	L 6 8 11 13	T 0 0 0	PCT .625 .500 .313 .188	PTS 393 404 219 263	OPP 291 399 364 438	NFC 8-4 5-7 4-8 3-9	DIV. 5-1 3-3 3-3 1-5

^{*} Wild-Card team

2007 PLAYOFFS

AFC WILD-CARD PLAYOFFSSAN DIEGO 17, Tennessee 6
Jacksonville 31, PITTSBURGH 29

AFC DIVISIONAL PLAYOFFS NEW ENGLAND 31, Jacksonville 20 SAN DIEGO 28, INDIANAPOLIS 24

AFC CHAMPIONSHIP GAME NEW ENGLAND 21, San Diego 12

NFC WILD-CARD PLAYOFFS New York Giants 24, TAMPA BAY 14 SEATTLE 35, Washington 14

NFC DIVISIONAL PLAYOFFS GREEN BAY 42, Seattle 20 New York Giants 21, DALLAS 17

NFC CHAMPIONSHIP GAME New York Giants 23, GREEN BAY 20 (OT)

SUPER BOWL XLII at Glendale, Arizona New York Giants 17, New England 14

17

GAME 1 ● TITANS 13, JAGUARS 10 SEPTEMBER 9, 2007, JACKSONVILLE MUNICIPAL STADIUM

TENNESSEE TITANS (1-0) 3 3 7 0 — 13 JACKSONVILLE JAGUARS (0-1) 7 3 0 0 — 10

The Jaguars kicked off their 13th season in the NFL with a 13-10 home loss to Tennessee. The Titans dominated on offense rushing for 282 yards and Chris Brown led the way with 175 yards rushing. After a Titans field goal, David Garrard hit rookie John Broussard on a 47-yard touchdown strike in the first quarter. In the second quarter, the Jaguars stopped the Titans on a fourth-and-goal at the one yard line and Rashean Mathis intercepted a Vince Young pass. The turnover led to a Josh Scobee 22-yard field goal. The Titans opened the second half with a Young two-yard touchdown run.

TEAM	QTR	TIME	SCORING PLAY	DRIVE	TEAM STATS	TEN	JAX
Ten.	1	4:03	Bironas 20 field goal	13-77, 6:35	First Downs	22	13
Jax.	1	3:24	Broussard 47 pass from		Total Yards	350	272
			Garrard (Scobee kick)	2-61, 0:39	Rushing Yards	282	75
Jax.	2	4:19	Scobee 22 field goal	9-25, 3:29	Passing Yards	68	197
Ten.	2	0:43	Bironas 31 field goal	9-50, 3:36	Att-Comp-Int	18-11-1	30-17-0
Ten.	3	0:59	Young 2 run (Bironas kick)	12-79, 6:34	Third Downs	6-12	5-12
					Fourth Downs	0-1	0-1
					Punts-Avg.	3-30.0	5-42.2
					Fumbles-Lost	3-1	1-1
					Penalties-Yards	4-29	4-45
Attenda	ance: (65,437	• Temperature: 86 degrees		Possession	36:55	23:05

RUSHING: Jaguars - Jones-Drew 7-32, Garrard 4-27, Taylor 6-16, **Titans -** Brown 19-175, White 18-66, Young 11-22 (1 TD), Jones 1-19

PASSING: Jaguars - Garrard 30-17-204, 1 TD, 0 INTs, Titans - Young 18-11-78, 0 TDs, 1 INT,

Collins 0-0-0, 1 sack

RECEIVING: Jaguars - Northcutt 4-57, Lewis 4-35, Jones-Drew 3-28, Broussard 2-55 (1 TD), Wilford 2-20, Estandia 1-6, Wrighster 1-3, **Titans -** Gage 2-26, Scaife 2-18, White 2-7, C. Davis 1-8, Hall 1-6, B. Jones 1-6, Moulds 1-4, Brown 1-3

SACKS: Jaguars 2 (Stroud 1, Nelson 1), Titans 3 (Odom 1, LaBoy 1, T. Brown 1)

INTERCEPTIONS: Jaguars 1 (Mathis 1), Titans 0

GAME 2 ● JAGUARS 13, FALCONS 7 SEPTEMBER 16, 2007, JACKSONVILLE MUNICIPAL STADIUM

ATLANTA FALCONS (0-2) 0 7 0 0 — 7 JACKSONVILLE JAGUARS (1-1) 0 3 0 10 — 13

The Jaguars earned their first win of the season with a 13-7 victory over Atlanta in the warmest game at home in Jaguars history. Neither team scored in the first quarter with three combined punts. The Jaguars cracked the scoreboard with a 35-yard John Carney field goal. The Falcons took a second-quarter drive 73 yards and Warrick Dunn rushed for a four-yard touchdown to take a halftime lead. In the fourth quarter, the Jaguars took the ball and drove 80 yards on eight plays and David Garrard, who threw for 272 yards - the second most yards in his career, hit Reggie Williams in the back of the end zone for a 14-yard touchdown.The Falcons final two drives ended with punts and the Jaguars defense tallied seven sacks of Joey Harrington.

TEAM	QTR	TIME	SCORING PLAY	DRIVE	TEAM STATS	ATL	JAX
Jax.	2	13:30	Carney 35 field goal	9-68, 4:45	First Downs	13	17
Atl.	2	0:57	Dunn 4 run (Prater kick)	12-73, 3:29	Total Yards	248	364
Jax.	4	14:10	Williams 14 pass from		Rushing Yards	82	113
			Garrard (Carney kick)	8-80, 4:58	Passing Yards	166	251
Jax.	4	3:39	Carney 27 field goal	13-50, 8:03	Att-Comp-Int	20-12-0	25-17-0
					Third Downs	7-14	5-14
					Fourth Downs	0-0	1-3
					Punts-Avg.	5-39.2	4-33.5
					Fumbles-Lost	0-0	1-0
					Penalties-Yards	5-44	11-91
Attenda	ance:	61,821	• Temperature: 88 degrees		Possession	25:45	34:15

RUSHING: Jaguars - Taylor 16-56, Jones-Drew 11-31, Garrard 5-20, G. Jones 2-6, Falcons - Dunn 13-50 (1 TD), Norwood 9-30, Harrington 2-2, Pinner 1-0

PASSING: Jaguars - Garrard 25-17-272, 1 TD, 0 INTs, Falcons - Harrington 20-12-200, 0 TDs, 0 INTs RECEIVING: Jaguars - Northcutt 5-75, M. Jones 3-36, Williams 2-41 (1 TD), Lewis 2-39, Wilford 1-33, Wrighster 1-18, Taylor 1-11, Jones-Drew 1-10, G. Jones 1-9, Falcons - White 4-81, Crumpler 3-53, Horn 2-34, Jenkins 1-15, Norwood 1-13, Dunn 1-4

SACKS: Jaguars 7 (Peterson 2, Hawkins 1.5, Stroud 1.5, Henderson 1, Spicer), Falcons 4 (Babineaux 2, Jackson 1, Abraham 1)

INTERCEPTIONS: Jaguars 0, Falcons 0





GAME 3 ● JAGUARS 23. BRONCOS 14 SEPTEMBER 23, 2007, INVESCO FIELD AT MILE HIGH

JACKSONVILLE JAGUARS (2-1) 0 14 **DENVER BRONCOS (2-1)**

The Jaguars set the tone for their 23-14 win over host Denver on the first scoring drive of the game. The Jaguars drove 18 plays in 11:44 which both were franchise records capping the 80-yard drive with a David Garrard to Reggie Williams three-yard touchdown. The Broncos answered with a 10-play drive and Jay Cutler connected with Nate Jackson on a one-yard touchdown pass. The Jaguars came right back with 10 unanswered points to end the half. On the opening kickoff of the second half, Domenik Hixon fumbled and Brian Iwuh recovered for the Jaquars. Four plays later, Carney hit from 27 yards for a 20-7 lead. The game ended on Sammy Knight's interception of Cutler with 1:48 to play.

TEAM	QTR	TIME	SCORING PLAY	DRIVE	TEAM STATS	JAX	DEN
Jax.	2	13:09	Williams 3 pass from		First Downs	21	11
			Garrard (Carney kick)	18-80, 11:44	Total Yards	326	265
Den.	2	6:40	Jackson 1 pass from		Rushing Yards	186	47
			Cutler (Elam kick)	10-80, 6:29	Passing Yards	140	218
Jax.	2	1:56	G. Jones 4 run (Carney kick	<) 9-52, 4:44	Att-Comp-Int	20-14-0	23-16-1
Jax.	2		Carney 19 field goal	8-41, 1:18	Third Downs	8-16	4-8
Jax.	3		Carney 27 field goal	4-9, 1:45	Fourth Downs	1-1	0-2
Den.	4	12:41	Henry 6 run (Elam kick)	9-60, 3:41	Punts-Avg.	2-40.0	2-63.0
Jax.	4	2:10	Carney 18 field goal	4-3, 2:02	Fumbles-Lost	2-2	2-2
					Penalties-Yards	3-14	6-36
Attenda	ance:	76,463	• Temperature: 75 degrees		Possession	38:42	21:18

RUSHING: Jaguars - Taylor 17-84, Garrard 12-52, Jones-Drew 15-37, Northcutt 2-9, G. Jones 1-4 (1 TD), Broncos - Henry 11-35 (1 TD), Sapp 1-12, Young 2-7, Cutler 2-(-1), Walker 1-(-2), Bell 1-(-4) PASSING: Jaquars - Garrard 20-14-154, 1 TD, 0 INTs, Broncos - Cutler 23-16-222, 1 TD, 1 INT RECEIVING: Jaguars - Lewis 3-44, Northcutt 2-37, Jones-Drew 2-18, Wrighster 2-11, Williams 2-11 (1 TD), Wilford 2-10, Estandia 1-23, Broncos - Marshall 7-133, Stokley 3-36, Young 2-37, Walker 2-10, Sapp 1-5, Jackson 1-1 (1 TD)

SACKS: Jaguars 1 (Hayward 1), Broncos 3 (Dumervil 2, McKinley 1)

INTERCEPTIONS: Jaguars 1 (Knight), Broncos 0

GAME 4 ● JAGUARS 17, CHIEFS 7 OCTOBER 7, 2007, ARROWHEAD STADIUM

JACKSONVILLE JAGUARS (3-1) 17 KANSAS CITY CHIEFS (2-3) 0 0

The Jaguars extended their winning streak to three games with a 17-7 win at Arrowhead Stadium. The Jaguars outrushed the Chiefs 156 to 10, in which the 10 yards set a team record for fewest rushing vards allowed. Larry Johnson was held to 12 yards on nine carries. The Jaquars began with a 77-vard. 18-play drive that was capped by John Carney's 20 yard field goal. After a Chiefs punt, Maurice Jones-Drew took the sixth play of the next drive and raced 52 yards for his first touchdown of the season. The second half was a battle of field position with six straight punts and eight overall by the two teams. David Garrard connected with Dennis Northcutt on a three-yard touchdown in the fourth quarter and Reggie Nelson recorded his first career interception with eight minutes to play.

TEAM	QTR	TIME	SCORING PLAY	DRIVE	TEAM STATS	JAX	KC
Jax.	1	0:00	Carney 20 field goal	18-77, 10:55	First Downs	20	14
Jax.	2	8:36	Jones-Drew 52 run (Carney kic	k) 6-80, 3:04	Total Yards	357	271
Jax.	4	8:26	Northcutt 3 pass from		Rushing Yards	156	10
			Garrard (Carney kick)	9-81, 5:03	Passing Yards	201	261
K.C.	4	0:00	Parker 13 pass from		Att-Comp-Int	27-20-0	43-25-1
			Croyle (Rayner kick)	11-70, 1:54	Third Downs	8-15	4-14
					Fourth Downs	0-1	2-2
					Punts-Avg.	4-45.0	7-46.0
					Fumbles-Lost	0-0	1-0
					Penalties-Yards	5-30	3-25
Attenda	ance:	76,917	• Temperature: 78 degrees		Possession	36:43	23:17

RUSHING: Jaguars - Jones-Drew 9-82 (1 TD), Taylor 16-51, G. Jones 6-14, Garrard 4-9, Chiefs -Johnson 9-12. Bennett 1-(-2)

PASSING: Jaguars - Garrard 27-20-218, 1 TD, 0 INTs, Chiefs - Huard 30-19-196, 0 TDs, 1 INT; Croyle 13-6-83, 1 TD, 0 INTs

RECEIVING: Jaguars - Northcutt 4-73 (1 TD), Estandia 3-38, Jones-Drew 3-30, Lewis 313, M. Jones 2-20, Williams 2-12, Wilford 1-12, G. Jones 1-11, Taylor 1-9, Chiefs - Gonzalez 8-100, Johnson 5-3, Bowe 4-70, Wilson 2-31, Parker 2-28 (1 TD), Webb 2-26, Smith 2-21 SACKS: Jaguars 3 (Spicer 1, Meier 1, TEAM 1), Chiefs 4 (Allen 1.5, Pollard 1, Edwards 1, Harris 0.5)

INTERCEPTIONS: Jaguars 1 (Nelson 1), Chiefs 0

GAME 5 ● JAGUARS 37, TEXANS 17 OCTOBER 14, 2007, JACKSONVILLE MUNICIPAL STADIUM

HOUSTON TEXANS (3-3) 3 3 3 8 — 17 JACKSONVILLE JAGUARS (4-1) 0 10 6 21 — 37

The Jaguars extended their winning streak to four games with a 37-17 win over division rival Houston. The Jaguars dominated the line of scrimmage rushing for 244 yards to the Texans' 61. The Texans jumped out to a 6-0 lead, but failed to score a touchdown in their second drive when Sammy Knight forced a Andre' Davis fumble at the goal line which resulted in a touchback. The Jaguars ended their fourth drive with a David Garrard to George Wrighster touchdown pass. Garrard connected with Reggie Williams on a nine-yard touchdown pass at the start of the second half. Maurice Jones-Drew scored two second half TDs.

TEAM	QTR	TIME	SCORING PLAY	DRIVE	TEAM STATS	HOU	JAX
Hou.	1	10:24	Brown 20 field goal	10-78, 4:36	First Downs	23	25
Hou.	2	9:38	Brown 35 field goal	6-23, 2:12	Total Yards	390	457
Jax.	2	3:51	Wrighster 1 pass from		Rushing Yards	61	244
			Garrard (Carney kick)	13-76, 5:47	Passing Yards	329	213
Jax.	2	0:59	Carney 37 field goal	7-41, 2:52	Att-Comp-Int	43-30-1 3	34-22-0
Jax.	3	8:17	Williams 9 pass from		Third Downs	2-10	5-10
			Garrard (kick blocked)	14-81, 6:43	Fourth Downs	2-2	2-2
Hou.	3	1:40	Brown 33 field goal	10-39, 4:52	Punts-Avg.	2-44.5	0-0.0
Jax.	4	13:11	Jones-Drew 7 run (Carney kid	k) 8-78, 3:29	Fumbles-Lost	2-2	3-3
Jax.	4	8:55	Smith 77 fumble ret. (Carney k	ick)	Penalties-Yards	8-58	3-28
Jax.	4	5:48	Jones-Drew 57 run (Carney k	ick)3-73, 1:26	Possession	30:40	29:20
Jax.	4	0:29	Leach 1 pass from				
			Rosenfels (Gado run)	15-89 5:19			

Attendance: 65,437 • Temperature: 86 degrees

RUSHING: Jaguars - Jones-Drew 12-125 (2 TDs), Taylor 6-90, Garrard 5-26, G. Jones 2-4, Gray 1-(-1), **Texans -** Green 16-44, Gado 4-15, Schaub 2-6, Rosenfels 1-1, Walter 1-(-5)

PASSING: Jaguars - Garrard 34-22-221, 2 TDs, 0 INTs, Texans - Schaub 31-19-259, 0 TDs, 1 INT;

Rosenfels 12-11-82, 1 TD, 0 INT

RECEIVING: Jaguars - Williams 5-38 (1 TD), Jones-Drew 4-59, Northcutt 4-46, M. Jones 3-18, Lewis 2-30, G. Jones 1-27, Wilford 1-4, Wrighster 1-1 (1 TD), Taylor 1-(-2), **Texans -** Walter 12-160, Daniels 5-79, Anderson 3-33, Davis 3-30, Gado 3-26, Green 2-4, Dreesen 1-8, Leach 1-1 (1 TD)

SACKS: Jaguars 2 (Cousin 1, Spicer 1), Texans 1 (Maddox 1)

INTERCEPTIONS: Jaguars 1 (Williams 1), Texans 0

GAME 6 ● COLTS 29, JAGUARS 7 OCTOBER 22, 2007, JACKSONVILLE MUNICIPAL STADIUM

INDIANAPOLIS COLTS (6-0) 7 10 2 10 — 29

JACKSONVILLE JAGUARS (4-2) 0 0 7 0 — 7

The Jaguars' four-game win streak ended with a 29-7 loss to the Indianapolis Colts on Monday Night Football. The Colts offense outgained the Jaguars 384 yards to 226. Quarterback David Garrard left the game at the end of the first half with an ankle injury and did not return. The Colts got on the board with a three-yard Kenton Keith touchdown run. On the ensuing drive, Garrard was injured and Quinn Gray threw an interception to Bob Sanders. The Colts converted the turnover into a one-yard Peyton Manning touchdown run. The Jaguars scored their lone touchdown on the opening drive of the second half on a 10-play drive that was capped by Maurice Jones-Drew's one-yard run.

TEAM	QTR	TIME	SCORING PLAY	DRIVE	TEAM STATS	IND	JAX
Ind.	1	0:27	Keith 3 run (Vinatieri kick)	11-66, 5:06	First Downs	24	18
Ind.	2	5:25	Manning 1 run (Vinatieri kicl	<)11-76, 5:26	Total Yards	384	226
Ind.	2	0:29	Vinatieri 36 field goal	11-30, 2:20	Rushing Yards	141	117
Jax.	3	9:23	Jones-Drew 1 run (Carney kick) 10-40, 5:37	Passing Yards	243	109
Ind.	3	4:35	Gray sacked by Freeney for	safety	Att-Comp-Int	37-23-1	36-17-2
Ind.	4	13:34	Vinatieri 20 field goal	13-55, 6:01	Third Downs	7-14	5-13
Ind.	4	3:58	Clark 35 pass from		Fourth Downs	1-1	2-6
			Manning (Vinatieri kick)	5-54, 1:06	Punts-Avg.	3-40.3	1-47.0
					Fumbles-Lost	1-0	2-1
					Penalties-Yards	4-27	2-20
Attenda	ance:	67.164	 Temperature: 77 degrees 		Possession	34:07	25:53

RUSHING: Jaguars - Taylor 11-55, Jones-Drew 13-52 (1 TD), Gray 2-8, G. Jones 1-2, Colts - Addai 16-85, Keith 15-56 (1 TD), Manning 2-0 (1 TD)

PASSING: Jaguars - Gárrard 12-8-72, 0 TDs, 0 INTs; Gray 24-9-56, 0 TDs, 2 INTs, Colts - Manning 37-23-259, 1 TD, 1 INT

RECEIVING: Jaguars - Wilford 6-53, Northcutt 3-20, Jones-Drew 3-17, Lewis 2-13, Estandia 1-22, Wrighster 1-5, Taylor 1-(-2), Colts - Wayne 9-131, Clark 4-66 (1 TD), Addai 4-22, Harrison 3-16, Keith 2-16, Utecht 1-8

SACKS: Jaguars 2 (Spicer 2), Colts 3 (Freeney 2, Johnson 1)

INTERCEPTIONS: Jaquars 1 (Williams 1), Colts 2 (Sanders 1, Hayden 1)





GAME 7 ● JAGUARS 24, BUCCANEERS 23 OCTOBER 28, 2007, RAYMOND JAMES STADIUM

JACKSONVILLE JAGUARS (5-2) 7 10 0 7 — 24
TAMPA BAY BUCCANEERS (4-4) 3 10 10 0 — 23

The Jaguars improved to 3-0 on the road with a 24-23 win over Tampa Bay. Quinn Gray started his first career game and the Jaguars rushed a season-high 44 times. The Jaguars intercepted Jeff Garcia three times and ended his seven-game interception free streak. The Jaguars opened the second half with a 10-3 lead before Aaron Glenn returned an interception 28 yards for a touchdown. The Buccaneers rallied with 20 unanswered points before Gray connected with Matt Jones on the game-winning touchdown. On Tampa's final drive, Garcia was intercepted by Reagie Nelson to end the game.

TEAM	QTF	TIME	SCORING PLAY	DRIVE	TEAM STATS	JAX	ТВ
T.B.	1	7:26	Bryant 44 field goal	8-44, 3:45	First Downs	12	18
Jax.	1	1:31	Toefield 1 run (Carney kick)	10-50, 5:55	Total Yards	219	385
Jax.	2	7:25	Carney 41 field goal	5-34, 2:11	Rushing Yards	133	136
Jax.	2	7:09	Glenn 28 int. return (Carney	kick)	Passing Yards	86	249
T.B.	2	5:45	Galloway 58 pass from		Att-Comp-Int	16-7-0	41-19-3
			Garcia (Bryant kick)	3-81, 1:24	Third Downs	4-16	4-14
T.B.	2	0:15	Bryant 22 field goal	10-57, 1:46	Fourth Downs	2-3	0-1
T.B.	3	3:19	Bennett 19 run (Bryant kick)	3-33, 1:24	Punts-Avg.	8-45.5	6-44.5
T.B.	3	0:05	Bryant 42 field goal	4-6, 1:34	Fumbles-Lost	1-0	0-0
Jax.	4	11:37	M. Jones 8 pass from		Penalties-Yards	5-45	7-74
			Gray (Carney kick)	8-53, 3:28	Possession	32:05	27:55

Attendance: 65,133 ● Temperature: 84 degrees

RUSHING: Jaguars - Taylor 24-68, Jones-Drew 10-48, Toefield 6-12 (1 TD), Northcutt 1-5, Gray 3-0, Buccaneers - Graham 14-62, Garcia 4-45, Bennett 2-23 (1 TD), Hilliard 1-6

PASSING: Jaguars - Gray 17-6-100, 1 TD, 0 INTs, Buccaneers - Garcia 41-19-267, 1 TD, 3 INTs RECEIVING: Jaguars - Jones-Drew 2-14, Estandia 1-30, G. Jones 1-18, Williams 1-17, Wilford 1-13, M. Jones 1-8 (1 TD), Buccaneers - Galloway 6-115 (1 TD), Stovall 5-47, Hilliard 3-23, Stevens 2-45, Askew 2-25, Graham 1-12

SACKS: Jaguars 2 (Meier 1.5, Stroud 0.5), Buccaneers 2 (White 0.5, Adams 0.5, TEAM 1) INTERCEPTIONS: Jaguars 3 (Glenn [TD], Knight, Nelson), Buccaneers 0

GAME 8 ● SAINTS 41, JAGUARS 24 NOVEMBER 4, 2007, LOUISIANA SUPERDOME

JACKSONVILLE JAGUARS (5-3) 17 0 0 7 — 24 NEW ORLEANS SAINTS (4-4) 17 7 14 3 — 41

The Jaguars lost their first road game of the season with a 41-24 loss at New Orleans. Drew Brees led the Saints with 445 passing yards and his offense totaled 538 yards, both marking the most against the Jaguars in team history. The two teams combined for 34 points in the first quarter marking the most total points in team history. The Saints opened the game with 10 points before Quinn Gray connected with Reggie Williams on an 80-yard touchdown for the second-longest pass in team history. Maurice Jones-Drew set a team record with a 100-yard kickoff return for a touchdown. The Jaguars' opening drive of the third quarter ended when Mike McKenzie intercepted a pass and returned it 75 yards for a touchdown.

TEAM	QTR	TIME	SCORING PLAY	DRIVE	TEAM STATS	JAX	NO
N.O.	1	12:15	Mare 46 field goal	7-40, 2:45	First Downs	18	32
N.O.	1	8:33	Bush 1 run (Mare kick)	8-57, 3:42	Total Yards	432	538
Jax.	1	7:32	Williams pass from Gray (Carney kid	k) 3-80, 1:01	Rushing Yards	88	103
Jax.	1	2:01	Carney 30 field goal	10-78, 4:16	Passing Yards	344	435
N.O.	1	0:12	Bush 2 pass from Brees (Mare kick	() 4-79, 1:49	Att-Comp-Int	33-20-3	49-35-0
Jax.	1	0:00	Jones-Drew 100 KOR (Carney kicl	k) 0-0, 0:12	Third Downs	6-13	4-10
N.O.	2	5:31	Moore 8 pass from Brees (Mare kid	k) 9-75, 4:18	Fourth Downs	0-1	0-0
N.O.	3	8:47	McKenzie 75 int. ret. (Mare kick))	Punts-Avg.	5-38.6	3-44.3
N.O.	3	2:02	Patten 4 pass from Brees (Mare kid	k) 9-67, 4:54	Fumbles-Lost	0-0	2-1
Jax.	4	9:32	Northcutt 15 pass from		Penalties-Yards	4-38	2-20
			Gray (Carney kick)	3-86, 1:37	Possession	26:06	33:54
N.O.	4	3:01	Mare 35 field goal	12-54, 6:31			
Attend	dance	: 70,00	9 • Temperature: Indoors				

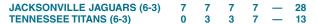
RUSHING: Jaguars - Taylor 13-54, Jones-Drew 5-28, Gray 3-6, Northcutt 1-1, G. Jones 1-(-1), **Saints -** Bush 17-72 (1 TD), Stecker 6-24, Brees 2-7

PASSING: Jaguars - Gray 33-20-354, 2 TDs, 3 INTs, Saints - Brees 49-35-445, 3 TDs, 0 INTs RECEIVING: Jaguars - Williams 6-128 (1 TD), Lewis 4-46, Wilford 3-46, Broussard 2-71, Jones-Drew 2-31, Northcutt 1-15 (1 TD), Wrighster 1-13, Taylor 1-4, Saints - Colston 10-159, Bush 7-43 (1 TD), Patten 4-81 (1 TD), Johnson 4-27, Miller 3-75, Moore 3-26 (1 TD), Stecker 2-11, Henderson 1-15, Karney 1-8 SACKS: Jaguars 1 (Pettway 1), Saints 2 (Wynn 1.5, Cooper 0.5)

INTERCEPTIONS: Jaguars 0, Saints 3 (McKenzie [TD], David, Craft)

180





The Jaguars split the season series with the Titans after a 28-13 road win in Tennessee. The game was highlighted by Fred Taylor surpassing 10,000 career rushing yards to become only the 21st player in NFL history to do so. Maurice Jones-Drew recorded his second 100-yard game of the season with 101 rushing yards and added a touchdown. Greg Jones registered a two-touchdown game. In the third quarter, Mike Peterson intercepted Vince Young and the Jaguars capitalized with a Taylor four-yard touchdown run. The two teams exchanged touchdown drives in the fourth quarter. The Titans final drive ended when Brian Williams intercepted Young. His interception marked his third consecutive game with an interception, setting a team record.

TEAM	QTR	TIME	SCORING PLAY	DRIVE	TEAM STATS	JAX	TEN
Jax.	1	2:00	G. Jones 2 pass from		First Downs	19	17
			Gray (Carney kick)	13-80, 7:31	Total Yards	262	292
Jax.	2	5:07	Jones-Drew 8 run (Carney kick	13-53, 7:06	Rushing Yards	166	62
Ten.	2	0:00	Bironas 37 field goal	11-57, 1:51	Passing Yards	96	230
Jax.	3	7:49	Taylor 4 run (Carney kick)	2-26, 0:34	Att-Comp-Int	23-13-0	41-24-2
Ten.	3	4:44	Bironas 49 field goal	7-55, 3:05	Third Downs	6-16	4-15
Ten.	4	14:54	Gage 20 pass from		Fourth Downs	3-5	1-3
			Young (Bironas kick)	10-67, 3:06	Punts-Avg.	5-43.0	5-44.0
Jax.	4	4:47	G. Jones 3 run (Carney kick)	11-47, 5:46	Fumbles-Lost	1-1	2-1
					Penalties-Yards	4-35	9-56
Attenda	ance:	69,143	 Temperature: 62 degrees 		Possession	34:23	25:37

RUSHING: Jaguars - Jones-Drew 19-101 (1 TD), Taylor 16-45 (1 TD), Gray 3-13, Northcutt 1-8, G. Jones 3-1 (1 TD), Podlesh 2-(-2), **Titans** - Young 8-52, White 8-12, Henry 3-(-2)

PASSING: Jaguars - Gray 23-13-101, 1 TD, 0 ĬNTs, Titans - Young 41-24-257, 1 TD, 2 INTs RECEIVING: Jaguars - Jones-Drew 3-28, Wrighster 3-13, Wilford 2-24, Williams 1-13, Estandia 1-9, Lewis 1-8, Northcutt 1-4, G. Jones 1-2 (1 TD), Titans - Gage 7-90 (1 TD), Jones 5-51, Williams 4-31, Scalfe 3-38, Henry 2-15, Moulds 1-18, Hartsock 1-9, White 1-5

SACKS: Jaguars 4 (Hayward 2.5, Ingram 1, Mincey 0.5), Titans 1 (Odom 1)

INTERCEPTIONS: Jaguars 2 (Peterson, Williams), Titans 0

GAME 10 ● JAGUARS 24, CHARGERS 17 NOVEMBER 18, 2007, JACKSONVILLE MUNICIPAL STADIUM

SAN DIEGO CHARGERS (5-5) 0 3 7 7 — 17 JACKSONVILLE JAGUARS (7-3) 10 7 7 0 — 24

The Jaguars knocked off the visiting San Diego Chargers 24-17 as they scored on their first three offensive series. The Jaguars took a 17-3 lead into halftime when David Garrard, who returned from an ankle injury, hit Reggie Williams on a 36-yard touchdown pass. On the opening drive of the second half, San Diego closed the gap when LaDainian Tomlinson rushed for a six-yard touchdown. After a punt by each team, Garrard drove the Jaguars a season-long 87 yards in only five plays capped off by Marcedes Lewis' first touchdown reception of the season. The Chargers scored a touchdown in the fourth quarter but two other drives ended with interceptions by Reggie Nelson and Sammy Knight.

TEAM	QTR	TIME	SCORING PLAY	DRIVE	TEAM STATS	SD	JAX
Jax.	1	9:12	Scobee 48 field goal	12-46, 5:48	First Downs	18	18
Jax.	1	0:40	Jones-Drew 1 run (Scobee kid	k) 11-48,5:19	Total Yards	388	311
S.D.	2	9:58	Kaeding 23 field goal	12-75, 5:42	Rushing Yards	79	122
Jax.	2	5:25	Williams 36 pass from		Passing Yards	309	189
			Garrard (Scobee kick)	9-73, 4:33	Att-Comp-Int	40-22-2	24-15-0
S.D.	3	13:19	Tomlinson 6 run (Kaeding ki	ck) 5-60, 1:41	Third Downs	4-12	5-14
Jax.	3	5:02	Lewis 1 pass from		Fourth Downs	1-2	2-2
			Garrard (Scobee kick)	5-87, 2:59	Punts-Avg.	4-44.8	5-40.6
S.D.	4	5:06	Gates 24 pass from		Fumbles-Lost	0-0	0-0
			Rivers (Kaeding kick)	7-90, 1:57	Penalties-Yards	4-30	5-42
Attenda	ance:	66,732	• Temperature: 70 degrees		Possession	27:03	32:57

RUSHING: Jaguars - Taylor 20-85, Jones-Drew 12-33 (1 TD), Garrard 5-4, Chargers - Tomlinson 16-62 (1 TD), Rivers 2-16, Neal 2-1

PASSING: Jaguars - Garrard 24-15-189, 2 TDs, 0 INTs, Chargers - Rivers 40-22-309, 1 TD, 2 INTs RECEIVING: Jaguars - Wrighster 5-47. Northcutt 3-36, Williams 2-62 (1 TD), Wilford 2-31, Estandia 1-8, Jones-Drew 1-4, Lewis 1-1 (1 TD), Chargers - Tomlinson 5-93, Chambers 4-93,

Gates 4-54 (1 TD), Davis 3-39, Naanee 3-10, Sproles 2-0, Jackson 1-20

SACKS: Jaguars 0, Chargers 0

INTERCEPTIONS: Jaguars 2 (Nelson, Knight), Chargers 0





GAME 11 ● JAGUARS 36, BILLS 14 NOVEMBER 25, 2007, JACKSONVILLE MUNICIPAL STADIUM

BUFFALO BILLS (5-6) JACKSONVILLE JAGUARS (8-3) 10 17 36

The Jaguars won their third consecutive game to improve to 8-3 with a 36-14 win over the visiting Buffalo Bills. Josh Scobee led the Jaguars with a career-high five field goals and David Garrard passed for a career-high 296 yards. He also broke his own team record with 209 straight passes without an interception. The Jaguars began the scoring when Fred Taylor, who rushed for his first 100yard game of the season, broke off a 50-yard touchdown run on their first possession. Garrard hit Reggie Williams on a 59-yard touchdown pass with under three minutes remaining and Maurice Jones-Drew added a 17-yard touchdown run to end the game.

QTR	TIME	SCORING PLAY	DRIVE	TEAM STATS	BUF	JAX
1	9:40	Taylor 50 run (Scobee kick)	7-85, 3:18	First Downs	20	21
1	1:21	Scobee 46 field goal	10-39, 5:04	Total Yards	297	416
2	10:56	Scobee 33 field goal	7-12, 3:20	Rushing Yards	94	124
2	6:03	Thomas 10 pass from		Passing Yards	203	292
		Losman (Lindell kick)	10-72, 4:53	Att-Comp-Int	40-27-2	37-23-0
2	0:04	Scobee 22 field goal	8-51, 1:52	Third Downs	9-16	9-16
3	8:06	Scobee 23 field goal	14-75, 6:54	Fourth Downs	1-2	0-1
3	1:29	Parrish 24 run (Lindell kick)	8-45, 4:21	Punts-Avg.	4-37.8	1-51.0
4	14:10	Scobee 20 field goal	8-53, 2:19	Fumbles-Lost	1-1	1-1
4	2:39	Williams 59 pass from		Penalties-Yards	5-29	1-5
		Garrard (Scobee kick)	4-73, 2:23	Possession	30:45	29:15
4	1:43	Jones-Drew 17 run (Scobee kic	k) 1-17, 0:05			
	1 1 2 2 2 3 3 4 4	1 9:40 1 1:21 2 10:56 2 6:03 2 0:04 3 8:06 3 1:29 4 14:10 4 2:39	2 6:03 Thomas 10 pass from Losman (Lindell kick) 2 0:04 Scobee 22 field goal 3 8:06 Scobee 23 field goal 3 1:29 Parrish 24 run (Lindell kick) 4 14:10 Scobee 20 field goal 4 2:39 Williams 59 pass from Garrard (Scobee kick)	1 9:40 Taylor 50 run (Scobee kick) 7-85, 3:18 1 1:21 Scobee 46 field goal 10-39, 5:04 2 10:56 Scobee 33 field goal 7-12, 3:20 2 6:03 Thomas 10 pass from	1 9:40 Taylor 50 run (Scobee kick) 7-85, 3:18 First Downs 1 1:21 Scobee 46 field goal 10-39, 5:04 Total Yards 2 10:56 Scobee 33 field goal 7-12, 3:20 Rushing Yards 2 6:03 Thomas 10 pass from Losman (Lindell kick) 10-72, 4:53 Att-Comp-Int 2 0:04 Scobee 22 field goal 8-51, 1:52 Third Downs 3 8:06 Scobee 23 field goal 14-75, 6:54 Fourth Downs 3 1:29 Parrish 24 run (Lindell kick) 8-45, 4:21 Punts-Avg. 4 14:10 Scobee 20 field goal 8-53, 2:19 Fumbles-Lost 4 2:39 Williams 59 pass from Garrard (Scobee kick) 4-73, 2:23 Possession	1 9:40 Taylor 50 run (Scobee kick) 7-85, 3:18 First Downs 20 1 1:21 Scobee 46 field goal 10-39, 5:04 Total Yards 297 2 10:56 Scobee 33 field goal 7-12, 3:20 Rushing Yards 94 2 6:03 Thomas 10 pass from

Attendance: 64,546 • Temperature: 68 degrees

RUSHING: Jaquars - Taylor 14-104 (1 TD), Jones-Drew 10-10 (1 TD), Garrard 1-7, G. Jones 1-3, Bills - Thomas 15-46, Parrish 1-24 (1 TD), Jackson 5-18, Losman 3-6

PASSING: Jaguars - Garrard 37-23-296, 1 TD, 0 INTs, Bills - Losman 40-27-211, 1 TD, 2 INTs RECEIVING: Jaguars - Northcutt 5-65, Wilford 5-60, Lewis 5-57, Jones-Drew 2-16, Taylor 2-14, Wrighster 2-12, Williams 1-59 (1 TD), M. Jones 1-13, Bills - Thomas 8-45 (1 TD), Reed 6-50, Jackson 5-47, Parrish 4-26, Evans 2-19, Gaines 1-19, Royal 1-5

SACKS: Jaguars 1 (Spicer 1), Bills 1 (Youboty 1)

INTERCEPTIONS: Jaguars 2 (Knight, Durant), Bills 0

GAME 12 ● COLTS 28, JAGUARS 25 **DECEMBER 2, 2007, RCA DOME**

JACKSONVILLE JAGUARS (8-4) 25 INDIANAPOLIS COLTS (10-2) 14 7 28

The Jaguars totaled more than 400 yards and had a 10-minute advantage in time of possession, but it wasn't enough as the Colts pulled out a 28-25 win. The Colts took an early 14-0 lead before Maurice Jones-Drew added a two-yard touchdown run in the second quarter. The Colts responded with a 14-yard touchdown reception by Dallas Clark with 11 seconds remaining in the half. Trailing 21-7, the Jaguars began the second half with 10 points before the Colts answered with the game-deciding touchdown. Garrard was intercepted on the ensuing possession by Antoine Bethea, ending a streak of 230 straight passes without a pick. The Jaquars added a touchdown and a two-point conversion but failed to get the ball back on offense.

TEAN	QTR	TIME	SCORING PLAY	DRIVE	TEAM STATS	JAX	IND
Ind.	1	9:30	Clark 5 pass from Manning (Vinatieri kid	k)3-11, 0:41	First Downs	27	19
Ind.	1	1:31	Wayne 48 pass from		Total Yards	411	342
			Manning (Vinatieri kick)	8-63, 3:25	Rushing Yards	168	63
Jax.	2	5:21	Jones-Drew 2 run (Scobee kick) 1	16-84, 11:10	Passing Yards	243	279
Ind.	2	0:06	Clark 14 pass from Manning (Vin. kick)	14-80, 5:15	Att-Comp-Int	29-24-1 2	29-20-1
Jax.	3	8:06	Lewis 2 pass from Garrard (Scobee kick)	12-69, 6:54	Third Downs	6-10	10-13
Jax.	4	11:36	Scobee 47 field goal	13-68, 6:40	Fourth Downs	1-1	0-0
Ind.	4	8:26	Lawton 1 pass from		Punts-Avg.	0-0.0	2-38.0
			Manning (Vinatieri kick)	7-63, 3:10	Fumbles-Lost	1-1	0-0
Jax.	4	2:47	Northcutt 17 pass from		Penalties-Yards	8-64	2-15
			Garrard (Garrard run)	8-78, 3:01	Possession	35:45	24:15

Attendance: 57,302 • Temperature: Indoors

RUSHING: Jaguars - Taylor 14-104, Jones-Drew 11-52 (1 TD), Garrard 4-5, Northcutt 1-4, G. Jones 1-3, Colts - Addai 21-67, Manning 3-2, Keith 1-(-6)

PASSING: Jaguars - Garrard 29-24-257, 2 TDs, 1 INT, Colts - Manning 29-20-288, 4 TDs, 1 INT RECEIVING: Jaguars - Wilford 5-72, Lewis 5-42 (1 TD), Williams 4-69, Northcutt 4-37 (1 TD), M. Jones 2-16, Angulo 2-11, G. Jones 1-5, Jones-Drew 1-5, Colts - Wayne 8-158 (1 TD), Clark 7-60 (2 TDs), Utecht 3-47, Gonzalez 1-22, Lawton 1-1 (1 TD)

SACKS: Jaguars 1 (Spicer 0.5, D. Smith 0.5), Colts 3 (Hagler 1, Mathis 1, Keiaho 0.5, Jackson 0.5)

INTERCEPTIONS: Jaguars 1 (Nelson), Colts 1 (Bethea)

GAME 13 ● JAGUARS 37, PANTHERS 6 DECEMBER 9, 2007, JACKSONVILLE MUNICIPAL STADIUM

CAROLINA PANTHERS (5-8) 0 6 0 0 — 6 JACKSONVILLE JAGUARS (9-4) 7 3 10 17 — 37

The Jaguars defeated the visiting Carolina Panthers 37-6 behind Fred Taylor's 132-yard rushing effort and a stifling defense. Taylor recorded his third-consecutive 100-yard game and moved into 18th place in NFL history for rushing yards, passing Eddie George and Tiki Barber. The Jaguars took a 10-6 lead into halftime. On the first play of the second half, John Henderson forced a fumble off DeShaun Foster and Daryl Smith recovered. Six plays later, Garrard hit Matt Jones on a six-yard touchdown. Clint Ingram returned an interception 39 yards for a touchdown and Taylor set the Jaguars record with an 80-yard touchdown run for the longest run in team history in the fourth quarter.

TEAM	QTR	TIME	SCORING PLAY	DRIVE	TEAM STATS	CAR	JAX
Jax.	1	3:30	Williams pass from		First Downs	10	24
			Garrard (Scobee kick)	7-55, 3:45	Total Yards	149	427
Car.	2	11:28	Kasay 49 field goal	7-27, 2:39	Rushing Yards	50	178
Jax.	2	5:33	Scobee 21 field goal	12-72, 5:55	Passing Yards	99	249
Car.	2	1:03	Kasay 39 field goal	5-16, 1:11	Att-Comp-Int	38-16-1	37-21-0
Jax.	3	11:28	M. Jones 6 pass from		Third Downs	2-12	9-17
			Garrard (Scobee kick)	6-21, 3:21	Fourth Downs	1-3	1-2
Jax.	4	14:50	Ingram 39 int. ret. (Scobee	kick)	Punts-Avg.	5-48.4	1-26.0
Jax.	4	9:48	Taylor 80 run (Scobee kick)	1-80, 0:13	Fumbles-Lost	1-1	2-1
Jax.	4	3:15	Scobee 33 field goal	9-31, 5:00	Penalties-Yards	5-50	6-40
Attenda	ance:	66,090	• Temperature: 77 degrees		Possession	21:02	38:58

RUSHING: Jaguars - Taylor 18-132 (1 TD), Jones-Drew 11-24, Gray 4-13, Garrard 1-8, G. Jones 4-1, Panthers - Foster 11-46, Williams 3-7, Testaverde 1-(-3)

PASSING: Jaguars - Garrard 36-20-230, 2 TDs, 0 INTs; Gray 1-1-19, 0 TDs, 0 INTs, Panthers -

Testaverde 28-13-84, 0 TDs, 1 INT; Moore 10-3-21, 0 TDs, 0 INTs

RECEIVING: Jaguars - Williams 5-90 (1 TD), Wilford 4-38, Northcutt 3-37, Lewis 3-25, Taylor 2-24, Jones-Drew 2-21, Angulo 1-8, M. Jones 1-6 (1 TD), **Panthers -** Smith 6-44, Carter 4-26, King 2-19, Williams 2-5, Colbert 1-8, Foster 1-3

SACKS: Jaguars 1 (Smith 1), Panthers 0

INTERCEPTIONS: Jaguars 1 (Ingram [TD]), Panthers 0

GAME 14 ● JAGUARS 29, STEELERS 22 DECEMBER 16, 2007, HEINZ FIELD

JACKSONVILLE JAGUARS (10-4) 3 7 12 7 — 29 PITTSBURGH STEELERS (9-5) 0 7 0 15 — 22

The Jaguars traveled to Pittsburgh and defeated the Steelers 29-22 behind the 147-yard rushing effort by Fred Taylor and David Garrard's three-touchdown game. The Jaguars totaled 421 yards on offense to the Steelers' 217 and owned a 37:39 to 22:21 time of possession lead. The Steelers jumped out to a 7-3 lead before Garrard threw three consecutive touchdown passes in the second and third quarters. On the last two scores, Josh Scobee missed one extra point and a bad hold negated the other. In the fourth quarter, Ben Roethlisberger threw two touchdown passes to tie the game. The Jaguars won the game as Taylor scored on a 12-yard run with two minutes remaining.

TEAM	QTF	R TIME	SCORING PLAY	DRIVE	TEAM STATS	JAX	PIT
Jax.	1	9:36	Scobee 36 field goal	8-42, 3:39	First Downs	25	13
Pit.	2	14:13	Miller 18 pass from		Total Yards	421	217
			Roethlisberger (Reed kick)	4-31, 0:42	Rushing Yards	224	115
Jax.	2	1:01	Wilford 12 pass from Garrard (Scobee kid	k)10-68, 5:06	Passing Yards	197	102
Jax.	3	5:20	Williams 3 pass from Garrard (aborted)20-74, 9:40	Att-Comp-Int	33-17-13	32-15-0
Jax.	3	3:47	Northcutt 55 pass from		Third Downs	5-14	5-13
			Garrard (kick failed)	1-55, 0:10	Fourth Downs	3-3	0-1
Pit.	4	13:11	Ward 11 pass from		Punts-Avg.	5-29.0	7-40.9
			Roethlisberger (Reed kick)	3-12, 0:52	Fumbles-Lost	0-0	2-0
Pit.	4	5:46	Washington 30 pass from Roeth	lisberger	Penalties-Yards	1-10	4-34
			(Wilson to Holmes pass)	8-84, 3:43	Possession	37:39	22:21
Jax.	4	1:57	Taylor 12 run (Scobee kick)	8-73, 3:49			
Attend	danc	e: 58,79	93 • Temperature: 35 degrees, lig	ht snow			

RUSHING: Jaguars - Taylor 25-147 (1 TD), Jones-Drew 12-69, Garrard 4-8, G. Jones 1-0, Steelers - Parker 14-100, Roethlisberger 2-15, Ward 1-4, Davenport 1-(-4)

PASSING: Jaguars - Garrard 33-17-197, 3 TDs, 1 INTs, Steelers - Roethlisberger 32-15-142, 3 TDs, 0 INTs RECEIVING: Jaguars - Jones-Drew 5-30, Northcutt 4-81 (1 TD), Lewis 2-38, M. Jones 2-25, Wilford 2-22 (1 TD), Williams 1-3 (1 TD), G. Jones 1-(-2), Steelers - Holmes 4-34, Ward 3-27 (1 TD), Miller 2-24 (1 TD), Parker 2-9, Davenport 2-6, Washington 1-30 (1 TD), Wilson 1-12

SACKS: Jaguars 5 (Hawkins 2, Spicer 1, McCray 1, Henderson 1), Steelers 0

INTERCEPTIONS: Jaguars 0, Steelers 1 (A. Smith)



GAME 15 ● JAGUARS 49, RAIDERS 11 DECEMBER 23, 2007, JACKSONVILLE MUNICIPAL STADIUM

OAKLAND RAIDERS (4-11) 0 3 0 8 — 11 JACKSONVILLE JAGUARS (11-4) 14 14 7 14 — 49

The Jaguars clinched a berth in the postseason after a decisive 49-11 win over the Oakland Raiders in the regular season home finale. The Jaguars dominated the game on offense, outgaining the Raiders 437 yards to 215 and on defense collecting three interceptions and four sacks. The Jaguars scored touchdowns on five of their first six possessions. Fred Taylor, who rushed for his fifth straight 100-yard game, scored on a 62-yard run on the Jaguars' first offensive play.

TEAM	QTR	TIME	SCORING PLAY	DRIVE	TEAM STATS	OAK	JAX	
Jax.	1	12:02	Taylor 62 run (Scobee kick)	1-67, 0:45	First Downs	13	26	
Jax.	1	3:21	Jones-Drew 14 run (Scobee kick)	7-84, 3:42	Total Yards	215	437	
Oak.	2	13:59	Janikowski 41 field goal	4-2, 0:51	Rushing Yards	110	201	
Jax.	2	9:12	G. Jones 2 pass from		Passing Yards	105	236	
			Garrard (Scobee kick)	1-2, 0:04	Att-Comp-Int	31-13-3 2	26-16-1	
Jax.	2	6:08	Garrard 2 run (Scobee kick)	3-34, 1:31	Third Downs	3-15	7-11	
Jax.	3	6:16	M. Jones 37 pass from		Fourth Downs	1-2	0-0	
			Garrard (Scobee kick)	7-95, 3:53	Punts-Avg.	6-49.5	4-50.3	
Jax.	4	13:00	Williams 9 pass from Gray (Scobee I	kick) 6-29, 2:55	Fumbles-Lost	3-1	2-1	
Jax.	4	4:52	Angulo 7 pass from Gray (Scobee I	kick) 6-29, 2:55	Penalties-Yards	11-88	6-42	
Oak.	4	0:06	Miller 2 pass from Russell		Possession	32:48	27:12	
			(Russell to Curry pass)	12-70, 4:46				
Attend	Attendance: 66,905 ● Temperature: 69 degrees							
PUSHING: Jaguare - Toylor 7 111 (1 TD) Jones Provi 10 44 (1 TD) Garrard 4 10 (1 TD) Gray 2 16								

RUSHING: Jaguars - Taylor 7-111 (1 TD), Jones-Drew 10-44 (1 TD), Garrard 4-19 (1 TD), Gray 2-16, G. Jones 5-11, **Raiders -** Rhodes 27-115, Russell 2-0, Higgins 1-(-5)

PASSING: Jaguars - Garrard 18-11-199, 2 TDs, 1 INT; Gray 8-5-54, 2 TDs, 0 INTs, Raiders -

Russell 23-7-83, 1 TD, 3 INTs; McCown 8-6-46, 0 TDs, 0 INTs

RECEIVING: Jaguars - Jones-Drew 6-96, Williams 3-49 (1 TD), Angulo 2-29 (1 TD), Wilford 2-22, M. Jones 1-37 (1 TD), Northcutt 1-18, G. Jones 1-2 (1 TD), **Raiders -** Miller 3-27 (1 TD), Porter 2-26, Higgins 2-21, Curry 2-19, Rhodes 2-9, McFoy 1-19, Griffith 1-8

SACKS: Jaguars 4 (McCray 2, Durant 1, Meier 1), Raiders 2 (Clemons 1, Burgess 1) INTERCEPTIONS: Jaguars 3 (Nelson, Fudge, Cousin), Raiders 1 (Morrison)

GAME 16 ● TEXANS 42, JAGUARS 28 DECEMBER 30, 2007, RELIANT STADIUM

JACKSONVILLE JAGUARS (11-5) 7 7 7 7 — 28 HOUSTON TEXANS (8-8) 0 21 14 7 — 42

The Jaguars concluded their regular season schedule with a 42-28 road loss at Houston. The Jaguars played without nine full-time starters as they had already locked up the fifth seed in the playoffs. Quinn Gray received his fourth start of the season and tied the club's single-game record with four touchdown passes, two to Ernest Wilford. Andre Davis returned two Jaguars kickoffs 97 and 104 yards for touchdowns on consecutive kickoffs.

IEAW	QIF		SCORING PLAY	DRIVE	IEAM STATS	JAX	HOU
Jax.	1	7:12	Williams 12 pass from Gray (Scobee	kick) 14-84, 7:48	First Downs	24	19
Hou.			Dayne 2 run (Brown kick)	2-6, 0:11	Total Yards	381	290
Hou.	2	3:21	Daniels 2 pass from		Rushing Yards	96	170
			Rosenfels (Brown kick)	15-84, 8:34	Passing Yards	285	120
Jax.	2	0:29	Wilford 6 pass from Gray (Scober	e kick)9-66, 2:52	Att-Comp-Int	39-25-0	18-11-1
Hou.	2	0:15	Davis 97 kickoff return (Brown	kick) 0-0, 0:14	Third Downs	7-12	5-9
Hou.	3	14:47	Davis 104 kickoff return (Brown	kick) 0-0, 0:13	Fourth Downs	1-1	1-1
Hou.	3	7:19	Dayne 12 run (Brown kick)	9-64, 5:10	Punts-Avg.	4-49.8	2-36.5
Jax.	3	1:53	M. Jones 5 pass from		Fumbles-Lost	1-1	0-0
			Gray (Scobee kick)	10-82, 5:26	Penalties-Yards	8-45	3-20
Hou.	4	13:07	Walker 1 run (Brown kick)	7-71, 3:46	Possession	31:47	28:13
Jax.	4	2:56	Wilford 17 pass from				
			Gray (Scobee kick)	12-57, 7:17			

Attendance: 70,660 • Temperature: 59 degrees

RUSHING: Jaguars - G. Jones 14-71, Toefield 7-15, Williams 1-8, Gray 1-2, **Texans -** Dayne 21-88 (2 TDs), Walker 10-86 (1 TD), Rosenfels 3-(-4)

PASSING: Jaguars - Gray 39-25-302, 4 TDs, 0 INTs, Texans - Rosenfels 18-11-128, 1 TD, 1 INT RECEIVING: Jaguars - M. Jones 8-138 (1 TD), Wilford 6-58 (2 TDs), Williams 3-37 (1 TD), Angulo 3-33, G. Jones 3-27, Smolko 1-5, Toefield 1-4, Texans - Johnson 6-74, Leach 2-18, Davis 1-20, Jones 1-14, Daniels 1-2 (1 TD)

SACKS: Jaguars 1 (Mincey 0.5, Meier 0.5), Texans 2 (Anderson 2)

INTERCEPTIONS: Jaquars 1 (Starks). Texans 0

184

2007 AFC WILD-CARD PLAYOFF ● JAGUARS 31. STEELERS 29

JANUARY 5, 2008, HEINZ FIELD

JACKSONVILLE JAGUARS (12-5) 3 PITTSBURGH STEELERS (10-7) 29

The Jaguars got their first playoff win since the 1999 season and their first under head coach Jack Del Rio with a 31-29 victory, marking the first team to win twice in Pittsburgh in one season. The Jaguars held an 18-point lead at the start of the fourth quarter but trailed by one with six minutes to play. The Jaguars forced the Steelers to punt and David Garrard ran for 32 yards on fourth-and-two with less than two minutes remaining. Four plays later Josh Scobee hit the game-winning field goal from 25 yards. Bobby McCray sacked Ben Roethlisberger on the Steelers' next play and forced a fumble that was recovered by Derek Landri to seal the win.

TEAM	QTF	TIME	SCORING PLAY	DRIVE	TEAM STATS	JAX	PIT
Pit.	1	10:03	Davenport 1 run (Reed kick)	10-80, 4:57	First Downs	14	24
Jax.	1	9:39	Taylor 1 run (Scobee kick)	1-1, 0:24	Total Yards	239	340
Jax.	2		Mathis 63 interception (Scobee	kick)	Rushing Yards	135	43
Jax.	2	8:34	Jones-Drew 43 pass from		Passing Yards	104	297
			Garrard (Scobee kick)	3-46, 0:56	Att-Comp-Int	21-9-2	42-29-3
Pit.	3		Reed 28 field goal	8-33, 4:45	Third Downs	4-11	7-14
Jax.	3	4:39	Jones-Drew 10 run (Scobee kic	k) 8-82, 4:45	Fourth Downs	1-1	1-1
Pit.	4	14:53	Holmes 37 pass from		Punts-Avg.	4-50.0	4-44.3
			Roethlisberger (Reed kick)	10-69, 4:49	Fumbles-Lost	0-0	1-1
Pit.	4	10:25	Miller 14 pass from		Penalties-Yards	6-40	5-50
			Roethlisberger (run failed)	10-69, 3:49	Possession	27:01	32:59
Pit.	4	6:21	Davenport 1 run (pass failed)	7-16, 2:29			
Jax.	4	0:37	Scobee 25 field goal	8-44, 2:01			
Attend	lance	: 63,62	9 • Temperature: 39 degrees				

RUSHING: Jaguars - Garrard 5-58, Taylor 16-48 (1 TD), Jones-Drew 8-29 (1 TD), Steelers -Davenport 16-25 (2 TDs), Roethlisberger 4-13, Davis 3-3, Russell 3-2

PASSING: Jaguars - Garrard 21-9-140, 1 TD, 2 INTs, Steelers - Roethlisberger 42-29-337, 2 TDs, 3 INTs RECEIVING: Jaguars - Wilford 2-39, Williams 2-23, Lewis 2-16, Jones-Drew 1-43 (1 TD), Northcutt 1-17, Taylor 1-2, Steelers - Ward 10-135, Miller 8-85 (1 TD), Holmes 3-49 (1 TD), Davenport 2-23, Davis 2-14, Wilson 1-10, Washington 1-8, Spaeth 1-7, Russell 1-6

SACKS: Jaguars 6 (Mincey 1, McCray 1, Meier 1, Landri 1, Henderson 1, Spicer 1), Steelers 4 (Woodlev 2. Harrison 1.5. Farrior 0.5)

INTERCEPTIONS: Jaguars 3 (Mathis 2 [TD], Landri), Steelers 2 (Farrior, Taylor)

2007 AFC DIVISIONAL PLAYOFF ● NEW ENGLAND 31. JAGUARS 20 **JANUARY 12, 2008, GILLETTE STADIUM**

JACKSONVILLE JAGUARS (12-6) 7 **NEW ENGLAND PATRIOTS (17-0)** 7

The Jaquars ended their playoff run with a 31-20 loss to the Patriots at Gillette Stadium. The undefeated Patriots improved to 17-0 with the win. The Jaguars finished the first half with a 14-14 tie, but were outscored 14-3 in the third quarter by the Patriots. David Garrard led the Jaquars with two touchdowns but two costly drops in the endzone in the second half led to two Jaquars field goal.

TEAM	QTF	R TIME	SCORING PLAY	DRIVE	TEAM STATS	JAX	NE
Jax.	1	10:50	M. Jones 8 pass from		First Downs	22	24
			Garrard (Scobee kick)	9-80, 4:10	Total Yards	350	403
N.E.	1	5:01	Watson 3 pass from		Rushing Yards	80	145
			Brady (Gostkowski kick)	10-74, 5:49	Passing Yards	270	258
N.E.	2	14:57	Maroney 1 run (Gos. kick)	7-29, 3:33	Att-Comp-Int	33-22-1	28-26-0
Jax.	2	7:46	Wilford 6 pass from		Third Downs	4-10	6-10
			Garrard (Scobee kick)	11-95, 7:11	Fourth Downs	2-3	1-1
N.E.	3	8:49	Welker 6 pass from Brady (Gos. kid	ck)11-82, 6:11	Punts-Avg.	1-50.0	1-30.0
Jax.	3	4:04	Scobee 39 field goal	9-48, 4:45	Fumbles-Lost	2-1	0-0
N.E.	3	0:49	Watson 9 pass from Brady (Gos. k	ick) 6-76, 3:15	Penalties-Yards	5-42	6-74
Jax.	4	9:44	Scobee 25 field goal	13-86, 6:05	Possession	27:18	32:42
N.E.	4	6:39	Gostkowski 35 field goal	6-63, 3:05			

Attendance: 68.756 • Temperature: 37 degrees

RUSHING: Jaguars - Taylor 13-47, Jones-Drew 6-19, Garrard 3-14, Patriots - Maroney 22-122 (1 TD), Welker 1-13, Faulk 4-9, Brady 2-1

PASSING: Jaquars - Garrard 33-22-278, 2 TDs, 1 INT, Patriots - Brady 28-26-262, 3 TDs, 0 INTs RECEIVING: Jaguars - Jones-Drew 6-49, Lewis 4-74, Northcutt 4-42, M. Jones 3-48 (1 TD),

Wilford 2-21 (1 TD), Williams 1-25, G. Jones 1-12, Smolko 1-7, Patriots - Welker 9-54 (1 TD), Faulk 5-36, Stallworth 3-68, Gaffney 3-26, Maroney 2-40, Watson 2-12 (2 TDs), Moss 1-14, Brady 1-12 SACKS: Jaquars 1 (Henderson 1), Patriots 1 (Warren 1)

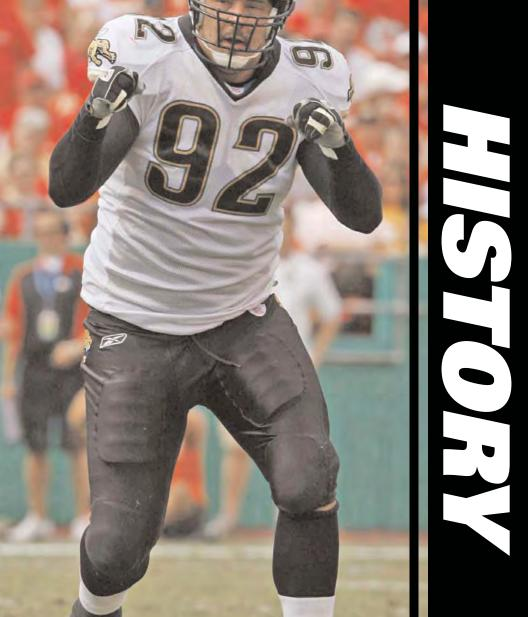
INTERCEPTIONS: Jaquars 0, Patriots 1 (Harrison)



2007 PLAYER PARTICIPATION

	T E N	A T L	D E N	K	HOU	I N D	T B	N O	T E N	S	B U F	I N D	C A R	P I T	O A K	HOU	P I T	N E	GP-GS- DNP-INAC
Angulo Barnes	ĹŤ	ĹŤ	ĹŤ	P	ĹŤ	ĹŤ	LT	P	LT DNP	LT	ĹŤ	P LT	P LT	P LT	P LT	P LT	TE LT	P LT	5-0-0-0 16-14-0-0
Bouman Broussard Carnev	P 	P P	P P	P P	P P	P P	DNP ina P	DNP P P	P P	ina ina ina	ina 	ina 	ina 	ina 	ina 	IR 	IR 	IR 	0-0-3-1 8-0-0-7 8-0-0-1
Carnahan Collier	ps ina	ps ina	ps ina	ps ina	ps ina	ps ina	ps ina	ps R/S	ps R/S	ps ina	ps ina	ps ina	ps P	ps P	ps P	ps RT	ps P	ps P	0-0-0-0 4-1-0-10
Cooper Cordova Cousin	 P	 P	 P	 P	 P	 P	 CB	 P	P P	 P	P P	P P	 P	 CB	 P	 P	 P	 DB	1-0-0-0 2-0-0-0 16-2-0-0
Davis Curry	ps	ps	ps	 ps	ps P	ps P	ps	ps	ps	ps P	ps	ps	ps ps	ps ps	ps ps	ps ps	ps ps	ps ps	0-0-0-0 0-0-0-0
Durant Estandia Fudae	P	OLB P	OLB P	ina P	P	P P	P P	ina ina P	R/S P	P	OLB P	OLB IR	OLB IR	OLB IR	OLB IR	OLB IR	OLB IR P	OLB IR	13-8-0-2 10-0-0-1 14-0-0-0
Garrard Gibbons	QB ps	QB ps	QB ps	QB 	QB 	QB 	ina 	ina 	ina	QB 	QB 	QB 	QB 	QB 	QB 	DNP	QB 	QB 	12-12-1-3 0-0-0-0
Gilbert Glenn Gray	IR ina DNP	ÎR ina DNP	ÎR P DNP	IR ina DNP	IR ina P	IR ina P	IR RCB QB	IR RCB QB	IR ina QB	IR ina DNP	IR LCB DNP	IR ina DNP	IR ina P	IR ina DNP	IR ina P	IR LCB QB	IR ina DNP	IR ina DNP	0-0-0-0 5-4-0-11 8-4-8-0
Gutekunst Hawkins	ps P	ps P	ps P	ps P	ps P	ps ina	ps P	ps P	ps ina	ps P	ps P	ps P	ps P	ps P	ps P	ps P	ps P	ps P	0-0-0-0 14-0-0-2
Hayward Henderson	DE DT	DE DT	DE ina	DE DT	ina DT	P DT	P DT P	DE DT	DE DT	DE DT	DE DT	DE DT	ina DT	ina DT	ina DT OLB	DE DT	P DT	P DT P	12-10-0-4 15-15-0-1
Ingram Iwuh Jackson	ina P	ina P	ina P	OLB P	OLB P	OLB P	P	OLB P P	OLB P P	OLB P P	OLB P P	OLB P P	OLB P P	P P	P P	OLB MLB P	OLB P P	P P	13-11-0-3 16-1-0-0 9-0-0-0
Jones, G Jones, M.	FB P P	p P P	FB ina	P P	FB P	P ina	FB P P	P P	FB ina	P DNP	FB P	FB P	FB P	FB P	FB P	FB P	FB P	FB P	16-11-0-0 12-0-1-3
Jones-Drew Knight Landri	SS P	p P	SS P	SS ina	SS P	P SS P	SS ina	SS	P SS P	SS P	SS P	SS P	SS P	SS P	SS	ina SS P	SS	SS P	15-0-0-1 16-15-0-0 13-0-0-3
Lewis Manning	TE	ŤE	TE	TE	TE	TE	TE	TE	TE ina	TE	TE	TE	TE	TE	ŤE	TE 	TE 	ŤE 	16-16-0-0 0-0-0-1
Manuwai Mathis McCray	LG LCB DE	LGB DE	LG LCB P	LG LCB DE	LG LCB DE	LG LCB DE	LG LCB DE	LG LCB P	LGB P	LGB ina	ina ina	LG LCB P	LGB P	LG LCB DE	LG LCB DE	ina DE	LG LCB DE	LG LCB DE	15-15-1-0 14-14-0-2 14-9-0-2
McDaniel McDougle	ina IR	ina IR	P IR	P IR	P IR	P IR	ina IR	IR IR	IR IR	IR IR	IR IR	IR IR	IR IR	IR IR	IR IR	IR IR	IR IR	IR IR	4-0-0-3 0-0-0-0
Meester Meier Mincey	ina P ps	ina P ps	DT ps	ina P ps	P ps	P ps	P ps	P ps	DT P	DT P	DT P	DT P	DE P	C DT ina	C DT ina	DNP DT P	DT P	DT P	11-11-1-4 16-9-0-0 6-0-0-2
Moulton Naeole	ps RG	ps RG	ps RG	ps RG	ps RG	ps RG	ps RG	ps RG	ps IR	ps IR	ps IR	ps IR	ps IR	ps IR	ps IR	ps IR	ps IR	ps IR	0-0-0-0 8-8-0-0
Nelson Nkang Norman	P P C	FS P C	FS P C	FS P C	FS P P	FS P	FS P P	FS P P	FS P ina	FS P P	FS P P	FS P P	FS P P	FS P P	FS P	FS P C	FS P P	FS P P	16-15-0-0 16-0-0-0 15-5-0-1
Northcutt Nwaneri	WR P	WR P	WR P	WR P	WR ina	WR ina	P	WR ina	P P	WR P	WR P	P P	WR ina	WR ina	P	ina LG	P	WR ina	15-11-0-1 9-1-0-7
Orr Owens, C	 P	 P	 P	 P	 P	 P	 P	 P	ps P	ps P	ps P	ps P	ps P	P ps P	P ps P	P P	ina ina P	ina P	3-0-0-0
Owens, M. Pashos Peterson	ŔŦ	RT MLB	RT MLB	ŔŦ	RT MLB	ŔŦ	RT MLB	RT MLB	RT	RT MLB	RT ina	RT ina	RT ina	RT ina	RT ina	ina ina	RT	RT ina	16-0-0-0 15-15-0-1 10-10-0-6
Pettway Podlesh	ina P	ina P	ina P	ina P	ina P	P P	P P	P P	P P	P	P	ina P	P	P	P	P	P	P	10-0-0-6 16-0-0-0
Reyes Ricard Scobee	DNP ps P	ps ina	ps ina	ps ina	ps ina	ps ina	ps ina	ps ina	DNP ps ina	ina ps P	ina ps P	ina ps P	ina ps P	ina ps P	ina ps P	P ps P	ina ps P	ina ps P	1-0-2-6 0-0-0-0 8-0-0-8
Sensabaugh Sharon	FS	SS ps	IR ps PUP	IR ps	IR ps PLIP	IR ps	IR ps	IR ps	IR ps	IR ps	IR ps	IR ps	IR ps	IR ps	IR ps	IR ps	IR ps	IR ina	2-2-0-0 0-0-0-0
Smith, B. Smith, D. Smolko	PUP OLB ps	PUP OLB ps	OLB ps		OLB ps	PUP OLB ps		PUP OLB P	PUP OLB	PUP OLB ps		ÎR MLB P	IR MLB P	IR MLB P	IR MLB P	IR ina P	IR MLB TE	IR LB P	0-0-0-0 15-15-0-1 6-0-0-0
Spicer Starks	P	P	DE	P P	ĎE P	DE P	DE	DE P	DE P	DE P	DE P	DE P	DE P	DE P	DE P	ina P	DE P	DE P	15-12-0-1 16-0-0-0
Stroud Taylor Terry	DT RB ps	DT RB ps	DT RB ps	DT RB ps	DT RB ps	DT RB ps	DT RB ps	DT rb ps	R/S RB ps	R/S RB ps	R/S RB ps	R/S RB ps	DT RB ps	IR RB ps	IR RB ps	IR ina ps	IR RB ps	IR RB ps	9-9-0-0 15-15-0-1 0-0-0-0
Thomas Thompson	ÓLB 	P 	P 	P	ina 	ina 						ina	ina	P	Р	' Р	ina	ina	4-1-0-2 3-0-0-2
Toefield Walker Wilford	ina IR WR	ina IR WR	ina IR WR	ina IR WR	ina IR WR	ina IR WR	P IR WR	ina IR WR	ina IR WR	ina IR P	ina IR WR	ina IR WR	ina IR P	ina IR WR	ina IR WR	RB IR WR	ina IR P	ina IR WR	2-1-0-14 0-0-0-0 16-14-0-0
Williams, B. Williams, M. Williams, R.	RCB P ina	RCB P P	RCB P P	RCB LT P	RCB P P	P P	ina DNP P	ina LT P	RG RG WR	RG RG WR	RG RG P	RG RG WR	RG RG WR	RG RG P	RG RG WR	RG RG WR	RG RG P	RG P	14-14-0-2 15-10-1-0 15-6-0-1
Wrighster Wyche	P IR	TE IR	P IR	TE IR	P IR	TE IR	TE IR	TE IR	P IR	TE IR	P IR	IR IR	IR IR	IR IR	IR IR	IR IR	IR IR	IR IR	11-6-0-0 0-0-0-0
Zelenka	Р	Р	Р	Р	р	Р	Р	Р	Р	Р	Р	Р	Р	Р	Р	Р	P	Р	16-0-0-0

 $\begin{tabular}{ll} \textbf{LEGEND:} POS=Started; P=played, DNP=did not play, ina=inactive, ps=practice squad, IR=Injured Reserve, $$-$ =not on roster; R/S=reserve/suspended list; R/E=Roster exemption, sus=team suspension, NFI=non-football injury $$-$ =not on roster; R/S=reserve/suspended list; R/E=Roster exemption, sus=team suspension, NFI=non-football injury $$-$ =not on roster; R/S=reserve/suspended list; R/E=Roster exemption, sus=team suspension, NFI=non-football injury $$-$ =not on roster; R/S=reserve/suspension, R/E=Roster exemption, sus=team suspension, R/E=Roster exemption, R$



QUALITY EDUCATION FOR ALL THE KEY TO JACKSONVILLE'S FUTURE









PRESEASON RESULTS

	_		LAJU		JULIJ		
	1995 (Aug. 16 Aug. 23	at N.Y. Giants KANSAS CITY	L 5-27 W 28-23	77,004 48,623
July 29	vs. Carolina (Canton, Ohio	L 14-20)	24,625	Aug. 30	at Dallas	L 17-27	35,228
Aug. 4	at Miami	W 24-21 L 3-19	51,745		2002 (1-3)	
Aug. 10 Aug. 18	at Detroit ST. LOUIS	L 3-19 L 10-27	44,690 71,884	Aug. 9	at Atlanta	L 13-23	43,264
Aug. 25	DENVER	W 23-17	66,023	Aug. 16 Aug. 23	TAMPA BAY at Chicago	L 0-20 W 24-16	47,036 52,143
1996 (2-2)				Ü	(Champaign, III	l.)	
Aug. 2	N.Y. GIANTS	L 17-24	67,675	Aug. 29	DALLAS	L 25-28	48,809
Aug. 9 Aug. 18	at St. Louis SAN FRANCISCO	L 10-17	55,626 67,858		2003 (•	
Aug. 23	at Denver	W 31-24	57,665	Aug. 9 Aug. 15	at Minnesota MIAMI	W 16-14 W 27-23	63,370 49,751
	1997	(4-0)		Aug. 13	at Tampa Bay	L 6-10	65,266
Aug. 3	CAROLINA	W 23-9	67,280	Aug. 28	WASHINGTON	W 17-15	44,314
Aug. 9 Aug. 18	at N.Y. Giants at San Francisc	W 38-16	48,762 50,346		2004 (3-1)	
Aug. 18	ATLANTA	W 26-17	67,743	Aug. 14	at Miami	L 5-16 W 14-6	67,978
	1998	(2-2)		Aug. 20 Aug. 27	TAMPA BAY GREEN BAY	W 9-7	50,021 50,846
Aug. 8	at Carolina	L 27-30	62,925	Sept. 1	at New England	W 31-0	68,756
Aug. 14	N.Y. GIANTS	W 24-10	61,159		2005 (2-2)	
Aug. 22 Aug. 27	at Kansas City DALLAS	L 21-22 W 42-20	71,079 71,526	Aug. 13	MIAMI	W 27-17	64,072
Ü	1999	(3-1)		Aug. 20 Aug. 25	at Tampa Bay ATLANTA	W 20-17 L 7-23	64,089 60,596
Aug. 13	CAROLINA	W 35-10	59,120	Sept. 1	at Dallas	L 20-27	54,522
Aug. 21	at N.Y. Giants	L 20-27	43,699		2006 (3-1)	
Aug. 26 Sept. 2	KANSAS CITY at Dallas	W 31-6 W 27-6	56,932 58,872	Aug. 12	at Miami	W 31-26	67,979
oopt. 2			00,072	Aug. 19 Aug. 26	CAROLINA TAMPA BAY	L 10-17 W 29-18	64,073 63,161
A 1	2000 (` '	70.040	Aug. 31	ATLANTA	W 20-17	70,616
Aug. 4 Aug. 11	at Carolina N.Y. GIANTS	W 34-14 W 16-13	72,949 62,370		2007 (3-1)	
Aug. 19	at Kansas City	W 28-23	48,623	Aug. 11	at Miami	L 17-18	71,399
Aug. 24	ATLANTA	L 20-31	55,946	Aug. 18	TAMPA BAY	W 31-19	66,944

JAGUARS RECORD VS. PRESEASON OPPONENTS

2001 (2-2)

W 18-16 50,970

Aug. 10 CAROLINA

Aug. 23 at Green Bay W 21-13 Aug. 30 WASHINGTON W 31-14 69,268 63,953

(All-time record 33-20)

OPPONENT	w	L	Т	PCT.	PTS.	OPP.	LAST	
Atlanta	2	3	0	.400	86	111	2006	
Carolina	4	3	0	.571	161	116	2006	
Chicago	1	0	0	1.000	24	16	2002	
Dallas	2	3	0	.400	131	108	2005	
Denver	2	0	0	1.000	54	41	1996	
Detroit	0	1	0	.000	3	19	1995	
Green Bay	2	0	0	1.000	30	20	2007	
Kansas City	3	1	0	.750	106	73	2001	
Miami	4	2	0	.667	131	121	2007	
Minnesota	1	0	0	1.000	16	14	2003	
New England	1	0	0	1.000	31	0	2004	
New York Giants	3	3	0	.500	120	117	2001	
St. Louis	0	2	0	.000	20	44	1996	
San Francisco	2	0	0	1.000	66	30	1997	
Tampa Bay	4	2	0	.667	100	90	2007	
Washington	2	0	0	1.000	48	29	2007	

188



REGULAR SEASON RESULTS

	1995 (4	I-12\		Dec. 7	NEW ENGLAND	L 20-26	73,446
				Dec. 14	at Buffalo	W 20-14	41,231
	5th in AFC			Dec. 21	at Oakland	W 20-9	40,032
	Tom Coughlin, I	Head Coach			Wild-Card I		
Cont 2	HOUSTON	L 3-10	73,000	Dec. 27	at Denver	L 17-42	74,481
Sept. 3		L 17-24	48,318				,
Sept. 10	at Cincinnati at N.Y. Jets	L 17-24 L 10-27			1998 (11-	5. 1-1)	
Sept. 17 Sept. 24		L 10-27 L 14-24	49,970 66,744		1st in AFC		
Oct. 1	at Houston	W 17-16			Tom Coughlin, H		
Oct. 8	PITTSBURGH	W 20-16	36,346 72,042	Sept. 6	at Chicago	W 24-23	55,614
Oct. 15	CHICAGO	L 27-30	72,042	Sept. 13	KANSAS CITY	W 21-16	69,821
Oct. 13	at Cleveland	W 23-15	64,405	Sept. 20	BALTIMORE	W 24-10	67,069
Oct. 22	at Pittsburgh	L 7-24	54,516	Sept. 27	at Tennessee	W 27-22	34,656
Nov. 12	SEATTLE	L 30-47	71,290	Oct. 12	MIAMI	W 28-21	74,051
Nov. 12	at Tampa Bay	L 16-17	71,629	Oct. 18	at Buffalo	L 16-17	77,635
Nov. 26	CINCINNATI	L 13-17	68,249	Oct. 25	at Denver	L 24-37	75,217
Dec. 3	at Denver	L 23-31	72,231	Nov. 1	at Baltimore	W 45-19	68,915
Dec. 10	INDIANAPOLIS	L 31-41	66,099	Nov. 8	CINCINNATI	W 24-11	67,040
Dec. 17	at Detroit	L 0-44	70,204	Nov. 15	TAMPA BAY	W 29-24	72,974
Dec. 24	CLEVELAND	W 24-21	66,007	Nov. 22	at Pittsburgh	L 15-30	59,124
			,	Nov. 29	at Cincinnati	W 34-17	55,432
	1996 (9-7	7. 2-1)		Dec. 6	DETROIT	W 37-22	70,717
	2nd in AFC			Dec. 13	TENNESSEE	L 13-16	65,657
	Tom Coughlin, I			Dec. 20	at Minnesota	L 10-50	64,363
Sept. 1	PITTSBURGH	W 24-9	70,210	Dec. 28	PITTSBURGH	W 21-3	74,143
Sept. 8	HOUSTON	L 27-34	66,468		Wild-Card I	Playoff	
Sept. 15	at Oakland	L 3-17	46,291	Jan. 3	NEW ENGLAND	W 25-10	71,139
Sept. 22	at New England	L 25-28 (OT)	59,446		Divisional F	Playoff	
Sept. 29		W 24-14	71,537	Jan. 10	at N.Y. Jets	L 24-34	76,469
Oct. 6	at New Orleans	L 13-17	34,231		4000 /44	0 4 4)	
Oct. 13	N.Y. JETS	W 21-17	65,699		1999 (14-	2, 1-1)	
Oct. 20	at St. Louis	L 14-17	60,066		1st in AFC	Central	
Oct. 27	at Cincinnati	L 21-28	45,890		Tom Coughlin, H	lead Coach	
Nov. 10	BALTIMORE	W 30-27	64,628	Sept. 12	SAN FRANCISCO	W 41-3	68,678
Nov. 17	at Pittsburgh	L 3-28	58,879	Sept. 19	at Carolina	W 22-20	64,261
Nov. 24	at Baltimore	W 28-25 (OT)	57,384	Sept. 26	TENNESSEE	L 19-20	61,502
Dec. 1	CINCINNATI	W 30-27	57,408	Oct. 3	at Pittsburgh	W 17-3	57,308
Dec. 8	at Houston	W 23-17	20,196	Oct. 11	at N.Y. Jets	W 16-6	78,216
Dec. 15	SEATTLE	W 20-13	66,134	Oct. 17	CLEVELAND	W 24-7	62,047
Dec. 22	ATLANTA	W 19-17	71,449	Oct. 31	at Cincinnati	W 41-10	49,138
	Wild-Card			Nov. 7	at Atlanta	W 30-7	68,466
Dec. 28	at Buffalo	W 30-27	70,213	Nov. 14	BALTIMORE	W 6-3	67,391
	Divisional I			Nov. 21	NEW ORLEANS		69,772
Jan. 4	at Denver	W 30-27	75,678	Nov. 28	at Baltimore	W 30-23	68,428
	AFC Champ			Dec. 2	PITTSBURGH	W 20-6	68,806
Jan. 12	at New England	L 6-20	60,190	Dec. 13	DENVER	W 27-24	71,357
	1007 /11	E 0 1)		Dec. 19	at Cleveland	W 24-14	72,038
	1997 (11-			Dec. 26	at Tennessee CINCINNATI	L 14-41 W 24-7	66,641
	2nd in AFC			Jan. 2	Divisional F		70,532
	Tom Coughlin, I			Jan. 15	MIAMI	W 62-7	75,173
Aug. 31	at Baltimore	W 28-27	61,018	Jan. 15	AFC Champ		75,175
Sept. 7	N.Y. GIANTS	W 40-13	70,581	Jan. 23	TENNESSEE	L 14-33	75,206
Sept. 22		W 30-21	73,016	Jui 1. 20	LIVIVLOOLL	_ 1- 00	, 0,200
Sept. 28	at Washington	L 12-24	74,421		2000 (7	7-9)	
Oct. 5	CINCINNATI	W 21-13	67,128		4th in AFC	,	
Oct. 12	PHILADELPHIA et Delles	W 38-21	69,150		Tom Coughlin, H		
Oct. 19	at Dallas	L 22-26	64,464	Sont 2			70 /10
Oct. 26	at Pittsburgh	L 17-23 (OT)		Sept. 3	at Cleveland at Baltimore	W 27-7 L 36-39	72,418 68,843
Nov. 2	at Tennessee	W 30-24	27,208	Sept. 10	CINCINNATI	L 36-39 W 13-0	
Nov. 9	KANSAS CITY TENNESSEE	W 24-10 W 17-9	70,444	Sep. 17	at Indianapolis	L 14-43	45,653 56,816
Nov. 16 Nov. 23	at Cincinnati	W 17-9 L 26-31	70,070	Sept. 25 Oct. 1	PITTSBURGH	L 14-43 L 13-24	64,351
NOV. 23	at Ciricinnati	∟ ∠0-3 l	55,158	Oct. 1		L 10-24	04,001

Oct. 8

BALTIMORE

L 10-15

65,194

63,712

W 29-27

Nov. 30 BALTIMORE

HISTORY	
G G G	
63	:::::::::::::::::::::::::::::::::::::::
9	

Oct. 16	at Tennessee	L 13-27	68,498			
Oct. 22	WASHINGTON	L 16-35	69,061			
Oct. 29	at Dallas	W 23-17 (
Nov. 12	SEATTLE	L 21-28	68,063			
Nov. 19	at Pittsburgh	W 34-24	50,925			
Nov. 26	TENNESSEE	W 16-13	65,454			
Dec. 3	CLEVELAND	W 48-0	51,262			
Dec. 10	ARIZONA	W 44-10	53,472			
Dec. 17	at Cincinnati	L 14-17	50,469			
Dec. 23	at N.Y. Giants	L 25-28	77,924			
0004 (0.40)						

2001 (6-10)

5th in AFC Central Tom Coughlin, Head Coach

Sept. 9	PITTSBURGH	W 21-3	63,785
Sept. 23	TENNESSEE	W 13-6	65,994
Sept. 30	CLEVELAND	L 14-23	57,875
Oct. 7	at Seattle	L 15-24	54,524
Oct. 18	BUFFALO	L 10-13	58,893
Oct. 28	at Baltimore	L 17-18	69,439
Nov. 4	at Tennessee	L 24-28	68,798
Nov. 11	CINCINNATI	W 30-13	57.161
Nov. 18	at Pittsburgh	L 7-20	62,644
Nov. 25	BALTIMORE	L 21-24	53,530
Dec. 3	GREEN BAY	L 21-28	66,908
Dec. 9	at Cincinnati	W 14-10	44,920
Dec. 16	at Cleveland	W 15-10	72.818
Dec. 23	at Minnesota	W 33-3	64,150
Dec. 30	KANSAS CITY	L 26-30	59,396
Jan. 6	at Chicago	L 13-33	66,944

2002 (6-10)

3rd in AFC South Tom Coughlin, Head Coach

	Tom Cougnin, r	read Coacii	
Sept. 8	INDIANAPOLIS	L 25-28	56,595
Sept. 15	at Kansas City	W 23-16	77,934
Sept. 29	N.Y. JETS	W 28-3	55,670
Oct. 6	PHILADELPHIA	W 28-25	65,005
Oct. 13	at Tennessee	L 14-23	68,804
Oct. 20	at Baltimore	L 10-17	69,173
Oct. 27	HOUSTON	L 19-21	53,721
Nov. 3	at N.Y. Giants	L 17-24	78,337
Nov. 10	WASHINGTON	W 26-7	66,665
Nov. 17	at Houston	W 24-21	69,711
Nov. 24	at Dallas	L 19-21	62,204
Dec. 1	PITTSBURGH	L 23-25	55,260
Dec. 8	CLEVELAND	L 20-21	46,267
Dec. 15	at Cincinnati	W 29-15	42,092
Dec. 22	TENNESSEE	L 10-28	51,033
Dec. 29	at Indianapolis	L 13-20	56,755

2003 (5-11)

3rd in AFC South

	Jack Del Rio, Head Coach							
Sept. 7	at Carolina	L 23-24	72,134					
Sept. 14	BUFFALO	L 17-38	58,613					
Sept. 21	at Indianapolis	L 13-23	55,770					
Sept. 28	at Houston	L 20-24	70,041					
Oct. 5	SAN DIEGO	W 27-21	48,954					
Oct. 12	MIAMI	L 10-24	66,437					
Oct. 26	TENNESSEE	L 17-30	55,918					
Nov. 2	at Baltimore	L 17-24	69,486					
Nov. 9	INDIANAPOLIS	W 28-23	45,037					
Nov. 16	at Tennessee	L 3-10	68,809					
Nov. 23	at New York Jets	L 10-13	77,614					
Nov. 30	TAMPA BAY	W 17-10	60.543					

Dec. 7	HOUSTON	W 27-0	43,363
Dec. 14	at New England	L 13-27	68,436
Dec. 21	NEW ORLEANS	W 20-19	49,207
Dec. 28	at Atlanta	L 14-21	70,266

2004 (9-7)

2nd in AFC South Jack Del Rio, Head Coach

Sept. 12	at Buffalo	W 13-10	72,389
Sept. 19	DENVER	W 7-6	69,127
Sept. 26	at Tennessee	W 15-12	68,932
Oct. 3	INDIANAPOLIS	L 17-24	73,114
Oct. 10	at San Diego	L 21-34	52,101
Oct. 17	KANSAS CITY	W 22-16	66,413
Oct. 24	at Indianapolis	W 27-24	56,615
Oct. 31	at Houston	L 6-20	70,502
Nov. 14	DETROIT	W 23-17 (C	T) 66,431
Nov. 21	TENNESSEE	L 15-18	69,703
Nov. 28	at Minnesota	L 16-27	64,004
Dec. 5	PITTSBURGH	L 16-17	76,877
Dec. 12	CHICAGO	W 22-3	67,572
Dec. 19	at Green Bay	W 28-25	78,836
Dec. 26	HOUSTON	L 0-21	66,227
Jan. 2	at Oakland	W 13-6	41,112

2005 (12-4, 0-1)

2nd in AFC South Jack Del Rio, Head Coach

Sept. 11	SEATTLE	W 26-14	65,204
Sept. 18	at Indianapolis	L 3-10	56,460
Sept. 25	at N.Y. Jets	W 26-20 (OT)	77,422
Oct. 2	DENVER	L 7-20	66,045
Oct. 9	CINCINNATI	W 23-20	66,137
Oct. 16	at Pittsburgh	W 23-17 (OT)	63,891
Oct. 30	at St. Louis	L 21-24	65,251
Nov. 6	HOUSTON	W 21-14	64,613
Nov. 13	BALTIMORE	W 30-3	66,107
Nov. 20	at Tennessee	W 31-28	69,149
Nov. 27	at Arizona	W 24-17	39,198
Dec. 4	at Cleveland	W 20-14	70,941
Dec. 11	INDIANAPOLIS	L 18-26	67,164
Dec. 18	SAN FRANCISCO	W 10-9	64,764
Dec. 24	at Houston	W 38-20	70,025
Jan. 1	TENNESSEE	W 40-13	65,485
	Wild-Card F	Plavoff	

Jan. 7 at New England L 3-28 68,756

2006 (8-8) 3rd in AFC South

Jack Del Rio, Head Coach

	Jack Del Rio, n	ead Coach	
Sept. 10	DALLAS	W 24-17	67,164
Sept. 18	PITTSBURGH	W 9-0	67,164
Sept. 24	at Indianapolis	L 14-21	57,041
Oct. 1	at Washington	L 30-36 (OT)	89,450
Oct. 8	N.Y. JETS	W 41-0	66,604
Oct. 22	at Houston	L 7-27	70,035
Oct. 29	at Philadelphia	W 13-6	69,249
Nov. 5	TENNESSEE	W 37-7	66,524
Nov. 12	HOUSTON	L 10-13	65,918
Nov. 20	N.Y. GIANTS	W 26-10	67,164
Nov. 26	at Buffalo	L 24-27	63,608
Dec. 3	at Miami	W 24-10	73,160
Dec. 10	INDIANAPOLIS	W 44-17	67,164
Dec. 17	at Tennessee	L 17-24	69,143
Dec. 24	NEW ENGLAND	L 21-24	67,164
Dec. 31	at Kansas City	L 30-35	77,500

2007 (11-5, 1-1) 2nd in AFC South Nov. 11 at Tennessee W 28-13 69,143 Nov. 18 SAN DIEGO W 24-17 66,732 Nov. 25 BUFFALO W 36-14 64,546

	Jack Del Rio, H			Nov. 25	BUFFALO	W 36-14	64,546
	TENNESSEE ATLANTA	L 10-13 W 13-7	65,437 61,821	Dec. 2 Dec. 9	at Indianapolis CAROLINA at Pittsburgh	L 25-28 W 37-6 W 29-22	57,302 66,090 58,793
Oct. 7	at Denver at Kansas City	W 17-7	76,463 76,917	Dec. 23	OAKLAND at Houston	W 49-11 L 28-42	66,905 70,660
Oct. 14 Oct. 22 Oct. 28	HOUSTON INDIANAPOLIS at Tampa Bay	W 37-17 L 7-29 W 24-23	63,715 67,164 65,133	Jan. 5	Wild-Card		63,629
	, ,	L 24-41	70,009	Jan. 12	Divisional F at New England		68,756

TEAM-BY-TEAM SERIES HISTORY

TEAM-BY-TEAM	SERIES HISTORY
JAGUARS 2, ARIZONA 0	1996 — at Cincinnati 28, Jacksonville 21
2000 — at Jacksonville 44, Arizona 10	at Jacksonville 30, Cincinnati 27
2005 — Jacksonville 24, at Arizona 17	1997 — at Jacksonville 21, Cincinnati 13
2000 Guorio III il at 7 il 2011a 17	at Cincinnati 31, Jacksonville 26
JAGUARS 3, ATLANTA 1	1998 — at Jacksonville 24, Cincinnati 11
1996 — at Jacksonville 19, Atlanta 17	Jacksonville 34, at Cincinnati 17
1999 — Jacksonville 30, at Atlanta 7	1999 — Jacksonville 41, at Cincinnati 10
2003 — at Atlanta 21, Jacksonville 14	at Jacksonville 24, Cincinnati 7
2007 — at Jacksonville 13, Atlanta 7	2000 — at Jacksonville 13, Cincinnati 0
	at Cincinnati 17, Jacksonville 14
JAGUARS 9, BALTIMORE 6	2001 — at Jacksonville 30, Cincinnati 13
1996 — at Jacksonville 30, Baltimore 27	Jacksonville 14, at Cincinnati 10
Jacksonville 28, at Baltimore 25 (OT)	2002 — Jacksonville 29, at Cincinnati 15
1997 — Jacksonville 28, at Baltimore 27	2005 — at Jacksonville 23, Cincinnati 20
at Jacksonville 29, Baltimore 27	
1998 — at Jacksonville 24, Baltimore 10	JAGUARS 8, CLEVELAND 2
Jacksonville 45, at Baltimore 19	1995 — Jacksonville 23, at Cleveland 15
1999 — at Jacksonville 6, Baltimore 3	at Jacksonville 24, Cleveland 21
Jacksonville 30, at Baltimore 23	1999 — at Jacksonville 24, Cleveland 7
2000 — at Baltimore 39, Jacksonville 36	Jacksonville 24, at Cleveland 14
Baltimore 15, at Jacksonville 10	2000 — Jacksonville 27, at Cleveland 7
2001 — at Baltimore 18, Jacksonville 17	at Jacksonville 48, Cleveland 0
Baltimore 24, at Jacksonville 21	2001 — Cleveland 23, at Jacksonville 14
2002 — at Baltimore 17, Jacksonville 10	Jacksonville 15, at Cleveland 10
2003 — at Baltimore 24, Jacksonville 17 2005 — at Jacksonville 30, Baltimore 3	2002 — Cleveland 21, at Jacksonville 20
2005 — at Jacksonville 50, Baltimore 5	2005 — Jacksonville 20, at Cleveland 14
BUFFALO 4, JAGUARS 3	JAGUARS 2, DALLAS 2
1996 — Jacksonville 30, at Buffalo 27 (WC)	1997 — at Dallas 26, Jacksonville 22
1997 — Jacksonville 20, at Buffalo 14	2000 — Jacksonville 23, at Dallas 17 (OT)
1998 — at Buffalo 17, Jacksonville 16	2002 — at Dallas 21, Jacksonville 19
2001 — Buffalo 13, at Jacksonville 10	2006 — at Jacksonville 24, Dallas 17
2003 — Buffalo 38, at Jacksonville 17	
2004 — Jacksonville 13, at Buffalo 10	JAGUARS 3, DENVER 3
2006 — at Buffalo 27, Jacksonville 24	1995 — at Denver 31, Jacksonville 23
2007 — at Jacksonville 36, Buffalo 14	1996 — Jacksonville 30, at Denver 27 (DIV)
IACHARO A CAROLINA A	1997 — at Denver 42, Jacksonville 17 (WC)
JAGUARS 3, CAROLINA 1	1998 — at Denver 37, Jacksonville 24
1996 — at Jacksonville 24, Carolina 14	1999 — at Jacksonville 27, Denver 24
1999 — Jacksonville 22, at Carolina 20 2003 — at Carolina 24, Jacksonville 23	2004 — at Jacksonville 7, Denver 6
	2005 — Denver 20, at Jacksonville 7
2007 — at Jacksonville 37, Carolina 6	2007 — Jacksonville 23, at Denver 14
JAGUARS 2, CHICAGO 2	JAGUARS 2, DETROIT 1
1995 — Chicago 30, at Jacksonville 27	1995 — at Detroit 44, Jacksonville 0
1998 — Jacksonville 24, at Chicago 23	1998 — at Jacksonville 37, Detroit 22

1995 — Chicago 30, at Jacksonville 2/ 1998 — Jacksonville 24, at Chicago 23 2001 — at Chicago 33, Jacksonville 13 2004 — at Jacksonville 22, Chicago 3

JAGUARS 11, CINCINNATI 5

1995 — at Cincinnati 24, Jacksonville 17 Cincinnati 17, at Jacksonville 13

1995 —	at Detroit 44, Jacksonville 0
1998 —	at Jacksonville 37, Detroit 22
2004 —	at Jacksonville 23, Detroit 17 (OT)

GREEN BAY 2, JAGUARS 1

1995 — Green Bay 24, at Jacksonville 14 2001 — Green Bay 28, at Jacksonville 21 2004 — Jacksonville 28, at Green Bay 25

HOUSTO	N 7, JACKSONVILLE 5	
2002 —	Houston 21, at Jackson	V

Jacksonville 24, at Houston 21 2003 — at Houston 24, Jacksonville 20 at Jacksonville 27, Houston 0

2004 — at Houston 20, Jacksonville 6 Houston 21, at Jacksonville 0

2005 — at Jacksonville 21, Houston 14 Jacksonville 38, at Houston 20

2006 — at Houston 27, Jacksonville 7
Houston 13, at Jacksonville 10

2007 — at Jacksonville 37, Houston 17 at Houston 42, Jacksonville 28

INDIANAPOLIS 11, JAGUARS 3

1995 — Indianapolis 41, at Jacksonville 31 2000 — at Indianapolis 43, Jacksonville 14

2000 — at Indianapolis 43, Jacksonville 14 2002 — Indianapolis 28, at Jacksonville 25

at Indianapolis 20, Jacksonville 13 2003 — at Indianapolis 23, Jacksonville 13 at Jacksonville 28, Indianapolis 23

2004 — Indianapolis 24, at Jacksonville 17
Jacksonville 27, at Indianapolis 24

2005 — at Indianapolis 10, Jacksonville 3

Indianapolis 26, at Jacksonville 18 2006 — at Indianapolis 21, Jacksonville 14

at Jacksonville 44, Indianapolis 17
2007 — Indianapolis 29, at Jacksonville 7
at Indianapolis 28, Jacksonville 25

JAGUARS 5, KANSAS CITY 2

1997 — at Jacksonville 24, Kansas City 10 1998 — at Jacksonville 21, Kansas City 16

2001 — Kansas City 30, at Jacksonville 26

2002 — Jacksonville 23, at Kansas City 16

2004 — at Jacksonville 22, Kansas City 16 2006 — at Kansas City 35, Jacksonville 30 2007 — Jacksonville 17, at Kansas City 7

2007 — Jacksonvine 17, at 1

JAGUARS 2, MIAMI 1

1998 — at Jacksonville 28, Miami 21

1999 — at Jacksonville 62, Miami 7 (DIV) 2003 — Miami 24, at Jacksonville 10

2006 — Jacksonville 24, at Miami 10

MINNESOTA 2, JAGUARS 1

1998 — at Minnesota 50, Jacksonville 10

2001 — Jacksonville 33, at Minnesota 3
 2004 — at Minnesota 27, Jacksonville 16

NEW ENGLAND 4, JAGUARS 0

1996 — at New England 28, Jacksonville 25 (OT)

1997 — New England 26, at Jacksonville 20

1996 — at N. England 20, Jacksonville 6 (AFC) 1998 — at Jacksonville 25, N. England 10 (WC)

2003 — at New England 27, Jacksonville 13

2005 — at N. England 28, Jacksonville 3 (WC) 2006 — New England 24, at Jacksonville 21

2007 — at N. England 31, Jacksonville 20 (DIV)

JAGUARS 2, NEW ORLEANS 2

1996 — at New Orleans 17, Jacksonville 13 1999 — at Jacksonville 41, New Orleans 23

2003 — at Jacksonville 20, New Orleans 19

2007 — at New Orleans 41, Jacksonville 24

JAGUARS 2, NEW YORK GIANTS 2

1997 — at Jacksonville 40, N.Y. Giants 13

2000 — at N.Y. Giants 28, Jacksonville 25

2002 — at N.Y. Giants 24, Jacksonville 17 2006 — at Jacksonville 26, N.Y. Giants 10

JAGUARS 5, NEW YORK JETS 2

1995 — at New York Jets 27, Jacksonville 10

1996 — at Jacksonville 21, New York Jets 17

1996 — at N.Y. Jets 34, Jacksonville 24 (DIV) 1999 — Jacksonville 16, at New York Jets 6

2002 — at Jacksonville 28, New York Jets 3

2003 — at New York Jets 13, Jacksonville 10 2005 — Jacksonville 26, at N.Y. Jets 20 (OT)

2006 — at Jacksonville 41, N.Y. Jets 0

JAGUARS 3, OAKLAND 1

1996 — at Oakland 17, Jacksonville 3

1997 — Jacksonville 20, at Oakland 9 2004 — Jacksonville 13, at Oakland 6

2007 — at Jacksonville 49, Oakland 11

JAGUARS 3, PHILADELPHIA 0

1997 — at Jacksonville 38, Philadelphia 21 2002 — at Jacksonville 28, Philadelphia 25 2006 — Jacksonville 13, at Philadelphia 6

JACKSONVILLE 11, PITTSBURGH 8

1995 — at Jacksonville 20, Pittsburgh 16 at Pittsburgh 24, Jacksonville 7

1996 — at Jacksonville 24, Pittsburgh 9 at Pittsburgh 28, Jacksonville 3

1997 — at Jacksonville 30, Pittsburgh 21 at Pittsburgh 23, Jacksonville 17 (OT)

1998 — at Pittsburgh 30, Jacksonville 15 at Jacksonville 21, Pittsburgh 3

1999 — Jacksonville 17, at Pittsburgh 3 at Jacksonville 20. Pittsburgh 6

2000 — Pittsburgh 24, at Jacksonville 13 Jacksonville 34, at Pittsburgh 24

2001 — at Jacksonville 21, Pittsburgh 3 at Pittsburgh 20, Jacksonville 7

2002 — Pittsburgh 25, at Jacksonville 232004 — Pittsburgh 17, at Jacksonville 16

2005 — Jacksonville 23, at Pittsburgh 17 (OT) 2006 — at Jacksonville 9, Pittsburgh 0

2007 — Jacksonville 29, at Pittsburgh 22

2007 — Jacksonville 31, at Pittsburgh 29 (WC)

ST. LOUIS 2, JAGUARS 0

1996 — at St. Louis 17, Jacksonville 14 2005 — at St. Louis 24, Jacksonville 21

JAGUARS 2, SAN DIEGO 1

2003 — at Jacksonville 27, San Diego 21 2004 — at San Diego 34, Jacksonville 21 2007 — at Jacksonville 24, San Diego 17

JAGUARS 2, SAN FRANCISCO 0

1999 — at Jacksonville 41, San Francisco 3 2005 — at Jacksonville 10, San Francisco 9

SEATTLE 3, JAGUARS 2

1995 — Seattle 47, at Jacksonville 30 1996 — at Jacksonville 20, Seattle 13

2000 — Seattle 28, at Jacksonville 21

2001 — at Seattle 24, Jacksonville 15

2005 — at Jacksonville 26, Seattle 14

JAGUARS 3, TAMPA BAY 1

1995 — at Tampa Bay 17, Jacksonville 16

1998 — at Jacksonville 29, Tampa Bay 24 2003 — at Jacksonville 17, Tampa Bay 10 2007 — Jacksonville 24, at Tampa Bay 23

TENNESSEE 14, JAGUARS 12

1995 — Houston 10, at Jacksonville 3
Jacksonville 17, at Houston 16
1996 — Houston 34, at Jacksonville 27
Jacksonville 23, at Houston 17
1997 — Jacksonville 30, at Tennessee 24
at Jacksonville 17, Tennessee 9
1998 — Jacksonville 27, at Tennessee 22
Tennessee 16, at Jacksonville 13
1999 — Tennessee 20, at Jacksonville 14

1999 — Tennessee 33, at Jacksonville 14 (AFC)
2000 — at Tennessee 27, Jacksonville 13
at Jacksonville 16, Tennessee 13

2001 — at Jacksonville 13, Tennessee 6

at Tennessee 28, Jacksonville 24 2002 — at Tennessee 23, Jacksonville 14

Tennessee 28, at Jacksonville 10 2003 — Tennessee 30, at Jacksonville 17

at Tennessee 10, Jacksonville 3 2004 — Jacksonville 15, at Tennessee 12 Tennessee 18, at Jacksonville 15

2005 — Jacksonville 31, at Tennessee 28 at Jacksonville 40, Tennessee 13

2006 — at Jacksonville 37, Tennessee 7 at Tennessee 24, Jacksonville 17

2007 — Tennessee 13, at Jacksonville 10 Jacksonville 28, at Tennessee 13

WASHINGTON 3, JAGUARS 1

1997 — at Washington 24, Jacksonville 12 2000 — Washington 35, at Jacksonville 16 2002 — at Jacksonville 26, Washington 7 2006 — at Washington 36, Jacksonville 30 (OT)

ALL-TIME WON-LOST RECORDS

OPPONENT	W	L	Т	PCT	PTS	OPP	LAST	HOME	ROAD
Arizona	2	0	0	1.000	68	27	2005	1-0	1-0
Atlanta	3	1	0	.750	76	52	2007	2-0	1-1
Baltimore	9	6	0	.600	361	301	2005	5-2	4-4
Buffalo	3	4	0	.429	136	133	2007	1-2	2-2
Carolina	3	1	0	.750	106	64	2007	2-0	1-1
Chicago	2	2	0	.500	86	89	2004	1-1	1-1
Cincinnati	11	5	0	.688	374	260	2005	7-1	4-4
Cleveland	8	2	0	.800	239	132	2005	3-2	5-0
Dallas	2	2	0	.500	88	81	2006	1-0	1-2
Denver	3	3	0	.500	111	132	2007	2-1	1-2
Detroit	2	1	0	.667	60	83	2004	2-0	0-1
Green Bay	1	2	0	.333	63	77	2004	0-2	1-0
Houston	5	7	0	.417	237	240	2007	3-3	2-4
Indianapolis	3	11	0	.214	269	357	2007	2-5	1-6
Kansas City	5	2	0	.714	163	130	2007	3-1	2-1
Miami	2	1	0	.667	62	55	2006	1-1	1-0
Minnesota	1	2	0	.333	59	80	2004	_	1-2
New England	0	4	0	.000	79	105	2006	0-2	0-2
New Orleans	2	2	0	.500	98	100	2007	2-0	0-2
New York Giants	2	2	0	.500	108	75	2006	2-0	0-2
New York Jets	5	2	0	.714	152	86	2006	3-0	2-2
Oakland	3	1	0	.750	85	43	2007	1-0	2-1
Philadelphia	3	0	0	1.000	79	52	2006	2-0	1-0
Pittsburgh	11	8	0	.579	349	315	2007	7-3	4-5
St. Louis	0	2	0	.000	35	41	2005	_	0-2
San Diego	2	1	0	.667	72	71	2007	2-0	0-1
San Francisco	2	0	0	1.000	51	12	2005	2-0	_
Seattle	2	3	0	.400	112	126	2005	2-2	0-1
Tampa Bay	3	1	0	.750	86	74	2007	2-0	1-1
Tennessee	12	14	0	.462	493	502	2007	5-8	7-6
Washington	1	3	0	.250	84	102	2006	1-1	0-2
Totals	113	95	0	.543				67-37	46-58

OVERTIME GAMES

LOCATION	W	L	Т	WON TOSS	LOST TOSS
HOME	1	0	0	1	0
ROAD	4	3	0	2	5
TOTALS	5	3	0	3	5

September 22, 1996 — at New England 28, Jacksonville 25

After spotting New England a 22-0 lead, the Jaguars rallied in the second half, scoring three

O(S)

No.

63

32

touchdowns on 51-, 41- and 61-yard completions from Mark Brunell and a Mike Hollis field goal, to tie the score at 25-25. The Patriots had the only possession in overtime and won on a 40-yard field goal by Adam Vinatieri.

November 24, 1996 — Jacksonville 28, at Baltimore 25

The Ravens led 25-10 going into the fourth quarter. After a touchdown pass from Mark Brunell to Pete Mitchell, the defense recovered a fumble at the Raven's 19-yard line. Brunell found Willie Jackson six plays later, and Brunell ran in for the two-point conversion to tie the game at 25-25 with 1:24 remaining. The Jaguars won the toss, but were forced to punt. The Ravens fumbled, and Jacksonville drove down the field, with Mike Hollis winning the game with a 34-yard field goal.

October 26, 1997 — at Pittsburgh 23, Jacksonville 17

The Jaguars took a 10-0 lead into the second half, but Pittsburgh came back to take a 14-10 fourth-quarter lead. After a Brunell TD pass to Pete Mitchell, the Jaguars took a 17-14 lead. The Steelers scored on a 19-yard field goal at the end of the fourth quarter to tie the game 17-17. The Steelers won the toss and scored on a 17-yard shovel pass from Kordell Stewart to Jerome Bettis.

October 29, 2000 — Jacksonville 23, at Dallas 17

The Jaguars ended a five-game losing streak with a 23-17 overtime road victory over the Cowboys, with Alvis Whitted scoring on a 37-yard pass from Mark Brunell on the first series of overtime for his second touchdown of the game. Brunell threw for three TDs and tied a team record for passing accuracy, as he completed 20 of 24 passes. Kyle Brady caught 10 of those passes for 134 yards, as he eclipsed the 100-yard mark for the second straight week.

November 14, 2004 — at Jacksonville 23, Detroit 17

The Jaguars continued their dramatic play with a 23-17 overtime win over the Detroit Lions at Alltel Stadium. David Garrard started his first game since 2002 in place of injured Byron Leftwich and led the team with 198 yards passing and two touchdowns. Jimmy Smith caught the game-winning 36-yard touchdown pass from Garrard in overtime. The Lions erased a 17-3 fourth-quarter lead with two Eddie Drummond touchdown returns.

September 25, 2005 — Jacksonville 26, at New York Jets 20

The Jaguars defeated the New York Jets 26-20 on a game-winning 36-yard touchdown pass from Byron Leftwich to Jimmy Smith at the Meadowlands. Both teams began the overtime with interceptions and after forcing the Jets to punt on their third drive, Leftwich threw 36 yards for the game-winner.

October 16, 2005 — Jacksonville 23, at Pittsburgh 17

The Jaguars defeated the Steelers 23-17 in Pittsburgh on a dramatic 41-yard interception return for a touchdown by Rashean Mathis in overtime. The Steelers won the toss and Quincy Morgan returned the kickoff 74 yards. On third down Maddox fumbled the snap and Reggie Hayward recovered the ball. The Jaguars stalled on offense and Chris Hanson recorded his team record-tying ninth punt of the game. Two plays later Mathis ended the game with his interception.

October 1, 2006 — at Washington 36, Jacksonville 30

CUMPAY MICHT (F. F.)

Jacksonville erased a 10-point deficit in the fourth quarter to force overtime, but Washington scored on the opening possession of the extra period on a 68-yard touchdown reception by Santana Moss from Mark Brunell to claim a 36-30 win at FedExField.

JAGUARS IN PRIME TIME

LOCATION	W	L	T	NETWORK	W	L	T	
HOME	11	6	0	TNT	0	1	0	
ROAD	2	4	0	ESPN	8	6	0	
TOTALS	13	10	0	ABC	5	3	0	

JAGUARS' PRIME TIME GAMES

10/18/01 vs. Buffalo (ESPN)

10-13

SUNDAT MIGHT (5-5)		10/10/01 vs. Dullalo (LSI 14)	L 10-13
9/24/95 vs. Green Bay (TNT)	L 14-24		
12/15/96 vs. Seattle (ESPN)	W 20-13	MONDAY NIGHT (7-4)	
12/20/98 at Minnesota (ESPN)	L 10-50	9/22/97 vs. Pittsburgh (ABC)	W 30-21
11/21/99 vs. New Orleans (ESPN)	W 41-23	10/12/98 vs. Miami (ABC)	W 28-21
10/8/00 vs. Baltimore (ESPN)	L 10-15	12/28/98 vs. Pittsburgh (ABC)	W 21-3
11/19/00 at Pittsburgh (ESPN)	W 34-24	10/11/99 at New York Jets (ABC)	W 16-6
11/3/02 at New York Giants (ESPN)	L 17-24	12/13/99 vs. Denver (ABC)	W 27-24
11/30/03 vs. Tampa Bay (ESPN)	W 17-10	9/25/00 at Indianapolis (ABC)	L 14-43
12/5/04 vs. Pittsburgh (ESPN)	L 16-17	10/16/00 at Tennessee (ABC)	L 13-27
10/9/05 vs. Cincinnati (ESPN)	W 23-20	12/3/01 vs. Green Bay (ABC)	L 21-28
		9/18/06 vs. Pittsburgh (ESPN)	W 9-0
THURSDAY NIGHT (1-1)		11/20/06 vs. New York Giants (ESPN)	W 26-10
12/2/99 vs. Pittsburgh (ESPN)	W 20-6	10/22/07 vs. Indianapolis (ESPN)	L 7-29

194

VS. AFC CENTRAL VS. AFC SOUTH

YEAR	BAL	CIN	CLE	HOU	TEN	PIT	TOTAL	YEAR	HOU	IND	TEN	TOTAL
1995	_	0-2	2-0	1-1	_	1-1	4-4	2002	1-1	0-2	0-2	1-5
1996	2-0	1-1	_	1-1	_	1-1	5-3	2003	1-1	1-1	0-2	2-4
1997	2-0	1-1	_	_	2-0	1-1	6-2	2004	0-2	1-1	1-1	2-4
1998	2-0	2-0	_	_	1-1	1-1	6-2	2005	2-0	0-2	2-0	4-2
1999	2-0	2-0	2-0	_	0-2	2-0	8-2	2006	0-2	1-1	1-1	2-4
2000	0-2	1-1	2-0	_	1-1	1-1	5-5	2007	1-1	0-2	1-1	2-4
2001	0-2	2-0	1-1	_	1-1	1-1	5-5					
TOTALS	8-4	9-5	7-1	2-2	5-5	8-6	39-23	TOTALS	5-7	3-9	5-7	13-23

HOME/AWAY RECORDS

	Н	IOME			AWAY	,		H	HOME			AWA	1
YEAR	W	L	T	W	L	Т	YEAR	W	L	Т	W	L	T
1995	2	6	0	2	6	0	2002	3	5	0	3	5	0
1996	7	1	0	2	6	0	2003	5	3	0	0	8	0
1997	7	1	0	4	4	0	2004	4	4	0	5	3	0
1998	7	1	0	4	4	0	2005	6	2	0	6	2	0
1999	7	1	0	7	1	0	2006	6	2	0	2	6	0
2000	4	4	0	3	5	0	2007	6	2	0	5	3	0
2001	3	5	0	3	5	0	TOTALS	67	37	0	46	58	0

YEAR-BY-YEAR STATISTICS

	TOTAL	FIRST	RUSH	PASSING	TOTAL	TOTAL	NFL RANK	
YEAR	PLAYS	DOWNS	YARDS	YARDS	YARDS	POINTS	T-R-P	
1995	962	283	1,705	2,790	4,495	275	28-17-27	
1996	1,038	325	1,650	4,110	5,760	325	2-17-1	
1997	998	308	1,720	3,704	5,424	394	7-18-4	
1998	989	287	2,102	3,112	5,214	392	10-5-20	
1999	1,085	331	2,091	3,495	5,586	396	7-1-12	
2000	1,080	318	2,032	3,658	5,690	367	7-10-9	
2001	969	289	1,600	3,240	4,840	294	20-26-18	
2002	959	275	2,089	2,762	4,851	328	25-10-28	
2003	1,024	305	2,073	3,285	5,358	276	12-8-15	
2004	991	279	1,850	3,159	5,009	261	21-16-19	
2005	1,021	301	1,959	3,190	5,149	361	15T-10-19	
2006	989	293	2,541	2,882	5,423	371	10-3-24	
2007	1,022	328	2,391	3,328	5,719	411	7-2-17	
			_	DEFENSE -	_			
	TOTAL	FIRST	RUSH	PASSING	TOTAL	TOTAL	NFL RANK	
YEAR	PLAYS	DOWNS	YARDS	YARDS	YARDS	POINTS	T-R-P	
1995	1,030	320	2,003	3,512	5,515	404	21-24-17	
1996	993	316	1 781	3 314	5 095	335	16-19-16	

VEAD	TOTAL	FIRST	RUSH	PASSING	TOTAL	TOTAL	NFL RANK
YEAR	PLAYS	DOWNS	YARDS	YARDS	YARDS	POINTS	T-R-P
1995	1,030	320	2,003	3,512	5,515	404	21-24-17
1996	993	316	1,781	3,314	5,095	335	16-19-16
1997	1,035	318	1,734	3,504	5,238	318	23-13-24
1998	1,057	309	2,000	3,559	5,559	338	25-22-23
1999	951	248	1,444	2,890	4,334	217	4-6-3
2000	934	252	1,685	3,160	4,845	327	12-11-14
2001	1,056	300	1,611	3,459	5,070	286	16-10-22
2002	1,042	324	2,071	3,264	5,335	315	20-25-14
2003	976	276	1,406	3,251	4,657	331	6-2-18
2004	972	290	1,777	3,357	5,134	280	11-11-16
2005	963	273	1,709	2,946	4,655	269	6-14-7
2006	978	259	1,460	3,078	4,538	274	2-4-10
2007	970	286	1,605	3,416	5,021	304	12-11-15

(Boldface denotes team record)





ALL-TIME TRADES

(includes trades involving players only)

— 1995 —

April 21 QB Mark Brunell from Green Bay for third- and fifth-round draft choices in 1995 May 30 TE Ty Hallock from Detroit for CB Corey Raymond

Aug. 26 TE Craig Keith from Pittsburgh for a seventh-round draft choice in 1996

Aug. 27 TE Pete Mitchell from Miami for WR Mike Williams

— 1997 —

Aug. 24 DE Paul Frase to Green Bay for a sixth-round draft choice in 1998
Aug. 24 OT Jimmy Herndon to Chicago for a seventh-round draft choice in 1998

__ 1998 __

Feb. 13 QB Rob Johnson to Buffalo for first-(No. 9 overall) and fourth-round draft choices in 1998

— 1999 —

Oct. 19 DE Regan Upshaw from Tampa Bay for a sixth-round draft choice in 2001

— 2000 —

Aug. 16 G Brenden Stai from Kansas City for a fourth-round draft choice in 2001

— 2002 —

Apr. 20 MLB Wali Rainer from Cleveland in exchange for moving down three spots in third round of 2002 draft

June 20 CB lke Charlton from Seattle for a seventh-round draft choice in 2003

— 2003 —

Aug. 26 S Anthony Mitchell from Baltimore for a conditional draft choice in 2004

— 2004 –

Mar. 3 QB Mark Brunell to Washington for a third-round draft choice in 2004

1005

Apr. 8 CB Jason Craft to New Orleans for a fifth-round draft choice in 2004

Apr. 25 WR Kevin Johnson to Baltimore for a fourth-round draft choice in 2004

— 2005 —

Oct. 6 LB Jamie Winborn from San Francisco for a seventh-round draft choice in 2006

— 2007 —

Sept. 1 RB Alvin Pearman to Seattle for a sixth-round draft choice in 2007

— 2008 —

Feb. 29 WR Troy Williamson from Minnesota for a fifth-round draft choice in 2008

1995 EXPANSION DRAFT

(February 15, 1995; alternated choices with Carolina)

(Draft round, position, player, former team) 1. QB Steve Beuerlein, Arizona; 2. CB Corey Raymond, N.Y. Giants; 3. OT Jeff Novak, Miami; 4. DE John Duff, L.A. Raiders; 5. LB Keith Goganious, Buffalo; 6. LB Mark Williams, Green Bay; 7. CB Al Jackson, Philadelphia; 8. C/OG Mark Tucker, Arizona; 9. DT Paul Frase, N.Y. Jets; 10. G Tom Myslinski, Chicago; 11. WR Jackson. Dallas: 12 DB Othello Henderson, New Orleans; 13. LB Santo Stephens, Cincinnati; 14. DB Darren Carrington, San Diego: 15. DB Michael Davis, Houston: 16. DB Dave Thomas, Dallas; 17. RB Mazio Royster, Tampa Bay; 18. FB Le'Shai Maston, Houston; 19. WR Charles Davenport, Pittsburgh; 20. S Monty Grow, Kansas City; 21. RB Marcus Wilson, Green Bay; 22. LB Brant Boyer, Miami; 23. S Harry Colon, Detroit; 24. TE Derek Brown, N.Y. Giants; 25. LB James Williams, New Orleans; 26. G Eugene Chung, New England; 27. RB Reggie Cobb, Green Bay; 28. WR Desmond Howard, Washington; 29. WR Kelvin Martin, Seattle; 30. WR Cedric Tillman, Denver; 31. DB Rogerick Green, Tampa Bay

1006

JAGUARS ALL-TIME DRAFT CHOICES

1990					1990					
	(drafted a	lterna	ately 2-1)			(drafted alternately 2-3)				
RD	PLAYER	POS	COLLEGE	PICK	RD	PLAYER	POS	COLLEGE	PICK	
1a	Tony Boselli	OT	Southern Cal.	2	1	Kevin Hardy	LB	Illinois	2	
1b	James Stewart	RB	Tennessee	19	2a	Tony Brackens	DE	Texas	33	
2a	Brian DeMarco	OT	Michigan St.	40	2b	Michael Cheever	С	Georgia Tech	60	
2b	Bryan Schwartz	MLB	Augustana (S.I	D.) 64	3	Aaron Beasley	CB	West Virginia	63	
3	Chris Hudson	S	Colorado	71	4	Reggie Barlow	WR	Alabama St.	110	
4a	Rob Johnson	QB	Southern Cal.	99	5	Jimmy Herndon	OT	Houston	146	
4b	Mike Thompson	DT	Wisconsin	123	6a	John Fisher	SS	Missouri Weste	rn170	
5	Ryan Christopherson	ıFΒ	Wyoming	169	6b	Chris Doering	WR	Florida	185	
6	Marcus Price	OT	Louisiana St.	172	7a	Clarence Jones	WR	Tennessee St.	227	
7	Curtis Marsh	WR	Utah	219	7b	Gregory Spann	WR	Jackson St.	228	

1997

(drafted	alternately .	21-20-19-18-17)
PLAYER	POS	COLLEGE

RD	PLAYER	POS	COLLEGE	PICK
1	Renaldo Wynn	DT	Notre Dame	21
2	Mike Logan	S	West Virginia	50
3	James Hamilton	LB	North Carolina	79
4	Seth Payne	DT	Cornell	114
5	Damon Jones	TE	Southern Illinois	147
6	Daimon Shelton	FB	Sacramento St	. 184
7	Jon Hesse	LB	Nebraska	221

1998

(drafted alternately 25-26)

Kυ	PLAYER	PUS	COLLEGE	PICK
1a	Fred Taylor	RB	Florida	9
1b	Donovin Darius	S	Syracuse	25
2	Cordell Taylor	CB	Hampton	57
3	Jonathan Quinn	QB	Mid. Tennessee	86
4a	Tavian Banks	RB	lowa	101
4b	Harry Deligianis	DT	Youngstown St	. 118
5	John Wade	С	Marshall	148
6a	Lamanzer Williams	DE	Minnesota	179
6b	Kevin McLeod	FB	Auburn	182
7a	Alvis Whitted	WR	N. Carolina St.	192
7b	Brandon Tolbert	OLB	Georgia	214

1999

(drafted alternately 26-25)

(urarted afternately 20-23)						
RD	PLAYER	POS	COLLEGE	PICK		
1	Fernando Bryant	CB	Alabama	26		
2	Larry Smith	DT	Florida State	56		
3	Anthony Cesario	G	Colorado St.	88		
4	Kevin Landolt	DT	West Virginia	121		
5	Jason Craft	CB	Colorado St.	160		
6	Emarlos Leroy	DT	Georgia	182		
7a	Dee Moronkola	CB	Washington St.	242		
7b	Chris White	DE	Southern	246		

2000 (drafted 29th)

RD	PLAYER	POS	COLLEGE	PICK
1	R. Jay Soward	WR	Southern Cal.	29
2	Brad Meester	G/C	Northern Iowa	60
3	T.J. Slaughter	MLB	Southern Miss.	92
4	Joe Chustz	OT	Louisiana Tech	123
5	Kiwaukee Thomas	CB	Ga. Southern	159
6	Emanuel Smith	WR	Arkansas	196
7a	Erik Olson	S	Colorado St.	236
7b	Rob Meier	DE	Washington St.	241
7c	Shyrone Stith	RB	Virginia Tech	243
7d	Danny Clark	LB	Illinois	245
7e	Mark Baniewicz	OT	Syracuse	247

2001

(drafted alternately 13-11-12)

	(dranted anter	matci	y 10 11 12/	
RD	PLAYER	POS	COLLEGE	PICK
1	Marcus Stroud	DT	Georgia	13
2	Maurice Williams	OT	Michigan	43
За	Eric Westmoreland	LB	Tennessee	73
3b	James Boyd	S	Penn State	94
5	David Leaverton	Р	Tennessee	142
6	Chad Ward	G	Washington	170
7a	Anthony Denman	LB	Notre Dame	213
7b	Marlon McCree	S	Kentucky	233
7с	Richmond Flowers	WR	TennChatt.	235
7d	Randy Chevrier	LS/DT	McGill	241
	-		(Quebec, Canad	da)

2002

(drafted alternately 9-8-11-10)

RD	PLAYER	POS	COLLEGE	PICK
1	John Henderson	1DT	Tennessee	9
2	Mike Pearson	OT	Florida	40
3	Akin Ayodele	LB	Purdue	89
4a	David Garrard	QB	East Carolina	108
4b	Chris Luzar	TE	Virginia	118
6	Clenton Ballard	DT	SW Texas St.	180
7a	Kendall Newson	WR	Middle Tenn. St	t. 222
7b	Steve Smith	CB	Oregon	247
7c	Hayden Epstein	PK	Michigan	248

2003

(drafted alternately 8-7)

	(drantod ditornatory 0 1)					
RD	PLAYER	POS	COLLEGE	PICK		
1	Byron Leftwich	QB	Marshall	7		
2	Rashean Mathis	DB	BethCookmar	า 39		
3	Vince Manuwai	G	Hawaii	72		
4a	George Wrighster	TE	Oregon	104		
4b	LaBrandon Toefield	RB	Louisiana St.	132		
6a	Brandon Green	DE	Rice	176		
6b	David Young	S	Ga. Southern	179		
6с	Marques Ogden	OT	Howard	193		
7	Malaefou MacKenzie	FB	Southern Cal.	218		

2004

(drafted alternately 9-8-7-6)

	(uraited alternately 9-6-7-0)					
RD	PLAYER	POS	COLLEGE	PICK		
1	Reggie Williams	WR	Washington	9		
2a	Daryl Smith	LB	Georgia Tech	39		
2b	Greg Jones	RB	Florida State	55		
3	Jorge Cordova	LB	Nevada	86		
4a	Anthony Maddox	DT	Delta State	118		
4b	Ernest Wilford	WR	Virginia Tech	120		
5a	Josh Scobee	PΚ	Louisiana Tech	137		
5b	Chris Thompson	CB	Nicholls State	150		
5c	Sean Bubin	OT	Illinois	159		
7	Bobby McCray	DE	Florida	249		

2005

(drafted alternately 21-20-23-22)

(uranteu anten	iatery	21-20-23-22)	
PLAYER	POS	COLLEGE	PICK
Matt Jones	WR	Arkansas	21
Khalif Barnes	OT	Washington	52
Scott Starks	CB	Wisconsin	87
Alvin Pearman	RB	Virginia	127
Gerald Sensabaugh	S	North Carolina	157
Chad Owens	WR	Hawaii	185
Pat Thomas	LB	N. Carolina St.	194
Chris Roberson	CB	East. Michigan	237
	PLAYER Matt Jones Khalif Barnes Scott Starks Alvin Pearman Gerald Sensabaugh Chad Owens Pat Thomas	PLAYER POS Matt Jones WR Khalif Barnes OT Scott Starks CB Alvin Pearman RB Gerald Sensabaugh S Chad Owens WR	Matt Jones WR Arkansas Khalif Barnes OT Washington Scott Starks CB Wisconsin Alvin Pearman RB Virginia Cerald Sensabaugh S North Carolina Chad Owens WR Hawaii Pat Thomas LB N. Carolina St.

2006

(drafted 28th)

RD	PLAYER	POS	COLLEGE	PICK	
1	Marcedes Lewis	TE	UCLA	28	
2	Maurice Jones-Drew	RB/KF	RUCLA	60	
3	Clint Ingram	LB	Oklahoma	80	
5	Brent Hawkins	LB	Illinois State	160	
7a	James Wyche	DE	Syracuse	213	
7b	Dee Webb	CB	Florida	236	



2007					
(drafted alternate	ly 17-1	16-15-14-13-	20-19)		
RD PLAYER	POS	COLLEGE	PICK		

1	arroa arrorrator	,		,
RD	PLAYER	POS	COLLEGE	PICK
1	Reggie Nelson	FS	Florida	21
2	Justin Durant	LB	Hampton	48
3	Mike Walker	WR	Central Florida	79
4a	Adam Podlesh	Ρ	Maryland	101
4b	Brian Smith	DE	Missouri	113
5a	Uche Nwaneri	G	Purdue	149
5b	Josh Gattis	S	Wake Forest	150
5c	Derek Landri	DT	Notre Dame	166
7a	John Broussard	WR	San Jose St.	229

7b	Chad Nkang	LB	Elon	251
7с	Andrew Carnahan	OT	Arizona State	252

2008 (drafted 26th)

	(drantod zotii)					
RD	PLAYER	POS	COLLEGE	PICK		
1	Derrick Harvey	DE	Florida	8		
2	Quentin Groves	DE	Auburn	52		
5a	Thomas Williams	LB	Southern Cal.	155		
5a	Trae Williams	DB	South Florida	159		
7	Chauncey					
	Washington	RB	Southern Cal.	213		

1ST ROUND BY	POSITION	ALL-TIME	E DRAF	T BY POSITION	
Wide receiver	3	Linebacker	18	Guard	5
Defensive tackle	3	Wide receiver	16	Quarterback	4
Safety	2	Safety	13	Tight end	4
Running back	2	Running back	13	Center	2
Cornerback	1	Offensive tackle	12	Placekicker	2
Linebacker	1	Defensive tackle	12	Punter	2
Offensive tackle	1	Cornerback	11	Long snapper	1
Tight end	1	Defensive end	10		
Quarterback	1				
Defensive end	1				

UNRESTRICTED FREE AGENT HISTORY

9	99

PLAYERS SIGNED (12)

PLAYER	POS	DATE SIGNED (TEAM)
Shawn Bouwens	G	Feb. 28 (Detroit)
Don Davey	DT	Feb. 28 (Green Bay)
Joel Smeenge	DE	Feb. 28 (New Orleans)
Vinnie Clark	CB	Mar. 3 (New Orleans)
Bryan Barker	Р	Mar. 7 (Philadelphia)
Kelvin Pritchett	DT	Mar. 11 (Detroit)
Jeff Lageman	DE	Mar. 14 (N.Y. Jets)
Mickey Washington	CB	Mar. 14 (Buffalo)
Dave Widell	С	Mar. 15 (Denver)
Mike Dumas	S	Apr. 24 (Buffalo)
Mike Williams	WR	May 4 (Miami)
Ernest Givins	WR	Jun. 2 (Houston)

1996

PLAYERS SIGNED (5)

PLAYER	POS	DATE SIGNED (TEAM
Leon Searcy	OT	Feb. 18 (Pittsburgh)
Eddie Robinson	LB	Mar. 1 (Houston)
Keenan McCardell	WR	Mar. 2 (Baltimore)
Todd Philcox	QB	Apr. 11 (Tampa Bay)
John Jurkovic	DT	Apr. 13 (Green Bay)

PLAYERS LOST (5)

PLAYER	POS	DATE SIGNED (TEAM)
Eugene Chung	G	Mar. 20 (San Francisco)
Steve Beuerlein	QB	Apr. 3 (Carolina)
Darren Carrington	S	Apr. 22 (Oakland)
Desmond Howard	WR	Jul. 12 (Green Bay)
Tom Myslinski	G	Apr. 24 (Pittsburgh)

1997 PLAYERS SIGNED (1)

PLAYER	POS	DATE SIGNED (TEAM)
Deon Figures	CB	Mar. 5 (Pittsburgh)

PLAYERS LOST (1)

PLAYER	POS	DATE SIGNED (TEAM)
Ernie Logan	DE	Mar. 20 (N.Y. Jets)

1998

PLAYERS SIGNED (2)

PLAYER	POS	DATE SIGNED (TEAM)	
Bryce Paup	LB	Feb. 16 (Buffalo)	
Quentin Neujahr*	С	Mar. 3 (Baltimore)	
* Restricted free agent			

PLAYERS LOST (6)

P	LAYER	POS	DATE SIGNED (TEAM)
Ŧ	y Hallock	FB	Feb. 16 (Chicago)
Ν	latrone Means	RB	Mar. 6 (San Diego)
	Perek Brown	TE	May 13 (Oakland)
	Dave Widell	С	May 13 (Atlanta)
Е	sera Tuaolo	DT	May 14 (Atlanta)
F	Randy Jordan	RR	Jun 2 (Oakland)

1999

PLAYERS SIGNED (1)

PLAYER	POS	DATE SIGNED (TEAM)
Gary Walker	DT	Feb. 12 (Tennessee)
Carnell Lake	S	Feb. 13 (Pittsburgh)
Kyle Brady*	TE	Feb. 16 (N.Y. Jets)
* Transition p	laver	

PLAYERS LOST (1)

,	1 1 11 11 10 10 10 1 (1)			
PLAYER	POS	DATE SIGNED (TEAM)		
Zack Crockett	FB	Mar. 16 (Oakland)		
Travis Davis	S	Apr. 19 (Pittsburgh)		
Brian DeMarco	G/OT	Apr. 2 (Cincinnati)		
Chris Hudson	S	Apr. 22 (Chicago)		
John Jurkovic	DT	Mar. 26 (Cleveland)		
Pete Mitchell	TE	Mar. 24 (N.Y. Giants)		
Kelvin Pritchett	DT	Apr. 27 (Detroit)		
Troy Sadowski	TE	Apr. 21 (Washington)		
Fernando Smith	DE	Mar. 19 (Baltimore)		

2000

PLAYERS SIGNED (2)

PLAYER	POS	DATE SIGNED (TEAM)
Hardy Nickerson	MLB	Feb. 22 (Tampa Bay)
Jamie Martin	QB	Feb. 22 (Cleveland)

PLAYERS LOST (7)

PLAYER	POS	DATE SIGNED (TEAM)
Ben Coleman	OT/G	Jun. 15 (San Diego)
Jay Fiedler	QB	Feb. 22 (Miami)
Joe Patton	OT	Mar. 16 (San Diego)
James Stewart	RB	Feb. 15 (Detroit)
Dave Thomas	CB	Apr. 7 (N.Y. Giants)
Rich Tylski	G	Feb. 29 (Pittsburgh)
Regan Upshaw	DE	Mar. 1 (Oakland)

2001

PLAYERS SIGNED (0)

PLAYER	POS	DATE SIGNED	(TEAM)
None			

PLAYERS LOST (4)

POS	DATE SIGNED (TEAM)
Р	Apr. 12 (Washington)
G/OT	Apr. 17 (Denver)
S	Apr. 2 (Pittsburgh)
FB	May 23 (Chicago)
	P G/OT S

2002

PLAYERS SIGNED (4)

PLAYER	POS	DATE SIGNED (TEAM)
Patrick Johnson	WR	Mar. 18 (Baltimore)
Bobby Shaw	WR	Apr. 3 (Pittsburgh)
Chris Naeole	G	Apr. 5 (New Orleans)
Detron Smith	FB	Apr. 8 (Denver)

PLAYERS LOST (5)

PLAYER	POS	DATE SIGNED (TEAM)
Renaldo Wynn	DE	Mar. 28 (Washington)
Mike Hollis	PK	Apr. 9 (Buffalo)
Jeff Posey	LB	Apr. 18 (Houston)
Sean Dawkins	WR	Apr. 25 (Minnesota)
Jonathan Quinn	QB	May 1 (Kansas City)

2003

PLAYERS SIGNED (4)

PLAYER	POS	DATE SIGNED (TEAM)
Mike Peterson	LB	Mar. 13 (Indianapolis)
Keith Mitchell	LB	Mar. 14 (Houston)
Hugh Douglas	DE	Mar. 15 (Philadelphia)
Marc Edwards	FB	Mar. 15 (New England)

PLAYERS LOST (7)

PLAYER	POS	DATE SIGNED (TEAM)
Zach Wiegert	OT	Mar. 3 (Houston)
Patrick Johnson	WR	Mar. 11 (Washington)
John Wade	С	Mar. 12 (Tampa Bay)
Bobby Shaw	WR	Mar. 18 (Buffalo)
Todd Fordham	OT/G	Mar. 20 (Pittsburgh)
Wali Rainer	MLB	Apr. 7 (Detroit)
Stacey Mack	RB	Apr. 8 (Houston)

2004

PLAYERS SIGNED (8)

PLAYER	POS	DATE SIGNED (TEAM)
Todd Yoder	TE	Mar. 5 (Tampa Bay)
Tommy Hendricks	LB	Mar. 8 (Miami)
Mike Compton	\cap T	Mar 9 (New England)

Lewis Sanders	DB	Mar. 9 (Cleveland)
Deon Grant	S	Mar. 10 (Carolina)
Juran Bolden	CB	Mar. 24 (Atlanta)
Greg Favors	LB	Mar. 24 (Carolina)
Doug Johnson	QB	Apr. 28 (Atlanta)

PLAYERS LOST (4)

PLAYER	POS	DATE SIGNED (TEAM)
Leander Jordan	OT	Mar. 4 (San Diego)
Fernando Bryant	CB	Mar. 5 (Detroit)
Danny Clark	LB	Mar. 12 (Oakland)
Jamar Nesbit	G/C	Mar. 29 (New Orleans)

2005

PLAYERS SIGNED (3)

PLAYER	POS	DATE SIGNED (TEAM)
Reggie Hayward	DE	Mar. 2 (Denver)
Kenny Wright	CB	Mar. 31 (Houston)
Tony Williams	DT	Apr. 6 (Cincinnati)

PLAYERS LOST (1)

PLAYER	POS	DATE SIGNED (TEAM)
Bob Whitfield	OT	May 4 (N.Y. Giants)

2006

PLAYERS SIGNED (5)

PLAYER	POS	DATE SIGNED (TEAM)
Brian Williams	CB	Mar. 11 (Minnesota)
Stockar McDougle	OT	Mar. 16 (Miami)
Nick Greisen	LB	Apr. 28 (N.Y. Giants)
Randy Hymes	WR	May 18 (Baltimore)
Troy Edwards	WR	May 19 (Detroit)

PLAYERS LOST (6)

PLAYER	POS	DATE SIGNED (TEAM)
Akin Ayodele	LB	Mar. 13 (Dallas)3
Kenny Wright	CB	Apr. 3 (Washington)
Jamie Winborn	LB	Apr. 3 (Tampa Bay)
Deke Cooper	S	Apr. 5 (Miami)
Mike Pearson	OT	Apr. 29 (Miami)
Ephraim Salaam	OT	May 1 (Houston)

2007

PLAYERS SIGNED (2)

PLAYER	POS	DATE SIGNED (TEAM)
Tony Pashos	OT	Mar. 2 (Baltimore)
Dennis Northcutt	WR	Mar. 5 (Cleveland)

PLAYERS LOST (3)

PLAYER	POS	DATE SIGNED (TEAM)
Kyle Brady	TE	Mar. 3 (New England)
Deon Grant	FS	Mar. 9 (Seattle)
Cortez Hankton	WR	Apr. 17 (Minnesota)

2008

PLAYERS SIGNED (5)

POS	DATE SIGNED (TEAM)
WR	Feb. 29 (Oakland)
QB	Feb. 29 (Miami)
CB	Mar. 1 (San Diego)
DT	Mar. 5 (Chicago)
S	Apr. 29 (Washington)
	WR QB CB DT

PLAYERS LOST (7)

PLAYER	POS	DATE SIGNED (TEAM)
Terry Cousin	S	May 23 (Cleveland)
Aaron Glenn	CB	Apr. 7 (New Orleans)
Quinn Gray	QB	Mar. 24 (Houston)

Sammy Knight Bobby McCray Shantee Orr LaBrandon Toefield RB Ernest Wilford

Mar. 4 (N.Y. Giants) Mar. 11 (New Orleans) Mar. 24 (Cleveland) Mar. 10 (Carolina) Mar. 1 (Miami)

HONOR ROLL

PRO BOWL

DE

ΙB

WR

Starters CAPITALIZED. Number in parentheses shows player's number of Pro Bowls as a Jaquar. (* did not play due to injury)

1996 — OT Tony Boselli **QB Mark Brunell**

WR Keenan McCardell

1997 — P BRYAN BARKER OT TONY BOSELLI (2) QB Mark Brunell (2)

PK MIKE HOLLIS WR Jimmy Smith

OT TONY BOSELLI (3) 1998 —

WR JIMMY SMITH (2)

1999 — OT TONY BOSELLI (4)* DE TONY BRACKENS QB Mark Brunell (3)

> LB KEVIN HARDY S CARNELL LAKE OT Leon Searcy

WR JIMMY SMITH (3)

2000 **—** OT TONY BOSELLI (5)*

WR Jimmy Smith (4) 2001 — WR Jimmy Smith (5)*

DT Gary Walker 2002 — P Chris Hanson

2003 — DT MARCUS STROUD

2004 — DT MARCUS STROUD (2) DT John Henderson

2005 — DT MARCUS STROUD (3) 2006 **— CB RASHEAN MATHIS***

DT John Henderson (2)

2007 — **RB Fred Taylor**

ALL-PRO SELECTIONS

Legend: AP — Associated Press; PFWA — Pro Football Writers of America; TSN — The Sporting News; PFW - Pro Football Weekly; FN -Football News; FD — Football Digest; USA — USA Today; SI — Sports Illustrated; CPFN — College & Pro Football Newsweekly

OT Tony Boselli — 1996: USA, SI: 1997: AP. PFWA, TSN, PFW, FN, USA, CPFN; 1998: AP, PFWA, TSN, PFW, FN, USA, CPFN, FD; 1999: AP, PFWA, SI, TSN, PFW, USA, CPFN, FN, FD: 2000: FN (All-AFC)

P Bryan Barker — 1997: AP, PFW, FD

PR Reggie Barlow — 1998: CPFN; 1999: CPFN (second team)

CB Aaron Beasley - 1999: CPFN

DE Tony Brackens — 1999: SI, USA, FN, AP (second team), PFW (All-AFC), CPFN (second

S Donovin Darius — 1999: FD (second team) P Chris Hanson — 2002: AP (second team), PFWA, PFW (All-AFC), FD (second team)

LB Kevin Hardy — 1999: AP, TSN, PFW, USA, CPFN, FN, FD

DT John Henderson — 2006: AP (second team)

PK Mike Hollis — 1997: CPFN S Carnell Lake — 1999: PFW, CPFN, FN, FD, AP (second team), FD (second team)

CB Rashean Mathis — 2006: AP, TSN, USA, PFW/PFWA, PFW/PFWA (All-AFC)

LB Mike Peterson — 2005: AP (second team) OT Leon Searcy — 1997: USA; 1999: AP (second team), CPFN (second team)

WR Jimmy Smith — 1998: AP (second team); 1999: FN, AP (second team), CPFN (second team), PFW (All-AFC)

DT Marcus Stroud — 2003: AP (second team), PFW (All-AFC), FN (second team); 2004: PFW (All-AFC), FD (second team); 2005: TSN (All-Pro) RB Fred Taylor — 2007: AP (second team)

DT Gary Walker — 2001: SI, FD (second team)

ALL-ROOKIE SELECTIONS

Legend: PFWA - Pro Football Writers of America; PFW — Pro Football Weekly; FN -Football News; CPFN — College & Pro Football Newsweekly: FD — Football Digest

OT Khalif Barnes - PFW/PFWA (2005)

OT Tony Boselli — PFWA, PFW, FN, CPFN (1995)

CB Aaron Beasley — FN (1996)

DE Tony Brackens — PFWA, PFW, FN, CPFN (1996)

CB Fernando Bryant — PFWA, PFW, CPFN, FN, FD (1999)

C Michael Cheever — FN, CPFN (1996)

S Donovin Darius — PFW, FN, FD (1998) LB Kevin Hardy — PFWA, PFW, FN, CPFN (1996)

DT John Henderson — PFWA, PFW (2002)

RB Maurice Jones-Drew — PFW/PFWA (2006) QB Byron Leftwich — PFW (2003)

G Vince Manuwai — PFW (2003)

G Brad Meester — PFWA, PFW, FN (2000)

FS Reggie Nelson — PFW/PFWA (2007) MLB Bryan Schwartz — FN (1995)

DT Larry Smith — FN (1999)

RB Fred Taylor — PFW, FN, CPFN, FD (1998) OT Maurice Williams — FN (2001)

DT Renaldo Wynn — PFW, FN, CPFN (1997) **COACHING AWARDS**

Tom Coughlin — AFC Coach of the Year, UPI (1996)

Dom Capers — Assistant Coach of the Year, Pro Football Writers of America. USA Today and Defensive Coordinator of the Year, Football Digest (1999)

NFL PLAYERS ASSOC. AWARDS

1995 — Bryan Barker, AFC Punter of the Year 1996 - Jimmy Smith, AFC Receiver of the Year

1997 — Bryan Barker, AFC Punter of the Year

PRO BOWL MVP

1997 — QB Mark Brunell

INDIVIDUAL LEAGUE LEADERS

NET PUNTING

Bryan Barker 1995 38.6

Week 5 — Josh Scobee, Special Teams Week 10 — Mike Peterson, Defensive Week 12 — Derrick Wimbush, Special Teams

— 2006 — Week 2 — Rashean Mathis, Defensive Week 13 — David Garrard, Offensive Week 14 — Maurice Jones-Drew, Special Teams

Week 6 — Paul Spicer, Defensive Week 12 - Josh Scobee, Special Teams

AFC PLAYER OF THE MONTH

— 2007 —

— 1996 —

December - Mark Brunell, Offensive — 1997 —

December — Keenan McCardell, Offensive — 1999 —

September — Aaron Beasley, Defensive October — Tony Brackens, Defensive November — Tony Brackens, Defensive December - Jimmy Smith, Offensive

— 2005 — September — Chris Hanson, Special Teams December - Mike Peterson, Defensive

December — Fred Taylor, Offensive

- 2007 -NFL ROOKIE OF THE MONTH

— 1996 —

December — Tony Brackens, Defensive — 1998 —

September — Fred Taylor, Offensive November — Donovin Darius, Defensive December — Fred Taylor, Offensive **— 2003 —**

November — Byron Leftwich, Offensive December — Rashean Mathis, Defensive **— 2006 —**

November — Clint Ingram, Defensive

FEDEX GROUND PLAYER OF THE YEAR

- 2007 —

RB Fred Taylor

Barker, Brvan

RECEIVING Jimmy Smith 116

4.367

134

PASSING YARDS

POINTS

AFC PLAYER OF THE WEEK — 1995 —

Mark Brunell

Mike Hollis

1996

1997

1999

Week 5 — Darren Carrington, Defensive

— 1996 — Week 11 - Mark Brunell, Offensive

Week 13 — Bryan Barker, Special Teams Week 14 — Mike Hollis, Special Teams Wild Card — Natrone Means, Offensive

Division - Mark Brunell, Offensive **— 1997 —**

Week 2 — Mike Hollis, Special Teams Week 7 — James Stewart, Offensive

Week 11 - Jeff Lageman, Defensive Week 14 — Mike Hollis, Special Teams **— 1998 —**

Week 1 — James Stewart, Offensive Week 2 — Reggie Barlow, Special Teams

Week 3 — Fred Taylor, Offensive Week 17 — Bryan Barker, Special Teams

Wild Card — Fred Taylor, Offensive **—** 1999 — Week 4 — Bryan Barker, Special Teams

Week 5 — Bryan Barker, Special Teams Week 10 — Bryan Barker, Special Teams Week 12 - Mark Brunell, Offensive

– 2000 – Week 9 - Mark Brunell, Offensive Week 12 — Fred Taylor, Offensive **— 2002 —**

Week 5 — Bobby Shaw, Special Teams Week 11 — Chris Hanson, Special Teams

– 2004 -Week 3 — Rashean Mathis, Defensive Week 7 — Josh Scobee, Special Teams

Week 15 — Fred Taylor, Offensive **– 2005 –**

Week 1 — Josh Scobee, Special Teams

JAGUARS ALL-TIME ROSTER

PLAYERS

(active one or more games on the 53-man roster)

Adams, Blue CB Cincinnati 2003 Akbar, Hakim LB Washington 2003 2002 Alexander, Dan RB/FB Nebraska Alexis. Rich RB Washington 2005-06 Allen, David RB/KR Kansas State 2003-04 Anderson, Curtis CB Pittsburgh 1997 W. New Mexico 2007 Angulo, Richard TF Miami (Ohio) S 1999 Armour, JoJuan Ayodele, Akin LB Purdue 2002-05

B-

Ballard, Clenton DT SW Texas State 2002 Baniewicz, Mark OT Syracuse 2000-01 Banks, Tavian RB Iowa 1998-99

Barlow, Reggie Barnes, Khalif Barnes, Lionel Battles, Ainsley Bean, Robert Beasley, Aaron Bell, Ricky Beuerlein, Steve Blade, Willie Bolden, Juran Boselli, Tony Bouman, Todd Bouwens, Shawn Boyer, Brant Boyd, Danny

Boyd, James

Boykin, Deral

Brackens, Tony

WR OT DF S CB CB СВ QB DT CB OT ΩR G LB PΚ

S

S

Santa Clara 1995-2000 Alabama State 1996-2000 Washington 2005-07 La.-Monroe 2003-04 Vanderbilt 2001-02 Mississippi State 2002 West Virginia 1996-2001 N. Carolina State 1996 Notre Dame 1995 Mississippi State 2004

Mississippi Delta 2004 Southern Cal. 1995-2001 St. Cloud State 2007 Neb. Wesleyan 1995 Arizona 1995-2000 Louisiana State 2002 Penn State 2001-02 Louisville 1995 DE Texas 1996-2003

Brady, Kyle

Brooks, Bobby

Brooks, Bucky

Broussard, John

TE

LB

CB

WR

Penn State

Fresno State

North Carolina

San Jose State

1999-2006

2002

2007

1996-97

S S GR	

Broussard, John	WH	San Jose State	2007	Edwards
Brown, Chris	CB	AlaBirmingham	2003	Edwards
Brown, Delvin	S	Miami (Fla.)	2001	Epstein,
Brown, Derek	TE	Notre Dame	1995-97	Estandia
Brunell, Mark	QB		995-2003	
Bryant, Fernando	CB	Alabama 19	999-2003	
Bullard, Kendricke	WR	Arkansas State	1996	Favors, C
Burnett, Chester	MLB	Arizona	1999	Fiedler, J
				Figures,
	_	C —		Fletcher,
Carney, John	PK	Notre Dame	2007	Fordham
Carrington, Darren	S	Northern Arizona	1995	Franklin,
Carroll, Ahmad	CB	Arkansas	2006	Frase, Pa
Carter, Bernard	LB	East Carolina	1995	Freeman
Cesario, Anthony	G	Colorado State	1999	Fuamatu-M
Chambers, Derrick	TO	Florida	2001-02	Fudge, J
Chamblin, Corey	CB	Tennessee Tech	1999	Furrer, W
Chanoine, Roger	OT	Temple	2002	,
Charlton, Ike	СВ	Virginia Tech	2002	
Chase, Martin	DT	Oklahoma	2005	Garrard,
Cheever, Michael	С	Georgia Tech	1996-98	Gayle, Ra
Christopherson, Ryan		Wyoming	1995-96	Gibson, I
Chung, Eugene	G	Virginia Tech	1995	Gilbert, T
Clark, Danny	LB	Illinois	2000-03	Gildon, J
Clark, Reggie	LB	North Carolina	1995-96	Givins, E
Clark, Vinnie	CB	Ohio State	1995-96	Glenn, A
Cobb, Reggie*	RB	Tennessee	1995	Goebel, I
	G	Wake Forest	1995-99	
Coleman, Ben	DE		2002	Goganio
Coleman, Marco		Georgia Tech		Graham,
Colinet, Stalin	DE	Boston College	2002	Graham,
Collier, Richard	OT	Valdosta State	2006-07	Grant, De
Colon, Harry	S	Missouri	1995	Gray, Qu
Combs, Chris	DE	Duke	2002	Green, D
Compton, Mike	G	West Virginia	2004	Green, B
Connolly, Dan	G	SE Missouri St.	2005	Green, R
Cooper, Deke	S	Notre Dame	2003-05	Greisen,
Cooper, Marquis	LB	Washington	2007	Griffin, C
Cordova, Jorge	LB	Nevada-Reno	2006-07	Griffith, F
Cornish, Frank*	С	UCLA	1995	Grow, Mo
Cousin, Terry	CB	South Carolina	2005-07	
Cox, Renard	DB	Maryland	2001	
Craft, Jason	CB	Colorado State 19		Hall, Dan
Crockett, Zack	FB	Florida State	1998	Hall, Ray
Criss, Shad	CB	Missouri	2000	Hallock,
Cunningham, Richie	PK	Southwestern La	. 2002	Hamilton
Curry, Eric	DE	Alabama	1998-99	Hammon
				Hankton,
	_	D —		Hanson,
Darius, Donovin	S	Syracuse 19	998-2006	Hardy, Ke
Davey, Don	DT	Wisconsin	1995-98	Hatchette
Davis, Andre	DT	Southern	1996	Hawkins,
Davis, Jim	DE	Virginia Tech	2005	Hayward
Davis, Travis	S	Notre Dame	1995-98	Henders
Dawkins, Sean	WR	California	2001	Hendrick
DeLong, Greg	TE	North Carolina	2000	Herndon
DeMarco, Brian	OT	Michigan State	1995-98	Hollis, Mi
Devine, Kevin	CB	California	1997-98	Holmes,
Distance Daves	ED.	Cantonna Vanturalii	. 1005	110111103,

Durant, Justin	LB	Hampton	2007
Edwards, Marc Edwards, Troy Epstein, Hayden Estandia, Greg	FB WR PK TE	Notre Dame Louisiana Tech Michigan UNLV	2003-04 2003-04 2002 2007
Favors, Greg Fiedler, Jay Figures, Deon Fletcher, Derrick Fordham, Todd Franklin, Brad Frase, Paul Freeman, Eddie Fuernatu-Wafafala, Ol Fudge, Jamaal Furrer, Will	LB QB CB G G/OT CB DE/D	F — Mississippi State Dartmouth Colorado Baylor Florida State LaLafayette TSyracuse AlaBirmingham Utah Clemson Virginia Tech	1999 1997-98 2004-05 1997-2002 2003 1995-96
Garrard, David Gayle, Rashid Gibson, Damon Gilbert, Tony Gildon, Jason Givins, Ernest Glenn, Aaron Goebel, Brad Goganious, Keit Graham, Kent Graham, Roger Grant, Deon Gray, Quinn Green, Donny Green, Brandon Green, Rogerick Griffin, Chris Griffith, Rich Grow, Monty	QB CB WR/KR LB DE WR CB QB RB S QB RB S QB LB DE CB LB	Georgia Oklahoma State Louisville Texas A&M Baylor Penn State Ohio State New Haven Tennessee Florida A&M Virginia Rice Kansas State Wisconsin E New Mexico	2002-07 1996 2001-02 2003-07 2004 1995 2007 1995 2002 1996 2004-06 2003-07 2001 2003-04 1995 2006 1996
Hall, Dana Hall, Ray Hallock, Ty	S DT FB/TE/LL	- H — Washington Washington State 3 Michigan State	1996-97 te 1995 1996-97

5 n, James LB North Carolina 1997-98 nds, Juan DE Michigan State 1996 Texas Southern 2003-06 , Cortez WR Chris Р Marshall 2001-06 (evin LB Illinois 1996-2001 e, Matthew WR Langston 2003 , Brent DE Illinois State 2006-07 d, Reggie DE Iowa State 2005-07 on, John DT Tennessee 2002-07 ks, Tommy LB Michigan 2004 , Jimmy OT Houston 1996 like PΚ Idaho 1995-2001 Holmes, Jaret PΚ Auburn 2001 Howard, Chris RB Michigan 1998-2000 Howard, Desmond WR Michigan 1995 Hudson, Chris S Colorado 1995-98 Humphrey, Deon LB Florida State 2003 Hunter, Wayne OT Hawaii 2006 Huntington, Greg G/C Penn State 1995-97

Dickerson, Bryan

Dingle, Nate

Douglas, Henry

Douglas, Hugh

Dukes, Chad

Dumas, Mike

Dunbar, Vaughn

FΒ

LB

WR

DE

RB

RB

S

Eastern Kentucky

N. Carolina A&T

Central State

Cincinnati

Pittsburgh

Indiana

Indiana

1995

1996

2002

2003

2000

1995

1995

	MO(S)
4	
を表現の	
	C

	_	-1		Mathis, Rashean	CB/S	BethCookman	2003-07
Ingram, Clint	LB	Oklahoma	2006-07	Matthews, Steve	QB	Memphis	1997
Ingram, Steve	G/OT	Maryland	1999	Mayfield, Corey	DT	Oklahoma	1995
Inzer, Drew		Brown	2002	McCardell, Keenar		NevLas Vegas1	996-2001
Iwuh, Brian	LB	Colorado	2006-07	McClain, Jimmy	LB	Troy State	2004
				McCray, Bobby	DE	Florida	2004-07
11		- J —	0007	McCree, Marlon	S	Kentucky	2001-03
Jackson, Grady	DT	Knoxville	2007	McDaniel, Tony	DT	Tennessee	2006-07
Jackson, Lenzie	WR WR	Arizona State Florida	1999	McDougle, Stockar		Oklahoma	2006-07
Jackson, Willie Janes, Ron	FB	Missouri	1995-97 1998	McElmurry, Blaine McManus, Tom	S LB	Montana Boston College	1998-99 1995-99
Johnson, Anthony		Notre Dame	2000	Means, Natrone	RB	North Carolina	1996-97
Johnson, Kevin	WR	Syracuse	2003	Meester, Brad	G	Northern Iowa	2000-07
Johnson, Patrick	WR	Oregon	2002	Meier, Rob	DE	Washington State	
Johnson, Rob	QB	Southern Cal.	1995-97	Miller, Bronzell	DE	Utah	1995
Johnson, Tommy	СВ	Alabama	1995	Miller, Craig	S	Utah State	2000
Jones, Brian	TE	ArkPine Bluff	2004-05	Miller, Jim	QB	Michigan State	1997
Jones, Damon	TE	So. Illinois	1997-2001	Mills, Javor	DE	Auburn	2002
Jones, George	RB	San Diego Stat	e 1998	Mincey, Jeremy	DE	Florida	2006-07
Jones, Greg	RB	Florida State	2004-07	Mitchell, Anthony	S	Tuskegee	2003
Jones, Matt	WR	Arkansas	2005-07	Mitchell, Keith	LB	Texas A&M	2003
Jones-Drew, Maurice			2006-07	Mitchell, Pete	TE	Boston College	1995-98,
Jordan, Leander		Indiana (Pa.)	2002				2002
Jordan, Randy	RB	North Carolina	1995-97	Moore, Will	WR	Texas Southern	1997-98
Joseph, Elvis	RB	Southern	2001-02	Moreau, Frank	RB	Louisville	2001
Jurkovic, John	DT	Eastern Illinois	1996-98	Moreland, Earthwine		Georgia Souther	
		- K —		Myslinski, Tom	G	Tennessee	1995
Kadala Daya	OT	Virginia Tech	2002			N —	
Kadela, Dave Keith, Craig	TE	Lenoir-Rhyne	1995	Naeole, Chris	G	Colorado	2002-07
Knight, Sammy	S	Southern Cal.	2007	Nelson, Reggie	OT	McNeese State	2002-07
Koch, Aaron		Oregon State	2000-02	Nelson, Reggie	S	Florida	2007
Kopp, Jeff	LB	Southern Cal.	1996-98	Nesbit, Jamar	G	South Carolina	2003
,				Neufeld, Ryan	TE	UCLA	2000
	_	- L —		Neujahr, Quentin	С		998-2000
Lageman, Jeff	DE	Virginia	1995-98	Nickerson, Hardy	MLB	California	2000-01
Lake, Carnell	S	UCLA	1999-2000	Nkang, Chad	S	Elon	2007
Landolt, Kevin	DT	West Virginia	1999	Nori, Mark	OG	Boston College	1997-98
Landri, Derek	DT	Notre Dame	2007	Norman, Dennis	С	Princeton	2004-07
Laro, Gordon	TE	Boston College	1995	Northcutt, Dennis	WR	Arizona	2007
		-					
Ledford, Dwayne	G	East Carolina	2000	Novak, Jeff	G/OT	SW Texas State	1995-98
Leftwich, Byron	G QB	East Carolina Marshall	2000 2003-06			Purdue	1995-98 2007
Leftwich, Byron Leonard, Matt	G QB DT	East Carolina Marshall Stanford	2000 2003-06 2003	Novak, Jeff	G/OT G	Purdue	
Leftwich, Byron Leonard, Matt Leroy, Emarlos	G QB DT DT	East Carolina Marshall Stanford Georgia	2000 2003-06 2003 1999-2000	Novak, Jeff Nwaneri, Uche	G/OT G	Purdue	2007
Leftwich, Byron Leonard, Matt Leroy, Emarlos Lewis, Jermaine	G QB DT DT WR/KF	East Carolina Marshall Stanford Georgia RMaryland	2000 2003-06 2003 1999-2000 2003-04	Novak, Jeff Nwaneri, Uche Ogden, Marques	G/OT G — OL	Purdue O — Howard	2007
Leftwich, Byron Leonard, Matt Leroy, Emarlos Lewis, Jermaine Lewis, Marcedes	G QB DT DT WR/KF TE	East Carolina Marshall Stanford Georgia RMaryland UCLA	2000 2003-06 2003 1999-2000 2003-04 2006-07	Novak, Jeff Nwaneri, Uche Ogden, Marques Olson, Erik	G/OT G OL S	Purdue O — Howard Colorado State	2007 2003 2000
Leftwich, Byron Leonard, Matt Leroy, Emarlos Lewis, Jermaine Lewis, Marcedes Lindsey, Steve	G QB DT DT WRKF TE PK	East Carolina Marshall Stanford Georgia RMaryland UCLA Mississippi	2000 2003-06 2003 1999-2000 2003-04 2006-07 1999-2000	Novak, Jeff Nwaneri, Uche Ogden, Marques Olson, Erik Orr, Shantee	G/OT G OL S LB	Purdue O — Howard Colorado State Michigan	2007 2003 2000 2007
Leftwich, Byron Leonard, Matt Leroy, Emarlos Lewis, Jermaine Lewis, Marcedes Lindsey, Steve Lockett, Kevin	G QB DT DT WRWF TE PK WR	East Carolina Marshall Stanford Georgia RMaryland UCLA Mississippi Kansas State	2000 2003-06 2003 1999-2000 2003-04 2006-07 1999-2000 2002	Novak, Jeff Nwaneri, Uche Ogden, Marques Olson, Erik Orr, Shantee Owens, Chad	G/OT G OL S LB WRKF	Purdue O — Howard Colorado State Michigan RHawaii	2007 2003 2000 2007 2005-07
Leftwich, Byron Leonard, Matt Leroy, Emarlos Lewis, Jermaine Lewis, Marcedes Lindsey, Steve Lockett, Kevin Logan, Ernie	G QB DT DT WRWF TE PK WR DE	East Carolina Marshall Stanford Georgia RMaryland UCLA Mississippi Kansas State East Carolina	2000 2003-06 2003 1999-2000 2003-04 2006-07 1999-2000 2002 1995-96	Novak, Jeff Nwaneri, Uche Ogden, Marques Olson, Erik Orr, Shantee	G/OT G OL S LB	Purdue O — Howard Colorado State Michigan	2007 2003 2000 2007
Leftwich, Byron Leonard, Matt Leroy, Emarlos Lewis, Jermaine Lewis, Marcedes Lindsey, Steve Lockett, Kevin Logan, Ernie Logan, Mike	G QB DT DT WRWF TE PK WR	East Carolina Marshall Stanford Georgia RMaryland UCLA Mississisppi Kansas State East Carolina West Virginia	2000 2003-06 2003 1999-2000 2003-04 2006-07 1999-2000 2002 1995-96 1997-2000	Novak, Jeff Nwaneri, Uche Ogden, Marques Olson, Erik Orr, Shantee Owens, Chad	G/OT G OL S LB WRKF	Purdue O — Howard Colorado State Michigan RHawaii	2007 2003 2000 2007 2005-07
Leftwich, Byron Leonard, Matt Leroy, Emarlos Lewis, Jermaine Lewis, Marcedes Lindsey, Steve Lockett, Kevin Logan, Ernie Logan, Mike Lowe, Reggie	G QB DT DT WRKF TE PK WR DE S	East Carolina Marshall Stanford Georgia RMaryland UCLA Mississippi Kansas State East Carolina West Virginia Troy State	2000 2003-06 2003 1999-2000 2003-04 2006-07 1999-2000 2002 1995-96	Novak, Jeff Nwaneri, Uche Ogden, Marques Olson, Erik Orr, Shantee Owens, Chad	G/OT G OL S LB WRKF	Purdue O — Howard Colorado State Michigan RHawaii Maine	2007 2003 2000 2007 2005-07
Leftwich, Byron Leonard, Matt Leroy, Emarlos Lewis, Jermaine Lewis, Marcedes Lindsey, Steve Lockett, Kevin Logan, Ernie Logan, Mike	G QB DT DT WRKF TE PK WR DE S LB	East Carolina Marshall Stanford Georgia RMaryland UCLA Mississisppi Kansas State East Carolina West Virginia	2000 2003-06 2003 1999-2000 2003-04 2006-07 1999-2000 2002 1995-96 1997-2000 1998	Novak, Jeff Nwaneri, Uche Ogden, Marques Olson, Erik Orr, Shantee Owens, Chad Owens, Montell	G/OT G OL S LB WRKF RB	Purdue O — Howard Colorado State Michigan RHawaii Maine	2007 2003 2000 2007 2005-07 2006-07
Leftwich, Byron Leonard, Matt Leroy, Emarlos Lewis, Jermaine Lewis, Marcedes Lindsey, Steve Lockett, Kevin Logan, Ernie Logan, Mike Lowe, Reggie	G QB DT DT WRWF TE PK WR DE S LB TE	East Carolina Marshall Stanford Georgia RMaryland UCLA Mississippi Kansas State East Carolina West Virginia Troy State	2000 2003-06 2003 1999-2000 2003-04 2006-07 1999-2000 2002 1995-96 1997-2000 1998	Novak, Jeff Nwaneri, Uche Ogden, Marques Olson, Erik Orr, Shantee Owens, Chad Owens, Montell Parker, Chris	G/OT G OL S LB WRKF RB	Purdue O — Howard Colorado State Michigan RHawaii Maine P — Marshall	2007 2003 2000 2007 2005-07 2006-07
Leftwich, Byron Leonard, Matt Leroy, Emarlos Lewis, Jermaine Lewis, Marcedes Lindsey, Steve Lockett, Kevin Logan, Ernie Logan, Mike Lowe, Reggie	G QB DT DT WRWF TE PK WR DE S LB TE	East Carolina Marshall Stanford Georgia RMaryland UCLA Mississisppi Kansas State East Carolina West Virginia Troy State Virginia	2000 2003-06 2003 1999-2000 2003-04 2006-07 1999-2000 2002 1995-96 1997-2000 1998	Novak, Jeff Nwaneri, Uche Ogden, Marques Olson, Erik Orr, Shantee Owens, Chad Owens, Montell Parker, Chris Parker, Ricky	G/OT G OL S LB WRWF RB	Purdue O — Howard Colorado State Michigan RHawaii Maine P — Marshall San Diego State	2007 2003 2000 2007 2005-07 2006-07 1997 1997
Leftwich, Byron Leonard, Matt Leroy, Emarlos Lewis, Jermaine Lewis, Marcedes Lindsey, Steve Lockett, Kevin Logan, Ernie Logan, Mike Lowe, Reggie Luzar, Chris	G QB DT DT WRWF TE PK WR DE S LB TE	East Carolina Marshall Stanford Georgia RMaryland UCLA Mississisppi Kansas State East Carolina West Virginia Troy State Virginia	2000 2003-06 2003 1999-2000 2003-04 2006-07 1999-2000 2002 1995-96 1997-2000 1998 2002-03	Novak, Jeff Nwaneri, Uche Ogden, Marques Olson, Erik Orr, Shantee Owens, Chad Owens, Montell Parker, Chris Parker, Ricky Pashos, Tony	G/OT G OL S LB WRWF RB CB OT	Purdue O — Howard Colorado State Michigan RHawaii Maine P — Marshall San Diego State Illinois	2007 2003 2000 2007 2005-07 2006-07 1997 1997 2007
Leftwich, Byron Leonard, Matt Leroy, Emarlos Lewis, Jermaine Lewis, Marcedes Lindsey, Steve Lockett, Kevin Logan, Ernie Logan, Mike Lowe, Reggie Luzar, Chris	G QB DT DT WRWF TE PK WR DE S LB TE	East Carolina Marshall Stanford Georgia RMaryland UCLA Mississippi Kansas State East Carolina West Virginia Troy State Virginia M — Temple Delta State Southern Cal.	2000 2003-06 2003 1999-2000 2003-04 2006-07 1999-2000 2002 1995-96 1997-2000 1998 2002-03	Novak, Jeff Nwaneri, Uche Ogden, Marques Olson, Erik Orr, Shantee Owens, Chad Owens, Montell Parker, Chris Parker, Ricky Pashos, Tony Patterson, Elton	G/OT G OL S LB WRKF RB CB OT DE LB DT	Purdue O — Howard Colorado State Michigan RHawaii Maine P — Marshall San Diego State Illinois Central Florida Northern Iowa	2007 2003 2000 2007 2005-07 2006-07 1997 1997 2007 2004
Leftwich, Byron Leonard, Matt Leroy, Emarlos Lewis, Jermaine Lewis, Marcedes Lindsey, Steve Lockett, Kevin Logan, Ernie Logan, Mike Lowe, Reggie Luzar, Chris Mack, Stacey Maddox, Anthony Malaefoe, MacKenzie Manning, Roy	G QB DT DT WPWF TE PK WR DE S LB TE RB DT FB LB	East Carolina Marshall Stanford Georgia RMaryland UCLA Mississippi Kansas State East Carolina West Virginia Troy State Virginia M — Temple Delta State Southern Cal. Michigan	2000 2003-06 2003 1999-2000 2003-04 2006-07 1999-2000 2002 1995-96 1997-2000 1998 2002-03 1999-2002 2004-05 2003 2007	Novak, Jeff Nwaneri, Uche Ogden, Marques Olson, Erik Orr, Shantee Owens, Chad Owens, Montell Parker, Chris Parker, Ricky Pashos, Tony Patterson, Elton Paup, Bryce Payne, Seth Pearman, Alvin	G/OT G OL S LB WRKF RB OT DE LB DT RB	Purdue O — Howard Colorado State Michigan RHawaii Maine P — Marshall San Diego State Illinois Central Florida Northern Iowa Cornell Virginia	2007 2003 2000 2007 2005-07 2006-07 1997 1997 2007 2004 1998-99 1997-2001 2005-06
Leftwich, Byron Leonard, Matt Leroy, Emarlos Lewis, Jermaine Lewis, Marcedes Lindsey, Steve Lockett, Kevin Logan, Ernie Logan, Mike Lowe, Reggie Luzar, Chris Mack, Stacey Maddox, Anthony Malaefoe, MacKenzie Manning, Roy Manuwai, Vince	G QB DT DT WRWF TE PK WR DE S LB TE RB DT FB LB G	East Carolina Marshall Stanford Georgia RMaryland UCLA Mississisppi Kansas State East Carolina West Virginia Troy State Virginia M— Temple Delta State Southern Cal. Michigan Hawaii	2000 2003-06 2003 1999-2000 2003-04 2006-07 1999-2000 2002 1995-96 1997-2000 1998 2002-03 1999-2002 2004-05 2003 2007 2003-07	Novak, Jeff Nwaneri, Uche Ogden, Marques Olson, Erik Orr, Shantee Owens, Chad Owens, Montell Parker, Chris Parker, Ricky Pashos, Tony Patterson, Elton Paup, Bryce Payne, Seth Pearman, Alvin Pearson, Mike	G/OT G OL S LB WRWF RB CB OT DE LB DT RB OT	Purdue O — Howard Colorado State Michigan RHawaii Maine P — Marshall San Diego State Illinois Central Florida Northern Iowa Cornell Virginia Florida	2007 2003 2000 2007 2005-07 2006-07 1997 2007 2004 1998-99 997-2001 2005-06 2002-05
Leftwich, Byron Leonard, Matt Leroy, Emarlos Lewis, Jermaine Lewis, Marcedes Lindsey, Steve Lockett, Kevin Logan, Ernie Logan, Mike Lowe, Reggie Luzar, Chris Mack, Stacey Maddox, Anthony Malaefoe, MacKenzie Manning, Roy Manuwai, Vince Marler, Seth	G QB DT DT WAKE TE PK WR DE S LB TE RB DT BE B LB G PK	East Carolina Marshall Stanford Georgia RMaryland UCLA Mississisppi Kansas State East Carolina West Virginia Troy State Virginia M — Temple Delta State Southern Cal. Michigan Hawaii Tulane	2000 2003-06 2003 1999-2000 2003-04 2006-07 1999-2000 2002 1995-96 1997-2000 1998 2002-03 1999-2002 2004-05 2003 2007 2003-07 2003-07	Novak, Jeff Nwaneri, Uche Ogden, Marques Olson, Erik Orr, Shantee Owens, Chad Owens, Montell Parker, Chris Parker, Ricky Pashos, Tony Patterson, Elton Paup, Bryce Payne, Seth Pearman, Alvin Pearson, Mike Pelshak, Troy	G/OT G OL S LB WRWF RB RB CB OT DE LB DT RB OT LB	Purdue O — Howard Colorado State Michigan RHawaii Maine P — Marshall San Diego State Illinois Central Florida Northern Iowa Cornell Virginia N. Carolina A&T	2007 2003 2000 2007 2005-07 2006-07 1997 2004 1998-99 1997-2001 2005-06 2002-05 2002-05 2000
Leftwich, Byron Leonard, Matt Leroy, Emarlos Lewis, Jermaine Lewis, Marcedes Lindsey, Steve Lockett, Kevin Logan, Ernie Logan, Mike Lowe, Reggie Luzar, Chris Mack, Stacey Maddox, Anthony Malaefoe, MacKenzie Manning, Roy Manuwai, Vince Marle, Seth Marsh, Curtis	G QB DT DT WRWF TE PK WR DE S LB TE ————————————————————————————————————	East Carolina Marshall Stanford Georgia RMaryland UCLA Mississippi Kansas State East Carolina West Virginia Troy State Virginia M — Temple Delta State Southern Cal. Michigan Hawaii Tulane Utah	2000 2003-06 2003 1999-2000 2003-04 2006-07 1999-2000 2002 1995-96 1997-2000 1998 2002-03 1999-2002 2004-05 2003 2007 2003-07 2003 1995-96	Novak, Jeff Nwaneri, Uche Ogden, Marques Olson, Erik Orr, Shantee Owens, Chad Owens, Montell Parker, Chris Parker, Ricky Pashos, Tony Patterson, Elton Paup, Bryce Payne, Seth Pearman, Alvin Pearson, Mike Pelshak, Troy Perryman, Ray	G/OT G OL S LB WR/MF RB CB OT DE LB DT RB OT LB S	Purdue O — Howard Colorado State Michigan RHawaii Maine P — Marshall San Diego State Illinois Central Florida Northern Iowa Cornell Virginia Florida N. Carolina A&T No. Arizona	2007 2003 2000 2007 2005-07 2006-07 1997 1997 2004 1998-99 997-2001 2005-06 2002-05 2000 2003-04
Leftwich, Byron Leonard, Matt Leroy, Emarlos Lewis, Jermaine Lewis, Marcedes Lindsey, Steve Lockett, Kevin Logan, Ernie Logan, Mike Lowe, Reggie Luzar, Chris Mack, Stacey Maddox, Anthony Malaefoe, MacKenzie Manning, Roy Manuwai, Vince Marler, Seth Marsh, Curtis Martin, Jamie	G QB DT DT WRWF TE PK WR DE S LB TE RB DT DF B LB G PK WR QB	East Carolina Marshall Stanford Georgia RMaryland UCLA Mississippi Kansas State East Carolina West Virginia Troy State Virginia M — Temple Delta State Southern Cal. Michigan Hawaii Tulane Utah Weber State	2000 2003-06 2003 1999-2000 2003-04 2006-07 1999-2000 2002 1995-96 1997-2000 1998 2002-03 1999-2002 2004-05 2003 2007 2003-07 2003-07 2003 1998-96	Novak, Jeff Nwaneri, Uche Ogden, Marques Olson, Erik Orr, Shantee Owens, Chad Owens, Montell Parker, Chris Parker, Ricky Pashos, Tony Patterson, Elton Paup, Bryce Payne, Seth Pearman, Alvin Pearson, Mike Pelshak, Troy Perryman, Ray Peterson, Mike	G/OT G OL S LB WP/MF RB OT DE LB OT LB S LB S LB	Purdue O — Howard Colorado State Michigan RHawaii Maine P — Marshall San Diego State Illinois Central Florida Northern Iowa Cornell Virginia Florida N. Carolina A&T No. Arizona Florida	2007 2003 2000 2007 2005-07 2006-07 1997 1997 2007 2007 2004 1998-99 997-2001 2005-06 2002-05 2000 2003-04 2003-04
Leftwich, Byron Leonard, Matt Leroy, Emarlos Lewis, Jermaine Lewis, Marcedes Lindsey, Steve Lockett, Kevin Logan, Ernie Logan, Mike Lowe, Reggie Luzar, Chris Mack, Stacey Maddox, Anthony Malaefoe, MacKenzie Manning, Roy Manuwai, Vince Marler, Seth Marsh, Curtis Martin, Jamie Marts, Lonnie	G QB DT DT WRWF TE PK WR DE S LB TE RB DT B LB G PK WR QB LB	East Carolina Marshall Stanford Georgia RMaryland UCLA Mississisppi Kansas State East Carolina West Virginia Troy State Virginia M — Temple Delta State Southern Cal. Michigan Hawaii Tulane Utah Weber State Tulane	2000 2003-06 2003 1999-2000 2003-04 2006-07 1999-2000 1995-96 1997-2000 1998 2002-03 1999-2002 2004-05 2003 2007 2003-07	Novak, Jeff Nwaneri, Uche Ogden, Marques Olson, Erik Orr, Shantee Owens, Chad Owens, Montell Parker, Chris Parker, Ricky Pashos, Tony Patterson, Elton Paup, Bryce Payne, Seth Pearman, Alvin Pearson, Mike Pelshak, Troy Perryman, Ray Peterson, Mike Pettway, Kenny	G/OT G OL S LB WR/KF RB OT DE LB DT RB OT DE LB DT RB CB DT CB DE LB DT CB DE LB DT CB DE DE DE DE DE	Purdue O — Howard Colorado State Michigan RHawaii Maine P — Marshall San Diego State Illinois Central Florida Northern Iowa Cornell Virginia Florida N. Carolina A&T No. Arizona Florida Grambling State	2007 2003 2000 2007 2005-07 2006-07 1997 2007 2004 1998-99 997-2001 2005-06 2002-05 2000 2003-07 2003-07 2006-07
Leftwich, Byron Leonard, Matt Leroy, Emarlos Lewis, Jermaine Lewis, Marcedes Lindsey, Steve Lockett, Kevin Logan, Ernie Logan, Mike Lowe, Reggie Luzar, Chris Mack, Stacey Maddox, Anthony Malaefoe, MacKenzie Manning, Roy Manuwai, Vince Marler, Seth Marsh, Curtis Martin, Jamie Mason, Eddie	G QB DT DT WAKE TE PK WR DE S LB TE RB DT DF RB LB G PK WR QB LB LB	East Carolina Marshall Stanford Georgia RMaryland UCLA Mississisppi Kansas State East Carolina West Virginia Troy State Virginia M — Temple Delta State Southern Cal. Michigan Hawaii Tulane Utah Weber State Tulane North Carolina	2000 2003-06 2003 1999-2000 2003-04 2006-07 1999-2000 1998-96 1997-2000 1998 2002-03 1999-2002 2004-05 2003 2007 2003-	Novak, Jeff Nwaneri, Uche Ogden, Marques Olson, Erik Orr, Shantee Owens, Chad Owens, Montell Parker, Chris Parker, Ricky Pashos, Tony Patterson, Elton Paup, Bryce Payne, Seth Pearman, Alvin Pearson, Mike Pelshak, Troy Perryman, Ray Peterson, Mike Pettway, Kenny Philcox, Todd	G/OT G OL S LB WARKFRB RB CB OT DE LB DT RB OT LB S LB DE QB	Purdue O — Howard Colorado State Michigan RHawaii Maine P — Marshall San Diego State Illinois Central Florida Northern Iowa Cornell 1'Virginia Florida N. Carolina A&T No. Arizona Florida Grambling State Syracuse	2007 2003 2000 2007 2005-07 2006-07 1997 2007 2004 1998-99 997-2001 2005-06 2002-05 2000 2003-04 2003-07 2006-07
Leftwich, Byron Leonard, Matt Leroy, Emarlos Lewis, Jermaine Lewis, Marcedes Lindsey, Steve Lockett, Kevin Logan, Ernie Logan, Mike Lowe, Reggie Luzar, Chris Mack, Stacey Maddox, Anthony Malaefoe, MacKenzie Manning, Roy Manuwai, Vince Marler, Seth Marsh, Curtis Martin, Jamie Marts, Lonnie Mason, Eddie Mason, Michael	G QB DT DT WRWF TE PK WR DE S LB TE RB DT FB LB G PK WR QB LB LB DE	East Carolina Marshall Stanford Georgia RMaryland UCLA Mississippi Kansas State East Carolina West Virginia Troy State Virginia M — Temple Delta State Southern Cal. Michigan Hawaii Tulane Utah Weber State Tulane North Carolina Kentucky St.	2000 2003-06 2003 1999-2000 2003-04 2006-07 1999-2000 1995-96 1997-2000 1998 2002-03 1999-2002 2004-05 2003 2007 2003-07 2003-07 2003-1999-2000 1999-2000	Novak, Jeff Nwaneri, Uche Ogden, Marques Olson, Erik Orr, Shantee Owens, Chad Owens, Montell Parker, Chris Parker, Ricky Pashos, Tony Patterson, Elton Paup, Bryce Payne, Seth Pearman, Alvin Pearson, Mike Pelshak, Troy Perryman, Ray Peterson, Mike Pettway, Kenny Philicox, Todd Podlesh, Adam	G/OT G OL S LB WARKF RB OT DE LB DT RB OT LB S LB DE QB P	Purdue O — Howard Colorado State Michigan RHawaii Maine P — Marshall San Diego State Illinois Central Florida Northern Iowa Cornell 1' Virginia Florida N. Carolina A&T No. Arizona Florida Grambling State Syracuse Maryland	2007 2003 2000 2007 2005-07 2006-07 1997 2007 2004 1998-99 997-2001 2002-05 2002-05 2002-05 2003-04 2003-07 2006-07 1996 2007
Leftwich, Byron Leonard, Matt Leroy, Emarlos Lewis, Jermaine Lewis, Marcedes Lindsey, Steve Lockett, Kevin Logan, Ernie Logan, Mike Lowe, Reggie Luzar, Chris Mack, Stacey Maddox, Anthony Malaefoe, MacKenzie Manning, Roy Manuwai, Vince Marler, Seth Marsh, Curtis Martin, Jamie Mason, Eddie	G QB DT DT WAKE TE PK WR DE S LB TE RB DT DF RB LB G PK WR QB LB LB	East Carolina Marshall Stanford Georgia RMaryland UCLA Mississisppi Kansas State East Carolina West Virginia Troy State Virginia M — Temple Delta State Southern Cal. Michigan Hawaii Tulane Utah Weber State Tulane North Carolina	2000 2003-06 2003 1999-2000 2003-04 2006-07 1999-2000 1995-96 1997-2000 1998 2002-03 1999-2002 2004-05 2003 2007 2003-07 2003-07 2003-1999-2000 1999-2000	Novak, Jeff Nwaneri, Uche Ogden, Marques Olson, Erik Orr, Shantee Owens, Chad Owens, Montell Parker, Chris Parker, Ricky Pashos, Tony Patterson, Elton Paup, Bryce Payne, Seth Pearman, Alvin Pearson, Mike Pelshak, Troy Perryman, Ray Peterson, Mike Pettway, Kenny Philcox, Todd	G/OT G OL S LB WARKFRB RB CB OT DE LB DT RB OT LB S LB DE QB	Purdue O — Howard Colorado State Michigan RHawaii Maine P — Marshall San Diego State Illinois Central Florida Northern Iowa Cornell 1'Virginia Florida N. Carolina A&T No. Arizona Florida Grambling State Syracuse	2007 2003 2000 2007 2005-07 2006-07 1997 2007 2004 1998-99 997-2001 2005-06 2002-05 2000 2003-04 2003-07 2006-07

ritchett. Kelvin 1998-2007 DT Mississippi 1995-98 Taylor, Fred RR Florida Taylor, Shannon LB Virginia 2003 O-Terrell, Daryl G/OT Southern Miss. 2002 Quinn, Jonathan QB Mid. Tenn. St. 1998-2001 Terry, Corey LB Tennessee 1999 Thomas, Dave CB Tennessee 1995-99 R __ Thomas, Edward LB Ga. Southern 2000-02 Rainer, Wali MLB Virginia 2002 Thomas, Kiwaukee CB Ga. Southern 2000-04 Ransom, Derrick Cincinnati 2004 LB Thomas, Pat N. Carolina St. 2005-07 Redmond, Jimmy WR McNeese State 2002-03 Thompson, Chris CB Nicholls State 2004 Reves. Tutan G Mississippi 2007 Thompson, Lamont S Washington State 2007 Richardson, David CB Cal Poly-SLO 2004-06 Thompson, Mike Wisconsin 1995 DT Richie, David DE Washington 2000 Threats, Jabbar DE Michigan State 1997-98 Rison, Andre WR Michigan State 1996 Tillman, Cedric WR Alcorn State 1995 Roberson, Chris Eastern Michigan 2005 Toefield, LaBrandon RB Louisiana State 2003-07 CB Roberson, James DE Florida State 1999 Trapp, James CB Clemson 2003 Robinson, Eddie LB Alabama State 1996-97 Tuaolo, Esera DT Oregon State 1997 Robinson, Roderick QB Ark.-Pine Bluff 2001 Tuipala, Joseph MLB San Diego State 2001-02 Romberg, Brett C Miami (Fla.) 2003-05 Tylski, Rich OG Utah State 1996-99 Ross, Micah WR .Jacksonville 2001-03 Р Appalachian State 2003 H =Royals, Mark California 1999 Upshaw, Regan DE S-Sadowski, Troy ΤE Georgia 1998 Salaam, Ephraim OT San Diego State 2004-05 Venzke, Patrick $\cap T$ Idaho 2001 Schwartz, Bryan MLB Augustana (S.D.) 1995-99 Scobee, Josh PΚ Louisiana Tech 2004-07 w — Searcy, Leon OT Miami (Fla.) 1996-2000 Wade, John С Marshall 1998-2002 Seder, Tim PΚ Ashland (Ohio) Walker, Gary DT Auburn 1999-2001 2002 Sensabaugh, Gerald S North Carolina 2005-07 Warren, Terrence WR Hampton 1995 Settles, Tawambi S Duke 1998 Washington, Dewayne CB N. Carolina State 2004 Sharon, Charles WR Bowling Green 2006 Washington, Mickey CB Texas A&M 1995-96 Shaw, Bobby WR California 2002 Washington, Patrick FB Virginia 2001-02 Sacramento St.1997-2000 Florida Shelton, Daimon FB Webb, Dee CB 2006 Sheppard, Ashley* LB LB Louisiana State Clemson Wesley, Joe 2001 1995 Westmoreland, Eric LB Tennessee 2001-03 Shepherd, Gannon OT Duke 2000-01 Simmons, Clyde W. Carolina 1996-97 Wheeler, Damen CB Colorado 2001 DE Slaughter, T.J. MLB Southern Miss. 2000-03 White, Chris DE Southern 1999 Smeenge, Joel DE W. Michigan 1995-2000 White, Jose DE Howard 1996-98 Smith, Daryl LB Georgia Tech 2004-07 White, Reggie RR Oklahoma State 2001 Smith. Emanuel WR Arkansas 2000 White, Tracy ΙB Howard 2005 Smith, Fernando DE Jackson State 1998 Whitfield, Bob OT Stanford 2004 Smith, Jeff Tennessee 2000-01 Whitted, Alvis WR N. Carolina St. 1998-2001 C WR Smith, Jimmy Jackson State 1995-2005 Widell, Dave C Boston College 1995-97 1999-2002 Smith, Joe RB Louisiana Tech 2003 Wiegert, Zach G/OT Nebraska Smith, Larry Florida State 1999-2002 Wiley, Marcellus DE Columbia 2005-06 Smith, Steve CB Oregon 2002 Wilford, Ernest WR Virginia Tech 2004-07 Smolko, Isaac TE Penn State 2007 Wilkerson, Bruce OT Tennessee 1995 Sorensen, Nick Virginia Tech 2003-06 Williams, Brian CB N. Carolina State 2006-07 S WR Southern Cal. Williams, James Soward, R. Jay 2000-01 IB Mississippi State 1995 Spicer, Paul DE Saginaw Valley St. 2000-07 Williams, Jermaine FB Houston 2000 Nebraska Stai, Brenden OT 2000 Williams, Lamanzer DE Minnesota 1998 Stambaugh, Phil QB Lehiah 2001 Williams, Mark IB Ohio State 1995 Stanley, Montavious DT Louisville 2006 Williams, Maurice OT Michigan 2001-07 Starks, Scott CB Wisconsin 2005-07 Williams, Randal WR New Hampshire 2001 Stephens, Santo LB Temple 1995 Williams, Reggie WR Washington 2004-07 RB Stewart, James Tennessee 1995-99 Williams, Sammy OT Oklahoma 2003 Stewart, Rayna N. Arizona 1999-2000 Wimbush, Derrick RB/KR Fort Valley State 2005-06 Virginia Tech Stith, Shyrone RB 2000 Winborn, Jamie IB Vanderbilt 2005 WR Stokes, J.J. **UCLA** 2003 Wrighster, George TE Oregon 2003-07 Storz, Erik LB Boston College1998-2000 Wright, Kenny CB Northwestern St. 2005 Syracuse Stroud. Marcus DT Georgia 2001-07 Wyche, James DF 2006-07 Studstill, Darren S West Virginia 1995-96 Wynn, Renaldo DT Notre Dame 1997-2001 Swift, Michael CB Austin Peay 2000 Yoder, Todd TE Vanderbilt 2004-05 Tarle, Jim PΚ Arkansas State 2000-01 Young, David S Georgia Southern 2003 Taylor, Cordell Hampton 1998

Zahursky, Steve OT Kent State 2001 Zelenka, Joe TE/LS Wake Forest 2001-07

* Cobb, Cornish and Sheppard were on the expanded 56-man roster (for expansion teams) during the first three weeks of the 1995 season

INJURED RESERVE

(nev	er on	53-man roster)	
Brown, Leon	RB	Eastern Kentucky	1995
Chambers, Derric	k G/01	ΓFlorida	2002
Chustz, Joe	OT	Louisiana Tech	2000
Connolly, Dan	G	SE Missouri State	2006
Davis, Jim	DE	Virginia Tech	2006
Fisher, John	DB	Western Missouri	1996
Jackson, Al	CB	Georgia	1995
Jones, Brian	TE	ArkPine Bluff	2006
Mills, Javor	DE	Auburn	2003
Morabito, Tim	DT	Boston College	2002
Patterson, Elton	DE	Central Florida	2006
Price, Marcus	G	Louisiana State	1995
Roberson, Chris	CB	Eastern Michigan	2006
Smith, Brian	DE	Missouri	2007
Walker, Mike	WR	Central Florida	2007
Williams, Mike	OT	Texas	2006
Williams, Tony	DT	Memphis	2006

PRACTICE SQUAD

Michigan

2002

OT

Ziemann, Chris

DE Nathaniel Adibi (2004), RB Rich Alexis (2004), RB David Allen (2002-03), WR Chad Askew (1997), LB Stevie Baggs (2005), DE Troy Bailey (1999), WR Donnell Baker (1997), DT David Barnard (1997), OT Mark Bristol (2002), RB Jason Brookins (2000), CB Chris Brown (2003), OT Lester Brown (2005), OT Sean Bubin (2004), OT Andrew Carnahan (2007), WR Matt Cherry (2004), OT Ronald Cherry (1996), LB Sedric Clark (1996), DT James Clyburn (1998), RB DeAndre Cobb (2006), RB Leroy Collins (1999), DE Jomo Cousins (2000), LB Jamal Cox (1995), DL Walter Curry (2005, 2007), TE Charles Davis (2007), WR Chris Davis (2005), OT Seth Dittman (1996), G Konrad Dean (2003), QB Ben Dougherty (2006), WR Henry Douglas (2001), WR Damon Dunn (1998), LS Andrew Economos (2005), TE Greg Estandia (2006), G Derrick Fletcher (2004), WR Richmond Flowers (2001), OT Mike Flynn (1997), DE Randy Garner (2001), OT Ryan Gibbons (2006-07), DE Harold Gragg (1997), QB Quinn Gray (2003), OG Andrew Greene (1998), OT Sam Gutekunst (2007), C/G Brock Gutierrez (1998), DE Omari Hand (2004), WR Darren Hall (1999), LB Tyrone Hines (1997), G Tam Hopkins (2001), G Tyrone Hopson (2001), WR Mike Horacek (2000), WR Harrison Houston (1995), LB Aaron Humphrey (2002), QB Nate Hybl (2005), DE Michael Josiah (2003), RB Morgan Kane (2000), C David Kempfert (1999), LB James Kinney (2005), DB Jamar Landrom (2006), RB Steve Lee (1997), DT Matt Leonard (2003), CB Clarence Love (1999), DT Anthony Maddox (2004), DT Jeff Marriott (2000), LB Ryan McCoy (1995), OT Pete McMahon (2006), TE Rod Monroe (2000), CB Rashod Moulton (2007), WR Ramondo North (2001-02), DE Gabe Nyenhuis (2004), TE Tevita Ofahengaue (2001), CB Jason Olford (2002), OT Chris Oltmanns (1996), WR Corey Parchman (2002), RB Chris Parker (1996), RB Pepe

Pearson (1998), S Kevin Peoples (1999), S Ray Perryman (2003), LB Duke Pettijohn (2002), LB Curtis Randall (2003), WR Jimmy Redmond (2001), LB Moses Regular (1996), QB Lester Ricard (2007), C Brett Romberg (2003, 2006), DT Richard Seals (2000), WR Charles Sharon (2007), DE Jason Simmons (1995), RB Joe Smith (2003), LB Brandon Southward (1999), WR Fred Stamps (2005), G Barry Stokes (1996), DE Rahmaan Streater (1999), G Joe Tate (2004), DE Josh Taves (1996), RB D.D. Terry (2007), WR Ryan Thelwell (1999), RB Malcolm Thomas (1997-98), TE Mark Thomas (1998), LB Cedric Thornton (1996), LB Deryck Toles (2004), OT Keith Wagner (1996), LB Al Wallace (1997), G Chad Ward (2001), OT Craig Warren (1997), FB Lee Webb (2005), WR Huey Whittaker (2004), DE Seante Williams (2004)

HEAD COACHES

Tom Coughlin Syracuse 1995-2002 Jack Del Rio Southern California 2003-07

ASSISTANT COACHES

IX A I	A	0000 00
Ken Anderson	Augustana	2003-06
Mark Asanovich	St. Cloud State	2003-07
Joe Baker	Princeton	1995-98
John Bonamego	Central Michigan	1999-2002
Paul Boudreau	Boston College	2003-05
Dave Campo	Central Conn. State	2005-07
Dom Capers	Mount Union (Ohio)	1999-2000
Pete Carmichael	Montclair State	1995-99
Joe DeCamillis	Wyoming	2007
Mark Duffner	William & Mary	2006-07
Les Ebert	Minnesota-Duluth	2004-07
Randy Edsall	Syracuse	1995-97
Perry Fewell	Lenoir-Ryhne	1998-2002
Greg Finnegan	Cornell	1998-2002
Frank Gansz	Navy	2000-01
Kevin Gilbride	Southern Conn. Stat	e 1995-96
Mike Haluchak	Southern California	2003-04
Ray Hamilton	Oklahoma	2003-07
Paul Haynes	Kent State	2001
Andy Heck	Notre Dame	2004-07
Fred Hoaglin	Pittsburgh	1997-2001
Todd Howard	Texas A&M	2003-05
Jeff Hurd	Fort Hays (Kan.) Sta	te 1995-97
John Hufnagel	Penn State	2002
Jerald Ingram	Michigan	1995-2002
Dick Jauron	Yale	1995-98
Lane Kiffin	Fresno State	2000
Larry Kirksey	Eastern Kentucky	2003
Tv Knott	Oregon Tech	2002
Dirk Koetter	Idaho State	2007
Bob Ligashesky	Indiana (Pa.)	2004
Anthony Lynn	Texas Tech	2003-04
Mike Maser	Buffalo	1995-2002
Paul McCord	Western Maryland	2003
Garrick McGee	Oklahoma	2000-01
John McNulty	Penn State	1998-2002
Mark Michaels	Connecticut	2005-06
Gary Moeller	Ohio State	2001
Ted Monachino	Missouri	2006-07
Todd Monken	Knox College	2007
Bill Musgrave	Oregon	2003-04
Nick Nicolau	Southern Conn. Stat	
Chris Palmer	Southern Conn. Stat	
Jerry Palmieri	Montclair State	1995-2002
•		



JAGUARS BY COLLEGE

- 10 Florida
- 9 Notre Dame
- 8 Virginia Tech, North Carolina, Washington
- 7 Boston College, Michigan, Virginia
- 6 Michigan State, Florida State, Southern California, Syracuse, UCLA
- 5 California, Colorado, North Carolina State, Oklahoma, Penn State, West Virginia
 - 4 Arizona, East Carolina, Georgia, Georgia Southern, Kansas State, Louisville, Maryland, Mississippi State, San Diego State, Wisconsin
- 3 Alabama, Arkansas, Auburn, Baylor, Cincinnati, Clemson, Colorado State, Duke, Georgia Tech, Hampton, Hawaii, Howard, Illinois, Louisiana State, Louisiana Tech, Marshall, Miami (Fla.), Mississippi, Missouri, Nebraska, Nevada-Las Vegas, Northern Arizona, Ohio State, Oregon, Southern U., Southern Mississippi, Temple, Texas A&M, Utah, Vanderbilt, Washington State
- 2 Alabama-Birmingham, Alabama State, Arkansas-Pine Bluff, Arkansas State, Idaho, Indiana, Jackson State, Marshall, McNeese State, Memphis, North Carolina A&T, Northern Iowa, Oklahoma State, Oregon State, Pittsburgh, Purdue, Stanford, South Carolina, Southwest Texas State, Texas, Texas Southern, Troy State, Tulane, Utah State, Wake Forest, Weber State
- 1 Alcorn State, Appalachian State, Arizona State, Augustana (S.D.), Austin Peay, Bethune-Cookman, Bowling Green, Boise State, Brown, Cal Poly-SLO, Central Floida, Central State, Columbia, Cornell, Dartmouth, Delta State, Eastern Illinois, Eastern Kentucky, Eastern Michigan, Elon, Florida A&M, Fort Valley State, Fresno State, Grambling State, Illinois State, Indiana (Pa.), Iowa, Iowa State, Jacksonville, Kent State, Kentucky, Kentucky State, Knoxville, Langston, Lehigh, Lenoir-Rhyne, Louisiana-Lafavette, Louisiana-Monroe, Maine, Miami (Ohio). Middle Tennessee State, Minnesota, Mississippi Delta, Montana, New Hampshire, Nebraska Wesleyan, Nevada-Reno, New Haven, New Mexico, Nicholls State, North Carolina Central, Northwestern State, Princeton, Rice, Sacramento State, Saginaw

Valley State, St. Cloud State, San Jose State, Santa Clara, Southeast Missouri State, Southern Illinois, Southwest Louisiana, Tennessee Tech, Tuskegee, Valdosta State, Western Carolina, Western Western New Mexico, Michigan, Wyoming

JAGUARS BY NUMBERS

- 1 Mike Hollis (1995-2001), John Carney (2007)
- 2 Steve Lindsey (1999-2000), Chris Hanson (2001-06)
- 3 Jaret Holmes (2001), Tim Seder (2002), Mark Royals (2003), Adam Podlesh (2007)
- 4 Bryan Barker (1995-2000), Todd Bouman (2007)
- 5 Todd Philcox (1996), Jim Tarle (2000-01), Danny Boyd (2002), Quinn Gray (2003-07)
- 6 Hayden Epstein (2002), Seth Marler (2003-04)
- 7 Steve Beuerlein (1995), Will Furrer (1998), Richie Cunningham (2002), Byron Leftwich (2003-06)
- 8 Mark Brunell (1995-2003)
- 9 Brad Goebel (1995), David Garrard (2002-07)
- 10 Jamie Martin (1998, 2000), Roderick Robinson (2001), Kent Graham (2002), Josh Scobee
- 11 Rob Johnson (1995-97), Jay Fiedler (1999), Reggie Williams (2004-07)
- 12 Jim Miller (1997), Jonathan Quinn (1998-2001)
- 15 John Broussard (2007)
- 16 Steve Matthews (1997), Troy Edwards (2004)
- 17 Phil Stambaugh (2001), Jimmy Redmond (2003), Charles Sharon (2006-07)
- 18 Matt Jones (2005-07)
- 19 Ernest Wilford (2004-07)
- 20 Chris Hudson (1995), Natrone Means (1996-97), Donovin Darius (1998-2006), Scott Starks
- 21 Deral Boykin (1995), Tommy Johnson (1995), Aaron Beasley (1996-2001), Steve Smith (2002), Brad Franklin (2003), Juran Bolden (2004), Terry Cousin (2005-07)
- 22 Bucky Brooks (1996-97), Tavian Banks (1998-99), Frank Moreau (2001), Reggie White (2001), Robert Bean (2002), LaBrandon Toefield (2003-07)
- 23 Randy Jordan (1995-97), Cordell Taylor (1998), Corey Chamblin (1999), Anthony Johnson (2000), Ike Charlton (2002), Ray Perryman (2003-04), Dee Webb (2006), Jamaal Fudge (2007)
- 24 Harry Colon (1995), Rashid Gayle (1996), Chris Howard (1998-2000), Craig Miller (2000), Delvin Brown (2001), Kiwaukee Thomas (2003-04), Montell Owens (2006-07)
- 25 Mickey Washington (1995-96), Curtis Anderson (1997), Fernando Bryant (1999-2003), Kenny Wright (2005), Ahmad Carroll (2006), Reggie Nelson (2007)
- 26 Rogerick Green (1995), Kevin Devine (1997-98), Rayna Stewart (1999-2000), Ainsley Battles (2001-02), Blue Adams (2003), David Richardson (2004-06), Sammy Knight (2007)
- 27 Vinnie Clark (1995-96), Deon Figures (1997-98), Shad Criss (2000), Earthwind Moreland (2001), Damen Wheeler (2001), Rashean Mathis
- 28 Monty Grow (1995), Dana Hall (1996-97), Fred Taylor (1998-2007)

- 29 Darren Carrington (1995), Ricky Parker (1997), Tawambi Settles (1998), Jason Craft (1999-2003), Chris Thompson (2004), Brian Williams (2006-07)
- 30 Darren Studstill (1995-96), Michael Swift (2000), Dewayne Washington (2004)
- 31 Daimon Shelton (1997-2000), Patrick Washington (2001-02), Chris Brown (2003), Scott Starks (2005-06), Aaron Glenn (2007)
- 32 Vaughn Dunbar (1995), Mike Logan (1997-2000). Marlon McCree (2001- 03). David Allen (2004), Maurice Jones-Drew (2006-07)
- 33 James Stewart (1995-99), Shyrone Stith (2000), James Trapp (2003), Greg Jones (2004-07)
- 34 Reggie Cobb (1995), Roger Graham (1996), Zack Crockett (1998), Stacey Mack (1999-2002), David Allen (2003), Alvin Pearman (2005-06), Lamont Thompson (2007)
- 35 Le'Shai Maston (1995-96), Elvis Joseph (2001-02), Deke Cooper (2003-05)
- 36 Ryan Christopherson (1995-96), Ron Janes (1998), Renard Cox (2001), Derrick Wimbush (2005-06)
- 37 Chris Hudson (1996-98), Carnell Lake (1999-2000), David Young (2003), Deon Grant (2004-06)
- 38 Mike Dumas (1995), Blaine McElmurry (1998-99), Dan Alexander (2002), Chris Roberson (2005-06)
- 39 Chris Parker (1997)
- 40 Gordon Laro (1995), Robert Massey (1996), Malaefoe MacKenzie (2003), Rich Alexis (2005)
- 41 Dave Thomas (1995-99), Kiwaukee Thomas (2000-02), Nick Sorensen (2003-06)
- 42 Ricky Bell (1996), Chad Dukes (2000), James Boyd (2001-02), Anthony Mitchell (2003), Jamaal Fudge (2006), Chad Nkang (2007)
- 43 George Jones (1998), Jermaine Williams (2000), Gerald Sensabaugh (2005-07)
- 44 Bryan Dickerson (1995), Marc Edwards (2003-04)
- 45 Travis Davis (1995-98), JoJuan Armour (1999), Erik Olson (2000), Chris Fuamatu-Ma'afala (2003-04)
- 48 Chris Griffin (1996)
- 49 Ty Hallock (1997)
- 50 Tom Myslinski (1995), Eddie Robinson (1996-97), Erik Storz (1998-2000), Joe Wesley (2001), Tony Gilbert (2003-07)
- 51 Mark Williams (1995), Kevin Hardy (1996-01), Akin Ayodele (2002-05), Clint Ingram (2006-07)
- 52 Brant Boyer (1995-2000), Eric Westmoreland (2001-03), Daryl Smith (2004-07)
- 53 Santo Stephens (1995), Nate Dingle (1996), Eddie Mason (1998), T.J. Slaughter (2000-03), Hakim Akbar (2003), Pat Thomas (2005-07), Shantee Orr (2007)
- 54 Keith Goganious (1995), Ty Hallock (1996), James Hamilton (1997-98), Chester Burnett (1999), Troy Pelshak (2000), Donny Green (2001), Mike Peterson (2003-07)
- 55 Tom McManus (1995-99), Danny Clark (2000-03), Greg Favors (2004-05), Nick Greisen (2006), Roy Manning (2007)
- 56 Jeff Lageman (1995-98), Lonnie Marts (1999), Hardy Nickerson (2000-01), Bobby Brooks (2002), Shannon Taylor, (2003), Deon Humphrey (2003), Jason Gildon (2004),

- Kenny Pettway (2006), Justin Durant (2007) 57 — Jeff Kopp (1996-98), Reggie Lowe (1998),
- Corey Terry (1999), Joseph Tuipala (2001-02), Tommy Hendricks (2004), Jamie Winborn (2005), Brent Hawkins (2006-07)
- 58 Bryan Schwartz (1995-99), Lonnie Marts (2000), Jeff Posey (2001), Wali Rainer (2002), Hugh Douglas (2003), Jorge Cordova (2004-07), Marquis Cooper (2007)
- 59 Reggie Clark (1995-96), Edward Thomas (2000-02), Keith Mitchell (2003), Jimmy McClain (2004), Tracy White (2005), Brian Iwuh (2006-07)
- 60 Sammy Williams (2003)
- 61 Emarlos Leroy (1999), Dan Connolly (2005-06)
- 62 Ben Coleman (1995-99), Dennis Norman (2004-07)
- 63 Frank Cornish (1995), Michael Cheever (1996-98), Brad Meester (2000-07)
- 64 John Jurkovic (1996-98), Aaron Koch (2000-02), Jamar Nesbit (2003)
- 65 Bronzell Miller (1995), Quentin Neujahr (1998-2000). Chris Naeole (2002-07)
- 66 Shawn Bouwens (1995), Greg Huntington (1996-97), John Wade (1998-2002), Brett Romberg (2003-05), Derek Landri (2007)
- 67 Jeff Novak (1995-98), Steve Ingram (1999), Gannon Shepherd (2000-01), Daryl Terrell (2002), Vince Manuwai (2003-07)
- 68 Bruce Wilkerson (1995), Mark Nori (1997-98), Brenden Stai (2000), Derrick Fletcher (2004-05)
- 69 Eugene Chung (1995), Mark Baniewicz (2000-01), Roger Chanoine (2002), Khalif Barnes (2005-07)
- 70 Patrick Venzke (2001), Bob Whitfield (2004), Wayne Hunter (2006)
- 71 Tony Boselli (1995-2001)
- 72 Leon Searcy (1996-2000), Steve Zahursky (2001), Derrick Chambers (2001), Mike Pearson (2002-05)
- Brian DeMarco (1995-98), Jeff Smith (2000-01), Dave Kadela (2002), Stockar McDougle (2006-07)
- 74 Jimmy Herndon (1996), Lamanzer Williams (1998), Chris White (1999), Joe Chustz (2000), Maurice Williams (2001-07)
- 75 Eric Curry (1998-99), Michael Mason (2000), Marcellus Wiley (2005-06)
- 76 Rich Tylski (1996-99), Dwayne Ledford (2000), Leander Jordan (2002-03), Ephraim Salaam (2004-05), Richard Collier (2006-07)
- 77 Andre Davis (1996), Zach Wiegert (1999-2002), Margues Ogden (2003), Mike Compton (2004), Uche Nwaneri (2007)
- 78 Greg Huntington (1995), Todd Fordham (1997-2002), Elton Patterson (2004, 06), Martin Chase (2005), Tutan Reyes (2007)
- 79 Dave Widell (1995-97), Anthony Cesario (1999), Reggie Nelson (2000), Drew Inzer (2002), Tony Pashos (2007)
- 80 Willie Jackson (1995-97), Kyle Brady (1999-2006), Isaac Smolko (2007)
- 81 Desmond Howard (1995), Andre Rison (1996), Chris Griffin (1996), Will Moore (1997-98), R. Jay Soward (2000-01), Bobby Shaw (2002), Matthew Hatchette (2003)

















- 83 Pete Mitchell (1995-98, 2002), Lenzie Jackson (1999), Greg DeLong (2000), Ryan Neufeld (2000), Joe Zelenka (2001), J.J. Stokes (2003), Kevin Johnson (2003), Todd Yoder (2004-05), Greg Estandia (2007)
- 84 Ernest Givins (1995), Terrence Warren (1995), Reggie Barlow (1996-2000). Sean Dawkins (2001), Patrick Johnson (2002), Jermaine Lewis (2003-04), Chad Owens (2005-07)
- 85 Rich Griffith (1995-2000), Damon Gibson (2001-02), Henry Douglas (2002), Kevin Lockett (2002), Cortez Hankton (2003-06), Richard Angulo (2007)
- 86 Derek Brown (1995-97), Alvis Whitted (1998-2001), Micah Ross (2001-03), Troy Edwards (2003), Brian Jones (2004-05), Dennis Northcutt (2007)
- 87 Cedric Tillman (1995), Keenan McCardell (1996-2001), Jimmy Redmond (2002), George Wrighster (2003-06)
- 88 Craig Keith (1995), Kendricke Bullard (1996), Ty Hallock (1996), Damon Jones (1997-2001), Joe Zelenka (2002-07)
- 89 Curtis Marsh (1995-96), Troy Sadowski (1998), Emanuel Smith (2000), Randal Williams (2001), Ryan Prince (2001), Chris Luzar (2002-03), Marcedes Lewis (2006-07)
- 90 James Williams (1995), Tony Brackens (1996-2003), Derrick Ransom (2004), James Wyche (2006), Grady Jackson (2007)
- 91 Paul Frase (1995-96), Seth Payne (1997-01),

- Marco Coleman (2002), Anthony Maddox (2004-05), Kenny Pettway (2007)
- 92 Don Davey (1995-98), James Roberson (1999), Rob Meier (2000-07)
- 93 Ernie Logan (1995-96), Esera Tuaolo (1997), Jose White (1998), Kevin Landolt (1999), Emarlos Leroy (2000), Stalin Colinet (2002), Javor Mills (2002), Bobby McCray (2004-07)
- 94 Kelvin Pritchett (1995-98), Larry Smith (1999-2002), Lionel Barnes (2003-04), Jim Davis (2005-06). Montavious Stanley (2006). Jeremy Mincey (2006-07)
- 95 Mike Thompson (1995), Jose White (1997), Bryce Paup (1998-99), Paul Spicer (2000-07)
- 96 Bernard Carter (1995), Ashley Sheppard (1995), Clyde Simmons (1996-97), Fernando Smith (1998), Gary Walker (1999-2001), Chris Combs (2002), Matt Leonard (2003), Willie Blade (2004), Eddie Freeman (2004), Tony McDaniel (2006-07)
- 97 Ray Hall (1995), Juan Hammonds (1996), Renaldo Wynn (1997-2001), Clenton Ballard (2002), Brandon Green (2003-04), Reggie Hayward (2005-07)
- Corey Mayfield (1995), Jabbar Threats (1997-98), Regan Upshaw (1999), David Richie (2000), John Henderson (2003-07)
- Joel Smeenge (1995-2000), Marcus Stroud (2001-07)

CAREER LEADERS

		RUSHI	NG YARDS	5			
PLAYER	YEARS	NO	YARDS	AVG	LG	TD	
Fred Taylor	1998-2007	2,285	10,715	4.7	80t	61	
James Stewart	1995-1999	765	2,951	3.9	44t	33	
Mark Brunell	1995-2003	429	2,219	5.2	38	14	
Maurice Jones-Drew	2006-07	333	1,709	5.1	74t	22	
Stacey Mack	1999-2002	372	1,498	4.0	54	19	
Natrone Means	1996-1997	396	1,330	3.4	35	11	
Greg Jones	2004-07	255	856	3.4	27	9	
David Garrard	2002-07	164	822	5.0	41t	7	

PASSING YARDS									
YEARS	COMP	ATT	PCT	YARDS	TD	INT	RTG		
1995-2003	2,184	3,612	60.5	25,698	144	86	85.5		
2003-06	789	1,344	58.7	9,042	51	36	80.5		
2002-07	521	864	60.3	6,052	36	16	87.7		
2003-07	101	180	56.1	1,252	12	5	88.5		
1995	71	142	50.5	952	4	7	60.5		
1998-2001	66	125	52.8	748	3	4	65.7		
1999	61	94	64.9	656	2	2	83.5		
1998, 2000	49	78	62.8	662	4	1	101.5		
	1995-2003 2003-06 2002-07 2003-07 1995 1998-2001 1999	YEARS COMP 1995-2003 2,184 2003-06 789 2002-07 521 2003-07 101 1995 71 1998-2001 66 1999 61	YEARS COMP ATT 1995-2003 2,184 3,612 2003-06 789 1,344 2002-07 521 864 2003-07 101 180 1995 71 142 1998-2001 66 125 1999 61 94	1995-2003 2,184 3,612 60.5 2003-06 789 1,344 58.7 2002-07 521 864 60.3 2003-07 101 180 56.1 1995 71 142 50.5 1998-2001 66 125 52.8 1999 61 94 64.9	YEARS COMP ATT PCT YARDS 1995-2003 2,184 3,612 60.5 25,698 2003-06 789 1,344 58.7 9,042 2002-07 521 864 60.3 6,052 2003-07 101 180 56.1 1,252 1995 71 142 50.5 952 1998-2001 66 125 52.8 748 1999 61 94 64.9 656	YEARS COMP ATT PCT YARDS TD 1995-2003 2,184 3,612 60.5 25,698 144 2003-06 789 1,344 58.7 9,042 51 2002-07 521 864 60.3 6,052 36 2003-07 101 180 56.1 1,252 12 1995 71 142 50.5 952 4 1998-2001 66 125 52.8 748 3 1999 61 94 64.9 656 2	YEARS COMP ATT PCT YARDS TD INT 1995-2003 2,184 3,612 60.5 25,698 144 86 2003-06 789 1,344 58.7 9,042 51 36 2002-07 521 864 60.3 6,052 36 16 2003-07 101 180 56.1 1,252 12 5 1995 71 142 50.5 952 4 7 1998-2001 66 125 52.8 748 3 4 1999 61 94 64.9 656 2 2	YEARS COMP ATT PCT YARDS TD INT RTG 1995-2003 2,184 3,612 60.5 25,698 144 86 85.5 2003-06 789 1,344 58.7 9,042 51 36 80.5 2002-07 521 864 60.3 6,052 36 16 87.7 2003-07 101 180 56.1 1,252 12 5 88.5 1995 71 142 50.5 952 4 7 60.5 1998-2001 66 125 52.8 748 3 4 65.7 1999 61 94 64.9 656 2 2 83.5	

		REC	EPTIONS				
PLAYER	YEARS	REC	YARDS	AVG	LG	TD	
Jimmy Smith	1995-2005	862	12,287	14.3	75	67	
Keenan McCardell	1996-2001	499	6,393	12.8	67t	30	
Fred Taylor	1998-2007	270	2,263	8.4	78t	8	
Kyle Brady	1999-2006	241	2,500	10.4	42t	13	
Pete Mitchell	1995-98, 2002	191	2,089	10.9	45	11	
Reggie Williams	2004-07	152	1,958	12.9	80t	15	
James Stewart	1995-1999	119	853	7.2	40	5	
Ernest Wilford	2004-07	140	1,994	14.2	46	14	
Willie Jackson	1995-1997	103	1,281	12.4	58	10	



		RECEI	VIN	C VAR	ns					
DI AVED						_	1.0		TD.	
PLAYER Jimmy Smith	YEARS 1995-2005	12,287		862	14.		LG 75		Γ D 67	
Keenan McCardell	1996-2001	6,393		499	12.		67t		30	
Kyle Brady	1999-2006	2,500		241	10.	4	42t		13	
Fred Taylor	1998-2007	2,263		270	8.	-	78t		8	
Pete Mitchell	1995-98, 2002	2,089		191	10.	-	45		11	
Ernest Williams	2004-07	1,994		140	14. 12.		46 80t		14 15	
Reggie Williams Matt Jones	2004-07 2005-07	1,958 1,392		152 101	12.		49		13	
Matt ochoo	2000 0.	INTER								
PLAYER	YEARS	NO		/ARDS	AV	G	LG	-	ΓD	
Rashean Mathis	2003-07	21		290	13.		55		1	
Aaron Beasley	1996-2001	15		279	18.		93t		2	
Donovin Darius	1998-2006	14		189	13.		39		0	
Chris Hudson	1995-1998	8		61	7.		23		0	
Mike Peterson Jason Craft	2003-07 1999-2003	8 7		89 33	11. 4.		26t 21		1 0	
Dave Thomas	1999-2003	7		33 77	4. 11.		36		0	
Marlon McCree	2001-2003	7		139	19.		53		0	
Deon Grant	2004-06	7		58	8.		29		0	
		SC	COF	RING						
PLAYER	YEARS		TDR	TDP	TDRt	PAT	FG	2PT	РО	INTS
Mike Hollis	1995-2001	0	0	0	0	239	175	0		764
Jimmy Smith	1995-2005	69	0	67	2	0	0	2		418
Fred Taylor Josh Scobee	1998-2007 2004-07	69 0	61 0	8	0 0	0 126	0 85	0		418 381
James Stewart	1995-1999	38	33	5	0	120	0	0		228
Keenan McCardell	1996-2001	30	0	30	0	0	0	5		190
Maurice Jones-Drew	2006-07	26	22	2	2	Ö	0	0		156
Stacey Mack	1999-2002	20	19	1	0	0	0	0		120
Reggie Williams	2004-07	15	0	15	0	0	0	2		94
Mark Brunell	1995-2003	14	14	0	0	0	0	3		90
Seth Marler	2003	0 IT DET	0	0 N AVE	0 RAGE	30	20	0		90
DI AVED		NO			RAGE		1.0		TD.	
PLAYER Bobby Shaw	YEARS 2002	25		7ARDS 310	12.		LG 69t		TD 1	
David Allen	2002	42		468	11.		52		0	
Chris Hudson	1995-1997	32		348	10.		60		0	
Reggie Barlow	1997-2000	146		1,581	10.		85t		2	
Desmond Howard	1995	24		246	10.	.3	40		0	
	KICKO	OFF RI	ETU	IRN A	/ERAG	E				
PLAYER	YEARS	NO	Υ	/ARDS	AV		LG	1	ΓD	
Maurice Jones-Drew	2006-07	62		1,671	27.		100t		2	
Derrick Wimbush Shyrone Stith	2005-06 2000	47 33		1,136 785	24. 23.		91t 47		1 0	
Mike Logan	1997-2000	29		675	23. 23.		53		0	
Reggie Barlow	1997-2000	70		1.634	23.		92t		1	
Jimmy Smith	1995-2001	26		589	22.		89t		1	
Elvis Joseph	2001-2002	44		990	22.	5	95t		1	
5	SACKS					TAC	KLES			
PLAYER	YEARS	SACK		PLAY			YEAR			NO
Tony Brackens	1996-2003	55.			in Darius		1998-			858
Joel Smeenge	1995-2000	34.			Hardy		1996-			789
Kevin Hardy Paul Spicer	1996-2001 2000-2007	28. 25.			Peterson Avodele		2003- 2002-			698 489
John Henderson	2000-2007	25. 24.			syddele Schwartz		1995-			489 487
Gary Walker	1999-2001	22.			Brackens		1996-			469
Marcus Stroud	2001-2007	22.			is Stroud		2001-			457
Bobby McCray	2003-2007	22.			Henderso	า	2002-			450
Rob Meier	2000-2007	17.		Daryl			2004-			482
Clyde Simmons	1996-1997	16.	.0	Rashe	an Mathis	3	2003-	2007	;	370













YEARLY LEADERS

			RUSHING	.				
YEAR	PLAYER	NO	YARDS	AVG		LG	TD	
1995 1996 1997 1998 1999 2000 2001 2001 2002 2003 2004 2005 2006 2007	James Stewart James Stewart Natrone Means Fred Taylor James Stewart Fred Taylor Stacey Mack Fred Taylor	137 190 244 264 249 292 213 287 345 260 194 231	525 723 823 1,223 931 1,399 877 1,314 1,572 1,224 787 1,146 1,202	3.8 3.8 3.4 4.6 3.7 4.8 4.1 4.6 4.7 4.1 5.0		22 34 20 77t 44t 54 63t 62 46 71t 76 80t	2 8 9 14 13 12 9 8 6 2 3 5	
	-		PASSING					
1995 1996 1997 1998 1999 2000 2001 2002 2003 2004 2005 2006 2007	PLAYER Mark Brunell Myron Leftwich Byron Leftwich David Garrard David Garrard	346 557 435 354 441 512 473 416 418 441 302 241	CMP 201 353 264 208 259 311 289 245 239 267 175 145 208	58.1 63.4 60.7 58.8 58.7 60.7 61.1 58.9 57.2 60.5 57.9 60.2 64.0	2,168 4,367 3,281 2,601 3,060 3,640 3,309 2,788 2,819 2,941 2,123 1,735	15 19 18 20 14 20 19 17 14 15 15	7 20 7 9 9 14 13 7 16 10 5 9	82.6 84.0 91.2 89.9 82.0 84.0 84.1 85.7 73.0 82.2 89.3 80.5 102.2
2007	David Garrard		ECEPTIO		2,509	10	3	102.2
YEAR	PLAYER	REC	YARDS		VG	LG	TD	
1995 1996 1997 1998 1999 2000 2001 2002 2003 2004 2005 2006 2007	Willie Jackson Keenan McCardell Keenan McCardell Jimmy Smith Jimmy Smith Keenan McCardell Jimmy Smith Feggie Williams Ernest Wilford	53 85 85 78 116 94 112 80 54 74 70 52 45	589 1,129 1,165 1,182 1,636 1,207 1,373 1,027 805 1,172 1,023 616 518	1 1 1 1 1 1 1 1 1	1.1 3.3 3.7 5.2 4.1 2.8 2.3 2.8 4.9 5.8 4.6 1.8	45 52 60 72t 62 67t 35t 47 67 65 45t 48 35	5 3 5 8 6 5 8 7 4 6 6 4 3	
			EIVING Y					
YEAR 1995 1996 1997 1998 1999 2000 2001 2002 2003 2004 2005 2007	PLAYER Willie Jackson Jimmy Smith Matt Jones Reggie Williams	\$89 1,244 1,324 1,182 1,636 1,213 1,373 1,027 805 1,172 1,023 643 629	80 53 83 83 82 78 116 91 112 80 54 74 70 41 38 SCORING	1 1 1 1 1 1 1 1 1 1	VG 1.1 5.0 6.1 5.2 4.1 3.3 2.8 4.9 5.8 4.6 5.7 6.6	45 62 75 72t 62 65t 35t 47 67 65 45t 49 80t	5 7 4 8 6 8 8 7 4 6 6 6 4 10	
YEAR	PLAYER	TD		DP	PAT	FG 2	PAT PC	DINTS
1995 1996 1997 1998 1999 2000 2001	Mike Hollis Mike Hollis Mike Hollis Mike Hollis Mike Hollis Mike Hollis Mike Hollis	0 0 0 0 0 0	0 0 0 0 0 0	0 0 0 0 0	27 27 41 45 37 33 29	20 30 31 21 31 24 18	0 0 0 0 0	87 117 134 108 130 105 83



2002 2003 2004 2005 2006	Stacey Mac Seth Marler Josh Scobe Josh Scobe Josh Scobe	ee ee			9 0 0 0		9000)))	0 0 0 0	0 30 21 38 41	2 2 2 2	4 3	(((()))	54 90 93 107 119	
2007	Josh Scobe				0		0		0	26	1:		()	62	
					1U9	TV	RE	TUR	INS							
YEAR					NO		FC	Υ	ARDS				LG	TD		
1995 1996	Desmond F Chris Huds		d		24 32		8 12		246 348	10. 10.			40 60	0		
1997	Reggie Bar				36		16		412	11.			52	0		
1998 1999	Reggie Bar Reggie Bar				43 38		14 17		555 414	12. 10.			35t 74t	1 1		
2000	Reggie Bar				29		14		200	6.			21	0		
2001 2002	Damon Gib Bobby Sha				38 25		22 17		333 310	8. 12.			24 59t	0 1		
2002	David Allen	vv			27		15		324	12.			52	0		
2004 2005	Jermaine Lo Alvin Pearm				23 49		7 15		227 410	9. 8.			50 24	0		
2005	Alvin Pearm				32		16		283	8.			2 4 29	0		
2007	Dennis Nor	thcutt		1.0	26	0=	13		240	9.	2		37	0		
							H	RETU								
YEAR 1995	PLAYER Jimmy Smith	NO 24	YDS 540	AVG 22.5	LG 89t	TD 1		YEAR 2002		YER Joseph	N	<u>0</u> 27	YDS 562	AVG 20.8	LG 53	TD 0
1996	Randy Jordan	26	553	21.3	73	0		2003	Davi	id Allen	4	11	831	20.3	61	0
1997 1998	Willie Jackson Reggie Barlow	32 30	653 747	20.4 24.9	38 91	0		2004 2005		naine Lev ick Wimb		21 89	386 955	18.4 24.5	26 91t	0 1
1999	Reggie Barlow	19	396	20.8	56	0		2006	Mau	rice Jones	-Drew 3	31	860	27.7	93t	1
2000 2001	Shyrone Stith Damon Gibson	33 26	785 511	23.8 19.7	47 35	0		2007	Mau	rice Jones	-Drew 3	31	811	26.2	100t	1
2001	Damen discon						CE	PTIC	ONS							
YEAR	PLAYER		YDS	AVG		TD		YEAR		YER	IN		YDS	AVG		TD
1995 1996	Harry Colon Chris Hudson	3	46 25	15.3 12.5	41 21	0		2001		e Logan dy Nickei	reon	2	14 4	7.0 1.3	14 2	0
1000	Kevin Hardy	2	19	9.5	13	0			Aaro	n Beasle	э у	3	0	0.0	0	0
	Dave Thomas Travis Davis	2	7 0	3.5 0.0	8	0		2002		lon McCı e Peterso		6 3	129 8	21.5 2.7	53 7	0
1997	Deon Figures	5	48	9.6	32	0		2004	Don	ovin Dar	ius	5	80	16.0	37	0
1998	Aaron Beasley Chris Hudson	3	35 10	11.7 3.3	34 8	0		2005		hean Ma hean Ma		5 5	42 79	8.4 15.8	21 41t	0 1
1999	Aaron Beasley	6	200	33.3	93t	2		2006	Ras	hean Ma	this	8	146	18.3	55	0
2000	Rayna Stewart Donovin Darius	2	37 26	18.5 13.0	24 21	0		2007	Reg	gie Nelso	on	5	76	15.2	37	0
						ΡU	Ν٦	ING								
YEAR				NO	YAF			AVG		IET	ТВ	IN	120	LG	В	
1995 1996	Bryan Barkı Bryan Barkı			82 69		591 016		43.8 43.7		88.6 85.6	5 8		19 16	63 62		0 0
1997	Bryan Bark	er		66	2,	964		44.9	3	8.8	8		27	64		0
1998 1999	Bryan Barki Bryan Barki			85 78		824 260		45.0 41.8		88.5 86.9	11 6		28 32	65 83		0 0
2000	Bryan Bark	er		76	3,	194		42.0	3	34.4	5		29	65		0
2001 2002	Chris Hanse Chris Hanse			82 81		577 583		43.6 44.2		37.1 37.6	12 10		24 27	59 64		0 0
2003	Mark Royal	S		45	1,	852		41.2	3	34.8	5		9	51		0
2004 2005	Chris Hanse			84 82		592 517		42.8 42.9		35.5 36.9	9 11		28 33	69 74		0 1
2006	Chris Hans	on		72	2,	920		40.6	3	3.4	7		20	58		1
2007	Adam Podl		7 0	54	2,	249		41.6	3	86.9	2 ^^C/	41 1	14	76		0
YEAR		ACK	2		C A	CKS		YE	A D	PLAY	ACK	L	- 5	TAC	KLES	
1995	Joel Smeen				SA	4.0		199	5	Bryar	n Schv			IAC	161	
1996 1997	Clyde Simm Clyde Simm					7.5 8.5		199 199			Robii Schv				165 165	
1998	Joel Smeen	ige				7.5		199		Kevir	Hard	У	_		186	6
1999	Tony Bracke Tony Bracke					12.0		199 200			Hard				153	
2000 2001	Tony Brack					7.5 11.0		200			n Hard y Nick		on		149 230	
2002	Marcus Stro	ud, Jo	hn He	endersor		6.5		200	2	Wali	Rainer				188	3
2003 2004	Tony Bracke Greg Favors		ın Her	ndersor	1	6.0 5.5		200 200			Peters				167 178	
2005	Reggie Hay	ward				8.5		200	5	Mike	Peters	son			190)
2006 2007	Bobby McC Paul Spicer					10.0 7.5		200 200			Smith ny Kni				170 132	
											-	-				







Head Coach: Tom Coughlin

DATE	OPPONENT	SCORE	w	L ATT
Sept. 3	HOUSTON	3-10	L	72,363
Sep. 10	at Cincinnati	17-24	L	48,318
Sep. 17	at N.Y. Jets	10-27	L	49,970
Sep. 24	GREEN BAY	14-24	L	66,744
Oct. 1	at Houston	17-16	W	36,346
Oct. 8	PITTSBURGH	20-16	W	72,042
Oct. 15	CHICAGO	27-30	L	72,020
Oct. 22	at Cleveland	23-15	W	64,405
Oct. 29	at Pittsburgh	7-24	L	54,516
Nov. 5	Open date			
Nov. 12	SEATTLE	30-47	L	71,290
Nov. 19	at Tampa Bay	16-17	L	71,629
Nov. 26	CINCINNATI	13-17	L	68,249
Dec. 3	at Denver	23-31	L	72,231
Dec. 10	INDIANAPOLIS	31-41	L	66,099
Dec. 17	at Detroit	0-44	L	70,204
Dec. 24	CLEVELAND	24-21	W	66,007
		JA	х	OPP

	UMA	OFF
TOTAL FIRST DOWNS	283	320
Rushing	100	121
Passing	154	177
Penalty	29	22
3rd Down: Made/Att.	74/205	107/222
3rd Down Pct.	36.1	48.2
4th Down: Made/Att.	6/15	10/16
4th Down Pct.	40.0	62.5
POSSESSION AVG.	28:37	31:23
TOTAL NET YARDS	4495	5515
Average Per Game	280.9	344.7
Total Plays	962	1030
Average Per Play	4.7	5.4
NET YARDS RUSHING	1705	2003
Average Per Game	106.6	125.2
Total Rushes	410	504
NET YARDS PASSING	2790	3512
Average Per Game	174.4	219.5
Sacked/Yards Lost	57/354	17/72
Gross Yards	3144	3584
Att./Comp.	495/275	509/304
Completion Pct.	55.6	59.7
Had Intercepted	15	13
PUNTS/AVERAGE	82/43.8	61/42.0
NET PUNTING AVG.	38.6	36.1
PENALTIES/YARDS	121/970	102/958
FUMBLES/BALL LOST	23/13	22/11
TOUCHDOWNS	31	46
Rushing	9	17
Passing	19	28
Returns	3	1

BY PERIODS	- 1	2	3	4	OT	PTS
Jaguars	64	67	28	116	0	275
Opponents	75	138	91	100	0	404

SCORING '	TDI	RU	PA	RT	PAT	FG	S	TP
Hollis	0	0	0	0	27/28	20/27	0	87
Jackson	5	0	5	0			0	32
Smith	5	0	3	2			0	30
Brunell	4	4	0	0			0	24
Givins	3	0	3	0			0	18
Stewart	3	2	1	0			0	18
Tillman	3	0	3	0			0	18
Dunbar	2	2	0	0			0	12
Mitchell	2	0	2	0			0	12
Christopherso	n1	1	0	0			0	6
Howard	1	0	1	0			0	6
Jordan	1	0	1	0			0	6
Washington	1	0	0	1			0	6
Jaguars	31	9	19	3	27/28	20/27	0	275
Opponents	46	17	28	1	45/45	27/31	1	404

2-point conversions: W. Jackson, Jaquars 1-3. Opponents 0-1

PASSING	ATT	CMP	PCT	YARDS	YDS/ATT	TD	INT	LG	SK/YDS	RATING
Brunell	346	201	58.1	2168	6.27	15	7	45	39/238	82.6
Beuerlein	142	71	50.0	952	6.70	4	7	71t	17/103	60.5
Johnson	7	3	42.9	24	3.43	0	1	19	1/13	12.5
Jaguars	495	275	55.6	3144	6.35	19	15	71t	57/354	75.0
Opponents	509	304	59.7	3584	7.04	28	13	68t	17/72	88.9

RUSHING NO YDS AVG LG TD Stewart 137 525 3.8 22 Brunell 67 480 7.2 27t Dunhar 110 361 33 26 2 Maston 41 186 45 21 Λ .lordan 21 62 3.0 10 n Beuerlein 32 5 6.4 13 0 2.0 Cobb 9 18 5 0 Johnson 3 17 5.7 0 Christopherson 1.0 10 16 16 Howard 8 8.0 8 410 1705 Jaquars 4.2 27t Opponents 504 2003 4.0 86t 17 RECEIVING NO YDS AVG LG TD

53 589 11.1 45

41 527 12.9 35

Jackson

Mitchell

Milliams Goganious Washington Carrington Smeenge Grow Clark Dumas Jaguars	2 1 1 1 1 1 1 1 1 1 1 1 1 1 1 1 1 1 1 1	19 11 48 17 12 2 0	9.5 5.5	6	0 0 1 0 0 0 0
Williams Goganious Washington Carrington Smeenge Grow Clark	2 1 1 1 1	19 11 48 17 12 2	9.5 5.5 48.0 17.0 12.0 2.0 0.0	16 6 48t 17 12 2 0	0 0 1 0 0 0
Williams Goganious Washington Carrington Gmeenge Grow	2 1 1 1	19 11 48 17 12 2	9.5 5.5 48.0 17.0 12.0 2.0	16 6 48t 17 12 2	0 0 1 0 0
Williams Goganious Washington Carrington Smeenge	2 1 1	19 11 48 17 12	9.5 5.5 48.0 17.0 12.0	16 6 48t 17 12	0 0 1 0
Villiams Goganious Vashington Carrington	2 2 1	19 11 48 17	9.5 5.5 48.0 17.0	16 6 48t 17	0 0 1 0
Williams Goganious Washington	2 2	19 11 48	9.5 5.5 48.0	16 6 48t	0
Villiams Goganious	2	19 11	9.5 5.5	16 6	0
Villiams	2	19	9.5	16	0
Colon	3	46	15.3		
NTERCEPTIONS					
Opponents	304	3584	11.8	68t	28
Jaguars		3144	11.4		19
Christopherson	1	-1	-1.0	-1	0
_aro	1	6	6.0	6	0
Dunbar	2	11	5.5	8	0
Keith	3	20	6.7	9	0
Jordan	5				1
Varsh	7	127	18.1	34	0
Griffith	16		15.2		0
Vlaston	18	131	7.3	19	o
Stewart	21	190	9.0	38	1
J. Smith	22		13.1	33	3
Howard	26	276	10.6	24	1
	29	368 280	12.3	28 18	3
Fillman Bivins	30				

PUNTING NO YDS AVG NETTB INLG B 82 3591 43.8 38.6 5 19 63 0 Barker 82 3591 43.8 38.6 5 19 63 0 Jaguars 61 2564 42.0 36.1 6 30 58 1

PUNT RET.	NO	FC	YDS	AVG	LG	TD
Howard	24	8	246	10.3	40	0
Givins	2	0	-7	-3.5	-1	0
Tillman	2	0	6	3.0	9	0
Jackson	1	0	-2	-2.0	-2	0
Jaguars	29	8	243	8.4	40	0
Opponents	45	11	323	7.2	25	0

KICKOFF RET.	NO	YDS	AVG	LG	TD
J. Smith	24	540	22.5	89t	1
Jackson	19	404	21.3	47	0
Marsh	15	323	21.5	39	0
Howard	10	178	17.8	24	0
Dunbar	2	32	16.0	21	0
Jordan	2	41	20.5	21	0
Griffith	1	9	9.0	9	0
Maston	1	5	5.0	5	0
Jaguars	74	1532	20.7	94t	1
Opponents	54	1278	23.7	95t	1

Standings: Fifth in AFC Central

1-19 20-29 30-39 40-49 Hollis 0/0 7/9 7/8 4/7 2/3 Jaguars 0/0 7/9 7/8 4/7 2/3 2/2 10/10 9/9 5/8 1/2 Opponents

Hollis: (36N, 26G), (29G), (34G), (), (22G), (53G, 32G), (47N, 49G, 40G, 54N), (31G), (), (26G, 50G, 29G), (22G), (41N, 47B, 36G, 39G), (47G), (27B, 37G), (27N), (42G, 21G, 34G)

Opponents: (19G), (42G, 48N), (21G, 48G), (47N, 49G), (29G, 53G, 32G, 52N), (41G, 19G, 22G), (25G, 21G, 20G), (36G, 29G, 21G), (36G), (25G), (33G), (31G), (38G), (22G, 44G), (38G, 39G, 33G), (40N)

SACKS

Smeenge 4.0, Davey 3.0, Lageman 3.0, Logan 3.0, Mayfield 1.5, Pritchett 1.5, Frase 1.0, Jaguars 17. Opponents 57.

TACKLES (Solo, Assists, Total)

Schwartz (88-73-161), Goganious (59-73-132), Pritchett (50-51-101), Colon (58-22-80), J. Williams (49-30-79), Davey (39-36-75), Smeenge (40-33-73), V. Clark (59-10-69), Washington (57-8-65), Lageman (35-20-55), Dumas (36-18-54), M. Williams (26-23-49), T. Davis (30-11-41), Thomas (32-7-39), Mayfield (18-16-34), McManus (15-16-31), Frase (16-13-29), Carrington (14-4-18), Logan (10-6-16), Grow (4-5-9), Stephens (3-6-9), Carter (3-5-8), Sheppard (6-1-7), Hall (5-1-6), Green (4-2-6), R. Clark (1-4-5), Miller (0-2-2), Thompson (0-2-2)

USUAL STARTING LINEUP

OFFENSE

Frnest Givins (9) WR Jimmy Smith (4) LT Tony Boselli (12)

LG Shawn Bouwens (9) Jeff Novak (7) Dave Widell (16) RG Tom Myslinski (9)

Ben Coleman (5) RT Brian DeMarco (16) Rich Griffith (15)

Pete Mitchell (5) WR Willie Jackson (10) Desmond Howard (6)

QB Mark Brunell (10) Steve Beuerlein (6) RB James Stewart (8)

Vaughn Dunbar (6) FB Le'Shai Maston (10)

DEFENSE

LE Joel Smeenge (11) LT Kelvin Pritchett (16) RT Don Davey (12) RE Jeff Lageman (11) Paul Frase (5) SLB Keith Goganious (10)

James Williams (6) MLB Bryan Schwartz (9)

Keith Goganious (5) WLB Mark Williams (10) Joel Smeenge (4)

LCB Vinnie Clark (16) Mickey Washington (16) Harry Colon (11) RCB

LS Travis Davis (5)

Mike Dumas (8) Harry Colon (5)



1996 STATISTICS (9-7)

RUSHING

Head Coach: Tom Coughlin							
DATE	OPPONENT S	SCORE	W/I	ATT			
Sep. 1	PITTSBURGH	24-9	W	70,210			
Sep. 8	HOUSTON	27-34	L	66,468			
	at Oakland	3-17		46,291			
	at New England (O'			59,446			
	CAROLINA	24-14		71,537			
Oct. 6	at New Orleans		L	34,231			
	N.Y. JETS	21-17		65,699			
	at St. Louis	14-17		60,066			
	at Cincinnati	21-28	L	45,890			
	Open date						
	BALTIMORE	30-27		64,628			
	at Pittsburgh	3-28		58,879			
	at Baltimore (OT			57,384			
	CINCINNATI	30-27		57,408			
	at Houston	23-17		20,196			
	SEATTLE	20-13		66,134			
	ATLANTA	19-17		71,449			
	at Buffalo	30-27		70,213			
	at Denver	30-27		75,678			
Jan. 12	at New Englan	d 6-20	L	60,190			
		JA)	(OPP			

TOTAL FIRST DOWNS	325	316
Rushing	90	110
Passing	208	181
Penalty	27	25
3rd Down: Made/Att.	87/208	93/211
3rd Down Pct.	41.8	44.1
4th Down: Made/Att.	5/8	3/8
4th Down Pct.	62.5	37.5
POSSESSION AVG.	31:18	28:42
TOTAL NET YARDS	5760	5095
Average Per Game	360.0	318.4
Total Plays	1038	993
Average Per Play	5.5	5.1
NET YARDS RUSHING	1650	1781
Average Per Game	103.1	111.3
Total Rushes	431	447
NET YARDS PASSING	4110	3314
Average Per Game	256.9	207.1
Sacked/Yards Lost	50/257	37/237
Gross Yards	4367	3551
	557/353	509/291
Completion Pct.	63.4	57.2
Had Intercepted	20	13
PUNTS/AVERAGE	69/43.7	71/42.0
NET PUNTING AVG.	69/35.6	71/34.5
PENALTIES/YARDS 1	27/1006	97/800
FUMBLES/BALL LOST	29/10	26/14
TOUCHDOWNS	33	37
Rushing	13	9
Passing	19	24
Returns	1	4
BY PERIODS 1 2	3 4	OT PTS

SCORING	TD	RU	PA	RT	PAT	FG	S	TP
Hollis	0	0	0	02	27/273	30/36	0.	117
Stewart	10	8	2	0			0	60
Smith	7	0	7	0			0	42
Brunell	3	3	0	0			0	22
McCardell	3	0	3	0			0	22
Jackson	3	0	3	0			0	20
Means	3	2	1	0			0	18
Rison	2	0	2	0			0	12
Mitchell	1	0	- 1	0			0	6
Washingto	n 1	0	0	1			0	6
Jaguars	33	13	19	12	27/273	0/36	03	325
Opponent	s37	9	24	43	33/352	6/34	03	335

Opponents

80 80 94

70 117 65 80 3 335

325

2-point conversions: Brunell 2, McCardell 2, Jackson 1, Jaguars 5-6. Opponents 1-2

PASSING	ATT	CMP	PCT	YARDS	YDS/ATT	TD	INT	LGS	SK/YDS	RATING
Brunell	557	353	63.4	4367	7.84	19	20	62	50/257	84.0
Jaguars	557	353	63.4	4367	7.84	19	20	62	50/257	84.0
Opponent	s 509	291	57.2	3551	6.98	24	13	63t	37/237	83.9

Postseason: 2-1	Standings:

NO YDS AVG LG TD

Stewart	190	723	3.8	34	8
Means	152	507	3.3	35	2
Brunell	80	396	5.0	33	3
Maston	8	22	2.8	7	0
Jackson	1	2	2.0	2	0
Jaguars	431	1650	3.8	35	13
Opponents	447	1781	4.0	76	9
RECEIVING	NO	YDS	AVG	LG	TD
McCardell	85	1129	13.3	52	3
Smith	83	1244	15.0	62	7
Mitchell	52	575	11.1	30	1
Rison	34	458	13.5	61t	2
Jackson	33	486	14.7	58	3
Stewart	30	177	5.9	21t	2
Brown	17	141	8.3	16	0
Means	7	45	6.4	11t	1
Maston	6	54	9.0	17	0
Griffith	5	53	10.6	18	0
Hallock	1	5	5.0	5	0
Jaguars	353	4367	12.4	62	19
Opponents	291	3551	12.2	63t	24

INTERCEPTIONS	NO	YDS	AVG	LG	TD
Hudson	2	25	12.5	21	0
Hardy	2	19	9.5	13	0
Thomas	2	7	3.5	8	0
Davis	2	0	0.0	0	0
Brackens	1	27	27.0	27	0
Hall	1	20	20.0	20	0
Clark	1	15	15.0	15	0
Washington	1	1	1.0	1	0
Beasley	1	0	0.0	0	0
Jaguars	13	114	8.8	27	0
Opponents	20	370	18.5	92t	3

PUNTING	NO	YDS	AVG	NET	TB	INLG	В
Barker	69	3016	43.7	35.6	8	16 62	0
Jaguars	69	3016	43.7	35.6	8	16 62	0
Opp.	71	2979	42.0	34.5	9	19 70	0

PUNT RET.	NO	FCYDS AVG LG T	D
Hudson	32	12 348 10.9 60	0
McCardell	1	1 2 2.0 2	0
Thomas	1	0 1 1.0 1	0
Jaguars	34	13 351 10.3 60	0
Opponents	44	7 400 9.1 40	0
KICKOFF RET.	NO	YDS AVG LG T	D

KICKOFF RET.	NO	YDS	AVG	LG	TD
Jordan	26	553	21.3	73	0
Brooks	17	412	24.2	36	0
Bullard	7	157	22.4	36	0
Jackson	7	149	21.3	27	0
Bell	6	119	19.8	28	0
Griffith	2	24	12.0	16	0
Maston	2	49	24.5	29	0
Jaguars	67	1463	21.8	73	0
Onnonento	71	1674	226	60	

Standings: Second in AFC Central

FGS	1-19	20-29	30-39	40-49	50+
Hollis	2/2	9/9	12/14	5/8	2/3
Jaguars	2/2		12/14	5/8	
Opponents	0/0	16/16	5/7	5/10	0/1

Hollis: (52G), (38G, 37G, 31N), (33G), (42N, 27G), (53G), (48N, 36G, 19G), (35G,40G), (), (25G, 46G, 40G, 39G, 39G, 20G), (51N, 34G), (25G, 46G, 40G, 39G, 39G, 20G), (51N, 34G, 38G, 31G), (36G, 19G, 39G), (23G, 26G 22G 42G) Opponents: (48G, 29G, 23G), (32G, 29G), (32G), (23G, 30G, 29G, 44N, 41G, 40G),

(45N), (27G), (20G, 36N), (25G), (), (21G, 21G), (51N), (21G, 29G, 41G, 33G, 49N), (42B, 22G, 34G), (44N, 27G), (27G, 24G), (46G, 30N)

SACKS

Simmons 7.5, Brackens 7.0, Hardy 5.5, Smeenge 5.0, Lageman 4.5, Pritchett 2.0, Beasley 1.0, Jurkovic 1.0, Robinson 1.0, Davey 0.5, T. Davis 0.5, Hudson 0.5, Jaguars 37, Opponents 50.

TACKLES (Solo, Assists, Total)
Robinson (67-98-165), Hardy (65-65-130),
McManus (57-62-119), Washington (65-9-74), Jurkovic (39-33-72), Simmons (25-41-66), Brackens (43-22-65), T. Davis (40-25-65), Hudson (50-14-64), Lageman (46-16-64), Hall (42-18-60), Davey (26-34-60), Smeenge (20-23-43), Schwartz (20-22-42), Pritchett (17-22-39), Thomas (33-3-36), Massey (30-4-34), Beasley (25-6-31), Clark (15-1-16), Boyer (3-4-7), Frase (1-6-7), Logan (4-0-4), Brooks (4-0-4), Bell (2-1-3), A. Davis (0-2-2)

USUAL STARTING LINEUP

(15)

OFFENOR

OFF	ENSE
WR	Andre Rison (9)
	Jimmy Smith (7)
LT	Tony Boselli (16)
LG	Ben Coleman (16)
С	Dave Widell (14)
RG	Brian DeMarco (9)
	Rich Tylski (7)
RT	Leon Searcy (16)
TE	Derek Brown (14)
	Pete Mitchell (7)
WR	Keenan McCardell
QB	Mark Brunell (16)
RB	James Stewart (11
	Natrone Means (4)

FB DEFENSE

LE	Joel Smeenge (10)
	Jeff Lageman (6)
LT	Don Davey (11)
RT	John Jurkovic (14)
RE	Clyde Simmons (13)
SLB	Kevin Hardy (15)
MLB	Tom McManus (11)
WLB	Eddie Robinson (15)
LCB	Aaron Beasley (5)
	Dave Thomas (5)
	Vinnie Clark (4)
RCB	Mickey Washington (16)
LS	Dana Hall (9)
	Travis Davis (7)
RS	Chris Hudson (16)

Le'Shai Maston (8)

ol Cmaanaa (10)







1997 STATISTICS (11-5)

Postseason: 0-1

Head (Coach: Tom (Coughl	in
DATE	OPPONENT S	SCORE	W/L ATT
Aug. 31	at Baltimore	28-27	W 61,018
Sep. 7	NY. GIANTS	40-13	W 70,581
Sept. 14	Open date		
Sep. 22	PITTSBURGH	30-21	W 73,016
Sep. 28	at Washington	12-24	L 74,421
Oct. 5	CINCINNATI	21-13	W 67,128
Oct. 12	PHILADELPHI.	A38-21	W 69,150
Oct. 19	at Dallas	22-26	L 64,464
Oct. 26	at Pittsburgh (O7	7) 17-23	L 57,011
Nov. 2	at Tennessee	30-24	W 27,208
Nov. 9	KANSAS CITY	24-10	W 70,444
Nov. 16	TENNESSEE	17- 9	W 70,070
Nov. 23	at Cincinnati	26-31	L 55,158
Nov. 30	BALTIMORE	29-27	W 63,712
Dec. 7	NEW ENGLAN	D20-26	L 73,446
Dec. 14	at Buffalo	20-14	W 41,231
Dec. 21	at Oakland	20-9	W 40,032
Dec. 27	at Denver	17-42	L 74,481

	JAX	OPP
TOTAL FIRST DOWNS	308	318
Rushing	103	107
Passing	187	190
Penalty	18	21
3rd Down: Made/Att.	82/209	102/226
3rd Down Pct.	39.2	45.1
4th Down: Made/Att.	5/12	12/23
4th Down Pct.	41.7	52.2
POSSESSION AVG.	29:40	30:20
TOTAL NET YARDS	5424	5238
Average Per Game	339.0	327.4
Total Plays	998	1035
Average Per Play	5.4	5.1
NET YARDS RUSHING	1720	1734
Average Per Game	107.5	108.4
Total Rushes	454	455
NET YARDS PASSING	3704	3504
Average Per Game	231.5	219.0
Sacked/Yards Lost	40/218	48/331
Gross Yards	3922	3835
Att./Comp.	504/313	532/320
Completion Pct.	62.1	60.2
Had Intercepted	9	14
PUNTS/AVERAGE	66/44.9	73/41.9
NET PUNTING AVG.	66/38.8	73/34.4
PENALTIES/YARDS	110/914	90/800
FUMBLES/BALL LOST	17/11	26/15
TOUCHDOWNS	43	39
Rushing	20	12
Passing	20	24
Returns	3	3

BY PERIODS	1	2	3	4	ОТ	PTS
Jaguars	117	111	66	100	0	394
Opponents	65	91	58	98	6	318
COODING T	DDIII	DA DT	DA			C T

SCORING	TD	RU	PA	RT	PAT	FG	s	TP
Hollis	0	0	0	0	41/41	31/36	0	134
Means	9	9	0	0			0	54
Stewart	9	8	1	0			0	54
McCardell	5	0	5	0			0	30
Mitchell	4	0	4	0			0	24
Smith	4	0	4	0			0	24
Jackson	2	0	2	0			0	14
Brunell	2	2	0	0			0	12
Hudson	2	0	0	2			0	12
Jones	2	0	2	0			0	12
Barlow	1	0	0	1			0	6
Brown	1	0	1	0			0	6
Hallock	- 1	0	1	0			0	6
Johnson	- 1	1	0	0			0	6
Jaguars	43	20	20	3	41/41	31/36	0	394
Opponent	s39	12	24	3	31/32	17/25	0	318
0!		:			1	- 4 1-		

2-point conversions: Jackson 1, Jaguars 1-2, Opponents 1-6

PASSING	ATT	СМР	PCT	YARDS	YDS/ATT	TD	INT	LG	SK/YDS	RATING
Brunell	435	264	60.7	3281	7.54	18	7	75	33/189	91.2
Matthews	40	26	65.0	275	6.88	0	0	43	1/0	84.9
Johnson	28	22	78.6	344	12.29	2	2	40	6/29	111.9
Barker	1	1	100.0	22	22.0	0	0	22	0/0	118.8
Jaguars Opponents	504 532	313 320	62.1 60.2	3922 3835	7.78 7.21	20 24	9 14	75 64t	40/218 48/331	92.0 86.3

RUSHING	NO	YDS	AVG	LG	TD
Means	244	823	3.4	20	9
Stewart	136	555	4.1	33	8
Brunell	48	257	5.4	15	2
Johnson	10	34	3.4	25t	1
Hallock	4	21	5.3	11	0
Jackson	3	14	4.7	13	0
Matthews	1	10	10.0	10	0
Shelton	6	4	0.7	2	0
Jordan	1	2	2.0	2	0
Barker	1	0	0.0	0	0
		4700		00	00

Jaguars	454	1720	3.8	33	20
Opponents	455	1734	3.8	30	12
RECEIVING	NO	YDS	AVG	LG	TD
McCardell	85	1164	13.7	60	5
Smith	82	1324	16.1	75	4
Stewart	41	336	8.2	40	1
Mitchell	35	380	10.9	33	4
Hallock	18	131	7.3	23	1
Jackson	17	206	12.1	45	2
Means	15	104	6.9	21	0
Brown	8	84	10.5	21	1
Jones	5	87	17.4	26t	2
Barlow	5	74	14.8	29	0
Hall	1	22	22.0	22	0
Moore	1	10	10.0	10	0
Jaguars	313	3922	12.5	75	20
Opponents	320	3835	12.0	64t	24

INTERCEPTIONS	NO	YDS	AVG	LG	TD
Figures	5	48	9.6	32	0
Hudson	3	26	8.7	23	0
Thomas	2	34	17.0	23	0
Davis	1	23	23.0	23	0
Kopp	1	9	9.0	9	0
Beasley	1	5	5.0	5	0
Robinson	1	0	0.0	0	0
Jaguars	14	145	10.4	32	0
Opponents	9	184	20.4	47t	2

PUNTING	NO	YDS	AVG	NET	TΒ	IN	LG	В
Barker	66	2964	44.9	38.8	8	27	64	C
Jaguars	65	2964	44.9	38.8	8	27	64	C
Opp.	73	3060	41.9	34.4	7	20	72	1

PUNT RET.	NO	FCYE	SAVO	G LG	TD
Barlow	36	16 4	1211.4	4 52	0
Jaguars	36	16 4	12 11.4	4 52	0
Opponents	29	7 2	41 8.3	3 25	0
KICKOFF RET.	NO	YDS	AVG	LG	TD
KICKOFF RET. Jackson			AVG 20.4		TD 0
	32	653		38	

Mitchell 17 8.5 12 0 9 9.0 9 Davis 0 Hallock 6 6.0 6 0 36 36.0 36 0 Moore 9 9.0 9 Parker 0 Jaguars 58 1233 21.3 Opponents 77 1730 22.5

Standings: Second in AFC FGS 1-19 20-29 30-39 40-49 50-

Hollis 2/2 12/14 8/9 7/9 2/2 Jaguars 2/2 12/14 8/9 7/9 2/2 Opponents 1/1 3/3 9/12 4/8 0/1

Hollis: (43N), (29G, 52G, 35N, 42G), (29N, 20G, 45G, 38N, 27G), (30G, 42G, 25G, 47G), (27N), (38G), (), (20G), (30G, 30G, 37G), (52G), (23G), (21G, 35G, 29G, 25G), (41G, 42G, 31G, 29G, 22G), (44N), (19G, 47G), (19G, 23G)

Opponents: (33G, 25G), (), (40B), (33N, 41G), (), (43N), (37G, 21G, 63N), (19G), (33N, 36G, 41N), (45G), (41N, 35G), (20G), (,44G, 41G, 33G, 39G, 32N), (38G, 31G), (33G)

SACKS

Simmons 8.5, Brackens 7.0, Smeenge 6.5, Lageman 5.0, Davey 3.0, Pritchett 3.0, Hardy 2.5, Wynn 2.5, Davis 2.0, Robinson 2.0, Boyer 1.5, Hamilton 1.0, Kopp 1.0, Tuaolo 1.0, Schwartz 0.5, Jaquars 48, Opponents 40.

TACKLES (Solo, Assists, Total)

Schwartz (69-96-165), Robinson (70-91-161), T. Davis (82-26-116), Thomas (75-18-88), Hudson (61-19-80), Hardy (34-39-73), Simmons (31-40-71), Figures (60-3-63), Brackens (36-26-62), Wynn (25-35-60), Lageman (26-30-56), Smeenge (25-30-55), Davey (16-38-54), Payne (13-19-32), Beasley (26-5-31), Tuaolo (12-14-26), Kopp (7-7-14), Hall (11-3-14), Devine (71-10), Jurkovic (4-2-0), White (3-3-6), Logan (5-0-5), Hamilton (2-1-3), Brooks (1-1-2), Parker (01-1-2)

USUAL STARTING LINEUP

OFFENSE WR Jimi

Jimmy Smith (16) Tony Boselli (12) LG Ben Coleman (12) С Dave Widell (12) Michael Cheever (4) RG Rich Tylski (11) Brian DeMarco (5) Leon Searcy (16) ΤE Pete Mitchell (12) Derek Brown (8) Keenan McCardell (16) Mark Brunell (14) Natrone Means (11) James Stewart (5)

Ty Hallock (7)

FB Ty F DEFENSE

LE Jeff Lageman (16)
LT Renaldo Wynn (8)
Kelvin Pritchett (5)
RT Don Davey (10)
Seth Payne (5)
RE Clyde Simmons (13)
SLB Kevin Hardy (11)
MLB Bryan Schwartz (16)
WLB Eddie Robinson (13)

LCB Dave Thomas (9)
Aaron Beasley (7)
RCB Deon Figures (9)

Dave Thomas (7) LS Travis Davis (16)



1998 STATISTICS (11-5)

Postseason: 1-1

Head Coach: Tom Coughlin									
DATE	OPPONENT	SCORE	W/	L ATT					
Sep. 6	at Chicago	24-23	W	55,614					
Sep. 13	KANSAS CITY	21-16	W	69,821					
Sep. 20	BALTIMORE	24-10	W	67,069					
Sep. 27	at Tennessee	27-22	W	34,656					
Oct. 4	Open date								
Oct. 12	MIAMI	28-21	W	74,051					
Oct. 18	at Buffalo	16-17	L	77,635					
Oct. 25	at Denver	24-37	L	75,217					
Nov. 1	at Baltimore	45-19	W	68,915					
Nov. 8	CINCINNATI	24-11	W	67,040					
Nov. 15	TAMPA BAY	29-24	W	72,974					
Nov. 22	at Pittsburgh	15-30	L	59,124					
Nov. 29	at Cincinnati	34-17	W	55,432					
Dec. 6	DETROIT	37-22	W	70,717					
Dec. 13	TENNESSEE	13-16	L	65,657					
Dec. 20	at Minnesota	10-50	L	64,363					
Dec. 28	PITTSBURGH	21-3	W	74,143					
Jan. 3	NEW ENGLAN	D 25-10	W	71,139					
Jan. 10	at N.Y. Jets	24-34	L	78,817					
		JAX	(OPP					
TOTAL	FIRST DOWNS	28	7	309					
Rush		111		108					

				JA	<u> </u>	UPI	_
TOTAL FIRST [1WOC	NS		28		309	9
Rushing				11		108	
Passing				15	3	178	3
Penalty				2	3	23	3
3rd Down: N	lade//	٩tt	94	/22	0 8	31/222	2
3rd Down Po				42.		36.5	
4th Down: M	lade/	٩tt		4/	В	10/20)
4th Down Po				50.	0	50.0)
POSSESSION .				8:5		31:01	
TOTAL NET YA				521		5559	
Avg. Per Gar	ne		3	25.	9	347.4	1
Total Plays				98		1057	
Avg. Per Play				5.		5.3	
NET YARDS RI		٧G		210		2000	
Avg. Per Gar			1	31.		125.0	
Total Rushes				48		450	
NET YARDS PA		IG		311		3559	
Avg. Per Gar			1	94.		222.4	
Sacked/Yard	s Los	t		/23		30/209	
Gross Yards				334		3768	
Att./Comp.			463			77/325	
Completion I				58.		56.3	
Had Intercep				13		13	
PUNTS/AVERA				45.		8/43.5	
NET PUNTING				38.		8/34.0	
PENALTIES/YA			121	/89		09/953	
FUMBLES/BAL		ST		18/		25/17	
TOUCHDOWN	S			4		36	-
Rushing				15		9	
Passing				2		23	
Returns					4	4	1
BY PERIODS	_ 1		2	3		ОТРТ	
Jaguars	100	12	7 1	31	84	0 39	92

Opponent		7	-	.00	50	100	۰	000
SCORING	TD	RU	PA	RT	PAT	FG	s	TP
Hollis	0	0	0	04	45/45	21/26	0	108
Taylor	17	14	3	0			0	102
Smith	8	0	8	0			0	48
McCardell	6	0	6	0			0	38
Jones	4	0	4	0			0	24
Stewart	3	2	1	0			0	18
Mitchell	2	0	2	0			0	12
Banks	1	1	0	0			0	6
Barlow	- 1	0	0	1			0	6
Reasley	- 1	Λ	Ω	- 1			Λ	6

Darius

Quinn Shelton Whitted 0 0 47 19 24 445/4521/26 0 392 Jaguars Opponents36 9 23 430/3030/35 0 338

0 0

2-point conversions: McCardell, Jaguars 1-2, Opponents 1-6

PASSING	ATT	CMP	PCT	YARDS	YDS/ATT	TD	INT	LG	SK/YDS	RATING
Brunell	354	208	58.8	2601	7.35	20	9	78t	28/172	89.9
Quinn	64	34	53.1	387	6.05	2	3	64	9/49	62.4
Martin	45	27	60.0	355	7.89	2	0	67t	2/10	99.8
Jaguars	463	269	58.1	3343	7.22	24	12	78t	39/231	87.1
Onnonent	e 577	325	56.3	3768	6 53	23	13	79t	30/209	80.1

6

RUSHING	NO	YDS	AVG	LG	TD
Taylor	264	1223	4.6	77t	14
Stewart	53	217	4.1	30	2
Brunell	49	192	3.9	18	0
Banks	26	140	5.4	51	1
Jones	39	121	3.1	21	0
Shelton	30	95	3.2	16	1
Quinn	11	77	7.0	17	1
Howard	7	16	2.3	5	0
Whitted	3	13	4.3	16	0
Martin	5	8	1.6	6	0
Jaguars	487	2102	4.3	77t	19
Opponents	450	2000	4.4	61	9
RECEIVING	NO	YDS	AVG	LG	TD
Smith	78	1182	15.2	72t	8
McCardell	64	892	13.9	67t	6
Taylor	44	421	9.6	78t	3
Mitchell	38	363	9.6	38	2
Barlow	11	168	15.3	31	0
Shelton	10	79	7.9	19	0
Jones	8	90	11.3	31t	4
Stewart	6	42	7.0	19	1
	U	42	7.0	19	

61 30.5

3.0

78t 24

9 9.0 9 Ω 9

9 9.0

4 4 0

269 3343 12.4

325 3768 11.6

12 216 18.0 78t

Ω

Ω

Ω

0

INTERCEPTIONS	NO	YDS	AVG	LG	TD
Beasley	3	35	11.7	34	0
Hudson	3	10	3.3	8	0
Hardy	2	40	20.0	24	0
Davis	2	34	17.0	34	0
Devine	1	0	0.0	0	0
Figures	1	0	0.0	0	0
Thomas	1	0	0.0	0	0
Jaguars	13	119	9.2	34	0

Whitted

.lones

Moore

Crockett

Howard

Jaquars

Opponents

Opponents

PUNTING	NO	YDS	AVG	NET	TB	INLG	В
Barker	85	3824	45.0	38.5	11	2865	0
Jaguars	85	3824	45.0	38.5	11	2865	0
Opp.	78	3395	43.5	34.0	8	1767	0

PUNT RET.	NO	FC	YDS	AVG	LG	TD
Barlow	43	14	555	12.9	85t	1
Logan	2	0	26	13.0	17	0
Jaguars	45	14	581	12.9	85t	1
Opponents	40	11	332	8.3	25	0

KICKOFF RET.	NO	YDS	AVG	LG	TD
Barlow	30	747	24.9	91	0
Logan	18	414	23.0	53	0
Banks	5	133	26.6	65	0
Jones	2	-1	5	0	0
Mitchell	2	27	13.5	14	0
Fordham	1	0	0.0	0	0
Jones	1	21	21.0	21	0
McCardell	- 1	15	15.0	15	0
Sadowski	- 1	0	0.0	0	0
Moore	0	10		10	0
Jaguars	61	1366	22.4	91	0
Opponents	76	1858	24.4	88t	1

Standings: First in AFC Central

FGS	1-19	20-29	30-39	40-49	50+
Hollis	1/1	8/10	8/9	4/5	0/1
Jaguars	1/1	8/10	8/9	4/5	0/1
Opponents	1/1	7/7	12/12	7/11	3/4

Hollis: (23G) (37N, 21N) (34G, 25B) (18G, 36G) (45N) (35G, 23G, 27G) (45G, 51N) (33G) (39G) (31G, 27G, 34G) () (23G, 47G) (44G, 43G, 30G) (21G, 29G) (25G) () Opponents: (456, 35G, 42N, 19G) (36G, 43G, 29G) (25G) (34G, 32G, 32G) (54N) (24G) (31G, 63G, 32G) () (50G) (34G) (38G, 29G, 41G) (42N, 30G) (47N, 34G, 24G, 45G) (28G, 30G, 41G) (48G, 53G, 44G) (47N, 24G)

SACKS

Smeenge 7.5, Paup 6.5, Brackens 3.5, Pritchett 3.0, White 3.0, Smith 2.0, Hardy 1.5, Boyer 1.0, Wynn 1.0, Davis 0.5, Jurkovic 0.5, Jaguars 30, Opponents 39.

TACKLES (Solo, Assists, Total)

Hardy (100-86-186), Schwartz (49-64-113), Paup (56-50-106), Darius (61-44-105), Beasley (70-16-86), Thomas (51-18-69), Smeenge (24-42-66), T. Davis (44-20-64), Hudson (44-20-64), Jurkovic (23-38-61), Wynn (25-33-58), McManus (17-32-49), Brackens (26-22-48), Figures (37-9-46), White (18-20-38), Pritchett (23-14-37), Logan (16-13-29), Boyer (11-15-26), F. Smith (9-17-26), Curry (4-11-15), Payne (5-8-13), Mason (5-4-9), Hamilton (2-3-5), Settles (3-1-4), McElmurry (2-1-3), Threats (1-1-2), Devine (1-0-1)

USUAL STARTING LINEUP

Jimmy Smith (15) Tony Boselli (15) Ben Coleman (15) Quentin Neujahr (16) RG Brian DeMarco (8) Rich Tylski (7) RT Leon Searcy (15) TF Pete Mitchell (16) Damon Jones (7) WR Keenan McCardell (15) OB Mark Brunell (14) RB Fred Taylor (12) FB Daimon Shelton (8)

DEFENSE

RS

LE Joel Smeenge (14) John Jurkovic (9) Kelvin Pritchett (5) John Jurkovic (7) Kelvin Pritchett (4) Renaldo Wynn (4) RE Tony Brackens (8) Renaldo Wynn (7) SLB Bryce Paup (16) MLB Bryan Schwartz (12) Tom McManus (4) WLB Kevin Hardy (16) LCB Aaron Beasley (15) RCB Dave Thomas (12) Deon Figures (4) Donovin Darius (13)

Chris Hudson (13)





1999 STATISTICS (14-2)

неаа с	oacn: Iom	Cougn	IIn	
DATE				
Sep. 12	SAN FRANCIS	CO41-3	W	68,678
Sep. 19	at Carolina	22-20	W	64,261
Sep. 26	TENNESSEE	19-20	L	61,502
Oct. 3	at Pittsburgh	17-3	W	57,308
Oct. 11	at N.Y. Jets	16-6	W	78,216
Oct. 17	CLEVELAND	24-7	W	62,047
Oct. 24	Open date			
Oct. 31	at Cincinnati	41-10	W	49,138
Nov. 7	at Atlanta	30-7	W	68,466
Nov. 14	BALTIMORE	6-3	W	67,391
Nov. 21	NEW ORLEAN	NS41-23	W	69,772
Nov. 28	at Baltimore			68,428
Dec. 2	PITTSBURGH			
Dec.13	DENVER	27-24	W	71,357
Dec. 19	at Cleveland	24-14	W	72,038
Dec. 26	at Tennessee	14-41	L	66,641
Jan. 2	CINCINNATI	24-7	W	70,532
Jan. 15	MIAMI	62-7	W	75,173
Jan. 23	TENNESSEE	14-33	L	75,206
		JA	Χ	OPP

	JAX	OPP
TOTAL FIRST DOWNS	331	248
Rushing	116	72
Passing	194	159
Penalty	21	17
3rd Down: Made/Att	92/230	72/215
3rd Down Pct.	40.0	33.5
4th Down: Made/Att	5/10	5/20
4th Down Pct.	50.0	25.0
POSSESSION AVG.	31:57	28:03
TOTAL NET YARDS	5586	4334
Avg. Per Game	349.1	270.9
Total Plays	1085	951
Avg. Per Play	5.1	4.6
NET YARDS RUSHING	2091	
Avg. Per Game	130.7	90.3
Total Rushes	514	373
NET YARDS PASSING	3495	2890
Avg. Per Game	218.4	
Sacked/Yards Lost	36/221	57/373
Gross Yards	3716	3263
Att./Comp.	535/320	521/291
Completion Pct.	59.8	55.9
Had Intercepted	11	19
PUNTS/AVERAGE		96/41.4
NET PUNTING AVG.		96/34.5
PENALTIES/YARDS	90/755	
FUMBLES/BALL LOST	18/7	31/11
TOUCHDOWNS	42	24
Rushing	20	
Passing	16	18
Returns	6	0

Jaguars					103				396
Opponent	ts	44	. 8	31	40	52	2 0		217
SCORING	TD	RU	PA	RT	PA	т	FG	s	TP
Hollis	0	0	0	0	37/3	373	1/38	0	130
J. Stewart	13	13	0	0				0	78
J. Smith	6	0	6	0				0	38
F. Taylor	6	6	0	0				0	36
McCardell	5	0	5	0				0	32
Jones	4	0	4	0				0	24
Beasley	2	0	0	2				0	12
Brady	1	0	1	0				0	8
Brunell	1	1	0	0				0	8
Barlow	1	0	0	1				0	6
Brackens	1	0	0	1				0	6
Craft	1	0	0	1				0	6
Whitted	1	0	0	1				0	6
Team	0	0	0	0				2	4
Smeenge	0	0	0	0				1	2
Inguioro	42	20	16	-	27/2	721	1/20	2	206

2 3 4 OT PTS

BY PERIODS

Opponents24	4 6 18	022/22 17/18	0 217

Opponents24 6 18 022/22 17/18 0 217								
RATING								
82.0								
83.5								
82.3								
71.0								

	Postseason: 1-1				
RUSHING	NO	YDS	AVG	LG	TD
J. Stewart	249	931	3.7	44t	13
Taylor	159	732	4.6	52	6
Brunell	47	208	4.4	15	1
Banks	23	82	3.6	21	0
Howard	13	55	4.2	22	0
Mack	7	40	5.7	19	0
Fiedler	13	26	2.0	15	0
Whitted	1	9	9.0	9	0
Barker	1	6	6.0	6	0
Shelton	1	2	2.0	2	0
Jaguars	514	2091	4.1	52	20
Opponents	373	1444	3.9	46	6
RECEIVING	NO	YDS	AVG	LG	TD
J. Smith	116	1636	14.1	62	6
McCardell	78	891	11.4	49	5
Brady	32	346	10.8	30	1
J. Stewart	21	108	5.1	19	0
Jones	19	221	11.6	31	4
Barlow	16	202	12.6	31	0

wiegert		-3	-3.0	-3	
Jaguars	320	3716	11.6	62	16
Opponents	291	3263	11.2	65t	18
INTERCEPTIO	NSNO	YDS	AVG	LG	TD
Beasley	6	200	33.3	93t	2
Darius	4	37	9.3	29	0
Thomas	2	36	18.0	36	0
Brackens	2	16	8.0	16t	1
Bryant	2	0	0.0	0	0
McElmurry	1	26	26.0	26	0
Marts	1	10	10.0	10	0
Boyer	1	5	5.0	5	0
Jaguars	19	330	17.4	93t	3
Opponents	11	149	13.5	43	0

Banks

Taylor

Shelton

Howard

9.8

8.3

8.0 8 0

13 0

41 0

137 12 87 7.3

10 83

NOYDS	AVGNET	TB IN	LG	В
783260	41.836.9	6 32	83	C
783260	41.836.9	6 32	83	0
963976	41.434.5	10 21	75	1
	783260 783260	783260 41.836.9 783260 41.836.9	783260 41.836.9 6 32 783260 41.836.9 6 32	

PUNT RET.	NO	FC	YDSAVG LG	TD
Barlow	38	17	41410.9 74t	- 1
McCardell	6	4	41 6.8 19	0
Logan	1	0	7 7.0 7	0
Jaguars	45	21	46210.3 74t	1
Opponents	37	12	259 7.0 36	0

MOROIT HEI.	140	103	AVG	LG	יםו
Barlow	19	396	20.8	56	0
Whitted	8	187	23.4	98t	1
Mack	6	112	18.7	32	0
Banks	5	78	15.6	20	0
Jackson	3	58	19.3	23	0
McCardell	2	19	9.5	10	0
Chamblin	1	6	6.0	6	0
_ogan	1	25	25.0	25	0
Shelton	1	0	0.0	0	0
Jones	0	0			0
Jaguars	46	881	19.2	98t	1
Opponents	64	1474	23.0	66	0
2-point convers	ions:	Brad	v. Brur	nell. N	Mc-

Cardell, Smith, Jaguars 4-5, Opponents 0-2

Standings: First in AFC Central

FGS	1-19	20-29	30-39	40-49	50+
Hollis	0/0	12/13	8/9	10/15	1/1
Jaguars	0/0	12/13	8/9	10/15	1/1
Opponents	0/0	3/3	5/6	8/8	1/1

(41G,32G,50G,42G) Hollis: (36G,40G,31G,49N) (42G) (27G,41G) (32G,44G,21G) (20G,36G,24G) (43G,21G) (27G,48B,24G,34G) (28G,28G,41N) (45G,32G) () (25G,32G) (49N,41G,48N) () (34N,27G,28N) (49G,23G) Opponents: (42G) () (44G,48G) (48G) (33G,42G) () (29G) () (23G) (52G,39N) (46G,31G,33G) (40G,38G) (40G) () (30G,20G) ()

SACKS

Brackens 12.0, Hardy 10.5, Walker 10.0, Smeenge 5.0, Boyer 4.0, Lake 3.5, L. Smith 3.0, Marts 2.0, Beasley 1.5, Payne 1.5, Wynn 1.5, Paup 1.0, Curry 0.5, Jaguars 57, Opponents 36.

TACKLES (Solo, Assists, Total)

Hardy (87-66-153), Darius (68-47-115), Marts (66-46-112), Bryant (64-14-78), Brackens (47-29-76), Lake (56-15-71), Walker (34-37-71), Beasley (55-12-67), Payne (20-40-60), Smeenge (28-28-56), Paup (23-29-52), Boyer (23-20-43), Wynn (9-28-37), McElmurry (21-7-28), L. Smith (10-14-24), Thomas (12-3-15), Curry (4-6-10), McManus (5-4-9), Leroy (2-6-8), R. Stewart (3-5-8), Upshaw Schwartz (3-3-6)

USUAL STARTING LINEUP

OFFENSE WR Jimmy Smith (16)

LT	Tony Boselli (16)
LG	Ben Coleman (12)
С	John Wade (16)
RG	Zach Wiegert (12)
	Rich Tylski (8)
RT	Leon Searcy (16)
TE	Kyle Brady (12)
	Damon Jones (8)
WR	Keenan McCardell (15)
QB	Mark Brunell (15)
RB	Fred Taylor (9)
	James Stewart (7)

Daimon Shelton (9)

FB DEFENSE

Renaldo Wynn (10) LE Joel Smeenge (7) Gary Walker (16) RT Seth Payne (16) RE Tony Brackens (15) SLB Bryce Paup (14) MLB Lonnie Marts (16) Kevin Hardy (16) Fernando Bryant (16) RCB Aaron Beasley (16) SS Donovin Darius (16) FS Carnell Lake (16)



2000 STATISTICS (7-9)

292 1399

48 236 49 16

54 145 2.7 14

28 112 4 0 19 1

20 55 28 12

21 52 2.5 9t

3 28 9.3 20

2 8 4 0 4 n

2

2

94

91

64

36 240 6.7 19

14

13

12

4

3 26 8 7 13

1

INTERCEPTIONS NO YDS AVG LG

2

12

11

PUNTINGNO YDS AVGNETTB INLG B 76 3194 42.0 34.4 5 29 65 0

3

33

4

333 3947

481 2032

436 1685

RUSHING F. Taylor

A. Johnson

Brunell

Mack

Stith

Howard

Soward

Shelton

Dukes

Quinn

Martin

Jaquars

Opponents

RECEIVING

McCardell

J. Smith

Brady

F. Taylor

Soward

Whitted

Shelton

Howard

Barlow

.lones

Jaguars

R. Stewart

Logan

Boyer

Hardy

Barker

Lindsev

Soward

McCardell

Jaguars

Opponents

KICKOFF RET.

Stith

Barlow

Mack

Soward

Whitted

J. Williams

Opponents

Fordham

Lerov Jaguars

Opp.

Jaquars

PUNT RET. Barlow

Beasley

Nickerson

Brackens

Brvant

Jaguars

Opponents

Opponents

A Johnson

.I Williams

NO YDS AVG LG

3 1.5

2

-2 1.0

-6 -0.9

NO YDS AVG LG

1213 13.3 65t

729 11.4 36

154 11.0 45

137 10.5 37t

153 128 48

48 12.0 16

28 28 0 28

26 13.0 21

12 12.0 12

10 10.0 10

145 12 1 39

149 13 5 43

3 117 39.0 32.3 1 0 46 0

79 3311 41.9 34.3 6 29 65 0

90 3822 42.5 37.0 8 25 67 1

NO FC YDS AVG LG TD

29 14 200 6.9 21 0

14 5 108 7.7 18

46 19 333 7.2 22

38 7 478 12.6 82t 1

0 25 8.3 22

NO YDS AVG LG

785 23 8 47 11 224 204 27

93 23.3 28

16.8 20 0

0.0

6 104 173 35

67

50 25.0 30 0

0 0.0 0 0

0

73 1523 20.9 66

62 1323 21.3

7.0

39 39.0

Λ 0.0 Ω n

Λ 0.0 Ω

7.0 14

39

258 3407 13.2 77t

37 18.5 24

12 0 12

11.9 67t

1207 12.8 67t

4.8 71

2

n

n

0

0

18

TD

8

3

2

3

n

n

n

n

n

22

TD

0

0

0

0

0

n

0

0

TD

n

n

0

0

2

1.0 2

4.2

3.9 45t

Head Coach: Tom Coughlin							
DATE	OPPONENT	SCORE	W/I	ATT			
Sept. 3	at Cleveland	27-7	W	72,418			
Sept. 10	Oat Baltimore	36-39	L	68,843			
Sept. 17	CINCINNATI	13-0	W	45,653			
Sept. 25	5at Indianapolis	14-43	L	56,816			
Oct. 1	PITTSBURGH	13-24	L	64,351			
Oct. 8	BALTIMORE	10-15	L	65,194			
Oct. 16	at Tennessee	13-27	L	68,498			
Oct. 22	WASHINGTON	I 16-35	L	69,061			
Oct. 29	at Dallas (OT)	23-17	W	63,554			
Oct. 5	Open date						
Nov. 12	SEATTLE	21-28	L	68,063			
Nov. 19	at Pittsburgh	34-24	W	50,925			
Nov. 26	TENNESSEE	16-13	W	65,454			
Dec. 3	CLEVELAND	48-0	W	51,262			
Dec. 10	ARIZONA	44-10	W	53,472			

Dec. 23 at N.Y. Giants 25-28 L 77,924

14-17 L 50,469

Dec. 17 at Cincinnati

	JAX	OPP
TOTAL FIRST DOWNS	318	252
Rushing	109	85
Passing	193	144
Penalty	16	23
Third Down: Made /Att	.100/235	74/203
Third Down Pct.	42.6	36.5
Fourth Down: Made/At	t. 5/14	4/8
Fourth Down Pct.	35.7	50.0
POSSESSION AVG.	31:32	28:28
TOTAL NET YARDS	5690	4845
Average per Game	355.6	302.8
Total Plays	1080	934
Average Per Play	5.3	5.2
NET YARDS RUSHING	2032	1685
Average per Game	127.0	105.3
Total Rushes	481	436
NET YARDS PASSING	3658	3160
Average per Game	228.6	197.5
Sacked/Yards Lost	54/289	40/247
Gross Yards	3947	3407
Attempts/Completions	545/333	458/258
Completion Pct.	61.1	56.3
Had Intercepted	15	12
	79/41.9	90/42.5
NET PUNTING AVERAGE		90/37.0
PENALTIES/YARDS	95/703	96/814
FUMBLES/BALLS LOST		26/18
TOUCHDOWNS	40	39
Rushing	18	14
Passing	22	23
Returns	0	2
BY PERIODS 1 2	3 4	OT PTS

SCORING	TD	RU	РΔ	RT	PAT	FG	s	TP
Hollis	0	0	0			24/26	_	105
F. Taylor	14	12	2	0			0	84
J. Smith	8	0	8	0			0	48
McCardell	5	0	5	0			0	30
Brady	3	0	3	0			0	20
Lindsey	0	0	0	0	5/5	5/7	0	20
Whitted	3	0	3	0			0	18
Brunell	2	2	0	0			0	12
Howard	1	1	0	0			0	6
A. Johnso	n 1	1	0	0			0	6
Mack	1	1	0	0			0	6
Soward	1	0	1	0			0	6
Stith	1	_1	0	0			0	6
Jaguars	40	18	22	03	38/38	29/33	0	367
Opponent	s39	14	23	23	36/36	17/24	1	327

69 142 74 76 6 367

88 61 119

Jaguars

Opponents

2-point conversions: Brady, Jaguars 1-1, Opponents 2-3

PASSING	ATT	CMP	PCT	YARDS	YDS/ATT	TD	INT	LGS	SK/YDS	RATING
Brunell	512	311	60.7	3640	7.1	20	14	67t	54/289	84.0
Martin	33	22	66.7	307	9.30	2	1	65t	0/0	104.0
Jaguars	545	333	61.1	3947	7.24	22	15	67t	54/289	85.2
Opponent	s 458	258	56.3	3407	7.44	23	12	77t	40/247	85.8

Standings: Fourth in AFC Central

FGS	1-19	20-29	30-39	40-49	50+
Hollis	0/0	6/7	8/8	7/8	3/3
Lindsey	2/2	0/0	1/3	2/2	0/0
Jaguars	2/2	6/7	9/11	9/10	3/3
Opponents	s 2/2	6/7	4/5	5/10	0/0

Hollis: (50G,25G) (36G, 45G, 48G, 34G, 48G) () () () () (23G, 45G) (23G, 33G, 51G) (42G, 49B) () (36G, 33G) (27G, 20G, 38G) (40G, 24G) (36G, 50G, 40G) (28N) (36G) Lindsey: (30G, 33N, 19G) () (19G, 48G) (49G. 31N)

Opponents: () (44G) (44N, 47N) (41G, 22G) (19G) (47G, 32G, 43G, 21G, 24G) (26G, 44N, 28G) () (19G) () (40G, 42N) (30G, 38G, 28N) () (47N, 32G) (27G) (39N)

Brackens 7.5, Smeenge 6.0, Beasley 5.0, Walker 5.0, Boyer 3.5, Wynn 3.5, Hardy 3.0, Payne 2.0, Darius 1.0, Logan 1.0, Nickerson 1.0, Spicer 1.0, Meier 0.5, Jaguars 40, Opponents 54.

TACKLES (Solo, Assists, Total)

Hardy (88-61-149), Darius (80-32-112), Slaughter (45-63-108), Brackens (47-31-78), Nickerson (34-41-75), Payne (32-42-74), Walker (30-38-68), Logan (50-11-61), Bryant (42-15-57), Wynn (26-29-55), Beasley (45-8-53), Boyer (21-24-45), R. Stewart (28-11-39), Smeenge (13-18-31), L. Smith (11-19-30), Craft (24-5-29), Storz (10-15-25), K. Thomas (17-3-20), Meier (11-6-17), Marts (5-9-14), Leroy (5-8-13), Clark (3-3-6), Spicer (2-2-4), Swift (0-1-1)

USUAL STARTING LINEUP

OFFENSE WR Jimmy Smith (14)

LT	Tony Boselli (16)
LG	Brad Meester (16)
С	Jeff Smith (12)
RG	Brenden Stai (16)
RT	Zach Wiegert (8)
	Todd Fordham (8)
TE	Kyle Brady (16)
WR	Keenan McCardell (16)
QB	Mark Brunell (16)
RB	Fred Taylor (13)
FR	Daimon Shelton (9)

DEFENSE

LE	Renaldo Wynn (14)
LT	Gary Walker (14)
RT	Seth Payne (16)
RE	Tony Brackens (16)
SLB	Kevin Hardy (6)
	Lonnie Marts (2)
MLB	T.J. Slaughter (7)
	Hardy Nickerson (4)
WLB	Kevin Hardy (10)
	Brant Boyer (4)
LCB	Fernando Bryant (14)
RCB	Aaron Beasley (14)
SS	Donovin Darius (16)
ES	Rayna Stewart (9)

Mike Logan (7)







Head C	oacn:	Iom	Cough	lın		
DATE			SCORE	W	/L	ATT
Sept. 9	PITTSBI	JRGH	1 21-3	W	63	,785
Sept. 23	TENNES	SSEE	13-6	W	65	,994
Sept. 30	CLEVEL	AND(14-23	L	57	,875
Oct. 7	at Seatt	le	15-24	L	54	,524
Oct. 14	OPEN D	ATE				
Oct. 18	BUFFAL	.00	10-13	L	58	,893
Oct. 28	at Baltin	nore	17-18	L	69	439
Nov. 4	at Tenne	essee	24-28	L	68	798
Nov. 11	CINCINI	NATI	30-13	W	57	,161
Nov. 18	at Pittsb	urgh	7-20	L	62	,644
Nov. 25	BALTIM	ORE	21-24	L	53	,530
Dec. 3	GREEN	BAY	21-28	L	66	,908
Dec. 9	at Cincii	nnati	14-10	W	44	,920
Dec. 16	at Cleve	land	15-10	W	72	,818
Dec. 23	at Minne	esota	33-3	W	64	,150
Dec. 30	KANSAS	S CIT	Y 026-30	L	59	396
Jan. 6	at Chica	ıgo	13-33	L	66	944

Jan. 6 at Chicago	13-33 L	66,944
TV blackout	JAX	OPP
TOTAL FIRST DOWNS	289	300
Rushing	85	89
Passing	181	193
Penalty	23	18
Third Down: Made /A	tt.70/198	87/227
Third Down Pct.	35.4	38.3
Fourth Down: Made/A	Att. 3/12	5/18
Fourth Down Pct.	25.0	27.8
POSSESSION AVG.	28:01	31:59
TOTAL NET YARDS	4840	
Average per Game	302.5	316.9
Total Plays	969	
Average Per Play	5.0	4.8
NET YARDS RUSHING	1600	
Average per Game	100.0	100.7
Total Rushes	372	469
NET YARDS PASSING	3240	
Average per Game	202.5	
Sacked/Yards Lost	63/430	43/298
Gross Yards	3670	3757
Attempts/Completion		
Completion Pct.	60.1	65.1
Had Intercepted	14	12
PUNTS/AVERAGE	82/43.6	
NET PUNTING AVERAGE		83/35.0
PENALTIES/YARDS	97/710	96/834
FUMBLES/BALLS LOST		28/12
TOUCHDOWNS	34	30
Rushing	11	15
Passing	20	13
Returns	3	2

ouguais		73		50	50		•		,
Opponent	s	43	- 1	39	75	79	0	28	86
SCORING	TD	RU	PA	RT	PA	T F	G	S	ΓР
Hollis	0	0	0	0	29/3	118	/28	0	83
Mack	10	9	1	0				0	60
J. Smith	8	0	8	0				0	48
McCardell	6	0	6	0				0	38
Joseph	3	0	2	1				0	18
Brady	2	0	2	0				0	12
Battles	1	0	0	1				0	6
Beasley	1	0	0	1				0	6
Brunell	1	- 1	0	0				0	6
D. Jones	1	0	1	0				0	6
Moreau	1	- 1	0	0				0	6
Brackens	0	0	0	0				1	2
Holmes	0	0	0	0	1/	1 0	/0	0	1
Jaguars	34	11	20	3	30/3	218	/28	22	94
Opponent	s30	15	13	2	28/2	826	/35	02	86

49 83 90 72 0 294

conversions: McCardell, Jaguars 1-2, Opponents 0-2

_										
PASSING	ATT	CMP	PCT	YARDS	YDS/ATT	TD	INT	LG	SK/YDS	RATING
Brunell	473	289	61.1	3309	7.00	19	13	44	57/387	84.1
Quinn	61	32	52.5	361	5.92	1	1	45	6/43	69.1
Jaguars	534	321	60.1	3670	6.87	20	14	45	63/430	82.4
Opponents	544	354	65.1	3757	6.91	13	12	63	43/298	83.9

		-
S	tandings	:

RUSHING	NO	YDS	AVG	LG	TD
Mack	213	877	4.1	54	9
Joseph	68	294	4.3	27	C
Brunell	39	224	5.7	38	1
Taylor	30	116	3.9	24	C
Quinn	8	42	5.3	27	C
Moreau	8	27	3.4	14	1
Gibson	2	19	9.5	18	C
Whitted	1	4	4.0	4	C
Hanson	2	0	0.0	0	C
Smith	1	-3	-3.0	-3	С
Jaguars	372	1600	4.3	54	11
Opponents	469	1611	3.4	40	15
RECEIVING	NO	YDS	AVG	LG	TD
Smith	112	1373	12.3	35t	8
McCardell	93	1110	11.9	45	6
Brady	36	386	10.7	20t	2

Opponents	354	3757	10.6	63	13
Jaguars	321	3670	11.4	45	20
F. Taylor	2	13	6.5	11	0
Gibson	2	13	6.5	9	0
Whitted	2	17	8.5	10	0
Washington	5	36	7.2	12	0
Jones	8	140	17.5	40	1
Joseph	18	183	10.2	29t	2
Dawkins	20	234	11.7	28	0
Mack	23	165	7.2	25	1
Brady	36	386	10.7	20t	2
McCardell	93	1110	11.9	45	6

INTERCEPTIONS	NO	YDS	AVG	LG	TD
Nickerson	3	4	1.3	2	0
Beasley	3	0	0.0	0	0
Battles	2	26	13.0	26	0
Craft	2	4	2.0	4	0
Darius	1	39	39.0	39	0
McCree	1	10	10.0	10	0
Jaguars	12	83	6.9	39	0
Opponents	14	299	21.4	97t	2

PUNTING	NO	YDS	AVG	NET	ТВ	IN	LG	В
Hanson	82	3577	43.6	37.1	12	24	59	0
Jaguars	82	3577	43.6	37.1	12	24	59	0
Opp.	83	3359	40.5	35.0	6	31	68	0

NO FCYDSAVG LGTD

PUNT RET.

Gibson	38	22 3	333_	8.8	24	0
Jaguars	38	22 3	333	8.8	24	0
Opponents	38	15 2	295	7.8	43	0
KICKOFF RET.	NO	YDS	Α\	/G	LG1	ΓD
Gibson	26	511	19	.7	35	0
Joseph	17	428	25	.2	95t	1
Ross	8	150	18	8.8	26	0
Mack	2	49	24	1.5	31	0
Meier	2	14	7	.0	8	0
Boyd	- 1	0) (0.0	0	0
Price	- 1	4	4	1.0	4	0
Spicer	1	8	3 8	3.0	8	0
Jaguars	58	1164	20).1	95t	1
Opponents	65	1266	19	.5	49	0

Fifth in AFC Central

FGS	1-19	20-29	30-39	40-49	50+
Hollis	0/0	4/5	8/11	6/11	0/1
Jaguars	0/0	4/5	8/11	6/11	0/1
Opponents	0/0	11/12	4/5	10/15	1/3

Hollis: (22N) (35G, 37N, 39G) (42N) (32G, 48G 52N 48G) (41G) (40G) (38G) () (47N) (38N) (34G, 30G, 42N) (44N) (43G, 46G, 37G) (39G, 23G 21G, 21G) (28G, 42N)

Opponents: (41G) (47N, 22G, 43G) (35G, 28G, 30G) (40N, 25G) (41N, 39N, 30G, 46G) (49G, 28G) (51N, 46N) (26G, 52G) (48G, 28G) (41G, 41N) (52N, 29B) (47G) (29G) (32G) (47G, 40G, 29G) (47G, 23G, 25G, 22G)

SACKS

Brackens 11.0, Walker 7.5, Hardy 5.5, Payne 5.0, Wynn 5.0, K. Thomas 3.0, Spicer 2.0, Battles 1.0, McCree 1.0, Slaughter 1.0, Westmoreland 1.0, Jaguars 43, Opponents 63.

TACKLES (Solo, Assists, Total)

Nickerson (102-128-230), Darius (74-25-99), Hardy (61-37-98), Slaughter (50-42-92), Payne (46-40-86), Wynn (40-35-75), Walker (42-31-73), Brackens (41-30-71), Battles (50-14-64), Stroud (24-38-62), McCree (36-22-58), Bryant (50-6-56), Craft (48-8-56), Clark (20-28-48), K. Thomas (42-5-47), E. Thomas (15-29-44), Beasley (36-6-42), Spicer (22-19-41), Westmoreland (17-19-36), Meier (12-9-21), Posey (5-8-13), Tuipala (7-5-12), Wheeler (10-1-11), L. Smith (3-5-8), Boyd (2-2-4)

USUAL STARTING LINEUP

OFFENSE Jimmy Smith (16)

LT Todd Fordham (12) Tony Boselli (3) 1 G Brad Meester (16) C Jeff Smith (16) Zach Wiegert (16) Maurice Williams (16) RG RT Kyle Brady (16) TF WR Keenan McCardell (16) QB Mark Brunell (15) RB Stacey Mack (11)

Patrick Washington (6)

FΒ DEFENSE LE Renaldo Wynn (16)

Gary Walker (16) RT Seth Payne (16) RE Tony Brackens (12) SLB Kevin Hardy (9) Jeff Posey (5) MLB Hardy Nickerson (14) WLB T.J. Slaughter (6)

Edward Thomas (4) LCB Fernando Bryant (9) Jason Craft (4)

RCB Aaron Beasley (12) Donovin Darius (11) SS Ainsley Battles (5)

Marlon McCree (10) Ainsley Battles (6)



2002 STATISTICS (6-10)

287

98 436 4.4 23

43 207 4.8 27 0

25 139 5.6 41t 2

1 2 20 2

NO YDS AVG I G TD

80

49 408

44 525

43 461 10.7 42t

5

268 3019

314 3488

6

3 Ω 0.0 Ω

9

PUNTING NO YDS AVG NETTB INLG B

Hanson 81 3583 44.2 37.6 10 27 64 0

455 2089

487 2071

1027

246 9.8 45

79 7.2 187 20.8 79t

76 15.2 35

5 5.0

22 22.0 22

6 6.0 6

3

81 3583 44.2 37.6 10 27 64 0

65 2518 38.7 32.1 6 19 65 1

Ω

Ω

Ω

193 13.8

NO YDS AVG LG 1314

> 9 -0.9 -9 0

4.6 63t

4 6 63t 19

4 3 44t 14

12.8 47 8.3 72

11.9 48

5.0

11.3 79t

11.1 60t

YDS AVG LG

129 21.5 53

26 26 0 26

7.0

3.0

141 15.7 40t

NO FC YDS AVG LG TD

0 0.0 0 0

1 10 1 n

0 00 0 Ω

> 32 0

> -2 0

0

0

n

n

25 17 310 12.4 69t

28 17 311 11.1 69t

39 11 339 8.7 43

NO YDS AVG LG

562 20.8 234 19.5 54

236 23.6

-2.0

32 32 0 32

35 7.0

-2

3 3.0 3 n

62 1323 213

73 1523 20 9

Ω 0.0 Ω 0

12 12 0 12 n

10

3 53 17.7 3

9

0

2

0

19

TD

n

0

0

0

0

RUSHING

Taylor

Mack

Brunell

Smith

Garrard

Johnson

Jaguars

J. Smith

Taylor

Shaw

Brady

Mitchell

Johnson Lockett

Mack

Luzar

Jones

Jaguars

McCree

Craft

Brvant

Clark

Battles

Darius

Jaquars

Jaquars

PUNT RET.

Shaw

Craft

Gibson

Jaquars

Joseph

Charlton

Washington

Mack

Shaw

Luzar

Spicer

Tuipala

Jaguars

Opponents

Lockett

Redmond

Opponents

KICKOFF RET.

Charlton

Opponents

Avodele

Opponents

INTERCEPTIONS NO

Opponents

RECEIVING

Head Coach: Tom Coughlin

DATE	OPPONENT			L ATT
Sept. 8	INDIANAPOLI	S 25-28	L	56,595
Sept. 15	at Kansas City	23-16	W	77,934
Sept. 22	Open date			
Sept. 29	NEW YORK JE	TS 28-3	W	55,670
Oct. 6	PHILADELPH	IA 28-25	W	65,005
Oct. 13	at Tennessee	14-23	L	68,804
Oct. 20	at Baltimore	10-17	L	69,173
Oct. 27	HOUSTON	19-21	L	53,721
Nov. 3	at N.Y. Giants	17-24	L	78,337
Nov. 10	WASHINGTO	V 26-7	W	66,665
Nov. 17	at Houston	24-21	W	69,711
Nov. 24	at Dallas	19-21	L	62,204
Dec. 1	PITTSBURGH	23-25	L	55,260
Dec. 8	CLEVELAND	20-21	L	46,267
Dec. 15	at Cincinnati	29-15	W	42,092
Dec. 22	TENNESSEE	10-28	L	51,033
Dec. 29	at Indianapolis	s 13-20	L	56,755
TV bla	ackout			
		JA		OPP
TOTAL F	FIRST DOWNS	27	'5	324
Rushi	ng	10		112
Passi	ng	15	6	188
Penal			4	24
Third	Down: Made /			83/212
	Down Pct.	34		39.2
Fourt	h Down: Made	/Att. 18/2	26	11/20
Fourt	h Down Pct.	69	.2	55.0
POSSES	SSION AVG.	28:3	19	31:21

4851

303.2

959 1042

2089

130.6

2762

172.6

3019

58.0

81/44.2 65/38.7

89/685

12/6 20/13

38

19

9 14

42/257

455

5335

333.4

5.1

2071

129.4

3264

204.0

3488

60.5

65/32.1

96/717

35

36/224

487

TOTAL NET YARDS

Total Plays

Total Rushes

Gross Yards

Completion Pct.

Had Intercepted

PENALTIES/YARDS

TOUCHDOWNS

Rushing

Passing

FUMBLES/BALLS LOST

NET PUNTING AVERAGE81/37.6

PUNTS/AVERAGE

Average per Game

Average Per Play

NET YARDS RUSHING

Average per Game

NET YARDS PASSING

Average per Game

Sacked/Yards Lost

neturns				'			
BY PERIODS	1	2	3	4	ОТ	PTS	
Jaguars	41	102	72	113	0	328	
Opponents	47	100	74	94	0	315	

Attempts/Completions462/268 519/314

SCORING	GTD	RU	PA	RT	PAT	FG	S	TP
Mack	9	9	0	0			0	54
Taylor	8	8	0	0			0	52
Smith	7	0	7	0			0	44
Seder	0	0	0	01	1/11	8/12	0	35
Epstein	0	0	0	01	13/13	5/9	0	28
Brady	4	0	4	0			0	24
Boyd	0	0	0	0	7/7	5/5	0	22
Garrard	2	2	0	0			0	12
Johnson	2	0	2	0			0	12
Lockett	2	0	2	0			0	12
Mitchell	2	0	2	0			0	12
Shaw	2	0	1	1			0	12
Cunningh	am0	0	0	0	2/2	1/1	0	5
Meier	0	0	0	0			1	2
Jaguars	38	19	18	13	33/33	19/27	2	328
Opponen	ıts35	14	19	23	32/32	23/34	0	315

2-point conversions: Taylor 2. Smith. Jaguars 3-5, Opponents 2-3

PASSING	ATT	CMP	PCT	YARDS	YDS/ATT	TD	INT	LG	SK/YDS	RATING
Brunell	416	245	58.9	2788	6.70	17	7	79t	34/210	85.7
Garrard	46	23	50.0	231	5.02	1	2	22	7/40	53.8
Johnson	0	0	0.00	0	0.00	0	0	0	1/7	0.0
Jaguars	462	268	58.0	3019	6.53	18	9	79t	42/257	82.5
Opponent	s 519	314	60.5	3488	6.72	19	14	60t	36/224	81.5

Standings: Fourth in AFC Central

FGS	1-19	20-29	30-39	40-49	50+
Seder	0/0	4/4	2/3	2/4	0/1
Epstein	0/0	3/3	2/3	0/2	0/1
Boyd	0/0	3/3	2/2	0/0	0/0
Cunningham	0/0	1/1	0/0	0/0	0/0
Jaguars	0/0	11/11	6/8	2/6	0/2
Opponents	2/2	7/7	7/12	5/11	2/2

Seder: () () () () () () (50N, 35N, 34G) (24G) (27G, 43G, 27G, 42G) (22G, 40N) (41N, 31G) () () () ()

Boyd: () () () () () () () () () () () (33G, 22G) () (24G) (32G, 23G) Cunningham: () () () () () () () () () () (23G) ()

TEAM: (52N, 27G) (26G, 43N) (44N) (34G, 31G) () (39N, 22G) (50N, 35N, 34G) (24G) (27G, 43G, 27G, 42G) (22G, 40N) (41N, 31G) (23G) (33G, 22G) () (24G) (32G, 23G) Opponents: (33B) (25G, 38G, 39G) (46G) (31G) (40G, 26G, 33G, 32N) (46N, 30G) (45N, 43G, 45G) (41N, 37N, 27G) (49N) () (33N) (25G, 29G, 30G, 46G, 33G, 50G) (42N, 36B) (51G, 18G, 25G) (46N) (19G, 27G)

SACKS

Henderson 6.5, Stroud 6.5, Coleman 5.0, Spicer 4.0, Ayodele 3.0, Clark 2.0, Meier 2.0. Brackens 1.0. Charlton 1.0. Darius 1.0. McCree 1.0, Rainer 1.0, L. Smith 1.0, Westmoreland 1.0, Jaguars Opponents 42.

TACKLES (Solo, Assists, Total)

Rainer (87-101-188), Clark (73-79-152), Darius (74-42-116), Ayodele (51-57-108, Slaughter (47-59-106), McCree (63-22-85), Stroud (40-39-79), Henderson (59-20-79), (61-6-67), Craft (55-11-66), Westmoreland (26-38-65), Coleman (27-27-54), Spicer (28-17-45), Smith (16-20-36), Meier (20-12-32), Battles (19-6-25), Thomas (23-1-24), Charlton (22-2-24), Brackens (8-8-16), Tuipala (1-4-5), Boyd (3-1-4), Bean (1-0-1), Colinet (1-0-1), Combs (0-1-1), Mills (0-1-1)

USUAL STARTING LINEUP

OFFENSE

WR	Jimmy Smith (16)
LT	Zach Wiegert (5)
	Mike Pearson (11)
LG	Brad Meester (16)
С	John Wade (16)
RG	Chris Naeole (16)
RT	Maurice Williams (5)
	Todd Fordham (9)
TE	Kyle Brady (16)
WR	Patrick Johnson (6)
	Bobby Shaw (10)
QB	Mark Brunell (16)
RB	Fred Taylor (16)
FB/TE	Pete Mitchell (11)
	Patrick Washington (3)

DEFENSE

LE	Marco Coleman (16)
DT	Marcus Stroud (16)
DT	John Henderson (13)
RE	Tony Brackens (5)
	Rob Meier (7)
	Paul Spicer (4)
SLB	Danny Clark (12)
MLB	Wali Rainer (14)
WLB	T.J. Slaughte)
LCB	Fernando Bryant (16)
RCB	Jason Craft (16)
SS	Donovin Darius (16)
FS	Marlon McCree (16)

219







Se

Se

Se

Se

2003 STATISTICS (5-11)

53 212 4.0 30

25 108 43 18

8 19 24 12

4 8 20 6 Ω

1 6 6.0 6 Ω

3 -9 -3.0 4 n

442 1406

226 7.3 32

281 9.7

30 10.0 21

YDS AVG LG

> 12 12.0 12

4 4 0 4 Ω

4 4 0

4 4 0 4 Ω

2 20 2 Ω

45 1852 41.2 34.8 5 9 51

69 2853 41.3 33.5 6 13 58

23 1001 43.5 31.1 1 4 58 1

75 3077 41.0 34.1 7 24 58 0

NO FC YDS AVG LG TD 15 324 12.0 52

34 18 376 11 1 52

NO YDS AVG LG

272 19.4 35

> 21 21.0 21

10 10.0

58 1227 21.2 58

67 1316 19.6

3 420 10.5 40

831 203 61

20.0

7.0

0 45 9.0 14 0

481 2073

NO YDS

54 805 14.9 67

48 370 7.7 60t

35 487 13.9 84t

29

17 253 14.9 28

17 166 9.8 22 0

15 203 13.5 45

14 105 7.5 16

13 150 11.5 30

13 116 8 9 22

6 60 10.0 31

4 100 22.3 29

3 67

3

303

3

2

2

2 0 0.0 Ω 0

15 78 52 21

17 198

PUNTING NO YDS AVG NETTB INLG B

5

40

41

14

6 111 18.5 26 0

2 44 22.0 24 0

3 7 3.5 6

303 3385

144 4.1 18

13 19 3

Toefield

Leftwich

M Edwards

T. Edwards

Opponents

RECEIVING

T. Edwards

M. Edwards

Smith

Taylor

Bradv

Johnson

Hankton

Toefield

Wrighster

Redmond

Jaquars Opponents

Peterson

Ayodele

Mathis

Cooper

Darius

Trapp

Spicer

Bryant

Jaguars

Opponents

Royals

Hanson

Jaquars

Lewis

Allen

Lewis

Brady

Mathis

Jaguars

Opponents

Toefield

M. Edwards

Redmond

T. Edwards

Mathis

Jaguars

Opponents

KICKOFF RET.

PUNT RET.

Brackens

Craft

Fuamatu-Ma'afala 1

INTERCEPTIONS NO

Stokes

Allen

Lewis

Luzar

Hatchette

Jaquars

Brunell

Allen

Lewis

Fuamatu-Ma'afala 35

eau (Joacn: Jack	Del Ri	U	
ATE	OPPONENT	SCORE	W/L	ATT
ept. 7	at Carolina	23-24	L	72,134
ept. 14	IBUFFALO●	17-38	L	58,613
ept. 21	at Indianapolis	13-23	L	55,770
ept. 28	Bat Houston	20-24	L	70,041
ct. 5	SAN DIEGO	27-21	W	48,954
ct. 12	MIAMI	10-24	L	66,437
ct. 19	OPEN DATE			
ct. 26	TENNESSEE	17-30	L	55,918
ov. 2	at Baltimore	17-24	L	69,486
ov. 9	INDIANAPOLIS	●28-23	W	45,037
ov. 16	at Tennessee	3-10	L	68,809
ov 23	at N.Y. Jets	10-13	L	77.614

		JA	X	OPP
TV black	ackout			
Dec. 28	at Atlanta	14-21	L	70,266
Dec. 21	NEW ORLEANS	2 0-19	W	49,207
	at New England			68,436
	HOUSTON●			43,363
Nov. 30	TAMPA BAY	17-10	W	60,543
Nov. 23	at N.Y. Jets	10-13	L	77,614
Nov. 16	at Tennessee	3-10	L	68,809
Nov. 9	INDIANAPOLIS	28-23	W	45,037
	at Baltimore	17-24		69,486
Oct. 26	TENNESSEE	17-30	L	55,918
	OPEN DATE			
Oct. 12		10-24	L	66,437
OCL 3	SAN DIEGO	21-21	vv	40,904

 TV blackout 		
	JAX	OPP
TOTAL FIRST DOWNS	305	276
Rushing	118	84
Passing	163	172
Penalty	24	20
Third Down: Made/At	t. 80/216	92/218
Third Down Pct.	37.0	42.2
Fourth Down: Made/	Att. 13/26	7/14
Fourth Down Pct.	50.0	50.0
POSSESSION AVG.	30:09	29:51
TOTAL NET YARDS	5358	4657
Average per Game	334.9	291.1
Total Plays	1024	976
Average Per Play	5.2	4.8
NET YARDS RUSHING	2073	1406
Average per Game	129.6	87.9
Total Rushes	481	442
NET YARDS PASSING	3285	3251
Average per Game	205.3	203.2
Sacked/Yards Lost	28/136	24/134
Gross Yards	3421	3385
Atts/Completions	515/303	
Completion Pct.	58.8	59.4
Had Intercepted	17	15
PUNTS/AVERAGE	69/41.3	
NET PUNTING AVE.	69/33.5	75/34.1
PENALTIES/YARDS	108/895	103/881
FUMBLES/BALLS LOS	T 27/14	26/12

BY PERIODS	- 1	2	3	4	OT	PTS
Jaguars	34	93	57	92	0	276
Opponents	85	81	57	108	0	331

31

13

37

12

TOUCHDOWNS

Rushing

Returns

COODING	-	BU	DA	рπ	DAT		_	
SCORING						FG		
Marler	0	0	0		30/30	20/33		90
Taylor	7	6	- 1	0			0	42
Smith	4	0	4	0			0	24
T. Edwards	3	0	3	0			0	18
Toefield	3	2	1	0			0	18
Hatchette	2	0	2	0			0	12
Leftwich	2	2	0	0			0	12
Wrighster	2	0	2	0			0	12
Allen	1	0	1	0			0	6
Ayodele	1	0	0	- 1			0	6
Brady	1	0	1	0			0	6
Brunell	1	- 1	0	0			0	6
M. Edwards	1	- 1	0	0			0	6
FMa'afala	1	- 1	0	0			0	6
Johnson	1	0	1	0			0	6
Lewis	1	0	1	0			0	6
Jaguars :	31	13	17	1:	30/30	20/33	0;	276

Opp. 2-point conversions: Jaguars 0-1, Opp. 1-3

37 12 23 233/34 24/27 1331

PASSING	ATT	CMP	PCT	YARDS	YDS/ATT	TD	INT	LG	SK/YDS	RATING
Leftwich	418	239	57.2	2819	6.74	14	16	84t	19/90	73.0
Brunell	82	54	65.9	484	5.90	2	0	65t	9/46	89.7
Garrard	12	9	75.0	86	7.17	1	0	28	0/0	122.2
Toefield	2	1	50.0	32	16.00	0	0	32	0/0	95.8
Royals	1	0	0.00	0	0.00	0	1	0	0/0	0.0
Jaguars Opponents	515 510	303 303	58.8 59.4	3421 3385	6.64 6.64	17 23	17 15		28/136 24/134	76.0 82.0

Standings: Third in AFC South RUSHING NO YDS AVG LG Taylor 345 1572 2

13

12

TD

Ω

Ω

0

TD

0

Ω

n

0

0

0

4.6 62

4.3 62

3.2 29t

AVG LG

25.0 65t

2.0

2.7

14.5 29

11.3 84t

11.2 75t

7.5 13 15

11.6 52

1-19 20-29 30-39 40-49 50-Marler 0/0 10/11 4/8 5/12 1/2 0/0 10/11 4/8 5/12 1/2 Jaquars Opponents 0/0 8/8 9/9 6/8 1/2

Marler: (40G, 55B) (48N, 44G) (46N, 49G, 41N, 37G) (29G, 20G) (53G, 27G) (20G, 31N) (49G) (24G) () (44N, 39G) (36N, 23G) (46N, 28G, 41N) (35G, 41N, 28G) (24G, 23G, 34N) (43G, 35G, 21B) (30B)

Opponents: (496) (276) (46G, 36G, 29G) (48G, 50N) () (51G) (43G, 43G, 33G) (23G, 32G, 23G) (27G, 26G, 27G) (33G, 48N) (36G, 35G) (47G, 45N) () (22G, 31G) (33G, 38G) ()

SACKS

Brackens 6.0, Stroud 4.5, Douglas 3.5, Henderson 3.5, Meier 1.5, Ayodele 1.0, Barnes 1.0, Peterson 1.0, Slaughter 1.0, Thomas 1.0, Jaguars 24, Opponents 28.

TACKLES (Solo, Assists, Total)

Peterson (87-80-167), Ayodele (97-53-150), Darius (65-53-118), Stroud (82-19-101), Mathis (72-19-91), Henderson (60-17-77), Cooper (37-37-74), Clark (38-35-73), Bryant (59-12-71), Brackens (41-12-53), Spicer (24-13-37), Douglas (27-4-31), Craft (25-5-30), Meier (25-5-30), Slaughter (14-11-25), Barnes (13-2-15), Thomas (7-5-12), A. Mitchell (7-3-10), K. Mitchell (3-7-10), Trapp (3-2-5), Leonard (4-0-4), McCree (0-2-2), Franklin (1-0-1), Adams (0-1-1)

USUAL STARTING LINEUP

OFFENSE

WR	Jimmy Smith (12)
	Matthew Hatchette (4)
LT	Mike Pearson (16)
LG	Vince Manuwai (14)
	Jamar Nesbit (2)

C Brad Meester (16) RG Chris Naeole (16) RT Maurice Williams (16)

TF Kyle Brady (15) Trov Edwards (11) WR

J.J. Stokes (3) QB Byron Leftwich (13)

Mark Brunell (3) Fred Taylor (16)

Marc Edwards (16)

DEFENSE

Tony Brackens (15) LE Marcus Stroud (16) DT DT John Henderson (16) RF Hugh Douglas (16)

OLB Akin Ayodele (16) MI B Mike Peterson (16) OLB Danny Clark (9) T.J. Slaughter (3)

Keith Mitchell (2) LCB Fernando Bryant (16) RCB Rashean Mathis (10) Jason Craft (6)

SS Donovin Darius (16) FS Deke Cooper (10) Rashean Mathis (6)



2004 STATISTICS (9-7)

Head Coach: Jack Del Rio

DATE	OPPONENT	SCORE		
	at Buffalo	13-10	W	72,389
Sept. 19	DENVER	7-6	W	69,127
Sept. 26	at Tennessee	15-12	W	68,932
Oct. 3	INDIANAPOLI	S 17-24	L	73,114
Oct. 10	at San Diego	21-34	L	52,101
Oct. 17	KANSAS CITY	€22-16	W	66.413
Oct. 24	at Indianapoli	s 27-24	W	56,615
Oct. 31	at Houston	6-20	L	70,502
Nov. 7	OPEN DATE			
Nov. 14	DETROIT (OT	● 23-17	W	66.431
	TENNESSEE		L	69.703
Nov. 28	at Minnesota	16-27	L	64.004
	PITTSBURGH		Ē	76.877
Dec. 12	CHICAGO	22-3	W	67.572
	at Green Bay	28-25	W	70,437
	HOUSTON	0-21	Ĺ	66,227
	at Oakland	13-6	w	41.112
TV bla			•••	,
v Di	2011041	JA	x	OPP
TOTAL F	IRST DOWNS			290
Durk		, -,		200

TOTAL FIRST DOWNS	279	290
Rushing	88	83
Passing	161	181
Penalty	30	26
Third Down: Made /Att	. 80/217	84/205
Third Down Pct.	36.9	41.0
Fourth Down: Made/A	tt. 10/18	5/10
Fourth Down Pct.	55.6	50.0
POSSESSION AVG.	30:28	29:32
TOTAL NET YARDS	5009	5134
Average per Game	313.1	320.9
Total Plays	991	972
Average Per Play	5.1	5.3
NET YARDS RUSHING	1850	1777
Average per Game	115.6	111.1
Total Rushes	446	438
NET YARDS PASSING	3159	3357
Average per Game	197.4	209.8
Sacked/Yards Lost	32/156	37/217
Gross Yards	3315	3574
Attempts/Completions	513/305	497/306
Completion Pct.	59.5	61.6
Had Intercepted	11	16
PUNTS/AVERAGE	84/42.8	74/44.1
NET PUNTING AVG.	84/35.5	74/35.1
PENALTIES/YARDS	109/940	118/966
FUMBLES/BALLS LOST		30/12
TOUCHDOWNS	26	31
Rushing	9	7
Passing	17	18
Returns	0	6

SCORING 1	ΓD	RU	PA	RT	PAT	FG	S	TΡ
Scobee	0	0	0	02	21/21	24/31	0	93
J. Smith	6	0	6	0			0	36
G. Jones	3		0	0			0	18
Taylor	3	2	- 1	0			0	18
Wilford	2	0	2				0	14
Hankton	2	0	2	0			0	12
Leftwich	2	2	0	0			0	12
R. Williams	1	0	- 1	0			0	10
B. Jones	1	0	1	0			0	8
Brady	1	0	- 1	0			0	6
T. Edwards	1	0	- 1	0			0	6
FuMafala	1	- 1	0	0			0	6
Garrard	1	- 1	0	0			0	6
Toefield	1	0	- 1	0			0	6
Wrighster	1	0	1	0			0	6
Favors	0	0	0	0			1	2
D. Smith	0	0	0	0			1	2
Jaguars	26	9	17	02	21/21	24/31	2	261
Opponents	31	7	18	62	27/28	21/28	02	280

BY PERIODS

Jaquars Opponents 35 75 56 89

2-point conversions: R. Williams 2, B. Jones, Wilford, Jaguars 4-4, Opp. 2-3

RUSHING	NO	YDS	AVG	LG	TD
Taylor	260	1224	4.7	46	2
Toefield	51	169	3.3	16	0
G. Jones	62	162	2.6	12	3
Leftwich	39	148	3.8	17	2
Garrard	12	76	6.3	12	- 1
Fuamatu-Ma'afa	ala 20	69	3.5	10	- 1
T. Edwards	2	2	1.0	2	0
Jaguars	446	1850	4.1	46	9
Opponents	438	1777	4.1	47	7

RECEIVING	NO	YDS	AVG	LG	TD
Smith	74	1172	15.8	65	6
T. Edwards	50	533	10.7	36	1
Taylor	36	345	9.6	64t	1
Toefield	28	151	5.4	16	1
Williams	27	268	9.9	26	1
Wilford	19	271	14.3	46	2
Yoder	14	157	11.2	56	0
Brady	14	103	7.4	21	1
Wrighster	10	69	6.9	12	1
Hankton	9	81	9.0	14t	2
M. Edwards	7	41	5.9	15	0
B. Jones	6	84	14.5	26t	1
Fuamatu-Ma'af	ala 4	19	4.8	8	0
G. Jones	3	13	4.3	9	0
Allen	2	8	4.0	5	0
Lewis	1	4	4.0	4	0
Leftwich	1	-7	-7.0	-7	0
Jaguars	305	3315	10.9	65	17
Opponents	306	3574	11.7	54	18

INTERCEPTION	SNO	YDS	AVG	LG	TD
Darius	5	80	16.0	37	0
Mathis	5	42	8.4	21	0
Grant	2	4	2.0	4	0
Washington	2	0	0.0	0	0
Cooper	1	0	0.0	0	0
D. Smith	1	0	0.0	0	0
Jaguars	16	126	7.9	37	0
Opponents	11	163	14.8	43t	1

PUNTING NO YDS AVG NETTB INLG B Hanson 84 3592 42.8 35.5 9 28 69 0 Jaguars 84 3592 42.8 35.5 9 28 69 0 Opponents74 3265 44.1 35.1 13 19 80 0

PUNT RET.	NO	FC	YDS	AVG	LG	TD
Lewis	23	7	227	9.9	50	0
Allen	15	2	144	9.6	32	0
T. Edwards	3	- 1	26	8.7	14	0
Mathis	- 1	0	8	8.0	8	0
Jaguars	42	10	405	9.6	50	0
Opponents	38	13	429	11.3	83t	2

KICKOFF RET.	NO	YDS	AVG	LG	TD
Lewis	21	386	18.4	26	0
T. Edwards	15	335	22.3	45	0
Allen	11	210	19.1	25	0
G. Jones	5	90	18.0	23	0
Toefield	3	43	14.3	19	0
Brady	- 1	15	15.0	15	0
M. Edwards	- 1	8	8.0	8	0
Jaguars	57	1087	19.1	45	0
Opponents	50	995	19.9	52	0

FGS	1-19	20-29	30-39	40-49	50+
Scobee	0/0	10/10	8/11	5/7	1/3
Jaguars	0/0	10/10	8/11	5/7	1/3
Opponents	0/0	9/9	7/10	5/8	0/1

Scobee: (25G, 27G) () () (35N, 48G, 42G, 22G) () (51N) (26G, 32G, 26G, 53G) (44G, 49N, 36G) (31G) (35G, 48G, 44N) (33G, 32G, 42G) (32N, 20G, 29G, 36G, 60N) (30G, 25G) () (31N) (26G, 22G)

Standings: Second in AFC South

Opponents: (42N, 25G) (44G, 22G, 51N) (26G, 40G) (46G) (21G, 28G) (31G, 42N) (34G) (38G, 21G) (32N, 21G) (41G) (25G, 33G) (37G) (47N, 42G) (35G, 31N) (34B) (35G, 27G)

Favors 5.5, Henderson 5.5, Peterson 5.0, Stroud 4.5, McCray 3.5, Gildon 3.0, Ayodele 2.0, D. Smith 2.0, Barnes 1.0, Cooper 1.0. Grant 1.0. Patterson 1.0. Meier 0.5, Ransom 0.5, Jaguars 37, Opponents

TACKLES (Solo, Assists, Total)

Peterson (102-76-178), Ayodele (82-49-131), Darius (78-47-125), Henderson (78-20-98), Washington (65-21-86), Grant (63-21-84), Stroud (63-17-80), D. Smith (43-35-78), Mathis (54-17-71), Favors (27-12-39), Cooper (23-12-35), Meier (21-12-33), McCray (21-6-27), Bolden (22-3-25), Hendricks (13-10-23), Gildon (16-3-19), Thomas (14-2-16), Ransom (9-7-16), Barnes (5-5-10), Patterson (2-6-8), Spicer (5-2-7), Blade (4-1-5), Green (2-0-0), Maddox (1-0-1)

USUAL STARTING LINEUP

OFFENSE

OFFE	NOE
WR	Jimmy Smith (16)
LT	Ephraim Salaam (12)
	Mike Pearson (4)
LG	Vince Manuwai (16)
С	Brad Meester (16)
RG	Chris Naeole (16)
RT	Maurice Williams (16)
TE	Kyle Brady (8)
	Todd Yoder (8)
	George Wrighster (3)
WR	Reggie Williams (15)
QB	Byron Leftwich (14)
RB	Fred Taylor (14)
FB	Marc Edwards (5)

Greg Jones (3)

LE Rob Meier (8)

DEFENSE

	Bobby McCray (7)
	Paul Spicer (2)
DT	Marcus Stroud (16)
DT	John Henderson (16)
RE	Greg Favors (11)
	Lionel Barnes (3)
OLB	Akin Ayodele (16)
MLB	Mike Peterson (16)
OLB	Daryl Smith (13)
LCB	Rashean Mathis (16)
RCB	Dewayne Washington (16
SS	Donovin Darius (16)
FS	Deon Grant (16)



4 OT PTS

6 261

3















2005 STATISTICS (12-4)

Head	Coach: Jac	k Del R	io	
DATE	OPPONENT	SCORE	W/I	ATT
Sept. 1	SEATTLE	26-14	W	65,204
Sept. 18	Bat Indianapolis	3-10	L	56,460
Sept. 25	5at N.Y. Jets (C	T)26-20	W	77,422
Oct. 2	DENVER	7-20	L	66,045
Oct. 9	CINCINNATI	23-20	W	66,137
Oct. 16	at Pittsburgh (C	T)23-17	W	63,891
Oct. 23	OPEN DATE			
Oct. 30	at St. Louis	21-24	L	65,251
Nov. 6	HOUSTON	21-14	W	64,613
Nov. 13	BALTIMORE	30-3	W	66,107
Nov. 20	at Tennessee	31-28	W	69,149
Nov. 27	at Arizona	24-17	W	37,198
Dec. 4	at Cleveland	20-14	W	70,941
Dec. 11	INDIANAPOLI	S 18-26	L	67,164
Dec. 18	SAN FRANCISO	00 10-9	W	64,764
Dec. 24	at Houston	38-20	W	70,025
Jan. 1	TENNESSEE	40-13	W	65,485
Jan. 7	at New Englar	nd 3-28	L	68,756

	JAX	OPP
TOTAL FIRST DOWNS	301	273
Rushing	97	79
Passing	170	158
Penalty	34	36
Third Down: Made /Att.		67/205
Third Down Pct.	41.3	32.7
Fourth Down: Made/Att	. 4/10	4/14
Fourth Down Pct.	40.0	28.6
POSSESSION AVG.	31:33	28:27
TOTAL NET YARDS	5149	4655
Average per Game	321.8	290.9
Total Plays	1021	963
Average Per Play	5.0	4.8
NET YARDS RUSHING	1959	1709
Average per Game	122.4	106.8
Total Rushes	502	434
NET YARDS PASSING	3190	2946
Average per Game	199.4	184.1
	32/162	47/277
Gross Yards	3352	3223
Attempts/Completions4		
Completion Pct.	58.1	59.1
Had Intercepted	6	19
	33/42.4	88/42.8
NET PUNTING AVERAGE		
		30/1055
FUMBLES/BALLS LOST	27/11	21/9
TOUCHDOWNS	42	30
Rushing	18	4
Passing	21	22
Returns	3	4

Opponen	ıs	30		17	30	00 U	-	.09
SCORING	TD	RU	PA			FG		
Marler	0	0	0	0;	30/30	20/33	0	90
Scobee	0	0	0	03	38/39	23/30	0	107
Wilford	7	0	7	0			0	42
Smith	6	0	6	0			0	36
M. Jones	5	0	5	0			0	30
G. Jones	4	4	0	0			0	24
Toefield	4	4	0	0			0	24
Garrard	3	3	0	0			0	20
Taylor	3	3	0	0			0	18
Leftwich	2	2	0	0			0	12
Wimbush	2	1	0	1			0	12
Wrighster	2	0	2	0			0	12
Brady	1	0	1	0			0	6
Mathis	1	0	0	1			0	6
Pearman	1	1	0	0			0	6
Peterson	1	0	0	1			0	6
Jaguars	42	18	21	3	38/39	23/30	0	381
Opp.	30	4	22	4:	29/30	20/27	0	269

4 OT PTS 70 113 99 12 361

BY PERIODS

67

Postseason: 0-1							
	NO	VDS	AVG	ï			

RUSHING	NO	YDS	AVG	LG	TD
Taylor	194	787	4.1	71t	3
G. Jones	151	575	3.8	27	4
Garrard	31	172	5.5	28	3
Pearman	39	149	3.8	45	1
Toefield	36	142	3.9	32t	4
Leftwich	31	67	2.2	9	2
M. Jones	12	51	4.3	25	0
Wimbush	3	12	4.0	7	- 1
Williams	2	3	1.5	10	0
Gray	3	1	0.3	3	0
Jaguars	502	1959	3.9	71t	18
Opponents	434	1709	3.9	51	4
RECEIVING	NO	YDS	AVG	LG	TD
Smith	70	1023	14.6	45t	6
Wilford	41	681	16.6	39	7

RECEIVING	NO	YDS	AVG	LG	TD
Smith	70	1023	14.6	45t	6
Wilford	41	681	16.6	39	7
M. Jones	36	432	12.0	42	5
Williams	35	445	12.7	41	0
Pearman	32	240	7.5	19	0
Brady	18	157	8.7	33	1
Wrighster	13	120	9.2	27	2
Taylor	13	83	6.4	13	0
G. Jones	10	65	6.5	10	0
Wimbush	5	26	5.2	6	0
B. Jones	3	49	16.3	41	0
Toefield	3	17	5.7	11	0
Hankton	3	15	5.0	8	0
Manuwai	1	-1	-1.0	-1	0
Jaguars	283	3352	11.8	45t	21
Opponents	285	3223	11.3	83t	22

INTERCEPTION	S NO	YDS	AVG	LG	TD
Mathis	5	79	15.8	41t	- 1
Cousin	4	18	4.5	14	0
Peterson	3	54	18.0	26t	- 1
Grant	3	29	9.7	29	0
Wright	2	4	2.0	4	0
Cooper	1	0	0.0	0	0
Smith	1	0	0.0	0	0
Jaguars	19	184	9.7	41t	2
Opponents	6	90	15.0	37	0

PUNTING NO YDS AVGNETTB INLG B Hanson 82 3517 42.9 36.9 11 33 74 82 3517 42.9 36.9 11 33 74 1 88 3763 42.8 36.7 6 22 75 1 Opp.

PUNT RET.	NO	FC	YDS	AVG	LG	TD
Pearman	49	15	410	8.4	24	0
Owens	3	0	6	2.0	6	0
Mathis	1	0	-1	-1.0	-1	0
Jaguars	53	15	415	7.8	24	0
Onnonente	20	15	226	8 1	72t	- 1

KICKOFF RET.	NO	YDS	AVG	LG	TD
Wimbush	39		24.5		1
Pearman	8		23.4		0
Alexis	1	31	31.0	31	0
Brady	1	24	24.0	24	0
G. Jones	1	0	0.0	0	0
Jaguars	50	1197	23.9	91t	1

2-point conversions: Garrard, Jaguars 1-1, Opp. 0-0

Standings: Second in AFC South

FGS	1-19	20-29	30-39	40-49	50+
Scobee	0/0	9/9	7/8	5/10	2/3
Jaguars	0/0	9/9	7/8	5/10	2/3
Opponents	0/0	2/2	8/10	9/14	1/1

Scobee: (23G, 41G, 43N, 29G, 41G) (42N, 28G) (32G, 40G) () (32G, 51G, 53G) (23G) (49N, 44N) () (48G, 33G, 26G) (31G) (30G, 38N) (24G, 29G) (27G) (52N, 32G) (40N, 26G) (46G, 38G)

Opponents: () (41G) (35G, 25G) (41N, 46B, 33G, 42G) (31G, 48G) (29G, 46N) (41G) () (41G) () (43N, 42G) (34N) (40G, 34G, 38G, 46G) (35G, 47G, 33G) (37G, 53G, 38N, 48N) ()

SACKS

Hayward 8.5, Spicer 7.5, Peterson 6.0, Meier 6.0, McCray 5.5, D. Smith 4.0, Henderson 3.0, Ayodele 2.5, Grant 1.5, Stroud 1.0, Maddox 1.0, Cousin 0.5, Jaguars 47, Opponents 32.

TACKLES (Solo, Assists, Total)

Peterson (104-86-190), D. Smith (68-49-117), Ayodele (62-38-100), Grant (69-21-90), Henderson (62-21-83), Cooper (52-28-80), Wright (50-28-78), Mathis (46-24-70), Stroud (42-24-66), Spicer (43-13-56), Cousin (31-25-56), Hayward (39-10-49), Meier (35-12-47), Sensabaugh (21-10-31), McCray (20-3-23), Wiley (7-4-11), Darius (6-2-8), Thomas (5-2-7), Gilbert (4-3-7), Favors (1-4-5), Richardson (3-1-4), Maddox (3-1-4), Starks (3-1-4), Winborn (2-0-2), Roberson (1-1-2), Davis (1-0-1), Sorensen (1-0-1), Chase (0-1-1)

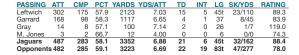
USUAL STARTING LINEUP

OFFENSE

WR	Jimmy Smith (16)
LT	Khalif Barnes (12)
	Mike Pearson (2)
	Ephraim Salaam (2)
LG	Vince Manuwai (16)
С	Brad Meester (12)
	Dennis Norman (4)
RG	Chris Naeole (15)
RT	Maurice Williams (16)
TE	Kyle Brady (14)
	George Wrighster (6)
WR	Reggie Williams (7)
	Ernest Wilford (8)
QB	Byron Leftwich (11)
	David Garrard (5)
RB	Fred Taylor (11)
	LaBrandon Toefield (2

FB Greg Jones (13)

DEFE	NSE
LE	Reggie Hayward (15)
DT	Marcus Stroud (16)
DT	John Henderson (15)
RE	Paul Spicer (14)
OLB	Akin Ayodele (11)
MLB	Mike Peterson (16)
OLB	Daryl Smith (16)
DB	Terry Cousin (5)
LCB	Rashean Mathis (16)
RCB	Kenny Wright (16)
SS	Donovin Darius (2)
	Deke Cooper (12)
	Gerald Sensabaugh (2)
FS	Deon Grant (16)





2006 STATISTICS (8-8)

Head Coach: Jack Del Rio

DATE	OPPONENT SO	CORE	W/L	TIX DIS.
Sep. 10	DALLAS	24-17	W	67,164
Sep. 18	PITTSBURGH	9-0	W	67,164
Sep. 24	at Indianapolis	14-21	L	57,041
Oct. 1	at Washington (OT	30-36	L	89,450
Oct. 8	N.Y. JETS	41-0	W	66,604
Oct. 15	OPEN DATE			
Oct. 22	at Houston	7-27	L	70,035
Oct. 29	at Philadelphia	13-6	W	69,249
Nov. 5	TENNESSEE	37-7	W	66,524
Nov. 12	HOUSTON	10-13	L	65,918
Nov. 20	N.Y. GIANTS	26-10	W	67,164
Nov. 26	at Buffalo	24-27	L	63,608
Dec. 3	at Miami	24-10	W	73,160
Dec. 10	INDIANAPOLIS	44-17	W	67,164
Dec. 17	at Tennessee	17-24	L	69,143
Dec. 24	NEW ENGLAND	21-24	L	67,164
Dec. 31	at Kansas City	30-35	L	77,500
		JA	х	OPP

	JAX	OPP
TOTAL FIRST DOWNS	293	259
Rushing	127	94
Passing	147	143
Penalty	19	22
Third Down: Made /Att.	85/217	63/227
Third Down Pct.	39.2	36.6
Fourth Down: Made/A	tt. 7/14	4/14
Fourth Down Pct.	50.0	28.6
POSSESSION AVG.	32:11	27:49
TOTAL NET YARDS	5423	4538
Average per Game	338.9	283.6
Total Plays	989	978
Average Per Play	5.5	4.6
NET YARDS RUSHING	2541	1460
Average per Game	158.8	91.3
Total Rushes	513	420
NET YARDS PASSING	2882	3078
Average per Game	180.1	192.4
Sacked/Yards Lost	30/178	35/200
Gross Yards	3060	3278
Att./Completions	446/266	523/294
Completion Pct.	59.6	56.2
Had Intercepted	14	20
PUNTS/AVERAGE	73/40.0	90/41.4
NET PUNTING AVE.	73/33.4	90/35.8
PENALTIES/YARDS	97/806	80/684
FUMBLES/BALLS LOST	16/9	12/4
TOUCHDOWNS	42	32
Rushing	23	14
Passing	17	12
Returns	2	6

SCORING	TD	RU	PAI	RT	PAT	FG	S	TP
Scobee	0	0	0	0	41/41	26/32	0.	119
Jones-Drew	16	13	2	1			0	96
Taylor	6	5	1	0			0	36
M. Jones	4	0	4	0			0	24
R. Williams	4	0	4	0			0	24
Wrighster	3	0	3	0			0	18
Gray	2	2	0	0			0	12
Leftwich	2	2	0	0			0	12
Wilford	2	0	2	0			0	12
Lewis	- 1	0	1	0			0	6
Pearman	- 1	1	0	0			0	6
Starks	- 1	0	0	1			0	6
Jaguars	42	23	17	2	41/41	26/32	03	371
Opponents	32	14	12	6	31/31	17/24	0	274

2-point conversions: JAGUARS 0-1, OPPONENTS 0-0

BY PERIODS	1	2	3	4	ОТ	PTS
Jaguars	72	112	80	107	0	371
Onnonente	61	64	72	71	6	274

RUSHING	NO	YDS	AVG	LG	TD
Taylor	231	1146	5.0	76	5
Jones-Drew	166	941	5.7	74t	13
Garrard	47	250	5.3	20	0
Pearman	19	89	4.7	12	1
Leftwich	25	41	1.6	7	2
R. Williams	7	33	4.7	10	0
Gray	2	26	13.0	17t	2
Toefield	10	22	2.2	12	0
Alexis	3	5	1.7	3	0
Wimbush	1	3	3.0	3	0
M. Jones	2	-15	-7.5	-6	0
Jaguars	513	2541	5.0	76	23
Opponents	420	1460	3.5	40	14
RECEIVING	NO	YDS	AVG	LG	TD

RECEIVING	NO	YDS	AVG	LG	TD
R. Williams	52	616	11.8	48	4
Jones-Drew	46	436	9.5	51t	2
M. Jones	41	643	15.7	49	4
Wrighster	39	353	9.1	23	3
Wilford	36	524	14.6	41	2
Taylor	23	242	10.5	36	1
Lewis	13	126	9.7	31	1
Hankton	5	48	9.6	15	0
Brady	5	37	7.4	13	0
Wimbush	4	23	5.8	9	0
Pearman	2	12	6.0	7	0
Jaguars	266	3060	11.5	51t	17
Opponents	294	3278	11.1	68t	12

INTERCEPTIONS	NO	YDS	AVG	LG	TD
Mathis	8	146	18.3	55	0
Grant	2	25	12.5	24	0
Sensabaugh	2	8	4.0	8	0
Starks	1	55	55.0	55t	1
Cousin	1	16	16.0	16	0
Peterson	1	15	15.0	15	0
Greisen	1	6	6.0	6	0
D. Smith	1	4	4.0	4	0
B. Williams	1	4	4.0	4	0
Webb	1	1	1.0	1	0
Ingram	1	0	0.0	0	0
Jaguars	20	280	14.0	55t	1
Opponents	14	222	15.9	83t	2

PLINTING	NO YDS AVG	NET	TR	INLGB
Hanson	722920 40.6	33.4	7	20 58 1
Jaguars	732820 40.0	22.4	7	20 58 1
Opp.	903724 41.4	35.8	7	25 73 2

PUNT RET.	NO	FC	YDS	AVG	LG	TD
Pearman	32	16	283	8.8	29	0
C. Owens	9	5	56	6.2	13	0
Mathis	2	1	9	4.5	9	0
Jones-Drew	1	0	13	13.0	13	0
Toefield	1	0	0	0.0	0	0
Jaguars	45	22	361	8.0	29	0
Opponents	29	16	343	11.8	82t	2

KICKOFF RET.	NO	YDS	AVG	LG	TD
Jones-Drew	31	860	27.7	93t	1
Wimbush	8	181	22.6	33	0
Brady	4	18	4.5	9	0
Pearman	3	56	18.7	22	0
Collier	1	8	8.0	8	0
M. Owens	1	4	4.0	4	0
Toefield	1	9	9.0	9	0
Jaguars	49	1136	23.2	93t	1
Opponents	60	1262	21.0	70	0

FGS	1-19	20-29	30-39	40-49	50+
Scobee	0/0	5/6	7/7	14/18	0/1
Jaguars	0/0	5/6	7/7	14/18	0/1
Opponents	0/0	7/7	3/6	7/10	0/1

Standings: Third in AFC South

SCOBEE: (35G, 49N) (31G, 32G, 42G) (24N, 49N) (46G, 43G, 41G) (43G, 40G) () (40G, 27G) (47G, 21G, 39G) (44G) (39G, 24G, 23G, 48G) (42N, 27G) (48G) (48N, 48G, 34G, 46G) (43G) (53N) (33G)

OPPONENTS: (32G, 36N) () () (44G, 37G, 37G) () (38N, 43G, 21G) (25G, 28G) () (25G, 32N, 52N, 28G) (40G) (21G, 42G) (42N, 42G) (41G) (44N, 27G) (48G, 49N) ()

SACKS

McCray 10, Meier 5, Henderson 3.5, Spicer 3, Smith 3, Stroud 2.5, Hawkins 2, Pettway 2, Ingram 1.5, McDaniel 1, Gilbert 1, Stanley 0.5, Jaguars 35, Opponents 30.

TACKLES (Solo, Assists, Total)

Smith (107-83-170), Ingram (67-50-117), Grant (61-24-85), Greisen (48-34-82), Mathis (54-17-71), Henderson (52-12-64), Williams (47-16-63), Darius (47-13-60), Spicer (47-12-59), McCray (42-7-49), Sensabaugh (33-14-47), Peterson (27-20-47), Meier (37-8-45), Cousin (30-12-42), Stroud (31-3-34), Starks (14-13-27), McDaniel (15-6-21), Wiley (14-5-19), Webb (13-3-16), Gilbert (12-4-16), Hawkins (7-1-8), Iwuh (4-3-7), Pettway (5-0-5), Fudge (5-0-5), Stanley (3-1-4), Cordova (3-0-3), Sorensen (2-0-2), Hayward (1-1-0)

USUAL STARTING LINEUP

OFFENSE

WR	Ernest Wilford (12)
	Matt Jones (4)
1 T	Khalif Barnes (15)

LG Vince Manuwai (16) С Brad Meester (16) RG Chris Naeole (16) RT Maurice Williams (16)

TE Kyle Brady (14) George Wrighster (10) Marcedes Lewis (3) Reggie Williams (14) WR

OB Byron Leftwich (6) David Garrard (10) RB Fred Taylor (15) Derrick Wimbush (6) FB

DEFENSE

Reggie Hayward (1) Bobby McCray (12) Marcus Stroud (11) Rob Meier (8) John Henderson (16) DE Paul Spicer (16)

OLB Nick Greisen (10) Clint Ingram (11) MLB Mike Peterson (5) OLB Daryl Smith (16)

DB Terry Cousin (4) LCB Rashean Mathis (16) RCB Brian Williams (15) SS Donovin Darius (10)

Gerald Sensabaugh (7) FS Deon Grant (16)

PASSING	ATT	CMP	PCT	YARDSY	DS/ATT	TD	INT	LGS	ACK/YDS	RATING
Garrard	241	145	60.2	1735	7.20	10	9	49	20/119	80.5
Leftwich	183	108	59.0	1159	6.33	7	5	51t	9/48	79.0
Gray	22	13	59.1	166	7.55	0	0	32	1/11	82.8
M. Jones	0	0		0		0	0		0/0	
Jaguars	446	266	59.6	3060	6.86	17	14	51t	30/178	80.0
Opponents	523	294	56.2	3278	6.27	12	20	68t	35/200	66.8















2007 STATISTICS (11-5)

Head Coach: Jack Del Rio DATE OPPONENT SCORE W/LTIX.DIS. TENNESSEE● 10-13 L 13-7 W 61,821

76,463

76,917

63,715

58,793

OPP

3

Sept. 23at Denver 23-14 W Sept. 30OPEN DATE Oct. 7 at Kansas City 17-7 W Oct. 14 HOUSTON® 37-17 W Oct. 22 INDIANAPOLIS 7-29 L

Sept. 16ATLANTA

Dec. 16 at Pittsburgh

67.164 Oct. 28 at Tampa Bay 24-23 W 65.133 Nov. 4 at New Orleans 24-41 L 70.009 Nov. 11 at Tennessee 28-13 W 69.143 Nov. 18 SAN DIEGO 24-17 W 66.732 Nov. 25 BUFFALO 36-14 W 64.546 Dec. 2 at Indianapolis 25-28 L 57,302 Dec. 9 CAROLINA 37-6 W 66,090

Dec. 23 OAKLAND 49-11 W 66,905 Dec. 30 at Houston 28-42 L 70.660 Jan. 5 at Pittsburgh 31-29 W 63,629 Jan. 12 at New England 20-31 L TV blackout

29-22 W

JAX.

TOTAL FIRST DOWNS	328	286
Rushing	127	92
Passing	180	181
Penalty	21	13
Third Down: Made/At	t.100/219	80/201
Third Down Pct.	45.7	39.8
Fourth Down: Made/	Att. 19/33	11/23
Fourth Down Pct.	57.6	47.8
POSSESSION AVG.	32:08	27:52
TOTAL NET YARDS	5719	5021
Average per Game	357.4	313.4
Total Plays	1022	970
Average Per Play	5.6	5.2
NET YARDS RUSHING	2391	1605
Average per Game	149.4	100.3
Total Rushes	522	390
NET YARDS PASSING	3328	3416
Average per Game	208.0	213.5
Sacked/Yards Lost	31/167	37/244
Gross Yards	3495	3660
Att./Completions	469/288	543/319
Completion Pct.	61.4	58.7
Had Intercepted	8	20
PUNTS/AVERAGE	54/41.6	66/43.5
NET PUNTING AVE.	54/36.9	66/37.3
PENALTIES/YARDS	76/594	82/636
FUMBLES/BALLS LOS		
TOUCHDOWNS	50	35
Rushing	18	12
Passing	28	20

SCORING	TDF	U	PAF	ЗΤ	PAT	FG S	TP
Scobee	0	0	0	0	26/27	12/13 0	62
Jones-Dre	w10	9	0	1		0	60
Williams	10	0	10	0		0	60
Carney	0	0	0	0	20/21	9/11 0	47
Taylor	5	5	0	0		0	30
G. Jones	4	2	2	0		0	24
M. Jones	4	0	4	0		0	24
Northcutt	4	0	4	0		0	24
Wilford	3	0	3	0		0	18
Lewis	2	0	2	0		0	12
Garrard	1	1	0	0		0	8
Angulo	1	0	1	0		0	6
Broussard	1	0	1	0		0	6
Glenn	1	0	0	1		0	6
Ingram	1	0	0	1		0	6
D. Smith	1	0	0	1		0	6
Toefield	1	1	0	0		0	6
Myjahatar	4	0	4	0		0	-

Returns

50 18 28 4 46/48 21/24 0 411 Jaquars 35 12 20 3 32/32 18/23 1 304 Opp.

Postseason: 1-1

BY PERIODS 4 OT PTS 2 3 Jaguars 108 76 135 47 104 67 86 Opponents

RUSHING AVG Taylor 1,202 4.6 57t 3.8 19 Jones-Drew 167 768 9 Garrard 185 49 G. Jones 42 119 2.8 Gray Northcutt 19 57 27 3. n ŏ 6 8 Toefield 13 27 2.1 R. Williams 8 8.0 0 Podlesh n 522 2,391 4.6 18 Jaguars Opponents 390 1,605 4.1

RECEIVING AVG LG 11.5 35 13.7 55t Wilford 518 44 Northcutt 601 0 Jones-Drew 43 R. Williams 38 629 16.6 80t 10 37 391 25 10.6 2 Lewis M. Jones 13.2 Wrighster 17 123 7.2 36 27 G. Jones 11 99 9.0 2 Estandia 136 15.1 Taylor 9 58 6.4 18 0 Angulo 8 81 10.1 22 Broussard 31.5 126 Smolko 5.0 0 Toefield 4.0 288 3.495 80t Jaguars 12.1 Opponents 319 3,660 11.5 58t

INTERCEPTION	SNO	YDS	AVG	LG	TD
Nelson	5	76	15.2	37	0
Knight	4	31	7.8	15	0
B. Williams	3	10	3.3	6	0
Ingram	1	39	39.0	39t	1
Glenn	1	28	28.0	28t	1
Mathis	1	23	23.0	23	0
Peterson	1	12	12.0	12	0
Cousin	1	9	9.0	9	0
Starks	- 1	7	7.0	7	0
Durant	1	2	2.0	2	0
Fudge	1	0	0.0	0	0
Jaguars	20	237	11.9	39t	2
Opponents	8	215	26.9	75t	1

PUNTING NO YDS AVGNETTB INLG B Podlesh 54 2249 41.6 36.9 2 14 76 0 Jaguars 54 2249 41.6 36.9 2 14 76 0 66 2868 43.5 37.3 4 24 70 0

PUNT RET. NO FC YDS AVG LG TD Northcutt Jones-Drew 3 0 28 9.3 17 Hawkins 0 0 0.0 0 0 ō 0.0 Nkang 0 0 C. Owens 0.0 ŏ Ö Starks 14 324 10.1 Jaguars Opponents

KICKOFF RET.	NO	YDS	AVG	LG	TD
Jones-Drew	31	811	26.2	100t	1
C. Owens	5	94	18.8	31	0
Starks	5	81	16.2	22	0
Toefield	3	57	19.0	26	0
Wrighster	2	35	17.5	29	0
Broussard	1	20	20.0	20	0
Landri	1	0	0.0	0	0
Smolko	- 1	12	12.0	12	0
Jaguars	49	1110	22.7	100t	1
Opponents	67	1323	19.7	104t	2

2-point conversions: Garrard, Jaguars 1-2, Opponents 3-3

CMP PCT YARDS YDS/ATT **RATING PASSING** ATT LG SK/YDS 64.0 59t 208 55.6 61.4 801 986 85.6 97.1 3.495 Jaguars Opponents 543 6.74

Standings: Second in AFC South

FGS	1-19	20-29	30-39	40-49	50+
Scobee	0/0	6/6	3/3	3/4	0/0
Carney	2/2	3/3	3/3	1/3	0/0
Jaguars	2/2	9/9	6/6	4/7	0/0
Opponents	0/0	5/6	7/8	6/8	0/1

Scobee: (22G) () () () () () () () () (48G) (46G, 33G, 22G, 23G, 20G) (46N, 47G) (21G, 20G, 33G) (36G) () ()

Jaguars: (22G) (35G, 27G) (19G, 27G, 18G) (20G, 48N) (42N, 37G) () (41G) (30G) () (48G) (46G, 33G, 22G, 23G, 20G) (46N, 47G) (21G, 20G, 33G) (36G) () ()

Opponents: (20G, 31G) (43N, 26N), () (31N) (20G, 35G, 33G) (36G, 20G) (44G, 22G, 42G) (46G, 43N, 52N, 34G) (36G, 49G) (23G) () () (49G, 39G) () (41G) ()

Spicer 7.5, Meier 4, Hawkins 3.5, Hayward 3.5, McCray 3, Stroud 3, Henderson 2, Peterson 2, Smith 1.5, Cousin 1, Durant 1, Ingram 1, Mincey 1, Nelson 1 Pettway 1, TEAM 1, Jaguars 37, Opponents 31.

USUAL STARTING LINEUP

OFFENSE

Ernest Wilford (14) WR LT Khalif Barnes (14) LG Vince Manuwai (15)

С Brad Meester (11)

Dennis Norman (5) RG Chris Naeole (8)

Maurice Williams (10)

RT Tony Pashos (15) TE Marcedes Lewis (16)

George Wrighster (6) ΤE

Dennis Northcutt (11) WR

Reggie Williams (6) David Garrard (12)

Quinn Gray (4)

RB Fred Taylor (15)

Greg Jones (11) FB

DEFENSE

Reggie Hayward (10) Bobby McCray (9)

DT Marcus Stroud (9) Rob Meier (9)

DT John Henderson (15)

RF Paul Spicer (12)

OLB Clint Ingram (11) Justin Durant (8)

MLB Mike Peterson (10)

OLB Daryl Smith (15)

LCB Rashean Mathis (14)

RCB Brian Williams (14)

Aaron Glenn (4)

Sammy Knight (15) Gerald Sensabaugh (2)

FS Reggie Nelson (15)



TACKLES	TT	UT	Α	SACKS	INT	PD	TFL	QBP	FF	FR
Sammy Knight	132	95	37	0	4-31	12	3	0	0	0
Daryl Smith	117	79	38	1.5-10.5	0	8	6	2	0	1*
Mike Peterson	116	71	45	2-10	1-12	2	3	2	1	1
Reggie Nelson	82	57	25	1-6	5-76	12	1	1	2	0
Brian Williams	70	50	20	0	3-10	14	0	0	1	0
Justin Durant	70	50	20	0	1-2	2	3	5	1	0
Rashean Mathis	67	47	20	0	1-23	7	2	0	1	0
Terry Cousin	65	41	24	1-10	1-9	6	0	0	0	0
Clint Ingram	65	41	24	1-0	1-39@	3	2	2	0	0
Paul Spicer	50	36	14	7.5-48.5	0	1	4	41	3	1
John Henderson	49	38	11	2-15	0	4	2	13	1	0
Rob Meier	37	21	16	4-26	0	1	2	29	0	0
Marcus Stroud	35	24	11	3-15	0	1	2	9	0	1
Reggie Hayward	24	23	1	3.5-27.5	0	1	2	18	1	0
Bobby McCray	24	19	5	3-23	0	3	2	22	1	0
Aaron Glenn	19	13	6	0	1-28^	3	0	0	0	0
Scott Starks	16	11	5	0	1-7	3	0	0	0	0
Brian Iwuh	17	10	7	0	0	0	0	0	1	0
Derek Landri	14	12	2	0	0	0	3	14	0	0
Brent Hawkins	13	11	2	3.5-28	0	0	0	14	0	1
Jeremy Mincey	12	7	5	1-7.5	0	1	0	6	0	0
Jamaal Fudge	10	7	3	0	1-0	3	0	0	1	1
Grady Jackson	8	8	0	0	0	0	3	7	0	0
Gerald Sensabaugh	8	4	4	0	0	0	0	0	0	1
Kenny Pettway	7	4	3	1-10	0	0	0	4	1	0
Lamont Thompson	6	6	0	0	0	0	0	0	0	0
Pat Thomas	5	2	3	0	0	0	0	0	0	0
Tony McDaniel	4	4	0	0	0	0	0	2	0	0
Shantee Orr	3	2	1	0	0	0	0	0	0	0
TEAM	0	0	0	1-5	0	0	0	0	0	0

[@] Interception returned 39 yards for a touchdown vs. Carolina

SPECIAL TEAMS	TACKLES	SOLO	ASST	BLK/KICK	FF	FR
Chad Nkang	30	24	6	0	0	0
Brian Iwuh	22	16	6	0	0	1
Scott Starks	20	17	3	0	0	0
Montell Owens	19	14	5	0	1	0
Terry Cousin	12	6	6	0	0	0
Jamaal Fudge	10	6	4	0	0	0
Reggie Nelson	9	8	1	0	0	0
Brent Hawkins	9	6	3	0	0	0
Greg Estandia	7	6	1	0	0	0
Kenny Pettway	7	5	2	0	0	0
Greg Jones	5	5	0	0	0	0
Justin Durant	5	4	1	0	0	0
Lamont Thompson	4	3	1	0	0	0
Shantee Orr	3	3	0	0	0	0
Chad Owens	2	2	0	0	0	0
Pat Thomas	2	1	1	0	0	0
Clint Ingram	2	1	1	0	0	0
Joe Zelenka	2	0	2	0	0	0
Marquis Cooper	1	1	0	0	0	0
Jeremy Mincey	1	1	0	0	0	0
Isaac Smolko	1	1	0	0	0	0

^{*} Fumble returned 77 yards for a touchdown vs. Houston ^ Interception returned 28 yards for a touchdown at Tampa Bay





PLAYOFF GAME SUMMARIES

1996 AFC WILD-CARD PLAYOFF ● JAGUARS 30, BILLS 27 **DECEMBER 28, 1996, RICH STADIUM**

JACKSONVILLE JAGUARS (10-7) 10 7 **BUFFALO BILLS (10-7)**

The Jaguars won their first-ever playoff game with a come-from-behind victory over Buffalo and became the first road team to win a postseason game at Rich Stadium. Natrone Means rushed for 175 yards and a touchdown, and Mike Hollis kicked three field goals, the game-winner with 3:07 to play. Buffalo jumped out to a 7-0 lead, but Clyde Simmons intercepted Jim Kelly and ran 20 yards for a score to tie the game. Simmons also had two sacks. Buffalo took a 27-20 lead early in the fourth quarter, but Mark Brunell found Jimmy Smith for a 2-yard TD pass to tie the score, and Aaron Beasley recovered a fumble prior to Hollis' field goal.

TEAM	QTR	TIME	SCORING PLAY	TEAM STATS	JAX	BUFF
Buf.	1	11:30	Thomas 7 pass from Kelly (Christie kick)	First Downs	18	19
Jax.	1	6:26	Simmons 20 interception return (Hollis kick)	Total Yards	409	308
Buf.	1	2:26	Thomas 2 run (Christie kick)	Rushing Yards	184	92
Jax.	1	0:10	Hollis 27 field goal	Passing Yards	225	216
Jax.	2	3:45	Means 30 run (Hollis kick)	Att-Comp-Int 33	3-18-23	36-22-1
Buf.	2	1:56	Christie 33 field goal	Third Downs	7-17	5-15
Buf.	3	10:20	Christie 47 field goal	Fourth Downs	1-1	0-1
Jax.	3	2:45	Hollis 24 field goal	Punts-Avg. 5	5-50.6	5-43.2
Buf.	4	14:17	Burris 38 interception return (Christie kick)	Fumbles-Lost	0-0	4-2
Jax.	4	8:40	Smith 2 pass from Brunell (Hollis kick)	Penalties-Yards	6-42	6-39
Jax.	4	3:07	Hollis 45 field goal	Possession	33:06	26:54
Attenda	ance:	70.213	 Temperature: 49 degrees 			

RUSHING: Jaguars - Means 31-175 (1 TD), Brunell 3-9, Stewart 1-0, Bills - Thomas 14-50 (1 TD), Kelly 4-18, Holmes 9-10, Tasker 1-9, Tindale 1-5

PASSING: Jaquars - Brunell 33-18-239. 1 TD. 2 INTs. Bills - Kelly 32-21-239. 1 TD. 1 INT. Collins 4-1-7, 0 TD, 0 INT

RECEIVING: Jaguars - Smith 5-58 (1 TD), McCardell 4-76, Mitchell 3-64, Maston 2-21, Jackson 1-11. Brown 1-8. Stewart 1-5. Means 1-(-4). Bills - Early 9-122. Reed 3-32. Tasker 3-30. Johnson 3-27. Thomas 3-24, Holmes 1-11

SACKS: Jaguars 3 (Simmons 2, Brackens 1), Bills 2 (Covington 1, White 1) INTERCEPTIONS: Jaguars 1 (Simmons [TD]), Bills 2 (Burris [TD], Smith)

1996 AFC DIVISIONAL PLAYOFF ● JAGUARS 30, BRONCOS 27 **JANUARY 4, 1997, MILE HIGH STADIUM**

JACKSONVILLE JAGUARS (11-7) 30 **DENVER BRONCOS (13-4)**

The Jaguars won their seventh straight game as they shocked the football world with their upset victory over the 13-3 Broncos. After falling behind 12-0, the Jaquars scored on their next six possessions, all on drives of 50 yards and longer, taking a 30-20 lead. Denver had not lost at home all season and had not lost a playoff game at Mile High Stadium since 1984. Natrone Means rushed for 140 yards, and Mark Brunell threw TD passes to Keenan McCardell and Jimmy Smith. The Jaquars dominated in yards, first downs and time of possession.

TEAM	QTR	TIME	SCORING PLAY	TEAM STATS	JAX	DEN
Den.	1	6:22	Hebron 1 run (Elam kick blocked by Simmons)	First Downs	22	21
Den.	1	0:33	Sharpe 18 pass from Elway (run failed)	Total Yards	443	351
Jax.	2	11:15	Hollis 46 field goal	Rushing Yards	203	126
Jax.	2	2:58	Means 8 run (Hollis kick)	Passing Yards	240	225
Jax.	2	0:10	Hollis 42 field goal	Att-Comp-Int	29-18-03	38-25-0
Jax.	3	8:51	McCardell 31 pass from Brunell (Hollis kick)	Third Downs	8-15	6-12
Jax.	4	10:51	Hollis 22 field goal	Fourth Downs	0-0	1-1
Den.	4	7:37	Davis 2 run (Davis run)	Punts-Avg.	3-39.7	5-42.6
Jax.	4	3:39	Smith 16 pass from Brunell (Hollis kick)	Fumbles-Lost	0-0	1-0
Den.	4	1:50	McCaffrey 15 pass from Elway (Elam kick)	Penalties-Yards	s 3-18	8-64
				Possession	32.24	27:36

Attendance: 75,678 • Temperature: 46 degrees

RUSHING: Jaguars - Means 21-140 (1 TD). Brunell 7-44. Stewart 8-19. Broncos - Davis 14-91 (1 TD), Elway 5-30, Hebron 2-5 (1 TD)

PASSING: Jaguars - Brunell 29-18-245, 2 TD, 0 INT, Broncos - Elway 38-25-226, 2 TD, 0 INT RECEIVING: Jaquars - McCardell 5-59 (1 TD), Means 4-46, Smith 3-71 (1 TD), Jackson 3-35, Mitchell 2-9, Stewart 1-25, Broncos - Davis 7-24, Miller 5-67, McCaffrey 5-54 (1 TD), Craver 3-17. Sharpe 2-31 (1 TD), Carswell 2-18, R.Smith 1-15

SACKS: Jaguars 1 (Robinson 1), Broncos 2 (Aldridge 1, Williams 1)

INTERCEPTIONS: Jaguars 0, Broncos 0



JACKSONVILLE JAGUARS (11-8) 0 3 3 0 — 6 NEW ENGLAND PATRIOTS (13-5) 7 6 0 7 — 20

In just their second season, the Jaguars' saw their hopes of reaching the Super Bowl end in the AFC Championship game on a cold night in New England. The game began ominously for Jacksonville on its first series, when punter Bryan Barker fielded a high snap and was tackled at the Jaguars' four-yard line. The Patriots scored a touchdown two plays later. Mistakes haunted the Jaguars throughout the game, with a total of four turnovers - three on their last four possessions - including an end zone interception and a fumble that was returned for a touchdown.

TEAM	QTR	TIME	SCORING PLAY	TEAM STATS	JAX	NE
NE	1	12:34	Martin 1 run (Vinatieri kick)	First Downs	18	13
Jax.	2	10:33	Hollis 32 field goal	Total Yards	289	234
NE	2	7:23	Vinatieri 29 field goal	Rushing Yards	101	73
NE	2	0:00	Vinatieri 20 field goal	Passing Yards	188	161
Jax.	3	2:37	Hollis 28 field goal	Att-Comp-Int	38-20-2	33-20-1
NE	4	2:24	Smith 47 fumble return (Vinatieri kick)	Third Downs	5-14	2-13
				Fourth Downs	0-2	1-2
				Punts-Avg.	5-36.4	6-39.7
				Fumbles-Lost	3-2	2-1
				Penalties-Yards	4-23	2-5
				Possession	34:43	25:17

Attendance: 60,190 • Temperature: 27 degrees

RUSHING: Jaguars - Means 19-43, Stewart 7-40, Brunell 6-34, Barker 1-(-16), Patriots - Martin 19-59 (1 TD), Meggett 3-9, Bledsoe 1-4, Byars 1-1

PASSING: Jaguars - Brunell 38-20-190, 0 TD, 2 INTs, Patriots - Bledsoe 33-20-178, 0 TD,1 INT RECEIVING: Jaguars - Mitchell 7-63, McCardell 6-62, Smith 3-45, Stewart 2-8, Brown 1-10, Barlow 1-2, Patriots - Glenn 5-33, Jefferson 4-91, Byars 4-16, Martin 3-18, Meggett 3-15, Coates 1-5

SACKS: Jaguars 2 (Davey 1, Simmons 0.5, Robinson 0.5), Patriots 1 (Slade 1)

INTERCEPTIONS: Jaguars 1 (Beasley), Patriots 2 (Bruschi, Clay)

1997 AFC WILD-CARD PLAYOFF ● BRONCOS 42, JAGUARS 17 DECEMBER 27, 1997, MILE HIGH STADIUM

JACKSONVILLE JAGUARS (11-6) 0 7 10 0 — 17 DENVER BRONCOS (13-4) 14 7 0 21 — 42

The Jaguars returned to the site of their historic playoff upset over Denver a year earlier, but the outcome was not to be the same. The Broncos took a 21-0 lead early in the second quarter, however the Jaguars closed the gap to 21-17 in the third quarter with a blocked punt returned for a touchdown and looked to make a rally. On the next series the defense forced a fumble, but the Jaguars could not capitalize as a fumbled snap at the Denver 16-yard line ended the Jaguars' momentum. The Broncos rolled up 511 yards on offense, 310 of them on the ground, and scored five rushing touchdowns in the game. The Jaguars held the ball for just 19:01, their lowest time of possession ever.

TEAM	QTR	TIME	SCORING PLAY	TEAM STATS	JAX	DEN
Den.	1	7:39	Davis 2 run (Elam kick)	First Downs	14	28
Den.	1	2:37	Smith 43 pass from Elway (Elam kick)	Total Yards	237	511
Den.	2	10:46	Davis 5 run (Elam kick)	Rushing Yards	50	310
Jax.	2	5:09	Means 1 run (Hollis kick)	Passing Yards	187	201
Jax.	3	13:33	Hollis 38 field goal	Att-Comp-Int	32-18-1	24-16-0
Jax.	3	9:16	Davis 29 blocked punt return (Hollis kick)	Third Downs	3-10	12-16
Den.	4	13:21	Loville 25 run (Elam kick)	Fourth Downs	0-1	1-1
Den.	4	3:43	Loville 8 run (Elam kick)	Punts-Avg.	4-29.5	3-33.0
Den.	4	1:11	Hebron 6 run (Elam kick)	Fumbles-Lost	1-1	3-2
				Penalties-Yards	9-54	9-94
				Possession	19:01	40:59

Attendance: 74,481 ● Temperature: 27 degrees

RUSHING: Jaguars - Means 10-40 (1 TD), Stewart 1-6, Brunell 3-4, Broncos - Davis 31-184 (2 TD),

Loville 11-103 (2 TD), Hebron 6-23 (1 TD), Elway 1-0

PASSING: Jaguars´ - Brunell 32-18-203´, 0 TD´, 1 INT, Broncos - Elway 24-16-223, 1 TD, 0 INT RECEIVING: Jaguars - McCardell 6-55, Smith 6-55, Stewart 3-46, Jones 1-37, Mitchell 1-7, Means 1-3, Broncos - Davis 4-11, Smith 3-99 (1 TD), McCaffrey 2-33, Green 2-32, Sharpe 2-29, Griffith 2-9 I oville 1-10

SACKS: Jaguars 3 (Simmons 2, Hudson 1), Broncos 3 (Gordon 1, Price 1, Tanuvasa 1)

INTERCEPTIONS: Jaquars 0. Broncos 1 (Gordon)













NEW ENGLAND PATRIOTS (9-8) 3 10 **JACKSONVILLE JAGUARS (12-5)** 25 13

The Jaguars hosted their first-ever home playoff game and defeated the Patriots to advance to the divisional playoffs. Mark Brunell returned as the starter after missing nearly three games with a highankle sprain. For the Patriots, Scott Zolak started for the injured Drew Bledsoe. The Patriots did not score on their eight first-half possessions. The Jaguars took advantage and scored on two Mike Hollis field goals and a 13-yard run by Fred Taylor. New England scored 10 points before the Jaguars bounced back with 13 in the fourth quarter. Taylor's 162 yards rushing were the second-most in a postseason game in Jaguars' history, and his 33 attempts were the most. Hollis' four field goals without a miss extended his streak of consecutive field goals in the postseason to 12 and broke his postseason single-game record.

TEAM	QTR	TIME	SCORING PLAY	TEAM STATS	NE	JAX
Jax.	1	8:57	Hollis 35 field goal	First Downs	14	17
Jax.	1	2:01	Hollis 24 field goal	Total Yards	206	308
Jax.	2	5:58	Taylor 13 run (2-point run failed)	Rushing Yards	35	160
N.E.	3	4:27	Edwards 1 run (Vinatieri kick)	Passing Yards	171	148
N.E.	4	14:48	Vinatieri 27 field goal	Att-Comp-Int 4	4-21-13	34-14-0
Jax.	4	12:24	Smith 37 pass from Brunell (Hollis kick)	Third Downs	5-15	7-18
Jax.	4	5:52	Hollis 34 field goal	Fourth Downs	0-1	0-1
Jax.	4	1:44	Hollis 21 field goal	Punts-Avg.	8-47.3	6-44.8
				Fumbles-Lost	4-2	2-0
				Penalties-Yards	6-50	4-35
				Possession	28:00	32:00

Attendance: 71,139 • Temperature: 60 degrees

RUSHING: Jaguars - Taylor 33-162 (1 TD), Brunell 4- (-2), Patriots - Edwards 17-28 (1 TD), Shaw 1-

PASSING: Jaguars - Brunell 34-14-161, 1 TD, 0 INT, Patriots - Zolak 44-21-190, 0 TD, 1 INT RECEIVING: Jaguars - McCardell 6-72, Smith 5-56 (1 TD), Mitchell 1-22, D. Jones 1-8, Shelton 1-3, Patriots - Brown 4-46. Jefferson 4-30. Simmons 3-42. Edwards 3-33. Cullors 2-17. Coates 2-10. Carter 2-3, Purnell 1-9

SACKS: Jaguars 2 (Smeenge 1, Brackens 1), Patriots 2 (Spires 2)

INTERCEPTIONS: Jaquars 1 (Hudson). Patriots 0

1998 AFC DIVISIONAL PLAYOFF ● JETS 34, JAGUARS 24 **JANUARY 10, 1999, GIANTS STADIUM**

JACKSONVILLE JAGUARS (12-6) 7 **NEW YORK JETS (13-4)**

The Jaguars' season ended in 26 degree temperatures in New York, with the Jets jumping out to a 17-0 lead and coasting to the win. Jacksonville's only first-half score was a 52-yard pass from Mark Brunell to Jimmy Smith on the final play. The Jaguars couldn't stop New York's Keyshawn Johnson, who scored both rushing and receiving and also intercepted a pass. With the score 31-24 late in the fourth quarter, Brunell, who threw three TDs and three interceptions, had a chance to tie the game late after a Donovin Darius interception of Vinny Testaverde in the end zone. But the Jaguars went 3-and-out and the Jets added a field goal for their final points. Smith caught two TD passes and became the first Jaguar to have 100 receiving yards in a playoff game.

TEAM	QTR	TIME	SCORING PLAY	TEAM STATS	JAX	NYJ
NYJ	1	10:26	Johnson 21 pass from Testaverde (Hall kick)	First Downs	14	29
NYJ	2	10:35	Hall 52 field goal	Total Yards	251	429
NYJ	2	0:33	Johnson 10 run (Hall kick)	Rushing Yards	95	151
Jax.	2	0:00	Smith 52 pass from Brunell (Hollis kick)	Passing Yards	156	278
NYJ	3	9:13	Martin 1 run (Hall kick)	Att-Comp-Int 3	31-12-33	36-24-1
Jax.	3	8:08	McCardell 3 pass from Brunell (Hollis kick)	Third Downs	4-12	10-14
NYJ	3	2:16	Martin 1 run (Hall kick)	Fourth Downs	1-2	0-0
Jax.	4	9:58	Smith 19 pass from Brunell (Hollis kick)	Punts-Avg.	3-37.0	2-34.5
Jax.	4	6:38	Hollis 37 field goal	Fumbles-Lost	1-1	2-2
NYJ	4	0:24	Hall 30 field goal	Penalties-Yards	3-25	5-38
			-	Possession	20:44	39:16

Attendance: 78,817 ● Temperature: 26 degrees

RUSHING: Jaguars - Taylor 20-86, Brunell 2-9, Jets - Martin 36-124 (2 TD), Johnson 2-28 (1 TD),

Testaverde 1-(-1)

PASSING: Jaguars - Brunell 31-12-156, 3 TDs, 3 INTs, Jets - Testaverde 36-24-284, 1 TD, 1 INT RECEIVING: Jaguars - Smith 5-104 (2 TD), McCardell 4-32 (1 TD), Mitchell 2-13, Banks 1-7, Jets - Johnson 9-121 (1 TD), Martin 6-58, Chrebet 4-45, Byars 2-11, Ward 1-18, Brady 1-17, Meggett 1-14 SACKS: Jaguars 1 (Hardy 1, Curry 1), Jets 0

INTERCEPTIONS: Jaguars 1 (Darius), Jets 3 (Brown, Johnson, Smith)



7 **MIAMI DOLPHINS (10-8)** 0 JACKSONVILLE JÄGUÁRS (15-2) 24

Scoring on their first five possessions, the Jaquars advanced to their second AFC Championship game in four seasons with a record-setting defeat of Miami, in what would be Dan Marino's final game. The 62 points scored were the second-most in NFL postseason history and the most scored in an AFC playoff game, and the 55-point margin of victory was the second-largest in NFL postseason history. Mark Brunell returned to action after missing the season finale with a knee injury. Fred Taylor ran 90 yards for a touchdown, the longest in NFL postseason history. The 41 points in the first half also tied the NFL postseason record. Jay Fiedler connected with Jimmy Smith for a 70-yard touchdown to take a 48-7 lead. The Jaquars scored twice more in the game, on a touchdown catch by Alvis Whitted and a fiveyard run by Chris Howard. The 62 points scored were the Jaguars' most ever.

TEAM	QTR	TIME	SCORING PLAY	TEAM STATS	MIA	JAX
Jax.	1	10:32	Smith 8 pass from Brunell (Hollis kick)	First Downs	10	21
Jax.	1	6:19	Hollis 45 field goal	Total Yards	131	520
Jax.	1	3:46	Taylor 90 run (Hollis kick)	Rushing Yards	21	257
Jax.	1	3:21	Brackens 16 fumble return (Hollis kick)	Passing Yards	110	263
Jax.	2	14:48	Taylor 39 pass from Brunell (Hollis kick)	Att-Comp-Int	41-16-22	20-12-1
Jax.	2	12:05	Stewart 25 run (Hollis kick)	Third Downs	2-13	8-16
Jax.	2	1:51	Hollis 28 field goal	Fourth Downs	0-2	0-0
Mia.	2	0:03	Gadsden 20 pass from Marino (Mare kick)	Punts-Avg.	9-39.6	5-39.0
Jax.	3	12:03	Smith 70 pass from Fiedler (Hollis kick)	Fumbles-Lost	6-5	1-1
Jax.	3	6:19	Whitted 38 pass from Fiedler (Hollis kick)	Penalties-Yards	9-88	7-51
Jax.	4	10:37	Howard 5 run (Hollis kick)	Possession	24:37	35:23
Attenda	ance:	75,173	 Temperature: 57 degrees 			

RUSHING: Jaguars - Taylor 18-135 (1 TD), Stewart 11-62 (1 TD), Howard 15-54 (1 TD), Brunell 1-6, Shelton 1-0, Dolphins - Denson 6-10, Pritchett 2-10, Johnson 8-9, Hutton 1-(-8), Marino 1-0 PASSING: Jaguars - Brunell 9-5-105, 2 TDs, 0 INT; Fiedler 11-7-172, 2 TDs, 1 INT; Quinn 0-0-0, Dolphins - Marino 25-11-95, 1 TD, 2 INTs; Huard 16-5-46, 0 TD, 0 INT

RECEIVING: Jaguars - Smith 5-136 (2 TD), McCardell 4-52, Taylor 1-39 (1 TD), Whitted 1-38 (1 TD), Shelton 1-12, Dolphins - Gadsden 6-62 (1 TD), Konrad 3-30, McDuffie 2-19, Pritchett 2-7, Johnson 2-11, Drayton 1-2

SACKS: Jaguars 5 (Walker 2, Brackens 1, Leroy 1, Marts 1), Dolphins 2 (Bowens 1, Mixon 1) INTERCEPTIONS: Jaquars 1 (Beaslev). Dolphins 1 (Jackson)

1999 AFC CHAMPIONSHIP GAME ● TITANS 33, JAGUARS 14 **JANUARY 23, 2000, ALLTEL STADIUM**

TENNESSEE TITANS (16-3) JACKSONVILLE JAGUARS (15-3) 14

The Jaguars' season came to a sudden end, as Tennessee defeated Jacksonville for the third time in the season. A record crowd of 75,206 saw the Jaquars get off to a fast start, with Kyle Brady scoring a touchdown on a seven-yard pass from Mark Brunell. The Titans responded with a nine-yard touchdown catch by Yancey Thigpen. Then the Jaquars took a 14-7 lead on a 33-yard TD run by James Stewart. But Reggie Barlow fumbled a punt that was recovered by the Titans and converted into a 34-yard field goal. The second half was all Tennessee, as the Titans scored 23 unanswered points and shut out the Jaguars. The Titans got a one-yard touchdown run by Steve McNair. Then came a safety of Mark Brunell, and on the free kick Derrick Mason returned the ball 80 yards for a touchdown. The Jaguars could not recover, as they had three turnovers in the last 16 minutes of the game. Tennessee scored once in the fourth quarter for the 33-14 final score.

TEAM	QTR	TIME	SCORING PLAY	TEAM STATS	JAX	TEN
Jax.	1	11:20	Brady 7 pass from Brunell (Hollis kick)	First Downs	17	20
Ten.	1	5:30	Thigpen 9 pass from McNair (Hollis kick)	Total Yards	289	360
Jax.	2	4:36	Stewart 33 run (Hollis kick)	Rushing Yards	177	144
Ten.	2	0:20	Del Greco 34 field goal	Passing Yards	112	216
Ten.	3	9:24	McNair 1 run (Del Greco kick)	Att-Comp-Int	23-14-1	38-14-2
Ten.	3	5:13	Brunell sacked by Evans and Fisk for safety	Third Downs	3-10	3-10
Ten.	3	4:56	Mason 80 free kick return (Del Greco kick)	Fourth Downs	0-0	0-2
Ten.	4	6:59	McNair 1 run (Del Greco kick)	Punts-Avg.	5-39.8	3-45.3
				Fumbles-Lost	5-3	5-4
				Penalties-Yards	5-39	9-100
Attenda	ance:	75,206	 Temperature: 68 degrees 	Possession	31:36	28:24

Attendance: 75,206 • Temperature: 68 degrees

RUSHING: Jaguars - Taylor 19-110, Stewart 3-35 (1 TD), Brunell 1-(-1), Titans - McNair 9-91 (2 TD),

George 25-86

PASSING: Jaguars - Brunell 38-19-226. 1 TD. 2 INTs. Titans - McNair 23-14-112. 1 TD. 1 INT RECEIVING: Jaguars - McCardell 6-67, Smith 5-92, Brady 5-44 (1 TD), Taylor 2-16, Jones 1-7, Titans - Harris 3-33, George 3-19, Byrd 2-19, Thigpen 2-16 (1 TD), Wycheck 2-12, Dyson 1-12, Neal 1-1 SACKS: Jaguars 1 (Brackens 1), Titans 3 (Bishop 1, Holmes 1, Evans 0.5, Fisk 0.5) INTERCEPTIONS: Jaguars 1 (Bryant), Titans 2 (Mitchell, Robertson)





2005 AFC WILD-CARD PLAYOFF ● PATRIOTS 28, JAGUARS 3 JANUARY 7, 2006, GILLETTE STADIUM

JACKSONVILLE JAGUARS (12-5) 0 3 0 0 — 3 NEW ENGLAND PATRIOTS (11-6) 0 7 14 7 — 28

The Jaguars returned to the postseason for the first time since 1999 but saw their season end at New England with a 28-3 loss to the Patriots. The first quarter ended scoreless as both teams punted on their first two possessions. The Jaguars stopped the Patriots on downs on fourth-and-10 to end the quarter. The Patriots began the scoring with a six-play, 37-yard drive that was capped off with an 11-yard touchdown pass from Tom Brady to Troy Brown. The Jaguars next drive was thwarted after 33 yards when Alvin Pearman lost a fumble at the Patriots' 44-yard line. After two punts, the Jaguars scored their only points on a Josh Scobee 36-yard field goal with 1:05 remaining in the half. The Patriots erupted with back-to-back touchdown drives to start the second half. Each drive ended with Brady touchdown passes, the first to David Givens for three yards and the second for 63 yards to Benjamin Watson. On the Jaguars ensuing drive, Byron Leftwich was intercepted on fourth-and-five by Asante Samuel, who returned the pick 73 yards for a touchdown. David Garrard replaced Leftwich for the final three drives which ended with a 41-yard missed field goal and two turnovers on downs.

N.E.	2	12:08	Brown 11 pass from Brady (Vinatieri kick)
Jax.	2	1:05	Scobee 36 field goal
N.E.	3	7:13	Givens 3 pass from Brady (Vinatieri kick)
N.E.	3	3:03	Watson 63 pass from Brady (Vinatieri kick)
N.E.	4	14:46	Samuel 73 interception return (Vinatieri kick)

TEAM STATS	JAX	NE
First Downs	15	17
Total Yards	292	307
Rushing Yards	87	118
Passing Yards	205	189
Att-Comp-Int	39-21-1	27-15-0
Third Downs	1-12	7-14
Fourth Downs	1-4	0-1
Punts-Avg.	5-41.8	5-39.2
Fumbles-Lost	2-1	4-0
Penalties-Yards	8-40	4-32
Possession	29:34	30:28

Attendance: 68,756 • Temperature: 24 degrees

RUSHING: Jaguars - Leftwich 3-26, Taylor 8-24, G. Jones 2-15, Garrard 2-14, Pearman 2-8, **Patriots -** Faulk 6-51, Dillon 17-40, Davis 1-13, Brady 2-9, Pass 1-6, Cassel 1-(-1)

PASSING: Jaguars - Leftwich 31-18-179, 0 TDs, 1 INT; Garrard 8-3-68, 0 TDs, 0 INTs, Patriots -

Brady 27-15-201, 3 TDs, 0 INTs

* Playoff game


RECÉIVING: Jaguars - M. Jones 6-94, Williams 4-56, Wilford 4-53, J. Smith 3-30, Taylor 3-13, Brady 1-1, **Patriots -** Watson 5-91 (1 TD), Faulk 4-45, Branch 2-3, Dillon 1-12, Brown 1-11 (1 TD), Givens 1-3 (1 TD), Davis 1-3

SACKS: Jaguars 4 (Smith 1, Peterson 1, Hayward 1, Meier 1), Patriots 6 (McGinest 4.5, Colvin 1, Seymour 0.5)

INTERCEPTIONS: Jaquars 0, Patriots 1 (Samuel [TD])

BIGGEST WINS AND WORST LOSSES

BIGGEST WINS				
POINTS	DATE	OPPONENT	SCORE	
55	Jan. 15, 2000 *	vs. Miami	62-7	
48	Dec. 3, 2000	vs. Cleveland	48-0	
41	Oct. 8, 2006	vs. New York Jets	41-0	
38	Sept. 12, 1999	vs. San Francisco	41-3	
38	Dec. 23, 2007	vs. Oakland	49-11	
34	Dec. 10, 2000		44-10	
31	Oct. 31, 1999	at Cincinnati	41-10	
31	Dec. 9, 2007	vs. Carolina	37-6	
	BI	GGEST LOSSES		
POINTS	DATE	OPPONENT	SCORE	
44	Dec. 17, 1995	at Detroit	44-0	
40	Dec. 20, 1998	at Minnesota	50-10	
29	Sept. 25, 2000	at Indianapolis	43-14	
27	Dec. 26, 1999	at Tennessee	41-14	
25	Nov. 17, 1996	at Pittsburgh	28-3	
25	Dec. 27, 1997 *	at Denver	42-17	
25	Jan. 7, 2006 *	at New England		
22	Oct. 22, 2007	vs. Indianapolis	29-7	



QUALITY EDUCATION FOR ALL THE KEY TO JACKSONVILLE'S FUTURE











<u>INDIVIDUAL RECORDS / REGULAR SEASON</u>

SERVICE

SEASONS

- Jimmy Smith (1995-2005) 11
- Fred Taylor (1998-2007)
- Mark Brunell (1995-2003), Donovin Darius (1998-2006)
- Tony Brackens (1996-2003), Kyle Brady (1999-2006), Brad Meester (2000-07), Rob Meier (2000-07), Paul Spicer (2000-07)
- Tony Boselli (1995-2001), Mike Hollis (1995-2001), Marcus Stroud (2001-07), Maurice Williams (2001-07), Joe Zelenka (2001-07)

MOST GAMES PLAYED

- Jimmy Smith (1995-2005)
- 127 Fred Taylor (1998-2007)
- Rob Meier (2000-07) 123
- 120 Mark Brunell (1995-2003),
- Kyle Brady (1999-2006) Brad Meester (2000-07)
- 115 Donovin Darius (1998-2006)
- 112 Joe Zelenka (2001-07)
- 108 Mike Hollis (1995-2001)
- 107 Tony Brackens (1996-2003) 100 Marcus Stroud (2001-07), Maurice Williams (2001-07)

MOST CONSECUTIVE GAMES PLAYED

- 112 Joe Zelenka (2001-07)
- Bryan Barker (1995-2000) Brad Meester (2000-05) 92
- Jimmy Smith (1995-2000)
- Marcus Stroud (2001-06) 82 Mike Hollis (1995-2000)
- 82
- John Henderson (2002-06)
- 75 Rob Meier (2000-04)
- 74 Ben Coleman (1995-99)
- Rashean Mathis (2003-07)

MOST STARTS

- 150 Jimmy Smith (1995-2005)
- Fred Taylor (1998-2007) 123
- 119 Brad Meester (2000-07)
- Mark Brunell (1995-2003) 117
- Donovin Darius (1998-2006)
- 110 Kyle Brady (1999-2006)
- 95 Maurice Williams (2003-07)
- 92 Keenan McCardell (1996-2001) John Henderson (2002-07)
- 91
- Tony Boselli (1995-2001) 90

MOST CONSECUTIVE STARTS

- 92 Brad Meester (9/3/00 through 12/4/05)
- Rashean Mathis (9/7/03 through 11/25/07) Marcus Stroud (9/8/02 through 10/1/06)
- Vince Manuwai (11/30/03 through 12/23/07)
- Maurice Williams (9/7/03 through 12/31/06)
- 63 Chris Naeole (9/8/02 through 12/24/05)
- 58 Kevin Hardy (12/21/97 through 11/18/01)
- Mike Peterson (9/7/03 through 10/8/06)
- Kyle Brady (9/17/00 through 10/12/03)

SCORING

MOST POINTS

Career

Mike Hollis (1995-2001), 175 FG, 239 PAT Jimmy Smith (1995-2005), 69 TD, 2 2-PT

- 418 Fred Taylor (1998-2007), 69 TD, 2 2-PT
- 381 Josh Scobee (2004-07), 85 FG,126 PAT
- 228 James Stewart (1995-99), 38 TD
- 190 Keenan McCardell (1996-2001). 30 TD. 5 2-PT
- Maurice Jones-Drew (2006-07), 26 TD 156
- 120 Stacey Mack (1999-2002), 20 TD
- 94
- Reggie Williams (2004-07), 15 TD, 2 2-PT Mark Brunell (1995-2003), 14 TD, 3 2-PT 90
- 90 Seth Marler (2003), 20 FG, 30 PAT

Season

- 134 Mike Hollis (1997), 31 FG, 41 PAT Mike Hollis (1999), 31 FG, 37 PAT 130
- 119 Josh Scobee (2006), 26 FG, 41 PAT
- 117 Mike Hollis (1996), 30 FG, 27 PAT
- 108 Mike Hollis (1998), 21 FG, 45 PAT
- 107 Josh Scobee (2005), 23 FG, 38 PAT
- 105 Mike Hollis (2000), 24 FG, 33 PAT
- 102 Fred Taylor (1998), 17 TD
- 96 Maurice Jones-Drew (2006), 16 TD
- 93 Josh Scobee (2004), 24 FG, 21 PAT

Game

- 30 James Stewart (10/12/97 vs. Phil.), 5 TD
- Fred Taylor (11/19/00 at Pitt.), 4 TD
- 18 Jimmy Smith (12/3/95 at Den.), 3 TD
- 18 Fred Taylor (11/15/98 vs. T.B.), 3 TD
- Jimmy Smith (9/10/00 at Balt.), 3 TD 18
- 18 Mike Hollis (9/10/00 at Balt.), 5 FG, 3 PAT 18 Fred Taylor (12/3/00 vs. Clev.), 3 TD
- Stacey Mack (9/29/02 vs. NYJ), 3 TD 18
- 18 LaBrandon Toefield (12/24/05 at Hou.), 3 TD
- 18 Maurice Jones-Drew (12/10/06 vs. Ind.), 3 TD Josh Scobee (11/25/07 vs. Buf.), 5 FG, 3 PAT

MOST POINTS, ROOKIE

Season

- 102 Fred Taylor (1998), 17 TD
- Maurice Jones-Drew (2006), 16 TD 96
- 93 Josh Scobee (2004), 24 FG, 21 PAT
- 90 Seth Marler (2003), 20 FG, 30 PAT
- 30 Matt Jones (2005), 5 TD
- Hayden Epstein (2002), 5 FG, 13 PAT

MOST CONSECUTIVE GAMES SCORING

- Mike Hollis (12/24/95 through 9/10/00)
- Josh Scobee (1/2/05 through 12/30/07) 25 Mike Hollis (10/16/00 through 12/30/01)
- Seth Marler (9/7/03 through 12/28/03)
- Mike Hollis (9/3/95 through 12/10/95)
- Josh Scobee (9/12/04 through 12/19/04)

MOST CONSECUTIVE GAMES SCORING A **TOUCHDOWN**

- Fred Taylor (9/20/98 through 11/22/98) 8
- 8 Maurice Jones-Drew (11/12/06 through 12/31/06) 7
- Fred Taylor (11/12/00 through 12/23/00)
- 5 Maurice Jones-Drew (11/4/07 through
- 4 times, last Reggie Williams (12/9/07 through 12/30/07)

MOST TOUCHDOWNS

Career

- Jimmy Smith (1995-2005), 67 receiving 1 kickoff return, 1 blocked punt
- Fred Taylor (1998-2007), 61 rushing, 69 8 receiving
- 38 James Stewart (1995-99), 33 rushing, 5 receiving
- Keenan McCardell (1996-2001), 30 receiving

- 26 Maurice Jones-Drew (2006-07), 22 rushing, 2 receiving, 2 kickoff return
- 20 Stacey Mack (1999-2002), 19 rushing, 1 receiving
- 15 Reggie Williams (2004-07), 15 receiving
- 14 Mark Brunell (1995-2003), 14 rushing
- 14 Ernest Wilford (2004-07), 14 receiving

Season

- 17 Fred Taylor (1998), 14 rushing, 3 receiving
- 16 Maurice Jones-Drew (2006), 13 rushing, 2 receiving, 1 kickoff return
- 14 Fred Taylor (2000), 12 rushing, 2 receiving
- 13 James Stewart (1999), 13 rushing
- 10 4 times, last Maurice Jones-Drew (2007), 9 rushing, 1 kickoff return

Game

- James Stewart (10/12/97 vs. Phil.), 5 rushing
- 4 Fred Taylor (11/19/00 at Pitt.), 3 rushing, 1 receiving
- 7 times, last Maurice Jones-Drew (12/10/06 vs. Ind.), 2 rushing, 1 kickoff return

MOST TOUCHDOWNS, ROOKIE Season

- 17 Fred Taylor (1998), 14 rushing, 3 receiving
- 16 Maurice Jones-Drew (2006), 13 rushing. 2 receiving, 1 kickoff return
- Matt Jones (2005), 5 receiving
- 3 James Stewart (1995), 2 rushing, 1 receiving
- 3 Elvis Joseph (2001), 2 receiving, 1 kickoff return
- LaBrandon Toefield (2003), 2 rushing, 1 receiving
- 3 Greg Jones (2004), 3 rushing

MOST FIELD GOALS

Career

- 175 Mike Hollis (1995-2001), 217 attempts 85 Josh Scobee (2004-07), 106 attempts
- 20 Seth Marler (2003), 33 attempts
- John Carney (2007), 11 attempts
 - 8 Tim Seder (2002), 12 attempts

Season

- 31 Mike Hollis (1997), 36 attempts 31 Mike Hollis (1999), 38 attempts
- 30 Mike Hollis (1996), 36 attempts
- 26
- Josh Scobee (2006), 32 attempts 24 Mike Hollis (2000), 26 attempts
- 24 Josh Scobee (2004), 31 attempts

Game

- 5 Mike Hollis (12/1/96 vs. Cin.), 5 attempts
- 5 Mike Hollis (11/30/97 vs. Balt.), 5 attempts 5 Mike Hollis (9/10/00 at Balt.), 5 attempts
- 5 Josh Scobee (11/25/07 vs. Buf.), 5 atts.
- 4 Mike Hollis (6 games)
- Josh Scobee (4 games), last time 1/1/06 vs. Ten., 5 attempts

MOST CONSECUTIVE GAMES SCORING A **FIELD GOAL**

- 13 Josh Scobee (10/29/06 through 12/16/07)
- 10 Mike Hollis (9/12/99 through 11/21/99)
- Mike Hollis (12/24/95 through 10/13/96)
- Seth Marler (9/7/03 through 11/2/03)
- 8 Josh Scobee (11/13/05 through 1/1/06)

MOST CONSECUTIVE FIELD GOALS

- 20 Mike Hollis (11/1/98 through 9/19/99)
- 16 Mike Hollis (10/12/97 through 11/30/97)
- 15 Josh Scobee (10/1/06 through 11/26/06) 13 Mike Hollis (9/3/00 through 10/29/00)
- 12 Mike Hollis (9/26/99 through 11/7/99)

HIGHEST FIELD GOAL PERCENTAGE Career (minimum 25 attempts)

80.65 Mike Hollis (1995-2001), 175 of 217 80.19 Josh Scobee (2004-07), 85 of 106

Season (minimum 16 attempts)

- 92.3 Mike Hollis (2000), 24 of 26
- 86.1 Mike Hollis (1997), 31 of 36
- 83.3 Mike Hollis (1996), 30 of 36
- 81.6 Mike Hollis (1999), 31 of 38
- Josh Scobee (2006), 26 of 32 81.3

LONGEST FIELD GOALS

- Mike Hollis (10/8/95 vs. Pittsburgh) 53
- 53 Mike Hollis (9/29/96 vs. Carolina)
- 53 Seth Marler (10/5/03 vs. San Diego)
- 53 Josh Scobee (10/24/04 at Indianapolis)
- 53 Josh Scobee (10/9/05 vs. Cincinnati)

MOST EXTRA POINTS

Career

- 239 Mike Hollis (1995-2001), 242 attempts 126
- Josh Scobee (2004-07), 130 attempts 30 Seth Marler (2003), 30 attempts
- Season
 - 45 Mike Hollis (1998), 45 attempts
 - 41 Mike Hollis (1997), 41 attempts
 - 41 Josh Scobee (2006), 41 attempts
 - 38 Josh Scobee (2005), 39 attempts
 - 37 Mike Hollis (1999), 37 attempts

Game

- Josh Scobee (12/23/07 vs. Oak.), 7 att.
- 6 Mike Hollis (11/1/98 at Balt.), 6 att.
- Mike Hollis (12/3/00 vs. Clev.), 6 att.
- 6 times, last Josh Scobee (12/10/06 vs. Ind.), 5 att.

MOST CONSECUTIVE EXTRA POINTS

- 220 Mike Hollis (10/22/95 through 12/9/01)
- 59 Josh Scobee (9/12/04 through 1/1/06)
- 55 Josh Scobee (9/10/06 through 12/16/07)
- Seth Marler (9/7/03 through 12/28/03)

HIGHEST EXTRA-POINT PERCENTAGE Career

- 100.0 Seth Marler (2003), 30 of 30
- 98.8 Mike Hollis (1995-2001), 239 of 242
- Josh Scobee (2004-07), 126 of 128 98.4

MOST TWO-POINT CONVERSIONS

Career

- 5 Keenan McCardell (1996-2001), 5 pass
- 3 Willie Jackson (1995-97), 3 pass
- 3 Mark Brunell (1995-2003), 3 run

Game

23 times, last David Garrard (12/2/07 vs. Ind.) 1 run

PASSING

MOST YARDS PASSING

Career

25,698 Mark Brunell (1995-2003), 2,184 of 3,612 9,042 Byron Leftwich (2003-06), 789 of 1,344

6,052 David Garrard (2002-07), 521 of 864

1,252 Quinn Gray (2003-07), 101 of 180

952 Steve Beuerlein (1995), 71 of 142 748 Jonathan Quinn (1998-2001), 66 of 125

Season 4,367* Mark Brunell (1996), 353 of 557

* NFL Leader 3,640 Mark Brunell (2000), 311 of 512

3,309 Mark Brunell (2001), 289 of 473









3,281	Mark Brunell (1997), 264 of 435
3,060	Mark Brunell (1999), 259 of 441
2.941	Byron Leftwich (2004) 267 of 441

Game

aumo	
432	Mark Brunell (9/22/96 at N.E.), 23 of 39
421	Mark Brunell (10/20/96 at St. L.), 37 of 52
386	Mark Brunell (9/10/00 at Balt.), 28 of 50
376	Mark Brunell (9/20/98 vs. Balt.), 25 of 34
357	Byron Leftwich (10/10/04 at S.D.) 36 of 54

MOST YARDS PASSING, ROOKIE Season

2,819	Byron Leftwich (2003), 239 of 418
387	Jonathan Quinn (1998), 34 of 64

231 David Garrard (2002), 23 of 46

336	Byron Leftwich (10/5/03 vs. S.D.), 19 of 28
192	Jonathan Quinn (12/20/98 at Minn.), 10 of 19
105	David Corrord (12/20/02 at Ind) 12 of 26

David Garrard (12/29/02 at Ind.), 13 of 26

MOST PASS ATTEMPTS

Career

3.612	Mark Brunell (1995-2003), 2,184 comp
	Byron Leftwich (2003-06), 789 comp.
	David Carrard (2002 07) 521 comp

- Quinn Gray (2003-07), 101 comp. 180
- 142 Steve Beuerlein (1995), 71 comp.

Season

- 557 Mark Brunell (1996), 353 completions 512 Mark Brunell (2000), 311 completions
- 473
- Mark Brunell (2001), 289 completions Mark Brunell (1999), 259 completions 441 441 Byron Leftwich (2004), 267 completions

Game

54 Byron Leftwich (10/10/04 at S.D.), 36 comp.

- 52 Mark Brunell (10/20/96 at St. L.), 37 comp.
- 50 Mark Brunell (9/10/00 at Balt.), 28 comp. 48 Mark Brunell (10/15/95 vs. Chi.), 30 comp.
- 47 Mark Brunell (11/17/96 at Pitt.), 28 comp.

MOST PASS ATTEMPTS, ROOKIE Season

- 418 Byron Leftwich (2003), 239 comp.
- 64 Jonathan Quinn (1998), 34 comp. 46 David Garrard (2002), 23 comp.

Game

- 42 Byron Leftwich (10/12/03 vs. Miami), 24 comp.
- Byron Leftwich (12/14/03 at N.E.), 21 comp. 40
- Byron Leftwich (9/28/03 at Hou.), 17 comp.
- 34 Byron Leftwich (11/2/03 at Balt.), 22 comp.
- Byron Leftwich (11/30/03 vs. T.B.),20 comp.

MOST PASS COMPLETIONS

Career

- 2,184 Mark Brunell (1995-2003), 3,612 att. 789 Byron Leftwich (2003-06), 1,344 att.
- 521 David Garrard (2002-07), 864 att.
- 71 Steve Beuerlein (1995), 142 att.
- 66 Jonathan Quinn (1998-2001), 125 att.
- 61 Jay Fiedler (1999), 94 att.

Season

- 353 Mark Brunell (1996), 557 attempts
- 311 Mark Brunell (2000), 512 attempts 289 Mark Brunell (2001), 473 attempts
- 267 Byron Leftwich (2004), 441 attempts
- 264 Mark Brunell (1997), 435 attempts

Game

- 37 Mark Brunell (10/20/96 at St. L.), 52 att. 36 Byron Leftwich (10/10/04 at S.D.), 54 att.
- Mark Brunell (10/15/95 vs. Chi.), 48 att.
- 6 times, last Mark Brunell (9/10/00 at Balt.), 50 att.

MOST CONSECUTIVE PASS COMPLETIONS

- 15 Byron Leftwich (10/17/04 vs. K.C. through 10/24/04 at Indianapolis)
- 13 Mark Brunell (10/6/96 at New Orleans)
 - Mark Brunell (9/7/03 at Carolina)
- Mark Brunell (12/15/96 vs. Seattle through 12/22/96 vs. Atlanta)
- Mark Brunell (10/22/00 vs. Washington through 10/29/00 at Dallas)

MOST PASS COMPLETIONS, ROOKIE Season

- 239 Byron Leftwich (2003), 418 attempts
 - 34 Jonathan Quinn (1998), 64 attempts
 - 23 David Garrard (2002), 46 attempts

Game

- 24 Byron Leftwich (10/12/03 vs. Mia.), 42 att.
- 22 Byron Leftwich (11/2/03 at Balt.), 34 att.
- 21 Byron Leftwich (12/14/03 at N.E.), 40 att.
- 20 Byron Leftwich (11/30/03 vs. T.B.), 34 att.

MOST TOUCHDOWN PASSES

Career

- 144 Mark Brunell (1995-2003)
- 51 Byron Leftwich (2003-06)
- 36 David Garrard (2002-07)
- 12 Quinn Gray (2003-07)
- Steve Beuerlein (1995) 4 Jamie Martin (1998-2000)

Season

- 20 Mark Brunell (1998)
- 20 Mark Brunell (2000)
- 19 Mark Brunell (1996)
- 19 Mark Brunell (2001)
- 18 Mark Brunell (1997) 18 David Garrard (2007)

Game

- 4 Mark Brunell (11/29/98 at Cincinnati)
- Quinn Gray (12/30/07 at Houston) 4
- Mark Brunell (11 times, last time, 12/15/02 at Cincinnati)
- 3 Byron Leftwich (11/20/05 at Tennessee)
- 3 David Garrard (11/5/06 vs. Tennessee)
- David Garrard (12/16/07 at Pittsburgh)

MOST CONSECUTIVE GAMES WITH A TOUCHDOWN PASS

- 14 Mark Brunell (10/7/01 through 9/15/02)
- Mark Brunell (10/22/00 through 12/23/00)
- Byron Leftwich (9/25/05 through 11/20/05) Mark Brunell (9/17/95 through 11/12/95)
- Mark Brunell (10/19/97 through 12/7/97)
- David Garrard (12/17/06 through 10/14/07)

MOST TOUCHDOWN PASSES, ROOKIE Season

- 14 Byron Leftwich (2003)
- 2 Jonathan Quinn (1998)
- 1 David Garrard (2002)

Game

- Byron Leftwich (10/5/03 vs. S.D.) 2
- 2 Byron Leftwich (11/30/03 vs. T.B.)

MOST PASSES HAD INTERCEPTED Career

- 86 Mark Brunell (1995-2003), 3,612 att.
- 36 Byron Leftwich (2003-06), 1,344 att.
- David Garrard (2002-07), 864 att.
- 7 Steve Beuerlein (1995), 142 att.
- Quinn Gray (2003-07), 180 att.

Season

- 20 Mark Brunell (1996), 557 attempts
- 16 Byron Leftwich (2003), 418 attempts
- 14 Mark Brunell (2000), 512 attempts
- 13 Mark Brunell (2001), 473 attempts
- 10 Byron Leftwich (2004) 441 attempts Game

Mark Brunell (10/20/96 at St. L.), 52 att.

- David Garrard (11/12/06 vs. Hou.), 34 att. 3 Steve Beuerlein (12/17/95 at Det.), 21 att.
- Mark Brunell (11/22/98 at Pitt.), 42 att., (9/26/99 vs. Tenn.), 42 att., (1/6/02 at Chi.), 36 att., (10/20/02 at Balt.), 46 att.
- Byron Leftwich (9/28/03 at Hou.), 36 att., (10/12/03 vs. Mia.) 42 att.
- Quinn Gray (11/4/07 at N.O.), 33 att.

MOST PASSES HAD INTERCEPTED, ROOKIE Season

- 16 Byron Leftwich (2003), 418 attempts
- 3 Jonathan Quinn (1998), 64 attempts
- 2 David Garrard (2002), 46 attempts
- 1 Rob Johnson (1995), 7 attempts

Game

- 3 Byron Leftwich (9/28/03 at Hou.), 36 att., (10/12/03 vs. Mia.) 42 att.
- 2 Jonathan Quinn (12/20/98 at Minn.), 27 att.
- 2 David Garrard (10/13/02 at Tenn.), 7 att.
- Rob Johnson (12/17/95 at Det.), 7 att. 1
- Jonathan Quinn (12/13/98 vs. Tenn.), 18 att.

MOST CONSECUTIVE GAMES WITH NO PASSES INTERCEPTED

- David Garrard (9/9/07 through 11/25/07) 6
- David Garrard (12/11/05 through 11/5/06)
- 5 Mark Brunell (12/1/96 through 9/22/97)
- Mark Brunell (10/11/99 through 11/14/99)

MOST CONSECUTIVE PASSES WITHOUT AN INTERCEPTION

- David Garrard (9/9/07 through 11/25/07) 209 David Garrard (12/4/05 through 11/12/06) 175
- 172 Mark Brunell (11/24/96 through 9/28/97)
- 148 Mark Brunell (10/3/99 through 11/21/99)
- 121 Mark Brunell (9/24/95 through 10/15/95)

LOWEST INTERCEPTION RATE Career (minimum 125 attempts)

- David Garrard (2002-07), 16 of 864 att. 1.85
- Mark Brunell (1995-2003), 86 of 3,530 att. 2.44
- 2.68 Byron Leftwich (2003-06), 36 of 1,344 att.
- 2.78 Quinn Gray (2003-07), 5 of 180 att.
- 3.20 Jonathan Quinn (1998-2001), 4 of 125 att.

Season (minimum 140 attempts)

- 0.06 David Garrard (2005), 1 of 168 attempts 0.09 David Garrard (2007), 3 of 325 attempts
- 0.17 Byron Leftwich (2005), 5 of 302 attempts
- 1.61 Mark Brunell (1997), 7 of 435 attempts
- 1.68 Mark Brunell (2002), 7 of 416 attempts

HIGHEST COMPLETION PERCENTAGE Career (minimum 140 completions)

- 60.5 Mark Brunell (1995-2003), 2,184 of 3,612 att.
- 60.3 David Garrard (2002-07), 521 of 864 att.
- 58.7 Byron Leftwich (2003-06), 789 of 1,344 att.
- 56.1 Quinn Gray (2003-07), 101 of 180 att.
- 52.8 Jonathan Quinn (1998-2001), 66 of 125 att.

Season (minimum 70 completions)

- 64.0 David Garrard (2007), 208 of 325 att. 63.4
- Mark Brunell (1996), 353 of 557 att.
- 61.1 Mark Brunell (2001), 289 of 473 att.
- 60.7 Mark Brunell (1997), 264 of 435 att.

- 60.7 Mark Brunell (2000), 311 of 512 att.
- Game (minimum 15 completions) 85.2 Mark Brunell (9/7/03 at Car.), 23 of 27 att.
- 83.3 Rob Johnson (8/31/97 at Balt.), 20 of 24 att.
- 83.3 Mark Brunell (10/29/00 at Dall.), 20 of 24 att.
- 82.8 David Garrard (12/2/07 at Ind.), 24 of 29 att.
- 0.08 Mark Brunell (10/6/96 at N.O.), 28 of 35 att.
- 76.7 Byron Leftwich (10/24/04 at Ind.), 23 of 30 att.

HIGHEST PASSER RATING

Career (minimum 250 attempts)

- 87.7 David Garrard (2002-07) 85.5 Mark Brunell (1995-2003)
- 80.5 Byron Leftwich (2003-06)
- Season (among qualifiers)

102.2 David Garrard (2007)

- #91.2 Mark Brunell (1997)
- #AFC leader
- 89.9 Mark Brunell (1998)
- 89.3 Byron Leftwich (2005)
- 86.4 Byron Leftwich (2004)

HIGHEST AVERAGE GAIN PER ATTEMPT Career (minimum 250 attempts)

- 7.11 Mark Brunell (1995-2003).
 - 3,612 attempts, 25,698 yards
- 7.00 David Garrard (2002-07),
- 864 attempts, 6.052 vards
- 6.73 Byron Leftwich (2003-06), 1,344 attempts, 9,042 yards

Season (minimum 150 attempts)

- *7.84 Mark Brunell (1996), *NFL leader
 - 557 attempts, 4,367 yards David Garrard (2007),
- 7.72325 attempts, 2,509 yards
- 7.54 Mark Brunell (1997),
 - 435 attempts, 3,281 yards
- 7.35Mark Brunell (1998),
 - 354 attempts, 2,601 yards
- 7.20 David Garrard (2006),

241 attempts, 1,735 yards Game (minimum 20 attempts)

- 12.25 Rob Johnson (8/31/97 at Baltimore),
 - 24 attempts, 294 yards
- 12.00 Byron Leftwich (10/5/03 vs. San Diego), 28 attempts, 336 yards
- 11.85 Mark Brunell (11/1/98 at Baltimore),
- 20 attempts, 237 yards
- 11.70 Mark Brunell (11/21/99 vs. New Orleans),
- 30 attempts, 351 yards
- 11.08 Mark Brunell (9/22/96 at New England),
- 39 attempts, 432 yards

MOST 400-YARD PASSING GAMES Career

- 2 Mark Brunell (1995-2003)
- Season
 - 2 Mark Brunell (1996)

MOST 300-YARD PASSING GAMES Career

- 22 Mark Brunell (1995-2003)
- 4 Byron Leftwich (2003-06)
- 2 Quinn Gray (2003-07)

Season

- 6 Mark Brunell (1996)
- 3 Mark Brunell (1997, 1999, 2000)
- 3 Byron Leftwich (2004)
- 2 Mark Brunell (1995, 1998, 2001) 2
- Quinn Gray (2007) 1
- Mark Brunell (2002)
- Byron Leftwich (2003)









MOST CONSECUTIVE 300-YARD PASSING GAMES

- 3 Mark Brunell (11/21/99 through 12/2/99)
- 2 Mark Brunell (11/24/96 through 12/1/96)
- Mark Brunell (9/3/00 through 9/10/00)
- Byron Leftwich (10/3/04 through 10/10/04)

LONGEST PASS COMPLETIONS

- 84t Byron Leftwich to Troy Edwards (9/28/03 at Houston)
- Quinn Gray to Reggie Williams (11/4/07 at New Orleans)
- Mark Brunell to Patrick Johnson (9/15/02 at Kansas City)
- Mark Brunell to Fred Taylor (11/1/98 at Baltimore)
- Mark Brunell to Jimmy Smith (11/9/97 vs. Kansas City)

LONGEST TOUCHDOWN PASS

- 84 Byron Leftwich to Troy Edwards (9/28/03 at Houston)
- Quinn Gray to Reggie Williams (11/4/07 at New Orleans)
- Mark Brunell to Patrick Johnson (9/15/02 at Kansas City)
- Mark Brunell to Fred Taylor (11/1/98 at Baltimore)
- Mark Brunell to Jimmy Smith (9/20/98 vs. Baltimore)

RUSHING

MOST RUSHING YARDS

- 10,715 Fred Taylor (1998-2007), 2,283 att.
- 2,951 James Stewart (1995-99), 765 att. 2,219 Mark Brunell (1995-2002), 419 att.
- 1,709 Maurice Jones-Drew (2006-07), 333 att.
- 1,498 Stacey Mack (1999-2002), 372 att. 1,330 Natrone Means (1996-97), 396 att.

Season

- 1,572 Fred Taylor (2003), 345 attempts
- 1,399 Fred Taylor (2000), 292 attempts 1,314 Fred Taylor (2002), 287 attempts
- 1,223 Fred Taylor (1998), 264 attempts
- 1,224 Fred Taylor (2004), 260 attempts
- 1,202 Fred Taylor (2007), 223 attempts

Game

- 234 Fred Taylor (11/19/00 at Pitt.), 30 att.
- 194 Fred Taylor (12/21/03 vs. N.O.), 34 att.
- Fred Taylor (12/6/98 vs. Det.), 32 att.
- Fred Taylor (12/3/00 vs. Clev.), 30 att.
- Maurice Jones-Drew (12/10/06 vs. Ind.), 15 att.

MOST RUSHING YARDS, ROOKIE Season

- 1,223 Fred Taylor (1998), 264 attempts
- Maurice Jones-Drew (2006), 166 attempts
- James Stewart (1995), 137 attempts 525
- 294 Elvis Joseph (2001), 68 attempts
- 212 LaBrandon Toefield, (2003), 53 attempts Game
- Fred Taylor (12/6/98 vs. Det.), 32 att.
- 166 Maurice Jones-Drew (12/10/06 vs. Ind.),
- 131 Maurice Jones-Drew (12/24/06 vs. N.E.),
- Fred Taylor (9/20/98 vs. Balt.), 23 att.
- 128 Fred Taylor (11/15/98 vs. T.B.), 20 att.

MOST RUSHING ATTEMPTS

Career

- 2,285 Fred Taylor (1998-2007), 10,715 yards
- 765 James Stewart (1995-99), 2,951 yards
- 429 Mark Brunell (1995-2003), 2,219 yards
- 396 Natrone Means (1996-97), 1,330 yards
- 372 Stacey Mack (1999-2002), 1,498 yards

Season

- 345 Fred Taylor (2003), 1,572 yards
- 292 Fred Taylor (2000), 1,399 yards
- 287 Fred Taylor (2002), 1,314 yards
- 264 Fred Taylor (1998), 1,223 yards Fred Taylor (2004), 1,224 yards 260

Game

- 37 Fred Taylor (9/25/05 at NYJ), 98 yards
- 34 Fred Taylor (12/21/03 vs. N.O.), 194 yards
- 32 Fred Taylor (12/6/98 vs. Det.), 183 yards 32 Fred Taylor (12/17/00 at Cin.), 110 yards
- Fred Taylor (11/23/03 at NYJ), 142 yards 32
- 31 Fred Taylor (10/29/00 at Dal.), 107 yards

MOST RUSHING ATTEMPTS. ROOKIE Season

- 264 Fred Taylor (1998), 1,223 yards
- Maurice Jones-Drew (2006), 941 yards 166
- James Stewart (1995), 525 yards
- 68 Elvis Joseph (2001), 294 yards
- 62 Greg Jones (2004), 162 yards

Game

- 32 Fred Taylor (12/6/98 vs. Det.), 183 yards
- 27 Fred Taylor (11/7/98 vs. Cin.), 118 yards
- Fred Taylor (9/27/98 at Ten.), 116 vards
 - Maurice Jones-Drew (12/17/06 at Ten.), 98 yards

MOST RUSHING TOUCHDOWNS

Career

- 61 Fred Taylor (1998-2007)
- 33 James Stewart (1995-99)
- 22 Maurice Jones-Drew (2006-07)
- Stacey Mack (1999-2002)
- Mark Brunell (1995-2003) 14

Season

- Fred Taylor (1998)
- 13 James Stewart (1999)
- 13 Maurice Jones-Drew (2006)
- 12 Fred Taylor (2000)
- 9 Natrone Means (1997)
- Stacey Mack (2001, 2002) 9

9 Maurice Jones-Drew (2007)

Game

- 5 James Stewart (10/12/97 vs. Phi.) 3
- Fred Taylor (11/15/98 vs. T.B.)
- Fred Taylor (11/19/00 at Pit.) 3
- Fred Taylor (12/3/00 vs. Cle.) 3
- Stacey Mack (9/29/02 vs. N.Y.J.)
- 3 LaBrandon Toefield (12/24/05 at Hou.)

MOST RUSHING TOUCHDOWNS, ROOKIE Season

- 14 Fred Taylor (1998)
- 13 Maurice Jones-Drew (2006)
- 3 Greg Jones (2004)
- 2 James Stewart (1995) 2 David Garrard (2002)
- 2 LaBrandon Toefield (2003)

Game

- Fred Taylor (11/15/98 vs. Tampa Bay)
- 2 Fred Taylor (10/12/98 vs. Miami),
 - (12/6/98 vs. Detroit), (11/9/03 vs. Ind.) David Garrard (10/13/02 at Tennessee)
- Maurice Jones-Drew (10/8/06 vs. New

York Jets), (12/10/06 vs. Indianapolis), (12/24/06 vs. New England)

MOST CONSECUTIVE GAMES WITH A RUSHING TOUCHDOWN

- 8 Maurice Jones-Drew (11/12/06 through 12/31/06)
- 4 Natrone Means (11/9/97 through 11/30/97)
- 4 Fred Taylor (11/1/98 through 11/22/98)
- 4 James Stewart (11/21/99 through 12/13/99)
- Fred Taylor (12/13/99 through 1/2/00)
- Fred Taylor (12/3/00 through 12/23/00)
- 4 Maurice Jones-Drew (11/11/07 through 12/2/07)

HIGHEST RUSHING AVERAGE Career (minimum 100 attempts)

- 5.2 Mark Brunell (1995-2003),
- 429 attempts, 2,219 yards
- Maurice Jones-Drew (2006-07) 333 attempts, 1,709 yards
- 5.0 David Garrard (2002-07), 164 attempts, 822 yards
- Fred Taylor (1998-2007), 2,283 attempts, 10,715 yards
- 4.0 Stacey Mack (1999-2002), 372 attempts, 1,498 vards
- 3.9 James Stewart (1995-99), 765 attempts, 2,951 yards

Season (minimum 50 attempts)

- 7.2 Mark Brunell (1995), 67 att., 480 yards
- 5.7 Maurice Jones-Drew (2006), 166 att., 941 vards
- 5.4 Fred Taylor (2007), 223 att., 1,202 yards
- 5.0 Mark Brunell (1996), 80 att., 396 yards
- 5.0 Fred Taylor (2006), 231 att., 1,146 yards 4.8 Fred Taylor (2000), 292 att., 1,399 yards

Game (minimum 10 attempts)

- 11.1 Maurice Jones-Drew (12/10/06 vs. Houston) 12 for 125 yards
- 10.4 Maurice Jones-Drew (10/14/07 vs. Indianapolis) 15 for 166 yards
- Fred Taylor (10/31/99 at Cincinnati), 15 for 128 yards
- Maurice Jones-Drew (9/24/06 at Indanapolis) 13 for 103 yards
- 7.8 Fred Taylor (11/19/00 at Pittsburgh), 30 for 234 yards
- 7.8 Stacey Mack (12/30/01 vs. Kansas City), 16 for 125 yards

MOST 200-YARD RUSHING GAMES Career

1 Fred Taylor (1998-2007)

Season

1 Fred Taylor (2000)

MOST 100-YARD RUSHING GAMES Career

- 47 Fred Taylor (1998-2007)
 - James Stewart (1995-99)
 - Maurice Jones-Drew (2006-07)
- 3 Stacey Mack (1999-2002)
- 2 Greg Jones (2004-07)

Season

- 9 Fred Taylor (2000)
- Fred Taylor (2003)
- Fred Taylor (1998)
- Fred Taylor (2002, 2004, 2007)
- 4 Fred Taylor (2006)
- 3 Fred Taylor (1999, 2005)

- 3 Stacey Mack (2001)
- 3 Maurice Jones-Drew (2006)

MOST CONSECUTIVE 100-YARD RUSHING **GAMES**

- 9 Fred Taylor (10/16/00 to 12/17/00)
- 5 Fred Taylor (11/25/07 to 12/23/07)
- Fred Taylor (11/14/04 to 11/28/04)
- 3 Stacey Mack (12/16/01 to 12/30/01)
- 3 Fred Taylor (11/23/03 to 12/7/03)

LONGEST RUNS FROM SCRIMMAGE

- 80t Fred Taylor (12/9/07 vs. Carolina)
- 77t Fred Taylor (10/12/98 vs. Miami)
- 76 Fred Taylor (12/10/06 vs. Indianapolis)
- 76 Fred Taylor (10/14/07 vs. Houston)
- 74t Maurice Jones-Drew (12/24/06 vs. N.E.)
- 71t Fred Taylor (10/30/05 at St. Louis)
- 71 Fred Taylor (10/16/00 at Tennessee)

LONGEST TOUCHDOWN RUNS

- 80 Fred Taylor (12/9/07 vs. Carolina)
- 77 Fred Taylor (10/12/98 vs. Miami) 74 Maurice Jones-Drew (12/24/06 vs. N.E.)
- 71 Fred Taylor (10/30/05 at St. Louis)
- 70 Fred Taylor (11/15/98 vs. Tampa Bay)
- 63 Fred Taylor (9/15/02 at Kansas City)
- 62 Fred Taylor (12/23/07 vs. Oakland)

RECEIVING

MOST RECEPTIONS

Career

- 862 Jimmy Smith (1995-2005), 12,287 yards, 67 TD
- 499 Keenan McCardell (1996-2001), 6,393 yards, 30 TD
- 270 Fred Taylor (1998-2007), 2,263 yards, 8 TD
- 241 Kyle Brady (1999-2006), 2,500 yards, 13 TD
- Pete Mitchell (1995-98, 2002), 191 2,089 yards, 11 TD

Season

- Jimmy Smith (1999), 1,636 yards, 6 TD *116 * NFL leader
- Jimmy Smith (2001), 1,373 yards, 8 TD 112
- 94 Keenan McCardell (2000), 1,207 yards, 5 TD
- Keenan McCardell (2001), 1,110 yards, 6 TD 93
- 91 Jimmy Smith (2000), 1,213 yards, 8 TD
- 85 Keenan McCardell (1996), 1,129 yards, 3 TD
- 85 Keenan McCardell (1997), 1,164 yards, 5 TD Game

16 Keenan McCardell (10/20/96 at St.L.),

- 232 yards Jimmy Smith (9/10/00 at Bal.), 291 yards,
- 15
- 14 Jimmy Smith (1/2/00 vs. Cin.), 165 yards
 - Keenan McCardell (12/7/97 vs. N.E.), 152 yards, 2 TD
- Keenan McCardell (10/8/00 vs. Pit.), 137 yards, 1 TD
- Keenan McCardell (12/23/00 at NYG), 131 yards

MOST RECEPTIONS, ROOKIE

Season

- 46 Maurice Jones-Drew (2006), 436 yards, 2 TD
- 44 Fred Taylor (1998), 421 yards, 3 TD
- Pete Mitchell (1995), 527 yards, 2 TD













Alvin Pearman (2005), 240 yards, 0 TD 32

27 Reggie Williams (2004), 268 yards, 1 TD

Game 10 Pete Mitchell (11/19/95 at T.B.), 161 yards, 1 TD

Fred Taylor (9/20/98 vs. Balt.), 85 yards

Fred Taylor (12/13/98 vs. Tenn.), 32 yards

Maurice Jones-Drew (10/22/06 at Hou.)

Ernest Wilford (10/3/04 vs. Ind.), 56 yards

MOST RECEIVING YARDS

Career

12.287 Jimmy Smith (1995-2005).

862 receptions, 67 TD 6,393 Keenan McCardell (1996-2001),

499 receptions, 30 TD 2,500 Kyle Brady (1999-2006),

241 receptions, 13 TD

2,263 Fred Taylor (1998-2007) 270 receptions, 8 TD

2,089 Pete Mitchell (1995-98, 2002),

191 receptions, 11 TD 1.994 Ernest Wilford (2004-07). 140 receptions, 14 TD

1,958 Reggie Williams (2004-07), 152 receptions, 15 TD

Season

1,636 Jimmy Smith (1999), 116 receptions, 6 TD 1.373 Jimmy Smith (2001), 112 receptions, 8 TD 1,324 Jimmy Smith (1997), 82 receptions, 4 TD

1.244 Jimmy Smith (1996), 83 receptions, 7 TD

1,213 Jimmy Smith (2000), 91 receptions, 8 TD Game

291 Jimmy Smith (9/10/00 at Baltimore), 15 receptions, 3 TD

232 Keenan McCardell (10/20/96 at St. Louis), 16 receptions

220 Jimmy Smith (11/21/99 vs. New Orleans), 9 receptions

165 Jimmy Smith (1/2/00 vs. Cincinnati), 14 receptions

Jimmy Smith (9/22/97 vs. Pittsburgh), 10 receptions, 1 TD

MOST RECEIVING YARDS, ROOKIE Season

527 Pete Mitchell (1995), 41 receptions, 2 TD

Maurice Jones-Drew (2006), 46 rec., 2 TD 436

432 Matt Jones (2005), 36 receptions, 5 TD

Fred Taylor (1998), 44 receptions, 3 TD 271 Ernest Wilford (2004), 19 receptions, 2 TD Game

161 Pete Mitchell (11/19/95 at T.B.),

10 receptions, 1 TD Matt Jones (11/13/05 vs. Balt.). 117 5 receptions, 1 TD

Fred Taylor (9/20/98 vs. Balt.), 9 receptions

MOST RECEIVING TOUCHDOWNS

Career

67 Jimmy Smith (1995-2005), 862 receptions

30 Keenan McCardell (1996-2001), 499 receptions

Reggie Williams (2004-07), 152 receptions 15

14

Ernest Wilford (2004-07), 140 receptions Kyle Brady (1999-2006), 241 receptions 13 13 Matt Jones (2005-07), 101 receptions

Season

Reggie Williams (2007), 38 receptions 10

8 Jimmy Smith (1998), 78 receptions

Jimmy Smith (2000), 91 receptions

Jimmy Smith (2001), 112 receptions

Ernest Wilford (2005), 41 receptions

7 Jimmy Smith (1996), 83 receptions

Jimmy Smith (2002), 80 receptions 7

Game

3 Jimmy Smith (9/10/00 at Balt.), 15 rec.

2 10 times, last Ernest Wilford (12/30/07 vs. Oakland), 6 rec.

MOST RECEIVING TOUCHDOWNS, ROOKIE Season

5 Matt Jones (2005), 36 receptions

3 Fred Taylor (1998), 44 receptions

6 times, last Maurice Jones-Drew (2006), 46 receptions

MOST CONSECUTIVE GAMES WITH A RECEPTION

Jimmy Smith (10/29/95 through 10/22/00)

76 Jimmy Smith (9/9/01 through 1/1/06)

49 Keenan McCardell (12/28/98 through 1/6/02) Keenan McCardell (9/1/96 through 11/1/98) 40

Ernest Wilford (1/2/05 through 12/10/06)

MOST CONSECUTIVE GAMES WITH A RECEIVING TOUCHDOWN

4 Reggie Williams (12/9/07 through 12/30/07)

7 times, last Keenan McCardell (12/23/01 through 1/6/02)

HIGHEST AVERAGE PER RECEPTION Career (minimum 40 receptions)

14.3 Jimmy Smith (1995-2005),

862 receptions, 12,287 yards Ernest Wilford (2004-07)

13.8 Matt Jones (2005-07),

101 receptions, 1,392 yards

140 receptions, 1,994 yards

13.7 Dennis Northcutt (2007), 44 receptions, 601 yards

13.4 Damon Jones (1997-2001), 41 receptions, 550 yards

Season (minimum 20 receptions)

16.6 Ernest Wilford (2005) 41 receptions, 681 yards

16.6 Reggie Williams (2007) 38 receptions, 629 yards

16.1 Jimmy Smith (1997),

82 receptions, 1,324 yards 15.8 Jimmy Smith (2004),

74 receptions, 1,172 yards

15.7 Matt Jones (2006)

41 receptions, 643 yards Game (minimum 4 receptions)

Ernest Wilford (12/24/05 at Houston) 4 receptions, 118 yards

28.8 Andre Rison (9/22/96 at New England), 4 receptions, 115 vards

28.0 Jimmy Smith (11/9/97 vs. Kansas City),

4 receptions, 112 yards 27.0 Jimmy Smith (10/13/96 vs. N.Y. Jets),

5 receptions, 135 yards Jimmy Smith (12/26/99 at Tennessee), 26.0 4 receptions, 104 yards

26.0 Keenan McCardell (11/12/00 vs. Seattle), 6 receptions, 156 yards

HIGHEST AVERAGE PER RECEPTION, ROOKIE Season (minimum 20 receptions)

Pete Mitchell (1995), 41 receptions, 527 yards 12.9 Matt Jones (2005), 36 receptions, 432 yards

9.9 Reggie Williams (2004), 27 receptions,

268 yards

- 9.6 Fred Taylor (1998), 44 receptions, 421 vards 9.5 Maurice Jones-Drew (2006), 46 receptions,
- 436 yards

Game (minimum 4 receptions)

- 23.4 Matt Jones (11/13/05 vs. Balt.) 5 receptions, 117 yards
- Pete Mitchell (11/19/95 at T.B.), 10 receptions, 161 yards
- 15.5 Reggie Williams (12/12/04 vs. Chic.), 4 receptions, 62 yards
- 14.0 Maurice Jones-Drew (11/12/06 vs. Hou.), 4 receptions, 56 yards
- 13.6 Fred Taylor (11/15/98 vs. T.B.) 5 receptions, 68 yards

MOST 200-YARD RECEIVING GAMES

Career

- 2 Jimmy Smith (1995-2005)
- 1 Keenan McCardell (1996-2001)

Season

- 1 Keenan McCardell (1996)
- Jimmy Smith (1999) 1
- Jimmy Smith (2000)

MOST 100-YARD RECEIVING GAMES Career

- 46 Jimmy Smith (1995-2005)
- 19 Keenan McCardell (1996-2001)
- Matt Jones (2005-06)
- 2 Ernest Wilford (2004-06)
- 2 Willie Jackson (1995-97)
- 2 Kyle Brady (1999-2006)

Season

- 9 Jimmy Smith (1999)
- 6
- Jimmy Smith (1997) Jimmy Smith (2001) 6
- 5 Jimmy Smith (1998)
- Jimmy Smith (2000)
- Keenan McCardell (2000)

MOST 100-YARD RECEIVING GAMES, ROOKIE Season

- 1 Pete Mitchell (1995)
- 1 Matt Jones (2005)

MOST CONSECUTIVE 100-YARD RECEIVING GAMES

- 3 Jimmy Smith (8/31/97 through 9/22/97)
- 3 Jimmy Smith (11/9/97 through 11/23/97)
- 3 Jimmy Smith (11/29/98 through 12/13/98)
- Jimmy Smith (9/12/99 through 9/26/99)
- Jimmy Smith (11/21/99 through 12/2/99)
- 3 Jimmy Smith (12/19/99 through 1/2/00)

LONGEST RECEPTIONS

- 84t Troy Edwards from Byron Leftwich (9/28/03 at Houston)
- Reggie Williams from Quinn Gray (11/4/07 at New Orleans)
- 79t Patrick Johnson from Mark Brunell (9/15/02 at Kansas City)
- Fred Taylor from Mark Brunell (11/1/98 at Baltimore)
- Jimmy Smith from Mark Brunell 75 (11/9/97 vs. Kansas City)
- Jimmy Smith from Mark Brunell (9/20/98 vs. Baltimore)
- Fred Taylor from Mark Brunell (9/29/02 vs. New York Jets)

LONGEST TOUCHDOWN RECEPTIONS

- Trov Edwards from Byron Leftwich (9/28/03 at Houston)
- Reggie Williams from Quinn Gray 80 (11/4/07 at New Orleans)
- 79 Patrick Johnson from Mark Brunell (9/15/02 at Kansas City)
- Fred Taylor from Mark Brunell (11/1/98 at Baltimore)
- 72 Jimmy Smith from Mark Brunell (9/20/98 vs. Baltimore)
- 71 Randy Jordan from Steve Beuerlein (9/10/95 at Cincinnati)

YARDS FROM SCRIMMAGE

(rushing and receiving)

Career

- 12,978 Fred Taylor (1998-2007)
 - 10,715 rushing, 2,263 receiving
- 12,285 Jimmy Smith (1995-2005), -1 rushing, 12,286 receiving
- 6,393 Keenan McCardell (1996-2001), 0 rushing, 6,393 receiving
- 3.804 James Stewart (1995-99). 2,951 rushing, 853 receiving
- 2,552 Maurice Jones-Drew (2006-07), 1,709 rushing, 843 receiving
- 2,500 Kyle Brady (1999-2006), 2,500 receiving

Season

- 1,942 Fred Taylor (2003),
 - 1,572 rushing, 370 receiving
- 1.722 Fred Taylor (2002).
- 1,314 rushing, 408 receiving 1,644 Fred Taylor (1998),
- 1,223 rushing, 421 receiving
- 1,639 Fred Taylor (2000),
- 1,399 rushing, 240 receiving
- 1,636 Jimmy Smith (1999), 0 rushing, 1,636 receiving

Game

- 291 Jimmy Smith (9/10/00 at Baltimore), 0 rushing, 291 receiving
- 248 Fred Taylor (11/19/00 at Pittsburgh),
- 234 rushing, 14 receiving 232 Keenan McCardell (10/20/96 at St. Louis),
- 0 rushing, 232 receiving 220 Jimmy Smith (11/21/99 vs. New Orleans), 0 rushing, 220 receiving
- Fred Taylor (12/21/03 vs. New Orleans) 225 194 rushing, 31 receiving

By Rookie, Season

- 1,644 Fred Taylor (1998),
 - 1,223 rushing, 421 receiving
- 1,377 Maurice Jones-Drew (2006),
 - 941 rushing, 436 receiving
- 715 James Stewart (1995), 525 rushing, 190 receiving

ALL-PURPOSE YARDS

(rushing/receiving/returns)

Career

- 12,978 Fred Taylor (1998-2007),
- 10,715 rushing, 2,263 receiving, 0 ret.
- 12,875 Jimmy Smith (1995-2005),
 - -1 rushing, 12,287 receiving, 589 ret.
- 6,495 Keenan McCardell (1996-2001). 0 rushing, 6,393 receiving, 102 ret.
- 4,264 Maurice Jones-Drew (2006-07), 1,709 rushing, 843 receiving, 1,712 ret.
- 3,804 James Stewart (1995-99),

Season

2,951 rushing, 853 receiving, 0 ret.

2,250 Maurice Jones-Drew (2006),

941 rushing, 436 receiving, 873 ret. 2,014 Maurice Jones-Drew (2007), 768 rushing, 407 receiving, 839 ret.

1,942 Fred Taylor (2003).

1,572 rushing, 370 receiving, 0 ret. 1,722 Fred Taylor (2002),

1,314 rushing, 408 receiving, 0 ret.

1,644 Fred Taylor (1998), 1,223 rushing, 421 receiving, 0 ret.

Game

303 Maurice Jones-Drew (12/10/06 vs. Indianapolis), 166 rushing, 15 receiving, 122 returns

Jimmy Smith (9/10/00 at Baltimore), 291 0 rushing, 291 receiving, 0 returns

260 Maurice Jones-Drew (10/14/07 vs. Houston), 125 rushing, 59 receiving, 76 returns

248 Fred Taylor (11/19/00 at Pittsburgh), 234 rushing, 14 receiving, 0 returns

Maurice Jones-Drew (9/24/06 at Indianapolis), 103 rushing, 32

receiving, 109 returns By Rookie, Season

2,250 Maurice Jones-Drew (2006), 941 rushing, 436 receiving, 873 returns 1.644 Fred Taylor (1998).

1,223 rushing, 421 receiving, 0 returns

Derrick Wimbush (2005) 993 12 rushing, 26 receiving, 955 returns

986 Alvin Pearman (2005) 149 rushing, 240 receiving, 597 returns

905 Elvis Joseph (2001), 294 rushing, 183 receiving, 428 returns 840

Shyrone Stith (2000), 55 rushing, 0 receiving, 785 returns

PUNTING

MOST PUNTS

Career

456 Bryan Barker (1995-2000), 43.5 average 424 Chris Hanson (2001-06), 42.9 average

Season

85 Bryan Barker (1998), 45.0 average 84

Chris Hanson (2004), 42.8 average 82 Bryan Barker (1995), 43.8 average

82 Chris Hanson (2001), 43.6 average 82 Chris Hanson (2005), 42.9 average

Game

9 Bryan Barker (10/29/95 at Pit.), 369 yards Bryan Barker (11/14/99 vs. Bal.), 383 yards 9

9 Bryan Barker (9/25/00 at Ind.), 389 yards

9 Chris Hanson (9/19/04 vs. Den.), 397 yards

Chris Hanson (10/16/05 at Pit.), 422 yards

HIGHEST GROSS PUNTING AVERAGE Career (minimum 50 punts)

43.5 Bryan Barker (1995-2000), 456 punts 42.9 Chris Hanson (2001-06), 424 punts

Season (minimum 40 punts)

Bryan Barker (1998), 85 punts

44.9 Bryan Barker (1997), 66 punts

Chris Hanson (2002), 81 punts 44.2

43.8 Bryan Barker (1995), 82 punts 43.7 Bryan Barker (1996), 69 punts

Game (minimum 4 punts)

53.8 Bryan Barker (10/19/97 at Dall.), 5 punts

Chris Hanson (9/29/02 vs. NYJ), 5 punts

52.4 Bryan Barker (10/18/98 at Buff.), 5 punts

HIGHEST NET PUNTING AVERAGE Career (minimum 50 punts)

37.2 Bryan Barker (1995-2000), 456 punts 36.9 Adam Podlesh (2007), 54 punts

36.1 Chris Hanson (2001-06), 424 punts

Season (minimum 40 punts)

38.8 Bryan Barker (1997), 66 punts

*38.6 Bryan Barker (1995), 82 punts *NFL leader

38.5 Bryan Barker (1998), 85 punts

Chris Hanson (2002), 81 punts 37.6

Game (minimum 4 punts)

49.8 Adam Podlesh (12/23/07 vs. Oak.), 4 punts 48.2 Chris Hanson (11/10/02 vs. Was.), 5 punts

47.2 Chris Hanson (9/25/05 at NYJ), 6 punts

46.8 Bryan Barker (11/2/97 at Ten.), 4 punts

LONGEST PUNTS

83 Bryan Barker (10/11/99 at NYJ), net 72

76 Adam Podlesh (10/28/07 at T.B.), net 76

74 Chris Hanson (11/20/05 at Ten.), net 74 69 Chris Hanson (9/12/04 at Buf.), touchback

Bryan Barker (10/18/98 at Buf.), touchback 65

65 Bryan Barker (10/1/00 vs. Pit.), net 52

MOST PUNTS INSIDE THE 20 Career (minimum 50 punts)

151 Bryan Barker (1995-2000) 137 Chris Hanson (2001-06)

Season

33 Chris Hanson (2005)

32 Bryan Barker (1999) 29 Bryan Barker (2000)

28 Chris Hanson (2004)

28 Bryan Barker (1998)

Game

8 Bryan Barker (11/14/99 vs. Baltimore)

6 Bryan Barker (10/3/99 vs. Pittsburgh)

Bryan Barker (11/9/97 vs. Kansas City)

FEWEST TOUCHBACKS

Career (minimum 50 punts)

Adam Podlesh (2007), 54 punts

43 Bryan Barker (1995-2000), 456 punts

50 Chris Hanson (2001-06), 424 punts

Season

2 Adam Podlesh (2007), 54 punts

5 Bryan Barker (1995), 82 punts

5 Bryan Barker (2000), 76 punts

Mark Royals (2003), 45 punts

MOST CONSECUTIVE PUNTS WITHOUT A **BLOCK**

456 Bryan Barker (1995-2000)

168 Chris Hanson (2001-03)

139 Chris Hanson (2003-05)

PUNT RETURNS

MOST PUNT RETURNS

Career

146 Reggie Barlow (1996-2000), 1,581 yards

81 Alvin Pearman (2005-06), 693 yards

David Allen (2003-04), 468 yards 42 39 Damon Gibson (2001-02), 333 yards

32 Chris Hudson (1995-98), 348 yards

Season

49 Alvin Pearman (2005), 410 yards

43 Reggie Barlow (1998), 555 yards

Reggie Barlow (1999), 414 yards

- Damon Gibson (2001), 333 yards
- 36 Reggie Barlow (1997), 412 yards

Game

- Alvin Pearman (11/13/05 vs. Bal.), 59 yards
- Alvin Pearman (12/18/05 vs. S.F.), 45 yards
- 6 Reggie Barlow (9/20/98 vs. Bal.), 81 yards
- 6 Reggie Barlow (11/14/99 vs. Bal.), 73 yards
- Reggie Barlow (12/3/00 vs. Cle.), 64 yards 6
- R. Jay Soward (10/8/00 vs. Bal.), 38 yards
- 6 David Allen (12/7/03 vs. Hou.), 55 yards

MOST PUNT RETURN YARDS

Career

- 1,581 Reggie Barlow (1996-2000), 146 returns
- 693 Alvin Pearman (2005-06), 81 returns
- 468 David Allen (2003-04), 42 returns
- 348 Chris Hudson (1995-98), 32 returns
- 333 Damon Gibson (2001-02), 39 returns

Season

- 555 Reggie Barlow (1998), 43 returns
- 414 Reggie Barlow (1999), 38 returns
- 412 Reggie Barlow (1997), 36 returns
- 410 Alvin Pearman (2005), 49 returns
- 348 Chris Hudson (1996), 32 returns

Game

- 134 Reggie Barlow (9/13/98 vs. K.C.), 3 returns
- 82 Desmond Howard (9/24/95 vs. G.B.), 4 returns
- 81 Reggie Barlow (9/20/98 vs. Bal.), 6 ret.
- 80 Reggie Barlow (11/21/99 vs. N.O.), 2 ret.
- 79 Reggie Barlow (11/23/97 at Cin.), 3 ret.

MOST PUNT RETURN TOUCHDOWNS

Career

- 2 Reggie Barlow (1996-2000)
- 1 Bobby Shaw (2002)

Season

- 1 Reggie Barlow (1998, 1999)
- 1 Bobby Shaw (2002)

Game

- 1 Reggie Barlow (9/13/98 vs. K.C.), 85 yds
- Reggie Barlow (11/21/99 vs. N.O.), 74 yds
- Bobby Shaw (10/6/02 vs. Phil.), 69 yds

LONGEST PUNT RETURNS

- 85t Reggie Barlow (9/13/98 vs. Kansas City)
- 74t Reggie Barlow (11/21/99 vs. New Orleans)
- 69t Bobby Shaw (10/6/02 vs. Philadelphia)
- 60 Chris Hudson (10/6/96 at New Orleans)
- 56 Scott Starks (12/23/07 vs. Oakland)

HIGHEST AVERAGE PER PUNT RETURN Career (minimum 20 returns)

- Bobby Shaw (2002), 25 for 310 yards
- 11.1 David Allen (2003-04), 42 for 468 yards
- 10.9 Chris Hudson (1995-98), 32 for 348 yards
- 10.8 Reggie Barlow (1996-2000), 146 for
- 1,581 yards
- 10.3 Desmond Howard (1995), 24 for 246 yards Season (minimum 15 returns)
- Reggie Barlow (1998), 43 for 555 yards
- 12.4 Bobby Shaw (2002), 25 for 310 yards
- 12.0 David Allen (2003), 27 for 324 vards
- 11.4 Reggie Barlow (1997), 36 for 412 yards
- 10.9 Chris Hudson (1996), 32 for 348 yards

Game (minimum 3 returns)

- 44.6 Reggie Barlow (9/13/98 vs. K.C.) 3 for 134 yards, 1 TD
- Reggie Barlow (11/23/97 at Cin.), 3 for 79 yards

25.3 Reggie Barlow (11/2/97 at Tenn.), 3 for 76 yards

MOST FAIR CATCHES

Career

- 61 Reggie Barlow (1996-2000)
- 31 Alvin Pearman (2005-06)
- Damon Gibson (2001-02)
- 17 Bobby Shaw (2002)
- 17 David Allen (2003-04)

Season

- 22 Damon Gibson (2001)
- 17 Reggie Barlow (1999)
- 17 Bobby Shaw (2002)
- 16 Reggie Barlow (1997)
- 16 Alvin Pearman (2006) Game

- 4 Reggie Barlow (9/7/97 vs. N.Y. Giants)
- 4 Damon Gibson (12/9/01 at Cleveland)
- Dennis Northcutt (9/16/07 vs. Atlanta)

KICKOFF RETURNS

MOST KICKOFF RETURNS

Career

- 70 Reggie Barlow (1996-2000), 1,634 yards
- 62 Maurice Jones-Drew (2006-07), 1,671 yards
- 58 Willie Jackson (1995-97), 1,206 yards
- 52 David Allen (2003-04), 1,041 yards
- 47 Derrick Wimbush (2005-06), 1,136 yards Season
 - David Allen (2003), 831 yards 41
 - 39 Derrick Wimbush (2005), 955 yards
 - 33 Shyrone Stith (2000), 785 yards
 - 32 Willie Jackson (1997), 653 yards
 - 31 Maurice Jones-Drew (2006), 860 yards
- 31 Maurice Jones-Drew (2007), 811 yards Game
 - Jermaine Lewis (10/10/04 at S.D.), 122 yds
 - 7 Curtis Marsh (11/12/95 vs. Sea.), 169 yds 6 Willie Jackson (10/19/97 at Dal.), 135 yds
 - Willie Jackson (11/23/97 at Cin.), 92 yds
 - Reggie Barlow (10/25/98 at Den.), 206 yds

MOST KICKOFF RETURN YARDS

Career

- 1,671 Maurice Jones-Drew (2006-07), 62 returns
- 1,634 Reggie Barlow (1996-2000), 70 returns
- 1,206 Willie Jackson (1995-97), 58 returns
- 1,136 Derrick Wimbush (2005-06), 47 returns
- 1,041 David Allen (2003-04), 52 returns

Season

- 955 Derrick Wimbush (2005), 39 returns
- 860 Maurice Jones-Drew (2006), 31 returns
- 831 David Allen (2003), 41 returns
- 811 Maurice Jones-Drew (2007), 31 returns
- 785 Shyrone Stith (2000), 33 returns

Game

- 206 Reggie Barlow (10/25/98 at Den.), 6 returns
- 169 Curtis Marsh (11/12/95 vs. Sea.), 7 returns
- 157 Reggie Barlow (12/7/97 vs. N.E.), 5 returns 147 Alvis Whitted (12/26/99 at Tenn.), 4 returns
- 142 Maurice Jones-Drew (12/31/06 at K.C.),
 - 5 returns; (11/4/07 at N.O.), 3 returns

MOST KICKOFF RETURN TOUCHDOWNS Career

- 2 Maurice Jones-Drew (2006-07)
- Jimmy Smith (1995-2005)
- Reggie Barlow (1996-2000)











- Elvis Joseph (2001-02)
- 1 Derrick Wimbush (2005-06)

Season

1 by 6 players, last Maurice Jones-Drew (2006, 2007)

Game

- Jimmy Smith (12/3/95 at Den.), 89 yards
- Reggie Barlow (12/7/97 vs. N.E.), 92 yards
- Alvis Whitted (12/26/99 at Tenn.), 98 yards
- Elvis Joseph (11/18/01 at Pit.), 95 yards
- 1 Derrick Wimbush (11/27/05 at Arz.), 91 yards
- Maurice Jones-Drew (12/10/06 vs. Ind.),
- Maurice Jones-Drew (11/4/07 at N.O.), 100 vards

LONGEST KICKOFF RETURNS

- 100t Maurice Jones-Drew (11/4/07 at New Orleans)
- 98t Alvis Whitted (12/26/99 at Tennessee)
- 95t Elvis Joseph (11/18/01 at Pittsburgh)
- 93t Maurice Jones-Drew (12/10/06 vs. Ind.)
- 92t Reggie Barlow (12/7/97 vs. New England)

HIGHEST AVERAGE PER KICKOFF RETURN Career (minimum 20 returns)

- 27.0 Maurice Jones-Drew (2006-07), 62 for 1.672 vards
- 24.2 Derrick Wimbush (2005-06), 47 for 1,136 yards
- 23.8 Shyrone Stith (2000), 33 for 785 yards
- 23.4 Mike Logan (1997-2000), 29 for 675 yards
- 23.3 Reggie Barlow (1996-2000), 70 for 1,634 yards

Season (minimum 20 returns)

- 27.7 Maurice Jones-Drew (2006), 31 for 860 yards
- 26.2 Maurice Jones-Drew (2007), 31 for 811
- Reggie Barlow (1998), 30 for 747 yards 24.9
- 24.5 Derrick Wimbush (2005), 39 for 955
- Shyrone Stith (2000), 33 for 785 yards Game (minimum 3 returns)
- 47.3 Maurice Jones-Drew (11/4/07 at N.O.) 3 for 142 yards
- 46.0 Derrick Wimbush (11/27/05 at Ariz.) 3 for 138 yards
- 39.7 Randy Jordan (10/13/96 vs. N.Y. Jets), 3 for 119 yards
- 36.8 Alvis Whitted (12/26/99 at Tennessee), 4 for 147 yards
- Reggie Barlow (10/25/98 at Denver), 6 for 206 yards

INTERCEPTIONS

MOST INTERCEPTIONS

Career

- 21 Rashean Mathis (2003-07)
- 15 Aaron Beasley (1996-2001)
- 14 Donovin Darius (1998-2006)
 - Chris Hudson (1995-98)
 - 8 Mike Peterson (2003-07)

Season

- 8 Rashean Mathis (2006)
- 6 Aaron Beasley (1999)
- 6 Marlon McCree (2002)
- 5 Deon Figures (1997)
- Donovin Darius (1999, 2004)

- Rashean Mathis (2004, 2005)
- 5 Reggie Nelson (2007)

Game

- Deon Figures (8/31/97 at Baltimore) 2
- 2 Aaron Beasley (9/12/99 vs. San Francisco)
- 2 Rayna Stewart (9/10/00 at Baltimore)
- 2 Marlon McCree (9/15/02 at Kansas City)
- Donovin Darius (1/2/05 at Oakland)
- Rashean Mathis (12/19/04 at Green Bay: 10/30/05 at St. Louis; 9/18/06 vs. Pit.; 11/5/06 vs. Ten.)
- Terry Cousin (11/13/05 vs. Baltimore)

MOST CONSECUTIVE GAMES WITH AN INTERCEPTION

- James Williams (11/26/95 through 12/3/95)
- 2 Chris Hudson (11/2/97 through 11/9/97)
- Chris Hudson (9/20/98 through 9/27/98) Donovin Darius (10/31/99 through 11/7/99),
- (11/21/04 through 11/28/04)
- 2 Marlon McCree (11/10/02 through 11/17/02), (12/1/02 through 12/8/02)
- Mike Peterson (11/23/03 though 11/30/03)
- Rashean Mathis (10/16/05 through 10/30/05), (9/10/06 through 9/18/06), 12/31/06 through 9/9/07)
- Gerald Sensabaugh (12/3/06 through 12/10/06)

MOST INTERCEPTIONS, ROOKIE

- 5 Reggie Nelson (2007)
- 2 Kevin Hardy (1996)
- Fernando Bryant (1999)
- Rashean Mathis (2003)

MOST INTERCEPTION RETURN YARDS Career

- Rashean Mathis (2003-07), 21 int. 290
- 279 Aaron Beasley (1996-2001), 15 int.
- Donovin Darius (1998-2006), 15 int. 189 Marlon McCree (2001-02), 7 int. 139
- 89 Mike Peterson (2003-07), 8 int.

Season

- 200 Aaron Beasley (1999), 6 interceptions
- 146 Rashean Mathis (2006), 8 interceptions
- 129 Marlon McCree (2002), 6 interceptions
- Donovin Darius (2004), 5 interceptions 80
- Rashean Mathis (2005), 5 interceptions 79 Game

93

- Aaron Beasley (9/12/99 vs. S.F.), 2 int.
- 55 Rashean Mathis (11/5/06 vs. Ten.), 1 int.
- 55 Scott Starks (11/5/06 vs. Ten.), int.
- 53 Marlon McCree (11/17/02 at Hou.), 1 int
- 48 Mickey Washington (10/22/95 at Cle.), 1 interception

LONGEST INTERCEPTION RETURNS

- 93t Aaron Beasley (9/12/99 vs. San Francisco)
- 55 Rashean Mathis (11/5/06 vs. Tennessee)
- 55t Scott Starks (11/5/06 vs. Tennessee) 53 Marlon McCree (11/17/02 at Houston)
- 48t Mickey Washington (10/22/95 at Cleveland)

MOST INTERCEPTIONS RETURNED FOR A TOUCHDOWN

Career

- Aaron Beasley (1996-2001)
- 1 Mickey Washington (1995-96) Tony Brackens (1996-2003)
- Rashean Mathis (2003-07)
- Mike Peterson (2003-07)

- Scott Starks (2005-07)
- 1 Aaron Glenn (2007)
- 1 Clint Ingram (2007)

Season

- 2 Aaron Beasley (1999)
- 1 by 7 players, last Clint Ingram (2007)

Game

- Mickey Washington (10/22/95 at Clev.), 1 48 vards
- Aaron Beasley (9/12/99 vs. S.F.), 93 yards 1
- 1 Aaron Beasley (9/26/99 vs. Ten.), 35 yards
- Tony Brackens (11/28/99 at Bal.), 16 yards
- Rashean Mathis (10/16/05 at Pit.), 41 yards 1
- 1 Mike Peterson (11/13/05 vs. Bal.), 26 yards
- Scott Starks (11/5/06 vs. Ten.), 55 yards 1 Aaron Glenn (10/28/07 at T.B.), 28 yards
- 1 Clint Ingram (12/9/07 vs. Car.), 39 yards

SACKS

MOST SACKS

Career

- 55.0 Tony Brackens (1996-2003)
- 34.0 Joel Smeenge (1995-2000)
- 28.5 Kevin Hardy (1996-2001)
- 25.0 Paul Spicer (2001-07)
- 24.0 John Henderson (2002-07)
- 22.5 Gary Walker (1999-2001)
- 22.0 Marcus Stroud (2001-07)
- 22.0 Bobby McCray (2004-07)

Season

- 12.0 Tony Brackens (1999)
- 11.0 Tony Brackens (2001)
- 10.5 Kevin Hardy (1999)
- 10.0 Gary Walker (1999)
- 10.0 Bobby McCray (2006)

Game

- 3.0 Kelvin Pritchett (10/5/97 vs. Cincinnati) 3.0 John Henderson (10/6/02 vs. Philadelphia)
- 2.5 Clyde Simmons (10/27/96 at Cincinnati)
- 2.5 Tony Brackens (10/3/99 vs. Pittsburgh)
- 2.5 Reggie Hayward (11/11/07 at Tennessee)

MOST CONSECUTIVE GAMES WITH A SACK

- 8 Tony Brackens (11/11/01 through 12/30/01)
- Tony Brackens (9/22/97 through 10/12/97)
- Kevin Hardy (10/11/99 through 11/7/99) 4 Tony Brackens (11/28/99 through 12/19/99)
- 4 Gary Walker (10/18/01 through 11/11/01)

MOST SACKS, ROOKIE

- 7.0 Tony Brackens (1996)
- John Henderson (2002)
- 5.5 Kevin Hardy (1996)

TACKLES

MOST TACKLES

Career

- 858 Donovin Darius (1998-2006)
- 789 Kevin Hardy (1996-2001)
- 698 Mike Peterson (2003-07)
- 489 Akin Avodele (2002-05)
- 487 Bryan Schwartz (1995-99)
- 482 Daryl Smith (2004-07)
- 469 Tony Brackens (1996-2003)
- 457 Marcus Stroud (2001-07)

Season

- 230 Hardy Nickerson (2001)
- 190 Mike Peterson (2005)
- 188 Wali Rainer (2002)
- 186 Kevin Hardy (1998)
- 178 Mike Peterson (2004)

Game

- 23 Hardy Nickerson (11/25/01 vs. Baltimore)
- 22 T.J. Slaughter (11/25/01 vs. Baltimore)
- 22 Wali Rainer (10/13/02 at Tennessee)
- 21 Bryan Schwartz (12/17/95 at Detroit)
- 20 Kevin Hardy (11/1/98 at Baltimore)

MOST TACKLES, ROOKIE

Season

- Bryan Schwartz (1995) 161
- 130 Kevin Hardy (1996)
- 117 Clint Ingram (2006)
- 108 T.J. Slaughter (2000) 108 Akin Ayodele (2002)

Game

- 21 Bryan Schwartz (12/17/95 at Detroit)
- 19 Bryan Schwartz (12/24/95 vs. Cleveland)
- 17 Bryan Schwartz (12/10/95 vs. Indianapolis)

MOST CONSECUTIVE GAMES LEADING **TEAM IN TACKLES**

- Mike Peterson (9/12/04 through 11/14/04)
- 8 Hardy Nickerson (11/8/01 through 1/6/02)
- Bryan Schwartz (11/26/95 through 9/1/96)
- Kevin Hardy (10/3/99 through 11/7/99)
- T.J. Slaughter (10/8/00 through 11/12/00)

FUMBLES

MOST FUMBLES

Career

- 51 Mark Brunell (1995-2003)
- 25 Byron Leftwich (2003-06)
- Fred Taylor (1998-2007)
- 12 David Garrard (2002-07) 11
- Jimmy Smith (1995-2005) Season

- 13 Mark Brunell (1996) 11 Byron Leftwich (2003)
- Byron Leftwich (2005)
- Mark Brunell (2000) 7

Mark Brunell (2001) Game

- 3 Mark Brunell (11/17/96 at Pittsburgh)
- 3 Mark Brunell (12/13/99 vs. Denver)
- Mark Brunell (10/8/00 vs. Baltimore) 3
- Jonathan Quinn (11/18/01 at Pittsburgh) 3 Byron Leftwich (11/2/03 at Baltimore)
- 3 Byron Leftwich (9/18/05 at Indianapolis)
- 3 Kyle Brady (12/11/05 vs. Indianapolis)

MOST FUMBLES LOST

Career

- 18 Mark Brunell (1995-2003)
- 12 Fred Taylor (1998-2007)
- 10 Byron Leftwich (2003-06)
 - 7 James Stewart (1995-99)
 - 5 Jimmy Smith (1995-2005)

Season

- 6 Byron Leftwich (2003)
- 3 by 7 players, last Byron Leftwich (2005)

Game

- 3 Jonathan Quinn (11/18/01 at Pittsburgh)
- 2 Mark Brunell (11/17/96 at Pittsburgh)
- Byron Leftwich (11/2/03 at Baltimore)
- Kyle Brady (12/11/05 vs. Indianapolis) Reggie Williams (10/14/07 vs. Houston)

Career

28 Tony Brackens (1996-2003)

MOST FORCED FUMBLES

Joel Smeenge (1995-2000)



Kevin Hardy (1996-2001)

- 8 Aaron Beasley (1996-2001)
- 7 Donovin Darius (1998-2006)
- 7 Marcus Stroud (2001-07)
- 7 Akin Ayodele (2002-05)

Season

- 8 Tony Brackens (1999)
- 6 Tony Brackens (1997)
- 5 Tony Brackens (1996)5 Tony Brackens (2001)

5 5 **Game**

- 3 Tony Brackens (10/3/99 vs. Pittsburgh)
- 2 Tony Brackens (9/29/96 vs. Carolina)
- 2 Tony Brackens (10/26/97 at Pittsburgh)
- Dave Thomas (9/6/98 at Chicago)Marcus Stroud (10/20/02 at Baltim
- Marcus Stroud (10/20/02 at Baltimore)
 T. I. Slaughter (9/28/03 at Houston)
- 2 T.J. Slaughter (9/28/03 at Houston)

MOST OPPONENT FUMBLE RECOVERIES Career

- 13 Tony Brackens (1996-2003)
- 6 Bryan Schwartz (1995-99)
- 6 Travis Davis (1995-98)
- 6 Kevin Hardy (1996-2001)
- 6 Fernando Bryant (1999-2003)
- 6 Donovin Daruis (1998-2006)

Season

- 4 Bryan Schwartz (1998)
- 4 Donovin Darius (2004)
- 3 Tony Brackens (1996, 1998)
- 3 Travis Davis (1997) 3 Fernando Bryant (1999)
- 3 Fernando Bryant (1999)
- 3 Larry Smith (2000)3 Akin Ayodele (2003)

Game

- 2 Darren Carrington (10/1/95 at Houston)
- 2 Tony Brackens (9/29/96 vs. Carolina)

LONGEST FUMBLE RECOVERY RETURNS

- 90t Aaron Beasley (11/8/98 vs. Cincinnati)
- 83t Donovin Darius (11/1/98 at Baltimore) 77t Daryl Smith (10/14/07 vs. Houston)
- 60t Ainsley Battles (12/3/01 vs. Green Bay)
- 40t Aaron Beasley (9/30/01 vs. Cleveland)
- 32t Chris Hudson (11/2/97 at Tennessee)
- 15t Akin Ayodele (11/2/03 at Baltimore)

TAKEAWAYS

(interceptions and fumble recoveries)
MOST TAKEAWAYS

Career

- 22 Rashean Mathis (2003-07),
- 21 interceptions, 1 fumble
- 20 Donovin Darius (1998-2006), 14 interceptions, 6 fumbles
- 18 Aaron Beasley (1996-2001),
- 15 interceptions, 3 fumbles
- 18 Tony Brackens (1996-2003).
- 5 interceptions, 13 fumbles
- 13 Mike Peterson (2003-07), 8 interceptions, 5 fumbles

Season

- 9 Donovin Darius (2004), 5 interceptions, 4 fumbles
- 8 Rashean Mathis (2006), 8 interceptions
- 6 Aaron Beasley (1999), 6 interceptions
- 6 Marlon McCree (2002), 6 interceptions
- 5 By 8 players, last, Reggie Nelson (2007), 5 interceptions

Game

3 Darren Carrington (10/1/95 at Hou.),

1 interception, 2 fumbles

MOST TAKEAWAYS, ROOKIE

- 5 Fernando Bryant (1999), 2 int., 3 fumbles
- 5 Reggie Nelson (2007), 5 int.
- 4 Tony Brackens (1996), 1 int., 3 fumbles

BLOCKED KICKS

MOST BLOCKED PUNTS

Career

- 2 Dave Thomas (1995-99)
- 2 Donovin Darius (1998-2006)
 - Mike Dumas (1995)
- 1 Alvis Whitted (1998-2001)
- 1 Eric Westmoreland (2001-03)
- 1 Derrick Wimbush (2005-06)
- Jorge Cordova (2004-06)
 Gerald Sensabaugh (2005-07)
- Season

Seasor

1 by 10 players, last Jorge Cordova (2006)

Game

- 1 Mike Dumas (12/3/95 at Denver)
- 1 Dave Thomas (10/12/97 vs. Philadelphia)
- 1 Alvis Whitted (11/1/98 at Baltimore)
- 1 Dave Thomas (11/14/99 vs. Baltimore)
- 1 Donovin Darius (10/1/00 vs. Pittsburgh)
- 1 Donovin Darius (9/10/01 vs. Pittsburgh)
- 1 Eric Westmoreland (10/27/02 vs. Houston)
- 1 Derrick Wimbush (10/9/05 vs. Cincinnati)
- Gerald Sensabaugh (10/8/06 vs. N.Y. Jets)
 Jorge Cordova (12/10/06 vs. Indianapolis)

BLOCKED PUNT RETURNS

- 1 Jimmy Smith (12/3/95 at Denver), recovered in end zone for a touchdown
- 1 Alvis Whitted (11/1/98 at Baltimore), returned 24 yards for a touchdown

MOST BLOCKED FIELD GOALS

Career

- 2 Clyde Simmons (1996-97)
- 2 Marcus Stroud (2001-07)
- 1 John Henderson (2002-07)
- 1 Rashean Mathis (2003-07)

Season

1 by 6 players, last Rashean Mathis (2005) **Game**

1 Clyde Simmons (12/1/96 vs. Cincinnati)

- 1 Clyde Simmons (9/22/97 vs. Pittsburgh)
- 1 Marcus Stroud (12/3/01 vs. Green Bay)
- 1 Marcus Stroud (9/8/02 vs. Indianapolis)
- John Henderson (12/8/02 vs. Cleveland)Rashean Mathis (10/2/05 vs. Denver)

BLOCKED FIELD GOAL RETURNS

- 1 Mickey Washington (12/1/96 vs. Cin.), 65 yards for a touchdown
- 1 Chris Hudson (9/22/97 vs. Pit.), 58 yards for a touchdown

BLOCKED EXTRA POINTS Career

- 1 Clyde Simmons (1996-97)
- 1 Tony Brackens (1996-2003)

Season

- 1 Clyde Simmons (1996)
- 1 Tony Brackens (1997)

Game

- 1 Clyde Simmons (9/22/96 at N.E.)
- 1 Tony Brackens (10/5/97 vs. Cin.)

TEAM RECORDS / REGULAR SEASON

SERVICE 2006 280 2004 REGULAR SEASON RECORD Game 113-95 9/17/00 vs. Cincinnati 0 HOME RECORD 0 67-37 0 ROAD RECORD

0 46-58 0 MOST CONSECUTIVE WINS 3 10/3/99 through 12/19/99 11

11/24/96 through 9/22/97

MOST CONSECUTIVE HOME WINS 9/29/96 through 11/30/97

10/17/99 through 9/17/00 12/18/05 through 11/5/06 9/13/98 through 12/6/98

MOST CONSECUTIVE ROAD WINS

9/19/99 through 12/19/99 12/14/97 through 9/27/98 11/20/05 through 12/25/05

MOST CONSECUTIVE LOSSES 10/29/95 through 12/17/95

12/22/02 through 9/28/03

MOST CONSECUTIVE HOME LOSSES

10/15/95 through 12/10/95

10/1/00 through 11/12/00 12/1/02 through 9/14/03

MOST CONSECUTIVE ROAD LOSSES

10 10/29/95 through 11/17/96 12/29/02 through 12/28/03

POSTSEASON RECORD

HOME POSTSEASON RECORD

ROAD POSTSEASON RECORD

SCORING

MOST POINTS SCORED

Season 411 2007 396 1999 394 1997

Game

49 12/23/07 vs. Oakland 48 12/3/00 vs. Cleveland 11/1/98 at Baltimore 45 44 12/10/06 vs. Indianapolis

12/10/00 vs. Arizona

FEWEST POINTS SCORED Season

2004 261 275 1995 276 2003 Game

12/26/04 vs. Houston 0 0 12/17/95 at Detroit

9/3/95 vs. Houston 9/15/96 at Oakland 11/17/96 at Pittsburgh

11/16/03 at Tennessee

9/18/05 at Indianapolis

FEWEST POINTS ALLOWED Season

217 1999 269 2005 12/3/00 vs. Cleveland 12/7/03 vs. Houston

9/18/06 vs. Pittsburgh 10/8/06 vs. New York Jets

9 times, last 11/13/05 vs. Baltimore

MOST POINTS ALLOWED

Season

404 1995 338 1998 335 1996

Game

50 12/20/98 at Minnesota 47 11/12/95 vs. Seattle 44 12/17/95 at Detroit

MOST POINTS, BOTH TEAMS

77 11/12/95, Jaguars (30), vs. Seattle (47) 75 9/10/00, Jaguars (36), at Baltimore (39) 72 12/10/95, Jaguars (31), vs. Indianapolis (41)

FEWEST POINTS, BOTH TEAMS

11/14/99, Jaguars (6), vs. Baltimore (3) 9 9 9/18/06, Jaguars (9), vs. Pittsburgh (0) 13 9/3/95, Jaguars (3), vs. Houston (10)

13 9/17/00, Jaguars (13), vs. Cincinnati (0) 11/16/03, Jaguars (3), at Tenn. (10) 13

13 9/19/04, Jaguars (7), vs. Denver (6) 13 9/18/05, Jaguars (3), at Indianapolis (10)

MOST TOUCHDOWNS SCORED Season

50 2007 47 1998 43 1997

Game

12/23/07 vs. Oakland 6 11/1/98 at Baltimore 12/3/00 vs. Cleveland

MOST TOUCHDOWNS ALLOWED Season

46 1995 39 1997, 2000

Game

6 12/30/07 at Houston 11/12/95 vs. Seattle 6 12/20/98 at Minnesota 6

MOST EXTRA POINTS Season

46 2007 45 1998 41 1997, 2006

Game

12/23/07 vs. Oakland 6 11/1/98 at Baltimore 12/3/00 vs. Cleveland

MOST EXTRA POINTS. OPPONENTS Season

1995 45 36 2000 1996, 2003













6	11/12/95 vs. Seattle
6	12/30/07 at Houston

MOST 2-POINT CONVERSIONS Season

5 1996

4 1999, 2004

Game

11/28/99 at Baltimore

MOST 2-PT CONVERSIONS, OPPONENTS Season

3

2 2000, 2002, 2004 Game

1 In 11 games

MOST FIELD GOALS Season

31 1997, 1999

30 1996

Game

5 11/30/97 vs. Baltimore

12/1/96 vs. Cincinnati 5

5 9/10/00 at Baltimore

11/25/07 vs. Buffalo

MOST FIELD GOALS, OPPONENTS

Season

30 1998 27 1995

26 1996, 2001

Game

12/1/02 vs. Pittsburgh 6

5 9/22/96 at New England

5 10/8/00 vs. Baltimore

MOST DEFENSIVE TOUCHDOWNS

Season

3 1999, 2007

2 1998, 2001, 2005

Game

1 16 times, last 12/9/07 vs. Carolina

MOST DEFENSIVE TDS, OPPONENTS Season

4 1996, 2004

3 1997, 1998, 2006

Game

3 12/17/06 at Tennessee

11/15/98 at Pittsburgh

MOST SPECIAL TEAMS TOUCHDOWNS Season

3 1999

2 1995, 1997, 1998

Game

12/3/95 at Denver

MOST SPECIAL TEAMS TDS. OPPONENTS Season

3

2 2000, 2004, 2005, 2007 Game

2 11/14/04 vs. Detroit

12/30/07 at Houston

MISCELLANEOUS

LARGEST MARGIN OF VICTORY

12/3/00 vs. Cleveland (48-0)

41 10/8/06 vs. New York Jets (41-0)

38 9/12/99 vs. San Francisco (41-3)

38 12/23/07 vs. Oakland (49-11)

LARGEST MARGIN OF DEFEAT

44 12/17/95 at Detroit (0-44)

40 12/20/98 at Minnesota (10-50)

29 9/25/00 at Indianapolis (14-43)

MOST POINTS IN 1ST QUARTER

21 10/12/97 vs. Philadelphia 17 11/2/97 at Tennessee

17 9/10/00 at Baltimore

17 1/1/06 vs. Tennessee

11/4/07 at New Orleans

MOST POINTS IN 2ND QUARTER

28 11/1/98 at Baltimore

21 9/9/01 vs. Pittsburgh

20 11/12/95 vs. Seattle

20 9/7/97 vs. New York Giants

MOST POINTS IN 3RD QUARTER

21 12/3/00 vs. Cleveland

21 11/11/01 vs. Cincinnati

9/12/99 vs. San Francisco

MOST POINTS IN 4TH QUARTER

23 11/28/99 at Baltimore

21 12/10/95 vs. Indianapolis 21 12/24/05 at Houston

21 10/14/07 vs. Houston

MOST OPPONENT POINTS IN 1ST QUARTER

21 Cincinnati, 11/23/97

17 New Orleans, 11/4/07

14 8 teams, last Indianapolis, 12/2/07

MOST OPPONENT POINTS IN 2ND QUARTER

24 Denver. 10/25/98 21

Houston, 12/30/07

17 3 teams, last Tennessee, 12/26/99

MOST OPPONENT POINTS IN 3RD QUARTER

17 at Indianapolis, 9/21/03

17 at Tennessee, 12/17/06

Baltimore, 9/10/00 15

MOST OPPONENT POINTS IN 4TH QUARTER

Minnesota, 12/28/98 24

21 Cincinnati, 10/27/96

21 New York Giants, 12/23/00

MOST POINTS IN FIRST QUARTER, BOTH TEAMS

34 11/4/07, Jaguars (17), at New Orleans (17)

28 11/23/97, Jaguars (7), at Cincinnati (21)

24 11/2/97, Jaguars (17), at Tennessee (7)

MOST POINTS IN SECOND QTR., BOTH TEAMS 34

11/1/98, Jaguars (28), at Baltimore (6)

31 10/25/98, Jaguars (7), at Denver (24) 28 3 teams, last 12/30/07 Jaguars (7) at

Houston (21)

MOST POINTS IN THIRD QTR., BOTH TEAMS

28 12/31/06, Jaguars (14), at Kansas City (14)

12/3/01, Jaguars (8), vs. Green Bay (14)

21 7 times, last 12/30/07, Jaguars (7) at Houston (14)

MOST POINTS IN FOURTH QTR., BOTH TEAMS

- 12/23/00, Jaguars (15), at N.Y. Giants (21)
- 35 12/10/95, Jaguars (21), vs. Indianapolis (14)
- 31 12/20/98, Jaguars (7), at Minnesota (24)

MOST CONSECUTIVE QUARTERS SCORED. **JAGUARS**

- 19 10/3/99 at Pit. to 11/7/99 at Atl.
 - 19 12/2/07 at Ind. to 12/30/07 at Hou.

MOST CONSECUTIVE QUARTERS SCORED. **OPPONENTS**

- 12/30/01 vs. K.C. to 9/15/02 at K.C. 14
- 13 10/8/00 vs. Bal. to 10/29/00 at Dal.
- 13 11/26/95 vs. Cin. to 12/17/95 at Det.

MOST CONSECUTIVE QUARTERS HELD SCORELESS, JAGUARS

- All 4 quarters 12/26/04 vs. Houston and 1 quarter at Oakland 1/2/05
- All 4 quarters 12/17/95 at Detroit

MOST CONSECUTIVE QUARTERS HELD SCORELESS, OPPONENTS

- 11/30/03 vs. Tampa Bay (3rd quarter) through 12/7/03 vs. Houston (all 4 quarters)
- 12/3/00 vs. Cleveland (1st quarter) through 12/10/00 vs. Arizona (1st quarter)
- 9/18/06 vs. Pittsburgh (all 4 quarters)
- through 9/24/06 at Indianapolis
- 10/8/06 vs. New York Jets (all 4 quarters) through 10/22/06 at Houston (1st quarter)

MOST POINTS BY HALF, JAGUARS

- 1st 42 11/1/98 at Baltimore
 - 28 10/8/06 vs. New York Jets
 - 28 12/23/07 vs. Oakland
- 2nd 35 9/12/99 vs. San Francisco
 - 28 12/3/00 vs. Cleveland
 - 28 12/24/05 at Houston
 - 27 10/14/07 vs. Houston
 - 27 12/9/07 vs. Carolina

MOST POINTS BY HALF, OPPONENTS

- 1st 28 11/23/97 at Cincinnati
 - 27 12/17/95 at Detroit
 - 27 10/25/98 at Denver
- 2nd 38 12/20/98 at Minnesota
 - 32 9/10/00 at Baltimore

MOST POINTS BY HALF, BOTH TEAMS

- 1st 55 11/1/98, Jaguars (42), at Baltimore (13) 48 11/12/95, Jaguars (27), vs. Seattle (21)
- 2nd 45 12/20/98, Jaguars (7), at Minnesota (38)
 - 45 9/10/00, Jaguars (13), at Baltimore (32)

LONGEST SCORING DRIVE (YARDS)

- 10/31/99 at Cincinnati (9 plays, TD)
- 97 9/3/00 at Baltimore (15 plays, TD)
- 96 12/5/04 vs. Pittsburgh (9 plays, FG)
- 96 11/19/95 at Tampa Bay (11 plays, TD)
- 11/17/02 at Houston (6 plays, TD) 96
- 95 12/3/06 at Miami (11 plays, TD)
- 12/23/07 vs. Oakland (7 plays, TD)

LONGEST SCORING DRIVE (PLAYS)

- 20 12/16/07 at Pittsburgh (74 yards, TD) 18 12/22/02 vs. Tennessee (85 yards, TD)
- 18 9/23/07 at Denver (80 vards, TD)
- 18 10/7/07 at Kansas City (77 yards, FG)

5 times, last 10/22/07 vs. Indianapolis 17 (45 yards, downs)

LONGEST SCORING DRIVE (TIME)

- 11:44 9/23/07 at Den. (18 plays, 80 yards, TD) 11:10 12/2/07 at Ind. (16 plays, 84 yards, TD)
- 10/7/07 at K.C. (18 plays, 77 yards, FG) 10:55

SHORTEST SCORING DRIVE (YARDS)

- -7 9/10/95 at Cincinnati (5 plays, FG)
- -2 11/5/06 vs. Tennessee (4 plays, FG) -1 10/1/06 at Washington (4 plays, FG)
- 0 9/6/98 at Chicago (2 plays, FG)
- 0 9/20/98 vs. Baltimore (2 plays, FG)

SHORTEST SCORING DRIVE (TIME)

- 0:04 9/8/96 vs. Houston (1 play, 3 yards, TD)
- 0:04 12/23/07 vs. Oakland (1 play, 2 yards, TD) 11/25/07 vs. Buffalo (1 play, 17 yards, TD) 0:05
- 0:06
- 11/12/95 vs. Seattle (2 plays, 7 yards, FG)
- 0:06 12/3/00 vs. Cleveland (1 play, 8 yards, TD)

FIRST DOWNS

MOST FIRST DOWNS

Season

- 331 1999 328 2007
- 325 1996
- Game

36

- 10/20/96 at St. Louis 30
- 3 times, last 12/24/05 at Houston

FEWEST FIRST DOWNS

Season

- 275 2002 279
- 2004 283 1995
- Game

6

- 12/26/04 vs. Houston 8
- 9/19/04 vs. Denver
- 9 11/14/99 vs. Baltimore

MOST FIRST DOWNS ALLOWED

Season

- 324 2002
- 320 1995 318 1997
- Game

29

- 11/24/96 at Baltimore (OT) 28 12/17/95 at Detroit
- 28 10/6/02 vs. Philadelphia

FEWEST FIRST DOWNS ALLOWED Season

- 248 1999 252
- 2000 259 2006
- Game

- 12/3/00 vs. Cleveland 2 5
- 12/17/06 at Tennessee
- 7 12/7/03 vs. Houston

MOST FIRST DOWNS, BOTH TEAMS Game

- 52 11/24/96, Jaguars (23), at Balt. (29) (OT)
- 51 11/21/99, Jaguars (30), vs. N.O. (21)
- 50 11/4/07, Jaquars (18), at N.O. (32)

FEWEST FIRST DOWNS, BOTH TEAMS Game

- 22 11/28/99, Jaguars (9), vs. Baltimore (13)
- 24 9/3/95, Jaguars (10), vs. Houston (14)

3 A 16	
126	
10 -	
A	
10	
EC.	
1 1	
TA A	
0.00	
Go	
BS B	
68 68	
S G G G G G G G G G G G G G G G G G G G	
GA GA	

	G
	F S
1	G
多し	N S
	G
	F S
I	G
60	N S
	G
3	F S
	G
	N S
	G
6	F S
是	
48	

7			
моѕт	FIRST DOWNS RUSHING	Game	
Seasor		0	12/21/03 vs. New Orleans
127 127	2006 2007	0	12/12/04 vs. Chicago
118		0	9/18/06 vs. Pittsburgh 10/7/07 at Kansas City
Game	2000	· ·	10,1707 at Hailbac Oily
16	12/10/06 vs. Indianapolis		FIRST DOWNS PASSING, OPP.
15 14	12/3/00 vs. Cleveland 12/10/00 vs. Arizona	Seasor 193	1 2001
14	12/10/00 VS. Alizolia	190	1997
FEWES	T FIRST DOWNS RUSHING	188	
Seasor		Game	
85 88	2001 2004	25 21	, .,
90	1995	19	11/24/96 at Baltimore (OT)
Game		19	
1	6 times, last 10/2/05 vs. Denver	FEME	T FIRST DOWNS DASSING ORD
MOST	FIRST DOWNS PASSING	Seasor	ST FIRST DOWNS PASSING, OPP.
Seasor		143	2006
208	1996	144	2000
194	1999	158 Game	
193 Game	2000	0	12/3/00 vs. Cleveland
24	10/20/96 at St. Louis	3	4 times, last 12/17/06 at Tennessee
20			
19	4 times, last 12/30/07 at Houston	MOST Seasor	FIRST DOWNS BY PENALTY, OPP.
FEWES	T FIRST DOWNS PASSING	36	2005
Seasor		26	2004
147	2006	25	1996
153 154	1998 1995	Game 6	
Game	1935	6	
2	12/26/04 vs. Houston	5	11/27/05 at Arizona
3	12/20/98 at Minnesota	_	
		FEWES	ST FIRST DOWNS BY PENALTY, OPP.
3	12/20/98 at Minnesota	FEWES Seasor	ST FIRST DOWNS BY PENALTY, OPP.
3 3 MOST Seasor	12/20/98 at Minnesota 10/29/06 at Philadelphia FIRST DOWNS, PENALTY	FEWES Seasor 13 17	ST FIRST DOWNS BY PENALTY, OPP.
3 3 MOST Seasor 34	12/20/98 at Minnesota 10/29/06 at Philadelphia FIRST DOWNS, PENALTY 1 2005	FEWES Seasor 13 17 Game	ST FIRST DOWNS BY PENALTY, OPP. 2007 1999
3 3 MOST Seasor	12/20/98 at Minnesota 10/29/06 at Philadelphia FIRST DOWNS, PENALTY	FEWES Seasor 13 17	ST FIRST DOWNS BY PENALTY, OPP.
3 3 MOST Seasor 34 30 29 Game	12/20/98 at Minnesota 10/29/06 at Philadelphia FIRST DOWNS, PENALTY 2005 2004 1995	FEWES Seasor 13 17 Game	ST FIRST DOWNS BY PENALTY, OPP. 2007 1999
3 3 MOST Seasor 34 30 29 Game 5	12/20/98 at Minnesota 10/29/06 at Philadelphia FIRST DOWNS, PENALTY 2005 2004 1995 12/19/04 at Green Bay	FEWES Seasor 13 17 Game 0	2007 1999 In 44 games
3 3 MOST Seasor 34 30 29 Game 5 5	12/20/98 at Minnesota 10/29/06 at Philadelphia FIRST DOWNS, PENALTY 2005 2004 1995 12/19/04 at Green Bay 12/24/05 at Houston	FEWES Seasor 13 17 Game 0	2007 1999 In 44 games TOTAL NET YARDS NET YARDS GAINED
3 3 MOST Seasor 34 30 29 Game 5	12/20/98 at Minnesota 10/29/06 at Philadelphia FIRST DOWNS, PENALTY 2005 2004 1995 12/19/04 at Green Bay	FEWES Seasor 13 17 Game 0 MOST Seasor 5,760	2007 1999 In 44 games TOTAL NET YARDS NET YARDS GAINED
3 3 MOST Seasor 34 30 29 Game 5 5 5	12/20/98 at Minnesota 10/29/06 at Philadelphia FIRST DOWNS, PENALTY 2005 2004 1995 12/19/04 at Green Bay 12/24/05 at Houston 1/1/06 vs. Tennessee 12 times, last 12/23/07 vs. Carolina	FEWES Seasor 13 17 Game 0 MOST Seasor 5,760 5,719	2007 1999 In 44 games TOTAL NET YARDS NET YARDS GAINED 1996 2007
3 3 3 MOST Seasor 34 30 29 Game 5 5 5 4	12/20/98 at Minnesota 10/29/06 at Philadelphia FIRST DOWNS, PENALTY 2005 2004 1995 12/19/04 at Green Bay 12/24/05 at Houston 1/1/06 vs. Tennessee 12 times, last 12/23/07 vs. Carolina	FEWES Seasor 13 17 Game 0 MOST Seasor 5,760 5,719 5,690	T FIRST DOWNS BY PENALTY, OPP. 2007 1999 In 44 games TOTAL NET YARDS NET YARDS GAINED 1996 2007 2000
3 3 MOST Seasor 34 30 29 Game 5 5 5	12/20/98 at Minnesota 10/29/06 at Philadelphia FIRST DOWNS, PENALTY 2005 2004 1995 12/19/04 at Green Bay 12/24/05 at Houston 1/1/06 vs. Tennessee 12 times, last 12/23/07 vs. Carolina	FEWES Seasor 13 17 Game 0 MOST Seasor 5,760 5,719	T FIRST DOWNS BY PENALTY, OPP. 2007 1999 In 44 games TOTAL NET YARDS NET YARDS GAINED 1996 2007 2000
3 3 MOST Seasor 34 30 29 Game 5 5 4 FEWES Seasor 14 16	12/20/98 at Minnesota 10/29/06 at Philadelphia FIRST DOWNS, PENALTY 2005 2004 1995 12/19/04 at Green Bay 12/24/05 at Houston 1/1/06 vs. Tennessee 12 times, last 12/23/07 vs. Carolina ST FIRST DOWNS, PENALTY	FEWES Seasor 13 17 Game 0	T FIRST DOWNS BY PENALTY, OPP. 2007 1999 In 44 games TOTAL NET YARDS NET YARDS GAINED 1 1996 2007 2000 10/20/96 at St. Louis 9/20/98 vs. Baltimore
3 3 3 MOST Seasor 34 30 29 Game 5 5 4 FEWES Seasor 14 16 18	12/20/98 at Minnesota 10/29/06 at Philadelphia FIRST DOWNS, PENALTY 2005 2004 1995 12/19/04 at Green Bay 12/24/05 at Houston 1/1/06 vs. Tennessee 12 times, last 12/23/07 vs. Carolina	FEWES Seasor 13 17 Game 0	In 44 games TOTAL NET YARDS NET YARDS GAINED 1 1996 2007 2000 10/20/96 at St. Louis
3 3 3 MOST Seasor 34 30 29 Game 5 5 5 4 FEWES Seasor 14 16 18 Game	12/20/98 at Minnesota 10/29/06 at Philadelphia FIRST DOWNS, PENALTY 2005 2004 1995 12/19/04 at Green Bay 12/24/05 at Houston 1/1/06 vs. Tennessee 12 times, last 12/23/07 vs. Carolina ET FIRST DOWNS, PENALTY 2002 2000 1997	FEWES Seasor 13 17 Game 0	TOTAL NET YARDS NET YARDS GAINED 1 1996 2007 2000 10/20/96 at St. Louis 9/20/98 vs. Baltimore 11/21/99 vs. New Orleans
3 3 3 MOST Seasor 34 30 29 Game 5 5 4 FEWES Seasor 14 16 18	12/20/98 at Minnesota 10/29/06 at Philadelphia FIRST DOWNS, PENALTY 2005 2004 1995 12/19/04 at Green Bay 12/24/05 at Houston 1/1/06 vs. Tennessee 12 times, last 12/23/07 vs. Carolina ST FIRST DOWNS, PENALTY	FEWES Seasor 13 17 Game 0	TOTAL NET YARDS NET YARDS GAINED 1 1996 2007 2000 10/20/96 at St. Louis 9/20/98 vs. Baltimore 11/21/99 vs. New Orleans ST NET YARDS GAINED
3 3 3 MOST Seasor 34 30 29 Game 5 5 5 4 FEWES Seasor 14 16 18 Game 0 MOST 1	12/20/98 at Minnesota 10/29/06 at Philadelphia FIRST DOWNS, PENALTY 2005 2004 1995 12/19/04 at Green Bay 12/24/05 at Houston 1/1/06 vs. Tennessee 12 times, last 12/23/07 vs. Carolina FIFIRST DOWNS, PENALTY 2002 2000 1997 In 47 games FIRST DOWNS RUSHING, OPPONENT	FEWES Seasor 13 17 Game 0	TOTAL NET YARDS NET YARDS GAINED 1 1996 2007 2000 10/20/96 at St. Louis 9/20/98 vs. Baltimore 11/21/99 vs. New Orleans ST NET YARDS GAINED 1 1995
3 3 3 MOST Seasor 34 30 29 Game 5 5 5 4 FEWES Seasor 14 16 18 Game 0 MOST Seasor Seasor	12/20/98 at Minnesota 10/29/06 at Philadelphia FIRST DOWNS, PENALTY 2005 2004 1995 12/19/04 at Green Bay 12/24/05 at Houston 1/1/06 vs. Tennessee 12 times, last 12/23/07 vs. Carolina FIRST DOWNS, PENALTY 2002 2000 1997 In 47 games FIRST DOWNS RUSHING, OPPONENT	FEWES Seasor 13 17 Game 0 0 17 Seasor 5,760 5,719 5,690 Game 538 519 494 FEWES Seasor 4,495 4,495 4,495 4,495 4,495 1,840 1 1 1 1 1 1 1 1 1 1 1 1 1 1 1 1 1 1 1	TOTAL NET YARDS NET YARDS GAINED 1 1996 2007 2000 10/20/96 at St. Louis 9/20/98 vs. Baltimore 11/21/99 vs. New Orleans ST NET YARDS GAINED 1 1996 2007 2000
3 3 3 MOST Seasor 34 30 29 Game 5 5 5 4 FEWES Seasor 14 16 18 Game 0 MOST 1	12/20/98 at Minnesota 10/29/06 at Philadelphia FIRST DOWNS, PENALTY 2005 2004 1995 12/19/04 at Green Bay 12/24/05 at Houston 1/1/06 vs. Tennessee 12 times, last 12/23/07 vs. Carolina FIFIRST DOWNS, PENALTY 2002 2000 1997 In 47 games FIRST DOWNS RUSHING, OPPONENT	FEWES Seasor 13 17 Game 0	TOTAL NET YARDS NET YARDS GAINED 1 1996 2007 2000 10/20/96 at St. Louis 9/20/98 vs. Baltimore 11/21/99 vs. New Orleans ST NET YARDS GAINED 1 1995
3 3 3 MOST Seasor 34 30 29 Game 5 5 5 4 4 FEWES Seasor 14 16 18 Game 0 MOST 121 112 Game	12/20/98 at Minnesota 10/29/06 at Philadelphia FIRST DOWNS, PENALTY 2005 2004 1995 12/19/04 at Green Bay 12/24/05 at Houston 1/1/06 vs. Tennessee 12 times, last 12/23/07 vs. Carolina FIRST DOWNS, PENALTY 2002 2000 1997 In 47 games FIRST DOWNS RUSHING, OPPONENT 1995 2002	FEWES Seasor 13 17 Game 0	TOTAL NET YARDS NET YARDS GAINED 1 1996 2007 2000 10/20/96 at St. Louis 9/20/98 vs. Baltimore 11/21/99 vs. New Orleans ST NET YARDS GAINED 1 1995 2001 2002 12/26/04 vs. Houston
3 3 3 MOST Seasor 34 30 29 Game 5 5 5 4 FEWES Seasor 14 16 18 Game 0 MOST Seasor 121 112 Game 15	12/20/98 at Minnesota 10/29/06 at Philadelphia FIRST DOWNS, PENALTY 2005 2004 1995 12/19/04 at Green Bay 12/24/05 at Houston 1/1/06 vs. Tennessee 12 times, last 12/23/07 vs. Carolina FIRST DOWNS, PENALTY 2002 2000 1997 In 47 games FIRST DOWNS RUSHING, OPPONENT 1995 2002 9/9/07 vs. Tennessee	FEWES Seasor 17 Game 0 0 17 Seasor 5,760 5,719 5,690 Game 538 519 494 FEWES Seasor 4,495 Game 126 132	TOTAL NET YARDS NET YARDS GAINED 1 1996 2007 2000 10/20/96 at St. Louis 9/20/98 vs. Baltimore 11/21/99 vs. New Orleans ST NET YARDS GAINED 1 1995 2001 2002 12/26/04 vs. Houston 11/14/99 vs. Baltimore
MOST Seasor 34 30 29 Game 5 5 4 4 FEWES Seasor 14 16 18 Game 0 0 MOST 121 112 Game 155 13	12/20/98 at Minnesota 10/29/06 at Philadelphia FIRST DOWNS, PENALTY 2005 2004 1995 12/19/04 at Green Bay 12/24/05 at Houston 1/1/06 vs. Tennessee 12 times, last 12/23/07 vs. Carolina FIRST DOWNS, PENALTY 2002 2000 1997 In 47 games FIRST DOWNS RUSHING, OPPONENT 1 1995 2002 9/9/07 vs. Tennessee 10/1/00 vs. Pittsburgh	FEWES Seasor 13 17 Game 0	TOTAL NET YARDS NET YARDS GAINED 1 1996 2007 2000 10/20/96 at St. Louis 9/20/98 vs. Baltimore 11/21/99 vs. New Orleans ST NET YARDS GAINED 1 1995 2001 2002 12/26/04 vs. Houston
3 3 3 MOST Seasor 34 30 29 Game 5 5 5 4 FEWES Seasor 14 16 18 Game 0 MOST Seasor 121 112 Game 15	12/20/98 at Minnesota 10/29/06 at Philadelphia FIRST DOWNS, PENALTY 2005 2004 1995 12/19/04 at Green Bay 12/24/05 at Houston 1/1/06 vs. Tennessee 12 times, last 12/23/07 vs. Carolina FIRST DOWNS, PENALTY 2002 2000 1997 In 47 games FIRST DOWNS RUSHING, OPPONENT 1995 2002 9/9/07 vs. Tennessee	FEWES Seasor 13 17 Game 0 0	TOTAL NET YARDS NET YARDS GAINED 1 1996 2007 2000 10/20/96 at St. Louis 9/20/98 vs. Baltimore 11/21/99 vs. New Orleans ST NET YARDS GAINED 1 1995 2001 2002 12/26/04 vs. Houston 11/14/99 vs. Baltimore
3 3 3 MOST Seasor 34 30 29 Game 5 5 5 4 FEWES Seasor 14 16 18 Game 0 MOST Seasor 121 112 Game 15 13 13 FEWES	12/20/98 at Minnesota 10/29/06 at Philadelphia FIRST DOWNS, PENALTY 2005 2004 1995 12/19/04 at Green Bay 12/24/05 at Houston 1/1/06 vs. Tennessee 12 times, last 12/23/07 vs. Carolina FIRST DOWNS, PENALTY 2002 2000 1997 In 47 games FIRST DOWNS RUSHING, OPPONENT 1995 2002 9/9/07 vs. Tennessee 10/1/00 vs. Pittsburgh 12/1/02 vs. Pittsburgh FIRST DOWNS RUSHING, OPP.	FEWES Seasor 13 17 Game 0 0	TOTAL NET YARDS NET YARDS GAINED 1 1996 2007 2000 10/20/96 at St. Louis 9/20/98 vs. Baltimore 11/21/99 vs. New Orleans ST NET YARDS GAINED 1 1995 2001 2002 12/26/04 vs. Houston 11/14/99 vs. Baltimore 9/3/95 vs. Houston NET YARDS ALLOWED
MOST Seasor 34 34 34 329 Game 5 5 5 4 4 FEWES Seasor 14 16 18 Game 0 MOST 121 112 Game 15 13 13 13 FEWES Seasor	12/20/98 at Minnesota 10/29/06 at Philadelphia FIRST DOWNS, PENALTY 2005 2004 1995 12/19/04 at Green Bay 12/24/05 at Houston 1/1/06 vs. Tennessee 12 times, last 12/23/07 vs. Carolina FIRST DOWNS, PENALTY 2002 2000 1997 In 47 games FIRST DOWNS RUSHING, OPPONENT 1 1995 2002 9/9/07 vs. Tennessee 10/1/00 vs. Pittsburgh 12/1/02 vs. Pittsburgh 12/1/02 vs. Pittsburgh 15 FIRST DOWNS RUSHING, OPP.	FEWES Seasor 13 17 Game 0 0	TOTAL NET YARDS NET YARDS GAINED 1 1996 2007 2000 10/20/96 at St. Louis 9/20/98 vs. Baltimore 11/21/99 vs. New Orleans ST NET YARDS GAINED 1 1995 2001 2002 12/26/04 vs. Houston 11/14/99 vs. Baltimore 9/3/95 vs. Houston NET YARDS ALLOWED 1 1998
3 3 3 MOST Seasor 34 30 29 Game 5 5 5 4 FEWES Seasor 14 16 18 Game 0 MOST Seasor 121 112 Game 15 13 13 FEWES	12/20/98 at Minnesota 10/29/06 at Philadelphia FIRST DOWNS, PENALTY 2005 2004 1995 12/19/04 at Green Bay 12/24/05 at Houston 1/1/06 vs. Tennessee 12 times, last 12/23/07 vs. Carolina FIRST DOWNS, PENALTY 2002 2000 1997 In 47 games FIRST DOWNS RUSHING, OPPONENT 1995 2002 9/9/07 vs. Tennessee 10/1/00 vs. Pittsburgh 12/1/02 vs. Pittsburgh FIRST DOWNS RUSHING, OPP.	FEWES Seasor 13 17 Game 0 0	TOTAL NET YARDS NET YARDS GAINED 1 1996 2007 2000 10/20/96 at St. Louis 9/20/98 vs. Baltimore 11/21/99 vs. New Orleans ST NET YARDS GAINED 1 1995 2001 2002 12/26/04 vs. Houston 11/14/99 vs. Baltimore 9/3/95 vs. Houston NET YARDS ALLOWED
3 3 3 MOST Seasor 34 30 29 Game 5 5 5 4 4 FEWES Seasor 14 16 18 Game 0 MOST 121 112 Game 15 13 13 FEWES Seasor 72	12/20/98 at Minnesota 10/29/06 at Philadelphia FIRST DOWNS, PENALTY 2005 2004 1995 12/19/04 at Green Bay 12/24/05 at Houston 1/1/06 vs. Tennessee 12 times, last 12/23/07 vs. Carolina FIRST DOWNS, PENALTY 2002 2000 1997 In 47 games FIRST DOWNS RUSHING, OPPONENT 1995 2002 9/9/07 vs. Tennessee 10/1/00 vs. Pittsburgh 12/1/02 vs. Pittsburgh 157 FIRST DOWNS RUSHING, OPP.	FEWES Seasor 13 17 Game 0 0	TOTAL NET YARDS NET YARDS GAINED 1 1996 2007 2000 10/20/96 at St. Louis 9/20/98 vs. Baltimore 11/21/99 vs. New Orleans ST NET YARDS GAINED 1 1995 2001 2002 12/26/04 vs. Houston 11/14/99 vs. Baltimore 9/3/95 vs. Houston NET YARDS ALLOWED 1 1998 1998

Game		Game	
538	11/4/07 at New Orleans	-9	12/3/00 vs. Cleveland
533	9/25/00 at Indianapolis	45	10/8/06 vs. New York Jets
485	12/1/96 vs. Cincinnati	54	12/7/03 vs. Houston
FEWEST Season	T NET YARDS ALLOWED	MOST I	NET YARDS PASSING, BOTH TEAMS
4,334	1999	7,424	1996
4,538	2006	7,208	1997
4,655	2005	Game	(0.44) 1.14 0 (405)
Game	10/0/00	779	11/4/07, Jaguars (344) at N.O. (435)
53	12/3/00 vs. Cleveland	669	12/1/96, Jaguars (356), vs. Cin. (313) 11/24/96, Jaguars (292), at Bal. (356) (OT)
98 124	12/17/06 at Tennessee 12/7/03 vs. Houston	648	11/24/96, Jaguars (292), at Bal. (336) (O1)
124	12/1/03 VS. 110uStOff	FEWES	NET YARDS PASSING, BOTH TEAMS
MOST N	IET YARDS GAINED, BOTH TEAMS	Season	•
Season		5,960	2006
10,855	1996	6,026	2002
10,773	1998	6,136	2005
Game	11/4/07 1 (400) -+ N.O. (500)	Game	0/0/05 (45) (60)
970	11/4/07, Jaguars (432) at N.O. (538)	125	9/3/95, Jaguars (45), vs. Hou. (80)
907 860	12/1/96, Jaguars (422), vs. Cin. (485) 10/24/04, Jaguars (414) at Ind. (446)	145 176	12/26/04, Jaguars (31), vs. Hou. (114) 10/8/06, Jaguars (131), vs. N.Y.J. (45)
000	10/24/04, Jaguars (414) at ma. (440)	170	10/0/00, daguars (101), vs. 14.1.0. (40)
	NET YARDS GAINED, BOTH TEAMS	MOST (GROSS YARDS PASSING
Season	0005	Season	
9,804	2005	4,367	1996
9,910	2001	3,947	2000
9,920 Game	1999	3,922 Game	1997
374	11/14/99, Jaguars (132), vs. Bal. (242)	432	9/22/96 at New England (OT)
386	9/3/95, Jaguars (140), vs. Hou. (246)	421	10/20/96 at St. Louis
420	10/3/99, Jaguars (204), at Pit. (216)	386	9/10/00 at Baltimore
	PASSING		T GROSS YARDS PASSING
MOST N		Season	
	PASSING NET YARDS PASSING	Season 3,019	2002
Season	NET YARDS PASSING	Season 3,019 3,060	2002 2006
Season 4,110		Season 3,019	2002
Season	NET YARDS PASSING 1996	Season 3,019 3,060 3,144	2002 2006
Season 4,110 3,704 3,658 Game	1996 1997 2000	Season 3,019 3,060 3,144 Game 54 69	2002 2006 1995 12/26/04 vs. Houston 9/3/95 vs. Houston
Season 4,110 3,704 3,658 Game 420	1996 1997 2000 10/20/96 at St. Louis	Season 3,019 3,060 3,144 Game 54	2002 2006 1995 12/26/04 vs. Houston
Season 4,110 3,704 3,658 Game 420 413	1996 1997 2000 10/20/96 at St. Louis 9/22/96 at New England (OT)	Season 3,019 3,060 3,144 Game 54 69 73	2002 2006 1995 12/26/04 vs. Houston 9/3/95 vs. Houston 12/8/02 vs. Cleveland
Season 4,110 3,704 3,658 Game 420	1996 1997 2000 10/20/96 at St. Louis	Season 3,019 3,060 3,144 Game 54 69 73	2002 2006 1995 12/26/04 vs. Houston 9/3/95 vs. Houston 12/8/02 vs. Cleveland GROSS YARDS PASSING ALLOWED
Season 4,110 3,704 3,658 Game 420 413 375	1996 1997 2000 10/20/96 at St. Louis 9/22/96 at New England (OT) 9/10/00 at Baltimore	Season 3,019 3,060 3,144 Game 54 69 73 MOST (Season	2002 2006 1995 12/26/04 vs. Houston 9/3/95 vs. Houston 12/8/02 vs. Cleveland GROSS YARDS PASSING ALLOWED
Season 4,110 3,704 3,658 Game 420 413 375	1996 1997 2000 10/20/96 at St. Louis 9/22/96 at New England (OT) 9/10/00 at Baltimore	Season 3,019 3,060 3,144 Game 54 69 73 MOST (Season 3,835	2002 2006 1995 12/26/04 vs. Houston 9/3/95 vs. Houston 12/8/02 vs. Cleveland GROSS YARDS PASSING ALLOWED
Season 4,110 3,704 3,658 Game 420 413 375 FEWEST Season	1996 1997 2000 10/20/96 at St. Louis 9/22/96 at New England (OT) 9/10/00 at Baltimore	Season 3,019 3,060 3,144 Game 54 69 73 MOST (Season 3,835 3,768	2002 2006 1995 12/26/04 vs. Houston 9/3/95 vs. Houston 12/8/02 vs. Cleveland GROSS YARDS PASSING ALLOWED
Season 4,110 3,704 3,658 Game 420 413 375	1996 1997 2000 10/20/96 at St. Louis 9/22/96 at New England (OT) 9/10/00 at Baltimore	Season 3,019 3,060 3,144 Game 54 69 73 MOST (Season 3,835	2002 2006 1995 12/26/04 vs. Houston 9/3/95 vs. Houston 12/8/02 vs. Cleveland GROSS YARDS PASSING ALLOWED
Season 4,110 3,704 3,658 Game 420 413 375 FEWEST Season 2,762	1996 1997 2000 10/20/96 at St. Louis 9/22/96 at New England (OT) 9/10/00 at Baltimore IT NET YARDS PASSING 2002	Season 3,019 3,060 3,144 Game 54 69 73 MOST (Season 3,835 3,768 3,757	2002 2006 1995 12/26/04 vs. Houston 9/3/95 vs. Houston 12/8/02 vs. Cleveland GROSS YARDS PASSING ALLOWED
Season 4,110 3,704 3,658 Game 420 413 375 FEWES Season 2,762 2,790 2,882 Game	1996 1997 2000 10/20/96 at St. Louis 9/22/96 at New England (OT) 9/10/00 at Baltimore IT NET YARDS PASSING 2002 1995 2006	Season 3,019 3,060 3,144 Game 54 69 73 MOST 0 Season 3,835 3,768 3,757 Game 445 440	2002 2006 1995 12/26/04 vs. Houston 9/3/95 vs. Houston 12/8/02 vs. Cleveland GROSS YARDS PASSING ALLOWED 1997 1998 2001 11/4/07 at New Orleans 9/25/00 at Indianapolis
Season 4,110 3,704 3,658 Game 420 413 375 FEWEST Season 2,762 2,790 2,882 Game 31	1996 1997 2000 10/20/96 at St. Louis 9/22/96 at New England (OT) 9/10/00 at Baltimore IT NET YARDS PASSING 2002 1995 2006 12/26/04 vs. Houston	Season 3,019 3,060 3,144 Game 54 69 73 MOST (Season 3,835 3,757 Game 445	2002 2006 1995 12/26/04 vs. Houston 9/3/95 vs. Houston 12/8/02 vs. Cleveland GROSS YARDS PASSING ALLOWED 1997 1998 2001 11/4/07 at New Orleans
Season 4,110 3,704 3,658 Game 420 413 375 FEWEST Season 2,762 2,790 2,882 Game 31 45	1996 1997 2000 10/20/96 at St. Louis 9/22/96 at New England (OT) 9/10/00 at Baltimore I NET YARDS PASSING 2002 1995 2006 12/26/04 vs. Houston 9/3/95 vs. Houston	Season 3,019 3,060 3,144 Game 54 69 73 MOST (Season 3,835 3,768 3,768 440 368	2002 2006 1995 12/26/04 vs. Houston 9/3/95 vs. Houston 12/8/02 vs. Cleveland GROSS YARDS PASSING ALLOWED 1997 1998 2001 11/4/07 at New Orleans 9/25/00 at Indianapolis 10/24/04 at Indianapolis
Season 4,110 3,704 3,658 Game 420 413 375 FEWEST Season 2,762 2,790 2,882 Game 31	1996 1997 2000 10/20/96 at St. Louis 9/22/96 at New England (OT) 9/10/00 at Baltimore IT NET YARDS PASSING 2002 1995 2006 12/26/04 vs. Houston	Season 3,019 3,060 3,144 Game 54 69 73 MOST (Season 3,835 3,768 3,757 Game 445 440 368	2002 2006 1995 12/26/04 vs. Houston 9/3/95 vs. Houston 12/8/02 vs. Cleveland GROSS YARDS PASSING ALLOWED 1997 1998 2001 11/4/07 at New Orleans 9/25/00 at Indianapolis 10/24/04 at Indianapolis
Season 4,110 3,704 3,658 Game 420 413 375 FEWEST Season 2,762 2,790 2,882 Game 31 45 54	1996 1997 2000 10/20/96 at St. Louis 9/22/96 at New England (OT) 9/10/00 at Baltimore IT NET YARDS PASSING 2002 1995 2006 12/26/04 vs. Houston 9/3/95 vs. Houston 12/8/02 vs. Cleveland	Season 3,019 3,060 3,144 Game 54 69 73 MOST 0 Season 3,835 3,768 3,757 Game 445 440 368 FEWES' Season	2002 2006 1995 12/26/04 vs. Houston 9/3/95 vs. Houston 12/8/02 vs. Cleveland GROSS YARDS PASSING ALLOWED 1997 1998 2001 11/4/07 at New Orleans 9/25/00 at Indianapolis 10/24/04 at Indianapolis
Season 4,110 3,704 3,658 Game 420 413 375 FEWEST Season 2,762 2,790 2,882 Game 31 45 54 MOST N	1996 1997 2000 10/20/96 at St. Louis 9/22/96 at New England (OT) 9/10/00 at Baltimore I NET YARDS PASSING 2002 1995 2006 12/26/04 vs. Houston 9/3/95 vs. Houston	Season 3,019 3,060 3,144 Game 54 69 73 MOST 6 Season 3,835 3,768 445 440 368 FEWES Season 3,223	2002 2006 1995 12/26/04 vs. Houston 9/3/95 vs. Houston 12/8/02 vs. Cleveland GROSS YARDS PASSING ALLOWED 1997 1998 2001 11/4/07 at New Orleans 9/25/00 at Indianapolis 10/24/04 at Indianapolis IT GROSS YARDS PASSING ALLOWED 2005
Season 4,110 3,704 3,704 3,658 Game 420 413 375 FEWES' Season 2,762 2,790 2,882 Game 31 45 54 MOST N Season	1996 1997 2000 10/20/96 at St. Louis 9/22/96 at New England (OT) 9/10/00 at Baltimore T NET YARDS PASSING 2002 1995 2006 12/26/04 vs. Houston 9/3/95 vs. Houston 12/8/02 vs. Cleveland NET YARDS PASSING ALLOWED	Season 3,019 3,060 3,144 Game 54 69 73 MOST (Season 3,835 3,768 440 368 FEWES Season 3,223 3,263	2002 2006 1995 12/26/04 vs. Houston 9/3/95 vs. Houston 12/8/02 vs. Cleveland GROSS YARDS PASSING ALLOWED 1997 1998 2001 11/4/07 at New Orleans 9/25/00 at Indianapolis 10/24/04 at Indianapolis I GROSS YARDS PASSING ALLOWED 2005 1999
Season 4,110 3,704 3,658 Game 420 413 375 FEWEST Season 2,762 2,790 2,882 Game 31 45 54 MOST N	1996 1997 2000 10/20/96 at St. Louis 9/22/96 at New England (OT) 9/10/00 at Baltimore IT NET YARDS PASSING 2002 1995 2006 12/26/04 vs. Houston 9/3/95 vs. Houston 12/8/02 vs. Cleveland	Season 3,019 3,060 3,144 Game 54 69 73 MOST 6 Season 3,835 3,768 445 440 368 FEWES Season 3,223	2002 2006 1995 12/26/04 vs. Houston 9/3/95 vs. Houston 12/8/02 vs. Cleveland GROSS YARDS PASSING ALLOWED 1997 1998 2001 11/4/07 at New Orleans 9/25/00 at Indianapolis 10/24/04 at Indianapolis IT GROSS YARDS PASSING ALLOWED 2005
Season 4,110 3,704 3,658 Game 420 413 375 FEWEST Season 2,762 2,790 2,882 Game 31 45 54 MOST N Season 3,559 3,512 3,504	1996 1997 2000 10/20/96 at St. Louis 9/22/96 at New England (OT) 9/10/00 at Baltimore IT NET YARDS PASSING 2002 1995 2006 12/26/04 vs. Houston 9/3/95 vs. Houston 12/8/02 vs. Cleveland NET YARDS PASSING ALLOWED	Season 3,019 3,060 444 Game 54 69 73 MOST (Season 3,835 3,768 440 368 FEWES Season 3,223 3,263 3,278	2002 2006 1995 12/26/04 vs. Houston 9/3/95 vs. Houston 12/8/02 vs. Cleveland GROSS YARDS PASSING ALLOWED 1997 1998 2001 11/4/07 at New Orleans 9/25/00 at Indianapolis 10/24/04 at Indianapolis I GROSS YARDS PASSING ALLOWED 2005 1999 2006 12/3/00 vs. Cleveland
Season 4,110 3,704 3,658 Game 420 413 375 Season 2,762 2,790 2,882 Game 31 45 54 MOST N Season 3,559 3,512 3,504 Game	1996 1997 2000 10/20/96 at St. Louis 9/22/96 at New England (OT) 9/10/00 at Baltimore I NET YARDS PASSING 2002 1995 2006 12/26/04 vs. Houston 9/3/95 vs. Houston 12/8/02 vs. Cleveland INET YARDS PASSING ALLOWED 1998 1995 1997	Season 3,019 3,060 3,144 Game 54 69 73 MOST (Season 3,835 3,768 3,757 Game 445 440 368 FEWES Season 3,223 3,223 3,278 Game 33 71	2002 2006 1995 12/26/04 vs. Houston 9/3/95 vs. Houston 12/8/02 vs. Cleveland GROSS YARDS PASSING ALLOWED 1997 1998 2001 11/4/07 at New Orleans 9/25/00 at Indianapolis 10/24/04 at Indianapolis I GROSS YARDS PASSING ALLOWED 2005 1999 2006 12/3/00 vs. Cleveland 12/7/03 vs. Houston
Season 4,110 3,704 3,658 Game 420 413 375 FEWEST Season 2,762 2,790 2,882 Game 31 45 54 MOST N Season 3,559 3,512 3,504 Game 440	1996 1997 2000 10/20/96 at St. Louis 9/22/96 at New England (OT) 9/10/00 at Baltimore I NET YARDS PASSING 2002 1995 2006 12/26/04 vs. Houston 9/3/95 vs. Houston 12/8/02 vs. Cleveland NET YARDS PASSING ALLOWED 1998 1995 1997 9/25/00 at Indianapolis	Season 3,019 3,060 3,144 Game 54 69 73 MOST (Season 3,835 3,757 Game 445 440 368 FEWES Season 3,223 3,263 3,278 Game 33	2002 2006 1995 12/26/04 vs. Houston 9/3/95 vs. Houston 12/8/02 vs. Cleveland GROSS YARDS PASSING ALLOWED 1997 1998 2001 11/4/07 at New Orleans 9/25/00 at Indianapolis 10/24/04 at Indianapolis I GROSS YARDS PASSING ALLOWED 2005 1999 2006 12/3/00 vs. Cleveland
Season 4,110 3,704 3,658 Game 420 413 375 FEWEST Season 2,762 2,790 2,882 Game 31 45 54 MOST N Season 3,559 3,5504 Game 440 435	1996 1997 2000 10/20/96 at St. Louis 9/22/96 at New England (OT) 9/10/00 at Baltimore I NET YARDS PASSING 2002 1995 2006 12/26/04 vs. Houston 9/3/95 vs. Houston 12/8/02 vs. Cleveland IET YARDS PASSING ALLOWED 1998 1995 1997 9/25/00 at Indianapolis 11/4/07 at New Orleans	Season 3,019 3,060 3,144 Game 54 69 73 MOST C Season 3,835 3,768 445 445 445 445 Season 3,223 3,263 3,278 Game 33,71 71	2002 2006 1995 12/26/04 vs. Houston 9/3/95 vs. Houston 12/8/02 vs. Cleveland GROSS YARDS PASSING ALLOWED 1997 1998 2001 11/4/07 at New Orleans 9/25/00 at Indianapolis 10/24/04 at Indianapolis I GROSS YARDS PASSING ALLOWED 2005 1999 2006 12/3/00 vs. Cleveland 12/7/03 vs. Houston 10/8/06 vs. New York Jets
Season 4,110 3,704 3,658 Game 420 413 375 FEWEST Season 2,762 2,790 2,882 Game 31 45 54 MOST N Season 3,559 3,512 3,504 Game 440	1996 1997 2000 10/20/96 at St. Louis 9/22/96 at New England (OT) 9/10/00 at Baltimore I NET YARDS PASSING 2002 1995 2006 12/26/04 vs. Houston 9/3/95 vs. Houston 12/8/02 vs. Cleveland NET YARDS PASSING ALLOWED 1998 1995 1997 9/25/00 at Indianapolis	Season 3,019 3,060 3,144 Game 54 69 73 MOST (Season 3,835 3,768 345 440 368 FEWES' Season 3,223 3,263 3,278 Game 33 71 71 MOST I	2002 2006 1995 12/26/04 vs. Houston 9/3/95 vs. Houston 12/8/02 vs. Cleveland GROSS YARDS PASSING ALLOWED 1997 1998 2001 11/4/07 at New Orleans 9/25/00 at Indianapolis 10/24/04 at Indianapolis I GROSS YARDS PASSING ALLOWED 2005 1999 2006 12/3/00 vs. Cleveland 12/7/03 vs. Houston 10/8/06 vs. New York Jets PASSING ATTEMPTS
Season 4,110 3,704 3,658 Game 420 413 375 Season 2,762 2,790 2,882 Game 31 45 54 MOST N Season 3,559 3,512 3,504 Game 440 435 359	1996 1997 2000 10/20/96 at St. Louis 9/22/96 at New England (OT) 9/10/00 at Baltimore I NET YARDS PASSING 2002 1995 2006 12/26/04 vs. Houston 9/3/95 vs. Houston 12/8/02 vs. Cleveland NET YARDS PASSING ALLOWED 1998 1995 1997 9/25/00 at Indianapolis 11/4/07 at New Orleans 10/24/04 at Indianapolis	Season 3,019 3,060 3,144 Game 54 69 73 MOST (Season 3,835 3,768 440 368 FEWES' Season 3,223 3,278 Game 33,278 Game 33 71 71 MOST I Season	2002 2006 1995 12/26/04 vs. Houston 9/3/95 vs. Houston 12/8/02 vs. Cleveland GROSS YARDS PASSING ALLOWED 1997 1998 2001 11/4/07 at New Orleans 9/25/00 at Indianapolis 10/24/04 at Indianapolis I GROSS YARDS PASSING ALLOWED 2005 1999 2006 12/3/00 vs. Cleveland 12/7/03 vs. Houston 10/8/06 vs. New York Jets PASSING ATTEMPTS
Season 4,110 3,704 3,658 Game 420 413 375 FEWEST Season 2,762 2,790 2,882 Game 31 45 54 MOST N Season 3,559 3,512 3,504 Game 440 435 359 FEWEST	1996 1997 2000 10/20/96 at St. Louis 9/22/96 at New England (OT) 9/10/00 at Baltimore I NET YARDS PASSING 2002 1995 2006 12/26/04 vs. Houston 9/3/95 vs. Houston 12/8/02 vs. Cleveland IET YARDS PASSING ALLOWED 1998 1995 1997 9/25/00 at Indianapolis 11/4/07 at New Orleans	Season 3,019 3,060 3,144 Game 54 69 73 MOST 6 Season 3,835 3,767 Game 445 440 368 FEWE'S Season 3,223 3,263 3,263 3,271 MOST 8 Game 557	2002 2006 1995 12/26/04 vs. Houston 9/3/95 vs. Houston 12/8/02 vs. Cleveland GROSS YARDS PASSING ALLOWED 1997 1998 2001 11/4/07 at New Orleans 9/25/00 at Indianapolis 10/24/04 at Indianapolis 10/24/04 at Indianapolis 10/24/04 at Indianapolis 12/3/00 vs. Cleveland 12/7/03 vs. Houston 10/8/06 vs. New York Jets PASSING ATTEMPTS 1996
Season 4,110 3,704 3,658 Game 420 413 375 Season 2,762 2,790 2,882 Game 31 45 54 MOST N Season 3,559 3,512 3,504 Game 440 435 359	1996 1997 2000 10/20/96 at St. Louis 9/22/96 at New England (OT) 9/10/00 at Baltimore I NET YARDS PASSING 2002 1995 2006 12/26/04 vs. Houston 9/3/95 vs. Houston 12/8/02 vs. Cleveland NET YARDS PASSING ALLOWED 1998 1995 1997 9/25/00 at Indianapolis 11/4/07 at New Orleans 10/24/04 at Indianapolis	Season 3,019 3,060 3,144 Game 54 69 73 MOST (Season 3,835 3,768 440 368 FEWES' Season 3,223 3,278 Game 33,278 Game 33 71 71 MOST I Season	2002 2006 1995 12/26/04 vs. Houston 9/3/95 vs. Houston 12/8/02 vs. Cleveland GROSS YARDS PASSING ALLOWED 1997 1998 2001 11/4/07 at New Orleans 9/25/00 at Indianapolis 10/24/04 at Indianapolis I GROSS YARDS PASSING ALLOWED 2005 1999 2006 12/3/00 vs. Cleveland 12/7/03 vs. Houston 10/8/06 vs. New York Jets PASSING ATTEMPTS

Game 54

10/10/04 at San Diego

2,890 2,946 3,078 1999 2005 2006









52	10/20/96 at St. Louis	MOST	TOUCHDOWN PASSES
50	9/10/00 at Baltimore	Seasor	1
FF14/F0	T DAGGING ATTEMPTO	28	2007
Season	T PASSING ATTEMPTS	24 22	1998 2000
446	2006	Game	2000
462	2002	4	11/29/98 at Cincinnati
463	1998	4	12/23/07 vs. Oakland
Game		4	12/30/07 at Houston
13	10/13/02 at Tennessee	MOST	TOUCHDOWN PASSES, OPPONENT
14 14	12/8/02 vs. Cleveland 12/10/06 vs. Indianapolis	Seasor	
14	12/10/00 vs. Iridiariapolis	28	1995
MOST	PASSING ATTEMPTS, OPPONENT	24	1996, 1997
Season		Game	40/00/00 LT
577	1998	5 5	12/26/99 at Tennessee 9/10/00 at Baltimore
544 543	2001 2007	4	In 4 games, last 12/2/07 at Ind.
Game	2007		in i gamos, last 12/2/07 at ma.
51	11/10/02 vs. Washington		INTERCEPTIONS THROWN
50	3 times, last 12/10/06 vs. Indianapolis	Seasor	
FEWE	T DACCING ATTEMPTS OPPONENT	20 17	1996
Season	T PASSING ATTEMPTS, OPPONENT	17	2003 1995, 2000
458	2000	Game	
482	2005	5	10/20/96 at St. Louis
497	2004	4	11/12/06 vs. Houston
Game	10/17/00 17	4	12/17/95 at Detroit
15 16	12/17/06 at Tennessee	FFWFS	ST INTERCEPTIONS THROWN
10	3 times, last 10/1/00 vs. Pittsburgh	Seasor	
MOST	PASS COMPLETIONS	6	2005
Season	ı	8	2007
353	1996	9	1997, 2002
333 321	2000	Game 0	In 107 games
ا عد Game	2001	U	iii 107 gaines
37	10/20/96 at St. Louis	MOST	INTERCEPTIONS THROWN, OPP.
36	10/10/04 at San Diego	Seasor	
30	10/15/95 vs. Chicago	20 19	2006, 2007
EEWES	T PASS COMPLETIONS	16	1999, 2005 2004
Season		10	2001
266	2006	FEWES	ST INTERCEPTIONS THROWN, OPP.
268	2002	Seasor	
	1998	12	2000, 2001
Game 7	10/12/02 at Tappagaga	MOST	TIMES SACKED
7	10/13/02 at Tennessee 10/28/07 at Tampa Bay	Seasor	
8	9/19/04 vs. Denver	63	2001
8	12/10/06 vs. Indianapolis	57	1995
		54	2000
Season	PASS COMPLETIONS, OPPONENT	Game 8	12/9/01 at Cincinnati
354	2001	8	12/16/01 at Cleveland
325	1998	7	In 3 games
320	1997		
Game			TIMES SACKED, OPPONENT
35	11/4/07 at New Orleans 11/24/96 at Baltimore (OT)	Seasor 57	1999
31 30	3 times, las 10/14/07 vs. Houston	48	1997
00	0 times, 143 10/14/07 vs. Houston	47	2005
	T PASS COMPLETIONS, OPPONENT	Game	44/7/00
Season		9	11/7/99 at Atlanta
258	2000	7	9/16/07 vs. Atlanta
285 291	2005 1996, 1999	FEWES	ST TIMES SACKED
Game	1000, 1000	Seasor	
7	11/17/96 at Pittsburgh	28	2003
7	12/3/00 vs. Cleveland	30	2006
8	12/17/06 at Tennessee	31	2007

Game

In 16 games

FEWEST TIMES SACKED, OPPONENT Season

17 1995

24 2003 30 1998

Game

In 32 games

MOST CONSECUTIVE GAMES WITH A PASSING TOUCHDOWN

13 9/10/95 at Cin. through 12/10/95 vs. Ind. 10/22/00 vs. Was. through 9/9/01 vs. Pit.

10 10/28/07 at T.B. through 12/30/07 at Hou.

MOST CONSECUTIVE GAMES WITH A PASSING TOUCHDOWN, OPPONENT

15 9/8/96 vs. Hou. through 12/22/96 vs. Sea.

9/20/98 vs. Bal. through 12/20/98 at Min.

MOST 300-YARD PASSING GAMES BY AN INDIVIDUAL

Season

6 1996

3 1997, 1999, 2000, 2004

MOST 300-YARD PASSING GAMES BY AN INDIVIDUAL, OPPONENT Season

3 1996, 1997, 2004

RUSHING

MOST RUSHING YARDS

Season

2.541

2006 2.391 2007

2.102 1998 Game

12/10/06 vs. Indianapolis 375 244 12/3/00 vs. Cleveland 244 10/14/07 vs. Houston

FEWEST RUSHING YARDS

Season

1.600 2001 1.650 1996

1.705 1995

Game

12 10/2/05 vs. Denver 26 10/1/00 vs. Pittsburgh 9/29/96 at New England (OT)

MOST RUSHING YARDS ALLOWED Season

2.071

2002 2.003 1995 2.000 1998

Game

282 9/9/07 vs. Tennessee 246 11/12/95 vs. Seattle 219 12/1/02 vs. Pittsburgh 219 12/26/04 vs. Houston

FEWEST RUSHING YARDS ALLOWED

Season

1.406 2003 1.444 1999 1.460 2006

Game

10 10/7/07 at Kansas City

25 11/20/06 vs. New York Giants

26 9/18/06 vs. Pittsburgh

MOST RUSHING YARDS, BOTH TEAMS

Season 4.160 2002

4.102 1998 4,001 2006

Game

421 10/30/05, Jaguars (221), at St. Louis (200) 409 12/10/06, Jaguars (375), vs. Indianapolis (34) 407

11/12/95, Jaguars (161), vs. Seattle (246)

FEWEST RUSHING YARDS, BOTH TEAMS Season

3.211 2001 3,431 1996 3,454 1997 Game

12/3/01, Jaguars (62), vs. Green Bay (37) 99 112 11/20/05, Jaguars (49), at Tenn. (63)

122 12/9/01, Jaguars (62), at Cincinnati (60)

MOST RUSHING ATTEMPTS Season

522

2007 514 1999 513 2006

Game

11/14/04 vs. Detroit 50 47 12/3/00 vs. Cleveland

47 9/25/05 at New York Jets

47 9/23/07 at Denver

FEWEST RUSHING ATTEMPTS Season

372 2001

410 1995 431 1996 Game

> 11 9/22/96 at New England (OT) 11 10/26/03 vs. Tennessee

11 10/2/05 vs. Denver

12 10/31/04 at Houston

MOST RUSHING ATTEMPTS, OPPONENT Season

504 1995 487 2002 469 2001

Game

49 9/9/07 vs. Tennessee 44 10/1/00 vs. Pittsburgh 44 12/26/04 vs. Houston

44 10/2/05 vs. Denver

FEWEST RUSHING ATTEMPTS, OPPONENT Season

373 1999 390 2007 420 2006

Game

10 10/7/07 at Kansas City 11 11/7/99 at Atlanta

13 10/5/03 vs. San Diego

HIGHEST RUSHING AVERAGE Season

4 95 2006







000		
	4.59 4.58	2002 2007
sal	9.38 8.93 8.09	10/14/07 vs. Hou. (26 att., 244 yards) 12/10/06 vs. Ind. (43 att., 375 yards) 10/12/98 vs. Mia. (23 att., 186 yards)
10:	LOWES Season	T RUSHING AVERAGE
FII	3.79 3.83 3.90	1997 1996 2005
	1.11 1.53 1.60	10/2/05 vs. Den. (11 att., 12 yards) 9/22/97 vs. Pit. (26 att., 40 yards) 11/20/05 at Ten. (30 att., 49 yards)
20		ST RUSHING AVERAGE, OPPONENT
	4.44 4.25	1998 2002
	4.12 Game	2007
	6.63 6.53 6.48	10/6/02 vs. Phil. (30 att., 199 yards) 12/23/07 vs. Oak. (17 att., 111 yards) 10/28/07 at T.B. (21 att., 136 yards)
D C	LOWES Season	T RUSHING AVERAGE, OPPONENT
S	3.18 3.43	2003 2001
1	3.48 Game	2006
	1.00 1.34 1.70	10/7/07 at K.C. (10 att., 10 yards) 9/14/03 vs. Buffalo (32 att., 43 yards) 12/10/06 vs. Indianapolis (20 att. 34 yards)
760	MOST T	TOUCHDOWNS SCORED RUSHING
90	23 20	2006 1997, 1999
	Game 5	10/12/97 vs. Philadelphia
	5 4	12/3/00 vs. Cleveland 4 times, last 12/10/06 vs. Indianapolis
No.	OPPON	
	Season 17	1995
	15 Game	2001 11/12/95 vs. Seattle
O. W.	4 3	In 7 games, last 12/30/07 at Houston
	MOST 1 INDIVID Season	
	9	2000 1998
3	7	2003, 2006, 2007
		100-YARD RUSHING GAMES BY AN DUAL, OPPONENT
	6 5	1998 2002
	RUSHIN	CONSECUTIVE GAMES WITH A NG TOUCHDOWN
2	8	11/21/99 vs. N.O. through 9/3/00 at Cle.
252		jaguars.c
		, J

4.59 4.58 Game	2002 2007	8 7 7	11/12/06 vs. Hou. through 12/31/06 at K.C. 9/8/02 vs. Ind. through 10/27/02 vs. Hou. 11/11/07 at Ten. through 12/23/07 vs. Oak.
9.38 8.93 8.09	10/14/07 vs. Hou. (26 att., 244 yards) 12/10/06 vs. Ind. (43 att., 375 yards) 10/12/98 vs. Mia. (23 att., 186 yards)		CONSECUTIVE GAMES WITH A NG TOUCHDOWN, OPPONENT 10/28/01 at Bal. through 12/9/01 at Cin.
LOWES Season	ST RUSHING AVERAGE	7	11/17/02 vs. Was. through 12/29/02 at Ind.
3.79	1997		RECEIVING
3.83 3.90	1996 2005	_	RECEPTIONS
Game 1.11	10/2/05 vs. Den. (11 att., 12 yards)	Seasor 353	1 1996
1.53 1.60	9/22/97 vs. Pit. (26 att., 40 yards) 11/20/05 at Ten. (30 att., 49 yards)	333 321 Game	2000 2001
Season		37 36	10/20/96 at St. Louis 10/10/04 at San Diego
4.44 4.25	1998 2002	30	10/15/95 vs. Chicago
4.12 Game	2007	MOST Seasor	RECEPTIONS, OPPONENT
6.63	10/6/02 vs. Phil. (30 att., 199 yards)	354	2001
6.53 6.48	12/23/07 vs. Oak. (17 att., 111 yards) 10/28/07 at T.B. (21 att., 136 yards)	325 320	1998 1997
	ST RUSHING AVERAGE, OPPONENT	Game 35	11/4/07 at New Orleans
Season	· 1	31	11/24/96 at Baltimore (OT)
3.18 3.43	2003 2001	30	3 times, last 10/14/07 vs. Houston
3.48 Game	2006	FEWES Seasor	ST RECEPTIONS
1.00	10/7/07 at K.C. (10 att., 10 yards)	266	2006
1.34 1.70	9/14/03 vs. Buffalo (32 att., 43 yards) 12/10/06 vs. Indianapolis (20 att. 34 yards)	268 269 Game	2002 1998
	TOUCHDOWNS SCORED RUSHING	7 7	10/13/02 at Tennessee
Season 23	2006	8	10/28/07 at Tampa Bay 12/10/06 vs. Indianapolis
20 Game	1997, 1999	8	9/19/04 vs. Denver
5	10/12/97 vs. Philadelphia		ST RECEPTIONS, OPPONENT
5 4	12/3/00 vs. Cleveland 4 times, last 12/10/06 vs. Indianapolis	Seasor 258	2000
MOST	TOUCHDOWNS SCORED RUSHING,	285 291	2005 1996, 1999
OPPON	IENT	Game	
Season 17	1 1995	7 7	11/17/96 at Pittsburgh 12/3/00 vs. Cleveland
15	2001	8	12/18/05 vs. San Francisco
Game 4	11/12/95 vs. Seattle	8	12/17/06 at Tennessee
3	In 7 games, last 12/30/07 at Houston	MOST Seasor	RECEIVING YARDS
INDIVID		4,367 3,947	1996 2000
Season 9	1 2000	3,922 Game	1997
8	1998	432	9/22/96 at New England (OT)
7	2003, 2006, 2007	421 386	10/20/96 at St. Louis 9/10/00 at Baltimore
	100-YARD RUSHING GAMES BY AN DUAL, OPPONENT	MOST Seasor	RECEIVING YARDS, OPPONENTS
6	1998	3,835	1997
5	2002	3,768 3,757	1998 2001
MOST	CONSECUTIVE GAMES WITH A	Game	

Game

445 440 11/4/07 at New Orleans 9/25/00 at Indianapolis

FEWEST RECEIVING YARDS Season

3.019 2002 3.060 2006 3.144 1995 Game

54 12/26/04 vs. Houston 69 9/3/95 vs. Houston 73 12/8/02 vs. Cleveland

FEWEST RECEIVING YARDS, OPPONENT

Season 3.223 2005 3.263 1999 3.278 2006 Game

12/3/00 vs. Cleveland 33 71

10/8/06 vs. New York Jets 12/7/03 vs. Houston

MOST RECEIVING TOUCHDOWNS Season

28 2007 24 1998 22 2000

Game 11/29/98 at Cincinnati 4

> 12/23/07 vs. Oakland 12/30/07 at Houston

MOST RECEIVING TOUCHDOWNS, OPP. Season

28 1995 24 1996, 1997

Game

5 12/26/99 at Tennessee 5 9/10/00 at Baltimore

In 4 games, last 12/2/07 at Ind.

HIGHEST RECEIVING AVERAGE Season

12.5 1997 12.4 1996, 1998 Game

22.1 11/9/97 vs. Kansas City (9 for 199) 12/28/98 vs. Pittsburgh (10 for 192)

HIGHEST RECEIVING AVERAGE, OPP. Season

13.2 2000 12.2 1996 12.0 1997

Game

20.4 11/16/97 vs. Tennessee (9 for 184) 11/15/98 vs. Tampa Bay (10 for 194)

MOST 100-YARD RECEIVING GAMES BY AN INDIVIDUAL

Season

12 1999, 2000 9 1996

PUNTING

MOST PUNTS Season 85 1998

84 2004 83 2005

Game

9 10/29/95 at Pittsburgh 11/14/99 vs. Baltimore

9/25/00 at Indianapolis

a 9/19/04 vs. Denver

10/16/05 at Pittsburgh

FEWEST PUNTS

Season 54 2007

66 1997 1996, 2003 69

Game

0 10/20/96 at St. Louis 10/14/07 vs. Houston 0 0 12/2/07 at Indianapolis

MOST PUNTING YARDS

Season 3.824 1998 3.592 2004 3.591 1995

Game 422 10/16/05 at Pittsburgh (9 punts) 9/19/04 vs. Denver (9 punts) 397 389 9/25/00 at Indianapolis (9 punts)

FEWEST PUNTING YARDS

Season 2.249 2007 2.853 2003 2.920 2006 Game

0 10/20/96 at St. Louis (0 punts) 0 10/14/07 vs. Houston (0 punts) 0 12/2/07 at Indianapolis (0 punts) 20 12/10/06 vs. Indianapolis (1 punt)

MOST PUNTS, OPPONENT Season

96 1999 90 2006, 2000 Game

> 12 12/3/00 vs. Cleveland 10 9/20/98 vs. Baltimore 10 12/7/03 vs. Houston

FEWEST PUNTS, OPPONENT Season

61 65 2002 66 2007

Game 10/15/95 vs. Chicago 1 12/17/95 at Detroit

1 10/13/02 at Tennessee 12/1/02 vs. Pittsburgh

MOST PUNTING YARDS, OPPONENT Season

3,976 1999 3.822 2000 Game 517

12/3/00 vs. Cleveland (12 punts) 491 9/20/98 vs. Baltimore (10 punts)

FEWEST PUNTING YARDS, OPPONENT Season

2,518 2002 2,564 1995 Game

28 12/17/95 at Detroit (1 punt) 29 10/15/95 vs. Chicago (1 punt)

4	٦
η.	1
نز]	ı
	ı
W 400	b
	i
3	ð









	2
32	C
16	ij
	b
25	8

MOST PUNTS, BOTH TEAMS

Game

- 18 9/20/98, Jaguars (8), vs. Baltimore (10) 18 11/14/99, Jaguars (9), vs. Baltimore (9)
- 17 9/3/95, Jaguars (8), vs. Houston (9)
- 17 12/3/00, Jaguars (5), vs. Cleveland (12)

FEWEST PUNTS. BOTH TEAMS

Game

- 2 10/15/95, Jaguars (1), vs. Chicago (1)
- 2 10/14/07, Jaguars (0), vs. Houston (2)
- 12/2/07, Jaguars (0), at Indianapolis (2)

HIGHEST PUNTING AVERAGE

Season

- 45.0 1998 (85 punts)
- 44.9 1997 (66 punts)
- 44.2 2002 (81 punts)

Game (minimum 4 punts)

- 53.8 10/19/97 at Dallas (5 punts)
- 53.2 9/29/02 vs. New York Jets (5 punts)

HIGHEST PUNTING AVERAGE, OPPONENT

Season

- 44.1 2004 (74 punts)
- 43.5 1998 (78 punts)
- 43.5 2007 (66 punts)

Game (minimum 4 punts)

- 57.5 11/4/01 at Tennessee (4 punts) 53.2 9/10/06 vs. Dallas (5 punts)
- 52.7 12/2/99 vs. Pittsburgh (6 punts)

PUNT RETURNS

MOST PUNT RETURNS

Season

- 53 2005
- 46 2000 45 1998, 1999, 2006

Game

- 7 12/3/00 vs. Cleveland
- 7 11/13/05 vs. Baltimore
- 7 12/18/05 vs. San Francisco
- 6 in 4 games

MOST PUNT RETURN YARDS

Season

- 581 462 1999
- 2005 415

Game

- 134 9/13/98 vs. Kansas City
 - 9/24/95 vs. Green Bay 82
 - 9/19/04 vs. Denver

HIGHEST PUNT RETURN AVERAGE Season

- 12.9 1998 (45 for 581 vards)
- 11.4 1997 (36 for 412 yards) 11.1
- 2002 (28 for 311 yards) 2003 (34 for 376 vards)
- 11.1

Game (minimum 4 returns) 20.5 9/24/95 vs. Green Bay (4 for 82 yards)

10/6/96 at New Orleans (4 for 70 yards)

MOST PUNT RETURNS, OPPONENT Season

45

1995 44 1996

Game

6 9/29/96 vs. Carolina

- 6 11/17/96 at Pittsburgh
- 6 9/17/00 vs. Cincinnati
- 6 9/7/03 at Carolina
- 6 11/14/04 vs. Detroit

MOST PUNT RETURN YARDS, OPPONENT Season

- 478
- 429 2004

Game

- 199 11/14/04 vs. Detroit
 - 104 11/26/06 at Buffalo
 - 102 9/7/03 at Carolina

HIGHEST PUNT RETURN AVERAGE, OPP. Season

- 12.6 2000 (38 for 478 yards)
- 11.8 2006 (29 for 343 yards)
- 2004 (38 for 429 yards) 11.3 Game (minimum 4 returns)
- 33.2 11/14/04 vs. Detroit (6 for 199 yards)
- 18.8 10/16/05 at Pittsburgh (5 for 94 yards)
- 9/23/01 vs. Tennessee (5 for 87 yards) 17.4

KICKOFF RETURNS

MOST KICKOFF RETURNS Season

- 74 1995
 - 67 1996, 2003

Game

- 9 12/17/95 at Detroit
- 11/12/95 vs. Seattle
 - 12/1/02 vs. Pittsburgh

MOST KICKOFF RETURN YARDS Season

- 1,532 1995
- 1.463 1996
- 1.366 1998
- Game 223
 - 10/25/98 at Denver
 - 209 12/17/95 at Detroit
- 198 12/26/99 at Tennessee

HIGHEST KICKOFF RETURN AVERAGE Season

- 23.9 2005 (50 for 1,197 yards)
- 23.2 2006 (49 for 1,136 yards)
- 22.7 2007 (49 for 1,110 yards) Game (minimum 4 returns)
 - 40.5 11/4/07 at New Orleans (4 for 162 yards)
- 33.5 10/6/96 at New Orleans (4 for 134 yards)
- 32.0 12/26/99 at New Orleans (6 for 192 yards)

MOST TOUCHDOWNS, KICKOFF RETURN Game

- 1 12/3/95 at Denver
- 1 12/7/97 vs. New England
- 1 12/26/99 at Tennessee
- 1 11/18/01 at Pittsburgh
- 11/27/05 at Arizona 12/10/06 vs. Indianapolis 1
- 1 11/4/07 at New Orleans

MOST KICKOFF RETURNS, OPPONENT Season

- 77 1997
- 76 1998

Game

- 9 9/10/00 at Baltimore
 - 9 12/3/00 vs. Cleveland

12/10/00 vs. Arizona

MOST KICKOFF RETURN YARDS, OPP. Season

1,858 1998 1,730 1997 Game

235 12/10/00 vs. Arizona 234 12/30/07 at Houston 198 12/6/98 vs. Detroit

HIGHEST KICKOFF RETURN AVERAGE, OPP. Season

24.4 1998 (76 for 1,858 yards) 1995 (54 for 1,278 yards) 23.7 23.7 2005 (56 for 1,327 yards)

Game (minimum 4 returns)

46.8 12/30/07 at Houston (5 for 234 yards) 9/6/98 at Chicago (5 for 197 yards) 39.4 36.3 11/28/99 at Baltimore (4 for 145 yards)

MOST TOUCHDOWNS, KICKOFF RETURN, **OPPONENT**

Game

2 12/30/07 at Houston

1 12/10/95 vs. Indianapolis 1 9/6/98 at Chicago

12/23/00 at New York Giants

INTERCEPTIONS

MOST INTERCEPTIONS

Season

20 2006, 2007 19 1999, 2005

Game

17 times, last 12/23/07 vs. Oakland

MOST INTERCEPTIONS, OPPONENT

Season 1996 20

> 17 2003

Game

10/20/96 at St. Louis 5 11/12/06 vs. Houston 4 12/17/95 at Detroit

MOST INTERCEPTION RETURN YARDS Season

330 1999 280 2006 237 2007

Game

110 11/5/06 vs. Tennessee (3 ints) 9/12/99 vs. San Francisco (3 ints) 90 69 1/2/00 vs. Cincinnati (2 ints)

MOST INTERCEPTION RETURN YARDS, OPP. Season

370 299 2001 216 1998

Game

10/20/96 at St. Louis (5 ints) 177 153 12/17/06 at Tennessee (3 ints) 11/22/98 at Pittsburgh (3 ints)

MOST INTERCEPTIONS RETURNED FOR A **TOUCHDOWN**

Season

3 1999 2 2005, 2007

Game

9 times, last 12/9/07 vs. Carolina

MOST INTERCEPTIONS RETURNED FOR A TOUCHDOWN, OPPONENT Season

1996, 1998 3

Game

2 12/17/06 at Tennessee 2 11/22/98 at Pittsburgh

In 11 games 1

PENALTIES

MOST PENALTIES

Season

127 1996

121 1995, 1998, 2005

Game

17 9/22/96 at New England (OT)

15 10/13/96 vs. New York Jets

15 10/2/05 vs. Denver

FEWEST PENALTIES

Season

2007 76 89 2002

Game

12/1/02 vs. Pittsburgh 0

4 times, last 12/16/07 at Pittsburgh 1

MOST YARDS PENALIZED

Season

1.006 1996, 2005 970 1995

Game 148

9/22/96 at New England 10/13/96 vs. New York Jets

123 122 11/30/97 vs. Baltimore

FEWEST YARDS PENALIZED

Season

594 2007 685 2002 Game

0 12/1/02 vs. Pittsburgh 3 12/22/96 vs. Atlanta

MOST PENALTIES, OPPONENT Season

130

2005 118 2004

Game

1/1/06 vs. Tennessee 18 14 11/26/95 vs. Cincinnati 13 12/12/04 vs. Chicago

FEWEST PENALTIES, OPPONENT Season

2006 80 82 2007

Game

12/14/97 at Buffalo 0

1 12/23/00 at New York Giants

12/3/06 at Miami

MOST YARDS PENALIZED, OPPONENT

Season 1,055

2005 966 2004







Game		
149	10/12/05 vs. Miami	
140	1/1/06 vs. Tennessee	
129	11/12/95 vs. Seattle	

FEWEST YARDS PENALIZED, OPPONENT Season

636 2007 684 2006

Game

12/14/97 at Buffalo 0

10 5 times, last 12/23/03 at Tennessee

SACKS

MOST SACKS

Season 57 1999

48 1997

47 2005 Game

11/7/99 at Atlanta 9

7 9/16/07 vs. Atlanta

In 6 games 6

MOST SACKS, OPPONENT

Season

63 2001

57 1995

Game

8 12/9/01 at Cincinnati

12/16/01 at Cleveland

MOST CONSECUTIVE GAMES WITH NO SACKS ALLOWED

12/9/07 vs. Carolina through 12/16/07 at Pittsburgh

9 times, last 11/18/07 vs. San Diego

OPPONENTS RECORDS / REGULAR SEASON

PASSING

MOST YARDS PASSING

- Drew Brees, N.O. (11/4/07, 35 of 49) 445 Peyton Manning, Ind. (9/25/00, 23 of 36) 440
- 368 Peyton Manning, Ind. (10/24/04, 27 of 39)
- 367 Brett Favre, G.B. (12/19/04, 30 of 44)
- 366 Vinny Testaverde, Bal. (11/24/96, 31 of 50)

MOST PASS ATTEMPTS

- Vinny Testaverde, Bal. (11/24/96) 50
- 50 Rich Gannon, K.C. (11/9/97) 50
- Shane Matthews, Was. (11/10/02) 50 Peyton Manning, Ind. (12/10/06)
- 49 Dan Marino, Miami (10/12/98)
- 49 Drew Brees, N.O. (11/4/07)

MOST PASS COMPLETIONS

- Drew Brees, New Orleans (11/4/07) 35 31 Vinny Testaverde, Baltimore (11/24/96)
- 30 Brett Favre, Green Bay (12/19/04)
- 30 Dan Marino, Miami (10/12/98)
- 29 Rich Gannon, Kansas City (11/9/97) Kurt Warner, Arizona (11/27/05) 29

MOST CONSECUTIVE PASS COMPLETIONS

- Rodney Peete, Philadelphia (10/12/97)
- 10 Tom Brady, New England (12/24/06)
- Neil O'Donnell, Pittsburgh (10/29/95) 9
- David Carr, Houston (11/17/02)
- Tim Couch, Cleveland (12/8/02)

MOST TOUCHDOWN PASSES

- Steve McNair, Tennessee (12/26/99) 5 Tony Banks, Baltimore (9/10/00)
- John Elway, Denver (12/3/95)
- 4
- Peyton Manning, Indianapolis (9/25/00) Peyton Manning, Indianapolis (12/2/07)

MOST PASSES HAD INTERCEPTED 13 times, last JaMarcus Russell,

Oakland (12/23/07)

LONGEST PASS PLAYS

- Jamie Martin (St. Louis) to Kevin Curtis (10/30/05)
- 79t Trent Dilfer (Tampa Bay) to Reidel Anthony (11/15/98)

- 77t Brad Johnson (Washington) to Albert Connell (10/22/00)
- 76t Peyton Manning (Indianapolis) to Marvin Harrison (9/25/00)
- 70 Peyton Manning (Indianapolis) to Marcus Pollard (11/9/03)

RUSHING

MOST RUSHING YARDS

- Steven Jackson, St. Louis (10/30/05) 25 attempts
- 176 Shawn Alexander, Seattle (10/7/01), 31 attempts
- Chris Brown, Tennessee (9/9/07), 175 19 attempts
- 165 Eddie George. Tennessee (10/16/00). 30 attempts
- Anthony Thomas, Chicago (1/6/02), 160 33 attempts

MOST RUSHING ATTEMPTS

- Terry Allen, Washington (9/28/97). 122 yards
- 33 Anthony Thomas, Chicago (1/6/02), 160 yards
- Larry Johnson, Kansas City (12/31/06), 33 138 yards
- 31 4 times. last Domanick Davis. Houston (12/26/04), 158 yards

MOST RUSHING TOUCHDOWNS

- Terrell Davis, Denver (10/25/98)
- 3 Travis Henry, Buffalo (9/14/03)
- 3 Larry Johnson, Kansas City (12/31/06)
- 15 times, last Ron Dayne, Houston (12/30/07)

LONGEST RUN FROM SCRIMMAGE

- 86t Joey Galloway, Seattle (11/12/95)
- 76 Eddie George, Houston (9/8/96)
- 61 Corey Dillon, Cincinnati (11/29/98)

LONGEST TD RUNS FROM SCRIMMAGE

- 86 Joey Galloway, Seattle (11/12/95)
- Kordell Stewart, Pittsburgh (11/19/00) 45
- 44 Tiki Barber, N.Y. Giants (11/3/02)

RECEIVING

MOST RECEPTIONS

- Tim Brown, Oakland (12/21/97)
- 14 David Boston, San Diego (10/5/03)
- 12 Wayne Chrebet, N.Y. Jets (10/13/96)
- 12 Kevin Walter, Houston (10/14/07)

MOST RECEIVING YARDS

- Albert Connell, Washington (10/22/00), 7 receptions
- 196 Yancey Thigpen, Pittsburgh (10/26/97), 11 receptions
- 193 Amani Toomer, N.Y. Giants (12/23/00), 8 receptions
- David Boston, San Diego (10/5/03), 181 14 receptions

MOST RECEIVING TOUCHDOWNS

- Curtis Conway, Chicago (10/15/95)
- Carl Pickens, Cincinnati (12/1/96)
- 3 Irving Fryar, Philadelphia (10/12/97)
- 3 Albert Connell, Washington (10/22/00)
- Santana Moss. Washington (10/1/06)

LONGEST RECEPTIONS

- 83t Kevin Curtis (St. Louis) from Jamie Martin (10/30/05)
- 79t Reidel Anthony (Tampa Bay) from Trent Dilfer (11/15/98)
- 77t Albert Connell (Washington) from Brad Johnson (10/22/00)
- 76t Marvin Harrison (Indianapolis) from Peyton Manning (9/25/00)
- 70 Marcus Pollard (Indianapolis) from Peyton Manning (11/9/03)

TOTAL YARDS FROM SCRIMMAGE

- (rushing and receiving)
- 212 Terrell Davis, Denver (10/25/98), 136 rushing, 76 receiving
- 211 Albert Connell, Washington
- (10/22/00), 0 rushing, 211 receiving 207 Eddie George, Tenn. (10/16/00),
- 165 rushing, 42 receiving 200 Joey Galloway, Seattle (11/12/95), 86 rushing, 114 receiving
- 200 Steven Jackson, St. Louis (10/30/05), 179 rushing, 21 receiving

COMBINED YARDS

(rushing/receiving/returns)

- 269 Reidel Anthony, Tampa Bay (11/15/98),
- 0 rushing, 126 receiving, 143 returns 257 Eddie Drummond, Detroit (11/14/04),
- 0 rushing, 0 receiving, 257 returns
- Andre Davis, Houston (12/30/07), 0 rushing, 20 receiving, 234 returns
- 237 Joey Galloway, Seattle (11/12/95), 86 rushing, 114 receiving, 37 returns

PUNTING

MOST PUNTS

- Chris Gardocki, Cleveland, (12/3/00),517 yards
- Kyle Richardson, Baltimore 10 (9/20/98), 491 yards

HIGHEST GROSS PUNTING AVERAGE (minimum 4 punts)

Craig Hentrich, Tenn. (11/4/01), 4 punts

- 53.2 Mat McBriar, Dallas (9/10/06), 5 punts
- 52.7 Josh Miller, Pittsburgh (12/2/99), 6 punts

LONGEST PUNTS

- 80 Brian Moorman, Buff. (9/12/04), net 68
- 75 Josh Miller, Pittsburgh (12/2/99), net 55
- 75 Kyle Larson, Cincinnati (10/9/05) net 75
 - Craig Hentrich, Tenn. (11/5/06), net 73

MOST PUNTS INSIDE THE 20

- Rich Camarillo, Hou. (9/3/95), 9 punts 5
- 5 Josh Miller, Pitt. (11/18/01), 8 punts 5
- Chris Gardocki, Pitt. (9/18/06), 8 punts

PUNT RETURNS

MOST PUNT RETURNS

- 6 Craig Yeast, Cincinnati (9/17/00)
- 6 Steve Smith, Carolina (9/7/03)
- Eddie Drummond, Detroit 6 (11/14/04)

MOST PUNT RETURN YARDS

- Eddie Drummond, Detroit (11/14/04), 6 returns
- 104 Roscoe Parrish, Buffalo (11/26/06), 2 returns
- 102 Steve Smith, Carolina (9/7/03), 6 returns

LONGEST PUNT RETURNS

- Eddie Drummond, Detroit (11/14/04) 83t
- Peter Warrick, Cincinnati (12/17/00) 82t
- 82t Terrence Wilkins, Ind. (9/24/06)
- 82t Roscoe Parrish, Buffalo (11/26/06)

HIGHEST PUNT RETURN AVERAGE (minimum 3 returns)

- 33.2 Eddie Drummond, Detroit (11/14/04), 6 for 199 yards
- 29.0 Peter Warrick, Cincinnati (12/17/00), 3 for 87 yards
- 27.3 Terrence Wilkins, Ind. (9/24/06), 3 for 82 yards

MOST FAIR CATCHES

3 7 times, last time, Dexter Wynn, Houston (11/12/06)

KICKOFF RETURNS

MOST KICKOFF RETURNS

- MarTay Jenkins, Arizona (12/10/00), 193 yards
- 8 Nate Jacquet, Minnesota (12/23/01), 155 yards
- 8 Justin Miller, New York Jets (10/8/06), 172 yards

MOST KICKOFF RETURN YARDS

- 234 Andre Davis, Houston (12/30/07), 5 returns
- 197 Glvn Milburn, Chicago (9/6/98). 5 returns
- 196 Adam Jones, Tennessee (11/20/05) 6 returns

MOST KICKOFF RETURN TOUCHDOWNS

- Andre Davis, Houston (12/30/07), 97 and 104 yards
- Aaron Bailey, Indianapolis (12/10/95), 95 vards
- 1 Glyn Milburn, Chicago (9/6/98), 88 yards











Jason Sehorn, N.Y. Giants (12/23/00), 38 yards (onside kick)

LONGEST KICKOFF RETURNS

- Andre Davis, Houston (12/30/07) 104t
- 97t Andre Davis, Houston (12/30/07)
- Aaron Bailey, Indianapolis (12/10/95) 95t

HIGHEST KICKOFF RETURN AVERAGE (minimum 3 returns)

- Andre Davis, Houston (12/30/07) 46.8 5 for 234 yards
- 43.3 Corey Harris, Baltimore (11/28/99), 3 for 130 yards
- 39.4 Glyn Milburn, Chicago (9/6/98), 5 for 197 yards

INTERCEPTIONS

MOST INTERCEPTIONS

- 3 Samari Rolle, Tennessee (12/26/99)
- 2 9 times, last Tyrone Poole, New England (12/14/03)

MOST INTERCEPTION RETURN YARDS

- Dewayne Washington, Pitt. (11/22/98) 130
- 106 Anthony Parker, St. Louis (10/20/96)
- 97 Anthony Henry, Cleveland (12/16/01)

LONGEST INTERCEPTION RETURN

- 97t Anthony Henry, Cleveland (12/16/01)
- Anthony Parker, St. Louis (10/20/96) 92t
- Adam Jones, Tennessee (12/17/06)

INTERCEPTIONS RETURNED FOR A TD

Dewayne Washington, Pitt. (11/22/98)

SACKS

MOST SACKS

11 times, last Montae Reagor, 3.0 Indianapolis (9/18/05)

TACKLES

MOST TACKLES

Keith Brooking, Atlanta (12/28/03)

5 times, last Chris Harris, Carolina (12/9/07)

FUMBLES

MOST FORCED FUMBLES

2 7 times, last Chris Harris, Carolina (12/9/07)

MOST FUMBLE RECOVERIES

- Bobby Houston, N.Y. Jets (9/17/95) 2
- Samari Rolle, Tennessee (9/23/01)
- Kimo von Oelhoffen, Pittsburgh (11/18/01)

SCORING

POINTS

- Jeff Reed, Pittsburgh, (12/1/02), 19
 - 6 FGs, 1 PAT
- 18 9 times, last Larry Johnson, Kansas City (12/31/06), 3 TDs

TOUCHDOWNS

9 times, last Larry Johnson, K.C. (12/31/06), 3 rush.

FIELD GOALS

- 6 Jeff Reed, Pittsburgh, (12/1/02)
- Adam Vinatieri, N.E. (9/22/96) (OT) 5
- Matt Stover, Baltimore (10/8/00)

EXTRA POINTS

- 6 Todd Peterson, Seattle (11/12/95)
- 6 Kris Brown, Houston (12/30/07)

LONGEST FIELD GOALS

- *63 Jason Elam, Denver (10/25/98)
- 53 Al Del Greco, Houston (10/1/95)
- 53 Gary Anderson, Minn. (12/20/98) Tied NFL record

BLOCKED KICKS

MOST BLOCKED KICKS (FGs, PATs)

1 9 times, last Juran Bolden, Atlanta (12/28/03)

THE LAST TIME IT HAPPENED .

OVERTIME GAME WON

By Jaguars — Jaguars 23, at Pittsburgh 17, 10/16/05 (Rashean Mathis 41-yard interception return for a touchdown)

By Opponents — at Washington 36, Jaguars 30, 10/1/06 (on 68-yard touchdown pass from Mark Brunell to Santana Moss)

KICKOFF RETURNED FOR A TOUCHDOWN

By Jaguars — Maurice Jones-Drew (100 yards) at New Orleans, 11/4/07

By Opponents — Andre Davis of Houston (104 yards), 12/30/07

PUNT RETURNED FOR A TOUCHDOWN

By Jaguars — Bobby Shaw (69 yards) vs. Philadelphia, 10/6/02

By Opponents — Roscoe Parrish of Buffalo (82 yards), 11/26/06

INTERCEPTED PASS RETURNED FOR A TOUCHDOWN

By Jaguars — Clint Ingram (39 yards) vs.

Carolina, 12/9/07

By Opponents — Mike McKenzie of New Orleans (75 yards), 11/4/07

FUMBLE RETURNED FOR A TOUCHDOWN By Jaguars — Daryl Smith (77 yards) vs.

Houston, 11/14/07

By Opponents — Cortland Finnegan of Tennessee (92 yards), 12/17/06

BLOCKED FIELD GOAL RETURNED FOR A TOUCHDOWN

By Jaguars — Chris Hudson (58 yards) vs. Pittsburgh, 9/22/97

By Opponents — None

BLOCKED PUNT RETURNED FOR A TOUCHDOWN

By Jaguars — Alvis Whitted (24 yards) at Baltimore, 11/1/98

By Opponents — Bernard Pollard (0 yards) of Kansas City, 12/31/06

BLOCKED FIELD GOAL

By Jaguars — Rashean Mathis vs. Denver (Jason Elam), 10/2/05

By Opponents — Juran Bolden of Atlanta (Seth Marler), 12/28/03

BLOCKED PUNT

By Jaguars — Jorge Cordova vs. Indianapolis (Hunter Smith), 12/10/06

By Opponents — Bernard Pollard of Kansas City (Chris Hanson), 12/31/06

BLOCKED EXTRA POINT

By Jaguars — Tony Brackens vs. Cincinnati (Doug Pelfrey), 10/5/97

By Opponents — Michael Boulware of Houston (John Carney), 10/14/07

SAFETY SCORED

By Jaguars — Daryl Smith vs. Chicago, 12/12/04 **By Opponents** — Dwight Freeney, Indianapolis (Sacked Quinn Gray in endzone), 10/22/07

SHUTOUT

By Jaguars — Jaguars 41, New York Jets 0, 10/8/06

By Opponents — vs. Houston 21, Jaguars 0, 12/26/04

100 YARDS RUSHING

By Jaguars — Fred Taylor vs. Oakland (111 yards), 12/23/07

By Opponents — Dominic Rhodes of Oakland (115 yards), 12/23/07

200 YARDS RUSHING

By Jaguars — Fred Taylor at Pittsburgh (234 yards), 11/19/00

By Opponents — None

300 YARDS PASSING

By Jaguars — Byron Leftwich at Indianapolis (300 yards), 10/24/04

By Opponents — Philip Rivers of San Diego (309 yards), 11/18/07

100 YARDS RECEIVING

By Jaguars — Matt Jones at Houston (138 yards), 12/30/07

By Opponents — Reggie Wayne of Indianapolis (158 yards), 12/2/07

200 YARDS RECEIVING

By Jaguars — Jimmy Smith at Baltimore (291 yards), 9/10/00

By Opponents — Albert Connell of Washington (211 yards), 10/22/00

100 YARDS RUSHING IN A HALF

By Jaguars — Maurice Jones-Drew vs. New England (106 yards in first half), 12/24/06 **By Opponents** — Steven Jackson of St. Louis (138 yards in second half), 10/30/05

100 YARDS RECEIVING IN A HALF

By Jaguars — Jimmy Smith vs. San Diego (116 yards in first half), 10/5/03

By Opponents — Marques Colston of New Orleans (133 yards in first half), 11/4/07

TWO 100-YARD RECEIVERS IN SAME GAME

By Jaguars — Keenan McCardell (119 yards)

and Jimmy Smith (118 yards) at Baltimore, 10/28/01

By Opponents — Reggie Wayne (110 yards) and Marvin Harrison (101 yards) of Indianapolis, 12/10/06

FOUR TOUCHDOWN PASSES

By Jaguars — Quinn Gray at Houston, 12/30/07 **By Opponents** — Peyton Manning of Indianapolis, 12/2/07

THREE TOUCHDOWN PASSES

By Jaguars — David Garrard at Pittsburgh, 12/16/07

By Opponents — Ben Roethlisberger of Pittsburgh, 12/16/07

THREE TOUCHDOWN RECEPTIONS

By Jaguars — Jimmy Smith at Baltimore, 9/10/00

By Opponents — Santana Moss of Washington, 10/1/06

TWO TOUCHDOWN RECEPTIONS

By Jaguars — Ernest Wilford at Houston, 12/30/07

By Opponents — Dallas Clark of Indianapolis, 12/2/07

THREE TOUCHDOWNS RUSHING

By Jaguars — LaBrandon Toefield at Houston, 12/24/05

By Opponents — Larry Johnson of Kansas City, 12/31/06

FIVE FIELD GOALS

By Jaguars — Josh Scobee vs. Buffalo 11/25/07

By Opponents — Jeff Reed of Pittsburgh, 12/1/02 (six field goals)

THREE SACKS

By Jaguars — Paul Spicer at N.Y. Jets, 9/25/05

By Opponents — Montae Reagor of Indianapolis, 9/18/05

TWO SACKS

By Jaguars — Bobby McCray vs. Oakland, 12/23/07

By Opponents — Charlie Anderson of Houston, 12/30/07

MISSED POINT AFTER TOUCHDOWN ATTEMPT

By Jaguars — Josh Scobee at Pittsburgh, 12/16/07

By Opponents — Rob Bironas of Tennessee, 1/1/06

TWO-POINT CONVERSION

By Jaguars — David Garrard run vs. Indianapolis, 12/2/07

By Opponents — Ronald Curry (pass from JaMarcus Russell), 12/23/07

MISSED TWO-POINT CONVERSION

By Jaguars — Maurice Jones-Drew at Kansas City, run failed, 12/31/06

By Opponents — Derrick Mason of Tennessee, pass from Steve McNair failed, 10/3/04





JAGUARS OFFENSE YEAR BY YEAR

Year	First Down Tot Run Pass Pen	3rd en Down	Total Offense Yards Plays Avg.	se Avg.	Rushing Yards	Att.	Avg.	Passing Net S	g Sacks	Gross	Gross Att/Cmp./Int.	Punt Avg.	Penalty Yards	Fum. Lost P	Pts. T	TD Rn/Ps/Rt FGs	₹ FGs	T.O.P.
1995	283 100 154 29	9 74/205	4495 962	4.7	1705	410	4.2	2790	57-354	3144	495/275/15	82-43.8	121-970	23-13 2	275 31	1 9/19/3	20/27	28:37
1996	325 90 208 27	7 87/208	5760 1038	5.5	1650	431	3.8	4110	50-257	4367	557/353/20	69-43.7	127-1006	29-10 3	325 33	3 13/19/1	30/36	31:18
1997	308 103 187 18	3 82/209	5424 998	5.4	1720	454	3.8	3704	40-218	3922	504/313/9	66-44.9	110-914	17-11 3	394 43	3 20/20/3	31/36	29:40
1998	287 111 153 23	3 94/220	5214 989	5.3	2102	487	4.3	3112	39-231	3343	463/269/12	85-45.0	121-898	18-8	392 47	7 19/24/4	21/26	28:59
1999	331 116 194 21	1 92/230	5586 1085	5.1	2091	514	4.1	3495	36-221	3716	535/320/11	78-41.8	90-755	18-7 3	396 42	2 20/16/6	31/38	31:57
2000	318 109 193 16		100/235 5690 1080	5.3	2032	481	4.2	3658	54-289	3947	545/333/15	79-41.9	95-703	27-14 3	367 40	0 18/22/0	29/33	31:32
2001	289 85 181 23	3 70/198	4840 969	2.0	1600	372	4.3	3240	63-430	3670	534/321/14	82-43.6	97-710	29-13 2	294 34	4 11/20/3	18/28	28:01
2002	275 105 156 14	1 71/207	4851 959	5.1	2089	455	4.6	2762	42-257	3019	462/268/9	81-44.2	89-685	12-6 3	328 38	3 19/18/1	19/27	28:39
2003	305 118 163 24	1 80/216	5358 1024	5.2	2073	481	4.3	3285	28-136	3421	515/303/17	69-41.3	108-895	27-14 2	276 31	1 13/17/1	20-33	30:08
2004	279 88 161 30	80/217	5009 991	5.1	1850	446	4.2	3159	32-156	3315	513/305/11	84-42.8	109-940	23-11 2	261 26	9/17/0	24-31	30:28
2005	301 97 170 34	1 93/225	5149 1021	2.0	1959	502	3.9	3190	32-162	3352	487/283/6	83-42.4	121-1006	27-11 3	361 42	2 18/21/3	23/30	31:33
2006	293 127 147 19	85/217	5423 989	5.5	2541	513	5.0	2882	30-178	3060	446/266/14	73-40.0	908-26	16-9 3	371 42	2 23/17/2	26/32	32:11
2007	328 127 180 21		100/219 5719 1022	5.6	2391	522	4.6	3328	31-167	3495	469/288/8	54-41.6	76-594	18-13 4	411 50	0 18/28/4	21/24	32:08

JAGUARS DEFENSE YEAR BY YEAR

Year	First Down Tot Run Pa	own in Pass P	First Down 3rd Tot Run Pass Pen Down		Total Offense Yards Plays Avg.	fense iys Av		Rushing Yards At) Att. Av	Pas Avg. Net	Passing Net Sacks		ross A	Gross Att/Cmp./Int.	Punt Avg.	Penalty Yards	Fum. Lost	Pts.	5	Rn/Ps/Rt FGs		T.O.P.
1995	320 121	1 177 22	10.	7/222 55	5515 1030	30 5.4	1 2003		504 4.0	0 3512	12 17-72		3584 5	509/304/13	61-42.0	102-958	22-11	404	46 1	17/28/1	27/31 3	31:23
1996	316 110 181	0 181 25	5 93/211		5095 993	3 5.1	1781		447 4.0	0 3314	14 37-237		3551 5	509/291/13	71-42.0	97-800	26-14	335	37 9	9/24/4	26/34 28:42	8:42
1997	318 107	7 190 21		102/226 5238	38 1035	35 5.1	1734		455 3.8	8 3504	04 48-331		3835 5	532/320/14	73-41.9	90-800	26-15	318	39 1	12/24/3	17/25 3	30:20
1998	309 108 178	8 178 23	3 81/222		5559 1057	57 5.3	3 2000		450 4.4	4 3559	59 30-209		3768 5	577/325/13	78-43.5	109-953	25-17	338	36	9/23/4	30/35	31:01
1999	248 72	159 17	72/	215 43	4334 951	1 4.6	3 1444		373 3.9	9 2890	90 57-373		3263 5	521/291/19	96-41.4	93-728	31-11	217	24 6	6/18/0	17/18 28:03	8:03
2000	252 85	144 23	74,	/203 48	4845 934	4 5.2	1685		436 3.9	9 3160	60 40-247		3407 4	458/258/12	90-42.5	96-814	26-18	327	39 1	14/23/2	17/24 28:28	8:28
2001	300 89	193 18	87/	227 50	5070 1056	56 4.8	3 1611		469 3.4	4 3459	59 43-298	298 757		544/354/12	83-40.5	96-834	28-12	286	30 1	15/13/2	26/35	31:59
2002	324 112 188	2 188 24	83	212 53	5335 1042	42 5.1	1 2071		487 4.3	3 3264	64 36-224		3488 5	519/314/14	65-38.7	96-717	20-13	315	35 1	14/19/2	23/34 3	31:21
2003	276 84	172 20	- 35	.218 46	4657 976	6 4.8	3 1406		442 3.2	2 3251	51 24-134		3385 5	510/303/15	75-41.0	103-881	26-12	331	37 1	13/22/2	24/27 2	29:51
2004	290 83	181 26	84,	/205 51	5134 972	2 5.3	3 1777		438 4.1	1 3357	57 37-217		3574 4	497/306/16	74-44.1	74-44.1 118-966	30-12	280	31 7	7/18/6	21-28 29:32	9:32
2005	273 79	158 36	(29	/205 46	4655 963	3 4.8	3 1709		434 3.9		2946 47-277		3223 4	482/285/19	88-42.8	130-1055	21-9	269	30 4	4/22/4	20/27 2	28:27
2006	259 94	143 22	2 83/227		4538 978	8 4.6	3 1460		420 3.5	5 3078	78 35-200		3278 5	523/294/20	90-41.4	80-684	12-4	274	32 1	14/12/6	17/24 27:49	7:49
2007	286 92	181 13	3 80/201		5021 970	0 5.2	2 1605		390 4.1		3416 37-244		3660 5	543/319/20	66-43.5	82-636	20-10	304	35 1	12/20/3	18/23 2	27:52




Buy and sell tickets with other Jaguars fans!

Season ticket holders - If you can't make a game, sell your tickets to someone who can at Jaguars TicketExchange! Selling is safe and easy – credit to your account is guaranteed, and you don't have to deal with ticket delivery.

Fans - Buy great seats from season ticket holders at Jaguars TicketExchange. It's safe, easy, and official. Plus, you can print your tickets right away!

Buy or sell Jaguars tickets today at jaguars.com/ticketexchange





JAGUARS IN THE COMMUNITY



For more information about the Jaguars' and **Jaquars** Foundation's Community Relations programs, go to the Community and Foundation tabs at www.jaguars.com.

The Jaguars Community Relations Department works as an extension of the team to develop and implement resourceful and valuable programs that contribute directly to the Jacksonville-area community. In addition to these efforts, the Jaguars Foundation also serves as the team's vehicle of change in the city, assisting at-risk youth and families through a variety of programs, including strategic grants. Under the leadership of Delores Barr Weaver, Jaguars Foundation Chair and CEO, the Jaguars Foundation focuses on support of programs serving economically and socially disadvantaged youth and families in Jacksonville. The Foundation has awarded more than \$11.6 million in grants in the Jacksonville area (Baker, Clay, Duval, Nassau and St. Johns counties) since 1995.

FOOD DRIVE

Since the team's inception in 1995, the Jaquars have organized an annual holiday food drive each fall in conjunction with the Food Bank of North Florida Second Harvest. Jaquars staff, players and coaches' wives along with players, cheerleaders and the team mascot volunteer to support this community-wide effort, which culminates with a food collection on a game day.

GATORADE JUNIOR TRAINING CAMP

The Jacksonville Jaguars Gatorade Junior Training camp is a free, year-round, grass roots program which is offered by the Jaguars for elementary school students between the ages of six and 12. This is a program which features educational benefits along with recreational opportunities which puts an emphasis on fun for the day rather than winning and testing skills.

HABIJAX

The Jaguars' annual HabiJax homebuilding blitz takes place each spring. Led by Wayne and Delores Barr Weaver, Jaguars players, staff and cheerleaders invest sweat and labor into helping make the dream of a future homeowner a reality. Since 2001 the Jaguars have sponsored 16 houses for HabiJax.

HOMETOWN HUDDLE

For more than 30 years the NFL and the United Way have partnered to help build stronger, healthier communities. Whether it's reaching out to disadvantaged youth or feeding the hungry, both are committed to raising public awareness of important social service issues. Each fall, the Jaguars partner with the United Way of Northeast Florida for a handson community service project called Hometown Huddle.

HOSPITAL VISITS

Jaguars players regularly make visits to Wolfson Children's Hospital to meet with kids, sign autographs or to push the Wolfie Wagon, a special cart that offers candy, soft drinks, books, balloons, and stuffed animals.

JAGUARS/MORGAN STANLEY COMMUNITY LEADER

Since 2001 the Jaguars and Morgan Stanley have partnered for this annual award presented monthly during the NFL season to the Jaguars player who demonstrates exemplary community involvement. Previous winners were Donovin Darius, Wali Rainer, Joe Zelenka, Ernest Wilford, Scott Starks and Alvin Pearman.

JAGUARS READERS

This is a special reading program at local elementary schools supported by Jaguars front

office staff since 1997. Staff members volunteer to spend an hour each week at the school where students read some of their favorite books.

JAGUARS ROOKIE CLUB

In June of 2003 the Jaguars established the Rookie Club for all incoming rookies. Its purpose is to assist in the transition from college to the NFL, and to introduce and involve first-year players, as a group, in charitable and civic activities.

MILITARY VISITS

Jaguars players make visits to both local military bases, Mayport Naval Station and NAS JAX. On these visits players sign autographs and are given behind-the-scenes tours to help them gain an appreciation for the service men and women returning or preparing to deploy overseas.

OPERATION BLESSING

Each November Jaguars players join volunteers from Wachovia and Winn-Dixie to off-load truckloads of groceries to be bagged and distributed. Since its inception in 1999, more than 23,000 families have been served on the Tuesday before Thanksgiving.

TASTE OF THE NFL

The Jaguars are one of a handful of NFL teams that host a local Taste of the NFL dinner to help raise money and awareness in the fight against hunger. Since beginning in 2003, more than \$530,000 has been raised for Food Bank of North Florida Second Harvest in Jacksonville.

WHAT MOVES U

The Jaguars, in partnership with the Jaguars Foundation, Baptist Health and the American Heart Association Jacksonville chapter, launched a pilot What Moves U program in 6th grade classrooms at selected schools. This awareness program includes a unique curriculum supplement designed to incorporate physical activity in classroom lessons and encourage physical activity to children.

JAXSON DE VILLE MASCOT

NFL Experience: 13th year **Height:** 8.5 paws (about 7 feet)

Weight: 403

Birthdate: Not sure, but he celebrates each day as if it's his birthday. His birthplace is Jacksonville (where else would a cat have teal spots?)

How Acquired: Was a stray cat found during the building of Jacksonville Municipal Stadium.

First Appearance: August 18, 1996, Jaguars vs. 49ers presea-

son game

College: Denied admission due to size, but got his MBA from an

on-line college, which he uses quite often when he wants to sound important.

SEASON: Has never seen action in an NFL-sanctioned game ... Has played in several halftime games against some very tough Pop Warner teams (9- and 10-year olds) and has done quite well ... Head coach Jack Del Rio said he was "very impressed" with Jaxson during spring mini-camps ... Currently lobbying the league for bigger helmets so he can play this year ... Until then, will remain a starter at his All-Pro position, "Left Out!". Loook for Jaxson to lay some kids out again this year in his annual Mascot vs. Pop Warner game at a halftime near you.

STATS: Completed his 12th straight season as "The Self-Proclaimed Best Mascot in Sports" ... Best statistics include most pizzas consumed in one game (56) and highest rappel off a score-board (175 feet) ... First mascot ever to go overseas to visit our troops ... Has never been tackled, sacked, intercepted or blocked — mostly because he never plays (but that's beside the point) ... Most loved and hated mascot in the NFL ... Has hugged and kissed more than 250,000 people during his 4,500-plus appearances over the last twelve years ... Speaking of appearances ...

OFFSEASON: Jaxson de Ville does not have an "offseason," as he does appearances yearround at any event where a 403-pound cat is needed ... so give him a call and find out why everyone loves Jaxson!

For appearances call: (904) 633-6544



RADIO BROADCASTERS

Brian Sexton and former Jaguars defensive end Jeff Lageman are in their sixth season together calling all Jaguars games on WOKV AM & FM (690, 106.5). Sexton, 39, called every game in the Jaguars' first 13 seasons and is one of just a handful of observers who have witnessed every Jaguars game played. Sexton anchors the Jaguars Radio Network's coverage on game day and is also the host of 'The Jack Del Rio Show' on Tuesdays and 'Jaguars This Week'

on Wednesdays on WOKV. He also hosts 'The Jack Del Rio Show' and 'The Coggin Pregame Show' on Sunday mornings prior to kickoff on WTEV-TV, CBS 47.

Lageman, 41 played for the Jaguars from 1995 to '98 and was the team's first captain. He started 37 of 40 games played in the Jaguars' first four seasons, making 175 tackles and 12.5 sacks. In 10 NFL seasons, including his first six with the New



In the Jaguars radio booth: Jeff Lageman and Brian Sexton

York Jets, Lageman started 118 of 122 games played. He was a first-round draft choice of the Jets in 1989, the 14th player selected overall. After his retirement he joined the Jaguars' preseason TV booth as color analyst for the 1999 to 2002 preseasons. He is a co-host of the 'Jaguars This Week' radio show along with Sexton and Vic Ketchman on Wednesday nights on WOKV. He also serves as co-host of 'Jaguars All Access' on WTEV, CBS-47.

Three of the Jaguars' preseason games in 2008 will be telecast locally in Jacksonville on WTEV-TV, CBS 47, with the finale at Washington on Thursday, August 28 nationally broadcast on NBC. NFL Network broadcaster Burmeister calls the play-by-play for the second year and former Jaguars Pro Bowl tackle Tony Boselli returns for his third tour as the team's preseason color analyst.

Boselli was the first draft pick of the Jaguars and played in 91 games in his six seasons in Jacksonville. He made five consecutive Pro Bowl starts and is the only former Jaguar to be inducted into the team's 'Pride of the Jaguars.'

Burmeister is one of the NFL Network's



PLAY-BY-PLAY



COLOR ANALYST

personalities, serving as the main host of "College Football Now" and "Path to the He has previously called NFL Europe League games and co-anchored draft coverage for the NFL Network.

JAGUARS RADIO

The Jaguars' flagship stations are WOKV AM & FM (690, 106.5). The Jaguars Radio Network extends to 13 affiliates in Florida and Georgia.

WOKV-AM & FM Jacksonville, covers the Jacksonville market

WAOC-AM 1420 St. Augustine, covers the St. Augustine area

WELE-AM 1380 Ormond Beach, covers Daytona Beach

WHFX-FM 107.7 Brunswick, Ga., covers the southeast portion of Georgia

WHOO-AM 1080 Orlando, covers central Florida

WIFO-FM 105.5 Jesup, Ga., covers east coast of Georgia

WIYD-AM 1260 Palatka, covers between St. Augustine and Gainesville

WIXC-AM 1060 WNFB-FM 94.3 WPSL-AM 1590 Melbourne, covers between Titusville and Fort Pierce Lake City, covers north Florida from Georgia to Gainesville Port St. Lucie, covers east coast from Fort Pierce to Stuart

WRUF-AM 850 Gainesville, cover Gainesville to Ocala

WBMQ-AM 630 Savannah, Ga., covers Savannah and Hilton head, SC

WCUG-AM 850 Columbus Ga.

BROADCAST LINEUP

DAY	SHOW	TIME	STATION
Mon.	Jaguars Reporters	6:00 p.m.	WOKV AM 690
			& FM 106.5
	Jaguars All Access	7:00 p.m.	WTEV-TV, Ch. 47
Tues.	The Jack Del Rio Show	6:00 p.m.	WOKV AM 690
Wed.	Jaguars This Week	6:00 p.m.	WOKV AM 690
Sun.	Jaguars Tailgate Show	3 hours before kickoff	WOKV AM 690
	Suddath Pregame Show	1 hour before kickoff	WOKV AM 690
	The Jack Del Rio Show		
	Presented By Wachovia	11:00 a.m.	WTEV-TV, Ch. 47
	Coggin Pregame Show	11:30 a.m.	WTEV-TV, Ch. 47
	Winn-Dixie Postgame Show	Immediately after game	WOKV/WJGL FM 96.9
	Scoreboard Show	Follows postgame show	WOKV AM 690
MonFri.	The Jaguars Report	Morning Drive	Throughout the Jaguars Radio Network

THE PRIDE OF THE JAGUARS



Tony Boselli, the Jacksonville Jaguars' first-ever college draft choice, was the first member of the Jaguars franchise to be honored in The Pride of the Jaguars on October 8, 2006.

"Tony Boselli was the original Jaguar, and we are excited to recognize him," said Jaguars owner Wayne Weaver. "We are proud of Tony's contributions on the field for this organization, and we're proud of his contributions off the field for this community. We welcome the opportunity to have Jaguars fans thankTony for what he has meant to Jacksonville and the Jaguars."

"The seven years I spent in Jacksonville as a member of the Jaguars team were truly memorable. I also would like to

thank all the Jaguars fans who made us feel so welcome when we first arrived in Jacksonville, and now that we have returned," Boselli said.

Boselli was the second player drafted overall in the 1995 college draft following an All-America career at Southern California. He started a then-teamrecord 90 of the 91 Jaguars games in which he played from 1995-2001 and was named to

the Pro Bowl five times.

Widely considered the best offensive tackle in the game, Boselli allowed only 15.5 sacks in seven seasons and was named second team on the NFL All-Decade Team for the 1990s.



JACKSONVILLE MUNICIPAL STADIUM



On August 18, 1995, when the Jacksonville Jaguars played their first home preseason game in their new stadium, it marked the first time in sports history that an expansion team had played its first home game in its inaugural season in a new stadium or arena. Not only that, but it was built faster than any major-league stadium had ever been built in North America.

In the short period of 19 1/2 months. the old Gator Bowl was demolished and a new stadium arose on the shores of the St. Johns River. And, very quickly, it was called the best stadium in the country. Just before the Jaguars kicked off their first regular-season game on September 3, 1995, NBC broadcaster Don Criqui said, "There isn't a better football facility in America." In its 10th year of operation, the stadium was the host site of Super Bowl XXXIX, the biggest single-day sporting event in the world. Jacksonville Municipal Stadium underwent a \$63 million renovation in preparation for Super Bowl XXXIX. Among the additions were the MPS Group Terrace Suite, a 25,000square-foot sports bar called the Bud Zone, a 20,000-square-foot Sky Bar, 20 new escalators and four new elevators. A new secure perimeter fence was also installed around the stadium, along with two new state of the art scoreboards and renovations to the clubs and suites.

The practice fields that were used from 1995 through 2003 were converted into a 400,000-square-foot entertainment zone adjacent to the stadium, known as the Pepsi Plaza. For Jaguars game days, this area includes tailgate cabanas for pregame hospitality, an interactive game area, and a stage for pregame and postgame entertainment.

Jacksonville Municipal Stadium signature features include the two Crown Royal Touchdown Clubs, which are located on the East and West sides of the stadium. The Crown Royal Touchdown Clubs and all 11,200 club seats are located at midfield, rather than being spread out horizontally through the stadium. Each Club provides more than 70,000 square feet of air-conditioned comfort with a variety of food and beverage selections. In all, 75 percent of the seats in Jacksonville Municipal Stadium are located on the sides, with just 25 percent behind the end zones.

Jacksonville Municipal Stadium seats 67,164, but additional temporary seats can be added behind the South End Zone — expanding the capacity to well over 82,000 — for the annual Florida-Georgia game and Super Bowl XXXIX.

THE ROAR



JACKSONVILLE JAGUARS CHEERLEADERS



The ROAR of the Jaguars was formed in 1995 and has been an integral part of the Jaguars' entertainment package during all home games. Under the direction of manager Christy Stechman Zynda, these professional cheerleaders captivate Jaguars fans with their explosive, high-energy routines. When not on the playing field, members of The ROAR serve as goodwill ambassadors for the Jaguars by participating in various corporate, community and charitable events throughout Florida and around the world.

rate, commit	iiiity aii	ia chantable events throughout Florida and a	round the world.	
NAME	AGE	OCCUPATION	HOMETOWN	EXP
Allison	25	Creative design supervisor at website company	Warsaw, Ind.	2
Amanda	24	Business owner	Jacksonville	2
Courtney	22	Production assistant	Jacksonville	5
Danielle	24	Labor and delivery nurse	Deltona, Fla.	5
Devin	19	Student	Jacksonville	2
Emily C.	20	Student majoring in elementary education	Savannah, Ga.	2
Emily D.	22	Student majoring in communications	Jacksonville	3
Jennifer	38	Aviation project coordinator	Jacksonville	4
Joshlyn	21	Student majoring in nursing	Jacksonville	2
Katie	23	Sales agent for medical device company	Bradenton, Fla.	2
Kayla	24	Mother of one	Jacksonville	1
Kelley	19	Student majoring in nursing	Stafford, Va.	1
Kelli	19	Student majoring in education	Groveport, Ohio	2
Kristen	25	Job developer for the disabled	Columbia, S.C.	4
Kristina	23	Insurance representative	Jacksonville	3
Kristyann	20	Student majoring in air traffic control	Jacksonville	1
Laurie	23	Account executive	Richmond, Va.	4
Liana	30	Attorney	Jacksonville	5
Lindsey	22	Marketing assistant	Virginia Beach, Va.	. 1
Melanie	23	Physicians administrative assistant	Starke, Fla.	1
Melissa	28	Social worker and dance teacher	DeRidder, La.	1
Michelle	27	Stock market investor/partner in health business	Tallahassee, Fla.	3
Missy	25	Third grade teacher	Jacksonville	6
Nicole	28	Mother of two	Jacksonville	2
Phillipa	38	Mother and pediatric nurse manager	Nassau, Bahamas	
Rachel	23	Office manager for medical company	Cooper City, Fla.	2
Samantha	20	Student majoring in dance and broadcast journalism		1
Shenette	26	Student studying mental health counseling	Jacksonville	1
Sunny	28	Dietitian	Asheville, N.C.	5
TaJonda	23	Activities director of nursing facility	Panama City, Fla.	1
Tiffany	27	Kindergarten teacher	Agana, Guam	8
Tisha	35	Manager of tax-exempt bonds and rebate analyst	Tacoma, Wash.	8











2008 NFL SCHEDULE

PRESEASON

(All times Eastern)

HALL OF FAME WEEK

Sunday, Aug. 3 Indianapolis vs.Washington (Canton, Ohio)8:00

WEEK ONE

Thomas days Asset 7	Nev
Thursday, Aug. 7	
Orleans at Arizona	8:00
New York Giants at Detroit	7:00
Baltimore at New England	7:30
New York Jets at Cleveland	7:30
Kansas City at Chicago	8:00
Friday, Aug. 8	
Philadelphia at Pittsburgh	7:30
Seattle at Minnesota	8:00
San Francisco at Oakland	10:00
Saturday, Aug. 9	
Buffalo at Washington	7:00
Atlanta at Jacksonville	7:30
Indianapolis at Carolina	7:30
Tampa Bay at Miami	7:30

Denver at Houston

Dallas at San Diego

St. Louis at Tennessee

Monday, Aug. 11 Cincinnati at Green Bay **WEEK TWO**

Thursday, Aug. 14

8:00

8:00

10:00

8:00

Carolina at Philadelphia	8:00
Pittsburgh at Buffalo (Toronto)	7:30
Friday, Aug. 15	
Oakland at Tennessee	8:00
Saturday, Aug. 16	
Washington at New York Jets	7:00
Indianapolis at Atlanta	7:30
Miami at Jacksonville	7:30
Minnesota at Baltimore	7:30
Arizona at Kansas City	8:00
Houston at New Orleans	8:00
San Diego at St. Louis	8:00
Chicago at Spattle	9.00

Chicago at Seattle	9:00
Dallas at Denver	9:00
Green Bay at San Francisco	9:00
Sunday, Aug. 17	
New England at Tampa Bay	8:00
Detroit at Cincinnati	7:35
Monday, Aug. 18	
Cleveland at New York Giants	8:00

WEEK THREE Thursday, Aug. 21

Eriday A	
San Francisco at Chicago	8:00

Houston at Dallas	8:00
Philadelphia at New England	7:30
Tennessee at Atlanta	7:30
Green Bay at Denver	9:00
Saturday, Aug. 23	
Pittsburgh at Minnesota	8:00
Cleveland at Detroit	4:00
New York Giants at New York Jets	7:00
Jacksonville at Tampa Bay	7:30

Kansas City at Miami	7:30
New Orleans at Cincinnati	7:35
Washington at Carolina	7:30
Baltimore at St. Louis	8:00
Arizona at Oakland	9:00
Sunday, Aug. 24	
Buffalo at Indianapolis	8:00
Monday, Aug. 25	
Seattle at San Diego	8:00

WEEK FOUR Thursday, Aug. 28

Jacksonville at Washington	7:00
Detroit at Buffalo	6:30
New York Jets at Philadelphia	6:30
Cincinnati at Indianapolis	7:00
New England at New York Giants	7:00
Atlanta at Baltimore	7:30
Carolina at Pittsburgh	7:30
Chicago at Cleveland	7:30
Miami at New Orleans	8:00
Minnesota at Dallas	8:00
St.Louis at Kansas City	8:00
Tampa Bay at Houston	8:00
Tennessee at Green Bay	8:00
Friday, Aug. 28	
Denver at Arizona	10:00
Oakland at Seattle	10:00
San Diego at San Francisco	10:00

REGULAR SEASON

7:00

WEEK ONE Thursday, Sept. 4 Washington at New York Giants


Sunday, Sept. 7		
Detroit at Atlanta	1:00	
Cincinnati at Baltimore	1:00	
Seattle at Buffalo	1:00	
New York Jets at Miami	1:00	
Kansas City at New England	1:00	
Tampa Bay at New Orleans	1:00	
St. Louis at Philadelphia	1:00	
Houston at Pittsburgh	1:00	
Jacksonville at Tennessee	1:00	
Dallas at Cleveland	4:15	
Carolina at San Diego	4:15	
Arizona at San Francisco	4:15	
Chicago at Indianapolis	8:15	
Monday, Sept. 8		
Minnesota at Green Bay	7:00	
Denver at Oakland	10:15	

WEEKIWO	
Sunday, Sept. 16	
Chicago at Carolina	1:00
Tennessee at Cincinnati	1:00
Green Bay at Detroit	1:00
Buffalo at Jacksonville	1:00
Oakland at Kansas City	1:00
Indianapolis at Minnesota	1:00
New York Giants at St. Louis	1:00
New Orleans at Washington	1:00
San Francisco at Seattle	4:05
Atlanta at Tampa Bay	4:05
Miami at Arizona	4:15
San Diego at Denver	4:15
Baltimore at Houston	4:15
New England at New York Jets	4:15
Pittsburgh at Cleveland	8:15
Monday, Sept. 15	
Philadelphia at Dallas	8:30

WEEK TUBER

WEEK IHKEE	
Sunday, Sept. 21	
Kansas City at Atlanta	1:00
Oakland at Buffalo	1:00
Tampa Bay at Chicago	1:00
Carolina at Minnesota	1:00
Miami at New England	1:00
Cincinnati at New York	1:00
Houston at Tennessee	1:00
Arizona at Washington	1:00
New Orleans at Denver	4:05
Detroit at San Francisco	4:05

St. Louis at Seattle	4:05	Dallas at St. Louis	1:00
Cleveland at Baltimore	4:15	Detroit at Houston	4:05
Jacksonville at Indianapolis	4:15	Indianapolis at Green Bay	4:15
Pittsburgh at Philadelphia	4:15	New York Jets at Oakland	4:15
Dallas at Green Bay	8:15	Cleveland at Washington	4:15
Monday, Sept. 22		Seattle at Tampa Bay	8:15
New York Jets at San Diego	8:30	Monday, Oct. 20	0.20
WEEK FOUR		Denver at New England	8:30
(Open dates: Detroit, Indianapolis, Mia	mi. New	WEEK EIGHT	
England, New York Giants, Seattle)	,	(Open dates: Chicago, Cincinnati, Der	over Green
Sunday, Sept. 28		Bay, Houston, Minnesota)	, 6.00
Atlanta at Carolina	1:00	Sunday, Oct. 26	
Cleveland at Cincinnati	1:00	Oakland at Baltimore	1:00
Houston at Jacksonville	1:00	Arizona at Carolina	1:00
Denver at Kansas City	1:00	Tampa Bay at Dallas	1:00
San Francisco at New Orleans Arizona at New York Jets	1:00 1:00	Washington at Detroit	1:00
Green Bay at Tampa Bay	1:00	Buffalo at Miami	1:00 1:00
Minnesota at Tennessee	1:00	St. Louis at New England San Diego at New Orleans	1:00
San Diego at Oakland	4:05	Kansas City at New York Jets	1:00
Buffalo at St. Louis	4:05	Atlanta at Philadelphia	1:00
Washington at Dallas	4:15	Cleveland at Jacksonville	4:05
Philadelphia at Chicago	8:15	New York Giants at Pittsburgh	4:15
Monday, Sept. 29	0.20	Seattle at San Francisco	4:15
Baltimore at Pittsburgh	8:30	Monday, Oct. 27	0.20
WEEK FIVE		Indianapolis at Tennessee	8:30
(Open dates: Cleveland, New York Jets	s. St.	WEEK NINE	
Louis, Oakland)	,	(Open dates: Carolina, New Orleans, San	Diego. San
Sunday, Oct. 5		Francisco)	,
Tennessee at Baltimore	1:00	Sunday, Nov. 2	
Kansas City at Carolina	1:00	New York Jets at Buffalo	1:00
Chicago at Detroit	1:00 1:00	Detroit at Chicago	1:00
Atlanta at Green Bay Indianapolis at Houston	1:00	Jacksonville at Cincinnati Baltimore at Cleveland	1:00
San Diego at Miami	1:00	Tampa Bay at Kansas City	1:00 1:00
Seattle at New York Giants	1:00	Houston at Minnesota	1:00
Washington at Philadelphia	1:00	Arizona at St. Louis	1:00
Tampa Bay at Denver	4:05	Green Bay at Tennessee	1:00
Buffalo at Arizona	4:15	Miami at Denver	4:05
Cincinnati at Dallas	4:15	Dallas at New York Giants	4:15
New England at San Francisco Pittsburgh at Jacksonville	4:15 8:15	Atlanta at Oakland	4:15
Monday, Oct. 6	0.13	Philadelphia at Seattle New England at Indianapolis	4:15 8:15
Minnesota at New Orleans	8:30	Monday, Nov. 3	0.15
		Pittsburgh at Washington	8:30
WEEK SIX	Div. 1	MEEK 40	
(Open dates: Buffalo, Kansas City, Tennessee)	Piπsburgn,	WEEK 10	
Sunday, Oct. 12			ampa Bay,
Chicago at Atlanta	1:00	Washington) Thursday, Nov. 6	
Miami at Houston	1:00	Denver at Cleveland	8:15
Baltimore at Indianapolis	1:00	Sunday, Nov. 9	0.10
Detroit at Minnesota	1:00	New Orleans at Atlanta	1:00
Oakland at New Orleans	1:00	Tennessee at Chicago	1:00
Cincinnati at New York Jets	1:00	Jacksonville at Detroit	1:00
Carolina at Tampa Bay St. Louis at Washingtno	1:00 1:00	Cincinnati at Houston	1:00
Jacksonville at Denver	4: 05	Seattle at Miami	1:00
Dallas at Arizona	4:15	Green Bay at Minnesota Buffalo at New England	1:00 1:00
Philadelphia at San Francisco	4:15	St. Louis at New York Jets	1:00
Green Bay at Seattle	4:15	Carolina at Oakland	4:05
New England at San Diego	8:15	Indianapolis at Pittsburgh	4:15
Monday, Oct. 13	0.00	Kansas City at San Diego	4:15
New York Giants at Cleveland	8:30	New York Giants at Philadelphia	8:15
WEEK SEVEN		Monday, Nov. 10 San Francisco at Arizona	8:30
(Open dates: Arizona, Atlanta, J	lacksonville,	Sali Francisco al Alizona	0.30
Philadelphia)		WEEK 11	
Sunday, Oct. 19	1.00	Thursday, Nov. 13	
San Diego at Buffalo	1:00	New York Jets at New England	8:15
New Orleans at Carolina Minnesota at Chicago	1:00 1:00	Sunday, Nov. 16	1.00
Pittsburgh at Cincinnati	1:00	Denver at Atlanta Detroit at Carolina	1:00 1:00
Tennessee at Kansas City	1:00	Philadelphia at Cincinnati	1:00
Baltimore at Miami	1:00	Chicago at Green Bay	1:00
San Francisco at New York Giants	1:00	Houston at Indianapolis	1:00



MEDIA INFORMATION

CREDENTIALS: Credential requests are honored only for working media on specific assignment for a recognized news organization or sports publication. Credentials are not issued to freelance writers or photographers unless requested by a recognized news organization or sports publication. Independent web sites cannot be credentialed. All credential requests must be submitted in writing on company letterhead to Dan Edwards, Vice President of Communications and Media, Jacksonville Jaguars, One Stadium Place, Jacksonville, FL 32202, or by fax to (904) 633-6055. Requests must be received at least one week prior to a home game.

PARKING: Parking in lots surrounding the stadium is limited. Every effort will be made to accommodate requests for parking passes, but parking cannot be provided for all credentialed media. The appropriate parking pass will be required for access to all stadium parking lots on game days. Television trucks which provide satellite, uplink or microwave functions will be parked in the TV truck compound near Gate 1, and a parking pass is required.

MEDIA ENTRANCE, CREDENTIAL WILL CALL: The media entrance at the stadium is Gate 1, at the southwest corner of the stadium. The appropriate game credential must be presented at the media entrance for admission to the stadium. Game credentials not picked up in advance will be available on game day at the media will-call window at Gate 1. The Media Will Call window will open three hours prior to kickoff. Parking passes will not be left at the Will Call window.

PHOTOGRAPHERS: Sideline access for NFL games is limited to photographers on assignment for a recognized news organization or sports publication. No one except network television personnel and authorized game personnel will be admitted to the field without a camera. All field photographers must remain outside the bench areas and outside the yellow border surrounding the playing field. The photographers check-in location is near the media entrance in the service hallway.

POSTGAME INTERVIEWS AND LOCKERROOM ACCESS: Members of the media needing to conduct postgame interviews will be given access to the Jaguars' interview room after each game, as well as the home and visiting lockerrooms. Jaguars head coach Jack Del Rio conducts his postgame news conference in the team meeting room. The visiting head coach is available in a room off the visitors lockerroom.

DURING THE WEEK

MEDIA WORKROOM: The media workroom in the stadium is located just inside the media entrance. This room is available to working media during business hours throughout the week. High speed internet access, phones, Jaguars updates and NFL news releases, as well as other information is available.

JACK DEL RIO INTERVIEWS: Head coach Jack Del Rio conducts his weekly news conferences on Mondays and Wednesdays in the media workroom. Specific interview requests for Coach Del Rio and the assistant coaches must be made through the Jaquars communication department.

PLAYER INTERVIEWS: The Jaguars lockerroom is open to accredited media for specific interview periods during the week. Players are normally available on Mondays, Wednesdays, Thursdays and Fridays. All interviews should be arranged through the Jaguars communications department. Interviews may be conducted in person or by phone, but please call in advance to schedule.

MEDIA WEBSITE: The Jaguars' media website can be accessed on the worldwide web at: www. jaguars.com/pr and on the NFL's Web Site at: www.nfl.com. Daily updates, transcripts, injury reports and other news are posted as well.

HOW TO REACH THE JAGUARS' COMMUNICATIONS STAFF

RYAN ROBINSON — Phone: (904) 633-6598; E-mail: robinsonr@jaguars.nfl.com HUNTER ROBINSON — Phone: (904) 633-6581; E-mail: robinsonh@jaguars.nfl.com ALISA ABBOTT — Phone: (904) 633-6590; E-mail: abbotta@jaguars.nfl.com RENZO SHEPPARD — Phone: (904) 633-6575; E-mail: sheppardr@jaguars.nfl.com DAN EDWARDS — Phone: (904) 633-6202; E-mail: edwardsd@jaguars.nfl.com





ERRITORY



OFFICIAL SOFT DRINK OF THE



