

#### INDEX

AFL All-Star Game Raiders216	Leaders By Years196	Raiders TV306
Albo, Dr. Robert	League Game Results 231	Raiders vs. All Opponents248
All-League Performers 213	Lombardi, Michael 21	Records, Individual 190
All-Time Raider Coaches 274	Longest Plays vs. Raiders 194	Records,
All-Time Raider Drafts 289	Longest Plays By Raiders 194	Individual Postseason218
All-Time Raider Players 277	Martindale, Don 16	Records, Team188
Attendance Records223	Martin, H. Rod	Records, Team Postseason .218
Beach, Nick	Martin, Michelle	Rings, World Championship8
Biletnikoff, Fred	Martinez, George 16	Romanski, Bob28
Brown, Willie14	Marvin, Mickey23	Romanski, Richard
Capurro, Matt27	Mayer, Mark	Rookie Free Agents
Caracciolo, Pete27	McCloughan, Kent	Rose, Rich
Club Directory	McElwain, Jim17	Roster, 2006
Coach of the Year216	Media, Bay Area 312-313	Ryan, Rob
Coia, Angelo21	Media Information	Schedule, 2006 NFL315-IBC
Coliseum Information 2	Millard, Keith17	Schedule,
Corday, Dr. Stephen25	Molina, Danny	2006 NFL Preseason
Daisher, Ted	Monday Night Record221	Schedule, 2006 Raiders1
Davis, Al	Nash, Dave27	Shell, Art
Delaney, Tom	Nicola, Dr. Fred	Shell III, Art
Dodds, Ed	Opponents By Series248	Shoop, John
Draftees 2006 Bios 168	Otten, Jim27	Shutout Victories
Draft List, 2006	Otten, John28	Silver & Black Club
Eatman, Irv14	Overtime Game Results222	Sims, Darryl
Fish, Jeff	Pagano, Chuck18	Single Game Bests, 2005 186
Ford, Robert15	Pearson, Chris	Slater, Jackie
Greatness of the Raiders4	Peete, Skip18	Statistics, 2005 Raiders .184-185
Hall of Fame Raiders 206	Postseason Game Results217	Strudwick, Dr. Warren
Historical Highlights295	Preseason Game Results226	Super Bowl Records 217
Home Records by Stadium224	Preseason vs.	Team Won-Lost Records 189
Hughan, Bill	All Opponents	Ticket Information311
Interest Holders	Pro Bowl Raiders	Training Camp
Jones, George	Raiders Business Staff30	Touchet, Scott26
Jones, Sean	Raiders.com307	Trask, Amy
Kebric, Bruce	Raiders Facility2	Turner, David
King, Dr. Warren24	Raider Image, The	Veteran Bios36
Kingdon, Jon	Raiders Radio Network 304	Walsh, Tom
Last Time Against Raiders187	Raiders Spanish Radio/TV305	Ward, Lorenzo
Last Time by Raiders187	Raider Superlatives	Yearly Standings255

#### THE OAKLAND RAIDERS

1220 Harbor Bay Parkway Alameda, CA 94502 PHONE: 510-864-5000 FAX: 510-864-5134

www.raiders.com

#### **PRESEASON**

Sunday, August 6
Thursday, August 31 at Seattle Seahawks 7:00 p.m
REGULAR SEASON
Monday, September 11 SAN DIEGO CHARGERS 7:15 p.m Sunday, September 17 at Baltimore Ravens
Sunday, October 8 at San Francisco 49ers 1:05 p.m
Sunday, October 15at Denver Broncos5:15 p.m
Sunday, October 22ARIZONA CARDINALS1:15 p.m
Sunday, October 29PITTSBURGH STEELERS1:15 p.m
Monday, November 6 at Seattle Seahawks 5:30 p.m
Sunday, November 12DENVER BRONCOS1:05 p.m.
Sunday, November 19at Kansas City Chiefs10:00 a.m.
Sunday, November 26at San Diego Chargers1:05 p.m.
Sunday, December 31:05 p.m.
Sunday, December 10at Cincinnati Bengals10:00 a.m.
Sunday, December 17ST. LOUIS RAMS1:15 p.m.
Saturday, December 23KANSAS CITY CHIEFS5:00 p.m
Sunday, December 31at New York Jets10:00 a.m.

(All starting times are Pacific Times)

<sup>\* —</sup> Game time subject to change due to flexible scheduling

<sup>\*\* -</sup> Pro Football Hall of Fame Game in Canton, Ohio

#### THE OAKLAND RAIDERS FACILITY


he Oakland Raiders permanent facility sits on approximately 13 acres in the Harbor Bay Business and Research Park in Alameda. The state-of-the-art facility is located just west of the Oakland International Airport, about one mile from the team's former training facility on Doolittle Drive in Oakland and about three miles from McAfee Coliseum.

The 100,000-square foot facility houses the team's executive and administrative offices as well as coaches offices, player meeting rooms, lock-



er rooms, training facility, television and radio studios and media center. Three fullsized practice fields are located on the property. The Silver and Black moved football and business operations into the facility in mid-June 1996 and in 1997, major improvements and renovations were made at the facility to suit the team's present needs. In 2002, the Raiders installed FieldTurf, an all-weather, state-of-the-art synthetic turf.

#### McAfee Coliseum



akland Raiders home games are played at McAfee Coliseum in Oakland. The Coliseum opened on Sept. 18, 1966 with the Raiders hosting the Kansas City Chiefs. The Coliseum, located three miles from Oakland International Airport, was built by the City of Oakland and the County of Alameda.

The all-time Coliseum record for football attendance is 62,748 fans on Jan. 14, 2001, when the Raiders host-

ed the Baltimore Ravens in the AFC Championship Game.


The Coliseum underwent a major renovation that began during the Raiders 1995 season. The remodeled Coliseum's capacity is now 63,132, including added luxury suites, club levels, two new club lounges, new locker rooms, remodeled press box, new video scoreboards and additional amenities. The playing surface is natural grass. Nearly 100 million people have passed through the turnstiles of the Coliseum, which rests on 120 acres. Originally known as the Oakland-Alameda County Coliseum, it was re-named Network Associates Coliseum in October, 1998, then was re-named McAfee Coliseum in time for the 2005 Raiders season.

#### THE OAKLAND RAIDERS DIRECTORY

AL DAVIS	ROSIE BONEYouth Initiatives
AL BANIO	MORRIS BRADSHAW Senior Administrator
COACHING STAFF	ETHEL BRUALTicket Service Rep.
ART SHELLHead Coach	JOVY BURGOS
FRED BILETNIKOFFWide Receivers	JAY CAMPBELLLuxury Suites
WILLIE BROWNDBs/Squad Development	MICHAEL CAMPBELL
TED DAISHER Special Teams	DAVE CARYBroadcasting
IRV EATMANCo-Offensive Line	CLAYTON CASEY Ticket Sales Rep. MOSES CATHEY Technology
JEFF FISHStrength & Conditioning	MOSES CATHEYTechnology
ROBERT FORDQuality Control, Offense	TERESA CETRARO
DON MARTINDALELinebackers	JAY CHESSTicket Sales Rep.
GEORGE MARTINEZ Quality Control, Defense	GEMMA CONCEPCIONRaider Image
JIM McELWAIN	VITTORIO DeBARTOLOBroadcasting
KEITH MILLARD Defensive Line	JARROD DILLONTicket Sales Director
CHUCK PAGANODefensive Backs	PETER EIGESTicket Manager
SKIP PEETERunning Backs	MATT FAHRTicket Sales Rep.
ROB RYANDefensive Coordinator	CAITLIN FIANDT Premium Sales Rep.
JOHN SHOOP	SCOTT FINK Community Ini./Business Affairs
DARRYL SIMS Assistant Defensive Line	DAWN FRENCH
JACKIE SLATERCo-Offensive Line	CHRIS GARGANO Broadcasting Director
TOM WALSHOffensive Coordinator LORENZO WARDAsst. Special Teams/DBs	ARTIE GIGANTINO Senior Administrator GIGI GILLARD Ticket Service Rep.
LORENZO WARD Asst. Special learns/DBs	JENNIFER HAMILTONTicket Service Rep.
FOOTBALL STAFF	JOHN HERRERA Senior Executive
MICHAEL LOMBARDI Sr. Personnel Executive	PATTY HERRERA Multi-Cultural Initiatives Dir.
NICK BEACHFootball Operations	BENNY HONGTechnology
MATT CAPURRO Assistant to Head Coach	MICHAEL JACOBSON
PETE CARACCIOLOFootball Operations	MICHAEL JACOBSONRaider Image COURTNEY JEFFERIESTicket Service Rep.
ANGELO COIA Player Personnel	KEVIN KIMBALLMarketing
TOM DELANEYPlayer Personnel	JERRY KNAAK Internet Director
TOM DELANEY	KAREN KOVAC
BILL HUGHAN Strength & Conditioning Asst.	SHONA LAURITANOTicket Service Rep.
GEORGE JONES Clubhouse Assistant	MICHELLE MCGEETicket Sales Rep.
SEAN JONESPlayer Personnel	DONNA MENDOZAAdministration
BRUCE KEBRIC	BRIAN MORANRaider Image
JON KINGDON	CHERYL NICHOLS Special Projects
H. ROD MARTIN	JIM OTTOSpecial Projects
MICHELLE MARTINPlayer Personnel	DAVID PAGE
MARK MAYER	PANOS PAPPAS Ticket Service Rep. MATTHEW PASCO Technology
DANNY MOLINA	CAROLYN PAUL
DAVE NASHVideo Director	DEREK PERSON
JIM OTTENVideo Operations	BRIAN PROCTORPublic Relations
JOHN OTTENVideo Operations	CRAIG PURCELLMarketing/Business Dev. Dir.
CHRIS PEARSONStrength & Conditioning Asst.	ANDREW RENTMEESTERCRM Manager
BOB ROMANSKIEquipment Manager	JEFF ROMANSKI Raider Image
RICHARD ROMANSKIAsst. Equipment Mgr.	MARK SHEARERRaider Image
RICH ROSEFootball Operations	MATT SHEARERTicket Sales Rep.
ART SHELL III	KEVIN SINCLAIRTicket Sales Rep.
SCOTT TOUCHETTrainer	JHMICHEA SNYDER Ticket Sales Rep.
DAVID TURNERPlayer Personnel	ANDREA STAMPSLuxury Suites
	ROB SULLIVAN Ticket Sales/Ops Sr. Director
BUSINESS STAFF	MONIKA SWEETWYNEAdministration
AMY TRASK	KARLA TAI
LANGSTON ADAIRTicket Sales Rep.	KRISTINA TAYLOR Ticket Service Rep.
JOHN ANDREWS Raider Image	MIKE TAYLOR Public Relations Director
JILL ARONOFF	PAUL TAYLOR
FRANCISCO ASCENCIOTicket Service Rep.	ELENA VALENZUELA INTERNEUNUITI-CUITURA INI.

MARC BADAIN ......Finance PAT VALERIO ......Administration KRISTI BAILEY .........Administration RACHEL VENRICK .....Luxury Suites JEFF BIRREN .......General Counsel ED VILLANUEVA ......Finance TOM BLANDA ......Finance/Technology TOM YBARRA ......Ticket Sales Rep.

#### THE GREATNESS OF THE RAIDERS



he Raiders — who began play in the American Football League in 1960, enter their 47th year of professional football competition, including the last 36 as a member of the National Football League.

In five memorable decades — the 1960s, '70s, '80s, '90s and the 2000s — the Raiders have been the most dominant team in professional football since Al Davis first pledged in 1963 to build the finest organization in pro sports.

During these Decades of Dominance, the Raiders have won an American Football League Championship, four American Football Conference Championships, three World Championships of Professional Football, participated in five Super Bowls, played in 14 Championship games, won or tied for 17 Division Championships, had 21 playoff seasons, finished 33 seasons at .500 or better and played in 40 postseason games.

Pro Football's Dynamic Organization placed first in the AFC West in 2000, 2001 and 2002 despite playing among the toughest schedules in the NFL in each of those seasons. With their appearance in Super Bowl XXXVII, the Raiders became the only NFL team to play in Super Bowls in four different decades.

The Raiders are the only team to have been in Super Bowls in the '60s, the '70s, the '80s and the 2000s and have won the most games of any original American Football League franchise.

The Silver and Black are the only American Football Conference team — and one of just three NFL teams — to play in Championship Games in each of the last five decades.

The Raiders are one of only three original American Football League teams to have won a Super Bowl since 1969 and have already done so three times. The Raiders are one of only three AFC teams to have won two Super Bowls since 1980.

In road games, the Raiders have the best record in pro football at 174-164-8 and are one of only three NFL teams to post a winning record away from home. In their five Super Bowl appearances, the Raiders have been led by four different head coaches and started four different quarterbacks.

Since 1963, when Al Davis first took over the failing Oakland franchise that had struggled to win only nine of 42 league games in the initial three seasons of the new American Football League and pledged to build the finest organization in sports, the Raiders have totally dominated professional football in terms of consistent victory. During those memorable 43 years in Oakland and Los Angeles, the Raiders have won 385 league games, tied 11 and lost only 254. The Raiders continue to stand alone atop the NFL for this period with their winning percentage of .602 since 1963.

Commitment to Excellence has never been an idle phrase to those who have proudly represented the Raider organization during the '60s, '70s, '80s, '90s and now the new millennium as shown by their domination of pro football as the most successful organization for these decades.

#### TOP PROFESSIONAL FOOTBALL RECORDS 1963-2005

Team	Winning Percentage
1. OAKLAND RAIDERS	.602
2. Miami Dolphins (since 1966)	.599
3. Dallas Cowboys	.592

Fifteen of the great players who proudly wore the Silver and Black, as well as owner-leader Al Davis and this year legendary head coach John Madden, have been enshrined in the Professional Football Hall of Fame. The Raiders have also produced five Pro Coaches of the Year. In addition, 56 Pro Bowl players have made 164 Pro Bowl appearances representing the Silver and Black. In 1970, as the Raiders began their second decade of play, the merger between the AFL and NFL became a reality on the field. In the 1970 through 2005 period of interconference play, the Raiders have compiled a remarkable 85-48-1 record against present NFC rivals.

Another innovation came to professional football in 1970 — Monday Night Football. The Raiders total domination of this prime-time television series has seen the Silver and Black build an incredible 36-21-1 record in Monday night play. In the 36 years of this series, the Raiders are 16-4-0 in Monday Night Football games at home.

For their five decades — the '60s, '70s, '80s, '90s and now the 2000s — the Raiders have had the greatest players, the greatest coaches, the greatest plays and participated in the greatest games in the annals of professional sports.

Challengers to Raider domination of professional football will arise as they have in the '60s, '70s, '80s, '90s and the new millennium. The Raider organization will continue to meet these challenges. The past has been glorious, but THE TRUE GREATNESS OF THE RAIDERS WILL CONTINUE IN ITS FUTURE.

#### RAIDERS OWNERS

#### **AL DAVIS**

n unyielding total commitment to excellence has marked the three-time World Champion Raiders monumental rise during the last 43 years to the very top of the professional sports world. During these decades of destiny, the Raiders battled their way to the best winning percentage in professional football.

In these memorable 43 years, the Raiders have had 28 winning seasons, including 16 in a row from 1965 through the 1980 World Championship season. In 33 of those seasons, the Raiders have earned a record of .500 or better.

Al Davis' six-decade professional football story, from assistant coach of the Chargers, to head coach and general manager of the Raiders, to Commissioner of the American Football League and finally to principal owner and president of the general partner of the organization with pro football's best winning percentage — The Oakland Raiders — is a standard that no one in the history of professional football can match for winning and excellence.

In April 1966, the then 36-year-old Davis, head coach and general manager of the Raiders, became Commissioner of the American Football League. This was a post he accepted reluctantly, for first and foremost, Al Davis was a football coach, and knew that assuming the Commissionership would in all probability mean an end to his coaching career.

But AFL owners, in their battle with the rival National Football League, prevailed on Davis to accept the position. He was described by AFL president and Buffalo Bills owner Ralph Wilson as "a coaching genius and astute administrator."

Just eight weeks later, when pro football's two major leagues put an end to their six-year war, Davis was acclaimed nationally as the driving force who brought the leagues to merge. In 1969, he was once again a prime force in the dramatic realignment of professional football when two, 13-team conferences — the AFC and NFC — were formed for 1970.

As a member of the NFL Management Council's Executive Committee, Davis has been a major factor in achieving collective bargaining agreements with the players.

Al Davis first came to the Raiders in January 1963, dedicated to rescuing the faltering Oakland franchise and building the finest organization in professional sports. Just 33, Davis was the youngest man in pro football to hold the demanding dual positions of head coach and general manager.

But Davis already possessed 14 years coaching experience. He had been tabbed a "young coaching genius" by Sports Illustrated and "the most inventive mind in the country" by Scholastic Coach magazine.

The Raiders — "picked to finish dead last" — thundered to a 10-4 record and just missed the Division Championship. In 1963, Davis was named Pro Football Coach of the Year.

Perhaps his most singular honor is having made a record nine presentations of inductees to the Pro Football Hall of Fame in Canton, Ohio. The nine great enshrinees to have selected Al Davis to make the presentation speeches on their behalf are Lance Alworth, Jim Otto, George Blanda, Willie Brown, Gene Upshaw, Fred Biletnikoff, Art Shell, Ted Hendricks and now leading television football analyst, John Madden.

Davis himself became enshrined on Aug. 1, 1992 when he was presented for induction into the Pro Football Hall of Fame by Madden.

In May of 1991, Al Davis became the very first recipient of the NFL Players Association's Retired Players Award of Excellence "for his contributions to the men who played the game."



Born July 4, 1929, Al Davis was raised in Brockton, Mass. and moved at an early age to Brooklyn, N.Y. He attended Wittenberg College and Syracuse University, earning a degree in English while participating in football, basketball and baseball.

Al Davis received a Letterman of Distinction Award from Syracuse University. In March of 1998, Davis was inducted into the NFL Alumni's "Order of the Leather Helmet," presented annually to "Individuals who have made significant contributions to the game of professional football."

On Dec. 29, 1999, the Oakland Tribune and the Alameda Newspaper Group named Al Davis as the Bay Area's most significant sports figure of the 20th Century on a list that included such greats as Joe Montana, Willie Mays, Joe DiMaggio and Bill Russell. The Orange Bowl inducted Davis into its Hall of Fame in 2001.

In 1950, Davis was named line coach at Adelphi College in New York. He then went into the Army, being assigned as head football coach at Ft. Belvoir, Va. There he molded a national power service team and capped one season by defeating the University of Maryland, National Collegiate Champions, in a squad game.

Davis next served on the staff of the NFL's Baltimore Colts in 1954, at age 24, concentrating on player personnel work. During 1955-56, he was line coach and chief recruiter at The Citadel. He then spent three years at the University of Southern California as line coach.

In 1960, head coach Sid Gillman hired Davis as offensive end coach of the newly formed Los Angeles Chargers. After two Division Championships in just three years there, it was on to meet the challenges with the Raiders of Oakland in 1963.

Based on personal achievement, team achievement and contributions to the game, no one has had a more profound and lasting impact on professional football. In recognition of his status in pro football annals, NFL Films produced a film entitled, "AL DAVIS, NO. 1 FOR ALL TIME."

#### INTEREST HOLDERS

Ginny Boscacci Rita Boscacci Jack Hartman Bob Seaman Doray Vail Gertrude Winkenbach

#### IN MEMORIAM

ED McGAH 1899-1983 Raiders General Partner, 1960-1983

#### SUPER BOWL RINGS

he Raiders World Championship rings — awarded to players, coaches, staff and owners after the dominating victories in Super Bowl XI, Super Bowl XV and Super Bowl XVIII — are renowned as the most memorable pieces of championship team jewelry ever produced.

The rings were produced by Lenox Awards of St. Charles, III., whose staff developed creative concepts incorporating the explicit guidelines established by the Raiders — white gold, a raised football-shaped crest of diamonds on a black surface and a design based on "massive excellence" that would recognize these crowning achievements by the Raider organization.

The Super Bowl XVIII ring design features three large diamonds to represent the three World Championships won within eight years, each centered in a football-shaped crest plus an additional 20, five-point diamonds.

The ring was developed by Raider Managing General Partner Al Davis, Head Coach Tom Flores, Executive Assistant Al LoCasale and Lenox Awards President Tom Marzullo.

The Super Bowl XV ring design, featuring two large center diamonds to symbolize the two World Championships won within five years and 33, five-point diamonds on the ring face, was developed by Al Davis, Head Coach Tom Flores, Al LoCasale and Lenox Awards President Tom Brasher.

The Super Bowl XI ring design, featuring a large center diamond and 26, five-point diamonds on the ring face was developed by Al Davis, Head Coach John Madden, Al LoCasale and Lenox Awards artist Elliot Ingberg.







#### RAIDERS COACHES

### ART SHELL Head Coach

he Oakland Raiders named Art Shell as the team's head coach on Feb. 11, 2006. The 59-year-old Shell, who coached the Silver and Black to a 54-38 record from 1989-94, becomes the 15th head coach in Raiders history and is the first person to hold the post two different times.

A member of the Pro Football Hall of Fame following an illustrious career as an offensive lineman for the Raiders, Shell's .587

career winning percentage is the highest of any coach hired this offseason. His 54 career victories are more than any other new coach.

He guided The Team of the Decades to the playoffs three times, compiling a 2-3 record in postseason action and advancing to the AFC Championship Game in 1990, his first full season as head coach of the Silver and Black.

Shell first became head coach on Oct. 3, 1989, four games into the season, making him the first African-American head coach in the NFL. He took over a team that had struggled to a 1-3 start and led them to a 7-5 record in the final 12 games of the year, missing the playoffs by only one game.

In 1990, Shell's first full season as head coach, the Raiders went 12-4, capturing the AFC Western Division crown for the first time in five years. Shell was named Coach of the Year following that season, becoming the fifth Raiders head coach to be so honored. Shell coached the AFC squad to victory in the Pro Bowl following the 1990 season and in the process, became the first former Pro Bowl player to coach a Pro Bowl-winning team.

In 1991, the former great Raider offensive tackle and assistant coach led the Silver and Black to the playoffs for the 17th time in the Raiders distinguished history with a 9-7-0 record, qualifying for an AFC Wild Card berth. After the 1991 season, he coached the winning team in the Senior Bowl.

The Raiders posted a 7-9-0 record in 1992 in the highly competitive AFC West, the only time a Shell-coached squad didn't post a .500 or better record.

The underdog 1993 Raiders — picked to finish near the bottom in the preseason polls — posted an impressive 10-6-0 record and won their American Football Conference Wild Card Playoff Game. Under Shell in 1993, the Raiders advanced to the AFC Divisional Playoffs, losing by only six points on the road in frozen Buffalo to the eventual AFC Champion Bills.

Shell's 1994 Raiders went 9-7, barely missing the playoffs for only the second time in Shell's five full seasons as the Raiders field general.

Shell played in eight Pro Bowls in a 15-year career that spanned the course of three decades, the second-most by any Raider, and was an All-Pro in 1973, 1974 and 1977. He played in 207 games, the fourth-most in team history. Shell also played in 23 playoff games, including Super Bowls XI and XV.

The Raiders third round selection in 1968 was credited for a near-perfect performance in Super Bowl XI against Minnesota, preventing Jim Marshall, the Vikings star defensive end, from recording any tackles as the Raiders captured their first World Championship.

Shell was inducted into the Pro Football Hall of Fame on Aug. 5, 1989, becoming the sixth Raider to be enshrined. After the conclusion of his illustrious playing career in 1982, Shell joined the Raiders coaching staff as an assistant under Tom Flores and helped coach the team to victory in Super Bowl XVIII. He was named offensive line coach in 1984 and remained in that position until his promotion to head coach in 1989.





Shell coached the offensive line for the Kansas City Chiefs from 1995-96 and for the Atlanta Falcons from 1997-00. As an assistant with Atlanta in 1998, Shell helped coach the Falcons to the National Football Conference title and a berth in Super Bowl XXXIII.

For five years before returning to the Raiders sidelines as head coach in 2006, Shell worked in the NFL office as the senior vice president for football operations and development. He has also served on the U.S.A. Football Board of Directors.

Arthur Shell Jr. was born Nov. 26, 1946 in Charleston, S.C. He attended Bonds-Wilson High School in North Charleston, where he was an all-state center and defensive tackle on the football team and an all-state center on the school's basketball team. He was named to the South Carolina Hall of Fame in 1990.

He attended Maryland State College (now Maryland Eastern-Shore) and graduated in 1968 with a bachelor of science degree in Industrial Arts. At Maryland State, he was a three-time all-conference tackle on offense and defense and an All-America selection in 1966 and 1967. He also lettered two seasons in basketball.

The Shell family includes wife Janice and sons Arthur III and Christopher.

#### ART SHELL'S CAREER AT A GLANCE 2006 Head Coach, The Oakland Raiders 2001-05 Senior Vice President, Football Operations and Development, National Football League 1997-00 Offensive Line Coach, Atlanta Falcons Offensive Line Coach, Kansas City Chiefs 1995-96 1989-94 Head Coach, The Los Angeles Raiders 1989 Inducted into the Pro Football Hall of Fame 1983-89 Assistant Coach, The Los Angeles Raiders Offensive Tackle, The Oakland Raiders 1968-82

# TOM WALSH Offensive Coordinator

om Walsh is in his second stint with the Raiders, having previously served as an assistant with the Silver and Black from 1982-94. Walsh had a seven-year run year as a football analyst for the Westwood One NCAA Football Game of the Week. In addition, he provided game analysis of CBS/Westwood One Radio NFL broadcasts and contributed football insight weekly as a guest on sports talk shows and web sites throughout the coun-



try. Walsh co-hosted the "SEC Insider" on the Alabama Radio Network and co-anchored the weekly "Crimson Connection" radio show. He also was an offseason consultant to college and professional football personnel in addition to providing on-field technique and fundamentals sessions. Besides regular season action, he has broadcast the 1995 SEC Championship Game (Florida vs. Arkansas); the 1996 Big-12 Championship Game (Nebraska vs. Texas); the 1997 WAC Championship Game (New Mexico vs. Colorado State); the 2000 Big-12 Championship Game (Oklahoma vs. Kansas State); the 2001 Big-12 Championship Game (Colorado vs. Texas) and the 2002 SEC Championship Game (Georgia vs. Arkansas). In addition to NFL regular and postseason games, Walsh also has provided color commentary for three Fiesta Bowls (1996 — Florida vs. Nebraska), (1997 — Penn State vs. Texas), (1998 — Kansas State vs. Syracuse); two Music City Bowls (1999 — Kentucky vs. Syracuse), (2000 — West Virginia vs. Mississippi); and the 2000 Citrus Bowl (Michigan vs. Auburn). Before becoming a radio analyst, Walsh was offensive coordinator for the Los Angeles Raiders. He spent 13 years with the Raiders, first serving as receivers and guarterbacks coach before being elevated to offensive coordinator. During his tenure with the Raiders, the Silver and Black was 124-88. The club won the AFC West four times, qualified for the playoffs in six seasons and won the World Championship of Professional Football with a victory in Super Bowl XVIII. Walsh also coached on the winning squads in the 1991 AFC-NFC Pro Bowl and in the 43rd Annual Senior Bowl in 1992. Walsh was as the head coach/director of football operations and the Coach of the Year for the Regional Football League Champion Mobile Admirals. His 1999 team in this spring professional league compiled a 10-2 mark and boasted not only the league's best record, but also the RFL MVP and 11 first team and four second team All-RFL selections. Seven of his squad members signed contracts for NFL training camps in 1999. Members of his staff included former NFL players and coaches Sam Gruneisen, Kenny Burrough, Tiger Green and James West. Before his tenure with the Raiders, Walsh was a highly successful college coach, beginning with his first position as an offensive assistant at the University of San Diego in 1972. From 1975-81, he worked under the direction of Pro Football and College Football Hall of Fame Coach Sid Gillman as director of his summer football camps in San Diego. When Gillman served as athletic director of United States International University, he hired Walsh as his head football coach before the 1979 season. USIU went 8-3 in 1979. Walsh's staff featured three future NFL coaches: John Fox (now head coach in Carolina), Mike Solari (Kansas City's offensive coordinator) and Mike Sheppard (former New Orleans offensive coordinator). Following that season, Walsh moved to Murray State University in Kentucky as the offensive coordinator and quarterbacks coach and helped lead the Racers to a 9-2 mark. Also working on that staff was defensive coordinator Frank Beamer, now the head coach at Virginia Tech, and secondary coach Ron Zook, now head coach at Illinois. In 1981, Walsh served as the offensive coordinator and quarterbacks coach at the University of Cincinnati. The Bearcats had their first winning season in five years, finishing 6-5. His starting guarterback, Danny Barrett, is now the head coach of the Canadian Football League's Saskatchewan Roughriders. Walsh was also head coach at Idaho State University in 1997-98. The 1971 UC Santa Barbara graduate earned a master's degree in Education from San Diego State University in 1976. Walsh and his wife Ann have two children, Kimberly and Michael. They own and operate the Hansen Guest Ranch in Swan Valley, Idaho, where Ann also is the founder and director of Camp Magical Moments Cancer Camp for Kids which is hosted annually at the ranch. He also was a councilperson and the mayor of Swan Valley.

### **ROB RYAN**Defensive Coordingtor

ob Ryan is in his third year as Raiders defensive coordinator. The 2005 Raiders defense featured the NFL's leading sack artist, DE Derrick Burgess, who chalked up 16 sacks and a Pro Bowl invitation. In addition, his 2005 unit ranked third in the AFC in stopping opponents inside the 20-yard line. Under Ryan in 2005, the Raiders defense also ranked in the AFC's top-10 in rushing yards allowed (sixth), total yards yielded per play



(seventh), net passing yards allowed (eighth) and fewest first downs (ninth) per game. In 2004, with Ryan operating as a defensive coordinator for the first time in the NFL, the Raiders finished sixth in the AFC and seventh in the NFL in rushing yards allowed per attempt. Before joining the Raiders, the 20-year coaching veteran spent four seasons as linebackers coach on Bill Belichick's New England Patriots coaching staff. Ryan's linebacking corps contributed to the Patriots posting victories in Super Bowls XXXVI and XXXVIII. The 43-year-old is the son of NFL defensive coaching legend Buddy Ryan. The younger Ryan has previous experience as a defensive coordinator at the college level, having served in that capacity at Oklahoma State from 1994-95 and at Hutchinson Community College in 1996. In 2003, Ryan's linebacking corps helped the Patriots defense rank first in the NFL in fewest points allowed (238) while ranking seventh overall in the NFL in total defense. Ryan's unit also contributed to one of the best scoring defenses in franchise history in 2001, as the Patriots allowed just 17 points per game. It was the lowest point production allowed by the Patriots in 24 years when the 1977 squad held their opponents to just 15.5 points per game. Ryan originally entered the NFL coaching ranks in 1994 as defensive backs coach on his father's staff at the Arizona Cardinals. He also coached Cardinals cornerbacks and safeties in 1995. With Ryan as his position coach, cornerback Aeneas Williams earned consecutive trips to the Pro Bowl in 1994 and 1995. In 1995, the Cardinals 32 interceptions and 42 total takeaways led the NFL. From 1997-99, Ryan was Oklahoma State's defensive coordinator, where the Cowboys defense was continually ranked among the nation's best. In 1999, they were ranked 10th in total defense and ninth in passing yards allowed. In 1998, they were second with 41 sacks. In his first season at Oklahoma State, the Cowboys defense finished among the nation's top-20 in turnover margin, rushing defense, scoring defense and total defense, allowing just 302.7 yards per game. It was an over 100-yard improvement per game from the year before and helped the Cowboys produce an 8-4 mark and an Alamo Bowl berth. Ryan began his coaching career as an assistant at Western Kentucky in 1987 and then coached outside linebackers at Ohio State in 1988. Ryan spent five seasons at Tennessee State, where he coached running backs (1989-91), linebackers (1992) and the defensive line (1993). He served as defensive coordinator at Hutchinson Community College (Hutchinson, Kan.) in 1996, where they led the nation in total defense (228 yards per game) and in sacks (56). His defense also set a national record by forcing 49 turnovers, which generated eight touchdowns in 10 games. Hutchinson also topped the conference in total defense, run and pass defense. Ryan played three seasons as a defensive end and outside linebacker at Southwestern Oklahoma State. His twin brother, Rex, is defensive coordinator for the Baltimore Ravens. The Ryan family includes wife Kristin and three children — sons Joseph and Matthew and daughter Dimitra.

# TED DAISHER Special Teams

ed Daisher is in his first season with the Raiders after spending the previous two seasons as an assistant concentrating on special teams with the Philadelphia Eagles. Daisher, 51, spent 22 seasons as an assistant coach in the college ranks, including stints at East Carolina (2001-02, outside linebackers and defensive ends), Indiana (1998-00, defensive line), Army (1995-97, defensive line), Cincinnati (1989-92, defensive line), Eastern



Michigan (1985-88, defensive ends), Northern Illinois (1980-84) and Illinois (1979). Northern Illinois and Eastern Michigan won Mid-American Conference titles with Daisher on their coaching staffs. Daisher coached future NFL players Vaughn Booker and former Eagle Ronnie Dixon at Cincinnati, and Pro Bowl DE Adewale Ogunleye (Chicago) and Kemp Rasmussen (Carolina) at Indiana. In 2003, he was head coach at East Mecklenberg High School in North Carolina where he led the Eagles to a 7-4 regular season record and a playoff berth. He also served as head coach at Fenwick High School in Illinois from 1993-94. He spent the 1978 football season coaching receivers and defensive backs at Kalamazoo Christian High School in Michigan. The Taylor, Mich. native earned a degree in Physical Education at Western Michigan, where he was a standout wide receiver and defensive back from 1975-77. He and his wife Danielle have three children: Nicole, Ted and Taylor.

# FRED BILETNIKOFF Wide Receivers

red Biletnikoff, in his 32nd year with the Raiders, returns for his 15th season as receivers coach. He has coached receivers for the Silver and Black the last nine seasons after spending the 1995-96 seasons in charge of quality control. In 2005, Biletnikoff coached a corps that produced two pass catchers with at least 60 receptions (Jerry Porter, 76 and Randy Moss, 60) a 1,000-yard receiver (Moss, 1,005) with another barely miss-



ing that plateau (Porter, 942). Biletnikoff coached two wide receivers in 2004 who caught at least 50 passes (Porter, who led the Silver and Black with 64 and just missed the 1,000-yard receiving mark with 998, and Ronald Curry with 50). Biletnikoff has coached three receivers who caught at least 50 passes in a single year (Jerry Rice — 92, Tim Brown — 81 and Porter - 51) and a 1,000-yard receiver (Rice-1,211) in 2002. He coached two 1,000-yard receivers in Brown (1,165) and Rice (1,139) in 2001. The 63-year-old Biletnikoff initially coached Raiders wide receivers from 1989-94. The Pro Football Hall of Famer played 14 seasons for the Raiders from 1965-78. Biletnikoff coached wide receivers for Calgary of the Canadian Football League from 1987-88. He coached for two United States Football League teams: the Arizona Wranglers in 1986 and the Oakland Invaders in 1985. Biletnikoff also coached at Diablo Valley Junior College in 1984, Palomar Junior College in 1983, Orange Glen High School in 1982 and with Montreal of the CFL in 1980. He played in 190 games for the Raiders and was Most Valuable Player in Super Bowl XI. The Erie, Pa. native was the Raiders all-time leading receiver (589 catches) until 1997, when Brown broke the mark. He played in three AFL, five AFC title games and in Super Bowls II and XI. Biletnikoff played in two AFL All-Star Games and four Pro Bowls after joining the Raiders in 1965 as a second round draft choice from Florida State. His family includes wife Angela and five children.

### WILLIE BROWN Defensive Backs/Squad Development


Pro Football Hall of Famer Willie Brown is in his 36th year with the Raiders and 12th season as director of squad development and defensive backs assistant. He was secondary coach for the Raiders from 1979-88, during which the team won two World Championships of Professional Football in Super Bowls XV and XVIII. He also coached the secondary in 1997 while serving as director of squad development. Brown was



an assistant at Long Beach State before taking over as head coach in 1991. In 1994, he was head coach at Los Angeles Jordan High School. Brown earned his master's degree in Education at Long Beach State. He starred for the Raiders from 1967-78 after beginning his pro career as a free agent with Houston. Brown spent 1963-66 with Denver before being traded to the Raiders. He played in 205 professional football games and was chosen for three AFL All-Star Games and four NFL Pro Bowls. Brown shares the Raider career interceptions record with 39 and is one of only two players to have intercepted at least one pass in 16 straight seasons. He intercepted 54 passes in his pro career and was selected to the AFL-NFL 25-year All-Star team. The Yazoo, Miss. native starred at Grambling from 1959-62 and is a member of the Louisiana Sports, Grambling State, Southwestern Athletic Conference and Mississippi Sports Black Sports and Bay Area Sports Halls of Fame. The Brown family includes wife Yvonne, two daughters and one son.

#### IRV EATMAN Co-Offensive Line

rv Eatman, a former NFL performer, is in his first year with the Raiders after spending the past five seasons as an assistant with the Kansas City Chiefs. Eatman played 14 professional seasons, beginning with three campaigns in the United States Football League with the Philadelphia/Birmingham Stars. He played in 149 regular season NFL contests for Kansas City (1986-90), N.Y. Jets (1991-92), L.A. Rams (1993), Atlanta Falcons (1994)



and Houston Oilers (1995-96) and saw postseason duty with the Chiefs in 1990 and the Jets in 1991. The Birmingham. Ala. native began his pro coaching career as an assistant with the Green Bay Packers in 1999, then coached with the Pittsburgh Steelers in 2000 before coaching for Kansas City from 2001-05. Pittsburgh's ground attack ranked fourth in the NFL in 2000, averaging 140.5 yards per game while Eatman served on the staff. While with Kansas City, Eatman's tutelage helped the Chiefs boast a trio of Pro Bowl offensive linemen in 2004: G Will Shields, T Willie Roaf and G Brian Waters. Eatman assisted in coaching a Chiefs offensive line that helped pave the way for nine individual 100-yard rushers in 2004, a mark that tied for the most in team history. Kansas City was also the first team in NFL history to have three different running backs produce a 150-yard rushing game in a season. The 45-year-old Eatman was originally drafted by Kansas City in the eighth round of the 1983 NFL Draft. Eatman eventually signed with the USFL and was a three-time All-Pro offensive tackle (1983-85) for Philadelphia/ Baltimore. During his three-year run with the Stars, Eatman was part of a squad which posted a league-best 48-13-1 overall record, including a 7-1 postseason mark. The Stars appeared in all three of the league's championship games and claimed the final two USFL titles (1984-85). In addition, Eatman was named the USFL Man of the Year for his charitable efforts following the 1984 campaign. Eatman attended UCLA, where he was a two-time Lombardi Award semifinalist, three-time honorable mention All-America selection and two-time All-Pac 10 pick. As a senior in 1982, he played on the Bruins squad which claimed a 24-14 victory over Michigan in the Rose Bowl.

# JEFF FISH Strength and Conditioning

eff Fish is in his third season with the Raiders. Before joining the Silver and Black, Fish spent three seasons as director of strength and conditioning at the University of Missouri, where he oversaw a program that worked with nearly 500 student-athletes from all 20 Missouri sports teams. Fish, 39, was assistant strength and conditioning coach for the Kansas City Chiefs from 1999-00 after interning in that department for the Chiefs in 1998.



Before joining the Chiefs, the Ithaca, N.Y. native served as a strength and conditioning intern for Tampa Bay in 1997. The certified strength and conditioning specialist was director of strength and conditioning at the University of Tulsa from 1995-97 after serving in the same capacity at Kent State from 1993-95. From 1991-93, he coached strength and conditioning at Clemson. Fish began his coaching career as a graduate assistant strength and conditioning coach at Western Michigan in 1989. He played football as a wide receiver at Western Carolina. Fish and his wife Rachel have a daughter, Whitney.

# **ROBERT FORD**Quality Control, Offense

obert Ford joins the Raiders coaching staff as quality control, offense. Ford previously served as wide receivers coach for the Arizona Cardinals (2004) and Miami Dolphins (1998-03). Ford was also an assistant coach with the Dallas Cowboys from 1991-97. The Belton, Texas native broke into the NFL as an assistant with Dallas in 1991. During his seven seasons as tight ends coach, Jay Novacek was voted to the Pro Bowl five



times and recorded 280 receptions — more than any other NFL tight end during that span (1991-95). While an assistant coach under Jimmy Johnson (1991-93) and Barry Switzter (1994-97), Ford helped the Cowboys qualify for postseason play six times, play in four NFC Championship games and win three Super Bowls. Ford also spent the 1990 training camp with the Cowboys as part of the NFL's minority coaching fellowship program. While with the Dolphins, he developed wide receiver Chris Chambers, who led all NFL rookies in 2001 with 48 pass receptions. In 2003, Chambers added a team-best 64 catches for 963 yards and led the AFC with 11 touchdown receptions. Ford spent 16 seasons as an assistant at the high school and collegiate levels. He began his coaching career in 1973 at Saginaw (Mich.) High School and then became wide receivers coach at Western Illinois in 1974 for three seasons. Ford went on to coach at New Mexico (1977-79), Oregon State (1980-81) and Mississippi State (1982-83). After one season (1985) as wide receivers coach for the Houston Gamblers of the United States Football League, he returned to the college level and held wide receivers coaching posts at Kansas (1986), Texas Tech (1987-88), and Texas A&M (1989-90) before going to Dallas. Ford earned a degree in Education from the University of Houston and a master's degree in Athletic Administration from Western Illinois. While at Houston, he led the Cougars in receiving, punt returns and kick off returns as a senior. Ford is the only player in NCAA history to catch two, 99-yard pass receptions. Ford and his wife Janice have two sons, Bobby and Jason.

### **DON MARTINDALE**Inside Linebackers

on Martindale, an 18-year coaching veteran with experience as a college defensive coordinator and a coach on an NCAA Division 1-AA National Championship team, is in his third year as Raiders linebackers coach. In 2005, Martindale coached a linebacking unit that included Kirk Morrison, who led all rookies in tackles and ranked 17th in the NFL. Only four other NFL teams had two linebackers in the top-25 in tackles. In addition, Morrison and Danny Clark each had more than 100 tackles



on the season. Under the tutelage of Martindale, Clark also finished eighth in the NFL in total stops in 2004. Martindale spent three seasons at Western Kentucky, serving as the Hilltoppers defensive coordinator in 2003. Under Martindale, Western Kentucky ranked sixth in NCAA Division I-AA in total defense and 14th in scoring defense. He also helped produce a group of linebackers that were considered among Division I-AA's best. Martindale spent the first two seasons as Western Kentucky's inside linebackers coach and special teams coordinator. In 2002, his unit played a key role in helping Western Kentucky capture the NCAA Division I-AA National Championship. In 1986, Martindale entered the coaching ranks as an assistant at his alma mater, Defiance College. In 1987, he was defensive coordinator at Defiance and then spent the next six years coaching at the Ohio high school level. The Dayton, Ohio native was a defensive assistant at Notre Dame from 1994-95, helping the Irish earn a berth in the 1995 Fiesta Bowl and the 1996 Orange Bowl. Martindale then coached defensive ends at the University of Cincinnati in 1996 before spending the 1997 and 1998 seasons as the Bearcats linebackers coach and special teams coordinator. He helped Cincinnati reach the 1997 Humanitarian Bowl as the defense was in the top-five nationally both against the run and in forced turnovers. In addition, his special teams units topped the conference in at least one category during his tenure. In 1999, Martindale was defensive coordinator and linebackers coach at Western Illinois. His family includes wife Laura, daughter Cassie and son Ty.

# **GEORGE MARTINEZ**Quality Control, Defense

eorge Martinez is in his first year on the Raiders coaching staff. He has 29 years of coaching experience in professional, college and high school football and most recently has been involved in private business. He was an assistant for the Arizona Cardinals from 1994-95, first as quality control coach, then as running backs coach. Under Martinez, RB Garrison Hearst rushed for 1,000 yards for the first time in his career and FB Larry Centers set an NFL record for receptions by a running back that



still stands while earning NFC All-Pro honors. In 1993, Martinez coached at Santa Rosa High, which captured the New Mexico state prep title. From 1989-91, he was head coach and offensive coordinator at New Mexico Highlands University and spent one season (1988) as head coach and offensive coordinator at Panhandle State in Oklahoma. Martinez coached at the high school level in California, Arizona and New Mexico for 16 years. He also coached seven seasons at Oklahoma's East Central University, handling linebackers (1981-82, 1985-87) and serving as passing game coordinator (1983-84). He was an all-state quarterback and punter at Kofa High School in Yuma, Ariz. Martinez attended the University of Arizona before transferring to Northwestern Oklahoma State, where he was a three-year starter and all-conference quarterback. The Fort Bragg, N.C. native had tryouts with the Washington Redskins and the Winnipeg Blue Bombers of the Canadian Football League. Martinez has a daughter, Tara and a son, Scott.

# JIM McELWAIN Quarterbacks

im McElwain is in his first season with the Raiders after three years at Michigan State as assistant head coach, wide receivers and special teams coach. In 2005, McElwain had two Spartan receivers ranked among the Big Ten leaders in receiving yards and set a school record with 24 TD receptions. In 2004, five Spartans had at least 20 catches. In 2003, his unit set Spartan single-season records for receptions and receiving yards. In 2004, McElwain coached the NCAA's lead-



ing punter, the Big Ten's No.1 scoring kicker and a player who set a school record with three blocked punts in a season. In 2003, the Spartans led the Big Ten in kickoff returns and ranked second in net punting and kickoff coverage. The 45-year-old served as Louisville's wide receiver and special teams coach from 2000-02. He coached four first team All-Conference USA selections — including Super Bowl XXXIV MVP Deion Branch. McElwain tutored three of the Cardinals all-time leading receivers. His special teams produced six return touchdowns (four punts and two kickoffs) and blocked 11 kicks, including nine punts. McElwain was offensive coordinator at Montana State from 1995-99 and also coached quarterbacks and wide receivers. In 1998, Montana State led the Big Sky Conference in scoring (31.6 points per game). McElwain spent 10 years at his alma mater, Eastern Washington (1985-94), as a football coach and assistant athletic director. During his tenure at EWU, the Eagles made two NCAA Division I-AA playoff appearances (1985 and 1992) and shared the 1992 Big Sky Championship. McElwain also coached EWU's all-time leading receiver. An all-state quarterback at Missoula (Mont.) Sentinel High School, McElwain played quarterback at Eastern Washington (1980-83) and earned a degree in education. He and his wife Karen have three children: JoHanna, Elizabeth and Jerret.

# KEITH MILLARD Defensive Line

eith Millard, an NFL first round draft choice, former All-Pro and Pro Bowler, is in his second year with the Raiders, his first as defensive line coach after serving as assistant defensive line coach in 2005. Under Millard's tutelage, DE Derrick Burgess led the NFL in sacks with 16 and went to the Pro Bowl. The Pleasanton, Calif. native was an assistant in Denver (2003-04). In 2004, the Broncos defensive line helped the Broncos finish fourth in the NFL in total defense and sev-



enth in sacks. In 2003. Denver ranked fourth in the NFL in sacks and was the only defensive line in the league to have three players with at least 8.5 sacks. Millard, 44, was Minnesota's first round (13th overall) pick in 1984. He was a three-time All-Pro and two-time Pro Bowler as a defensive lineman from 1985-93. He began his pro career in the United States Football League, playing one season with the Jacksonville Bulls and ranked second in the league in sacks (12) behind Reggie White (12.5). Millard was voted to the All-USFL team and was named to the All-Time USFL second team. He joined the Vikings in 1985 and led the team with 11 sacks at defensive end and followed with 10.5 in 1986. Millard eventually moved to defensive tackle. In 1989, he set an NFL record for sacks by an interior lineman with 18 for his second Pro Bowl invitation and third straight All-Pro honor. In 1989, Millard was named NFL Defensive Lineman and Defensive Player of the Year. Before joining the Denver staff, Millard served as defensive line coach of the Xtreme Football League's San Francisco Demons in 2001. Millard began his coaching career in 1996 as defensive line coach at Fort Lewis College, then was defensive coordinator/linebackers coach at Menlo College (1997-00). He was defensive line coach for the West team in the 2002 East-West Shrine Game. Millard also played for Seattle and Green Bay (1992) and Philadelphia (1993). He appeared in 93 career games and had 58 sacks, two interceptions and a touchdown on a fumble return. After starring at Foothill High in Pleasanton, Millard earned first team All-Pac 10 honors and won the Morris Trophy as the Pac-10's top defensive lineman at Washington State. He and his wife Paula have six children: Dustin, Johnny, Jack, Keith Jr., Mandy and Kade.

#### CHUCK PAGANO

#### **Defensive Assistant**

huck Pagano, a 22-year coaching veteran at the pro and college level, is in his second year with the Raiders. Before joining the Silver and Black, Pagano, 45, spent four years as an assistant coach with the Cleveland Browns. In 2003, his unit helped the Browns tie a franchise record for fewest passing touchdowns allowed (13). Under Pagano in 2001, the secondary had 28 of the Browns NFL-leading and team record 33 interceptions. Before Cleveland, Pagano coached the secondary and was special teams



coordinator at the University of Miami (Fla.) from 1995-00. In 2000, his secondary was tabbed the nation's best by the Football News. His unit did not allow a passing touchdown over the last 27 quarters of 1999. As Miami's special teams coordinator, his squad blocked 39 kicks in 59 games, including a school single-season record 12 in 1996. The Boulder, Colo. native was a four-year letterman and two-year starter at safety at Wyoming. Pagano began his coaching career as a graduate assistant at USC (1984-85) and at Miami in 1986. He was outside linebackers coach at Boise State (1987-88), then coached defensive backs at East Carolina (1989) and Nevada-Las Vegas (1990). In 1991, Pagano was defensive coordinator at UNLV. He returned to East Carolina to coach defensive backs and outside linebackers from 1992-94. Pagano's family includes wife Tina and their three children: Tara, Taylor and Tori.

### SKIP PEETE Running Backs

Skip Peete joined the Raiders in 1998 as running backs coach after serving in the same capacity at UCLA from 1996-97. In 2005, Peete coached first-time 1,000-yard rusher LaMont Jordan. In his first season with the Raiders, Jordan carried the ball 272 times for 1,025 yards and nine rushing touchdowns. Jordan also caught 70 passes for 563 yards and two receiving touchdowns. Peete's unit helped the Raiders lead the



NFL in total offense and winning the 2002 AFC Championship. Under Peete, the Raiders led the NFL in rushing in 2000 at nearly 155 yards per game. During his two seasons at UCLA, Peete coached running back Skip Hicks to consecutive 1,000-yard and 20-plus touchdown seasons. Before serving as an assistant at UCLA, Peete was wide receivers coach for Rutgers University (1995) and Michigan State (1993-94). Peete was on the University of Pittsburgh coaching staff from 1988-92. While with the Panthers, he coached the running backs from 1991-92 and tutored future New York Jets running back Curtis Martin. Peete worked with the wide receivers at Pittsburgh from 1989-90 after serving as a graduate assistant in 1988. The Phoenix native began his collegiate playing career at the University of Arizona before transfering to the University of Kansas. While at Kansas, he was an All-Big Eight wide receiver in 1985 and voted team captain as a senior in 1986. In 1987, Peete played wide receiver and was on special teams with the Jets. Peete's father Willie is a longtime college and NFL coach who retired from the Chicago Bears pro player personnel department. His brother, Rodney, is a former NFL quarterback who played for the Raiders in 2000-01 and is one of the hosts on FSN's "The Best Damn Sports Show Period." His wife's name is Rebeca.

# JACKIE SLATER Co-Offensive Line

Pro Football Hall of Fame offensive lineman Jackie Slater joined the Raiders as co-offensive line coach this past February. Although 2006 will be Slater's first season as an NFL assistant coach, he has been involved in tutoring offensive line techniques through a series of seminars for the past decade. The Jackson, Miss. native was drafted 86th overall in the third round in 1976 by the Los Angeles Rams. Slater played his entire



20-year career with the Rams, playing 19 seasons in Los Angeles (1976-94) and one in St. Louis (1995). Slater played in 259 games from 1976-94, the most ever by an offensive lineman upon his retirement. In 1992, Slater was named the Rams Most Valuable Player. His 20 seasons with one team is still an NFL record. Slater was selected to play in seven Pro Bowls, his first in 1983, and played in Super Bowl XIV. In 2001, Slater was inducted in the Pro Football Hall of Fame. Slater played college football for Jackson State University from 1973-76 and was a teammate of the late Walter Payton. He was named All-American by the Pittsburgh Courier and also first team All-Black America his senior year. Slater played in the College All-Star Game as a senior and was the first recipient of Jackson State's Walter Payton Physical Fitness Award. Slater attended Wingfield High School in Jackson where he played basketball, football and ran track. Slater and his wife Annie have two sons: Matthew and David.

# JOHN SHOOP Tight Ends

ohn Shoop has a decade of NFL coaching experience, including three years as an offensive coordinator. He moves to coach tight ends for the Raiders after coaching quarterbacks in 2005, where he tutored a 3,000-yard, 20-touchdown passer (Kerry Collins, 3,759 and 20). The 36-year-old Shoop was quarterbacks coach for the Tampa Bay Buccaneers in 2004 after serving as offensive coordinator for the Chicago Bears (2001-03).



In his first season as offensive coordinator, Shoop helped Chicago win the NFC Central Division title with a 13-3 record. In addition, RB Anthony Thomas was Offensive Rookie of the Year after setting a team rookie record with 1,183 rushing yards. In 2002, the Bears offense produced a Pro Bowl wide receiver in Marty Booker, the first Chicago Pro Bowl wide receiver since 1971. Shoop was promoted to Bears offensive coordinator after spending 1999-00 as Chicago's quarterbacks coach. Before joining the Bears, Shoop spent four seasons with the Carolina Panthers, starting as offensive quality control assistant (1995-96) and was on the staff of the team that played in the 1996 NFC Championship Game. He was Carolina's quarterbacks coach from 1997-98. Shoop began his coaching career as a volunteer quarterbacks coach at Dartmouth in 1991 and was a graduate assistant at Vanderbilt from 1992-94, where he also earned a master's degree in Education. The Oakmont, Pa. native graduated from the University of the South, where he played quarterback for four seasons. Shoop and his wife, the Rev. Dr. Marcia Mount Shoop, have two children, son Sidney and daughter Elizabeth.

### DARRYL SIMS Assistant Defensive Line

arryl Sims is in his first season on the Raiders coaching staff. The former NFL first round draft choice briefly served as head coach of the NFL Europe's Cologne Centurions, before joining the Raiders coaching staff. Sims spent six seasons with the NFL Europe's Amsterdam Admirals, including two as defensive coordinator. He helped the team to a victory in World Bowl XIII against the Berlin Thunder in 2005. Sims was the 21st



overall player selected in the 1985 NFL Draft by the Pittsburgh Steelers. After playing 32 games at defensive end and posting three sacks for the Steelers, he joined the Cleveland Browns in 1987 and retired as a player in 1991. Sims joined the Admirals staff as defensive line coach in 2000 after serving as defensive line coach at University of Wisconsin-Oshkosh. He earned a promotion to defensive coordinator before the 2004 season. His wife's name is Carla.

# LORENZO WARD Assistant Defensive Backs/ Special Teams

orenzo Ward joins the Raiders after spending the past 15 seasons in the major college coaching ranks. Ward spent the past seven seasons as an assistant at Virginia Tech, overseeing cornerbacks and free safeties. With the Hokies, Ward coached five All-Big East players and one All-Atlantic Coast



Conference selection and produced a secondary that helped Virginia Tech finish among the national defensive leaders in five of the last seven seasons. In 2002, Tech led the NCAA Division I-A in interceptions (24). In 2000, Tech tied for third nationally in interceptions and in 2001, the Hokies ranked second in total defense and third in pass efficiency defense. Ward coached numerous NFL players — including Ike Charlton, Ronyell Whitaker, DeAngelo Hall and Jimmy Williams. He also coached at the University of Tennessee-Chattanooga (1994-98) and at Alabama, his alma mater (1991-93). He was named defensive coordinator at UT-Chattanooga in 1998 after serving as the Mocs running backs coach in 1997. An Alabama native, Ward starred for the Crimson Tide from 1986-90. He helped lead Alabama to a 33-15 record and a Southeastern Conference Championship. He was also tabbed Special Teams Player of the Year by The Sporting News in 1990 as the Tide's unit ranked No. 1 in the nation. Ward played on four bowl teams, helping lead Alabama to two Sun Bowl wins. Ward served two seasons as a graduate assistant at Alabama before spending one season as an assistant coach at Newnan High in Newnan, Ga. He joined the Tennessee-Chattanooga staff as the secondary coach in 1994. Ward graduated from Alabama in 1990 with a bachelor's degree in physical education. He and his wife Tara have one son, Lorenzo Jr.

#### RAIDERS PLAYER PERSONNEL

#### MICHAEL LOMBARDI Senior Personnel Executive

Ichael Lombardi is in his eighth year with the Raiders, having previously served as NFL Insider for the CBS football pregame show, "NFL Today." In 1997, Lombardi, 46, was a consultant with the Philadelphia Eagles, helping the club's player personnel department primarily in the evaluation of pro and college players. In 1996, Lombardi worked as an NFL draft analyst for ESPN. He spent nine years with Cleveland, originally join-



ing the Browns scouting staff in 1987. Two years later, he was promoted to pro personnel director and from 1993-96, was director of player personnel for the Browns. Lombardi spent three years in player personnel with the San Francisco 49ers after serving as defensive line coach and recruiting coordinator at the University of Nevada-Las Vegas from 1982-83. The Ocean City, N.J. native lettered in football and baseball at Valley Forge Military Academy in Wayne, Pa. He went on to attend Hofstra University, where he played football as a defensive lineman. Lombardi and his wife Millie have two sons, Mick and Matthew.

# ANGELO COIA Player Personnel

former NFL standout wide receiver, Angelo Coia is now in his 22nd season with the Raiders. Coia, 68, played in the NFL from 1960-66 with Chicago, Washington and Atlanta. He was a member of the Bears 1963 NFL Championship team. Coia was a football and track All-American at Northeast High in his native Philadelphia. He attended The Citadel before transferring to USC, where he was an all-conference wide receiver. He has one son.



# **TOM DELANEY**Player Personnel

om Delaney is in his seventh year with the Raiders. The Pleasanton, Calif. native holds a math degree from UC Davis. Prior to joining the Raiders, Delaney, 30, worked in asset management and as a financial analyst. His wife's name is Evelyn.




## **ED DODDS**Player Personnel

d Dodds is in his fourth year with the Raiders. Dodds, 26, has a degree in business marketing from Texas A&M-Kingsville. He was as a student coach at Texas A&M-Kingsville from 2000-03, serving one year as quality control assistant for the offense, then handling quality control on defense for two seasons. He was a four-year starter at H.M. King High School in Kingsville, Texas and a three-year all-district pick at guard and linebacker.



## **SEAN JONES**Player Personnel

ean Jones is in his second stint with the Raiders, having previously played for the Silver and Black. Jones played 13 NFL seasons, including his first four with the Raiders after being selected by the Silver and Black in the second round in 1984 out of Northeastern. He earned a Super Bowl ring after playing in Super Bowl XXXI. Jones garnered Pro Bowl honors in 1993 and his 113 career sacks place him 13th among the NFL's all-time



leaders. He played in 210 regular season games and missed only three games during his entire career. Jones has been closely associated with pro football since retiring in March 1997. A 1983 graduate of Northeastern University, Jones was a four-year letterman in football (1980-83), lettered for the school's lacrosse team as a freshman and senior and majored in marketing. Jones was inducted into the Northeastern University Hall of Fame in 1996. He was a four-letter winner in football. He also won letters in lacrosse as a freshman and senior. Jones was all-state as a senior at defensive end and fullback at Kimberly Academy in Montclair, N.J. He also was an All-State performer in lacrosse as a junior and senior, ran high hurdles in track and played basketball. His brother Max played linebacker with Birmingham in the USFL in 1984. Jones and his wife Tina have two children: son Dylan and daughter Daryn.

### **BRUCE KEBRIC**Player Personnel

Pruce Kebric is in his 26th year with the Raiders. He was assistant GM/player personnel director for the USFL's Oklahoma/Arizona Outlaws from 1983-86. From 1978-83, Kebric worked in player personnel for the Raiders. He spent 1972-77 as director of scouting for Houston Oilers. Kebric, 62, was an administrative assistant for San Diego from 1968-70. He was assistant SID at Stanford from 1965-66 and a researcher for the



NASA Space Center in 1969. He earned a political science degree from Stanford and a master's degree from San Diego State. He played basketball at Stanford and coached JV basketball as a senior. He and his wife Liz have two daughters.

#### JON KINGDON

#### Player Personnel

on Kingdon is in his 28th year with the Raiders. Kingdon, 53, received his bachelor's degree in English from Oberlin College in Oberlin, Ohio, where he played tight end. In addition, he was sports editor for the school newspaper. He has a master's degree in Sports Administration from the University of Massachusetts. Born in Brooklyn, N.Y., Kingdon grew up in Roslyn, N.Y. The Kingdon family includes wife Karen, daughter Kelly and son Stephen.



### MICKEY MARVIN Player Personnel

In the Raiders, first as a player and now as a scout. The Hendersonville, N.C. native played 11 seasons (1977-87) at guard for the Raiders, with starts in two Raider World Championship wins in Super Bowls XV and XVIII. Marvin was a three-year starter at Tennessee and an All-American in 1975. Marvin was an All-State lineman at Hendersonville and Brevard High Schools. Marvin and his wife Lisa, a former Raiderette, have one son and one daughter.



# KENT McCLOUGHAN Player Personnel

ent McCloughan is in his 41st season with the Raiders, first as a player and now as a scout. The Broken Bow, Neb. native began scouting in 1972 after retiring. He was a standout cornerback for the Raiders from 1965-70, earning All-AFL honors in 1966 and 1967 and played for the Raiders in Super Bowl II. He attended Nebraska, where he played offense and defense, leading the Big Eight in scoring as a senior.



McCloughan, 62, attended Broken Bow High and was All-State in basketball and All-America in both football and track and set a state record in the 220. McCloughan and his wife Elnora have three sons including David, who played in the NFL, and Scot, a player personnel executive for the San Francisco 49ers.



DAVID TURNER
PLAYER PERSONNEL



ART SHELL III
PLAYER PERSONNEL



MICHELLE MARTIN PLAYER PERSONNEL

#### RAIDERS MEDICAL STAFF

#### DR. ROBERT ALBO Medical Director

r. Robert Albo has been associated with the Raiders organization for five decades. Dr. Albo completed his undergraduate studies at the University of California at Berkeley, where he lettered in basketball, and received his medical degree from the University of California, San Francisco. Dr. Albo performed his residency training at the University of California Medical Center at San Francisco. He is currently the Clinical



Professor of Surgery at the University of California Medical Center at San Francisco. Dr. Albo is also a member of the American Board of Surgery and California Medical Association. Dr. Albo serves on the Committee for Young Surgeons and American College of Surgery. He is certified by the American Board of Surgery and the Fellow American College of Surgery. Dr. Albo also serves as the team doctor for the Golden State Warriors.

#### DR. WARREN KING Medical Consultant

r. Warren King, in his 11th year with the Raiders organization, earned his undergraduate degree from the University of Southern California. The Bay Area native completed his residency at the University of Southern California-Los Angeles County Medical Center. Dr. King completed his sports medicine fellowship with the Kerlan-Jobe Orthopedic Group in Inglewood, Calif. Dr. King is presently serving as orthopedic consultant for



professional baseball and hockey teams in the Bay Area — the San Francisco Giants and the San Jose Sharks. He was also an orthopedic consultant for the United States Olympic Soccer and the U.S. Rugby teams. Dr. King is presently in practice in the sports medicine department of the Palo Alto Medical Association in the Bay Area. He is a member of the American College of Sports Medicine, National Football League Team Physician's Association, Major League Baseball Team Physician's Society and the National Hockey League Team Physician's Society.

# **DR. WARREN STRUDWICK**Medical Consultant

r. Warren Strudwick is in his 11th year with the Raiders organization. Dr. Strudwick completed his undergraduate work at Brown University and received his medical degree from Howard University in Washington, D.C. Dr. Strudwick completed his residency at Stanford and his fellowship in France. Dr. Strudwick is presently in private practice in Oakland specializing in knee and shoulder injuries. Dr. Strudwick has also served as



orthopedic consultant for the Golden State Warriors, United States Track and Field Association as well as to the United States Boxing Association and the United States Weightlifting Association. In addition, he was a member of the United States Medical Team for the 1996 Olympic Games in Atlanta. Dr. Strudwick is a member of the Major League Baseball Team Physician's Society and the National Hockey League Team Physician's Society.

### **DR. STEPHEN CORDAY**Medical Consultant

r. Stephen Corday, who joined the Raiders medical staff in 1990, earned both his undergraduate and medical degrees from Stanford University. The Los Angeles native did his residency and fellowship at the UCLA Center for the Health Sciences. Dr. Corday is presently an assistant clinical professor at UCLA. Dr. Corday is also a research scientist and attending physician at both Cedars-Sinai and UCLA Medical Centers. In addition, Dr. Corday conducts a private practice in West Los Angeles.



### DR. FRED NICOLA Medical Consultant

r. Fred Nicola has been associated with the Raider organization since 1983. The Los Angeles native earned his undergraduate degree from UCLA and received his medical degree from Rush Medical School in Chicago. Dr. Nicola served his residency at UCLA and fellowship at Johns Hopkins Medical Center in Baltimore, Md. He previously served as chief of Orthopedic Clinical Services at Cedars-Sinai. He is presently in



private practice in West Los Angeles and is an attending orthopedic surgeon at both Cedars-Sinai and Century City Hospitals in Southern California. Dr. Nicola is a member of the Arthroscopy Association of North America, the National Football League Team Physician's Association and the American Society for Sports Medicine.

#### RAIDERS TRAINERS

# H. ROD MARTIN Head Trainer

A od Martin is now in his 27th year with the Raider organization and 10th as head trainer, having joined the Silver and Black as a trainer in 1980 after having served two years as an assistant trainer at the University of Maryland. Prior to that, Martin served one year at the University of Kentucky as a graduate assistant trainer. The 54-year-old native of Lawrenceberg, Ky. graduated in 1975 from Morehead State University in Kentucky



with a bachelor's degree in Recreation. In 1977, Martin received a master's degree in Education from Morehead State. Martin is a member of the National Athletic Trainers Association. Martin and his wife Donna have two children. Rodman and Jenna.

### MARK MAYER Trainer

ark Mayer is in his eighth year as a full-time trainer after previously serving as strength and conditioning assistant. The San Leandro native interned with the Raiders during training camp from 1995-97. Mayer, 35, attended Bishop O'Dowd High in Oakland and went on to earn a degree in Physical Education from the University of California, Davis. While at UC Davis, he served as a student trainer for the football, women's



basketball, baseball, softball and lacrosse teams. He is a member of the National Athletic Trainers Association. Mayer and his wife Kira have one daughter, Savannah.

### **SCOTT TOUCHET Trainer**

Cott Touchet is in his 12th season with the Raiders, having completed his master's degree requirements in Athletic Training from the University of Arizona in April, 1995. Touchet, 36, graduated with a bachelor's degree in Health Sciences from Lamar University in Beaumont, Texas in 1993, where he also served as a student athletic trainer for the football, baseball, volleyball and basketball teams. A native of Corpus



Christi, Texas, Touchet served athletic trainer internships during summer preseason training camp with the Washington Redskins in 1991 and during the 1992 season with the Dallas Cowboys. Touchet is a member of the National Athletic Trainers Association. The Touchet family includes wife Gloria, daughter Katrice, and two sons, Jordan and Wyatt.

#### RAIDERS FOOTBALL STAFF

## MATT CAPURRO Assistant to Head Coach

att Capurro is in his fourth year with the Raiders. Capurro, 25, was a coaches assistant during the 2002 season. The Bay Area native attended St. Vincents High School where he lettered in football and baseball. He earned a bachelor's degree in Business Administration from the University of San Francisco in 2003.



# PETE CARACCIOLO Football Operations

ete Caracciolo begins his ninth season with the Raiders. Caracciolo, 30, started with the Raiders video department before moving into Football Operations in 2004. He received his bachelor of science from Springfield College. The Oceanside, N.Y. native and his wife Maggie have two children, Mackenzie and Peter.



## **DAVE NASH**Video Director

ave Nash is now in his 22nd year with the Raiders. The Kingsport, Tenn. native graduated from El Dorado High School in Placentia, Calif. where he lettered in football as a running back and defensive back and in baseball as an infielder. Nash attended Fullerton College, where he majored in Communications. He also played on the baseball team at Fullerton College. Nash and his wife Cindy have twin sons.



# JIM OTTEN Video Operations

im Otten is now in his 21st year with the Raiders. Otten attended Bishop O'Dowd High School in Oakland, lettering three years in baseball. He also played baseball at Chabot College in Hayward as a first baseman and was team captain as a sophomore. His wife Fudgie is also employed by the Raiders.



#### JOHN OTTEN

#### **Video Operations**

ohn Otten is now in his 38th year with the Raiders and his 30th in a full-time capacity. The 49-year-old Oakland native attended Bishop O'Dowd High School in Oakland. He studied Computer Data Processing at Chabot College and at Cal State Hayward. At Bishop O'Dowd, Otten was a varsity quarterback for three seasons and threw the shot and discus in track. Otten and his wife Suzanne have one son.



#### BOB ROMANSKI

**Equipment Manager** 

ob Romanski is now in his 38th year with the Raiders and 25th in a full-time capacity. Romanski, 44, was a field house aide in 1969 before becoming a full-time equipment assistant in 1980. A graduate of Marina High in his hometown of San Leandro, Calif., Romanski and his wife Cecilia have one son, Lucas and one daughter, Abbey.



#### RICHARD ROMANSKI Assistant Equipment Manager


Richard Romanski is in his fifth decade with the Raiders, having joined the organization in 1963. During two years in the Army at Ft. Belvoir, Va., he was a quarterback and later a coach for Al Davis' outstanding service teams. The Milwaukee native was All-League his final two years at Messmer High in football, hockey, boxing, basketball and baseball. He was inducted into the school Hall of Fame in 2002. He was a Catholic All-America at St. Norbert College




and was inducted in the school's Hall of Fame in 1988. He taught and coached at a high school in Milwaukee following his Army tour of duty. Romanski has two daughters and two sons, including Bob, who is the Raiders equipment manager.



NICK BEACH FOOTBALL OPERATIONS



BILL HUGHAN STRENGTH & CONDITIONING ASSISTANT



**GEORGE JONES** CLUBHOUSE ASSISTANT



DANNY MOLINA
EQUIPMENT ASSISTANT



CHRIS PEARSON STRENGTH & CONDITIONING ASSISTANT




RICH ROSE FOOTBALL OPERATIONS

#### RAIDERS BUSINESS STAFF

# AMY TRASK Chief Executive

my Trask is now in her 19th season with the Raiders. Trask holds a bachelor's degree in Political Science from the University of California at Berkeley and a Juris Doctorate from the University of Southern California. Trask is the club's Chief Executive and oversees business operations for the Silver and Black. Her husband's name is Rob.





LANGSTON ADAIR
TICKET SALES REPRESENTATIVE



JOHN ANDREWS RAIDER IMAGE



JILL ARONOFF RAIDER IMAGE



FRANCISCO ASCENCIO
TICKET SERVICE REPRESENTATIVE



MARC BADAIN FINANCE



KRISTI BAILEY
ADMINISTRATION



KRIS BAYLISS RAIDER IMAGE



**JEFF BIRREN**GENERAL COUNSEL



TOM BLANDA FINANCE/TECHNOLOGY



**ROSIE BONE** YOUTH INITIATIVES



MORRIS BRADSHAW SENIOR ADMINISTRATOR



ETHEL BRUAL
TICKET SERVICE REPRESENTATIVE



JOVY BURGOS RAIDER IMAGE



JAY CAMPBELL LUXURY SUITES



MICHAEL CAMPBELL MARKETING



**DAVE CARY**BROADCASTING



CLAYTON CASEY
TICKET SALES REPRESENTATIVE



MOSES CATHEY
TECHNOLOGY



TERESA CETRARO RAIDER IMAGE



JAY CHESS
TICKET SALES REPRESENTATIVE



GEMMA CONCEPCION RAIDER IMAGE



VITTORIO DEBARTOLO BROADCASTING



JARROD DILLON TICKET SALES DIRECTOR



PETER EIGES TICKET MANAGER



MATT FAHR
TICKET SALES REPRESENTATIVE



CAITLIN FIANDT
PREMIUM SALES REPRESENTATIVE



SCOTT FINK
COMMUNITY INITIATIVES/
BUSINESS AFFAIRS



DAWN FRENCH MARKETING



CHRIS GARGANO
BROADCASTING DIRECTOR



**ARTIE GIGANTINO**SENIOR ADMINISTRATOR



GIGI GILLARD
TICKET SERVICE REPRESENTATVE



JENNIFER HAMILTON
TICKET SERVICE REPRESENTATIVE



JOHN HERRERA SENIOR EXECUTIVE



PATTY HERRERA MULTI-CULTURAL INITIATIVES DIRECTOR



BENNY HONG TECHNOLOGY



MICHAEL JACOBSON RAIDER IMAGE



COURTNEY JEFFERIES
TICKET SERVICE REPRESENTATIVE



KEVIN KIMBALL MARKETING



JERRY KNAAK
INTERNET DIRECTOR



KAREN KOVAC RAIDERETTE DIRECTOR



SHONA LAURITANO
TICKET SERVICE REPRESENTATIVE



MICHELLE MCGEE
TICKET SALES REPRESENTATIVE



DONNA MENDOZA ADMINISTRATION



BRIAN MORAN RAIDER IMAGE



CHERYL NICHOLS
SPECIAL PROJECTS



JIM OTTO SPECIAL PROJECTS



**DAVID PAGE**RAIDER IMAGE




PANOS PAPPAS
TICKET SERVICE REPRESENTATIVE



MATTHEW PASCO TECHNOLOGY



CAROLYN PAUL ADMINISTRATION



DEREK PERSON FINANCE



BRIAN PROCTOR
PUBLIC RELATIONS



CRAIG PURCELL
MARKETING & BUSINESS
DEVELOPMENT DIRECTOR



ANDREW RENTMEESTER
CRM MANAGER



JEFF ROMANSKI RAIDER IMAGE



MARK SHEARER RAIDER IMAGE



MATT SHEARER
TICKET SALES REPRESENTATIVE



KEVIN SINCLAIR
TICKET SALES REPRESENTATIVE



JHMICHEA SNYDER
TICKET SALES REPRESENTATIVE



ANDREA STAMPS
LUXURY SUITES



ROB SULLIVAN
TICKET SALES & OPERATIONS
SR. DIRECTOR



MONIKA SWEETWYNE
ADMINISTRATION



KARLA TAI RAIDER IMAGE



KRISTINA TAYLOR
TICKET SERVICE REPRESENTATIVE



MIKE TAYLOR
PUBLIC RELATIONS DIRECTOR



PAUL TAYLOR RAIDER IMAGE



ELENA VALENZUELA INTERNET/MULTI-CULTURAL INITIATIVES



PAT VALERIO ADMINISTRATION



RACHEL VENRICK LUXURY SUITES



**DAN VENTRELLE**LEGAL COUNSEL & OPERATIONS




ED VILLANUEVA FINANCE



TOM YBARRA
TICKET SALES REPRESENTATIVE

# 2006 RAIDERS VETERANS



### **AMES** DKISSON

230

**BORN: 1/11/80 RAIDERS: 1** 

6-5

NFL: 1


COLLEGE: SOUTH CAROLINA

Signed by the Raiders as a free agent in November, 2003.

PRO: Versatile young player who made the transition to tight end...2005: Spent the majority of the season on the practice squad before being elevated to the active roster for the season finale...(12/31) vs. NYG: Inactive...2004: Spent training camp with the Raiders before being waived before the start of the regular season...Resigned to the practice squad (11/24)...Allocated to NFL Europe by the Raiders and selected by Cologne...Caught 11 passes for 156 yards and a touchdown...2003: Entered NFL in 2003 as undrafted rookie free agent with Cincinnati, waived before the start of the regular season...Signed to Raiders practice squad (11/24) and spent the remainder of the season in Oakland.

**COLLEGE:** Caught nine passes for 112 yards and one touchdown in five games as a senior at South Carolina...Redshirted in junior season due to injuries after appearing in two contests...Played in 12 games, catching 17 passes for 227 yards, averaging 13.4 per catch, as a sophomore...Also ran track for the Gamecocks...Earned Junior College All-America honors at Kemper Military (Mo.), after catching 59 passes for 1,375 yards and seven touchdowns...Against Northeast Oklahoma, caught seven passes for 256 yards and two scores.

PERSONAL: Played one year of football at Ritenour High School in his hometown of St. Louis, earning all-state honors as a kickoff returner... Also played basketball... Competed in track as sprinter on U.S. Junior Olympic Team.



# COURTNE NDERSON 83

6-6 270

**RAIDERS: 3** 

**BORN: 11/19/80** 

NFL: 3

**COLLEGE: SAN JOSE STATE** 

Raiders 7th round pick in 2004.

PRO: Has been a key contributor in each of his first two professional seasons...Has played in 23 games with 17 starts and caught 37 passes for 478 yards and four touchdowns...2005: Played in 14 league games, starting 13...Improved on a standout rookie campaign, catching 24 passes for 303 yards and three touchdowns, including two scores in the season opener...Registered his first career 100yard game at Philadelphia...(9/8) @ NE: Started at TE, caught three passes for 18 yards...Two of his three catches went for touchdowns, first scoring from two yards to cap the opening drive of the season, then hauling in a five-yard touchdown pass in the back of the end zone in the fourth quarter...(9/18) vs. KC: Started at TE...(9/25) @ PHI: Started at TE and led the offense with 100 receiving yards on five catches, both career highs...Also had the longest catch of the day with a 36yard reception...(10/2) vs. DAL: Started at TE and caught two passes for 32 yards...(10/16) vs. SD: Started at TE and aided the offense with two catches for 14 yards...(10/23) vs. BUF: Started at TE...(10/30) @ TN: Started at TE...(11/6) @ KC: Started at TE and caught a pair of 13-yard passes...(11/13) vs. DEN: Played at TE and caught one pass for 18 yards...(11/20) @ WAS: Started at TE and recorded 15 yards on two catches...(11/27) vs. MIA: Started at TE and caught five passes for 50 yards...(12/4) @ SD: Started at TE, scoring the team's only touchdown on a 16vard reception in the second quarter...(12/11) @ NYJ: Started at TE and caught one pass for 14 yards...(12/18) vs. CLE: Started at TE...Inactive for the last two contests of the year...2004: Played in nine league games as a rookie, starting four...Finished his rookie campaign with 13 catches for 175 yards and one touchdown...Until suffering a knee injury in Week 9 at Carolina (11/7), led all rookie TEs in receptions and receiving yards...(9/12) @ PIT: Made his NFL regular season debut, catching one pass for 13 yards...Also played on special teams...(9/19) vs. BUF: Lined up at FB and TE and played on special teams...(9/26) vs. TB: Played TE, catching one pass for eight yards...Also played on special teams...(10/3) @ HOU: Played TE, catching three passes for 37 yards...Also played on special teams...(10/10) @ IND: Made first career start at TE and caught first career touchdown, a 21-yarder...Finished with three receptions for 38 yards...Also played on special teams...(10/17) vs. DEN: Started at TE, catching two passes for 34 yards...Also played on special teams...(10/24) vs. NO: Started at TE, catching two passes for 17 yards...(10/31) @ SD: Played at TE, catching one pass for 28 yards...(11/7) @ CAR: Started at TE...Inactive or did not play in final seven league games after suffering injury...Raiders seventh round pick (245th overall) in 2004 Draft.


**COLLEGE:** Shared tight end duties as a junior for San Jose State before taking over the starting job in 2003...In 23 games with the Spartans, hauled in 36 passes for 477 yards (13.3 avg.) and seven touchdowns...Began his collegiate career at Contra Costa College, where he lined up at wide receiver before moving to defensive end, then back to offense as a tight end at San Jose State...Sociology major.

**PERSONAL:** Attended Richmond (Calif.) High and played quarterback, wide receiver and outside linebacker...In 1998, caught 50 passes for 1,005 yards and scored 12 touchdowns to earn all-state honors...Also lettered in basketball and track...All-league choice in basketball, adding all-league honors as a sprinter in track...Born in Greenville, Texas.

			RECI	EIVING					
YEAR	TEAM	GP	GS	NO	YDS	AVG	LG	TD	
2004	OAK	9	4	13	175	13.5	28	1	
2005	OAK	14	13	24	303	12.6	36	3_	
NFL TO	TALS	23	17	37	478	12.9	36	4	

#### CAREER SINGLE GAME HIGHS

Receptions: 5, twice, last (11/27/05) vs. MIA Receiving Yards: 100 (9/25/05) @ PHI Receiving Touchdowns: 2 (9/8/05) @ NE Longest Reception: 36 (9/25/05) @ PHI



# NNAMDI ASOMUGHA 21 CB

BORN: 7/6/81

6-2

210

RAIDERS: 4

NFL: 4

**COLLEGE: CALIFORNIA** 

Raiders 1st round pick in 2003.

PRO: Raiders top pick in 2003 who has merged as a key member of the Silver and Black defense...Has played in 47 league games with 24 starts at both corner and safety in three pro seasons...2005: Started all 16 games at cornerback and recorded 60 tackles, including 55 solos, from his CB position and led the team with 14 passes defensed...Set a career high with three pass deflections in Week 3 at Philadelphia and tied it in Week 8 at Tennessee...(9/8) @ NE: Started at CB and registered eight tackles, including seven solo stops...Also played on special teams...(9/18) vs. KC: Started at CB and contributed two solo tackles...Also played on special teams...(9/25) @ PHI: Started at CB and recorded three tackles, all of them solo stops, and registered three passes defensed...Also played on special teams...(10/2) vs. DAL: Started at CB, registering four solo tackles...Also played on special teams...(10/16) vs. SD: Started at CB. contributing three solo tackles and assisted on another...Also played on special teams...(10/23) vs. BUF: Started at CB and registered three solo tackles and had one pass defensed...Also played on special teams...(10/30) @ TN: Started at CB and recorded one tackle and three passes defensed...Also played on special teams...(11/6) @ KC: Started at CB and registered five tackles (all solo) and a pass defensed...(11/13) vs. DEN: Started at CB, contributing four solo tackles...Also played on special teams...(11/20) @ WAS: Started at CB, tallying five solo tackles and assisting on another...Had one pass defensed...Also played on special teams...(11/27) vs. MIA: Started at CB and registered a pair of solo tackles...Also played on special teams...(12/4) @ SD: Started at CB, registering five tackles, all of them solo stops, and one pass defensed...Also played on special teams...(12/11) @ NYJ: Started at CB, contributing four solo tackles...Also played on special teams...(12/18) vs. CLE: Started at CB, tallying three solo tackles and one pass defensed...Also played on special teams...(12/24) @ DEN: Started at CB, recording four total tackles, three of them solo stops, and one pass defensed...Also played on special teams...(12/31) vs. NYG: Started at CB, registering a pair of solo tackles and two passes defensed...Also played on special teams...2004: Played in all 16 games, starting seven...Totaled 39 tackles on defense, including 33 solo stops...Notched the first sack of his career in Week 2 against Buffalo...Recorded three pass deflections and forced an interception in Week 16 at Kansas City...(9/12) @ PIT: Played at CB and on special teams...Recorded one special teams tackle...(9/19) vs. BUF: Played at CB, making two tackles, and teamed with DE Tyler Brayton on a sack for an 8-yard loss...Also played on special teams...(9/26) vs. TB: Played at CB, recording three tackles and one pass defensed...Also played on special teams...(10/3) @ HOU: Started at SS when team opened in "nickel" package, recording two tackles...Also played on special teams...(10/10) @ IND: Played at CB, making two tackles...Also played on special teams...(10/17) vs. DEN: Played at CB, making one tackle...Also recorded a tackle on special teams...(10/24) vs. NO: Played at CB, making one tackle...Also played on special teams...(10/31) @ SD: Started at SS, making six tackles...Also recorded one tackle on special teams...(11/7) @ CAR: Started at CB, making two tackles...Recorded his first career blocked punt in the first quarter, setting up a

touchdown...(11/21) vs. SD: Played at CB and on special teams...(11/28) @ DEN: Started at CB when the team opened in a "dime" package and recorded two tackles...Also played on special teams...(12/5) vs. KC: Played at CB, making one stop...Recorded one pass defensed as he jarred the ball out with a vicious hit in the second quarter...Also played on special teams...(12/12) @ ATL: Played at CB and on special teams...(12/19) vs. TN: Started at CB, making nine tackles — all solo stops...Also recorded a tackle on special teams...(12/25) @ KC: Started at CB, making five tackles...Forced an interception on the second play of the game when he hit the Chiefs WR as the ball arrived, causing the ball to bounce up and into the arms of Brayton...Also played on special teams...(1/2/05) vs. JAX: Started at CB, making three tackles, all solo stops, and one pass defensed... Also played on special teams...2003: Played in 15 league games with one start at FS...Tallied 25 tackles on defense, three stops and a fumble recovery on special teams...(9/7) @ TN: Inactive...(9/14) vs. CIN: Played at CB for the first time in his pro career and made four tackles...Played on special teams...(9/22) @ DEN: Played at DB and on special teams...(9/28) vs. SD: Played at CB and on special teams, making one stop...(10/5) @ CHI: Played on special teams, making one stop...(10/12) @ CLE: Played at DB, making two stops and also played on special teams...(10/20) vs. KC: Played at DB and on special teams, making one stop...(11/2) @ DET: Played on special teams, recovering one fumble...(11/9) vs. NYJ; Played at DB, making two stops...Also played on special teams...(11/16) vs. MIN: Played at DB and on special teams...(11/23) @ KC: Played at DB, making three tackles...Also played on special teams...(11/30) vs. DEN: Made his first career start at FS, making four stops...(12/7) @ PIT: Played at DB, making two stops...Also played on special teams...(12/14) vs. BAL: Played at DB, making four tackles and played on special teams...(12/22) vs. GB: Played at CB, making three tackles...Also played on special teams...(12/28) @ SD: Played at DB, making two tackles...Played on special teams...Selected in the first round (31st overall) in the 2003 Draft.

COLLEGE: Finished his career with 187 tackles (133 solos), three sacks, 19 stops behind the line of scrimmage, seven interceptions for 134 yards in returns, 15 pass deflections, two fumble recoveries and a forced fumble in 41 games...Returned three interceptions for touchdowns...As a senior, finished fourth on the team with 53 tackles (42), including five stops for losses of 21 yards...Gained 85 yards on three interception returns and led the team with 10 pass deflections...Caused a fumble and recovered two others...Batted away a pass and returned an interception 85 yards for a touchdown vs. Arizona State...Recorded 54 tackles (40) with three interceptions for 11 yards in returns and a pass deflection and had seven stops for losses of 15 yards as a junior free safety...Also blocked a field goal attempt vs. Arizona...Collected seven tackles (five), including two stops for minus-3 yards and picked off two passes, returning one 16 yards for a touchdown in the Big Game against Stanford...As a sophomore, started at free safety, leading the team with 76 tackles (48), including three sacks for minus-16 yards and seven stops for losses of 31 yards...Returned an interception 31 yards and deflected five passes...Caused and recovered a fumble...Earned Pac-10 Conference Defensive Player of the Week honors as he returned an interception 31 yards for a touchdown. deflected two passes and totaled seven tackles (four) vs. UCLA...Saw action in eight games as a freshman reserve safety...Recorded four tackles (three)...Business Management major.

**PERSONAL:** One of the nation's most highly recruited defensive backs in 1999 as a senior at Narbonne High School in Los Angeles...First team all-state selection by Student Sports Magazine and one of the Top-20 defensive backs in the country by Super Prep as a member of its All-American team...Finished his senior year with 86 tackles and seven interceptions, returning one 98 yards for a school record...Caused eight fumbles and recovered six others as a senior...Also returned

two kickoffs and one punt for touchdowns...Had 23 receptions for 408 yards and six touchdowns on offense...Saw action at quarterback, completing 14-of-22 passes for 192 yards and two scores...Played in the California-Texas Shrine All-Star Game...Also a standout basketball player who earned all-league honors as a junior and senior guard...His Nigerian name means "Jesus Lives"...Older brother, Chijioke, was a cornerback at Stanford...His cousin is former California teammate Joseph Echema...Also a cousin of former Cal receiver Iheanyi Uwaezuoke...Born in Lafayette, La., raised in Los Angeles.

YEAR	TEAM	GP	GS	SACKS	YDS	FF	FR	INT	YDS	PD
2003	OAK	15	1	0	0	0	0	0	0	0
2004	OAK	16	7	0.5	8	0	0	0	0	3
2005	OAK	16	16	0	0	0	0	0	0	14
NFL TOTALS		47	24	0.5	8	0	0	0	0	17

#### CAREER SINGLE GAME HIGHS

Tackles: 9 (12/19/04) vs. TN

Passes Defensed: 3, twice, last (10/30/05) @ TN

Sacks: 0.5 (9/19/04) vs. BUF



### BRAD BADGER

**COLLEGE: STANFORD** 

6-4 320

BORN: 1/11/75 6-4 32 RAIDERS: 5 NFL: 10

Washington 1997-99, Minnesota 2000-01 Signed by Raiders as a free agent in April, 2002.

PRO: Versatile performer capable of playing either guard or tackle...Has played in 126 league games with 63 starts since entering the NFL...2005: Saw action in all 16 league games, starting eight at LG...Also saw action as an extra tight end and on special teams...Moved into the starting lineup in Week 8 at Tennessee...(10/30) @ TN: Made first start of the season at LG and helped the offense amass over 300 yards...(11/6) @ KC: Started at LG and played on special teams...(11/13) vs. DEN: Started at LG and gave the QB time to throw for 310 yards...Also played on special teams...(11/20) @ WAS: Started at LG and played on special teams...(11/27) vs. MIA: Started at LG and paved the way for RB LaMont Jordan to rush for 97 yards and a pair of touchdowns...Also played on special teams...(12/18) vs. CLE: Started at LG, helping Jordan rush for over 130 yards...Also played on special teams...(12/24) @ DEN: Started at LG and contributed on special teams...(12/31) vs. NYG: Started at LG, giving the QB time to pass for 331 yards and three touchdowns...Also played on special teams...2004: Played in all 16 league games, starting the final 11...Entered the starting lineup in Week 5 at Indianapolis at RG and started the next two games there before switching to LG for the final eight games of the season...(10/10) @ IND: Made first start of the season at RG and played on special teams...(10/17) vs. DEN: Started at RG and played on special teams...(10/24) vs. NO: Started at RG and gave the QB time to throw for 350 yards...Also played on special teams...(11/28) @ DEN: Started at LG, helping the QB pass for over 330 yards...Also recorded one tackle on special teams...(12/5) vs. KC: Started at LG, helping the QB throw for over 340 yards...Also played on

special teams...(12/12) @ ATL: Started at LG, helping the team rush for over 130 yards...Also played on special teams...(12/19) vs. TEN: Started at LG, helping the QB throw for over 370 yards and five touchdowns...Also played on special teams...(1/2/05) vs. JAX: Started at LG and helped pave the way for RB Zack Crockett to rush for over 130 yards...2003: Played in all 16 league games with 11 starts (six at LG and five at RG)...(10/12) @ CLE: Made his first start as a Raider at RG...(10/20) vs. KC: Started at RG...(11/2) @ DET: Started at LG...(11/9) vs. NYJ: Started at LG, helping the team rush for 169 yards...(11/16) vs. MIN: Started at LG, helping the team rush for 191 yards...Also played on special teams...(11/23) @ KC: Started at LG, helping the team rush for 166 yards...(11/30) vs. DEN: Started at LG...(12/7) @ PIT: Started at RG...(12/14) vs. BAL: Started at RG...(12/22) vs. GB: Started at LG...(12/28) @ SD: Started at RG...2002: Played in seven league games for the Silver and Black after signing with the team in 2002...Saw action on the offensive line and as an extra TE in short yardage situations...Also played on special teams...(9/8) vs. SEA: Played as an extra TE and on special teams...(9/15) @ PIT: Played as an extra TE and on special teams...(9/29) vs. TN: Played at T and on special teams...(10/6) @ BUF: Played as an extra TE in short vardage and on special teams...(10/13) @ STL: Played as an extra TE in short yardage and on special teams...(10/20) vs. SD: Played at G, as an extra TE and on special teams...(10/27) @ KC: Played on special teams...(11/3) vs. SF: Dressed, but did not play...Inactive for final eight regular season games...Postseason: (1/12) vs. NYJ: Inactive...(1/19) vs. TN: Inactive...Super Bowl XXXVII (1/26) vs. TB: Played on special teams...2001: Played in 13 league games with 12 starts at tackle for Minnesota...Inactive for three games during the season...Helped the team rush for over 1,600 yards and averaged 4.3 yards per attempt, tied for third-best in the NFC...Blocked for a passing offense that ranked seventh in the NFL...2000: Played in all 16 regular season games, as well as the Divisional Playoff game vs. NO (1/6)...Played left guard in the season opener vs. CHI (9/3)...Split time at left guard vs. MIA (9/10) and at NE (9/17)...Played right guard at CHI (10/15)...Saw time at right tackle at IND...Regular player on both field goal and extra point protection teams...Signed with the Vikings as a restricted free agent in April... 1999: Played in 14 games for the Redskins, making four starts...Part of wedge for the kickoff return teams, making several key blocks...Saw limited time at guard in the first eight weeks of the season before cracking the lineup at PHI (11/14) at LG...Started the following week vs. NYG (11/21), vs. AZ (12/12) and at IND (12/19)...Inactive for the last two games of the season due to an ankle injury... 1998: Started in all 16 games for the Redskins and played in all but three offensive plays all season... Made the switch from left guard to left tackle before the season...Started the first 10 games at left tackle, but was forced to move to right guard the following week vs. AZ (11/22) because of injuries to the rest of the line... Moved back to left guard the next week at OAK (11/29), where he stayed for the remainder of the season...1997: Played in 12 of 16 games during his rookie season with two starts...Started his first NFL game in Washington's season opener vs. CAR (8/31) in which the running game pumped out 198 yards on the ground... Was a regular on the kickoff return unit... Reserved to a back-up role for the remainder of the season until week 17 vs. PHI (12/21), when he played almost the entire game...Entered the NFL as a fifth round draft pick (162nd overall) in 1997 by Washington.

**COLLEGE:** Named All-Pac 10 first team as a senior, starting every game at right guard for Stanford... Started final 34 of 35 college games...Started every game for the Cardinal as a sophomore and earned second team All-Pac 10 honors...Moved from tight end to center in midseason as a freshman and then moved to offensive guard in spring drills before his sophomore year...Has a degree in Political Science.

**PERSONAL:** An All-American selection at Corvallis High School and rated Oregon's best prospect by Tom Lemming's Prep Football Report...In six games as

a senior tight end, he had 12 receptions for 260 yards and three touchdowns...As a junior, he earned honorable mention all-state honors, catching 18 passes for 252 yards and a score...Also lettered in baseball and basketball...Named honorable mention all-state in basketball as a junior and first team all-state in his senior year at center...Married with one daughter.



### TYLER BRAYTON

91 DE

280

BORN: 11/20/79 RAIDERS: 4 6-6

NFL: 4

COLLEGE: COLORADO

Raiders 1st round pick in 2003.

PRO: Versatile defender who has played in 47 league games with 34 starts and recorded six sacks in three seasons...Also has one career interception...Has started at both defensive end and linebacker...Named to the 2003 Pro Football Weekly/Professional Football Writers of America All-Rookie Team...2005: Played in all 16 contests at OLB, starting three...Moved into a reserve role when the defense began using the "nickel" package as a base formation midway through the season...Recorded one sack for an 11-yard loss in Week 8 at Tennessee...Notched his first career forced fumble on the play...Totaled 13 tackles, including 11 solo stops...(9/8) @ NE: Started at OLB and recorded one tackle in the season opener...(9/18) vs. KC: Played at OLB and assisted on one tackle...Also played on special teams...(10/2) vs. DAL: Started at OLB, registering one solo tackle...Also played on special teams...(10/16) vs. SD: Played at LB and contributed two solo tackles...Also played on special teams...(10/23) vs. BUF: Started at OLB, recording one solo tackle and another on special teams...(10/30) @ TN: Played at DE and LB and registered his first sack of the season, dropping the Tennessee QB for an 11yard loss and forcing a fumble...Also played on special teams...(11/6) @ KC: Played at LB and DE...Recorded one tackle on special teams...(11/13) vs. DEN: Played at LB and recorded one solo tackle...(11/20) @ WAS: Played at DE and also on special teams...(11/27) vs. MIA: Played at LB and DE, recording two solo tackles...Also played on special teams...(12/4) @ SD: Played at LB and recorded two solo tackles...Also played on special teams...(12/18) vs. CLE: Played at LB, contributing one solo tackle...Also played on special teams...(12/31) vs. NYG: Played at LB...Also played on special teams, contributing one solo tackle...2004: Started 15 league games at DE and OLB...Recorded 45 tackles (37 solo), 2.5 sacks, seven passes defensed and made his first career interception in Week 16 at Kansas City...(9/12) @ PIT: Started at OLB, making four tackles and one sack for minus-6 yards...Also recorded two passes defensed...(9/19) vs. BUF: Started at DE, making seven tackles and a team-high 1.5 sacks for minus-5 yards...(9/26) vs. TB: Started at DE, recording five tackles and one pass defensed...(10/3) @ HOU: Started at DE, making three tackles...(10/10) @ IND: Started at DE, making three tackles...(10/17) vs. DEN: Started at DE, making two tackles...(10/24) vs. NO: Started at DE, making three tackles and two passes defensed...(10/31) @ SD: Started at DE, making two tackles...(11/7) @ CAR: Started at DE, making two tackles...(11/21) vs. SD: Started at OLB, recording four tackles and one pass defensed...(11/28) @ DEN: Started at DE, making four tackles...(12/5) vs. KC: Inactive...(12/12) @ ATL: Started at DE...(12/19) vs. TEN: Started at DE. making one tackle...Also played on special teams...(12/25) @ KC: Started at OLB, making four tackles...Recorded first career interception on the second play from scrimmage and returned the pick 24 yards to set up the first score of the game...Also recorded one pass defensed and played on special teams...(1/2/05) vs. JAX: Started at OLB, making one tackle...Also played on special teams...2003: Only defensive lineman to start in all 16 league games, all at DE...Named to the Pro Football Weekly/Professional Football Writers of America All-Rookie Team...(9/7) @ TN: Made first career NFL start at DE and made four tackles...(9/14) vs. CIN: Started at DE, making five stops...(9/22) @ DEN: Started at DE and made three stops...(9/28) vs. SD: Started at DE, making five tackles...(10/5) @ CHI: Started at DE and made three tackles, including his first career sack for 10 yards...(10/12) @ CLE: Started at DE, making three stops...(10/20) vs. KC: Started at DE and made three stops...(11/2) @ DET: Started at DE and made two tackles...(11/9) vs. NYJ: Started at DE, making two stops...(11/16) vs. MIN: Started at DE, making two tackles and had one pass defensed...(11/23) @ KC: Started at DE, making two tackles...(11/30) vs. DEN: Started at DE, posting a season and career-high nine tackles with a half-sack for no vards...(12/7) @ PIT: Started at DE and made six stops...(12/14) vs. BAL: Started at DE and recorded five tackles and one fumble recovery, the first of his career...(12/22) vs. GB: Started at DE, making two tackles with one sack for seven yards...(12/28) @ SD: Started at DE and made five tackles...Second of two first round (32nd overall) picks by Raiders in 2003 Draft.

COLLEGE: In 47 games at Colorado, recorded 152 tackles (99 solos) with 12.5 sacks for minus-94 yards, 25 stops for losses of 119 yards, 34 quarterback pressures, 17 third down hits, three fumble recoveries, three forced fumbles and six pass deflections...Recipient of the Buffalo Heart Award (team spirit)...All-Big 12 Conference second team pick by the league's coaches...Recipient of the Dave Jones Award (team's outstanding defensive player)...As a senior, started every game at strongside defensive tackle...Recorded 66 tackles (47) with seven sacks for minus-51 yards and 11 stops for losses of 59 yards...Had 10 third down hits and 14 quarterback pressures...Caused three fumbles and recovered two others...Had four pass deflections...Caused a fumble, deflected a pass, made 10 solo tackles with a 12-yard sack and had three stops for losses of 18 yards against Kansas...Against Texas Tech, recorded a sack for a 16-yard loss, causing a fumble on the play as he recovered the ball and advanced it 14 yards for a touchdown...Recovered a fumble and closed out his career with four assisted tackles in Alamo Bowl...As a junior starter at defensive end, earned All-Big 12 Conference honorable mention...Recipient of the Stavely Award (team's outstanding defensive lineman) for second straight year...Finished with 44 tackles (26), 4.5 sacks for minus-37 yards and seven stops for losses of 40 yards...Had four third down stops and eight quarterback pressures...Also deflected a pass...Made nine tackles (five) with a pair of third down sacks for minus-12 yards and two pressures against Kansas and registered five assisted tackles vs. Oregon in Fiesta Bowl...Won the Stavely Award as the team's top defensive lineman as a sophomore while seeing action at both weakside defensive tackle and strongside end...Recorded 28 tackles (17) with a six-yard sack and six stops for losses of 17 yards...Credited with four quarterback pressures and a fumble recovery...As a redshirt freshman in 1999, played in every game as a reserve defensive lineman and on special teams...Finished with 14 tackles (seven), a stop for a three-yard loss and eight quarterback pressures...Spanish major.

**PERSONAL:** As a senior at Pasco High in Washington, earned first team all-area honors at defensive end and was first team all-state at tight end... Winner of his team's Most Inspirational Award and also was a team captain... As a senior, he had 66 tackles, with 18 for losses — including 10 sacks — to go with three forced fumbles, three passes broken up, two fumble recoveries and an interception he returned for a touchdown... On offense (tight end and some fullback), he caught 15 passes for 290 yards and six touchdowns (he had two rushes for 20 yards)... As a junior, he was in on 83

tackles and had five quarterback sacks...In one game, he returned an interception for a touchdown and also caught a 65-yard touchdown pass for Pasco which went 10-1 his senior year...Lettered twice in basketball (center) and baseball (first baseman)...Grandfather, Bobo Brayton, lettered in both football and baseball at Washington State and was the Cougars long-time baseball coach (33 years)...Uncle, Fritz Brayton, played wide receiver at Washington State...Born in Richland, Wash.

YEAR	TEAM	GP	GS	SACKS	YDS	FF	INT	YDS	PD	
2003	OAK	16	3	2.5	17	0	0	0	1	
2004	OAK	15	15	2.5	11	0	1	24	7	
2005	OAK	16	16	1	11	1	0	0	0	
NFL TO	TALS	47	34	6	39	1	1	24	8	

### **CAREER SINGLE GAME HIGHS**

Tackles: 9 (11/30/03) vs. DEN Sacks: 1.5 (9/19/04) vs. BUF Interceptions: 1 (12/25/04) @ KC Passes Defensed: 2 (9/12/04) @ PIT Forced Fumbles: 1 (10/30/05) @ TN Fumble Recoveries: 1 (12/14/03) vs. BAL



### AARON BROOKS

6-4 NFL: 8 220

BORN: 3/24/76
RAIDERS: 1
COLLEGE: VIRGINIA

Green Bay, 1999; New Orleans, 2000-05.

Signed by Raiders as a free agent in March, 2006.

PRO: Productive veteran quarterback who has started 82 of his 85 NFL games played...Departed New Orleans as the all-time leader in touchdown passes with 120...Emerged as one of the NFL's top quarterbacks since 2001, with 98 touchdown tosses over that span and over 3,500 yards each season...Has engineered 16 game-winning drives in the fourth quarter or overtime, including five in 2004...2005: (9/11) @ CAR: Started at QB...18-of-24 for 192 yards...Rushed three times for 32 yards...(9/19) vs. NYG: Started at QB...27 of 45 for 375 yards with one TD and three interceptions...Carried three times for 10 yards...(9/25) @ MIN: Started at QB...12 of 32 for 199 yards with one TD and two interceptions...Rushed three times for 29 yards...(10/2) vs. BUF: Started at QB...15 of 26 for 172 yards...Rushed seven times for 33 yards and one touchdown...(10/9) @ GB: Started at QB...9 of 22 for146 yards and two interceptions...Rushed two times for 32 yards...(10/16) vs. ATL: Started at QB...22 of 33 for 259 yards with two touchdowns and one interception...Rushed three times for 28 yards...(10/23) @ STL: Started at QB...18-of 39 for 230 yards with two touchdowns and one interception...Rushed three times for 28 yards...(10/30) vs. MIA: Started at QB...14 of 31 for 181 yards and one interception...Rushed six times for 34 yards to lead the team...(11/6) vs. CHI: Started at QB...16 of 26 for 170 yards with one touchdown and two interceptions...Rushed three times for minus-six yards including a oneyard TD run in the fourth quarter...(11/20) @ NE: Started at QB...27 of 50 for 343 yards with two touchdowns and one interception... Moved past Archie Manning (115) to become the team's all-time leader in touchdown passes with 116...(11/27) @ NYJ: Started at QB...17 of 23 for 181 yards and three TDs...Passer rating was 136.1, his 24th career game with a rating of 100.0 or better...The 136.1 rating was the fourth-best of his career and the Saints were 17-7 when he has a 100.0 or better rating...(12/4)vs. TB: Started at QB...18 of 34 for 215 yards and four interceptions...(12/12) @ ATL: Started at QB...27 of 46 for 219 yards and one TD...Four carries for 24 yards...Dressed, but did not play in final three regular season contests...2004: Started all 16 games for the third straight year and took every offensive snap...Posted a 79.5 passer rating, the third-highest of his career for a complete season...Completed 309 of 542 passes for 3,810 yards, 21 touchdowns and 16 interceptions...Third on the team in rushing with 58 carries for 173 yards and a career-high four touchdowns...Eclipsed 1,000-yard rushing milestone at St. Louis in Week 3 on a key. 12-vard scramble in overtime to set up the game-winning field goal on the following play...In Week 2 vs. San Francisco, completed 25 of 34 for 279 yards and three touchdowns...Passer rating of 127.0 was the fourth-highest of his career and it was his 12th fourth quarter come-from-behind victory since joining the Saints...Earned the NFL's FedEx Air Player of the Week Award for his efforts...(9/26) @ STL: Connected on 24 of 41 attempts for 316 yards, with a TD, leading the 13th game-winning march of his career by driving New Orleans 38 yards on four plays in the last 24 seconds of regulation to set up a 31-yard field goal and send the game into overtime...On the Saints first possession of the extra period, completed three passes and added a 12-yard scramble to set up the game-winner...(10/24) @ OAK: Completed 23 of 39 for 282 yards and a touchdown, setting a club record with his 24th game of 250 or more passing yards...(11/14) vs. KC: Connecting on 15 of 27 for 259 yards, with a TD and an interception...(11/21) vs. DEN: Broke team single-game records for attempts (60) and completions (34)...Also tossed a touchdown and three interceptions and had a season-high 377 yards, the second-highest total of his career and tied Manning (377 at San Francisco, 12/7/80) for the second-most in club history...(12/5) vs. CAR: Threw 100th career TD in the second quarter...20 of 40 for 251 yards and three touchdowns, with two interceptions...(12/21) @ DAL: Became the first Saints QB to post four straight seasons with over 3,000 yards passing...Completed 18 of 31 for 252 yards, with a touchdown and two interceptions...(12/26) vs. ATL: Joined Manning as only the second passer in club history to record over 16,000 passing yards in Saints win over Falcons...Completed 12 of 24 for 227 yards and a TD with two interceptions...In the final four games — all New Orleans victories — Brooks completed 58 of 100 for 864 vards, with six touchdowns and four interceptions...Also rushed for 58 yards and a TD on 18 carries in that span...2003: Brooks continued to develop into one of the league's brightest young stars, starting all 16 games for the third straight season and completing 306 of 518 passes for 3,546 yards, with 24 TDs and eight interceptions...His QB rating of 88.8 was a career high, eclipsing the 85.7 posted in 2000...Also ranked second on the team with 175 yards rushing on 54 carries with two touchdowns...Did not throw an interception over the Saints final six games (206 attempts) — included in a stretch of 234 straight pass attempts to close the season without being picked off...Including 24 in 2003, a club-record 27 in 2002 and 26 TDs in 2001, his total of 77 scoring passes is the highest three-year total for a QB in franchise history...Had 3,721 yards of total offense (3,546 passing, 175 rushing), the sixth-highest total in franchise history...(9/7) @ SEA: In the season opener, completed 29 of 47 for 274 yards, with a TD and an interception...(9/14) vs. HOU: Led Saints to first victory of season, completing 18 of 27 for 189 yards and two touchdowns for a 111.5 passer rating...(9/21) @ TN: Posted second straight game with a passer rating of over 100 (104.4) by completing 15 of 23 for 185 yards and a TD...Added 15 rushing yards on four carries...(10/5) @ CAR: Completed 16 of 31 for 189 yards, with a touchdown and an interception...(10/12) vs. CHI: Saints earned second win of season as Brooks completed 14 of 29 for 153 yards with a pair of TDs...(10/19) @ ATL: Earned NFC Offensive Player of the Week honors following a sparkling performance...In the contest, Brooks was 23 of 30 for 352 yards and three TDs, posting a career-high 148.2 passer rating...Also set a career long with a 69-yard scoring toss in the opening guarter...(10/26) vs. CAR: Completed 20 of 33 for 187 yards, with two touchdowns and an interception...(11/2) @ TB: Led the Saints to third-straight victory over division rival Tampa Bay, completing 13 of 29 for 142 yards, with a TD and an interception... Connected on five straight tosses on New Orleans final drive, a 43-yard march that set up the game-winning, 47-yard field goal with 13 seconds remaining...(11/16) vs. ATL: Was 21 of 37 for 228 yards with two interceptions in an overtime victory...In the extra period, directed a 37-yard march in three plays to set up game-winning kick...(11/23) @ PHI: Was 24 of 39 for 287 yards and a TD...(11/30) @ WAS: Tied his career high with two rushing TDs (on six carries for 11 yards)...Led New Orleans on fourth quarter comeback for 11th time in his career...(12/7) vs. TB: In the rematch vs. the Buccaneers, was 20 of 30 for 238 yards and a TD...(12/14) vs. NYG: Had one of the best games of his career in prime time, earning NFC Offensive Player of the Week honors after completing 26 of 35 for 296 yards and a career-high five touchdowns...lt was his 20th regular season game with 250 yards or more passing and he moved into third in the team record books with 977 completions....Passer rating of 138.8 was the third-highest of his career...(12/21) @ JAX: 22 of 38 for 296 yards and two TDs, including career-long (at the time) 75-yard TD pass on lateral-filled final play...(12/28) vs. DAL: In season finale, completed 15 of 32 for 243 yards, including a career-long 76-yard TD pass in the second quarter...That play moved Brooks into second place in club record books with 86 career touchdown passes...2002: Started all 16 games and completed 283 of 528 passes for 3,572 yards...Threw a franchise-record 27 TDs along with 15 interceptions...His touchdown total eclipsed the mark of 26, previously reached by Brooks (2001) and Jim Everett (1995)...Also rushed 61 times for 256 yards...During the final six games of the season, he went 141 passing attempts without throwing an interception, including four consecutive games without a pick (12/1 vs. TB through 12/22 @ CIN)...One of only six Saints offensive players to start all 16 games...(9/8) @ TB: In the season opener, was 24 of 42 for 260 yards with two TD passes...(9/15) vs. GB: Led New Orleans to victory against his former team...Completed 16 of 28 passes for 217 yards and two TDs...(9/22) @ CHI: Engineered a comeback, completing 22 of 34 passes for 233 yards with three TDs, tying his career high for touchdown passes...(10/6) vs. PIT: In a 32-29 victory, was 13 of 23 for 205 yards and a TD...Also connected on a career-long 64-vard completion...(10/13) @ WASH: 12 of 23 for 205 yards with three TD passes, again equaling his career high for touchdown tosses...(10/20) vs. SF: Completed 23 of 35 for 254 yards with three TD passes in come-from-behind victory...Tied career-high for TD passes for second consecutive week and his one-yard TD run with 27 seconds remaining helped seal the 35-27 victory...The Saints trailed, 24-13, at the start of the fourth quarter...For his efforts, Brooks was named NFC Offensive Player of the Week...(10/27) vs. ATL: Recorded his third consecutive game with two or more touchdown passes with two scoring strikes...(11/10) @ CAR: Sparkled in come-from-behind win, completing 20 of 37 for 259 yards and one TD pass...His seven-vard scoring strike with 30 seconds remaining pushed the Saints ahead for good...(11/17) @ ATL: Was 20 of 31 for 279 yards and two TD passes...(11/24) vs. CLE: Completed four of five passes for 35 yards on a 12-play, 80-yard scoring drive to put the Saints within two points of Cleveland...Finished 23 of 40 for 318 yards in the losing effort...(12/1) vs. TB: Tossed two TDs in 23-20 victory...(12/8) @ BAL: Completed 9 of 25 passes for 123 yards, including a 28-yard touchdown pass in the first guarter...(12/15) vs. MIN: 21 of 33 for 255 yards and two TDs, including a 35-yard scoring pass to WR Jake Reed...(12/22) @ CIN: Connected for a 57-yard touchdown strike... 2001: Started

all 16 games and finished the season 312 of 558 (55.9) for 3,832 yards, with 26 TDs and 22 INTs...His passer rating was 76.4...Ranked third in the NFC in attempts, fifth in completions and third in yards gained...His 26 TD passes were fourth in the NFC and tied for fifth in the NFL...Ranked third in the NFL among QBs in rushing yards (358)...Completed passes to 12 different receivers during season...(9/9) @ BUF: In the season opener, was 18 of 29 passing for 209 yards with a career-high three TD passes...(9/30) @ NYG: Was 28 of 54 for 291 yards with one TD and one interception...(10/7) vs. MIN: Was 23 of 34 for 210 yards and one interception...(10/14) @ CAR: Completed 14 of 40 for 180 yards with two TD passes and one interception...Also had seven carries for 49 yards in the contest...(10/21) vs. ATL: Was 23 of 39 for 249 yards with a TD and an interception...(10/28) @ STL: 20 of 31 for 254 yards with three TD passes, then a career high...His 122.2 passer rating for the game was a career high at that time and he also moved into ninth place on Saints all-time passing yardage list...(11/4) vs. NYJ: Was 12 of 28 for 164 yards and two interceptions...Also rushed for 50 yards on eight attempts...(11/11) @ SF: Connected on 22 of 37 for 347 yards and two TD passes...His 63-yard completion to Willie Jackson was a career long at the time and his performance in the game moved Brooks into eighth place on Saints all-time passing yardage list (3,417)...(11/18) vs. IND: Enjoyed one of the best games of his career, going 19 of 22 for 249 yards and two TD passes...Also had four rushes for 26 yards, including a seven-yard touchdown burst...Set career highs with a 144.1 passer rating — the fourth-highest mark in Saints history — and an 86.4 completion percentage (third best in team history)...(11/25) @ NE: Was 16 of 39 for 307 yards, with a TD pass and two interceptions...His 65 yards rushing on seven attempts were a season high...During the game, Brooks moved into sixth place on the Saints all-time passing yardage list (3,973)...(12/2) vs. CAR: Was 26 of 40 for 330 yards with three TD passes — tying a career high at the time — and one interception...His 17-yard scoring pass to Joe Horn with 1:35 remaining in the third guarter completed a comefrom-behind 27-23 win in the fourth quarter...(12/9) @ ATL: Was 20 of 30 for 279 yards with one TD...(12/17) vs. STL: 23 of 40 for 269 yards with three TDs and two interceptions...(1/6/02) vs. SF: Was 21 of 33 for 119 yards and four interceptions in season finale...2000: After becoming starting QB following season-ending injury to Jeff Blake in Game 10, completed 113 of 194 passes for 1,514 yards, nine TDs and six interceptions and an 85.7 QB rating...Also had 41 rushes for 170 yards with two TDs...Ranked second in the NFC in fourth guarter passer rating (101.8)...Was the top-rated QB in the postseason (92.0), completing 46 of 77 passes for 561 yards, six TDs and three interceptions...Also was the Saints leading postseason rusher with 15 rushes for 55 vards...(11/19) vs. OAK: After seeing limited duty in Games 5 and 9, was thrust into action in Game 11, following Blake's first quarter injury...Was 14 of 22 for 187 yards, with two TD passes and one interception...(11/26) @ STL: Helped engineer a 31-24 win at the defending Super Bowl Champions...In the victory, was 17 of 29 for 190 yards with one TD pass and two interceptions...Also carried the ball seven times for 34 yards with two TDs and became only the third QB in NFL history to beat the defending Super Bowl Champs in first career start...(12/3) vs. DEN: Was 30 of 48 for 441 yards with two TD passes and two interceptions, setting a club record in passing yards...(12/10) @ SF: Helped Saints rebound with come-from-behind 31-27 win, completing 12 of 29 passes for 203 yards and two TDs and ran for 108 yards on 11 carries to set all-time record for a Saints quarterback...Became the first NFL QB to have a 400-yard passing effort and a 100-yard rushing game in the same season and only the sixth player to have both in a career...(12/17) vs. ATL: Was 24 of 35 for 285 yards in playoff-clinching 23-7 win...(12/24) vs. STL: Was 16 of 31 for 208 yards with two TD passes and one interception...Postseason: (12/30) vs. STL: In 31-24 NFC Wild Card victory, completed 16 of 29 for 266 yards with four TD passes and one interception...(1/6/01) @ MIN: In NFC Divisional Playoff, was 30 of 48 for 295 yards with two TDs and two interceptions...1999: Packers inactive third QB for all 16 games...Posted a 73.1 passer rating during the preseason, completing 5 of 11 attempts for 112 yards and a touchdown...Also rushed for 28 yards on eight carries...Selected in the fourth round (131st overall) by the Green Bay Packers in the 1999 Draft.

COLLEGE: Earned three letters (1996-98) and started final two seasons at Virginia... Finished among the top five in nearly every school career passing category... Departed ranked second in TD passes with 33 and was third all-time in passing yards (5.118), attempts (651), completions (357) and total offense (5.665 yards)...Held the school record with six career 300-yard passing games, including the single-game record of 390 yards, set in 1997 vs. Virginia Tech...Joined Shawn Moore as the only players in school annals to throw for 2,000 yards in more than one season (2.282 in 1997 and a career-best 2.319 in 1998)...Also rushed for 547 yards on 199 carries and scored 13 touchdowns...Started 23 consecutive games over the 1997-98 seasons, compiling a 16-7 record...Became the first Cavaliers quarterback in 30 years to start every contest in two straight seasons...Directed Virginia to a 9-3 record and a Peach Bowl appearance as a senior, completing 156 of a career-high 290 pass attempts with 12 TDs and nine interceptions...Also led Atlantic Coast Conference quarterbacks with five rushing TDs to go along with 227 yards on 84 carries...Threw for a season high 345 yards in 1998 victory over Virginia Tech while engineering the greatest comeback in school history...Threw a career-best 20 TD passes while being intercepted only seven times as a junior... Anthropology major.

**PERSONAL:** Team MVP his final two seasons at Homer L. Ferguson High in Newport News, Va....Lettered three times in football as a quarterback and free safety...Completed 268 of 481 passes (55.7) for 4,396 yards and 42 touchdowns in three seasons...Also rushed for 791 yards and eight TDs...Earned four letters in basketball, scoring 1,069 career points and earning first team all-district and team MVP honors as a senior...Lettered twice in baseball...Cousin of Atlanta Falcons QB Michael Vick...Married.

PASSING												
YEAR	TEAM	GP	GP	ATT	CMP	PCT	YDS	TD	INT	LG	<b>RATING</b>	
1999	GB	0	0	0	0	0	0	0	0	0	0	
2000	NO	8	5	194	113	58.2	1514	9	6	53	85.7	
2001	NO	16	16	558	312	55.9	3832	26	22	63	76.4	
2002	NO	16	16	528	283	53.6	3572	27	15	64	80.2	
2003	NO	16	16	518	306	59.1	3546	24	8	76	88.9	
2004	NO	16	16	542	309	57	3810	21	16	57	79.5	
2005	NO	13	13	431	240	55.7	2882	13	17	66	70	
NFL TO	TALS	82	2771	1563	56.4	19,156	120	84	76	79.7		
					RUSI							
		EAM	A	TT	YDS		AVG		LG		TD	
19		iB		0	0			0		0		
20		10		41	170		4.1		29		2	
20		10		80	358		4.5		26		1	
20		10		62	253		4.1		21		2	
20		10		54	175		3.2		15		2	
		10		58	173		3.0		15		4	
	2005 NO			45	28	1	6.2		22		2	
20	L TOTALS			40	1410		4.1		29		13	

#### CAREER SINGLE GAME HIGHS

Passing Attempts: 60 (11/21/04) vs. DEN
Passing Completions: 34 (11/21/04) vs. DEN

Passing Yards: 441 (12/3/00) vs. DEN
Passing TDs: 5 (12/14/03) vs. NYG
Longest Completion: 76t (12/28/03) vs. DAL

Highest Completion Percentage: 86.4 (11/18/01) vs. IND

**Rushing Attempts:** 12 (12/10/00) at SF **Rushing Yards:** 108 (12/10/00) at SF

Rushing Touchdowns: 2, twice, last (11/30/03) at WASH

Longest Rush: 29 (12/10/00) at SF



### DERRICK BURGESS

**56** DE

BORN: 8/12/78 RAIDERS: 2 6-2 260 NFL: 6

**COLLEGE: MISSISSIPPI** 

Philadelphia, 2001-04

Signed by the Raiders as a free agent in March, 2005.

**PRO:** Emerged as the most productive pass rusher in the NFL in his first season with the Raiders...Regarded among the top free agent signings in pro football in 2005...Has played in 45 league games with 27 starts in five seasons and has tallied 152 tackles (103 solos) and 24.5 sacks...Earned first career Pro Bowl nod in his first season in Oakland when he led the NFL in sacks with a franchise record 16.0, eclipsing Sean Jones' 15.5 in 1986...Became the first Raider to lead the league in sacks since the sack became an official stat in 1982...Set an NFL record for most games with multiple sacks by a veteran player in his first year with a new team, doing so six times... 2005: Joined the Silver and Black after helping Philadelphia reach the Super Bowl for the first time in 24 years, signing as a free agent on March 12...Played in all 16 games with 12 starts at DE and also played on special teams...Tallied 56 tackles, including 50 solo stops, 16 sacks, three forced fumbles and two fumble recoveries...Recorded a sack in 10 of the team's 16 contests...Named the AFC Defensive Player of the Month in October when he had two sacks in the Raiders first three games of the month...Won the organization's Commitment to Excellence Award for "The Player Who Best Exemplifies the Pride and Spirit of The Oakland Raiders" as voted on by team members...(9/8) @ NE: Made his Raiders debut at DE, registering two solo tackles...(9/18) vs. KC: Played at DE, recording five total tackles (four)...Had Raiders only sack for an eight-vard loss...(9/25) @ PHI: Made first start at DE, contributing two tackles, both of them solo stops...(10/2) vs. DAL: Played at DE, registering four solo tackles and a gamehigh two sacks for a loss of six vards...(10/16) vs. SD: Started at DE, contributing four solo tackles...Helped lead the defense with two sacks for a loss of 12 yards...(10/23) vs. BUF: Played at DE, leading the defense with two sacks for a loss of 26 vards and four solo tackles...Also had one tackle on special teams...(10/30) @ TN: Started at DE, assisting on one tackle...(11/6) @ KC: Started at DE and recorded one solo tackle and recovered a fumble...Fumble recovery was his first since his 2001 rookie season...(11/13) vs. DEN: Started at DE, contributing five total tackles, four of them solo stops, and forced a fumble in the fourth guarter...(11/20) @ WAS: Started at DE, tallying three solo tackles and forced and recovered one fumble...Registered two sacks for a loss of 17 yards, including one

with 17 seconds left in the game to seal the victory...Also had one tackle on special teams...(11/27) vs. MIA: Started at DE and recorded two solo tackles...Registered two sacks for the second consecutive week for a loss of eight yards...(12/4) @ SD: Started at DE, racking up six total tackles, five of them solo stops...(12/11) @ NYJ: Started at DE, registering six total tackles, four of them solo stops...Recorded two sacks for a loss of nine yards...(12/18) vs. CLE: Started at DE, recording four solo tackles and one sack for a loss of nine yards...(12/24) @ DEN: Started at DE, contributing four solo tackles and one sack for a loss of five yards...(12/31) vs. NYG: Started at DE, registering three solo tackles and one forced fumble...Sacked New York QB Eli Manning for a four-yard loss, breaking the team's all-time season sack record with 16...2004: Made 10 tackles (nine) and had team-leading three sacks in the postseason...Four career postseason sacks tied for first in Eagles history with Reggie White and Hugh Douglas...Played in 12 league games at DE, starting the first 11 contests of the season...Recorded 44 tackles (22) and 2.5 sacks... (9/12) vs. NYG: Started at DE in the season opener, his first game action since the first game of the 2002 season...Recorded two tackles and registered a half-sack...(10/3) @ CHI: Notched three solo stops, including an eight-yard sack...(10/24) @ CLE: Recorded three tackles and dropped Cleveland QB for a five-yard loss...(10/31) vs. BAL: Tallied three tackles, one pass defensed and five QB pressures as the defense held Baltimore to just 10 points...(11/7) @ PIT: Recorded a career-high 13 tackles, including six solo stops...Also knocked down a pass attempt and recorded one QB pressure...Inactive for final four games of the regular season, but returned for the playoffs...Received the 2004 Ed Block Courage Award for bouncing back from consecutive season-ending injuries in 2002 and 2003 to become a key member of the Eagles 2004 Super Bowl run...Postseason: Started all three playoff contests and led the team in sacks in the postseason with three...(1/23/05) vs. ATL: Started at DE in the NFC Championship Game and notched six tackles — all solo stops and tied a career high by sacking Atlanta QB Michael Vick twice for minus-14 yards...Named NFC Defensive Player of the Week for his performance...Super Bowl XXXIX (2/6/05) vs. NE: Started at DE and recorded four tackles, including three solo stops...Sacked New England QB Tom Brady for an eight-yard loss in the second quarter...2003: Missed the season after suffering a torn Achilles tendon in preseason action...2002: Suffered a foot injury in the season opener at Tennessee (9/8) and missed the remainder of the regular season...2001: Played in all 16 league games as a rookie, starting four contests...Ranked second in the NFC and fifth in the NFL among rookies in sacks with six...Six sacks were the second most by a rookie in Eagles history behind Corey Simon's 9.5 in 2000...(9/9) vs. STL: Made his professional debut in the season opener...(9/23) @ SEA: Recorded his first career sack, dropping Seattle QB for a six-yard loss...(9/30) vs. DAL: Made his first career start at DE and recorded four tackles...(10/22) @ NYG: Notched five tackles and his second sack of the season, tackling Giants QB for a 10-yard loss...(11/18) @ DAL: Started for the second time and recorded four tackles (three) and a sack...(11/25) vs. WAS: Started at DE for the second consecutive game and recorded a season-high 11 tackles...(12/9) vs. SD: Recorded a career-high two sacks for minus-10 yards...(1/6/02) @ TB: Tallied six tackles in the season finale, including a seven-yard sack in the second quarter...Postseason: Played in all three postseason contests at DE and recorded four tackles, a sack and one forced fumble...(1/19/02) @ CHI: Played at DE in NFC Divisional Playoff Game and registered two tackles and a pass defensed...(1/27/02) @ STL: Played at DE in the NFC Championship Game and registered his first career postseason sack, dropping Rams QB for a two-yard loss on the final play of the first half...Also forced a fumble in the game...Originally a third-round (63rd overall) draft choice by the Eagles in 2001.

**COLLEGE:** All-America and All-SEC selection finished his career at Ole Miss with 166 tackles, 40 tackles for losses and 17.5 sacks...Was a third team All-America choice by

Football News and first team All-SEC selection as a senior...Ranked third on the team as a senior with a career-high 60 tackles and led the squad with 9.5 sacks and 18 tackles for loss...Business major.

**PERSONAL:** Born in Lake City, S.C....Moved to Greenbelt, Md. as a child where, as a senior at Eleanor Roosevelt High School, he was an all-state selection at outside line-backer...Collected 102 tackles, four sacks, an interception and returned a fumble recovery for a touchdown that season, earning him team MVP and defensive player of the year honors...Selected to compete in the Chesapeake Classic All-Star Game that year...Also earned two letters in basketball, averaging 18 points and 11 rebounds over his junior and senior seasons.


YEAR	TEAM	GP	GS	SACKS	YDS	FF	FR
2001	PHI	16	4	6	36	0	1
2002	PHI	1	0	0	0	0	0
2003	PHI	0	0	0	0	0	0
2004	PHI	12	11	2.5	13	0	0
2005	OAK	16	12	16	104	3	2
NFL TO	TALS	45	27	24.5	153	3	3

#### **CAREER SINGLE GAME HIGHS**

**Tackles:** 13 (11/7/04) @ PIT

Sacks: 2, eight times, last (12/11/05) @ NYJ

Forced fumbles: 1, three times, last (12/31/05) vs. NYG Fumble recoveries: 1, three times, last (11/20/05) @ WAS



### CHRIS CARR

**23** CB

180

BORN: 4/30/83 RAIDERS: 2 5-10 NFL: 2

**COLLEGE: BOISE STATE** 

Signed by the Raiders as a rookie free agent in May, 2005.

PRO: Won a roster spot as a rookie...Served as a return specialist and reserve defensive back for the Silver and Black...2005: Played in all 16 games as a rookie and served as the team's primary kick and punt returner...Also saw extensive action in the defensive backfield as a reserve cornerback... Averaged 24 yards per return on 73 kick returns and returned 34 punts for 186 yards... Was the only player in the NFL without a fair catch after eight weeks...Finally called for one at Tennessee (10/30)...(9/8) @ NE: Averaged 25.2 yards on six kickoff returns in his NFL debut, with a long of 29 yards...Returned three punts for 15 yards...(9/18) vs. KC: Handled all six kickoff returns, totaling 130 yards... Averaged 17.0 yards on two punt returns with a long of 34 yards...Also assisted on one tackle on special teams...(9/25) @ PHI: Returned four punts for 17 yards with a long of 10...Also posted three kickoff returns for 35 yards with a long of 20...(10/2) vs. DAL: Averaged 29.5 yards on two kickoff returns, with a season-long 36-yard return...Also returned four punts for 30 yards...Had one recovered fumble on special teams...(10/16) vs. SD: Handled all six kickoff returns, totaling 137 yards...Averaged 22.8 yards per kickoff return with a long of 33 yards...Also

returned two punts for zero yards...(10/23) vs. BUF: Played at CB and had one pass defensed...Handled all kick returns, averaging 20.0 yards on four kickoff returns for a total of 80 yards, with a long of 32... Also returned four punts for 31 yards...(10/30) @ TN: Played at CB and recorded one solo tackle...Averaged 29.8 vards on four kick returns and had one fair catch...(11/6) @ KC: Played at CB and contributed on special teams...Returned five kickoffs with an average of 38.2 yards per return...Career-long 62-yard kick return with 34 seconds left in the second quarter set up a 48-yard Sebastian Janikowski field goal with the clock running out in the half...Also fielded two punts...(11/13) vs. DEN: Topped the 100-yard mark in kickoff return yards for the sixth time this season with 139 yards on six returns, averaging 23.2 yards per return...Returned two punt returns for nine yards...Also played at CB...(11/20) @ WAS: Played at CB, registering one solo tackle...Also handled all kickoff and punt return duties, totaling 67 yards on four kickoff returns and 13 yards on two punt returns...(11/27) vs. MIA: Returned four kickoffs for 135 yards, surpassing the 100-yard mark for the seventh time this season... Averaged 33.8 yards per kickoff return with a long of 55 yards...Also handled all punt returns, totaling 17 yards over two returns...(12/4) @ SD: Played at CB and recorded one solo tackle...Also returned five kickoffs for 103 yards, averaging 20.6 yards per return...Had a long of 25 yards...Called for one fair catch on punt returns...(12/11) @ NYJ: Averaged 22.7 yards on six kickoff returns, totaling 136 yards...Longest kickoff return was a 31-yard run...Returned one punt four yards...Also played at CB...(12/18) vs. CLE: Played at CB and recorded one pass defensed...Also returned a kickoff for nine yards and a punt for one yard...(12/24) @ DEN: Played at CB, registering three total tackles...Contributed one tackle on special teams...Returned four kickoffs for a total of 107 yards, averaging 26.8 yards per return with a long of 33 yards...Also returned one punt for 12 yards...(12/31) vs. NYG: Played at CB and recorded one solo tackle...Also returned a season-high seven kickoff returns for 154 yards, averaging 22 yards per return with a long of 30...Also returned three punts for nine yards...Signed with the Raiders as an undrafted rookie free agent in 2005.

**COLLEGE:** Four-year letter winner at Boise State...Finished as the NCAA active career leader in average yards per punt return (19.8) as a senior in 2004...Honorable mention All-Western Athletic Conference pick as a safety and kick returner as a senior, despite missing last six games of regular season...Finished the 2004 season with 12 kickoff returns for 308 yards and 22 punt returns for 432 yards and two touchdowns...Earned WAC Special Teams Player of the Week honors...Also was the Pat Fuller Memorial Award winner for Academic Achievement...In 2003, started as safety and special teams player for the Broncos...Recorded four interceptions...Tacked on 710 kickoff return yards in 27 carries and had six returns for 199 yards in punt returns...Finished sixth on the team in tackles with 47 as a sophomore in 2002...Also had one sack...Recorded one punt return for a touchdown...Played in all 12 games as a true freshman in 2001 and posted 32 tackles.

**PERSONAL:** Two-sport athlete in basketball and football at McQueen High in Reno, Nev....All-state running back as a sophomore, junior and senior...Northern Nevada Player of the Year and Offensive Player of the Year as a senior...As a team captain, rushed for 1,944 yards on 206 carries and 34 touchdowns...Also played defensive back.

		KICI	KOFF RE	TURNS			PUN <sup>-</sup>	T RETU	RNS			
YEAR	TEAM	NO	YDS	AVG	LG	TD	NO	FC	YDS	AVG	LG	TD
2005	OAK	73	1,752	24.0	62	0	34	7	186	5.5	34	0

#### **CAREER SINGLE GAME HIGHS**

Punt Returns: 4, three times, last (10/23/05) vs. BUF

Punt Return Yards: 34 (9/18/05) vs. KC Longest Punt Return: 34 (9/18/05) vs. KC Kickoff Returns: 7 (12/31/05) vs. NYG Kickoff Return Yards: 191 (11/6/05) @ KC Longest Kickoff Return: 62 (11/6/05) @ KC



### DANNY CLARK

**55** LB

245

BORN: 5/9/77 RAIDERS: 3 6-2 NFL: 7

14

**COLLEGE: ILLINOIS** 

Jacksonville 2000-03.
Signed by Raiders as a free agent in March, 2004.

PRO: Has been one of the most productive linebackers in the NFL over the past two seasons...Has played in 92 league games with 58 starts since entering the NFL in 2000, including starting 31 of 32 contests with the Raiders over the last two seasons...2005: Started 15 of 16 games and led the team in tackles for the second consecutive season, recording 113 stops (82 solos)...Also notched one sack for a fourvard loss and seven passes defensed...Led or tied for the team lead in tackles six times...Voted a defensive co-captain by his teammates...In addition to work at LB, he saw extensive special teams action throughout the season...(9/8) @ NE: Started at MLB and tallied nine tackles, including six solo stops...(9/18) vs. KC: Started at MLB and led the defense with eight solo tackles and two assisted tackles...Had one pass defensed...(9/25) @ PHI: Started at LB, contributing six total tackles, five of them solo, and had one pass defensed...(10/2) vs. DAL: Started at MLB, registering four solo tackles and assisted on another...(10/16) vs. SD: Started at LB and tallied eight total tackles, six of them solo...Also had one pass defensed...(10/23) vs. BUF: Started at MLB, recording four tackles, three of them solo, and one pass defensed...(10/30) @ TN: Started at LB and registered a team-leading 12 tackles (seven)...Recorded his first sack of the season, dropping the Titans QB for a four-yard loss...(11/6) @ KC: Started at LB and made two tackles (one)...(11/13) vs. DEN: Started at LB and contributed three solo tackles...(11/20) @ WAS: Started at LB and registered four solo tackles...(11/27) vs. MIA: Played at LB and was second on the defense in tackles with eight (six) and one pass defensed...(12/4) @ SD: Started at LB, registering four solo tackles and assisting on three others...(12/11) @ NYJ: Started at LB and led the defense with a season-high 14 total sacks, 10 of them solo...(12/18) vs. CLE: Started at LB, leading the defense with six total tackles, four of them solo...(12/24) @ DEN: Started at LB, aiding the defense with one pass defensed and seven total tackles, six of them solo...(12/31) vs. NYG: Started at LB, leading the defense with eight total tackles, five of them solo stops...2004: Started all 16 league games at ILB in his first season with the Silver and Black and contributed on special teams...Led the team in tackles with 129 (98)...Notched two sacks for minus-16 yards and recorded five passes defensed...Recorded 10 or more tackles in five games, including a career-high 16tackle game in Week 11 vs. San Diego...Led the team in tackles in eight contests...Was the only member of Raiders linebacker corps to play in every game...Also played on special teams...(9/12) @ PIT: Started at ILB, recording four tackles and one pass defensed...(9/19) vs. BUF: Started at ILB, making a team-high 11 tackles and recorded one sack for minus-11 yards...(9/26) vs. TB: Started at ILB, making eight tackles...(10/3) @ HOU: Started at ILB, making five tackles...(10/10) @ IND: Started at MLB, recording a team-high eight tackles and one pass defensed...(10/17) vs. DEN: Started at ILB, making 10 tackles...(10/24) vs. NO: Started at ILB, making a team-high eight tackles...(10/31) @ SD: Started at ILB, making a team-high nine tackles...(11/7) @ CAR: Started at ILB, making five tackles...(11/21) vs. SD: Started at ILB, making a team and career-high 16 tackles, including 13 solo stops...(11/28) @ DEN: Started at ILB, making two tackles...(12/5) vs. KC: Started at ILB, recording eight tackles and a career-high two passes defensed...(12/12) @ ATL: Started at ILB, making a team-high nine tackles, including seven solo stops...(12/19) vs. TEN: Started at ILB, making a team-high 10 tackles and one pass defensed...Recorded his second sack of the season, dropping Tennessee QB for a five-yard loss in the third guarter...(12/25) @ KC: Started at ILB, making five tackles...(1/2/05) vs. JAX: Started at ILB, making a teamhigh 11 tackles, including seven solo stops, and one forced fumble...2003: Played in all 16 league games with eight starts at LB for Jacksonville...Finished eighth on the team in tackles with 73...Tied for third on the squad in special teams tackles with 11...(9/7) @ CAR: Played on defense and on special teams, making five stops...(9/14) vs. BUF: Played LB and made nine tackles and two for a loss...(9/21) @ IND: Started at LB, making four tackles and adding one on special teams...(9/28) @ HOU: Started at LB and made one tackle...(10/5) vs. SD: Played at LB and on special teams...(10/12) vs. MIA: Played LB, making one stop and one on special teams...(10/26) vs. TN: Played LB, making two stops and one on special teams...(11/2) vs. BAL: Started at LB, making six tackles...(11/9) vs. IND: Played LB and on special teams...(11/16) @ TN: Made three tackles from LB position...(11/23) vs. NYJ: Started at LB, making seven tackles and one for a loss...(11/30) vs. TB: Started at LB and made seven tackles...(12/7) vs. HOU: Started at LB, making six tackles and a forced fumble...(12/21) vs. NO: Started at LB, finishing second on the team with 11 tackles...(12/28) @ ATL: Started at LB, posting a team-high 14 tackles, two for a loss and added one tackle on special teams...2002: Started in all 16 league games at LB...Second leading tackler on defense with a career-high 152 tackles...Also posted two sacks, one interception, a pass defensed and a forced fumble...Led or shared team lead in tackles in five games...(9/8) vs. IND: Started at LB, making one tackle...(9/15) @ KC: Started at LB, making a season-high eight tackles...(9/29) vs. NYJ: Started and made seven tackles...(10/6) vs. PHI: Started and made two stops...(10/13) @ TN: Started and made six stops...(10/20) @ BAL: Started and made three tackles...(10/27) vs. HOU: Started and made four stops...(11/3) @ NYG: Started and made one tackle...(11/10) vs. WAS: Started and made five tackles...(11/17) @ HOU: Started and made three stops and a pass defensed...(11/24) @ DAL: Started and made one stop...(12/1) vs. PIT: Started and made six stops...(12/8) vs. CLE: Started and made six stops...(12/15) @ CIN: Started and made four stops...(12/22) vs. TN: Started and made six tackles...(12/29) @ IND: Started and made five tackles...2001: Played in 13 league games with three starts at LB...Finished with 48 tackles, two for loss, one pass defensed and one forced fumble...Ranked second on the squad with 17 special teams tackles...(9/23) vs. TN: Played at LB, making two tackles...(10/7) @ SEA: Made one stop at LB...Posted four tackles on special teams and forced a fumble leading to a touchdown...(10/28) @ BAL: Made first start of the season, posting four tackles...(11/4) @ TN: Started at LB and made a season-high eight stops...(11/25) vs. BAL: Started at LB, making four tackles...2000: Played in all 16 league games, seeing action at LB and on special teams...Had a team-high 25 special teams stops that tied a team record...Also added one forced fumble and two fumble recoveries on special teams...(10/1) vs. PIT: Played at LB for the first time in his career, making four tackles and returned a fumble 44 yards...(11/19) @ PIT: Made a team-high four special teams tackles and one forced fumble that led to a score...Jacksonville's seventh round pick (245th overall) in 2000 Draft.

COLLEGE: Three-time honorable mention All-Big Ten at Illinois...Ranks sixth on school's career list with 384 tackles, just past Pro Football Hall of Famer Dick

Butkus...Started 44 of 45 games played in four seasons...Named honorable mention All-Big Ten as a senior in 1999, when he started all 12 games and recorded a careerhigh 122 tackles, three sacks and an interception...Had a team-high 115 tackles as a junior...Also made two interceptions, seven passes defensed and had a fumble recovery and a forced fumble...As a sophomore, he posted a team-high 95 tackles, five sacks, a forced fumble and two recoveries...As redshirt freshman, he started in 10 of 11 games at LB, making 52 stops and two passes defensed...Graduated with a degree in Communications and attended graduate school.

**PERSONAL:** All-conference as a quarterback and linebacker at Hillcrest High in Country Club, Ill....Daily Southtown and Star all-area pick...Chosen all-state by Champaign News-Gazette as a defensive back...Selected to play in the North-South Shrine Game...Rushed for 505 yards on 77 attempts and seven touchdowns and passed for 913 yards and five touchdowns as a senior...Also lettered in basketball.

YEAR	TEAM	GP	GS	SACKS	YDS	FF	FR	INT	YDS	PD
2000	JAX	16	0	0	0	1	2	0	0	0
2001	JAX	13	3	0	0	2	0	0	0	0
2002	JAX	16	16	2	16	0	0	1	0	2
2003	JAX	16	9	0	0	1	0	0	0	0
2004	OAK	16	16	2	16	1	0	0	0	5
2005	OAK	16	15	1	4	0	0	0	0	7
NFL TO	OTALS	93	59	5	36	5	2	1	7	14

#### **CAREER SINGLE GAME HIGHS**

Tackles: 16 (11/21/04) vs. SD Interceptions: 1 (11/10/02) vs. WAS Return Yards: 7 (11/10/02) vs. WAS Passes Defensed: 2 (12/5/04) vs. KC

Forced Fumbles: 1, six times, last (1/2/05) vs. JAX Fumble Recovery: 1, twice, last (10/1/00) vs. PIT Sacks: 1, five times, last (10/30/05) @ TN



# JARROD COOPER

6-1

BORN: 3/31/78 6-1 RAIDERS: 3 NFL: 6

**COLLEGE: KANSAS STATE** 

Carolina, 2001-04.

Signed by the Raiders as a free agent in October, 2004.

**PRO:** Aggressive defender who came to Oakland in the second half of the 2004 season...Regarded as one of the best special teams players in the NFL...Has played in 59 regular season league games with 10 starts in five years and three postseason contests, including Super Bowl XXXVIII...Won the Ed Block Courage Award for the Raiders in 2005...**2005**: Saw action in all 16 league games on defense and special teams, starting 10 at SS...Totaled 49 tackles, including 35 solos, two passes defensed, a forced fumble, two fumble recoveries and 0.5 sacks...Also contributed seven tackles and a forced fumble

215

on special teams...Scored his first career TD in Week 8 at Tennessee (10/30) when he recovered a fumble in the end zone...Also made his first career start in that game, lining up at SS...Tallied a career-best nine tackles in Week 14 at the New York Jets (12/11)... Was given the Ed Block Courage Award by his teammates after he suffered a knee injury in an offseason minicamp and. through tireless rehab work, returned to the field in time for training camp in July...Named a special teams co-captain...(9/8) @ NE: Saw action on special teams, recording two solo tackles in kick coverage...(9/18) vs. KC: Played on special teams...(9/25) @ PHI: Played on special teams, contributing one solo tackle...(10/2) vs. DAL: Played on special teams...(10/16) vs. SD: Played on special teams, recorded two solo tackles and forced a fumble on the Raiders first punt of the game when he hit the returner as the ball arrived...(10/23) vs. BUF: Played S, registering two solo tackles...Also played on special teams...(10/30) @ TN: Made first career start at SS and recorded six tackles all solo...Recovered a fumble in the end zone in the second quarter for his first career touchdown...Also played on special teams...(11/6) @ KC: Started at SS and registered five tackles, including three solo stops, and a pass defensed...Also played on special teams...(11/13) vs. DEN: Started at SS, contributing three solo tackles and assisting on another...Had one fumble recovery in the fourth quarter...Also played on special teams...(11/20) @ WAS: Started at SS, recording two solo tackles...Also played on special teams...(11/27) vs. MIA: Started at SS, registering seven total tackles (five), and assisting on a sack that resulted in a two-yard loss...Also forced a fumble in the fourth quarter...Recorded one tackle on special teams...(12/4) @ SD: Started at SS and assisted on one tackle...Also had one solo tackle on special teams...(12/11) @ NYJ: Started at SS, recording a career-high nine total tackles and one pass defensed...(12/18) vs. CLE: Started at SS and contributed four solo tackles...Also played on special teams...(12/24) @ DEN: Started at SS, contributing seven total tackles, with six of them solo stops, tying a season high...Also played on special teams...(12/31) vs. NYG: Started at SS, recording one solo tackle and assisting on another...Also played on special teams...2004: Played in 15 league games — six with Carolina and nine with the Raiders — at defensive back and on special teams...Totaled 13 tackles on defense and four on special teams for the Silver and Black...Also registered four special teams stops for the Panthers...Saw action in the first six games of the season for Carolina and recorded four special teams tackles before being waived (10/28)...Claimed by the Raiders (10/29) and suited up in the team's game at San Diego just two days later (10/31), playing on special teams, making one tackle...(11/7) @ CAR: Saw first action on defense, recording three tackles, one pass defensed and his first sack of the season, dropping the Carolina quarterback for a 17-yard loss...Also played on special teams...(11/21) vs. SD: Played at S, making two tackles...Also played on special teams...(11/28) @ DEN: Played on special teams...(12/5) vs. KC: Played on special teams...(12/12) @ ATL: Played at S, making four tackles and played on special teams...(12/19) vs. TEN: Played at S and on special teams...Made one special teams tackle...(12/25) @ KC: Played at S, making three tackles...Also recorded one special teams stop...(1/2/05) vs. JAX: Played at S, making one tackle...Also played on special teams...2003: Appeared in 12 games for the Panthers in a reserve role...Notched three tackles (one) and added eight more on special teams...Led team with nine postseason tackles, including three in Super Bowl XXXVIII vs. New England...2002: Played in six games and was leading the team with eight special teams tackles prior to injury and being placed on injured reserve (10/16)...Also recorded two tackles on defense...2001: One of five rookie draft choices to make significant contributions for Carolina...Played in all 16 games and led the Panthers with 20 special teams tackles – tied for second on the team...In addition, he contributed 11 tackles and a forced fumble on defense...Originally drafted in fifth round (143rd overall) of the 2001 Draft.

COLLEGE: Four-year starter at strong safety for Kansas State and earned All-Big 12 recognition following each season... Elected team captain as a junior and senior...Left the Wildcats ranked 11th all-time in tackles...As a senior in 2000, injured his left pectoral muscle in the season opener against lowa and missed the next three contests...He returned to start the remaining 10 games and posted 68 tackles, five tackles for a loss and two passes defensed, earning All-Big 12 honorable mention from The Associated Press...As a junior, started 11 contests and earned second team All-Big 12 recognition from coaches after ranking second on the Wildcats with 77 tackles and posting a team-high 12 passes defensed...He also added a forced fumble and a fumble recovery as part of a defensive unit that led the country in passing efficiency and ranked third in total defense...Second team All-America choice by The Sporting News and a consensus All-Big 12 first team choice at strong safety...He started all 12 contests as a sophomore in 1998 and finished third on the team with 86 tackles and also totaled 1.5 sacks, one interception, three fumble recoveries, 13 tackles for a loss and eight passes defensed... Freshman All-America second team selection by The Sporting News and honorable mention All-Big 12 choice by coaches in 1997 and played in 11 games with three starts...Ranked third on the team with 79 tackles and also contributed two sacks, nine tackles for a loss, one fumble recovery and four passes defensed.

**PERSONAL:** All-state selection in football as a senior at Pearland (Texas) High School, also was a four-year letterman in track, competing in the 100 meters, 110-meter and 300-meter hurdles, long jump and triple jump.

YEAR	TEAM	GP	GS	SACKS	YDS	FF	FR	PD	INT	YDS
2001	CAR	16	0	0	0	0	0	0	0	0
2002	CAR	6	0	0	0	0	0	0	0	0
2003	CAR	12	0	0	0	0	0	0	0	0
2004	CAR/OAK	15	0	1	17	0	1	1	0	0
2005	OAK	16	10	0.5	2	2	2	2	0	0
NFL TO	TALS	65	10	1.5	19	2	3	3	0	0

#### **CAREER SINGLE GAME HIGHS**

Tackles: 9 (12/11/05) @ NYJ

Forced Fumbles: 1, twice, last (11/27/05) vs. MIA

Fumble Recoveries: 1, three times, last (11/13/05) vs. DEN

Passes Defensed: 1 (11/7/04) @ CAR

Sacks: 1 (11/7/04) @ CAR

Sack Yards: 17 (11/7/04) @ CAR



### ZACK CROCKETT

32 RB

BORN: 12/2/72

5-2 240

RAIDERS: 8

NFL: 12

**COLLEGE: FLORIDA STATE** 

Indianapolis, 1995-98; Jacksonville, 1998. Signed by Raiders as a free agent in March, 1999.

PRO: Productive, versatile veteran performer as halfback, fullback, short yardage back and a key member on special teams...Has played in 158 games with 49 starts since entering the NFL in 1995, including a streak of 109 consecutive games played dating back to the fourth game of the 1999 season...For his career, he has 471 carries for 1,538 yards and 36 touchdowns, 35 of those scores coming since joining the Silver and Black...His 35 career rushing touchdowns as a Raider ties him for third place all-time in club history with Mark van Eeghen...Also has 86 receptions for 627 yards and two touchdowns...2005: Played in all 16 league games with 10 starts, eight at FB and two at RB...Carried the ball 60 times for 208 yards and a touchdown while catching 13 passes for 111 yards...Also contributed on special teams in every game...Two-yard TD in Week 7 against Buffalo (10/23) was his 35th as a Raider, moving him into a tie with van Eeghen for third-most rushing TDs in team history...(9/8) @ NE: Played at RB and rushed three times for 20 yards, including a game-best 19-yard carry...(9/18) vs. KC: Played at RB and rushed for two yards on one carry...Also caught three passes for 24 yards...(9/25) @ PHI: Started at FB and rushed three times for nine yards...(10/2) vs. DAL: Started at FB and rushed once for two yards...(10/16) vs. SD: Started at FB, rushing once for three yards...Also had one solo tackle on special teams...(10/23) vs. BUF: Played at FB and rushed a season-high seven times for 33 yards and a touchdown, his first of the season and 35th as a Raider...Caught one pass for 23 yards...(10/30) @ TN: Played at FB, rushing one time for a two-yard gain...(11/6) @ KC: Started at FB and rushed five times for three yards with a long of two...(11/13) vs. DEN: Started at FB and carried the ball three times for 12 yards...Also caught one pass for seven yards...(11/20) @ WAS: Played at FB and recorded 18 yards on two receptions...(11/27) vs. MIA: Played at FB and caught one pass for three yards...(12/4) @ SD: Started at FB and rushed once for 24 yards — the longest run of the day and caught two passes for 13 yards...(12/11) @ NYJ: Started at FB and played on special teams...(12/18) vs. CLE: Played at FB, rushing for 10 yards on four carries...(12/24) @ DEN: Started at RB, rushing for a season-high 61 yards over 15 carries, averaging 4.1 yards per carry...Also caught two passes for 17 yards...(12/31) vs. NYG: Started at RB and rushed 15 times for 27 yards...Also caught one pass for six yards...2004: Played in all 16 games with nine starts, six at FB and three at RB...Rushed 49 times for 232 yards and two touchdowns and caught 16 passes for 87 yards...Recorded his second career 100-yard rushing game in the season finale vs. Jacksonville (1/2/05) when he rushed for 134 yards on 22 carries...Also ripped off a career-long 47-yard rush in that game...(9/12) @ PIT: Played at RB, rushing twice for 10 yards and catching one pass for eight yards...Also played on special teams...(9/19) vs. BUF: Started at FB, catching one pass for four yards...Also played on special teams...(9/26) vs. TB: Started at FB and caught one pass for one yard...Also played on special teams...(10/3) @ HOU: Played at FB, catching one pass for three yards paving the way for RB Amos Zereoue to rush for 117 yards...(10/10) @ IND: Started at FB and played on special teams...(10/17) vs. DEN: Started at FB and caught a pass for no gain...Also

played on special teams...(10/24) vs. NO: Played at FB, rushing two times for nine yards and catching two passes for 17 yards...Also played on special teams...(10/31) @ SD: Started at FB and played on special teams...(11/7) @ CAR: Started at FB, catching two passes for 14 yards...Also played on special teams...(11/21) vs. SD: Played at FB and on special teams...(11/28) @ DEN: Played at FB and on special teams...(12/5) vs. KC: Played at FB, catching two passes for 13 yards...Also played on special teams...(12/12) @ ATL: Started at RB for the first time in 2004 and rushed five times for 20 yards and a touchdown...One-yard touchdown plunge in the fourth quarter was his first of the season and 33rd of his Raiders career...Caught one pass for four yards...Also played on special teams...(12/19) vs. TEN: Played at RB and FB, rushing eight times for 27 yards, both team highs, with a season long of 11...Caught one pass for 11 yards...Also played on special teams...(12/25) @ KC: Started at RB, rushing a team-high 10 times for 32 yards and scoring his second touchdown of the season, moving him to within one rushing score of van Eeghen for third place in team history...Also played on special teams...(1/2/05) vs. JAX: Started at RB and rushed 22 times for 134 yards, the second-highest rushing output of his career, behind the 147vard performance he turned in as a rookie in the AFC Divisional Playoff for Indianapolis (12/31/95)...47-yard rush in the fourth quarter was the longest of his career...Caught three passes for 12 yards...Also played on special teams...2003: Played in all 16 league games with seven starts at RB...Had a team-high seven rushing touchdowns. his fourth straight year with at least six...Ran the ball 48 times for 145 yards with a long of 44, a career high...Caught seven passes for 53 yards with a long of 16...(9/7) @ TN: Played at FB and special teams...(9/14) vs. CIN: Played at FB, catching one pass...(9/22) @ DEN: Played at FB, running the ball once for four yards, with a touchdown...Caught one pass for six yards...(9/28) SD: Started at FB for the first time in the year...Ran the ball once for two yards and caught one pass for 12 yards...(10/5) @ CHI: Played at FB, running the ball four times for three yards with one touchdown...Caught one pass for nine yards...(10/12) @ CLE: Played at FB, running the ball once for three yards...(10/20) vs. KC: Played at FB, running the ball once for a one-yard touchdown...Caught one pass for five yards...(11/2) @ DET: Started at FB, running the ball two times for three yards with a long of two...(11/9) vs. NYJ: Started at FB and ran a season-high 10 times for 15 yards with a long of three and one touchdown...Caught one pass for 16 yards...(11/16) vs. MIN: Started at FB, running the ball six times for 54 yards with a then-career-long of 44...Rushed for two touchdowns for the sixth time in his career...(11/23) @ KC: Played at FB, running the ball once for five yards...(11/30) vs. DEN: Started at FB and ran the ball five times for 12 yards with a long of five...(12/7) @ PIT: Started at FB, running the ball once for no yards and catching one pass for four vards...(12/14) vs. BAL; Started at RB, running the ball five times for four yards and one touchdown...(12/22) vs. GB: Played at FB and on special teams...(12/28) @ SD: Played at RB, running the ball 10 times for 39 yards, both team highs, with a long of 13...2002: Played in all 16 league games at RB and on special teams...Ran the ball 40 times for 118 yards with a long of 33 to average 3.0 per attempt...Averaged one touchdown on every five carries while leading the team in rushing touchdowns with a career-high eight...Ranked fourth on the team in scoring with 48 points...Converted 12 of 13 third down attempts (92.3), ranking seventh in the AFC...Posted seven touchdowns in the final seven games of the season, twice having two touchdown performances...Played on special teams and tied for third on the squad with eight tackles...Member of an offense that ranked first in the NFL in total offense (6,237), passing offense (4,475), total yards per game (389.8), net passing yards per game (279.7), total first downs (366) and first downs per game (22.9)...Ranked second in the AFC and NFL in points per game (28.1) and sixth in the AFC in rushing yards per carry (4.3)...(9/8) vs. SEA: Played at RB and on special teams, making one stop...(9/15) @ PIT: Ran the ball one time for three yards...Made one stop on special teams...(9/29) vs. TN: Played on special teams...(10/6) @ BUF: Carried the ball three times for four yards and one touchdown...Made one tackle on

special teams...(10/13) @ STL: Carried the ball one time for no yards...Played on special teams...(10/20) vs. SD: Played at RB and on special teams...(10/27) @ KC: Ran the ball once for one yard...Made one stop on special teams...(11/3) vs. SF: Played at RB, running the ball twice for 10 yards and also played on special teams...(11/11) @ DEN: Played at RB, running the ball once for two yards...Also played on special teams...(11/17) vs. NE: Ran the ball five times for 11 yards and two touchdowns with a long of five...(11/24) @ AZ: Played at RB, carrying the ball twice for minus-1 yard...Had a team-high two special teams tackles...(12/2) vs. NYJ: Played at RB and carried the ball two times for three yards and one touchdown with a long of two...Made one stop on special teams...(12/8) @ SD: Played at RB, running the ball four times for six yards with a long of three and one touchdown...Also played on special teams...(12/15) @ MIA: Played at RB and made one stop on special teams...(12/22) vs. DEN: Played at RB, running the ball seven times for seven yards with two touchdowns...Also played on special teams...(12/28) vs. KC: Played at RB, running the ball 11 times for a season-high 72 yards with a career long for 33 yards and one touchdown...Helped the team rush for 280 yards, a season high...Also played on special teams...Postseason: (1/12/03) vs. NYJ: Played at RB in the AFC Divisional Playoff Game, running the ball two times for seven yards with a long of six and one touchdown...(1/19/03) vs. TN: Played at RB in the AFC Championship Game, running the ball once for seven yards...Played on special teams, making one stop...Super Bowl XXXVII (1/26/03) vs. TB: Played at RB, running the ball two times for six yards with a long of four...Made one stop on special teams...2001: Saw action in all 16 league games in the Raiders backfield...Finished first on the team in rushing touchdowns with six...Tied for fourth in scoring on the team with 36 points...Carried the ball 57 times for 145 yards, both ranking fourth on the squad...Had a long of 10 yards while averaging 2.5 per attempt...Caught two passes for 10 yards with a long of eight...Made four stops on special teams...(10/28) @ PHI: Carried the ball a season-high 17 times for 47 yards and one touchdown...(11/5) vs. DEN: On Monday Night Football, he ran the ball six times for 10 yards and two touchdowns...(11/25) @ NYG: Rushed 10 times for 25 yards and one touchdown...Had five touchdowns in six-week span (10/28 at Philadelphia through 12/2 vs. Arizona)...Postseason: (1/12/02) vs. NYJ: Saw action at running back in the AFC Wild Card Game, running the ball two times for five yards and one touchdown...Added one stop on special teams...(1/19/02) @ NE: In AFC Divisional Playoff Game, carried the ball three times for three yards...Made one tackle on special teams...2000: Saw action in all 16 league games with three starts at running back...Finished fourth on the team in scoring with 42 points...Finished second on the team in rushing touchdowns with seven...Finished fifth on the team in rushing attempts with 43 and rushing vards with 130...Also had 10 receptions for 62 yards with a long catch of 15...Best performance of the season was (11/19) @ NO, running the ball 17 times for 44 yards and two touchdowns...Had two, two-touchdown performances on the season (the other on 11/13 @ DEN)...Had six of seven rushing touchdowns over four games (vs. KC (11/5), @ DEN (11/13), @ NO (11/19) and vs. ATL (11/26))...Also played on special teams, making eight stops and forcing one fumble...Postseason: Started at fullback in the AFC Divisional Playoff Game vs. Miami (1/6/01), carried the ball one time for three yards and had one reception for nine yards...Started at fullback in the AFC Championship Game (1/14/01) vs. BAL and caught two passes for nine yards...1999: Played in 13 league games with one start at Seattle (10/3)...Finished the season fourth on the team in rushing attempts and rushing yards with 91 yards on 45 runs...Finished second on team in rushing touchdowns with four...Added eight receptions for 56 yards and one touchdown reception...Best effort of the season came vs. TB (12/19) when he carried the ball eight times for 32 yards and caught one pass for seven yards...Finished fifth on team in scoring with 30 points...Missed first three contests of the season due to injury suffered in preseason...Tallied eight tackles on special teams...1998: Active for 12 games with three starts while seeing action for both Indianapolis and Jacksonville...Had two carries for five yards and two receptions for five yards...1997: Rushed 95 times for 300 yards and one touchdown to rank second on the Colts...Added 15 catches for 112 yards...1996: Started first five games at fullback before an injury at Buffalo ended his season...1995: Saw reserve and special teams action in 16 games...Had six special teams tackles, four solo...Saw action in all three postseason contests and rushed 13 times for 147 yards and two touchdowns and two catches for 20 yards during AFC Divisional Playoff Game...Had 33 and 66-yard scoring runs...Set Colts playoff marks for rushing yards, yards per carry (11.3) and longest rush (66), while 157 total yards ranked second all-time (178, Raymond Berry, 12/28/58)...Colts third round pick (79th overall) in 1995 Draft.

**COLLEGE:** Two-year letterman, one-year starter at Florida State...Career totals included 22 games with 11 starts and 481 yards rushing with 12 touchdowns...Started 11 games as a senior, had 341 yards, 11 rushing touchdowns and 165 yards receiving on 14 catches...Became first FSU fullback since 1984 to rush for 100-plus yards in a game after getting 123 yards vs. Maryland...Redshirted in 1993...Played in 11 games as a junior and totaled 140 yards rushing with one touchdown...Transferred from Hinds Community College...Started 10 games as sophomore and totaled 967 yards rushing with 11 touchdowns...All-America, all-state and all-region choice...Played in 10 games with seven starts as a freshman with 801 yards and seven TDs...Criminology major.

**PERSONAL:** Born in Pompano Beach, Fla....All-district, all-state at Ely High as two-way performer...Brother, Henri, also played at Florida State and was a line-backer in the NFL.

							REC	EIVING	G				
YEAR	TEAM	GP	GS	ATT	YDS	AVG	LG	TD	NO	YDS	AVG	LG	TD
1995	IND	16	0	1	0	0.0	0	0	2	35	17.5	19	0
1996	IND	5	5	31	164	5.3	25	0	11	96	8.7	32	1
1997	IND	16	11	95	300	3.2	20	1	15	112	7.5	19	0
1998	IND/JAX	12	2	2	5	2.5	5	0	2	5	2.5	4	0
1999	OAK	13	1	45	91	2.0	7	4	8	56	7.0	12t	1
2000	OAK	16	3	43	130	3.0	11	7	10	62	6.2	15	0
2001	OAK	16	1	57	145	2.5	10	6	2	10	5.0	8	0
2002	OAK	16	0	40	118	3.0	33	8	0	0	0.0	0	0
2003	OAK	16	7	48	145	3.0	44	7	7	53	7.6	16	0
2004	OAK	16	9	49	232	4.7	47	2	16	87	5.4	11	0
2005	OAK	16	10	60	208	3.5	24	1	13	111	8.5	23	0
NFL TO	TALS	158	49	471	1,538	3.3	47	36	86	627	7.3	32	2

#### CAREER SINGLE GAME HIGHS

**Rushing Attempts:** 22 (1/2/05) vs. JAX **Rushing Yards:** 147 (12/31/95) @ SD


Rushing Touchdowns: 2, six times, last (11/16/03) vs. MIN

**Longest Rush:** 47 (1/2/05) vs. JAX

Receptions: 4, three times, last (12/24/00) vs. CAR

**Receiving Yards:** 60 (9/15/96) @ DAL **Longest Reception:** 32 (9/15/96) @ DAL

Receiving Touchdowns: 1, four times, last (1/2/00) @ KC



### RONALD CURRY

89 WR

BORN: 5/28/79 RAIDERS: 5 6-2 NFL: 5 210

COLLEGE: NORTH CAROLINA

Raiders 7th round draft choice in 2002.

PRO: Athletic, versatile receiver who has shown tremendous courage in battling back from serious injuries in each of the past two seasons...Emerged as one of the most explosive receivers in the NFL in 2004, seeing first significant playing time at wide receiver after spending the previous three years primarily on special teams and in a reserve role...Has played in 31 league games with five starts in pro career...2005: Saw action in the first two games of the season before tearing his Achilles tendon and prematurely ending his season...Caught two passes for 12 yards...(9/8) @ NE: Played at WR and on special teams in the season opener...(9/18) vs. KC: Played at WR and hauled in two passes for 12 yards before leaving the game due to injury...Also played on special teams...Inactive for next three games...Placed on injured reserve (10/19)...2004: Played in 12 league games with three starts before suffering a season-ending Achilles tendon injury against Kansas City (12/5)...Despite missing the final four games, finished second on the team in receptions, receiving yards and touchdowns...Finished the season with 50 catches for 679 yards and six touchdowns...At the time of his injury, he was the team leader in receiving yards and touchdowns and his 17 receptions on third down ranked seventh in the NFL...10 catches at Indianapolis (10/10) were a Raiders season high...Recorded his first career 100-yard receiving game with 110 vards on six catches in Week 11 at Denver (11/28), then followed that up with a nine-catch, 141-yard performance the following week against Kansas City (12/5)...Won the Levitra NFL Play of the Week for his leaping, twisting, one-handed grab in the back of the end zone at Denver (11/28)...Also played on special teams, recording 12 special teams tackles and returning four kickoffs for 63 yards...(9/12) @ PIT: Played at WR, catching one pass for 12 yards...Recorded two tackles on special teams...(9/19) vs. BUF: Played at WR, catching five passes for 89 yards, both team highs...Caught his first career touchdown on a 43-yard pass from Rich Gannon in the second guarter...Returned one kickoff for 10 yards...(9/26) vs. TB: Played at WR, catching one pass for a 19-yard touchdown, his second consecutive game with a touchdown reception...Also played on special teams...(10/3) @ HOU: Played at WR, catching five passes for 69 yards, both team highs, with a long of 26...Also played on special teams...(10/10) @ IND: Played at WR, catching a team and career-high 10 passes for 72 yards...Returned one kickoff 25 yards and recorded two tackles on special teams...(10/17) vs. DEN: Played at WR, catching two passes for 25 yards...Rushed once for a three-yard loss...Also played on special teams, making two tackles...(10/24) vs. NO: Played at WR, catching three passes for 21 yards...Also made two tackles on special teams...(10/31) @ SD: Played at WR and made one special teams tackle...(11/7) @ CAR: Played at WR, catching four passes for 63 yards, both team highs...All four receptions went for first downs...(11/21) vs. SD: Played at WR, catching four passes for 58 yards and a touchdown...Caught his third touchdown of the season on a 22-yard pass in the second quarter...Returned two kickoffs for 28 vards and made one special teams tackle...(11/28) @ DEN: Started at WR and caught six passes for 110 yards and a touchdown...Made a spectacular one-handed catch in

the back of the end zone in the fourth quarter to cut the Broncos lead to 24-19...Set up the game-winning touchdown with a 63-yard reception to the Denver 10-yard line...Also played on special teams...(12/5) vs. KC: Started at WR and caught a game-high nine passes for 141 yards and two touchdowns before leaving the game with an injury...141 yards and two scores were both season and career single-game highs...Scored a zigzagging 34-yard touchdown in the second quarter and again on a 26-yard pass in the fourth quarter...Also played on special teams and recorded one tackle...Placed on Injured Reserve (12/8)...2003: Played in 15 league games with two starts at WR...Caught five passes for 31 yards with a long of 16...Finished first on the squad in special teams tackles with 17...(9/7) @ TN: Played at WR and on special teams, making one tackle...(9/14) vs. CIN: Made first start of his career at WR...Made a team-high two special teams tackles...(9/22) @ DEN: Started at WR and caught two passes for the first time in his career...Finished with 20 yards and a long of 16...(9/28) SD: Played at WR and on special teams, making a team-high four stops...(10/5) @ CHI: Played at WR, catching two passes for 10 yards with a long of six...Played on special teams...(10/12) @ CLE: Played at WR and on special teams, making one tackle...(10/20) vs. KC: Played at WR and on special teams, making a team-high two stops...(11/2) @ DET: Played at WR and on special teams...(11/9) vs. NYJ: Played on special teams, making two stops...(11/16) vs. MIN: Played on special teams, making a team-high two stops...(11/23) @ KC: Played on special teams, making one tackle...(11/30) vs. DEN: Played on special teams, making one stop...(12/7) @ PIT: Played on special teams...(12/14) vs. BAL: Played on special teams, making a team-high three tackles...(12/22) vs. GB: Played at WR, catching one pass for one yard...Played on special teams...(12/28) @ SD: Played on special teams...2002: On practice squad before being activated to the 53-man roster for one game, handling kick return duties... Signed to active roster (11/1)...(11/3) vs. SF: Played for the first time and returned three kickoffs for 68 yards with a long of 27 to average 22.7 per return...Returned to practice squad following lone regular season action of 2002...Raiders seventh round pick (235th overall) in 2002.

COLLEGE: Two-sport athlete at North Carolina (also performed as the starting point guard on the school's 2000-01 basketball team)...Four-year starter in football who shared signal-calling duties in his final season...Holds the school's career records with 4,987 yards passing and 6,236 yards in total offense...Also established team career records for guarterbacks with 1,249 yards and 13 touchdowns rushing...Finished his career with 345 completions in 695 attempts (49.6 percent) with 28 touchdowns...As senior in 2001, started 10 contests, completing 62 of 134 passes (46.3) for 1,005 yards and eight touchdowns...Carried 89 times for 253 yards (2.8 avg.) and three scores... Averaged 125.8 yards per game in total offense...In Peach Bowl against Auburn, earned Offensive MVP honors as he completed five of six passes for 25 yards and ran for game-winning 62-yard touchdown in a 16-10 decision...Voted Tar Heels Offensive MVP junior...Established the school single-season total offense record with 2,676 yards, including 2,325 passing yards and 351 rushing yards...Set a school record with 211.4 yards passing per game...Completed 163 of 304 attempts (53.6) for 2,325 yards and 11 touchdowns...Had a pass efficiency rating of 121.9...Second on the team in rushing, with 119 carries for 363 yards, averaging 33.1 yards per game...Threw 38 passes of at least 20 yards, including 13 passes over 40 yards and eight passes over 50 yards...Tossed eight touchdowns over 27 yards and four over 50 yards...Completed 24 of 39 passes for 292 yards as he established career highs in pass attempts and completions and posted the sixth-highest yardage figure in his career...Established several UNC records as he hit on 17 of 31 passes for 388 yards and three touchdowns against Georgia Tech...Also rushed 10 times for 12 yards and finished with 400 yards of total offense...Set the school record for most passing yards by a Carolina player in Kenan Stadium, most total yards by a Carolina player in Kenan Stadium, most passing yards in two consecutive games (688), most total yards (712) in two consecutive games and most passing yards per attempt (12.5 yards per 31 attempts) in a single game...Connected on 78-yard touchdown pass, the longest TD pass by a Tar Heel in Kenan Stadium...The 388 passing vards were the third-highest total in school history and the 400 total vards are the third-highest total in school history...Completed 18 of 34 passes for 314 yards and rushed for 23 yards and a score against Clemson...Threw for 218 yards and rushed for a career-high 105 yards in Carolina's record-setting 59-21 victory over Duke...Accounted for a career-high four touchdowns, including two on the ground...Helped Carolina set an ACC record with 52 first half points...Led UNC in total offense yards, pass completions and passing yards in 1999...Posted a pass efficiency rating of 92.0...Completed 54 of 110 passes for 682 yards...Tossed three touchdown passes...Averaged 136.4 passing yards per game...Led the Tar Heels with 908 total offensive yards...Averaged 181.6 total offense yards per game...Accounted for 65.8 percent of Carolina's total offense in the four full games in which he played...Completed 19 of 24 passes (79.2) for 241 yards, had two touchdown passes and scored on a one-yard run against Indiana...Played in every game in 1998, starting four contests...Completed 66 of 147 passes (44.9) for 975 yards and six touchdowns...Against Stanford, completed 19 of 34 passes for 304 yards, two touchdowns and one interception in his first college start...Had a team-high 66 rushing yards on 13 carries, earning ACC Rookie of the Week honors...Set Carolina freshman records for most total offense yards in a game (370), most passing yards in a game (304), most completions (19), most total offense plays (47) and longest touchdown pass (69 yards)...The 304 yards passing marked the 11th-highest figure in Carolina history by any player and was the 12th 300-yard passing game by a Tar Heel...The 370 yards of total offense marked the fourth-highest total offense figure in school history...Starting point guard on Carolina's ACC regular season championship team in 1999...Started the final 21 games of the regular season, 18 of which were UNC wins...Scored a career-high 14 points against NC State...Played in 26 basketball games as a freshman...Afro-American Studies major.

PERSONAL: National Football Player of the Year by Parade, Gatorade, the Atlanta Touchdown Club (Bobby Dodd Award) and the Columbus (Ohio) Touchdown Club, the National Football Player of the Year on offense by USA Today and the McDonald's National Basketball Player of the Year at Hampton (Va.) High...Played quarterback, safety, punter and returned punts and kickoffs...Led Hampton to three consecutive football state championships...Hampton was 13-0 his last year and posted a state record 40 consecutive wins...In career, was responsible for 186 touchdowns (90 passing, 74 rushing and 22 by returns)...As a senior, completed 119 of 226 passes (52.7) for 2,577 yards and 27 touchdowns and rushed 115 times for 866 yards and 22 touchdowns...Returned four punts for scores and had eight interceptions, including one he returned 101 yards for a touchdown...In his career, he passed for 8,212 yards and 90 touchdowns and rushed for 3,307 yards and 74 scores...Set state records for passing yards and total offense yards (11,519)...Completed 370 of 701 passes in his career...Scored 22 touchdowns on kickoff and punt returns... Earned first team all-state quarterback honors in each of his four seasons...All-state as a defensive back and kick returner in each of his last three years...Virginia High School Offensive and Defensive Player of the Year for three consecutive seasons...Set school records in basketball for points and assists...Averaged 21.9 points, 5.7 assists, 5.5 rebounds and 3.0 steals per game as a senior...Led the team to the basketball state title as a junior...MVP and slam dunk champion in the 1998 McDonald's High School Basketball All-Star Game...First team Parade All-America and second team Street & Smith All-America in basketball as a senior...Married with one daughter.

				REC	EIVING		RUSHING						
YEAR	TEAM	GP	GS	NO	YDS	AVG	LG	TD	ATT	YDS	AVG	LG	TD
2002	OAK	1	0	0	0	0.0	0	0	0	0	0.0	0	0
2003	OAK	15	2	5	31	6.2	16	0	1	0	0.0	0	0
2004	OAK	12	3	50	679	13.6	63	6	1	-3	-3.0	-3	0
2005	OAK	2	0	2	12	6.0	8	0	0	0	0.0	0	0
NFL TO	NFL TOTALS 30 5 57 722 12.7								2	-3	-1.5	-3	0
NFL TOTALS 30 5 57 722 12.7 63 6 2 -3 -1.5 -3													
		KIC	OFF R	ETURN	NS			PUNT	RETUF	RNS			
YEAR	TEAM	KICH NO	OFF R	ETURN AV		а т	D	PUNT NO	RETUF FC	RNS YDS	AVG	LG	TD
<b>YEAR</b> 2002	TEAM OAK				G L	-	<b>D</b>				<b>AVG</b> 0.0	<b>LG</b> 0	<b>TD</b> 0
		NO	YDS	AV	<b>G L</b> (	7		NO	FC	YDS			
2002	OAK OAK	<b>NO</b> 3	<b>YDS</b> 68	<b>AV</b> (	G L( 7 2 8 2	7 5	0	<b>NO</b>	<b>FC</b> 0	YDS 0	0.0	0	0

#### CAREER SINGLE GAME HIGHS

Rushing Attempts: 1, twice, last (10/17/04) vs. DEN

Receptions: 10 (10/10/04) @ IND Receiving Yards: 141 (12/5/04) vs. KC Longest Reception: 63 (11/28/04) @ DEN Receiving Touchdowns: 2 (12/5/04) vs. KC



# ISAIAH EKEJIUBA

50

BORN: 10/5/81 RAIDERS: 2

6-4 240 NFL: 2

COLLEGE: VIRGINIA


Signed by Raiders as a free agent in October, 2005.

PRO: Became a key special teams contributor in his first pro season after joining Raiders following beginning of 2005 season...2005: Signed to the Raiders practice squad (9/6) and spent the first seven weeks of the season there before being elevated to the active roster (10/28)...Played in the final 10 games of the year, seeing action exclusively on special teams and finished the year with eight tackles, including seven solos...(10/30) @ TN: Made his NFL debut and played on special teams...(11/6) @ KC: Played on special teams and recorded one tackle...(11/13) vs. DEN: Played on special teams, contributing one tackle...(11/20) @ WAS: Played on special teams and had one tackle...(11/27) vs. MIA: Played on special teams...(12/4) @ SD: Played on special teams...(12/11) @ NYJ: Played on special teams...(12/18) vs. CLE: Played on special teams and recorded one tackle...(12/24) @ DEN: Played on special teams, contributing one tackle...(12/31) vs. NYG: Played on special teams, registering two solo tackles and assisting on another...Signed with the Cardinals as an undrafted rookie free agent... Spent training camp with the Arizona Cardinals, but was released prior to the start of the regular season.

**COLLEGE:** A walk-on at the University of Virginia who joined the team as a wide receiver in 2002...Special teams standout as a senior in 2003, playing in all 13 games...Recorded seven tackles on kickoff coverage and finished third on the team

in tackles on kickoff coverage...Awarded a scholarship before 2004 and became one of the team's leading special teams players...Electrical Engineering major.

**PERSONAL:** Born in Nigeria, lived throughout much of Africa, China and London while his mother worked for the United Nations...Eventually moved to upstate New York, where his mother taught at Colgate...Never played high school football, but did excel in soccer, basketball and track.



### JUSTIN FARGAS

25 RB

BORN: 1/25/80

6-1

220

RAIDERS: 4

NFL: 4

**COLLEGE: SOUTHERN CALIFORNIA** 

Raiders 3rd round pick in 2003.

PRO: Speedy running back who has played in 35 league games with one start...In three seasons, has rushed for 357 yards on 80 carries and has scored one touchdown...Caught 14 passes for 79 yards...Also a valuable contributor on special teams, returning 16 kickoffs for 315 yards and recording 19 tackles in coverage...2005: Played in the final 14 league games, seeing action in a reserve role at RB and on special teams...Rushed five times for 28 yards and caught one pass for nine yards...Recorded eight tackles on special teams duty...(9/25) @ PHI: Saw first action of the season at RB and gained two yards on one carry...(10/2) vs. DAL: Played at RB and rushed once for two yards...(10/16) vs. SD: Played on special teams and registered one solo tackle...(10/23) vs. BUF: Played on special teams...(10/30) @ TN: Played on special teams and recorded one solo stop...(11/6) @ KC: Played on special teams and tallied two tackles on kick coverage...(12/4) @ SD: Played on special teams, contributing one tackle...(12/18) vs. CLE: Played on special teams and recorded one tackle...(12/24) @ DEN: Played at RB and recorded a season-high 26 yards on two carries, with a long of 15 yards...Caught one pass for nine yards...Also had one tackle on special teams...(12/31) vs. NYG: Played at RB and tallied one solo tackle on special teams...2004: Saw action in 11 league games at RB and on special teams...Rushed 35 times for 126 yards...Notched the first touchdown of his career against Indianapolis (10/10) when he scored on a oneyard run...Also caught 11 passes for 68 yards...Recorded four tackles on special teams...(9/12) @ PIT: Played at RB, rushing seven times for 17 yards and catching two passes for 19 yards...Also played on special teams...(9/19) vs. BUF: Inactive...(9/26) vs. TB: Played at RB, rushing six times for 28 yards with a long of 15...Also played on special teams...(10/3) @ HOU: Played at RB, carrying the ball one time for three yards on third-and-one...Also played on special teams...(10/10) @ IND: Played at RB, carrying the ball one time for a one-yard touchdown, the first of his career...Also played on special teams...(10/17) vs. DEN: Played on special teams...Inactive for next three games...(11/21) vs. SD: Played on special teams...(11/28) @ DEN: Played at RB, rushing three times for no gain...Caught four passes for 15 yards...Also played on special teams...(12/5) vs. KC: Played at RB, rushing two times for 14 yards with a long of 15...Caught three passes for 17 yards...Also played on special teams...(12/12) @ ATL: Played at RB, carrying the ball one time for seven yards...Also played on special teams...(12/19) vs. TEN: Played at RB, rushing seven times for 17 yards with a long of five and caught one pass for 21 yards...Also played on special teams...(12/25) @ KC: Played at RB, rushing six times for a team-high 38 yards and caught one pass for a four-yard

loss...Also played on special teams, making one tackle...(1/2/05) vs. JAX: Played at RB, rushing one time for one yard...Made two tackles on special teams...2003: Played in 10 league games with one start before suffering a knee injury...Ran the ball 40 times for 203 yards with a team-high long of 53... Averaged 5.1 yards per carry, the highest average of any back with 20 or more carries...Had a team-high 53yard carry against Cincinnati (9/14)...Caught two passes for two yards...Finished third on the team in kickoff returns with 16 for 315 yards (19.7 per return) with a long of 32...(9/7) @ TN: Played in his first regular season game and carried the ball twice for six yards and caught one pass for six yards...Played on special teams...(9/14) vs. CIN: Played at RB, carrying the ball twice for 56 yards with a long of 53...Made one stop on special teams...(9/22) @ DEN: Played at RB, running the ball four times for nine yards with a long of four...Tied for a team-high two tackles on special teams...(9/28) SD: Played at RB, running the ball once for minus-2 yards...Returned five kickoffs for 83 yards with a long of 29...(10/5) @ CHI: Played on special teams, returning two kickoffs for 39 yards with a long of 22...(10/12) @ CLE: Made the first start of his career, running the ball six times for a team-high 33 yards with a long of 10...Made a team-high three stops on special teams...(10/20) vs. KC: Played at RB. running the ball three times for three yards...Caught one pass for minus-4 vards...Also played on special teams...(11/2) @ DET: Played at RB, carrying the ball three times for 12 yards with a long of seven...Returned two kickoffs for 60 yards with a long of 32...(11/9) vs. NYJ: Ran the ball 16 times for 62 yards, both team highs, with a long of nine...Returned five kickoffs for 99 yards with a long of 26...(11/16) vs. MIN: Played at RB, running the ball three times for 24 yards with a long of 12...Returned one kickoff for 21 yards before being placed on injured reserve...Drafted by the Raiders in the third round (96th overall) in 2003.

COLLEGE: Began his college career at the University of Michigan before transferring to Southern California for final season...Gained 1,077 yards with eight touchdowns on 257 carries (4.2 avg.) in three years...All-Pac 10 Conference second team selection in 2002 for Trojans and recipient of the team's Courage Award...Played in 12 games, starting vs. Oregon, Stanford, Arizona State and UCLA in his only year at Southern California...Caught eight passes for 101 yards (12.6) and returned seven kickoffs for 132 yards (18.9)...Carried 27 times for 139 yards and a 15-yard score, adding 25 yards on a kickoff return against Oregon and rushed nine times for 43 yards and a seven-yard touchdown vs. Stanford...Amassed 125 yards on 26 attempts, including a three-yard score, a 22yard kickoff return and two receptions for 48 yards against Arizona State...Earned Player of the Game honors as he carried 20 times for 123 yards, made four catches for 41 yards and returned a kickoff 26 yards against Notre Dame...Gained 122 yards on 20 attempts, including four and 50-yard touchdowns, adding nine yards on a reception and 33 yards on two kickoff returns against lowa in Orange Bowl...Sat out the 2001 season at Southern California under NCAA transfer rules...Played in 11 games for Michigan in 2000...Moved from tailback to free safety for the final seven contests...Recorded 10 tackles (eight solos) with a forced fumble...Carried 18 times for 85 yards (4.7) and returned seven kickoffs for 124 vards (17.7)...Redshirted in 1999...Played in 10 games at Michigan as a freshman...Carried 77 times for 277 yards (3.6) and a touchdown...Returned 16 kickoffs for 311 yards (19.4) and had a five-yard reception...Also made three solo tackles...Sociology major.


**PERSONAL:** Ran for 6,357 yards and 82 touchdowns on 668 carries (9.5), all school records, in his three-year (1995-97) high school career at Notre Dame High School in Sherman Oaks, Calif....As a senior, he was regarded as the nation's top prep running back...Named Parade All-American, USA Today All-USA first team, All-California Interscholastic Federation Southern Section first team, All-CIF Division III Offensive MVP, Los Angeles Times All-Valley MVP, Los Angeles Daily News All-Valley MVP and

All-Mission League MVP...In 1997, he rushed for 2,818 yards and 35 TDs on a school-record 313 carries (9.0)...In one game, he ran for 404 yards with six scores...As a junior in 1996, he gained 2,970 yards (then the third most in California history) with 38 TDs on 281 carries (10.6) while earning USA Today All-USA honorable mention, All-CIF Southern Section first team, All-CIF Division III Offensive Co-MVP, Los Angeles Times All-Valley MVP, Los Angeles Daily News All-Valley MVP and All-Mission League MVP honors...He also caught 22 passes for 284 yards (12.9) with four scores in 1996...As a 1995 sophomore fullback, he rushed for 569 yards and nine TDs on 74 carries (7.7)...Played defensive back all three years at Notre Dame...Also ran track, winning the state 100 meters crown in 1997 (his best in the 100 was 10.47)...Father, Antonio Fargas, is an actor who has appeared in numerous television shows.

				RECE	EIVING		RUSHING						
YEAR	TEAM	GP	GS	NO	YDS	AVG	LG	TD	ATT	YDS	AVG	LG	TD
2003	OAK	10	1	40	203	5.1	53	0	2	2	1.0	6	0
2004	OAK	11	0	35	126	3.6	15	1	11	68	6.2	21	0
2005	OAK	14	0	5	28	5.6	15	0	1	9	9.0	9	0
NFL TO	OTALS	35	1	80	357	4.4	53	1	14	79	5.6	21	0
		KIC	OFF R	ETURI	NS			PUNT	RETUR	RNS			
YEAR	TEAM	NO	YDS	AV	G L	G T	D	NO	FC	YDS	AVG	LG	TD
2003	OAK	16	315	19.	.7 3	2	0	0	0	0.0	0	0	0
ADDIT	ADDITIONAL STATISTICS: Threw incomplete pass in 2004.												

#### **CAREER SINGLE GAME HIGHS**

Rushing Attempts: 16 (11/9/03) vs. NYJ Rushing Yards: 62 (11/9/03) vs. NYJ Rushing Touchdowns: 1 (10/10/04) @ IND Longest Rush: 53 (9/14/03) vs. CIN Receptions: 4 (11/28/04) @ DEN Receiving Yards: 21 (12/19/04) vs. TEN Longest Reception: 21 (12/19/04) vs. TEN



# JOHN PAUL FOSCHI

270

BORN: 5/19/82 RAIDERS: 2 6-4 NFL: 2

COLLEGE: GEORGIA TECH

Signed by the Raiders as a free agent in November, 2004.

**PRO:** Has exhibited the ability to contribute at tight end, fullback and on special teams...**2005:** Played in 10 games with five starts in his first season on the active roster...Caught six passes for 37 yards with a long gain of 11...Also saw action on special teams...(9/8) @ NE: Made his professional debut, playing at TE, FB and contributing on special teams...(9/18) vs. KC: Played at FB...Inactive for next three games...(10/23) vs. BUF: Made his first career start at FB and caught two passes for 11 yards...Also had one solo tackle on special teams...(10/30) @ TN: Started

at FB and caught two passes for 14 yards...(11/6) @ KC: Played at FB and caught one pass for one yard...(11/13) vs. DEN: Played at FB and also played on special teams...(11/20) @ WAS: Started at FB...Inactive for next three weeks...(12/18) vs. CLE: Played at FB and also on special teams...(12/24) @ DEN: Started at FB and caught one pass for 11 yards...(12/31) vs. NYG: Started at FB and also played on special teams...2004: Signed to the Raiders practice squad (11/15) and spent the final seven games of the season there...Was in training camp with the New York Jets before being released prior to the start of the regular season...Originally signed with the Jets as an undrafted rookie free agent.


**COLLEGE:** Started 21 of 44 career games at Georgia Tech, recording 41 receptions for 377 yards and four touchdowns...Honorable mention All-ACC selection as Tech's starting TE following his senior year in 2003...Finished as Georgia Tech's third-leading receiver that season with 24 catches for 174 yards and two touchdowns...Caught nine passes for 75 yards and two touchdowns as a junior...On Atlantic Coast Conference Academic Honor Roll for 2002-03...Caught four passes for 58 yards, a 14.5-yard average, as a freshman...Building Construction major.

**PERSONAL:** Grew up on Long Island and attended Chaminade High School in Glen Head, N.Y....Four-year letterman in football and basketball...Named an All-American by PrepStar and SuperPrep...Caught 18 passes for 250 yards and two touchdowns as a senior, adding 45 tackles and 12 sacks on defense...Selected to Governor's Bowl All-Star Team (New York vs. New Jersey) following his prep career...Also earned first team all-Catholic League honors in basketball...Added 22 receptions for 330 yards and three scores as a junior and helped lead Chaminade to the New York Catholic High School title...Member of the National Honor Society.

				REC	EIVING	ì			RUSI	IING			
YEAR	TEAM	GP	GS	NO	YDS	AVG	LG	TD	ATT	YDS	AVG	LG	TD
2005	OAK	10	5	6	37	6.2	11	0	0	0	0.0	0	0

#### **CAREER SINGLE GAME HIGHS**

Receptions: 2, twice, last (10/30/05) @ TN Receiving Yards: 14 (10/30/05) @ TN Longest Reception: 11 (12/24/05) @ DEN



### CARLOS FRANCIS

**82** WF

BORN: 1/3/81 5-10 190 RAIDERS: 3 NFL: 3

COLLEGE: TEXAS TECH
Raiders 4th round pick in 2004.

**PRO:** Speedy, young wide receiver who has also seen action as a kick returner...Has played in five career league games...Recorded the fastest 40-yard dash time of any player at the 2004 NFL Combine...Has returned 14 kickoffs for 259 yards, an average of 18.5 yards per return...2005: Battled back from a knee injury,

returning to the field for the final preseason contest...Inactive for all 16 regular season games...2004: Played in five league games at WR and as a kickoff returner...Returned 14 kicks for 259 yards...In his first pro contest in the preseason opener (8/14 @ SF), caught a 36-yard touchdown and returned a kickoff 87 yards for another score...(9/12) @ PIT: Made his regular season pro debut in the season opener and returned four kicks for 94 yards with a long of 33...(9/19) vs. BUF: Returned one kick for seven yards...Inactive for next two games...(10/10) @ IND: Returned one kickoff for 17 yards...(10/17) vs. DEN: Returned three kicks for 59 yards with a long of 26...(10/24) vs. NO: Returned five kickoffs for 82 yards with a long of 27...Suffered a knee injury on his final return which forced him out of the lineup for the remainder of the season...Selected by Raiders in fourth round (99th overall) of the 2004 Draft.

COLLEGE: Four-year letterman at Texas Tech...Moved into the starting lineup during his freshman year...Over career, hauled in 216 passes for 3,031 yards (14.0 avg.) and 21 touchdowns...Only Wes Welker (259, 2000-03) had more career receptions for the Red Raiders...His 21 scoring grabs tied Welker's record, as both broke the previous mark of 20 touchdowns by Lloyd Hill (1990-93)...Joined Welker (3,069) and Hill (3,059) as the only players in school history to gain over 3,000 yards receiving in a career...Added 89 yards and a touchdown on 15 carries (5.9)...Named to the Big 12 Conference Commissioner's Academic Honor Roll...Also excelled in track for the Red Raiders, competing as a sprinter on the indoor and outdoor track team, in the 100, 200 and 4x100-meter relays...All-Big 12 Conference first team selection as a senior after hauling in a career-high 75 passes for 1,177 yards (15.7) and nine touchdowns...His 77 receptions rank eighth on the school's season record list and his 1,177 yards rank second, topped only by Hill's 1,261 yards in 1992...His nine scoring grabs rank fourth on Tech's season record chart...Added 42 yards on eight carries (5.2)...Closed out his career with six receptions for 90 yards vs. Navy in Alamo Bowl...As a junior, finished with 50 receptions for 632 yards (12.6) and seven touchdowns...Carried three times for 19 yards (6.3) and a score...Snared three passes for 99 yards, including a 67-yard touchdown vs. Oklahoma and made six catches for 88 yards and a score in Tangerine Bowl against Clemson...Had 50 receptions for 703 yards (14.1) and three touchdowns and gained 28 yards on four carries (7.0) as a sophomore...In 2000, set a school freshman game record with 234 yards on seven catches, including a 45-yard touchdown vs. Utah State...Not only did his 234 yards set a freshman record, it ranked fourth overall on the school's game record list...Finished redshirt freshman season with 41 catches for 519 yards (12.7) and a pair of touchdowns...Facing All-American cornerback and NFL first round pick Quentin Jammer, he snatched seven passes for 97 yards and a touchdown...Exercise and Sports Science major.

**PERSONAL:** Attended Southwest High School in his hometown of Fort Worth, Texas...All-District 9-4A selection as a receiver and cornerback as a senior after recording 33 solo and 23 assisted tackles, three interceptions, eight pass breakups, one forced and one recovered fumble on defense...Also caught 23 passes for 381 yards and three scores on offense...District 7-5A Sophomore of the Year and all-district selection in 1996...All-district as a sophomore...Also participated in track...Recorded a career best time of 10.18 in the 100-meters as a senior...Posted times of 10.2 in the 100-meters and 21.0 in the 200-meters as a junior.

KICKOFF RETURNS						PUNT RETURNS						
YEAR	TEAM	NO	YDS	AVG	LG	TD	NO	FC	YDS	AVG	LG	TD
2004	OAK	14	259	18.5	33	0	0	0	0	0.0	0	0
2005	OAK	0	0	0.0	0	0	0	0	0	0.0	0	0
NFL TOTALS		14	259	18.5	33	0	0	0	0	0.0	0	0

				REC	EIVING		RUSHING						
YEAR	TEAM	GP	GS	NO	YDS	AVG	LG	TD	ATT	YDS	AVG	LG	TD
2004	OAK	5	0	0	0	0.0	0	0	0	0	0.0	0	0
2005	OAK	0	0	0	0	0.0	0	0	0	0	0.0	0	0
NFL TOTALS 5 0 0 0 0.0					0	0	0	0	0.0	0	0		

### **CAREER SINGLE GAME HIGHS**

Kickoff Returns: 5 (10/24/04) vs. NO Kickoff Return Yards: 94 (9/12/04) @ PIT Longest Kickoff Return: 33 (9/12/04) @ PIT



### DOUG GABRIEL

**85** WR

BORN: 8/27/80

6-2 NFL: 4

215

RAIDERS: 4 NFL: 4
COLLEGE: CENTRAL FLORIDA

Raiders 5th round pick in 2003.

PRO: Explosive and productive wide receiver who has played in 42 league games with seven starts in his first three professional seasons...Has caught 71 passes for 1,122 yards and five touchdowns and returned 86 kickoffs for 1,850 yards (21.8 yards per return) and one touchdown...Also rushed three times for seven yards...2005: Played in 14 games with two starts and caught 37 passes for 554 yards and three touchdowns...All three numbers are career highs...Recorded his first two 100-yard receiving games, catching five balls for 101 yards against Buffalo in Week 7 (10/23) and hauling in eight passes for 100 yards and a touchdown in the season finale against the New York Giants (12/31)...Returned four kickoffs for 64 yards and rushed one time for a five-vard gain...Inactive for first two games of the year...(9/25) @ PHI: Made his season debut at WR and caught two passes for 35 yards, including a 27-yard touchdown in the fourth quarter...Also returned one kickoff for nine yards...(10/2) vs. DAL: Played at WR and on special teams...(10/16) vs. SD: Played at WR, leading the receivers with 84 yards on five catches...Recorded the longest reception of the day on a 32-yard pass...(10/23) vs. BUF: Started at WR and led the receivers with five catches for a career-high 101 yards, including a game- and season-long 38-yard reception...(10/30) @ TN: Played at WR and on special teams...Returned one kickoff for 21 yards...(11/6) @ KC: Played at WR and caught three passes for 37 yards with a long of 19...(11/13) vs. DEN: Started as the third WR, catching five passes for 58 yards...Caught a 14-yard pass in the fourth quarter for the team's second touchdown of the game...(11/20) @ WAS: Played at WR and recorded one catch for 37 yards...(11/27) vs. MIA: Played at WR and caught one pass for 23 yards...Also played on special teams...(12/4) @ SD: Played at WR and caught two passes for 28 yards...Also played on special teams, returning one kickoff for 15 yards...(12/11) @ NYJ: Played at WR and caught two passes for 24 yards...Also played on special teams...(12/18) vs. CLE: Played at WR and caught one pass for nine yards...Also returned one kickoff for 19 yards...(12/24) @ DEN: Played at WR, catching a pair of passes for 18 yards...(12/31) vs. NYG: Played at WR. leading the offense with a career-best eight receptions for 100 yards and one touchdown, averaging 12.5 yards per catch...2004: Played in all 16 league games, starting five...Made first career start on Halloween at San Diego (10/31)...Caught 33 passes for 551 yards and two touchdowns...Longest catch of the year, a 58-yarder,

came on his first career touchdown reception in the season opener at Pittsburgh (9/12)...Returned 53 kickoffs for 1,140 yards with a long of 64...Also had one punt return for seven yards...(9/12) @ PIT: Played at WR, catching three passes for a team-high 81 yards, including a 58-yard touchdown from Rich Gannon in the second quarter... Returned one kickoff for two vards...(9/19) vs. BUF: Played at WR...(9/26) vs. TB: Played at WR, catching one pass for 30 yards and returned four kickoffs for 145 yards, including a 64-yarder...(10/3) @ HOU: Played at WR, catching two passes for 20 yards...Averaged 28.4 yards on seven kickoff returns with a long of 42...(10/10) @ IND: Played at WR, catching one pass for 24 yards...Returned four kickoffs for 78 yards with a long of 41...(10/17) vs. DEN: Played at WR, catching one pass for 17 yards...Returned three kickoffs for 44 yards with a long of 16...(10/24) vs. NO: Played at WR, catching four passes for 59 yards with a long of 23...(10/31) @ SD: Made first career start at WR, catching three passes for a team-high 50 yards with a long of 19...Returned five kickoffs for 94 yards...(11/7) @ CAR: Started at WR, catching a team-high four passes for 60 yards with a long of 18...All four receptions went for first downs...Returned five kickoffs for 93 yards, an average of 18.6 yards per return...(11/21) vs. SD: Started at WR, catching two passes for 36 yards...Returned three kickoffs for 42 yards with a long of 23...(11/28) @ DEN: Played at WR, catching four passes for 51 yards with a long of 22...Returned three kickoffs for 82 yards, including a 41-yarder that set up a touchdown to Jerry Porter at the end of the first half...(12/5) vs. KC: Started at WR, catching one pass for 11 yards...Returned seven kickoffs with an average of 21.7 yards per return and a long of 37...(12/12) @ ATL: Played at WR, catching two passes for 19 yards with a long of 10...(12/19) vs. TEN: Started at WR, catching two passes for 52 yards, including a 45-yard touchdown in the third quarter, his second of the season...Returned three kickoffs for 36 yards with a long of 28 and fielded a punt for the first time in his career in the second quarter...(12/25) @ KC: Played at WR, catching one pass for 11 yards...Handled primary kickoff and punt return duties on special teams, returning five kicks for an average of 24.6 yards per return and returning one punt for seven yards...(1/2/05) vs. JAX: Played at WR, catching two passes for 30 yards...Returned three kickoffs for 50 yards and had one fair catch...2003: Played in 12 league games at WR and handled kickoff return duties...Caught one pass for 17 yards...Returned 29 kickoffs for 646 yards to average 22.3 per return with a long of 85 and one touchdown, all team highs...(9/7) @ TN: Inactive...(9/14) vs. CIN: Played for the first time in his career, seeing action on special teams and made one stop...(9/22) @ DEN: Played at WR and caught his first NFL pass for 17 yards...Played on special teams...(9/28) SD: Played on special teams, making one stop...(10/5) @ CHI; Played on special teams...(10/12) @ CLE: Played on special teams and made one stop...(10/20) vs. KC: Inactive...(11/2) @ DET: Inactive...(11/9) vs. NYJ: Inactive...(11/16) vs. MIN: Played on special teams, making one tackle...(11/23) @ KC: Played on special teams, returning four kickoffs for 88 yards with a long of 23...(11/30) vs. DEN: Returned three kickoffs for 42 yards with a long of 22...(12/7) @ PIT: Returned six kickoffs for 105 yards with a long of 23...(12/14) vs. BAL: Returned four kickoffs for 137 yards with a career-long of 71 yards to average 34.3 per attempt...(12/22) vs. GB: Returned seven kickoffs for 143 yards with a long of 25...(12/28) @ SD: Returned four kickoffs for 131 yards with a long of 85, a touchdown, the first of his career...Selected by the Raiders in the fifth round (167th overall) in the 2003 Draft.

**COLLEGE:** Two-year letterman at Central Florida, finishing his career with 97 receptions for 1,869 yards (19.3 avg.) and 20 touchdowns, adding 52 yards and a score on seven reverses (7.4) and 795 yards on 37 kickoff returns (21.5)...His 1,869 yards receiving rank ninth on the school's career record list while his 20 scoring grabs rank fifth...His average of 19.3 yards per catch is topped only by one player in UCF annals...His 795 yards on kickoff returns places him sixth on the school's all-time record chart while his 2,716 all-purpose yards rank ninth...In 2002, All-American Dream Team third

team and All-Mid American Conference first team choice by The NFL Draft Report, adding second team All-MAC honors from the league's coaches...Started every game, catching a team-high 75 passes for a school season record 1,237 yards (16.5), including 11 touchdowns...His 75 grabs rank seventh on UCF's season record chart while his 11 scoring catches rank sixth...His 1.237 vards broke the old Golden Knights record of 1,180 yards...Added 52 yards and a score on seven carries (7.4)...Returned 31 kickoffs for 632 yards (20.4)...His 632 yards rank sixth on UCF's season record list...Gained 1,921 all-purpose yards (160.1 yards per game), breaking the old school season record...Against Penn State, caught 11 passes for 153 yards and returned a kickoff 27 yards...His 11 grabs rank eighth on the school's game record list...Totaled 116 yards on five catches with an 80-yard score and returned three kickoffs for 66 yards against Arizona State...His 80-yarder was the fourth-longest reception in school history...Snatched six passes for 140 yards with touchdowns of six and 68 yards, adding 15 yards on two kickoff returns against Liberty...Gained 104 yards on seven catches with a 12-yard score, ran for a 12-yard gain and returned six kickoffs for 122 yards vs. Western Michigan...His 238 all-purpose yards rank eighth on the school's game record list...Against Syracuse, collected a school game record 324 all-purpose yards, as he hauled in 12 passes for 206 yards, returned five kickoffs for 117 yards and scored on a 1-yard reverse... His 324 yards broke the previous UCF record...Closed out his career with seven catches for 179 yards and touchdowns of 24, 35, 34 and 50 yards. adding 40 yards on two kickoff returns, against Ohio University...In his first season at Central Florida in 2001, finished fourth on the team with 22 receptions for 632 yards (28.7) and nine touchdowns...His yardage per reception average topped the old school season record of 21.8 yards by Bernard Ford in 1986 (30 catches, 653 yards)...In his first start for UCF, he grabbed three passes for 89 yards and a 24-yard score vs. Tulane and against Liberty, had scoring grabs of 83 and 26 yards, finishing with 124 yards on three receptions...His 83-yarder was the second-longest catch in school history...Followed with seven catches for 142 yards, including 25 and 16-yard touchdowns vs. Louisiana-Monroe...Set school records at Mississippi Gulf Coast Community College for touchdowns (17) and points (104) in 2000, accounting for 1,206 all-purpose yards...Named all-region and was the South Division Offensive MVP...Offensive MVP in the Mississippi Junior College All-Star Game and was named second team All-American by JC Gridwire...Originally signed with the University of Miami coming out of high school...Business major.

**PERSONAL:** Born in Miami and attended Dr. Phillips High School in Orlando...Caught 31 passes for 16 touchdowns and averaged better than 25 yards per catch as a senior, earning all-state and all-conference honors...Returned two kicks and two punts for touchdowns.

				REC	EIVING				RUS	HING			
YEAR	TEAM	GP	GS	NO	YDS	AVG	LG	TD	ATT	YDS	AVG	LG	TD
2003	OAK	12	0	1	17	17.0	17	0	0	0	0.0	0	0
2004	OAK	16	5	33	551	16.7	58t	2	2	7	3.5	4	0
2005	OAK	14	2	37	554	15.0	38	3	1	5	5.0	5	0
NFL TO	OTALS	42	7	71	1,122	15.8	58T	5	3	12	4.0	5	0
KICKOFF RETURNS													
		KICI	KOFF R	EIUR	NS			PUNT	RETUF	RNS			
YEAR	TEAM	NO	YDS	AV AV		G 1	ΓD	PUNT NO	RETUF FC	NS YDS	AVG	LG	TD
<b>YEAR</b> 2003	TEAM OAK				G L		Γ <b>D</b>				<b>AVG</b> 0.0	<b>LG</b>	<b>TD</b> 0
		NO	YDS	ΑV	<b>'G L</b> 0	5t		NO	FC	YDS			
2003	OAK	<b>NO</b> 29	<b>YDS</b> 646	AV 22	G L0	5t 4	1	<b>NO</b>	<b>FC</b> 0	YDS 0	0.0	0	0

### **CAREER SINGLE GAME HIGHS**

**Receptions:** 8 (12/31/05) vs. NYG

**Receiving Yards:** 101 (10/23/05) vs. BUF **Longest Reception:** 58 (9/12/04) @ PIT


Receiving Touchdowns: 1, five times, last (12/31/05) vs. NYG

Rushing Attempts: 1, three times, last (11/6/05) @ KC

Rushing Yards: 5 (11/6/05) @ KC

Kickoff Returns: 7, three times, last (12/5/04) vs. KC

Kickoff Return Yards: 152 (12/5/04) vs. KC Longest Kickoff Return: 85 (12/28/03) @ SD Kickoff Return for TD: 1 (12/28/03) @ SD



### ROBERT Gallery

70

BORN: 7/26/80 RAIDERS: 3 COLLEGE: IOWA

Raiders 1st round pick in 2004.

NFL: 3

6-7


325

PRO: Productive offensive lineman who has played in 31 league games in his first two pro seasons, starting 30...2005; Started 15 games at RT...Part of an offensive line that helped produce a 3,500-yard passer, a 1,000-yard receiver and a 1,000yard rusher...Also played on the kick protection unit on special teams...(9/8) @ NE: Started at RT and helped the team gain over 350 yards of total offense...(9/18) vs. KC: Started at RT as part of an offensive line that allowed the team to amass over 300 yards of total offense...(9/25) @ PHI: Started at RT as part of an offensive line that allowed QB Kerry Collins to throw for over 300 yards and two touchdowns...(10/2) vs. DAL: Started at RT and aided on an offensive line that allowed RB LaMont Jordan to rush for 126 yards...(10/16) vs. SD: Started at RT as part of an offensive line that allowed the team to tally over 300 yards of total offense...(10/23) vs. BUF: Started at RT, aiding an offensive line that allowed Jordan to rush for 122 yards and three touchdowns...(10/30) @ TN: Started at RT and helped the offense generate over 300 total vards...(11/13) vs. DEN: Started at RT. aiding an offensive line that allowed Collins to throw for over 300 yards and two touchdowns...(12/18) vs. CLE: Started at RT and helped pave the way for Jordan to rush for a career-high 132 yards...(12/31) vs. NYG: Sat out after suffering injury the previous week...2004: Played in every game and started the last 15 at RT...Protected Raiders QBs Rich Gannon and Collins, who combined to throw for over 4,000 yards...Part of an offensive line that surrendered the fifth-fewest sacks (30) in the NFL...Played on the kick protection unit on special teams...(9/12) @ PIT: Made his professional debut on the offensive line at both RT and LG, helping Gannon pass for 305 yards...(9/19) vs. BUF: Made his first career start at RT...(10/3) @ HOU: Started at RT, helping RB Amos Zereoue rush for 117 yards on just 14 carries...(10/24) vs. NO: Started at RT and gave Collins time to throw for 350 yards...(11/28) @ DEN: Started at RT, helping Collins pass for over 330 yards...(12/5) vs. KC: Started at RT, helping Collins throw for over 340 vards...(12/12) @ ATL: Started at RT, helping the team rush for over 130 yards...(12/19) vs. TEN: Started at RT, helping Collins throw for over 370 yards and five touchdowns...(1/2/05) vs. JAX: Started at RT and helped RB Zack Crockett

rush for over 130 yards...Selected by the Raiders with the second overall pick in the first round of the 2004 Draft.

COLLEGE: Outland Trophy winner in 2003 as the nation's best interior lineman...Unanimous All-America first team selection was rated the best prospect for the 2004 NFL Draft and received the highest rating of any offensive lineman (perfect 9.0 score) since Southern California's Tony Boselli (8.8) in 1995, by The NFL Draft Report...The Big Ten's Offensive Lineman of the Year...Did not allow a sack in his last 36 college games...Team captain who also excelled in the team's weight room, winning Iron Hawk Award honors in 2003, along with earning the Hayden Fry "Extra Heartbeat" Award...Named to the Big Ten's Academic All-Conference squad as a senior... Against Michigan State, made one of his best plays of the game, a touchdown-saving tackle following an lowa fumble...Helped lowa offense rush for 212 yards and gain 386 yards in total offense in a win over Penn State...In a win over Illinois, he helped the lowa offense gain a season-best 505 yards, including 244 rushing yards and 261 passing yards...In the Outback Bowl win over Florida, helped offense rush for 238 yards and gain 408 yards total offense...As a junior in 2002, he was a member of an lowa offense that set season records for total points (484), scoring average (37.2) and touchdowns (60)...Part of Iowa offense that totaled 593 yards total offense, including 376 net rushing yards and 217 passing yards, in win over Akron...Played every offensive down in a win at Miami, as Iowa rushed for 188 yards and had 256 yards passing...Played every offensive down in a win at Penn State as lowa scored 42 points and gained 470 yards total offense...Opened at left tackle vs. Southern Cal in Orange Bowl...As sophomore in 2001, was key member of offensive line as lowa led the Big Ten Conference in scoring with an average of 32.6 points per game...lowa's offense averaged 393.5 yards per game, including 175.3 yards rushing and 218.2 yards passing...Helped pave the way for a 1,000-yard rusher for the second straight season... As redshirt freshman in 2000, had three catches for 52 yards as starting tight end before moving to tackle prior to first Big Ten game at Indiana...Started final six games of the season at right tackle...Elementary Education major.

PERSONAL: Attended East Buchanan (Winthrop, Iowa) High...Three-year starter at tight end with 33 catches for 604 yards and three touchdowns, adding totals of 86 solo tackles and 90 assists, with three recovered fumbles and two interceptions as a tight end and outside linebacker during his career...Caught 11 passes for 207 yards and posted 76 tackles and two interceptions during his senior season...Also handled punting and kickoff duties...Helped the team compile a three-year record of 24-8, including a 19-2 mark in district play...Lettered in basketball and track...Placed second in the high jump (6-foot-5) at the Class 1A state meet as a junior...Named to the Des Moines Register Class 1A All-State first team, adding allconference first team honors as a junior and senior after earning honorable mention recognition as a sophomore...Honor roll student ...Named to the academic allstate football team and was a member of the National Honor Society and senior class president....Brother, Nick, was an All-Big Ten Conference punter for the Hawkeyes from 1993-96, and a younger brother, John, was a teammate and reserve punter (2001-present) at lowa...Sister, Julie, competed on lowa's track team.



## KELVIN GARMON

**69** d

BORN: 10/26/76 RAIDERS: 1 6-2 35

COLLEGE: BAYLOR


NFL: 7

Dallas, 1999-02; San Diego, 2002-03; Cleveland 2004-05. Signed by Raiders as a free agent in April, 2006.

PRO: Veteran performer who has 50 starts out of 52 league games played...2005: Did not play in the NFL in 2005...2004: Started eight games for Cleveland after signing as an unrestricted free agent and missed the rest of the season with a knee injury after being placed on injured reserve...2003: Started all 16 games at LG for San Diego...Was the team's only offensive lineman to start every game...Helped the Chargers rank third in the AFC in rushing and sixth in sacks allowed (29)...2002: Began the season with Dallas and started five games for the Cowboys before being traded to San Diego, where he played in seven games at LG...For the year, totaled 12 games played, including 10 starts...Acquired by the Chargers (10/12) from Dallas in exchange for a 2003 draft choice...Started Weeks 1-5 at quard for the Cowboys prior to the trade...Started Weeks 12-16 at quard for the Chargers...2001: Only new starter on the Dallas offensive line, starting all 16 games...First NFL start (11/9) vs. TB...Blocked for RB Emmitt Smith, leading way to 100-yard performances (10/15) vs. WAS, @ AZ (12/12) and vs. SF (12/30)...2000: Inactive for first 15 games for Dallas...Dressed for season finale (12/25) @ TN, but did not play...1999: Spent season with Dallas on reserve nonfootball injury list, rehabilitating fractured leg suffered during his senior season at Baylor...Originally drafted by Dallas in the seventh round, 243rd overall, of the 1999 Draft.

**COLLEGE:** Played every position on the offensive line except center at Baylor...Senior year ended after four games as a result of fractured leg...Started at both guard and tackle as a junior and sophomore...Majored in Physical Therapy.

**PERSONAL:** Born in Fort Worth, Texas...Played offensive and defensive line at Haltom High School in Haltom, Texas...Earned all-district and all-state honors as a senior...Also earned varsity letters in basketball and track...Married.



## DERRICK GIBSON

36

215

BORN: 3/22/79

6-2

RAIDERS: 6

NFL: 6

COLLEGE: FLORIDA STATE

Raiders 1st round pick in 2001.

**PRO:** Physical safety who has played in 38 league games with 18 starts in five pro seasons...Has intercepted three passes and returned them for 25 yards...Also has two sacks for minus-21 yards...**2005:** Started the first six games of the year before suffering a season-ending wrist injury...Totaled 30 tackles (25 solo), three passes defensed, one fumble recovery and one sack for a 14-yard loss...(9/8) @ NE: Started at SS and

recorded six tackles (four)...Also registered a solo stop on special teams...(9/18) vs. KC: Started at SS and had three solo tackles and one pass defensed...Also had three solo tackles on special teams...(9/25) @ PHI: Started at SS, registering four solo tackles...Also recovered a fumble in the fourth quarter, ending a 66-yard drive at Oakland's two-vard line...Also played on special teams...(10/2) vs. DAL: Started at SS and led the defense with eight tackles (six)...Had one sack for a 14-yard loss...Also played on special teams...(10/16) vs. SD: Started at SS, recording six solo tackles and assisting on another...Also had two passes defensed...Had one solo tackle while playing on special teams...(10/23) vs. BUF: Started at SS, contributing two solo tackles...Also played on special teams...Placed on Injured Reserve (10/28)...2004: Suffered seasonending shoulder injury in the final preseason game and spent season on injured reserve...2003: Played in 15 league games with 14 starts at safety...Finished the season with 66 tackles, one sack for seven yards, two interceptions for 16 yards, three passes defensed and one forced fumble...Finished fifth on the squad in tackles with 66...(9/7) @ TN: Started at SS and made three tackles, one pass defensed and an interception that he returned 11 yards...Had a team-high two special teams tackles...(9/14) vs. CIN: Started at SS. making a team and career-high 10 tackles...(9/22) @ DEN: Started at SS, making three stops and forcing one fumble...(9/28) vs. SD: Started at SS, making nine tackles...(10/5) @ CHI: Started at SS and made two tackles...(10/12) @ CLE: Started at SS and made two tackles...(10/20) vs. KC: Started at SS, making five stops...(11/2) @ DET: Started at SS, making three tackles...(11/9) vs. NYJ: Started at SS, making two tackles...(11/16) vs. MIN: Played at S, making two tackles...(11/23) @ KC: Started at SS and played on special teams before being injured...(11/30) vs. DEN: Inactive...(12/7) @ PIT: Started at SS, making six stops with one interception, his second of the season, returning it five yards...(12/14) vs. BAL: Started at SS, making four tackles and one sack for seven yards...(12/22) vs. GB: Started at SS, making eight tackles and had one pass defensed...(12/28) @ SD: Started at SS and made six tackles...2002: Played in all 16 league games with 12 starts at SS...Finished the season with 64 tackles, ranking fifth on the squad...Added six passes defensed, fourth-best on the team...Played on special teams, making two stops and recovering one fumble...Made at least five tackles in eight contests and a season-high eight tackles twice at Buffalo (10/6) and against San Francisco (11/3)...(9/8) vs. SEA: Started at SS and made five stops...(9/15) @ PIT: Started at SS, making a team-high six stops and one pass defensed...(9/29) vs. TN: Started at SS and made six stops...(10/6) @ BUF: Started at SS and tied for a team-high with eight tackles and added one pass defensed...(10/13) @ STL: Started at SS, making five stops...(10/20) vs. SD: Started at SS and made five tackles...(10/27) @ KC: Started at SS. making four stops...(11/3) vs. SF: Started at SS. making eight tackles...(11/11) @ DEN: Started at SS, finishing third on the team in tackles with six and one pass defensed...(11/17) vs. NE: Started at SS and made three tackles...(11/24) @ AZ: Started at SS, making three stops...(12/2) vs. NYJ: Played in nickel and dime packages...(12/8) @ SD: Played at SS, making two stops and one pass defensed...(12/15) @ MIA: Played in nickel and dime packages, making one stop...(12/22) vs. DEN: Played at S and tied for a team-high with two passes defensed...(12/28) vs. KC: Played at S and made two stops...Postseason: (1/12/03) vs. NYJ: Played at SS in AFC Divisional Playoff and made one stop...(1/19/03) vs. TN: Played at SS in AFC Championship Game, making two stops...Super Bowl XXXVII (1/26) vs. TB: Played at SS and played on special teams...2001: Played in all 16 league games in his first season with the Silver and Black...Had 10 tackles, three passes defensed and returned one interception for nine yards in his rookie campaign...Also had six special teams tackles...(9/23) @ MIA: Made the first interception of his career and returned it nine yards to set up a scoring drive...(9/30) vs. SEA, Played at S and made two stops...(11/25) @ NYG: Made a season and career-high three stops and also played special teams...(12/9) vs. KC: Had two stops and one defensed...Postseason: (1/12/02) vs. NYJ: In the AFC Wild Card Game, saw action at

S, making four stops, including one pass defensed and one tackle on special teams...(1/19/02) @ NE: In the AFC Divisional Playoff Game, played on special teams...Drafted by Raiders in first round (28th overall) in 2001.

COLLEGE: Four-year letterman at Florida State who finished his career with 214 tackles (137 solos), nine stops behind the line of scrimmage, seven interceptions and 16 pass deflections...In 2000, All-Atlantic Coast Conference selection after recording 71 tackles (49) with four stops for losses of six yards...Caused two fumbles and recovered three others...Intercepted two passes and had seven pass break-ups...Returned an interception 24 yards on the season's opening series against BYU...Against Georgia Tech, caused a fumble inside the red zone to stop a scoring drive and made seven tackles (four)...Registered a season-high 13 tackles (nine) against Miami...Recovered two fumbles, caused another and made five tackles (four) against Virginia...Picked off a pass near the goal line, recovered a fumble, deflected a pass and posted seven solo tackles against Clemson...Closed out his career in Orange Bowl against Oklahoma with six tackles, including one for a 3-yard loss...All-Atlantic Coast Conference selection as a junior in 1999 after recording 73 tackles (45) with two sacks and three stops for losses of five yards...Deflected eight passes and had four interceptions for 40 yards in returns...Registered a season-high 12 tackles (seven) and deflected a pass against Georgia Tech...Against North Carolina, had interception returns of five and 21 yards as he also posted six tackles...Starter as sophomore and earned Player of the Game honors vs. Texas A&M, Southern California, Maryland, Miami, Clemson, Georgia Tech, Virginia, Florida and Wake Forest...Came up with 46 tackles (29) and two stops for a total loss of nine yards...Deflected a pass and intercepted another...Made a pair of solo stops, deflected a pass near the goal line and intercepted another, returning the ball 43 yards to set up a touchdown drive in the Fiesta Bowl against Tennessee...As a freshman in 1997, played in every game as a reserve free safety...Finished with 23 tackles (14)...Registered a season-high five solo tackles and recovered a blocked punt and returned it one yard for a touchdown against Duke...Criminal Justice major.

**PERSONAL:** All-American selection following his senior year at Killian High in his hometown of Miami...Rated the best prospect in Florida by several analysts...Recorded 65 tackles, caused eight fumbles, had seven sacks and two interceptions during his senior year...Named to the Prep Star Dream Team...Selected Southeast Defensive Player of the Year by Prep Football Report.

YEAR	TEAM	GP	GS	SACKS	YDS	FF	FR	PD	INT	YDS	LG
2001	OAK	16	0	0	0	0	0	4	1	9	9
2002	OAK	16	12	0	0	0	1	6	0	0	0
2003	OAK	15	14	1	7	1	0	3	2	16	11
2004	OAK	0	0	0	0	0	0	0	0	0	0
2005	OAK	6	6	1	14	0	1	3	0	0	0
NFL TO	TALS	53	32	2	21	1	2	16	3	25	11

#### CAREER SINGLE GAME HIGHS

**Tackles:** 10 (9/14/03) vs. CIN

Forced Fumbles: 1 (9/22/03) @ DEN

Fumble Recoveries: 1, twice, last (9/25/05) @ PHI Interceptions: 1, three times, last (12/7/03) @ PIT

Return Yards: 11 (9/7/03) @ TN Longest Return: 11 (9/7/03) @ TN

Passes Defensed: 2, twice, last (10/16/05) vs. SD

**Sacks:** 1, twice, last (10/2/05) vs. DAL **Sack Yards:** 14 (10/2/05) vs. DAL



# **DeJUAN GREEN**

28 RB

BORN: 5/13/80 RAIDERS: 1 5-11 205 NFL: 1

COLLEGE: SOUTH FLORIDA

Signed by the Raiders as a free agent on April, 2004.

**PRO:** Young runner who has been on Raiders practice squad for past two seasons...Saw action in NFL Europe this spring with the Hamburg Sea Devils...Rushed for 216 yards on 57 carries with three touchdowns...Added seven receptions for 52 yards...**2005:** With Raiders during training camp and preseason...Spent season on the Raiders practice squad and after being released prior to start of regular season...**2004:** Spent training camp with the Raiders before being released...Signed to the practice squad and spent entire season with the Raiders...Originally signed with the Raiders as an undrafted rookie free agent.

**COLLEGE:** Shared running back duties as senior at University of South Florida...In 2002, finished with 61 carries for 192 yards and one touchdown and had seven catches for 28 yards...Had a season-best 43 yards on 11 carries in win over Southern Miss...Season-high 14 carries for 33 yards at Oklahoma...Lone touchdown came in win over No. 25 Bowling Green...Also had 11 carries for 31 yards in same game...Played two seasons at Georgia before transferring to USF in 2001...In 2000, played in five games for the Bulldogs and carried the ball 12 times for 44 yards with a long of 14 vs. New Mexico State...Also had one reception for 16 yards against Arkansas...Played in six games as freshman at Georgia and finished season with 13 carries for eight yards.

**PERSONAL:** Played football and ran track at Raines High School in Atlanta...Super Prep All-American...First team all-state, all-area, all-district and all-conference...Led team to a state championship in his 1997 junior season, rushing for 920 yards on a team that went 15-0...Ran for 1,818 yards as a senior in 1998 and scored 22 touchdowns...Also won a state title in the 100-meter dash.



## JAKE GROVE

64

300

BORN: 1/22/80 RAIDERS: 3 6-4

NFL: 3

**COLLEGE: VIRGINIA TECH** 

Raiders 2nd round pick in 2004.

**PRO:** Aggressive, versatile young lineman who has started games at guard and center...Has played in 19 league games during his first two seasons, starting 16...2005: Played in 10 games, starting eight at both center and guard...Part of an offensive line that helped produce a 3,500-yard passer, 1,000-yard receiver and 1,000-yard rusher...(9/8) @ NE: Started at C and helped the team gain over 350 yards of total offense...(9/18) vs. KC: Started at C, aiding an offensive line that helped amass over 300 yards of total offense...(9/25) @ PHI: Started at C and helped provide protec-

tion for QB Kerry Collins to throw for over 300 yards and two touchdowns...(10/2) vs. DAL: Started at C as part of an offensive line that allowed RB LaMont Jordan to rush for 126 yards...Inactive for next two weeks...(10/30) @ TN: Suited up, but did not play...(11/6) @ KC: Saw reserve action at G...(11/13) vs. DEN: Played at C...(11/20) @ WAS: Returned to the starting lineup at C. helping the team amass over 300 yards of total offense...(11/27) vs. MIA: Started at C and also played on special teams...(12/4) @ SD: Started at LG...(12/11) @ NYJ: Started at LG...Inactive for the final three games of the season...2004: Played in the final nine games of the season, starting the last eight at RG...Suited up, but did not play in the first seven games before making his NFL debut on Halloween at San Diego (10/31)...Played in a reserve role at C...(11/7) @ CAR: Made first career start at RG...(11/21) vs. SD: Started at RG...(11/28) @ DEN: Started at RG, helping Collins pass for over 330 vards...Also played on special teams...(12/5) vs. KC: Started at RG, helping Collins throw for over 340 vards...Also played on special teams...(12/12) @ ATL: Started at RG, helping the team rush for over 130 yards...Also played on special teams...(12/19) vs. TEN: Started at RG, helping Collins throw for over 370 yards and five touchdowns...Also played on special teams...(12/25) @ KC: Started at RG and played on special teams...(1/2/05) vs. JAX: Started at RG and helped RB Zack Crockett rush for over 130 yards...Second round selection by the Raiders (45th overall) in 2004.

COLLEGE: One of three players in Virginia Tech history to earn unanimous All-American honors, joining center Jim Pyne (1993) and linebacker Corey Moore (1999)...Started all 14 games at C as a senior and graded out at over 90 percent...Tech's strongest player with a nearly 500-pound bench press...Also ability to handle long snap...Saw action on 565 snaps while starting 10 games at right guard as a junior in 2002...Played the last eight games of the 2001 season, including the Gator Bowl, with a broken hand...Still managed to lead the team in knockdown blocks with 48...In 2001, played in all 11 games, averaging 51 offensive snaps per game...Had a team-high 48 knockdown blocks...Recorded a team-high 10 knockdowns on 37 snaps in the opener against UConn...Graded out at 86 percent with four knockdowns at Rutgers...Switched back to center during the spring...Earned the George Preas Award as the most valuable offensive performer during the spring...Saw action in every game in 2000 as redshirt freshman...Also plaved against Clemson in the Gator Bowl...Moved from center to guard during the spring...Finished spring workouts as the starter at right guard...Residential Property Management major.

PERSONAL: Born in Johnson City, Tenn. and attended Jefferson Forest (Forest, Va.) High, lettering two years as an offensive and defensive lineman...First team All-American pick by Prep Star...Rated the No. 20 player in Virginia by The Roanoke Times...Named the 1997 Region III and Seminole District Defensive Player of the Year...All-district and all-region pick on both offense and defense...Picked first team all-state as a defensive tackle by both the coaches and the Associated Press...Helped the team to the state Group AA Championship Game in 1997...Registered 101 tackles (48 solos) with nine sacks and three fumble recoveries in his final year...Had three sacks, caused two fumbles and made 13 tackles in a game...Grew two inches and added 40 pounds between his junior and senior seasons...Married.



## **JOE HALL**

**33** FB

280

BORN: 11/3/79

6-2

RAIDERS: 1 NFL: 2

**COLLEGE: KANSAS STATE** 

Kansas City, 2005.

Signed by Raiders as a free agent in April, 2006.

PRO: Signed by Raiders during offseason...2005: With Kansas City Chiefs during training camp after playing in NFL Europe...Released by Chiefs after spending time on injured reserve list...2004: With Kansas City, released prior to start of season...2003: Spent preseason and training camp with Kansas City, released prior to start of regular season...Re-joined Chiefs as member of the practice squad...2002: Originally signed by St. Louis as an undrafted rookie free agent, but waived prior to the season.

**COLLEGE:** Saw duty in 19 games in two seasons at Kansas State after beginning his college career at Palomar (Calif.)...Compiled 160 carries for 864 yards (5.4 avg.) and nine TDs for the Wildcats...Played in 10 games, rushing 39 times for 251 yards (6.4) with three TDs as a senior...Did not play football in 2000...Appeared in nine games, carrying the ball 121 times for a team-high 613 yards (5.1) with six TDs as a sophomore...Selected the California Offensive Player of the Year, first team All-America and All-Mission as a sophomore at Palomar, when he rushed for 1,760 yards and 24 TDs...Gained 833 yards as a freshman...Named second team all-state and the Mission Conference Offensive Player of the Year...Majored in Humanities and English.

**PERSONAL:** Three-year letterman at Artesia High School in Lakewood, Calif....Two-time All-Suburban League selection and was named first team All-California Interscholastic Foundation during his senior year...Scored 30 touchdowns his senior year...Also lettered four times in basketball, earning first team All-CIF honors and was a three-time first team All-Suburban League player.



# BOBBY HAMILTON 98 DE

BORN: 7/1/71 RAIDERS: 3 6-5 285

NFL: 12

**COLLEGE: SOUTHERN MISSISSIPPI** 

Seattle 1994-95; New York Jets 1996-99; New England 2000-03. Signed by Raiders as a free agent in May, 2004.

PRO: Experienced, physical defensive end regarded as one of the premier runstopping defensive ends in the National Football League...Has played in 148 league games with 102 starts in 11 pro seasons...Won two Super Bowls as a member of the New England Patriots...Has recorded 18.5 career sacks, two forced fumbles, six fumble recoveries and an interception...2005: Played in 14 contests with 13 starts...Finished the year with 56 tackles (50 solo), one sack for a five-yard loss, four passes defensed, one forced fumble and two fumble recoveries...Also contributed on special teams...Made his 100th career start in Week 15 against Cleveland (12/18)...(9/8) @ NE: Started at DE against his former team and record-

ed four tackles (two)...Served as a defensive captain for the game...(9/18) vs. KC: Started at DE and contributed three solo tackles and one pass defensed...(9/25) @ PHI: Started at DE and had two passes defensed...(10/2) vs. DAL: Started at DE, registering five tackles (four)...(10/16) vs. SD: Started at DE and contributed two solo tackles...(10/23) vs. BUF: Started at DE and also contributed on special teams...(10/30) @ TN: Started at DE and registered five tackles — all solo stops...Recovered a fumble and returned it eight yards...Inactive for next two games...(11/20) @ WAS: Returned at DE, recording three solo tackles and one fumble recovery...(11/27) vs. MIA: Started at DE and registered seven tackles, all of them solo...(12/4) @ SD: Started at DE, recording five solo tackles, one sack for a loss of five yards, and one forced fumble...(12/11) @ NYJ: Started at DE and registered six total tackles, four of them solo...(12/18) vs. CLE: Started 100th game of career at DE, recording a pair of solo tackles...(12/24) @ DEN: Started at DE, tallying six solo tackles and assisting on another...(12/31) vs. NYG: Started at DE, tying a season-high with seven solo tackles...Also had one pass defensed...2004: Played in all 16 league games in his first season with the Silver and Black, starting 15 at DE...Tallied 57 tackles (27), three passes defensed and 1.5 sacks for 9.5 yards in losses...(9/12) @ PIT: Started at DE in his first game with the Raiders, making three tackles...(9/19) vs. BUF: Started at DE, making four tackles and shared a sack for a one-yard loss...(9/26) vs. TB: Started at DE...(10/3) @ HOU: Played at DE, making four tackles...(10/10) @ IND: Started at DE and recorded seven tackles...(10/17) vs. DEN: Started at DE, making three tackles...(10/24) vs. NO: Started at DE, recording five tackles and one pass defensed...(10/31) @ SD: Started at DE, making five tackles...(11/7) @ CAR: Started at DE, making one tackle...(11/21) vs. SD: Started at DE, recording three tackles and two passes defensed...(11/28) @ DEN: Started at DE, making five tackles...Also played on special teams...(12/5) vs. KC: Started at DE, making four tackles...Also played on special teams...(12/12) @ ATL: Started at DE, making one tackle...Also played on special teams...(12/19) vs. TEN: Started at DE, making two tackles...Also played on special teams...(12/25) @ KC: Started at DE, making four tackles... Recorded his first solo sack of the season for a nine-yard loss in the third quarter...(1/2/05) vs. JAX: Started at DE, making six tackles (four)...Also played on special teams...2003: Started in all 16 league games, including Super Bowl XXXVIII for the New England Patriots at DE...Had 46 tackles and three passes defensed...(9/7) @ BUF: Started at DE, making four stops...(9/14) @ PHI: Started at DE, making one stop...(9/21) vs. NYJ: Started at DE, making four tackles...(9/29) @ WAS: Started at DE and made one tackle...(10/5) vs. TN: Started at DE, making three stops...(10/12) vs. NYG: Started at DE, making three tackles...(10/19) @ MIA: Started at DE, making a season-high five stops...(10/26) vs. CLE: Started at DE, making three stops...(11/3) @ DEN: Started at DE, making three stops...(11/16) vs. DAL: Started at DE, making two stops...(11/23) @ HOU: Started at DE, making three stops...(11/30) @ IND: Started at DE, making three stops...(12/7) vs. MIA: Started at DE, making one tackle...(12/14) vs. JAX: Started at DE, making two tackles...(12/20) @ NYJ: Started at DE, making two stops...(12/27) vs. BUF: Started at DE, making three stops...Postseason: Started in all three playoff games for New England, including Super Bowl XXXVIII...2002: Started in 15 league games at DE for New England...Finished the season with 55 tackles, two sacks, one interception and two passes defensed...(9/9) vs. PIT: Did not suit up...(9/15) @ NYJ: Started at DE, making three stops and one sack...(9/22) vs. KC: Started at DE, making eight tackles...(9/29) @ SD: Started at DE, making three stops...(10/6) @ MIA: Started at DE, making four stops and had one pass defensed...(10/13) vs. GB: Started at DE, making four stops...(10/27) vs. DEN: Started at DE, making four tackles...(11/3) @ BUF: Started at DE...(11/10) @ CHI: Started at DE, making one stop...(11/17) @ OAK: Started at DE, making one stop...(11/24) vs. MIN: Started at DE...(11/28) @ DET: Started at DE, making one stop and the first interception of his career...(12/8) vs. BUF: Started at DE, making one stop...(12/16) @ TN: Started at DE, making seven tackles...(12/22) vs. NYJ: Started at DE, making seven tackles...(12/29) vs. MIA: Started at DE, making three tackles...2001: Played in all 16 league games with 15 starts at DE and DT...Finished the season with 52 tackles, five passes defensed, a fumble recovery and seven sacks to lead the Patriots and set a new career high...(9/9) @ CIN: Started at DE, making one stop...(9/23) vs. NYJ: Started at DE, making eight tackles...(9/30) vs. IND: Started at DE, making four stops...(10/7) @ MIA: Started at DE, making three stops...(10/14) vs. SD: Started at DE, making five tackles...(10/21) @ IND: Started at DE, posting four stops, two sacks and one fumble recovery...(10/28) @ DEN: Started at DE, making one stop...(11/4) @ ATL: Started at DE, making one tackle and one sack...(11/11) vs. BUF: Played at DE, making one tackle and a half-sack...(11/18) vs. STL: Started at DE, making three stops...(11/25) vs. NO: Started at DE, making one stop and one pass defensed...(12/2) @ NYJ: Started at DE, making five tackles and a halfsack...(12/9) vs. CLE: Started at DE, making four tackles...(12/16) @ BUF: Started at DE, making three tackles...(12/22) vs. MIA: Started at DE, making four tackles and one sack...(1/6/02) @ CAR: Started at DE. posting two passes defensed...2000: Started in all 16 league games at DE, making a career-high 79 tackles, including 1.5 sacks...His 79 tackles led all NFL defensive linemen on the season...Also recovered a fumble and had five passes defensed...(9/3) vs. TB: Started at DE, making five tackles...(9/11) @ NYJ: Started at DE...(9/24) @ MIA: Started at DE, making six stops...(10/15) vs. NYJ: Started at DE and made a season-high 10 stops...(12/10) @ CHI: Started at DE, making seven tackles and one sack...(12/17) @ BUF: Started at DE, making five stops...1999: Played in seven league games for the Jets at DE...Made a total of 11 tackles and added four more on special teams...(9/19) @ BUF: Made a season-high three tackles...(10/3) @ DEN: Tied his season high with three tackles...1998: Played in all 16 league games with one start for the Jets...Made 27 tackles on the year...(9/6) @ SF: Played at DE, making two tackles...(9/13) vs. BAL: Played at DE, making four stops...(10/11) @ STL: Played at DE, posting a season-high six tackles...(10/25) vs. ATL: Played at DE, making two stops...(12/27) vs. NE: Played at DE, making three stops...1997: Played in 16 league games at DE for the Jets, recording 24 tackles, one sack and three passes defensed...Also played on special teams...(8/31) @ SEA: Made two stops...(9/7) vs. BUF: Played at DE, making one stop...(9/21) @ OAK: Played at DE, making two stops...(10/5) vs. IND: Played at DE, posting one tackle and one sack...(10/12) vs. MIA: Played at DE, making two stops...(10/19) vs. NE: Played at DE, making two tackles...(12/7) vs. IND: Played at DE, making a season-high four tackles...1996: Played in 15 games with 11 starts for the Jets at DE...Finished second on the team in sacks with 4.5... Had 57 tackles, two passes defensed, two fumble recoveries and one forced fumble...Started the season on the practice squad before being signed to the 53-man roster...(9/8) vs. IND: Saw first NFL action, making two stops...(9/15) @ MIA: Played at DE, making three tackles...(9/29) @ WAS: Made his first career start at DE, making two stops...(10/13) @ JAX: Started at DE, recording eight tackles, two sacks and a forced fumble...(10/20) vs. BUF: Started at DE, making four stops...(12/1) vs. HOU: Started at DE, making a career-high 11 tackles and one pass defensed...(12/8) @ NE: Started at DE, posting four tackles and a sack...(12/22) vs. MIA: Started at DE, recording four tackles and one sack...Also played in NFL Europe, starting nine of 11 games for Amsterdam...Recorded 30 tackles and five sacks...1995: Spent training camp with Seattle before being released prior to the season opener...1994: Signed with Seattle as a rookie free agent (4/29), but suffered a knee injury in the team's first preseason game and was placed on injured reserve.

**COLLEGE:** A four-year letterman and two-year starter at Southern Mississippi... Finished his career with 173 tackles, 18 sacks and 18 tackles for a loss...Achieved


career highs with 66 tackles and 14 tackles for a loss as a senior...Led the team with eight sacks as a senior, two off the school record.

**PERSONAL:** Lettered in football as two-way lineman at East Marion High in Columbia, Miss....Also lettered in basketball as a forward and center and in track and field...Married with one daughter.

YEAR	TEAM	GP	GS	SACKS	YDS	FF	FR	INT
1994	SEA	0	0	0	0	0	0	0
1995	SEA	0	0	0	0	0	0	0
1996	NYJ	15	11	4.5	15	1	2	0
1997	NYJ	16	0	1	2	0	0	0
1998	NYJ	16	1	0	0	0	0	0
1999	NYJ	7	0	0	0	0	0	0
2000	NE	16	16	1.5	4.5	0	1	0
2001	NE	16	15	7	41.5	0	1	0
2002	NE	16	15	2	7	0	0	1
2003	NE	16	16	0	0	0	0	0
2004	OAK	16	16	1.5	9.5	0	0	0
2005	OAK	14	13	1	5	1	2	0
NFL TO	OTALS	148	103	18.5	84.5	2	6	1

### **CAREER SINGLE GAME HIGHS**

**Tackles:** 11, twice, last (10/12/02) vs. GB **Sacks:** 2, twice, last (10/21/01) @ IND **Interceptions:** 1 (11/28/02) @ DET



### ANTTAJ HAWTHORNE 77

BORN: 11/15/81

Raiders 6th round pick in 2005.

6-3 310

RAIDERS: 2

NFL: 2

COLLEGE: WISCONSIN

PRO: Young defensive lineman who showed promise in limited action as a rookie...Played in two league games in his first professional season and recorded two tackles...2005: Spent the first 12 weeks of the season on the practice squad...Signed to the active roster (12/2) for the final five games of the year...Saw action in two contests and registered two tackles...(12/4) @ SD: Made his professional debut and played at DT...Inactive for next three weeks...(12/31) vs. NYG: Played at DT in the season finale and assisted on a pair of tackles...Sixth round selection by the Raiders (175th overall) in the 2005 Draft.

**COLLEGE:** Regarded as one of the premier defensive tackles in the nation as a senior in 2004...Called "the best defensive lineman I've ever coached" by Wisconsin Head Coach Barry Alvarez...Played in 49 games and started 41 consecutive contests at defensive tackle for the Badgers...Finished his career with 201 tackles with 12 sacks for minus-51 yards, 42.5 stops for losses of 115 yards, 20 quarterback pressures, four fumble recoveries, two forced fumbles, an interception

and four pass deflections...Three-time All-Big Ten selection, including being named to the first team following his junior and senior seasons...Third team All-American. consensus first team All-Big Ten selection and team captain as a senior in 2004...Started every game at DT and registered 42 tackles, six sacks for minus-30 vards, 11.5 tackles behind the line of scrimmage for 43 yards in losses and a guarterback pressure...Also intercepted a pass, recovered a fumble and batted down one pass...All-Big Ten Conference first team selection by the media following his junior season in 2003...Recipient of the team's Jay Seiler Coaches Appreciation Award for improvement, attitude and willingness to help the program...Recorded a career-high 75 tackles with four sacks for minus-17 yards and five quarterback pressures in 2003...Led the team and ranked second in the conference with 20 stops for losses of 54 yards...Caused two fumbles and deflected a pass during junior campaign... As a sophomore in 2002, started every game at left defensive tackle and recorded 68 tackles, leading the team's down linemen...Had two sacks for minus-14 yards and seven stops for losses of 13 yards...Recorded 12 quarterback pressures, ranking third on the team...Recovered two fumbles and deflected two passes...Played in 11 games, starting vs. Michigan and Minnesota at nose guard as a true freshman...Finished with 16 tackles, four stops for losses of five yards and a pair of quarterback pressures...Also recovered a fumble...African-American Studies maior.

**PERSONAL:** Born in New Haven, Conn. and attended Hamden (Conn.) High...Named to the USA Today and Reebok/ESPN first team All-American squad as a senior and was a member of Prep Star's "Dream Team" and Super Prep's first team All-American unit...Participated in the National High School All-Star Game in Dallas...Rated the ninth-best player in the country by Tom Lemming's Prep Football Report (second-ranked defensive player)...All-state choice in each of his last three years...Registered 102 solo tackles, 17 sacks and seven forced fumbles as a senior...Closed out his career with more than 250 tackles, 38 stops behind the line of scrimmage, 30 sacks and 14 recovered fumbles.



# COREY

325

BORN: 7/26/77 RAIDERS: 3

6-4 NFL: 5

COLLEGE: CLEMSON

Buffalo, 2000-02.


Signed with the Raiders as a free agent in 2003.

PRO: Has been a valuable contributor on the offensive line and special teams in three seasons with the Silver and Black...Has played in 34 league games with 12 starts since entering the NFL in 1999 with Buffalo...2005: Played in 11 games as a reserve offensive lineman and on special teams...(9/8) @ NE: Contributed on special teams...Inactive for next three games...(10/16) vs. SD: Dressed, but did not play...(10/23) vs. BUF: Dressed, but did not play...(10/30) @ TN: Lined up as an extra TE in short yardage situations and played on special teams...(11/6) @ KC: Lined up as an extra TE in short yardage situations and played on special teams...(11/13) vs. DEN: Played on special teams...(11/20) @ WAS: Lined up at TE in short yardage situations...Also played on special teams...(11/27) vs. MIA: Played as an extra TE and also on special teams...(12/14) @ SD: Played on special teams...(12/11) @ NYJ: Played on special teams...(12/18) vs. CLE: Played as an

extra TE and also on special teams...(12/24) @ DEN: Played as an extra TE and also contributed on special teams...(12/31) vs. NYG: Played as an extra TE and also on special teams...2004: Spent training camp with the Raiders before being released prior to start of the regular season...Re-signed and spent the final seven games on the active roster, playing in the final three...(12/19) vs. TEN: Saw first action of the year on special teams...(12/25) @ KC: Played on special teams...(1/2/05) vs. JAX: Played at RG and on special teams...2003: Spent training camp with the Raiders before being released prior to start of the regular season...Re-signed with the team (12/2) and saw action in the final four games of the season...(12/7) @ PIT: Played on special teams...(12/14) vs. BAL: Played on special teams...(12/22) vs. GB: Played on special teams...(12/28) @ SD: Played on special teams...2002: In camp with the Bills and was released prior to the first regular season contest (9/1)...2001: Made NFL debut for the Bills by starting (9/9) vs. NO at RG...Played in all 16 regular season games, including 12 starts at RG...Allocated to NFL Europe by Buffalo...Started at OT for the Amsterdam Admirals...2000: Signed by Buffalo as a free agent (4/26) and spent the entire season on the practice squad...1999: Originally signed with Buffalo as an undrafted rookie free agent (4/23)...Spent training camp with Buffalo and released after the preseason.

**COLLEGE:** Second team All-ACC selection following his junior season at Clemson...Left Clemson after just three years and starting all 11 games in 1998...Started 22 of his final 23 games...Saw action in five games as a true freshman in 1996...Majored in Parks, Recreation and Tourism Management.

**PERSONAL:** Born in Gainesville, Ga....Four-year letterman at North Hall High School and was ranked as the sixth-best offensive lineman entering the ACC in 1996...Played offensive and defensive line in high school and finished his senior season with 75 tackles, five sacks and three fumble recoveries...Also wrestled and won the state shot put title as a junior...Married.



# **GRANT**IRONS

96 LB

BORN: 7/7/79 6-6 RAIDERS: 4 NFL: 5

**COLLEGE: NOTRE DAME** 

Buffalo, 2003.

Signed by Raiders as a free agent in December, 2003.

PRO: Physical young defender whose father also played for the Silver and Black...Has seen action at LB, DE and on special teams in three seasons with the Raiders...Has played in 39 league games with three starts and recorded 3.5 sacks...2005: Played in 15 games with one start, seeing action at DE and OLB...Recorded four tackles, including three solos...Also saw extensive action on special teams...(9/8) @ NE: Started at OLB in the season opener and recorded one solo tackle...(9/18) vs. KC: Played at OLB and on special teams...(9/25) @ PHI: Played at DE and LB and on special teams...(10/2) vs. DAL: Played at DE and also contributed on special teams...(10/23) vs. BUF: Played at DE and also contributed on special teams...(10/30) @ TN: Played at LB and on special teams...(11/6) @ KC: Played at LB and DE, registering a pair of solo tackles...(11/13) vs. DEN: Played at DE and LB...(11/20) @ WAS: Played at both DE and LB...(11/27) vs. MIA: Played at both

DE and LB...(12/4) @ SD: Played at DE and LB...(12/11) @ NYJ: Played at LB, assisting on one tackle...(12/18) vs. CLE: Played at LB and also on special teams...(12/24) @ DEN: Played at LB and also contributed on special teams...(12/31) vs. NYG: Inactive for the season finale...2004: Saw action in eight league games and started two contests, both against Kansas City...Registered 12 tackles (10 solo) on defense and one sack...(9/12) @ PIT: Played at OLB...(9/19) vs. BUF: Played at OLB...Inactive for next seven games...(11/21) vs. SD: Returned to action, playing at LB and on special teams...(11/28) @ DEN: Played at LB and on special teams...(12/5) vs. KC: Made first career start at DE and recorded two tackles and one pass defensed...Also played on special teams...(12/12) @ ATL: Played at DE and OLB, making three tackles...Also played on special teams...(12/19) vs. TEN: Played at OLB and DE, making three tackles...Pressured Tennessee QB into intentionally grounding the ball in the end zone, resulting in a safety to seal the victory...Also played on special teams...(12/25) @ KC: Started at OLB, making four tackles and recording his first sack of the season when he dropped Kansas City QB Trent Green for a two-yard loss in the fourth quarter...(1/2/05) vs. JAX: Inactive for season finale...2003: Signed to active roster (12/18)...(12/22) vs. GB: Inactive...(12/28) @ SD: Suited up for the first time as a Raider, playing at DE...2002: Appeared in 15 league games for Buffalo...Finished the year with 2.5 sacks and 13 tackles...(9/3) vs. NYJ: Made his pro debut in season opener and recorded a sack...(10/13) @ HOU: Notched his second career sack with a six-yard takedown in the third quarter...(10/20) @ MIA: Had seasonhigh three tackles and shared a sack in the fourth quarter...Signed with Buffalo in 2003 as an undrafted rookie free agent.

**COLLEGE:** One of four Notre Dame captains for two straight seasons (2000-01)...Was a fifth-year senior who returned to the Irish starting lineup in 2001 after shoulder surgery forced him to miss most of the 2000 schedule...Started six games in 2001 at DE...Starter at left DE in 1999...Started first 10 games at that spot for two seasons...A 2001 preseason second team All-America pick by Street & Smith's...Played in 43 career games, making 26 starts at numerous positions on defense...Totaled 142 tackles (79) and 10 tackles before suffering broken leg...Irish starter at the rush outside linebacker position for the first five games of 1998...Played in nine games overall...One of six freshmen to earn a letter in 1997...Played in all 13 games in 1997, starting vs. Michigan State, Michigan and Stanford.

PERSONAL: Attended The Woodlands High in The Woodlands, Texas, near Houston...USA Today first team All-America as a prep senior in 1996...Named national player of the year by Touchdown Club of Columbus (Ohio)...Received national Dial Scholar-Athlete Award, thanks to 3.87 grade-point average, as top male scholar-athlete in the country...Received Franklin D. Watkins Memorial Trophy, presented by the National Alliance of African-American Athletes, as the top male African-American high school scholar-athlete in the country...Led team in tackles each of his last three seasons...Three-time all-district and all-county pick...Three-time first team all-district in baseball as first baseman...Elected senior class president...Graduated in May 2001 from Notre Dame's Mendoza College of Business, with major in management information systems...Enrolled in graduate school seeking a master's degree in business management...Father, Gerald Sr., played for the Raiders from 1970-75 and with Cleveland from 1976-79...Brother of former Michigan All-America LB and captain Jarrett Irons...Another brother, Gerald Jr., played football at Nebraska as a lineman.



## SEBASTIAN JANIKOWSKI 1 1

250

BORN: 3/2/78 6-2
RAIDERS: 7 NFL: 7
COLLEGE: FLORIDA STATE

Raiders 1st round pick in 2000.

**PRO:** Productive kicker who has led the team in scoring in each of his first six seasons...Has played in 93 league games and seven postseason contests, including Super Bowl XXXVII...Has scored in every game of his professional career...Owns the highest field goal percentage in Raiders history at 78.4... Has made 138 of 176 career field goal attempts and is 227 of 229 on extra point attempts...Has topped the century mark in scoring in four of his six professional seasons...641 career points ranks third in team history and is the most by any Raider player after six seasons with the club...Booted the longest field goal in club history, a 55-yarder, (11/2/03 @ DET)...Tied an NFL record with four field goals in one guarter (10/5/03 @ CHI)...Twice tied the team record for most field goals in a game, five (10/29/00 vs. DEN and 10/5/03 @ CHI)...Has kicked three or more field goals in a game 16 times and has booted four or more in a game six times...Named AFC Special Teams Player of the Month in September, 2001 and won AFC Special Teams Player of the Week following Week 9 of his rookie year in 2000 and after Week 4 of the 2005 season...Just the fifth kicker drafted in the first round in NFL history...2005: Played in all 16 games...Led the team in scoring for the sixth straight season, racking up 90 points...Connected on 20 of 30 field goal attempts and was perfect on 30 extra points...Kicked off 70 times and put 22 in the end zone with 11 touchbacks...Named AFC Special Teams Player of the Week for Week 4 when he was perfect on four field goal attempts and accounted for 13 of the team's 19 points in a 19-13 victory over Dallas (10/2)...Made at least three field goals in three games...(9/8) @ NE: Kicked off four times, putting one into the end zone... Connected on both extra point attempts...Missed only field goal attempt from 43 yards...(9/18) vs. KC: Kicked off four times...Also hit both extra point attempts and was one-for-two on field goal tries, connecting from 29 yards in the second quarter...(9/25) @ PHI: Kicked off five times, putting three in the end zone with one touchback...Also converted on both extra points and made two of four field goals, connecting from 28 and 26 yards...(10/2) vs. DAL: Made all four field goal attempts, including two of over 40 yards in the fourth guarter to put the Raiders up, 19-13, including a season-long 49-yarder...Connected on only extra point attempt...Also kicked off six times, putting five in the end zone, four of which were touchbacks...Earned AFC Special Teams Player of the Week honors for his efforts...(10/16) vs. SD: Converted both extra point attempts...(10/23) vs. BUF: Made only field goal attempt from 25 yards...Converted on all five extra point attempts...Also kicked off seven times, placing one in the end zone...(10/30) @ TN: Connected on both field goal attempts (22 and 32 yards) and was perfect on four extra points...Kicked off seven times, putting six into the end zone with four touchbacks...(11/6) @ KC: Was perfect on three field goal attempts, hitting from 32, 49 and 48 yards, all in the first half...Kicked off six times...His "pooch" kicks helped limit Kansas City return specialist Dante Hall to just 15.8 yards per return...(11/13) vs. DEN: Kicked off four times, putting one in the end zone for a touchback...Also hit a 40-yard field goal in the fourth guarter and made both extra point attempts...(11/20) @ WAS: Kicked the game-winning field goal from 19 vards out in the fourth quarter to put the Raiders up by three points...Also connected on extra point attempt and two other field goals, one from 30 yards and another from 25 yards...Kicked off five times, putting one in the end zone for a touchback...(11/27) vs. MIA: Kicked off five times, putting three in the end zone...Also connected on all three extra point attempts...(12/4) @ SD: Kicked off three times, putting one in the end zone...Hit a 37-yard field goal to score the first points of the game in the first quarter...Also converted only extra point attempt...(12/11) @ NYJ: Connected on a 42-yard field goal attempt in the second quarter and on only extra point try after WR Jerry Porter's fourth quarter touchdown...Also kicked off three times...(12/18) vs. CLE: Connected on only extra point try...Also kicked off twice...(12/24) @ DEN: Connected on a 43-yard field goal for the team's only score of the day in the fourth guarter...Also kicked off twice...(12/31) vs. NYG: Converted all three extra point attempts...Also kicked off four times...2004: Played in all 16 games...Led the team in scoring for the fifth consecutive year and topped the century mark in scoring for the fourth time in five years, finishing with 106 points...Tallied the 100th field goal of his career against Tampa Bay (9/26) when he drilled a 39-yarder in the third quarter...Recorded the most accurate season of his career, connecting on 89.3 percent of his field goal attempts (25 of 28), while going 31 of 32 on extra points... Kicked off 76 times, putting 27 into the end zone with 12 resulting in touchbacks... Nailed a 19-yard field goal at Carolina (11/7) with nine seconds left to win the game...Also booted a game-winning field goal against Buffalo (9/19), connecting from 33 yards out to put the Raiders ahead with 2:27 remaining in the contest...(9/12) @ PIT: Connected on field goals of 28 and 38 yards and made only extra point attempt...Kicked off five times...(9/19) vs. BUF: Connected on field goals of 21 and 33 yards and made only extra point attempt...33-yard FG with 2:27 remaining in the game proved to be the game-winner...Also recorded one tackle...(9/26) vs. TB: Was good on three of four field goal attempts, connecting from 23, 40 and 39 yards, and was perfect on three extra points... Kicked off seven times, putting three in the end zone with one touchback...(10/3) @ HOU: Made one of two field goal attempts, missing a 35-yarder, before connecting on a 50-yard attempt and was perfect on two extra point attempts...Kicked off four times, placing one in the end zone...(10/10) @ IND: Was perfect on two extra point attempts...Kicked off three times, putting two in the end zone with one touchback...(10/17) vs. DEN: Made his only field goal attempt, a 35-yarder...Kicked off twice, putting one into the end zone for a touchback...(10/24) vs. NO: Scored a season-high 14 points, going four-for-four on field goals and two-for-two on extra points...Connected from 28, 42, 44 and 40 yards...Kicked off seven times and put three in the end zone with two touchbacks...(10/31) @ SD: Was perfect on two extra point attempts and put all three kickoffs into the end zone with one touchback...(11/7) @ CAR: Perfect on two field goal attempts, connecting from 26 yards in the first guarter and on a game-winning 19-yarder with just six seconds left in the game...Made all three extra point attempts...Kicked off six times, putting one in the end zone...(11/21) vs. SD: Connected on a 31-yard field goal, his only attempt of the game...Was perfect on two PAT attempts...Kicked off four times, putting two into the end zone with one resulting in a touchback...(11/28) @ DEN: Kicked off five times, putting two into the end zone with one touchback...Missed on a 48-yard field goal attempt and connected on one of two extra point attempts...(12/5) vs. KC: Connected on field goals of 27 and 36 yards and was perfect on three extra point attempts...Kicked off six times, putting two into the end zone with one touchback...(12/12) @ ATL: Connected on a season-long 52-vard field goal attempt in the first guarter — his longest since making a career-long 55-yarder on 11/2/03 at Detroit...Also connected on only extra point attempt...Kicked off three times, placing one in the end zone...(12/19) vs. TEN: Connected on his only field goal attempt of the game from 42 yards out in the fourth quarter and was perfect on five extra point

attempts...Kicked off seven times, putting a season-high four into the end zone with two kicks resulting in touchbacks...(12/25) @ KC: Went three-for-three on field goal attempts, connecting from 40, 45 and 46 yards...The 46-yarder put the Raiders ahead, 30-28, with just 1:03 to play in the game... Was perfect on three extra point attempts...(1/2/05) vs. JAX: Was perfect on two field goal attempts, connecting from 35 yards out in the first guarter and again from 27 yards on the last play of the first half...Kicked off three times...2003: Played in all 16 league games and led the team in scoring for the fourth consecutive season with 94 points...Converted 88 percent (22 of 25) of field goal attempts...Connected on a career high and franchise record 55-yard field goal at Detroit (11/2)...Tied career and franchise single-game highs with five FGs at Chicago (10/5)...(9/7) @ TEN: Converted on two FG attempts, both from 47 yards...Kicked off five times with two going into the end zone with one touchback...(9/14) vs. CIN: Converted all three FG attempts from 26, 39 and 40 yards, including the game-winner...Kicked off six times with two going into the end zone and one touchback...(9/22) @ DEN: Converted on only FG attempt of the game from 41 yards...Kicked off three times with two going into the end zone for touchbacks...(9/28) vs. SD: Converted both FG attempts from 23 and 46, the game-winner...Kicked off seven times with two going into the end zone and one touchback...(10/5) @ CHI: Converted on five of six FG attempts, tying a personal best for field goals made and attempts...Made field goals from 32, 33, 36, 39 and 49 yards with one blocked...Kicked off six times with four going into the end zone with one touchback...Had first missed PAT of his career following 147 straight...(10/12) @ CLE: Converted on lone PAT and kicked off twice with one going into the end zone...(10/20) vs. KC: Converted on only FG attempt from 27 yards and one PAT...Kicked off three times...(11/2) @ DET: Converted two of three FG attempts from 24 and a franchise-record 55...Kicked off three times and made lone PAT...(11/9) vs. NYJ: Converted only FG attempt from 22 yards...Kicked off six times with one going into the end zone for a touchback...(11/16) vs. MIN: Missed Ione FG attempt from 52 yards...Kicked off five times with one going into the end zone...(11/23) @ KC: Converted on only FG attempt from 41 yards...Made all three PATs and kicked off five times...(11/30) vs. DEN: Connected on both FG attempts from 46 and 48 yards...Kicked off three times with one going into the end zone...(12/7) @ PIT: Did not attempt a FG, making one PAT...Kicked off twice with one going into the end zone...(12/14) vs. BAL: Made both FG attempts from 23 and 37 yards...Made both PATs while kicking off five times with one going into the end zone...(12/22) vs. GB: Kicked off twice and made only PAT of the game...(12/28) @ SD: Converted both PATs...Kicked off three times...2002: Played in all 16 league games while leading the team in scoring for the third straight season with 128 points, second-highest in team history behind Jeff Jaeger, who had 132 points in 1993...The 128-point performance ranked first in the AFC and was tied for fourth in the NFL...Posted career highs in field goal attempts with 33 and field goals made with 26...Also set career highs in kickoffs (97), kickoffs into the end zone (48) and touchbacks (22)...The 22 touchbacks ranked first in the NFL...Finished the season by making 18 of his last 20 FG attempts...(9/8) vs. SEA: Converted on only FG attempt, a 27-yarder...Had six kickoffs with three going into the end zone and two touchbacks...Connected on all four PATs...(9/15) @ PIT: Connected on three of four FG attempts from 27, 41 and 45 while missing from 46...Had seven kickoffs with four going into the end zone...Made all three PATs...(9/29) vs. TN: Converted on lone FG attempt from 28 yards...Had nine kickoffs with seven going into the end zone and six for touchbacks...Made all seven PATs...(10/6) @ BUF: Had eight kickoffs with six going into the end zone and five touchbacks...(10/13) @ STL: Converted on two of three FG attempts from 32 and 45 while missing from 35...Had four kickoffs with two going into the end zone...(10/20) vs. SD: Had five kickoffs with one going into the end zone for a touchback...Made all three PATs and missed two FG attempts...(10/27)

@ KC: Connected on one of two field goals from 32 yards and had a 44-yard attempt blocked, the first block of his career...Kicked off three times with two going into the end zone...(11/3) vs. SF: Connected on both FG attempts from 23 and 42...Had six kickoffs with two going into the end zone and one touchback...(11/11) @ DEN: Converted on both FG attempts from 32 and 47 yards...Made all three PATs with the fourth PAT not being an attempt as it was mishandled and he attempted to run it in for a two-point conversion...Had seven kickoffs with four going into the end zone with one touchback...(11/17) vs. NE: Converted on two of three FG attempts from 28 and 39 yards and had one blocked from 49 yards...Had six kickoffs with one going into the end zone...Made all three PATs...(11/24) @ AZ: Converted on both field goal attempts from 37 and 51 and all five PATs...Had eight kickoffs with four going into the end zone and one touchback...Also had one tackle...(12/2) vs. NYJ: Converted on all four FG attempts from 23, 29, 36 and 48 yards...Made both PATs...Kicked off seven times with two going into the end zone...(12/8) @ SD: Converted on two of three FG attempts from 20 and 51, tying a season-long, while missing from 49...Kicked off six times with four going into the end zone and two touchbacks to bring his total to an NFL season-high 19 on the season...Made all three PATs...(12/15) @ MIA: Converted all three FG attempts from 26, 38 and 45 yards...Kicked off five times with two going into the end zone...Made only PAT...(12/22) vs. DEN: Converted four PATs and kicked off five times with two going into the end zone with one touchback...(12/28) vs. KC: Converted sole FG attempt from 27 yards out and all three PATs...Postseason: (1/12) vs. NYJ: Converted three of four field goal attempts from 29, 31 and 34 yards in AFC Divisional Playoffs...Made all three PATs and kicked off seven times with none going into the end zone...(1/19) vs. TEN: Connected on both field goal attempts from 32 and 43 yards...Made all five PATs in the AFC Championship Game...Kicked off seven times with no touchbacks...Super Bowl XXXVII (1/26) vs. TB: Made only field goal attempt from 40 yards...Kicked off five times with one going into the end zone and one touchback...2001: Played in 15 games, missing the final regular season contest...Had 111 points to lead the team for the second straight season...Connected on 23 of 28 field goal attempts on the season...The 23 field goals were the most made since 1996 (Cole Ford, 24)...Converted on 11 of 12 attempts...Made at least two field goals in seven contests...Made at least three field goals in three games and four field goals in two games...Converted all 42 PATs to rank first in the AFC and fourth in the NFL... His 82 kickoffs tied for second in the AFC and third in the NFL...Of the 82 kickoffs, 23 were 70-plus yards to rank third in the AFC and fifth in the NFL...Had 12 touchbacks. which tied for second-most in the NFL...Ranked fourth in the AFC and eighth in the NFL in touchback percentage (14.6)...Finished third in the AFC and tied for fifth in the NFL in kickoffs that reached the end zone with 23...Finished with 11 opponent possessions starting inside the opponents 20-yard line to rank second in the AFC and tied for third in the NFL...(9/9) @ KC: Connected on all four field goal attempts from 43, 42, 36 and 31 yards with 15 seconds remaining in the game for the win...(9/23) @ MIA: Connected on all three field goal attempts from 42, 25 and 45 yards...Connected on all eight field goal attempts and six PATs in September to win AFC Special Teams Player of the Month honors...(10/14) @ IND: Converted on three of four field goal attempts, missing a 59-yarder that ties his longest field goal attempt and second-longest attempt in Raiders history...Connected on field goals from 39, 42 and 37 yards with 2:22 remaining in the game to extend the lead for the win...(12/15) @ SD: Made both field goal attempts from 20 and 31 yards with 1:11 remaining in the game for the win...Postseason: (1/12/02) vs. NYJ: Connected on all three field goal attempts from 21, 41 and 45 yards in AFC Wild Card Game...Had eight kickoffs with no touchbacks in the game...Also made one tackle...Made all four PATs...(1/19/02) @ NE: Connected on both field goals from 38 and 45 yards in AFC Divisional

Playoff Game...Had five kickoffs with no touchbacks...Made only PAT in the game...2000: Had a team-high 112 points to rank fifth in the AFC and ninth in the NFL...The 112 points were the most scored by a Raider since 1993 (Jaeger, 132)...Had 83 kickoffs with 23 going into the end zone and 14 touchbacks, second-best in the NFL...Connected on 22 of 32 field goals to rank ninth in the AFC...Tied for first in the AFC by making a then-career long 54-yard field goal...Connected on all 46 PATs to rank second in the AFC and NFL...The 43 PATs were the most by a Raider since 1983 (Chris Bahr, 51)...(9/10) @ IND: Had seven kickoffs, all going into the end zone with a season-high three touchbacks...Also made his first career field goal from 24 yards out...(10/15) @ KC: Had five kickoffs with one touchback...Also connected on two of four field goal attempts, including the game-winner from 43 yards...(10/29) @ SD: Connected on five field goals tying Jaeger's franchise record...Converted on a 54-yard field goal to tie George Fleming (10/1/61) and Jaeger (10/4/92) for the old franchise record...Also connected on a 24-yarder to win the game...Postseason: (1/6/01) vs. MIA: Connected on two of three field goals from 33 and 36 yards in the AFC Divisional Playoff Game...Also had six kickoffs, four going into the end zone and one touchback...(1/14/01) vs. BAL: Connected on one field goal from 24 yards in AFC Championship Game...Selected by the Raiders in the first round (17th overall) of the 2000 Draft.

COLLEGE: In only three seasons, finished Florida State career ranked second on the school's career record list in scoring with 324 points...In 1999, consensus All-American and All-Atlantic Coast Conference first team selection...Recipient of the Lou Groza Award, given to the nation's top kicking specialist...Led the team in scoring with 116 points, the third-highest season total in school history...Connected on 23 of 30 field goals and all 47 extra point attempts...His 23 field goals rank behind his 1998 school season record of 27...Against North Carolina State, connected on field goals from 30, 47, 22, 31 and 47 yards and had three PATs...His five field goals tied the school game record, first set by Bill Capece vs. Pittsburgh in 1980 and matched his own mark set vs. Maryland in 1998...As sophomore, winner of the Lou Groza Award...Named All-American by the Associated Press. Football Writer's Association and Football News...First team All-ACC pick...Set school and ACC records for field goals in a season with 27...Made 27 of his 32 attempts (84.4 percent)...Set the ACC and Florida State season kick scoring record with 123 points, which also ranks second on the FSU all-time season scoring list...Led the nation with an average of 2.25 field goals per game...Against Duke, made a career-high eight PATs to go with 35 and 40-yard field goals...As freshman in 1997, led the Seminoles in scoring with 85 points...Began the season as the starter on kickoffs...Made 16 of 21 field goals and converted 37 of 39 extra points...Ranked sixth in the nation with 1.45 field goals per game and 30th with 7.64 points per game...His 56-yarder set a school record...General Studies major.

**PERSONAL:** Played football only in his senior season at Seabreeze High in Daytona Beach, Fla....Was 31 of 31 on extra points and 9 of 15 on field goals...Nailed a career-long 60-yarder against Palatka, which was also the second longest field goal in state history...Also hit field goals from 56, 53 and 51 yards...Had just two kickoffs returned and 80 percent went through the end zone...First team All-USA selection by USA Today and also earned All-American accolades...Selected to play in the Florida-Georgia All-Star Game...Listed as the state's top kicking prospect on the Florida Times-Union Super 75...Scored a state record 69 goals as a senior for the school's soccer team....Former member of the Polish national under-17 soccer team...Turned down various soccer contract offers in South America to enroll at Florida State.

					SC	ORING	à					
YEAR	TEAM	GP	FG	FGA	PCT	LG	BLK	XP	XPA	PCT	BLK P	OINTS
2000	OAK	14	22	32	68.8	54	0	46	46	100.0	0	112
2001	OAK	15	23	28	82.1	52	1	42	42	100.0	0	111
2002	OAK	16	26	33	78.8	51	2	50	50	100.0	0	128
2003	OAK	16	22	25	88.0	55	1	28	29	96.6	0	94
2004	OAK	16	25	28	89.3	52	0	31	32	96.9	0	106
2005	OAK	16	20	30	66.7	49	1	30	30	100.0	0	90
NFL TO	ΓALS	93	138	176	78.4	55	5	227	229	99.1	0	641
					FIELD	GOA	LS					
YEAR	TEAM	1-19	PCT	20-2	29 F	СТ	30-39	PCT	40-49	PCT	50+	PCT
2000	OAK	1/1	100.0	6,	/6 10	0.00	6/7	85.7	8/14	57.1	1/4	25.0
2001	OAK	0/0	0.0	7,	/7 10	0.00	9/10	90.0	6/9	66.7	1/2	50.0
2002	OAK	0/0	0.0	10/1	1 9	90.9	7/8	87.5	7/12	58.3	2/2	100.0
2003	OAK	0/0	0.0	6,	/6 10	0.00	6/6	100.0	9/10	90.0	1/3	33.3
2004	OAK	1/1	100.0	7,	/7 10	0.00	7/8	87.5	8/10	80.0	2/2	100.0
2005	OAK	1/1	100.0	7,	/8 8	37.5	5/6	83.3	7/12	58.3	0/3	0.0
NFL TO	TALS	3/3	100.0	43/4	15 9	95.6	40/45	88.9	45/67	67.2	7/16	43.8

### **CAREER SINGLE GAME HIGHS**

Kickoffs: 9 (9/29/02) vs. TN

In End Zone: 7, twice, last (9/29/02) vs. TN

Touchbacks: 6 (9/29/02) vs. TN

Field Goals Made: 5, twice, last (10/5/03) @ CHI Field Goals Attempted: 6, twice, last (10/5/03) @ CHI Longest Field Goal Made: 55 (11/2/03) @ DET Longest Field Goal Attempt: 61 (12/4/05) @ SD

	200	6 GAM	E-BY-GA	ME S	ΓΔΤΙΩΤ	ics			
OPPONENT		FGM			30-39		50-59	60+	PATS
9/8 @ NE	1	0	0-0	0-0	0-0	0-1	0-0	0-0	2-2
9/18 KC	2	1	0-0	1-1	0-0	0-0	0-1	0-1	2-2
9/25 @ PHI	4	2	0-0	2-2	0-1	0-1	0-0	0-0	2-2
10/2 DAL	4	4	0-0	1-1	1-1	2-2	0-0	0-0	1-1
10/16 SD	0	0	0-0	0-0	0-0	0-0	0-0	0-0	2-2
10/23 BUF	1	1	0-0	1-1	0-0	0-0	0-0	0-0	5-5
10/30 @ TN	2	2	0-0	1-1	1-1	0-0	0-0	0-0	4-4
11/6 @ KC	3	3	0-0	0-0	1-1	2-2	0-0	0-0	0-0
11/13 DEN	2	1	0-0	0-0	0-0	1-2	0-0	0-0	2-2
11/20 @ WAS	4	3	1-1	1-1	1-1	0-1	0-0	0-0	1-1
11/27 MIA	0	0	0-0	0-0	0-0	0-0	0-0	0-0	3-3
12/4 @ SD	2	1	0-0	0-0	1-1	0-0	0-0	0-1	1-1
12/11 @ NYJ	2	1	0-0	0-1	0-0	1-1	0-0	0-0	1-1
12/18 CLE	2	0	0-0	0-0	0-0	0-1	0-1	0-0	1-1
12/24 @ DEN	1	1	0-0	0-0	0-0	1-1	0-0	0-0	0-0
12/31 NYG	0	0	0-0	0-0	0-0	0-0	0-0	0-0	3-3
TOTAL	30	20	1-1	7-8	5-6	7-12	0-2	0-1	30-30



## LANCE JOHNSTONE 51 DI

BORN: 6/11/73 RAIDERS: 6

6-5 250

AIDERS: 6 NFL: 11

**COLLEGE: TEMPLE** 

Oakland, 1996-00; Minnesota, 2001-05. Signed by Raiders as a free agent in April, 2006.

PRO: Talented defensive end with excellent speed and explosion now in his second stint with the Silver and Black...His 70.0 career sacks ranks sixth all-time among active players in the NFL entering the 2006 season...Has played in 155 league games with 80 starting nods...Has scored five touchdowns during career on fumble and interception returns...2005: Active for 15 league games for Vikings...Logged 7.5 sacks, including a season-high two against Detroit (11/26)...Also tallied 30 tackles (18 solo)...Moved into 10th place in Vikings history for forced fumbles by a defensive lineman with nine...2004: Ranked second on Vikings with 11.0 sacks, matching his career high set in 1998...Served as a defensive team captain...Played in all 16 games for the fourth consecutive season and saw time in both playoff games...Started lone game of the season vs. Seattle (12/12)...Tied career high with three sacks vs. Detroit (11/21)...Had two sacks vs. N.Y. Giants (10/31)...Set career high with five forced fumbles during the season...Had sacks in three consecutive games: vs. Chicago (9/26), at Houston (10/10) and New Orleans (10/17) ... Had sacks in back-to-back games at Chicago (12/5) and vs. Seattle (12/12)...Had season best six tackles against Green Bay (12/24) along with a sack and a forced fumble...2003: Played in all 16 games...Finished second on the team and sixth in the NFC with 10.0 sacks...Was fourth with 16 QB hurries and also recorded 25 tackles, six passes defensed and two forced fumbles...Named NFC Defensive Player of the Week for his performance vs. Denver (10/19) after returning an interception 33 yards for a TD and recorded 1.5 sacks, three tackles, two passes defensed and a fumble recovery against the Broncos...The interception return for a TD was the fourth defensive TD of his career and the first by INT return...Recorded 1.5 sacks, four tackles and a pass defensed at Detroit (9/21)...Had 1.5 sacks vs. San Francisco (9/28)...Had a pair of tackles and shared a sack at St. Louis (11/30)...Posted a sack vs. Seattle (12/7) and added two tackles, a pass defensed and a tackle for a loss...Had a season-high 2.0 sacks and a forced fumble at Arizona (12/28)... 2002: Recorded a career-high 62 tackles on the season...Posted first career blocked FG at N.Y. Jets (10/20)...Added a sack, six tackles and a QB hurry in the game...Recorded seven tackles and a QB hurry vs. Carolina (9/22)...Posted five tackles for a loss and a season-high three QB hurries at New Orleans (12/15), his third multi-sack game with the Vikings and the sixth of his career...Recorded his first fumble recovery as a Viking vs. Miami (12/21) with two tackles and a QB hurry...2001: Ranked second on the team in sacks with 5.5, despite only starting five games...His 56 tackles were second among Vikings defensive linemen...Led the team with 22 QB hurries...Had first sack as Viking vs. Green Bay (10/21)...Led the defensive line with six tackles, a tackle for loss and a QB hurry in 2001 opener vs. Cardinals (9/9)...Had three tackles and a season-high five QB hurries vs. Detroit (10/14)...Posted four tackles and a pair of QB hurries at Tampa Bay (10/28)...Had five tackles and a QB hurry in his first game back in his hometown of Philadelphia (11/11) since his college days at Temple...2000: Started first nine games of the season before suffering a groin injury...Played in 14 games, missing games vs. Atlanta (11/26) and at Pittsburgh (12/3)...Had season-high four

tackles vs. Denver (9/17) and at San Francisco (10/18)...Had two tackles, a sack and a forced fumble in season opener vs. San Diego (9/3)...Had three tackles and a sack in the last game at New Orleans (11/19) before a groin injury forced him to miss two games...1999: Started all 16 games at defensive end...Team leader in sacks for the second consecutive season with 10 for 68 yards...Posted double-digit sack performances for two straight seasons (1998 — 11 and 1999 — 10)...Totaled 52 tackles on the season and one interception...Also posted three passes defensed, five forced fumbles and one fumble recovery...Fumble recovery (12/19) vs. Tampa Bay was returned 13 yards for his third career touchdown...Best performance of the season came (12/26) at San Diego, where he posted four tackles, three sacks for 29 yards and two forced fumbles...Also posted three, five-tackle games during the season...1998: Started 15 games at defensive end for Raiders and led team in sacks with career-best 11, which tied for fourth in AFC...All 11 sacks came in an 11-game span, including string of eight consecutive games with at least one sack...Credited with second career touchdown during (10/25) contest vs. Cincinnati, as he returned fumble 40 yards for score...Totaled 55 tackles which ranked fifth on team and second among defensive linemen...Added three passes defensed, two forced fumbles and one fumble recovery...Had two sacks during (9/20) contest vs. Denver along with six tackles...Also had six tackles (11/1) at Seattle and (11/29) vs. Washington...1997: Active for 14 games at defensive end...Started first six games before being sidelined due to injury...Returned to lineup after sitting out two games...Totaled 32 stops, 3.5 sacks, five passes defensed, two forced fumbles and one fumble recovery...Credited with four tackles on opening day at Tennessee (8/31)...Also assisted on sack...Assisted on another sack the following week vs. Kansas City along with four stops, one pass defensed and a forced fumble which the Raider offense turned into a score three plays later...Posted a season-high five tackles (9/14) at Atlanta...Credited with two solo tackles, including one sack and a forced fumble (10/19) vs. Denver which resulted in a 65-yard return for a touchdown by Eric Turner...Returned to action after sitting out two games by posting two tackles, one sack and one pass defensed vs. New Orleans (11/9)...Credited with two tackles at Denver (11/24), including one fumble recovery...1996: Began rookie season as reserve defensive lineman before moving to the starting lineup at defensive end for final 10 games...Finished first pro season with 32 tackles, one sack, a pass defensed and a fumble recovery for a touchdown...Added two special teams tackles...Earned first career sack (10/13) against Detroit...Recorded a season-high five tackles and a pass defensed against Kansas City (12/9) ... Had four tackles and recovered a fumble in the end zone for his first career touchdown (12/15) at Denver...Raiders second round pick in the 1996 Draft (57th player taken).

COLLEGE: Four-year letterman at Temple, spending first year as defensive lineman and last three seasons at linebacker...All-Big East Conference first team selection, starting 32 straight games...Owls captain for the second consecutive season in 1995...Left Temple as school's all-time solo tackle leader with 288...Finished second in Big East with 152 tackles...Recorded 10 pass defenses and three sacks for losses of 22 yards...Recorded three interceptions during career at Temple...All-Big East in 1994...Ranked sixth in Big East in tackles with 114...Set Temple record with 15 solo tackles against Pittsburgh...Named second team All-Big East in 1993...Led team with 88 tackles...Recorded two sacks and four forced fumbles...Played in all 11 games as a freshman in 1992...Named third team freshman All-American by Football News...Recorded 74 tackles and a career-high nine sacks for losses totaling 76 yards...Redshirted in 1991.

**PERSONAL:** Born in Philadelphia...Earned All-Scholastic, All-Public League, All-City and All-Southeastern Pennsylvania as senior at Germantown High in Philadelphia...Also earned All-Public League in track as sprinter...Married.

YEAR	TEAM	GP	GS	SACKS	INT	YDS	FF	FR	
1996	OAK	16	10	1	0	0	0	1	
1997	OAK	14	6	3.5	0	0	2	1	
1998	OAK	16	15	11	0	0	2	1	
1999	OAK	16	16	10	1	1	5	1	
2000	OAK	14	9	3.5	0	0	2	0	
2001	MIN	16	5	5.5	0	0	2	0	
2002	MIN	16	16	7	0	0	0	1	
2003	MIN	16	0	10	1	1	3	1	
2004	MIN	16	1	11	0	0	5	0	
2005	MIN	15	2	7.5	0	0	0	0	
NFL TO	NFL TOTALS		80	70	2	33	21	5	

### **CAREER SINGLE GAME HIGHS**

**Tackles:** 6 (12/24/04) vs. GB **Sacks:** 4 (12/25/05) @ BAL

Forced Fumbles: 2 (12/26/99) @ SD Blocked FG: 1 (10/20/02) @ NYJ



### LaMONT JORDAN

34 RB

230

BORN: 11/11/78 RAIDERS: 2 5-10 NFL: 6

**COLLEGE: MARYLAND** 

New York Jets, 2001-04.

Signed by the Raiders as a free agent in March, 2005.

PRO: Productive running back who emerged as one of the NFL's premier dual threat backs in his first season with the Silver and Black...Has played in 76 career regular season league games with 14 starts and five postseason contests in five pro seasons...Has carried the ball 534 times for 2,302 yards (4.3 avg.) and 19 touchdowns...Caught 120 passes for 980 yards and three scores...Averaged better than 20 yards per return on 33 career kickoff returns...Postseason totals include 38 carries for 207 yards and two touchdowns and six receptions for 42 yards...2005: Started the first 14 games of the season before a toe injury sidelined him for the final two contests...Had a career year, surpassing his previous career totals in rushes, receptions, receiving yards and receiving touchdowns and nearly matching his previous career rushing yardage total...Turned in his first career 1,000-yard season, carrying the ball 272 times for 1.025 yards and nine touchdowns...Also caught 70 passes for 563 yards and a pair of scores... Was the only player in the NFL to rank in the top-20 in receptions, rushing yards, yards from scrimmage (1,588), first downs (86) and scoring (68 points)...1,025 rushing yards was the 10th-highest total in Raiders history...Tied the club single-game record with three rushing touchdowns against Buffalo and earned AFC Offensive Player of the Week honors in Week 7 (10/23)...Set new single-game career highs in rushing attempts (28) and yards (132), receptions (seven), receiving yards (69) and touchdowns (three)...Led the team in receptions at the time of his injury and was on pace to become the first player to lead the team in rushing and receptions since Hall of Famer Marcus Allen in 1987...(9/8) @ NE: Made first career start at RB and rushed 18 times for a gamehigh 70 yards with a long of 14 yards...Caught a team-high five passes for 40 yards

with a long of 28...(9/18) vs. KC: Started at RB and recorded his first regular season touchdown as a Raider, finding the end zone on a one-vard run on the first play of the second quarter...Rushed 15 times for 59 yards with a long of 18...Also contributed 32 receiving yards on six catches...(9/25) @ PHI: Started at RB, leading the team with 19 yards on 16 carries...Also caught five passes for 53 yards, including an eight-yard reception for the Raiders first touchdown in the first quarter...The score was his first receiving touchdown since his rookie season (12/23/01 @ IND)...(10/2) vs. DAL: Started at RB, leading the offense with 148 total yards from scrimmage...Had 126 rushing yards on 26 carries and 22 receiving yards on four catches...Recorded team's only touchdown on a two-yard burst during the Raiders second possession of the game...(10/16) vs. SD: Started at RB, leading the offense with 94 total yards from scrimmage and two touchdowns...Rushed for 36 yards on 12 carries and caught six passes for 58 yards...(10/23) vs. BUF: Started at RB, leading the offense in scoring with three rushing touchdowns...Recorded his fifth career 100-yard game, rushing for 122 yards on career-high 28 carries...Also caught four passes for 40 yards...Named AFC Offensive Player of the Week and FedEx Ground Player of the Week for his efforts...Three rushing touchdowns tied a team singlegame record...(10/30) @ TN: Started at RB and carried the ball 20 times for 67 yards with a long gain of 20 yards...Caught five passes for a career-high 69 yards, including an 18-vard touchdown reception in the first quarter...(11/6) @ KC: Started at RB and carried the ball 19 times for 93 yards with a long of 13...Caught five balls for 25 yards...(11/13) vs. DEN: Started at RB and rushed for 48 yards on 14 carries...Also caught a season-high seven passes for 60 yards with a long of 23...(11/20) @ WAS: Started at RB and carried the ball 27 times for 52 yards...Also caught five passes for 37 yards with a long of 18...(11/27) vs. MIA: Started at RB, rushing 23 times for 97 yards and two touchdowns...Recorded longest run of the season with a 26-yard gain in the fourth quarter... Also led the offense with seven receptions for 47 yards...(12/4) @ SD: Started at RB and ran the ball 15 times for 55 yards, averaging 3.7 yards per carry...Also caught two passes for 10 yards...(12/11) @ NYJ: Started at RB, totaling 49 yards over 14 carries (3.5 yards per carry)...Also caught four passes for 30 yards...(12/18) vs. CLE: Started at RB, totaling a season-high 172 yards on offense...Rushed for a career-high 132 yards on 25 carries, surpassing the 1,000-yard mark for the season for the first time...Also caught five passes for 40 yards...Inactive for the last two games of the season...2004: Played in all 16 league games for the Jets at RB and on special teams...Rushed 93 times for 479 yards and a pair of scores...Caught 15 passes for 112 yards and returned 14 kicks for 284 yards...Had a memorable day in Week 8 against Miami (11/1), rushing for 115 yards on 14 carries and scoring a touchdown...Played his best football over the second half of the season, rushing for 299 yards in the team's final eight games...(10/17) vs. SF: Rushed two times, gaining eight yards on his first carry, then going 17 yards for a score on the next play...(11/1) vs. MIA: Rushed 14 times for a career-best 115 yards, averaging over eight yards per carry, and scored his second touchdown of the season...Also caught a pass for 21 yards...(11/21) @ CLE: Carried the ball 18 times for 73 yards and caught a pass for an 11-yard gain...(12/5) vs. HOU: Rushed for 60 yards on 11 carries with a long of 20...(12/19) vs. SEA: Ran for 84 yards on 15 carries and ripped off a season-long 33-yard gain in the third quarter...Also caught two passes for 18 yards and returned a kickoff for an 11-yard gain... Postseason: (1/8/05) @ SD: Gained 50 yards on seven carries and caught three passes for 18 yards in the Jets overtime victory in the Wild Card Game...Set up game-winning field goal, rushing for 19, three and two yards on consecutive plays to put the ball on the Chargers 10-yard line...(1/15/05) @ PIT: Carried the ball five times for 30 yards and caught a pass for a six-yard gain in the AFC Divisional Playoff loss ...2003: Played in all 16 league games at RB and on special teams...Gained 190 yards on 46 carries and scored four touchdowns...Caught 11 passes for 101 yards and returned 11 kicks

for 209 yards (19.0)...Gained 188 of his 190 yards in the first 10 games of the season before a broken hand limited him to primarily special teams duty for the final six contests...(9/4) @ WAS: Scored the team's first points of the season when he plunged into the end zone from one yard out in the first quarter...(10/12) vs. BUF: Carried the ball 10 times for 33 yards to help the team get its first win of the season...(10/19) @ HOU: Rushed seven times for 40 yards and his second touchdown of the season...(10/26) @ PHI: Scored for second consecutive game when he scored from four yards out to put the Jets up, 17-14, at the end of the third guarter...(11/9) @ OAK: Gained 69 yards on seven carries and scored a touchdown to spark a fourth quarter comeback...Touchdown was his fourth of the season, setting a new single-season high...Also broke free for a 39-yard gain in the third quarter, his longest gain of the season...2002: Played in 14 league games, rushing 84 times for 316 yards and three touchdowns...Caught 17 passes for 160 yards, both career highs, and returned five kicks for 112 yards...(9/8) @ BUF: Opened the season by rushing seven times for 32 yards with a long gain of 17...Also caught a pass for seven yards...(9/29) @ JAX: Carried the ball 12 times for 34 yards and caught three passes for 42 vards...(11/3) @ SD: Recorded his first career 100-vard game, rushing for 107 yards on 13 carries and a touchdown...Scored on a career-long 61-yard run in the fourth quarter...(11/17) @ DET: Gained 63 yards on 11 carries with a long of 17...Also caught a pass for 10 yards...(11/24) vs. BUF: Scored his second touchdown of the year in the second quarter on a one-yard plunge...(12/29) vs. GB: Scored a touchdown in the season finale, finding the end zone from three yards, his third scoring run of the year...Postseason: (1/4/03) vs. IND: Registered his first career postseason 100-yard rushing game, leading the team with 102 yards on 20 carries, and scored a pair of touchdowns...Also caught one pass for nine yards in the Jets 41-0 Wild Card Playoff victory...(1/12/03) @ OAK: Rushed twice for three yards and averaged 13.7 yards on three kick returns in the AFC Divisional Playoff...2001: Played in all 16 games as a rookie at RB and on special teams...Gained 292 yards on 39 carries and scored one touchdown...Caught seven passes for 44 yards and a score and returned three kickoffs for 62 yards...(9/9) vs. IND: Made his professional debut in the season opener and rushed for 17 yards on three carries...(10/21) vs. STL: Carried the ball four times for 34 yards with a long gain of 16...Also caught five passes for 20 yards...(11/4) @ NO: Gained 75 yards on seven carries...(11/11) vs. KC: Carried the ball a season-high 10 times, gaining 40 yards...(12/23) @ IND: Rushed twice for 13 yards and scored his first career touchdown on a 25-yard reception in the second guarter...(1/6/02) @ OAK: With the Jets needing to win to make the playoffs, he scored the only time he touched the ball, racing 46 yards for a touchdown in the third quarter, putting New York ahead, 21-19, leaving the Jets in position to win the game in the fourth quarter...Selected in the second round (49th overall) of the 2001 Draft.

**COLLEGE:** Finished his collegiate career as the University of Maryland's all-time leading rusher with 4,147 yards...Also held school records for most rushing attempts (807), 100-yard rushing games (18), total plays from scrimmage (888) and total yards from scrimmage (4,980)...Rushed for 920 yards and 11 touchdowns as a senior, earning second team All-ACC honors along the way...Was a second team All-American and first team All-ACC and an All-Eastern College Athletic Conference selection as a junior...Was a semifinalist for the Doak Walker Award, given annually to the nation's best collegiate running back...Second team All-ACC as a sophomore...Became the first freshman in Maryland history to post two, 100-yard rushing efforts in a season...Scored his first career touchdown on a 44-yard run against Florida State.

**PERSONAL:** Native of Suitland, Md. and attended Suitland High School...Selected first team All-Met by The Washington Post and Baltimore Sun as a senior...Added first team all-state, all-county and George Michael's Golden 11 Player of the Year in

Prince George's County honors...Earned two letters in football and track...Clocked a 10.6 in the 100 meters and was the county champion in the event...Also ran 21.6 in the 200 meters.

				RUS	SHING				RECE	IVING			
YEAR	TEAM	GP	GS	ATT	YDS	AVG	LG	TD	NO	YDS	AVG	LG	TD
2001	NYJ	16	0	39	292	7.5	46t	1	7	44	6.3	25t	1
2002	NYJ	14	0	84	316	3.8	61t	3	17	160	9.4	27	0
2003	NYJ	16	0	46	190	4.1	39	4	11	101	9.2	25	0
2004	NYJ	16	0	93	479	5.2	33	2	15	112	7.5	25	0
2005	OAK	14	14	272	1,025	3.8	26	9	70	563	8.0	28	2
NFL TOT	ALS	76	14	534	2,302	4.3	61t	19	120	980	8.2	28	3
					KICK	OFF RI	ETURN	s					
		YEA	R T	EAM	NO	YDS	AVG	LG	TD				
		2001		NYJ	3	62	20.7	23	0				
		2002	2	NYJ	5	112	22.4	34	0				
		2003	3	NYJ	11	209	19.0	25	0				
		2004	ŀ	NYJ	14	284	20.3	40	0				
		NFL	тот	ALS	33	667	20.2	40	0				

		2005	GAM	E-BY-G	AME					
	RUS	HING	ì			REC	EIVIN	G		
OPPONENT	ATT	YDS	AVG	LG	TD	NO	YDS	AVG	LG	TD
9/8 @ NE	18	70	3.9	14	0	5	40	8	28	0
9/18 KC	15	59	3.9	18	1	6	32	5.3	9	0
9/25 @ PHI	16	19	1.2	14	0	5	53	10.6	23	1
10/2 DAL	26	126	4.8	24	1	4	22	5.5	8	0
10/16 SD	12	36	3	7	2	6	58	9.7	18	0
10/23 BUF	28	122	4.4	17	3	4	40	10	18	0
10/30 @ TN	20	67	3.4	20	0	5	69	13.8	18	1
11/6 @ KC	19	93	4.9	13	0	5	25	5	7	0
11/13 DEN	14	48	3.4	11	0	7	60	8.6	23	0
11/20 @ WAS	27	52	1.9	10	0	5	37	7.4	18	0
11/27 MIA	23	97	4.2	26	2	7	47	6.7	17	0
12/4 @ SD	15	55	3.7	19	0	2	10	5	6	0
12/11 @ NYJ	14	49	3.5	10	0	4	30	7.5	9	0
12/18 CLE	25	132	5.3	26	0	5	40	8	15	0
12/24 @ DEN	-	-	-	-	DNP	-	-	-	-	-
12/31 NYG	-	-	-	-	DNP	-	-	-	-	-
TOTALS	272	1025	3.8	26	9	70	563	8	28	2

### **CAREER SINGLE GAME HIGHS**

Rushing Attempts: 28 (10/23/05) vs. BUF Rushing Yards: 132 (12/18/05) vs. CLE Rushing Touchdowns: 3 (10/23/05) vs. BUF Longest Rush: 61 (11/3/02) @ SD

Receptions: 7, twice, last (11/27/05) vs. MIA Receiving Yards: 69 (10/30/05) @ TN Longest Reception: 28 (9/8/05) @ NE

Receiving Touchdowns: 1, three times, last (10/30/05) @ TN



## TOMMY KELLY

**93** DT

BORN: 12/27/80

6-6 300

RAIDERS: 3

NFL: 3

COLLEGE: MISSISSIPPI STATE

Signed by the Raiders as a rookie free agent in May, 2004.

PRO: Physical, versatile young defensive lineman who has seen action in 26 league games in his first two professional seasons, starting 15...Led the team in sacks as a rookie with four...Career totals include 8.5 sacks for losses of 74 yards, five forced fumbles, one fumble recovery and three passes defensed...2005: Played in all 16 games with 12 starts — nine at DE and four at DT...Recorded 46 tackles, including 36 solo stops, along with 4.5 sacks for 39 yards in losses, three forced fumbles and a pass defensed...Tied a club single-game record with a career-high three sacks in Week 9 at Kansas City (11/6)...Began the season playing primarily at end and moving inside on passing downs, but saw increased time at DT late in the year in place of injured DT Warren Sapp...Also saw action on special teams...(9/8) @ NE: Started at DE and recorded one solo tackle...(9/18) vs. KC: Started at DE and registered three solo tackles...(9/25) @ PHI: Played at DE and recorded one solo tackle...(10/2) vs. DAL: Started at DE, contributing four solo tackles...(10/16) vs. SD: Played at DE and tallied three solo tackles...(10/23) vs. BUF: Started at DE...(10/30) @ TN: Lined up at DE and DT, registering four tackles (one solo)...(11/6) @ KC: Started at DE and registered three solo tackles and a pair of forced fumbles...All three tackles were guarterback sacks, a career high...Knocked the ball out of Chiefs QB's hand on Kansas City's opening possession, setting up a field goal after Sapp fell on the ball...Caused another fumble in the third quarter when he again got to KC QB...Third sack came on Kansas City's final drive when he dropped QB for a seven-yard loss...(11/13) vs. DEN: Started at DE and made one tackle...(11/20) @ WAS: Started at DE, recording three solo tackles and assisting on another...Had one forced fumble in the first quarter that was recovered by S Stuart Schweigert, setting up the Raiders first score of the game...(11/27) vs. MIA: Played at DE, recording three solo tackles and assisting on another...Also assisted on a sack for a two-yard loss...(12/4) @ SD: Started at DT, contributing three solo tackles...(12/11) @ NYJ: Started at DT, registering four solo tackles and assisting on another...(12/18) vs. CLE: Started at DT and recorded a pair of tackles...(12/24) @ DEN: Started at DE, recording a season-high seven total tackles, four of them solo stops...(12/31) vs. NYG: Started at DT, registering one tackle and assisting on another...Sacked NY QB for a nine-yard loss...Also had one pass defensed...2004: Played in 10 games, starting three at DT...Led team with four sacks for 35 yards in losses...Three of his sacks came in the first three games of his career...Also batted down two passes, forced two fumbles and recovered another...Inactive for the first six games of the season...(10/24) vs. NO: Made his professional debut at DT and made one tackle, a two-yard sack...(10/31) @ SD: Played at DT, making two tackles, one of which was an eight-yard sack...(11/7) @ CAR: Played at DT, making three tackles...Recorded his third sack in as many games, dropping Carolina QB for a 15-yard loss and forcing a fumble...(11/21) vs. SD: Made first career start at DE and recorded three tackles and one pass defensed...Also played on special teams...(11/28) @ DEN: Played at DT, recording two tackles and one pass defensed...Also played on special teams...(12/12) @ ATL: Played at DT, making three tackles...Also played on special teams...(12/19) vs. TEN: Played at DT, making two tackles...Recorded his fourth sack of the season, dropping Tennessee QB for a 10-yard loss and forcing a fumble on the play...(12/25) @ KC: Started at DE, making four tackles...(1/2/05) vs. JAX: Started at DE and recorded his first career fumble recovery...Signed by the Raiders as an undrafted rookie free agent.

**COLLEGE:** Played in 22 games for Mississippi State, earning 16 starts along the defensive line following his transfer from junior college...Made 82 tackles while at MSU, including 15 for loss (minus-37 yards), two of which were sacks (minus-12 yards)...As senior, made move from DT to DE...Started nine of the 11 games in which he played during his junior campaign...Totaled 32 tackles on the year, including seven for loss (minus-19 yards), one of which was a sack (minus-seven yards)...Credited with one caused fumble...Made one tackle at Memphis in the Bulldogs 29-17 victory at the Liberty Bowl...Had five tackles, including one for loss (minus-four yards) in State's Week 8 game vs. Kentucky...Played in all 11 games, starting seven, as a sophomore...Totaled 50 tackles on the year, including eight for loss (minus-18 yards), one of which was a sack...Played one year at Hinds (Miss.) Community College...Interdisciplinary Studies major.

**PERSONAL:** Played just one year of high school football at Provine High in Jackson, Miss....Two-way standout, playing both tight end and defensive end...Selected to play in the Mississippi/Alabama High School All-Star Game following his senior season...During his only full season playing football at the prep level, he made 102 total tackles, including 11 sacks.

YEAR	TEAM	GP	GS	SACKS	YDS	FF	FR	INT	PD
2004	OAK	16	12	4	35	2	1	0	2
2005	OAK	10	3	4.5	39	3	0	0	1
NFL TO	TALS	26	15	8.5	74	5	1	0	3

#### CAREER SINGLE GAME HIGHS

**Tackles:** 7 (12/24/05) @ DEN **Sacks:** 3 (11/6/05) @ KC

Forced fumbles: 2 (11/6/05) @ KC Fumble recoveries: 1 (1/2/05) vs. JAX

Passes Defensed: 1, three times, last (12/31/05) vs. NYG



## SHANE LECHLER

6-2

RAIDERS: 7 NFL: 7
COLLEGE: TEXAS A&M

Raiders 5th round pick in 2000.

**BORN: 8/7/76** 

225

PRO: Among the NFL's best punters since entering the league in 2000 and has set league and franchise records in only six pro seasons...Two-time Pro Bowler (2001 and 2004)...Named an All-Pro in 2000, 2003 and 2004...Holds NFL record for best average per punt in a career (45.9), topping the legendary Sammy Baugh (45.10)...Holds the four best single-season punting averages in Raiders history, including a career-best 46.9 in 2003, and set a Raider record for most punting yards in a season with 4,503 in 2003...Has punted 442 times for 20,266 yards in his six-

year career...Total punting yards is the third-highest total in Raiders history, behind Ray Guy (44,493) and Jeff Gossett (26,745)...Had at least one punt of 50 vards or more in 33 consecutive games from Week 13 of 2003 through Week 14 of 2005, the longest such streak by any player since the AFL/NFL merger in 1970...Two-time AFC Special Teams Player of the Week...Has two career rushes for four yards...Has played in 92 regular season league games and seven postseason contests, including Super Bowl XXXVII...2005: Played in all 16 games and punted 82 times for 3,744 yards, an average of 45.7 yards per punt... Extended his streak of consecutive games with a punt of 50 yards or more to 33, surpassing Rick Tuten's mark of 30 straight games from 1993-95 with Seattle as the longest streak since the AFL/NFL merger in 1970...Launched a career-high 34 punts of 50 yards or more and had two travel at least 60...Had his best season in terms of placement, downing a career-high 26 punts inside the opponent's 20-yard line with just nine touchbacks, the fewest in his six-year career...45.7-yards-per-attempt average was the second-highest in the NFL, just 0.003 yards per punt shy of the league lead...Also rushed one time for a two-yard gain...(9/8) @ NE: Punted eight times with an average of 44.5 yards per punt, including two of more than 50 yards...Had three punts downed inside the New England 20-yard line...(9/18) vs. KC: Punted four times for 204 yards...Recorded an AFC-leading average of 51.0 yards...Had one punt downed inside the Kansas City 20-vard line...Boomed three punts of over 50 yards with a long of 56...(9/25) @ PHI: Punted six times for 248 yards, putting one inside the Eagles 20-yard line...Recorded a pair of 50-yard punts...(10/2) vs. DAL: Punted four times for 181 yards, including a season-high 59-yarder... Averaged 45.3 yards per punt...Also put at least one punt inside the opponent's 20-yard line for the fourth consecutive game...(10/16) vs. SD: Averaged 47.0 yards on six punts, totaling 292 yards...Placed three punts inside San Diego's 20-yard line...First punt of the game sailed 55 yards for a game-long kick, giving S Jarrod Cooper time to sprint down the field and tackle San Diego's returner and force a fumble as the ball arrived...(10/23) vs. BUF: Punted three times for 137 yards, including a game-long 54-yard kick...Averaged over 45 yards per punt for the third consecutive game with 45.7...(10/30) @ TN: Punted three times with an average of 52.0 yards per punt with a long of 57 and downed one inside the Tennessee 20-yard line...(11/6) @ KC: Punted five times with an average of 47.0 yards per punt...Extended his streak of games with a 50-plus yard punt to 29 with a 53-yarder in the first guarter...Helped limit Kansas City return specialist Dante Hall to just 6.4 yards per return...(11/13) vs. DEN: Boomed a 59-yard kick in the third quarter, matching his season long...Punted five times for 233 yards, averaging 46.6 yards per punt and putting two inside the 20-yard line...(11/20) @ WAS: Totaled 209 yards on five punts for a 41.8-yard average...Longest kick of the day came in the first quarter, sailing 50 yards...Placed three punts inside the 20-yard line...(11/27) vs. MIA: Punted six times for 205 yards, averaging 34.3 yards per kick...Longest kick of the day sailed 56 yards...(12/4) @ SD: Tallied 150 yards over four punts, averaging 37.5 yards per kick...Had a long of 52 yards...Placed one kick inside the 20-yard line...(12/11) @ NYJ: Kicked for 116 yards on three punts, averaging 38.7 yards per kick...Placed two punts inside the 20-yard line...Longest kick of the day sailed 49 yards, snapping his streak of consecutive games with a 50-plus yard punt at 33...(12/18) vs. CLE: Punted six times for 296 yards, averaging 29.3 yards per kick, placing two kicks inside the 20-yard line...(12/24) @ DEN: Kicked for 295 yards on five punts, averaging 59.0 yards per kick...Recorded longest kick of the season with a 64yarder in the second quarter...(12/31) vs. NYG: Punted nine times for 421 yards, both season highs, averaging 46.8 yards per kick with a long of 57...Also placed a season-high four kicks inside the opponent's 20-yard line...2004: Named to the Pro Bowl for the second time after leading the NFL in punting for the second consecutive year, averaging 46.7 yards per attempt...Had a punt travel at least 50 yards in every game, booming 29 punts of 50 yards or longer...10 punts of more than 60

yards is a career single season high...Downed 22 punts inside the opponent's 20yard line...(9/12) @ PIT: Punted three times for 132 yards, including a 63-yarder, and had one kick downed inside the Pittsburgh 20-yard line...(9/19) vs. BUF: Punted five times with an average of 49.8 yards per punt and a long of 62 vards...Had two punts downed inside the Buffalo 20-yard line...(9/26) vs. TB: Boomed a pair of 50-yard punts and had one punt downed at the Tampa Bay seven-yard line...(10/3) @ HOU: Punted three times for an average of 48.7 yards per punt...(10/10) @ IND: Punted four times with an average of 55.5 yards per punt, including punts of 61 and 64 yards...Landed two punts inside the Colts 20-yard line...(10/17) vs. DEN: Punted seven times with an average of 47.6 yards per punt and a long of 65, his fifth punt of the season of over 60 yards...Landed one punt inside the Broncos 20-yard line...(10/24) vs. NO: Punted five times with a 39.0-yard average...Landed two punts inside the New Orleans 20-yard line and had a long punt of 60 yards, his sixth of the season of at least 60 yards...(10/31) @ SD: Averaged 50.4 yards on five punts with a long of 59 and had one punt downed inside the San Diego 20-yard line...(11/7) @ CAR: Averaged a season-high 55.7 vards on three punts...Boomed his seventh punt of 60-plus vards with a season long 67-yarder in the fourth quarter...Also launched a 56-yarder that landed at the Carolina one-yard line before being downed at the three...(11/21) vs. SD: Punted six times with a 45.0-yard average with a long of 57...(11/28) @ DEN: Punted six times with an average of 43.5 yards per punt and a long of 57...Landed three of his six punts inside the Denver 20-yard line...(12/5) vs. KC: Punted three times with an average of 43.3 yards per punt...Pinned the Kansas City offense on their own 12yard line late in the game and boomed a 66-yarder in the third quarter, his seventh punt of over 60 yards this season...(12/12) @ ATL: Punted four times with an average of 49.3 yards per punt, including two of over 50 yards...Boomed a 52-yarder in the second quarter and followed it up with a 67-yarder from the Raiders 19 to the Atlanta 14...The 67-yarder tied his season long...Landed two of his four punts inside the Atlanta 20-yard line, including one which was downed on the Falcons 10yard line in the third guarter...(12/19) vs. TEN: Punted six times for 300 yards, an average of 50 yards per punt, with a long of 60...Boomed punts of 54, 55, 60 and 52 yards on the day, marking the fifth game of the season in which he averaged at least 50 yards per kick...Had two punts downed inside the Tennessee 20-yard line, including pinning the Titans at their own 13-yard line with 25 seconds remaining in the game to set up a game-clinching safety...(12/25) @ KC: Punted five times for an average of 43.4 yards per punt with a long punt of 58...Had two punts downed inside the Kansas City 20-yard line...(1/2/05) vs. JAX: Punted six times with an average of 39.7 vards per punt and a long of 50...Had one punt downed inside the Jacksonville 20-yard line and no touchbacks...50-yarder in the third guarter extended his streak of consecutive games with at least one punt of 50 yards or more to 21...In the Pro Bowl, he punted twice for a 42.5-yard average, pinning both punts inside the NFC 20-yard line...2003: Had perhaps his best season as a professional...Posted career highs in attempts (96), punting yards (4,503), average yards per punt (46.9), punts downed inside the 20-yard line (27) and touchbacks (13)...Boomed eight punts of over 60 yards and two over 70, including a careerlong 73-yarder against San Diego (9/28)...Averaged over 50 yards per punt in six games...Named to the Associated Press All-Pro team...46.9 yards per punt was the highest average in the NFL and the 73-yarder was the NFL's longest punt of the season...4,503 yards punting led the NFL and is the highest single season total in team history...96 punts tied Ray Guy (1981) for second highest total in Raider history behind Leo Araguz's 98 in 1998...(9/7) @ TN: Punted seven times for 353 yards to average 50.4 per attempt with a long of 65...Placed two punts inside the 20...(9/14) vs. CIN: Punted six times for 325 yards to average 54.2 per attempt with two inside the 20 and a long of 61...(9/22) @ DEN: Punted eight times for 418 yards to average 52.3 per punt with a long of 64 and two touchbacks...(9/28) SD: Punted

six times for 284 yards to average 46.5 per attempt...Had a career-long 73-yarder while placing two punts inside the 20...(10/5) @ CHI: Punted three times for 166 yards to average 55.3 with a long of 62...(10/12) @ CLE: Punted six times for 277 yards to average 46.2 per attempt with a long of 59 and placed two punts inside the 20...(11/2) @ DET: Punted four times for 205 yards to average 51.3 with a long of 59 yards and placing one inside the 20...(11/9) vs. NYJ: Punted four times for 178 yards with a long of 55...(11/16) vs. MIN: Punted four times for 154 yards to average 38.5 per attempt with a long of 49 and placed three punts inside the 20...(11/23) @ KC: Punted five times for 180 yards with a long of 42 and placed three inside the opponent's 20...(11/30) vs. DEN: Punted five times for 220 yards to average 44.0 per attempt and placed two inside the opponent's 20 with one touchback...(12/7) @ PIT: Punted nine times for 403 yards to average 44.8 per punt with a long of 61...(12/14) vs. BAL: Punted nine times for 391 yards to average 43.4 per attempt with a long of 65...Placed two inside the 20...(12/22) vs. GB: Punted five times for 257 yards with a long of 57 to average 51.4 yards per attempt with three inside the 20 and one touchback...(12/28) @ SD: Tied a career high with 424 yards on nine punts to average 47.1 per attempt with a long of 55...2002: Had another solid season punting 53 times for 2,251 yards to average 42.5 per attempt while ranking fourth in the AFC and eighth in the NFL...Had a season long punt of 70 yards while placing 18 punts inside the opponent's 20-yard line with 12 touchbacks...(9/8) vs. SEA: Inactive...(9/15) @ PIT: Inactive...(9/29) vs. TN: Played for the first time in the season and punted three times for 134 yards to average 44.7 per attempt with a long of 57 yards...(10/6) @ BUF: Punted five times for 250 yards with a long of 70 ... Averaged 50 yards per punt with one inside the 20...(10/13) @ STL: Punted three times for 150 yards to average 50 yards per punt for the second consecutive week...Placed one inside the 20 with a long of 56...(10/20) vs. SD: Punted four times for 181 yards, with a long of 51, to average 45.3 per attempt...(10/27) @ KC: Punted three times for 84 yards to average 28.0 per punt, with a long of 31, and placed one inside the 20...(11/3) vs. SF: Punted three times for 131 yards to average 43.7 with two inside the 20 and a long of 52 yards...(11/11) @ DEN: Punted twice for 95 yards to average 47.5 per attempt with a long of 55...(11/17) vs. NE: Punted three times for 113 yards with a long of 41 and placed all three inside the 20...(11/24) @ AZ: Punted five times for 211 yards with a long of 58...Averaged 42.2 yards per attempt with one inside the 20 and one touchback...(12/2) vs. NYJ: Punted four times for 150 yards with a long of 41 and two inside the 20 and one touchback...(12/8) @ SD: Punted five times for 189 yards with a long of 54 to average 37.8 per attempt...Placed one inside the 20 and had one touchback...Also made one tackle...(12/15) @ MIA: Punted five times for 243 yards with a long of 61 and placed a season-high three inside the 20-yard line with one touchback...Averaged 48.6 yards per punt...(12/22) vs. DEN: Punted six times for 244 yards to average 40.7 per attempt with a long of 51...Placed one inside the 20 and had three touchbacks...(12/28) vs. KC: Punted twice for 76 yards with a long of 49 and placed one inside the opponent's 20... Postseason: Played in all three playoff games...(1/12/03) vs. NYJ: Punted three times for 108 yards to average 36 yards per punt with two placed inside the 20...(1/19/03) vs. TN: Punted three times for 120 yards with a long of 46 and one punt inside the 20...Super Bowl XXXVII (1/26/03) vs. TB: Punted five times for 195 yards to average 39 yards per attempt with a long of 53 and two punts placed inside the 20...2001: Named to his first Pro Bowl following another spectacular season...Punted 73 times for 3,375 yards...46.2 yards per punt average ranked first in the AFC and second in the NFL...The 46.2 average broke his previous Raider record of 45.9 set as a rookie in 2000 for the highest average in a career... Placed 23 of his 73 punts inside the 20yard line...Tied for second in the AFC and third in the NFL on punts over 50 yards with 21...Finished first in the AFC and third in the NFL on punts over 60 yards with eight...(9/9) @ KC: Punted four times for 185 yards with two touchbacks and a sea-

son-high 65 yarder...(9/23) @ MIA: Punted a season-high seven times for 345 yards, another season high...(10/21) @ IND: Punted five times for 262 yards and a season-high 52.4 yards per attempt with a long of 59 yards...(10/28) @ PHI: Punted five times for 228 yards and placed four inside the Eagles 20-yard line...Also had a long of 59 yards...(11/18) vs. SD: Punted five times for 239 yards and placed two inside the 20-yard line to average 47.8 yards per attempt with a long of 63...(12/22) vs. TEN: Punted five times, putting four inside the opponent's 20 while averaging 45.4 yards per punt...Finished the season with a 45.0 average or better in 12 of 16 games, 47.0 yards or higher in four games and 52.4 in one contest...In the Pro Bowl, he punted four times for 243 yards to average 60.8 yards per attempt, the highest average among players with four attempts (Darren Bennett, 1996)...Had a long punt of 73 yards, breaking the record of 64 yards (Tom Wittum, 1974 and Bennett, 1996)...Named to AP's All-Pro second team, Pro Football Weekly All-AFC team. Football Digest All-Pro first team. College and Pro Football News Weekly All-Pro second team...Postseason: (1/12/02) vs. NYJ: Saw action in the AFC Wild Card Game, punting two times for 89 yards to average 44.5 per attempt...Had a long punt of 49 yards...(1/19/02) @ NE: Saw action in the AFC Divisional Playoff Game and tied Guy for the most punts in a Raider playoff game with nine for 352 yards...Had a long punt of 51 yards and placed one punt inside the 20-vard line...2000: Had a record-breaking rookie season by punting 65 times for 2,984 yards...Averaged 45.91 yards per punt for the second-best punting average by a rookie in NFL history (Frank Sinkwich with Detroit in 1943 averaged 45.92)...The 45.9 yards per punt ranked second in the NFL and was also a singleseason franchise record, breaking Guy's 45.3 per punt average (1973)...Finished first in the NFL in net average yards per punt (38.0)...Tied for second in the AFC and NFL with a 45.9 gross average per punt...Finished second in the NFL for the longest punt of the season, a 69-yarder...Tied for third in the AFC with 10 touchbacks...Tied for eighth in the AFC for inside-the-20 punts with 24...Recorded five punts of 60 yards or longer and 19 of 50 yards or longer...(9/3) vs. SD: Made NFL debut and amassed a career-high 10 punts for 424 yards with a season-high five being downed inside the opponent's 20-yard line and a long of 55 yards...(9/24) vs. CLE: Boomed six punts for 282 yards, an average of 47.0 yards per attempt and a season-high 69-yard punt...(10/22) vs. SEA: He punted five times for 248 yards and tied a season high with a 69-yarder...(11/19) @ NO: Punted four times for 219 yards for a season-high 54.8-vard average and also placed two inside the 20-vard line to earn AFC Special Teams Player of the Week honors...(11/5) vs. KC: Filled the role of kicker, making eight kickoffs, with two going into the end zone and one touchback...He connected on all seven PATs and missed one field goal attempt...Named AFC Special Teams Player of the Week for a second time after his performance (12/10) vs. NYJ, punting seven times for 311 yards and placing four inside the opponent's 20-yard line... Was named to the 2000 AP All-Pro first team, Pro Football Weekly All-Rookie first team, College & Pro Football Newsweekly first team, The Sporting News All-Pro first team, Football News All-Rookie team, Football Digest second team and the USA Today All-Pro team...Postseason: (1/6/01) vs. MIA: Punted five times in the AFC Divisional Playoff Game for 234 yards to average 46.8 yards per attempt with a long of 54 yards and one inside the opponent's 20-yard line...(1/14/01) vs. BAL: Punting seven times in the AFC Championship Game for 315 yards, an average 45.0 yards per attempt...Placed four punts inside the opponent's 20-yard line and had a long punt of 64 yards... Averaged 45.8 yards in the 2000 playoffs to rank first in team history with a minimum of 10 punts...Raiders fifth round draft pick (142nd overall) in 2000.

**COLLEGE:** Finished college career at Texas A&M with a pair of NCAA records — career punt average (44.7) and career games with a 40-yard-plus average (37)...Two-time All-American and a three-time All-Big 12 selection as a punter...Finished his career with 268 punts for 11,977 yards...Set school and Big 12

records for career punts, vardage, career gross and net average (40.6), career 40yard and 50-yard (10) game averages and single season gross average (46.9, 1997)...Did not have a punt blocked and did not allow a punt return for a touchdown during his career...As senior, earned first team All-America and All-Big 12 honors after averaging 46.5 yards on 60 punts...Posted 17 "coffin corner" kicks and nine fair catches...Posted nine, 40-yard-plus game averages and three, 50-yardplus game performances...Broke his own single game punt average record with a 57.2 performance against Texas Tech...Posted a 42.7 net punt average, which beat his own school record by over a yard...Gross average of 46.5 was No. 2 in school history behind his 46.9 effort in 1997...Also handled the kickoff duties and was the holder on placements before taking over the place kicker job for the final two games of the season...Connected on six of eight extra points and on his lone field goal attempt...In 1998, was first team All-Big 12 selection at punter for the second straight year after averaging 43.6 yards per boot and recording 21 "coffin corner" punts...Also named first team All-American...His net punt average was 39.2, while his gross 43.6 average was the No. 3 single season effort in A&M history behind his 1997 average of 47...Had single game averages over 50 yards against Louisiana Tech and Southern Mississippi...Threw a touchdown pass on a fake field goal against Texas Tech...As sophomore, earned All-Big 12 honors and All-America mention after averaging 47.0 yards per punt...His 1997 average shattered the A&M record of 43.8 set by David Davis in 1992...His season net average was 41.3, which broke the school record of 40.1...Had three games with a 50-yard-plus average...Booted 50-yard-plus punts in 10 of 12 contests...Earned Big 12 Special Teams Player of the Week honors after averaging 44.0 yards on six punts in the rain vs. Texas...In 1996 as redshirt freshman, earned Freshman All-America honors from The Sporting News after averaging an A&M freshman record 42.7 yards per boot on 72 punts...Average ranked No. 29 nationally and was the top average by a freshman...Set a single game school record by averaging 54.7 yards per punt against lowa State, including a pair of crucial 70-yarders...Had 50-yard-plus punts in nine of 12 contests...Saw action at quarterback but did not throw a pass...History major.

**PERSONAL:** As starting quarterback, punter and place kicker, led East Bernard High in hometown of Sealy, Texas to a 12-2 record and the quarterfinals of the playoffs...Completed 87 of 101 (86.1 percent) passes for 1,640 yards and 11 touchdowns...Passed for nearly 5,000 yards and averaged 41.6 yards as a punter and had punts of 85 and 78 yards...Also lettered in baseball and basketball...Father played football while his mother played basketball at Baylor...Married, wife Erin was an All-American volleyball player at Texas A&M.

					PUNT	NG						
YEAR	TEAM	G	NO	YDS	AVG	RET	YDS	NET	TB	IN 20	LG	вк
2000	OAK	16	65	2,984	45.9	30	279	38.0	10	24	69	1
2001	OAK	16	73	3,375	46.2	34	502	35.6	12	23	65	1
2002	OAK	14	53	2,251	42.5	18	276	32.7	12	18	70	0
2003	OAK	16	96	4,503	46.9*	52	669	37.2	13	27	73	0
2004	OAK	16	73	3,409	46.7*	35	413	37.2	14	22	67	0
2005	OAK	16	82	3,744	45.7	39	460	37.9	9	26	64	0
NFL TOT	FALS PNFL ** N	<b>94</b> IFL Re	442 ecord	20,266	45.9**	169	2139	36.4	61	114	73	2

	2	005 GAN	/IE-BY-GA	ME			
OPPONENT	NO	YDS	AVG	TB	I 20	LG	BLK
9/8 @ NE	8	356	44.5	0	3	58	0
9/18 KC	4	204	51.0	0	1	56	0
9/25 @ PHI	6	248	41.3	1	1	50	0
10/2 DAL	4	181	45.3	1	1	59	0
10/16 SD	5	292	47.0	0	3	55	0
10/23 BUF	3	137	45.7	0	0	54	0
10/30 @ TN	3	156	52.0	0	1	57	0
11/6 @ KC	5	235	47.0	0	2	53	0
11/13 DEN	5	233	46.6	1	2	59	0
11/20 @ WAS	5	209	41.8	0	3	50	0
11/27 MIA	6	205	34.2	1	0	56	0
12/4 @ SD	4	150	37.5	0	1	52	0
12/11 @ NYJ	3	116	38.7	0	2	49	0
12/18 CLE	6	296	49.3	1	2	56	0
12/24 @ DEN	5	295	59.0	3	0	64	0
12/31 NYG	9	421	46.8	1	4	57	0
TOTAL	82	3,744	45.7	9	26	64	0


#### CAREER SINGLE GAME HIGHS

Punts: 10 (9/3/00) vs. SD

Punting Yards: 424, twice, last (12/28/03) @ SD

Longest Punt: 73 (9/28/03) vs. SD

Punts Inside 20-yard line: 5 (9/3/00) vs. SD Punts Blocked: 1, twice, last (1/6/02) vs. NYJ



# ReSHARD LEE

42 RB

BORN: 10/12/80 5-10 220

RAIDERS: 1 NFL: 3

**COLLEGE: MIDDLE TENNESSEE STATE** 

Dallas, 2003-04; Green Bay, 2005. Signed by Raiders as a free agent in May, 2006.

**PRO:** Runner with NFL experience signed by Raiders during offseason...2005: Rushed for 16 yards on 11 carries, while appearing in six games for Green Bay...2004: Played in 14 games for Dallas and led team in kickoff returns with 23.5-yard average on 41 returns for 964 yards...Rushed for 128 yards on 27 carries and scored one touchdown...At Cincinnati (11/7), gained season-high 39 yards on six carries...Added 35 yards on five carries at Minnesota (9/12)...2003: Signed with Dallas as undrafted rookie free agent...Released, but re-signed to Dallas practice squad late in the season.

**COLLEGE:** Two-year player at Middle Tennessee State...Earned second team All-Sun Belt Conference honors as a junior after rushing for 642 yards and six touch-downs...Also caught 12 passes for 78 yards and completed three of four passes for 81 yards...Also added 252 yards on 12 kickoff returns...As a sophomore, rushed for 790 yards and four touchdowns on 108 carries... Accumulated 87 receiving yards on nine receptions and 280 yards on 13 kickoff returns...General Studies major.

**PERSONAL:** USA Today honorable mention All-American at Brunswick High School in hometown of Brunswick, Ga....Played quarterback and threw for 4,175 yards and 56 touchdowns...Atlanta Journal-Constitution Class 4A first team pick...As a senior, led school to 14 straight wins and Class 4A title, throwing for 1,600 yards and 18 touchdowns while rushing for 670 yards.

				RECE	EIVING				RUSI	HING			
YEAR	TEAM	GP	GS	NO	YDS	AVG	LG	TD	NO	YDS	AVG	LG	TD
2004	DAL	14	0	27	128	4.7	14	1	1	4	4.0	4	0
2005	GB	7	1	11	16	1.5	4	1	1	5	5.0	5	0
NFL TO	OTALS	21	1	38	144	3.8	14	1	2	9	4.5	5	0
					KICK	OFF	RETUR	NS					
		YEAR		TEAM	N	10	YDS	AVG	TD	L	G		
		2004		DAL	4	41	964	23.5	0	6	2		
		2005		GB		15	319	21.3	0	3	5_		
		NFL 1	ГОТА	LS	į	56	1283	22.9	0	6	2		
		ADDI	TION/	AL STA	TISTICS	3: Thre	w inco	mplete	pass in	2004.			

#### **CAREER SINGLE GAME HIGHS**

Longest Rush: 14 (10/10/04) vs. NYG Rushing TD: 1 (9/12/04) @ MIN Receptions: 1 (11/13/05) @ ATL



#### BRAD LEKKERKERKER 75

330

BORN: 5/8/78 6-7 RAIDERS: 3 NFL: 2


**COLLEGE: CALIFORNIA-DAVIS** 

Signed by Raiders as a free agent in September, 2004.

**PRO**: Young lineman who has seen limited action as member of the Silver and Black...**2005**: In training camp with Raiders and spent first potion of season on Silver and Black practice squad...Promoted to 53-man roster and played in regular season finale, (12/31) vs. NYG...Did not play in two contests and was inactive for three others...**2004**: Signed to the Raiders practice squad and spent the entire season with the club...Was in training camp with the Houston Texans before being released prior to the start of the regular season...Originally signed with Houston as an undrafted rookie free agent.

**COLLEGE:** Played two seasons at Cal-Davis after transferring from Chaffey Community College...Division 1-AA Independent All-Star first team selection as a senior after starting 10 games at right tackle...Anchored both tackle positions with younger brother Cory...Helped Aggies average 395.1 yards per game in total offense...Played in 12 games at right tackle junior year and started both playoff contests...Earned Junior College Grid-Wire All-America distinction as a sophomore...Also ranked among the nation's top 101 junior college players by Insider.com...Earned first team All-Foothill Conference honors in 2000-01 as the team finished 10-1 in 2001 and 9-2 in 2000...Majored in Economics.

PERSONAL: Did not play high school football at Damien High School in Chino, Calif.



### BRYANT McNEAL

92 DE

BORN: 7/13/06 RAIDERS: 1 6-4 NFL: 3 250

**COLLEGE: CLEMSON** 


Denver, 2003; Tampa Bay, 2004.

Signed by Raiders as a free agent in April, 2006.

**PRO:** Athletic performer signed by Raiders during offseason...**2005:** Spent preseason and training camp with Tampa Bay before being released prior to start of regular season...Joined Seattle's practice squad late in the season...**2004:** Signed to the Buccaneers active roster on 12/22...Inactive for the season's final two contests...Spent majority of the season on Denver's practice squad after being waived by the Broncos following preseason...**2003:** Inactive for the first seven games of the season with Denver before being placed on injured reserve on 10/22...Denver's third pick (128th overall) in the fourth round of the 2003 Draft.

**COLLEGE:** Two-year starter at Clemson...Recorded 156 tackles (89 solo), 21 sacks (minus-147 yards), 46 quarterback pressures, five forced fumbles and two fumble recoveries in 48 career games (25 starts)...As a senior, was an All-Atlantic Coast Conference second team selection after recording a career-high 64 tackles (40) and led the team with eight sacks (minus-56 yards)...Added 14 quarterback pressures, three deflected passes and one fumble recovery (for a 55-yard TD against Georgia).

**PERSONAL:** Attended Swansea (S.C.) High School and was a Class 2A All-State and All-Region selection in his junior and senior seasons...Also was three-year letterman in basketball, a one-year letterman in track and was voted the basketball squad's MVP in his senior season.



# RASHAD MOORE

95 DT

325

BORN: 3/16/79 RAIDERS: 1 6-3

NFL: 3

**COLLEGE: TENNESSEE** 

Seattle, 2003-04.

Signed by Raiders as a free agent in March, 2006.

PRO: Veteran performer with NFL starting experience signed by Raiders during off-season...2005: Spent training camp and preseason with Seattle, released prior to start of regular season and did not play in NFL during the regular season...2004: Played in all 16 games with 12 starts...Posted career highs in tackles (46), sacks (2.0) and fumble recoveries (three)...Started the season tallying a career-high seven tackles (five solo) @ NO (9/12)...Picked up fumbles in consecutive weeks (9/19) @ TB and (9/26) vs. SF...Had sack @ SF (11/7) along with four tackles...Had five tackles and his second sack of the year vs. DAL (12/6) on Monday Night Football...Collected his third fumble recovery the following week vs. MIN (12/12)... Posted six tackles @ NYJ (12/19)...Postseason: Had two stops in NFC Wild Card contest against STL (1/8/05)...2003: Finished the season with six starts in 14 games

and totaled 30 tackles...Posted career-high four tackles four times and also had a fumble recovery vs. CLE (11/30) and first sack @ CIN (10/26)...Postseason: Had three tackles in Wild Card contest @ GB (1/4/04)...Selected with the 10th pick of the sixth round (183rd overall) of the 2003 Draft.

**COLLEGE:** Recorded 95 tackles (61 solo), 3.5 sacks and nine stops behind the line of scrimmage, three fumble recoveries, two forced fumbles and five pass deflections at the University of Tennessee...Was an All-SEC honorable mention selection by the Associated Press as a senior...Recorded career-high 41 tackles (28) with two sacks for minus-26 yards and four stops for losses of 31 yards... Majored in Psychology.

**PERSONAL:** Made 65 tackles, 10.5 sacks, three fumble recoveries, including one returned for a touchdown, as a senior at Johnson High School in Huntsville, Ala.... Also had three fumble recoveries, including one returned for a touchdown...Played only two seasons, starting at tight end and defensive tackle...All-Metro and All-Area in basketball.

#### **CAREER SINGLE GAME HIGHS**

Tackles: 4 times, last (12/14/03) @STL

Sacks: 1 (12/25/05) @ CIN

Fumble Recoveries: 1 (11/30/03)vs. CLE



# JOHNNIE MORANT

19 WR

BORN: 12/7/81 RAIDERS: 3 6-4 220 NFL: 3

COLLEGE: SYRACUSE
Raiders fifth round pick in 2004.

PRO: Tall, physical young WR who's entering his third season with the Silver and Black...Has seen limited game action in his first two professional seasons while providing depth in the receiving corps...Has played in five league games in two seasons...Has one career reception for 20 yards...2005: Played in one game, seeing action on special teams and recording one tackle...Inactive for first five games of the season...(10/23) vs. BUF: Saw his only action of the season, playing on special teams...Made one solo tackle...Inactive for final 10 games...2004: Played in four games at WR as a rookie and caught one pass for 20 yards...Inactive for first six games of the season and suited up but did not play in Week 7 against New Orleans (10/24)...(10/31) @ SD: Made his professional debut at WR and recorded his first career reception, a 20-yard catch in the fourth quarter...Also saw action the following week at Carolina (11/7), at home against Tennessee (12/19) and at Kansas City (12/25)...Raiders fifth round selection (134th overall) in 2004 Draft.

**COLLEGE:** Finished college career at Syracuse with 88 receptions for 1,535 yards (17.4 avg.) and seven touchdowns, adding 524 yards on 22 kickoff returns (23.8 avg.) and 35 yards with a score on six carries (5.8 avg.) while appearing in 35 games...His 1,535 yards rank 10th on the school's career record list, while his 17.4-yard average ranks seventh...Had a string of at least one reception in 29 consecutive games, topped only by Scott Schwedes (40, 1983-86)...His four, 100-yard receiving games tied for seventh on the career 100-yard receiving games list and he's the first SU player to have four-or-more 100-yard receiving games since Marvin


Harrison had a school record six in 1995...Led the Orangemen in receiving in 2003, catching 46 passes for 799 yards...His single-season reception figure tied for seventh and his 799 yards ranks ninth on the Syracuse single season record list...Named the Big East Player of the Week after catching seven passes for 160 vards and two touchdowns, including one reception for 48 yards, against North Carolina...Also returned four kickoffs for 131 yards, including one of 52 yards, and rushed once for four yards against the Tar Heels...His other 100-yard receiving games were against Louisville, West Virginia and Notre Dame...Played on SU's PAT/FG block and punt return special teams units...As a junior in 2002, had 24 catches for 327 yards and scored on a reverse...Caught season-high five passes for 75 yards against West Virginia...Had three catches and returned a kickoff for 40 yards against Miami...In 2001, led team with 409 receiving yards on 18 receptions and tied for team lead in scoring catches with two...Recorded at least one reception in 10 of 11 games...Caught two passes for 89 yards and a score vs. Tennessee and had three catches for 77 yards with 55-yard touchdown against Temple...In Insight.com Bowl vs. Kansas State, caught two passes for 93 yards and one touchdown...Saw action in three games as freshman in 2000...Sociology major.

**PERSONAL:** Born in Newark, N.J. and attended Parsippany (N.J.) Hills High...Parade All-American and rated the best receiver in the East and third-best in the nation by Prep Star...Rated the No. 3 receiver and No. 24 recruit overall by Tom Lemming... Listed as the third-best receiver in the nation by SuperPrep...Selected for the Governor's Bowl All-State Classic New Jersey squad...As a senior, he caught 28 passes for 784 yards and 10 touchdowns...Also played basketball as a power forward... His father, Johnnie Morant Sr., was a former Mr. Olympia and was featured in countless top muscle magazines.

				REC	EIVING				RUSH	ING			
YEAR	TEAM	GP	GS	NO	YDS	AVG	LG	TD	ATT	YDS	AVG	LG	TD
2004	OAK	4	0	1	20	20.0	20	0	0	0	0.0	0	0
2005	OAK	1	0	0	0	0.0	0	0	0	0	0.0	0	0
NFL TO	OTALS	5	0	1	20	20.0	20	0	0	0	0.0	0	0

#### **CAREER SINGLE GAME HIGHS**

Receptions: 1 (10/31/04) @ SD Receiving Yards: 20 (10/31/04) @ SD Longest Reception: 20 (10/31/04) @ SD



# KIRK MORRISON 52 LB

BORN: 2/19/82 6-2 RAIDERS: 2 NFL: 2

**COLLEGE: SAN DIEGO STATE** 

Raiders 3rd round pick in 2005.

**PRO:** Was one of the most productive rookies in the league...**2005:** Saw action in all 16 games, starting the final 15 at LB...Finished second on the team with 112 tackles, including 87 solo stops...Led all rookie defenders in tackles...Tallied 10 or more tackles in four games and led or tied for the team lead in seven

240

contests...Also notched two passes defensed and a pair of fumble recoveries... Was also a contributor on special teams and recorded seven tackles as a part of the kick and punt coverage units...(9/8) @ NE: Played at LB in NFL debut and registered a game-high 10 tackles, including six solo stops...(9/18) vs. KC: Made his first NFL start at LB when team opened in the "nickel" package, registering seven solo tackles and assisted on three others...Also had one stop on special teams...(9/25) @ PHI: Started at LB and tied for the team lead with eight tackles, including seven solo stops, and one pass defensed...(10/2) vs. DAL: Started at OLB, recording two solo tackles and assisting on five others...(10/16) vs. SD: Started at LB and led the defense in tackles with eight solo stops...(10/23) vs. BUF: Started at OLB and led the defense in total tackles for the second consecutive game with seven, three solo, and assisting on four others...Also recovered one fumble...(10/30) @ TN: Started at LB and recorded seven tackles (four solos)...(11/6) @ KC: Started at LB and turned in two tackles (one)...Also had one special teams tackle...(11/13) vs. DEN: Started at LB and led the defense in tackles with a season-high 12 (11)...Also had one pass defensed...(11/20) @ WAS: Started at LB, had three tackles, all solo...(11/27) vs. MIA: Started at LB and recorded five solo tackles...Also had one fumble recovery in the fourth guarter...(12/4) @ SD: Started at LB and led defense with 11 solo tackles, tying his career high (set 11/13 vs. DEN)...Also had one tackle on special teams...(12/11) @ NYJ: Started at LB, registering six solo tackles and assisting on two others...(12/18) vs. CLE: Started at LB and contributed four solo tackles...(12/24) @ DEN: Started at LB and registered five solo tackles...(12/31) vs. NYG: Started at LB, contributing five total tackles, four of them solo stops...Also had one tackle on special teams...Raiders third round selection (78th overall) in the 2005 Draft.

COLLEGE: Became the first two-time All-American at SDSU since Marshall Faulk (1991-93)...Four-time All-Mountain West Conference selection and two-time MWC Defensive Player of the Year...Played in 47 games, starting the final 43 contests...Finished his career with 396 tackles (241 solos), ranking second on the school's all-time tackle list...Also recorded 9.5 sacks for minus-54 vards and 40 stops for losses of 113 yards...Recovered 10 fumbles, caused eight others, intercepted six passes and had 11 pass deflections...Named a second team All-American by The Sporting News as a senior in 2004...All-Mountain West Conference first team choice for the third straight year, adding MWC Co-Defensive Player of the Year honors...Semifinalist for the Butkus Award, given to the nation's top linebacker...Also nominated for the Bronko Nagurski Trophy (nation's most outstanding defensive player), Lombardi Award (outstanding lineman), Bednarik Award (nation's outstanding defensive player) and Lott Trophy (nation's defensive impact player of the year)...Two-time MWC Defensive Player of the Week (vs. Colorado State and Air Force)...Ranked second in the conference with 115 tackles (72), including nine stops for losses of 18 yards...Recovered three fumbles and caused another...Had a 14-yard interception return and two pass deflections...First team All-American selection by College Football News following junior season in 2003...All-MWC first team pick and named MWC Defensive Player of the Year by the league's coaches and media...Ranked second on the team with 115 tackles (70), including 3.5 sacks for minus-22 yards and 17 stops for losses of 44 yards while starting every game at middle linebacker... Caused four fumbles and recovered two others...Had one interception and three pass deflections...All-MWC first team as a sophomore in 2002 and named the team's Defensive Player of the Year after leading the team with 97 tackles (60), including three sacks for minus-15 yards and nine stops for losses of 27 yards...Recovered five fumbles and caused two others...Intercepted three passes for 91 yards in returns and a touchdown...Also deflected three passes...Earned Freshman All-American accolades from The Sporting News and All-MWC honorable mention after moving into the starting lineup at middle linebacker for the final seven contests as redshirt freshman...Finished with 69 tackles (39), three sacks for minus-17 yards and five stops for losses of 24 yards...Caused a fumble, intercepted a pass and had three pass deflections...Criminal Justice major.

**PERSONAL:** Oakland native who attended Oakland's Bishop O'Dowd High School and played for 1999 National Coach of the Year Paul Perenon...Named to the Oakland Tribune, Contra Costa Times and San Francisco Examiner first team defenses...An ANG Newspapers first team "1999 Best of the Bay" selection...Hayward Area Athletic League's Defensive Player of the Year and two-time HAAL first teamer...Registered a team-high 98 tackles with four sacks, two interceptions and a pair of fumble recoveries as a linebacker and totaled 583 yards and 10 touchdowns at running back in 1999...Led the Dragons to back-to-back (1997-98) NorCal Section 3A and HAAL Championships...Also competed in track.

#### **CAREER SINGLE GAME HIGHS**

Tackles: 12 (11/13/05) vs. DEN

Passes Defensed: 1, twice, last (11/13/05) vs. DEN Fumble Recovery: 1, twice, last (11/27/05) vs. MIA



# RANDY MOSS

1 O VVI

BORN: 2/13/77 RAIDERS: 2 6-4 NFL: 9

**COLLEGE: MARSHALL** 

Minnesota, 1998-04.

Joined Raiders via trade in March, 2005.

PRO: One of the most explosive and productive players in NFL history...Has played in 125 regular season league games in eight seasons, starting 119...Has also played and started eight playoff contests... Has 634 receptions for 10,147 yards and 98 touchdowns in eight professional seasons... Also has 18 career punt returns for 162 yards and one touchdown and has returned two kickoffs for 33 yards...98 touchdown catches ranks eighth in league history...Is the only receiver in league history to record 1,000-yard seasons in his first six years...10,147 yards is the second-highest receiving yardage total by any player through his first eight professional seasons, behind only Jerry Rice's total of 10,273...Has surpassed 100 receiving yards 45 times in regular season contests and has topped the century mark three times in postseason action...Became the 25th player to surpass 10,000 receiving yards on 12/24/05 at Denver...Reached the mark in the 124th game of his career, making him the fourth-fastest to 10,000 yards in NFL history...Three weeks earlier at San Diego (12/4/05), he became the 62nd player in NFL history to surpass 10,000 career yards from scrimmage...Moved into 25th place on the league's alltime receiving yardage list against Miami on 11/27/05...Is the only player in the top-25 with less than 10 years experience...Since entering the league in 1998, Moss has 99 TDs in 125 games (98 receiving, one punt return) and has thrown two TD passes...Only Seattle RB Shaun Alexander has more TDs than Moss since 1998 with 100...Has caught a pass in 122 of his 125 career regular season games played and 130 of 133 games including playoffs...Has caught a TD in six of his eight career playoff games...Named Associated Press All-Pro in 1998, 2000 and 2003...Earned Pro Bowl appearances in 1998, 1999, 2000, 2002 and 2003...Named 2000 Pro Bowl Most Outstanding Player after setting records for catches (nine) and receiving yards (212) in the game along with scoring the final TD of the day in a 51-31 win by the NFC...Has been named NFC Offensive Player of the Week four times...Led the NFL in receiving TDs in 1998, 2000 and 2003...Led the NFC in receiving yards in 1999 (1,413) and 2002 (1,347)...Led the NFC in receptions in 2002 (106) and ranked second in 2003 (111)...Has caught three TD passes in a game five times. the last coming vs. San Francisco (9/28/03)...In nine career Monday Night Football games, has 49 catches for 941 yards (19.2 avg.) and 11 TDs...Also has 64 receptions for 903 yards in 13 games played on Sunday night...In 125 career regular season games, has 16 catches and 10 TDs of 60-plus yards, 28 catches and 19 TDs of 50-plus yards and 56 catches and 31 TDs of 40-plus yards...2005: Joined the Raiders as part of a trade with Minnesota in the offseason...Played in all 16 games with 15 starts at WR...Led the team in receiving yards and receiving touchdowns...Finished the year with 60 catches for 1,005 yards and eight touchdowns...Posted the 24th 1,000-yard season in Raiders history and his seventh in eight seasons...Became the first Raider since 2002 to top 1,000 receiving yards...Topped 100 receiving yards four times and led the team in receiving yards eight times, including the first four games of the season...Was on the receiving end of the team's three longest passes of the season... Moved into 25th place on the NFL all-time receiving yardage list in Week 12 against Miami (11/27)...A week later at San Diego (12/4), he topped 10,000 career yards from scrimmage...On Christmas Eve at Denver (12/24), he became the fourth-fastest player in NFL history to reach 10,000 career receiving yards, doing so in his 124th career game...Finished the season with a flourish, catching seven balls for 116 yards and two touchdowns on New Year's Eve against the New York Giants (12/31), pushing his season vardage total over 1,000...(9/8) @ NE: Started at WR and topped the 100-yard mark in his Raiders debut... Caught five passes for 130 yards and a touchdown...Scored on just his second catch as a Raider when he hooked up with QB Kerry Collins on a 73-yard bomb in the second guarter...(9/18) vs. KC: Started at WR, recording 100 receiving yards and a TD for second straight game...Had five catches for 127 yards...Caught a game-long 64-yard pass in the third quarter for the Raiders second touchdown of the game...(9/25) @ PHI: Started at WR, averaging 17.2 yards per catch...Had five receptions for 86 yards...Also credited with an offensive fumble recovery...(10/2) vs. DAL: Started at WR, surpassing the 100yard mark for the third time...Caught four passes for 123 yards, averaging 30.8 yards per grab...Recorded a season-long 79-yard reception on the Raiders second offensive play of the game, setting up the team's first score...(10/16) vs. SD: Started at WR...Left the game in second quarter with an injury...(10/23) vs. BUF: Played at WR, catching three passes for 43 vards...Scored Raiders first touchdown of the game on a 22-yard pass in the second quarter...(10/30) @ TN: Started at WR and caught three passes for 26 yards with a long of 13...(11/6) @ KC: Started at WR and caught one pass...Lone reception came on a seven-yard touchdown catch to put the Raiders ahead 23-20 with 1:45 left in the game...(11/13) vs. DEN: Started at WR, catching six passes for a game-high 87 yards and one touchdown...(11/20) @ WAS: Started at WR, tallying 40 yards on three receptions...Longest of the day was a 26-yard pass in the third quarter...(11/27) vs. MIA: Started at WR, averaging 9.3 yards over three receptions for a total of 28 yards...(12/4) @ SD: Started at WR and led the offense with a season-high seven receptions for 74 yards, averaging 10.6 yards per catch...Longest reception was a 24-yard catch...(12/11) @ NYJ: Started at WR and caught a pair of passes for 18 yards...(12/18) vs. CLE: Started at WR and caught one pass for 28 yards and a touchdown...Touchdown came in the second quarter and was the team's only score of the day...(12/24) @ DEN: Started at WR, leading the offense with five catches for 72 yards, averaging 14.4 yards per catch...(12/31) vs. NYG: Started at WR, and recorded fourth 100-plus yard receiving game of the season with seven receptions for 116 yards and a season-high two touchdowns...Surpassed the 1,000 receiving yard plateau with an 18-yard recep-

tion in the fourth quarter to finish the season with 1,005 receiving yards...2004: Started 13 games at WR and finished the season with 49 catches for 767 yards...Caught 13 touchdown passes to lead the Vikings for the fifth straight season and the sixth time...Ranked third in the NFC and tied for fifth in the NFL in receiving touchdowns...Notched 10-plus TDs for the sixth time...Broke the 100vard receiving mark three times, with 119 against Chicago (9/26), 104 vs. Seattle (12/12) and 102 at Detroit (12/19)...Caught a TD in 10 of the 11 games in which he caught a pass during the regular season...Caught three passes of 50-plus yards and six of 40-plus...(9/12) vs. DAL: Caught four passes for 27 yards and two scores in the Vikings season-opening victory...(9/20) @ PHI: Grabbed eight passes for 69 yards and a score on Monday Night Football, the 11th of his career on Monday night...(9/26) vs. CHI: Went over the century mark in receiving, hauling in seven passes for 119 yards and two scores...(10/10) @ HOU: Caught five passes for 90 vards and two touchdowns, his second consecutive game with multiple scores and the 22nd of his career...(10/17) @ NO: Caught two passes for 89 yards and a score before leaving the game with a hamstring injury...Touchdown gave him at least one touchdown reception in 10 straight games...(10/24) vs. TN: Saw his consecutive games with a reception streak come to an end at 101 when he left the game in the first quarter due to an injury suffered in the previous game...(10/31) vs. NYG: Started at WR, but did not catch a pass in limited action...Inactive for the next three games...Missed a game for the first time in his career when he was declared inactive at Indianapolis (11/8), breaking a streak of 107 consecutive games played...(11/28) vs. JAX: Returned to the starting lineup at WR and caught four passes for 40 yards and a touchdown...Two-yard score in the third quarter put the Vikings ahead, 20-13...(12/5) @ CHI: Caught four passes for 31 yards and was held without a touchdown for the first time all season...(12/12) vs. SEA: Topped the 100yard plateau for the second time in 2004, grabbing four passes for 104 yards and a touchdown...(12/19) @ DET: Notched the 41st 100-yard receiving day of his career, catching four passes for 102 yards and a score...Touchdown came on an 82-yard strike, the longest reception of his career...(12/24) vs. GB: Caught two passes for 30 yards and a touchdown...(1/2/05) @ WAS: Hauled in five passes for 66 yards and a 28-yard touchdown in the season finale... Postseason: (1/9/05) @ GB: Caught a pair of TD passes in NFC Wild Card playoff win, tying the Vikings single-game playoff record...Set new Vikings playoff record with nine career playoff TD catches...(1/16/05) @ PHI: Caught three passes for 51 yards in Divisional Playoff Game...2003: Started 16 league games at WR and set career highs in receptions (111) and receiving yards (1,632) and tied a career high with 17 touchdown catches...Selected to start for the NFC in Pro Bowl, his fifth selection in his first six seasons...Named All-Pro by Associated Press for the third time ...Ranked second in the NFL in receptions and receiving yards, trailing only St. Louis' Torry Holt in both categories...1,632 yards broke his own Vikings single-season receiving yardage record, surpassing his previous mark of 1,437 in 2000... Went over the 1,000-yard mark again, making him the first NFL player to accomplish the feat in their first six seasons...Set a Vikings record for fewest games needed to reach 1,000 yards receiving, accomplishing the feat in 10 games...Tied Vikings receiving touchdowns record he already shared with 17...Caught a touchdown in 11 of the team's 16 games and had two or more scoring catches in five games on the season with the Vikings going 4-1 in those games...Joined Cris Carter as the only Vikings player to post consecutive 100-plus-catch seasons...Tied his own team record with eight games of 100-plus receiving yards...Tied Vikings record with four straight games over 100 yards receiving...Went over the 150-yard mark three times: 150 at Green Bay (9/7), 172 vs. San Francisco (9/28) and 151 vs. Denver (10/19), with the Vikings winning all three games...(9/21) @ DET: Hauled in season-long 72yard pass...(9/28) vs. SF: Had season-best 172 receiving yards and caught three touchdowns, his fifth career game with three touchdown catches...(11/9) @ SD:

Notched season-high 11 catches and topped the 100-yard mark with 120 receiving vards...2002: Started all 16 league games at WR and surpassed the 100-reception plateau for the first time in his career...Totaled 106 catches for 1,347 yards and seven touchdowns...Selected to the Pro Bowl for the fourth time...Named All-NFC by Pro Football Weekly...Led the NFC in receptions and receiving yards...Became only the second Vikings player to break the 100-catch plateau...Went over the 1,000-yard mark for the fifth straight season, the only NFL player to do so in each of his first five seasons...Led or tied for the team lead in catches in 12 games...Led or tied for team lead in receiving yards in 11 games...Went over the 100-yard mark seven times, just short of his career-high eight in 2000...Went over the 100-yard mark in each of the final three games as the Vikings ended the season with a threegame winning streak...(9/15) vs. BUF: Caught a season-high 11 passes for 111 yards and a touchdown...(11/3) @ TB: Had a career-high two rushing attempts...(12/1) vs. ATL: Posted a season-best 134 receiving yards on nine catches...(12/15) @ NO: Tied a season high with 11 receptions and a pair of touchdowns, including the score that brought the Vikings within one point with five seconds left in the game...Also had a career-long 25-yard rush...(12/21) vs. MIA: Caught a season-long 60-yard pass and threw the second touchdown pass of his career...2001: Started all 16 league games and went over the 1,000-yard receiving mark for the fourth straight season, setting an NFL record to start a career...Caught a then-career-high 82 passes for 1,233 yards and 10 touchdowns...Ranked fourth in the NFL in receiving touchdowns, sixth in receiving yards and seventh in receptions...Went over the 100-yard mark four times, including a three-game stretch at Pittsburgh (12/2), vs. Tennessee (12/9) and at Detroit (12/16)...Had seven of his 10 TD catches in the final eight games of the season...Set a Vikings record with three straight games with a 60-plus yard catch: at Pittsburgh (12/2), vs. Tennessee (12/9) and at Detroit (12/16)...(11/19) vs. NYG: Named NFC Offensive Player of the Week for performance on Monday Night Football when he had a season-high 10 catches for 171 yards and three touchdowns, his fourth three-touchdown reception game...(1/7/02) @ BAL: Completed a 29-yard pass in the regular season finale... 2000: Started all 16 league games at WR and caught 77 passes for 1,437 yards and 15 touchdowns...Earned third straight trip to the Pro Bowl...Named to the Associated Press All-Pro team...Named to USA Today All-Pro team...Named to College & Pro Football Newsweekly All-Pro first team...1,437 receiving yards broke his own Vikings record, surpassing his previous total of 1.413 set the year before...His 15 touchdowns are the second highest total of his career and led the NFL for the second time in his first three seasons...Ranked second in the NFC in receiving yards and for scoring among non-kickers with 92 points and ranked sixth in the NFC in receptions...Broke his own team record by going over 100 yards receiving in eight games, breaking his old mark of seven set in 1999...Had a season-high seven catches four times: at Detroit (10/1), at Tampa Bay (10/29), vs. Arizona (11/12) and at Dallas (11/23)...Tied the team record for fewest games needed to reach 1,000 receiving yards in a season with 11...(10/1) @ DET: Hauled in seven catches for 168 yards, both season highs, and caught three touchdowns in a game for the third time in his career...(11/23) @ DAL: Tied a team record with his fourth straight 100-yard game when he posted seven catches for 144 yards and two touchdowns on Thanksgiving Day...(12/24) @ IND: His lone catch of the day was a 42-yard TD...Postseason: (1/6/01) vs. NO: Had a pair of catches for 121 yards and two touchdowns in Divisional Playoff game...1999: Started every game at WR and finished the season with 80 catches for 1,413 yards and 11 touchdowns...Selected to the Pro Bowl for the second straight season and was named the game's Most Valuable Player... Named to the USA Today All-Pro and All-Madden teams...Broke team record for receiving yards in a season with 1,413...Set a new Vikings record for 100-yard receiving games in a season with seven...He had 100yard days vs. Detroit (1/2/00), vs. Green Bay (12/20), vs. San Diego (11/28), at Chicago (11/14), vs. San Francisco (10/24), vs. Chicago (10/10) and vs. Tampa Bay (10/3)...Led

or tied for team lead in receptions six times...Led team in receiving yards in seven games...(11/14) @ CHI: Named NFC Offensive Player of the Week when he had 12 catches for 204 yards — both career highs...His 204 yards were the second-most in team history behind Sammy White's 210 vs. Detroit (11/1/76)...(12/12) @ KC: Returned a punt 64 yards for a touchdown, the seventh punt returned for a score in team history and the first since David Palmer's vs. NY Giants (9/29/96)...(12/26) @ NYG: Caught three passes for 44 yards and threw his first career touchdown pass, a 27-yard strike to Carter...Postseason: (1/9/00) vs. DAL: 127-yard performance in Wild Card Playoff Game is the fourth-best performance in team postseason history...Joined Robert Smith as only the second Vikings tandem to have a 100-yard receiving and rushing day in team postseason history...(1/16/00) @ STL: 188-yard receiving day in Divisional Playoff ranks second in team postseason history...Caught a 58-yard scoring pass, the third-longest pass play in team playoff history...1998: Played in all 16 games as a rookie, starting 11, and caught 69 passes for 1,313 yards and 17 touchdowns...Named Offensive Rookie of the Year by Associated Press, College & Pro Football Weekly and Football Digest...Named Rookie of the Year by Sports Illustrated, The Sporting News, The Football News and Pro Football Weekly...Named the Professional Football Writers of America's NFC Rookie of the Year...Named All-Rookie by Pro Football Weekly, College & Pro Football Weekly, Football News and Football Digest...Named All-Pro by Associated Press, Sports Illustrated, College & Pro Football Weekly, The Sporting News, Football Digest and USA Today...Selected to Pro Football Weekly's All-NFC and All-NFL teams...Named to the All-Madden Team...Earned the NFL Alumni Best at Each Position Award for wide receivers...Honored as the NFL Offensive Rookie of the Month for November...Named the NFC Offensive Player of the Week for back-to-back performances vs. Green Bay (11/22) and at Dallas (11/26)...Set new NFL record for touchdown receptions by a rookie with 17, breaking the mark of 13... Tied Elroy "Crazy Legs" Hirsch with 10 touchdowns of 40-plus yards...His 17 and Carter's 12 touchdown catches set a new NFL record for most touchdown catches by a tandem with 29...Led the NFL with 17 touchdown catches...His 17 scoring catches tied a Viking single-season record...Set a new team record for rookie receiving yards with 1,313...Set a team record for touchdown catches by a rookie, breaking the mark of 10...Tied Minnesota record for most threetouchdown games in a career with two...Set a team record for most games with a touchdown catch in a season with 11, breaking the old record of 10...Tied Vikings record for most consecutive games with a touchdown catch with seven...Set a Viking rookie record for most two-touchdown games with four...Broke a Vikings rookie record for 100-yard receiving days in a season with four...Set a Vikings record for most 40-plus vard plays with 14, breaking the old mark of nine...Broke team record for touchdowns of 40-plus yards with 10, breaking the record of five set in 1969...Tied record for most 50-plus yard plays and 50-plus yard touchdowns with five each...Led team in receiving yards nine times on the season (including playoffs)...(9/6) vs. TB: Burst onto the NFL scene with four catches for 95 yards and two touchdowns in his professional debut...Became the first Vikings rookie to score two touchdowns in his first game in the NFL and only the fourth player in team history to score in his debut...Caught first NFL pass, an 11-yarder on the third play of the game...His next catch, two drives later, was a 48-yard touchdown...(9/27) @ CHI: Made first NFL start...(10/5) @ GB: First 100-vard day of his career came on Monday Night Football when he pulled in five catches for 190 yards and two scores...(11/22) vs. GB: Earned Player of the Week accolades with eight catches for 153 yards and a score...(11/26) @ DAL: All three receptions went for touchdowns on Thanksgiving Day...Each scoring strike was longer than 50 yards (51, 56 and 56)...Tied Vikings record for touchdown catches in a game by a rookie with three...Set Vikings record for highest average per catch in a game with 54.3 yards per catch (three for 163), breaking the old mark of 53.0 (three for 159)...(12/6) vs. CHI: Set a team record as the first Viking to catch three touchdowns in back-to-back games...Led or tied for team high in catches

six times (including playoffs)...Selected in the first round (21st overall) of the 1998 Draft.

**COLLEGE:** In two seasons at Marshall, re-wrote the school record book and proved to be one of the most productive receivers in NCAA history...Caught 145 passes for 2,720 yards with 53 touchdowns...Consensus first team All-American in 1996 and 1997...Finished fourth in the 1997 Heisman Trophy voting behind Charles Woodson, Peyton Manning and Ryan Leaf...Recipient of the 1997 Fred Biletnikoff Award...His 25 receiving touchdowns in 1997 broke the NCAA Division I single season record of 23.

**PERSONAL:** Chosen West Virginia High School Football Player of the Year as a senior...Earned all-state honors at DuPont (Rand, W. Va.) High...Twice selected the state's Basketball Player of the Year...Lettered three times in basketball and football and lettered in both baseball and track.

**STATISTICAL PLATEAUS:** 100-yard receiving games: 1998 (4), 1999 (7), 2000 (8), 2001 (4), 2002 (7), 2003 (8), 2004 (3), 2005 (4): Total (45); 1,000-yard seasons: 1998-03, 2005; 10,000 career receiving yards (reached 12/24/05); 10,000 career yards from scrimmage (reached 12/4/05).

\* Other Statistics — Has thrown and completed a pass for a 27-yard touchdown to Cris Carter at NY Giants (12/26/99), and a 13-yard TD to D'Wayne Bates vs. Miami (12/21/02).

				REC	EIVING	3			RUS	HING			
YEAR	TEAM	GP	GS	NO	YD	S AVG	LG	TD	ATT	YDS	AVG	LG	TD
1998	MIN	16	11	69	1,31	3 19.0	61t	17	1	4	4.0	4	0
1999	MIN	16	16	80	1,41	3 17.7	67t	11	4	43	10.8	15	0
2000	MIN	16	16	77	1,43	7 18.7	78t	15	3	5	1.7	9	0
2001	MIN	16	16	82	1,23	3 15.0	73t	10	3	38	12.7	18	0
2002	MIN	16	16	106	1,34	7 12.7	60	7	6	51	8.5	25	0
2003	MIN	16	16	111	1,63	2 14.7	72	17	6	18	3.0	11	0
2004	MIN	13	13	49	76	7 15.7	82t	13	0	0	0.0	0	0
2005	OAK	16	15	60	1,00	5 16.8	79	8	0	0	0.0	0	0
NFL TO	OTALS	125	119	634	10,14	7 16.0	82t	98	23	159	6.9	25	0
				RETUR					TURNS				
YEAR	TEAM		YDS	AVG	L	G TD	NO		YDS		LG	TD	
1998	MIN	0	0	0.0		0 0	1	2	0	0.0	0	0	
1999	MIN	0	0	0.0		0 0	17	4	162	9.5	64t	1	
2002	MIN	1	11	11.0	1	1 0	0	0	0	0.0	0	0	
2003	MIN	1	22	22.0	2		0	0	0	0.0	0	0	
2004	MIN	0	0	0.0		0 0	0	1	0	0.0	0	0	
NFL TO	OTALS	2	33	16.5	2	2 0	18	7	162	9.0	64t	1	
						PASSING	_						
YEAR	TEAM	ΔΤΤ	CMP	РСТ	YDS	YDS/ATT	л TD	INT	LG	SK	LST	ΒΛ	TING
1999	MIN	1	1	100.0	27	27.0	1	0	27t	0	0		58.3
2001	MIN	1	1	100.0	29	29.0	0	0	29	0	0		18.8
2001	MIN	3	1	33.3	13	4.3	1	0	13t	0	0		87.5
2002	MIN	1	0	0.0	0	0.0	0	0	0	0	0		39.6
	MIN	2	1	50.0	37	37.0	0	1	37	0	0		56.3
2004				00.0	01	0,.0	9		07	0	0		-0.0

:	2005 GAME-BY-	GAME R	ECEIVII	NG		
OPPONENT	NO.	YDS.	AVG.	LONG	TD	2PT.
9/8 @ NE	5	130	26.0	73t	1	0
9/18 KC	5	127	25.4	64t	1	0
9/25 @ PHI	5	86	17.2	31	0	0
10/2 DAL	4	123	30.8	79	0	0
10/16 SD	0	0	0.0	0	0	0
10/23 BUF	3	43	14.3	22	1	0
10/30 @ TN	3	26	8.7	13	0	0
11/6 @ KC	1	7	7.0	7t	1	0
11/13 DEN	6	87	14.5	29	1	0
11/20 @ WAS	3	40	13.3	26	0	0
11/27 MIA	3	28	9.3	18	0	0
12/4 @ SD	7	74	10.6	24	0	0
12/11 @ NYJ	2	18	9.0	10	0	0
12/18 CLE	1	28	28.0	28t	1	0
12/24 @ DEN	5	72	14.4	24	0	0
12/31 NYG	7	116	16.6	44t	2	0
TOTALS	60	1,005	16.8	79	8	0

MOSS AGA	AINST THE	NFL (in	cluding	playoffs	)
NFC	NO.	YDS.	AVG.	LONG	TD
Arizona	16	233	14.5	45	3
Atlanta	18	233	12.9	40	1
Carolina	10	150	15.0	36	1
Chicago	86	1,145	13.3	66	10
Dallas	29	675	23.3	79	10
Detroit	72	1,182	16.4	67t	9
Green Bay	70	1,313	18.8	78t	14
New Orleans	20	377	18.9	68t	6
New York Giants	32	559	17.5	57t	7
Philadelphia	23	301	13.1	31	2
St. Louis	29	500	17.2	44t	4
San Francisco	9	196	21.8	24	3
Seattle	18	287	15.9	54	3
Tampa Bay	34	658	19.4	61t	7
Washington	13	170	13.1	28t	1
AFC					
Baltimore	8	98	12.2	32	1
Buffalo	19	264	13.9	39t	3
Cincinnati	4	99	24.8	61t	1
Denver	14	198	14.1	29	1
Houston	5	90	18.0	50t	2
Indianapolis	1	42	42.0	42t	1
Jacksonville	10	146	14.6	43t	2
Kansas City	18	321	17.8	64t	5
Miami	16	225	14.1	60	1
New England	15	242	16.1	73t	1
New York Jets	6	104	17.3	46	0
Oakland	8	111	13.9	29	0
Pittsburgh	8	144	18.0	62	1
San Diego	25	321	12.8	60	2
Tennessee	15	216	14.4	73t	2

#### **CAREER SINGLE GAME HIGHS**

Receptions: 12 (11/14/99) @ CHI


**Receiving Yards:** 204 (11/14/99) @ CHI **Longest Reception:** 82t (12/19/04) @ DET

Receiving Touchdowns: 3, five times, last (9/28/03) vs. SF

Rushing Attempts: 2 (11/3/02) @ TB Rushing Yards: 25 (12/15/02) @ NO Longest Rush: 25 (12/15/02) @ NO Punt Returns: 6 (12/12/99) @ KC Punt Return Yards: 72 (12/12/99) @ KC Longest Punt Return: 64t (12/12/99) @ KC Punt Return for TD: 64t (12/12/99) @ KC Kickoff Returns: 1, twice, last (10/5/03) @ ATL Longest Kickoff Return: 22 (10/5/03) @ ATL

Pass Attempts: 1, eight times, last (12/12/04) vs. SEA Completions: 1, four times, last (9/12/04) vs. DAL Passing Touchdowns: 1, twice, last (12/21/02) vs. MIA

Longest Pass: 37 (9/12/04) vs. DAL



### TYRONE POOLE

38 DB

190

BORN: 2/3/72

5-8

RAIDERS: 1

NFL: 12

COLLEGE: FORT VALLEY STATE

Carolina, 1995-97; Indianapolis, 1998-00; Denver, 2001; New England, 2002-05. Signed by Raiders as a free agent in March, 2006.

PRO: Veteran cornerback who recorded 394 tackles, 17 interceptions, five sacks and 103 passes defensed over his career...Started 110 of 130 games in which he has played...Valuable special teams player, who has 449 career punt return yards on 130 attempts... 2005: Started in the season opener (9/8) vs. Oakland for New England, but sat out the rest of the year with an ankle injury...2004: Played in five games with four starts before being placed on injured reserve (12/17)...Recorded 17 tackles (14 solo), an interception and three passes defensed...2003: Tied for the team lead with six interceptions, the second most in the AFC...Ranked fourth in the NFL with 21 pass defenses...Member of a secondary that had 13 more interceptions and 39 more pass defenses than in 2002...Recorded three tackles and a pass defense in the Patriots Super Bowl XXXVIII victory over Carolina... 2002: Played in all 16 games and started four...For the season, he posted 55 tackles — including a sack — as well as a forced fumble and 10 passes defensed, which ranked third on the team...2001: Signed with Denver during offseason and began training camp with the club, but was placed on the injured reserve/left squad list prior to start of regular season...2000: Started 12 of 15 games for Indianapolis, where he recorded 48 tackles (36), 10 passes defensed, one forced fumble and one interception...Played only on special teams in the last three regular season games and the Colts Wild Card playoff loss at Miami (12/30)...1999: Started 14 of 15 games for Indianapolis and totaled 44 tackles (40), 16 passes defensed, three interceptions (85 yards) and one sack...Sealed a win over San Diego (9/26) by returning an interception 38 yards to put Indianapolis up 27-19...1998: Started all 15 games for Indianapolis, missing the Colts 27-14 loss at Miami (11/8) with a leg injury. He posted 58 tackles, 17 passes defensed and one interception...Added five special teams tackles and returned 12 punts for 107 yards, with a long of 16...1997: Started all 16 games for Carolina at right cornerback...Recorded 60 tackles (53), a sack, two interceptions and 18 passes defensed...Also forced a fumble and made one fumble recovery...1996: Started 15 games and both playoff games for Carolina...Fifth on the team with 80 tackles (65) and recovered one fumble...Tied for team lead with 22 passes defensed and one interception...Had 13 tackles (12) and broke up four passes in Panthers two playoff contests...1995: Played in all 16 games and started 13 games as a rookie with Carolina... Recorded 68 tackles (60), two sacks and three forced fumbles...Had two interceptions and 16 passes defensed...Made the NFC All-Rookie first team...Carolina's second first round (22nd overall) pick in the 1995 Draft.

**COLLEGE:** Four-year starter at Fort Valley (Ga.) State and became the first player from that school to be selected in the first round of the NFL Draft...His career numbers included 41 starts in 42 games with 17 interceptions (262 yards) and 70 punt returns for 934 yards (13.4 avg.)...Scored four touchdowns via interception returns and two on punt returns...As a senior, recorded four interceptions, 19 pass breakups, four forced fumbles and three blocked kicks...Also set the school record in the 200-meter dash and finished second in the national finals...Majored in Business.

**PERSONAL:** All-state performer at LaGrange High in Georgia, where he lettered in both football and track...Married with two children.

YEAR	TEAM	GP	GS	INT	YDS	AVG	LG	TD	
1995	CAR	16	13	2	8	4	4	0	
1996	CAR	15	15	1	35	35	35	0	
1997	CAR	16	16	2	0	0	0	0	
1998	IND	15	15	1	0	0	0	0	
1999	IND	15	14	3	85	28.3	38	0	
2000	IND	15	12	1	1	1	1	0	
2001	IND	0	0	0	0	0	0	0	
2002	DEN	16	4	0	0	0	0	0	
2003	NE	16	16	6	6	13.5	44	0	
2004	NE	5	4	1	1	21	21	0	
2005	NE	1	1	0	0	0	0	0	
NFL TO	TALS	130	110	17	231	13.6	44	0	

#### CAREER SINGLE GAME HIGHS Interceptions: 2 vs. BAL (12/14/03) Return Yards: 44 vs. BAL (12/14/03)

**Tackles:** 11 vs. SF (11/5/95)

Passes Defensed: 3, many times, last vs. HOU (11/23/02)



### JERRY PORTER

**84** WR

BORN: 7/14/78

6-2 220

RAIDERS: 7

NFL: 7

**COLLEGE: WEST VIRGINIA** 

Raiders 2nd round pick in 2000.

PRO: Talented, productive WR who has been an integral part of the Raider offensive attack... Has played in 84 league games with 47 starts in six pro seasons...Also played in seven postseason contests, including Super Bowl XXXVII...Has 239 career receptions for 3,215 yards and 24 touchdowns...Also carried the ball nine times for 17 yards and has one career kickoff return for a six-yard gain...Led the Raiders in receptions and topped 900 receiving yards in each of the last two seasons...Has six career 100-yard receiving games...Also topped 100 yards once in postseason action...Has two career 100-yard halves, with 122 yards in the first half against Tennessee on 12/19/04 and 100 yards in the first half at Washington on 11/20/05...Led the NFL in postseason receiving vards in 2002 with 237 and tied for the league lead in postseason touchdowns with three, including one in Super Bowl XXXVII...2005: Played in all 16 games. starting 15 at WR...Led the team in receptions with a career-best 76 and finished with 942 yards receiving and five touchdowns...Also rushed once for an eight-yard loss...Turned in a pair of 100-yard games, going for 123 yards at Tennessee (10/30) and 142 at Washington (11/20)...(9/8) @ NE: Started at WR and caught three passes for 48 yards with a long of 27...(9/18) vs. KC: Started at WR, catching five passes for 68 yards...(9/25) @ PHI: Started at WR and recorded five catches for 40 yards...Also rushed once for an eight-yard loss...(10/2) vs. DAL: Started at WR, catching three passes for 41 yards with a long of 23...(10/16) vs. SD: Played at WR and recorded 63 yards on five catches...(10/23) vs. BUF: Started at WR, aiding the offense with four catches for 43 vards...(10/30) @ TN: Started at WR and caught six passes for a game-high 123 yards and a pair of touchdowns...Scored his first touchdown of the season on a 26-yard pass from QB Kerry Collins on the opening drive of the game, then raced down the sideline for a 44-yard touchdown in the fourth quarter to seal the victory...(11/6) @ KC: Started at WR and caught seven passes for 68 yards — both team highs — including a four-yard touchdown catch...(11/13) vs. DEN: Started at WR, catching three passes for 27 yards...(11/20) @ WAS: Started at WR. leading the offense with six receptions for 142 yards and one touchdown, averaging 23.7 yards per catch...Longest catch of the day was on a 49-yard pass in the third quarter for the Raiders only touchdown of the game...(11/27) vs. MIA: Started at WR, averaging 19.0 yards over three catches for a total of 57 yards...Also had the longest reception of the day with a 31-yard catch during the team's second quarter touchdown run...(12/4) @ SD: Started at WR and caught six passes for 50 yards...(12/11) @ NYJ: Played at WR, catching four passes for 36 yards and had the team's only touchdown...Touchdown reception was the longest catch of the day, a 20-yard grab from QB Marques Tuiasosopo in the fourth quarter...(12/18) vs. CLE: Started at WR and caught six passes for 31 yards...(12/24) @ DEN: Started at WR, totaling 29 yards over four receptions, averaging 7.3 yards per catch...(12/31) vs. NYG: Started at WR and caught six passes for 76 yards, averaging 12.7 yards per catch...2004: Started all 16 games at WR and had 68 receptions for a career-high 998 yards and tied

a career high with nine touchdown catches...Led the team in all three categories...Also set a career high in average yards per catch (15.9)...Played statistically the best game of his career against Tennessee (12/19), catching eight passes for 148 yards and three touchdowns — all career highs...Went over the century mark in two other games: 113 yards vs. New Orleans (10/24) and 135 yards at Denver (11/28)...Caught at least two passes in every game...(9/12) @ PIT: Started at WR, catching a team-high four passes for 44 yards...(9/19) vs. BUF: Started at WR, catching three passes for 45 yards with a long of 41...Also recovered a Buffalo onside kick to seal the victory...(9/26) vs. TB: Started at WR, catching five passes for 84 yards, both team highs...(10/3) @ HOU: Started at WR, catching two passes for 40 yards, including a 33-yarder...(10/10) @ IND: Started at WR, catching four passes for 35 yards...(10/17) vs. DEN: Started at WR, catching three passes for 21 yards...(10/24) vs. NO: Started at WR, catching six passes for 113 yards, both team highs...Caught first touchdown pass of the season on a 13-yard strike from Collins in the fourth quarter...(10/31) @ SD: Started at WR, catching four passes for a team-high 50 vards with a long of 17...(11/7) @ CAR: Started at WR, catching two passes for 28 yards with a long of 16...(11/21) vs. SD: Started at WR, catching five passes for 63 yards, both team highs...(11/28) @ DEN: Started at WR, catching six passes for 135 yards and three touchdowns, including the game-winning score with 1:49 remaining in the contest...His 52-yard reception in the fourth quarter was the longest catch of his career...(12/5) vs. KC: Started at WR, catching three passes for 67 yards and a 51-yard touchdown...51-yard score marked his second catch of 50 or more yards in as many weeks and his fourth touchdown in two games...67 receiving yards gave him 725 for the season, surpassing his previous high of 688 in 2002...(12/12) @ ATL: Started at WR, catching two passes for 33 yards with a long of 20...Both catches went for first downs...(12/19) vs. TEN: Started at WR, catching eight passes for 148 yards and three touchdowns, all career highs...Caught five passes of at least 18 yards, including touchdowns of 18 and 32 yards in the first half...Recorded the first 100-yard half of his career, catching six passes for 122 yards and two scores in the first half...Also caught a three-yard touchdown in the third quarter...Caught three touchdowns in a game for the second time in four weeks...Recorded his third, 100-yard receiving game of the season and fourth of his career...In addition to three touchdown catches, four other receptions resulted in Raiders first downs...Eight receptions gave him 57 for the season, surpassing his previous single-season best of 51 catches in 2002...(12/25) @ KC: Started at WR, catching four passes for 57 yards, both team highs, and one touchdown...43-yard reception in the third quarter was the longest completion of the game for either team...Five-yard touchdown catch on first drive of the game was his ninth of the season, matching his career single season high set in 2002...(1/2/05) vs. JAX: Started at WR, catching three passes for 35 yards, both team highs, with a long of 27...2003: Played in nine games with one start while missing action due to injury...Finished fifth on the team with 28 receptions for 361 yards (12.1 avg.) and one touchdown...(9/7) @ TN: Started at WR and caught one pass for six yards...Inactive for next five games...(10/20) vs. KC: Saw action for the first time since opening weekend and caught four passes for 69 yards with a long and team high of 35 yards...(11/2) @ DET: Played at WR, catching four passes for 49 yards with a long of 22, a team high...(11/9) vs. NYJ: Played at WR, catching four passes for 27 yards with a long of nine and one touchdown...(11/16) vs. MIN: Played at WR, catching two passes for 49 yards with a long of 31...(11/23) @ KC: Played at WR, catching seven passes for a team-high 89 yards with a long of 22...Ran the ball once for 10 yards...(11/30) vs. DEN: Played at WR, catching three passes for a team-high 49 yards with a long of 21...(12/7) @ PIT: Played at WR, catching two passes for 12 yards with a long

of seven...(12/14) vs. BAL: Played at WR, catching one pass for 11 yards...(12/22) vs. GB: Suited up, but did not play...(12/28) @ SD: Inactive...2002: Had an outstanding season, playing in all 16 league games with 14 starts at WR...Led team in receiving touchdowns with nine, a career high...Finished the season with 51 receptions for 688 yards, both fourth-best on the team...Ranked first on the team in average per reception (13.5)...Posted his first 100-yard receiving game at Buffalo (10/6), making seven catches for 117 vards and two touchdowns...Had at least one catch in 15 games while posting seven games of 50-plus vards receiving...Tied with Jerry Rice as the only two players to have a two-touchdown receiving performance...Ran the ball four times for six yards with a long of four...Part of an offense that ranked first in the NFL in total offense (6,237), passing offense (4,475), total yards per game (389.8), net passing yards per game (279.7), total first downs (366) and first downs per game (22.9)...Ranked second in the AFC and NFL in points per game (28.1) and sixth in the AFC in rushing yards per carry (4.3)...Helped QB Rich Gannon and the Raiders offense set numerous NFL and Raider records throughout the season...(9/8) vs. SEA: Played at WR, catching one pass for 18 yards, running the ball once for four yards and making one tackle...(9/15) @ PIT: Started at WR, having a career day catching six passes for 62 yards and one touchdown...Had a long catch of 21 yards, the first touchdown of his career...(9/29) vs. TN: Started at WR and caught two passes for 35 yards with a long of 25 and one touchdown...(10/6) @ BUF: Started at WR and caught a team-high seven passes for 117 yards, the first 100-yard receiving game of his career, with a long of 36 and one touchdown...(10/13) @ STL: Started at WR, catching three passes for 48 yards with a long of 26 yards...(10/20) vs. SD: Started at WR and caught five passes for 67 yards and one touchdown...Had a long of 28 vards...(10/27) @ KC: Started at WR and caught four passes for 63 yards with a long of 24...Also ran the ball for the first time in his career for a vard...(11/3) vs. SF: Played at WR and tied a team high with six receptions for 53 yards with one touchdown and a long of 16...(11/11) @ DEN: Started at WR. catching three passes for 56 yards with a long of 27 and one touchdown...Also caught the pass on the two-point conversion...(11/17) vs. NE: Started at WR...(11/24) @ AZ: Started at WR and caught five passes for 67 yards and a career-high two touchdowns...Had a long catch of 26 yards and ran the ball one time for one yard...(12/2) vs. NYJ: Started at WR and caught two passes for 32 yards with a long of 17...(12/8) @ SD: Started at WR and caught two passes for 16 yards with a long of 13...(12/15) @ MIA: Started at WR, catching two passes for 36 yards with a long of 20 and a touchdown, his team-leading ninth TD on the season...(12/22) vs. DEN: Started at WR, catching one pass for six yards...(12/28) vs. KC: Started at WR, catching two passes for 12 yards with a long of nine... Postseason: Started all three playoff games at WR and finished first in the NFL in receiving yards with 237, which also ranked third in the NFL playoffs for total yards from scrimmage...Tied for first in the NFL and AFC in receiving touchdowns with three... Tied for first in the AFC and second in the NFL in scoring with 18 points...Tied for third in the AFC in receptions with 14...Posted a 100-yard receiving performance against the Jets (1/12/03), making six catches for 123 yards and one touchdown...Scored in all three playoff games, including a 39-yard touchdown in the Super Bowl...(1/12/03) vs. NYJ: Started at WR in the AFC Divisional Playoff Game, catching a team-high six passes for 123 yards and one touchdown, the first of his playoff career...Had a long catch of 50 yards, another team high...(1/19/03) vs. TN: Started at WR in the AFC Championship Game and caught four passes for 52 yards and one touchdown...Had a team long reception of 31 yards...Super Bowl XXXVII (1/26/03) vs. TB: Started at WR and caught four passes for 62 yards, with a long of 39 yards, and one touchdown...2001: Saw action in 15 league games with

one start as an extra WR...Made major strides in his game over the season...Ranked fifth on the Raiders with 19 receptions for 220 yards...Averaged 11.6 yards per catch to rank third on the squad and had a long catch of 21 yards...Also made three tackles on special teams...(9/3) @ KC: Missed season opener due to injury...(9/30) vs. SEA: Caught two passes for 36 yards with a long of 21...(11/5) vs. DEN: Caught three passes for 24 yards with a long of 16 on a third down conversion...Also recovered an onside kick near the end of the game to secure the win...(11/18) vs. SD: Saw action on special teams, taking a reverse on a punt return for 12 yards...(12/2) vs. AZ: Caught four passes for 53 yards... Postseason: (1/12/02) vs. NYJ: In the AFC Wild Card Game, saw action at WR and caught two passes for 32 yards...Averaged 16.0 yards per reception with a long of 20, both second-best on the team... Made one stop on special teams...(1/19/02) @ NE: In the AFC Divisional Playoff Game, he played at WR, making one catch for four yards before suffering a shoulder injury...2000: Saw action in 12 league contests at WR and on special teams...(9/3) vs. SD: Made NFL debut, catching his first career pass for six vards...Also tallied eight tackles on special teams...(12/3) @ PIT: Had best performance of the season, making a team-high two special teams stops...Postseason: (1/6/01) vs. MIA: Saw action in the AFC Divisional Playoff Game, playing on special teams...(1/14/01) vs. BAL: Saw action in the AFC Championship Game and caught one pass for 19 yards...Also posted one tackle on special teams...Selected by the Raiders in the second round (47th overall) in the 2000 Draft.

COLLEGE: Lettered three seasons at West Virginia...All-Big East Conference selection as an all-purpose back...Saw action as a FS in the first five games, filled in as an emergency QB vs. Rutgers and then finished the second half of the season as a flanker...Recorded 28 tackles with a 68-yard interception return for a touchdown and a pass deflection...Caused a fumble and had a stop for a four-yard loss...Also blocked a kick...Fifth on the team with 15 receptions for 311 yards (20.7 avg) and four touchdowns...Gained 52 yards on six carries (8.7 avg)...Completed three-of-six passes (50.0 percent) for 20 yards...Also had a 16-yard kickoff return...Opened the season with five tackles, including one for a four-yard loss against East Carolina and in the next week against Miami of Ohio, blocked a punt, returned an interception 68 yards for a touchdown and posted eight tackles...Caught three passes for 64 yards, including a 44-yarder that set up game-winning score in a 20-17 decision over Temple...Grabbed five passes for 75 yards, including a 43-yard touchdown on the opening drive, against Miami...Closed out his career by hauling in three passes for 139 yards with touchdowns of 77 and 54 yards against Pittsburgh...As a junior, All-Big East Conference selection after starting every game at FS...In on 63 tackles with five interceptions and five passes defensed...Gained 129 yards on eight kickoff returns (16.1 avg)...Recovered an onside kick, returned the ball 29 yards, deflected a pass and came up with 12 tackles against Ohio State...Posted three straight six-tackle performances against Rutgers, Miami (Fla.) and Temple...Appeared in every game, seeing action at FS and flanker as a sophomore...Caught 13 passes for 280 yards and three touchdowns...Recorded 10 tackles...Gained 33 yards on three catches and blocked a field goal, which he recovered in the third overtime against Pitt...In the Carquest Bowl against Georgia Tech, hauled in four passes for 124 yards, with touchdowns of 74 and 21 yards, and made three tackles...Also a member of the West Virginia Track team running in the 50 and 60 meters and also participating in the long jump...Ran indoor track as well...Education major.

PERSONAL: Blue Chip All-American selection, adding all-state honors while competing as a FB, QB, WR, DE, CB and FS during his three-year career at

Coolidge High in hometown of Washington, D.C...Recorded 117 tackles and caught 21 passes for 404 yards as a senior...Lettered as a forward in basketball, winning the Washington, D.C. 1AA city slam dunk title...Played centerfield for the baseball team and also lettered in track as a 100, 200 and 4 x 100 meter participant.

**STATISTICAL PLATEAUS:** 100-yard receiving games: 2002 (1), 2004 (3), 2005 (2): Total (6).

				REC	EIVING				RUSH	IING			
YEAR	TEAM	GP	GS	NO	YDS	AVG	LG	TD	ATT	YDS	AVG	LG	TD
2000	OAK	12	0	1	6	6.0	6	0	0	0	0.0	0	0
2001	OAK	15	1	19	220	11.6	21	0	2	13	6.5	7	0
2002	OAK	16	14	51	688	13.5	36	9	4	6	1.5	4	0
2003	OAK	9	1	28	361	12.9	35	1	1	10	10.0	10	0
2004	OAK	16	16	64	998	15.6	52	9	1	-4	-4.0	-4	0
2005	OAK	16	15	76	942	12.4	49t	5	1	-8	-8.0	-8	0
NFL TO	OTALS	84	47	239	3,215	13.5	52	24	9	17	1.9	10	0

<sup>\*</sup>Additional statistics: Returned a kickoff for six yards on 9/19/04 vs. BUF.

	2005 GAME-B RECEIVI				
OPPONENT	NO	YDS	AVG	LG	TD
9/8 @ NE	3	48	16	27	0
9/18 KC	5	68	13.6	22	0
9/25 @ PHI	5	40	8	15	0
10/2 DAL	3	41	13.7	23	0
10/16 SD	5	63	12.6	21	0
10/29 BUF	4	43	10.8	19	0
10/30 @ TN	6	123	20.5	44	2
11/6 @ KC	7	68	9.7	21	1
11/13 DEN	3	27	9	11	0
11/20 @ WAS	6	142	23.7	49	1
11/27 MIA	3	57	19	31	0
12/4 @ SD	6	50	8.3	12	0
12/11 @ NYJ	4	36	9	20	1
12/18 CLE	6	31	5.2	9	0
12/24 @ DEN	4	29	7.3	9	0
12/31 NYG	6	76	12.7	20	0
TOTALS	76	942	12.4	49	5

#### **CAREER SINGLE GAME HIGHS**

**Receptions:** 8 (12/19/04) vs. TEN

Receiving Yards: 148 (12/19/04) vs. TEN

Receiving Touchdowns: 3, twice, last (12/19/04) vs. TEN

Longest Reception: 52 (11/28/04) @ DEN



# MICHAEL QUARSHIE

**73** DT

295

BORN: 11/13/79

6-2

RAIDERS: 2

NFL: 1

**COLLEGE: COLUMBIA** 

Signed by Raiders as a free agent in May, 2005.

**PRO:** In second season with Raiders after being assigned to the Silver and Black as part of the NFL International Development Practice Squad program...Spent 2005 season on the Raiders practice squad and was not eligible to be claimed by another team or moved to the active roster...Played for the Frankfurt Galaxy in NFL Europe in the spring of 2005...Joined the Galaxy in Week 5 of the NFL Europe schedule and made an immediate impact on the defensive line...Recorded 11 tackles and one sack...Played for Helsinki Roosters football club and helped team win titles in the Finnish Maple Bowl in 1997, 1999 and 2000...Selected to league all-star team in 1999.

**COLLEGE:** Two-time All-Ivy League selection at Columbia...Finished third in the nation with 19 tackles for loss as a senior in 2004, including an NCAA record-tying eight tackles for loss in the season opener vs. Fordham...Voted team captain and Most Valuable Player...First team All-Ivy as a senior and earned second consecutive Academic All-Ivy honor...Member of National Football Foundation and College Hall of Fame 2004 National Scholar Class...Second team All-Ivy selection as a junior in 2003 and was named Academic All-Ivy...Led team with 12 tackles for loss...Transferred to Columbia after two years at St. Peter's College in Jersey City, N.J., where he was a two-time Division I-AA All-American...Political Science major.

**PERSONAL:** Born in Erlangen, Germany and raised in Finland...Member of Finnish national football team and helped team capture the silver medal at the 2001 European Championships...Also played on Finnish junior national team that won the 1997 Nordic Championship...Served in Finland's Army.



# RYAN RIDDLE

57

**BORN: 7/5/81 RAIDERS: 2** 

6-2 250

NFL: 2

COLLEGE: CALIFORNIA


Raiders 6th round pick in 2005.

**PRO:** Versatile young LB who provided key depth and contributed on special teams as a rookie...Played in 12 league games in first professional season...**2005:** Saw action as a reserve OLB and on special teams...Recorded seven special teams stops, including five solo tackles...(9/8) @ NE: Made professional debut in the season opener and played on special teams...(9/18) vs. KC: Had two solo tackles and one assist on special teams...(9/25) @ PHI: Played on special teams and recorded one solo tackle...Saw action on special teams in the next five games but did not record any statistics, then inactive for four weeks...(12/11) @ NYJ:

Returned to action and played at DE and on special teams...(12/18) vs. CLE: Played on special teams...(12/24) @ DEN: Played on special teams, contributing two tackles...(12/31) vs. NYG: Recorded one tackle on special teams...Selected in the sixth round (212th overall) in the 2005 Draft.

**COLLEGE:** Emerged as one of the nation's premier pass rushers as a senior at the University of California...Took two years off after high school before enrolling at El Camino Junior College in Los Angeles...First team All-American selection by The Sporting News and Sports Illustrated following the 2004 season, adding second team honors from The NFL Draft Report...All-Pac 10 Conference first team pick and named team Defensive MVP...Started every game at weakside DE for Cal...Led the Pac-10 and ranked third in the nation with a school season record 14.5 sacks for minus-122 vards, topping the previous Cal mark of 13.5 sacks by Andre Carter in 2000...Led the conference and ranked 10th in the country with 19 stops (10th-best season total in Cal annals) for losses of 143 yards...Recorded 48 tackles (38), recovered a fumble and caused three others...Also deflected a pass...Had at least one tackle behind the line of scrimmage in every regular season game...Saw action in every game as a junior in 2003, starting three contests in his first Golden Bears season...Ranked second on the team with 6.5 sacks for minus-38 yards in his first year with the squad...Recorded 29 tackles (20) with 7.5 stops for losses of 40 yards, a fumble recovery and a pass deflection...Recorded 12 sacks, three blocked field goals, two blocked punts, three fumble recoveries, two caused fumbles, one interception and two touchdowns scored as a sophomore in 2002...Selected as El Camino Junior College's MVP and a third team JC All-American that year...Also added All-Region IV honors from the California Community College Coaches Association/JC Athletic Bureau and tabbed first team All-Northern Division that season...Won league Freshman of the Year honors in 2001, notching nine sacks and blocked two punts in only five starts...Social Welfare major.

**PERSONAL:** Born in Culver City, Calif. and attended Culver City High...Named Culver City's Most Improved Player as a junior in 1997 and team MVP as a senior in 1998 after tallying seven sacks and three blocked field goals...Earned All-Bay League first team honors as a senior when he recorded 125 tackles and was chosen second team all-area as a junior when he led the Bay League in sacks with 17...Grandfather, John Riddle, was a fullback at the University of Southern California.



### MARCELLUS RIVERS

88 TE

BORN: 10/26/78 RAIDERS: 1 6-4 NFL: 6 250

COLLEGE: OKLAHOMA STATE

Giants, 2001-03; Houston, 2004-05.

Signed by Raiders as a free agent in May, 2006.

**PRO:** Physical tight end with NFL experience signed by Raiders during offseason... Played in 76 league games and started 14 during five-year NFL career...Totaled 395 career yards on 51 catches and four touchdowns...Also recorded 55 special teams tackles....**2005:** Played in all 16 games for Houston, starting five...Posted most productive season of his career with 24 receptions for 168 yards...Averaged 7.7 yards per catch, his long being a 20-yard reception...Made six stops on special teams...**2004:** Played in 16 games for the Texans, starting three after signing with

Houston as an unrestricted free agent...Recorded five receptions for 36 yards and one TD...Added 17 special teams stops, good for third...2003: Competed in 12 games, starting a career-high six for the Giants...Caught 17 passes for 155 yards...Added 12 special teams stops...Missed final four games of the season with a knee injury...Made first career start (10/12) @ NE, catching four passes for 49 yards...2002: Played in 15 games for Giants, catching two passes for 25 yards and one score...Set a Giants single-season record with 25 special teams tackles...Caught game-winning 17-yard TD pass @ DAL (10/6)...2001: Active in 16 games as a rookie for Giants...Caught three passes for 11 yards and a career-high two TDs...Made NFL debut in Monday night loss at Denver (9/10), catching first career pass for a one-yard score.

**COLLEGE:** Caught 68 career passes at Oklahoma State for 963 yards (14.2 avg.) and 10 TDs...Hauled in 19 passes for 292 yards and two scores as a senior...Caught four TD passes in both his junior and sophomore seasons.


**PERSONAL:** All-district and all-state selection as a senior at Douglass High School in Oklahoma City, Okla....Married with three children.

YEAR	TEAM	GP	GS	NO	YDS	AVG	LG	TD
2001	NYG	16	0	3	11	3.7	8	2
2002	NYG	16	0	2	25	12.5	17t	1
2003	NYG	12	6	17	155	9.1	27	0
2004	HOU	16	3	5	36	7.2	13	1
2005	HOU	16	5	24	168	7	20	0
NFL T	OTALS	76	14	51	395	7.7	27	4

#### **CAREER SINGLE GAME HIGHS**

Receptions: 5 (1/1/05) @ SF Receiving Yards: 34 (1/1/05) @ SF Longest Reception: 27 (10/12/03) @ NE

Receiving Touchdowns: 1, four times, last (12/18/04) vs. PIT



# STANFORD ROUTT

26

BORN: 7/26/83 6-1 195 RAIDERS: 2 NFL: 2

COLLEGE: HOUSTON

Raiders 2nd round pick in 2005.

PRO: Talented young performer with world-class speed who was a key contributor in the defensive backfield and on special teams as a rookie...2005: Played in 14 games with two starts at CB in rookie year...Finished season with 25 tackles, including 23 solo stops, one sack for a four-yard loss and a pair of pass deflections...Also saw extensive action on special teams...(9/8) @ NE: Made his NFL debut in the season opener...Played at CB and recorded five tackles, all solo stops...Also played on special teams...(9/18) vs. KC: Made first career start at CB when the Raiders opened with a "nickel" package...Registered one solo tackle and assisted on another...(9/25) @ PHI: Played at CB...(10/2) vs. DAL: Did not play...(10/16) vs. SD: Played at CB, contributing two solo tackles...(10/23) vs. BUF:

Played at CB and recorded two solo tackles...(10/30) @ TN: Played at CB and registered one solo tackle when he stopped Tennessee QB short of the first down marker on third down late in the game...(11/6) @ KC: Played at CB...(11/13) vs. DEN: Played at CB...(11/20) @ WAS: Played at CB and recorded one solo tackle...(11/27) vs. MIA: Did not play...(12/4) @ SD: Played on special teams...(12/11) @ NYJ: Played at CB, recording one solo tackle...(12/18) vs. CLE: Played at CB and recorded a career day with four total tackles, three solo stops, one sack for a loss of four yards and two passes defensed...(12/24) @ DEN: Started at CB, registering four solo tackles...(12/31) vs. NYG: Played at CB and finished the game with a pair of solo tackles...Selected by the Raiders in the second round (38th overall) of the 2005 Draft.

**COLLEGE:** In addition to being a standout CB, was one of the top sprinters in Conference USA...Split time between track and football his first three years at the University of Houston...Played in 47 career games for the Cougars, starting 27...Recorded 136 career tackles (111 solos) with three stops for losses of 15 yards, seven interceptions for 96 yards in returns, 23 pass break-ups, a fumble recovery, a blocked kick and three kickoff returns for 36 yards...All-Conference USA third team choice as a senior in 2004...Started all year at RCB, making a career-high 60 tackles (53) with two stops for losses of eight yards and a fumble recovery...Intercepted two passes for 37 yards in returns and gained 36 yards on three kickoff returns...Also deflected eight passes...Named 2004 Conference USA Men's Indoor Track Athlete of the Year after winning the 60-meter and 200-meter dashes and qualified to compete in the 60-meter and 200-meter dashes at the NCAA Indoor Championships for the second consecutive year...Won the 200 meters at the NCAA Midwest Regional Championships for the second straight year...Started the team's first nine games as a junior in 2003 and the Hawaii Bowl at RCB...Recorded 28 tackles (21) with a fumble recovery...Tied for the team lead with a career-high four interceptions for 44 yards in returns...Deflected eight passes and blocked a kick...Qualified to compete in the 60-meter and 200-meter dashes for the 2003 NCAA Indoor Championships...Earned NCAA Outdoor All-American honors after finishing third in the 200 meters at the 2003 NCAA Outdoor Meet... Played in 11 games as a sophomore in 2002, starting at weakside CB in the final two contests vs. South Florida and Louisville...Finished with 22 tackles (19), a stop for a seven-vard loss and two pass deflections... Made five solo tackles vs. South Florida and collected eight tackles (seven) with a pass deflection vs. Louisville...Played in 11 games, starting four, as a freshman...Recorded 26 tackles (18) with an interception and five pass deflections...Returned an interception 15 yards in the Texas clash, adding four tackles...Had another four stops vs. Memphis...Sports Administration major.

**PERSONAL:** Born in Austin, Texas and attended Connally High School in Pflugerville, Texas...Unanimous All-District selection and earned All-American honors in track...Ran the ninth-fastest time in the 200 meters nationally as a junior...State qualifier in both the 200 meters and 4x400-meter relay team.

#### CAREER SINGLE GAME HIGHS

**Tackles:** 5 (9/8/05) @ NE **Sacks:** 1 (12/18/05) vs. CLE **Sack Yards:** 4 (12/18/05) vs. CLE

Passes Defensed: 2 (12/18/05) vs. CLE



# TERDELL SANDS

**90** DT

335

BORN: 10/31/79

6-7

RAIDERS: 4 NFL: 4

**COLLEGE: TENNESSEE-CHATTANOOGA** 

Kansas City, 2001-02; Green Bay, 2003.

Signed by Raiders as a free agent in November, 2003.

PRO: Big, physical DT who signed with the Raiders in 2003...Has played in 27 league games with one start...Has one career sack for a seven-yard loss, one fumble recovery and a pair of passes defensed...2005: Played in the final nine games at DT and finished with seven tackles, including six solo stops...Also had one sack for minus-seven yards and one fumble recovery...Saw action on special teams as part of the kick block unit...Inactive for first seven games of the year...(11/6) @ KC: Saw his first action of the year at DT and recorded one solo tackle...(11/13) vs. DEN: Played at DT and registered one solo tackle...(11/20) @ WAS: Played at DT...(11/27) vs. MIA: Played at DT, recording one tackle and assisting on another...(12/4) @ SD: Played at DT, registering a pair of solo tackles and a sack for a seven-yard loss...Sack was the first of his career...(12/11) @ NYJ: Played at DT and recorded a pair of tackles...(12/18) vs. CLE: Played at DT, registering a pair of tackles and his first career fumble recovery...(12/24) @ DEN: Played at DT...(12/31) vs. NYG: Played at DT...2004: Saw action in 15 games at DT and recorded 22 tackles (17 solos) and two passes defensed...(9/12) @ PIT: Saw action at DT in the season opener...(9/19) vs. BUF: Played at DT, making two tackles...(10/3) @ HOU: Played at DT, recording one tackle and a pass defensed...(10/10) @ IND: Played at DT. making one tackle...(10/17) vs. DEN: Played at DT, making one tackle...Also played on special teams...(10/31) @ SD: Inactive...(12/5) vs. KC: Played at DT, recording a season-high five tackles and one pass defensed...Also played on special teams...(12/12) @ ATL: Played at DT, making two tackles...Also played on special teams...(12/19) vs. TEN: Played at DT, making three tackles...Also played on special teams...(1/2/05) vs. JAX: Played at DT. making two tackles...Also played on special teams....2003: Was with the Green Bay Packers...Signed by Raiders (11/12)...Played in three games with one start...Inactive for first four games with the Raiders...(12/14) vs. BAL: Made his NFL debut and started at DT, making one tackle...(12/22) vs. GB: Played at DT, making two stops...(12/28) @ SD: Played at DT...2002: Allocated to Berlin Thunder for NFL Europe League season by Kansas City...Saw action in 10 games as a DT, logging 14 tackles (11), one sack and one pass defensed...Spent training camp with Kansas City before being released before the regular season...Signed to Chiefs practice squad (9/10)...Released (9/19)...Signed by Green Bay to practice squad (11/20)...2001: Did not see action in training camp due to foot injury...Placed on the reserve/non-football injury list and missed the remainder of the season...Seventh round pick in 2001 Draft (243rd overall) by Kansas City.

**COLLEGE:** Played and lettered one year (1999) at Tennessee-Chattanooga, recording 36 tackles (26), a sack, two passes defensed, two fumble recoveries and a forced fumble.

**PERSONAL:** Won four letters in football and basketball while attending Howard High School in Chattanooga, Tenn....Played OT, DE and LB during his high school career...Was a three-time all-state and all-city selection...Nominated for Tennessee's "Mr. Football" Award as a senior.

#### CAREER SINGLE GAME HIGHS

Tackles: 5 (12/5/04) vs. KC Sacks: 1 (12/4/05) @ SD

Fumble Recoveries: 1 (12/18/05) vs. CLE Passes Defensed: 1. twice. last (12/5/04) vs. KC



# ПAGO

265

**BORN: 3/4/74** 

6-7

NFL: 7

**RAIDERS: 2** 

**COLLEGE: KENT STATE** 

Atlanta, 1997-00; Dallas, 2000; Cleveland, 2001; Raiders, 2003. Signed by Raiders as a free agent in May, 2006.

PRO: Returns to Oakland's roster after suiting up for the Raiders in 2003...2005: Did not play during the 2005 season...2004: Signed with Denver during offseason, released after training camp...2003: Played in 12 games with seven starts at tight end for the Raiders...Finished the season with 69 yards receiving on five catches for a 13.8-yard average...(9/22) @ DEN: Played at TE for the first time on the year...Also played on special teams, blocking a punt, the first of the season...(11/16) vs. MIN: Made his first start with the Raiders and caught two passes for a team-high 53 yards with a long of 36...(11/30) vs. DEN: Started at TE...Played on special teams, blocking a punt for a safety, his second block against Denver in 2003...(12/7) @ PIT: Started at TE, catching one pass for four yards...(12/14) vs. BAL: Caught one pass for seven yards and played on special teams, recovering a fumble...(12/28) @ SD: Started at TE, catching one pass for five yards...2002: Did not play in the NFL...2001: Started 12 of 14 games for Cleveland with 17 catches for 173 yards and two touchdowns...2000: Began the season with Atlanta in training camp...Traded to Dallas...Played in 10 games for the Cowboys during the regular season, mainly on special teams...1999: Started 14 games for Atlanta, missing two starts with a shoulder injury ... Caught 15 passes for 174 yards for an 11.6 average and a 46-yard long reception... 1998: Started all 16 regular season games and three postseason contests...Finished the regular season with 27 receptions for 428 vards with five touchdowns...Added four receptions for 67 yards during the postseason...1997: Started his first 11 games before missing rest of the year with a broken fibula...Finished his rookie campaign with 17 receptions for 217 yards and two touchdowns...Selected by Atlanta as a third round choice (70th overall) in the 1997 Draft.

COLLEGE: Attended Kent State, catching 62 passes for 730 yards for an 11.8 average with four touchdowns...He tied team honors as a junior when he hauled in 28 receptions ... Combined with his 26 catches as a senior, totaled 54 in his final two seasons...He started every game and tied for the team lead in receiving with a personal best 28 catches for 297 yards, a 10.6 average, with two touchdowns...Started 22 of 33 career games at Kent State and was named to the MAC All-Academic first team for three straight seasons...Business Administration major.

PERSONAL: Born in Whitby, Ontario, Canada...Was an All-Canadian first team tight end at St. Michael's High School in Toronto...Led his school to two district titles while being selected to the Toronto Star and Toronto Sun all-star teams... A versatile athlete, he returned kickoffs and punts as well as playing both ways as a defensive lineman and tight end...Guided St. Michael's to a pair of district championships in basketball...Competed in track in both the shot put and discus.

YEAR	TEAM	GP	GS	NO	YDS	AVG	LG	TD
1997	ATL	11	11	17	217	12.8	30	2
1998	ATL	16	16	27	428	15.9	62	5
1999	ATL	14	14	15	174	11.6	46	0
2000	CLE	11	0	0	0	0	0	0
2001	CLE	14	12	17	153	9	27	2
2003	OAK	12	7	5	69	13.8	36	0
NFL TO	TALS	78	60	81	1041	12.9	62	9

#### CAREER SINGLE GAME HIGHS

Receptions: 5 (9/14/97) vs OAK

**Receiving Yards:** 65 (12/27/98) vs. MIA

Receiving TDs: 2 (12/27/98) vs. MIA, (118/98) @ NE



# WARREN SAPP

99 D1

BORN: 12/19/72 6-2 300 RAIDERS: 3 NFL: 12

**COLLEGE: MIAMI (FLA.)** 

Tampa Bay, 1995-03.

Signed by Raiders as free agent in March, 2004.

PRO: Among the NFL's most dominant defensive players since entering the league in 1995...Selected to seven consecutive Pro Bowls from 1997-03...1999 NFL Defensive Player of the Year...Has recorded 84.5 career sacks, the most by any active DT and the third-most all-time by a DT...In addition to work on defensive line, has been used on offense as a TE and FB in short-yardage situations...Has caught four passes for 39 yards and two touchdowns...Has played in 166 regular season league games with 156 starts...Has also played and started in nine career postseason games, including Super Bowl XXXVII...2005: Played and started the first 10 games of the year before missing the final six contests with a shoulder injury...Moved back inside to DT after spending much of 2004 at DE...Finished the year with 29 tackles, including 25 solos, and was second on the team with five sacks for loss of 34 yards...Batted down three passes and forced one fumble which was recovered in the end zone for a touchdown...Intercepted a pass in Week 3 at Philadelphia (9/25), his fourth career pick and first since 11/3/02 vs. Minnesota...Tied a Raiders single-game record with three sacks in Week 8 at Tennessee (10/30)...Also saw action on special teams, working on the kick protection and kick block units...(9/8) @ NE: Started at DT and registered a pair of solo tackles...(9/18) vs. KC: Started at DT and recorded five tackles, three solo...(9/25) @ PHI: Started at DT. recording one solo tackle and a team-high three passes defensed...Recorded his fourth career interception in the first quarter when he stepped in front of a Donovan McNabb pass and returned it three yards...(10/2) vs. DAL: Started at DT, contributing four tackles, all solo stops...Recorded first sack of the season for a five-yard loss...(10/16) vs. SD: Started at DT and registered one solo tackle...(10/23) vs. BUF: Started at DT and was second on the defense with five total tackles, all solo...Had one sack for a loss of seven yards...(10/30) @ TN: Started at DT and recorded six tackles (five)...Tied a career high and a Raiders club record with three sacks for minus-19.5 yards and forced a fumble in the second

quarter that S Jarrod Cooper recovered in the end zone for a touchdown...(11/6) @ KC: Started at DT and recorded three solo tackles...(11/13) vs. DEN: Started at DT, registering three solo tackles and assisting on another...(11/20) @ WAS: Started at DT and recorded one solo tackle...Placed on Injured Reserve (11/27)...2004: Started all 16 league games and played at both DT and DE...Recorded 42 tackles (33), 2.5 sacks for 17.5 yards in losses and recovered two fumbles...Also lined up at TE in short-yardage situations on offense and played on special teams...(9/12) @ PIT: Made his Raiders debut and started at DE, making four tackles...Also lined up at TE on offense in short-yardage situations...(9/19) vs. BUF: Started at DT, making one tackle...Teamed with DE Bobby Hamilton on a one-yard sack...(9/26) vs. TB: Started at DT, making three tackles...Lined up at TE in short-yardage situations...(10/3) @ HOU: Started at DE, making three tackles...(10/10) @ IND: Started at DT, making six tackles...Lined up at TE in shortvardage situations ...(10/17) vs. DEN: Started at DT. making two tackles...Also played on special teams...(10/24) vs. NO: Started at DT, making two tackles...Lined up at TE in short-yardage situations and played on special teams...(10/31) @ SD: Started at DT, making two tackles...Lined up at TE in short-yardage situations...Also played on special teams...(11/7) @ CAR: Started at DT...Lined up at TE in short-yardage situations...(11/21) vs. SD: Started at DT, making three tackles...Also played on special teams...(11/28) @ DEN: Started at DT, making three tackles...Lined up at TE in short-yardage situations...Also played on special teams...(12/5) vs. KC: Started at DT, making two tackles...Also played on special teams...(12/12) @ ATL: Started at DT and played on special teams...(12/19) vs. TEN: Started at DT, recording five tackles, including one sack, and a fumble recovery...Dropped Tennessee QB for an 11-yard loss on the first play of the second quarter...(12/25) @ KC: Started at DT, recording three solo tackles, one sack and a fumble recovery...Notched his second sack in as many games when he dropped Kansas City QB for a six-yard loss in the fourth quarter...Recovered a fumble with 1:42 remaining in the game to set up K Sebastian Janikowski's 46-yard field goal...(1/2/05) vs. JAX: Started at DT, making three tackles...Also played on special teams...2003: Named to the Pro Bowl for the seventh consecutive season in 2003...Started 15 games at DT and inactive for one other (vs. Houston)...Ranked second on the team with five sacks...Totaled 58 tackles, two forced fumbles and three passes defensed...Also saw extensive action on offense in goal line and short-vardage situations...Posted four receptions for 39 yards (9.8 avg.) on the season, with two going for touchdowns and two for first downs...Part of a defense that ranked fifth in the NFL, marking the seventh straight year the defense finished among the NFL's top-10...(9/8) @ PHI: Started at DT. posting two tackles...Appeared in several offensive series, recording his first career reception for 14 yards and a first down...Helped defense post third shutout in last 16 regular season games...(9/14) vs. CAR: Finished contest with five tackles and one pass defensed...(9/21) @ ATL: Hauled in a six-yard touchdown reception, the first of his career...Recorded five tackles against the Falcons...Helped defense limit the Falcons to 136 total yards, the seventh-best defensive effort in club history...(10/6) vs. IND: Tallied three tackles and one pass defensed...(10/12) @ WAS: Recorded first two sacks of the season...Also totaled five tackles...(10/19) @ SF: Tallied three tackles...(10/26) vs. DAL: Made his third sack of the year and totaled two tackles...Helped the defense post its second shutout of the season...(11/2) vs. NO: Posted four tackles...(11/9) @ CAR: Led defensive linemen with a season-high seven tackles...Also hauled in third reception of the season, gaining 18 yards and a first down on a fourth-and-one play in the fourth quarter...(11/16) vs. GB: Notched three tackles...(11/24) vs. NYG: Notched two sacks ... Finished contest with four tackles and two forced fumbles...Part of a defensive effort that held the Giants offense to 212 total yards...(11/30) @ JAX: Posted three tackles...(12/7) @ NO: Totaled two tackles, one pass defensed and hauled in his second career touchdown reception...(12/14) vs. HOU: Inactive because of left foot sprain...Contest against Houston was the first game he missed since the 1999 season, a span of 73 games...(12/20) vs. ATL: Returned to action, posting four tackles in start at DT...(12/28) @ TEN: Led defensive linemen with six tackles...2002: Named to the Pro Bowl for the sixth consecutive year and tied team record for total and consecutive appearances...Also named as Pro Bowl starter for the fifth consecutive year...Selected to the Associated Press All-Pro first team for the fourth straight year...Finished second on the team and tied for first in the NFC among DTs with 7.5 sacks...Set a career high and finished first among defensive linemen with 78 tackles...Made 100th career start in season opener against New Orleans (9/8)...Moved into seventh place in team history with 125 games played and into sixth place with 115 career starts...Started all 16 regular season games at DT...Started all three playoff games...Helped defense to finish first in the NFL in total defense and pass defense...Finished with 78 tackles. 7.5 sacks, one forced fumble, one fumble recovery, three passes defensed and a career-high two interceptions...(9/8) vs. NO: Recorded a sack and added five tackles...(9/15) @ BAL: Registered four stops in shutout victory...(9/23) vs. STL: Tallied second sack of the season...Finished the contest with four tackles...(9/29) @ CIN: Recorded 15th career multi-sack game, finishing the contest with two sacks...Tallied six tackles and a forced fumble while helping hold the Bengals offense scoreless...(10/6) @ ATL: Intercepted the second pass of his career...Finished contest with six tackles and a pass defensed while helping to limit the Falcons to 70 rushing yards on 22 carries (3.2 avg.)...(10/16) vs. CLE: Recorded 16th career multi-sack game, finishing the contest with two sacks...Led defensive linemen with a season-high seven tackles...(10/20) @ PHI: Made a sack and added three tackles...(10/27) @ CAR: Made a sack on the Panthers first play from scrimmage and added six tackles...(11/3) vs. MIN: Set a new season high, intercepting second pass of the season...Added three tackles against the Vikings...(11/17) vs. CAR: Posted six tackles and a fumble recovery...(11/24) vs. GB: Registered two tackles...(12/1) @ NO: Recorded a team-leading and season-high nine tackles while starting at DT...Added a pass defensed...(12/8) vs. ATL: Registered four tackles while helping limit the Falcons to 68 rushing vards...(12/15) @ DET: Notched three tackles in start at DT...(12/23) vs. PIT: Posted three tackles...(12/29) @ CHI: Led defensive linemen with seven tackles...Postseason: (1/12/03) vs. SF: Posted one tackle and a 0.5 sack in the NFC Divisional Playoff game...(1/19/03) @ PHI: Finished with two tackles in the NFC Championship Game...(1/26/03) vs. OAK: Notched a fourth quarter sack and a forced fumble in Super Bowl XXXVII...Added two tackles and two passes defensed...Finished the postseason with 1.5 sacks, five tackles, one forced fumble and two passes defensed...2001: Selected to the Pro Bowl for the fifth straight season, including his fourth consecutive as a starter...Named to the Associated Press All-Pro first team, as well as both College & Pro Football Newsweekly and Pro Football Weekly's All-NFL Team...Also chosen to The Sporting News All-Pro Team...Started all 16 games, as well as playoff contests...Totaled 53 tackles to rank third on the defensive line and added six sacks (second-best on the defense), two forced fumbles and two fumble recoveries...Helped defense finish among the NFL's top-10 (sixth) for the fifth straight year, the only team in the league to do so...(10/14) @ TEN: Had first sack of the season...(10/21) vs. PIT: Recorded five tackles and one forced fumble...(11/14) @ GB: Contributed two tackles and one fumble recovery, which led to a touchdown...(11/11) @ DET: Made two sacks on consecutive plays and added four tackles...(11/26) @ STL: Tallied three tackles, two sacks, one forced fumble and one fumble recovery...Was named NFC Defensive Player of the Week for his efforts...(12/9) vs. DET: Dominated the trenches with six tackles...(12/16) @ CHI: Had five tackles...(12/23) vs. NO: Collected two tackles and a halfsack...(12/29) vs. BAL: Led the defensive line with eight tackles and a halfsack...Postseason: (1/12/02) @ PHI: Recorded five tackles in NFC Divisional

Playoff Game...2000: Played in all 16 regular season games with 15 starts at DT (all but 10/1 at Washington)...Also started playoff contest...Selected to the Pro Bowl for the fourth consecutive season, including his third straight as a starter...Also earned first team All-Pro honors from the Associated Press, Sports Illustrated, College & Pro Football Newsweekly. The Sporting News, Football Digest and USA Today...Named to Pro Football Weekly's All-NFL and All-NFC teams by Football News...Recorded career highs in sacks (16.5) and tackles (76)...Shattered Lee Roy Selmon's franchise best total of 13 sacks (1977)...Tied for second in the NFL (Trace Armstrong) with the 16.5 sacks, trailing only La'Roi Glover (17 sacks)...Had the third-most sacks ever in a single season for a defensive tackle in NFL history...Added one forced fumble, four passes defensed and two blocked field goal attempts...Posted a sack in 11 of the team's 16 games...Helped the Tampa Bay defense finish in the NFL's top-10 (ninth) for the fourth consecutive season...(9/3) ME: Recorded 1.5 sacks and six tackles in the season opener...(9/10) vs. CHI: Had one sack, one pass defensed and two tackles in a win over the Bears...(9/17) @ DET: Played arguably his best game as a pro, tying a career high with three sacks and four tackles...Limited Lions backs to 17 vards and was named NFC Defensive Player of the Week...(10/1) @ WAS: Tallied four tackles and a sack after missing the first quarter...Also keyed a fourth quarter comeback by blocking a field goal attempt...(10/9) @ MIN: Posted five tackles and one sack...Blocked a field goal that resulted in a 53-yard return for a touchdown that gave the Bucs a fourth quarter lead...(10/19) vs. DET: Had a season-high nine tackles and contributed two sacks and one pass defensed...(10/29) vs. MIN: Notched three tackles, one sack, one forced fumble and one pass defensed...(11/12) vs. GB: Had a sack and added five tackles...(11/26) vs. BUF: Became the Buccaneers single-season leader in sacks when he recorded two sacks in the game...(12/10) @ MIA: Helped limit the Dolphins to less than 100 yards on the ground and was part of a defense that forced four interceptions...(12/18) vs. STL: Made two sacks and added seven tackles in a Monday Night contest...(12/24) @ GB: Made one sack and contributed seven tackles in the regular season finale...1999: Named NFL Defensive Player of the Year...Started 15 games, missing one contest (Minnesota, 10/3) with a broken hand...Had 54 tackles and 12.5 sacks...Added a career-high two fumble recoveries and tied a career-best with three forced fumbles...Earned first team All-Pro honors from the Associated Press...Selected to his third consecutive Pro Bowl...Also named Defensive Most Valuable Player by Pro Football Weekly and College and Pro Football Newsweekly...Earned Defensive Player of the Year nod by Football Digest...Also selected to the Football News All-NFC Team...His 12.5 sacks bested previous career mark of 10.5 (1997), finishing one-half sack shy of Lee Roy Selmon's single-season club mark of 13 (1977)...Finished fourth in the NFC and fifth in the NFL in sacks, but each player above him lined up at end...Helped defensive unit rank first in the NFC and third in the league in total defense...(9/12) vs. NYG: Opened season with six tackles, one sack and one pass defensed...Helped limit the Giants to 107 total net yards (28 rushing), the second-stingiest showing in team history...(9/19) @ PHI: Tied a career high with three sacks, totaling 28 yards, and was named NFC Defensive Player of the Week...Added a season-high seven tackles...(9/26) vs. DEN: Suffered a left hand fracture in the second quarter but returned to action to notch three tackles...Named NFC Defensive Player of the Month for September...(10/10) @ GB: Returned to action, posting four tackles and two second half sacks...(10/24) vs. CHI: Notched four tackles and a sack...(11/7) @ NO: Had three tackles...(11/14) vs. KC: Collected two tackles, one sack and a fumble recovery...(11/21) vs. ATL: Posted two tackles and a sack for a 10-yard loss in the fourth quarter...(11/28) @ SEA: Recorded four stops, one sack and recovered own forced fumble...Sack moved him past the late David Logan into second place on the club's all-time list with 39.5 career sacks...(12/6) vs. MIN: Collected five tackles in Monday night win over Vikings...(12/12) vs. DET: Had five tackles, 1.5 sacks,

one pass defensed and one forced fumble...(12/19) @ OAK: Recorded three tackles and one sack...(12/26) vs. GB: Posted two tackles...(1/2/00) @ CHI: Recorded two tackles...Helped Bucs clinch NFC Central title...Postseason: (1/15/00) vs. WAS: Racked up six tackles, one sack and a crucial fourth quarter fumble recovery in NFC Divisional Playoff win...(1/23/00) @ STL: Notched two tackles in the NFC Championship Game...1998: Started all 16 regular season games for the first time career...Selected to the Pro Bowl, earning assignment...Amassed 59 tackles, seven sacks, two passes defensed, two forced fumbles and a fumble recovery...Led the team in tackles for losses (five) and tied for second on the team in sacks (seven)...Focal point of a defensive unit that finished first in the NFC and second in the NFL in overall team defense...Named to the second team AP and USA Today All-Pro teams...Selected to the Pro Football Weekly All-NFC Team...(9/13) @ GB: Recorded five tackles, two sacks and a pass defensed...(9/20) vs. CHI: Recorded four tackles in comeback win, helping hold Bears to just one second half first down...(10/18) vs. CAR: Posted two tackles and a sack...(11/8) vs. TEN: Registered a sack and began a streak of recording at least one sack in four of the next five games...(11/22) vs. DET: Posted three tackles and a QB sack...(11/29) @ CHI: Recorded six stops, a sack and a forced fumble...(12/7) vs. GB: Posted four tackles, one sack, one forced fumble and a pass defensed in Monday Night Football win...Also helped thwart a Packers rally, making a sack on the final play to seal win...(12/13) vs. PIT: Notched five tackles (four)...1997: Started 15 regular season games and two playoff contests, missing second game of career against Miami (9/21) due to sprained right ankle...Joined seven teammates for first career Pro Bowl appearance...Week before Pro Bowl, won the NFL Lineman Challenge for second consecutive year...Also voted to College & Pro Football Newsweekly's All-Pro Second Team and the All-Madden Team...Outstanding early season performance resulted in NFC Defensive Player of the Month honors for September...Recorded 68 tackles (45), 10.5 sacks, one fumble recovery, one pass breakup and a team-high three forced fumbles during the regular season before adding 11 stops, three sacks, two forced fumbles and one fumble recovery during two playoff games...Sack total (10.5) was tops on team, tied for eighth in the NFC, and also led Bucs defense to team-record 44 sacks...(8/31) vs. SF: Opened season with career-high 11 tackles and 2.5 sacks...(9/7) @ DET: Despite suffering sprained right ankle in first half that was aggravated again in third guarter, posted three stops and one sack...(9/21) vs. MIA: Missed only action of season with sprained right ankle...Went on three-game sack attack with consecutive sacks against Detroit (10/12), Minnesota (10/26) and Indianapolis (11/2)...(11/16) vs. NE: Made one sack for an 11-vard loss and forced a fumble...(12/21) vs. CHI: Finished off regular season the way he started it, notcheight tackles, two sacks, one forced fumble and one fumble recovery...Postseason: (1/4/98) @ GB: Posted a three-sack, five-tackle performance during NFC Divisional Playoff Game in which he also forced two fumbles and recovered another...1996: Started 14 of 15 contests, missing the season's second week at Detroit (9/8) and played but did not start the following week at Denver (9/15)...Collected nine sacks along with nine tackles for loss to lead team in both categories... 51 tackles (41) were tops among team's defensive linemen... Also blocked first FG attempt of career, forced a fumble and recovered another...(9/1) vs. GB: Notched four solo tackles and recorded team's first sack in season's first game...(9/8) @ DET: Missed a game for the first time in his career with an ankle injury...(9/15) @ DEN: Returned to action in a reserve role, posting three tackles...(9/22) vs. SEA: Recorded season-best six tackles and two sacks...(10/13) vs. MIN: Tied season mark for tackles with six while also posting 1.5 sacks and causing a fumble...(12/15) @ MIN: Collected five solo tackles, two sacks and a fumble recovery...(12/22) vs. CHI: Finished season with three tackles and a sack...1995: Played in 16 games, starting season's first five and final three contests...Finished

with 27 tackles (17), one pick, one forced fumble and five passes defensed...Tied for third on team with three sacks...Was a consensus first team All-Rookie choice including selection by Pro Football Weekly, PFWA, Football News and College and Pro Football Newsweekly...Was used in four games as blocking back on goal line plays (five plays, three TDs by Bucs)...(9/3) @ PHI: Started in NFL regular season debut and had three tackles plus team's first sack of the year...(10/22) vs. ATL: Enjoyed top performance of season with an interception, a touchdown, a sack and lead block on a rushing touchdown...On the interception, he returned it five yards for the score...Drafted by Buccaneers with first of two first round picks (12th overall) in 1995.

COLLEGE: Played three seasons at Miami, electing to forego senior year for NFL Draft...Originally arrived at Miami as a TE...Three-year Hurricane totals included 176 tackles, 19.5 sacks, four forced fumbles, four fumble recoveries and five passes defensed...In three bowl games, added 13 tackles and three sacks...Many honors as a junior co-captain included first team All-America from AP, UPI, Football Coaches Association and Walter Camp...Also won the Lombardi Award, symbolic of the nation's top lineman/linebacker...Was a finalist for the Outland Trophy...Named Defensive Player of the Year by Football Writers Association, Football News and ABC...Was also the Big East's Defensive Player of the Year and a first team All-Big East selection...In 11 starts, had 84 tackles, team-best 10.5 sacks (second in Big East), four forced fumbles and three fumble recoveries (first in Big East)...In sophomore season, accolades included second team All-America and first team All-Big East...Started 10 games at DT and had 52 tackles and six sacks...Saw action in 10 games as a freshman reserve, backing up Mark Caesar...Registered 40 tackles and three sacks...Was redshirted as 1991 incoming freshman...During redshirt season, was shifted from TE to DT...Majored in Criminology.

**PERSONAL:** Born in Orlando, Fla. and attended Apopka High in Apopka, lettering in football, track and basketball...Played LB, TE and P (averaged 43.5 yards per punt) in high school...As a senior, was all-state and USA Today Honorable Mention All-America...Married with two children.

**HONORS:** NFL Defensive Player of the Year: 1999; Played in Pro Bowl: 1997, 1998, 1999, 2000, 2001, 2002, 2003

YEAR         TEAM         GP         GS         SACKS         YDS         FF           1995         TB         16         8         3         12         1           1996         TB         15         14         9         48.5         1           1997         TB         15         15         10.5         86         2           1998         TB         16         16         7         42         2           1999         TB         15         15         12.5         94.5         4           2000         TB         16         16         16.5         130         1	<b>FR</b> 0 1
1996 TB 15 14 9 48.5 1 1997 TB 15 15 10.5 86 2 1998 TB 16 16 7 42 2 1999 TB 15 15 12.5 94.5 4	
1997     TB     15     15     10.5     86     2       1998     TB     16     16     7     42     2       1999     TB     15     15     12.5     94.5     4	1
1998 TB 16 16 7 42 2 1999 TB 15 15 12.5 94.5 4	
1999 TB 15 15 12.5 94.5 4	1
	1
2000 TP 16 16 16 130 1	2
2000 16 16 16.5 150 1	1
2001 TB 16 16 6 40 1	2
2002 TB 16 16 7.5 64.5 1	1
2003 TB 15 15 5 30 2	0
2004 OAK 16 16 2.5 17.5 0	2
2005 OAK 10 10 5 34 1	0
NFL TOTALS 166 157 84.5 599 16	11

#### **CAREER SINGLE GAME HIGHS**

**Tackles:** 11 vs. SF (8/31/97)

**Sacks:** 3, three times, last @ TN (10/30/05) **Passes Defensed:** 3 (9/25/05) @ PHI **Forced Fumbles:** 2 (11/24/03) vs. NYG

Fumble Recoveries: 1, several times, last (12/25/04) @ KC

Interceptions: 1, four times, last (9/25/05) @ PHI

Return Yards: 5 (10/22/95) vs. ATL

Returns for Touchdown: 1 (10/22/95) vs. ATL Receptions: 1, four times, last (12/7/03) @ NO

Receiving Yards: 18 (11/9/03) @ CAR

Receiving Touchdowns: 1, twice, last (12/7/03) @ NC



# STUART SCHWEIGERT 30

6-2

210

BORN: 6/21/81 RAIDERS: 3

RAIDERS: 3 NFL: 3 COLLEGE: PURDUE

Raiders 3rd round pick in 2004.

PRO: Young DB who emerged as a key contributor on defense after gaining valuable experience as a rookie...Has played in all 32 league games in his two-year professional career, starting 16...Has two career interceptions with 35 return yards, a pair of forced fumbles, three fumble recoveries and 12 passes defensed...Has made 111 tackles in two seasons, including 90 solo stops...2005: Played in all 16 games at FS, starting 13, and led the team in interceptions with two...Picks were the first two of his career and he totaled 35 return yards...Finished fourth on the team with 75 tackles (61 solos) and added 13 special teams tackles...(9/8) @ NE: Started at FS, recording four tackles, including two solos...(9/18) vs. KC: Played at S and registered his first career fumble recovery in the fourth quarter...Also had five tackles, three of them solo stops...Had one solo tackle on special teams...(9/25) @ PHI: Played at S, recording three solo tackles...Forced a fumble on the Raiders two-yard line to prevent Philadelphia from scoring...(10/2) vs. DAL: Started at FS and registered two solo stops...(10/16) vs. SD: Played at S, contributing two solo tackles...(10/23) vs. BUF: Started at FS, recording four solo tackles...Also had one tackle on special teams...(10/30) @ TN: Started at FS, recording six tackles (five) and two passes defensed...(11/6) @ KC: Started at FS and recorded five tackles (four) and a pass defensed...Also registered three tackles on special teams...(11/13) vs. DEN: Started at FS, racking up three solo tackles and assisting on two others...(11/20) @ WAS: Started at FS, leading the team in tackles with six solo stops...Also had one pass defensed and one fumble recovery that set up the Raiders for their first score of the game in the first quarter...Contributed on special teams with two solo tackles and assisted on another...(11/27) vs. MIA: Started at FS, turning in an outstanding defensive performance with six total tackles (five), one pass defensed, one forced fumble and one fumble recovery...Also recorded first career interception, returning it 33 yards...Also had one tackle on special teams...(12/4) @ SD: Started at FS, recording five solo tackles and assisting on another...Also had one tackle on special teams...(12/11) @ NYJ: Started at FS, registering six total tackles, five solo, and one pass defensed...Also had one tackle on special teams...(12/18) vs. CLE: Started at FS and recorded five total tackles,

three solo, and one pass defensed...(12/24) @ DEN: Started at FS, recording his second career interception in addition to five total tackles, four solo, and one pass defensed...(12/31) vs. NYG: Started at FS, registering five tackles, all solo stops, and one pass defensed...Also tallied one solo tackle and assisted on two others in special teams duty...2004: Played in all 16 league games as a rookie, starting three...Recorded 36 tackles and three passes defensed in a reserve role on defense and excelled on special teams, tallying a team-high 14 special teams stops...(9/12) @ PIT: Made his professional debut at S and made one tackle...Also made one tackle on special teams...(9/19) vs. BUF: Played at S, making three tackles...Also recorded one special teams tackle...(9/26) vs. TB: Played at S, recording one tackle and his first career pass defensed...Also made two tackles on special teams...(10/10) @ IND: Played at S, recording one tackle and one pass defensed...(10/17) vs. DEN: Played at S, recording one tackle and one pass defensed...(11/28) @ DEN: Made first career start at SS when team opened in the "dime" package and recorded two tackles...Also played on special teams...(12/5) vs. KC: Started at SS, making a season-high eight tackles, including seven solo...Also played on special teams...(12/12) @ ATL: Started at SS. making seven tackles...Also played on special teams...(12/19) vs. TEN: Played at S, making four tackles...Also recorded a team-high two special teams stops...(12/25) @ KC: Played at S and on special teams...(1/2/05) vs. JAX: Played at S, making two tackles...Also recorded four special teams stops...Selected by the Raiders in the third round (67th overall) of the 2004 Draft.

COLLEGE: Semifinalist for the Jim Thorpe Award (given to the nation's top DB) in each of his last three seasons at Purdue...Named to the Bronko Nagurski Trophy "watch list" (nation's outstanding defensive player) as a junior and senior... As senior, second team All-America by The Sporting News and Associated Press, All-Big Ten Conference and Academic All-Big Ten and team Most Valuable Player...Started 45 of 49 games for Purdue, recording 360 tackles (226) with 2.5 sacks, 16 stops for losses of 38 yards, three forced fumbles and 23 pass deflections...His 360 tackles rank ninth on the school's all-time list...Intercepted 17 passes for 176 yards in returns, breaking the Purdue career record of 11 pass thefts, first set by Don Anderson (1981-84) and matched by Rod Woodson (1983-86), Marc Foster (1985-88), Jimmy Young (1990-93) and Adrian Beasley (1996-99)...Finished third on team in tackles in 2003 with 88, including 2.5 sacks and intercepted four passes for 62 yards...Posted 10 tackles against Bowling Green, Michigan and in Citrus Bowl vs. Georgia...Had 11 stops vs. Wisconsin...As junior in 2002, ranked third on team with 89 tackles (49 solo, 40 assists), including five for loss...Had four pass breakups, two interceptions, two forced fumbles and one fumble recovery...Had 12 tackles (six solo, six assists), including 1.5 for loss, at Notre Dame...Became Purdue's career interception leader with No. 12 vs. Western Michigan... Equaled career high of 14 tackles (eight solo, six assists) with a pass breakup and a fumble recovery at lowa...Added to school record with career interception No. Northwestern...Had 10 tackles (five solo, five assists) vs. Ohio State and tied school record with two forced fumbles and had 10 tackles (eight solo, two assists) vs. Washington in Sun Bowl...Returned two kickoffs for 30 yards vs. Minnesota...As sophomore, preserved two victories with interceptions in the end zone — at Cincinnati with 36 seconds remaining and at Minnesota in overtime...Topped team with 98 tackles (65 solo, 33 assists) and six interceptions, which tied for third on school season list...Had two interceptions in season opener at Cincinnati, recorded 13 tackles (12 solo, one assist) and forced fumble to go with game-saving interception at Minnesota to earn Big Ten Defensive Player of the Week honors...Tied school career record with 11th interception and had career-high three pass breakups vs. Michigan State...As true freshman in 2000, earned Big Ten Freshman of the Year honors and was honorable mention All-Big Ten...Topped team with 85 tackles (56 solo, 29 assists) and five interceptions...Five interceptions are most by a true freshman in school history and now tied for seventh on season list...Picked off first collegiate interception at Notre Dame and came up with career high of 14 tackles (11 solo, three assists) and an interception at Michigan State...Organizational Leadership and Supervision major.

**PERSONAL**: Attended Heritage (Saginaw, Mich.) High...Ranked as the No. 9 DB and No. 78 player overall in nation by Prep Football Report...Ranked as the No. 18 best skill athlete by SuperPrep and a four-star recruit (out of four) by Rivals.com...PrepSport All-American and named to the Detroit News and Saginaw News dream teams...Totaled 1,502 rushing yards with 22 touchdowns as an option QB, threw for 500 yards with four touchdowns and recorded 50 tackles with three interceptions and seven pass breakups on defense en route to being named the Detroit Athletic Club Male Athlete of the Year as senior...Led the league in rushing and scoring...Also participated in basketball and track.

YEAR	TEAM	GP	GS	SACKS	YDS	FF	FR	PD	INT	YDS
2004	OAK	16	3	0	0	0	0	3	0	0
2005	OAK	16	13	0	0	2	3	9	2	35
NFL TOTALS		32	16	0	0	2	3	12	2	35

#### CAREER SINGLE GAME HIGHS

Tackles: 8 (12/5/04) vs. KC

Interceptions: 1, twice, last (12/24/05) @ DEN

**Return Yards:** 33 (11/27/05) vs. MIA **Passes Defensed:** 2 (10/30/05) @ TN

Forced Fumbles: 1, twice, last (11/27/05) vs. MIA

Fumble Recoveries: 1, three times, last (11/27/05) vs. MIA



# BARRY SIMS

300

BORN: 12/1/74 RAIDERS: 8 COLLEGE: UTAH 6-5 NFL: 8

Signed by Raiders as a free agent in July, 1999.

PRO: Versatile, productive performer who has played both guard and tackle positions since joining the Raiders in 1999...Has played in 110 league games with 96 starts...Has started in 61 consecutive games, including Super Bowl XXXVII, at LT — the most of any active Raiders player...2005: Started every game at LT for the third consecutive season...Part of an offensive line that helped produce a 3,500-yard passer, a 1,000-yard receiver and a 1,000-yard rusher...Also saw action on special teams...(9/8) @ NE: Started at LT and helped the team gain over 350 yards of total offense...(9/18) vs. KC: Started at LT, contributing on an offensive line that allowed the Raiders to amass over 300 yards of total offense...(9/25) @ PHI: Started at LT, aiding an offensive line that allowed QB to throw for over 300 yards and two touchdowns...(10/2) vs. DAL: Started at LT and helped RB LaMont Jordan rush for over 120 yards...(10/16) vs. SD: Started at LT as part of an offensive line that allowed the team to total over

300 yards of total offense...(10/23) vs. BUF: Started at LT in his 100th career game as part of an offensive line that allowed Jordan to rush for over 100 yards and a team-record-tying three touchdowns...Also had one offensive fumble recovery in the first quarter...(10/30) @ TN: Started at LT and helped the offense amass over 300 total vards...(11/13) vs. DEN: Started at LT as part of an offensive line that allowed QB to throw for over 300 yards...(11/20) @ WAS: Started at LT as part of a unit that aided in recording over 300 yards of total offense...(12/18) vs. CLE: Started at LT and helped Jordan rush for a career-high 132 yards...(12/31) vs. NYG: Started at LT and gave QB time to throw for over 300 yards and three touchdowns...2004: Started in all 16 games at LT and played on the kick protection unit on special teams...Along with C Adam Treu, was one of only two members of the offensive line to start every game...(9/12) @ PIT: Started at LT in the season opener and gave QB Rich Gannon time to throw for 305 yards...(9/26) vs. TB: Started at LT and helped RB Tyrone Wheatley rush for 102 yards and a touchdown...(10/3) @ HOU: Started at LT and helped pave the way for RB Amos Zereoue's 117-yard performance...(10/24) vs. NO: Started at LT and gave QB Kerry Collins time to throw for 350 yards...(11/28) @ DEN: Started at LT, helping Collins pass for over 330 yards...(12/5) vs. KC: Started at LT, helping Collins pass for over 340 yards...(12/12) @ ATL: Started at LT, helping the team rush for over 130 yards...(12/19) vs. TEN: Started at LT, helping Collins throw for over 370 yards and five touchdowns...(1/2/05) vs. JAX: Started at LT and helped RB Zack Crockett rush for over 130 yards...2004 corecipient, along with WR Ronald Curry, of the Commitment to Excellence Award, voted on by team members and given to the "Player Who Best Exemplifies the Pride and Spirit of the Raiders"...2003: Started in all 16 league games at LT...Was the only member of the offensive line to start every game...(9/7) @ TN: Started at LT...(9/14) vs. CIN: Started at LT, helping the team rush for 134 vards...(9/22) @ DEN: Started at LT...(9/28) SD: Started at LT, helping the offense tally over 420 yards...(11/9) vs. NYJ: Started at LT, helping the team rush for 169 yards...(11/16) vs. MIN: Started at LT, helping the team rush for 191 yards...(11/23) @ KC: Started at LT, helping the team rush for 166 yards...2002: Started in 15 league games at LT...Member of an offense that ranked first in the NFL in total offense (6,237), passing offense (4,475), total yards per game (389.8), net passing yards per game (279.7), total first downs (366) and first downs per game (22.9)...Ranked second in the AFC and NFL in points per game (28.1) and sixth in the AFC in rushing yards per carry (4.3)...Blocked for NFL MVP Gannon, who set several NFL and Raider records, including 10, 300-yard passing games...(9/8) vs. SEA: Started at LT and helped the team rush for over 200 yards...(9/15) @ PIT: Started at LT and helped the team pass for over 400 yards and rush for 95...(9/29) vs. TEN: Started at LT, helping the team go over 460 yards in total offense...(10/6) @ BUF: Started at LT, helping the team rush for 142 yards and pass for over 350...(10/13) @ STL: Started at LT, helping the team pass for over 330 yards...(10/20) vs. SD: Inactive...(10/27) @ KC: Started at LT, playing in the first series before coming out of the game...(11/3) vs. SF: Started at LT...(11/11) @ DEN: Started at LT, helping the team pass for over 350 yards...(11/17) vs. NE: Started at LT and helped the team amass over 380 yards of total offense...(11/24) @ AZ: Started at LT, helping the team gain over 500 yards in total offense, including a 100-yard rusher...(12/2) vs. NYJ: Started at LT, helping the team rush for 98 yards and pass for over 300 for the ninth time in the season...(12/8) @ SD: Started at LT, helping the team tally over 390 yards of total offense and a 300-yard passing game for the 10th time in the season, an NFL record...(12/15) @ MIA: Started at LT...(12/22) vs. DEN: Started at LT, helping the team rush for over 130 yards and pass for over 200...(12/28) vs. KC: Started at LT, helping the team rush for a season-high 280 yards on 60 carries, secondmost in team history...Postseason: (1/12/03) vs. NYJ: Started at LT in the AFC

Divisional Playoff Game, helping the team rush for 127 yards and pass for over 280...(1/19/03) vs. TEN: Started at LT in the AFC Championship Game and helped the team pass for over 285 yards...Super Bowl XXXVII (1/26) vs. TB: Started at LT and helped the team pass for over 270 yards...2001: Started in 15 league games at LT, helping the team rush for an average of over 103 yards per game...Also blocked for a passing game that surpassed 3,800 yards and produced four, 300-yard passing games...Blocked for a passing game that threw an AFC-high 27 TDs...Key part of the offensive line that contributed in the team rushing for 1,654 yards on the season...Part of an offense that ranked fourth in the AFC and seventh in the NFL in total offense... (9/9) @ KC: In the season opener, started at LT...(10/28) @ PHI: Started at LT and blocked for a seasonhigh 202-yard rushing performance...(11/5) vs. DEN: On Monday Night Football, he helped the team tally 356 yards of offense with 114 coming through the running game...Contributed to the team giving up only 27 sacks, tied for second in the AFC and fifth-best in the NFL...Postseason: (1/12/02) vs. NYJ: Started at LT in the AFC Wild Card Game in a 38-24 win...Blocked for a 215-yard rushing performance and over 290 yards through the air...(1/19/02) @ NE: Started at LT in the AFC Divisional Playoff Game...Helped team rush for 77 yards and pass for over 150...2000: Helped Raiders win the AFC Western Division Title, finishing 12-4...Saw action in all 16 league games and started in eight contests...Blocked for a rushing attack that led the NFL by averaging 154.4 yards per game and also led the league in first downs rushing with 128...Helped the team finish second in the NFL in rushing touchdowns with 23... Assisted in the team in finishing third in the league in scoring (29.9 points per game)...(11/5) vs. KC: Made his first start of the season at LT, assisting the team in a 231-yard rushing effort...(11/26) vs. ATL: Best performance of the season in helping the team rush for season-high 270 yards...Blocked for a team that rushed for 150-plus yards in 10 games and 200-plus yards in four contests...Blocked for a 1,000-yard rusher (Wheatley)...Postseason: (1/6/01) vs. MIA: Started at LT in the AFC Divisional Playoff Game and helped the team rush for 140 yards and 20 total first downs...(1/14/01) vs. BAL: Started at LT in the AFC Championship Game...1999: Signed as a free agent during training camp and made squad as reserve lineman...Broke into starting lineup in his sixth NFL game at Buffalo (10/17) at LT, facing off against All-Pro Bruce Smith...In that game, he helped pave the way for a season-high 195 yards rushing...Played in all 16 league games, starting in 10...Of the 10 starts, six were at LT and four at RG...Helped anchor line for offense that ranked in top five in the NFL (rushing yards — third and total offense — fifth)...Spent the spring of 1999 in Europe after being selected in the 17th round of the NFL Europe League draft by the Scottish Claymores...Starter for Claymores at tackle in 1999 while also seeing action at guard.

**COLLEGE:** Two-year letterman at the University of Utah...Offensive Player of the Game vs. Wisconsin in the Copper Bowl in 1996...Most improved offensive player of 1996...Offensive Player of the Week vs. Fresno State and BYU in 1995...Injured his knee in the Hula Bowl in his senior year and spent the following year rehabilitating...Also attended Dixie Junior College.

**PERSONAL:** Lettered in football, basketball and track at Park City (Utah) High School...All-league as a two-way lineman...In basketball, played forward and center and participated in track as a shot putter...Married.



# CHAD SLAUGHTER

**78** 

BORN: 6/4/78

6-8

340

RAIDERS: 5

NFL: 6

**COLLEGE: ALCORN STATE** 

N.Y. Jets, 2000.

Signed by Raiders as a free agent in January, 2002.

PRO: Veteran performer who has provided quality depth along the offensive line...Has played in 26 league games with one start...2005: Saw action in 10 games primarily on special teams...Saw first extended action of the season on the line in the season finale against the New York Giants (12/31) when he replaced an injured Robert Gallery...Inactive for the season opener at New England (9/8)...Dressed, but did not play in the next five games...(10/30) @ TN: Made regular season debut, playing on special teams...Saw action on special teams in each of the next eight games, working on the kick protection unit...(12/31) vs. NYG: Played at RT, replacing Gallery in the first quarter and did not allow a sack...Also played on special teams...2004: Saw action in 10 games on offense and special teams...Inactive for first four games and suited up but did not play in the next two...(10/24) vs. NO: Saw his first game action of the season at LG and gave QB Kerry Collins time to throw for 350 yards...Also played on special teams...(10/31) @ SD: Played at RG...Played on special teams in each of the last eight games of the season...2003: Saw action in six league games and earned his first career start in the season finale at San Diego...Inactive for first three games...(9/28) SD: Suited up for the first time on the year, playing on special teams...(10/20) vs. KC: Played as an extra TE...(12/22) vs. GB: Played at RT late in the game...(12/28) @ SD: Started for the first time at LG...2002: Made the 53-man roster following a solid training camp...Inactive for all 16 league games for the Silver and Black...Postseason: Inactive for all three playoff games...2001: Spent training camp and preseason with New York Jets and was waived before the season opener...Signed by Raiders to practice squad late in season...2000: On Jets final roster for the entire season, but was inactive for all 16 league games...Originally signed by Dallas as undrafted rookie free agent in 2000...Claimed by Jets off waivers following release by Cowboys during preseason.

**COLLEGE:** Four-year letterman at Alcorn State, two-year starter...All-American and team MVP as senior OL...Member of school's basketball and track teams in 1999...As a junior, played LT on offense that ranked second in conference in total offense and had 1,000-yard runner...Industrial Technology major.

**PERSONAL:** All-District selection as two-way lineman at Kimball High School in hometown of Dallas...Also earned all-district honors in basketball as center and in track as shot putter...Married with two sons.



# ROD SMART

39 RB

BORN: 1/9/77

5-11

205

RAIDERS: 1

NFL: 6

**COLLEGE: WESTERN KENTUCKY** 

Philadelphia, 2001; Carolina, 2002-05. Signed by Raiders as a free agent in May, 2006.

PRO: Versatile performer who has in played 53 career games and scored first NFL touchdown on a 100-yard kickoff return (10/5/03), which tied for longest in team history...Logged 1,731 career kick return yards, 67 yards rushing, 16 yards receiving, posted 35 tackles and has blocked one punt...2005: Played in 12 games and registered 615 kick return yards for Carolina...Averaged 21.2 yards per return on 29 attempts...Also had nine tackles and one fumble recovery for the kick coverage unit...2004: Played first three games of the season for the Panthers and was inactive for the next four before being paced on injured reserve with an injured left knee (11/3)...Averaged 21.1 yards on eight kickoff returns for 169 yards with a long of 33...Rushed three times for four yards and caught a pass for five yards... 2003: Played in all 16 games for the second consecutive season with Carolina...Utilized as a kick returner and as a coverage specialist... Averaged 23.1 yards on 41 kickoff returns for 947 yards, including a 100-yard touchdown...Ranked second with 14 special teams tackles and recorded his first career blocked punt...Rushed for 49 yards on 20 carries and caught three passes for 11 yards on offense...Contributed to special teams coverage unit that ranked fifth in the NFL in opponents kickoff return average...2002: Claimed off waivers from Philadelphia (9/2) prior to the regular season opener...Played in all 16 games and led Carolina with 24 special teams tackles...Produced at least one special teams tackle in 14 games en route to accumulating the second-highest number of special team stops in team history...Contributor to a Panthers special teams coverage unit that led the NFL in opponents kickoff return average...2001: Signed to Philadelphia's practice squad (10/2)...Promoted to the 53-man roster (11/19)...Appeared in six games, mostly on special teams...Posted two rushes for six yards...Played for Las Vegas of the Xtreme Football League and ranked second in the league in rushing with 555 yards and three touchdowns on 146 attempts...Led the Outlaws in receiving with 27 catches for 245 yards... 2000: Signed as an undrafted rookie free agent by San Diego...Released by the Chargers prior to the start of the season...Attended training camp with the Edmonton Eskimos of the Canadian Football League prior to being waived.

**COLLEGE:** Ended career at Western Kentucky ranked eighth all-time in school history with 2,305 rushing yards on 356 carries with 21 touchdowns...Totaled 115 receiving yards, 279 kickoff return yards and 14 yards on punt returns...Started all 11 games as a senior in 1999 and was a first team All-Ohio Valley Conference selection...Led team with 1,249 yards rushing and 10 touchdowns on 188 carries for a 6.6 average...All-purpose yards and rushing yards ranked fifth and sixth respectively in school history for a single season...Recreational Science major.

**PERSONAL:** Played both running back and cornerback at Lakeland (Fla.) High School where he was a three-year starter...Lettered in track...First cousin is former Philadelphia Eagles receiver Freddie Mitchell.

	RUSHING												
YEAR	TEAM	GP	GS	ATT	YDS	AVG	LG	TD	NO	YDS	AVG	LG	TD
2001	PHI	6	0	2	6	3.0	6	0	0	0	0.0	0	0
2002	CAR	16	0	1	2	2.0	2	0	0	0	0.0	0	0
2003	CAR	16	0	20	49	2.5	6	0	3	11	3.7	5	0
2004	CAR	3	0	3	4	1.3	3	0	1	5	5.0	5	0
2005	CAR	12	0	3	6	2.0	6	0	0	0	0.0	0	0
NFL TO	OTALS	53	0	29	67	2.3	6	0	4	16	4.0	5	0
	KICKOFF RETURNS												
		YE	٩R	TEAM		NO	YDS	AVG	LC	G	TD		
		200	1	PHI		0	0	0.0		0	0		
		200	2	CAR		0	0	0.0		0	0		
		200	3	CAR		41	947	23.1	10	0	1		
		200	14	CAR		8	169	21.1	3	3	0		
		200	5	CAR		29	615	21.2	6	0	0		
		NF	L TOTA	ALS		78	1731	22.2	10	0	1		

#### **CAREER SINGLE GAME HIGHS**

Kickoff Returns: 5, twice, last (11/23/05) @ DAL Kickoff Return Yards: 140 (10/5/03) @ NO Longest Kick Return: 100t (10/5/03) @ NO Receptions: 1, four times, last (9/13/04) vs. GB Receiving Yards: 5, two times, last (9/13/04) vs. GB Longest Reception: 5, two times, last (9/13/04) vs. GB

Rushing Attempts: 9 (12/21/03) vs. DET Rushing Yards: 24 (12/21/03 vs. DET Blocked Punts: 1 (9/7/03) vs. JAX



# DUANE STARKS

5-10 175

BORN: 5/23/74 RAIDERS: 1

NFL: 9

COLLEGE: MIAMI

Baltimore, 1998-01; Arizona, 2002-04; New England, 2005. Signed by Raiders as a free agent in March, 2006.

PRO: Solid NFL veteran signed by Raiders during the offseason...Has 25 career interceptions, along with 311 career tackles, 73 passes defensed and two touchdowns...Starred for Baltimore (1998-01) and helped to seal the Ravens victory in Super Bowl XXXV against the New York Giants with a 49-yard interception return for a touchdown...Produced some of his best performances in the playoffs, where he has four interceptions in six career postseason games... 2005: Acquired by New England before the season, but missed half of the season with an injury...Managed 21 tackles and five passes defensed in seven games...2004: Played in 15 games with eight starts for Arizona...Finished second on the team with three interceptions, including one he returned 41 yards for a touchdown...Also had 53 tackles, one sack and nine passes defensed...Recorded a team-high nine tackles along with

146 OAKLAND RAIDERS

two passes defensed against St. Louis (9/12)...Tallied a team-high six tackles, including a sack against Atlanta (9/26)...2003: Suffered knee injury in preseason vs. Chicago...Placed on injured reserve list for remainder of season...2002: In first season with Cardinals, had 10 starts while being inactive for six games due to injuries...Concluded season with 60 tackles (45 solos), two tackles for loss, two interceptions and six pass deflections...2001: Started final 15 games of the season for Ravens, collecting 59 tackles (52), four interceptions, three forced fumbles and team-best 17 pass deflections...2000: Key member of Ravens record-setting defense as he led Baltimore with six interceptions during the regular season and three in the playoffs en route to the Super Bowl XXXV title...Finished regular season with 52 solo tackles, seven assists, six interceptions, one fumble recovery and a team-best 28 passes defensed...Also returned nine punts 135 yards (15-yard average) with one fair catch and a long punt return...1999: Finished second on Ravens with 23 pass deflections and six interceptions...Added 41 tackles after assuming nickel-back role during second half of the season when Baltimore vielded league-low 5.48 yards per passing attempt...1998: Tied Oakland's Charles Woodson for league rookie interception lead with five...Had 50 tackles, five interceptions, 19 passes defensed (second on team), two forced fumbles and six tackles on special teams as he started the final eight games.

**COLLEGE:** Two-year starting cornerback at Miami after two years at Holmes (Miss.) Junior College...Also standout punt returner for Hurricanes, including an 85-yarder for a touchdown as a senior...Liberal Arts major.

**PERSONAL:** Three-year letterman at Miami Beach (Fla.) High...First team All-Dade County and second team All-Florida as a senior as one of the top option quarterbacks in the county...Lettered two seasons in track.

YEAR	TEAM	GP	GS	INT	YDS	AVG	LG	TD	
1998	BAL	16	8	5	3	0.6	2	0	
1999	BAL	16	6	5	59	11.8	43	1	
2000	BAL	15	15	6	125	20.8	64	0	
2001	BAL	15	15	4	9	2.2	9	0	
2002	ARI	10	10	2	3	1.5	3	0	
2003	ARI	0	0	0	0	0	0	0	
2004	ARI	15	8	3	46	15.3	41	1	
2005	NE	7	6	0	0	0	0	0	
NFL TO	TALS	94	68	25	245	9.8	64	2	

#### **CAREER SINGLE GAME HIGHS**

**Tackles:** 10 (11/17/05) @ PITT

Interceptions: 2, twice, last (12/24/00) vs. NYJ

Return Yards: 64 (12/24/00) vs. NYJ

Passed Defensed: 7 (12/19/99) vs. @ SEA



## ROBERT THOMAS

**55** LB

BORN: 7/17/80 RAIDERS: 1 6-0

235

COLLEGE: UCLA

NFL: 5

St. Louis, 2002-04; Green Bay, 2005. Signed by Raiders as a free agent in May. 2006.

PRO: Former first round draft choice signed by Raiders during offseason...Entered NFL as top pick by St. Louis in 2002...2005: Saw action in 10 games with nine starts for Green Bay before landing on injured reserve (12/6)...Finished with 51 tackles (30 solo), one interception (the first of his career) and one pass defensed...Also collected three special teams tackles...2004: Played in 14 regular season games, starting 11, and both playoff contests, finishing with 69 tackles (50) and two passes defensed...(9/12) vs. AZ: Led linebackers with 10 tackles (six)...(9/19) @ ATL: Made nine tackles (four)...(9/26) vs. NO: Made season-high eight solo tackles...(12/12) @ CAR: Tied for team high with season-high 11 tackles (nine)...(1/2/05) vs. NYJ: Made eight tackles (six)...2003: Played in 12 games, starting 11...Second among Rams linebackers with career-high 102 tackles (63) with five tackles for loss, two sacks, four passes defensed, one forced fumble and one fumble recovery...(9/14) vs. SF: Racked up career-high 16 tackles (10)...(9/21) @ SEA: Made first career sack and had seven tackles (five)...Missed final threeplus games of season with groin injury...2002: Played in 16 games, starting 10 at both outside linebacker spots...Finished rookie season with 50 tackles (31), two passes defensed, one QB pressure and one forced fumble...(9/15) vs. NYG: Started first NFL contest at strongside linebacker, setting career high with eight tackles (five) with one for loss...(9/23) @ TB: Started at weakside linebacker, racking up six tackles (five) with one forced fumble...(12/30) vs. SF: Tallied seven tackles (four) in season finale...Selected by Rams in first round (31st overall) of 2002 Draft.

**COLLEGE:** Three-year starter finished his career with 293 tackles (198), eight sacks for minus- 44 yards and 41 stops for losses of 124 yards...Semifinalist for Dick Butkus Award, presented to nation's top linebacker, in last two college seasons...As senior, earned consensus All-America first team honors...Semifinalist for Lombardi Award and finalist for the Dick Butkus Award...All-Pac 10 Conference first team choice and Defensive Player of the Year...Started all year at middle linebacker, leading Bruins with career-high 111 tackles (77), including 6.5 sacks for 36 yards, five passes defensed, two forced fumbles and 26 tackles for loss...Served as team tri-captain...Named UCLA's Defensive Most Valuable Player and was selected second team All-Pac 10 by league's coaches...Led team with 88 tackles (69), including nine stops for loss while starting every game at middle linebacker...Forced six fumbles...As sophomore, started eight games at middle linebacker, recording 68 tackles (37) with 1.5 sacks for eight yards, four stops for loss, two passes defensed and forced one fumble...Made 26 tackles (15) with one forced fumble and one pass defensed...History major.

**PERSONAL:** Rated nation's No. 1 linebacker prospect as senior in 1997 at Imperial (Calif.) High...Made 600 tackles (213) with 32 sacks, seven interceptions, 16 forced fumbles, six fumble recoveries, four blocked punts, four blocked kicks and 21 passes defensed during his career...USA Today first team All-America...Parade All-

America...As senior, had 93 solo tackles, 121 assists, 10 sacks, caused four fumbles, recovered two and made three interceptions...Led team to 11-1 record in 1997...Twice All-Imperial Valley and Defensive Player of the Year...Also earned three letters in baseball as a centerfielder and pitcher...Had career batting average of over .400 with 15 home runs...Attended Clements (Sugar Land, Texas) High for the fall term in his freshman year...Father (Stan) played professional baseball for the Pirates (1964-69) and the Angels (1963-64)...Brother (Stan) played at University of Texas and was a first round draft choice of the Chicago Bears in 1991.

YEAR	TEAM	GP	GS	SACKS	YDS	INT	FF	FR
2002	STL	16	10	0	0	0	1	0
2003	STL	12	11	2	20	0	1	1
2004	STL	14	11	0	0	0	0	0
2005	GB	10	9	0	0	1	0	0
NFL TO	TALS	52	41	2	20	1	2	1

#### CAREER SINGLE GAME HIGHS

Tackles: 16 (9/14/03) vs. SF Interceptions: 1 (11/6/05) vs. PIT Return Yards: 24 (11/6/05) vs. PIT Passes Defensed: 2 (12/25/02) @ AZ Sacks: 1, twice, last (11/9/03) vs. BAL



## ADAM TREU

-

BORN: 6/24/74 6-5 300 RAIDERS: 10 NFL: 10

COLLEGE: NEBRASKA
Raiders 3rd round pick in 1997.

PRO: Veteran performer with ability to play any position along offensive line and serve as long snapper on place kicks and punts...One of the NFL's most consistent long snappers...Enters 2006 as the longest-tenured active Raider...Has played in every league game (144) with 44 starts in nine pro seasons...Has also appeared in seven postseason games and started in Super Bowl XXXVII for the Silver and Black...2005: Played in all 16 games, starting 10 at C...Continued to handle the long-snapping on special teams...(9/8) @ NE: Handled the long-snapping...(9/18) vs. KC: Played as long-snapper...(9/25) @ PHI: Handled long-snapping...(10/2) vs. DAL: Handled long-snapping...Also saw action at C...(10/16) vs. SD: Started at C as part of an offensive line that allowed the team to amass over 300 yards of total offense...Also handled long-snapping...(10/23) vs. BUF: Started at C as part of an offensive line that allowed RB LaMont Jordan to rush for over 100 vards and a team record-tying three touchdowns...Also handled long-snapping...(10/30) @ TN: Started at C and helped QB Kerry Collins pass for three touchdowns...Also handled the long-snapping...(11/6) @ KC: Started at C and did the long-snapping...(11/13) vs. DEN: Started at C and handled long-snapping...(11/20) @ WAS: Handled longsnapping...(11/27) vs. MIA: Handled all long-snapping...(12/4) @ SD: Started at C...Also handled all long-snapping...(12/11) @ NYJ: Started at C and also handled all long-snapping...(12/18) vs. CLE: Started at C, helping Jordan rush for a careerhigh 132 yards...Also handled all long-snapping...(12/24) @ DEN: Started at C and handled all long-snapping...(12/31) vs. NYG: Started at C and allowed Collins to pass for over 300 yards and three touchdowns...Also handled all long-snapping...2004: Started all 16 league games at C and continued to serve as the longsnapper...His precision snaps helped P Shane Lechler lead the league in punting average on the way to his second Pro Bowl nomination and helped K Sebastian Janikowski have the most accurate season of his career, connecting on over 89 percent of his field goal attempts...(9/12) @ PIT: Started at C, helping QB Rich Gannon throw for 305 yards and handled the long-snapping...(9/26) vs. TB: Started at C and paved the way for RB Tyrone Wheatley to rush for 102 yards and a touchdown...Also handled the long-snapping...(10/3) @ HOU: Started at C, helping RB Amos Zereoue rush for 117 yards...Also handled the long-snapping...(10/24) vs. NO: Started at C and gave Collins time to throw for 350 yards...Handled the longsnapping...(11/28) @ DEN: Started at C, helping Collins pass for over 330 yards...Handled the long-snapping...(12/5) vs. KC: Started at C, helping Collins throw for over 340 vards...Also handled the long-snapping...(12/12) @ ATL: Started at C, helping the team rush for over 130 yards...Also handled the longsnapping...(12/19) vs. TEN: Started at C, helping Collins throw for over 370 yards and five touchdowns...Also handled the long-snapping...(1/2/05) vs. JAX: Started at C and helped RB Zack Crockett rush for over 130 yards...Also handled the longsnapping...2003: Saw action in all 16 league games...Started the final four games of the season at C...(9/7) @ TEN: Handled the long-snapping...(9/14) vs. CIN: Handled long-snapping and played on special teams...(9/22) @ DEN: Played on special teams as the long-snapper...(9/28) SD: Played on special teams as the long-snapper...(10/5) @ CHI: Played on special teams as the long-snapper...(10/12) @ CLE: Played on special teams as the long-snapper...(10/20) vs. KC: Played on special teams as the long-snapper...(11/2) @ DET: Played on special teams, making one stop...(11/9) vs. NYJ: Played on special teams...(11/16) vs. MIN: Played on special teams...(11/23) @ KC: Played on special teams as the longsnapper...(11/30) vs. DEN: Played on special teams and handled long-snapping...(12/7) @ PIT: Made his first start of the season at C...(12/14) vs. BAL: Started at C and also played on special teams...(12/22) vs. GB: Started at C...(12/28) @ SD: Started at C...2002: Saw action in all 16 league games...Part of an offense that ranked first in the NFL in total offense (6,237), passing offense (4,475), total yards per game (389.8), net passing yards per game (279.7), total first downs (366) and first downs per game (22.9)...Protected for NFL MVP Gannon, who led the league in passing attempts, completions and passing yards while setting numerous NFL and Raider records...Member of an offensive line that blocked for an NFL record 10, 300-plus yard passing performances...(9/8) vs. SEA: Played on special teams as long snapper...(9/15) @ PIT: Played on special teams as long snapper...(9/29) vs. TEN: Played on special teams and at C...(10/6) @ BUF: Played at C, helping the team rush for 142 and pass for over 350 yards...Made one tackle on special teams...(10/13) @ STL: Played on special teams...(10/20) vs. SD: Played on special teams...(10/27) @ KC: Played on special teams...(11/3) vs. SF: Played on special teams...(11/11) @ DEN: Played on special teams...(11/17) vs. NE: Played on special teams...(11/24) @ AZ: Played on special teams, helping connect on two field goals...(12/2) vs. NYJ: Played on special teams and recovered a fumble that was forced by Marcus Knight and helped set up a scoring drive...(12/8) @ SD: Played on special teams, helping the return team break a 65-yard return to set up the first scoring drive...Also was the long-snapper for three FG attempts and all punts...(12/15) @ MIA: Handled the long-snapping on all three field goal conversions and punting...(12/22) vs. DEN: Played on special teams...(12/28) vs. KC: Handled long-snapping for one FG attempt and all PATs...Postseason: (1/12/03) vs.

NYJ: Played at C, helping the team rush for 127 yards and pass for over 280 yards...Also played on special teams...(1/19/03) vs. TEN: Played on special teams with long-snapping duties...Super Bowl XXXVII (1/26/03) vs. TB: Started at C, helping the team pass for over 270 yards...Also handled the long-snapping...2001: Saw action in all 16 league games while stepping into the starting lineup for the first time...Started 14 games at C and helped the offense achieve a ranking of fourth in the AFC and seventh in the NFL in total offense...(10/28) @ PHI: Started at C and helped the team amass a season-high 202 yards rushing...(11/5) vs. Denver: On Monday Night Football, he started at C and helped the team tally 356 yards of offense...Helped the team go over 100 yards rushing in eight contests and pass for over 300 gross vards in four games...Part of an offensive line that only allowed 27 sacks, tied for second in the AFC and fifth-best in the NFL...Handled the long-snapping for the first two games of the season...Postseason: (1/12/02) vs. NYJ: Started at C in the AFC Wild Card Game, assisting the team in rushing for over 200 yards and passing for nearly 300 more...(1/19/02) @ NE: Started at C in AFC Divisional Playoff Game and helped the team rush for 77 yards and blocked for a 159-yard passing performance...2000: Saw action in all 16 league games...Was the team's long-snapper in every contest, helping produce one of the NFL's top-ranked special teams...Snapped to the top-rated punter in net average yards per punt (Lechler)...Saw action at C, helping the team rank first in the NFL in rushing yards per game (154.4)...Posted three tackles on special teams...Postseason: (1/6/01) vs. MIA: Appeared on special teams in the AFC Divisional Playoff Game...(1/14/01) vs. BAL: Played in the AFC Championship Game on special teams...1999: Saw action in all 16 league games...Played on special teams as long snapper and on kickoff return team, returning one kickoff six yards at Green Bay (9/12)...Also posted four tackles on special teams...1998: Served as snapper for punts and place kicks in all 16 league games...Also saw extensive action during contest at Baltimore (11/8)...Credited with five tackles on special teams...1997: Active for all 16 league games in rookie season as a as long-snapper on both punts and kicks...Added seven special teams tackles...Third round pick by Raiders (72nd player overall) in

**COLLEGE:** Four-year letterman and member of Nebraska team that participated in four straight bowl games, including two national championships...All-Big 12 first team by the Poor Man's Guide in 1996...Played in East-West Shrine Game following senior season...Posted 94 knockdowns as the team ranked fourth in the nation in rushing, averaging 291 yards per game...Handled long snapping duties...Recorded 13 knockdowns in win over Kansas State...Added 11 knockdowns in game vs. Texas...Reserve RT on team that led the nation in rushing with 399 yards per game and scoring with 52 points per game in 1995...Saw limited action as RT and as a special teams performer in 1994, also serving as backup long snapper...Appeared briefly in two games in 1993 as a reserve OL...Joined the team as a walk-on...Education major.

**PERSONAL:** Born in Lincoln, Neb...All-state selection as a two-way tackle at Pius X High in Lincoln...All-state in baseball as a pitcher and led basketball team to the 1992 state title, averaging 19 points and 14 rebounds per game...Married with one daughter.

**PRO STATISTICS:** 1999 — Returned one kickoff for six yards.

1997.



# MARQUES TUIASOSOPO 8 QB

BORN: 3/22/79

6-1 220

RAIDERS: 6

NFL: 6

**COLLEGE: WASHINGTON** 

Raiders 2nd round pick in 2001.

PRO: Athletic QB entering his sixth season having played in nine games with two starts...Has completed 42 of 75 attempts for 482 yards and one touchdown since being drafted by the Silver and Black...Has also rushed 11 times for 39 yards with a long run of 10 yards and served as the holder on field goals and extra points early in his career...2005: Suited up for all 16 games and saw action in one, getting the start at QB at the New York Jets (12/11)...Start was the second of his career and first since 11/2/03 at Detroit...(12/11) @ NYJ: Started at QB, completing 14 of 26 pass attempts for 124 yards, a touchdown and two interceptions...Connected with WR Jerry Porter for a 20-yard touchdown in the fourth quarter...Scoring strike was his first career TD pass...Also ran for 19 yards on two carries...2004: Suited up for all 16 games, but did not see action as the primary backup to fellow QBs Rich Gannon and Kerry Collins...2003: Suited up for eight league games before suffering a season-ending knee injury...Began the season as the backup to Gannon, but was thrust into action when Gannon went down with a shoulder injury...Completed 55.5 percent of his passes and threw for 324 yards in limited action...Earned his first career start in Week 9 at Detroit...(9/7) @ TEN: Played at QB for one play, attempting one pass...(9/14) vs. CIN: Suited up, but did not play...(9/22) @ DEN: Played at QB, completing three of five passes for 35 yards with a long of 17 and one interception...(9/28) vs. SD: Suited up, but did not play...(10/5) @ CHI: Suited up, but did not play...(10/12) @ CLE: Suited up, but did not play...(10/20) vs. KC: Saw the first extended action of his career, completing 16 of 28 passes for 224 yards, all personal single game highs...Had a long of 35 yards and ran the ball four times for 20 yards with a long of eight...(11/2) @ DET: Started for the first time in his career, completing six of 11 passes for 65 yards with a long of 22...Ran the ball once for one yard before suffering a knee injury...Placed on Injured Reserve (11/5)...2002: Suited up for all 16 league games, handling the holding duties on PATs...(9/8) vs. SEA: Holder for FGs and PATs...(9/15) @ PIT: Holder for FGs and PATs...(9/29) vs. TEN: Saw action at QB, but did not attempt any passes...(10/6) @ BUF: Suited up, but did not play...(10/13) @ STL: Suited up, but did not play...(10/20) vs. SD: Suited up, but did not play...(10/27) @ KC: Suited up, but did not play...(11/3) vs. SF: Suited up, but did not play...(11/11) @ DEN: Suited up, but did not play...(11/17) vs. NE: Suited up, but did not play...(11/24) @ AZ: Suited up, but did not play...(12/2) vs. NYJ: Suited up, but did not play...(12/8) @ SD: Suited up, but did not play...(12/15) @ MIA: Suited up, but did not play...(12/22) vs. DEN: Suited up, but did not play...(12/28) vs. KC: Suited up, but did not play...Postseason: (1/12/03) vs. NYJ: Suited up, but did not play in AFC Divisional Playoff Game...(1/19/03) vs. TEN: Suited up, but did not play in AFC Championship Game...Super Bowl XXXVII (1/26/03) vs. TB: Suited up, but did not play...2001: Suited up for all 16 league games at QB...Completed three of four passes for 34 yards with a long of 15 vs. Seattle (9/30), the only game he played in the season...First completion was to WR James Jett, a nine-yarder...Had a long pass of 15 yards and also ran the ball one time for one yard...Inactive as third QB for the remainder of the season...Postseason: (1/12/02) vs. NYJ: Inactive as the third QB

152 OAKLAND RAIDERS

for the AFC Wild Card Game...(1/19/02) @ NE: In the AFC Divisional Playoff Game, he was inactive as the third QB...Second round (59th overall) pick by the Raiders in 2001.

COLLEGE: Two-year starter at QB for Huskies...Played in 42 games, starting 25 and finished his career with 5,501 yards and 31 touchdowns on 418 of 761 passes (54.9 percent)...Only the Huard brothers, Damon (5,692 - 1992-95) and Brock (5,742 — 1996-98) had thrown for more yards in a career at Washington...Rushed for 1,374 yards and 20 touchdowns on 346 carries (4.0 avg.), breaking the previous school career record for QBs of 854 yards on the ground...Gained 6,875 yards in total offense during his time with the Huskies, topping the Washington all-time record of 5,813 yards...Finished eighth in the voting for the Heisman Trophy, finalist for the Johnny Unitas Award and semifinalist for the Davey O'Brien National Quarterback Award as a senior...First team All-Pac 10 Conference pick and Offensive Player of the Year for second consecutive year after completing 170 of 323 passes (52.6 percent) for 2,146 yards and 14 touchdowns...Rushed 126 times for 394 yards (3.1 avg.) and six scores...Gained 2,540 yards in total offense and accounted for 20 touchdowns...Led the team to eight come-from-behind victories in 2000...Against Oregon State, rallied the team four times in an eventual 33-30 victory, completing 20 of 32 attempts for 223 yards, including a 16-yard touchdown and scored the game-winning touchdown on a four-yard run...Pulled out another last-second win, throwing a 22-yard game-winning touchdown pass with 17 seconds remaining in a 31-28 triumph, finishing the day with 216 yards on 15 of 26 passing vs. Stanford...In Rose Bowl win over Purdue, completed 16 of 22 passes for 138 yards, including an eight-yard touchdown and rushed 15 times for 75 yards with a five-yard score in a 34-24 victory...In 1999 as junior, All-Pac 10 Conference selection after completing 171 of 295 passes for a career-high 2,221 yards and 12 touchdowns...Second on the team with 138 carries for 541 rushing yards (3.9 avg.) and six scores...His 2,742 yards in total offense set a school season record, surpassing the previous mark of 2,502 yards...Completed 17 of 21 attempts for 211 yards and three touchdowns, including fourth quarter scoring throws of 24 and eight yards vs. Oregon...Threw for 300 yards on 10 of 22 attempts with a pair of touchdowns, including an 83-varder vs. Cal and connected on 19-of-32 passes for 302 yards and a 13-yard score adding a school game record (for QBs) of 207 rushing yards on 22 carries with 10- and 30-yard scores to rally the team to a 35-30 triumph...His 509 yards in total offense broke the old school game record of 419 yards vs. Arizona State in 1989...Threw for 197 yards on 18 of 27 attempts and gained 30 rushing yards on 11 carries in Holiday Bowl against Kansas State...Appeared in every game as sophomore and finished with 484 yards and two touchdowns on 40 of 79 attempts (50.6 percent)...Second on the team in rushing with 43 carries for 327 yards (7.6 avg.) and seven scores...Connected on five of seven passes for 43 yards and an 11-yard touchdown and had four runs for 11 yards with a seven-yard score in Oahu Bowl against Air Force...Played in nine games in 1997, becoming the first true freshman to ever start a game (vs. Oregon) for the Huskies...Completed 37 of 64 passes (57.8 percent) for 650 yards and three touchdowns...Fourth on the team with 39 carries for 112 yards (2.9 avg.) and a score...Completed 12 of 22 passes for 270 yards and a pair of touchdowns vs. Nebraska...Carried 16 times for 95 yards with a 42-yard touchdown and completed 15 of 30 throws for 261 yards and a 29-yard score in start against Oregon...Also saw action against Michigan State in Aloha Bowl...Business Administration major.

**PERSONAL:** Standout QB and DB at Woodinville (Wash.) High...Selected Gatorade State Player of the Year for Washington...Three-year starter in football, basketball and baseball...Rushed for 1,045 yards (11.7 avg.) and 19 touchdowns, completed 35 of 75 passes for 679 yards, had four interceptions and two fumble recoveries as a S his senior season...Returned a fumble 95 yards for a score as a

junior...All-county pick in basketball as a junior and senior...Taken in the 28th round of the 1997 Major League Baseball Draft by the Minnesota Twins...Father, Manu, played defensive line at UCLA, then in the NFL for the Seattle Seahawks and San Francisco 49ers...Younger brother, Zach, was a former teammate at Washington and with the Raiders while sister, Leslie, played for Washington's volleyball team, and has trained with U.S. National team.

						PASSI	NG						
YEAR	TEAM	GP	GS	ATT	СМР		YDS	YDS	/ATT	TD	INT	LG	RATING
2001	OAK	1	0	4	3	75.0	34		8.5	0	0	15	100.0
2002	OAK	3	0	0	0	0.0	0		0.0	0	0	0	
2003	OAK	4	1	45	25	55.5	324		7.2	0	3	35	50.6
2004	OAK	0	0	0	0	0.0	0		0.0	0	0	0	_
2005	OAK	1	1	26	14	53.8	124		4.8	1	2	20t	47.6
NFL TO	TALS	9	2	75	42	56.0	482		6.4	1	5	35	52.2
RUSHING													
	YEA	ιR	TEA	M	ATT	YD	s A	AVG	LG		TD		
	200	1	OAK		1		1	1.0	1		0		
	200	2	OAK		2	!	-3	-1.5	-1		0		
	200	3	OAK		6	2	22	3.7	8		0		
	200	4	OAK		0	)	0	0.0	0		0		
	200	5	OAK		2	! 1	9	8.5	10		0		
	NFL	. тот	ALS		11	3	39	3.5	10		0		

#### **CAREER SINGLE GAME HIGHS**

Passing Attempts: 28 (10/20/03) vs. KC Passing Completions: 16 (10/20/03) vs. KC Passing Yards: 224 (10/20/03) vs. KC Passing Touchdowns: 1 (12/11/05) @ NYJ Longest Completion: 35 (10/20/03) vs. KC

Highest Completion Percentage: 75 (9/30/01) vs. SEA

Rushing Attempts: 4 (10/20/03) vs. KC Rushing Yards: 20 (10/20/03) vs. KC Longest Rush: 10 (12/11/05) @ NYJ



# LANGSTON 66 T/G

BORN: 9/3/79

6-8

345

RAIDERS: 5

NFL: 5

COLLEGE: CALIFORNIA

Raiders 2nd round pick in 2002.

PRO: Versatile offensive lineman entering his fourth season with the Raiders...Established himself as one of the NFL's best at blocking kicks, with five blocks in the last two seasons...Has played in 49 league games with 17 starts...Also played in three playoff games, including Super Bowl XXXVII...2005: Started the first six games of the year at LG before missing the remainder of the season due to a stomach injury...Blocked two kicks, pushing his career total to five...(9/8) @ NE: Started at LG and helped the team gain over 350 yards of total offense...Recorded his fourth career blocked kick in the third quarter when he swatted away a New England extra point attempt...(9/18) vs. KC: Started at LG, aiding an offensive line that helped the team gain over 300 yards of total offense...Also played on special teams...Recorded his second blocked kick in as many games in the third quarter when he got a hand on a 46-yard field goal attempt by Kansas City K...(9/25) @ PHI: Started at LG, contributing to an offensive line that allowed QB Kerry Collins to throw for over 300 yards and two touchdowns...Also played on special teams...(10/2) vs. DAL: Started at LG as part of an offensive line that allowed Jordan to rush for over 120 yards...(10/16) vs. SD: Started at LG as part of an offensive line that allowed the team to amass over 300 yards of total offense...(10/23) vs. BUF: Started at LG as part of an offensive line that allowed RB LaMont Jordan to rush for over 100 yards and three touchdowns...Also played on special teams...Inactive for the next five weeks after undergoing emergency surgery for internal injuries in his abdomen...Placed on Injured Reserve (12/2)...2004: Played in all 16 league games with one start...Blocked three kicks, including one in the last minute at Denver (11/28) to preserve a Raider victory...Named AFC Special Teams Player of the Week for his efforts...(9/12) @ PIT: Started at RT in the season opener, helping QB Rich Gannon pass for 305 yards...(11/21) vs. SD: Played on special teams and blocked an extra point attempt in the first guarter...(11/28) @ DEN: Named AFC Special Teams Player of the Week for blocking field goal attempt with 31 seconds left in the game...(12/5) vs. KC: Played on special teams...(12/12) @ ATL: Played on special teams...(12/19) vs. TEN: Played on special teams...(12/25) @ KC: Played at RT and on special teams...Recorded his third blocked kick of the season in the first quarter when he knocked down a Kansas City 43-yard field goal attempt...2003: Saw action in all 16 league games, starting eight at RT and LG...(9/7) @ TEN: Played as an extra TE...(9/14) vs. CIN: Played on special teams...(9/22) @ DEN: Played at RT and as an extra TE...(9/28) SD: Started for the first time in the season at RT, helping the offense tally over 420 yards of offense...(10/5) @ CHI: Started at RT...(10/12) @ CLE: Started at RT...(10/20) vs. KC: Started at RT...(11/2) @ DET: Started at RT...(11/9) vs. NYJ: Played at RT. helping the team rush for 169 yards...(11/16) vs. MIN: Played at RT, helping the team rush for 191 yards...(11/23) @ KC: Played as an extra TE and on special teams...(11/30) vs. DEN: Played on offense as an extra TE...(12/7) @ PIT: Played as an extra TE and on special teams...(12/14) vs. BAL: Started at TE in goal line package...Played on special teams...(12/22) vs. GB: Started at LG for the first time in his carear (12/28) @ SD: Started at PT (2002) Suited up for all 16 league games


in his career...(12/28) @ SD: Started at RT...2002: Suited up for all 16 league games, playing in 11 and starting two games at OT...Saw action for the first time in pro career against Seattle (9/8) in the season opener...First NFL start was at Buffalo (10/6) at RT in place of Lincoln Kennedy, helping the team rush for 142 yards...His second start of the season was against San Diego (10/20) at LT, blocking for a 360-plus yard passing performance...Also saw action at TE during the season in running situations... Member of an offense that ranked first in the NFL in total offense (6,237), passing offense (4,475), total yards per game (389.8), passing net yards per game (279.7), total first downs (366) and first downs per game (22.9)...(9/8) vs. SEA: Saw first action as a Raider, playing on special teams...(9/15) @ PIT: Played on special teams...(9/29) vs. TEN: Played on special teams...(10/6) @ BUF: Made the first start of his career at RT, helping the team rush for 142 yards and pass for over 350 yards...(10/13) @ STL: Played on special teams...(10/20) vs. SD: Made his second start of the season at LT and helped the team pass for over 360 yards...(10/27) @ KC: Saw major action at LT and helped the team pass for over 300 yards for the sixth straight game...(11/3) vs. SF: Played on special teams and at LT in the fourth quarter...(11/11) @ DEN: Played on special teams...(11/17) vs. NE: Suited up. but did not plav...(11/24) @ AZ: Suited up, but did not play...(12/2) vs. NYJ: Suited up, but did not play...(12/8) @ SD: Suited up, but did not play...(12/15) @ MIA: Suited up, but did not play...(12/22) vs. DEN: Saw action as an extra TE in short yardage situations...(12/28) vs. KC: Played at RT in the second half, helping the team rush for a season-high 280 yards on 60 carries, second-most in team history...Also played on special teams...Postseason: Played in all three playoff games...(1/12/03) vs. NYJ: Played as an extra TE in AFC Divisional Playoff Game, helping the team rush for 127 yards and pass for over 280...Also played on special teams...(1/19/03) vs. TEN: Played as an extra TE in AFC Championship Game, helping the team pass for over 285 yards...Also played on special teams...Super Bowl XXXVII (1/26/03) vs. TB: Saw action playing as an extra TE and on special teams...Selected 57th overall in 2002 Draft.

**COLLEGE:** Four-year starter at Cal at OT...Registered a career-high 86 key blocks/knockdowns while helping the Bears average 349.6 yards per game as a senior in 2001...Collected 10 knockdowns vs. Oregon State and had a season-high 14 knockdowns vs. Arizona...Started the first four games at LT in 2000 and averaged eight knockdowns per game before suffering season-ending ankle injury...Posted 14 knockdowns against Utah as the team totaled 329 yards...In 1999, started all 11 games at OT, beginning the season at RT, then making the move to LT for the rest of the season...Registered 68 key blocks/knockdowns as the offense gained 2,759 yards...As a redshirt freshman in 1998, moved into the starting lineup in the second game of the season vs. Nebraska, staying there the rest of the way...Finished with 66 key blocks/knockdowns as the Bears averaged 213.1 yards per game passing...Earned bachelor's degree in Economics in 2004.

**PERSONAL:** Born in Oakland and attended Bishop O'Dowd High in hometown...All-state two-way lineman as a senior after helping Bishop O'Dowd to a 10-1 record as a senior, after an 11-2 mark the previous year...Also played on defense as lineman.

#### **CAREER SINGLE GAME HIGHS**

Blocked Kicks: 1, five times, last (9/18/05) vs. KC



# ANDREW WALTER

16 QB

230

BORN: 5/11/82

6-6

RAIDERS: 2

NFL: 2

**COLLEGE: ARIZONA STATE** 

Raiders 3rd round pick in 2005.

**PRO:** Big, strong-armed young QB who showed tremendous potential in preseason action as a rookie...**2005:** Inactive for all 16 games as the third QB in his rookie season...Completed 26 of 44 passes for 352 yards with one touchdown and two interceptions during preseason action...Selected by the Raiders in the third round (69th overall) of the 2005 Draft.

COLLEGE: Finished his career as one of the top QBs in Arizona State history, setting almost every school career and single-season record for passing and total offense...Shattered the Pac-10 Conference record for career touchdown passes with 85, surpassing NFL Hall of Famer John Elway's total of 77...Finished fifth on the Pac-10's career charts for passing yards (10,617 yards) and third for total offense (10,142 yards)...Set ASU career record for passing yards, completions, attempts, touchdowns, interception percentage and total offense...Played in 48 career games for the Sun Devils, starting 35... Two-time All-Pac 10 selection, earning second team honors as a senior in 2004 and an honorable mention following his junior year in 2003...Also named to the Freshman All-Pac 10 team in 2001...Recorded the top three single-season passing totals in school history and is the only Sun Devil QB to throw for over 3,000 yards in a season...Threw four or more touchdown passes in 10 career games and also had 14, 300-yard games, including eight with 400 yards or more...Finalist for the Johnny Unitas Golden Arm and semifinalist for the Davey O'Brien QB Awards as a senior in 2004, both of which go to the nation's top collegiate QB...Passed for 3,150 yards 244 of 426 attempts (57.3 percent) and a school-record 30 touchdowns...ASU's Most Valuable Offensive Player...As a junior, threw for 3,044 yards, completing 221 of 421 passes (52.5 percent) and tossed 24 touchdowns...Set the Arizona State single-season passing yardage record with 3,877 yards as a sophomore in 2002, breaking Danny White's old mark (2,878) by nearly 1,000 yards...Began the season on the bench before moving into the starting lineup for the final 10 games of the year...Also shattered school records for passing attempts (483) and completions (274) and his 28 touchdowns were one shy of the school record...Threw for a school and conference game record 536 yards and four touchdowns against Oregon, completing 31 of 53 passes...Co-recipient of the team's Most Valuable Offensive Award...Completed 38 of 86 passes (44.2 percent) for 546 yards with three touchdowns as a freshman in 2001...Started the team's final two contests vs. Arizona and UCLA...Named to the Freshman All-Pac-10 Conference Team by The Sporting News...Redshirted in 2000... Communications major.

**PERSONAL:** Attended Grand Junction (Colo.) High, where he was named honorable mention All-America by USA Today...Member of the Tacoma News Tribune's "Western 100" listing, ranked the 88th-best player in the nation by The Sporting News, second team All-West pick by the Orange County Register, PrepStar Top-100 Dream Team player as the No. 8 quarterback in the nation...Max Emfinger listed him as a third team All-American for USA Today...Completed 193 of 361

passes for 2,789 yards and 24 touchdowns as a senior and hit on 131 of 261 throws for 2,116 yards and 21 touchdowns as a junior...All-Southwest League selection as a junior and senior...Earned all-conference honors in the Colorado Springs/Southwest League as a senior...Lettered three times in football, twice in basketball and once in track...Captained the football team during his senior year...Father, Randy, played baseball at Arizona State.



# DONNELL WASHINGTON 75

BORN: 2/6/81 RAIDERS: 1

6-6 320 NFL: 3

COLLEGE: CLEMSON

Green Bay, 2004-05.


Signed by Raiders as free agent in June, 2006.

**PRO:** Massive defensive tackle signed by Raiders during offseason...2005: With Green Bay Packers and dressed but did not play at Atlanta (11/13)...Inactive for other 15 league games...2004: Suffered an injury in training camp, forcing him out of all four preseason games...Eventually placed on season-ending injured reserve 9/1...Green Bay's second of three third round selections (72nd overall).

**COLLEGE:** Three-year letterman at Clemson, starting his last two seasons at defensive tackle...Played in 38 contests (25 starts) and finished with 155 tackles (96 solo), nine sacks, 22 tackles for loss, two passes defensed and one forced fumble...Second team All-Atlantic Coast Conference as a junior in his final season...Posted 56 tackles (36), both career highs...Tied for second with four sacks...Had career-high 10 tackles in 2002 victory over Wake Forest...Winner of the "12th Man" Award from the Clemson football staff as the top defensive reserve of 2001...Named second team freshman All-America by The Sporting News after the 2001 campaign...Human Resource Development major.

**PERSONAL:** Ranked among the top defensive linemen in the country as a senior at Battery Creek High in Beaufort, S.C....Had 16 sacks and 75 tackles...Named as team's defensive MVP...A four-year letterman and three-time all-conference selection, played both defensive tackle and defensive end...Named defensive player of the year and was an all-region and 4A all-state choice as a junior and senior...Also lettered two years each in track and basketball and one year in wrestling...Married with one son.

158 OAKLAND RAIDERS



# FABIAN WASHINGTON 27CB

BORN: 6/9/83

5-11

185

RAIDERS: 2

NFL: 2

COLLEGE: NEBRASKA

Raiders 1st round pick in 2005.

PRO: Speedy young defensive back who emerged as a starter at cornerback for Silver and Black as a rookie...Turned in the fastest 40-yard dash time at the 2005 NFL Scouting Combine (4.29 seconds)...2005: Saw action in all 16 league games as a rookie, starting 11...Finished the year with 39 tackles, including 36 solo stops...Also had five passes defensed and one fumble recovery...Led the team in tackles at Kansas City (11/6)...(9/8) @ NE: Made his NFL debut at CB and on special teams...(9/18) vs. KC: Saw action at CB and recorded two solo tackles...(9/25) @ PHI: Made his first career start at CB, registering three solo tackles and one pass defensed...(10/2) vs. DAL: Played at CB and had one pass defensed...(10/16) vs. SD: Started at CB and recorded two solo tackles...(10/23) vs. BUF: Played at CB, registering one solo tackle and assisting on another...(10/30) @ TN: Started at CB and recorded three solo tackles and three passes defensed...(11/6) @ KC: Started at CB and recorded a team-high nine tackles — all solo stops...(11/13) vs. DEN: Started at CB, registering two solo tackles...(11/20) @ WAS: Started at CB and recorded one solo tackle...(11/27) vs. MIA: Started at DB and recorded one solo tackle...(12/4) @ SD: Started at CB, totaling four tackles, three of them solo...(12/11) @ NYJ: Started at DB and registered five solo tackles...(12/18) vs. CLE: Started at DB, contributing four solo tackles...(12/24) @ DEN: Played at CB, recording one solo tackle and assisting another...(12/31) vs. NYG: Started at CB, totaling three solo tackles...Selected by the Raiders in the first round (23rd overall) of the 2005 Draft.

COLLEGE: All-Big 12 selection in each of his three seasons at Nebraska...Played in 37 career games, starting 35 at CB for the Huskers...Registered 145 career tackles (97 solos) with seven stops for losses of 15 yards, three forced fumbles and two fumble recoveries...Intercepted 11 passes and broke up another 38 in his three-year career, placing him fourth in Nebraska history in both categories...Started every game at left CB for the Huskers as a junior in 2004...Named second team All-Big 12...Notched three interceptions, gaining 23 yards in returns and broke up 15 passes...Also recorded 41 tackles (27), including three tackles behind the line for minus-seven yards...Third team All-Big 12 selection as a sophomore in 2003...Intercepted four passes, which he returned for 14 yards, and batted down 10 others...Registered a career-high 55 tackles (36), had three tackles behind the line for minus-six yards, forced a fumble and recovered another, and recorded two QB pressures...Freshman All-American second team and first team All-Big 12 selection by The Sporting News in 2002...Set a Nebraska freshman record with 13 pass deflections and tied another freshman mark with four interceptions... Intercepted a pass on his first play as a Husker against Arizona State and returned it 29 yards for a touchdown...Started 11 games as a freshman at LCB...Finished the year with 49 tackles (34), two forced fumbles, a fumble recovery and one tackle for a two-yard loss...Sociology major.

**PERSONAL:** Attended Bayshore High School in Bradenton, Fla....Super Prep All-American and widely regarded as the top DB to come out of Florida in 2001...Standout CB and return man totaled 60 tackles with 14 pass break-ups and four interceptions as a senior...Scored 10 touchdowns, including five on kick returns...Had three picks and 12 pass break-ups as a junior...Four-year starter at CB, a two-year starter at WR and served as the backup QB...Earned first team all-state honors as a senior from the Florida High School Coaches Association...Also played small forward for the basketball team and placed third in the state in the 100 meters as a junior and was the district champ as a senior.

#### **CAREER SINGLE GAME HIGHS**

Tackles: 9 (11/6/05) @ KC

Passes Defensed: 3 (10/30/05) @ TN Fumble Recoveries: 1 (11/13/05) vs. DEN



# ALVIS WHITTED

87 WR

BORN: 9/4/74 RAIDERS: 5 6-0 185

NFL: 9

**COLLEGE: NORTH CAROLINA STATE** 

Jacksonville, 1998-01.

Signed by Raiders as a free agent in September, 2002.

PRO: Veteran receiver with world-class speed who competed in the 1996 U.S. Olympic Trials...Has played in 108 league games with 10 starts in eight seasons...Career totals include 47 receptions for 741 yards and six touchdowns along with 21 kick returns for 388 yards, including a 98-yard touchdown, and 13 rushes for 114 yards...2005: Played in 15 games and caught a career-high 14 passes for 183 yards...Also rushed twice for 51 yards...His carry was the longest run by a Raider in 2005...(9/8) @ NE: Played at WR and caught two passes for 29 vards with a long of 22...(9/18) vs. KC: Played at WR...(9/25) @ PHI: Played at WR, catching two passes for 31 yards...(10/2) vs. DAL: Played at WR...(10/16) vs. SD: Played at WR and caught four passes for 34 yards...Saw action at WR but did not catch a pass in each of the next three games...(11/13) vs. DEN: Played at WR, catching three passes for a season-high 53 yards...(11/20) @ WAS: Played at WR...(11/27) vs. MIA: Played at WR and caught one pass for 18 vards...(12/4) @ SD: Played at WR, catching one pass for 11 yards...(12/11) @ NYJ: Played at WR and rushed once for 27 yards...(12/24) @ DEN: Played at WR...(12/31) vs. NYG: Played at WR and caught one pass for seven yards...2004: Played in 11 league games, starting five...Caught nine passes for a career-high 227 yards and two touchdowns...Also returned one kickoff for 36 vards...(9/12) @ PIT: Played at WR and caught one pass for a 38-yard touchdown...Touchdown came on a fourth-and-12 play and tied the game at 21 with just under five minutes to play...Also played on special teams...(9/26) vs. TB: Played at WR, catching two passes for 35 yards...(10/3) @ HOU: Played at WR, catching one pass for 19 yards...Also played on special teams...(10/24) vs. NO: Started at WR, catching one pass for 32 yards...Returned one kickoff for 36 yards...(12/12) @ ATL: Returned to action and started at WR...(12/19) vs. TEN: Started at WR, catching two passes for a career-high 61 yards, including a career-long 57-yarder in the fourth quarter to set up game-winning 42-yard field goal...(12/25) @ KC: Started at WR, catching one pass for a 32-yard touchdown

160 OAKLAND RAIDERS

with 24 seconds left in the first half...Touchdown was his second on the season and tied the game at 21 going into halftime...(1/2/05) vs. JAX: Started at WR. catching one pass for 10 yards...2003: Played in all 16 league games at WR with one start...(9/7) @ TEN: Played at WR and on special teams...(9/14) vs. CIN: Played at WR and on special teams...(9/22) @ DEN: Played at WR, catching one pass for 14 yards...Played on special teams, making one tackle...(9/28) SD: Caught three passes for 44 yards with a long of 36 for his first TD with the Raiders...Ran the ball once for 16 yards...(10/5) @ CHI: Played at WR and on special teams...(10/12) @ CLE: Played at WR and caught two passes for 40 yards with a long of 32, a team-high...Ran the ball once for 10 yards...(10/20) vs. KC: Played at WR and on special teams, making one tackle...(11/2) @ DET: Played at WR and ran the ball once for one yard...(11/9) vs. NYJ: Ran the ball once for six vards...Played at WR and on special teams...(11/16) vs. MIN: Played at WR and on special teams, returning three kickoffs for 41 yards with a long of 18...(11/23) @ KC: Played at WR and on special teams...(11/30) vs. DEN: Played at WR, running the ball once...Returned one kickoff for seven yards...(12/7) @ PIT: Played at WR and on special teams, making one tackle...(12/14) vs. BAL: Played at WR and on special teams, making one tackle...(12/22) vs. GB: Started at WR, catching one pass for eight yards...(12/28) @ SD: Played at WR and on special teams, making two tackles...2002: Spent preseason and training camp with Atlanta after signing with Falcons as a free agent (1/10)...Released prior to final cutdown and was signed by the Raiders (9/25)...Played in nine contests with the Silver and Black and inactive in three others...Saw his first action with the Raiders and on the year against San Diego (10/20) by playing on special teams, making one stop...(10/27) @ KC: Returned four kickoffs for 50 yards with a long of 19 yards...(9/29) vs. TEN: Inactive...(10/6) @ BUF: Inactive...(10/13) @ STL: Inactive...(10/20) vs. SD: Played for the first time with the Raiders on special teams, making one stop...(10/27) @ KC: Returned four kickoffs for 50 yards with a long of 19...(11/3) vs. SF: Inactive...(11/11) @ DEN: Played at WR and on special teams...(11/17) vs. NE: Inactive...(11/24) @ AZ: Played on special teams...(12/2) vs. NYJ: Played at WR and on special teams, making a team-high two tackles...(12/8) @ SD: Played on special teams and made one tackle...(12/15) @ MIA: Played on special teams...(12/22) vs. DEN: Played on special teams, downing a punt inside the opponents 2-yard line...(12/28) vs. KC: Played on special teams...Postseason: Played in all three playoff games on special teams...(1/12) vs. NYJ: Played on special teams in AFC Divisional Playoff...(1/19) vs. TEN: Played on special teams, making one stop and recovering a fumble in AFC Championship Game...Super Bowl XXXVII (1/26) vs. TB: Played on special teams...2001: Played in 11 games for the Jaguars...Caught two passes for 17 yards, rushed one time for four yards and tallied one special teams tackle...(10/28) @ BAL: Hauled in one reception for seven yards...(11/4) @ TEN: Had one rushing attempt for four yards on a reverse...(11/11) vs. CIN: Caught one pass for 10 yards...2000: Finished sixth on Jaguars with career highs of 13 receptions for 137 yards (10.5 avg., 37 long) and three touchdowns (the first of his career as a receiver)...Also returned four kickoffs for 67 yards (16.8 avg., 20 long)...Played in all 16 games for the second time and made three starts ...Also played on special teams, making three tackles...(10/16) @ TEN: In Monday night game, caught three passes for 12 yards...(10/29) @ DAL: In one of his three starts, made three catches for 55 yards and two touchdowns, including a game-winning 37-yarder in overtime as Jaquars snapped a five-game losing streak...Also had a three-yard TD catch in the second quarter...Receiving TDs marked his first on receptions during the regular season...(12/23) @ NYG: Caught career-high four passes for 39 yards, including a 12-yard TD in season Alex had those bishoff with one for 47 years a 4000. Placed in 44 years

finale...Also had three kickoff returns for 47 yards...1999: Played in 14 games, making one start...Served as the fourth wideout most of the year, but did not make any catches during the regular season...Ran on a reverse for nine yards and saw action as kickoff returner, with eight for 187 yards (23.4 avg.) and a 98yard touchdown...Caught a TD pass in the playoffs...Played primarily on special teams in first half of the season...(9/12) vs. SF: In season opener, forced a fumble on a kickoff which was returned for a TD...Added two special teams tackles...Played as fourth wide receiver and on special teams until suffering sprained knee @ ATL (11/7)...Inactive next two games...(11/28) @ BAL: Returned to action as team's fourth WR...(12/26) @ TEN: Made the first start of his career as the third wideout and scored the second TD of his career on a team record 98yard kickoff return, the third in team history...Finished with 147 yards on four kickoffs (36.8 avg.)...Postseason: (1/15) vs. MIA: Started in a three-WR set in the Divisional Playoffs and scored the first offensive TD of his career on 38-yard pass...Finished with one reception for 38 yards and a TD, one kickoff return for 24 yards and two special team tackles...(1/23) vs. TEN: Played as the third WR and on special teams in the AFC Championship Game...Returned three kickoffs for 22 yards...1998: The only draft choice to play in all 16 games...Played as a reserve WR and on special teams, seeing action as a receiver in most games...For the season, caught two passes for 61 yards (long 55) and ran three times for 13 yards (long 16)...Also made six tackles on special teams...(9/13) vs. KC: Touched the ball for the first time on a reverse in second game of the season...(11/1) @ BAL: Scored his first NFL touchdown on a blocked punt and 24yard return...(11/8) vs. CIN: Made the first reception of his NFL career, hauling in a 55-yarder to set up a touchdown...(11/22) @ PIT: Made his second reception (six vards)...Also had team's longest run of the game with a 16-yarder on a double reverse to pick up a first down on a third quarter TD drive...Played primarily on special teams in both postseason games...Seventh round (192nd overall) draft choice by Jacksonville in 1998.

COLLEGE: Finished his career second on North Carolina State's all-time list with 1,929 yards on kickoff returns...Had career totals of 29 catches for 461 yards (15.9 avg.) as a receiver...Never missed a game, playing in all 44 contests...Lined up at split end as a senior in 1997, catching 13 passes for 180 yards (13.8 avg.)...Also returned 20 kickoffs for 489 yards avg.)...Appeared in all 11 games in 1996, catching 14 passes for 268 yards (19.1 avg.) and returning 20 kickoffs for 455 yards...Set a school single game record for kickoff return yardage with his 174-yard performance against Florida State, including a 96-yarder for a touchdown...Played primarily on special teams in 1995, returning at least one kickoff in all 11 games...Led team in kickoff return average with 26 for 533 yards (20.5 avg.) and caught two passes for 13 yards...Saw action in every game in 1994, including the Peach Bowl...Returned a kickoff 97 yards for a touchdown against Maryland, the school's first kickoff return score since 1962...Averaged 25.1 yards per kickoff return (18 for 452 yards), second in the ACC and 15th nationally...In track, was a two-time All-American and three-time All-Conference selection...Won the 100-meter title at the 1997 Penn Relays...In 1996, set ACC records in the 100 and 200 meters and anchored the 4x100 conference championship relay team...Competed in the 1996 U.S. Olympic Trials and finished sixth in the 200 meters, running against Michael Johnson and Carl Lewis...Also set the school record in the 400 meters...Business Management major.

**PERSONAL:** Born in Durham, N.C....Played two years as a WR at Orange High School in Hillsborough, N.C....Also was a standout in track and field and was state champion as a senior in the 100 and 200 meters...Married.


		RECEIVING					RUSHING						
YEAR	TEAM	GP	GS	NO	YDS	AVG	LG	TD	ATT	YDS	AVG	LG	TD
1998	JAX	16	0	2	61	30.5	55	0	3	13	4.3	16	0
1999	JAX	14	1	0	0	0.0	0	0	1	9	9.0	9	0
2000	JAX	16	3	13	137	10.5	37	3	0	0	0.0	0	0
2001	JAX	11	0	2	17	8.5	10	0	1	4	4.0	4	0
2002	OAK	9	0	0	0	0.0	0	0	0	0	0.0	0	0
2003	OAK	16	1	7	106	15.1	36	1	6	37	6.2	16	0
2004	OAK	11	5	9	227	25.2	57	2	0	0	0.0	0	0
2005	OAK	15	0	14	183	13.1	26	0	2	51	25.5	27	0
NFL T	OTALS	108	10	47	741	15.8	57	6	13	114	8.8	27	0
					кіско	FF RET	URN	S					
	•	YEAR	Т	EAM	NO	YD:	s /	AVG	LG	1	ΓD		
		1998	J	AX	0	(	0	0.0	0		0		
		1999	J	AX	8	18	7	23.4	98t		1		
	:	2000	J	AX	4	6	7	16.8	20		0		
	:	2001	J	AX	0	(	0	0.0	0		0		
	:	2002	О	AK	4	5	0	12.5	19		0		
	:	2003	О	AK	4	4	8	12.0	18		0		
		2004	O	AK	1	3	6	36.0	36		0		
		2004											
		2005		AK	0	(	0	0.0	0		0		

#### **CAREER SINGLE GAME HIGHS**

Receptions: 4 (12/23/00) @ NYG

Receiving Yards: 61 (12/19/04) vs. TEN
Receiving Touchdowns: 2 (10/29/00) @ DAL
Longest Reception: 57 (12/19/04) vs. TEN
Kickoff Returns: 4, twice, last (10/27/02) @ KC
Kickoff Return Yards: 147 (12/26/99) @ TEN
Kickoffs Returned for TD: 1 (12/26/99) @ TEN
Longest Kickoff Return: 98 (12/26/99) @ TEN
Rushes: 1, several times, last (12/11/05) @ NYJ

Longest Rush: 27 (12/11/05) @ NYJ



# RANDAL WILLIAMS

**86** TE

235

BORN: 5/21/78

6-3

RAIDERS: 2

NFL: 6

**COLLEGE: NEW HAMPSHIRE** 

Jacksonville, 2001; Dallas, 2001-04. Signed by Raiders as a free agent in July, 2005.

PRO: Joined the Silver and Black in 2005 after spending the first four years of his career with the Dallas Cowboys and converted to TE during preseason and training camp...Has played in 51 games with six starts...Has also seen action in one postseason contest...2005: (9/8) @ NE: Played at WR and on special teams...Blocked a New England punt to set up a Raiders touchdown in the fourth quarter...Recorded one solo tackle and assisted on another stop on special teams... (9/18) vs. KC: Played on special teams... (9/25) @ PHI: Played on special teams...(10/2) vs. DAL: Played on special teams...(10/16) vs. SD: Played at WR and caught two passes, his first receptions of the season, for 39 yards...Also had one solo tackle on special teams...(10/23) vs. BUF: Played WR...Also contributed three solo tackles on special teams...(10/30) @ TN: Played at TE and caught one pass for six yards...Also played on special teams...(11/6) @ KC: Played at TE and caught two passes for 11 yards, with a long of eight...Also recorded one special teams tackle...(11/13) vs. DEN: Played at TE and also contributed on special teams...(11/20) @ WAS: Played at TE...Also contributed on special teams, assisting on one tackle...(11/27) vs. MIA: Played on special teams...(12/4) @ SD: Played at TE and caught one pass for 34 yards - the longest reception of the game...Also played on special teams...(12/11) @ NYJ: Started at TE and caught one pass for two yards...Also played on special teams...(12/18) vs. CLE: Started as extra TE and caught one pass for 24 yards...Also played on special teams...(12/24) @ DEN: Started at TE and caught two passes for 22 yards...Also played on special teams...(12/31) vs. NYG: Started at TE, catching three passes for 26 yards...Also played on special teams, contributing one tackle...2004: Played in two games, starting both at WR...Caught one pass for 14 yards and rushed once for a 13-yard gain...Missed the first six games of the season due to an injury suffered in the final preseason game...(10/31) vs. DET: Earned his first career start at WR and rushed once for 13 yards on an end-around...(11/7) @ CIN: Started at WR for the second consecutive week and caught a pass for 14 yards...Inactive for the final eight games...2003: Saw action in 15 games on special teams and at WR...Returned two kickoffs for 60 yards, including a 37-yard return of a Philadelphia onside kick for a touchdown...(10/7) vs. PHI: Garnered NFL Special Teams Player of the Week honors after opening game by returning the Eagles onside kick attempt 37 yards for a touchdown with just three seconds elapsed, the fastest score to open a game since the NFL began using the scoreboard clock...(11/16) @ NE: Saw time in four-receiver sets, but didn't record a catch...Recovered a Patriots loose ball after fumble on an interception return...(11/27) vs. MIA: Led the team with a career-high four special teams tackles...(12/21) vs. NYG: Led the team with two special teams tackles, helping limit the Giants to a 17.3-yard average on three kickoff returns and a 4.0 average on two punt returns...2002: Played in 11 games on special teams...Finished sixth on the team with 11 special teams tackles...(9/8) @ HOU: Opened the season with a team-high three special teams tackles while helping limit the Texans to a 5.3 average on four punt returns...(9/15) vs. TN: Posted one special teams stop and downed a punt...Inactive for the final four games of the season...2001: Saw action in seven games on special teams after the Cowboys claimed him off waivers (10/29)...Registered a special teams tackle in every game in which he played...(11/18) vs. PHI: Made his NFL debut on special teams and recorded one tackle...Inactive for the first six games of the season with Jacksonville before being released (10/27)...Originally signed with the Jaguars as an undrafted rookie free agent.

**COLLEGE:** Played in seven games as a senior at New Hampshire, catching 10 passes for 258 yards and four touchdowns...Rushed 47 times for 163 yards and three touchdowns and returned eight punts for 146 yards... Academic All-Conference...Caught 10 passes for 149 yards and three touchdowns as a junior while playing in every game...Averaged 6.5 yards per carry on four rushes (26 yards) and also saw some playing time as a DE, where he recorded one tack-le...Graduated with a double major in Business and Spanish.


**PERSONAL:** Attended Deerfield (Mass.) Academy, where he played split end and DE on the football team while running the 100-meters, 200-meters and the 4x100 relay for the track team...Tied the Deerfield Academy record in the 100 and earned a silver medal in the 100 at the New England Prep School Championships...Married with one son.

Y	EAR	TEAM	GP	NO	YDS	AVG	LG	TD
2	001	DAL	7	0	0	0	0	0
2	002	DAL	11	0	0	2	0	0
2	003	DAL	15	0	0	0	0	0
2	004	DAL	2	1	14	14	14	0
20	005	OAK	16	13	164	12.6	34	0
N	NFL TOTALS		52	14	178	12.7	34	0

#### **CAREER SINGLE GAME HIGHS**

Receptions: 3 vs. NYG (12/.31/05)
Receiving Yards: 39 vs. SD (10/16/05)
Longest Reception: 34 at SD (12/4/05)
Rushing Attempts: 1 vs. DET (10/31/04)
Rushing Yards: 13 vs. DET (10/31/04)
Kick Returns: 2 vs. PHI (10/12/03)

Longest Kick Return: 37 vs. PHI (10/12/2003)



# SAM WILLIAMS

54

260

BORN: 7/28/80 RAIDERS: 4

6-5 NFL: 4

COLLEGE: FRESNO STATE

Raiders 3rd round pick in 2003.

PRO: Athletic defender who has been a solid contributor to the Raiders defense when healthy...2005: Entered the season as a projected starter at OLB, but missed the entire season after suffering a torn ACL during training camp...Started in the first preseason game at SF (8/13) at OLB, but injured his knee in practice the following week...Inactive for the last two preseason games before being placed on Injured Reserve (8/29)...2004: Saw action in nine league games at LB and started four contests...Also contributed on special teams...Missed the first five contests due to a shoulder injury suffered in training camp...Received the Ed Block Courage Award, given annually to the player who has demonstrated tremendous courage while rehabilitating from injury...(10/17) vs. DEN: Saw first action of the season at LB and made two tackles...Also made one tackle on special teams...(10/24) vs. NO: Played at LB, making two tackles...(10/31) @ SD: Played at LB, making four tackles...(11/21) vs. SD: Made first career start at OLB and played on special teams...(11/28) @ DEN: Played at LB, recording six tackles and one pass defensed...(12/5) vs. KC: Started at OLB, recording two tackles and one pass defensed...(12/12) @ ATL: Started at OLB, recording four tackles and a pass defensed...(12/19) vs. TEN: Started at OLB, making six tackles, all solo stops...Inactive for the final two games of the season...2003: (9/22) @ DEN: Played for the first time in his career at DE after being inactive for first two regular season games...Also saw action on special teams before suffering a season-ending knee injury...Inactive for next seven games before being placed on injured reserve (11/17)...Selected by the Raiders in the third round (83rd overall) in the 2003 NFL Draft.

COLLEGE: Four-year letterman at Fresno State...Recorded 145 tackles with four sacks for minus-19 yards and 13 stops for losses of 36 yards in 45 games...All-Western Athletic Conference honorable mention as a senior after recording 60 tackles with six stops for losses of 11 yards and three quarterback QB pressures...Intercepted a pass and deflected six others...Also recovered two fumbles...Set up a score when he advanced a fumble recovery six yards, deflected a pass and had seven tackles with a pressure against Wisconsin...Posted a season-high 11 tackles vs. Oregon while playing strongside linebackerLB...Batted away four passes, intercepted another for a two-yard return and was in on three solo tackles against Nevada and followed with 10 tackles and two stops for losses against San Jose State...Played in every game, starting the final seven contests at weakside OLB as a junior...Recorded 61 tackles, two sacks for minus-seven yards and four stops for losses of 11 yards...Caused a fumble...Blocked an extra point attempt and posted four hits against Colorado and picked off a pass to set up a score vs. Boise State...Collected three tackles and blocked a punt against Utah State and had six tackles in Silicon Valley Classic against Michigan State...Played in 10 games as a reserve OLB, seeing action mostly on special teams and recorded 16 tackles as a sophomore...Had a season-high four tackles vs. Nevada...As a redshirt freshman, played in 11 games, collecting eight tackles...Sociology major.

166 OAKLAND RAIDERS

PERSONAL: Attended Clayton Valley High...Recorded 138 tackles (79 solos) and five interceptions (two were returned for touchdowns) as a senior...Also had 10 deflected passes and two blocked PATs to help lead the team to a 9-3 record (the team's best in a decade)...First team All-Bay Valley Athletic League...First team All-Bay Area by the Oakland Tribune and named to the San Francisco-Metro all-star team by the San Francisco Examiner...Named Clayton Valley High's "Mr. Defense."

#### CAREER SINGLE GAME HIGHS

Tackles: 6, twice, last (12/19/04) vs. TEN

Passes Defensed: 1, three times, last (12/12/04) @ ATL



215

**BORN: 9/8/77 RAIDERS: 1** 

6-1 NFL: 4

COLLEGE: GRAMBLING

New England, 2001-02: New Orleans, 2003: Green Bay, 2004-05. Signed by the Raiders as a free agent in May, 2006.

PRO: Performer with NFL experience signed by Raiders during offseason...2005: Played in two games for Green Bay and had one catch for 19 yards...Placed on injured reserve (11/04)...2004: Made NFL debut with Pacers in win at Texans (Nov. 21)...Rushed six times for a team-leading 42 yards before spraining his right ankle...Placed on injured reserve (11/29)....Allocated to the Rhein Fire of NFL Europe...Started three of four games played...Missed six games due to a hand injury in season's first contest...Had 53 carries for 203 yards (second on the team) and two receptions for 12 yards...Also returned two kickoffs for 31 yards...2003: Signed with New Orleans and waived late in training camp...2002: Re-signed with the Patriots and spent much of training camp with New England before being placed on waivers and did not play in the regular season...2001: Signed with New England as a undrafted free agent... Spent the season on injured reserve with a groin injury suffered in preseason.

COLLEGE: Started all 11 games (six at wide receiver, five at running back) for Grambling State in 1999...Second on Tigers with 1,033 all-purpose yards...Made 29 receptions (third on team) for 678 yards and six touchdowns...Ranked third on the team with 158 yards and one TD on 31 rushes...Majored in Therapeutic Recreation.

PERSONAL: Attended Brusly (La.) High and won four letters in track, three in basketball and two in football...Played running back, quarterback, safety, cornerback and kick returner on the 1994 district football title team...Track team won four straight district championships, plus the state title in 1995...Married, has two sons and two daughters.

OAKLAND RAIDERS 167

# 2006 DRAFT CHOICES

1	Michael Huff	DB	Texas
2	<b>Thomas Howard</b>	LB	UTEP
3	Paul McQuistan	OL	Weber State
4	Darnell Bing	LB	Southern California
6	Kevin Boothe	OL	Cornell
7	<b>Chris Morris</b>	OL	Michigan State
7	Kevin McMahan	WR	Maine



## DARNELL BING

**59** LB

BORN: 9/10/84 6-2 230


**COLLEGE: SOUTHERN CALIFORNIA** 

Raiders 4th round pick in 2006 (101st player taken)

COLLEGE: In 37 games at the University of Southern California, started 35 times and recorded 182 tackles (120 solos) and had 12.5 stops for losses of 29 yards, including a sack...Caused three fumbles while recovering another...Deflected 18 passes and intercepted eight others for 161 yards in returns (20.1 avg.) and a touchdown...His 161 yards on eight interception returns rank 14th on the school's career record list...His 119 yards on four interception returns in 2005 rank seventh on the Trojans season record list...Led an opportunistic unit that ranked second in the nation in turnover margin (1.62) in 2005...All-American first team selection by the Associated Press and Rivals.com, adding second team honors from The NFL Draft Report and Walter Camp Foundation in 2005...Semifinalist for the 2005 Thorpe Award and guarterfinalist for the Lott Trophy...All-Pac 10 Conference first team choice...Finished eighth on the team with 50 tackles (36), including 2.5 stops for losses of four yards...Caused a fumble and had six pass deflections...Intercepted four passes for 119 yards (seventh-best season total in school history) with a touchdown...Saw action as a kickoff returner during several midseason games, gaining 143 yards on five attempts (28.6)...As a junior in 2004, All-Pac 10 Conference second team selection...Had 63 tackles (43), including an assisted sack for minus-five yards and eight stops for losses of 22 yards...Caused two fumbles, deflected seven passes and gained eight yards on a pair of interception returns...In 2003, Freshman All-American first team selection by The Sporting News and Scripps/Football Writers Association...All-Pac-10 Conference honorable mention...Named Pac-10 Defensive Freshman of the Year by The Sporting News...Attended Long Beach City College in 2002 as a part-time student, but didn't play football there...Public Policy, Management and Planning major.

**PERSONAL:** Parade, Super Prep, Prep Star, Tom Lemming and Max Emfinger All-American first team selection at Long Beach Poly High...Added USA Today All-USA second team, All-CIF Southern Section, All-CIF Division I, Los Angeles Times All-Southeast/South Coast and Long Beach Press-Telegram Dream Team first team hon-

ors as a senior...Recorded 86 tackles (34), a sack, five interceptions, two fumble recoveries, a forced fumble and five deflections in 2001 as a senior safety and ran for 256 yards on 20 carries (12.8) with five touchdowns on offense... Three-year starter as Poly went 39-1-1 and won three CIF Division I titles...On Poly's track team as a sprinter (with bests of 10.6 in the 100 meters and 21.8 in the 200 meters), long jumper and triple jumper.



## KEVIN Boothe

**67** G

BORN: 7/5/83

6-5

315

**COLLEGE: CORNELL** 

Raiders 6th round pick in 2006 (176th player taken)

COLLEGE: Four-year starter who played three different positions at Cornell, starting his career as a right guard before shifting to right tackle as a junior, then moved to left tackle early in his senior year...Took over right guard duties in 2002, starting every game...Became just the fourth player in school history to earn All-Ivy League honors three times in a career...Began the season at right tackle, but shifted to the left side for the final eight contests of his senior year...Only the fourth Cornell player to earn All-lvy League honors three times, joining Ed Marinaro (RB, 1969-70-71), Bob Lally (LB, 1971-72-73) and Chad Levitt (RB, 1994-95-96), who played for the Raiders in 1997...In 2005, became the first All-American first team selection at Cornell since 1998...Pop Warner MVP Award winner and named to All-American first team by The NFL Draft Report and the American Football Coaches Association (AFCA) while earning second team honors from The Sports Network and Associated Press...As a senior, started the first two games at right offensive tackle before shifting to the left side for the final eight games...Served as tri-captain as the Cornell running game averaged 248.9 yards per game (eighth nationally)...Registered 83 key blocks/knockdowns, with 10 resulting in touchdowns...All-American honorable mention by The NFL Draft Report as a junior and earned All-lvy League first team honors for the second consecutive year...Shifted to right offensive tackle, starting 10 games...Posted 64 knockdowns, with eight blocks resulting in touchdowns for an offense that averaged 310.9 yards per game, including 217.2 yards passing... As a sophomore, All-lvy League first team selection as starter at right offensive guard...Helped the offense average 318.7 yards per game...Moved into the starting lineup at right guard as a redshirt freshman, earning All-Ivy League second team accolades...Part of an offense that averaged 296.9 yards per game...Hotel Administration major.

**PERSONAL:** Attended Pine Crest High School in Ft. Lauderdale ...Played on both the offensive and defensive lines...A team co-captain as a senior, was a first team all-county selection as well as a second team all-state pick...Made 40 tackles and caused two fumbles in 2000...Brother, Charles, played football at East Carolina.



# THOMAS HOWARD

**53** LB

BORN: 7/14/83

6-3

240

**COLLEGE: TEXAS-EL PASO** 

Raiders 2nd round pick in 2006 (38th player taken)

**COLLEGE:** Former strong safety moved into the starting lineup midway through his redshirt freshman season at weakside linebacker before shifting to the strongside as a junior...In 48 games with the Miners, the defensive captain recorded 296 tackles (182 solos) with 13 sacks...40 of his tackles stymied opposing scoring drives, coming on third-down plays and added three more drive-killing stops on fourth-down plays...His 34.5 stops behind the line of scrimmage ranks third on the school's career record list...Became only active Miner to register a touchdown on a fumble recovery...Also added another touchdown on an interception return...As a senior in 2005, was an All-Conference USA second team selection after ranking third on the team with 85 tackles (44)...Had three sacks for minus-21 yards and seven stops for losses of 30 yards...Credited with three quarterback pressures and recovered a fumble...Deflected seven passes and gained 20 yards on an interception return...In 2004, All-Western Athletic Conference first team pick by The NFL Draft Report, adding second team honors from the league's media and coaches... Ranked third on the team with 62 tackles (48)...Second in the WAC with eight sacks for minus-59 yards (fourth-best season total in school history)...Collected 14 stops for losses of 74 yards, the ninth-best season total in UTEP annals...Also caused three fumbles, recovered two others, intercepted two passes and deflected four others... As sophomore in 2003, started 11 games at weakside linebacker and finished second on the team, collecting a career-high 118 tackles (67) with two sacks and 11.5 stops behind the line of scrimmage...Also returned an interception 56 yards for a touchdown and deflected a pass...Played in 11 games at weakside linebacker in 2002 as a redshirt freshman and started four times, recording 31 tackles (23) with two stops for losses and a pass break-up...Recovered a fumble that he returned 54 yards for a touchdown to earn The Sporting News All-Western Athletic Conference freshman honors ...Communications major.

**PERSONAL:** All-District honorable mention at Estacado High in Lubbock, Texas, adding all-city honors as a senior...Named team's Outstanding Defensive Back after registering 100 tackles and two interceptions his senior year as a strong safety...Also lettered in track and was a member of the National Honor Society...Father, Thomas Sr., was an All-American at Texas Tech who went on to play in NFL for the Kansas City Chiefs and St. Louis Cardinals...Cousin, Terry Ellis, is a member of the singing group, En Vogue.



# MICHAEL HUFF

24 DB

BORN: 3/6/83


6-1 205

**COLLEGE: TEXAS** 

Raiders 1st round pick in 2006 (7th player taken)

**COLLEGE:** The first player in University of Texas history to win the Thorpe Award, given to the nation's top defensive back...Started 50 of 51 games during his career...In 51 games with the Longhorns, registered 318 tackles (191 solos) with two sacks for minus-18 yards and 26 stops for losses of 75 yards...Recovered three fumbles for 21 yards with a touchdown and also caused six fumbles...Set school career record with four interceptions returned for touchdowns, topping the previous mark of three...Only player to return two interceptions for scores in a season twice (2002-03)...His 162 yards on interception returns rank fifth on the Longhorns all-time list...Ranks fourth in school history with three blocked kicks and his 44 pass deflections rank sixth in Texas annals...First team All-American by The NFL Draft Report, American Football Coaches Association, Associated Press, Football Writers Association of America, The Sporting News and the Walter Camp Football Foundation...Started every game at strong safety as a senior while helping Longhorns to the National title and led a secondary that ranked fifth in the nation in pass defense (155.9 vpg) and second in lowest pass efficiency (91.3 rating)...Ranked second on the squad with 109 tackles (53) in 2005, including two sacks and 10 stops behind the line of scrimmage...Recovered two fumbles, returning one for a touchdown and also caused four fumbles...Picked off two passes, deflected 14 others and blocked a kick... As a junior, consensus All-Big 12 Conference choice after starting every game at strong safety in 2004...Posted 73 tackles (50) with 14 pass deflections and a pair of interceptions...In 2003 as a sophomore, saw action at cornerback while lining up mostly at strong safety and totaled 66 tackles (45) with four stops for losses...Blocked two kicks, batted away six passes and also intercepted two others... Freshman All-American third team pick after starting every game as a redshirt freshman, lining up at strong safety in 10 contests and at cornerback in three others...Recorded 70 tackles (43) while his 10 stops behind the line of scrimmage was the fifth-best season total by a Texas freshman (four ahead of him were all defensive linemen)...Also had two interceptions and 10 pass deflections...Also competed in track for the Longhorns as sprinter and member of the sprint relay teams...Youth and Community Services major.

**PERSONAL:** Excelled as a safety, cornerback and wide receiver during his three-year career at Nimitz High School in Irving, Texas...Recorded 238 tackles and returned three of his nine interceptions for scores during his final two seasons...Posted 127 tackles and five interceptions (two returned for scores) as a senior...Registered a career-high 18 tackles and an interception against South Grand Prairie High and also scored on a 69-yard run and a 40-yard catch in that contest...Collected 111 tackles and four interceptions (one returned for a touchdown) as a junior and had 12 receptions for 220 yards as a sophomore receiver...Was also a four-year letterman in track and finished seventh in the 100 meters (10.46) at the 2000 USATF Junior Nationals...Brother, Marcus King, plays at the University of Missouri while another brother, Terrence Holmes, played at Texas Southern.



# KEVIN McMAHAN 5 WF

BORN: 3/2/83

6-2

200

**COLLEGE: MAINE** 

Raiders 7th round pick in 2006 (255th player taken)

**COLLEGE:** Earned third team All-Atlantic 10 honors as a senior after seeing action in all 11 games with nine starts...Ranked 21st nationally in receiving yards (81.2), 35th in receptions (5.4) and 48th nationally in scoring per game (7.1)...Ranked eighth in the Atlantic 10 in receptions and fifth in receiving yards per game as well as sixth in scoring...Set single-season career highs in receptions (59), receiving yards (893) and touchdowns (13)...Finished eighth in school history for career receiving yards with 1,995...Caught at least four passes in nine games, including five with at least six...Had at least 70 yards receiving in eight games...Caught at least one touchdown pass in eight games, including the first four of the season...Caught multiple touchdown passes in three of the final five games of the season...Hauled in seven receptions for 93 yards, including a 52-yard touchdown reception at Nebraska (9/3)...Made four catches for 87 vards and a touchdown vs. William Penn (9/10)...Totaled 117 yards and a touchdown on seven receptions against Richmond (9/17)...Hauled in six balls for a career-high 180 yards and a pair of touchdowns vs. Massachusetts (10/22)...Caught four passes for 70 yards and two touchdowns against Delaware (10/29)...Caught five passes for 79 yards and recorded a school record for most touchdown receptions in a single game with four against New Hampshire (11/19)...As a junior, saw action in eight games, including three starts at tight end/H-back...Caught 14 passes for 161 yards and three touchdowns...His 11.5 average per catch tied for third best on the team...Led the team with 108 punt return yards on 13 opportunities for an 8.3 average...Also returned four kickoffs for 38 yards (9.5 avg.)...His 18 points scored were sixth on the squad...Caught four passes for 35 yards, including a five-yard touchdown, also returned five punts for 63 yards (12.6), including a season-long 38vard return vs. Northern Colorado (9/11)...Caught the game-winning touchdown pass (17 yards) in 9-7 victory at Mississippi State (9/18)...Caught a season-long 46-yard pass at Massachusetts (10/30)...In 2003, played in all 11 games and scored five touchdowns on 36 catches for 598 yards ... His 598 yards ranked second on the team...Had two receptions for 81 yards, including a long of 48, against Richmond (10/4)...Posted a four catch, 117-yard game with a long of 47 yards at Morgan State (11/8)...Had a career day at New Hampshire (11/22) as he caught 11 passes for 190 yards and three touchdowns...His three touchdowns tied the school record for touchdowns in a game...Played in all 14 games as a true freshman in 2002... Third in total receiving yards with 343, averaging 26.4 yards per game ... His 16.3 yards per catch was tops among Black Bear wideouts...Fourth in total receptions with 21... Had a pair of 100yard receiving games, including a season-high 125 yards and two TDs on five receptions at Richmond (11/16)...Pulled in seven receptions for 103 yards and one touchdown against Delaware (11/9)...Had Maine's lone touchdown in its NCAA I-AA quarterfinal loss at Georgia Southern (12/7)...Business major.

**PERSONAL:** Played wide receiver at Aquinas Institute in hometown of Rochester, N.Y...Finished his career with 748 yards and 13 touchdowns on 37 receptions...Helped lead Aquinas to a state title and was named MVP of the championship game...All-state and all-city selection...Aquinas' Student-Athlete of the Year...Recipient of the team's "Go-To Player" Award.



# PAUL MCQUISTAN 79 G

BORN: 4/30/83

6-6

315

**COLLEGE: WEBER STATE** 

Raiders 3rd round pick in 2006 (69th player taken)

COLLEGE: Started his final 42 games at left tackle...As a senior in 2005, American Football Coaches Association, Sports Network and The NFL Draft Report All-American first team selection...All-Big Sky Conference first team choice...Started all year at left offensive tackle, helping the offense average 372.8 yards per game, an improvement of 65.2 yards from the previous season...Credited with 60 knockdowns and eight touchdown-resulting blocks...All-Big Sky honorable mention in 2004, helping the offense average 307.6 yards per game...Started all year at left tackle as a junior and made 44 knockdowns with five touchdown-resulting blocks...As a sophomore, All-Big Sky Conference honorable mention...Started every game at left offensive tackle, helping the team lead the conference in rushing yards per game (203.2) and rank fourth in total offense (372.9)...Helped tailback Nick Chournos rush for a WSU season-best 1,649 yards...Took over left tackle duties in the season's third game as redshirt freshman...Part of an offensive line that allowed only 26 sacks as the team averaged 358.8 yards per game...Geography major.

**PERSONAL:** Attended Lebanon High School in Oregon...Second team All-Valley League selection as an offensive lineman...Added all-league honorable mention as a defensive lineman...Twin brother, Pat, was a teammate at Weber State (2001-05), starting alongside Paul at left offensive guard...His brother was also selected in 2006 NFL Draft by Dallas in the seventh round.



# CHRIS MORRIS

61

BORN: 2/22/83 6-4

305

**COLLEGE: MICHIGAN STATE** 

Raiders 7th round pick in 2006 (214th player taken)

**COLLEGE:** Three-year starter for the Spartans...Recorded 186 career knockdown blocks and allowed only one sack over his final two college seasons...Four-time Academic All-District IV selection...As a senior, helped Michigan State rank fifth in the nation in total offense in 2005, gaining 497.27 yards per game...Honorable mention All-Big Ten selection as a junior. . .Started all 12 games at center in 2004, scoring 90 percent or better in 11 contests . . . Produced a career-best 80 pancake blocks and was mainstay on an offensive line that helped produce a rushing attack that ranked second in the Big Ten and No. 10 in the NCAA, averaging 238.5 yards per game. . . Did not allow a sack in nearly 400 passing plays. . . Posted a 96 percent grade vs. Hawaii in the season finale, including six pancakes, as the Spartans gained 598 total yards . . . Graded 98 percent vs. Wisconsin, including nine pancakes, while helping

MSU amass 430 yards on the ground . . . Scored 96 percent vs. Michigan, including a career-best 15 pancakes, as the Spartans rushed for 368 yards and four touchdowns ... Graded 98 percent against Minnesota, Iowa and Central Michigan. . . Played a near-perfect game vs. Illinois, grading out 99 percent with nine pancakes . . . Also produced double-digit pancakes vs. Indiana (11)...Also saw action on special teams as the short snapper...Started all 13 games at center in 2003 . . . Graded out 90 percent or better in 10 of 12 regular season games . . . Ranked second on the team in pancake blocks with 46 . . . Produced his top grade of the 2003 season vs. Illinois, scoring 98 percent while recording seven pancakes . . . Graded 96 percent vs. Penn State, including three knockdowns. . . Scored 95 percent vs. Notre Dame (seven pancakes), Minnesota and Michigan...Saw action in the first nine games of the 2002 season and played 86.5 minutes as a redshirt freshman . . . Graded out 90 percent or better in all nine games . . . Produced a perfect score (100 percent) vs. Notre Dame...Also posted high marks vs. Michigan and Eastern Michigan, scoring 97 percent in each game . . . Credited with 11 pancakes, including three vs. lowa and Northwestern...Finance major.

**PERSONAL:** Three-year starter at center and defensive tackle at Bedford Senior High School in Temperance, Mich....PrepStar All-American, first team all-state selection...Recorded 42 tackles as a senior, including nine for losses with five sacks ...Ranked among the Midwest's top 80 prospects (No. 79) . . .Rated among the state's top players by The Detroit News (No. 11), Detroit Free Press (No. 17) and Lansing State Journal (No. 21)...Two-year starter on the basketball team.

# ROOKIE, FIRST-YEAR FREE AGENTS

### JAYSON BOYD

**7** wr

BORN: 9/29/83 6-4 20 TEXAS-EL PASO

**COLLEGE:** One-year letter winner at UTEP...Second team All-WAC wide receiver...Led team with 42 receptions and was No. 2 in yards (560)...Also caught five touchdowns and completed two passes in 12 games...Played at Oregon State in 2002 and caught 10 passes for 169 yards and a touchdown...Was a redshirt freshman at OSU and gained 11 yards in three carries...Majored in Sociology.

**PERSONAL:** Born in Riverside, Calif. and chosen first team All-CIF, all-league and all-county as junior and senior at John W. North High in his hometown...Caught 95 passes for 1,439 yards...Scored 11 touchdowns, three on punt returns...All-CIF and all-county in track and field...Father, Jeff Boyd, is a member of the Canadian Football League Hall of Fame.

### RICKY BROWN

**41** LB

BORN: 12/27/83 6-2 235 BOSTON COLLEGE

**COLLEGE:** As a senior, had 69 solo tackles and 42 assists...Led the team with 81 tackles in 2004, with four tackles for loss of seven yards...Registered two quarterback hurries, forced two fumbles, had three fumble recoveries and broke up a pass...Moved from outside to middle linebacker in spring 2003...Made Big East All-Freshman Team ...Majored in Finance.

**PERSONAL:** Two-time all-city and All-Greater Catholic League first team at Elder High in hometown of Cincinnati...Logged 176 tackles (21 for loss), nine sacks and five fum-

bles...Returned one kickoff 84 yards for a touchdown...Set Elder High record for career kickoff returns (23) and kickoff return average (26.7)...Captain on football and track teams as a senior...Participated in track and field and chosen MVP sprinter in junior and senior years.

## **WILLIAM BUCHANON**

**13** wr

BORN: 4/5/83 6-3 190 SOUTHERN CALIFORNIA

**COLLEGE:** Played cornerback and wide receiver...In 11 games as a senior, had an interception...In 2004, was a reserve wide receiver and had four catches for 15 yards in 12 games...Began 2003 as a backup cornerback, but was switched to backup wide receiver by mid-season...Had three tackles and an interception in seven games...Started three games in secondary as sophomore and had 19 tackles...African American Studies major.

**HIGH SCHOOL:** Earned numerous All-American honors as a senior at Oceanside (Calif.) High...Caught 90-plus passes for 1,621 yards and 15 TDs and added five interceptions (one TD)...Had 30 receptions for 553 yards (18.4 avg.) and five TDs in 2000...As a junior in 1999, caught 24 passes for 553 yards (23.0) and five TDs as Oceanside won the CIF San Diego Section Division II title...Lettered in track and field as a sprinter, long and triple jumper...Father, Willie, was an All-American cornerback at San Diego State and played 11 years in the NFL with Green Bay and San Diego.

### **DENNIS DAVIS**

**4** CB

BORN: 11/24/82 5-10 190 GEORGIA TECH

**COLLEGE:** Played cornerback at Georgia Tech...Had 72 tackles with 4.5 for loss, including one half-sack...Recorded four interceptions and broke up nine passes...Limited to three games in 2004 after suffering season-ending shoulder injury...All-Atlantic Coast Conference in track...Majored in Management.

**PERSONAL:** All-state cornerback at Edgewood High in hometown of Sicklerville, N.J. ...South Jersey Defensive Player of the Year...No. 5 in New Jersey state prep ranks with 24 touchdowns (17 rushing and seven receiving)...Had 1,400 total yards as receiver, running back and kick returner...Additional stats included six interceptions and six pass breakups...State champion in the 100 meters in 1999...Two-time South Jersey Sprinter of the Year.

### TIM DUNCAN

**5** к

BORN: 6/12/79 6-1 215 OKLAHOMA

**PRO:** Spent Spring 2006 playing in NFL Europe for the Cologne Centurions...Went 3-for-3 on PATs and 3-for-8 on FGs (15 points)...Inactive for the 2005 NFL season...Signed by Philadelphia in 2004 as a reserve...In 2003, played in six games for Arizona...Signed as a rookie free agent with the Cardinals in 2002, released prior to start of regular season.

**COLLEGE:** Holds Oklahoma's record for field goals (46), including a long of 48 ...Played on Oklahoma's 2000 national championship team that went undefeated and won the 2001 Orange Bowl over Florida State...All-Big 12 Honorable Mention.

**PERSONAL:** Attended Clinton High School in Oklahoma and competed in football, basketball, soccer, track and tennis...Played punter, receiver and defensive back for Clinton, helping his team to an undefeated season and a state championship.

## HIRAM EUGENE

**31** s

BORN: 11/24/80 6-2 200 LOUISIANA TECH

**PRO:** Played in NFL Europe in 2006 with the Berlin Thunder as defensive back and on special teams...On Raiders practice squad in 2005 after joining the Silver and Black following start of the regular season.

**COLLEGE:** Recorded 29 tackles with a sack in 12 games as a senior at Louisiana Tech...Played two years at Pearl River Community College...Named second team All-South Division of the Mississippi Junior Colleges in 2002...Helped lead Pearl River to the 2002 South Division Championship.

**PERSONAL:** Lettered three years at Jeanerette High in Louisiana...Earned all-district and all-state honors in 1997 and 1999 at free safety and wide receiver...Was all-state in basketball and track and field (high jump and long jump) in 1999.

## **RICK GATEWOOD**

**15** wr

BORN: 8/3/83 5-11 195 MONTANA STATE

**COLLEGE:** Two-time first team All-Big Sky Conference...Had 131 catches for 1,759 yards (among school's top five) and 13 touchdowns in just 18 games...Named Big Sky Newcomer of the Year in 2004 after catching 64 passes for 995 yards, the fourth-best single season mark in school history, and scored eight touchdowns...Redshirted in 2003...Transferred from Contra Costa College after earning first team all-conference honors...Caught 76 passes for 1,330 yards and 15 touchdowns at Contra Costa College.

**PERSONAL:** Voted all-state and all-conference receiver as a junior and senior at El Cerrito High in the Bay Area...Gained 1,455 receiving yards during his senior year...As a junior, caught 33 passes for 665 yards and eight touchdowns.

### **JEFF GREEN**

95 DE

BORN: 11/3/80 6-2 245 FLORIDA A&M

**PRO:** Spent Spring 2006 playing for the Berlin Thunder of NFL Europe...Had 13 tackles (10 unassisted), one sack and two passes defensed...Originally signed as a free agent by the Raiders in 2005.

**COLLEGE:** Earned all-conference honors at Florida A&M...Also was Defensive Player of the Year and team captain...Ended career with 175 tackles (81 solos), plus 39 tackles for loss, 12 sacks and 78 pass pressures...All-Mid-Eastern Athletic Conference in 2002, when he had 54 tackles, 23 for loss, with seven sacks...Psychology major.

**PERSONAL:** Attended Cairo (Ga.) High School, lettering in football...All-district and all-region selection in football as a senior.

### **KEVIN HUNTLEY**

94 DE

BORN: 4/8/82 6-7 270 KANSAS STATE

**COLLEGE:** As a senior in 2004, recorded 31 total tackles, three sacks and a fumble recovery in nine games...Missed a portion of the season due to injury...Played in all

15 games in 2003 and recorded 27 tackles...Tied for team lead in fumble recoveries and ranked third in sacks...Also recorded two pass break-ups and one QB hurry...Two-year starter at Valley Forge Military College...Earned the Overachiever Award as top defensive scout squad player during his redshirt season in 2002...Had 10.5 sacks, 42 tackles and three forced fumbles in his sophomore season in 2001...Had four sacks and 30 tackles as a freshman...Social Sciences major.

**PERSONAL:** Attended Archbishop Carroll High School, where he was second team All-WCAC as a senior...Finished high school career with 15 sacks, including eight as a senior.

### DAVID KIMBALL

1 K

BORN: 1/13/82 6-1 205 PENN STATE

**PRO:** Played this spring for the Frankfurt Galaxy in NFL Europe...Led team in scoring with 64 points (16-for-16 on PATs and 16-for-26 on FGs)...Seventh round pick by Indianapolis in 2004...Released by the Colts and signed with the N.Y. Giants in 2004...Released prior to season opener.

**COLLEGE:** Four-year performer...Was 2-for-8 on field goals, 10-for-12 on PATs and had 217 kickoffs for 130 touchbacks...As senior, converted on 2 of 3 field goals and was 4-for-4 on PATs...Recreation and Park Management major

**PERSONAL:** Attended State College Area High in Pennsylvania...Lone kicker on Parade All-American squad as senior and added all-state honors...In final year, he was 10-for-15 in field goals and 43 of 46 on PATs while hitting 51 touchbacks in 71 attempts.

## J.R. LEMON

35 RB

BORN: 6/6/83 6-1 225 STANFORD

COLLEGE: Totaled 1,214 yards on 317 carries...Scored 13 rushing touchdowns to tie for ninth all-time...Also scored two receiving TDs...Posted three, 100-yard and two,150-yard rushing games...Had 244 yards rushing as a senior and added 15 catches for two TDs...Led 2004 team with 440 yards rushing, six touchdowns and 13 receptions...Had career-high 162 yards rushing and three touchdowns against Washington...Against USC, raced 82 yards for a touchdown (tied for the sixth-longest TD run in Stanford history)...Led 2003 team with four rushing touchdowns...Set career best with 34 carries for 151 yards and two touchdowns against Arizona State...In 2003 Big Game vs. Cal, gained 84 yards on 17 carries and received the Frank Rehm Award as the most outstanding back in the Big Game...Management Science and Engineering major.

**PERSONAL:** Earned national honors as one of the top running backs in the country as a senior at Sandy Creek High in hometown of Fayetteville, Ga.

### JABARI LEVEY

**72** т

BORN: 7/16/84 6-6 315 SOUTH CAROLINA

**COLLEGE**: Four-year letterman at South Carolina...In 2005, co-winner of team's Outstanding Offensive Lineman Award after starting at left tackle in all 11 games...Started seven games while seeing action in all 11 games as a

sophomore and played as a reserve on the offensive line as a true freshman...Hotel, Restaurant and Tourism Management major.

**PERSONAL**: Highly rated offensive lineman following stellar career at Berkeley High in Moncks Corner, S.C....Played in the Shrine Bowl.

### JOHN MADSEN

**10** WR

BORN: 5/9/83 6-5 220 UTAH

**COLLEGE**: Three-year letterman...As a senior, had 55 catches for 672 yards and six touchdowns in nine starts...As a junior, played in all 12 games, started nine, and had 27 catches for 377 yards and five touchdowns...Hauled in career-long 58-yard reception vs. San Diego State...Played in all 12 games as a sophomore and started against Colorado State and San Diego State...Played football at Snow College in 2002, which was ranked 16th in the nation...Economics major.

**PERSONAL**: Did not play high school football...Lettered in baseball and basketball at Hunter High School in West Valley City, Utah.

### **DEREK MILLER**

46 TE

BORN: 6/10/83 6-7 270 MARYLAND

**COLLEGE**: Four-year letterman...Played in all 11 games as senior, seeing action on offense and special teams...Started all 11 games as a junior and had one reception for seven yards...Played in all 13 games as a sophomore, starting one when the Terps opened in a two-tight end formation...Finished the season with two receptions for 10 yards and a touchdown...As redshirt freshman, played in all 14 games and had two receptions for 10 yards and a touchdown...Criminology and Criminal Justice major.

**PERSONAL**: Played tight end and defensive end as a senior at Boiling Springs (Pa.) High...Helped his team allow just 9.6 points per game on defense in 2000...Totaled 123 tackles (51 solos) and 21 sacks...Also caught 25 passes for 423 yards and five touchdowns...Set school career records by a tight end for receptions, receiving yards and touchdowns...Was school's first Division I football signee and helped team to the district playoffs and a 9-1 overall record in 2000...Named to the All-Sentinel All-Star team as a tight end/defensive end...Three-way first team All-Mid-Penn League selection, earning recognition as a tight end, defensive end and place kicker...Also named second team all-league as a punter...Team Most Valuable Player as a senior...Also lettered in baseball.

### JAVON NANTON

**74** DE

BORN: 1/25/83 6-3 250 MIAMI

**COLLEGE**: Led Miami in sacks as a senior and sophomore...Led Miami with 6.5 sacks as a senior while totaling 20 tackles...Added 10.5 tackles for loss...Totaled 22 tackles (four for loss), 10 QB pressures, two sacks and two forced fumbles as a junior...Made three starts and played in all 13 games as a sophomore...Recorded 22

tackles (16 solos)...Led the team in sacks with eight (53 yards)...Former walk-on track athlete who was awarded a scholarship at the end of 2003 spring practice... Liberal Arts major.

**PERSONAL:** As a senior at Miami Springs (Fla.) High, was team's Most Valuable Player...Played in the Miami-Dade vs. Broward All-Star Game...Made 85 tackles and 22 sacks as a senior...Caused five fumbles and recovered four as a senior.

## **ALVIN NNABUIFE**

**37** s

BORN: 4/3/83 6-1 205 SMU

**COLLEGE**: Recorded 53 total tackles as senior and tied for first on the team with four interceptions for a team-high 119 return yards...Team's Defensive MVP as a junior after leading the squad with 80 tackles, four for loss...Tied an NCAA record with two fumble returns for a touchdown against Nevada — one return went for 95 yards...Had a team season-high 17 tackles at Rice...Also recorded double-digit tackle games at Boise State (12) and UTEP (10)...Started 10 games, seven at safety and three at line-backer...Saw action in all 12 games, starting 11 at free safety as a sophomore and recorded 71 tackles...As a freshman, recorded 12 tackles and a half-sack...Psychology major.

**PERSONAL**: Born in Houston...Earned first team All-District 20-5A honors following his senior year at Elkins High in Missouri City, Texas...In 2000, recorded 82 tackles and six passes broken up...Two-year letter winner in football and was a three-year letterman in track as a sprinter...Cousin, Chike Ozumba, was a defensive tackle at Oklahoma.

## **GLENN PAKULAK**

**3** P

BORN: 4/9/80 6-3 220 KENTUCKY

**PRO:** Signed by Raiders during offseason and spent spring 2006 with Amsterdam Admirals in NFL Europe...Had 34 punts for 1,430 yards...Averaged 42.1 yards a punt with a long of 59...Previously signed by Atlanta (2004), Pittsburgh (2003) and Seattle (2002).

**COLLEGE:** All-SEC first team selection in his senior year (2002) at the University of Kentucky...Named a 2001 third team All-American as a junior by Football News and All-SEC second team by SEC coaches...Led the SEC and ranked sixth nationally by averaging 47 yards per punt a sophomore...Majored in Kinesiology.

**PERSONAL**: Two-year starter as a kicker, punter, linebacker and receiver at East High School in Lapper, Mich....Awarded all-league honors at receiver and linebacker...Three-year performer in basketball and baseball.

## REGGIE ROBERTSON

17 QB

BORN: 1/28/82 6-2 200 CALIFORNIA

**PRO:** Spent spring 2006 playing for the Amsterdam Admirals in NFL Europe...Completed 25 of 54 passes for 311 yards...Passed for two touchdowns, including a 62-yard strike, his longest pass of the season.

**COLLEGE:** Recorded 1,280 passing yards, completing 101 of 172 attempts for the University of California...Also had 12 touchdown passes...Threw for 121 yards and one touchdown as senior in 2004...Started first four games in 2003 and finished the season with a 62.6 completion percentage, plus 797 yards and nine touchdowns...Ranked second in the Pac-10 with a 154.2 passer rating as a junior...In same year, led Cal's triple-overtime rally against USC...Second-string QB in sophomore and redshirt freshman seasons...Majored in American Studies.

**PERSONAL**: Set four city passing records at Sahuaro High School in Tucson, Ariz., and threw for 7,106 career yards, second in Arizona history...Set city records for single-season touchdown passes with 34 and career touchdown passes with 77.

## **KENT SMITH**

14 QB

BORN: 9/5/83 6-5 215 CENTRAL MICHIGAN

COLLEGE: Two-year starter at quarterback...Passed for 2,799 yards with 16 touchdowns as a senior...Ranked second on team in rushing with 157 yards and seven scores...Led team in total offense as a senior with a 294.7-yard average per contest...As a junior, started 10 games and ranked sixth in the MAC and 35th nationally in total offense with 239.5 yards per game...Completed 56.5 percent of passes, going 188-for-333 with 2,284 yards...Tossed 16 TDs, had eight interceptions and rushed for 10 TDs...MAC West Division "Offensive Player of the Week" after completing 21 of 39 passes for 205 yards and a TD and running for a career-high 72 yards and a score in a comeback win over rival Western Michigan (10/30/04)...Didn't see action in 2003 after playing in four games as redshirt freshman in 2001 with one start...Entrepreneurship major.

**PERSONAL**: Earned three letters in football and three in basketball at Start High in Toledo, Ohio...All-conference, all-district and honorable mention all-state in football...Set school record with 3,071 yards passing...Northwest Ohio Offensive Player of the Year...All-city and all-district in basketball.

## **BURL TOLER**

**4** wr

BORN: 4/7/83 6-2 185 CALIFORNIA

**COLLEGE**: A former walk-on, emerged as the second leading receiver during his senior season...Finished with 61 catches, 795 yards and three touchdowns...Caught 48 passes for 609 yards and started 10 of 14 games in 2003...Also caught seven passes for 104 yards against UCLA (10/18/03).

**PERSONAL**: Three-year starter for Bishop O'Dowd High in Oakland...Team won league title in his sophomore and junior years and captured the NCS Championship during his sophomore campaign...Earned first team all-league on offense and defense as a senior in 2000...Lettered in track for four years and attended the League of Champions meet in his final three years...Father, Burl Jr., also a walk-on at Cal, was a two-year starter at linebacker in the mid-1970s...Grandfather, Burl Toler, was an All-American at USF in 1951 and later became the NFL's first African-American game official...Prep teammate of Raiders linebacker Kirk Morrison.

## **ZACH TUIASOSOPO**

**45** RB

BORN: 12/19/81 6-2 245 WASHINGTON

**PRO**: Entered NFL as undrafted rookie free agent with Pittsburgh...Spent training camp and preseason with Steelers, released prior to season opener...Was on Steelers practice squad before joining Raiders practice squad late in the 2005 season.

**COLLEGE**: Three-year starter who moved from linebacker to fullback (2002)...Totaled 305 rushing yards on 98 carries...Team captain as a senior in 2004...Named as the nation's best fullback by The Sporting News College Preview...Pac-10 preseason All-Conference selection and recognized as the "best blocking back" in the conference.

**PERSONAL**: Starred for Woodinville High School in football and baseball... Rushed for 1,055 yards and recorded 44 total tackles and seven sacks in 1999...Also recorded 16 career sacks...Named to the Seattle Times all-state team at defensive end...Two-time Woodinville Defensive Player of the Year...All-Eastside selection at defensive end in 1998 and an all-King County selection at tight end and defensive end...Selected to the Eastside Journal's All-Eastside team at defensive tackle...Older brother Marques is a quarterback for the Raiders.

## RAYMOND WASHINGTON

**29** CB

BORN: 6/2/83 6-0 210 FRESNO STATE

**COLLEGE**: Four-year letterman at Fresno State...Totaled 92 tackles in four college seasons...As a senior, recorded 27 tackles after recording 13 as a junior...Posted career high in tackles as a sophomore with 36 and added two interceptions...Posted 16 tackles as a redshirt freshman.

**PERSONAL**: First team All-CIF and all-league defensive back at Long Beach Poly High...Also played running back as a senior for an undefeated (14-0) squad ranked second in the nation by USA Today...High school teammate of Raiders rookie Darnell Bing.

## **TIMI WUSU**

**43** LB

BORN: 6/10/83 6-3 220 STANFORD

**COLLEGE:** Totaled 47 tackles and 2.5 sacks at Stanford...Played free safety, strong safety and outside linebacker...Recorded 24 tackles as a senior and, as a junior, accounted for 20 tackles, including 1.5 sacks and 1.5 tackles for loss...In 2002, earned first letter as a backup free safety and special teams performer...Phil Moffat Award-winner as the team's top Defensive Special Teams Player...Majored in Human Biology.

**PERSONAL:** Palo Alto High's Athlete of the Year as a senior...Started at cornerback for two years and at wide receiver as a senior... Named league Defensive MVP as a senior... Also participated in track and wrestling...Central Coast Section track champion in the 300 intermediate hurdles...Won track All-League honors in the 300 intermediate hurdles, 110 high hurdles and the high jump (6-8).

# 2006 RAIDERS ALPHABETICAL ROSTER

(ALL AGES AS OF JULY 1, 2006)

NO	NAME	POS	нт	WT	(ALL AGE	S AS OF J EXP	ULY	1, 2006) COLLEGE	HOMETOWN	HOW ACQ.
47	Adkisson, James	TE	6-5	230	26	1		South Carolina	St. Louis, MO	FA-'03
83	Anderson, Courtney	ŤĒ	6-6	270	25	3		San Jose State	Richmond, CA	D7-'04
21	Asomugha, Nnamdi	CB	6-2	210	24	4		California	Los Angeles, CA	D1-'03
70	Badger, Brad	G	6-4	320	31	10		Stanford	Corvallis, OR	UFA-'02 MIN
59	Bing, Darnell	LB	6-2	230	21	R		Southern California	Long Beach, CA	D4-'06
67 7	Boothe, Kevin	G WR	6-5 6-4	315 200	22 22	R R		Cornell Texas-El Paso	Plantation, FL Riverside, CA	D6-'06 FA-'06
91	Boyd, Jayson Brayton, Tyler	DE	6-6	280	26	4		Colorado	Pasco, WA	D1-'03
2	Brooks, Aaron Brown, Ricky	QB	6-4	220	30	8		Virginia	Newport News, VA	FA-'06
41	Brown, Ricky	LB	6-2	235	22	R		Boston College	Cincinnati, OH	FA-'06
13	Buchanon, Will	WR	6-3	190	23	R		USC	Oceanside, CA	FA-'06
56	Burgess, Derrick	DE	6-2 5-10	260	27 23	6		Mississippi Poice State	Greenbelt, MD	UFA-'05 PHI
23 55	Carr, Chris Clark, Danny	CB LB	6-2	180 245	29	2 7		Boise State Illinois	Reno, NV Blue Island, IL	FA-'05 UFA-'04 JAX
40	Cooper, Jarrod	S	6-1	215	28	6		Kansas State	Pearland, TX	FA-'04
32	Crockett, Zack	RB	6-2	240	33	12		Florida State	Pompano Beach, FL	UFA-'99 JAX
89	Curry, Ronald Davis, Dennis	WR	6-2	210	27	5		North Carolina	Hampton, VA	D7-'02
4 5	Davis, Dennis	CB K	5-10 6-1	190 215	23 27	R 1		Georgia Tech Oklahoma	Sicklerville, NJ	FA-'06 FA-'06
50	Duncan, Tim Ekejiuba, Isaiah	LB	6-4	240	24	2		Virginia	Clinton, OK Somerset, NJ	FA-'05
31	Eugene, Hiram	S	6-2	200	25	ī		Louisiana Tech	Jeanerette, LA	FA-'06
25	Fargas, Justin	RB	6-1	220	26	4		Southern California	Sherman Oaks, CA	D3-'03
49	Foschi, John Paul	RB	6-4	270	24	2		Georgia Tech	Atlanta, GA	FA-'05
82 85	Francis, Carlos Gabriel, Doug	WR WR	5-10 6-2	190 215	25 25	3 4		Texas Tech Central Florida	Fort Worth, TX Orlando, FL	D4-'04 D5-'03
76	Gallery, Robert	VV T	6-7	325	25	3		lowa	Masonville, IA	D1-'04
69	Garmon, Kelvin	Ġ	6-2	350	29	3 7 R		Baylor	Fort Worth, TX	FA-'06
15	Gatewood, Rick	WR	5-11	190	22			Montana State	El Cerrito, CA	FA-'06
36	Gibson, Derrick	S	6-2	215	27	6		Florida State	Miami, FL	D1-'01
28	Green, DeJuan	RB	5-11	205	26	1		South Florida	Jacksonville, FL	FA-'04
95 64	Green, Jeff Grove, Jake	DE C	6-2 6-4	245 300	25 26	1 3		Florida A&M Virginia Tech	Cairo, GA Forest, VA	FA-'06 D2-'04
33	Hall, Joe	RB	6-2	280	26	2		Kansas State	Lakewood, CA	FA-'06
98	Hamilton, Bobby	DE	6-5	285	34	12		Southern Mississippi	Columbus, MS	UFA-'04 NE
77	Hawthorne, Anttaj	DT	6-3	310	24	2 R		Wisconsin	New Haven, CT	D6a-'05
53	Howard, Thomas	LB	6-3 6-1	240	22	R		Texas-El Paso	Lubbock, TX	D2-'06
24 71	Huff, Michael Hulsey ,Corey	CB/S G	6-4	205 325	23 28	R 5		Texas Clemson	Irving, TX Gainesville, GA	D1-'06 FA-'04
94	Huntley, Kevin	DE	6-7	270	24	1		Kansas State	Washington D.C.	FA-'06
96	Irons, Grant	LB	6-6	285	26	5		Notre Dame	The Woodlands, TX	FA-'03
11	Janikowski, Sebastian	K	6-2	250	28	7		Florida State	Daytona Beach, FL	D1-'00
51	Johnstone, Lance	DE	6-5	250	33	11		Temple	Philadelphia, PA	UFA-'06
34 93	Jordan, LaMont	RB DT	5-10 6-6	230 300	27 25	6 3		Maryland Mississippi State	Suitland, MD Jackson, MS	UFA-'05 NYJ FA-'04
1	Kelly, Tommy Kimball David	- K	6-1	205	23			Mississippi State Penn State	State College, PA	FA-'06
9	Kimball, David Lechler, Shane	P	6-2	225	29	7		Texas A&M	Sealy, TX	D5-'00
42	Lee, ReShard	RB	5-10	220	25	3		Middle Tennessee State	Brunswick, GA	FA-'06
75	Lekkerkerker, Brad	T	6-7	330	28	1 7 3 2 R		California-Davis	Chino, CA	FA-'04
35 72	Lemon, J.R. Levey, Jabari	RB T	6-1 6-6	225 315	23 21	R R		Stanford South Carolina	Fayetteville, GA Moncks Corner, SC	FA-'06 FA-'06
10	Madsen, John	WR	6-5	220	23	R		Utah	West Valley City UT	FA-'06
5	McMahan, Kevin	WR	6-2	200	23	R		Maine	Rochester, NY	D7b-'06
92	McNeal, Bryant	DE	6-4	250	26	3		Clemson	Swansea, SC	FA-'06
79	McQuistan, Paul	G	6-6	315	23	R R		Weber State	Lebanon, OR	D3-'06
46 97	Miller, Derek Moore, Rashad	TE DT	6-7 6-3	270 325	23 27	H		Maryland Tennessee	Carlisle, PA Huntsville, AL	FA-'06 FA-'06
19	Morant Johnnie	WR	6-4	220	24	3 3 R		Syracuse	Parsippany, NJ	D5-'04
61	Morant , Johnnie Morris, Chris	С	6-4	305	23	Ř		Michigan State	Lambertville, MI	D7a-'06
52	Morrison, Kirk	LB	6-2	240	24	2		San Diego State	Oakland, CA	D3b-'05
18	Moss, Randy	WR	6-4	210	29 23	9 R		Marshall	Rand, WV	TR-'05 MIN
74 37	Nanton, Javon Nnabuife, Alvin	DE S	6-3 6-1	250 205	23	R		Miami (Fla.) SMU	Miami Springs, FL Missouri City, TX	FA-'06 FA-'06
3	Pakulak, Glenn	P	6-3	220	26	ï		Kentucky	Lapeer, MI	FA-'06
38	Poole, Tyrone	CB	5-8	190	34	12 7		Fort Valley State	LaGrange, GA	UFA-'06-NE
84	Porter, Jerry	WR	6-2	220	27	7		West Virginia	Washington, DC	D2-'00
73	Quarshie, Michael	DT	6-2 6-2	295	26	1		Columbia	Helsinki, Finland Culver City, CA	FA-'05
57 88	Riddle, Ryan Rivers, Marcellus	LB TE	6-4	250 250	24 27	2 6		California Oklahoma State	Oklahoma City, OK	D6b-'05 UFA'-06
17	Robertson, Reggie	QB	6-2	200	24	1		California	Tucson, AZ	FA-'06
26	Routt, Stanford	СB	6-1	195	22	2		Houston	Austin, TX	D2-'05
90	Sands, Terdell	DT	6-7	335	26	4		Tenn. Chattanooga	Chattanooga, TN	WA-'03
43	Santiago, O.J.	TE	6-7	265	32	7		Kent State	Toronto, Ont.	FA-'06
99 30	Sapp, Warren Schweigert, Stuart	DT S	6-2 6-2	300 210	33 25	12 3		Miami (Fla.) Purdue	Apopka, FL Saginaw, MI	UFA-'04 TB D3-'04
65	Sims, Barry	Ğ	6-5	300	31	8		Utah	Park City LIT	FA-'99
78	Slaughter, Chad	Т	6-8	340	28	6		Alcorn State	Park City, UT Dallas, TX	FA-'02
39	Smart, Rod	RB	5-11	205	29	6 R		Western Kentucky	Lakeland, FL	UFA-'06-CAR
14	Smith, Kent	QB	6-5	215	22			Central Michigan	Toledo, OH	FA-'06
22 58	Starks, Duane Thomas, Robert	CB LB	5-10 6-0	175 235	32 25	9 5		Miami (Fla.) UCLA	Miami, FL El Centro, CA	FA-'06 FA-'06
4	Toler, Burl	WR	6-2	185	23	Ř		California	Oakland, CA	FA-'06
62	Treu, Adam	С	6-5	300	32	10		Nebraska	Lincoln, NE	D3-'97
8	Tuiasosopo, Marques	QB	6-1	220	27	6		Washington	Woodinville, WA	D2-'01
45	Tuiasosopo, Zach	FB	6-2	245	24	1		Washington	Woodinville,WA	FA-'05
66	Walker, Langston	T QB	6-8 6-6	345 230	26 24	5		California Arizona State	Oakland, CA	D2-'02 D3a-'05
16 75	Walter, Andrew Washington, Donnell	DT	6-6	325	24 25	3		Arizona State Clemson	Grand Junction, CO Beaufort, SC	FA-'06
27	Washington, Fabian	CB	5-11	185	23	5 2 3 2 R		Nebraska	Bradenton, FL	D1-'05
29	Washington, Raymond	CB	6-0	210	23	R		Fresno State	Long Beach, CA	FA-'06
87	Whitted, Alvis	WR	6-0	185	31	9		North Carolina State	Hillsborough, NC	FA-'02
86 54	Williams, Randal	TE LB	6-3 6-5	235 260	28 25	6 4		New Hampshire Fresno State	Bronx, NY	FA-'05 D3-'03
54 20	Williams, Sam Williams, Walter	RB	6-1	215	25 28	4		Grambling State	Clayton, CA Baton Rouge, LA	FA-'06
43	Wusu, Timi	LB	6-3	210	23	Ř		Stanford	Palo Alto, CA	FA-'06

# 2006 RAIDERS NUMERICAL ROSTER

NO	NAME David Kimball	POS K	HT 6-1	WT 205	DOB 1/13/82	EXP	COLLEGE Penn State	HOMETOWN State College PA
2	Aaron Brooks	QB	6-4	220	3/24/76	8	Virginia	State College, PA Newport News, VA
3	Glenn Pakulak	P	6-3	220	4/9/80	1	Kentucky	Lapeer, MI
4	Dennis Davis	CB	5-10	190	11/24/82	R	Georgia Tech	Sicklerville, NJ
4	Burl Toler	WR	6-2	185	4/7/83	R	California	Oakland, CA
5	Tim Duncan	K WR	6-1	215	6/12/79	1	Oklahoma	Clinton, OK
5 7	Kevin McMahan Jayson Boyd	WR	6-2 6-4	200	3/2/83 9/29/83	R R	Maine Texas-El Paso	Rochester, NY Riverside, CA
8	Marques Tuiasosopo	OB	6-1	220	3/22/79	6	Washington	Woodinville, WA
9	Shane Lechler	P	6-2	225	8/7/76	6 7 R 7 R	Texas A&M	Sealy, TX
10	John Madsen	WR	6-5	220	5/9/83	R	Utah	Sealy, TX West Valley City UT
11	Sebastian Janikowski	K	6-2	250	3/2/78	7	Florida State	Daytona Beach, FL
13	Will Buchanon	WR QB	6-3	190	4/5/83	R	USC	Oceanside, CA
14 15	Kent Smith Rick Gatewood	WR	6-5 5-11	215 190	9/5/83 8/3/83	R R	Central Michigan Montana State	Toledo, OH El Cerrito, CA
16	Andrew Walter	QB	6-6	230	5/11/82	2	Arizona State	Grand Junction, CO
17	Reggie Robertson	QB	6-2	200	1/28/82	2	California	Tucson, AZ
18	Randy Moss	WR	6-4	210	2/13/77	9	Marshall	Rand, WV
19	Johnnie Morant	WR	6-4	220	12/7/81	3	Syracuse	Parsippany, NJ
20 21	Walter Williams Nnamdi Asomugha	RB CB	6-1 6-2	215 210	9/8/77 7/6/81	4	Grambling State California	Baton Rouge, LA
22	Duane Starks	CB	5-10	175	5/23/74	9	Miami (Fla.)	Los Angeles, CA Miami, FL
23	Chris Carr	CB	5-10	180	4/30/83	2 R	Boise State	Reno, NV
24	Michael Huff	CB/S	6-1	205	3/6/83	R	Texas	Irving, TX
25	Justin Fargas	RB	6-1	220	1/25/80	4	Southern California	Sherman Oaks, CA
26 27	Stanford Routt	CB CB	6-1	195 185	7/26/83	2	Houston Nebraska	Austin, TX
28	Fabian Washington DeJuan Green	RB	5-11 5-11	205	6/9/83 5/13/80	2	South Florida	Bradenton, FL Jacksonville, FL
29	Raymond Washington	СВ	6-0	210	6/2/83	Ŕ	Fresno State	Long Beach, CA
30	Stuart Schweigert	S	6-1	210	6/21/81	3	Purdue	Saginaw, MI
31	Hiram Eugene	DB	6-2	200	11/24/80	1	Louisiana Tech	Jeanerette, LA
32	Zack Crockett	RB	6-2	240	12/2/72	12	Florida State	Pompano Beach, FL
33 34	Joe Hall LaMont Jordan	RB RB	6-2 5-10	280 230	11/3/79 11/11/78	2 6	Kansas State Maryland	Lakewood, CA Suitland, MD
35	J.R. Lemon	RB	6-1	225	6/6/83	R	Stanford	Fayetteville, GA
36	Derrick Gibson	S	6-2	215	3/22/79	6	Florida State	Miami, FL
37	Alvin Nnabuife	DB	6-1	205	4/3/83	R	SMU	Missouri City, TX
38	Tyrone Poole	DB	5-8	190	2/3/72	12	Fort Valley State	LaGrange, GA Lakeland, FL
39 40	Rod Smart Jarrod Cooper	RB S	5-11 6-1	205 215	1/9/77 3/31/78	6 6	Western Kentucky Kansas State	Lakeland, FL
40	Ricky Brown	I B	6-2	235	12/27/83	R	Boston College	Pearland, TX Cincinnati, OH
42	ReShard Lee	RB	5-10	220	10/12/80	3	Middle Tennessee State	Brunswick, GA
43	O.J. Santiago	TE	6-7	265	3/4/74	3 7	Kent State	Toronto, Ont.
43	Timi Wusu	LB	6-3	210	6/10/83	R	Stanford	Palo Alto, CA
45	Zach Tuiasosopo	FB	6-2	245	12/19/81	1 R	Washington	Woodinville,WA
46 47	Derek Miller James Adkisson	TE TE	6-7 6-5	270 230	6/10/83 1/11/80	1 1	Maryland South Carolina	Carlisle, PA St. Louis, MO
49	John Paul Foschi	RB	6-4	270	5/19/82	2	Georgia Tech	Atlanta, GA
50	Isaiah Ekejiuba	LB	6-4	240	10/5/81	2	Virginia	Somerset, NJ
51	Lance Johnstone	DE	6-5	250	6/11/73	11	Temple	Philadelphia, PA
52	Kirk Morrison	LB	6-2 6-3	240	2/19/82	2 R	San Diego State	Oakland, CA
53 54	Thomas Howard Sam Williams	LB LB	6-3 6-5	240 260	7/14/83 7/28/80	H 4	Texas-El Paso Fresno State	Lubbock, TX Clayton, CA
55	Danny Clark	LB	6-2	245	5/9/77	4	Illinois	Blue Island, IL
56	Derrick Burgess	DE	6-2	260	8/12/78	6 2 5 R	Mississippi	Greenbelt, MD
57	Hyan Hiddle	LB	6-2	250	7/5/81	2	California	Culver City, CA El Centro, CA
58 59	Robert Thomas	LB	6-0	235	7/17/80	5	UCLA	El Centro, CA
61	Darnell Bing Chris Morris	LB	6-2 6-4	305	9/10/84 2/22/83	R	Southern California Michigan State	Long Beach, CA Lambertville, MI
62	Adam Treu	č	6-5	300	6/24/74	10	Nebraska	Lincoln, NE
64	Jake Grove	C C C G T	6-4	300	1/22/80	3	Virginia Tech	Forest, VA
65	Barry Sims	G	6-5	300	12/1/74	8	Utah	Park City, UT
66	Langston Walker	T	6-8	345	9/3/79	5	California	Oakland, CA
67 69	Kevin Boothe Kelvin Garmon	G G	6-5 6-2	315 350	7/5/83 10/26/76	R 7	Cornell Baylor	Plantation, FL Fort Worth, TX
70	Brad Badger	Ğ	6-4	320	1/11/75	10	Stanford	Corvallis, OR
71	Corey Hulsey	G	6-4	325	7/26/77	5	Clemson	Gainesville, GA
72	Jabari Levey	T	6-6	315	7/16/84	R	South Carolina	Moncks Corner, SC
73	Michael Quarshie	DT DE	6-2 6-3	295 250	11/13/79 1/25/83	1 R	Columbia	Helsinki, Finland
74 75	Javon Nanton Brad Lekkerkerker	T	6-3	330	5/8/78	2	Miami (Fla.) California-Davis	Miami Springs, FL Chino, CA
75	Donnell Washington	ĎΤ	6-6	325	2/6/81	3	Clemson	Beaufort, SC
76	Robert Gallery	T .	6-7	325	7/26/80	3	lowa	Masonville, IA
77	Anttaj Hawthorne	DT	6-3	310	11/15/81	2 3 3 2 6	Wisconsin	New Haven, CT
78	Chad Slaughter	T	6-8	340	6/4/78	6	Alcorn State	Dallas, TX
79 82	Paul McQuistan Carlos Francis	G WR	6-6 5-10	315 190	4/30/83 1/3/81	R 3	Weber State Texas Tech	Lebanon, OR Fort Worth, TX
83	Courtney Anderson	TE	6-6	270	11/19/80	3	San Jose State	Richmond, CA
84	Jerry Porter	WR	6-2	220	7/14/78	7	West Virginia	Washington, DC
85	Doug Gabriel	WR	6-2	215	8/27/80	4	Central Florida	Orlando, FL
86	Randal Williams	TE	6-3	235	5/21/78	6	New Hampshire	Bronx, NY
87 88	Alvis Whitted Marcellus Rivers	WR TE	6-0 6-4	185 250	9/4/74 10/26/78	9	North Carolina State Oklahoma State	Hillsborough, NC
88 89	Ronald Curry	WR	6-2	210	10/26/78 5/28/79	6 5	North Carolina	Oklahoma City, OK Hampton, VA
90	Terdell Sands	DT	6-2 6-7	335	10/31/79	4	Tenn. Chattanooga	Chattanooga, TN
91	Tyler Brayton	DE	6-6	280	11/20/79	4	Colorado	Pasco, WA
92	Bryant McNeal	DE	6-4	250	7/13/79	3	Clemson	Swansea, SC
93	Tommy Kelly	DT	6-6	300	12/27/80	3	Mississippi State	Jackson, MS
94 95	Kevin Huntley Jeff Green	DE DE	6-7 6-2	270 245	4/8/82 11/3/80	1	Kansas State Florida A&M	Washington D.C. Cairo, GA
96	Grant Irons	LB	6-6	285	7/7/79	5	Notre Dame	The Woodlands, TX
97	Rashad Moore	DT	6-3	325	3/16/79	3	Tennessee	Huntsville, AL
98	Bobby Hamilton	DE	6-5	285	7/1/71	12	Southern Mississippi	Columbus, MS
99	Warren Sapp	DT	6-2	300	12/19/72	12	Miami (Fla.)	Apopka, FL

# 2005 RAIDERS STATISTICS

	RAIDERS	OPPONENTS
FIRST DOWNS	294	299
Rushing		100
	189	
Penalty	25	34
	85/214/39.7	
4th Down: Made/Att./%	7/14/50.0	3/9/33.3
TOTAL NET YARDS	4951	5292
Avg. Per Game	309.4	330.8
Total Plays	997	1029
Avg. Per Play	5.0	5.1
NET YARDS RUSHING	1369	2049
Avg. Per Game	85.6	128.1
Total Rushes	361	507
NET YARDS PASSING	3582	3243
Avg. Per Game	223.9	202.7
	45/301	
Gross Yards	3883	3481
Attempts/Completions	591/316	486/296
Pct. of Completions	53.5	60.9
Had Intercepted	14	5
PUNTS/AVERAGE	82/45.7	76/41.5
NET PUNTING AVG	37.9	37.8
PENALTIES/YARDS	147/1132	101/825
FUMBLES/BALL LOST	26/9	22/14
TOUCHDOWNS	33	40
Rushing	11	18
	21	
	1	
TIME OF POSSESSION	28:07	31:53
	SCORE BY PERIODS	

SCORE BY PERIODS										
Period	1	2	3	4	OT	Total				
RAIDERS	64	81	48	97	0	290				
Opponents	75	132	84	92	0	383				

			SCORING	ì		
Player	TDR	TDP	<b>TDRt</b>	PAT	FGS	TP
Janikowski	0	0	0	30/30	20/30	90
Jordan	9	2	0	0	0	68
Moss	0	8	0	0	0	48
Porter	0	5	0	0	0	30
Anderson	0	3	0	0	0	18
Gabriel	0	3	0	0	0	18
Collins	1	0	0	0	0	6
Cooper	0	0	1	0	0	6
Crockett	1	0	0	0	0	6
RAIDERS	11	21	1	30/30	20/30	290
OPPONENTS	18	18	4	34/37	35/38	383

2-Point Conversions: RAIDERS 1-3; Opponents 1-3

Safety: RAIDERS 0; Opponents 1

	PASSING											
Player	Atts.	Comp.		Comp%	Yds/ Att	TD	TD%	Sack/ Int	Int%	Lg	Lost	Rtg
Collins Tuiasosopo	565 26	302 14	3759 124	53.5 53.8	6.65 4.77		3.5 3.8	12 2		79 20t	39/261 6/40	77.3 47.6
RAIDERS	591	316	3883	<b>53.5</b>	6.57		3.6	14		<b>79</b>	45/301	76.0
Opponents	486	296	3481	60.9	7.16	18	3.7	5	1.0	78t	36/238	90.7
		RECEIV	ING					KICH	OFF RE	TURN	NS	
Player	No.	Yds.	Avg.	LG	TD	Playe	r	No.	Yds.	Avg.	. LG	TD
Porter	76	942	12.4	49t	5	Carr		73	1752	24.0	62	0
Jordan	70	563	8.0	28	2	Gabrie	el	4	64	16.0	21	0
Moss	60	1005	16.8	79	8	Flemis	ster	2	16	8.0	8	0
Gabriel	37	554	15.0	38	3	Hulse	y	1	0	0.0	0	0
Anderson	24	303	12.6	36	3	RAIDI	ERS	80	1832	22.9	62	0
Whitted	14	183	13.1	26	0	Oppoi	nents	56	1369	24.4	60	0
R. Williams	13	164	12.6	34	0							
Crockett	13	111	8.5	23	0			INT	ERCEP	TIONS	3	
Foschi	6	37	6.2	11	0	Playe	r	No.	Yds.	Avg.	. LG	TD
Curry	2	12	6.0	8	0	Schwe	eigert	2	35	17.5	33	0
Fargas	1	9	9.0	9	0	Sapp		1	3	3.0	3	0
RAIDERS	316	3883	12.3	79	21	Hill		1	0	0.0	0	0
Opponents	296	3481	11.8	78t	18	Wood	son	1	0	0.0	0	0
						RAIDI	ERS	5	38	7.6	33	0
		RUSHI	NG			Oppoi	nents	14	336	24.0	80t	4
Player	No.	Yds.	Avg.	LG	TD				SACK			
Jordan	272	1025	3.8	26	9	Dlove		No.		Yds.		
Crockett	60	208	3.5	24	1	Playe			16.0		104.0	
Whitted	2	51	25.5	27	0	Burge Sapp	55		5.0		34.0	
Collins	17	39	2.3	18t	1							
Fargas	5	28	5.6	15	0	Kelly	ton		4.5		39.0	
Tuiasosopo	2	19	9.5	10	0	Hamil			2.0 2.0		12.0	
Gabriel	1	5	5.0	5	0	Jasper					7.0	
Lechler	1	2	2.0	2	0	Brayto	)[]		1.0		11.0	
Porter	1	-8	-8.0	-8	0	Clark Gibso			1.0 1.0		4.0 14.0	
RAIDERS	361	1369	3.8	27	11		11					
Opponents	507	2049	4.0	95t	18	Grant			1.0		0.0	
		INIT DET				Routt			1.0		4.0	
Dis.		JNT RET				Sands			1.0		7.0	
Player	No.		ds. Avg		TD	Coope			0.5		2.0	
Carr	34		86 5.5		0	RAIDI			36.0 45.0		238	
Woodson	3		20 6.7		0	Oppoi	ileniis		45.0		301	
RAIDERS	37		06 5.6		0				IELD GO	1416		
Opponents	39	16 4	60 11.8	3 58	0	Player			20-29 30-		-49 50+	Total
		DUNT	NC			Janiko		1/1	7/8 5/			20/30
		PUNTII				RAIDI		1/1	7/8 5/	- '	/12 0/3 / <b>12 0/3</b>	20/30 20/30
Player N	lo. Yds	s. Avg.	In Net TE	3 20 LG	Blk		nents		4/14 14/		7/8 0/3	35/38
-	20. 274	_	270 0			Oppoi	Helits	U/U I	4/14 14/	10 /	/0 0/1	33/38

0

0

Lechler 82 3744 45.7 37.9 9 26 64

RAIDERS 82 3744 45.7 37.9 9 26 64

Opp. 76 3156 41.5 37.8 4 32 71

## 2005 SINGLE GAME BESTS

#### YARDS RUSHING

132 LaMont Jordan. 12-18 vs. Cleveland

#### **RUSHING ATTEMPTS**

28 LaMont Jordan, 10-23 vs. Buffalo

#### LONGEST RUN

27 Alvis Whitted. 12-11 at N Y Jets

#### **RUSHING TOUCHDOWNS**

3 LaMont Jordan. 10-23 vs. Buffalo

#### YARDS PASSING

345 Kerry Collins, 9-25 at Philadelphia

## **PASS ATTEMPTS**

Kerry Collins, 11-13 vs. Denver

#### PASS COMPLETIONS

26 Kerry Collins, 12-31 vs. N.Y. Giants 11-13 vs. Denver

#### LONGEST COMPLETION

79 Kerry Collins to Randy Moss. 10-2 vs. Dallas

#### **TOUCHDOWN PASSES**

3 Kerry Collins. 12-31 vs. N.Y. Giants 10-30 at Tennessee 9-8 at New England

#### RECEPTIONS

TOTAL FIRST DOWNS

FIRST DOWNS RUSHING

FIRST DOWNS PASSING

TOTAL NET YARDS

OFFENSIVE PLAYS

AVERAGE PER PLAY

RUSHING ATTEMPTS

AVERAGE PER RUSH

NET YARDS PASSING

PASS COMPLETIONS

PASS ATTEMPTS

TOUCHDOWNS RUSHING

YARDS RUSHING

FIRST DOWNS BY PENALTY

26 10-23 vs Buffalo

12 10-23 vs. Buffalo

6 11-27 vs. Miami

416 10-23 vs. Buffalo

71 11-13 vs. Denver

6.3 10-23 vs. Buffalo

162 10-23 vs. Buffalo

37 10-23 vs. Buffalo

5.6 12-11 at N.Y. Jets

4 10-23 vs. Buffalo

344 9-25 at Philadelphia

50 11-13 vs. Denver

12-31 vs. N.Y. Giants

11-13 vs. Denver

19 12-31 vs. N.Y. Giants

8 Doug Gabriel, 12-31 vs. N.Y. Giants

#### INDIVIDUAL

#### RECEPTION YARDS

142 Jerry Porter, 11-20 at Washington

#### LONGEST RECEPTION

79 Randy Moss from Kerry Collins. 10-2 vs. Dallas

#### TOUCHDOWN RECEPTIONS

2 Randy Moss,

12-31 vs. N.Y. Giants:

Jerry Porter, 10-30 at Tennessee: Courtney Anderson, 9-8 at New England

## TOTAL YDS. FROM SCRIMMAGE

172 LaMont Jordan. 12-18 vs. Cleveland

#### MOST FGS ATTEMPTED

Sebastian Janikowski. 11-20 at Washington 10-2 vs. Dallas 9-25 at Philadelphia

#### MOST FGS MADE

4 Sebastian Janikowski. 10-2 vs. Dallas

#### LONGEST FG ATTEMPTED

51 Sebastian Janikowski. 12-18 vs. Cleveland

#### LONGEST FG MADE

49 Sebastian Janikowski. 11-6 at Kansas City 10-2 vs. Dallas

#### MOST PUNTS

9 Shane Lechler. 12-31 vs. N.Y. Giants

#### **PUNTING AVERAGE (4 or more)**

59.0 Shane Lechler, 12-24 at Denver

#### LONGEST PUNT

64 Shane Lechler. 12-24 at Denver

#### LONGEST PUNT RETURN

34 Chris Carr. 9-18 vs. Kansas City

#### LONGEST KICKOFF RETURN

62 Chris Carr.

11-6 at Kansas City

### SACKS

Tommy Kelly, 11-6 at Kansas City; Warren Sapp. 10-30 at Tennessee

#### INTERCEPTIONS

1 Stuart Schweigert. 12-24 at Denver; 11-27 vs. Miami; Renaldo Hill. 12-18 vs. Cleveland: Charles Woodson 10-2 vs. Dallas: Warren Sapp, 9-25 at Philadelphia

#### LONGEST INT. RETURN

33 Stuart Schweigert. 11-27 vs. Miami

#### TEAM AVERAGE PER COMPLETION OFFENSE

16.8 10-2 vs. Dallas COMPLETION PERCENTAGE

70% 10-23 vs. Buffalo

#### TOUCHDOWNS PASSING

3 12-31 vs. N.Y. Giants 10-30 at Tennessee 9-8 at New England

## MOST POINTS SCORED

38 10-23 vs. Buffalo

TIME OF POSSESSION

33:38 12-18 vs. Cleveland 3RD DN CONVERSION %

> 64% 10-23 vs. Buffalo

#### **DEFENSE**

#### LEAST FIRST DOWNS ALLOWED

13 12-31 vs. N.Y. Giants 12-18 vs. Cleveland 11-20 at Washington LEAST TOTAL YARDS ALLOWED

#### 210 10-23 vs. Buffalo

LEAST 1ST DOWNS ALLOWED RUSH

3 12-18 vs. Cleveland

10-23 vs. Buffalo LEAST YARDS ALLOWED RUSHING

#### 71 12-18 vs. Cleveland LOWEST RUSHING AVG. ALLOWED

2.4 9-8 at New England

#### LEAST FIRST DOWNS ALLOWED PASS

12-31 vs. N.Y. Giants 11-20 at Washington

#### LEAST NET YARDS ALLOWED PASSING

110 12-11 at N Y Jets

LOWEST COMPLETION % ALLOWED 41% 10-2 vs. Dallas

## LOWEST 3RD DOWN CONV. % ALLOWED

18% 10-16 vs. San Diego MOST SACKS

### 6 10-30 at Tennessee

MOST INTERCEPTIONS

1 Five times

MOST FUMBLES RECOVERED

3 11-20 at Washington

## LEAST TIME OF POSS. ALLOWED

26:22 12-18 vs. Cleveland

#### LEAST POINTS ALLOWED

12-18 vs. Cleveland

#### LEAST TDS ALLOWED RUSH 12-18 vs. Cleveland

11-20 at Washington 10-23 vs. Buffalo 10-2 vs. Dallas

#### LEAST TDS ALLOWED PASS

0 12-24 at Denver 12-18 vs. Cleveland 11-20 at Washington 9-18 vs. Kansas City

# LAST TIME BY, AGAINST RAIDERS

## **LAST TIME BY RAIDERS**

100 YARDS RUSHING	
LaMont Jordan	132 yards
100 YARDS RECEIVING	
Randy Moss	116 yards 12-31-05 vs. New York Giants
Doug Gabriel	100 yards 12-31-05 vs. New York Giants
300 YARDS PASSING	
Kerry Collins	331 yards 12-31-05 vs. New York Giants
AT LEAST FOUR TOUCHDOWNS	SCORED
Harvey Williams	4 touchdowns11-16-97 at San Diego
AT LEAST FIVE FIELD GOALS	
Sebastian Janikowski	5 field goals
THREE PASSES INTERCEPTED	
Rod Woodson	3 interceptions 9-29-02 vs. Tennessee
KICKOFF RETURN FOR TOUCHD	
Doug Gabriel	,
PUNT RETURN FOR TOUCHDOW	
	80 yards
INTERCEPTION RETURN FOR TO	
	32 yards
FUMBLE RETURN FOR TOUCHDO	
Jarrod Cooper	Recovered in the end zone 10-30-05 at Tennessee
SAFETY	B
Team BLOCKED PUNT	Penalty enforced in end zone 12-25-04 at Kansas City
	44.7.04 -t-O!
Nnamdi Asomugha BLOCKED FIELD GOAL	11-7-04 at Carolina
	0.19.05 vo. Kanaga City
Langston Walker	9-18-05 vs. Kansas City

## **LAST TIME AGAINST RAIDERS**

100 YARDS RUSHING	
Tiki Barber	203 yards 12-31-05 vs. New York Giants
100 YARDS RECEIVING	•
Plaxico Burress	128 yards 12-31-05 vs. New York Giants
300 YARDS PASSING	
Donovan McNabb	365 yards 9-25-05 vs. Philadelphia
FOUR TOUCHDOWNS SCORED	
T.J. Duckett	4 touchdowns
FOUR FIELD GOALS	40 44 05 -1 No. 17 1 1 1 1 1
Mike Nugent	4 field goals
THREE PASSES INTERCEPTED	0.1.1
Dwayne Harper KICKOFF RETURN FOR TOUCHD	3 interceptions
Kevin Faulk	
PUNT RETURN FOR TOUCHDOW	86 yards
	84 yards
INTERCEPTION RETURN FOR TO	·
Clinton Hart	
FUMBLE RETURN FOR TOUCHDO	
Colby Bockwoldt	
SAFETY	7
James Williams	Tackle in end zone after a fumble recovery 12-16-00 at Seattle
BLOCKED PUNT	•
Chris Hayes	1-6-02 vs. N.Y. Jets
BLOCKED FIELD GOAL	
Alvin McKinley	12-18-05 vs. Cleveland

## RAIDERS TEAM RECORDS

Due to player strikes, the 1982 season was reduced to nine games and the 1987 season was reduced to 15 games.

**SEASON** 

MOST POINTS SCORED 479 (2000)

**FEWEST POINTS SCORED** 213 (1962)

MOST POINTS ALLOWED 458 (1961)

**FEWEST POINTS ALLOWED** 175 (1973)

MOST SHUTOUTS

2 (1975) MOST SHUTOUTS AGAINST 3 (1981)

MOST PLAYS

1,101 (1983) MOST TOTAL YARDS

6,237 (2002) MOST FIRST DOWNS

366 (2002) MOST TOUCHDOWNS

58 (1967, 2000) MOST EXTRA POINTS

58 (1967) MOST FIELD GOALS

35 (1993) MOST TDS, RUSHING

28 (1975) MOST RUSHING ATTEMPTS

681 (1977) MOST YARDS RUSHING

2,627 (1977) BEST AVERAGE RUSHING

4.8 (1996, 2000) MOST 1ST DOWNS, RUSHING

159 (1975) MOST PASSES ATTEMPTED

619 (2002) MOST PASSES COMPLETED

418 (2002) MOST YARDS PASSING

4,689 (2002) MOST OPP. YDS. LOST ON SACKS 666 (1967)

BEST PASSING PERCENTAGE 67.6 (2002)

MOST PASSES HAD INT.

33 (1964) MOST TDS, PASSING

36 (1969) MOST FIRST DOWNS, PASSING

226 (2002) MOST PASSES INTERCEPTED

35 (1963, 1975, 1980)

MOST YARDS, INTERCEPTIONS 501 (1980)

MOST SACKS

67 (1967) MOST PUNT RETURNS

71 (1985)

MOST YARDS, PUNT RETURNS 792 (1985)

MOST KICKOFF RETURNS

83 (2004)

MOST YARDS, KICKOFF RETURNS 1,832 (2005)

MOST TDS. RETURNS

8 (1968) MOST FUMBLES

46 (1983)

MOST FUMBLES LOST

25 (1983)

**FEWEST FUMBLES LOST** 

9 (2002, 2005)

MOST PENALTIES

156 (1994, 1996) MOST YARDS PENALIZED

1,274 (1969)

MOST FIRST DOWNS, PENALTY 36 (1996)

MOST PUNTS

98 (1981, 1998)

HIGHEST PUNTING AVERAGE 46.7 (2004)

MOST SAFETIES, SEASON 3 (1981)

LOWEST AVG. ALLOWED ON KOR 15.8 (1977)

**FEWEST SACKS ALLOWED** 27 (2001)

GAME

MOST POINTS SCORED

52 vs. Houston (12-22-63) vs. Carolina (12-24-00) vs. Tennessee (9-29-02)

MOST POINTS, OPPONENT 55 at Houston (9-6-61)

55 vs. San Diego (11-22-81) MOST TOUCHDOWNS

7 vs. N.Y. Jets (10-20-63) vs. Houston (12-22-63) vs. Tampa Bay (11-28-76)

vs. Carolina (12-24-00) vs. Tennessee (9-29-02)

MOST FIELD GOALS

5 vs. Denver (12-11-94) at San Diego (10-29-00) at Chicago (10-5-03)

MOST PLAYS

97 vs. Atlanta (11-20-75) MOST TOTAL YARDS

637 vs. Denver (10-25-64)

MOST RUSHING ATTEMPTS 64 vs. Buffalo (11-28-77)

MOST YARDS RUSHING 356 at Seattle (11-30-87)

MOST FIRST DOWNS PASSING

21 at Pittsburgh (9-15-02) MOST PASSES INTERCEPTED

6 at Houston (9-7-73)

6 vs. L.A. (10-29-72) MOST YARDS, INTERCEPTIONS

151 at Miami (12-2-84)

MOST FIRST DOWNS

34 vs. New Orleans (11-9-75) MOST FIRST DOWNS, PENALTY

8 at San Francisco (10-8-00)

MOST PENALTIES

20 at Denver (12-15-96) BEST PUNTING AVERAGE

59.0 at Denver (12-24-05)

MOST YARDS, RUSHING, OPP. 296 at New England (10-3-76) MOST TOUCHDOWNS, RUSHING

5 at Indianapolis (9-10-00) MOST FIRST DOWNS, RUSHING

21 at Green Bay (9-17-78)

BEST RUSHING AVERAGE

7.8 at Houston (12-9-62) MOST PASSING ATTEMPTS

65 at Pittsburgh (9-15-02)

MOST PASSING ATTEMPTS, OPP. 63 vs. Washington (10-29-89)

MOST PASS COMPLETIONS 43 at Pittsburgh (9-15-02)

MOST PASSING YARDS

469 vs. Kansas City (11-3-68) MOST TOUCHDOWNS PASSING

6 vs. Houston (12-22-63)

6 vs. Buffalo (10-19-69) **FEWEST RUSHING ATTEMPTS** 

7 vs. Buffalo (10-5-63)

MOST YARDS PENALIZED 186 at San Diego (11-15-87)

MOST PUNTS

16 vs. San Diego (10-11-98) MOST YARDS PUNTING

709 vs. San Diego (10-11-98)

**BEST PUNTING AVERAGE** 57.6 at Denver (9-6-81)

**BEST PASSING PERCENTAGE** 89.5 at Denver (11-11-02)

MOST PASSES HAD INTERCEPTED

7 vs. Denver (10-16-77)

FEWEST YARDS RUSHING, OPP. 10 vs. N.Y. Jets (12-10-00)

MOST YARDS PASSING, OPP. 504 vs. Kansas City (11-5-00)

FEWEST YARDS PASSING, OPP.

7 at Denver (9-10-67) MOST TOTAL YARDS, OPPONENT

593 at San Diego (11-10-85) FEWEST TOTAL YARDS, OPPONENT

5 vs. Denver (9-10-67)

TOUCHDOWNS PASSING, OPP. 6 vs. San Diego (11-22-85)

TOUCHDOWNS RUSHING, OPP. 5 vs. San Diego (11-27-60)

MOST SACKS

11 at Buffalo (10-15-67) 11 at Denver (11-5-67)

MOST SAFETIES

2 vs. San Diego (10-26-75) MOST YARDS PUNT RETURNS

225 vs. Buffalo (9-15-68)

#### MISCELLANEOUS

MOST CONSECUTIVE TIMES, FIRST PLACE FINISH 5 (1972-76)

MOST CONSECUTIVE GAMES WON (Including Postseason Games)

17 (1976-77) MOST GAMES WON, ONE SEASON

(Including Postseason Games)

16 (1976)

15 (1980) 15 (1983)

MOST GAMES WON, SEASON

13 (1967)

13 (1976)

MOST CONSECUTIVE GAMES WON, ONE MOST POINTS SINGLE QUARTER SEASON (Including Postseason Games)

13 (1976)

MOST CONSECUTIVE HOME GAMES WON

18 (1968-70)

MOST CONSECUTIVE ROAD GAMES WON

9 (1967-68)

9 (1974-75)

9 (1976-77)

MOST SEASONS LEADING LEAGUE IN SCORING 5 (1967-69, 1974, 1977)

MOST CONSECUTIVE SEASONS LEADING LGE. IN **SCORING** 

3 (1967-69)

MOST POINTS OVERCOME TO WIN GAME

24 (Raiders vs. Chargers, 11-22-82, trailed 0-24, won 28-24)

24 (Raiders at Denver, 9-26-88, trailed 0-24, won 30-27 in OT)

31 (4th quarter-vs. Denver, 12-17-60) (4th guarter-vs. San Diego, 12-8-63)

MOST CONSECUTIVE GAMES SCORING 217 (1966-81)

MOST CONSECUTIVE GAMES SCORING, TOUCHDOWNS

97 (1966-73)

## RAIDERS LEAGUE RECORDS

		(1960-2005)		
	Won	Lost	Tied	Winning Pct.
HOME	220	122	3	.643
AWAY	174	165	8	.513
Totals	394	287	11	.578

## Original AFL Team Win-Loss Records

	(1960-2005)									
Rank 1.	Team OAKLAND RAIDERS	Won 394	Lost 287	Tied 11	Winning Pct. .578					
2.	Kansas City Chiefs	366	314	12	.538					
3.	Denver Broncos	362	320	10	.530					
4.	New England Patriots	338	345	9	.495					
5.	Tennessee Titans	332	354	6	.484					
6.	San Diego Chargers	329	352	11	.483					
7.	Buffalo Bills	327	357	8	.478					
8.	New York Jets	308	376	8	.451					

## RAIDERS INDIVIDUAL RECORDS

#### SERVICE

#### SEASONS ACTIVE

- 16 Tim Brown (1988-03)
- 15 Jim Otto (1960-74)
- 15 Art Shell (1968-82)
- 15 Gene Upshaw (1967-81)
- 14 Fred Biletnikoff (1965-78)
- 14 Cliff Branch (1972-85) 14 Dave Dalby (1972-85)
- 14 Ray Guy (1973-86)

#### **GAMES CAREER**

- 240 Tim Brown (1988-03)
- 217 Gene Upshaw (1967-81)
- 210 Jim Otto (1960-74)
- 207 Art Shell (1968-81)
- 207 Ray Guy (1973-86)
- 206 Steve Wisniewski (1989-01)
- 205 Dave Dalby (1972-85)

### CONSECUTIVE SEASONS, ACTIVE

- 16 Tim Brown (1988-03)
- 15 Jim Otto (1960-74)
- 15 Art Shell (1968-82)
- 15 Gene Upshaw (1967-81)
- 14 Fred Biletnikoff (1965-78)
- 14 Cliff Branch (1972-85)
- 14 Dave Dalby (1972-85)
- 14 Ray Guy (1973-86)

#### CONSECUTIVE GAMES, CAREER

- 210 Jim Otto (1960-74)
- 207 Gene Upshaw (1967-81)
- 207 Ray Guy (1973-86)
- 205 Dave Dalby (1972-85)

#### CONSECUTIVE STARTS, CAREER

- 210 Jim Otto (1960-74)
- 207 Gene Upshaw (1967-81)

#### **SCORING** CAREER

#### MOST POINTS

#### 863 George Blanda (1967-75)

- 395 PAT, 156 FG
- 817 Chris Bahr (1980-88) 331 PAT, 162 FG

#### MOST TOUCHDOWNS

- 104 Tim Brown (1988-03)
- 98 Marcus Allen (1982-92)
- 77 Fred Biletnikoff (1965-78)

#### MOST EXTRA POINTS

#### 395 George Blanda (1967-75)

## 331 Chris Bahr (1980-88)

#### MOST CONSECUTIVE EXTRA POINTS

### 201 George Blanda (1967-71)

#### MOST FIELD GOALS

- 162 Chris Bahr (1980-88)
- 156 George Blanda (1967-75)
- 152 Jeff Jaeger (1989-95)
- MOST FIELD GOAL ATTEMPTS

- 249 George Blanda (1967-75)
- 249 Chris Bahr (1980-88)

#### SEASON

#### MOST POINTS

132 Jeff Jaeger (1993)

#### 128 Sebastian Janikowski (2002) MOST TOUCHDOWNS

- 18 Marcus Allen (1984)
- 16 Art Powell (1963)
- 16 Pete Banaszak (1975)

#### MOST EXTRA POINTS

56 George Blanda (1967) 54 George Blanda (1968)

#### MOST FIELD GOALS

- 35 Jeff Jaeger (1993)
- 29 Jeff Jaeger (1991)
- 26 Sebastian Janikowski (2002)

#### MOST FIELD GOAL ATTEMPTS

- 44 Jeff Jaeger (1993)
- 37 George Blanda (1969)
- 37 Chris Bahr (1980)

#### GAME MOST POINTS

- 24 Art Powell
  - (12-22-63 vs. Houston)
- 24 Marcus Allen
- (9-24-84 vs. San Diego) 24 Harvey Williams
  - (11-4-97 at San Diego)

#### MOST TOUCHDOWNS

- 4 Art Powell
- (12-22-63 vs. Houston)
- 4 Marcus Allen (9-24-84 vs. San Diego)
- 4 Harvey Williams
- (11-4-97 at San Diego)

#### **MOST EXTRA POINTS**

- 7 Mike Mercer
  - (10-22-63 vs. New York) Mike Mercer
  - (12-22-63 vs. Houston)
  - 7 Errol Mann
  - (11-28-76 vs. Tampa Bay)
  - 7 Sebastian Janikowski (10-24-00 vs. Carolina)
  - 7 Sebastian Janikowski (9-29-02 vs. Tennessee)

#### MOST FIELD GOALS

- 5 Jeff Jaeger (12-11-94 vs. Denver)
- 5 Sebastian Janikowski (10-29-00 at San Diego) 5 Sebastian Janikowski
- (10-5-03 at Chicago)
- 4 Mike Mercer
  - (11-7-65 at Houston)
- 4 George Blanda (12-10-67 at Houston)
- 4 George Blanda
- (12-8-68 vs. Denver) 4 George Blanda
- (9-23-73 vs. Miami) 4 Errol Mann
  - (10-9-77 at Cleveland)
- 4 Errol Mann (10-1-78 at Chicago)
- 4 Jim Breech (12-9-79 vs. Cleveland)

- 4 Chris Bahr (10-26-80 vs. Seattle)
- 4 Chris Bahr (10-6-85 vs. Kansas City)
- 4 Chris Bahr (10-23-83 at Dallas)
- 4 Jeff Jaeger (11-12-89 at San Diego)
- 4 Jeff Jaeger (9-29-91 vs. San Francisco)
- 4 Jeff Jaeger
- (1-2-94 vs. Denver) 4 Cole Ford
  - (12-22-94 vs. Denver)
- 4 Sebastian Janikowski (10-24-04 vs. New Orleans)
- 4 Sebastian Janikowski (10-2-05 vs. Dallas)

#### LONGEST FIELD GOAL MADE

- 55 Sebastian Janikowski (11-2-03 at Detroit)
- 54 George Fleming (10-2-61 vs. Denver)
- 54 Jeff Jaeger
  - (10-4-92 vs. N.Y. Giants)
- 54 Sebastian Janikowski (10-29-00 at San Diego)
- 53 Jeff Jaeger (12-1-91 at San Diego)
- 53 Jeff Jaeger
- (9-19-93 vs. Cleveland) 53 Jeff Jaeger
- (10-18-93 at Denver)
- 53 Cole Ford (10-26-97 at Seattle)

#### LONGEST FIELD GOAL ATTEMPTED

- 63 Chris Bahr
- (11-16-86 vs. Cleveland) 61 Sebastian Janikowski
- (12-4-05 at San Diego)
- 59 Sebastian Janikowski (10-15-00 at Kansas City)
- 59 Sebastian Janikowski (10-14-01 at Indianapolis)

#### **PASSING** CAREER

#### MOST PASSES ATTEMPTED

- 2.481 Ken Stabler (1970-79)
- 2,448 Rich Gannon (1999-04) 2,248 Daryle Lamonica (1967-74)

#### MOST TOUCHDOWN PASSES

- 150 Ken Stabler (1970-79)
- 148 Darvle Lamonica (1967-74)
- 114 Rich Gannon (1999-04)
- MOST PASSES COMPLETED 1.533 Rich Gannon (1999-04)
  - 1.486 Ken Stabler (1970-79)
- 1,138 Daryle Lamonica (1967-74) MOST YARDS GAINED PASSING
- 19.078 Ken Stabler (1970-79)
- 17,585 Rich Gannon (1999-04) 16,655 Daryle Lamonica (1967-74)

#### MOST INTERCEPTIONS

143 Ken Stabler (1970-79)

115 Darvle Lamonica (1967-74) 86 Marc Wilson (1980-87)

#### BEST PERCENTAGE (200 +ATTS.)

61.5 Rich Gannon (1999-04)

59.9 Ken Stabler (1970-79) MOST CONSECUTIVE GAMES.

## 300 OR MORE YARDS PASSING

6 Rich Gannon (1999-04)

#### SEASON

## MOST PASSES ATTEMPTED

618 Rich Gannon (2002)

565 Kerry Collins (2005) 549 Rich Gannon (2001)

521 Jeff George (1997)

### MOST PASSES COMPLETED

418 Rich Gannon (2002) 361 Rich Gannon (2001)

304 Rich Gannon (1999)

302 Kerry Collins (2005)

#### MOST YARDS PASSING

4,689 Rich Gannon (2002)

3,917 Jeff George (1997)

3,840 Rich Gannon (1999)

MOST TOUCHDOWN PASSES 34 Daryle Lamonica (1969)

30 Daryle Lamonica (1967)

29 Jeff George (1997)

#### MOST INTERCEPTIONS

30 Ken Stabler (1978)

25 Ken Stabler (1979)

#### **BEST PERCENTAGE**

67.6 Rich Gannon (2002)

66.7 Ken Stabler (1976)

65.8 Rich Gannon (2001)

#### GAME

#### MOST PASSES ATTEMPTED

64 Rich Gannon

(9-15-02 at Pittsburgh) 59 Todd Marinovich

(9-20-92 vs. Cleveland)

#### MOST COMPLETIONS

43 Rich Gannon

(9-15-02 at Pittsburgh) 35 Rich Gannon

(12-30-01 at Denver)

34 Jim Plunkett

(9-12-85 at Kansas City)

## MOST YARDS GAINED PASSING

424 Jeff Hostetler (10-18-93 vs. San Diego)

419 Cotton Davidson

(10-25-64 vs. Denver)

## MOST TOUCHDOWN PASSES

6 Tom Flores

(12-22-63 vs. Houston)

6 Darvle Lamonica (10-19-69 vs. Buffalo)

#### MOST CONSECUTIVE GAMES. TD PASS

## 25 Daryle Lamonica (1968-70)

#### MOST INTERCEPTIONS

7 Ken Stabler

(10-16-77 vs. Denver)

6 Cotton Davidson

(11-1-64 at San Diego)

#### **BEST PERCENTAGE**

91.7 Ken Stabler (11-12) (12-21-75 vs. Kansas Citv)

90.9 Ken Stabler (10-11) (12-17-72 vs. Chicago)

## LONGEST PASS PLAY

99 Jim Plunkett to Cliff Branch, TD (10-2-83 at Washington)

94 George Blanda to Warren Wells, TD(11-10-68 at Denver)

### RUSHING

#### CARFER

## MOST RUSHING ATTEMPTS

2.090 Marcus Allen (1982-92)

1.475 Mark van Eeghen (1974-81) 1.133 Clem Daniels (1961-67)

#### MOST YARDS RUSHING

8.545 Marcus Allen (1982-92) 5,907 Mark van Eeghen (1974-81)

5.103 Clem Daniels (1961-67)

#### MOST TOUCHDOWNS RUSHING

79 Marcus Allen (1982-92)

47 Pete Banaszak (1966-78)

35 Mark van Eeghen (1974-81) BEST AVERAGE PER RUSH (150+ ATTS)

5.4 Bo Jackson (1987-90)

5.1 Rich Gannon (1999-04)

4.9 Napoleon Kaufman (1995-00) MOST CONSECUTIVE GAMES.

100 OR MORE YARDS RUSHING

11 Marcus Allen (1985-86)

#### **SEASON**

#### MOST RUSHING ATTEMPTS

380 Marcus Allen (1985)

324 Mark van Eeghen (1977) 282 Harvey Williams (1994)

#### MOST YARDS RUSHING

1,759 Marcus Allen (1985)

1,294 Napoleon Kaufman (1997)

1,273 Mark van Eeghen (1977)

#### Most Touchdowns Rushing

16 Pete Banaszak (1975)

13 Marcus Allen (1984)

12 Marcus Allen (1990)

#### Best Average Per Rush

6.8 Bo Jackson (1987)

6.0 Charlie Smith (1968)

5.9 Clarence Davis (1971)

5.9 Rich Gannon (2000)

#### GAME

#### MOST RUSHING ATTEMPTS

36 Mark van Eeghen (10-23-77 at N.Y. Jets)

33 Marcus Allen (9-13-87 at Green Bay)

#### MOST TOUCHDOWNS RUSHING

3 Tony Teresa

(11-4-60 vs. Boston) 3 Pete Banaszak

(11-23-75 at Washington) (12-21-75 vs. Kansas City)

3 Mark van Eeghen (10-14-79 vs. Atlanta)

3 Booker Russell (10-25-79 vs. San Diego) 3 Marcus Allen (12-18-82 vs. L.A. Rams) (9-24-84 vs. San Diego) (12-2-84 at Miami) (10-28-85 vs. San Diego)

3 Rich Gannon (9-10-00 at Indianapolis)

3 LaMont Jordan (10-23-05 vs. Buffalo)

#### MOST YARDS RUSHING

227 Napoleon Kaufman (10-19-97 vs. Denver)

221 Bo Jackson (11-30-87 at Seattle)

200 Clem Daniels (10-20-63 vs. New York)

#### BEST AVERAGE PER RUSH

15.3 Napoleon Kaufman

(12-19-99 vs. Tampa Bay) 14.6 Bo Jackson

(12-16-90 vs. Cincinnati)

#### LONGEST RUN FROM SCRIMMAGE

92 Bo Jackson

(11-5-89 vs. Cincinnati)

91 Bo Jackson (11-30-87 at Seattle)

89 Kenny King (11-12-80 vs. San Diego)

#### RECEIVING

#### CAREER MOST PASS RECEPTIONS

1,070 Tim Brown (1988-03)

589 Fred Biletnikoff (1965-78)

501 Cliff Branch (1972-85)

#### MOST YARDS GAINED

14,734 Tim Brown (1988-03)

8,974 Fred Biletnikoff (1965-78) 8,685 Cliff Branch (1972-85)

MOST TOUCHDOWN RECEPTIONS

99 Tim Brown (1988-03)

76 Fred Biletnikoff (1965-78)

67 Cliff Branch (1972-85)

#### BEST AVG. GAIN PER CATCH (40+recs.)

23.7 Jessie Hester (1985-87)

23.3 Warren Wells (1967-70)

20.7 James Lofton (1987-88)

#### MOST CONSECUTIVE GAMES, 100 OR MORE YARDS RECEIVING

3 Art Powell (1963, 64)

3 Art Powell (1964)

3 Cliff Branch (1974)

3 Cliff Branch (1976) 3 Tim Brown (1999)

#### **SEASON**

#### MOST PASS RECEPTIONS

104 Tim Brown (1997)

95 Todd Christensen (1986)

92 Todd Christensen (1983) 92 Jerry Rice (2002)

91 Tim Brown (2001)

91 Charlie Garner (2002)

MOST YARDS GAINED 1,408 Tim Brown (1997)

1,361 Art Powell (1964)

1.344 Tim Brown (1999) 1,342 Tim Brown (1995)

#### MOST TOUCHDOWN RECEPTIONS | MOST RETURN YARDS

- 16 Art Powell (1963)
- 14 Warren Wells (1969)

#### BEST AVG. PER CATCH (16+ RECS.)

26.8 Warren Wells (1969)

26.0 Mervyn Fernandez (1988)

#### GAME

#### MOST PASS RECEPTIONS

14 Tim Brown

(12-21-97vs. Jacksonville)

- 12 Tim Brown
  - (11-19-95 vs. Dallas)
- 12 Dave Casper

(10-3-76 at New England)

- 11 Art Powell
- (10-8-65 at Boston) 11 Todd Christensen
- (10-16-86 vs. Kansas Citv) (11-2-86 vs. Denver)
  - (11-20-86 at San Diego)
- 11 Tim Brown
  - (1-2-94 vs. Denver) (9-22-96 vs. San Diego) (9-8-97 vs. Kansas City) (10-24-99 vs. N.Y. Jets)
- 11 Jerry Rice (9-15-02 at Pittsburgh)

#### MOST YARDS GAINED

- 247 Art Powell
  - (12-22-63 vs. Houston)
  - 206 Art Powell
  - (10-8-65 at Boston)

#### MOST TOUCHDOWN RECEPTIONS

- 4 Art Powell (12-2-63 vs. Houston)
- 3 Art Powell
- (12-8-63 vs. San Diego) 3 Fred Biletnikoff
- (11-10-68 at Denver) 3 Warren Wells
- (12-7-69 vs. Cincinnati) (10-11-70 vs. Denver)
- 3 Raymond Chester (10-25-70 vs. Pittsburgh)
- 3 Cliff Branch
- (11-30-75 vs. Atlanta) 3 Bob Chandler
- (10-26-80 vs. Seattle)
- 3 Todd Christensen (11-16-83 at Seattle) (12-1-83 at San Diego) (10-26-86 at Houston)
- 3 Tim Brown

#### (8-31-97 at Tennessee) BEST AVG. GAIN PER CATCH (3+RECS.)

## 57.3 Clem Daniels (3 for 172)

- (9-15-63 vs. Buffalo)
- 48.3 Jessie Hester (4 for 193) (11-30-86 vs. Philadelphia)

#### **PUNT RETURNS** CAREER

### MOST PUNT RETURNS

- 320 Tim Brown (1988-03)
- 168 Neal Colzie (1975-78)
- 148 George Atkinson (1968-77)

#### BEST AVG. PER RETURN (20+ RETS.)

- 12.6 Claude Gibson (1963-65)
- 11.9 Ron Smith (1974)

- 3,272 Tim Brown (1988-03)
- 1.747 Neal Colzie (1975-78)

#### MOST TOUCHDOWNS

- 3 Claude Gibson (1963-65)
- 3 George Atkinson (1968-71) 3 Tim Brown (1988-03)
- 3 Phillip Buchanon (2002-03)

#### SEASON

#### MOST PUNT RETURNS

62 Fulton Walker (1985) 58 Greg Pruitt (1983)

#### MOST RETURN YARDS

692 Fulton Walker (1985)

## 666 Grea Pruitt (1983)

- MOST TOUCHDOWNS

#### 2 Claude Gibson (1963)

- 2 George Atkinson (1968)
- 2 Desmond Howard (1998)
- 2 Phillip Buchanon (2003)

#### BEST AVG. PER RETURN (14+ RETS.)

- 14.4 Claude Gibson (1964)
- 13.9 Cle Montgomery (1984)

#### GAME

#### MOST PUNT RETURNS

- 9 Rodger Bird
  - (9-10-67 vs. Denver)
- 9 Cle Montgomery (12-10-84 at Detroit)
- 8 Neal Colzie
- (10-5-75 at San Diego)
- 8 Desmond Howard

#### (10-11-98 vs. San Diego) MOST RETURN YARDS

- 205 George Atkinson
  - (7-15-68 at Buffalo)
- 152 Cle Montgomery
  - (12-10-84 at Detroit)

#### MOST TOUCHDOWNS

- 1 Claude Gibson (11-3-63 vs. Kansas City)
- 1 Claude Gibson (12-22-63 vs. Houston)
- 1 Claude Gibson
- (9-12-65 vs. Kansas City)
- 1 George Atkinson (9-15-68 at Buffalo)
- 1 George Atkinson
- (10-13-68 vs. San Diego) 1 Alvin Wyatt
- (9-20-70 at Cincinnati) 1 George Atkinson
- (9-16-73 at Minnesota)
- 1 Ted Watts
- (12-7-81 vs. Pittsburgh) 1 Greg Pruitt
- (10-2-83 at Washington)
- 1 Cle Montgomery
- (12-10-84 at Detroit) 1 Fulton Walker
- (11-30-86 vs. Philadelphia) 1 Rick Calhoun
- (10-12-87 at Denver)
- 1 Tim Brown
  - (11-24-91 at Cincinnati)
- 1 Tim Brown
  - (12-12-93 vs. Seattle)

- 1 Desmond Howard (11-15-98 vs. Seattle)
- (12-13-98 at Buffalo) 1 Tim Brown (12-9-01 vs. Kansas City)
- 1 Phillip Buchanon
- (9-29-02 vs. Tennessee)
- 1 Terry Kirby (9-29-02 vs. Tennessee)
- Phillip Buchanon
- (11-9-03 vs. N.Y. Jets): (12-28-03 at San Diego)

#### BEST AVG. PER RETURN (3+ RETS.)

- 42 3 Neal Colzie
- (11-2-75 at Denver) 41.0 George Atkinson
  - (9-15-68 at Buffalo)

#### LONGEST PUNT RETURN

- 97 Greg Pruitt
  - (10-2-83 at Washington)
- 88 Tim Brown
  - (12-9-01 vs. Kansas City)

#### KICKOFF RETURNS CAREER

#### MOST KICKOFF RETURNS

- 113 Bo Roberson (1962-65)
  - 110 Desmond Howard (1997-98)
- 102 Raghib Ismail (1993-95) MOST RETURN YARDS
  - 2,791 Bo Roberson (1962-65)
- 2,358 Desmond Howard (1997-98) 2,224 Raghib Ismail (1993-95)
- MOST TOUCHDOWNS
  - 2 Terry Kirby (2000-02)
  - 1 Bo Roberson (1962-65)
  - 1 Jim Smith (1960) Harold Hart (1974-75,78) 1
  - 1 Ira Matthews (1979-81)
  - 1 Arthur Whittington (1978-81)
  - 1
  - Derrick Jensen (1979-86) 1 Tim Brown (1988-02)
  - 1 Napoleon Kaufman (1995-00)
  - David Dunn (2000-01) 1
  - 1 Doug Gabriel (2003)

## BEST AVG. PER RETURN (20+ RETS.)

28.4 Jack Larscheid (1960-61) 27.1 Clarence Davis (1971-78)

#### SEASON

#### MOST KICKOFF RETURNS

- 73 Chris Carr (2005)
- Desmond Howard (1997)
- 53 Doug Gabriel (2004)
- 44 David Dunn (2000)

#### 43 Raghib Ismail (1994) MOST YARDS RETURNED

- 1,752 Chris Carr (2005) 1,318 Desmond Howard (1997)
- 1,140 Doug Gabriel (2004)
- 1,098 Tim Brown (1988)
- 1.073 David Dunn (2000)

### **MOST TOUCHDOWNS**

- 1 Jim Smith (1960)
- 1 Bo Roberson (1962)
- 1 Harold Hart (1975) 1 Ira Matthews (1979)
- 1 Arthur Whittington (1980)
- 1 Derrick Jensen (1980)

- 1 Tim Brown (1988)
- 1 Napoleon Kaufman (1995)
- 1 David Dunn (2000)
- 1 Terry Kirby (2001)
- 1 Terry Kirby (2002)
- 1 Doug Gabriel (2003)

#### BEST AVERAGE PER RETURN

30.5 Harold Hart (1975)

28.4 Jack Larscheid (1960)

#### GAME

#### MOST KICKOFF RETURNS

- 10 Desmond Howard
  - (10-26-97 at Seattle)
  - Bo Roberson (10-27-63 at San Diego)
- 7 Bo Roberson
- (12-22-63 vs. Houston)
- 7 Tim Brown (12-18-88 vs. Seattle)
- 7 Doug Gabriel
- (10-3-04 at Houston) (12-5-04 vs. Kansas City)
- 7 Chris Carr (12-31-05 vs. N.Y. Giants)

#### MOST RETURN YARDS

- 223 Desmond Howard (10-26-97 at Seattle)
- 199 Doug Gabriel (10-3-04 at Houston)
- 191 Chris Carr
- (11-6-05 at Kansas City)
- 180 Ira Matthews (10-25-79 vs. San Diego)

#### MOST TOUCHDOWNS

- 1 Jim Smith (10-9-60 at Dallas)
- 1 Bo Roberson
  - (9-30-62 vs. San Diego)
- 1 Harold Hart (9-22-75 at Miami)
- 1 Ira Matthews (10-25-79 vs.San Diego)
- 1 Arthur Whittington (11-9-80 vs. Cincinnati)
- Derrick Jensen (12-21-80 at N.Y.Giants)
- 1 Tim Brown
- (9-4-88 vs. San Diego) 1 Napoleon Kaufman
- (10-22-95 vs. Indianapolis) 1 David Dunn
- (11-26-00 vs Atlanta)
- 1 Terry Kirby (11-11-01 at Seattle)
- 1 Doug Gabriel (12-28-03 at San Diego)

#### BEST AVG. PER RETURN (3+ ATTS.)

- 53.0 Harold Hart
- (10-25-79 vs. San Diego) 45.3 David Dunn
- (11-26-00 vs. Atlanta)
- LONGEST KICKOFF RETURN
- 104 Ira Matthews
  - - (10-25-79 vs. San Diego)
  - 102 Harold Hart (9-22-75 at Miami)

## **INTERCEPTIONS**

#### **CAREER**

#### MOST INTERCEPTIONS

- 39 Willie Brown (1967-78)
- 39 Lester Hayes (1977-86)

## 34 Terry McDaniel (1988-97)

## MOST RETURN YARDS

- 636 Jack Tatum (1971-79)
- 624 Terry McDaniel (1988-97)

#### 624 Dave Gravson (1965-70) MOST TOUCHDOWNS

- 5 Terry McDaniel (1988-97)
- 4 Dave Grayson (1965-70)
- 4 Rod Martin (1977-88)
- 4 Lester Hayes (1977-86) 4 Phillip Buchanon (2002-04)
- 3 Burgess Owens (1980-82)
- 3 Eddie Anderson (1987-97)
- 3 Eric Allen (1998-00)

#### **SEASON** MOST INTERCEPTIONS

- 13 Lester Hayes (1980)
- 10 Tommy Morrow (1962)
- 10 Dave Grayson (1968)

#### MOST RETURN YARDS

- 273 Lester Haves (1980)
- 233 Eddie Anderson (1989)

#### MOST TOUCHDOWNS

- 3 Eric Allen (2000)
- 2 Dave Grayson (1965) 2 Gus Otto (1965)
- 2 Warren Powers (1967)
- Jimmy Warren (1971)
- 2 Lester Hayes (1979)
- 2 Rod Martin (1983)
- 2 Eddie Anderson (1989)
- 2 Terry McDaniel (1994) 2 Anthony Dorsett (2001)
- 2 Rod Woodson (2002)
- 2 Phillip Buchanon (2003)

## GAME

#### MOST INTERCEPTIONS

- 3 Tommy Morrow (9-7-63 at Houston)
- 3 Dave Grayson (10-26-69 at San Diego)
- 3 Willie Brown (10-29-72 vs .L.A. Rams)
- 3 George Atkinson
- (10-6-74 at Cleveland) 3 Charles Phillips
- (12-8-75 vs. Denver) 3 Terry McDaniel
  - (10-9-94 at New England)
- 3 Rod Woodson (9-29-02 vs. Tennessee)

#### MOST CONSECUTIVE GAMES, INTS.

- 8 Tommy Morrow (1962-63)
- 6 Lester Hayes (1980)

#### MOST RETURN YARDS

- 151 Mike Havnes (12-2-84 at Miami)
- 96 Tommy Morrow
- (10-3-64 at Buffalo) MOST TOUCHDOWNS

#### 1 By 38 players

#### LONGEST INTERCEPTION RETURN

102 Eddie Anderson (12-14-92 at Miami)

- 98 Rod Woodson
  - (11-11-02 at Denver)
- 97 Mike Havnes (12-2-84 at Miami)
- 94 Eric Turner
  - (9-20-98 vs. Denver)

#### **PUNTING** CAREER

## MOST PUNTS

- 1,049 Ray Guy (1973-86) 642 Jeff Gossett (1988-96)
- MOST YARDS PUNTING
- 44,493 Ray Guy (1973-86)
- 26,745 Jeff Gossett (1988-96)
- 20.266 Shane Lechler (2000-05) 15.380 Mike Eischeid (1966-71)

#### BEST AVERAGE PER PUNT

- 45.8 Shane Lechler (2000-05)
- 42.9 Leo Araguz (1996-99)
- 42.5 Ray Guy (1973-86)

### **SEASON**

### MOST PUNTS

- 98 Leo Araguz (1998)
- 96 Shane Lechler (2003)
- 96 Ray Guy (1981) MOST YARDS PUNTING

### 4,503 Shane Lechler (2003)

- 4,256 Leo Araguz (1998)
- 4,189 Leo Araguz (1997)
- **BEST AVERAGE PER PUNT** 46.9 Shane Lechler (2003)
  - 46.7 Shane Lechler (2004)
  - 46.2 Shane Lechler (2001)
  - 45.9 Shane Lechler (2000) 45.7 Shane Lechler (2005)

#### GAME

#### MOST PUNTS

- 16 Leo Araguz (10-11-98 vs. San Diego)
- 11 Wayne Crow (9-11-60 vs. Houston)
- 11 Mike Mercer (9-12-63 vs. Boston)
- 11 Mike Eischeid
  - (11-20-66 at Denver) Ray Guy

## (11-18-73 vs. Cleveland)

- BEST AVG. PER PUNT (3+ ATTS.)
  - 59.0 Shane Lechler (12-24-05 at Denver)
  - 57.6 Ray Guy (9-6-81 at Denver)
  - 55.7 Shane Lechler (11-7-04 at Carolina)
  - 55.6 Ray Guy (9-27-81 at Detroit)

#### LONGEST PUNT

- 77 Wayne Crow (10-29-61 vs. N.Y.)
- 74 Ray Guy (10-30-77 at Denver)
- 73 Shane Lechler (9-28-03 at San Diego) 72 Mike Eischeid
- (12-10-68 vs. Denver)

# LONGEST PLAYS IN RAIDERS HISTORY

			_	
LO	NG	EST	RL	JNS

Raiders		
92 yards	Bo Jackson	
91 yards	Bo Jackson11-30-87 at Seattle	
89 yards	Kenny King	
88 yards	Bo Jackson	))
87 yards	Jack Larschied	•
Opponents		
95 yards	Tiki Barber	
87 yards	Paul Robinson	
86 yards	Keith Lincoln	
83 yards	Jess Phillips	
82 yards	Gene Mingo	
	LANGES BASS BLAVS	
Doidoro	LONGEST PASS PLAYS	

naiucis	
99 yards	Jim Plunkett to Cliff Branch
94 yards	George Blanda to Warren Wells11-10-68 at Denver
93 yards	Tom Flores to Dobie Craig10-20-63 vs. New York
92 yards	Marc Wilson to Marcus Allen10-7-84 vs. Seattle (No TD
90 yards	Cotton Davidson to Dick Dorsey
Opponents	
92 yards	Len Dawson to Gloster Richardson 11-3-68 vs. Kansas City
87 yards	Richard Todd to Wesley Walker10-23-77 at New York
86 yards	John Elway to Vance Johnson 9-26-88 at Denver
85 yards	Jake Plummer to Rod Smith
80 yards	Jim Harbaugh to Dennis Gentry 9-30-90 vs. Chicago

#### **LONGEST FIELD GOALS**

Raiders	TONOISI IIIID GOALD
55 yards	Sebastian Janikowski
54 yards	Sebastian Janikowski
54 yards	Jeff Jaeger
54 yards	George Fleming
53 yards	Jeff Jaeger
53 yards	Cole Ford
52 yards	George Blanda11-8-70 vs. Cleveland
52 yards	Chris Bahr11-20-86 at San Diego
52 yards	Joe Nedney
52 yards	Sebastian Janikowski
52 yards	Sebastian Janikowski
51 yards	Jeff Jaeger
51 yards	Jeff Jaeger
51 yards	Jeff Jaeger
51 yards	Chris Bahr
51 yards	Chris Bahr
51 yards	Chris Bahr
51 yards 51 yards	Chris Bahr
51 yards 51 yards	Sebastian Janikowski
,	Sepastian Janikowski12-0-02 at San Diego
Opponents	
58 yards	Nick Lowery
57 yards	Michael Husted
54 yards	George Blanda
54 yards	Nick Lowery
53 yards	Jim Turner
53 yards	Norm Johnson
53 yards 53 yards	John Kasay
	John Hall
53 yards	JOHN HAII

#### LONGEST PUNTS

	LONGEST PUNTS
Raiders 77 yards 74 yards 73 yards 72 yards	Wayne Crow         10-29-61 vs. New York           Ray Guy         10-30-77 at Denver           Shane Lechler         9-28-03 vs. San Diego           Mike Eischeid         12-10-68 vs. Denver
Opponents 75 yards 75 yards 74 yards 74 yards 74 yards	John James
Daidana	LONGEST INTERCEPTION RETURNS
Raiders 102 yards 98 yards 97 yards 94 yards 91 yards	Eddie Anderson         12-14-92 at Miami           Rod Woodson         11-11-02 at Denver           Mike Haynes         12-2-84 at Miami           Eric Turner         9-20-98 vs. Denver           Fred Williamson         9-30-62 vs. San Diego
Opponents 102 yards 100 yards 87 yards 83 yards	Donald Frank.10-31-93 vs. San DiegoTim Collier.12-18-77 vs. Kansas CityRolland Lawrence.11-30-75 vs. AtlantaLloyd Burruss.10-28-91 at Kansas City
	LONGEST PUNT RETURNS
Raiders 97 yards 88 yards 86 yards 85 yards 82 yards 78 yards	Greg Pruitt         10-2-83 at Washington           Tim Brown         12-9-01 vs. Kansas City           George Atkinson         9-15-68 at Buffalo           Claude Gibson         11-3-63 vs. Kansas City           George Atkinson         10-13-68 vs. San Diego           Rodger Bird         10-29-69 vs. San Diego (No TD)           Phillip Buchanon         11-9-03 vs. NY Jets
Opponents 90 yards 88 yards 84 yards 76 yards 76 yards	Darrien Gordon 9-25-94 vs. San Diego J.T. Smith 9-23-79 at Kansas City Tamarick Vanover 1-2-00 at Kansas City Gregg Garrity 11-30-86 vs. Philadelphia Dave Meggett 12-24-89 at NY Giants
	LONGEST KICKOFF RETURNS
Raiders 104 yards 102 yards 98 yards 97 yards 96 yards	Ira Matthews         .10-25-79 vs. San Diego           Harold Hart         .9-22-75 at Miami           Jim Smith         .10-9-60 at Dallas           Tim Brown         .9-4-88 vs. San Diego           Terry Kirby         .9-15-02 at Pittsburgh
Opponents 101 yards 99 yards 99 yards 95 yards	Leon Burton.10-28-60 at New YorkEddie Payton.9-14-81 at MinnesotaJoe Howard.10-29-89 vs. WashingtonJoe Auer.9-2-66 at Miami
	LONGEST FUMBLE RETURNS
Raiders 104 yards 96 yards 77 yards 75 yards 75 yards	Jack Tatum         9-24-72 at Green Bay           Charles Phillips         10-8-78 vs. Houston           Rod Martin         11-18-84 vs. Kansas City           Fred Williamson         10-29-61 vs. New York (No TD)           Archie Reese         9-19-82 at Atlanta
Opponents 91 yards 81 yards 80 yards 80 yards	Gary Spani 10-25-81 vs. Kansas City Andre Waters 11-30-86 vs. Philadelphia (No TD) Bill Thompson 10-22-73 at Denver James Hasty 9-8-96 at Kansas City

## RAIDERS LEADERS BY YEARS

Due to a players strike, the 1982 regular season was reduced to nine games and the 1987 regular season was reduced to 15 games.

			PASSING				
		Atts.	Comp.	Yds.	Pct.	TD	Int.
1960	Tom Flores	252	136	1738	54.0	12	12
1961	Tom Flores	366	190	2176	51.9	15	19
1962	Cotton Davidson	321	119	1977	37.0	7	23
1963	Tom Flores	247	113	2101	45.7	20	13
1964	Cotton Davidson	320	155	2497	48.4	21	19
1965	Tom Flores	269	122	1593	45.3	14	11
1966	Tom Flores	306	151	2638	49.4	24	14
1967 1968	Daryle Lamonica	425 416	220 206	3227 3245	51.8 49.5	30 25	23 15
1968	Daryle Lamonica Daryle Lamonica	416	206 221	3245	49.5 51.9	25 34	25
1970	Daryle Lamonica	356	179	2516	50.3	22	15
1971	Daryle Lamonica	242	118	1717	48.8	16	16
1972	Daryle Lamonica	281	149	1998	53.0	18	12
1973	Ken Stabler	260	163	1997	62.7	14	10
1974	Ken Stabler	310	178	2469	57.4	26	12
1975	Ken Stabler	293	171	2296	58.4	16	24
1976	Ken Stabler	291	194	2737	66.7	27	17
1977	Ken Stabler	294	169	2176	57.5	20	20
1978	Ken Stabler	406	237	2944	58.4	16	30
1979	Ken Stabler	498	304	3615	61.0	26	22
1980	Jim Plunkett	320	165	2299	51.6	18	16
1981	Marc Wilson	366	173	2311	47.3	14	19
1982 1983	Jim Plunkett Jim Plunkett	261	152	2035 2935	58.2	14 20	15
1983	Marc Wilson	379 282	230 153	2935 2151	60.7 54.3	20 15	18 17
1985	Marc Wilson	388	193	2608	49.7	16	21
1986	Jim Plunkett	252	133	1986	52.8	14	9
1987	Marc Wilson	266	152	2070	57.1	12	8
1988	Jay Schroeder	256	113	1839	44.1	13	13
1989	Steve Beuerlein	217	108	1677	49.8	13	9
1990	Jay Schroeder	334	182	2849	54.5	19	9
1991	Jay Schroeder	357	189	2562	52.9	15	16
1992	Jay Schroeder	253	123	1476	48.6	11	11
1993	Jeff Hostetler	419	236	3242	56.2	14	10
1994	Jeff Hostetler	454	263	3334	57.9	20	16
1995	Jeff Hostetler	286	172	1998	60.1	12	9
1996 1997	Jeff Hostetler Jeff George	402 521	242 290	2548 3917	60.2 55.7	23 29	14 9
1997	Donald Hollas	260	290 135	1754	55.7 51.9	10	16
1999	Rich Gannon	515	304	3840	59.0	24	14
2000	Rich Gannon	473	284	3430	60.0	28	11
2001	Rich Gannon	548	361	3828	65.8	27	9
2002	Rich Gannon	618	418	4689	67.6	26	10
2003	Rich Gannon	225	125	1274	55.6	6	4
2004	Kerry Collins	513	289	3495	56.3	21	20
2005	Kerry Collins	565	302	3759	53.5	20	12
			RUSHING				
		No.	Yds.	Avg.	TD	LR	
1960	Tony Teresa	139	608	4.4	6	83	
1961	Wayne Crow	119	490	4.1	2	62	
1962	Clem Daniels	161	766	4.7	7	72	
1963	Clem Daniels	215	1099	5.1	3	74	
1964	Clem Daniels	173	824	4.7	2	42	
1965	Clem Daniels	219	953	4.0	5	57	
1966	Clem Daniels	204	801	3.9	7	64	
1967	Clem Daniels	130	575	4.4	4 2	52	
1968	Hewritt Dixon	206	865	4.2	2	28	

1969 1970 1971 1972 1973 1974 1975 1976 1977 1978 1980 1981 1982 1983 1984 1985 1986 1987 1988 1990 1991 1992 1993 1994 1995 1996 1997 1998 1999	Charlie Smith Hewritt Dixon Marv Hubbard Marv Hubbard Marv Hubbard Pete Banaszak Mark van Eeghen Marcus Allen M	177 197 181 219 193 188 187 233 324 270 223 222 170 160 266 275 380 208 200 223 173 125 162 187 156 282 255 150 272 217 242 232	600 861 867 1100 903 865 672 1012 1273 1080 818 838 828 697 1014 1168 1759 754 831 950 698 590 729 591 983 1114 874 1294 921 936 1046	3.4 4.4 4.8 5.0 4.7 4.6 3.6 4.3 3.9 4.0 3.7 3.8 4.9 4.4 3.8 4.2 4.6 3.8 3.7 5.5 5.6 3.8 3.9 3.8 4.9 4.0 3.8 4.0 3.8 4.0 3.6 4.1 5.0 5.0 5.0 5.0 5.0 5.0 5.0 5.0 5.0 5.0	2 1 5 4 6 4 16 3 7 9 7 5 0 11 9 13 11 5 5 7 4 5 1 4 9 1 6 2 1 1 1 1 5 1 7 1 7 1 6 2 1 8 1 1 1 1 1 2 1 1 1 1 2 1 2 1 2 1 2	23 39 20 39 50 32 27 21 27 34 19 34 60 53 19 52 61 28 84 44 32 92 88 15 40 16 28 60 77 83 80 80 80 80 80 80 80 80 80 80 80 80 80
2000 2001 2002	Charlie Garner Charlie Garner	211 182	839 962	4.0 5.3	1 7	38 36
2003 2004 2005	Tyrone Wheatley Amos Zereoue LaMont Jordan	159 112 272	678 425 1025	4.3 3.8 3.8	4 3 9	41 55 26
			RECEIVING			
1960 1961 1962 1963 1964 1965 1966 1967 1968 1969 1970 1971 1972 1973 1974 1975 1976 1977 1978 1980 1981 1982 1983 1984 1985 1986 1987	Billy Lott Doug Asad Max Boydston Art Powell Art Powell Art Powell Art Powell Hewritt Dixon Fred Biletnikoff Cliff Branch Cliff Branch Dave Casper Dave Casper Dave Casper Dave Casper Dave Casper Dave Casper Tode Christensen Todd Christensen	No. 49 36 30 73 76 52 53 59 61 54 45 61 58 48 60 51 53 48 62 59 49 52 42 92 80 82 95 51	Yds. 524 501 374 1304 1361 800 1026 563 1037 837 768 929 802 660 1092 893 691 584 852 844 786 674 510 1247 1007 987 1153 410	Avg. 10.7 13.0 12.4 17.8 17.9 15.4 19.4 9.5 17.0 15.3 17.1 15.2 13.8 13.8 13.8 13.2 17.5 13.0 12.2 13.7 14.3 16.0 13.0 12.1 13.6 12.6 12.0 12.1 8.0	TD  1 2 0 16 11 12 11 2 6 12 7 4 13 9 10 6 9 6 10 4 4 12 7 6 8 0	LR 28 51 58 85 77 66 46 48 82 53 51 49 39 32 27 44 66 56 66 50 45 38 48 35 39

1988 1989 1990 1991 1992 1993 1994 1995 1996	Tim Brown Mervyn Fernandez Mervyn Fernandez Ethan Horton Tim Brown Tim Brown Tim Brown Tim Brown Tim Brown	43 57 52 53 49 80 89 89	725 1069 839 650 693 1180 1309 1342 1104	16.9 18.8 16.1 12.3 14.1 14.8 14.7 15.1 12.3	5 9 5 7 7 9 10 9	65 75 66 52 68 71 77 80 42
1997 1998 1999 2000 2001 2002	Tim Brown Tim Brown Tim Brown Tim Brown Tim Brown Jerry Rice	104 81 90 76 91 92	1408 1012 1344 1128 1165 1211	13.5 12.5 14.9 14.8 12.8 13.2	5 9 6 11 9 7	59 49 47 45 46 75
2003 2004 2005	Jerry Rice Jerry Porter Jerry Porter	63 64 76	869 998 942	13.8 15.6 12.4	2 9 5	47 52 49
			SCORING			
1960	Tony Teresa	<b>TD</b> 10	<b>PAT</b> 0	<b>FG</b> 0		Total 60
1961	George Fleming	1	24	11		63
1962	Clem Daniels	8	0	0		48
1963 1964	Art Powell Mike Mercer	16 0	0 34	0 15		96 79
1964	Clem Daniels	12	0	0		79 72
	Art Powell	12	0	0		72
1966	Mike Eischeid	0	37	11		70
1967 1968	George Blanda George Blanda	0 0	56 54	20 21		116 117
1969	George Blanda	Ö	45	20		105
1970	George Blanda	0	36	16		84
1971 1972	George Blanda George Blanda	0 0	41 44	15 17		86 95
1973	George Blanda	0	31	23		100
1974	Cliff Branch	13	0	0		78
1975 1976	Pete Banaszak Cliff Branch	16 12	0	0		96 72
1977	Errol Mann	0	39	20		99
1978	Errol Mann	0	33	12		66
1979 1980	Jim Breech Chris Bahr	0 0	41 41	18 19		95 98
1981	Chris Bahr	0	27	14		69
1982	Marcus Allen	14	0	0		84
1983 1984	Chris Bahr Marcus Allen	0 18	51 0	21 0		114 108
1985	Chris Bahr	0	40	20		100
1986	Chris Bahr	0	36	21		99
1987 1988	Chris Bahr Chris Bahr	0	27 37	19 18		84 91
1989	Jeff Jaeger	0	34	23		103
1990	Jeff Jaeger	0	40	15		85
1991 1992	Jeff Jaeger Jeff Jaeger	0	29 28	29 15		116 73
1993	Jeff Jaeger	0	27	35		132
1994	Jeff Jaeger	0	31	22		97
1995 1996	Jeff Jaeger Cole Ford	0 0	22 36	18 24		61 108
1997	Cole Ford	0	33	13		72
1000	James Jett	12	0	0		72
1998 1999	Greg Davis Michael Husted	0	31 30	17 20		82 90
2000	Sebastian Janikowski	0	46	22		112
2001	Sebastian Janikowski	0	42	23		111
2002 2003	Sebastian Janikowski Sebastian Janikowski	0 0	50 28	26 22		128
2003	Sebastian Janikowski	0	28 31	25		94 106
2005	Sebastian Janikowski	Ö	30	20		90

		IN:	<b>TERCEPTION</b>	IS		
		No.	Yds.	Avg.	TD	LR
1960	Eddie Macon	9	105	11.7	1	42
1961	Joe Cannavino	5	14	2.8	0	9
1962	Tom Morrow	10	141	14.1	0	36
1963	Tom Morrow	9	104	11.5	0	35
1964	Fred Williamson	6	40	6.7	0	28
1965	Warren Powers	5	56	11.2	0	12
1966	Warren Powers	5	88	17.6	0	35
1967	Willie Brown	7	33	4.7	0	25
1968	Dave Grayson	10	195	19.5	1	54
1969 1970	Dave Grayson	8	132 5	16.5 1.0	1 0	76
1970	Kent McCloughan Nemiah Wilson	5 5	70	1.0	0	5 22
1971	Jack Tatum	4	91	22.8	0	56
1973	George Atkinson	3	48	16.0	0	36
1974	Alonzo Thomas	6	70	11.7	1	34
1975	Alonzo Thomas	6	86	14.3	0	48
1976	Monte Johnson	4	40	10.0	Õ	22
1977	Jack Tatum	6	146	24.3	Õ	41
1978	Charles Phillips	6	121	20.2	1	42
1979	Lester Hayes	7	100	14.3	2	52
1980	Lester Hayes	13	273	21.0	1	62
1981	Odis McKinney	3	38	12.7	0	34
1982	Burgess Owens	4	56	14.0	0	35
1983	Vann McElroy	8	68	8.5	0	28
1984	Mike Haynes	6	220	36.7	1	97
1985	Lester Hayes	4	27	6.8	1	27
1986	Vann McElroy	7	105	15.0	0	28
1987	Vann McElroy	4	41	10.3	1	35
1988	Mike Haynes	3	30	10.0	0	30
	Vann McElroy	3	17	5.7	0	13
1989	Eddie Anderson	5	233	46.6	2	87
1990	Eddie Anderson	3	19	16.3	0	15
	Terry McDaniel	3	20	6.7	0	15
1001	Mike Harden	3	19	6.3	0	15
1991 1992	Ronnie Lott	8 4	52 180	6.5 45.0	0 0	27 67
1992	Terry McDaniel Terry McDaniel	5	87	45.0 17.4	1	36
1994	Terry McDaniel	7	103	14.7	2	35
1995	Terry McDaniel	6	46	7.7	1	42
1996	Terry McDaniel	5	150	30.0	1	56
1997	Eric Turner	2	45	22.5	0	29
	Lionel Washington	2	44	22.0	Ō	44
	James Trapp	2	24	12.5	Ö	25
	Lorenzo Lynch	2	6	3.0	0	6
1998	Charles Woodson	5	118	23.6	1	46
	Eric Allen	5	59	11.8	0	22
1999	Darrien Gordon	3	44	14.7	0	28
	Eric Turner	3	43	14.3	0	24
	Eric Allen	3	33	11.0	0	31
2000	Eric Allen	6	145	24.2	3	50
	William Thomas	6	68	11.3	1	46
2001	Tory James	5	72	14.4	0	23
2002	Rod Woodson	8	225	28.1	2	98
2003	Phillip Buchanon	6	176	29.3	2	83
2004	Phillip Buchanon	3	69	23.0	1	37
2005	Stuart Schweigert	2	35	17.5	0	33
		ы	MT DETIIDN	ıc		
		No.	NT RETURN Yds.	Avg.	TD	LR
1960	Jack Larscheid	12	106	8.8	0	41
1960	Charles Fuller	4	52	13.0	0	25
1962	Bob Garner	20	162	8.1	0	25
1963	Claude Gibson	26	307	11.8	2	85
1964	Claude Gibson	29	419	14.4	0	58
1965	Claude Gibson	31	357	11.8	1	58
1966	Rodger Bird	37	323	8.7	0	42
1967	Rodger Bird	46	612	13.3	Ö	78
	<u>-</u>					

1968	George Atkinson	36	490	13.6	2	86
	•					
1969	George Atkinson	25	153	6.1	0	30
1970	Alvin Wyatt	25	231	9.2	1	63
1971	George Atkinson	20	159	8.0	0	34
1972	George Atkinson	10	33	3.3	0	8
1973	George Atkinson	41	336	8.2	1	63
1974	Ron Smith	41	486	11.9	Ö	55
1975	Neal Colzie	48	655	13.6	0	64
1976	Neal Colzie	41	448	10.9	0	32
1977	Neal Colzie	32	334	10.4	0	23
1978	Neal Colzie	47	310	6.6	0	24
1979	Ira Matthews	32	165	5.2	0	20
1980	Ira Matthews	48	421	8.8	Ö	34
1981					1	
	Ted Watts	35	284	8.1		52
1982	Greg Pruitt	26	209	8.0	0	25
1983	Greg Pruitt	58	668	11.5	1	97
1984	Greg Pruitt	53	473	8.9	0	38
1985	Fulton Walker	62	692	11.2	0	32
1986	Fulton Walker	49	440	9.0	1	70
1987	Chris Woods	26	189	7.3	0	34
1988	Tim Brown	49	444	9.1	0	36
1989	Stefon Adams	19	156	8.2	0	15
1990	Tim Brown	34	295	8.7	0	39
1991	Tim Brown	29	330	11.4	1	75
1992	Tim Brown	37	383	10.4	0	40
1993	Tim Brown	40	465	11.6	1	74
1994	Tim Brown	40	487	12.2	Ö	48
1995	Tim Brown			10.1		
		36	364		0	38
1996	Tim Brown	32	272	8.5	0	36
1997	Desmond Howard	27	210	7.8	0	31
1998	Desmond Howard	45	541	12.0	2	75
1999	Darrien Gordon	42	397	9.5	0	78
2000	Darrien Gordon	29	258	8.9	Ö	36
2001	David Dunn	19	169	8.9	0	23
	Phillip Buchanon	15			1	
2002	Prillip Bucharion	15	178	14.0	I	83
	DI				_	
2003	Phillip Buchanon	36	491	13.6	2	80
	Phillip Buchanon Phillip Buchanon		491 121	13.6 5.8	2	80 18
2003		36			_	
2003 2004	Phillip Buchanon	36 21	121	5.8	0	18
2003 2004	Phillip Buchanon	36 21 34	121	5.8 5.5	0	18
2003 2004	Phillip Buchanon	36 21 34	121 186	5.8 5.5	0	18
2003 2004 2005	Phillip Buchanon Chris Carr	36 21 34 <b>KICK</b> No.	121 186 OFF RETUR Yds.	5.8 5.5 <b>RNS</b> <b>Avg.</b>	0 0 <b>TD</b>	18 34 <b>LR</b>
2003 2004 2005	Phillip Buchanon Chris Carr Jack Larscheid	36 21 34 <b>KICK</b> <b>No.</b> 30	121 186 <b>OFF RETUR</b> <b>Yds.</b> 852	5.8 5.5 <b>RNS</b> <b>Avg.</b> 28.4	0 0 7 <b>D</b> 0	18 34 <b>LR</b> 78
2003 2004 2005 1960 1961	Phillip Buchanon Chris Carr Jack Larscheid George Fleming	36 21 34 <b>KICK</b> <b>No.</b> 30 29	121 186 <b>OFF RETUR</b> Yds. 852 588	5.8 5.5 <b>RNS</b> <b>Avg.</b> 28.4 20.3	0 0 0 <b>TD</b> 0	18 34 <b>LR</b> 78 36
2003 2004 2005 1960 1961 1962	Phillip Buchanon Chris Carr  Jack Larscheid George Fleming Bo Roberson	36 21 34 <b>KICK</b> <b>No.</b> 30 29 27	121 186 <b>OFF RETUR</b> Yds. 852 588 748	5.8 5.5 <b>RNS</b> <b>Avg.</b> 28.4 20.3 27.7	0 0 0 <b>TD</b> 0 0	18 34 <b>LR</b> 78 36 87
2003 2004 2005 1960 1961 1962 1963	Phillip Buchanon Chris Carr  Jack Larscheid George Fleming Bo Roberson Bo Roberson	36 21 34 <b>KICK</b> <b>No.</b> 30 29 27 38	121 186 <b>OFF RETUF</b> Yds. 852 588 748 809	5.8 5.5 <b>Avg.</b> 28.4 20.3 27.7 21.2	0 0 0 <b>TD</b> 0 0 0	18 34 <b>LR</b> 78 36 87 58
2003 2004 2005 1960 1961 1962	Phillip Buchanon Chris Carr  Jack Larscheid George Fleming Bo Roberson	36 21 34 <b>KICK</b> <b>No.</b> 30 29 27	121 186 <b>OFF RETUR</b> Yds. 852 588 748	5.8 5.5 <b>RNS</b> <b>Avg.</b> 28.4 20.3 27.7	0 0 0 <b>TD</b> 0 0	18 34 <b>LR</b> 78 36 87
2003 2004 2005 1960 1961 1962 1963	Phillip Buchanon Chris Carr  Jack Larscheid George Fleming Bo Roberson Bo Roberson	36 21 34 <b>KICK</b> <b>No.</b> 30 29 27 38	121 186 <b>OFF RETUF</b> Yds. 852 588 748 809	5.8 5.5 <b>Avg.</b> 28.4 20.3 27.7 21.2	0 0 0 <b>TD</b> 0 0 0	18 34 <b>LR</b> 78 36 87 58
2003 2004 2005 1960 1961 1962 1963 1964	Phillip Buchanon Chris Carr  Jack Larscheid George Fleming Bo Roberson Bo Roberson Bo Roberson	36 21 34 <b>KICK</b> No. 30 29 27 38 36	121 186 <b>OFF RETUR</b> Yds. 852 588 748 809 975	5.8 5.5 <b>Avg.</b> 28.4 20.3 27.7 21.2 27.0	TD 0 0 1 0 0 0 0 0 0 0 0 0 0 0 0 0 0 0 0	18 34 <b>LR</b> 78 36 87 58 59
2003 2004 2005 1960 1961 1962 1963 1964 1965	Phillip Buchanon Chris Carr  Jack Larscheid George Fleming Bo Roberson Bo Roberson Bo Roberson Larry Todd Pervis Atkins	36 21 34 <b>KICK</b> <b>No.</b> 30 29 27 38 36 20 29	121 186 <b>OFF RETUR</b> Yds. 852 588 748 809 975 461	5.8 5.5 <b>Avg.</b> 28.4 20.3 27.7 21.2 27.0 23.1 21.0	TD 0 0 1 1 0 0 0 0 0 0 0	18 34 <b>LR</b> 78 36 87 58 59 50
2003 2004 2005 1960 1961 1962 1963 1964 1965 1966 1967	Phillip Buchanon Chris Carr  Jack Larscheid George Fleming Bo Roberson Bo Roberson Bo Roberson Larry Todd Pervis Atkins Dave Grayson	36 21 34 <b>KICK</b> <b>No.</b> 30 29 27 38 36 20 29	121 186 <b>OFF RETUF</b> <b>Yds.</b> 852 588 748 809 975 461 608 405	5.8 5.5 <b>Avg.</b> 28.4 20.3 27.7 21.2 27.0 23.1 21.0 21.3	TD 0 0 1 1 0 0 0 0 0 0 0 0 0 0	18 34 <b>LR</b> 78 36 87 58 59 50 35 29
2003 2004 2005 1960 1961 1962 1963 1964 1965 1966 1967 1968	Phillip Buchanon Chris Carr  Jack Larscheid George Fleming Bo Roberson Bo Roberson Bo Roberson Larry Todd Pervis Atkins Dave Grayson George Atkinson	36 21 34 <b>KICK</b> No. 30 29 27 38 36 20 29 19	121 186 <b>OFF RETUR</b> Yds. 852 588 748 809 975 461 608 405 802	5.8 5.5 <b>Avg.</b> 28.4 20.3 27.7 21.2 27.0 23.1 21.0 21.3 25.1	TD 0 0 1 0 0 0 0 0 0 0 0 0 0 0 0 0 0 0 0	18 34 LR 78 36 87 58 59 50 35 29 60
2003 2004 2005 1960 1961 1962 1963 1964 1965 1966 1967 1968 1969	Phillip Buchanon Chris Carr  Jack Larscheid George Fleming Bo Roberson Bo Roberson Bo Roberson Larry Todd Pervis Atkins Dave Grayson George Atkinson George Atkinson	36 21 34 <b>KICK</b> No. 30 29 27 38 36 20 29 19 32 16	121 186 <b>OFF RETUF</b> <b>Yds.</b> 852 588 748 809 975 461 608 405 802 382	5.8 5.5 <b>Avg.</b> 28.4 20.3 27.7 21.2 27.0 23.1 21.0 21.3 25.1 23.9	TD 0 0 1 0 0 0 0 0 0 0 0 0 0 0 0 0 0 0 0	18 34 LR 78 36 87 58 59 50 35 29 60 39
2003 2004 2005 1960 1961 1962 1963 1964 1965 1966 1967 1968 1969 1970	Phillip Buchanon Chris Carr  Jack Larscheid George Fleming Bo Roberson Bo Roberson Bo Roberson Larry Todd Pervis Atkins Dave Grayson George Atkinson George Atkinson	36 21 34 <b>KICK</b> No. 30 29 27 38 36 20 29 19 32 16 23	121 186 <b>OFF RETUF Yds.</b> 852 588 748 809 975 461 608 405 802 382 574	5.8 5.5 Avg. 28.4 20.3 27.7 21.2 27.0 23.1 21.0 21.3 25.1 23.9 25.0	TD 0 0 1 0 0 0 0 0 0 0 0 0 0 0 0 0 0 0 0	18 34 <b>LR</b> 78 36 87 58 59 50 35 29 60 39 62
2003 2004 2005 1960 1961 1962 1963 1964 1965 1966 1967 1968 1969 1970 1971	Phillip Buchanon Chris Carr  Jack Larscheid George Fleming Bo Roberson Bo Roberson Larry Todd Pervis Atkins Dave Grayson George Atkinson George Atkinson George Atkinson Clarence Davis	36 21 34 <b>KICK</b> <b>No.</b> 30 29 27 38 36 20 29 19 32 16 23 27	121 186 <b>OFF RETUF Yds.</b> 852 588 748 809 975 461 608 405 802 382 574 734	5.8 5.5 Avg. 28.4 20.3 27.7 21.2 27.0 23.1 21.0 21.3 25.1 23.9 25.0 27.2	TD 0 0 0 1 0 0 0 0 0 0 0 0 0 0 0 0 0 0 0	18 34 LR 78 36 87 58 59 50 35 29 60 39 62 44
2003 2004 2005 1960 1961 1962 1963 1964 1965 1966 1967 1968 1969 1970	Phillip Buchanon Chris Carr  Jack Larscheid George Fleming Bo Roberson Bo Roberson Bo Roberson Larry Todd Pervis Atkins Dave Grayson George Atkinson George Atkinson	36 21 34 <b>KICK</b> No. 30 29 27 38 36 20 29 19 32 16 23	121 186 <b>OFF RETUF Yds.</b> 852 588 748 809 975 461 608 405 802 382 574	5.8 5.5 Avg. 28.4 20.3 27.7 21.2 27.0 23.1 21.0 21.3 25.1 23.9 25.0	TD 0 0 1 0 0 0 0 0 0 0 0 0 0 0 0 0 0 0 0	18 34 <b>LR</b> 78 36 87 58 59 50 35 29 60 39 62
2003 2004 2005 1960 1961 1962 1963 1964 1965 1966 1967 1968 1969 1970 1971	Phillip Buchanon Chris Carr  Jack Larscheid George Fleming Bo Roberson Bo Roberson Larry Todd Pervis Atkins Dave Grayson George Atkinson George Atkinson George Atkinson Clarence Davis	36 21 34 <b>KICK</b> <b>No.</b> 30 29 27 38 36 20 29 19 32 16 23 27	121 186 <b>OFF RETUF Yds.</b> 852 588 748 809 975 461 608 405 802 382 574 734	5.8 5.5 Avg. 28.4 20.3 27.7 21.2 27.0 23.1 21.0 21.3 25.1 23.9 25.0 27.2	TD 0 0 0 1 0 0 0 0 0 0 0 0 0 0 0 0 0 0 0	18 34 LR 78 36 87 58 59 50 35 29 60 39 62 44
2003 2004 2005 1960 1961 1962 1963 1964 1965 1966 1967 1968 1969 1970 1971 1972 1973	Phillip Buchanon Chris Carr  Jack Larscheid George Fleming Bo Roberson Bo Roberson Bo Roberson Larry Todd Pervis Atkins Dave Grayson George Atkinson George Atkinson George Atkinson Clarence Davis Clarence Davis	36 21 34 <b>KICK</b> No. 30 29 27 38 36 20 29 19 32 16 23 27 18	121 186 <b>OFF RETUR Yds.</b> 852 588 748 809 975 461 608 405 802 382 574 734 464 504	5.8 5.5 Avg. 28.4 20.3 27.7 21.2 27.0 23.1 21.0 21.3 25.1 23.9 25.0 27.2 25.8 26.5	TD 0 0 1 1 0 0 0 0 0 0 0 0 0 0 0 0 0 0 0	18 34 28 78 36 87 58 59 50 35 29 60 39 62 44 49 76
2003 2004 2005 1960 1961 1962 1963 1964 1965 1966 1967 1970 1971 1972 1973 1974	Phillip Buchanon Chris Carr  Jack Larscheid George Fleming Bo Roberson Bo Roberson Bo Roberson Larry Todd Pervis Atkins Dave Grayson George Atkinson George Atkinson George Atkinson Clarence Davis Clarence Davis Clarence Davis Harold Hart	36 21 34 <b>KICK</b> No. 30 29 27 38 36 20 29 19 32 16 23 27 18 19	121 186 <b>OFF RETUF Yds.</b> 852 588 748 809 975 461 608 405 802 382 574 734 464 504 466	5.8 5.5 Avg. 28.4 20.3 27.7 21.2 27.0 23.1 21.0 21.3 25.1 23.9 25.0 27.2 25.8 26.5 25.9	TD 0 0 1 0 0 0 0 0 0 0 0 0 0 0 0 0 0 0 0	18 34 28 78 36 87 58 59 50 35 29 60 39 62 44 49 76 67
2003 2004 2005 1960 1961 1962 1963 1964 1966 1967 1968 1969 1970 1971 1972 1973 1974 1975	Phillip Buchanon Chris Carr  Jack Larscheid George Fleming Bo Roberson Bo Roberson Bo Roberson Larry Todd Pervis Atkins Dave Grayson George Atkinson George Atkinson George Atkinson Clarence Davis Clarence Davis Clarence Davis Harold Hart	36 21 34 <b>KICK</b> <b>No.</b> 30 29 27 38 36 20 29 19 32 16 23 27 18 19	121 186 <b>OFF RETUF</b> Yds. 852 588 748 809 975 461 608 405 802 382 574 734 464 504 466 518	5.8 5.5 Avg. 28.4 20.3 27.7 21.2 27.0 23.1 21.0 21.3 25.1 23.9 25.0 27.2 25.8 26.5 25.9 30.5	TD 0 0 0 1 0 0 0 0 0 0 0 0 0 0 0 0 1 1 0 0 0 0 1 1 0	18 34 2 LR 78 36 87 59 50 35 29 60 39 62 44 49 76 67 102
2003 2004 2005 1960 1961 1962 1963 1964 1965 1966 1967 1968 1969 1970 1971 1972 1973 1974 1975 1976	Phillip Buchanon Chris Carr  Jack Larscheid George Fleming Bo Roberson Bo Roberson Bo Roberson Larry Todd Pervis Atkins Dave Grayson George Atkinson George Atkinson George Atkinson Clarence Davis Clarence Davis Clarence Davis Harold Hart Harold Hart Rick Jennings	36 21 34 <b>KICK</b> <b>No.</b> 30 29 27 38 36 20 29 19 32 16 23 27 18 19 18	121 186 OFF RETUR Yds. 852 588 748 809 975 461 608 405 802 382 574 734 464 504 466 518 417	5.8 5.5 Avg. 28.4 20.3 27.7 21.2 27.0 23.1 21.0 21.3 25.1 23.9 25.0 27.2 25.8 26.5 25.9 30.5 26.1	TD 0 0 0 1 0 0 0 0 0 0 0 0 0 0 0 0 0 1 0	18 34 78 36 87 58 59 50 35 29 60 39 62 44 49 76 67 102 55
2003 2004 2005 1960 1961 1962 1963 1964 1965 1966 1967 1968 1970 1971 1972 1973 1974 1975 1976 1977	Phillip Buchanon Chris Carr  Jack Larscheid George Fleming Bo Roberson Bo Roberson Bo Roberson Larry Todd Pervis Atkins Dave Grayson George Atkinson George Atkinson George Atkinson Clarence Davis Clarence Davis Clarence Davis Harold Hart Harold Hart Harold Hart Rick Jennings Carl Garrett	36 21 34 <b>KICK</b> No. 30 29 27 38 36 20 29 19 32 16 23 27 18 19 18 17 16 21	121 186 OFF RETUR Yds. 852 588 748 809 975 461 608 405 802 382 574 734 464 504 466 518 417 420	5.8 5.5 Avg. 28.4 20.3 27.7 21.2 27.0 23.1 21.0 21.3 25.1 23.9 25.0 27.2 25.8 26.5 25.9 30.5 26.1 20.0	TD 0 0 1 1 0 0 0 0 0 0 0 0 0 0 0 0 0 0 0	18 34 28 78 36 87 59 50 35 29 60 39 62 44 49 76 67 102 55 31
2003 2004 2005 1960 1961 1962 1963 1964 1965 1966 1967 1970 1971 1972 1973 1974 1975 1976 1977 1978	Phillip Buchanon Chris Carr  Jack Larscheid George Fleming Bo Roberson Bo Roberson Bo Roberson Larry Todd Pervis Atkins Dave Grayson George Atkinson George Atkinson George Atkinson Clarence Davis Clarence Davis Clarence Davis Harold Hart Harold Hart Hick Jennings Carl Garrett Arthur Whittington	36 21 34 <b>KICK</b> <b>No.</b> 30 29 27 38 36 20 29 19 32 16 23 27 18 19 18 17 16 21 23	121 186 <b>OFF RETUF Yds.</b> 852 588 748 809 975 461 608 405 802 382 574 734 464 504 466 518 417 420 473	5.8 5.5 Avg. 28.4 20.3 27.7 21.2 27.0 23.1 21.0 21.3 25.1 23.9 25.0 27.2 25.8 26.5 25.9 30.5 26.1 20.0 20.6	TD 0 0 1 0 0 0 0 0 0 0 0 0 0 0 0 0 0 0 0	18 34 78 36 87 58 59 50 35 29 60 39 62 44 49 76 67 102 53 31 34
2003 2004 2005 1960 1961 1962 1963 1964 1965 1966 1967 1968 1970 1971 1972 1973 1974 1975 1976 1977	Phillip Buchanon Chris Carr  Jack Larscheid George Fleming Bo Roberson Bo Roberson Bo Roberson Larry Todd Pervis Atkins Dave Grayson George Atkinson George Atkinson George Atkinson Clarence Davis Clarence Davis Clarence Davis Harold Hart Harold Hart Harold Hart Rick Jennings Carl Garrett	36 21 34 <b>KICK</b> <b>No.</b> 30 29 27 38 36 20 29 19 32 16 23 27 18 19 18 17 16 21	121 186 OFF RETUR Yds. 852 588 748 809 975 461 608 405 802 382 574 734 464 504 466 518 417 420	5.8 5.5 Avg. 28.4 20.3 27.7 21.2 27.0 23.1 21.0 21.3 25.1 23.9 25.0 27.2 25.8 26.5 25.9 30.5 26.1 20.0	TD 0 0 1 1 0 0 0 0 0 0 0 0 0 0 0 0 0 0 0	18 34 28 78 36 87 59 50 35 29 60 39 62 44 49 76 67 102 55 31
2003 2004 2005 1960 1961 1962 1963 1964 1965 1966 1967 1970 1971 1972 1973 1974 1975 1976 1977 1978	Phillip Buchanon Chris Carr  Jack Larscheid George Fleming Bo Roberson Bo Roberson Bo Roberson Larry Todd Pervis Atkins Dave Grayson George Atkinson George Atkinson George Atkinson Clarence Davis Clarence Davis Clarence Davis Harold Hart Harold Hart Hick Jennings Carl Garrett Arthur Whittington	36 21 34 <b>KICK</b> <b>No.</b> 30 29 27 38 36 20 29 19 32 16 23 27 18 19 18 17 16 21 23	121 186 <b>OFF RETUF Yds.</b> 852 588 748 809 975 461 608 405 802 382 574 734 464 504 466 518 417 420 473	5.8 5.5 Avg. 28.4 20.3 27.7 21.2 27.0 23.1 21.0 21.3 25.1 23.9 25.0 27.2 25.8 26.5 25.9 30.5 26.1 20.0 20.6	TD 0 0 1 0 0 0 0 0 0 0 0 0 0 0 0 0 0 0 0	18 34 78 36 87 58 59 50 35 29 60 39 62 44 49 76 67 102 53 31 34
2003 2004 2005 1960 1961 1962 1963 1964 1966 1967 1968 1969 1970 1971 1972 1973 1974 1975 1976 1977 1978 1977	Phillip Buchanon Chris Carr  Jack Larscheid George Fleming Bo Roberson Bo Roberson Bo Roberson Larry Todd Pervis Atkins Dave Grayson George Atkinson George Atkinson George Atkinson Clarence Davis Clarence Davis Clarence Davis Harold Hart Harold Hart Rick Jennings Carl Garrett Arthur Whittington Ira Matthews Ira Matthews	36 21 34 <b>KICK</b> No. 30 29 27 38 36 20 29 19 32 16 23 27 18 19 18 17 16 21 23 35	121 186  OFF RETURY Yds. 852 588 748 809 975 461 608 405 802 382 574 734 464 504 466 518 417 420 473 873	5.8 5.5 Avg. 28.4 20.3 27.7 21.2 27.0 23.1 21.0 21.3 25.1 23.9 25.0 27.2 25.8 26.5 25.9 30.5 26.1 20.0 20.6 24.9	TD 0 0 1 0 0 0 0 0 0 0 0 0 0 0 0 0 1 0 0 0 0 1 1 0 0 0 0 1 1 0 0 0 1 1 0 0 0 0 1 1 0 0 0 0 1 1 0 0 0 0 1 1 0 0 0 0 1 1 0 0 0 0 1 1 0 0 0 0 1 1 0 0 0 0 1 1 0 0 0 0 1 1 0 0 0 0 1 1 0 0 0 0 1 1 0 0 0 0 0 1 1 0 0 0 0 0 1 1 0 0 0 0 0 1 1 0 0 0 0 0 1 1 0	18 34 78 36 87 58 59 50 35 29 60 39 62 44 49 76 67 102 55 31 34
2003 2004 2005 1960 1961 1962 1963 1964 1965 1966 1967 1968 1970 1971 1972 1973 1974 1975 1976 1977 1978 1979 1979 1980 1981	Phillip Buchanon Chris Carr  Jack Larscheid George Fleming Bo Roberson Bo Roberson Bo Roberson Larry Todd Pervis Atkins Dave Grayson George Atkinson George Atkinson George Atkinson Clarence Davis Harold Hart Harbur Whittington Ira Matthews Ira Matthews Arthur Whittington	36 21 34 <b>KICK</b> No. 30 29 27 38 36 20 29 19 32 16 23 27 18 19 18 17 16 21 23 35 29 29	121 186 OFF RETUR Yds. 852 588 748 809 975 461 608 405 802 382 574 734 464 504 466 518 417 420 473 873 585 563	5.8 5.5 Avg. 28.4 20.3 27.7 21.2 27.0 23.1 21.0 21.3 25.1 23.9 25.0 27.2 25.8 26.5 25.9 30.5 26.1 20.0 20.6 24.9 20.2 22.5	TD 0 0 0 1 0 0 0 0 0 0 0 0 0 0 0 0 0 0 0	18 34 78 36 87 59 50 35 29 60 39 62 44 49 76 67 102 55 31 34 104 45 47
2003 2004 2005 1960 1961 1962 1963 1964 1965 1966 1967 1971 1972 1973 1974 1975 1976 1977 1978 1979 1980 1981 1982	Phillip Buchanon Chris Carr  Jack Larscheid George Fleming Bo Roberson Bo Roberson Bo Roberson Larry Todd Pervis Atkins Dave Grayson George Atkinson George Atkinson George Atkinson Clarence Davis Harold Hart Harol	36 21 34 <b>KICK</b> No. 30 29 27 38 36 20 29 19 32 16 23 27 18 19 18 17 16 21 23 35 29 21	121 186  OFF RETUR Yds. 852 588 748 809 975 461 608 405 802 382 574 734 464 504 466 518 417 420 473 873 585 563 371	5.8 5.5 Avg. 28.4 20.3 27.7 21.2 27.0 23.1 21.0 21.3 25.1 23.9 25.0 27.2 25.8 26.5 25.9 30.5 26.1 20.0 20.6 24.9 20.2 22.5 28.4	TD 0 0 1 0 0 0 0 0 0 0 0 0 0 0 0 0 0 0 0	18 34 78 36 87 58 59 50 35 29 60 39 62 44 49 76 67 102 53 31 34 104 47 55
2003 2004 2005 1960 1961 1962 1963 1964 1965 1966 1967 1970 1971 1972 1973 1974 1975 1976 1977 1978 1979 1980 1981 1982 1983	Phillip Buchanon Chris Carr  Jack Larscheid George Fleming Bo Roberson Bo Roberson Bo Roberson Larry Todd Pervis Atkins Dave Grayson George Atkinson George Atkinson George Atkinson Clarence Davis Clarence Davis Clarence Davis Clarence Davis Clarence Davis Clarence Davis Harold Hart Harold Hart Harold Hart Hick Jennings Carl Garrett Arthur Whittington Ira Matthews Ira Matthews Arthur Whittington Greg Pruitt Cle Montgomery	36 21 34 <b>KICK</b> No. 30 29 27 38 36 20 29 19 32 16 23 27 18 19 18 17 16 21 23 35 29 25 14 21	121 186  OFF RETUF Yds. 852 588 748 809 975 461 608 405 802 382 574 734 464 504 466 518 417 420 473 873 585 563 371 464	5.8 5.5 Avg. 28.4 20.3 27.7 21.2 27.0 23.1 21.0 21.3 25.1 23.9 25.0 27.2 25.8 26.5 25.9 30.5 26.1 20.0 20.6 24.9 20.2 22.5 28.4	TD 0 0 1 0 0 0 0 0 0 0 0 0 0 0 0 0 0 0 0	18 34 78 36 87 58 59 50 35 29 60 39 62 44 49 76 67 102 55 31 34 104 45 47 45 48
2003 2004 2005 1960 1961 1962 1963 1964 1965 1966 1967 1970 1971 1972 1973 1974 1975 1976 1977 1978 1979 1980 1981 1982 1983 1984	Phillip Buchanon Chris Carr  Jack Larscheid George Fleming Bo Roberson Bo Roberson Bo Roberson Larry Todd Pervis Atkins Dave Grayson George Atkinson George Atkinson George Atkinson Clarence Davis Clarence Davis Clarence Davis Harold Hart Harold Hart Rick Jennings Carl Garrett Arthur Whittington Ira Matthews Ira Matthews Arthur Whittington Greg Pruitt Cle Montgomery Dokie Williams	36 21 34 <b>KICK</b> <b>No.</b> 30 29 27 38 36 20 29 19 32 16 23 27 18 19 18 19 12 32 16 23 27 18 19 19 21 22 16 23 27 18	121 186  OFF RETUF Yds. 852 588 748 809 975 461 608 405 802 382 574 734 464 504 466 518 417 420 473 873 585 563 371 464 621	5.8 5.5 Avg. 28.4 20.3 27.7 21.2 27.0 23.1 21.0 21.3 25.1 23.9 25.0 27.2 25.8 26.5 25.9 30.5 26.1 20.0 20.6 24.9 20.2 22.5 28.4 22.5 22.5	TD 0 0 1 0 0 0 0 0 0 0 0 0 0 0 0 0 0 0 0	18 34 78 36 87 58 59 50 35 29 60 39 62 44 49 76 67 102 55 31 34 45 47 548 62
2003 2004 2005 1960 1961 1962 1963 1964 1965 1966 1967 1971 1972 1973 1974 1975 1976 1977 1978 1979 1980 1981 1982 1983 1984 1985	Phillip Buchanon Chris Carr  Jack Larscheid George Fleming Bo Roberson Bo Roberson Bo Roberson Larry Todd Pervis Atkins Dave Grayson George Atkinson George Atkinson George Atkinson Clarence Davis Clarence Davis Clarence Davis Clarence Davis Clarence Davis Clarence Hardld Hart Harold Hart Harold Hart Rick Jennings Carl Garrett Arthur Whittington Ira Matthews Ira Matthews Ira Matthews Arthur Whittington Greg Pruitt Cle Montgomery Dokie Williams Fulton Walker	36 21 34 <b>KICK</b> <b>No.</b> 30 29 27 38 36 20 29 19 32 16 23 27 18 19 18 17 16 21 23 35 29 25 14 21	121 186 OFF RETUR Yds. 852 588 748 809 975 461 608 405 802 382 574 734 464 504 466 518 417 420 473 873 585 563 371 464 621 467	5.8 5.5 Avg. 28.4 20.3 27.7 21.2 27.0 23.1 21.0 21.3 25.1 23.9 25.0 27.2 25.8 26.5 25.9 30.5 26.1 20.0 20.6 24.9 20.2 22.5 28.4 22.1 25.9 20.2	TD 0 0 0 1 1 0 0 0 0 0 0 0 0 0 0 0 0 0 0	18 34 78 36 59 50 35 29 60 39 62 44 49 76 67 102 55 31 34 104 45 47 55 48 62 57
2003 2004 2005 1960 1961 1962 1963 1964 1965 1966 1967 1968 1970 1971 1972 1973 1974 1975 1976 1977 1978 1979 1980 1980 1981 1982 1983 1984 1985 1986	Phillip Buchanon Chris Carr  Jack Larscheid George Fleming Bo Roberson Bo Roberson Bo Roberson Larry Todd Pervis Atkins Dave Grayson George Atkinson George Atkinson George Atkinson Clarence Davis Clarence Davis Clarence Davis Clarence Davis Clarence Davis Clarence Davis Harold Hart Harold Hart Harold Hart Harold Hart Harold Hart Harold Hart Whittington Ira Matthews Ira Matthews Arthur Whittington Greg Pruitt Cle Montgomery Dokie Williams Fulton Walker Stefon Adams	36 21 34 <b>KICK</b> <b>No.</b> 30 29 27 38 36 20 29 19 32 16 23 27 18 19 18 17 16 21 23 35 29 21 21 21 22 21 21 22 21 21 22 21 21 21	121 186 OFF RETUR Yds. 852 588 748 809 975 461 608 405 802 382 574 464 504 466 518 417 420 473 873 585 563 371 464 621 467 573	5.8 5.5 Avg. 28.4 20.3 27.7 21.2 27.0 23.1 21.0 21.3 25.1 23.9 25.0 27.2 25.8 26.5 25.9 30.5 26.1 20.0 20.6 24.9 20.2 22.5 28.4 22.1 25.9 22.2 21.2	TD 0 0 1 0 0 0 0 0 0 0 0 0 0 0 0 0 0 0 0	18 34 78 36 87 59 50 35 29 60 39 62 44 49 76 67 102 55 31 34 104 47 55 48 65 57 51
2003 2004 2005 1960 1961 1962 1963 1964 1965 1966 1967 1971 1972 1973 1974 1975 1976 1977 1978 1979 1980 1981 1982 1983 1984 1985	Phillip Buchanon Chris Carr  Jack Larscheid George Fleming Bo Roberson Bo Roberson Bo Roberson Larry Todd Pervis Atkins Dave Grayson George Atkinson George Atkinson George Atkinson Clarence Davis Clarence Davis Clarence Davis Clarence Davis Clarence Davis Clarence Hardld Hart Harold Hart Harold Hart Rick Jennings Carl Garrett Arthur Whittington Ira Matthews Ira Matthews Ira Matthews Arthur Whittington Greg Pruitt Cle Montgomery Dokie Williams Fulton Walker	36 21 34 <b>KICK</b> <b>No.</b> 30 29 27 38 36 20 29 19 32 16 23 27 18 19 18 17 16 21 23 35 29 25 14 21	121 186 OFF RETUR Yds. 852 588 748 809 975 461 608 405 802 382 574 734 464 504 466 518 417 420 473 873 585 563 371 464 621 467	5.8 5.5 Avg. 28.4 20.3 27.7 21.2 27.0 23.1 21.0 21.3 25.1 23.9 25.0 27.2 25.8 26.5 25.9 30.5 26.1 20.0 20.6 24.9 20.2 22.5 28.4 22.1 25.9 20.2	TD 0 0 0 1 1 0 0 0 0 0 0 0 0 0 0 0 0 0 0	18 34 78 36 59 50 35 29 60 39 62 44 49 76 67 102 55 31 34 104 45 47 55 48 62 57

1988	Tim Brown	41	1098	26.8	1
1989	Stefon Adams	22	425	19.3	Ó
1990	Jamie Holland	32	655	20.5	0
1991	Jamie Holland	22	421	19.1	0
1992	Alexander Wright	18	325	18.1	Ö
1993	Raghib Ismail	25	605	24.2	0
1994	Raghib Ismail	43	923	21.5	Ö
1995	Raghib Ismail	36	706	19.6	Ö
1996	Carl Kidd	29	622	21.4	Ö
1997	Desmond Howard	61	1318	21.6	Ö
1998	Desmond Howard	49	1040	21.1	Ö
1999	Napoleon Kaufman	42	831	19.8	0
2000	David Dunn	44	1073	24.4	1
2001	Terry Kirby	46	1066	23.2	1
2002	Marcus Knight	29	705	25.5	0
2003	Doug Gabriel	29	646	22.3	1
2004	Doug Gabriel	53	1140	21.5	0
2005	Chris Carr	73	1752	24.0	0
			PUNTING	_	
		No.	Yds.	Avg.	LP
1960	Wayne Crow	76	2958	38.9	72
1961	Wayne Crow	61	2613	42.8	77
1962	Cotton Davidson	40	1569	39.2	64
1963	Mike Mercer	75 50	3007	40.0	53
1964	Mike Mercer	58	2446	42.1	67
1965	Mike Mercer	75	3079	41.1	70
1966	Mike Eischeid	64	2703	42.2	56
1967	Mike Eischeid	76	3364	44.3	62
1968	Mike Eischeid	64	2788	43.6	72 50
1969 1970	Mike Eischeid Mike Eischeid	69 79	2944 3121	42.7 39.5	58 57
1970		79 57	2013	39.4	56
1971	Jerry DePoyster Jerry DePoyster	57 55	2013	36.9	56 57
1973	Ray Guy	69	3127	45.3	72
1974	Ray Guy	74	3124	42.2	66
1975	Ray Guy	68	2979	43.8	64
1976	Ray Guy	67	2785	41.6	66
1977	Ray Guy	59	2552	43.3	74
1978	Ray Guy	81	3462	42.7	69
1979	Ray Guy	69	2939	42.6	71
1980	Ray Guy	71	3099	43.6	66
1981	Ray Guy	96	4195	43.7	69
1982	Ray Guy	47	1839	39.1	57
1983	Ray Guy	79	3384	42.8	67
1984	Ray Guy	91	3809	41.9	63
1985	Ray Guy	89	3627	40.8	68
1986	Ray Guy	90	3620	40.2	64
1987	Stan Talley	56	2277	40.7	63
1988	Jeff Gossett	91	3804	41.8	58
1989	Jeff Gossett	67	2711	40.5	60
1990	Jeff Gossett	60	2315	38.6	57
1991	Jeff Gossett	67	2961	44.2	61
1992	Jeff Gossett	77	3255	42.3	56
1993	Jeff Gossett Jeff Gossett	71	2971	41.8	61 65
1994	Jeff Gossett	77 75	3377	43.9	65
1995 1996	Jeff Gossett	75 57	3089 2264	41.2 39.7	60 64
1997	Leo Araguz	93	4189	45.0	63
1998	Leo Araguz	98	4256	43.4	64
1999	Leo Araguz	76	3045	40.1	56
2000	Shane Lechler	65	2984	45.9	69
2000	Shane Lechler	73	3375	46.2	65
2002	Shane Lechler	53	2251	42.3	70
2002	Shane Lechler	96	4503	46.9	73
2004	Shane Lechler	73	3409	46.7	67
2005	Shane Lechler	82	3744	45.7	64
		-			٠.

# RAIDERS SUPERLATIVES

	CEAC	N.	159	Bo Jackson	11-5-89 vs. Cincinnati
	SEASO 1,000 YARDS		158	Clem Daniels	12-22-63 vs. Houston
Yds.	Name	Year	156	Marcus Allen	12-5-82 vs. Seattle
1,759	Marcus Allen	1985	156	Marcus Allen	12-1-85 at Atlanta
1,294	Napoleon Kaufman	1997	156 155	Tyrone Wheatley Marcus Allen	10-22-00 vs. Seattle 12-2-84 at Miami
1,273	Mark van Eeghen	1977	152	Napoleon Kaufman	11-29-98 vs. Washington
1,168 1,114	Marcus Allen Harvey Williams	1984 1995	151	Mark van Eeghen	9-17-78 at Green Bay
1,110	Marv Hubbard	1972	149	Larry Todd	11-7-65 at Houston
1,099	Clem Daniels	1963	146	Charlie Smith	11-12-72 at Cincinnati
1,080	Mark van Eeghen	1978	146 144	Tyrone Wheatley Clem Daniels	12-16-00 at Seattle 12-20-64 vs. San Diego
1,046	Tyrone Wheatley	2000	144	Bo Jackson	10-29-89 vs. Washington
1,025 1,014	LaMont Jordan Marcus Allen	2005 1983	143	Marv Hubbard	12-5-71 at Atlanta
1,012	Mark van Eeghen	1976	143	Mark van Eeghen	10-23-77 at N.Y. Jets
	•		143 143	Mark van Eeghen Napoleon Kaufman	11-28-77 vs. Buffalo 10-25-98 vs. Cincinnati
	1,000 YARDS	RECEIVING	141	Tony Teresa	11-13-60 vs. Buffalo
Yds.	Name	Year	140	Napoleon Kaufman	
1,408	Tim Brown	1997	139	Napoleon Kaufman	
1,361 1,344	Art Powell Tim Brown	1964 1999	138	Kenny King	10-12-80 vs. San Diego
1,342	Tim Brown	1995	136 136	Kenny King Marcus Allen	9-12-80 vs. Washington 9-13-87 at Green Bay
1,309	Tim Brown	1994	136	Joe Aska	10-6-96 at N.Y. Jets
1,304	Art Powell	1963	135	Marcus Allen	11-17-85 vs. Cincinnati
1,260 1,247	Warren Wells Todd Christensen	1968 1983	135	Marcus Allen	12-8-85 at Denver
1,211	Jerry Rice	2002	135	Charlie Garner	12-28-02 vs. Kansas City
1,180	Tim Brown	1993	134 134	Arthur Whittington Harvey Williams	11-5-78 at Kansas City 11-5-95 at Cincinnati
1,165	Tim Brown	2001	134	Zack Crockett	1-2-05 vs. Jacksonville
1,153	Todd Christensen	1986	133	Mark van Eeghen	11-21-76 at Philadelphia
1,139 1,137	Jerry Rice Warren Wells	2001 1969	132	LaMont Jordan	12-18-05 vs. Cleveland
1,128	Tim Brown	2000	129 128	Bo Jackson Harvey Williams	12-10-90 at Detroit 10-30-94 vs. Houston
1,111	Cliff Branch	1976	127	Charlie Garner	9-8-02 vs. Seattle
1,104	Tim Brown	1996	126	Marcus Allen	1-2-83 at San Diego
1,092 1,069	Cliff Branch Mervyn Fernandez	1974 1989	126	Marcus Allen	10-6-85 vs. Kansas City
1,037	Fred Biletnikoff	1968	126 126	Napoleon Kaufman LaMont Jordan	
1,026	Art Powell	1966	125	Mary Hubbard	10-2-05 vs. Dallas 9-24-72 at Green Bay
1,012	Tim Brown	1998	123	Pete Banaszak	10-26-69 at San Diego
1,007 1,005	Todd Christensen	1984 2005	123	Marcus Allen	12-23-85 at Rams
1,005	Randy Moss	2005	122 122	LaMont Jordan Clem Daniels	10-23-05 vs. Buffalo
	3,000 YARDS	S PASSING	122	Mary Hubbard	11-3-63 vs. Kansas City 10-15-72 vs. Buffalo
Yds.	Name	Year	122	Napoleon Kaufman	
4,689	Rich Gannon	2002	121	Marv Hubbard	12-2-73 at Houston
3,917	Jeff George Rich Gannon	1997	120 119	Clarence Davis Marcus Allen	11-16-75 vs. Cleveland
3,840 3,828	Rich Gannon	1999 2001	118	Charlie Smith	11-10-85 at San Diego 11-24-68 at Cincinnati
3,759	Kerry Collins	2005	118	Mary Hubbard	12-11-72 vs. N.Y. Jets
3,615	Ken Stabler	1979	118	Frank Hawkins	10-23-83 at Dallas
3,495	Kerry Collins	2004	117	Marv Hubbard	10-27-74 at San Francisco
3,430 3,334	Rich Gannon Jeff Hostetler	2000 1994	117	Bo Jackson Amos Zereoue	12-16-90 vs. Cincinnati 10-3-04 at Houston (Texans)
3,302	Daryle Lamonica	1969	116	Clarence Davis	10-6-74 at Cleveland
3,245	Daryle Lamonica	1968	116	Mark van Eeghen	10-3-77 at Kansas City
3,242	Jeff Hostetler	1993	116	Marcus Allen	9-12-82 at San Francisco
3,227	Daryle Lamonica	1967	116 116	Napoleon Kaufman Napoleon Kaufman	9-22-96 vs. San Diego 9-27-98 at Dallas
	SINGLE (	SAME	115	Clem Daniels	9-26-65 vs. Houston
	100 YARDS		115	Marv Hubbard	12-8-73 vs. Kansas City
Yds.	Name	Game	115	Mary van Eeghen	12-21-80 at N.Y. Giants
227 221	Napoleon Kaufman Bo Jackson	10-19-97 vs. Denver 11-30-87 at Seattle	114 114	Mark van Eeghen Bo Jackson	10-9-77 at Cleveland 12-10-89 vs. Phoenix
200	Clem Daniels	10-20-63 vs. N.Y. Jets	113	Clem Daniels	10-8-65 at Boston
187	Clem Daniels	12-9-62 at Houston	112	Mark van Eeghen	12-11-77 vs. Minnesota
187	Hewritt Dixon	9-29-68 at Houston	112	Napoleon Kaufman	
173	Marcus Allen	11-24-85 vs. Denver	112	Tyrone Wheatley Marv Hubbard	11-5-00 vs. Kansas City 1-10-74 vs. Detroit
167 164	Clem Daniels Hewritt Dixon	10-25-64 vs. Denver 10-19-70 vs. Washington	111	Marcus Allen	1-10-74 vs. Detroit 10-28-85 vs. San Diego
162	Napoleon Kaufman	9-28-97 vs. St. Louis	111	Tyrone Wheatley	12-19-99 vs. Tampa Bay
160	Harvey Williams	10-8-95 vs. Seattle	110	Marcus Allen	11-25-84 vs. Indianapolis
			1		

109	Marcus Allen	12-15-85 vs. Seattle			
109	Napoleon Kaufman	11-16-97 at San Diego			
109	Napoleon Kaufman	10-19-97 vs. Denver			
109	Tyrone Wheatley	11-16-03 vs. Minnesota			
107	Wayne Crow	10-1-61 vs. Denver			
107	Mary Hubbard	11-3-74 at Denver			
107	Marcus Allen	10-21-84 at San Diego			
107	Marcus Allen	10-13-85 vs. New Orleans			
107	Eric Dickerson	11-22-92 vs. Denver			
107	Harvey Williams	10-23-94 vs. Atlanta			
106	Hewritt Dixon	10-25-70 vs. Pittsburgh			
105	Clarence Davis	10-30-77 at Denver			
105	Marcus Allen	9-19-83 vs. Miami			
104	Clem Daniels	11-15-64 vs. Houston			
104	Clem Daniels	12-12-65 vs. N.Y. Jets			
104	Clem Daniels	10-23-66 at N.Y. Jets			
104	Clem Daniels	11-13-66 at San Diego			
104	Hewritt Dixon	9-15-68 at Buffalo			
104	Marcus Allen	9-14-86 at Washington			
104	Napoleon Kaufman	11-24-96 vs. Seattle			
103	Clem Daniels	12-5-65 vs. Denver			
103	Marv Hubbard	10-4-71 at Cleveland			
103	Bo Jackson	11-12-89 at San Diego			
103	Eric Dickerson	11-29-92 at San Diego			
102	Clarence Davis	10-3-77 at Kansas City			
102	Kenny King	11-1-81 vs. New England			
102	Kenny King	12-7-81 vs. Pittsburgh			
102	Marcus Allen	9-7-86 vs. Denver			
102	Marcus Allen	10-23-88 at New Orleans			
102	Tyrone Wheatley	9-26-04 vs. Tampa Bay			
101	Clem Daniels	9-9-62 vs. N.Y. Titans			
101	Charlie Smith	11-19-72 at Denver			
101	Marcus Allen	11-3-85 at Seattle			
101	Harvey Williams	11-27-95 at San Diego			
100	Clarence Davis	11-6-77 vs. Seattle			
100	Booker Russell	11-25-79 at Denver			
100	Tyrone Wheatley	10-3-99 at Seattle			
100	Charlie Garner	11-24-02 at Arizona			
	CAREER	TOTAL			
	100-YARD RUSHING GAMES				

181

179

173

173

173

172

172

167

164

163

163

163 161

159 158

158

158

156

156

156

155

155

155

155

153

152

152

152

150

150

148

148

148

147

145

144

144

144

143

143 143

142

141

141

140

140

138

138

138

137

136

136

136

136

135

135

135

135

134

134

134

133

133

133

133

132

132

132

132

132

131

131

131

130

130

130

130

Randy Moss

Art Powell

Rod Barksdale

9-7-63 at Houston

12-21-86 vs. Indianapolis

100-YARD RUSHING GAMES				
Gms.	Name	Yrs. Played		
22	Marcus Allen	1982-92		
14	Clem Daniels	1961-67		
14	Napoleon Kaufman	1995-00		
10	Marv Hubbard	1969-75		
8	Mark van Eeghen	1974-81		
7	Bo Jackson	1987-90		
7	Tyrone Wheatley	1999-04		
5	Clarence Davis	1971-78		
5	Harvey Williams	1994-98		
4	Hewritt Dixon	1966-70		
4	Kenny King	1980-85		
3	Charlie Smith	1968-74		
3	Charlie Garner	2001-03		
3	LaMont Jordan	2005		
2	Eric Dickerson	1992		
1	Pete Banaszak	1966-78		
1	Wayne Crow	1960-61		
1	Tony Teresa	1960		
1	Larry Todd	1965-70		
1	Arthur Whittington	1978-81		
1	Booker Russell	1978-79		
1	Frank Hawkins	1981-87		
1	Joe Aska	1995-97		
1	Zack Crockett	1999-04		
1	Amos Zereoue	2004		
121	By 25 Backs			
	100 W1000 01011111110			

#### 100 YARDS RECEIVING

100 YARDS RECEIVING			
Yds.	Name	Game	
247	Art Powell	12-22-63 vs. Houston	
206	Art Powell	10-8-65 at Boston	
198	Warren Wells	10-11-70 vs. Denver	
193	Jessie Hester	11-30-86 vs. Philadelphia	
190	Tim Brown	10-24-99 vs. N.Y. Jets	
183	Tim Brown	12-5-93 at Buffalo	

Tim Brown 1-2-94 vs. Denver Marcus Allen 10-7-84 vs. Seattle Todd Christensen 11-20-86 at San Diego Clem Daniels 9-15-63 vs. Buffalo 10-8-00 at San Francisco Tim Brown Cliff Branch 10-10-76 at San Diego Tim Brown 12-21-97 vs. Jacksonville Warren Wells 12-8-68 vs. Denver Cliff Branch 11-7-76 at Chicago Tim Brown 11-2-97 at Carolina Tim Brown 11-19-95 vs. Dallas Jerry Rice 12-22-03 vs. Green Bay Fred Biletnikoff 11-23-67 at Kansas City Todd Christensen 11-2-86 vs. Denver Tim Brown 8-31-97 at Tennessee Tim Brown 10-31-93 vs. San Diego Cliff Branch 9-16-79 at Seattle Tim Brown 10-1-95 at N.Y. Jets 11-30-75 vs. Atlanta Cliff Branch Dick Dorsey 12-2-62 at San Diego Mervyn Fernandez 10-23-88 at New Orleans Tim Brown 9-8-97 vs. Kansas City Tim Brown 9-21-97 at N.Y. Jets 11-30-69 at N.Y. Jets Warren Wells Art Powell 10-25-64 vs. Denver Todd Christensen 10-16-83 at Seattle Art Powell 9-22-63 vs. Boston Tim Brown 12-3-95 vs. Kansas City Fred Biletnikoff 10-17-71 vs. Philadelphia James Jett 9-21-97 at N.Y. Jets Jerry Porter 12-19-04 vs. Tennessee Willie Gault 11-5-89 vs. Cincinnati Tim Brown 10-14-01 at Indianapolis Fred Biletnikoff 11-3-68 vs. Kansas City Jerry Rice 9-29-02 vs. Tennessee Tim Brown 12-28-02 vs. Kansas City Art Powell 11-29-64 at Denver Dokie Williams 9-28-86 vs. San Diego Tim Brown 10-8-95 vs. Seattle Jerry Porter 11-20-05 at Washington Art Powell 10-10-64 at N.Y. Jets Ronald Curry 12-5-04 vs. Kansas City Todd Christensen 12-1-83 at San Diego Tim Brown 12-26-98 vs. Kansas City James Jett 11-21-93 at San Diego Cliff Branch 12-1-74 vs. New England Cliff Branch 9-19-82 at Atlanta Fred Biletnikoff 11-24-68 at Cincinnati Warren Wells 11-2-69 at Cincinnati Dave Casper 10-3-76 at New England Todd Christensen 12-18-83 vs. San Diego Tim Brown 9-18-94 at Denver Art Powell 9-13-64 vs. Boston Cliff Branch 10-24-76 vs. Green Bay Daryl Hobbs 9-24-95 vs. Philadelphia Jerry Porter 11-28-04 at Denver Todd Christensen 10-28-85 vs. San Diego Mike Dyal 12-3-89 vs. Denver 9-23-90 vs. Pittsburgh Mervyn Fernandez Art Powell 9-18-66 vs. Kansas City Warren Wells 11-24-68 at Cincinnati Tim Brown 9-9-01 at Kansas City Jerry Rice 10-13-02 at San Diego Art Powell 12-8-63 vs. San Diego Fred Biletnikoff 9-20-69 vs. Miami Cliff Branch 9-23-75 vs. Baltimore James Lofton 12-6-87 vs. Buffalo Tim Brown 11-20-94 vs. New Orleans Dokie Williams 9-8-85 vs. N.Y. Jets Willie Gault 9-10-89 vs. San Diego Jerry Rice 11-18-01 vs. San Diego 9-18-88 vs. L.A. Rams James Lofton Mervyn Fernandez 10-7-90 at Buffalo Tim Brown 10-23-94 vs. Atlanta

9-8-05 at New England

129	Hewritt Dixon	10-16-66 at Kansas City	112	Dave Casper	11-5-78 at Kansas City
129	Malcolm Barnwell	9-16-84 at Kansas City	112	Calvin Muhammad	10-2-83 at Washington
128	Fred Biletnikoff	10-31-71 vs. Kansas City	112	Todd Christensen	11-10-85 at San Diego
128	Bob Chandler	12-21-81 at San Diego	112	James Lofton	12-13-87 at Kansas City
128	Cliff Branch	12-18-82 vs. L.A. Rams	112	James Jett	10-13-96 vs. Detroit
128	James Lofton Art Powell	11-8-87 at Minnesota 12-15-63 vs. Denver	112 111	Charlie Garner Mike Siani	9-7-03 at Tennessee
127 127	Warren Wells	9-27-70 at San Diego	111	Mike Siani	9-17-72 at Pittsburgh 9-16-73 at Minnesota
127	Tim Brown	12-24-95 vs. Denver	111	Cliff Branch	12-12-82 at Kansas City
127	Tim Brown	9-13-98 vs. N.Y. Giants	111	Mervyn Fernandez	10-1-89 vs. Seattle
127	Randy Moss	9-18-05 vs. Kansas City	110	Billy Cannon	10-10-64 at N.Y. Jets
126	Cliff Branch	12-3-79 at New Orleans	110	Fred Biletnikoff	12-17-67 vs. N.Y. Jets
126	Tim Brown	11-4-96 vs. Denver	110	Fred Biletnikoff	11-9-69 vs. Denver
125	Warren Wells	11-3-68 vs. Kansas City	110	Raymond Chester	10-19-70 vs. Washington
125	Cliff Branch	11-17-74 vs. San Diego	110	Cliff Branch	11-28-76 vs. Tampa Bay
125 125	Cliff Branch Mervyn Fernandez	11-23-80 at Philadelphia 12-24-89 at N.Y. Giants	110 110	Jerry Rice Tim Brown	11-24-02 at Arizona 9-28-03 vs. San Diego
125	Raghib Ismail	10-22-95 vs. Indianapolis	110	Ronald Curry	11-28-04 at Denver
125	Tim Brown	11-30-97 vs. Miami	109	Hewritt Dixon	11-25-64 vs. Denver
124	Cliff Branch	10-13-74 at San Diego	109	Clem Daniels	11-7-65 at Houston
124	Dave Casper	9-12-76 vs. Pittsburgh	109	Art Powell	10-23-66 at N.Y. Jets
124	Todd Christensen	10-25-87 vs. Seattle	109	Billy Cannon	11-20-66 at Denver
124	Mervyn Fernandez	9-24-89 at Denver	109	Art Powell	12-11-66 vs. Denver
123	Charles Hardy	12-4-60 vs. L.A. Chargers	109	Fred Biletnikoff	10-22-67 at Boston
123 123	Cliff Branch	10-20-80 at Pittsburgh	109 109	Fred Biletnikoff Fred Biletnikoff	11-17-68 vs. N.Y. Jets 11-26-70 at Detroit
123	Ethan Horton Randy Moss	11-17-91 vs. Seattle 10-2-05 vs. Dallas	109	Cliff Branch	9-16-79 at Seattle
123	Jerry Porter	10-30-05 at Tennessee	109	Todd Christensen	12-1-85 at Atlanta
122	Derrick Ramsey	11-21-81 vs. San Diego	109	Tim Brown	12-26-99 at San Diego
122	Dokie Williams	12-2-84 at Miami	108	Cliff Branch	11-3-74 at Denver
122	Steve Smith	9-26-88 at Denver	108	Mark van Eeghen	10-21-79 at N.Y. Jets
122	Tim Brown	1-2-00 at Kansas City	108	Willie Gault	12-18-88 vs. Seattle
122	Tim Brown	11-13-00 at Denver	108	Jerry Rice	12-30-01 at Denver
121	Art Powell	10-16-64 at Boston	107	Bo Roberson	11-11-62 vs. Houston
121 121	Fred Biletnikoff Tim Brown	11-24-74 vs. Denver 9-26-99 vs. Chicago	107 107	Fred Biletnikoff Raymond Chester	10-6-68 vs. Boston 10-25-70 vs. Pittsburgh
120	Todd Christensen	9-24-84 vs. San Diego	107	Morris Bradshaw	9-10-78 at San Diego
120	Tim Brown	9-22-96 vs. San Diego	107	Dokie Williams	11-9-86 at Dallas
119	Fred Biletnikoff	10-4-69 at Miami	107	Mervyn Fernandez	10-28-91 at Kansas City
119	Mervyn Fernandez	12-10-89 vs. Phoenix	107	Tim Brown	12-18-94 at Seattle
118	Fred Biletnikoff	10-24-65 vs. Boston	107	Tim Brown	10-26-97 at Seattle
118	Warren Wells	10-27-68 vs. Cincinnati	106	Warren Wells	9-21-68 at Miami
118	Jerry Rice	9-28-03 vs. San Diego	106	Tim Brown	12-8-91 vs. Buffalo
117 117	James Jett Willie Gault	11-28-93 at Cincinnati 12-22-90 at Minnesota	106 106	Rickey Dudley James Jett	9-28-97 vs. St. Louis 12-20-98 at San Diego
117	Tim Brown	11-14-99 vs. San Diego	105	Jack Larscheid	9-11-60 vs. Houston
117	Andre Rison	11-13-00 at Denver	105	Warren Wells	11-16-69 vs. San Diego
117	Tim Brown	11-25-01 at N.Y. Giants	105	Fred Biletnikoff	11-11-73 vs. Pittsburgh
117	Jerry Porter	10-6-02 at Buffalo	105	Todd Christensen	9-28-86 vs. San Diego
116	Tim Brown	10-18-93 at Denver	105	Rickey Dudley	12-8-98 at Baltimore
116	Tony Teresa	9 -11-60 vs. Houston	104	Alexander Wright	12-19-93 vs. Tampa Bay
116 116	Art Powell Art Powell	12-12-65 vs. N.Y. Jets 11-24-66 vs. Buffalo	104 104	Art Powell	9-2-66 at Miami
116	Fred Biletnikoff	10-22-73 at Denver	104	Dave Casper Marcus Allen	10-10-76 at San Diego 10-30-83 vs. Seattle
116	Mike Siani	10-22-73 at Denver	104	Todd Christensen	12-21-86 vs. Indianapolis
116	Todd Christensen	9-12-85 at Kansas City	104	Mervyn Fernandez	10-2-88 vs. Cincinnati
116	Rickey Dudley	11-9-97 vs. New Orleans	104	Tim Brown	9-13-92 at Cincinnati
116	James Jett	9-20-98 vs. Denver	104	Tim Brown	12-6-98 vs. Miami
116	Randy Moss	12-31-05 vs. N.Y. Giants	104	Doug Jolley	12-8-02 at San Diego
115	Bo Roberson	10-16-64 at Boston	103	Cliff Branch	10-31-76 vs. Denver
115 115	Fred Biletnikoff	11-22-70 vs. San Diego 11-13-77 vs. Houston	103 103	Sam Graddy	9-9-91 at Houston 11-11-02 at Denver
114	Cliff Branch Billy Cannon	9-17-67 vs. Houston	103	Jerry Rice Warren Wells	12-7-69 vs. Cincinnati
114	Todd Christensen	11-13-83 vs. Denver	102	Cliff Branch	11-10-74 vs. Detroit
114	Fred Biletnikoff	11-5-72 at Kansas City	102	Marcus Allen	9-7-86 at Denver
114	Tim Brown	11-28-88 at Seattle	102	Willie Gault	10-2-88 vs. Cincinnati
114	Sam Graddy	9-20-92 vs. Cleveland	102	Mervyn Fernandez	11-19-89 at Houston
114	Tim Brown	10-7-01 vs. Dallas	102	Tim Brown	12-17-95 at Seattle
113	Warren Wells	12-15-68 at San Diego	101	Clem Daniels	10-29-67 vs. San Diego
113	Fred Biletnikoff	9-20-70 at Cincinnati	101	Warren Wells	10-19-69 vs. Buffalo
113 113	Fred Biletnikoff Dokie Williams	11-23-75 at Washington 11-16-86 vs. Cleveland	101	Dave Casper Willie Gault	10-3-77 at Kansas City 12-10-90 at Detroit
113	James Lofton	10-9-88 vs. Miami	101 101	Willie Gault Doug Gabriel	12-10-90 at Detroit 10-23-05 vs. Buffalo
113	Mervyn Fernandez	12-18-88 vs. Seattle	100	Dave Casper	9-10-78 at San Diego
113	Tim Brown	10-31-99 vs. Miami	100	Napoleon Kaufman	10-5-97 vs. San Diego
113	Jerry Rice	12-8-02 at San Diego	100	Courtney Anderson	9-25-05 at Phildadelphia
113	Jerry Porter	10-24-04 vs. New Orleans	100	Doug Gabriel	12-31-05 vs. N.Y. Giants
112	Clem Daniels	10-30-66 at Boston			
112	Cliff Branch	12-6-76 vs. Cincinnati	I		

	100-YARD REC	IVING GAMES	350	Kerry Collins	10-24-04 vs. New Orleans
Gms.	Name	Yrs. Played	349	Daryle Lamonica	12-3-67 at San Diego
43	Tim Brown	1988-03	348	Jim Plunkett	11-20-86 at San Diego
22	Cliff Branch	1972-85	348	Rich Gannon	9-28-03 vs. San Diego
21	Fred Biletnikoff	1965-78	346	Marc Wilson	9-7-86 at Denver
17	Art Powell	1963-66	345	Kerry Collins	9-25-05 at Philadelphia
14	Todd Christensen	1979-88	344	Daryle Lamonica	9-21-68 at Miami
13	Warren Wells	1967-70	343	Ken Stabler	9-16-79 at Seattle
12	Mervyn Fernandez	1987-92	343	Kerry Collins	12-5-04 vs. Kansas City
7	Willie Gault	1988-93	342	Ken Stabler	9-12-76 vs. Pittsburgh
7	Jerry Rice	2001-04	342	Ken Stabler	12-16-79 vs. Seattle
6	Dave Casper	1974-80,1984	342	Rich Gannon	9-9-01 at Kansas City
6	James Jett	1993-02	342	Rich Gannon	12-2-02 vs. N.Y. Jets
6	Jerry Porter	2000-05	340	Rich Gannon	11-24-02 at Arizona
5	Dokie Williams	1983-87	339	Ken Stabler	10-10-76 at San Diego
5	James Lofton	1987-88	339	Marc Wilson	12-13-87 at Kansas City
4	Clem Daniels	1961-67	339	Kerry Collins	11-28-04 at Denver
4	Randy Moss	2005	338	Jeff Hostetler	9-18-94 at Denver
3	Billy Cannon	1964-69	337	Cotton Davidson	10-16-64 vs. Boston
3	Mike Siani	1972-77	337	Marc Wilson	12-6-87 vs. Buffalo
3	Marcus Allen	1982-92	336	Daryle Lamonica	12-17-67 vs. N.Y. Jets
3	Rickey Dudley	1996-00	335	Vince Evans	10-22-95 vs. Indianapolis
2	Raymond Chester	1970-72,1978-81	334	Rich Gannon	10-27-02 at Kansas City
2	Hewritt Dixon	1966-70	333	Daryle Lamonica	11-30-69 at N.Y. Jets
2	Bo Roberson	1962-65	333	Jeff Hostetler	10-8-95 vs. Seattle
2	Sam Graddy	1989-92	332	Marc Wilson	10-21-84 at San Diego
2	Ronald Curry	2002-04	332	Rich Gannon	10-13-02 at St. Louis
2	Doug Gabriel	2003-05	331	Kerry Collins	12-31-05 vs. N.Y. Giants
1	Morris Bradshaw	1974-81	328	Rich Gannon	12-8-02 at San Diego
1	Bob Chandler	1980-82	324 324	Jay Schroeder	10-2-88 vs. Cincinnati
1	Dick Dorsey	1962		Rich Gannon Jim Plunkett	1-2-00 at Kansas City
1	Charles Hardy	1960-62	322	Jim Plunkett	12-18-83 vs. San Diego 11-28-82 at Cincinnati
1	Jack Larscheid	1960-61	321 319	Jeff Hostetler	12-5-94 at San Diego
1 1	Derrick Ramsey	1978-82	318	Jim Plunkett	12-18-82 vs. L.A. Rams
	Tony Teresa	1960	318	Marc Wilson	10-23-83 at Dallas
1 1	Mark van Eeghen Calvin Muhammad	1974-81	317	Dan Pastorini	9-7-80 at Kansas City
1		1982-83	316	Daryle Lamonica	10-29-67 vs. San Diego
1	Malcolm Barnwell	1981-84	315	Cotton Davidson	9-15-63 vs. Buffalo
1	Jessie Hester Rod Barksdale	1985-87 1986	314	Marc Wilson	9-28-86 vs. San Diego
1	Steve Smith	1987-93	313	Daryle Lamonica	10-19-69 vs. Buffalo
1	Mike Dyal	1989-90	313	Ken Stabler	10-22-73 at Denver
1	Ethan Horton	1987, 1989-93	313	Jim Plunkett	9-16-84 at Kansas City
1	Alexander Wright	1907, 1909-93	313	Rich Gannon	12-30-01 at Denver
1	Daryl Hobbs	1993-95	311	Daryle Lamonica	11-17-68 vs. N.Y. Jets
1	Raghib Ismail	1993-95	311	Rich Gannon	11-18-01 vs. San Diego
1	Napoleon Kaufman	1995-95	310	Jeff Hostetler	1-2-94 vs. Denver
1	Andre Rison	2000	310	Jeff Hostetler	11-20-94 vs. New Orleans
1	Doug Jolley	2002-03	310	Rich Gannon	10-8-00 at San Francisco
1	Charlie Garner	2002-03	310	Kerry Collins	11-13-05 vs. Denver
1	Courtney Anderson	2004-05	309	Marc Wilson	10-7-84 vs. Seattle
239	By 49 Receivers	2004-03	307	Ken Stabler	9-10-78 at San Diego
200	Dy 40 1100014613		305	Rich Gannon	9-12-04 at Pittsburgh
	000 W		304	Ken Stabler	10-28-73 at Baltimore
Vala	300 YARDS		304	Jeff George	11-2-97 at Carolina
Yds.	Name	Game	303	Jim Plunkett	12-12-82 at Kansas City
424	Jeff Hostetler	10-31-93 vs. San Diego	303	Jim Plunkett	9-12-85 at Kansas City
419	Cotton Davidson	10-25-64 vs. Denver	303	Jeff George	9-13-98 vs. N.Y. Giants

300 YARDS PASSING				
Yds.	Name	Game	304	
424	Jeff Hostetler	10-31-93 vs. San Diego	303	
419	Cotton Davidson	10-25-64 vs. Denver	303	
407	Tom Flores	12-22-63 vs. Houston	303	
403	Rich Gannon	9-15-02 at Pittsburgh	302	
395	Todd Marinovich	9-20-92 vs. Cleveland	301	
382	Rich Gannon	11-13-00 at Denver		
381	Rich Gannon	9-29-02 vs. Tennessee		
380	Jay Schroeder	9-13-92 at Cincinnati	Gms	
375	Steve Beuerlein	9-18-88 vs. L.A. Rams	19	
374	Jeff George	9-21-97 vs. N.Y. Jets	10	
372	Jim Plunkett	10-2-83 at Washington	10	
371	Kerry Collins	12-19-04 vs. Tennessee	8	
368	Daryle Lamonica	10-27-68 at Cincinnati	8	
367	Marc Wilson	11-2-86 vs. Denver	7	
366	Jim Plunkett	11-30-86 vs. Philadelphia	6	
364	Daryle Lamonica	10-11-70 vs. Denver	4	
363	Jim Plunkett	9-24-84 vs. San Diego	3	
360	Ken Stabler	10-21-79 at N.Y. Jets	3	
361	Rich Gannon	10-20-02 vs. San Diego	2	
358	Cotton Davidson	11-22-64 vs. N.Y. Jets	1	
357	Rich Gannon	10-6-02 at Buffalo	1	
354	Daryle Lamonica	12-8-68 vs. Denver	1	
354	Jay Schroeder	12-18-88 vs. Seattle	1	
352	Rich Gannon	10-24-99 vs. N.Y. Jets	84	
352	Rich Gannon	11-11-02 at Denver		

	300-YARD PASSING	GAMES
Gms.	Name	Yrs. Played
19	Rich Gannon	1999-04
10	Daryle Lamonica	1967-74
10	Jim Plunkett	1978-86
8	Ken Stabler	1970-79
8	Marc Wilson	1980-87
7	Kerry Collins	2004-05
6	Jeff Hostetler	1993-95
4	Cotton Davidson	1962-69
3	Jay Schroeder	1988-92
3	Jeff George	1997-98
2	Tom Flores	1960-66
1	Dan Pastorini	1980
1	Steve Beuerlein	1988-90
1	Todd Marinovich	1991-92
1	Vince Evans	1987-95
84	By 15 Passers	

Jeff George

Rich Gannon

Tom Flores

9-13-98 vs. N.Y. Giants

10-16-66 at Kansas City

12-2-01 vs. Arizona

## RAIDERS IN PROFESSIONAL FOOTBALL HALL OF FAME



**ЈІМ ОТТО** 

C Miami (Fla.) 15 Years Joined Raiders: AFL Draft, 1959

Inducted into Pro Football Hall of Fame on Aug. 2, 1980...The only All-League center the American Football League ever had (1960-69)...Chosen to Hall of Fame AFL All-Star Team of the Decade...Named the All-American Football Conference center for three more seasons, 1970-72...Started in 210 consecutive league games, most in Raiders history...Including preseason, postseason and all-star games, he played in 308 games as a Raider...Last of the original Raiders...Participated in nine AFL All-Star Games and in the first three AFC-NFC Pro Bowls...During his 15-year career, the Raiders won seven division championships and the AFL Championship in 1967...Twice winner of the Gorman Award (1968 and 1971) as "Player Who Best Exemplifies the Pride and Spirit of the Oakland Raiders"...Selected to AFL-NFL 25-year All-Star Team...Third AFL player inducted into Hall of Fame...Elected to the Hall of Fame in his first year of eligibility...Rejoined Raiders front office in special projects in 1995.

# GEORGE BLANDA QB-K Kentucky 26 Years Joined Raiders: Trade, Houston, 1967

Inducted into Pro Football Hall of Fame on Aug. 1, 1981...The only player to celebrate a Silver Anniversary in pro football, ending his NFL career in 1975 with an all-time high 26 seasons...Set an NFL record with 2,002 points...Completed 1,911 passes in career for 26,920 yards and threw for 236 touchdowns...Played in 224 straight games, 340 overall...Raiders all-time scoring leader with 863 points...Led NFL eight times in extra points scored in a season, including 64 in 1961...Missed only 16 of 959 extra point attempts in 26 years...Kicked 335 field goals, including nine of 50 yards or more...Named 1970 Player of the Year for quarterbacking and kicking feats...Winner of 1970 Gorman Award as "Player Who Best Exemplifies the Pride and Spirit of the Oakland Raiders"...Set Raider single-season scoring record with 117 points in 1968...Played in 11 championship games, seven with Raiders...Played on three AFL Championship teams, one with Oakland and two with Houston...Named to AFL-NFL 25-year All-Star Team...Chosen for the Hall of Fame in his first year of eligibility.

### **WILLIE BROWN**

CB Grambling 16 Years Joined Raiders: Trade, Denver, 1967

Inducted into Pro Football Hall of Fame on July 28, 1984...Shares Raider all-time lead in interceptions with 39...All-Pro seven times, played in five AFL All-Star Games and four NFL Pro Bowls...Named to All-Time AFL team at cornerback in 1969...Played in three AFL and six AFC Championship Games with Raiders, plus Super Bowls II and XI...Set Super Bowl record with 75-yard interception return for touchdown against Minnesota in Super Bowl XI...Had two other postseason interception returns for touchdowns — against Miami in 1970 and Pittsburgh in

1973...Intercepted at least one pass for NFL-record 16 straight seasons...Intercepted 54 passes in career, with 472 return yards, two touchdowns in league play...Tied NFL record with four interceptions against N.Y. Jets on November 15, 1964...Played in 205 games...MVP in 1965 AFL All-Star Game...Winner of 1968 Gorman Award as "Player Who Best Exemplifies the Pride and Spirit of the Oakland Raiders"...Raiders defensive captain for 10 years...Selected to AFL-NFL 25-year All-Star team...Chosen to the Hall of Fame in first year of eligibility...Originally signed as free agent by Houston Oilers, played four seasons with Denver Broncos...Served as Raiders defensive backfield coach from 1979-88...Head football coach at Long Beach State in 1991 and at L.A. Jordan High School in 1994...Inducted to Louisiana Sports Hall of Fame in 1992 and into Mississippi Sports Hall of Fame in 1994...Rejoined Raiders in 1995 as Director of Squad Development and returned to on-field coaching, tutoring Raider cornerbacks.

### **GENE UPSHAW**

## G Texas A&M 15 Years Joined Raiders: 1st round draft choice, 1967

Inducted into Pro Football Hall of Fame on Aug. 8, 1987...All-Pro or All-Conference eight times, played in six Pro Bowls and one AFL All-Star Game...Games played (217) is second-most in team history...Missed only one league game in career...207 consecutive league games and starts are both second on Raider list...First player in NFL history to participate in Super Bowls in three different decades (after 1967,1976 and 1980 seasons)...Holds Raider all-time record with 24 playoff game starts...Offensive team captain for nine years (1973-81)...Only second guard inducted into Pro Football Hall of Fame...During 15-year active pro career, the Raiders made 11 playoff appearances, won eight division titles, one AFL Championship, two AFC titles and two World Championships of Professional Football...Named to AFL-NFL 25-year All-Star, NFL 75th Anniversary All-Time and All-Monday Night Teams...Chosen to the Hall of Fame in first year of eligibility...Currently Executive Director of NFL Players Association.

# FRED BILETNIKOFF WR Florida State 14 Years Joined Raiders: 2nd round draft choice, 1965

Inducted into Pro Football Hall of Fame on July 30, 1988...No. 2 all-time in history of Silver and Black with 598 career catches...Ranked fourth on the NFL all-time receiving list at time of retirement...Also No. 2 among all-time Raiders in receiving yards (8,974) and receiving touchdowns (76)...Also caught 70 passes for 1,167 yards and 10 touchdowns in postseason games, ranking second on all-time NFL list upon retirement...Played in three AFL title games, five AFC Championships and Super Bowls II and XI...MVP in Super Bowl XI with four catches for 79 yards...Held NFL record of 10 straight seasons with 40 or more receptions (1967-76)...Raiders leading receiver for six consecutive seasons (1968-73)...Led NFL in receiving with 61 catches in 1971, then led AFC in 1972 with 58...All-AFL in 1969, All-AFC in 1970, 1972 and 1973...Played in two AFL All-Star Games and four Pro Bowls...Played in 190 games in 14 seasons...Had 21, 100-yard receiving games...Had four, 100-yard receiving games in playoffs...Never played in a losing season with the Raiders...Originally selected in the second round of the 1965 AFL Draft after recordsetting collegiate career at Florida State...Named to Walter Camp All-Century Team...Rejoined Raiders as wide receivers coach in 1989...Award in his name goes to nation's top collegiate wide receiver...Was Raiders wide receivers coach from 1989-94, handled quality control from 1995-96 and returned to coach receivers in 1997.

#### **ART SHELL**

## T Maryland-Eastern Shore

## 15 Years Joined Raiders: 3rd round draft choice, 1968

Inducted into Pro Football Hall of Fame on Aug. 5, 1989...All-American Football Conference selection six straight years from 1973-78...All-Pro in 1973, 1974 and 1977...Played in 207 league games, fourth-highest in history of Silver and Black...Selected to play in eight Pro Bowls, second-most of any Raider player, during career which spanned three decades...Played in 23 postseason contests, including eight AFL-AFC Championships and Raider victories in Super Bowls XI and XV...Credited with near-perfect performance in Raiders Super Bowl XI victory over Minnesota, limiting Vikings highly regarded defensive end Jim Marshall to no tackles, sacks or assists during 32-14 win...Played in first 156 games before missing five games due to preseason injury...Launched another streak of 51 straight games...Named to NFL All-Monday Night Team...Originally selected in third round of the 1968 AFL draft after stellar career as a two-way lineman at Maryland State-Eastern Shore...Raiders offensive line coach after retiring as a player in 1982 until 1988, when he became head coach of the Silver and Black...Served as head coach of the Raiders until 1994 and re-ioined the Silver and Black as head coach in 2006...Also served as NFL assistant with Kansas City and Atlanta and was the NFL's Senior Vice President for Football Operations and Development.

## TED HENDRICKS LB Miami (Fla.)

## 15 Years Joined Raiders: Free Agent, 1975

Inducted into Pro Football Hall of Fame on Aug. 4, 1990...Played in every game during his 15 NFL seasons, including nine with Silver and Black...Played in 131 consecutive league games with Raiders, 215 in career, most by any linebacker in NFL history...Member of all three Raider teams that won the World Championship of Professional Football (1976, 1980 and 1983 teams)...Intercepted 26 passes for 332 yards and one touchdown while recovering 16 opponents fumbles...Shares NFL record for most safeties in pro career with four...Also shares postseason NFL record for most opponent's fumbles recovered in career with four...Scored three touchdowns in career — on a fumble recovery, interception return and return of blocked punt...Named All-AFC seven times, All-NFC once and played in eight AFC-NFC Pro Bowls...Second round pick in the 1969 draft by Baltimore Colts...Was a member of Baltimore's Super Bowl V Championship team...Played for Colts before being traded to Green Bay in 1974, then joined Raiders as free agent in 1975...Three-time All-America linebacker/defensive end at the University of Miami...Named to the NFL 75th Anniversary All-Time team in 1994.

# AL DAVIS Scout, Assistant Coach, Head Coach, League Commissioner, Owner Joined Raiders: 1963

Inducted into Pro Football Hall of Fame on Aug. 1, 1992...Went from assistant coach of the Los Angeles, now San Diego Chargers, to head coach and general manager of the Raiders, to Commissioner of the American Football League and to principal owner and chief executive officer of the Raiders, transforming the failing franchise into pro football's winningest team...In first season in Oakland, team went 10-4 in 1963 with Davis being named Coach of the Year by AP, UPI, Sports Illustrated, Sporting News and his fellow coaches...Became the first sports figure ever honored by the Chamber of Commerce as Oakland's Young Man of the Year...In 1966, became Commissioner of the AFL at 36 and was acclaimed nation-

ally as the driving force who brought on the historic merger between the NFL and AFL...He played a vital role in the development of the game as a participant in the prestigious NFL Competition Committee and the NFL Owners Executive Committee...Has been chosen by a record eight Pro Football Hall of Fame inductees to present them at the Canton, Ohio ceremony — Lance Alworth, Jim Otto, George Blanda, Willie Brown, Gene Upshaw, Fred Biletnikoff, Art Shell and Ted Hendricks...Became the first recipient of the NFL Players Association's Retired Players Award of Excellence "for his contributions to the men who played the game" in 1991...As a member of the Executive Committee of the NFL Management Council, Davis was a major factor in achieving a collective bargaining agreement with the players...Was offensive end coach of the Los Angeles Chargers from 1960-62, before being named Raiders head coach/general manager at age 33...He attended Wittenberg College and Syracuse, earning a degree in English while playing football, basketball and baseball in 1950...Named line coach at Adelphi College in New York...His innovative technical football articles published in the leading coaching magazines gained him wide acclaim...Went into the U.S. Army, being assigned as head football coach at Ft. Belvoir. Virginia...There he molded a national power service team and capped one season by defeating Maryland, national collegiate football champions, in a squad game...On the staff of the Baltimore Colts in 1954, at age 24, concentrating on player personnel...During 1955-56, served as line coach and chief recruiter at The Citadel...Then spent three years at USC as line coach and in 1959, was also defensive coordinator.

#### **MIKE HAYNES**

## CB Arizona State 14 Years Joined Raiders: Trade, New England, 1983

Inducted into Pro Football Hall of Fame on July 26, 1997...Made nine Pro Bowl appearances in pro career...Credited with 46 career interceptions while playing with the Raiders and New England...Totaled 688 yards in interception returns and returned two interceptions for touchdowns in pro career...Tied for Raiders lead with three interceptions in 1988...Played in 43 consecutive games with Raiders before missing action in mid-season in 1986...Led league in return yards in 1984 with 220 yards on six interception returns, including single longest interception return of 97 yards at Miami...Had 13 career interceptions as a Raider...Joined Raiders in midseason 1983, played in final five league games plus three playoff wins...Had interception as Raiders downed Redskins in Super Bowl XVIII...Came to Raiders in trade with New England...Played out option with Patriots in 1982, completing seven seasons with New England...Made 58 consecutive starts with Patriots from 1976-79...Patriots top interceptor from 1976-78...New England's all-time punt return leader with 1,159 yards on 111 returns, a 10.4-yard average...Had two punt return touchdowns as a rookie in 1976, with runs of 89 and 62 yards...Also blocked and returned a field goal attempt for 65-yard touchdown in 1980...Fifth player and first defensive back taken in 1976 draft by New England...AFC Rookie of Year...All-Pro in 1978, 1982, 1984 and 1985 and All-Conference eight times... Named to NFL All-Time Team...All-America defensive back as junior and senior at Arizona State...Named MVP in 1976 Japan Bowl and 1973 Fiesta Bowl...Two-year letterman in track, winning conference long jump title one year and runner-up the other...Now is the NFL's Vice President of Player and Employee Development.

#### ERIC DICKERSON

RB Southern Methodist
14 Years Joined Raiders: Trade, Indianapolis, 1992

Inducted into Pro Football Hall of Fame on Aug. 7, 1999...Played 11 National Football League seasons and made six Pro Bowl appearances in pro

career...Began NFL career as first round pick, second selection overall, by L.A. Rams in 1983...Also played for Indianapolis Colts (1987-91), Raiders (1992) and Atlanta Falcons (1993)...Led Raiders in rushing in 1992 with 729 yards...Played 11 seasons, 146 games...All-America, one of the best college runners in NCAA history...Rushed for 4,450 yards in four seasons at SMU...Holds NFL rookie-season records for most rushing attempts — 390; most yards rushing — 1,808; most touchdowns rushing — 18...Set NFL records for rushing yards in a season — 2,105; 100-yard rushing performances — 12; and combined yards from scrimmage — 2,244 in 1984...Retired from NFL ranked third in career rushing yardage — 13,259...Gained a playoff-record 248 yards rushing in 1985 NFC Divisional Playoff Game...In 1987, traded from Rams to Colts in blockbuster deal that also involved the Bills...Recorded a then-record seven consecutive seasons with 1,000 yards rushing...Named NFL Player of the Year, 1984; NFL Offensive Player of the Year, 1986...All-NFC 1983, 1984, 1986, 1987 and 1988...All-NFC 1983, 1984 and 1986...All-AFC 1987 and 1988...Born in Sealy, Texas.

# HOWIE LONG DE-DT Villanova 13 Years Joined Raiders: 2nd round draft choice, 1981

Inducted into Pro Football Hall of Fame on July 29, 2000...Played 13 National Football League seasons, all with the Raiders, and made eight Pro Bowl appearances in pro career...Moved into starting role with the Raiders beginning in the fifth game of the strike-shortened 1982 season...Just the second Raider defensive lineman to make a Pro Bowl...First- or second-team All-Pro choice in 1983, 1984, 1985, 1986 and 1989, was also named All-AFC four times...In 1985, posted 10 sacks, with at least one in eight games and was selected as Raider Lineman's Club Defensive Lineman of the Year by his teammates...Although he missed much of the 1988 season due to injury, he still managed to record three sacks and intercept the first pass of his career, which he returned 73 yards in a game against Houston...Member of the NFL's All-Decade team of the 1980s, recorded 84 career sacks, not including 7.5 sacks in 1981 before the sack was an official NFL stat...Raiders second round pick in 1981 NFL Draft and the 48th player selected overall...Four-year letterman at Villanova and MVP in the 1980 Blue-Gray Game...Is a studio host for NFL pregame show on FOX.

# RONNIE LOTT DB Southern California 14 Years Joined Raiders: Free Agent, 1991

Inducted into Pro Football Hall of Fame on July 29, 2000...Played 14 National Football League seasons — including two with the Raiders — and made 10 Pro Bowl appearances in pro career at three positions — cornerback, free safety and strong safety...Named All-Pro eight times, All-NFC six times, and All-AFC once, selected to play in 10 Pro Bowls and was named to the NFL's 75th Anniversary Team...In his first NFL season, led a young secondary that helped the 49ers to win Super Bowl XVI...Became the second rookie in NFL history to return three interceptions for touchdowns and finished second to Lawrence Taylor for Rookie of the Year honors...Used at both left and right cornerback positions and as a free and strong safety during his 14-year career...In 1986, played 14 games at the free safety position before an injury sidelined him for the final two games of the season...Still led the league with a career-most 10 interceptions, recorded 77 tackles, three forced fumbles and two sacks...During his career with the 49ers (1981-90), Los Angeles Raiders (1991-92) and the New York Jets (1993-94), recorded 63 career interceptions and twice led the league...Surpassed the 1,000-career tackle mark in

1993 and had five seasons of at least 100 tackles...In his 10 seasons with the 49ers, San Francisco won eight NFC Western Division titles and four Super Bowls...In 20 playoff contests (all starts), he recorded nine interceptions, 89 tackles, one forced fumble, one fumble recovery and two touchdowns...San Francisco 49ers first round draft pick and the eighth player chosen overall in the 1981 NFL Draft following All-American college career at Southern California.

## DAVE CASPER

## TE Notre Dame 10 Years Joined Raiders: 2nd round draft choice, 1974

Inducted into Pro Football Hall of Fame on Aug. 3, 2002...Played 11 seasons in the NFL, seven-and-a-half with the Raiders...During that time, named All-Pro and All-AFC four times and was selected to play in four Pro Bowls...Traded to the Houston Oilers for a first round and two second round draft picks midway through 1980 season, finished the season with 56 receptions and was named to his fifth Pro Bowl...In 1984, after a brief stint with the Minnesota Vikings, returned to the Raiders, finish-5,216 with 378 receptions for career vards touchdowns...Outstanding play contributed to Raiders success and 32-14 victory over Vikings in Super Bowl XI...Outstanding blocker as well as receiver. . . Caught the game winning 10-yard touchdown pass in 1977 double-overtime AFC playoff game. . . The catch is referred to as "Ghost to the Post," in reference to his 42-yard reception that set up the tying field goal at the end of regulation...All-America as an offensive tackle in 1972 and an All-America tight end in 1973 at Notre Dame...Second round pick by the Raiders in the 1974 NFL Draft..."The Ghost" is now a Bay Area insurance executive.

#### **MARCUS ALLEN**

## RB Southern California 16 Years Joined Raiders: 1st round draft choice, 1982

Inducted into Pro Football Hall of Fame on Aug. 3, 2003...The 10th player selected in the 1982 NFL Draft...Played 16 NFL seasons, including 11 with the Los Angeles Raiders...Gained 12,243 yards rushing, 5,411 yards receiving and scored 145 touchdowns...1981 Heisman Trophy winner while at Southern California and NFL Rookie of the Year in 1982...During his 11 seasons with the Raiders, named to the Pro Bowl five times and added a sixth appearance in 1994, as a member of the Kansas City Chiefs...Was the Raiders leading rusher seven consecutive years...Led the Raiders in receptions with 51 in 1987...Named MVP in Super Bowl XVIII when the Raiders defeated the Washington Redskins 38-9 after rushing for 191 yards and scored two touchdowns, one a Super Bowl record 74-yarder...In 1985, named NFL MVP after leading the league with 1,759 rushing yards on 380 carries for a 4.6 yards per carry average and 11 touchdowns...Also caught 67 passes for 555 yards and scored an additional three touchdowns...In 1995, made NFL history when he became the first player in league history to rush for over 10,000 yards and catch passes for 5.000 more...Completed 12-of-27 passes for 282 yards and six touchdowns during his career...In 15 career playoff games, carried the ball 267 times for 1,347 yards and 11 touchdowns, averaging 5.0 yards per carry...Also added 52 catches for 522 yards and two receiving touchdowns...At the time of his retirement following the 1997 season, held the single-season record for most rushing and receiving yards combined (2,314), second in consecutive 100-yard games and was third in career-combined yardage.

## JAMES LOFTON WR 16 Years

## Stanford Joined Raiders: Trade, Green Bay, 1987

Inducted into Pro Football Hall of Fame on Aug. 3, 2003...Traded to the Raiders in 1987 and played two seasons for the Silver and Black...Later spent four seasons with the Buffalo Bills and also played for the L.A. Rams and Philadelphia Eagles in final NFL season...Entered NFL as No. 1 draft pick of Green Bay in 1978 and spent eight seasons with Packers...In 16 seasons, caught 764 passes for 14,004 yards an 18.3-yard average per catch...Recorded more than 50 catches in a season nine times...His 14,004 career-reception yardage mark was an NFL best at the time of his retirement, while his 43 games with 100 or more yards receiving ranked third...First NFL player to score a touchdown in 1970s, 1980s and 1990s...Named All-Pro four times, All-NFC three times and selected to play in eight Pro Bowls...In 1991, at age 35, became the oldest player in league history to record 1,000 receiving vards in a season and recorded a career-best 220 receiving vards in a game against the Cincinnati Bengals...In 13 playoff game appearances, caught 41 passes for 759 yards and eight touchdowns, including a seven-reception game in Super Bowl XXVI...In three of those playoff games, recorded 100-yard plus performances...Won NCAA long jump title as a senior at Stanford...Coaches wide receivers for San Diego Chargers.

#### **BOB BROWN**

#### T 10 Years

## Nebraska

Joined Raiders: Trade, L.A. Rams, 1971

Inducted into Pro Football Hall of Fame on Aug. 8, 2004...Played 10 pro seasons, his final three with the Raiders...First round draft pick (second overall) in the 1964 draft by the Philadelphia Eagles...Named first team All-NFL seven times...Earned NFL/NFC Offensive Lineman of the Year three times...Elected to six Pro Bowls — three with Eagles, two with Rams, and one with Raiders...Named to the NFL's All-Decade team of the 1960s...All-NFL seven of his 10 seasons with the Philadelphia Eagles (1964-68), L.A. Rams (1969-70) and Oakland Raiders (1971-73)...Two of the three years he did not make the All-NFL team, he was named second team All-NFL...In 1969, after five consecutive all-league seasons with the Eagles, was traded to Los Angeles and that year the Rams offensive line set an NFL record for protecting the passer...Voted college football's Lineman of the Year in 1963 by the Washington, D.C. Touchdown Club...All-America guard at Nebraska, was also drafted in the first round in 1964 by the Denver Broncos of the then-rival American Football League.

### JOHN MADDEN Head Coach Cal Poly, San Luis Obispo Joined Raiders: 1967

Inducted into Pro Football Hall of Fame on Aug. 5, 2006...Assistant Coach with Allan Hancock College, 1960-61; Head Coach with Allan Hancock College, 1962-63; Assistant Coach with San Diego State, 1964-66; Assistant Coach with The Oakland Raiders, 1967-68; Head Coach with the Raiders, 1969-78...Regular season record: 103-32-7...Postseason record: 9-7...Overall record: 112-39-7...His .759 winning percentage during regular season ranks highest among coaches with 100 career victories...One of the youngest head coaches in history when Raiders hired him in 1969 at age 32...AFL Coach of the Year, 1969...Under Madden, Oakland never suffered losing record...Led Raiders to Super Bowl XI...Team won 17 straight games between 1976-77 seasons, one short of NFL record at the time....Lead pro football analyst for NBC after also holding the same position for ABC's "Monday Night Football," Fox and CBS.

## RAIDERS ALL-LEAGUE PERFORMERS

1960—Center Jim Otto

1961—Center Jim Otto

1962—Center Jim Otto, defensive back Fred Williamson.

1963—Center Jim Otto, wide receiver Art Powell, running back Clem Daniels, defensive back Fred Williamson.

1964—Center Jim Otto, wide receiver Art Powell.

1965—Center Jim Otto, wide receiver Art Powell, defensive back Dave Grayson.

1966—Center Jim Otto, guard Wayne Hawkins, defensive back Kent McCloughan.

1967—Center Jim Otto, guard Gene Upshaw, tackle Harry Schuh, tight end Billy Cannon, quarterback Daryle Lamonica, running back Hewritt Dixon, defensive end Ben Davidson, defensive tackle Tom Keating, linebacker Dan Conners, defensive back Kent McCloughan.

1968 —Center Jim Otto, guard Gene Upshaw, running back Hewritt Dixon, defensive tackle Dan Birdwell, linebacker Dan Conners, defensive backs Willie Brown, Dave Grayson.

**1969**—Center Jim Otto, guard Gene Upshaw, tackle Harry Schuh, wide receivers Fred Biletnikoff, Warren Wells, quarterback Daryle Lamonica, defensive backs Willie Brown, Dave Grayson, linebacker Dan Conners, defensive tackle Tom Keating.

**1970—ALL PRO:** Center Jim Otto, guard Gene Upshaw, cornerback Willie Brown, wide receiver Fred Biletnikoff. **ALL CONFERENCE:** Otto, Upshaw, Brown, Biletnikoff, quarterback Daryle Lamonica, running back Hewritt Dixon, wide receiver Warren Wells, defensive tackle Tom Keating, tackle Harry Schuh.

**1971—ALL PRO:** Center Jim Otto, cornerback Willie Brown, tackle Bob Brown. **ALL CONFERENCE:** Otto, W. Brown, B. Brown, tight end Raymond Chester, guard Gene Upshaw, kick return specialist Clarence Davis.

**1972—ALL PRO:** Wide receiver Fred Biletnikoff, tackle Bob Brown, guard Gene Upshaw, cornerback Willie Brown. **ALL CONFERENCE:** Biletnikoff, B. Brown, Upshaw, W. Brown, center Jim Otto, tight end Raymond Chester.

1973 —ALL PRO: Tackle Art Shell, cornerback Willie Brown, punter Ray Guy. ALL CONFERENCE: Shell, W. Brown, Guy, wide receiver Fred Biletnikoff, quarterback Ken Stabler. 1974—ALL PRO: Wide receiver Cliff Branch, tackle Art Shell, guard Gene Upshaw, quarterback Ken Stabler, punter Ray Guy. ALL CONFERENCE: Branch, Shell, Upshaw, Stabler, Guy, defensive tackle Otis Sistrunk, linebacker Phil Villapiano, safety Jack Tatum. 1975—ALL PRO: Wide receiver Cliff Branch, punter Ray Guy. ALL CONFERENCE:

Branch, Guy, tackle Art Shell, linebacker Phil Villapiano, safety Jack Tatum.

1976—ALL PRO: Wide receiver Cliff Branch, tight end Dave Casper, punter Ray Guy.

**ALL CONFERENCE:** Branch, Casper, Guy, linebacker Ted Hendricks, tackle Art Shell. **1977—ALL PRO:** Wide receiver Cliff Branch, tight end Dave Casper, punter Ray Guy, tackle Art Shell, guard Gene Upshaw. **ALL CONFERENCE:** Casper, Branch, Guy, Shell, Upshaw, kicker Errol Mann, safety Jack Tatum.

1978—ALL PRO: Tight end Dave Casper, punter Ray Guy. ALL CONFERENCE: Casper, Guy, tackle Art Shell.

1979—ALL PRO: Tight ends Dave Casper, Ray Chester. ALL CONFERENCE: Casper, Chester.

**1980—ALL PRO:** Cornerback Lester Hayes, linebacker Ted Hendricks. **ALL CONFERENCE:** Hayes, Hendricks, punter Ray Guy.

**1981—ALL PRO:** Cornerback Lester Hayes. **ALL CONFERENCE:** Hayes, linebackers Ted Hendricks and Rod Martin.

- 1982—ALL PRO: Running back Marcus Allen, cornerback Lester Hayes, linebacker Ted Hendricks, linebacker Rod Martin. ALL CONFERENCE: Allen, Hayes, Hendricks, Martin. 1983—ALL PRO: Tight end Todd Christensen, defensive end Howie Long, linebacker
- Rod Martin. ALL CONFERENCE: Christensen, Long, Martin, cornerback Lester Hayes. 1984—ALL PRO: Tight end Todd Christensen, defensive end Howie Long, linebacker
- Rod Martin, cornerbacks Mike Haynes and Lester Hayes. ALL CONFERENCE: Long, Martin, Haynes, running back Marcus Allen, tackle Henry Lawrence.
- **1985—ALL PRO:** Running back Marcus Allen, tight end Todd Christensen, defensive end Howie Long, cornerback Mike Haynes. **ALL CONFERENCE:** Allen, Christensen, Long, Haynes, linebacker Matt Millen.
- **1986—ALL PRO:** Tight end Todd Christensen, middle guard Bill Pickel, defensive end Howie Long. **ALL CONFERENCE:** Christensen, Pickel, Long, safety Vann McElroy.
- 1987—ALL CONFERENCE: Tight end Todd Christensen, safety Vann McElroy.
- **1988—ALL PRO:** Kick returner Tim Brown. **ALL CONFERENCE:** Defensive end Greg Townsend.
- 1989—ALL CONFERENCE: Running back Bo Jackson, defensive end Greg Townsend. 1990—ALL PRO: Guard Steve Wisniewski, defensive end Greg Townsend. ALL CONFERENCE: Townsend, Wisniewski.
- **1991—ALL PRO:** Punter Jeff Gossett, kicker Jeff Jaeger, safety Ronnie Lott, guard Steve Wisniewski, defensive end Greg Townsend, center Don Mosebar, kick returner Tim Brown. **ALL CONFERENCE:** Brown, Jaeger, Lott, Townsend, Wisniewski.
- 1992—ALL PRO: Guard Steve Wisniewski, cornerback Terry McDaniel. ALL CONFER-ENCE: McDaniel, Wisniewski.
- **1993—ALL PRO:** Guard Steve Wisniewski, defensive end Anthony Smith, kick returner Raghib Ismail. **ALL CONFERENCE:** Cornerback Terry McDaniel, Wisniewski, Ismail, wide receiver Tim Brown, defensive end Howie Long.
- **1994—ALL PRO:** Cornerback Terry McDaniel, defensive tackle Chester McGlockton, guard Steve Wisniewski. **ALL CONFERENCE:** Wide receiver Tim Brown, McDaniel, McGlockton, Wisniewski.
- **1995—ALL PRO:** Cornerback Terry McDaniel, defensive tackle Chester McGlockton, guard Steve Wisniewski. **ALL CONFERENCE:** Wide receiver Tim Brown, McDaniel, McGlockton, defensive end Pat Swilling, Wisniewski.
- **1996—ALL PRO:** Cornerback Terry McDaniel, defensive tackle Chester McGlockton, guard Steve Wisniewski, **ALL CONFERENCE:** Wide receiver Tim Brown, McGlockton, Wisniewski.
- **1997—ALL PRO:** Wide receiver Tim Brown; defensive tackle Chester McGlockton, guard Steve Wisniewski, **ALL CONFERENCE:** Brown, McGlockton, Wisniewski.
- 1998—ALL PRO: Defensive tackle Darrell Russell. ALL CONFERENCE: Russell.
- 1999—ALL PRO: Defensive tackle Darrell Russell, cornerback Charles Woodson. ALL CONFERENCE: Russell, Woodson, center Barret Robbins, wide receiver Tim Brown, linebacker Greg Biekert.
- **2000—ALL PRO:** Quarterback Rich Gannon, punter Shane Lechler, guard Steve Wisniewski, cornerback Charles Woodson, linebacker Willliam Thomas, tackle Lincoln Kennedy. **ALL CONFERENCE:** Gannon, Wisniewski, Woodson.
- **2001—ALL PRO:** Quarterback Rich Gannon, tackle Lincoln Kennedy, punter Shane Lechler, cornerback Charles Woodson. **ALL CONFERENCE:** Gannon, Lechler, Woodson.
- **2002 ALL PRO:** Defensive tackle Rod Coleman, quarterback Rich Gannon, tackle Lincoln Kennedy, defensive tackle John Parrella, wide receiver Jerry Rice, center Barret Robbins, safety Rod Woodson. **ALL CONFERENCE:** Gannon, Kennedy, Woodson.
- 2003 ALL PRO: Punter Shane Lechler.
- 2004 ALL PRO: Punter Shane Lechler.
- 2005 ALL PRO: Defensive end Derrick Burgess. ALL CONFERENCE: Burgess.

# RAIDERS IN THE PRO BOWL

**	DD.	_	(4000 04 05 00+ 07)
Marcus Allen			
Fred Biletnikoff	WR	4	(1970,71,73,74)
Cliff Branch			
Bob Brown	T	1	(1971*)
Tim Brown	WR/KR	9	(1988,91,93,94,95,96,97,99,01)
Willie Brown	CB	4	(1970,71,72,73)
Derrick Burgess			
Dave Casper	TE	4	(1976,77,78,79)
Raymond Chester			
Todd Christensen	TE	5	(1983.84.85.86.87)
Dave Dalby	C	. 1	(1977)
Hewritt Dixon			
Rich Gannon	∩B	1	(1999 00 01 02)
Kevin Gogan			
Jeff Gossett			
			(1973,74,75,76,77,78,80)
Lester Hayes			
Mike Haynes	CB	3	(1984,85,86)
Ted Hendricks			
Ethan Horton	TE	1	(1991)
Jeff Hostetler			
Marv Hubbard			
Bo Jackson	RB	1	(1990*)
Jeff Jaeger	K	1	(1991)
Lincoln Kennedy			
Kenny King	RB	1	(1980*)
Daryle Lamonica			
Henry Lawrence			
Shane Lechler			
			(1983,84,85,86,87,89,92,93)
Ronnie Lott	DE	0	(1001)
Ronnie Lou	5		(1991)
Rod Martin			
Terry McDaniel	CB	5	(1992,93,94,95,96)
Vann McElroy			
Chester McGlockton			
Matt Millen			
Max Montoya			
Don Mosebar			
Jim Otto	C	3	(1970,71,72)
Greg Pruitt	KR	1	(1983)
Jerry Rice	R	1	(2002)
Barret Robbins			
Darrell Russell			
Harry Schuh	.T	1	(1970)
Art Shell	Т	8	(1972,73,74,75,76,77,78,80)
Otis Sistrunk			
Ken Stabler			
Jack Tatum			
Greg Townsend	O		(1000.01)
Greg Townsend	DE	2	(1990,91)
Gene Upshaw	G	6	(19/2,/3,/4,/5,/6,//)
Mark van Eeghen	RB	1	(1977)
Phil Villapiano			
Warren Wells	WR	1	(1970)
Steve Wisniewski	G	8	(1990,91,92*,93,94*,95,97,00)
Charles Woodson	CB	4	(1998,99,00,01)
Rod Woodson		1	(2002)
*Selected but did not play			

<sup>\*</sup>Selected but did not play

# **COACH OF THE YEAR**

Another tribute to the unparalleled success of the Raider organization is the selection of five head coaches as "Coach of the Year."

Al Davis1963
John Rauch1967
John Madden
Tom Flores
Art Shell

# RAIDERS IN AFL ALL-STAR GAME

George Atkinson	CB	2	(1968,69)
Fred Biletnikoff	WR	2	(1967,69)
Dan Birdwell	DT	1	(1968)
George Blanda	K	1	(1967)
Willie Brown	CB	3	(1967,68,69)
Billy Cannon	TE	1	(1969)
Dan Conners	LB	3	(1966,67,68)
Dave Costa	DT	1	(1963)
Clem Daniels	RB	4	(1963,64,65,66)
Ben Davidson	DE	3	(1966,67,68)
Cotton Davidson	QB	1	(1963)
Hewritt Dixon	RB	3	(1966,67,68)
Tom Flores	QB	1	(1966)
Dave Grayson	CB-S	3	(1965,66,69)
Wayne Hawkins	G	5	(1963,64,65,66,67)
Tom Keating	DT	2	(1966,67)
Daryle Lamonica			
Isaac Lassiter			
Archie Matsos	LB	1	(1963)
Kent McCloughan	CB	2	(1966,67*)
Alan Miller			
Gus Otto	LB	1	(1969)
			(1961,62,63,64,65,66,67,68,69)
Art Powell	WR	4	(1963,64,65,66)
Harry Schuh	T	2	(1967,69)
Gene Upshaw	G	1	(1968)
Warren Wells	WR	1	(1968)
Fred Williamson	CB	3	(1961,62,63)
Nemiah Wilson	CB	1	(1967)
*Selected but did not p	lay		

# INDIVIDUAL SUPER BOWL RECORDS HELD BY RAIDERS

MOST INTERCEPTIONS (GAME)

3 Rod Martin (XV)

MOST PASS INTERCEPTIONS (CAREER)

\*3 Rod Martin (XV, XVIII)

LOWEST INTERCEPTION PERCENTAGE (CAREER)

\*0.00 Jim Plunkett (XV, XVIII)
HIGHEST AVERAGE GAIN (CAREER)

9.6 Marcus Allen (XVIII)

\* Shares record

# RAIDERS POSTSEASON RESULTS

## **WON 25, LOST 18**

12/31/67	W	40-7	HOUSTON (AFL Championship)	(53,330)
1/14/68	L	14-33	GREEN BAY (SB II in Miami)	(75,546)
12/22/68	W	41-6	KANSAS CITY (AFL Playoff)	(53,357)
12/29/68	L	23-27	at N.Y. Jets (AFL Championship)	(62,627)
12/21/69	W	56-7	HOUSTON (AFL Playoff)	(53,539)
1/4/70	L	7-17	KANSAS CITY (AFL Championship)	
12/27/70	W	21-14	MIAMI (AFC Playoff)	(54,401)
1/3/71	L	17-27	at Baltimore (AFC Championship)	(56,368)
12/23/72	L	7-13	at Pittsburgh (AFC Playoff)	
12/22/73	W	33-14	PITTSBURGH (AFC Playoff)	(53,662)
12/30/73	L	10-27	at Miami (AFC Championship)	(80,047)
12/21/74	W	28-26	MIAMI (AFC Playoff)	(54,020)
12/29/74	L	13-24	PITTSBURGH (AFC Championship)	(54,004)
12/28/75	W	31-28	CINCINNATI (AFC Playoff)	(53,994)
1/4/76	L	10-16	at Pittsburgh (AFC Championship)	
12/18/76	W	24-21	NEW ENGLAND (AFC Playoff)	(54,037)
12/26/76	W	24-7	PITTSBURGH (AFC Championship)	(53,821)
1/9/77	W	32-14	MINNESOTA (SB XI in Pasadena)	(103,424)
12/24/77	W	37-31	at Baltimore (OT) (AFC Playoff)	(60,763)
1/1/78	L	17-20	at Denver (AFC Championship)	(75,044)
12/28/80	W	27-7	HOUSTON (AFC Wild Card Playoff)	(54,539)
1/4/81	W	14-12	at Cleveland (AFC Playoff)	(79,473)
1/11/81	W	34-27	at San Diego (AFC Championship)	(52,675)
1/25/81	W	27-10	PHILADELPHIA (SB XV in New Orleans)	(75,500)
1/8/83	W	27-10	CLEVELAND (AFC Playoff, Round 1)	
1/15/83	L	14-17	N.Y. JETS (AFC Playoff, Round 2)	(90,688)
1/1/84	W	38-10	PITTSBURGH (AFC Playoff)	
1/8/84	W	30-14	SEATTLE (AFC Championship)	(92,335)
1/22/84	W	38-9	WASHINGTON (SB XVIII in Tampa)	
12/22/84	L	7-13	at Seattle (AFC Wild Card Playoff)	(64,910)
1/5/86	L	20-27	NEW ENGLAND (AFC Playoff)	(89,289)
1/13/91	W	20-10	CINCINNATI (AFC Playoff)	(92,488)
1/20/91	L	3-51	at Buffalo (AFC Championship)	(80,632)
12/28/91	L	6-10	at Kansas City (AFC Wild Card Playoff)	(77,191)
1/9/94	W	42-24	DENVER (AFC Wild Card Playoff)	(67,800)
1/15/94	L	23-29	at Buffalo (AFC Playoff)	(80,290)
1/6/01	W	27-0	MIAMI (AFC Playoff)	
1/14/01	L	3-16	BALTIMORE (AFC Championship)	(62,784)
1/12/02	W	38-24	N.Y. JETS (AFC Wild Card)	
1/19/02	L	13-16	at New England (OT)(AFC Playoff)	
1/12/03	W	30-10	N.Y. JETS (AFC Playoff)	(62,207)
1/19/03	W	41-24	TENNESSEE (AFC Championship)	
1/26/03	L	21-48	TAMPA BAY (SB XXXVII in San Diego)	(67,603)

# RAIDERS POSTSEASON TEAM RECORDS

### GAME

Most Points Scored

56 vs. Houston (12-21-69)

Most Points, Opponent

51 at Buffalo (1-20-91) Most Points Scored, Quarter

28 vs. Houston (12-21-69)

Most Touchdowns

8 vs. Houston (12-21-69)

Most Field Goals

4 vs. Houston (12-31-67)

4 vs. Pittsburgh (12-22-73) Most Plays

89 at Baltimore (OT) (12-24-77)

Most Total Yards

510 vs. Cleveland (1-8-83) Most Rushing Attempts

55 vs. Pittsburgh (12-22-73)

Most Yards Rushing

266 vs. Minnesota (1-9-77) Most Touchdowns, Rushing

4 vs. Pittsburgh (1-1-84)

Most First Downs, Rushing

14 vs. Pittsburgh (12-22-73) **Best Rushing Average** 

7.0 vs. Washington (1-22-84)

Most Passing Attempts

47 at N.Y. Jets (12-29-68) Most Pass Completions

29 vs. Tennessee (1-19-03)

Most Yards Passing

393 at N.Y. Jets (12-29-68)

Best Passing Percentage 82.4 vs. Pittsburgh (12-22-73)

Most Touchdowns Passing

6 vs. Houston (12-21-69)

Most Passes Had Intercepted 6 at Buffalo (1-20-91)

Most First Downs Passing

17 at Baltimore (OT) (12-24-77) Most Passes Intercepted

5 vs. Seattle (1-8-84)

5 vs. Tampa Bay (1-26-03)

Most Yards, Interceptions

98 vs. Miami (1-6-01)

Most First Downs

28 at Baltimore (OT) (12-24-77) Most First Downs, Penalty

3 vs. Cincinnati (12-28-75)

at Baltimore (12-24-77)

at Denver (1-1-78)

3 vs. Miami (1-6-01) 3 vs. Tennessee (1-19-03)

Most Penalties

14 vs. Houston (12-21-69)

14 vs. Tennessee (1-19-03) Most Yards Penalized

127 vs. Tennessee (1-19-03)

Most Punts

at New England (1-19-02)

vs. Houston (12-28-90) 9 at Cleveland (1-4-81)

Most Yards Punting 460 vs. Houston (12-28-80) **Best Punting Average** 56.0 at San Diego (1-11-81)

Most Yards Punting, Opponent

280 at New England (1-19-02) Most Yards Passing, Opponent

351 at San Diego (1-11-81)

Most Total Yards, Opponent 434 at San Diego (1-11-81)

Most TDs Passing, Opponent 3 at N.Y. Jets (12-29-68)

3 vs. Denver (1-9-94)

Most TDs Rushing, Opponent 4 at Buffalo (1-20-91)

Fewest Points Scored, Opponent vs. Miami (1-6-01)

Fewest First Downs, Opponent 10 vs. Miami (1-6-01)

Fewest Total Yards, Opponent

146 vs. Houston (12-31-67) Fewest Yards Rushing, Opponent

28 vs. Houston (12-21-69)

Fewest Yards Passing. Opponent

26 vs. Miami (12-30-73) Most Punts, Opponent

13 at Baltimore (OT) (12-24-77)

Most Sacks

6 vs. Houston (12-21-69)

at Baltimore (OT) (12-24-77)

vs. Cleveland (1-8-83)

vs Washington (1-22-84)

# Raiders Postseason Individual Records

## SERVICE

## Games, Career

- 24 Gene Upshaw (1967-81)
- 23 Art Shell (1968-82)
- 23 Dave Dalby (1972-85)
- 22 Cliff Branch (1972-85)
- 22 Ray Guy (1973-86)

### Starts, Career

- 24 Gene Upshaw (1967-81)
- 18 Fred Biletnikoff (1965-78)
- 18 Cliff Branch (1972-85)
- 18 Art Shell (1968-82)
- 17 Dave Dalby (1972-85)
- 17 Ted Hendricks (1975-83)

#### **SCORING** CARFER

### **Most Points**

- 99 George Blanda (1967-75) 42 PAT. 19 FG
- 78 Chris Bahr (1980-88) 33 PAT. 15 FG

### Most Touchdowns

- 10 Fred Biletnikoff (1965-78)
- 10 Marcus Allen (1982-92)

## Most Extra Points

- 42 George Blanda (1967-75) 33 Chris Bahr (1980-88)
- **Most Field Goals** 
  - 19 George Blanda (1967-75)
  - 15 Chris Bahr (1980-88)

### Most Field Goal Attempts

- 33 George Blanda (1967-75)
- 19 Chris Bahr (1980-88)

### GAME

### Most Points

- 18 Fred Biletnikoff
- (12-22-68 vs. Kansas City) 18 Dave Casper
- (12-24-77 at Baltimore (OT)) 18 Napoleon McCallum

### (1-9-94 vs. Denver) **Most Touchdowns**

- 3 Fred Biletnikoff (12-22-68 vs. Kansas City)
- 3 Dave Casper (12-24-77 at Baltimore (OT))
- 3 Napoleon McCallum (1-9-94 vs. Denver)

## Most Extra Points

- 8 George Blanda (12-21-69 vs. Houston)
- 5 George Blanda (12-22-68 vs. Kansas City)
- 5 Chris Bahr
- (1-1-84 vs. Pittsburgh) 5 Chris Bahr
- (1-22-84 vs. Washington) 5 Sebastian Janikowski

# (1-19-03 vs. Tennessee)

- Most Field Goals 4 George Blanda
  - (12-31-67 vs. Houston)
  - 4 George Blanda (12-22-73 vs. Pittsburgh)

### Longest Field Goal

- 49 Jeff Jaeger (1-13-91 vs. Cincinnati)
- 48 George Blanda (1-3-71 at Baltimore)
- 47 Chris Bahr (12-28-80 vs. Houston)

## PASSING

### CAREER

### Most Passes Attempted

- 325 Ken Stabler (1970-79)
- 272 Jim Plunkett (1978-86)
- 238 Daryle Lamonica (1967-74)

# Most Passes Completed

- 188 Ken Stabler (1970-79)
- 162 Jim Plunkett (1978-86)

# 136 Rich Gannon (1999-04)

### Most Touchdown Passes

- 19 Ken Stabler (1970-79)
- 18 Daryle Lamonica (1967-74)11 Jim Plunkett (1978-86)
- 11 Rich Gannon (1999-04)

# Most Yards Gained Passing

- 2,398 Ken Stabler (1970-79)
- 2,293 Jim Plunkett (1978-86)
- 1,748 Daryle Lamonica (1967-74)

### Most Interceptions

- 12 Jim Plunkett (1978-86)
- 11 Ken Stabler (1970-79)
- 8 Rich Gannon (1999-04)

# Best Percentage (90 or more Attempts)

- 63.6 Rich Gannon (1999-04)
- 59.6 Jim Plunkett (1978-86)
- 57.8 Ken Stabler (1970-79)

### **GAME**

## Most Passes Attempted

- 47 Daryle Lamonica (12-29-68 at N.Y. Jets)
- 44 Rich Gannon (1-26-03 vs. Tampa Bay)

### **Most Passes Completed**

- 29 Rich Gannon
  - (1-19-03 vs. Tennessee)
- 24 Jim Plunkett (1-8-83 vs. Cleveland)
- 24 Rich Gannon (1-26-03 vs. Tampa Bay)
- 23 Rich Gannon (1-12-02 vs. N.Y. Jets)

## Most Touchdown Passes

- 6 Daryle Lamonica (12-21-69 vs. Houston)
- 5 Daryle Lamonica (12-22-68 vs. Kansas City)

# Best Percentage

- 82.4 Ken Stabler
  - (12-22-73 vs. Pittsburgh)
- 79.3 Rich Gannon (1-12-02 vs. N.Y. Jets)
- 76.5 Daryle Lamonica (12-21-69 vs. Houston)

## **Most Interceptions**

- 5 Rich Gannon
  - (1-26-03 vs. Tampa Bay)
- 4 Todd Marinovich (12-28-91 at Kansas City)
- 3 George Blanda (1-3-71 at Baltimore)
- 3 Daryle Lamonica (1-4-70 vs. Kansas City)
- 3 Ken Stabler
  - (12-29-74 vs. Pittsburgh)

- 3 Jim Plunkett
  - (1-15-83 vs. N.Y. Jets)
- 3 Marc Wilson (1-5-86 vs. New England)

### Most Yards Gained Passing

- 401 Daryle Lamonica (12-29-68 at N.Y. Jets)
- 386 Jim Plunkett
- (1-8-83 vs. Cleveland)
- 347 Daryle Lamonica (12-22-68 vs. Kansas City)

### **Longest Play**

- 86 Jeff Hostetler to
  - Tim Brown
- TD (1-15-94 at Buffalo) 82 Daryle Lamonica to Rod
  - Sherman TD (12-27-70 vs. Miami)

### RUSHING CAREER

## **Most Rushing Attempts**

- 163 Mark van Eeghen (1974-81)
- 157 Marcus Allen (1982-92)
- 128 Clarence Davis (1971-7 8)

# Most Yards Rushing

- 933 Marcus Allen (1982-92)579 Mark van Eeghen (1974-81)
- 506 Clarence Davis (1971-78)

### Most Touchdowns Rushing

- 8 Marcus Allen (1982-92)
- 5 Pete Banaszak (1966-78)

### 4 Mark van Eeghen (1974-81) Best Average Per Rush (90 or more Attempts)

- 5.9 Marcus Allen (1982-92)
- 3.9 Clarence Davis (1971-78)
- 3.7 Pete Banaszak (1966-78)

### GAME

- **Most Rushing Attempts** 
  - 25 Marcus Allen (1-8-84 vs. Seattle)
  - 22 Mark van Eeghen
  - (12-26-76 vs. Pittsburgh) 22 Marcus Allen
  - (1-5-86 vs. New England)

# Most Yards Rushing

- 191 Marcus Allen
  - (1-22-84 vs. Washington)
- 158 Charlie Garner (1-12-02 vs. N.Y. Jets
- (1-12-02 vs. N.Y. Jets) 15 Marcus Allen
- (1-8-84 vs. Seattle)

# Most Touchdowns Rushing

- 3 Napoleon McCallum (1-9-94 vs. Denver)
- Napoleon McCallum (1-15-94 at Buffalo)
- 2 Mary Hubbard
- (12-22-73 vs. Pittsburgh) 2 Pete Banaszak
- (1-9-77 vs. Minnesota) 2 Mark van Eeghen
- (1-4-81 at Cleveland)
  2 Marcus Allen
  - (1-8-83 vs. Cleveland)

- 2 Marcus Allen (1-1-84 vs. Pittsburgh)
- 2 Frank Hawkins (1-8-84 vs. Seattle)
- 2 Marcus Allen (1-22-84 vs. Washington)

# Best Average Per Rush (Minimum 6 rushes)

- 12.8 Bo Jackson (1-13-91 vs. Cincinnati)
- 10.5 Charlie Garner
- (1-12-02 vs. N.Y. Jets) 9.6 Marcus Allen
  - (1-22-84 vs. Washington)

### Longest Run From Scrimmage

- 80 Charlie Garner
  - (1-12-02 vs. N.Y. Jets)
- 74 Marcus Allen (1-22-84 vs. Washington)
- 69 Hewritt Dixon (12-31-67 vs. Houston)

### RECEIVING CAREER

### Most Pass Receptions

- 73 Cliff Branch (1972-85)
- 70 Fred Biletnikoff (1965-78)
- 36 Marcus Allen (1982-92)
- Most Yards Gained 1.289 Cliff Branch (1972-85)
- 1,167 Fred Biletnikoff (1965-78)

# 526 Tim Brown (1988-03) Most Touchdown Receptions

- 10 Fred Biletnikoff (1965-78)
- 7 Dave Casper (1974-80,84)
- 5 Cliff Branch (1972-85)

### Longest Pass Reception 86 Tim Brown

(1-15-94 at Buffalo)

# Best Average Per Catch (15 or more receptions)

- 17.7 Cliff Branch (1974-85)
- 17.1 Raymond Chester (1970-72, 78-81)

### GAME

### **Most Pass Receptions**

- 9 Tim Brown (1-19-03 vs. Tennessee)
- 9 Jerry Rice
- (1-12-02 vs. N.Y. Jets) 9 Fred Biletnikoff
  - (12-18-76 vs. New England)
- 9 Cliff Branch (12-29-74 vs. Pittsburgh)

# Most Yards Gained

- 190 Fred Biletnikoff (12-29-68 at N.Y. Jets)
- 186 Cliff Branch (12-29-74 vs. Pittsburgh)
- 183 Jerry Rice (1-12-02 vs. N.Y. Jets)

### Most Touchdown Receptions

- 3 Fred Biletnikoff (12-22-68 vs. Kansas City)
- 3 Dave Casper (12-24-77 at Baltimore (OT))

### **Longest Pass Reception** 86 Tim Brown

# (1-15-94 at Buffalo)

### Best Average Gain Per Catch (3 or more receptions)

- 37.0 James Jett
- (1-9-94 vs. Denver) 28.7 Tim Brown
  - (1-9-94 vs. Denver)

## **PUNT RETURNS**

#### CARFER

### Most Punt Returns

- 18 Neal Colzie (1975-78)
- 13 George Atkinson (1968-77)
- 13 Greg Pruitt (1982-84)

## **Most Yards Returned**

- 221 Neal Colzie (1975-78)
- 101 Greg Pruitt (1982-84)

### **Most Touchdowns**

None

# Best Average Per Return

- (10 or more returns) 12.3 Neal Colzie (1975-78)
- 8.0 Rodger Bird (1967-71)

### GAME

## Most Punt Returns

- 5 Rodger Bird
  - (12-31-67 vs. Houston)
  - 5 Neal Colzie (12-24-77 at Baltimore (OT))
  - 5 Grea Pruitt

### (1-1-84 vs. Pittsburgh) Most Yards Returned

- 64 Neal Colzie
  - (12-28-75 vs. Cincinnati) 53 Neal Colzie
- (12-18-76 vs. New England)

### **Most Touchdowns** None

# Best Average Per Return

- (3 or more returns) 17.7 Neal Colzie
  - (12-18-76 vs. New England)
- 16.0 Neal Colzie
  - (12-28-75 vs. Cincinnati)

### Longest Punt Return

- 37 George Atkinson
  - (12-23-72 at Pittsburgh)
- 25 Neal Colzie
  - (1-1-77 vs. Minnesota)

## KICKOFF RETURNS

# CAREER

## Most Kickoff Returns

- 16 Carl Garrett (1976-77)
- 16 Clarence Davis (1971-78)

### Most Yards Returned

- 481 Carl Garrett (1976-77)
- 343 Clarence Davis (1971-78)

### Best Average Per Return (10 or more returns)

- 30.0 Carl Garrett (1976-77) 27.9 George Atkinson
- (1968-77)**Most Touchdowns**

None

### **GAME**

### Most Kickoff Returns

- 8 Marcus Knight
- (1-26-03 vs. Tampa Bay) 5 Carl Garrett
  - (12-24-77 at Baltimore (OT))
- 4 by Several Players

### Most Yards Returned

- 169 Carl Garrett
  - (12-24-77 at Baltimore (OT))
- 119 Carl Garrett (12-18-76 vs.
  - New England)

### **Most Touchdowns** None

### Best Average Per Return (3 or more ret.)

- 37.0 Carl Garrett (1-1-78 at Denver)
- 33.8 Carl Garrett (12-24-77 at Baltimore (OT))

### Longest Kickoff Return

- 62 Carl Garrett (1-1-78 at Denver)
- 52 George Atkinson (1-4-70 vs. Kansas City)

#### INTERCEPTIONS

# CAREER

# Most Interceptions

- 8 Lester Hayes (1977-86)
- 7 Willie Brown (1967-77)

### Most Yards Returned

- 196 Willie Brown (1967-77)
- 98 George Atkinson (1968-77)

- **Most Touchdowns** 3 Willie Brown (1967-77)
  - 2 Lester Hayes (1977-86)
  - 1 George Atkinson (1968-77)
  - 1 Tory James (2002)

# **GAME**

### Most Interceptions

- 3 Rod Martin
  - (1-25-81 vs. Philadelphia)
- 2 Jack Tatum
- (1-4-76 vs. Pittsburgh)
- 2 Lester Hayes
- (1-28-80 vs. Houston)
- 2 Lester Hayes
- (1-4-81 at Cleveland) 2 Mike Davis
- (1-8-84 vs. Seattle)
- 2 Tory James (1-6-01 vs. Miami)

### Most Yards Returned

- 98 Tory James
- (1-6-01 vs. Miami)
- 75 Willie Brown
  - (1-9-77 vs. Minnesota)

### **Most Touchdowns**

- 1 George Atkinson (12-21-69 vs. Houston)
- 1 Willie Brown (12-27-70 vs. Miami)
- Willie Brown (12-22-73 vs. Pittsburgh)
- Willie Brown (1-9-77 vs. Minnesota)
- 1 Lester Haves (12-28-80 vs. Houston)
- 1 Lester Haves (1-1-84 vs. Pittsburgh)
- 1 Jack Squirek (1-22-84 vs. Washington)
- 1 Tory James (1-6-01 vs. Miami)

## Longest Interception Return

- 90 Tory James
  - (1-6-01 vs. Miami)
  - 75 Willie Brown (1-9-77 vs. Minnesota)

### **PUNTING**

### CAREER **Most Punts**

- 111 Ray Guy (1973-86)
- 42 Mike Eischeid (1966-71)

### **Most Yards Punting** 4,695 Ray Guy (1973-86)

- 1,797 Mike Eischeid (1966-71)
- Best Average Per Punt
  - 42.8 Mike Eischeid (1966-71) 42.3 Ray Guy (1973-86)

### GAME

## **Most Punts**

- 9 Shane Lechler (1-19-02 at New England)
- 9 Ray Guy
- (1-4-81 at Cleveland)
- 9 Ray Guy (12-28-80 vs. Houston)

### Most Yards Punting

- 460 Ray Guy (12-28-80 vs. Houston)
- 374 Ray Guy (12-24-77 at Baltimore (OT))

## Best Avg. Per Punt (3+ punts)

- 56.0 Ray Guy
- (1-11-81 at San Diego)
- 51.0 Ray Guy
- (12-28-80 vs. Houston)

### **Longest Punt**

- 71 Ray Guy
  - (1-11-81 at San Diego)
  - 66 Ray Guy
    - (12-28-80 vs. Houston)

# RAIDERS MONDAY NIGHT RECORD

		1970-2005 (36-21-1)
10/19/70 W	34-20	WASHINGTON
10/4/71 W	34-20	at Cleveland
10/9/72 W	34-0	at Houston
12/11/72 W	24-16	NEW YORK JETS(54,843)
10/22/73 T	23-23	at Denver
9/16/74 L	20-21	at Buffalo
9/22/75 W	31-21	at Miami
12/8/75 W 9/20/76 W	17-10 24-21	DENVER
12/6/76 W	35-20	at Kansas City
10/3/77 W	37-28	at Kansas City
11/28/77 W	34-13	BUFFALO
11/13/78 W	34-21	at Cincinnati
10/8/79 W	13-3	MIAMI
12/3/79 W	42-35	at New Orleans
10/20/80 W	45-34	at Pittsburgh(53,940)
1/17/80 W	19-17	at Seattle(64,771)
12/1/80 W	9-3	DENVER
9/14/81 W	36-10	at Minnesota
12/7/81 W	30-27	PITTSBURGH
12/21/81 L	10-23	at San Diego(52,975)
11/22/82 W 9/19/83 W	28-24 27-14	SAN DIEGO
9/24/84 W	33-30	SAN DIEGO(80,694)
11/12/84 L	14-17	at Seattle
12/10/84 W	24-3	at Detroit
10/28/85 W	34-21	SAN DIEGO
12/23/85 W	16-6	at L.A. Rams(68,904)
2/8/86 L	0-37	at Seattle(64,944)
10/12/87 L	14-30	at Denver
11/30/87 W	37-14	at Seattle(64,640)
9/26/88 W	30-27	at Denver (OT)
11/28/88 L	27-35	at Seattle
10/9/89 W	14-7	at New York Jets
11/19/90 W 12/10/90 W	13-10 38-31	at Miami
10/28/91 L	21-24	at Kansas City(77,870)
12/16/91 L	0-27	at New Orleans
9/28/92 L	7-28	at Kansas City
12/14/92 L	7-20	at Miami
10/18/93 W	23-20	at Denver
9/5/94 L	14-44	at San Francisco(69,357)
12/5/94 W	24-17	at San Diego(63,604)
10/16/95 L	0-27	at Denver(75,914)
11/27/95 L	6-12	at San Diego(63,177)
10/21/96 W	23-14	at San Diego(62,583)
11/4/96 L	21-22	DENVER
12/9/96 W 9/8/97 L	26-7 27-28	KANSAS CITY
11/24/97 L	3-31	KANSAS CITY
11/22/99 L	21-27	at Denver (OT)
11/13/00 L	24-27	at Denver (01)
11/5/01 W	38-28	DENVER
11/11/02 W	34-10	at Denver
12/2/02 W	26-20	NEW YORK JETS(62,257)
9/22/03 L	10-31	at Denver
10/20/03 L	10-17	KANSAS CITY(62,391)
12/22/03 L	7-41	GREEN BAY

# RAIDERS SHUTOUT VICTORIES

## (LEAGUE GAMES ONLY)

12/16/62	.20-0	BOSTON PATRIOTS
9/10/67	.51-0	DENVER BRONCOS
11/24/68	.34-0	at Cincinnati Bengals
9/26/71	.34-0	at San Diego Chargers
10/9/72	.34-0	at Houston Oilers
11/4/73	.42-0	NEW YORK GIANTS
9/29/74	.17-0	at Pittsburgh Steelers
10/5/75	.6-0	at San Diego Chargers
10/26/75	.25-0	SAN DIEGO CHARGERS
12/12/76	.24-0	at San Diego Chargers
9/18/77	.24-0	SAN DIEGO CHARGERS
9/8/85	.31-0	NEW YORK JETS
9/13/87	.20-0	at Green Bay Packers
9/15/91	.16-0	INDIANAPOLIS COLTS
10/18/92	.19-0	at Seattle Seahawks
11/22/92	.24-0	DENVER BRONCOS
12/19/99	.45-0	TAMPA BAY BUCCANEERS
12/28/02	.24-0	KANSAS CITY CHIEFS

# OVERTIME GAME RESULTS

### Won 14, Lost 17

WOII 14, L	
11/23/75W26-23	•
11/30/75 W37-34	
12/24/77 W37-31	at Baltimore (AFC Playoff)
10/1/78 W	at Chicago
	at San Diego
10/28/84 L19-22	DENVER
11/10/85 L34-40	3
11/24/85 W	
12/8/85 W 17-14	
11/20/86 W	
11/30/86 L27-33	
	at Denver
	DENVER
10/13/91 W23-20	at Seattle
	BUFFALO
	at Cincinnati
	DENVER
10/16/94 L17-20	
9/17/95 L17-23	at Kansas City
11/10/96 L17-20	
11/17/96 L13-16	
8/31/97 L21-24	
11/22/99 L21-27	
	at Kansas City
	at San Francisco
12/2/01 L31-34	ARIZONA
	at New England (AFC Playoff)
10/20/02 L21-27	
	SAN FRANCISCO
	SAN DIEGO
11/9/03 L24-27	NEW YORK JETS

# RAIDERS ATTENDANCE RECORDS

TOTAL ATTENDANCE—HOME AND AWAY							
Voor		Games	Total	Total	Total	Total	
Year	Home	Away	Preseason	Posiseas	on Games	Total	
1960	87,281	94,010	48,643		19	209,934	
1961	53,582	114,083	35,736		19	203,401	
1962	76,893	133,081	49,053		19	259,027	
1963	122,048	163,013	58,710		19	343,771	
1964	127,369	185,249	80,152		19	372,770	
1965	147,081	231,468	88,544		19	467,093	
1966	253,508	229,605	104,144		18	587,257	
1967	276,498	296,833	121,708	128,876	21	823,915	
1968	328,705	287,007	209,469	115,984	21	941,165	
1969	371,714	301,976	213,235	108,083	21	995,008	
1970	381,418	378,080	333,790	110,769	22	1,204,037	
1971	382,755	438,141	335,309		20	1,156,205	
1972	379,522	405,628	351,940	50,350	21	1,187,440	
1973	396,604	357,000	336,441	133,709	22	1,233,754	
1974	376,541	428,572	266,455	108,024	22	1,179,592	
1975	377,380	381,744	316,225	103,097	22	1,178,446	
1976	375,013	407,915	253,139	211,282	23	1,247,349	
1977	379,878	453,905	329,692	135,807	22	1,299,282	
1978	435,225	515,731	220,527		20	1,171,483	
1979	436,560	510,588	227,684		21	1,174,832	
1980	394,682	531,815	186,011	262,187	24	1,374,695	
1981	391,913	520,920	192,072		20	1,104,905	
1982	227,193	269,997	228,717	147,934	15	873,841	
1983	420,776	517,409	198,309	257,689	23	1,394,183	
1984	560,181	541,835	216,908	64,910	21	1,383,834	
1985	562,446	528,767	219,063	89,289	21	1,399,567	
1986	560,081	520,717	213,923		20	1,294,721	
1987	429,813*	441,488**	208,530		19***	1,079,831	
1988	459,841	541,288	223,589		20	1,224,718	
1989	423,641	563,263	165,596		20	1,152,500	
1990	476,581	577,187	257,850	173,120	23	1,484,783	
1991	521,600	530,509	242,663	77,191	22	1,371,963	
1992	431,495	535,471	217,126		20	1,184,092	
1993	399,076	548,340	265,725	148,090	23	1,361,231	
1994	421,756	558,455	257,895	,	21	1,238,106	
1995	423,376	556,666	209,046		20	1,189,088	
1996	425,018	530,488	220,575		21	1,176,081	
1997	375,499	514,622	171,339		20	1,061,460	
1998	386,548	529,419	185,001		20	1,100,968	
1999	497,041	634,089	186,426		20	1,131,130	
2000	462,515	536,140	185,380	124,782	22	1,308,817	
2001	472,091	563,480	266,369	121,795	23	1,423,735	
2002	485,092	559,050	207,225	192,354	23	1,443,721	
2003	440,063	535,730	193,686	,	20	1,169,479	
2004	405,936	551,687	172,423		20	1,130,046	
2005	418,450	595,011	200,161		20	1,213,622	
	-,		/			, -,	

<sup>\*</sup>Includes two games played with replacement players

<sup>\*\*</sup>Includes one game played with replacement players

<sup>\*\*\*</sup> Includes three games played with replacement players

# **AVERAGE HOME LEAGUE GAME TICKET COUNTS**

1960	9,612	Kezar Stadium (4)
	10,006	Candlestick Park (3)
1961	7,655	Candlestick Park (7)
1962	10,985	Frank Youell Field (7)
1963	17,435	Frank Youell Field (7)
1964	18,196	Frank Youell Field (7)
1965	21,012	Frank Youell Field (7)
1966	36,215	Oakland Coliseum (7)
1967	39,450	Oakland Coliseum (7)
1968	46,958	Oakland Coliseum (7)
1969	53,102	Oakland Coliseum (7)
1970	54,488	Oakland Coliseum (7)
1971	54,679	Oakland Coliseum (7)
1972	54,217	Oakland Coliseum (7)
1973	56,658	Oakland Coliseum (6)
	,	Cal Berkeley (1)
1974	53,792	Oakland Coliseum (7)
1975	53,911	Oakland Coliseum (7)
1976	53,573	Oakland Coliseum (7)
1977	54,268	Oakland Coliseum (7)
1978	54,403	Oakland Coliseum (8)
1979	54,570	Oakland Coliseum (8)
1980	49,335	Oakland Coliseum (8)
1981	48,989	Oakland Coliseum (8)
1982	56,798	Los Angeles Memorial Coliseum (4)
1983	52,597	Los Angeles Memorial Coliseum (8)
1984	70,023	Los Angeles Memorial Coliseum (8)
1985	70,306	Los Angeles Memorial Coliseum (8)
1986	70,010	Los Angeles Memorial Coliseum (8)
1987	53,727*	Los Angeles Memorial Coliseum (8)
1988	57,480	Los Angeles Memorial Coliseum (8)
1989	52,955	Los Angeles Memorial Coliseum (8)
1990	59,580	Los Angeles Memorial Coliseum (8)
1991	65,200	Los Angeles Memorial Coliseum (8)
1992	53,937	Los Angeles Memorial Coliseum (8)
1993	49,885	Los Angeles Memorial Coliseum (8)
1994	52,719	Los Angeles Memorial Coliseum (8)
1995	52,922	Oakland-Alameda County Coliseum (8)
1996	53,127	Oakland-Alameda County Coliseum (8)
1997	46,938	Oakland-Alameda County Coliseum (8)
1998	48,319	Network Associates Coliseum (8)
1999	49,768	Network Associates Coliseum (8)
2000	57,814	Network Associates Coliseum (8)
2001	59,011	Network Associates Coliseum (8)
2002	60,037	Network Associates Coliseum (8)
2003	55,008	Network Associates Coliseum (8)
2004	50,742	Network Associates Coliseum (8)
2005	52,306	McAfee Coliseum (8)
	aamaa playad with r	. ,

\*Includes two games played with replacement players.

HOME RECORDS BY	STADI	UM		
	WON	LOST	TIED	PCT.
Kezar Stadium (1960)	2	2	0	.500
Candlestick Park (1960-61)	2	8	0	.200
Frank Youell Field (1962-65)	17	11	0	.607
McAfee Coliseum (1966-81, 1995-05)	134	66	3	.670
Memorial Stadium, Berkeley (1973)	1	0	0	1.000
Los Angeles Memorial Coliseum (1982-94)	64	36	0	.640
TOTAL	220	123	3	.641

# **LEAGUE GAME RECORDS**

	HOME			AWAY	
92,496 92,488	Denver San Francisco	1986 1991	90,129 84,285	Washington Cleveland	2005 1971
92,488	Dallas	1992	83,102	New Orleans	1971
92,487	San Francisco	1985	82,094	Kansas City	1972
92,469	Denver	1984 1989	81,503	Cleveland	1977 1981
90,016 87,291	Denver Pittsburgh	1989	80,638 80,332	Detroit Buffalo	1981
07,231	3		00,002		
46 OE2	NFL TEAMS AT RAIDERS Arizona	1989	58.814	RAIDERS AT NFL CI Arizona	TIES 2002
46,053 55,175	Atlanta	2000	70,616	Atlanta	2002
45,398	Baltimore (Ravens)	2003	69,037	Baltimore (Ravens)	1998
86,746	Buffalo	1991	80,332	Buffalo `	1990
60,637	Carolina	2000	73,518	Carolina	2004
86,011	Chicago	1987	66,950	Chicago	1993
59,012 70,030	Cincinnati Cleveland	1985 1986	60,046 84,285	Cincinnati Cleveland	1991 1971
92,488	Dallas	1992	65,070	Dallas	1983
92,496	Denver	1986	76.753	Denver	2003
54,422	Detroit	1978	80,638	Detroit	1981
62,298	Green Bay	2003	59,872	Green Bay	1999
54,705	Houston (Oilers)	1971	62,425	Houston (Oilers)	1991
55,147 46,433	Indianapolis Jacksonville	1986 1996	70,741 57,230	Houston (Texans) Indianapolis	2004 2004
68,771	Kansas City	1986	82,094	Kansas City	1972
86,203	L.A. Rams	1991	71.039	L.A. Rams	1977
74,121	Miami (at Berkeley)	1973	80,047	Miami	1975
56,653	Minnesota	2003	64,080	Minnesota	1999
62,552	New England	2002	61,279	New England	1976
56,269 73,318	New Orleans New York Giants	1985 1986	83,102 78,756	New Orleans New York Giants	1971 2001
62.632	New York Jets	2000	77,716	New York Jets	1995,96,97
60,117	Philadelphia	1986	71,252	Philadelphia	1980
87,291	Pittsburgh	1984	62,260	Pittsburgh	2002
80,674	San Diego	1984	49,051	St. Louis (Cardinals)	1973
92,488	San Francisco	1991	66,070	St. Louis (Rams)	2002
81,201	Seattle	1985	67,968	San Diego	2002
60,874 61,934	Tampa Bay Tennessee	2004 2001	69,357 68,681	San Francisco Seattle	1994 2000
56,763	Washington	1989	48,300	Tampa Bay	1996
50,700		,000	68,809	Tennessee	2003
			90,129	Washington	2005
			'		

# **POSTSEASON GAME RECORDS**

HOME			I	AWAY	
92,488	Cincinnati	1990	103,424	Minnesota (SB XI)	1976
92,434	Pittsburgh	1983	80,632	at Buffalo	1990
92,335	Seattle	1983	80,290	at Buffalo	1993
90,888	N.Y. Jets	1982	80,047	at Miami	1973
89,289	New England	1985	79,473	at Cleveland	1980
			77,191	at Kansas City	1991
	NFL TEAMS AT RAIDERS	3			
62,748	Baltimore	2000		<b>RAIDERS AT NFL CITIES</b>	
92,488	Cincinnati	1990	60,763	at Baltimore	1977
57,246	Cleveland	1982	80,632	at Buffalo	1990
67,800	Denver	1993	79,473	at Cleveland	1980
54,539	Houston	1980	75,044	at Denver	1977
54,544	Kansas City	1969	77,191	at Kansas City	1991
61,998	Miami	2000	75,105	at Miami	1973
89,289	New England	1985	62,627	at N.Y. Jets	1968
90,688	New York Jets	1982	50,350	at Pittsburgh	1972
92,434	Pittsburgh	1983	52,675	at San Diego	1980
92,335	Seattle	1983	64,910	at Seattle	1984
62,554	Tennessee	2002	60,292	at New England	2001

# PRESEASON Vs. ALL OPPONENTS

Opponent	1st Met	W	L	Т	Win Pct.
Arizona Cardinals	1976	6	3	0	.667
Atlanta Falcons	1974	3	1	0	.750
Buffalo Bills	1960	5	1	0	.833
Chicago Bears	1977	4	4	0	.500
Cleveland Browns	1982	1	3	0	.250
Dallas Cowboys	1972	16	9	0	.640
Denver Broncos	1961	7	4	0	.636
Detroit Lions	1974	3	1	0	.750
Green Bay Packers	1970	5	3	0	.625
Houston Texans	2005	0	1	0	.000
Indianapolis Colts	1968	2	4	0	.333
Kansas City Chiefs	1960	1	8	0	.111
Miami Dolphins	1984	0	3	0	.000
Minnesota Vikings	1973	0	3	0	.000
New England Patriots	1960	6	5	1	.545
New Orleans Saints	1990	2	1	0	.667
New York Jets	1960	7	2	0	.778
Philadelphia Eagles	1970	2	2	0	.500
Pittsburgh Steelers	1970	1	2	0	.333
St. Louis Rams	1970	10	7	0	.588
San Diego Chargers	1960	7	7	0	.500
San Francisco 49ers	1967	17	16	0	.515
Seattle Seahawks	1976	2	2	0	.500
Tampa Bay Buccaneers	1998	0	1	0	.000
Tennessee Titans	1961	5	4	0	.556
Washington Redskins	1980	1	4	0	.200
TOTALS		113	101	1	.528

# Preseason Results

7/31 8/13 8/19 8/24 8/28	L W L W	13-20 23-17 17-24 26-21 14-28	1960 (2-3)         DALLAS TEXANS (Kezar)       (12,000)         N.Y. Titans at Sacramento       (9,551)*         L.A. CHARGERS (Kezar)       (6,521)         at Buffalo       (17,071)         Boston at Amherst, Mass.       (3,500)
8/3 8/10 8/27 9/4	L L W	17-35 21-48 7-35 49-12	1961 (1-3)         Houston at Honolulu       (12,500)         Denver at Spokane       (6,500)         at San Diego       (10,436)         DENVER (Candlestick)       (6,300)
8/4 8/11 8/18 8/26 8/31	L W L L	3-13 21-20 6-22 27-33 12-41	1962 (1-4)         Dallas Texans at Atlanta       .(8,000)         Boston at Providence       .(9,000)         Dallas Texans at Midland, Texas       .(10,000)         SAN DIEGO (Youell)       .(17,053)         Denver at Stockton       .(5,000)

8/4 8/11 8/17 8/23 8/31	W W L W	24-17 35-19 21-35 43-16 3-13	1963 (3-2)         BOSTON (Youell)       (9,721)         DENVER (Youell)       (9,655)         Kansas City at Seattle       (13,500)         NEW YORK JETS (Youell)       (8,317)         at San Diego       (17,517)
8/9 8/14 8/23 8/29 9/5	L W W L	14-21 20-7 34-31 34-20 10-24	1964 (3-2)         KANSAS CITY (Youell)       (11,118)         at Denver       (13,545)         BUFFALO (Youell)       (10,243)         Houston at Las Vegas       (8,500)         at San Diego       (16,746)
8/7 8/14 8/22 8/28 9/4	W L W L	10-3 17-27 23-6 17-46 30-20	1965 (3-2)         at San Diego       (27,168)         Denver at Salt Lake City       (18,000)         KANSAS CITY (Youell)       (13,592)         San Diego at Portland, Ore.       (15,234)         Denver at Sacramento       (14,550)
8/2 8/13 8/20 8/28	L W L W	17-26 17-7 10-21 52-21	1966 (2-2)         at Houston       (36,935)         at San Diego       (17,097)         Boston at Anaheim       (36,038)         at Denver       (14,074)
8/5 8/12 8/19 8/27 9/3	W W L L	24-23 24-7 0-48 17-21 10-13	1967 (2-3)         SAN DIEGO       (24,855)*         HOUSTON       (23,647)*         Kansas City at Portland, Ore.       (13,352)*         Denver at North Platte, Neb.       (6,600)         SAN FRANCISCO       (53,254)
8/3 8/10 8/24 9/1 9/7	L W L W	12-14 37-7 21-31 26-19 23-7	1968 (3-2) BALTIMORE
8/2 8/9 8/16 8/25 8/31	L L W W	17-23 30-34 7-10 24-6 42-28	1969 (2-3)         Kansas City at Birmingham, Ala.      (21,000)*         BALTIMORE      (51,246)*         at San Diego      (35,940)*         NEW YORK JETS      (52,927)*         SAN FRANCISCO      (52,122)
8/8 8/17 8/22 8/30 9/6 9/12	L W L L W L	21-33 30-19 23-34 7-37 31-17 6-20	1970 (2-4)         BALTIMORE       .(53,519)         at Philadelphia       .(50,853)         at L.A. Rams       .(67,497)         GREEN BAY       .(53,395)         at San Francisco       .(55,521)         PITTSBURGH       .(53,005)
8/9 8/14 8/21 8/28 9/4 9/11	L W W W	24-25 41-20 20-7 17-13 34-28 24-3	1971 (5-1) PHILADELPHIA (53,706)* NEW YORK JETS (53,693)* L.A. RAMS (Berkeley) (67,739) at Green Bay (56,263)* SAN FRANCISCO (53,696)* Baltimore at Jacksonville, Fla. (50,212)*
8/5	W	31-24	<b>1972 (4-2)</b> NEW ENGLAND

8/14 8/19 8/26 9/3 9/9	W W L L	16-0 34-9 31-13 21-34 10-16	BALTIMORE
8/5 8/11 8/18 8/25 9/1 9/8	T W W L W	17-17 27-26 16-3 10-34 23-17 17-7	at New England (43,914)* DALLAS (53,723)* L.A. RAMS (Berkeley) (57,549) MINNESOTA (Berkeley) (57,515) SAN FRANCISCO (53,612) at Buffalo (70,128)
8/3 8/10 8/16 8/24 9/2 9/7	W W L W	27-7 28-16 41-10 14-25 20-19 31-6	1974 (5-1)         DALLAS
8/10 8/17 8/23 8/30 9/5 9/11	W W W W L	34-0 24-21 22-7 40-21 31-20 0-6	1975 (5-1)         DETROIT (Berkeley)       .(52,524)         PITTSBURGH (Berkeley)       .(57,937)         at Atlanta       .(43,151)*         SAN FRANCISCO       .(52,866)*         at Dallas       .(41,117)*         at L.A. Rams       .(68,630)*
7/31 8/7 8/13 8/21 8/29 9/4	W W L W	27-14 20-9 41-17 14-23 14-9 45-28	1976 (5-1) DALLAS
8/8 8/13 8/18 8/27 9/3 9/9	W L L W W	40-0 13-20 10-12 35-7 33-0 21-0	1977 (4-2)         HOUSTON       (51,777)*         CHICAGO       (52,909)*         at Seattle       (62,187)*         SAN DIEGO       (52,346)*         SAN FRANCISCO       (53,442)*         at L.A. Rams       (57,031)*
8/5 8/12 8/20 8/26	W L W L	14-13 7-21 31-14 3-28	1978 (2-2)         at Chicago       .(54,758)*         NEW ENGLAND       .(53,335)*         at San Francisco       .(58,658)         L.A. RAMS       .(53,776)*
7/28 8/4 8/11 8/19 8/25	W L W L	20-13 14-20 41-10 14-35 48-21	1979 (3-2)         Dallas at Canton, Ohio       .(20,648)         at Los Angeles       .(54,575)         SAN FRANCISCO       .(53,503)*         at New England       .(46,518)         BUFFALO       .(52,440)*
8/9 8/16 8/23 8/30	L W L W	14-33 31-29 17-34 24-23	1980 (2-2)         at San Francisco       .(55,585)         NEW ENGLAND       .(41,649)*         at Washington       .(47,547)*         PHILADELPHIA       .(41,230)*
8/8 8/15	W L	17-16 14-34	<b>1981 (2-2)</b> ATLANTA

8/22	L	21-23	at New England
8/29	W	21-7	
8/14	W	17-14	1982 (2-2)         at San Francisco       .(61,065)         at Detroit       .(59,924)*         GREEN BAY       .(54,268)*         CLEVELAND       .(53,460)*
8/21	L	16-30	
8/29	W	24-3	
9/4	L	10-37	
8/6	W	26-23 (OT)	1983 (1-3)         SAN FRANCISCO       (41,337)*         at New York Jets       (51,454)*         CHICAGO       (41,032)*         at Cleveland       (64,486)*
8/13	L	17-20	
8/20	L	21-27	
8/26	L	17-20	
8/4	L	10-13	1984 (1-3)         at San Francisco       (61,361)*         at Washington       (55,415)*         MIAMI       (47,060)         NEW YORK JETS       (53,072)*
8/10	W	21-20	
8/19	L	23-29	
8/24	L	14-20	
8/10 8/18 8/24 8/30	L L W	21-28 9-14 17-23 26-7	1985 (1-3)         SAN FRANCISCO       (61,784)*         WASHINGTON       (56,939)         MIAMI       (55,414)*         at Cleveland       (44,926)*
8/10	L	0-32	1986 (2-2)         at San Francisco       .(61,834)         DALLAS       .(60,248)*         NEW ENGLAND       .(52,061)*         CLEVELAND       .(57,780)*
8/16	W	24-19	
8/22	W	24-10	
8/28	L	22-25	
8/15	L	16-42	1987 (1-3)         SAN FRANCISCO       (53,838)*         BUFFALO       (47,281)*         at Dallas       (50,729)*         CHICAGO       (56,682)
8/22	L	3-7	
8/30	W	34-10	
9/5	L	17-20	
8/6 8/13 8/20 8/26	L L W	10-24 17-27 27-45 37-22	1988 (1-3)         at San Francisco       (64,457)*         DALLAS       (50,071)         WASHINGTON       (45,982)*         Chicago       (63,079)*
8/12 8/19 8/26 9/2	L L L	7-37 20-27 21-23 38-41	1989 (0-4)         SAN FRANCISCO       (36,739)*         DALLAS       (39,154)*         Houston at Oakland       (50,642)*         CHICAGO       (39,061)
8/5 8/11 8/18 8/24 9/1	L W W W	10-17 23-13 16-14 20-3 34-7	1990 (4-1)         New Orleans at London, England at San Francisco (66,455)*         DALLAS (31,120)         at Chicago (66,946)*         SAN DIEGO (30,326)
7/27 8/3 8/12 8/17 8/23	L L W W	17-24 17-19 13-10 13-10 17-7	1991 (3-2)         SAN FRANCISCO       .(51,513)         Miami at Tokyo, Japan       .(51,122)*         at Dallas       .(55,981)*         CHICAGO       .(35,538)         at San Diego       .(48,509)*         * Night game

		1002 (1-2)
L L W	10-24 16-19 (OT) 23-27 30-26	at San Francisco
W L L W	19-3 0-27 7-13 7-18 20-19	1993 (2-3) vs. Green Bay at Canton, Ohio(23,863) vs. San Francisco at Palo Alto(82,908) at Dallas
W W L W	25-22 (OT) 27-19 17-27 29-20 24-23	1994 (4-1) Denver at Barcelona, Spain
W W L W	27-14 27-22 17-20 32-24	1995 (3-1)***         at Dallas       (62,031)*         ST. LOUIS       (50,000)         at Minnesota       (45,306)*         NEW ENGLAND at Palo Alto       (51,709)*
L W L L	34-35 26-3 19-24 6-27 44-27	1996 (2-3)         at Dallas       .(61,524)*         at Arizona       .(36,869)*         SEATTLE       .(38,219)         at Atlanta       .(30,553)*         N.Y. JETS       .(40,795)*
W L W L	34-27 24-37 18-16 13-15	1997 (2-2)         at Dallas       (61,028)*         GREEN BAY       (42,956)         NEW ORLEANS       (36,771)         at Arizona       (39,408)*
W W L L	16-3 27-21 7-41 14-21	1998 (2-2)         at Dallas       (61,048)*         at Green Bay       (60,067)         TAMPA BAY       (32,017)*         ARIZONA       (31,858)
W W L W	18-17 10-3 7-41 14-21	1999 (3-1)         at St. Louis       .(45,449)*         DALLAS       .(37,000)         SAN FRANCISCO       .(61,901)*         ARIZONA       .(42,076)
L W W	17-31 21-20 23-17 20-0	2000 (3-1)       at St. Louis     .(64,125)       at Dallas     .(56,878)       DETROIT     .(32,365)       SEATTLE     .(32,012)
W W L L	21-14 10-7 17-20 6-21 24-13	2001 (3-2)         DALLAS       (37,978)*         at Arizona       (33,482)*         at San Francisco       (67,817)         Dallas at Mexico City, Mexico       (88,309)*         GREEN BAY       (38,783)*
L L W	6-20 14-24 17-10 31-3	2002 (2-2)         at Dallas       (62,836)*         at Tennessee       (68,531)*         SAN FRANCISCO       (40,120)*         ARIZONA       (35,738)*
	LLW WLLLW WWLWW WWLLW LWLLW WWLL WWLLW LLW	L 16-19 (OT) L 23-27 W 30-26  W 19-3 L 0-27 L 7-13 L 7-18 W 20-19  W 25-22 (OT) W 27-19 L 17-27 W 29-20 W 24-23  W 27-14 W 27-22 L 17-20 W 32-24  L 34-35 W 26-3 L 19-24 L 6-27 W 44-27  W 34-27  W 34-27 L 24-37 W 18-16 L 13-15  W 16-3 W 27-21 L 7-41 L 14-21  W 18-17 W 10-3 L 7-41 U 14-21  L 17-31 W 10-3 L 7-41 W 14-21  L 17-31 W 20-0  W 21-14 W 10-7 L 17-20 L 6-21 W 24-13  L 6-20 L 14-24 W 17-10

8/8 8/14 8/22	W L L	7-6 10-14 6-21	ST. LOUIS
8/28	Ĺ	13-52	at Dallas(53,078)*
			2004 (3-1)
8/14	W	30-33	at San Francisco
8/21	L	20-21	DALLAS
8/28	W	17-16	at Arizona(35,070)*
9/2	W	28-24	ST. LOUIS(38,499)*
			2005 (1-3)
8/13	L	13-21	at San Francisco (61,446)*
8/20	L	17-19	at Houston
8/26	L	16-17	ARIZONA
9/1	W	13-6	NEW ORLEANS(32,191)*

2002 /1 21

\*Night Game \*\*\*First season of Raiders return to Oakland

# LEAGUE GAMES Vs. ALL OPPONENTS

Opponent	1st Met	W	L	Т	Win Pct.
Arizona Cardinals	1973	4	2	0	.667
Atlanta Falcons	1971	7	4	0	.636
Baltimore Ravens	1996	1	2	0	.333
Buffalo Bills	1960	19	15	0	.558
Carolina Panthers	1997	2	1	0	.667
Chicago Bears	1972	6	5	0	.545
Cincinnati Bengals	1968	17	7	0	.708
Cleveland Browns	1970	9	6	0	.600
Dallas Cowboys	1974	6	3	0	.677
Denver Broncos	1960	53	36	2	.595
Detroit Lions	1970	6	3	0	.667
Green Bay Packers	1972	5	4	0	.556
Houston Texans	2004	0	1	0	.000
Indianapolis Colts	1971	7	3	0	.700
Jacksonville Jaguars	1996	1	2	0	.333
Kansas City Chiefs	1960	42	47	2	.471
Miami Dolphins	1966	15	11	1	.576
Minnesota Vikings	1973	8	3	0	.727
New England Patriots	1960	14	13	1	.518
New Orleans Saints	1971	5	4	1	.556
New York Giants	1973	7	3	0	.700
New York Jets	1960	19	13	2	.593
Philadelphia Eagles	1971	4	5	0	.444
Pittsburgh Steelers	1970	8	8	0	.500
St. Louis Rams	1972	7	3	0	.700
San Diego Chargers	1960	54	36	2	.600
San Francisco 49ers	1970	6	4	0	.600
Seattle Seahawks	1977	27	22	0	.551
Tampa Bay Buccaneers	1976	5	1	0	.833
Tennessee Titans	1960	23	17	0	.575
Washington Redskins	1970	7	3	0	.700
TOTALS		394	287	11	.578

# LEAGUE SEASON RESULTS

			1960 (6-8)
9/11	L	22-37	HOUSTON (Kezar)(12,703)
9/16	L	16-34	DALLAS (Kezar)(8,021)*
9/25	W	14-13	at Houston (Jeppesen)(12,241)
10/2	L	14-31	at Denver(18,372)
10/9	W	20-19	at Dallas Texans (Cotton Bowl)(21,000)
10/16	W	27-14	BOSTON (Kezar)
10/23	L	9-38	at Buffalo
10/28	W	28-27	at N.Y. Titans (Polo Grounds) (10,000)*
11/4	L	28-34	at Boston (Boston U.)
11/13	W	20-7	BUFFALO (Kezar)(8,800)
11/27	L	28-52	at L.A. Chargers (Coliseum)(15,075)
12/4	L	17-41	L.A. CHARGERS (Candlestick)
12/11	L	28-31	N.Y. TITANS (Candlestick)
12/17	W	48-10	DENVER (Candlestick)
, .,	••	10 10	1961 (2-12)
9/9	L	0-55	at Houston (Jeppesen)
9/17	L	0-33	at San Diego (Balboa)
9/24	L	35-42	DALLAS TEXANS (Candlestick)
10/1	W	33-19	DENVER (Candlestick)(8,361)
10/1	L VV	24-27	at Denver
	L	10-41	· , ,
10/22 10/29	L	6-14	SAN DIEGO (Candlestick)
	_		N.Y. TITANS (Candlestick)
11/5	W	31-22	at Buffalo(17,027)
11/11	L	12-23	at N.Y. Titans (Polo Grounds)(16,811)*
11/17	L	17-20	at Boston (Boston U.)
11/26	L	11-43	at Dallas Texans (Cotton Bowl) (14,500)
12/3	L	21-26	BUFFALO (Candlestick)(6,500)
12/10	L	21-35	BOSTON (Candlestick)
12/17	L	16-47	HOUSTON (Candlestick)
			1962 (1-13)
9/9	L	17-28	N.Y. TITANS (Youell)(12,893)
9/23	L	16-26	DALLAS TEXANS (Youell)(12,500)
9/30	L	33-42	SAN DIEGO (Youell)(13,000)
10/5	L	7-44	at Denver(22,452)*
10/14	L	6-23	DENVER
10/20	L	6-14	at Buffalo(21,037)*
10/26	L	16-26	at Boston (Boston U.)(12,514)*
11/4	L	21-31	at N.Y. Titans (Polo Grounds)(18,247)
11/11	L	20-28	HOUSTON (Youell)(11,000)
11/18	L	6-10	BUFFALO (Youell)(12,500)
11/25	L	7-35	at Dallas Texans (Cotton Bowl)(13,557)
12/2	L	21-31	at San Diego (Balboa)(17,874)
12/9	L	17-32	at Houston (Jeppesen)(27,400)
12/16	W	20-0	BOSTON (Youell)(8,000)
			1963 (10-4)
9/7	W	35-13	at Houston (Jeppesen)(24,749)*

9/15 9/22 9/28 10/5 10/11 10/20 10/27 11/3 11/8 11/24 12/8 12/15 12/22	W L L L W W W W W	35-17 14-20 7-10 0-12 14-20 49-26 34-33 10-7 22-7 26-10 41-27 35-31 52-49	BUFFALO (Youell)
9/13 9/19 9/27 10/3 10/10 10/16 10/25 11/1 11/8 11/15 11/22 11/29 12/6 12/20	L L L T W L L W W T W	14-17 28-42 9-21 20-23 13-35 43-43 40-7 17-31 7-42 20-10 35-26 20-20 16-13 21-20	1964 (5-7-2)         BOSTON (Youell)       .(21,126)         at Houston (Jeppesen)       .(26,482)*         KANSAS CITY (Youell)       .(18,163)         at Buffalo       .(36,451)*         at N.Y. Jets       .(36,499)*         at Boston (Fenway)       .(23,279)         DENVER (Youell)       .(17,858)         at San Diego (Balboa)       .(25,557)         at Kansas City       .(21,023)         HOUSTON (Youell)       .(16,375)         N.Y. JETS (Youell)       .(15,589)         at Denver       .(15,958)         BUFFALO (Youell)       .(18,134)         SAN DIEGO (Youell)       .(20,124)
9/12 9/19 9/26 10/3 10/8 10/16 10/24 10/31 11/7 11/14 11/21 12/5 12/12 12/19	W L W L W L W L W L	37-10 6-17 21-17 12-17 24-10 24-24 30-21 7-14 33-21 14-17 28-20 24-13 24-14 14-24	1965 (8-5-1)         KANSAS CITY (Youell)       .(18,569)         SAN DIEGO (Youell)       .(21,406)         HOUSTON (Youell)       .(18,116)         at Buffalo       .(41,246)         at Boston (Fenway)       .(24,824)*         at N.Y. Jets       .(54,890)*         BOSTON (Youell)       .(20,585)         at Kansas City       .(18,354)         at Houston (Rice)       .(35,729)         BUFFALO (Youell)       .(30,369)         at Denver       .(30,369)         DENVER (Youell)       .(19,023)         N.Y. JETS (Youell)       .(19,013)         at San Diego (Balboa)       .(26,056)
9/2 9/10 9/18 9/25 10/9 10/16 10/23	W L L W W	23-14 0-31 10-32 20-29 21-10 34-13 24-21	1966 (8-5-1)  at Miami (Orange Bowl)(26,776)*  at Houston (Rice)(31,763)*  KANSAS CITY(50,746)  SAN DIEGO(37,183)  MIAMI(30,787)  at Kansas City(33,057)  at N.Y. Jets(58,135)  *Night game

10/30	L	21-24	at Boston (Fenway)(26,941)
11/6	W	38-23	HOUSTON(34,102)
11/13	W	41-19	at San Diego (Balboa)(26,230)
11/20	W	17-3	at Denver(26,703)
11/24	L	10-31	BUFFALO
12/3	Т	28-28	N.Y. JETS
12/11	W	28-10	DENVER
			1967 (13-1)
9/10	W	51-0	DENVER
9/17	W	35-7	BOSTON
10/1	W	23-21	KANSAS CITY
10/7	L	14-27	at N.Y. Jets
10/15	W	24-20	at Buffalo(45,758)
10/13	W	48-14	at Boston (Fenway)
10/22	W	51-10	SAN DIEGO(53,474)
11/5	W	21-17	at Denver
-	W	31-17	· · · · · ·
11/19		-	MIAMI
11/23	W	44-22	at Kansas City
12/3	W	41-21	at San Diego(53,474)
12/10	W	19-7	at Houston (Rice)
12/17	W	38-29	N.Y. JETS
12/24	W	28-21	BUFFALO(30,738)
10/01	147	40 =	POSTSEASON (1-1)
12/31	W	40-7	HOUSTON (AFL Championship)(53,330)
1/14	L	14-33	Green Bay (SB II at Miami)(75,546)
			1968 (12-2)
9/15	W	48-6	at Buffalo(43,057)
9/15 9/21	W W	48-6 47-21	at Buffalo(43,057) at Miami(30,021)*
-			
9/21	W	47-21	at Miami(30,021)*
9/21 9/29	W W	47-21 24-15	at Miami(30,021)* at Houston(46,098)
9/21 9/29 10/6	W W W	47-21 24-15 41-10	at Miami       .(30,021)*         at Houston       .(46,098)         BOSTON       .(44,253)
9/21 9/29 10/6 10/13	W W W L	47-21 24-15 41-10 14-23	at Miami       (30,021)*         at Houston       (46,098)         BOSTON       (44,253)         SAN DIEGO       (53,257)
9/21 9/29 10/6 10/13 10/20	W W W L	47-21 24-15 41-10 14-23 10-24	at Miami       .(30,021)*         at Houston       .(46,098)         BOSTON       .(44,253)         SAN DIEGO       .(53,257)         at Kansas City       .(50,015)
9/21 9/29 10/6 10/13 10/20 10/27	W W L L	47-21 24-15 41-10 14-23 10-24 31-10	at Miami       (30,021)*         at Houston       (46,098)         BOSTON       (44,253)         SAN DIEGO       (53,257)         at Kansas City       (50,015)         CINCINNATI       (37,083)
9/21 9/29 10/6 10/13 10/20 10/27 11/3	W W W L W	47-21 24-15 41-10 14-23 10-24 31-10 38-21	at Miami       (30,021)*         at Houston       (46,098)         BOSTON       (44,253)         SAN DIEGO       (53,257)         at Kansas City       (50,015)         CINCINNATI       (37,083)         KANSAS CITY       (53,357)
9/21 9/29 10/6 10/13 10/20 10/27 11/3 11/10	W W W L W W	47-21 24-15 41-10 14-23 10-24 31-10 38-21 43-7	at Miami       (30,021)*         at Houston       (46,098)         BOSTON       (44,253)         SAN DIEGO       (53,257)         at Kansas City       (50,015)         CINCINNATI       (37,083)         KANSAS CITY       (53,357)         at Denver       (50,002)         N.Y. JETS       (53,118)
9/21 9/29 10/6 10/13 10/20 10/27 11/3 11/10 11/17	W W W L W W	47-21 24-15 41-10 14-23 10-24 31-10 38-21 43-7 43-32	at Miami       (30,021)*         at Houston       (46,098)         BOSTON       (44,253)         SAN DIEGO       (53,257)         at Kansas City       (50,015)         CINCINNATI       (37,083)         KANSAS CITY       (53,357)         at Denver       (50,002)
9/21 9/29 10/6 10/13 10/20 10/27 11/3 11/10 11/17	W W W L L W W W	47-21 24-15 41-10 14-23 10-24 31-10 38-21 43-7 43-32 34-0	at Miami       .(30,021)*         at Houston       .(46,098)         BOSTON       .(44,253)         SAN DIEGO       .(53,257)         at Kansas City       .(50,015)         CINCINNATI       .(37,083)         KANSAS CITY       .(53,357)         at Denver       .(50,002)         N.Y. JETS       .(53,118)         at Cincinnati (Nippert)       .(27,116)         BUFFALO       .(39,883)
9/21 9/29 10/6 10/13 10/20 10/27 11/3 11/10 11/17 11/24 11/28	W W W L L W W W W	47-21 24-15 41-10 14-23 10-24 31-10 38-21 43-7 43-32 34-0 13-10	at Miami       (30,021)*         at Houston       (46,098)         BOSTON       (44,253)         SAN DIEGO       (53,257)         at Kansas City       (50,015)         CINCINNATI       (37,083)         KANSAS CITY       (53,357)         at Denver       (50,002)         N.Y. JETS       (53,118)         at Cincinnati (Nippert)       (27,116)
9/21 9/29 10/6 10/13 10/20 10/27 11/3 11/10 11/17 11/24 11/28 12/8	W W U L W W W W W W W W	47-21 24-15 41-10 14-23 10-24 31-10 38-21 43-7 43-32 34-0 13-10 33-27	at Miami
9/21 9/29 10/6 10/13 10/20 10/27 11/3 11/10 11/17 11/24 11/28 12/8 12/15	W W U L W W W W W W W W	47-21 24-15 41-10 14-23 10-24 31-10 38-21 43-7 43-32 34-0 13-10 33-27	at Miami
9/21 9/29 10/6 10/13 10/20 10/27 11/3 11/10 11/17 11/24 11/28 12/8	W W W L L W W W W W W	47-21 24-15 41-10 14-23 10-24 31-10 38-21 43-7 43-32 34-0 13-10 33-27 34-27	at Miami
9/21 9/29 10/6 10/13 10/20 10/27 11/3 11/10 11/17 11/24 11/28 12/8 12/15	W W W W W W W W W W	47-21 24-15 41-10 14-23 10-24 31-10 38-21 43-7 43-32 34-0 13-10 33-27 34-27	at Miami
9/21 9/29 10/6 10/13 10/20 10/27 11/3 11/10 11/17 11/24 11/28 12/8 12/15 12/22 12/29	W W W L L W W W W W W W L	47-21 24-15 41-10 14-23 10-24 31-10 38-21 43-7 43-32 34-0 13-10 33-27 34-27 41-6 23-27	at Miami
9/21 9/29 10/6 10/13 10/20 10/27 11/3 11/10 11/17 11/24 11/28 12/8 12/15 12/22 12/29	W W W W W W W W W W W W W W W W W W W	47-21 24-15 41-10 14-23 10-24 31-10 38-21 43-7 43-32 34-0 13-10 33-27 34-27 41-6 23-27	at Miami
9/21 9/29 10/6 10/13 10/20 10/27 11/3 11/10 11/17 11/24 11/28 12/8 12/15 12/22 12/29 9/14 9/20	W W W W W W W W W W W W W W W W W W W	47-21 24-15 41-10 14-23 10-24 31-10 38-21 43-7 43-32 34-0 13-10 33-27 34-27 41-6 23-27	at Miami
9/21 9/29 10/6 10/13 10/20 10/27 11/3 11/10 11/17 11/24 11/28 12/8 12/15 12/22 12/29 9/14 9/20 9/28	W W W W W W W W W W W W W W W W W W W	47-21 24-15 41-10 14-23 10-24 31-10 38-21 43-7 43-32 34-0 13-10 33-27 34-27 41-6 23-27	at Miami
9/21 9/29 10/6 10/13 10/20 10/27 11/3 11/10 11/17 11/24 11/28 12/8 12/15 12/22 12/29 9/14 9/20 9/28 10/4	W W W W W W W W W T	47-21 24-15 41-10 14-23 10-24 31-10 38-21 43-7 43-32 34-0 13-10 33-27 34-27 41-6 23-27 21-17 20-17 38-23 20-20	at Miami
9/21 9/29 10/6 10/13 10/20 10/27 11/3 11/10 11/17 11/24 11/28 12/8 12/15 12/22 12/29 9/14 9/20 9/28 10/4 10/12	W W W W W W W W W W W W W W W W W W W	47-21 24-15 41-10 14-23 10-24 31-10 38-21 43-7 43-32 34-0 13-10 33-27 34-27 41-6 23-27 21-17 20-17 38-23 20-20 24-14	at Miami
9/21 9/29 10/6 10/13 10/20 10/27 11/3 11/10 11/17 11/24 11/28 12/8 12/15 12/22 12/29 9/14 9/20 9/28 10/4	W W W W W W W W W T	47-21 24-15 41-10 14-23 10-24 31-10 38-21 43-7 43-32 34-0 13-10 33-27 34-27 41-6 23-27 21-17 20-17 38-23 20-20	at Miami

11/2 11/9 11/16 11/23 11/30 12/7 12/13 12/21 1/4/70	L W W W W W W	17-31 41-10 21-16 27-24 27-14 37-17 10-6	at Cincinnati (27,927) DENVER (54 416) SAN DIEGO (54,372) at Kansas City (51,982) at N.Y. Jets (63,865) CINCINNATI (54,427) KANSAS CITY (54,443) POSTSEASON (1-1) HOUSTON (AFL Playoff) (53,539) KANSAS CITY (AFL Championship) (54,544)
			1970 (8-4-2)
9/20 9/27 10/3 10/11 10/19 10/25 11/1 11/8 11/15 11/22 11/26 12/6 12/12 12/20	L T L W W T W W U L	21-31 27-27 13-20 35-23 34-20 31-14 17-17 23-20 24-19 20-17 14-28 14-13 20-6 7-38	at Cincinnati (56,616) at San Diego (42,109) at Miami (57,540)* DENVER (54,436) WASHINGTON (54,471)* PITTSBURGH (54,423) at Kansas City (51,334) CLEVELAND (54,463) at Denver (50,959) SAN DIEGO (54,594) at Detroit (Tiger Stadium) (56,597) at N.Y. Jets (62,905) KANSAS CITY (54,496) SAN FRANCISCO (54,535) POSTSEASON (1-1)
12/27	W	21-14	MIAMI (AFC Playoff)(54,401)
1/3/71	L	17-27	at Baltimore (AFC Championship)(56,368)
			1971 (8-4-2)
9/19	L	6-20	at New England (Schaefer)(55,405)
9/26	W	34-0	at San Diego
10/4	W	34-20	at Cleveland(84,285)*
10/10	W	27-16	at Denver(51,200)
10/17	W	34-10	PHILADELPHIA(54,615)
10/24	W	31-27	CINCINNATI(54,699)
10/31	Т	20-20	KANSAS CITY(54,715)
11/7	Т	21-21	at New Orleans (Tulane)(83,102)
11/14	W	41-21	HOUSTON
11/21	W	34-33	SAN DIEGO(54,681)
11/28	L	14-37	BALTIMORE
12/5	L	14-23	at Atlanta(58,850)
12/12	L	14-16	at Kansas City
12/19	W	21-13	DENVER
			1972 (10-3-1)
9/17	L	28-34	at Pittsburgh
9/24	W	20-14	at Green Bay(56,263)
10/1	T	17-17	SAN DIEGO
10/9	W	34-0	at Houston(51,378)*
10/15 10/22	W L	28-16	BUFFALO
10/22	_	23-30	*Night game

10/29	W	45-17	L.A. RAMS(54,660)
11/5	L	14-27	at Kansas City(82,094)
11/12	W	20-14	at Cincinnati(59,485)
11/19	W	37-20	at Denver(51,656)
11/26	W	26-3	KANSAS CITY(54,801)
12/3	W	21-19	at San Diego(54,611)
12/11	W	24-16	N.Y. JETS(54,843)*
12/17	W	28-21	CHICAGO(54,711)
			POSTSEASON (0-1)
12/23	L	7-13	at Pittsburgh (AFC Playoff)(50,350)
			1973 (9-4-1)
9/16	L	16-24	at Minnesota(46,619)
9/23	W	12-7	MIAMI (Berkeley)
9/30	L	3-16	at Kansas City(72,621)
10/7	W	17-10	at St. Louis(49,051)
10/14	W	27-17	at San Diego(52,630)
10/22	Т	23-23	at Denver(51,270)*
10/28	W	34-21	at Baltimore(59,008)
11/4	W	42-0	N.Y. GIANTS(53,964)
11/11	L	9-17	PITTSBURGH(53,987)
11/18	L	3-7	CLEVELAND(53,889)
11/25	W	31-3	SAN DIEGO
12/2	W	17-6	at Houston(25,801)
12/8	W	37-7	KANSAS CITY(53,061)
12/16	W	21-17	DENVER(54,020)
			POSTSEASON (1-1)
12/22	W	33-14	PITTSBURGH (AFC Playoff) (53,662)
12/30	L	10-27	at Miami (AFC Championship)(80,047)
			1974 (12-2)
9/16	L	20-21	at Buffalo
9/22	W	27-7	KANSAS CITY
9/29	W	17-0	at Pittsburgh
10/6	W	40-24	at Cleveland(69,907)
10/13	W	14-10	at San Diego
10/20	W	30-27	CINCINNATI(54,020)
10/27	W	35-24	at San Francisco
11/3	W	28-17	at Denver(51,706)
11/10	W	35-13	DETROIT(54,020)
11/17	W	17-10	SAN DIEGO
11/24	L	17-20	DENVER(54,020)
12/1	W	41-26	NEW ENGLAND
12/8	W	7-6	at Kansas City(76,711)
12/14	W	27-23	DALLAS(54,020)*
			POSTSEASON (1-1)
12/21	W	28-26	MIAMI (AFC Playoff)
12/29	L	13-24	PITTSBURGH (AFC Championship)(54,004)
			1975 (11-3)
9/22	W	31-21	at Miami(78,744)*
9/22	W	31-21	at Baltimore(41,023)
10/5	W	6-0	at San Diego(34,147)
10/5	L	10-42	at Kansas City
10/12	_	10-42	at Nations Oily(00,070)

10/26   W   25-0   SAN DIEGO   .(53,791)   11/2   W   42-17   at Denver   .(52,868)   11/9   W   48-10   NEW ORLEANS   .(53,764)   11/123   W   26-23 (OT)   at Washington   .(55,004)   11/23   W   26-23 (OT)   at Washington   .(55,004)   11/30   W   37-34 (OT)   Atlanta   .(53,804)   12/8   W   17-10   DENVER   .(54,020)   12/21   W   28-20   KANSAS CITY   .(54,020)   POSTSEASON (1-1)   .(52,994)   .(14,776   L   10-16   at Pittsburgh (AFC Championship)   .(49,103)	10/19	L	10-14	at Cincinnati(56,058)
11/2         W         42-17         at Denver         .(52,868)           11/9         W         48-10         NEW ORLEANS         .(53,764)           11/16         W         38-17         CLEVELAND         .(53,944)           11/23         W         26-23 (OT)         at Washington         .(55,004)           11/30         W         37-34 (OT)         Atlanta         .(53,804)           12/8         W         17-10         DENVER         .(54,020)           12/21         L         26-27         HOUSTON         .(54,020)           POSTSEASON (1-1)         .(54,020)         POSTSEASON (1-1)         .(54,020)           11/476         L         10-16         at Pittsburgh (AFC Championship)         .(49,103)           11/476         L         10-16         at Pittsburgh (AFC Championship)         .(49,103)           11/476         L         10-16         at Pittsburgh (AFC Championship)         .(49,103)           11/476         L         10-16         at Pittsburgh (AFC Championship)         .(53,894)           1/4/76         U         31-28         PITTSBURGH         .(52,718)           9/26         W         14-13         at Nansas City         .(63,225)*	10/26	W	25-0	SAN DIEGO
11/16 W 38-17 CLEVELAND (53,944) 11/23 W 26-23 (OT) at Washington (55,004) 11/30 W 37-34 (OT) Attanta (53,804) 12/8 W 17-10 DENVER (54,037)* 12/14 L 26-27 HOUSTON (54,020) 12/21 W 28-20 KANSAS CITY (54,020) 12/28 W 31-28 CINCINNATI (AFC Playoff) (53,994) 1/4/76 L 10-16 at Pittsburgh (AFC Championship) (49,103) 1976 (13-1) 9/12 W 31-28 PITTSBURGH (52,718) 9/20 W 24-21 at Kansas City (63,225)* 9/26 W 14-13 at Houston (45,426) 10/3 L 17-48 at New England (59,837) 10/10 W 27-17 at San Diego (52,546) 10/17 W 17-10 at Denver (63,532) 10/24 W 18-14 GREEN BAY (53,751) 10/31 W 19-6 DENVER (53,805) 11/14 W 21-10 KANSAS CITY (53,795) 11/14 W 21-10 KANSAS CITY (53,795) 11/12 W 26-7 at Chicago (57,359) 11/14 W 26-7 at Philadelphia (65,990) 11/28 W 49-16 TAMPA BAY (53,249) 12/18 W 24-21 NEW BNALD (AFC Championship) (53,821) 19/17 W 32-14 Minnesota (SB XI at Pasadena) (103,424)  19/18 W 24-0 SAN DIEGO (53,658)  POSTSEASON (3-0) 12/18 W 24-1 NEW BNGLAND (AFC Playoff) (54,037)* 12/16 W 37-28 at Kansas City (63,393)* 10/9 W 26-10 at Cleveland (81,503) 10/16 L 7-30 DENVER (56,0399) 11/1/1 W 36-10 at Cleveland (81,503) 10/16 L 7-30 DENVER (56,0399) 11/13 W 37-28 at Kansas City (63,393)* 10/9 W 26-10 at Cleveland (81,503) 10/16 L 7-30 DENVER (56,0399) 11/17 W 34-29 HOUSTON (564,598)* 11/1/28 W 34-13 BUFFALO (54,598) 11/1/28 W 34-13 BUFFALO (54,599)	11/2	W	42-17	at Denver(52,868)
11/23         W         26-23 (OT)         at Washington         .(55,004)           11/30         W         37-34 (OT)         Atlanta         .(53,804)           12/8         W         17-10         DENVER         .(54,027)           12/14         L         26-27         HOUSTON         .(54,020)           12/21         W         28-20         KANSAS CITY         .(54,020)           POSTSEASON (1-1)           12/28         W         31-28         CINCINNATI (AFC Playoff)         .(53,994)           1/4/76         L         10-16         at Pittsburgh (AFC Championship)         .(49,103)           1976 (13-1)           9/20         W         24-21         at Kansas City         .(63,225)*           9/26         W         14-13         at Houston         .(45,426)           10/3         L         17-48         at New England         .(59,837)           10/10         W         27-17         at San Diego         .(52,546)           10/17         W         18-14         GREEN BAY         .(53,751)           10/31         W         18-6         DENVER         .(53,805)           11/7         W         28-27 <td>11/9</td> <td>W</td> <td>48-10</td> <td>NEW ORLEANS(53,764)</td>	11/9	W	48-10	NEW ORLEANS(53,764)
11/30         W         37-34 (OT)         Atlanta         .(53,804)           12/8         W         17-10         DENVER         .(54,037)*           12/14         L         26-27         HOUSTON         .(54,020)*           12/21         W         28-20         KANSAS CITY         .(54,020)*           POSTSEASON (1-1)           12/28         W         31-28         CINCINNATI (AFC Playoff)         .(53,994)*           1/4/76         L         10-16         at PITTSBURGH         .(52,718)*           9/20         W         24-21         at Kansas City         .(63,225)*           9/26         W         14-13         at Houston         .(45,426)*           10/3         L         17-48         at New England         .(59,837)*           10/10         W         27-17         at San Diego         .(52,546)*           10/17         W         17-10         at Denver         .(63,532)*           10/24         W         18-14         GREEN BAY         .(53,751)*           10/31         W         19-6         DENVER         .(53,895)*           11/7         W         28-27         at Chicago         .(57,359)*	11/16	W	38-17	CLEVELAND(53,944)
12/8         W         17-10         DENVER         .(54,037)*           12/14         L         26-27         HOUSTON         .(54,020)           12/21         W         28-20         KANSAS CITY         .(54,020)           POSTSEASON (1-1)           12/28         W         31-28         CINCINNATI (AFC Playoff)         .(53,994)           1/4/76         L         10-16         at Pittsburgh (AFC Championship)         .(49,103)           T976 (13-1)           9/12         W         31-28         PITTSBURGH         .(52,718)           9/20         W         24-21         at Kansas City         .(63,225)*           9/26         W         14-13         at Houston         .(45,426)           10/3         L         17-48         at New England         .(59,837)           10/10         W         27-17         at San Diego         .(52,546)           10/17         W         17-10         at Denver         .(63,532)           10/24         W         18-14         GREEN BAY         .(53,751)           10/31         W         19-6         DENVER         .(53,751)           10/31         W         19-6	11/23	W	26-23 (OT)	at Washington
12/14 L 26-27 HOUSTON (54,020) 12/21 W 28-20 KANSAS CITY (54,020) POSTSEASON (1-1) 12/28 W 31-28 CINCINNATI (AFC Playoff) (53,994) 1/4/76 L 10-16 at Pittsburgh (AFC Championship) (49,103)  1976 (13-1) 9/12 W 31-28 PITTSBURGH (52,718) 9/20 W 24-21 at Kansas City (63,225)* 9/26 W 14-13 at Houston (45,426) 10/3 L 17-48 at New England (59,837) 10/10 W 27-17 at San Diego (52,546) 10/17 W 17-10 at Denver (63,532) 10/17 W 18-14 GREEN BAY (53,761) 10/31 W 19-6 DENVER (53,805) 11/7 W 28-27 at Chicago (57,359) 11/14 W 21-10 KANSAS CITY (53,795) 11/21 W 26-7 at Philadelphia (65,990) 11/28 W 49-16 TAMPA BAY (53,249) 12/12 W 24-0 SAN DIEGO (53,658) POSTSEASON (3-0) 12/18 W 24-21 NEW ENGLAND (AFC Playoff) (54,037)* 12/12 W 24-0 SAN DIEGO (53,821) 1/9/77 W 32-14 Minnesota (SB XI at Pasadena) (103,424) 19/18 W 24-10 ASAN DIEGO (53,891) 10/3 W 37-28 at Kansas City (63,393)* 10/10 W 26-10 at Cleveland (81,503) 10/30 W 24-14 at Denver (54,598) 10/30 W 24-14 at Denver (54,598) 10/30 W 24-14 at Denver (54,598) 10/30 W 24-14 at Denver (75,086) 11/6 W 34-29 HOUSTON (54,598) 11/20 L 7-12 at San Diego (52,127) 11/28 W 34-13 BUFFALO (54,598) 11/20 L 7-12 at San Diego (52,127) 11/28 W 34-13 BUFFALO (54,598) 11/21 W 35-13 MINNESOTA (54,499) 11/218 W 21-20 KANSAS CITY (54,499)	11/30	W	37-34 (OT)	
12/21   W   28-20	12/8	W	17-10	DENVER(54,037)*
POSTSEASON (1-1)   (53,994)   (14/76   L   10-16   at Pittsburgh (AFC Championship)   (49,103)	12/14	L	26-27	HOUSTON
12/28         W         31-28         CINCINNATI (AFC Playoff)         .(53,994)           1/4/76         L         10-16         at Pittsburgh (AFC Championship)         .(49,103)           1976 (13-1)           9/12         W         31-28         PITTSBURGH         .(52,718)           9/20         W         24-21         at Kansas City         .(63,225)*           9/26         W         14-13         at Houston         .(45,426)           10/3         L         17-48         at New England         .(59,837)           10/10         W         27-17         at San Diego         .(52,546)           10/17         W         17-10         at Denver         .(63,531)           10/24         W         18-14         GREEN BAY         .(53,751)           10/31         W         19-6         DENVER         .(53,805)           11/7         W         28-27         at Chicago         .(57,359)           11/14         W         21-10         KANSAS CITY         .(53,795)           11/21         W         26-7         at Philadelphia         .(65,990)           12/12         W         24-0         SAN DIEGO         .(53,658)	12/21	W	28-20	KANSAS CITY(54,020)
1/4/76 L 10-16 at Pittsburgh (AFC Championship) .(49,103)  1976 (13-1)  9/12 W 31-28 PITTSBURGH .(52,718)  9/20 W 24-21 at Kansas City .(63,225)*  9/26 W 14-13 at Houston .(45,426)  10/3 L 17-48 at New England .(59,837)  10/10 W 27-17 at San Diego .(52,546)  10/17 W 17-10 at Denver .(63,532)  10/24 W 18-14 GREEN BAY .(53,751)  10/31 W 19-6 DENVER .(53,805)  11/17 W 28-27 at Chicago .(57,359)  11/14 W 21-10 KANSAS CITY .(53,795)  11/21 W 26-7 at Philadelphia .(65,990)  11/28 W 49-16 TAMPA BAY .(53,765)  12/12 W 24-0 SAN DIEGO .(53,658)  POSTSEASON (3-0)  12/18 W 24-21 NEW ENGLAND (AFC Playoff) .(54,037)*  12/26 W 24-7 PITTSBURGH (AFC Championship) .(53,821)  1/9/77 W 32-14 Minnesota (SB XI at Pasadena) .(103,424)  1977 (11-3)  9/18 W 24-0 SAN DIEGO .(52,960)  9/25 W 16-7 at Pittsburgh .(50,398)  10/3 W 37-28 at Kansas City .(63,393)*  10/9 W 26-10 at Cleveland .(81,503)  10/16 L 7-30 DENVER .(54,027)  11/13 W 34-29 HOUSTON .(54,027)  11/13 W 34-29 HOUSTON .(54,027)  11/28 W 34-13 BUFFALO .(54,598)  11/20 L 7-12 at San Diego .(52,127)  11/21 W 35-13 MINNESOTA .(54,598)  12/11 W 35-13 MINNESOTA .(54,598)  12/18 W 21-20 KANSAS CITY .(54,999)				POSTSEASON (1-1)
1976 (13-1)   9/12   W   31-28   PITTSBURGH   .(52,718)   9/20   W   24-21   at Kansas City   .(63,225)*   9/26   W   14-13   at Houston   .(45,426)   10/3   L   17-48   at New England   .(59,837)   10/10   W   27-17   at San Diego   .(52,546)   10/17   W   17-10   at Denver   .(63,532)   10/24   W   18-14   GREEN BAY   .(53,751)   10/31   W   19-6   DENVER   .(53,805)   11/7   W   28-27   at Chicago   .(57,359)   11/14   W   21-10   KANSAS CITY   .(53,795)   11/21   W   26-7   at Philadelphia   .(65,990)   11/28   W   49-16   TAMPA BAY   .(53,249)   12/6   W   35-20   CINCINNATI   .(54,037)*   12/12   W   24-0   SAN DIEGO   .(53,658)   POSTSEASON (3-0)   .(53,658)   POSTSEASON (3-0)   .(53,658)   19/77   W   32-14   Minnesota (SB XI at Pasadena)   .(103,424)   19/77   11-3)   9/18   W   24-0   SAN DIEGO   .(52,960)   10/3   W   37-28   at Kansas City   .(63,393)*   10/9   W   26-10   at Cleveland   .(81,503)   10/16   L   7-30   DENVER   .(54,027)   11/13   W   24-27   at N.Y. Jets   .(60,359)   10/30   W   24-14   at Denver   .(54,027)   11/13   W   34-29   HOUSTON   .(54,598)   11/20   L   7-12   at San Diego   .(52,127)   11/128   W   34-13   BUFFALO   .(54,598)   12/14   U   14-20   at L.A. Rams   .(71,039)   12/18   W   21-20   KANSAS CITY   .(54,499)	12/28	W	31-28	CINCINNATI (AFC Playoff)(53,994)
9/12         W         31-28         PITTSBURGH         .(52,718)           9/20         W         24-21         at Kansas City         .(63,225)*           9/26         W         14-13         at Houston         .(45,426)           10/13         L         17-48         at New England         .(59,837)           10/10         W         27-17         at San Diego         .(52,546)           10/17         W         17-10         at Denver         .(63,532)           10/24         W         18-14         GREEN BAY         .(53,751)           10/31         W         19-6         DENVER         .(53,805)           11/7         W         28-27         at Chicago         .(57,359)           11/14         W         21-10         KANSAS CITY         .(53,795)           11/21         W         26-7         at Philadelphia         .(65,990)           11/28         W         49-16         TAMPA BAY         .(53,249)           12/18         W         24-0         SAN DIEGO         .(53,658)           POSTSEASON (3-0)         .(50,398)         .(53,321)           12/18         W         24-21         NEW ENGLAND (AFC Playoff) <td< td=""><td>1/4/76</td><td>L</td><td>10-16</td><td>at Pittsburgh (AFC Championship)(49,103)</td></td<>	1/4/76	L	10-16	at Pittsburgh (AFC Championship)(49,103)
9/12         W         31-28         PITTSBURGH         .(52,718)           9/20         W         24-21         at Kansas City         .(63,225)*           9/26         W         14-13         at Houston         .(45,426)           10/13         L         17-48         at New England         .(59,837)           10/10         W         27-17         at San Diego         .(52,546)           10/17         W         17-10         at Denver         .(63,532)           10/24         W         18-14         GREEN BAY         .(53,751)           10/31         W         19-6         DENVER         .(53,805)           11/7         W         28-27         at Chicago         .(57,359)           11/14         W         21-10         KANSAS CITY         .(53,795)           11/21         W         26-7         at Philadelphia         .(65,990)           11/28         W         49-16         TAMPA BAY         .(53,249)           12/18         W         24-0         SAN DIEGO         .(53,658)           POSTSEASON (3-0)         .(50,398)         .(53,321)           12/18         W         24-21         NEW ENGLAND (AFC Playoff) <td< td=""><td></td><td></td><td></td><td>1976 (13-1)</td></td<>				1976 (13-1)
9/20         W         24-21         at Kansas City         (63,225)*           9/26         W         14-13         at Houston         .(45,426)           10/3         L         17-48         at New England         .(59,837)           10/10         W         27-17         at San Diego         .(52,546)           10/17         W         17-10         at Denver         .(63,532)           10/24         W         18-14         GREEN BAY         .(53,751)           10/31         W         19-6         DENVER         .(53,805)           11/7         W         28-27         at Chicago         .(57,359)           11/14         W         21-10         KANSAS CITY         .(53,795)           11/21         W         26-7         at Philadelphia         .(65,990)           11/28         W         49-16         TAMPA BAY         .(53,249)           12/6         W         35-20         CINCINNATI         .(54,037)*           12/12         W         24-0         SAN DIEGO         .(53,858)           POSTSEASON (3-0)         .(53,821)         .(53,249)         .(53,821)           1/9/77         W         32-14         Minnesota (SB X	9/12	W	31-28	· · · · · · · · · · · · · · · · · · ·
9/26 W 14-13 at Houston (45,426) 10/3 L 17-48 at New England (59,837) 10/10 W 27-17 at San Diego (52,546) 10/17 W 17-10 at Denver (63,532) 10/24 W 18-14 GREEN BAY (53,751) 10/31 W 19-6 DENVER (53,805) 11/7 W 28-27 at Chicago (57,359) 11/14 W 21-10 KANSAS CITY (53,795) 11/21 W 26-7 at Philadelphia (65,990) 11/28 W 49-16 TAMPA BAY (53,249) 12/6 W 35-20 CINCINNATI (54,037)* 12/12 W 24-0 SAN DIEGO (53,658) POSTSEASON (3-0) 12/18 W 24-21 NEW ENGLAND (AFC Playoff) (54,037) 12/26 W 24-7 PITTSBURGH (AFC Championship) (53,821) 1/9/77 W 32-14 Minnesota (SB XI at Pasadena) (103,424)  19/18 W 24-0 SAN DIEGO (53,989) 10/3 W 37-28 at Kansas City (63,393)* 10/9 W 26-10 at Cleveland (81,503) 10/16 L 7-30 DENVER (54,037) 10/23 W 28-27 at N.Y. Jets (60,359) 10/30 W 24-14 at Denver (75,086) 11/6 W 44-7 SEATTLE (54,027) 11/13 W 34-29 HOUSTON (54,099) 11/28 W 34-13 BUFFALO (54,598) 11/20 L 7-12 at San Diego (52,479) 11/21 W 35-13 MINNESOTA (54,598) 11/21 W 35-13 MINNESOTA (54,598) 11/211 W 35-13 MINNESOTA (54,598)				
10/3         L         17-48         at New England         (59,837)           10/10         W         27-17         at San Diego         (52,546)           10/17         W         17-10         at Denver         (63,532)           10/24         W         18-14         GREEN BAY         (53,751)           10/31         W         19-6         DENVER         (53,805)           11/7         W         28-27         at Chicago         (57,359)           11/14         W         21-10         KANSAS CITY         (53,795)           11/21         W         26-7         at Philadelphia         (65,990)           11/28         W         49-16         TAMPA BAY         (53,249)           12/6         W         35-20         CINCINNATI         (54,037)*           12/12         W         24-0         SAN DIEGO         (53,658)           POSTSEASON (3-0)           12/18         W         24-21         NEW ENGLAND (AFC Playoff)         (54,037)           12/26         W         24-7         PITTSBURGH (AFC Championship)         (53,821)           19/77         W         32-14         Minnesota (SB XI at Pasadena)         (103,424)     <				
10/10         W         27-17         at San Diego         .(52,546)           10/17         W         17-10         at Denver         .(63,532)           10/24         W         18-14         GREEN BAY         .(53,751)           10/31         W         19-6         DENVER         .(53,805)           11/7         W         28-27         at Chicago         .(57,359)           11/14         W         21-10         KANSAS CITY         .(53,795)           11/21         W         26-7         at Philadelphia         .(65,990)           11/28         W         49-16         TAMPA BAY         .(53,249)           12/6         W         35-20         CINCINNATI         .(54,037)*           12/12         W         24-0         SAN DIEGO         .(53,658)           POSTSEASON (3-0)           12/18         W         24-21         NEW ENGLAND (AFC Playoff)         .(54,037)           12/26         W         24-7         PITTSBURGH (AFC Championship)         .(53,821)           1/9/77         W         32-14         Minnesota (SB XI at Pasadena)         .(103,424)           *** *** *** *** *** *** *** *** *** **	•	L		
10/17         W         17-10         at Denver         (63,532)           10/24         W         18-14         GREEN BAY         (53,751)           10/31         W         19-6         DENVER         (53,805)           11/7         W         28-27         at Chicago         (57,359)           11/14         W         21-10         KANSAS CITY         (53,795)           11/21         W         26-7         at Philadelphia         (65,990)           11/28         W         49-16         TAMPA BAY         (53,249)           12/6         W         35-20         CINCINNATI         (54,037)*           12/12         W         24-0         SAN DIEGO         (53,658)           POSTSEASON (3-0)           12/18         W         24-21         NEW ENGLAND (AFC Playoff)         (54,037)           12/26         W         24-7         PITTSBURGH (AFC Championship)         (53,821)           1/9/77         W         32-14         Minnesota (SB XI at Pasadena)         (103,424)           1977 (11-3)           9/18         W         24-0         SAN DIEGO         (52,960)           9/25         W         16-7	· ·	W		, , ,
10/31         W         19-6         DENVER         (53,805)           11/7         W         28-27         at Chicago         (57,359)           11/14         W         21-10         KANSAS CITY         (53,795)           11/21         W         26-7         at Philadelphia         (65,990)           11/28         W         49-16         TAMPA BAY         (53,249)           12/6         W         35-20         CINCINNATI         (54,037)*           12/12         W         24-0         SAN DIEGO         (53,658)           POSTSEASON (3-0)           12/18         W         24-21         NEW ENGLAND (AFC Playoff)         (54,037)           12/26         W         24-7         PITTSBURGH (AFC Championship)         (53,821)           1/9/77         W         32-14         Minnesota (SB XI at Pasadena)         (103,424)           1977 (11-3)           9/18         W         24-0         SAN DIEGO         (52,960)           9/25         W         16-7         at Pittsburgh         (50,398)           10/3         W         37-28         at Kansas City         (63,393)*           10/9         W         26-10	10/17	W	17-10	• • • • • • • • • • • • • • • • • • • •
10/31         W         19-6         DENVER         (53,805)           11/7         W         28-27         at Chicago         (57,359)           11/14         W         21-10         KANSAS CITY         (53,795)           11/21         W         26-7         at Philadelphia         (65,990)           11/28         W         49-16         TAMPA BAY         (53,249)           12/6         W         35-20         CINCINNATI         (54,037)*           12/12         W         24-0         SAN DIEGO         (53,658)           POSTSEASON (3-0)           12/18         W         24-21         NEW ENGLAND (AFC Playoff)         (54,037)           12/26         W         24-7         PITTSBURGH (AFC Championship)         (53,821)           1/9/77         W         32-14         Minnesota (SB XI at Pasadena)         (103,424)           1977 (11-3)           9/18         W         24-0         SAN DIEGO         (52,960)           9/25         W         16-7         at Pittsburgh         (50,398)           10/3         W         37-28         at Kansas City         (63,393)*           10/9         W         26-10	10/24	W	18-14	GREEN BAY(53,751)
11/14       W       21-10       KANSAS CITY       .(53,795)         11/21       W       26-7       at Philadelphia       .(65,990)         11/28       W       49-16       TAMPA BAY       .(53,249)         12/6       W       35-20       CINCINNATI       .(54,037)*         12/12       W       24-0       SAN DIEGO       .(53,658)         POSTSEASON (3-0)         12/18       W       24-21       NEW ENGLAND (AFC Playoff)       .(54,037)         12/26       W       24-7       PITTSBURGH (AFC Championship)       .(53,821)         1/9/77       W       32-14       Minnesota (SB XI at Pasadena)       .(103,424)         1977 (11-3)         9/18       W       24-0       SAN DIEGO       .(52,960)         9/25       W       16-7       at Pittsburgh       .(50,398)         10/3       W       37-28       at Kansas City       .(63,393)*         10/9       W       26-10       at Cleveland       .(81,503)         10/16       L       7-30       DENVER       .(54,598)         10/23       W       28-27       at N.Y. Jets       .(60,359)         10/30       W	10/31	W	19-6	
11/21       W       26-7       at Philadelphia       .(65,990)         11/28       W       49-16       TAMPA BAY       .(53,249)         12/6       W       35-20       CINCINNATI       .(54,037)*         12/12       W       24-0       SAN DIEGO       .(53,658)         POSTSEASON (3-0)         12/18       W       24-21       NEW ENGLAND (AFC Playoff)       .(54,037)         12/26       W       24-7       PITTSBURGH (AFC Championship)       .(53,821)         1/9/77       W       32-14       Minnesota (SB XI at Pasadena)       .(103,424)         1977 (11-3)         9/18       W       24-0       SAN DIEGO       .(52,960)         9/25       W       16-7       at Pittsburgh       .(50,398)         10/3       W       37-28       at Kansas City       .(63,393)*         10/9       W       26-10       at Cleveland       .(81,503)         10/16       L       7-30       DENVER       .(54,598)         10/23       W       28-27       at N.Y. Jets       .(60,359)         10/30       W       24-14       at Denver       .(75,086)         11/6       W       <	11/7	W	28-27	at Chicago(57,359)
11/28       W       49-16       TAMPA BAY       .(53,249)         12/6       W       35-20       CINCINNATI       .(54,037)*         12/12       W       24-0       SAN DIEGO       .(53,658)         POSTSEASON (3-0)         12/18       W       24-21       NEW ENGLAND (AFC Playoff)       .(54,037)         12/26       W       24-7       PITTSBURGH (AFC Championship)       .(53,821)         1/9/77       W       32-14       Minnesota (SB XI at Pasadena)       .(103,424)         1977 (11-3)         9/18       W       24-0       SAN DIEGO       .(52,960)         9/25       W       16-7       at Pittsburgh       .(50,398)         10/3       W       37-28       at Kansas City       .(63,393)*         10/9       W       26-10       at Cleveland       .(81,503)         10/16       L       7-30       DENVER       .(54,598)         10/23       W       28-27       at N.Y. Jets       .(60,359)         10/30       W       24-14       at Denver       .(75,086)         11/6       W       44-7       SEATTLE       .(54,598)         11/20       L       7-12<	11/14	W	21-10	KANSAS CITY
11/28       W       49-16       TAMPA BAY       .(53,249)         12/6       W       35-20       CINCINNATI       .(54,037)*         12/12       W       24-0       SAN DIEGO       .(53,658)         POSTSEASON (3-0)         12/18       W       24-21       NEW ENGLAND (AFC Playoff)       .(54,037)         12/26       W       24-7       PITTSBURGH (AFC Championship)       .(53,821)         1/9/77       W       32-14       Minnesota (SB XI at Pasadena)       .(103,424)         1977 (11-3)         9/18       W       24-0       SAN DIEGO       .(52,960)         9/25       W       16-7       at Pittsburgh       .(50,398)         10/3       W       37-28       at Kansas City       .(63,393)*         10/9       W       26-10       at Cleveland       .(81,503)         10/16       L       7-30       DENVER       .(54,598)         10/23       W       28-27       at N.Y. Jets       .(60,359)         10/30       W       24-14       at Denver       .(75,086)         11/6       W       44-7       SEATTLE       .(54,598)         11/20       L       7-12<	11/21	W	26-7	at Philadelphia(65,990)
12/12     W     24-0     SAN DIEGO     (53,658)       POSTSEASON (3-0)       12/18     W     24-21     NEW ENGLAND (AFC Playoff)     (54,037)       12/26     W     24-7     PITTSBURGH (AFC Championship)     (53,821)       1/9/77     W     32-14     Minnesota (SB XI at Pasadena)     (103,424)       1977 (11-3)       9/18     W     24-0     SAN DIEGO     (52,960)       9/25     W     16-7     at Pittsburgh     (50,398)       10/3     W     37-28     at Kansas City     (63,393)*       10/9     W     26-10     at Cleveland     (81,503)       10/16     L     7-30     DENVER     (54,598)       10/23     W     28-27     at N.Y. Jets     (60,359)       10/30     W     24-14     at Denver     (75,086)       11/6     W     44-7     SEATTLE     (54,027)       11/13     W     34-29     HOUSTON     (54,598)       11/20     L     7-12     at San Diego     (52,127)       11/28     W     34-13     BUFFALO     (54,598)*       12/4     L     14-20     at L.A. Rams     (71,039)       12/11     W     35-13	11/28	W	49-16	
POSTSEASON (3-0)  12/18 W 24-21 NEW ENGLAND (AFC Playoff) (54,037)  12/26 W 24-7 PITTSBURGH (AFC Championship) (53,821)  1/9/77 W 32-14 Minnesota (SB XI at Pasadena) (103,424)  1977 (11-3)  9/18 W 24-0 SAN DIEGO (52,960)  9/25 W 16-7 at Pittsburgh (50,398)  10/3 W 37-28 at Kansas City (63,393)*  10/9 W 26-10 at Cleveland (81,503)  10/16 L 7-30 DENVER (54,598)  10/23 W 28-27 at N.Y. Jets (60,359)  10/30 W 24-14 at Denver (75,086)  11/6 W 44-7 SEATTLE (54,027)  11/13 W 34-29 HOUSTON (54,598)  11/20 L 7-12 at San Diego (52,127)  11/28 W 34-13 BUFFALO (54,598)*  12/4 L 14-20 at L.A. Rams (71,039)  12/11 W 35-13 MINNESOTA (54,598)  12/18 W 21-20 KANSAS CITY (54,499)	12/6	W	35-20	CINCINNATI(54,037)*
12/18         W         24-21         NEW ENGLAND (AFC Playoff)         (54,037)           12/26         W         24-7         PITTSBURGH (AFC Championship)         .(53,821)           1/9/77         W         32-14         Minnesota (SB XI at Pasadena)         .(103,424)           1977 (11-3)           9/18         W         24-0         SAN DIEGO         .(52,960)           9/25         W         16-7         at Pittsburgh         .(50,398)           10/3         W         37-28         at Kansas City         .(63,393)*           10/9         W         26-10         at Cleveland         .(81,503)           10/16         L         7-30         DENVER         .(54,598)           10/23         W         28-27         at N.Y. Jets         .(60,359)           10/30         W         24-14         at Denver         .(75,086)           11/6         W         44-7         SEATTLE         .(54,027)           11/13         W         34-29         HOUSTON         .(54,598)           11/20         L         7-12         at San Diego         .(54,598)*           12/4         L         14-20         at L.A. Rams         .(71,039)	12/12	W	24-0	SAN DIEGO
12/26         W         24-7         PITTSBURGH (AFC Championship)         .(53,821)           1/9/77         W         32-14         Minnesota (SB XI at Pasadena)         .(103,424)           1977 (11-3)           9/18         W         24-0         SAN DIEGO         .(52,960)           9/25         W         16-7         at Pittsburgh         .(50,398)           10/3         W         37-28         at Kansas City         .(63,393)*           10/9         W         26-10         at Cleveland         .(81,503)           10/16         L         7-30         DENVER         .(54,598)           10/23         W         28-27         at N.Y. Jets         .(60,359)           10/30         W         24-14         at Denver         .(75,086)           11/6         W         44-7         SEATTLE         .(54,027)           11/13         W         34-29         HOUSTON         .(54,598)           11/20         L         7-12         at San Diego         .(54,598)*           12/4         L         14-20         at L.A. Rams         .(71,039)           12/11         W         35-13         MINNESOTA         .(54,598) <t< td=""><td></td><td></td><td></td><td>POSTSEASON (3-0)</td></t<>				POSTSEASON (3-0)
1/9/77 W       32-14 Minnesota (SB XI at Pasadena)       .(103,424)         1977 (11-3)         9/18 W 24-0 SAN DIEGO	12/18	W	24-21	NEW ENGLAND (AFC Playoff) (54,037)
1977 (11-3)         9/18       W       24-0       SAN DIEGO       (52,960)         9/25       W       16-7       at Pittsburgh       (50,398)         10/3       W       37-28       at Kansas City       (63,393)*         10/9       W       26-10       at Cleveland       (81,503)         10/16       L       7-30       DENVER       (54,598)         10/23       W       28-27       at N.Y. Jets       (60,359)         10/30       W       24-14       at Denver       (75,086)         11/6       W       44-7       SEATTLE       (54,027)         11/13       W       34-29       HOUSTON       (54,598)         11/20       L       7-12       at San Diego       (52,127)         11/28       W       34-13       BUFFALO       (54,598)*         12/4       L       14-20       at L.A. Rams       (71,039)         12/11       W       35-13       MINNESOTA       (54,598)         12/18       W       21-20       KANSAS CITY       (54,499)	12/26	W	24-7	PITTSBURGH (AFC Championship)(53,821)
9/18         W         24-0         SAN DIEGO         (52,960)           9/25         W         16-7         at Pittsburgh         (50,398)           10/3         W         37-28         at Kansas City         (63,393)*           10/9         W         26-10         at Cleveland         (81,503)           10/16         L         7-30         DENVER         (54,598)           10/23         W         28-27         at N.Y. Jets         (60,359)           10/30         W         24-14         at Denver         (75,086)           11/6         W         44-7         SEATTLE         (54,027)           11/13         W         34-29         HOUSTON         (54,598)           11/20         L         7-12         at San Diego         (52,127)           11/28         W         34-13         BUFFALO         (54,598)*           12/4         L         14-20         at L.A. Rams         (71,039)           12/11         W         35-13         MINNESOTA         (54,598)           12/18         W         21-20         KANSAS CITY         (54,499)	1/9/77	W	32-14	Minnesota (SB XI at Pasadena)(103,424)
9/18         W         24-0         SAN DIEGO         (52,960)           9/25         W         16-7         at Pittsburgh         (50,398)           10/3         W         37-28         at Kansas City         (63,393)*           10/9         W         26-10         at Cleveland         (81,503)           10/16         L         7-30         DENVER         (54,598)           10/23         W         28-27         at N.Y. Jets         (60,359)           10/30         W         24-14         at Denver         (75,086)           11/6         W         44-7         SEATTLE         (54,027)           11/13         W         34-29         HOUSTON         (54,598)           11/20         L         7-12         at San Diego         (52,127)           11/28         W         34-13         BUFFALO         (54,598)*           12/4         L         14-20         at L.A. Rams         (71,039)           12/11         W         35-13         MINNESOTA         (54,598)           12/18         W         21-20         KANSAS CITY         (54,499)				1977 (11-3)
9/25         W         16-7         at Pittsburgh         (50,398)           10/3         W         37-28         at Kansas City         (63,393)*           10/9         W         26-10         at Cleveland         (81,503)           10/16         L         7-30         DENVER         (54,598)           10/23         W         28-27         at N.Y. Jets         (60,359)           10/30         W         24-14         at Denver         (75,086)           11/6         W         44-7         SEATTLE         (54,027)           11/13         W         34-29         HOUSTON         (54,598)           11/20         L         7-12         at San Diego         (52,127)           11/28         W         34-13         BUFFALO         (54,598)*           12/4         L         14-20         at L.A. Rams         (71,039)           12/11         W         35-13         MINNESOTA         (54,598)           12/18         W         21-20         KANSAS CITY         (54,499)	9/18	W	24-0	
10/3       W       37-28       at Kansas City       .(63,393)*         10/9       W       26-10       at Cleveland       .(81,503)         10/16       L       7-30       DENVER       .(54,598)         10/23       W       28-27       at N.Y. Jets       .(60,359)         10/30       W       24-14       at Denver       .(75,086)         11/6       W       44-7       SEATTLE       .(54,027)         11/13       W       34-29       HOUSTON       .(54,598)         11/20       L       7-12       at San Diego       .(52,127)         11/28       W       34-13       BUFFALO       .(54,598)*         12/4       L       14-20       at L.A. Rams       .(71,039)         12/11       W       35-13       MINNESOTA       .(54,598)         12/18       W       21-20       KANSAS CITY       .(54,499)		W		
10/9         W         26-10         at Cleveland         (81,503)           10/16         L         7-30         DENVER         (54,598)           10/23         W         28-27         at N.Y. Jets         (60,359)           10/30         W         24-14         at Denver         (75,086)           11/6         W         44-7         SEATTLE         (54,027)           11/13         W         34-29         HOUSTON         (54,598)           11/20         L         7-12         at San Diego         (52,127)           11/28         W         34-13         BUFFALO         (54,598)*           12/4         L         14-20         at L.A. Rams         (71,039)           12/11         W         35-13         MINNESOTA         (54,598)           12/18         W         21-20         KANSAS CITY         (54,499)	10/3	W	37-28	•
10/16       L       7-30       DENVER       .(54,598)         10/23       W       28-27       at N.Y. Jets       .(60,359)         10/30       W       24-14       at Denver       .(75,086)         11/6       W       44-7       SEATTLE       .(54,027)         11/13       W       34-29       HOUSTON       .(54,598)         11/20       L       7-12       at San Diego       .(52,127)         11/28       W       34-13       BUFFALO       .(54,598)*         12/4       L       14-20       at L.A. Rams       .(71,039)         12/11       W       35-13       MINNESOTA       .(54,598)         12/18       W       21-20       KANSAS CITY       .(54,499)	10/9	W	26-10	
10/23       W       28-27       at N.Y. Jets       .(60,359)         10/30       W       24-14       at Denver       .(75,086)         11/6       W       44-7       SEATTLE       .(54,027)         11/13       W       34-29       HOUSTON       .(54,598)         11/20       L       7-12       at San Diego       .(52,127)         11/28       W       34-13       BUFFALO       .(54,598)*         12/4       L       14-20       at L.A. Rams       .(71,039)         12/11       W       35-13       MINNESOTA       .(54,598)         12/18       W       21-20       KANSAS CITY       .(54,499)	10/16	L	7-30	DENVER
11/6       W       44-7       SEATTLE       (54,027)         11/13       W       34-29       HOUSTON       (54,598)         11/20       L       7-12       at San Diego       (52,127)         11/28       W       34-13       BUFFALO       (54,598)*         12/4       L       14-20       at L.A. Rams       (71,039)         12/11       W       35-13       MINNESOTA       (54,598)         12/18       W       21-20       KANSAS CITY       (54,499)	10/23	W	28-27	
11/13       W       34-29       HOUSTON       .(54,598)         11/20       L       7-12       at San Diego       .(52,127)         11/28       W       34-13       BUFFALO       .(54,598)*         12/4       L       14-20       at L.A. Rams       .(71,039)         12/11       W       35-13       MINNESOTA       .(54,598)         12/18       W       21-20       KANSAS CITY       .(54,499)	10/30	W	24-14	at Denver(75,086)
11/20       L       7-12       at San Diego       .(52,127)         11/28       W       34-13       BUFFALO       .(54,598)*         12/4       L       14-20       at L.A. Rams       .(71,039)         12/11       W       35-13       MINNESOTA       .(54,598)         12/18       W       21-20       KANSAS CITY       .(54,499)	11/6	W	44-7	SEATTLE(54,027)
11/20       L       7-12       at San Diego       .(52,127)         11/28       W       34-13       BUFFALO       .(54,598)*         12/4       L       14-20       at L.A. Rams       .(71,039)         12/11       W       35-13       MINNESOTA       .(54,598)         12/18       W       21-20       KANSAS CITY       .(54,499)	11/13	W	34-29	HOUSTON
12/4       L       14-20       at L.A. Rams       .(71,039)         12/11       W       35-13       MINNESOTA       .(54,598)         12/18       W       21-20       KANSAS CITY       .(54,499)	11/20	L		at San Diego
12/4       L       14-20       at L.A. Rams       .(71,039)         12/11       W       35-13       MINNESOTA       .(54,598)         12/18       W       21-20       KANSAS CITY       .(54,499)	11/28	W	34-13	
12/11       W       35-13       MINNESOTA      (54,598)         12/18       W       21-20       KANSAS CITY      (54,499)	12/4	L	14-20	
12/18 W 21-20 KANSAS CITY(54,499)	12/11	W	35-13	
POSTSFASON (1-1)	12/18	W	21-20	
				POSTSEASON (1-1)
12/24 W 37-31 (OT) at Baltimore (AFC Playoff)(60,763)	12/24	W	37-31 (OT)	
1/1/78 L 17-20 at Denver (AFC Championship) (75,044)	1/1/78	L	17-20	
				*Night game
*Aliaht acons				*Nignt game

1978 (9-7)

- 1-			1970 (9-7)
9/3	L	6-14	at Denver(75,092)
9/10	W	21-20	at San Diego(52,469)
9/17	W	28-3	at Green Bay(56,212)
9/24	L	14-21	NEW ENGLAND(53,500)*
10/1	W	25-19 (OT)	at Chicago(57,359)
10/8	W	21-17	HOUSTON(54,468)
10/15	W	28-6	KANSAS CITY(54,422)
10/22	L	7-27	at Seattle(64,799)
10/29	L	23-27	SAN DIEGO(54,599)
11/5	W	20-10	at Kansas City(77,857)
11/13	W	34-21	at Cincinnati(56,524)*
11/19	W	29-17	DETROIT(54,422)
11/26	L	16-17	SEATTLE(54.599)
12/3	L	6-21	DENVER
12/10	L	6-23	at Miami(75,419)
12/17	W	27-20	MINNESOTA(54,599)
			1979 (9-7)
9/2	W	24-17	at L.A. Rams(63,925)
9/9	L	10-30	at San Diego(52,413)
9/16	L	10-27	at Seattle(64,761)
9/23	L	7-35	at Kansas City
9/30	W	27-3	DENVER
10/8	W	13-3	MIAMI
10/14	W	50-19	ATLANTA(54,446)
10/21	L	19-28	at N.Y. Jets(60,372)
10/25	W	45-22	SAN DIEGO(54,583)*
11/4	W	23-10	SAN FRANCISCO
11/11	L	17-31	at Houston(53,383)
11/18	L	21-24	KANSAS CITY
11/25	W	14-10	at Denver(75,103)
12/3	W	42-35	at New Orleans(71,323)*
12/9	W	19-14	CLEVELAND(54,583)
12/16	L	24-29	SEATTLE(54,538)
			1980 (11-5)
9/7	W	27-14	at Kansas City
9/14	L	24-30 (OT)	at San Diego
9/21	W	24-21	WASHINGTON(47,335)
9/28	L	7-24	at Buffalo
10/5	L	17-31	KANSAS CITY
10/12	W	38-24	SAN DIEGO(49,009)
10/20	W	45-34	at Pittsburgh
10/26	W	33-14	SEATTLE(51,141)
11/2	W	16-10	MIAMI
11/9	W	28-17	CINCINNATI(46,070)
11/17	W	19-17	at Seattle
11/23	L	7-10	at Philadelphia
12/1	W	9-3	DENVER
12/7	L	13-19	DALLAS
12/14	W	24-21	at Denver(75,103)
12/21	W	33-17	at N.Y. Giants
-, -,			

			POCTCEACON (4.6)
10/00	W	07.7	POSTSEASON (4-0) HOUSTON (AFC Wild Card Playoff) (54,539)
12/28 1/4/81	W	27-7 14-12	at Cleveland (AFC Playoff)(79,473)
	W	34-27	, , , , , , , , , , , , , , , , , , , ,
1/11/81	W	-	at San Diego (AFC Championship) (52,675)
1/25/81	VV	27-10	Philadelphia (SB XV at New Orleans) (75,500)
			1981 (7-9)
9/6	L	7-9	at Denver(75,123)
9/14	W	36-10	at Minnesota(48,446)*
9/20	W	20-10	SEATTLE(47,141)
9/27	L	0-16	at Detroit(80,638)
10/4	L	0-17	DENVER
10/11	L	0-27	at Kansas City
10/18	W	18-16	TAMPA BAY
10/25	L W	17-28 27-17	KANSAS CITY
11/1	vv L	27-17 16-17	NEW ENGLAND(46,796) at Houston(53,465)
11/8 11/15	W	33-17	at Miami(55,463)
11/13	L VV	21-55	, ,
11/22	W	32-31	SAN DIEGO
12/7	W	30-27	PITTSBURGH(54,750)*
12/1	L	6-23	CHICAGO(45,825)
12/13	L	10-23	at San Diego(52,975)*
12/21	L	10-25	
0/40	14/	00.47	1982 (8-1)
9/12 9/19	W	23-17	at San Francisco
	W	38-14	at Atlanta(59,719)
11/22	vv L	28-24 17-31	SAN DIEGO (L.A. Coliseum)
11/28 12/5	W	28-23	SEATTLE(59,446)
12/5	W	21-16	at Kansas City
12/12	W	37-31	L.A. RAMS(65,776)
12/16	W	27-10	DENVER(54,107)
1/2/83	W	41-34	at San Diego(52,664)
1/2/00	**	71 07	POSTSEASON (1-1)
1/8/83	W	27-10	CLEVELAND (AFC Playoff Round 1)(57,246)
1/15/83	L	14-17	N.Y. JETS (AFC Playoff Round 2) (90,688)
1, 10,00			1983 (12-4)
9/4	W	20-10	at Cincinnati
9/11	W	20-6	HOUSTON(43,609)
9/19	W	27-14	MIAMI
9/25	W	22-7	at Denver
10/2	Ľ	35-37	at Washington
10/9	W	21-20	KANSAS CITY
10/16	L	36-38	at Seattle
10/23	W	40-38	at Dallas(65,070)*
10/30	L	21-34	SEATTLE(54,562)
11/6	W	28-20	at Kansas City
11/13	W	22-20	DENVER(57,562)
11/20	W	27-24	at Buffalo
11/27	W	27-12	N.Y. GIANTS(49,103)
12/1	W	42-10	at San Diego(49,956)*
			*Night game
			÷ •

12/11	L	24-34	ST. LOUIS
12/18	W	30-14	SAN DIEGO(64,779)
			POSTSEASON (3-0)
1/1/84	W	38-10	PITTSBURGH (AFC Divisional Playoff) (92,434)
1/8/84	W	30-14	SEATTLE (AFC Championship)(92,335)
1/22/84	W	38-9	Washington (SB XVIII at Tampa)(72,920)
			1984 (11-5)
9/2	W	24-14	at Houston(52,678)
9/9	W	28-7	GREEN BAY(54,057)
9/16	W	22-20	at Kansas City(77,260)
9/24	W	33-30	SAN DIEGO(80,674)*
9/30	L	13-16	at Denver(75,100)
10/7	W	28-14	SEATTLE(80,929)
10/14	W	23-20	MINNESOTA(54,323)
10/21	W	44-37	at San Diego(60,183)
10/28	L	19-22 (OT)	DENVER(92,469)
11/4	L	6-17	at Chicago(65,790)
11/12	L	14-17	at Seattle(64,931)*
11/18	W	17-7	KANSAS CITY(61,015)
11/25	W	21-7	INDIANAPOLIS(49,423)
12/2	W	45-34	at Miami(75,151)
12/10	W	24-3	at Detroit(70,742)*
12/16	L	7-13	PITTSBURGH(87,291)
			POSTSEASON (0-1)
12/22	L	7-13	at Seattle (AFC Wild Card Playoff)(64,910)
			1985 (12-4)
0/0			1200 (12 1)
9/8	W	31-0	N.Y. JETS(61.009)
9/8 9/12	W L	31-0 20-36	N.Y. JETS
9/12	L	20-36	at Kansas City(74,359)*
9/12 9/22		20-36 10-34	at Kansas City
9/12 9/22 9/29	L L W	20-36 10-34 35-20	at Kansas City       .(74,359)*         SAN FRANCISCO       .(92,487)         at New England       .(60,793)
9/12 9/22 9/29 10/6	L L	20-36 10-34 35-20 19-10	at Kansas City .(74,359)* SAN FRANCISCO .(92,487) at New England .(60,793) KANSAS CITY .(61,409)
9/12 9/22 9/29 10/6 10/13	L L W	20-36 10-34 35-20 19-10 23-13	at Kansas City       .(74,359)*         SAN FRANCISCO       .(92,487)         at New England       .(60,793)         KANSAS CITY       .(61,409)         NEW ORLEANS       .(56,269)
9/12 9/22 9/29 10/6 10/13 10/20	L W W W	20-36 10-34 35-20 19-10 23-13 21-20	at Kansas City       (74,359)*         SAN FRANCISCO       (92,487)         at New England       (60,793)         KANSAS CITY       (61,409)         NEW ORLEANS       (56,269)         at Cleveland       (79,833)
9/12 9/22 9/29 10/6 10/13 10/20 10/28	L W W W	20-36 10-34 35-20 19-10 23-13 21-20 34-21	at Kansas City
9/12 9/22 9/29 10/6 10/13 10/20 10/28 11/3	L W W W W	20-36 10-34 35-20 19-10 23-13 21-20 34-21 3-33	at Kansas City (74,359)* SAN FRANCISCO (92,487) at New England (60,793) KANSAS CITY (61,409) NEW ORLEANS (56,269) at Cleveland (79,833) SAN DIEGO (72,022)* at Seattle (64,924)
9/12 9/22 9/29 10/6 10/13 10/20 10/28	L W W W W W	20-36 10-34 35-20 19-10 23-13 21-20 34-21	at Kansas City (74,359)* SAN FRANCISCO (92,487) at New England (60,793) KANSAS CITY (61,409) NEW ORLEANS (56,269) at Cleveland (79,833) SAN DIEGO (72,022)* at Seattle (64,924) at San Diego (60,142)
9/12 9/22 9/29 10/6 10/13 10/20 10/28 11/3 11/10	L W W W W L L	20-36 10-34 35-20 19-10 23-13 21-20 34-21 3-33 34-40 (OT) 13-6	at Kansas City (74,359)* SAN FRANCISCO (92,487) at New England (60,793) KANSAS CITY (61,409) NEW ORLEANS (56,269) at Cleveland (79,833) SAN DIEGO (72,022)* at Seattle (64,924) at San Diego (60,142) CINCINNATI (559,012)
9/12 9/22 9/29 10/6 10/13 10/20 10/28 11/3 11/10 11/17	L W W W W L L	20-36 10-34 35-20 19-10 23-13 21-20 34-21 3-33 34-40 (OT)	at Kansas City (74,359)* SAN FRANCISCO (92,487) at New England (60,793) KANSAS CITY (61,409) NEW ORLEANS (56,269) at Cleveland (79,833) SAN DIEGO (72,022)* at Seattle (64,924) at San Diego (60,142) CINCINNATI (59,012) DENVER (79,039)
9/12 9/22 9/29 10/6 10/13 10/20 10/28 11/3 11/10 11/17	L W W W W L L	20-36 10-34 35-20 19-10 23-13 21-20 34-21 3-33 34-40 (OT) 13-6 31-28 (OT)	at Kansas City (74,359)*  SAN FRANCISCO (92,487)  at New England (60,793)  KANSAS CITY (61,409)  NEW ORLEANS (56,269)  at Cleveland (79,833)  SAN DIEGO (72,022)*  at Seattle (64,924)  at San Diego (60,142)  CINCINNATI (59,012)  DENVER (79,039)  at Atlanta (44,712)
9/12 9/22 9/29 10/6 10/13 10/20 10/28 11/3 11/10 11/17 11/24 12/1	L W W W W L L W	20-36 10-34 35-20 19-10 23-13 21-20 34-21 3-33 34-40 (OT) 13-6 31-28 (OT) 34-24	at Kansas City (74,359)*  SAN FRANCISCO (92,487)  at New England (60,793)  KANSAS CITY (61,409)  NEW ORLEANS (56,269)  at Cleveland (79,833)  SAN DIEGO (72,022)*  at Seattle (64,924)  at San Diego (60,142)  CINCINNATI (59,012)  DENVER (79,039)  at Atlanta (44,712)  at Denver (75,100)
9/12 9/22 9/29 10/6 10/13 10/20 10/28 11/3 11/10 11/17 11/24 12/1 12/8 12/15	L W W W W L L W W	20-36 10-34 35-20 19-10 23-13 21-20 34-21 3-33 34-40 (OT) 13-6 31-28 (OT) 34-24 17-14 (OT) 13-3	at Kansas City (74,359)*  SAN FRANCISCO (92,487)  at New England (60,793)  KANSAS CITY (61,409)  NEW ORLEANS (56,269)  at Cleveland (79,833)  SAN DIEGO (72,022)*  at Seattle (64,924)  at San Diego (60,142)  CINCINNATI (59,012)  DENVER (79,039)  at Atlanta (44,712)  at Denver (75,100)  SEATTLE (81,201)
9/12 9/22 9/29 10/6 10/13 10/20 10/28 11/3 11/10 11/17 11/24 12/1 12/8	L W W W W L L W W	20-36 10-34 35-20 19-10 23-13 21-20 34-21 3-33 34-40 (OT) 13-6 31-28 (OT) 34-24 17-14 (OT)	at Kansas City (74,359)*  SAN FRANCISCO (92,487)  at New England (60,793)  KANSAS CITY (61,409)  NEW ORLEANS (56,269)  at Cleveland (79,833)  SAN DIEGO (72,022)*  at Seattle (64,924)  at San Diego (60,142)  CINCINNATI (59,012)  DENVER (79,039)  at Atlanta (44,712)  at Denver (75,100)
9/12 9/22 9/29 10/6 10/13 10/20 10/28 11/3 11/10 11/17 11/24 12/1 12/8 12/15	L W W W W L L W W	20-36 10-34 35-20 19-10 23-13 21-20 34-21 3-33 34-40 (OT) 13-6 31-28 (OT) 34-24 17-14 (OT) 13-3	at Kansas City (74,359)*  SAN FRANCISCO (92,487)  at New England (60,793)  KANSAS CITY (61,409)  NEW ORLEANS (56,269)  at Cleveland (79,833)  SAN DIEGO (72,022)*  at Seattle (64,924)  at San Diego (60,142)  CINCINNATI (59,012)  DENVER (79,039)  at Atlanta (44,712)  at Denver (75,100)  SEATTLE (81,201)  at L.A. Rams (68,904)*
9/12 9/22 9/29 10/6 10/13 10/20 10/28 11/3 11/10 11/17 11/24 12/1 12/8 12/15 12/23	L W W W W L L W W W W	20-36 10-34 35-20 19-10 23-13 21-20 34-21 3-33 34-40 (OT) 13-6 31-28 (OT) 34-24 17-14 (OT) 13-3 16-6	at Kansas City
9/12 9/22 9/29 10/6 10/13 10/20 10/28 11/3 11/10 11/17 11/24 12/1 12/8 12/15 12/23 1/5/86	L W W W W L L W W W W	20-36 10-34 35-20 19-10 23-13 21-20 34-21 3-33 34-40 (OT) 13-6 31-28 (OT) 34-24 17-14 (OT) 13-3 16-6	at Kansas City
9/12 9/22 9/29 10/6 10/13 10/20 10/28 11/3 11/10 11/17 11/24 12/1 12/8 12/15 12/23 1/5/86		20-36 10-34 35-20 19-10 23-13 21-20 34-21 3-33 34-40 (OT) 13-6 31-28 (OT) 34-24 17-14 (OT) 13-3 16-6 20-27	at Kansas City
9/12 9/22 9/29 10/6 10/13 10/20 10/28 11/3 11/10 11/17 11/24 12/1 12/8 12/15 12/23 1/5/86		20-36 10-34 35-20 19-10 23-13 21-20 34-21 3-33 34-40 (OT) 13-6 31-28 (OT) 34-24 17-14 (OT) 13-3 16-6 20-27	at Kansas City
9/12 9/22 9/29 10/6 10/13 10/20 10/28 11/3 11/10 11/17 11/24 12/1 12/8 12/15 12/23 1/5/86 9/7 9/14 9/21		20-36 10-34 35-20 19-10 23-13 21-20 34-21 3-33 34-40 (OT) 13-6 31-28 (OT) 34-24 17-14 (OT) 13-3 16-6 20-27	at Kansas City
9/12 9/22 9/29 10/6 10/13 10/20 10/28 11/3 11/10 11/17 11/24 12/1 12/8 12/15 12/23 1/5/86 9/7 9/14 9/21 9/28		20-36 10-34 35-20 19-10 23-13 21-20 34-21 3-33 34-40 (OT) 13-6 31-28 (OT) 34-24 17-14 (OT) 13-3 16-6 20-27 36-38 6-10 9-14 17-13	at Kansas City
9/12 9/22 9/29 10/6 10/13 10/20 10/28 11/3 11/10 11/17 11/24 12/1 12/8 12/15 12/23 1/5/86 9/7 9/14 9/21		20-36 10-34 35-20 19-10 23-13 21-20 34-21 3-33 34-40 (OT) 13-6 31-28 (OT) 34-24 17-14 (OT) 13-3 16-6 20-27	at Kansas City

10/19 10/26 11/2 11/9 11/16 11/20 11/30 12/8 12/14 12/21	W W L W W L L	30-28 28-17 10-21 17-13 27-14 37-31 (OT) 27-33 (OT) 0-37 17-20 24-30	at Miami (75,284) at Houston (46,459) DENVER (92,496) at Dallas (63,147) CLEVELAND (70,030) at San Diego (60,692)* PHILADELPHIA (60,117) at Seattle (64,944)* KANSAS CITY (68,771) INDIANAPOLIS (55,147)
			1987 (5-10)
9/13 9/20 10/4 10/12 10/18 10/25 11/1 11/8 11/15 11/22 11/30 12/6 12/13 12/20 12/27	W W L L L L L L L L L L L L L L L L L L	20-0 27-7 35-17 14-30 17-23 13-35 23-26 20-31 14-16 17-23 37-14 34-21 10-16 17-24 3-6	at Green Bay (56,999) DETROIT (52,105) KANSAS CITY (26,645) at Denver (63,452)* SAN DIEGO (34,807) SEATTLE (59,010) at New England (61,000) at Minnesota (63,208) at San Diego (61,970) DENVER (68,116) at Seattle (64,640)* BUFFALO (52,100) at Kansas City (70,219) CLEVELAND (51,019) CHICAGO (86,011)
12/21	_	0-0	
9/4 9/11 9/18 9/26 10/2 10/9 10/16 10/23 10/30 11/6 11/13 11/20 11/28 12/4 12/11 12/18	W L W L W U W W U U U U U U U U U U U U	24-13 35-37 17-22 30-27 (OT) 21-45 14-24 27-17 6-20 17-10 13-3 9-3 6-12 27-35 21-20 21-37 37-43	1988 (7-9)         SAN DIEGO       .(45,171)         at Houston       .(47,305)         L.A. RAMS       .(86,027)         at Denver       .(76,180)*         CINCINNATI       .(45,584)         MIAMI       .(55,178)         at Kansas City       .(78,516)         at New Orleans       .(69,134)         KANSAS CITY       .(44,032)         at San Diego       .(60,786)*         at San Francisco       .(64,523)         ATLANTA       .(48,108)         at Seattle       .(64,627)*         DENVER       .(69,201)         at Buffalo       .(80,217)         SEATTLE       .(66,540)
9/10 9/17 9/24 10/1 10/9 10/15 10/22	W L L W W	40-14 19-24 21-31 20-24 14-7 20-14 7-10	1989 (8-8)         SAN DIEGO       .(43,086)         at Kansas City       .(77,649)         at Denver       .(76,055)         SEATTLE       .(48,002)         at N.Y. Jets       .(76,891)*         KANSAS CITY       .(44,131)         at Philadelphia       .(66,883)         *Night game

10/29 11/5 11/12 11/19 11/26 12/3	W W L L W	37-24 28-7 12-14 7-23 24-21 16-13 (OT)	WASHINGTON (56,763) CINCINNATI (54,241) at San Diego (62,257)* at Houston (61,824) NEW ENGLAND (41,349) DENVER (90,016)
12/10 12/17 12/24	W L L	16-14 17-23 17-34	PHOENIX
			1990 (12-4)
9/9	W	14-9	DENVER (55,684)
9/16	W	17-13	at Seattle(64,531)
9/23	W	20-3	PITTSBURGH
9/30	W	24-10	CHICAGO(81,237)
10/7	L	24-38	at Buffalo(80,332)*
10/14	W	24-17	SEATTLE(51,101)
10/21	W	24-9	at San Diego(62,565)
11/4	L	7-9	at Kansas City(77,937)
11/11	L	16-29	GREEN BAY
11/19	W	13-10	at Miami(72,393)*
11/25	L	24-27	KANSAS CITY(65,303)
12/2	W	23-20	at Denver
12/10	W	38-31	at Detroit(80,066)*
12/16	W	24-7	CINCINNATI
12/22	W	28-24	at Minnesota(63,314)
12/30	W	17-12	SAN DIEGO(64,445) <b>POSTSEASON (1-1)</b>
1/13/91	W	20-10	CINCINNATI (AFC Playoff)(92,488)
1/20/91	L	3-51	at Buffalo (AFC Championship)(80,632)
1/2901	_	001	
0/1		17-47	<b>1991 (9-7)</b> at Houston
9/1 9/8	L W	16-13	• • • • • • • • • • • • • • • • • • • •
9/0 9/15	W	16-13	DENVER
9/15	L L	17-21	at Atlanta(59,241)
9/29	W	12-6	SAN FRANCISCO(92,488)
10/6	L	13-21	SAN DIEGO(46,029)
10/13	W	23-20 (OT)	at Seattle(46,605)*
10/20	W	20-17	L.A. RAMS
10/28	L	21-24	at Kansas City
11/10	W	17-16	at Denver
11/17	W	31-7	SEATTLE(50,302)
11/24	W	38-14	at Cincinnati
12/1	W	9-7	at San Diego(61,610)*
12/8	L	27-30(OT)	BUFFALO
12/16	L	0-27	at New Orleans(68,625)*
12/22	L	21-27	KANSAS CITY(67,012)
			POSTSEASON (0-1)
12/28	L	6-10	at Kansas City (AFC Wild Card Playoff)(77,191)
			1992 (7-9)
9/6	L	13-17	at Denver
9/13	L	21-24 (OT)	at Cincinnati
		` '	

9/20 9/28 10/4 10/11 10/18 10/25 11/8 11/15 11/22 11/29	L W W W L L W	16-28 7-27 13-10 20-3 19-0 13-28 10-31 20-3 24-0 3-27	CLEVELAND       (48,537)         at Kansas City       (77,622)         N.Y. GIANTS       (43,103)         BUFFALO       (53,017)         at Seattle       (65,896)         DALLAS       (92,488)         at Philadelphia       (66,726)         SEATTLE       (58,564)         DENVER       (50,129)         at San Diego       (62,350)
12/6 12/14	W L	28-7 7-20	KANSAS CITY
12/20	L	14-36	SAN DIEGO
12/26	W	21-20	at Washington(56,454)
9/5 9/12 9/19 10/3 10/10 10/18 10/31 11/7 11/14 11/21 11/28 12/5 12/12 12/19 12/26 1/2/94	W W L W W W W W W W W W W W W W W W W W	24-7 17-13 16-19 9-24 24-20 23-20 23-30 16-14 20-31 12-7 10-16 25-24 27-23 27-20 0-28 33-30 (OT)	1993 (10-6)         MINNESOTA       .(45,136)         at Seattle       .(65,639)*         CLEVELAND       .(49,101)         at Kansas City       .(78,263)         N.Y. JETS       .(42,156)         at Denver       .(75,937)*         SAN DIEGO       .(46,090)         at Chicago       .(66,950)         KANSAS CITY       .(67,800)         at San Diego       .(63,059)         at Cincinnati       .(59,305)         at Buffalo       .(79,680)         SEATTLE       .(38,540)         TAMPA BAY       .(42,453)         at Green Bay       .(59,507)         DENVER       .(67,800)         POSTSEASON (1-1)       DENVER (AFC Wild Card Playoff)       .(67,800)
1/15/94	L	23-29	at Buffalo (AFC Playoff)
9/5 9/11 9/18 9/25 10/9 10/16 10/23 10/30 11/6 11/13 11/20 11/27 12/5 12/11 12/18 12/24	L W L W W L W W L	14-44 9-38 48-16 24-26 21-17 17-20 (OT) 30-17 17-14 3-13 20-17 24-19 3-21 24-17 23-13 17-16 9-19	1994 (9-7)         at San Francisco       (69,357)*         SEATTLE       (48,040)         at Denver       (75,959)         SAN DIEGO       (56,037)         at New England       (60,992)         at Miami       (74,207)         ATLANTA       (43,190)         HOUSTON       (43,221)         at Kansas City       (79,450)*         at L.A. Rams       (68,899)         NEW ORLEANS       (43,080)         PITTSBURGH       (60,399)         at San Diego       (63,604)*         DENVER       (60,146)         at Seattle       (65,991)*         KANSAS CITY       (67,642)         *Night game

1995	(8-8)	***
------	-------	-----

0.40	14/	477	0AN DIFOO (50 000)
9/3	W	17-7	SAN DIEGO(50,323)
9/10	W	20-8	at Washington
9/17	L	17-23 (OT)	at Kansas City
9/24	W	48-17	PHILADELPHIA
10/1	W	47-10	at N.Y. Jets
10/8	W	34-14	SEATTLE(50,732)
10/16	L	0-27	at Denver
10/22	W	30-17	INDIANAPOLIS(54,444)
11/5	W	20-17	at Cincinnati
11/12	W	17-13	at N.Y. Giants
11/19	L	21-34	DALLAS
11/27	L	6-12	at San Diego(63,177)*
12/3	L	23-29	KANSAS CITY(54,444)
12/10	L	10-29	PITTSBURGH(54,444)
12/17	L	10-44	at Seattle(66,127)*
12/24	L	28-31	DENVER
			1996 (7-9)
9/1	L	14-19	at Baltimore(64,496)
9/8	L	3-19	at Kansas City(79,523)
9/15	W	17-3	JACKSONVILLE
9/22	L	34-40	SAN DIEGO
9/29	L	17-19	at Chicago(66,944)
10/6	W	34-13	at N.Y. Jets
10/13	W	37-21	DETROIT(50,125)
10/21	W	23-14	at San Diego(62,583)*
11/4	L	21-22	DENVER
11/10	L	17-20 (OT)	at Tampa Bay
11/17	L	13-16 (OT)	MINNESOTA(47,175)*
11/24	W	27-21	at Seattle(55,057)
12/1	W	17-7	MIAMI
12/9	W	26-7	KANSAS CITY(61,587)*
12/15	L	19-24	at Denver
12/22	L	21-28	SEATTLE(47,357)
			1997 (4-12)
8/31	L	21-24 (OT)	at Tennessee(30,171)
9/8	L	27-28	KANSAS CITY(61,523)*
9/14	W	36-31	at Atlanta(47,922)
9/21	L	22-23	at N.Y. Jets
9/28	W	35-17	ST. LOUIS
10/5	L	10-25	SAN DIEGO(43,648)
10/19	W	28-25	DENVER
10/26	L	34-45	at Seattle
11/2	L	14-38	at Carolina
11/9	L	10-13	NEW ORLEANS
11/16	W	38-13	at San Diego(65,714)*
11/24	L	3-31	at Denver
11/30	L	16-34	MIAMI
12/7	L	0-30	at Kansas City
12/14	L	21-22	SEATTLE(40,124)
12/21	L	9-20	JACKSONVILLE
•			( -, )

			1998 (8-8)
9/6	L	8-28	at Kansas City(79,765)
9/13	W	20-17	N.Y. GIANTS
9/20	L	17-34	DENVER
9/27	W	13-12	at Dallas
10/4	W	23-20	at Arizona
10/11	W	7-6	SAN DIEGO(42,467)
10/25	W	27-10	CINCINNATI
11/1	W	31-18	at Seattle(66,246)*
11/8	L	10-13	at Baltimore
11/15	W	20-17	SEATTLE(51,527)
11/22	L	14-40	at Denver
11/29	L	19-29	WASHINGTON
12/6	L	17-27	MIAMI
12/13	L	21-44	at Buffalo(62,002)
12/20	W	17-10	at San Diego(60,716)
12/26	L	24-31	KANSAS CITY(52,679)
			1999 (8-8)
9/12	L	24-28	at Green Bay(59,872)
9/19	W	22-17	at Minnesota(64,080)
9/26	W	24-17	CHICAGO(50,458)
10/3	L	21-22	at Seattle(66,400)*
10/10	L	13-16	DENVER
10/17	W	20-14	at Buffalo(71,113)
10/24	W	24-23	N.Y. JETS
10/31	L	9-16	MIAMI
11/14	W	28-9	SAN DIEGO
11/22	L	21-27 (OT)	at Denver(75,870)*
11/28	L	34-37	KANSAS CITY(48,632)
12/5	W	30-21	SEATTLE(44,716)

,	_	20 20	at can bloge(66,516)
1/2	W	41-38 (OT)	at Kansas City(79,026)
			2000 (12-4)
9/3	W	9-6	SAN DIEGO
9/10	W	38-31	at Indianapolis
9/17	L	24-33	DENVER
9/24	W	36-10	CLEVELAND(45,702)
10/8	W	34-28 (OT)	at San Francisco(68,344)
10/15	W	20-17	at Kansas City(79,025)
10/22	W	31-3	SEATTLE(57,490)
10/29	W	15-13	at San Diego(66,659)*
11/5	W	49-31	KANSAS CITY(62,428)
11/13	L	24-27	at Denver(75,951)*
11/19	W	31-22	at New Orleans(64,900)
11/26	W	41-14	ATLANTA(55,175)
12/3	L	20-21	at Pittsburgh(55,811)
12/10	W	31-7	N.Y. JETS
12/16	L	24-27	at Seattle(68,681)
		*Night	game/ ***First season of Raiders return to Oakland

at Tennessee .....(66,357)\*

TAMPA BAY .....(46,395)

at San Diego ......(63,846)

12/9

12/19

12/26

W

14-21

45-0

20-23

12/24	W	52-9	CAROLINA
1/6/01	W	27-0	MIAMI (AFC Divisional Playoff) (61,998)
1/14/01	L	3-16	BALTIMORE (AFC Championship) (62,748)
1/14/01	_	0-10	
0/0	W	07.04	2001 (10-6)
9/9	L	27-24 15-18	at Kansas City
9/23	W		at Miami(73,404)
9/30		38-14	SEATTLE
10/7	W	28-21	DALLAS
10/14	W	23-18	at Indianapolis(56,972)*
10/28	W	20-10	at Philadelphia
11/5	W	38-28	DENVER
11/11	L	27-34	at Seattle(67,231)*
11/18	W	34-24	SAN DIEGO
11/25	W	28-10	at N.Y. Giants(78,756)
12/2	L	31-34 (OT)	ARIZONA
12/9	W	28-26	KANSAS CITY(60,784)
12/15	W	13- 6	at San Diego(67,349)*
12/22	L	10-13	TENNESSEE(61,934)*
12/30	L	17-23	at Denver
1/6/02	L	22-24	N.Y. JETS(62,011)
			POSTSEASON (1-1)
1/12/02	W	38-24	N.Y. JETS (AFC Wild Card Playoff) (61,503)
1/19/02	L	13-16(OT)	at New England (AFC Divisional Playoff) (60,292)*
			2002 (11-5)
9/8	W	31-17	SEATTLE(53,260)
9/15			
J/ 1 J	W	30-17	at Pittsburgh
9/29	W	30-17 52-25	at Pittsburgh
9/29	W	52-25	TENNESSEE
9/29 10/6	W W	52-25 49-31	TENNESSEE
9/29 10/6 10/13	W W L	52-25 49-31 13-28	TENNESSEE(58,719) at Buffalo(73,038) at St. Louis(66,070)
9/29 10/6 10/13 10/20	W W L L	52-25 49-31 13-28 21-27(OT)	TENNESSEE       (58,719)         at Buffalo       (73,038)         at St. Louis       (66,070)         SAN DIEGO       (60,974)
9/29 10/6 10/13 10/20 10/27	W W L L	52-25 49-31 13-28 21-27(OT) 10-20	TENNESSEE       (58,719)         at Buffalo       (73,038)         at St. Louis       (66,070)         SAN DIEGO       (60,974)         at Kansas City       (78,685)
9/29 10/6 10/13 10/20 10/27 11/3	W W L L L	52-25 49-31 13-28 21-27(OT) 10-20 20-23(OT)	TENNESSEE       (58,719)         at Buffalo       (73,038)         at St. Louis       (66,070)         SAN DIEGO       (60,974)         at Kansas City       (78,685)         SAN FRANCISCO       (62,660)
9/29 10/6 10/13 10/20 10/27 11/3 11/11	W W L L L	52-25 49-31 13-28 21-27(OT) 10-20 20-23(OT) 34-10	TENNESSEE       (58,719)         at Buffalo       (73,038)         at St. Louis       (66,070)         SAN DIEGO       (60,974)         at Kansas City       (78,685)         SAN FRANCISCO       (62,660)         at Denver       (76,643)*         NEW ENGLAND       (62,552)*
9/29 10/6 10/13 10/20 10/27 11/3 11/11 11/17	W U L L L W W	52-25 49-31 13-28 21-27(OT) 10-20 20-23(OT) 34-10 27-20	TENNESSEE       (58,719)         at Buffalo       (73,038)         at St. Louis       (66,070)         SAN DIEGO       (60,974)         at Kansas City       (78,685)         SAN FRANCISCO       (62,660)         at Denver       (76,643)*
9/29 10/6 10/13 10/20 10/27 11/3 11/11 11/17	W L L L W W W	52-25 49-31 13-28 21-27(OT) 10-20 20-23(OT) 34-10 27-20 41-20	TENNESSEE       (58,719)         at Buffalo       (73,038)         at St. Louis       (66,070)         SAN DIEGO       (60,974)         at Kansas City       (78,685)         SAN FRANCISCO       (62,660)         at Denver       (76,643)*         NEW ENGLAND       (62,552)*         at Arizona       (58,814)
9/29 10/6 10/13 10/20 10/27 11/3 11/11 11/17 11/24 12/2 12/8	W W L L W W W W	52-25 49-31 13-28 21-27(OT) 10-20 20-23(OT) 34-10 27-20 41-20 26-20	TENNESSEE       (58,719)         at Buffalo       (73,038)         at St. Louis       (66,070)         SAN DIEGO       (60,974)         at Kansas City       (78,685)         SAN FRANCISCO       (62,660)         at Denver       (76,643)*         NEW ENGLAND       (62,552)*         at Arizona       (58,814)         N.Y. JETS       (62,257)*         at San Diego       (67,968)
9/29 10/6 10/13 10/20 10/27 11/3 11/11 11/17 11/24 12/2 12/8 12/15	W W L L W W W W L	52-25 49-31 13-28 21-27(OT) 10-20 20-23(OT) 34-10 27-20 41-20 26-20 27-7 17-23	TENNESSEE       (58,719)         at Buffalo       (73,038)         at St. Louis       (66,070)         SAN DIEGO       (60,974)         at Kansas City       (78,685)         SAN FRANCISCO       (62,660)         at Denver       (76,643)*         NEW ENGLAND       (62,552)*         at Arizona       (58,814)         N.Y. JETS       (62,257)*         at San Diego       (67,968)         at Miami       (73,572)
9/29 10/6 10/13 10/20 10/27 11/3 11/11 11/17 11/24 12/2 12/8 12/15 12/22	W W L L W W W W W W W W	52-25 49-31 13-28 21-27(OT) 10-20 20-23(OT) 34-10 27-20 41-20 26-20 27-7 17-23 28-16	TENNESSEE       (58,719)         at Buffalo       (73,038)         at St. Louis       (66,070)         SAN DIEGO       (60,974)         at Kansas City       (78,685)         SAN FRANCISCO       (62,660)         at Denver       (76,643)*         NEW ENGLAND       (62,552)*         at Arizona       (58,814)         N.Y. JETS       (62,257)*         at San Diego       (67,968)         at Miami       (73,572)         DENVER       (62,592)
9/29 10/6 10/13 10/20 10/27 11/3 11/11 11/17 11/24 12/2 12/8 12/15	W W L L W W W W L	52-25 49-31 13-28 21-27(OT) 10-20 20-23(OT) 34-10 27-20 41-20 26-20 27-7 17-23	TENNESSEE       (58,719)         at Buffalo       (73,038)         at St. Louis       (66,070)         SAN DIEGO       (60,974)         at Kansas City       (78,685)         SAN FRANCISCO       (62,660)         at Denver       (76,643)*         NEW ENGLAND       (62,552)*         at Arizona       (58,814)         N.Y. JETS       (62,257)*         at San Diego       (67,968)         at Miami       (73,572)         DENVER       (62,592)         KANSAS CITY       (62,078)
9/29 10/6 10/13 10/20 10/27 11/3 11/11 11/17 11/24 12/2 12/8 12/15 12/22 12/28	W W L L W W W W W W W W W W	52-25 49-31 13-28 21-27(OT) 10-20 20-23(OT) 34-10 27-20 41-20 26-20 27-7 17-23 28-16 24-0	TENNESSEE       (58,719)         at Buffalo       (73,038)         at St. Louis       (66,070)         SAN DIEGO       (60,974)         at Kansas City       (78,685)         SAN FRANCISCO       (62,660)         at Denver       (76,643)*         NEW ENGLAND       (62,552)*         at Arizona       (58,814)         N.Y. JETS       (62,257)*         at San Diego       (67,968)         at Miami       (73,572)         DENVER       (62,592)         KANSAS CITY       (62,078)         POSTSEASON (2-1)
9/29 10/6 10/13 10/20 10/27 11/3 11/11 11/17 11/24 12/2 12/8 12/15 12/22 12/28	W W L L W W W W W W W W W W	52-25 49-31 13-28 21-27(OT) 10-20 20-23(OT) 34-10 27-20 41-20 26-20 27-7 17-23 28-16 24-0	TENNESSEE
9/29 10/6 10/13 10/20 10/27 11/3 11/11 11/17 11/24 12/2 12/8 12/15 12/22 12/28 1/12/03 1/19/03	W W L L W W W W W W W W W W W W W W W W	52-25 49-31 13-28 21-27(OT) 10-20 20-23(OT) 34-10 27-20 41-20 26-20 27-7 17-23 28-16 24-0	TENNESSEE (58,719) at Buffalo (73,038) at St. Louis (66,070) SAN DIEGO (60,974) at Kansas City (78,685) SAN FRANCISCO (62,660) at Denver (76,643)* NEW ENGLAND (62,552)* at Arizona (58,814) N.Y. JETS (62,257)* at San Diego (67,968) at Miami (73,572) DENVER (62,592) KANSAS CITY (62,078) POSTSEASON (2-1) N.Y. JETS (AFC Playoff) (62,207) TENNESSEE (AFC Championship) (62,544)
9/29 10/6 10/13 10/20 10/27 11/3 11/11 11/17 11/24 12/2 12/8 12/15 12/22 12/28	W W L L W W W W W W W W W W	52-25 49-31 13-28 21-27(OT) 10-20 20-23(OT) 34-10 27-20 41-20 26-20 27-7 17-23 28-16 24-0	TENNESSEE (58,719) at Buffalo (73,038) at St. Louis (66,070) SAN DIEGO (60,974) at Kansas City (78,685) SAN FRANCISCO (62,660) at Denver (76,643)* NEW ENGLAND (62,552)* at Arizona (58,814) N.Y. JETS (62,257)* at San Diego (67,968) at Miami (73,572) DENVER (62,592) KANSAS CITY (62,078) POSTSEASON (2-1) N.Y. JETS (AFC Playoff) (62,207) TENNESSEE (AFC Championship) (62,544) TAMPA BAY (SB XXXVII at San Diego) (67,603)
9/29 10/6 10/13 10/20 10/27 11/3 11/11 11/17 11/24 12/2 12/8 12/15 12/22 12/28 1/12/03 1/19/03 1/26/03	W W L L W W W W W W W L W W U W W W	52-25 49-31 13-28 21-27(OT) 10-20 20-23(OT) 34-10 27-20 41-20 26-20 27-7 17-23 28-16 24-0 30-10 41-24 21-48	TENNESSEE (58,719) at Buffalo (73,038) at St. Louis (66,070) SAN DIEGO (60,974) at Kansas City (78,685) SAN FRANCISCO (62,660) at Denver (76,643)* NEW ENGLAND (62,552)* at Arizona (58,814) N.Y. JETS (62,257)* at San Diego (67,968) at Miami (73,572) DENVER (62,592) KANSAS CITY (62,078) POSTSEASON (2-1) N.Y. JETS (AFC Playoff) (62,207) TENNESSEE (AFC Championship) (62,544) TAMPA BAY (SB XXXVII at San Diego) (67,603)
9/29 10/6 10/13 10/20 10/27 11/3 11/11 11/17 11/24 12/2 12/8 12/15 12/22 12/28 1/12/03 1/19/03 1/26/03	W W L L W W W W W W W L L L L L L L L L	52-25 49-31 13-28 21-27(OT) 10-20 20-23(OT) 34-10 27-20 41-20 26-20 27-7 17-23 28-16 24-0 30-10 41-24 21-48	TENNESSEE (58,719) at Buffalo (73,038) at St. Louis (66,070) SAN DIEGO (60,974) at Kansas City (78,685) SAN FRANCISCO (62,660) at Denver (76,643)* NEW ENGLAND (62,552)* at Arizona (58,814) N.Y. JETS (62,257)* at San Diego (67,968) at Miami (73,572) DENVER (62,592) KANSAS CITY (62,078) POSTSEASON (2-1) N.Y. JETS (AFC Playoff) (62,207) TENNESSEE (AFC Championship) (62,544) TAMPA BAY (SB XXXVII at San Diego) (67,603) 2003 (4-12) at Tennessee (68,809)*
9/29 10/6 10/13 10/20 10/27 11/3 11/11 11/17 11/24 12/2 12/8 12/15 12/22 12/28 1/12/03 1/19/03 1/26/03	W W L L W W W W W W W L W W U W W W	52-25 49-31 13-28 21-27(OT) 10-20 20-23(OT) 34-10 27-20 41-20 26-20 27-7 17-23 28-16 24-0 30-10 41-24 21-48	TENNESSEE (58,719) at Buffalo (73,038) at St. Louis (66,070) SAN DIEGO (60,974) at Kansas City (78,685) SAN FRANCISCO (62,660) at Denver (76,643)* NEW ENGLAND (62,552)* at Arizona (58,814) N.Y. JETS (62,257)* at San Diego (67,968) at Miami (73,572) DENVER (62,592) KANSAS CITY (62,078) POSTSEASON (2-1) N.Y. JETS (AFC Playoff) (62,207) TENNESSEE (AFC Championship) (62,544) TAMPA BAY (SB XXXVII at San Diego) (67,603)

9/28	W	34-31	SAN DIEGO (OT)
10/5	L	21-24	at Chicago(61,099)
10/12	L	7-13	at Cleveland
10/20	L	10-17	KANSAS CITY(62,391)*
11/2	L	13-23	at Detroit(61,561)
11/9	L	24-27	N.Y. JETS (OT)
11/16	W	28-18	MINNESOTA(56,653)
11/23	L	24-27	at Kansas City(78,889)
11/30	L	8-22	DENVER
12/7	L	7-27	at Pittsburgh(53,079)
12/14	W	20-12	BALTIMORE
12/22	L	7-41	GREEN BAY
12/28	L	14-21	at San Diego(62,222)
			2004 (5-11)
9/12	L	21-24	at Pittsburgh (60,147)
9/19	W	13-10	BUFFALO
9/26	W	30-20	TAMPA BAY(60,874)*
10/3	L	17-30	at Houston
10/10	L	14-35	at Indianapolis
10/17	L	3-31	DENVER
10/24	L	26-31	NEW ORLEANS
10/31	L	14-42	at San Diego
11/7	W	27-24	at Carolina
11/21	L	17-23	SAN DIEGO
11/28	W	25-24	at Denver
12/5	L	27-34	KANSAS CITY(51,292)
12/12	L	10-35	at Atlanta(70,616)
12/19	W	40-35	TENNESSEE
12/25	L	30-31	at Kansas City
1/2	L	6-13	JACKSONVILLE
.,_	_	0.0	
0/0		00.00	2005 (4-12)
9/8	L L	20-30	at New England(68,756)*
9/18	_	17-23	KANSAS CITY(62,273)*
9/25	L	20-23	at Philadelphia
10/2	W	19-13	DALLAS
10/16	L	14-27	SAN DIEGO(52,666)
10/23	W	38-17	BUFFALO
10/30	W	34-25	at Tennessee
11/6	L	23-27	at Kansas City
11/13	L	17-31	DENVER
11/20	W	16-13	at Washington
11/27	L	21-33	MIAMI
12/4	L	10-34	at San Diego(66,436)*
12/11	L	10-26	at New York Jets
12/18	L	7-9	CLEVELAND(41,862)
12/24	L	3-22	at Denver(76,212)
12/31	L	21-30	NEW YORK GIANTS(44,594)*
			*Night Game

# **OPPONENTS BY SERIES**

## (League Games Only) **RAIDERS vs \*ARIZONA**

### Raiders lead series, 4-2

1973 -Oakland 17. at St. Louis 10 1983 -St. Louis 34, at Los Angeles 24 1989 -at Los Angeles 16. Phoenix 14 -Oakland 23. at Arizona 20 1998 2001 -Arizona 34, at Oakland 31 (OT) 2002 -Oakland 41. at Arizona 20

\*Franchise in St. Louis prior to 1988: known as Phoenix Cardinals prior to 1994.

### RAIDERS vs. ATLANTA

### Raiders lead series, 7-4

1971 -at Atlanta 24, Oakland 13 1975 -at Oakland 37, Atlanta 34 (OT) 1979 -at Oakland 50, Atlanta 19 1982 -Los Angeles 38, at Atlanta 14 1985 -Los Angeles 34, at Atlanta 24 1988 -Atlanta 12, at Los Angeles 6 1991 -at Atlanta 21, Los Angeles 17 1994 -at Los Angeles 30, Atlanta 17 1997 -Oakland 36, at Atlanta 31 2000 -at Oakland 41. Atlanta 14 2004 -at Atlanta 35. Oakland 10

### RAIDERS vs. BALTIMORE RAVENS

### Baltimore lead series, 2-1

-at Baltimore 19. Oakland 14 1996 -at Baltimore 13. Oakland 10 1998 2003 -at Oakland 20. Baltimore 12

### RAIDERS vs. BUFFALO

Raiders	lead series, 19-15
1960	-at Buffalo 38, Oakland 9
	at Oakland 20, Buffalo 7
1961	-Oakland 31, at Buffalo 22
	Buffalo 26, at Oakland 21
1962	-at Buffalo 14, Oakland 6
	Buffalo 10, at Oakland 6
1963	-at Oakland 35, Buffalo 17
	at Buffalo 12, Oakland 0
1964	-at Buffalo 23, Oakland 20
	at Oakland 16, Buffalo 13
1965	-at Buffalo 17, Oakland 12
	Buffalo 17, at Oakland 14
1966	-Buffalo 31, at Oakland 10
1967	-Oakland 24, at Buffalo 20
	at Oakland 28, Buffalo 21
1968	-Oakland 48, at Buffalo 6
	at Oakland 13. Buffalo 10

-at Oakland 50. Buffalo 21

-at Oakland 28, Buffalo 16

1974	-at Buffalo 21, Oakland 20
1977	-at Oakland 34, Buffalo 13
1980	-at Buffalo 24, Oakland 7
1983	-Los Angeles 27, at Buffalo 24
1987	-at Los Angeles 34, Buffalo 21
1988	-at Buffalo 37, Los Angeles 21
1990	-at Buffalo 38, Los Angeles 24
1991	-Buffalo 30, at Los Angeles 27 (OT)
1992	-at Los Angeles 20, Buffalo 3
1993	-Los Angeles 25, at Buffalo 24
1998	-at Buffalo 44, Oakland 21
1999	-Oakland 20, at Buffalo 14
2002	-Oakland 49, at Buffalo 31
2004	-at Oakland 13, Buffalo 10
2005	-at Oakland 38, Buffalo 17

### RAIDERS vs. CAROLINA

### Raiders lead series, 2-1

-at Carolina 38. Oakland 14 1997 2000 -at Oakland 52. Carolina 9 2004 -Oakland 27, at Carolina 24

### **RAIDERS vs. CHICAGO**

### Raiders lead series, 6-5

1972

1976 -Oakland 28, at Chicago 27 1978 -Oakland 25, at Chicago 19 (OT) 1981 -Chicago 23, at Oakland 6 1984 -at Chicago 17, Los Angeles 6 1987 -Chicago 6, at Los Angeles 3 1990 -at Los Angeles 24, Chicago 10 1993 -Los Angeles 16, at Chicago 14 1996 -at Chicago 19, Oakland 17 1999 -at Oakland 24, Chicago 17 2003 -at Chicago 24, Oakland 21

-at Oakland 28. Chicago 21

### RAIDERS vs. CINCINNATI

## Raiders lead series, 17-7

1968	-at Oakland 31, Cincinnati 10
	Oakland 34, at Cincinnati 0
1969	-at Cincinnati 31, Oakland 17
	at Oakland 37, Cincinnati 17
1970	-at Cincinnati 31, Oakland 21
1971	-at Oakland 31, Cincinnati 27
1972	-Oakland 20, at Cincinnati 14
1974	-at Oakland 30, Cincinnati 27
1975	-at Cincinnati 14, Oakland 10
1976	-at Oakland 35, Cincinnati 20
1978	-Oakland 34, at Cincinnati 21
1980	-at Oakland 28, Cincinnati 17
1982	-at Cincinnati 31, Los Angeles 17
1983	-Los Angeles 20, at Cincinnati 10
1985	-at Los Angeles 13, Cincinnati 6
1971 1972 1974 1975 1976 1978 1980 1982 1983	-at Cincinnati 31, Oakland 21 -at Oakland 31, Cincinnati 27 -Oakland 20, at Cincinnati 14 -at Oakland 30, Cincinnati 27 -at Cincinnati 14, Oakland 10 -at Oakland 35, Cincinnati 20 -Oakland 34, at Cincinnati 21 -at Oakland 28, Cincinnati 17 -at Cincinnati 31, Los Angeles -Los Angeles 20, at Cincinnati

1969

1972

1988	-Cincinnati 45, at Los Angeles 21		Oakland 21, at Denver 17
1989	-at Los Angeles 28, Cincinnati 7	1968	-Oakland 43, at Denver 7
1990	-at Los Angeles 24, Cincinnati 7		at Oakland 33, Denver 27
1991	-Los Angeles 38, at Cincinnati 14	1969	-Oakland 24, at Denver 14
1992	-at Cincinnati 24, Los Angeles 21 (OT)		at Oakland 41, Denver 10
1993	-at Cincinnati 16, Los Angeles 10	1970	-at Oakland 35, Denver 23
1995	-Oakland 20, at Cincinnati 17		Oakland 24, at Denver 19
1998	-at Oakland 27, Cincinnati 10	1971	-Oakland 27, at Denver 16
2003	-at Oakland 23, Cincinnati 20		at Oakland 21, Denver 13
		1972	-Denver 30, at Oakland 23
RAIDI	ERS vs. CLEVELAND		Oakland 37, at Denver 20
Raider	s lead series, 9-6	1973	-at Denver 23, Oakland 23
1970	-at Oakland 23, Cleveland 20		at Oakland 21, Denver 17
1971	-Oakland 34, at Cleveland 20	1974	-Oakland 28, at Denver 17
1973	-Cleveland 7, at Oakland 3		Denver 20, at Oakland 17
1974	-Oakland 40, at Cleveland 24	1975	-Oakland 42, at Denver 17
1975	-at Oakland 38, Cleveland 17		at Oakland 17, Denver 10
1977	-Oakland 26, at Cleveland 10	1976	-Oakland 17, at Denver 10
1979	-at Oakland 19, Cleveland 14		at Oakland 19, Oakland 6
1985	-Los Angeles 21, at Cleveland 20	1977	-Denver 30, at Oakland 7
1986	-at Los Angeles 27, Cleveland 14		Oakland 24, at Denver 14
1987	-Cleveland 24, at Los Angeles 17	1978	-at Denver 14,Oakland 6
1992	-Cleveland 28, at Los Angeles 16		Denver 21, at Oakland 6
1993	-Cleveland 19, at Los Angeles 16	1979	-at Oakland 27, Denver 3
2000	-at Oakland 36, Cleveland 10		Oakland 14, at Denver 10
2003	-at Cleveland 13, Oakland 7	1980	-at Oakland 9, Denver 3
2005	-Cleveland 9, at Oakland 7		Oakland 24, at Denver 21
		1981	-at Denver 9, Oakland 7
	ERS vs. DALLAS		Denver 17, at Oakland 0
Raider	rs lead series, 6-3	1982	-at Los Angeles 27, Denver 10
Raider 1974	rs lead series, 6-3 -at Oakland 27, Dallas 23	1982 1983	-at Los Angeles 27, Denver 10 -Los Angeles 22, at Denver 7
<b>Raider</b> 1974 1980	rs lead series, 6-3 -at Oakland 27, Dallas 23 -Dallas 19, at Oakland 13	1983	-at Los Angeles 27, Denver 10 -Los Angeles 22, at Denver 7 at Los Angeles 22, Denver 20
<b>Raider</b> 1974 1980 1983	rs lead series, 6-3 -at Oakland 27, Dallas 23 -Dallas 19, at Oakland 13 -Los Angeles 40, at Dallas 38		-at Los Angeles 27, Denver 10 -Los Angeles 22, at Denver 7 at Los Angeles 22, Denver 20 -at Denver 16, Los Angeles 13
Raider 1974 1980 1983 1986	rs lead series, 6-3 -at Oakland 27, Dallas 23 -Dallas 19, at Oakland 13 -Los Angeles 40, at Dallas 38 -Los Angeles 17, at Dallas 13	1983 1984	-at Los Angeles 27, Denver 10 -Los Angeles 22, at Denver 7 at Los Angeles 22, Denver 20 -at Denver 16, Los Angeles 13 Denver 22, at Los Angeles 19 (OT)
Raider 1974 1980 1983 1986 1992	-at Oakland 27, Dallas 23 -ballas 19, at Oakland 13 -Los Angeles 40, at Dallas 38 -Los Angeles 17, at Dallas 13 -Dallas 28, at Los Angeles 13	1983	-at Los Angeles 27, Denver 10 -Los Angeles 22, at Denver 7 at Los Angeles 22, Denver 20 -at Denver 16, Los Angeles 13 Denver 22, at Los Angeles 19 (OT) -at Los Angeles 31, Denver 28 (OT)
Raider 1974 1980 1983 1986 1992 1995	-at Oakland 27, Dallas 23 -ballas 19, at Oakland 13 -Los Angeles 40, at Dallas 38 -Los Angeles 17, at Dallas 13 -ballas 28, at Los Angeles 13 -ballas 34, at Oakland 21	1983 1984 1985	-at Los Angeles 27, Denver 10 -Los Angeles 22, at Denver 7 at Los Angeles 22, Denver 20 -at Denver 16, Los Angeles 13 Denver 22, at Los Angeles 19 (OT) -at Los Angeles 31, Denver 28 (OT) Los Angeles 17, at Denver 14 (OT)
Raider 1974 1980 1983 1986 1992 1995 1998	-at Oakland 27, Dallas 23 -ballas 19, at Oakland 13 -Los Angeles 40, at Dallas 38 -Los Angeles 17, at Dallas 13 -ballas 28, at Los Angeles 13 -ballas 34, at Oakland 21 -Oakland 13, at Dallas 12	1983 1984	-at Los Angeles 27, Denver 10 -Los Angeles 22, at Denver 7 at Los Angeles 22, Denver 20 -at Denver 16, Los Angeles 13 Denver 22, at Los Angeles 19 (OT) -at Los Angeles 31, Denver 28 (OT) Los Angeles 17, at Denver 14 (OT) -at Denver 38, Los Angeles 36
Raider 1974 1980 1983 1986 1992 1995 1998 2001	-at Oakland 27, Dallas 23 -ballas 19, at Oakland 13 -Los Angeles 40, at Dallas 13 -Los Angeles 17, at Dallas 13 -ballas 28, at Los Angeles 13 -ballas 34, at Oakland 21 -Oakland 13, at Dallas 12 -at Oakland 28, Dallas 21	1983 1984 1985 1986	-at Los Angeles 27, Denver 10 -Los Angeles 22, at Denver 7 at Los Angeles 22, Denver 20 -at Denver 16, Los Angeles 13 Denver 22, at Los Angeles 19 (OT) -at Los Angeles 31, Denver 28 (OT) Los Angeles 17, at Denver 14 (OT) -at Denver 38, Los Angeles 36 Denver 21, at Los Angeles 10
Raider 1974 1980 1983 1986 1992 1995 1998	-at Oakland 27, Dallas 23 -ballas 19, at Oakland 13 -Los Angeles 40, at Dallas 38 -Los Angeles 17, at Dallas 13 -ballas 28, at Los Angeles 13 -ballas 34, at Oakland 21 -Oakland 13, at Dallas 12	1983 1984 1985	-at Los Angeles 27, Denver 10 -Los Angeles 22, at Denver 7 at Los Angeles 22, Denver 20 -at Denver 16, Los Angeles 13 Denver 22, at Los Angeles 19 (OT) -at Los Angeles 31, Denver 28 (OT) Los Angeles 17, at Denver 14 (OT) -at Denver 38, Los Angeles 36 Denver 21, at Los Angeles 10 -at Denver 30, Los Angeles 14
Raider 1974 1980 1983 1986 1992 1995 1998 2001 2005	-at Oakland 27, Dallas 23 -ballas 19, at Oakland 13 -los Angeles 40, at Dallas 38 -los Angeles 17, at Dallas 13 -ballas 28, at Los Angeles 13 -ballas 34, at Oakland 21 -Oakland 13, at Dallas 12 -at Oakland 28, Dallas 21 -at Oakland 19, Dallas 13	1983 1984 1985 1986 1987	-at Los Angeles 27, Denver 10 -Los Angeles 22, at Denver 7 at Los Angeles 22, Denver 20 -at Denver 16, Los Angeles 13 Denver 22, at Los Angeles 19 (OT) -at Los Angeles 31, Denver 28 (OT) Los Angeles 17, at Denver 14 (OT) -at Denver 38, Los Angeles 36 Denver 21, at Los Angeles 10 -at Denver 30, Los Angeles 14 Denver 23, at Los Angeles 17
Raider 1974 1980 1983 1986 1992 1995 1998 2001 2005	-at Oakland 27, Dallas 23 -ballas 19, at Oakland 13 -los Angeles 40, at Dallas 38 -los Angeles 17, at Dallas 13 -ballas 28, at Los Angeles 13 -ballas 34, at Oakland 21 -Oakland 13, at Dallas 12 -at Oakland 28, Dallas 21 -at Oakland 19, Dallas 13  ERS vs. DENVER	1983 1984 1985 1986	-at Los Angeles 27, Denver 10 -Los Angeles 22, at Denver 7 at Los Angeles 22, Denver 20 -at Denver 16, Los Angeles 13 Denver 22, at Los Angeles 19 (OT) -at Los Angeles 31, Denver 28 (OT) Los Angeles 17, at Denver 14 (OT) -at Denver 38, Los Angeles 36 Denver 21, at Los Angeles 10 -at Denver 30, Los Angeles 14 Denver 23, at Los Angeles 17 -Los Angeles 30, at Denver 27 (OT)
Raider 1974 1980 1983 1986 1992 1995 1998 2001 2005 RAID	-at Oakland 27, Dallas 23 -ballas 19, at Oakland 13 -los Angeles 40, at Dallas 38 -los Angeles 17, at Dallas 13 -ballas 28, at Los Angeles 13 -ballas 34, at Oakland 21 -Oakland 13, at Dallas 12 -at Oakland 28, Dallas 21 -at Oakland 19, Dallas 13  ERS vs. DENVER rs lead series, 53-36-2	1983 1984 1985 1986 1987 1988	-at Los Angeles 27, Denver 10 -Los Angeles 22, at Denver 7 at Los Angeles 22, Denver 20 -at Denver 16, Los Angeles 13 Denver 22, at Los Angeles 19 (OT) -at Los Angeles 31, Denver 28 (OT) Los Angeles 17, at Denver 14 (OT) -at Denver 38, Los Angeles 36 Denver 21, at Los Angeles 10 -at Denver 30, Los Angeles 14 Denver 23, at Los Angeles 17 -Los Angeles 30, at Denver 27 (OT) at Los Angeles 21, Denver 20
Raider 1974 1980 1983 1986 1992 1995 1998 2001 2005	-at Oakland 27, Dallas 23 -ballas 19, at Oakland 13 -los Angeles 40, at Dallas 38 -los Angeles 17, at Dallas 13 -ballas 28, at Los Angeles 13 -ballas 34, at Oakland 21 -oakland 13, at Dallas 12 -at Oakland 28, Dallas 21 -at Oakland 19, Dallas 13  ERS vs. DENVER rs lead series, 53-36-2 -at Denver 31, Oakland 14	1983 1984 1985 1986 1987	-at Los Angeles 27, Denver 10 -Los Angeles 22, at Denver 7 at Los Angeles 22, Denver 20 -at Denver 16, Los Angeles 13 Denver 22, at Los Angeles 19 (OT) -at Los Angeles 31, Denver 28 (OT) Los Angeles 17, at Denver 14 (OT) -at Denver 38, Los Angeles 36 Denver 21, at Los Angeles 10 -at Denver 30, Los Angeles 14 Denver 23, at Los Angeles 17 -Los Angeles 30, at Denver 27 (OT) at Los Angeles 21, Denver 20 -at Denver 31, Los Angeles 21
Raider 1974 1980 1983 1986 1992 1995 1998 2001 2005 RAIDI Raider 1960	rs lead series, 6-3 -at Oakland 27, Dallas 23 -Dallas 19, at Oakland 13 -Los Angeles 40, at Dallas 38 -Los Angeles 17, at Dallas 13 -Dallas 28, at Los Angeles 13 -Dallas 34, at Oakland 21 -Oakland 13, at Dallas 12 -at Oakland 28, Dallas 21 -at Oakland 19, Dallas 13  ERS vs. DENVER rs lead series, 53-36-2 -at Denver 31, Oakland 14 at Oakland 48, Denver 10	1983 1984 1985 1986 1987 1988 1989	-at Los Angeles 27, Denver 10 -Los Angeles 22, at Denver 7 at Los Angeles 22, Denver 20 -at Denver 16, Los Angeles 13 Denver 22, at Los Angeles 19 (OT) -at Los Angeles 31, Denver 28 (OT) Los Angeles 17, at Denver 14 (OT) -at Denver 38, Los Angeles 36 Denver 21, at Los Angeles 10 -at Denver 30, Los Angeles 14 Denver 23, at Los Angeles 17 -Los Angeles 30, at Denver 27 (OT) at Los Angeles 21, Denver 20 -at Denver 31, Los Angeles 21 at Los Angeles 16, Denver 13 (OT)
Raider 1974 1980 1983 1986 1992 1995 1998 2001 2005 RAID	-at Oakland 27, Dallas 23 -ballas 19, at Oakland 13 -ballas 19, at Oakland 13 -ballas 19, at Dallas 38 -ballas 28, at Los Angeles 13 -ballas 28, at Los Angeles 13 -ballas 34, at Oakland 21 -oakland 13, at Dallas 12 -at Oakland 28, Dallas 21 -at Oakland 19, Dallas 13  ERS vs. DENVER	1983 1984 1985 1986 1987 1988	-at Los Angeles 27, Denver 10 -Los Angeles 22, at Denver 7 at Los Angeles 22, Denver 20 -at Denver 16, Los Angeles 13 Denver 22, at Los Angeles 19 (OT) -at Los Angeles 31, Denver 28 (OT) Los Angeles 17, at Denver 14 (OT) -at Denver 38, Los Angeles 36 Denver 21, at Los Angeles 10 -at Denver 30, Los Angeles 14 Denver 23, at Los Angeles 17 -Los Angeles 30, at Denver 27 (OT) at Los Angeles 21, Denver 20 -at Denver 31, Los Angeles 21 at Los Angeles 16, Denver 13 (OT) -at Los Angeles 14, Denver 9
Raider 1974 1980 1983 1986 1992 1995 1998 2001 2005 RAIDI Raider 1960	-at Oakland 27, Dallas 23 -ballas 19, at Oakland 13 -ballas 19, at Oakland 13 -ballas 19, at Dallas 38 -ballas 28, at Los Angeles 13 -ballas 28, at Los Angeles 13 -ballas 34, at Oakland 21 -oakland 13, at Dallas 12 -at Oakland 28, Dallas 21 -at Oakland 19, Dallas 13  ERS vs. DENVER	1983 1984 1985 1986 1987 1988 1989	-at Los Angeles 27, Denver 10 -Los Angeles 22, at Denver 7 at Los Angeles 22, Denver 20 -at Denver 16, Los Angeles 13 Denver 22, at Los Angeles 19 (OT) -at Los Angeles 31, Denver 28 (OT) Los Angeles 17, at Denver 14 (OT) -at Denver 38, Los Angeles 36 Denver 21, at Los Angeles 10 -at Denver 30, Los Angeles 14 Denver 23, at Los Angeles 17 -Los Angeles 30, at Denver 27 (OT) at Los Angeles 21, Denver 20 -at Denver 31, Los Angeles 21 at Los Angeles 16, Denver 13 (OT) -at Los Angeles 14, Denver 9 Los Angeles 23, at Denver 20
Raider 1974 1980 1983 1986 1992 1995 1998 2001 2005 RAIDI Raider 1960	-at Oakland 27, Dallas 23 -ballas 19, at Oakland 13 -ballas 19, at Oakland 13 -ballas 19, at Dallas 38 -ballas 28, at Los Angeles 13 -ballas 28, at Los Angeles 13 -ballas 34, at Oakland 21 -oakland 13, at Dallas 12 -at Oakland 28, Dallas 21 -at Oakland 19, Dallas 13  ERS vs. DENVER -se lead series, 53-36-2 -at Denver 31, Oakland 14 -at Oakland 33, Denver 19 -at Oakland 33, Denver 19 -at Denver 27, Oakland 24 -at Denver 44, Oakland 7	1983 1984 1985 1986 1987 1988 1989	-at Los Angeles 27, Denver 10 -Los Angeles 22, at Denver 7 at Los Angeles 22, Denver 20 -at Denver 16, Los Angeles 13 Denver 22, at Los Angeles 19 (OT) -at Los Angeles 31, Denver 28 (OT) Los Angeles 17, at Denver 14 (OT) -at Denver 38, Los Angeles 36 Denver 21, at Los Angeles 10 -at Denver 30, Los Angeles 11 -tos Angeles 30, at Denver 27 (OT) at Los Angeles 21, Denver 20 -at Denver 31, Los Angeles 21 at Los Angeles 16, Denver 13 (OT) -at Los Angeles 14, Denver 9 Los Angeles 23, at Denver 20 -at Los Angeles 23, at Denver 20 -at Los Angeles 16, Denver 13
Raider 1974 1980 1983 1986 1992 1995 1998 2001 2005 RAIDI Raider 1960	-at Oakland 27, Dallas 23 -ballas 19, at Oakland 13 -Los Angeles 40, at Dallas 38 -Los Angeles 17, at Dallas 13 -ballas 28, at Los Angeles 13 -ballas 34, at Oakland 21 -oakland 13, at Dallas 12 -at Oakland 28, Dallas 21 -at Oakland 19, Dallas 13  ERS vs. DENVER Tes lead series, 53-36-2 -at Denver 31, Oakland 14 at Oakland 33, Denver 10 -at Oakland 33, Denver 19 at Denver 27, Oakland 24 -at Denver 44, Oakland 7 Denver 23, at Oakland 6	1983 1984 1985 1986 1987 1988 1989 1990	-at Los Angeles 27, Denver 10 -Los Angeles 22, at Denver 7 at Los Angeles 22, Denver 20 -at Denver 16, Los Angeles 13 Denver 22, at Los Angeles 19 (OT) -at Los Angeles 31, Denver 28 (OT) Los Angeles 17, at Denver 14 (OT) -at Denver 38, Los Angeles 36 Denver 21, at Los Angeles 10 -at Denver 30, Los Angeles 11 -et Denver 23, at Los Angeles 17 -Los Angeles 30, at Denver 27 (OT) at Los Angeles 21, Denver 20 -at Denver 31, Los Angeles 21 at Los Angeles 16, Denver 13 (OT) -at Los Angeles 14, Denver 9 Los Angeles 23, at Denver 20 -at Los Angeles 16, Denver 13 Los Angeles 17, at Denver 16
Raider 1974 1980 1983 1986 1992 1995 1998 2001 2005 RAIDI Raider 1960	-at Oakland 27, Dallas 23 -ballas 19, at Oakland 13 -Los Angeles 40, at Dallas 38 -Los Angeles 17, at Dallas 13 -Dallas 28, at Los Angeles 13 -Dallas 24, at Oakland 21 -Oakland 13, at Dallas 12 -at Oakland 28, Dallas 21 -at Oakland 19, Dallas 13  ERS vs. DENVER TS lead series, 53-36-2 -at Denver 31, Oakland 14 at Oakland 33, Denver 10 -at Oakland 33, Denver 19 at Denver 27, Oakland 24 -at Denver 44, Oakland 7 Denver 23, at Oakland 6 -Oakland 26, at Denver 10	1983 1984 1985 1986 1987 1988 1989	-at Los Angeles 27, Denver 10 -Los Angeles 22, at Denver 7 at Los Angeles 22, Denver 20 -at Denver 16, Los Angeles 13 Denver 22, at Los Angeles 19 (OT) -at Los Angeles 31, Denver 28 (OT) Los Angeles 17, at Denver 14 (OT) -at Denver 38, Los Angeles 36 Denver 21, at Los Angeles 10 -at Denver 30, Los Angeles 11 -at Denver 30, Los Angeles 17 -Los Angeles 30, at Denver 27 (OT) at Los Angeles 21, Denver 20 -at Denver 31, Los Angeles 21 at Los Angeles 16, Denver 13 (OT) -at Los Angeles 14, Denver 9 Los Angeles 23, at Denver 20 -at Los Angeles 16, Denver 13 Los Angeles 17, at Denver 16 -at Denver, 17, Los Angeles 13
Raider 1974 1980 1983 1986 1992 1995 1998 2001 2005 RAID 1960 1961 1962	-at Oakland 27, Dallas 23 -ballas 19, at Oakland 13 -Los Angeles 40, at Dallas 38 -Los Angeles 17, at Dallas 13 -Dallas 28, at Los Angeles 13 -Dallas 24, at Oakland 21 -Oakland 13, at Dallas 12 -at Oakland 28, Dallas 21 -at Oakland 19, Dallas 13  ERS vs. DENVER TS lead series, 53-36-2 -at Denver 31, Oakland 14 at Oakland 33, Denver 10 -at Oakland 33, Denver 19 at Denver 27, Oakland 24 -at Denver 44, Oakland 7 Denver 23, at Oakland 6 -Oakland 26, at Denver 10 at Oakland 26, at Denver 31	1983 1984 1985 1986 1987 1988 1989 1990 1991	-at Los Angeles 27, Denver 10 -Los Angeles 22, at Denver 7 at Los Angeles 22, Denver 20 -at Denver 16, Los Angeles 13 Denver 22, at Los Angeles 19 (OT) -at Los Angeles 31, Denver 28 (OT) Los Angeles 17, at Denver 14 (OT) -at Denver 38, Los Angeles 36 Denver 21, at Los Angeles 10 -at Denver 30, Los Angeles 11 -benver 23, at Los Angeles 17 -Los Angeles 30, at Denver 27 (OT) at Los Angeles 21, Denver 20 -at Denver 31, Los Angeles 21 at Los Angeles 16, Denver 13 (OT) -at Los Angeles 14, Denver 9 Los Angeles 23, at Denver 20 -at Los Angeles 16, Denver 13 Los Angeles 17, at Denver 16 -at Denver, 17, Los Angeles 13 at Los Angeles 24, Denver 0
Raider 1974 1980 1983 1986 1992 1995 1998 2001 2005 RAIDI Raider 1960	-at Oakland 27, Dallas 23 -ballas 19, at Oakland 13 -Los Angeles 40, at Dallas 38 -Los Angeles 17, at Dallas 13 -Dallas 28, at Los Angeles 13 -Dallas 28, at Los Angeles 13 -Dallas 34, at Oakland 21 -Oakland 13, at Dallas 12 -at Oakland 28, Dallas 21 -at Oakland 19, Dallas 13  ERS vs. DENVER rs lead series, 53-36-2 -at Denver 31, Oakland 14 at Oakland 33, Denver 10 -at Oakland 33, Denver 19 at Denver 27, Oakland 24 -at Denver 44, Oakland 7 Denver 23, at Oakland 6 -Oakland 26, at Denver 10 at Oakland 35, Denver 31 -at Oakland 40, Denver 7	1983 1984 1985 1986 1987 1988 1989 1990	-at Los Angeles 27, Denver 10 -Los Angeles 22, at Denver 7 at Los Angeles 22, Denver 20 -at Denver 16, Los Angeles 13 Denver 22, at Los Angeles 19 (OT) -at Los Angeles 31, Denver 28 (OT) Los Angeles 17, at Denver 14 (OT) -at Denver 38, Los Angeles 36 Denver 21, at Los Angeles 10 -at Denver 30, Los Angeles 11 -benver 23, at Los Angeles 17 -Los Angeles 30, at Denver 27 (OT) at Los Angeles 21, Denver 20 -at Denver 31, Los Angeles 21 at Los Angeles 16, Denver 13 (OT) -at Los Angeles 14, Denver 9 Los Angeles 23, at Denver 20 -at Los Angeles 16, Denver 13 Los Angeles 17, at Denver 16 -at Denver, 17, Los Angeles 13 at Los Angeles 24, Denver 0 -Los Angeles 23, at Denver 0 -Los Angeles 23, at Denver 20
Raider 1974 1980 1983 1986 1992 1995 1998 2001 2005 RAIDI Raider 1960 1961 1962 1963	-at Oakland 27, Dallas 23 -ballas 19, at Oakland 13 -Los Angeles 40, at Dallas 38 -Los Angeles 17, at Dallas 13 -Dallas 28, at Los Angeles 13 -Dallas 28, at Los Angeles 13 -Dallas 34, at Oakland 21 -Oakland 13, at Dallas 12 -at Oakland 28, Dallas 21 -at Oakland 19, Dallas 13  ERS vs. DENVER rs lead series, 53-36-2 -at Denver 31, Oakland 14 at Oakland 48, Denver 10 -at Oakland 33, Denver 19 at Denver 27, Oakland 24 -at Denver 44, Oakland 7 Denver 23, at Oakland 6 -Oakland 26, at Denver 10 at Oakland 35, Denver 31 -at Oakland 40, Denver 7 at Denver 20, Oakland 20	1983 1984 1985 1986 1987 1988 1989 1990 1991 1992 1993	-at Los Angeles 27, Denver 10 -Los Angeles 22, at Denver 7 at Los Angeles 22, Denver 20 -at Denver 16, Los Angeles 13 Denver 22, at Los Angeles 19 (OT) -at Los Angeles 31, Denver 28 (OT) Los Angeles 17, at Denver 14 (OT) -at Denver 38, Los Angeles 36 Denver 21, at Los Angeles 10 -at Denver 30, Los Angeles 14 Denver 23, at Los Angeles 17 -Los Angeles 30, at Denver 27 (OT) at Los Angeles 21, Denver 20 -at Denver 31, Los Angeles 21 at Los Angeles 16, Denver 13 (OT) -at Los Angeles 14, Denver 9 Los Angeles 23, at Denver 20 -at Los Angeles 16, Denver 13 Los Angeles 17, at Denver 16 -at Denver, 17, Los Angeles 13 at Los Angeles 24, Denver 0 -Los Angeles 23, at Denver 20 at Los Angeles 23, at Denver 20 at Los Angeles 23, at Denver 30 (OT)
Raider 1974 1980 1983 1986 1992 1995 1998 2001 2005 RAID 1960 1961 1962	-at Oakland 27, Dallas 23 -ballas 19, at Oakland 13 -los Angeles 40, at Dallas 38 -los Angeles 17, at Dallas 13 -Dallas 28, at Los Angeles 13 -Dallas 28, at Los Angeles 13 -Dallas 34, at Oakland 21 -Oakland 13, at Dallas 12 -at Oakland 28, Dallas 21 -at Oakland 19, Dallas 13  ERS vs. DENVER rs lead series, 53-36-2 -at Denver 31, Oakland 14 at Oakland 48, Denver 10 -at Oakland 33, Denver 19 at Denver 27, Oakland 24 -at Denver 44, Oakland 7 Denver 23, at Oakland 6 -Oakland 26, at Denver 10 at Oakland 35, Denver 31 -at Oakland 40, Denver 7 at Denver 20, Oakland 20 -Oakland 28, at Denver 20	1983 1984 1985 1986 1987 1988 1989 1990 1991	-at Los Angeles 27, Denver 10 -Los Angeles 22, at Denver 7 at Los Angeles 22, Denver 20 -at Denver 16, Los Angeles 13 Denver 22, at Los Angeles 19 (OT) -at Los Angeles 31, Denver 28 (OT) Los Angeles 17, at Denver 14 (OT) -at Denver 38, Los Angeles 36 Denver 21, at Los Angeles 10 -at Denver 30, Los Angeles 14 Denver 23, at Los Angeles 17 -Los Angeles 30, at Denver 27 (OT) at Los Angeles 21, Denver 20 -at Denver 31, Los Angeles 21 at Los Angeles 16, Denver 13 (OT) -at Los Angeles 13, at Denver 20 -at Los Angeles 16, Denver 13 Los Angeles 17, at Denver 16 -at Denver, 17, Los Angeles 13 at Los Angeles 24, Denver 0 -Los Angeles 23, at Denver 20 at Los Angeles 23, at Denver 20 at Los Angeles 24, Denver 0 -Los Angeles 23, Denver 30 (OT) -Los Angeles 48, at Denver 16
Raider 1974 1980 1983 1986 1992 1995 1998 2001 2005 RAIDI Raider 1960 1961 1962 1963 1964	-at Oakland 27, Dallas 23 -at Oakland 27, Dallas 23 -Dallas 19, at Oakland 13 -Los Angeles 40, at Dallas 38 -Los Angeles 17, at Dallas 13 -Dallas 28, at Los Angeles 13 -Dallas 34, at Oakland 21 -Oakland 13, at Dallas 12 -at Oakland 28, Dallas 21 -at Oakland 19, Dallas 13  ERS vs. DENVER TS lead series, 53-36-2 -at Denver 31, Oakland 14 at Oakland 48, Denver 10 -at Oakland 33, Denver 19 at Denver 27, Oakland 24 -at Denver 44, Oakland 7 Denver 23, at Oakland 6 -Oakland 26, at Denver 31 -at Oakland 35, Denver 31 -at Oakland 40, Denver 7 at Denver 20, Oakland 20 -Oakland 28, at Denver 20 at Oakland 28, at Denver 20 at Oakland 24, Denver 13	1983 1984 1985 1986 1987 1988 1989 1990 1991 1992 1993 1994	-at Los Angeles 27, Denver 10 -Los Angeles 22, at Denver 7 at Los Angeles 22, Denver 20 -at Denver 16, Los Angeles 13 Denver 22, at Los Angeles 19 (OT) -at Los Angeles 31, Denver 28 (OT) Los Angeles 17, at Denver 14 (OT) -at Denver 38, Los Angeles 36 Denver 21, at Los Angeles 10 -at Denver 30, Los Angeles 14 Denver 23, at Los Angeles 17 -Los Angeles 30, at Denver 27 (OT) at Los Angeles 21, Denver 20 -at Denver 31, Los Angeles 21 at Los Angeles 16, Denver 13 (OT) -at Los Angeles 14, Denver 9 Los Angeles 23, at Denver 20 -at Los Angeles 16, Denver 13 Los Angeles 17, at Denver 16 -at Denver, 17, Los Angeles 13 at Los Angeles 24, Denver 0 -Los Angeles 23, at Denver 20 at Los Angeles 24, Denver 0 -Los Angeles 23, Denver 30 (OT) -Los Angeles 48, at Denver 16 at Los Angeles 48, at Denver 16
Raider 1974 1980 1983 1986 1992 1995 1998 2001 2005 RAIDI Raider 1960 1961 1962 1963	-at Oakland 27, Dallas 23 -at Oakland 27, Dallas 23 -Dallas 19, at Oakland 13 -Los Angeles 40, at Dallas 38 -Los Angeles 17, at Dallas 13 -Dallas 28, at Los Angeles 13 -Dallas 28, at Oakland 21 -Oakland 13, at Dallas 12 -at Oakland 28, Dallas 21 -at Oakland 19, Dallas 13  ERS vs. DENVER TS lead series, 53-36-2 -at Denver 31, Oakland 14 at Oakland 48, Denver 10 -at Oakland 33, Denver 19 at Denver 27, Oakland 24 -at Denver 44, Oakland 7 Denver 23, at Oakland 6 -Oakland 26, at Denver 10 at Oakland 35, Denver 31 -at Oakland 49, Denver 7 at Denver 20, Oakland 20 -Oakland 28, at Denver 20 at Oakland 24, Denver 13 -Oakland 24, Denver 13	1983 1984 1985 1986 1987 1988 1989 1990 1991 1992 1993	-at Los Angeles 27, Denver 10 -Los Angeles 22, at Denver 7 at Los Angeles 22, Denver 20 -at Denver 16, Los Angeles 13 Denver 22, at Los Angeles 19 (OT) -at Los Angeles 31, Denver 28 (OT) Los Angeles 17, at Denver 14 (OT) -at Denver 38, Los Angeles 36 Denver 21, at Los Angeles 10 -at Denver 30, Los Angeles 14 Denver 23, at Los Angeles 17 -Los Angeles 30, at Denver 27 (OT) at Los Angeles 30, at Denver 20 -at Denver 31, Los Angeles 21 at Los Angeles 16, Denver 13 (OT) -at Los Angeles 14, Denver 9 Los Angeles 23, at Denver 20 -at Los Angeles 17, at Denver 13 Los Angeles 17, Los Angeles 13 at Los Angeles 24, Denver 0 -Los Angeles 23, at Denver 20 at Los Angeles 33, Denver 30 (OT) -Los Angeles 48, at Denver 16 at Los Angeles 48, at Denver 16 at Los Angeles 23, Denver 16 at Los Angeles 24, Denver 30 (OT)
Raider 1974 1980 1983 1986 1992 1995 1998 2001 2005 RAIDI Raider 1960 1961 1962 1963 1964	-at Oakland 27, Dallas 23 -at Oakland 27, Dallas 23 -Dallas 19, at Oakland 13 -Los Angeles 40, at Dallas 38 -Los Angeles 17, at Dallas 13 -Dallas 28, at Los Angeles 13 -Dallas 34, at Oakland 21 -Oakland 13, at Dallas 12 -at Oakland 28, Dallas 21 -at Oakland 19, Dallas 13  ERS vs. DENVER TS lead series, 53-36-2 -at Denver 31, Oakland 14 at Oakland 48, Denver 10 -at Oakland 33, Denver 19 at Denver 27, Oakland 24 -at Denver 44, Oakland 7 Denver 23, at Oakland 6 -Oakland 26, at Denver 31 -at Oakland 35, Denver 31 -at Oakland 40, Denver 7 at Denver 20, Oakland 20 -Oakland 28, at Denver 20 at Oakland 28, at Denver 20 at Oakland 24, Denver 13	1983 1984 1985 1986 1987 1988 1989 1990 1991 1992 1993 1994	-at Los Angeles 27, Denver 10 -Los Angeles 22, at Denver 7 at Los Angeles 22, Denver 20 -at Denver 16, Los Angeles 13 Denver 22, at Los Angeles 19 (OT) -at Los Angeles 31, Denver 28 (OT) Los Angeles 17, at Denver 14 (OT) -at Denver 38, Los Angeles 36 Denver 21, at Los Angeles 10 -at Denver 30, Los Angeles 14 Denver 23, at Los Angeles 17 -Los Angeles 30, at Denver 27 (OT) at Los Angeles 21, Denver 20 -at Denver 31, Los Angeles 21 at Los Angeles 16, Denver 13 (OT) -at Los Angeles 14, Denver 9 Los Angeles 23, at Denver 20 -at Los Angeles 16, Denver 13 Los Angeles 17, at Denver 16 -at Denver, 17, Los Angeles 13 at Los Angeles 24, Denver 0 -Los Angeles 23, at Denver 20 at Los Angeles 24, Denver 0 -Los Angeles 23, Denver 30 (OT) -Los Angeles 48, at Denver 16 at Los Angeles 48, at Denver 16

	at Denver 24, Oakland 19	2001	-Oakland 23, at Indianapolis 18
1997	-at Oakland 28, Denver 25	2004	-at Indianapolis 35, Oakland 14
	at Denver 31, Oakland 3	*Franc	chise in Baltimore prior to 1984.
1998	-Denver 34, at Oakland 17		
	at Denver 40, Oakland 14		ERS vs. JACKSONVILLE
1999	-Denver 16, at Oakland 13		onville leads series, 2-1
	at Denver 27, Oakland 21 (OT)	1996	-at Oakland 17, Jacksonville 3
2000	-Denver 33, at Oakland 24	1997	-Jacksonville 20, at Oakland 9
0001	at Denver 27, Oakland 24	2004	-Jacksonville 13, at Oakland 6
2001	-at Oakland 38, Denver 28	DAID	FDC *WANGAC CITY
0000	at Denver 23, Oakland 17		ERS vs. *KANSAS CITY
2002	-Oakland 34, Denver 10		S City leads series, 47-42-2 Dallas 34, at Oakland 16
2003	at Oakland 28, Denver 16	1960-	
2003	-at Denver 31, Oakland 10 Denver 22, Oakland 8	1961	Oakland 20, at Dallas 19
2004	-Denver 31, at Oakland 3	1961	-Dallas 42, at Oakland 35 at Dallas 43, Oakland 11
2004	Oakland 25, at Denver 24	1962	-Dallas 26, at Oakland 16
2005	-Denver 31, at Oakland 17	1302	at Dallas 35, Oakland 7
2003	at Denver 22, Oakland 3	1963	-at Oakland 10, Kansas City 7
	at Berryor 22, Camara o	1000	Oakland 22, at Kansas City 7
RAID	ERS vs. DETROIT	1964	-Kansas City 21, at Oakland 9
	's lead series, 6-3		at Kansas City 42, Oakland 7
1970	-at Detroit 28, Oakland 14	1965	-at Oakland 37, Kansas City 10
1974	-at Oakland 35, Detroit 13		at Kansas Clty 14, Oakland 7
1978	-at Oakland 29, Detroit 17	1966	-Kansas City 32, at Oakland 10
1981	-at Detroit 16, Oakland 0		Oakland 34, at Kansas City 13
1984	-Los Angeles 24, at Detroit 3	1967	-at Oakland 23, Kansas City 21
1987	-at Los Angeles 27, Detroit 7		Oakland 44, at Kansas City 22
1990	-Los Angeles 38, at Detroit 31	1968	-at Kansas City 24, Oakland 10
1996	-at Oakland 37, Detroit 21		at Oakland 38, Kansas City 21
2003	-at Detroit 23, Oakland 13	1969	-Oakland 27, at Kansas City 24
			at Oakland 10, Kansas City 6
	ERS vs. GREEN BAY	1970	-Oakland 17, at Kansas City 17
	s lead series, 5-4		at Oakland 20, Kansas City 6
1972	-at Oakland 20, at Green Bay 14	1971	-at Oakland 20, Kansas City 20
1976	-at Oakland 18, Green Bay 14		at Kansas City 16, Oakland 14
1978	-Oakland 28, at Green Bay 3	1972	-at Kansas City 27, Oakland 14
1984	-at Los Angeles 28, Green Bay 7	1070	at Oakland 26, Kansas City 3
1987	-Los Angeles 20, at Green Bay 0	1973	-at Kansas City 16, Oakland 3
1990	-Green Bay 29, at Los Angeles 16 -at Green Bay 28, Los Angeles 0	1974	at Oakland 37, Kansas City 7
1993 1999	-at Green Bay 28, Oakland 24	1974	-at Oakland 27, Kansas City 7 Oakland 7, at Kansas City 6
2003	-Green Bay 41, at Oakland 7	1975	-at Kansas City 42, Oakland 10
2003	-dreen bay 41, at Oakland 7	1975	at Oakland 28, Kansas City 20
PAID	ERS vs. HOUSTON	1976	-Oakland 24, at Kansas City 21
	on leads series, 1-0	1070	at Oakland 21, Kansas City 10
2004	-at Houston 30, Oakland 17	1977	-Oakland 37, at Kansas City 28
	arriodotorros, camaria rr		at Oakland 21, Kansas City 20
RAID	ERS vs. *INDIANAPOLIS	1978	-at Oakland 28, Kansas City 6
	's lead series, 7-3		Oakland 20, at Kansas City 10
1971	-Baltimore 37, at Oakland 14	1979	-at Kansas City 35, Oakland 7
1973	-Oakland 34, at Baltimore 21		Kansas City 24, at Oakland 21
1975	-Oakland 31, at Baltimore 20	1980	-Oakland 27, at Kansas City 14
1984	-at Los Angeles 21, Indianapolis 7		Kansas City 31, at Oakland 17
1986	-Indianapolis 30, at Los Angeles 24	1981	-at Kansas City 27, Oakland 0
1991	-at Los Angeles 16, Indianapolis 0		Kansas City 28, at Oakland 17
1005	-4 O-141 00 In-diam11- 47	1000	1 A Od 1/ O'to

1982

1983

-Los Angeles 21, at Kansas City 16

-at Los Angeles 21, Kansas City 20

1995 2000 -at Oakland 30, Indianapolis 17

-Oakland 38, at Indianapolis 31

	200 / ingcies 20, at rails as Oity 20	1070	at Marii 20, Canara C
198	84 -Los Angeles 22, at Kansas City 20	1979	-at Oakland 13, Miami 3
	at Los Angeles 17, Kansas City 7	1980	-at Oakland 16, Miami 10
198	85 -at Kansas City 36, Los Angeles 20	1981	-Oakland 33, at Miami 17
	at Los Angeles 19, Kansas City 10	1983	-at Los Angeles 27, Miami 14
198	86 -Los Angeles 24, at Kansas City 17	1984	-Los Angeles 45, at Miami 34
	Kansas City 20, at Los Angeles 17	1986	-Los Angeles 30, at Miami 28
198	-at Los Angeles 35, Kansas City 17	1988	-Miami 24, at Los Angeles 14
	at Kansas City 16, Los Angeles 10	1990	-Los Angeles 13, at Miami 10
198	88 -Los Angeles 27, at Kansas City 17	1992	-at Miami 20, Los Angeles 7
	at Los Angeles 17, Kansas City 10	1994	-at Miami 20, Los Angeles 17 (OT)
198	, ,	1996	-at Oakland 17, Miami 7
	at Los Angeles 20, Kansas City 14	1997	-Miami 34, at Oakland 16
199	, .	1998	-Miami 27, at Oakland 17
	Kansas City 27, at Los Angeles 24	1999	-Miami 16, at Oakland 9
199	,	2001	-at Miami 18, Oakland 15
400	Kansas City 27, at Los Angeles 21	2002	-at Miami 23, Oakland 17
199	,	2005	-Miami 33, at Oakland 21
100	at Los Angeles 28, Kansas City 7	DAID	ERS vs. MINNESOTA
199	-at Kansas City 24, Los Angeles 9 Kansas City 31, at Los Angeles 20		rs lead series, 8-3
199	,	1973	-at Minnesota 24, Oakland 16
130	Kansas City 19, at Los Angeles 9	1977	-at Oakland 35, Minnesota 13
199	•	1978	-at Oakland 27, Minnesota 20
	Kansas City 29, at Oakland 23	1981	-Oakland 36, at Minnesota 10
199	•	1984	-at Los Angeles 23, Minnesota 20
	at Oakland 26, Kansas City 7	1987	-at Minnesota 31, Los Angeles 20
199		1990	-Los Angeles 28, at Minnesota 24
	at Kansas City 30, Oakland 0	1993	-at Los Angeles 24, Minnesota 7
199	98 -at Kansas City 28, Oakland 8	1996	-Minnesota 16, at Oakland 13 (OT)
	Kansas City 31, at Oakland 24	1999	-Oakland 22, at Minnesota 17
199	99 -Kansas City 37, at Oakland 34	2003	-at Oakland 28, Minnesota 18
	Oakland 41, at Kansas City 38 (OT)		
200	· · · · · · · · · · · · · · · · · · ·		ERS vs. *NEW ENGLAND
	at Oakland 49, Kansas City 31		rs lead series, 14-13-1
200	· · · · · · · · · · · · · · · · · · ·	1960	-at Oakland 27, Boston 14
	at Oakland 28, Kansas City 26	1001	at Boston 34, Oakland 28
200	•	1961	-at Boston 20, Oakland 17
00/	at Oakland 24, Kansas City 0	1000	Boston 35, at Oakland 21
200	, ·	1962	-at Boston 26, Oakland 16
200	at Kansas City 27, Oakland 24 -Kansas City 34, at Oakland 27	1062	at Oakland 20, Boston 0
200	at Kansas City 31, Oakland 30	1963	-Boston 20, at Oakland 14 at Boston 20, Oakland 14
200	•	1964	-Boston 17, at Oakland 14
200	at Kansas City 27, Oakland 23	1004	Oakland 43, at Boston 43
*Kı	nown as Dallas Texans prior to 1963.	1965	-Oakland 24, at Boston 10
	nomina zamao rozamo prior to rocci		at Oakland 30, Boston 21
R/	AIDERS vs. MIAMI	1966	-at Boston 24, Oakland 21
	iders lead series, 15-11-1	1967	-at Oakland 35, Boston 7
196			Oakland 48, at Boston 14
	at Oakland 21, Miami 10	1968	-at Oakland 41, Boston 10
196		1969	-Oakland 38, at Boston 23
196	68 -Oakland 47, at Miami 21	1971	-at New England 20, Oakland 6
196	•	1974	-at Oakland 41, New England 26
	Oakland 20, at Miami 20	1976	-at New England 48, Oakland 17
40.		1970	-at New England 40, Oakland 17

-at Miami 23, Oakland 6

Los Angeles 28, at Kansas City 20

1970

1973

1975

-at Miami 20, Oakland 13

-at Oakland 12, Miami 7

-Oakland 31, at Miami 21

1978 -New England 21, at Oakland 14

1981

1985

-at Oakland 27, New England 17

-Los Angeles 35, at New England 20

1987 -at New England 26, Los Angeles 23 1989 -at Los Angeles 24, New England 21 1994 -Los Angeles 21, at New England 17 2002 -at Oakland 27, New England 20 2005 -at New England 30, Oakland 20

\*Franchise in Boston prior to 1971.

#### **RAIDERS vs. NEW ORLEANS**

Raiders lead series, 5-4-1

1971 -Oakland 21, at New Orleans 21 1975 -at Oakland 48, New Orleans 10 1979 -Oakland 42. at New Orleans 35 1985 -at Los Angeles 23, New Orleans 13 -at New Orleans 20, Los Angeles 6 1988 1991 -at New Orleans 27, Los Angeles 0 1994 -at Los Angeles 24, New Orleans 19 1997 -New Orleans 13, at Oakland 10 2000 -Oakland 31, at New Orleans 22 2004 -New Orleans 31, at Oakland 26

## RAIDERS vs. NEW YORK GIANTS

Raiders lead series, 7-3

-at Oakland 42, NY Giants 0 1973 -Oakland 33, at NY Giants 17 1980 1983 -at Los Angeles 27, NY Giants 12 1986 -NY Giants 14, at Los Angeles 9 1989 -at NY Giants 34, Los Angeles 17 1992 -at Los Angeles 13, NY Giants 10 1995 -Oakland 17, at NY Giants 13 1998 -at Oakland 20. NY Giants 17 2001 -Oakland 28, at NY Giants 10 2005 -NY Giants 30, at Oakland 21

#### **RAIDERS vs. \*NEW YORK JETS**

Raiders lead series, 19-13-2 1960 -Oakland 28, at NY Titans 27 NY Titans 31, at Oakland 28 1961 -NY Titans 14, at Oakland 6 at NY Titans 23. Oakland 12 1962 -NY Titans 28, at Oakland 17 at NY Titans 31, Oakland 21 1963 -at NY Jets 10, Oakland 7 at Oakland 49, NY Jets 26 1964 -at NY Jets 35, Oakland 13 at Oakland 35. NY Jets 26 1965 -Oakland 24, at NY Jets 24 at Oakland 24, NY Jets 14 1966 -Oakland 24, at NY Jets 21 at Oakland 28, NY Jets 28 1967 -at NY Jets 27, Oakland 14 at Oakland 38. NY Jets 29 1968 -at Oakland 43, NY Jets 32 1969 -Oakland 27, at NY Jets 14 1970 -Oakland 14 at NY Jets 13 -at Oakland 24, NY Jets 16 1972

-Oakland 28, at NY Jets 27

-at NY Jets 28. Oakland 19

-at Los Angeles 31, NY Jets 0

1989 -Los Angeles 14, at NY Jets 7 1993 -at Los Angeles 24, NY Jets 20 1995 -Oakland 47, at NY Jets 10 1996 -Oakland 34, at NY Jets 13 -at NY Jets 23, Oakland 22 1997 1999 -at Oakland 24, NY Jets 23 2000 -at Oakland 31, NY Jets 7 2001 -NY Jets 24. at Oakland 22 2002 -at Oakland 26. NY Jets 20 2003 -NY Jets 27, at Oakland 24 2005 -at NY Jets 26, Oakland 10 \*Known as NY Titans prior to 1963.

#### RAIDERS vs. PHILADELPHIA

Philadelphia leads series, 5-4

1971 -at Oakland 34, Philadelphia 10 1976 -Oakland 26, at Philadelphia 7 1980 -at Philadelphia 10, Oakland 7 1986 -Philadelphia 33, at Los Angeles 27 (OT) 1989 -at Philadelphia 10, Los Angeles 7 1992 -at Philadelphia 31, Los Angeles 10 1995 -at Oakland 48, Philadelphia 17 -Oakland 20, at Philadelphia 10 2001 2005 -at Philadelphia 23, Oakland 20

-at Oakland 31, Pittsburgh 14

#### RAIDERS vs. PITTSBURGH

Series tied at 8

1970

1972 -at Pittsburgh 34, Oakland 28 1973 -Pittsburgh 17, at Oakland 9 1974 -Oakland 17, at Pittsburgh 0 1976 -at Oakland 31, Pittsburgh 28 1977 -Oakland 16. at Pittsburgh 7 -Oakland 45, at Pittsburgh 34 1980 1981 -at Oakland 30, Pittsburgh 27 1984 -Pittsburgh 13, at Los Angeles 7 1990 -at Los Angeles 20, Pittsburgh 3 1994 -Pittsburgh 21, at Los Angeles 3 1995 -Pittsburgh 29, at Oakland 10 2000 -at Pittsburgh 21, Oakland 20 2002 -Oakland 30, at Pittsburgh 17 2003 -at Pittsburgh 27, Oakland 7 2004 -at Pittsburgh 24, Oakland 21

#### **RAIDERS vs. \*ST. LOUIS**

Raiders lead series, 7-3

1972 -at Oakland 45, Los Angeles 17 1977 -at Los Angeles 20, Oakland 14 1979 -Oakland 24, at Los Angeles 17 1982 -at Los Angeles 37, L.A. Rams 31 1985 -Los Angeles 16, at L.A. Rams 6 1988 -L.A. Rams 22, at Los Angeles 17 1991 -at Los Angeles 20, L.A. Rams 17 1994 -Los Angeles 20, at L.A. Rams 17 1997 -at Oakland 35, St. Louis 17 2002 -at St. Louis 28, Oakland 13 \*Franchise in Los Angeles prior to 1995.

1977

1979

1985

RAID	ERS vs. *SAN DIEGO	1988	-at Los Angeles 24, San Diego 13
Raide	rs lead series, 54-36-2		Los Angeles 13, at San Diego 3
1960	-at Los Angeles 52, Oakland 28	1989	-at Los Angeles 40, San Diego 14
	Los Angeles 41, at Oakland 17		at San Diego 14, Los Angeles 12
1961	- at San Diego 44, Oakland 0	1990	-Los Angeles 24, at San Diego 9
	San Diego 41, at Oakland10		at Los Angeles 17, San Diego 12
1962	-San Diego 42, at Oakland 33	1991	-San Diego 21, at Los Angeles 13
	at San Diego 31, Oakland 21		Los Angeles 9, at San Diego 7
1963	-Oakland 34, at San Diego 33	1992	-at San Diego 27, Los Angeles 3
	at Oakland 41, San Diego 27		at San Diego 36, Los Angeles 14
1964	-San Diego 31, at Oakland 17	1993	-San Diego 30, at Los Angeles 23
	at Oakland 21 San Diego 20		Los Angeles 12, at San Diego 7
1965	-San Diego 17, at Oakland 6	1994	-San Diego 26, at Los Angeles 24
	at San Diego 24, Oakland 14		Los Angeles 24, at San Diego 17
1966	-San Diego 29, at Oakland 20	1995	-at Oakland 17, San Diego 7
	Oakland 41, at San Diego19		at San Diego 12, Oakland 6
1967	-at Oakland 51, San Diego 10	1996	-San Diego 40, at Oakland 34
	Oakland 41, at San Diego 21		Oakland 32, at San Diego 14
1968	-San Diego 23, at Oakland 14	1997	-San Diego 25, at Oakland 10
	Oakland 34, at San Diego 27		Oakland 38, at San Diego 13
1969	-Oakland 24, at San Diego 12	1998	-at Oakland 7, San Diego 6
	at Oakland 21, San Diego 16		Oakland 17, at San Diego 10
1970	-Oakland 27, at San Diego 27	1999	-at Oakland 28, San Diego 9
	at Oakland 20, San Diego17		at San Diego 23, Oakland 20
1971	-Oakland 34, at San Diego 0	2000	-at Oakland 9, San Diego 6
	at Oakland 34, San Diego 33		Oakland 15, at San Diego 13
1972	-at Oakland 17, San Diego 17	2001	-at Oakland 34, San Diego 24
	Oakland 21, at San Diego 19		Oakland 13, at San Diego 6
1973	-Oakland 27, at San Diego 17	2002	-San Diego 27, at Oakland 21 (OT)
	at Oakland 31, San Diego 3		Oakland 27, at San Diego 7
1974	-Oakland 14, at San Diego 10	2003	-at Oakland 34, San Diego 31
	at Oakland 17, San Diego 10		at San Diego 21, Oakland 14
1975	-Oakland 6, at San Diego 0	2004	-at San Diego 42, Oakland 14
	at Oakland 25, San Diego 0		San Diego 23, at Oakland 17
1976	-Oakland 27, at San Diego 17	2005	-San Diego 27, at Oakland 14
	at Oakland 24, San Diego 0		at San Diego 34, Oakland 10
1977	-at Oakland 24, San Diego 0	*Franc	chise in Los Angeles prior to 1961.
	at San Diego 12, Oakland 7		
1978	-Oakland 21, at San Diego 20	RAID	ERS vs. SAN FRANCISCO
	San Diego 27, at Oakland 23	Raide	rs lead series, 6-4
1979	-at San Diego 30, Oakland 10	1970	-San Francisco 38, at Oakland 7
	at Oakland 45, San Diego 22	1974	-Oakland 35, at San Francisco 24
1980	-at San Diego 30, Oakland 24 (OT)	1979	-at Oakland 23, San Francisco 10
	at Oakland 38, San Diego 24	1982	-Los Angeles 23, at San Francisco 17
1981	-San Diego 55, at Oakland 21	1985	-San Francisco 34, at Los Angeles 10
	at San Diego 23, Oakland 10	1988	-Los Angeles 9, at San Francisco 3
1982	-at Los Angeles 28, San Diego 24	1991	-at Los Angeles 12, San Francisco 6
	Los Angeles 41, at San Diego 34	1994	-at San Francisco 44, Los Angeles 14
1983	-Los Angeles 42, at San Diego 10	2000	-Oakland 34, at San Francisco 28 (OT)
	at Los Angeles 30, San Diego 14	2002	-San Francisco 23, at Oakland 20 (OT)
1984	-at Los Angeles 33, San Diego 30		
	Los Angeles 44, at San Diego 37		ERS vs. SEATTLE
1005	at Las Angeles O4 Can Diago O4	Doide	re lead carioe 27.22

1986

1987

-at Los Angeles 34, San Diego 21

at San Diego 40, Los Angeles 34 (OT) -at Los Angeles 17, San Diego 13

Los Angeles 37, at San Diego 31 (OT)

-San Diego 23, at Los Angeles 17

at San Diego 16, Los Angeles 14

### Raiders lead series, 27-22

1977	-at Oakland 44, Seattle 7
1978	-at Seattle 27, Oakland 7
	Seattle 17, at Oakland 16
1979	-at Seattle 27, Oakland 10

Seattle 29, at Oakland 24

1980	-at Oakland 33, Seattle14	1	Oakland 14, at Houston 13
	Oakland 19, at Seattle 17	1961	-at Houston 55, Oakland 0
1981	-at Oakland 20, Seattle 10		Houston 47, at Oakland 16
	Oakland 32, at Seattle 31	1962	-Houston 28, at Oakland 20
1982	-at Los Angeles 28, Seattle 23		at Houston 32, Oakland 17
1983	-at Seattle 38, Los Angeles 36	1963	-Oakland 24, at Houston 13
	Seattle 34, at Los Angeles 21		at Oakland 52, Houston 49
1984	-at Los Angeles 28, Seattle 14	1964	-at Houston 42, Oakland 28
	at Seattle 17, Los Angeles 14		at Oakland 20, Houston 10
1985	-at Seattle 33, Los Angeles 3	1965	-at Oakland 21, Houston 17
	at Los Angeles 13, Seattle 3		Oakland 33, at Houston 21
1986	-at Los Angeles 14, Seattle 10	1966	-at Houston 31, Oakland 0
	at Seattle 37, Los Angeles 0		at Oakland 38, Houston 23
1987	-Seattle 35, at Los Angeles 13	1967	-Oakland 19, at Houston 7
	Los Angeles 37, at Seattle 14	1968	-Oakland 24, at Houston15
1988	-at Seattle 35, Los Angeles 27	1969	-at Oakland 21, Houston 17
	Seattle 43, at Los Angeles 37	1971	-at Oakland 41, Houston 21
1989	-Seattle 24, at Los Angeles 20	1972	-Oakland 34, at Houston 0
	at Seattle 23, Los Angeles 17	1973	-Oakland 17, at Houston 6
1990	-Los Angeles 17, at Seattle 13	1975	-Houston 27, at Oakland 26
	at Los Angeles 24, Seattle 17	1976	-Oakland 14, at Houston 13
1991	-Los Angeles 23, at Seattle 20 (OT)	1977	-at Oakland 34, Houston 29
	at Los Angeles 31, Seattle 7	1978	-at Oakland 21, Houston 17
1992	-Los Angeles 19, at Seattle 0	1979	-at Houston 31, Oakland 17
	at Los Angeles 20, Seattle 3	1981	-at Houston 17, Oakland 16
1993	-Los Angeles 17, at Seattle 13	1983	-at Los Angeles 20, Houston 6
1004	at Los Angeles 27, Seattle 23	1984	-Los Angeles 24, at Houston 14
1994	-Seattle 38, at Los Angeles 9	1986	-Los Angeles 28, at Houston 17
4005	Los Angeles 17, at Seattle 16	1988	-at Houston 38, Los Angeles 35
1995	-at Oakland 34, Seattle 10	1989	-at Houston 23, Los Angeles 7
1006	at Seattle 44, Oakland 10	1991	-at Houston 47, Los Angeles 17
1996	-Oakland 27, at Seattle 21	1994	-at Los Angeles 17, Houston 14 -at Tennessee 24, Oakland 21(OT)
1997	Seattle 28, at Oakland 21 -at Seattle 45, Oakland 34	1997 1999	-at Tennessee 21, Oakland 14
1997	Seattle 22, at Oakland 21	2001	-Tennessee 13, at Oakland 10
1998	-Oakland 31, at Seattle 18	2001	-at Oakland 52, Tennessee 25
1330	at Oakland 20, Seattle 17	2002	-at Tennessee 25, Oakland 20
1999	-at Seattle 22, Oakland 21	2003	-at Oakland 40, Tennessee 35
1000	at Oakland 30, Seattle 21	2005	-Oakland 34, at Tennessee 25
2000	-at Oakland 31, Seattle 3		n as Houston Oilers prior to 1997.
_000	at Seattle 27, Oakland 24	"""	as i eactor once prior to 1007.
2001	-at Oakland 38, Seattle 14	RAID	ERS vs. WASHINGTON
	,	I -	

#### RAIDERS vs. TAMPA BAY Raiders lead series, 5-1

2002

1976 -at Oakland 49, Tampa Bay 16 1981 -at Oakland 18, Tampa Bay 16 1993 -at Los Angeles 27, Tampa Bay 20 1996 -at Tampa Bay 20, Oakland 17 (OT) -at Oakland 45, Tampa Bay 0 1999 -at Oakland 30 ,Tampa Bay 20 2004

at Seattle 34, Oakland 27

-at Oakland 31, Seattle 17

#### RAIDERS vs. \*TENNESSEE

Raiders lead series, 23-17

-Houston 37, at Oakland 22

#### RAIDERS vs. WASHINGTON

#### Raiders lead series, 7-3

1970 -at Oakland 34, Washington 20 1975 -Oakland 26, at Washington 23 1980 -at Oakland 24, Washington 21 1983 -at Washington 37, Los Angeles 35 1986 -at Washington 10, Los Angeles 6 1989 -at Los Angeles 37, Washington 24 1992 -Los Angeles 21, at Washington 20 1995 -Oakland 20, at Washington 8 1998 -Washington 29, at Oakland 19 2005 -Oakland 16, at Washington 13

## YEARLY STANDINGS

SUPER BOWL I: Green Bay 35, Kansas City 10

## **AMERICAN FOOTBALL LEAGUE**

					1	960					
	EA	STEF		VISION			WESTERN DIVISION				
Team	W	L	Т	Pts	Opp	Team	W	L	Т	Pts	Opp
Houston	10	4	0	379	285	Los Angeles	10	4	0	373	336
New York	7	7	0	382	399	Dallas	8	6	0	362	253
Buffalo	5	8	1	296	303	Raiders	6	8	0	319	388
Boston	5	. 9	0	286	349	Denver	4	9	1	309	393
CHAMPION	SHIP G	AME:	Hous	ton 24, L	os Angel	es 16					
					1	961					
	EA	STER	N DI	VISION				WESTI	ERN D	IVISION	
Team	W	L	Т	Pts	Орр	Team	W	L	Т	Pts	Орр
Houston	10	3	1	513	242	San Diego	12	2	0	396	219
Boston	9	4	1	413	313	Dallas	6	8	0	334	343
New York	7	7	0	301	390	Denver	3	11	0	251	432
Buffalo	6	8	0	294	342	Raiders	2	12	0	237	458
CHAMPION	SHIP G	AME:	Hous	ton 10, S	an Diego	3					
1962											
	E/		WESTI	ERN D	IVISION						
Team	W	L	Т	Pts	Opp	Team	W	L	Т	Pts	Орр
Houston	11	3	0	387	270	Dallas	11	3	0	389	233
Boston	9	4	1	346	295	Denver	7	7	0	353	334
Buffalo	7	6	1	309	272	San Diego	4	10	0	314	392
New York	5	9	0	278	423	Raiders	1	13	0	213	370
CHAMPION	SHIP G	AME:	Dallas	3 20, Hou	ıston 17	(OT)					
						963					
	EA	STER	N DI	VISION	•	700		WESTI	ERN D	IVISION	
Team	w	L	т.	Pts	Opp	Team	W	L	Т.	Pts	Орр
Boston*	7	6	1	304	291	San Diego	11	3	0	399	256
Buffalo*	7	6	1	327	257	Raiders	10	4	Ö	363	288
Houston	6	8	0	302	372	Kansas City	5	7	2	347	263
New York	5	8	1	249	399	Denver	2	11	1	301	473
*Boston wo	n playo	ff gam	e 26-	8							
CHAMPION	SHIP G	AME:	San E	Diego 51,	Boston	10					
					1	964					
	E/	STER	N DI	VISION	-	20.		WESTI	ERN D	IVISION	
Team	W	L	Т	Pts	Opp	Team	W	L	Т	Pts	Opp
Buffalo	12	2	0	400	242	San Diego	8	5	1	341	300
Boston	10	3	1	365	297	Kansas City	7	7	0	366	306
New York	5	8	1	278	315	Raiders	5	7	2	303	350
Houston	4	10	0	310	355	Denver	2	11	1	240	438
CHAMPION	SHIP G	AME:	Buffal	o 20, Sa	n Diego T	7					
					1	965					
	E/	STER	N DI	VISION	_			WEST	ERN D	IVISION	
Team	W	L	Т	Pts	Opp	Team	W	L	Т	Pts	Орр
Buffalo	10	3	1	313	226	San Diego	9	2	3	340	227
New York	5	8	1	285	303	Raiders	8	5	1	298	239
Boston	4	8	2	244	302	Kansas City	7	5	2	322	285
Houston	4	10	0	298	429	Denver	4	10	0	303	392
CHAMPION	SHIP G	AME:	Buffal	o 23, Sa	n Diego (	)					
					1	966					
	E/	STER	N DI	VISION	•			WESTI	ERN D	IVISION	
Team	W	L	Т	Pts	Орр	Team	W	L	Т	Pts	Орр
Buffalo	9	4	1	358	255	Kansas City	11	2	1	448	276
Boston	8	4	2	315	283	Raiders	8	5	1	315	288
New York	6	6	2	322	312	San Diego	7	6	1	335	284
Houston	3	11	0	335	396	Denver	4	10	0	196	381
Miami	3	11	0	213	362						
CHAMPION					1, Buffalo	7					
CLIDED DOL	A/I I. C.	oon D	01/25	Kanaga	City 10						

	E	ASTEF	rn di'	VISION			WESTE	ERN D	IVISION	I	
Team	W	L	Т	Pts	Opp	Team	W	L	Т	Pts	Орр
Houston	9	4	1	258	199	Raiders	13	1	0	468	233
New York	8	5	1	371	329	Kansas City	9	5	0	408	254
Buffalo	4	10	0	237	285	San Diego	8	5	1	360	352
Miami	4	10	0	219	407	Denver	3	11	0	256	409
Boston	3	10	1	280	389						

CHAMPIONSHIP GAME: Raiders 40, Houston 7 SUPER BOWL II: Green Bay 33, Raiders 14

### 1968

	E	ASTEF	RN DI	WESTERN DIVISION							
Team	W	L	Т	Pts	Opp	Team	W	L	Т	Pts	Opp
New York	11	3	0	419	280	Raiders*	12	2	0	453	233
Houston	7	7	0	303	248	Kansas City*	12	2	0	371	170
Miami	5	8	1	276	355	San Diego	9	5	0	382	310
Boston	4	10	0	229	406	Denver	5	9	0	255	404
Buffalo	1	12	1	199	367	Cincinnati	3	11	0	215	329
APRIL 1 I I I I I I I I I I I I I I I I I I				4 0							

\*Raiders won playoff game 41-6

CHAMPIONSHIP GAME: **NY Jets 27, Raiders 23** SUPER BOWL III: NY Jets 16. Baltimore 7

1969

	E	ASTER	in div	/ISION			WESTERN DIVISION						
Team	W	L	Т	Pts	Орр	Team	W	L	Т	Pts	Орр		
New York	10	4	0	353	269	Raiders	12	1	1	377	242		
Houston	6	6	2	278	279	Kansas City	11	3	0	359	177		
Boston	4	10	0	266	316	San Diego	8	6	0	288	276		
Buffalo	4	10	0	230	359	Denver	5	8	1	297	344		
Miami	3	10	1	233	332	Cincinnati	4	9	1	280	367		

PLAYOFF: Kansas City 13, NY Jets 6 PLAYOFF: **Raiders 56**, **Houston 7** 

CHAMPIONSHIP GAME: **Kansas City 17, Raiders 7** SUPER BOWL IV: Kansas City 23, Minnesota 7

### **NATIONAL FOOTBALL LEAGUE**

#### 1970

Α	MERI	CAN (	CONF	ERENCE	Ē		NATI	ONAL	CONF	ERENC	E		
	W	estern	Divi	sion			Western Division						
Team	W	L	Т	Pts	Opp	Team	W	L	Т	Pts	Opp		
Raiders	8	4	2	300	293	San Francisco	10	3	1	352	267		
Kansas City	7	5	2	272	244	Los Angeles	9	4	1	325	202		
San Diego	5	6	3	282	278	Atlanta	4	8	2	206	261		
Denver	5	8	1	253	264	New Orleans	2	11	1	172	347		
	C	entral	Divis	ion			Central Division						
Cincinnati	8	6	0	312	255	Minnesota	12	2	0	335	143		
Cleveland	7	7	0	286	265	Detroit	10	4	0	347	202		
Pittsburgh	5	9	0	210	272	Chicago	6	8	0	256	261		
Houston	3	10	1	217	352	Green Bay	6	8	0	196	293		
	Ea	astern	Divis	sion			Eastern Division						
Baltimore	11	2	1	321	234	Dallas	10	4	0	299	221		
Miami	10	4	0	297	228	NY Giants	9	5	0	301	270		
NY Jets	4	10	0	255	286	St. Louis	8	5	1	325	228		
Buffalo	3	10	1	204	337	Washington	6	8	0	297	314		
Boston	2	12	0	149	361	Philadelphia	3	10	1	241	332		

AFC PLAYOFFS: Raiders 21, Miami 14; Baltimore 17, Cincinnati 0

AFC CHAMPIONSHIP: Baltimore 27, Raiders 17

NFC PLAYOFFS: Dallas 5, Detroit 0; San Francisco 17, Minnesota 14

NFC CHAMPIONSHIP: Dallas 17, San Francisco 10

SUPER BOWL V: Baltimore 16, Dallas 13

Α	MER	ICAN (	CONF	ERENCE	•		NATI	ONAL	CONF	ERENC	E
	W	esterr/	n Divi	sion			,	Wester	n Divi	sion	
Team	W	L	Т	Pts	Орр	Team	W	L	Т	Pts	Орр
Kansas City	10	3	1	302	208	San Francisco	9	5	0	300	216
Raiders	8	4	2	344	278	Los Angeles	8	5	1	313	260
San Diego	6	8	0	311	341	Atlanta	7	6	1	274	277
Denver	4	9	1	203	275	New Orleans	4	8	2	266	347
	С	entral	Divis	ion		Central Division					
Cleveland	9	5	0	285	273	Minnesota	11	3	0	245	139
Pittsburgh	6	8	0	246	292	Detroit	7	6	1	341	286
Houston	4	9	1	251	330	Chicago	6	8	0	185	276
Cincinnati	4	10	0	284	265	Green Bay	4	8	2	274	298
	Е	astern	Divis	sion		Eastern Division					
Miami	10	3	1	315	174	Dallas	11	3	0	406	222
Baltimore	10	4	0	313	140	Washington	9	4	1	276	190
New England	6 1	8	0	238	325	Philadelphia	6	7	1	221	302
NY Jets	6	8	0	212	299	St. Louis	4	9	1	231	279
Buffalo	1	13	0	184	394	NY Giants	4	10	0	228	362

AFC PLAYOFFS: Miami 27, Kansas City 24 (2 OT); Baltimore 20, Cleveland 3

AFC CHAMPIONSHIP: Miami 21, Baltimore 0

NFC PLAYOFFS: San Francisco 24, Washington 20; Dallas 20, Minnesota 12

NFC CHAMPIONSHIP: Dallas 14, San Francisco 3

SUPER BOWL VI: Dallas 24, Miami 3

#### 1972

Α		ICAN ( estern		ERENCE sion	Ē	NATIONAL CONFERENCE Western Division						
Team	W	L	Т	Pts	Opp	Team	W	L	Т	Pts	Opp	
Raiders	10	3	1	365	248	San Francisco	8	5	1	353	249	
Kansas City	8	6	0	287	254	Atlanta	7	7	0	269	274	
Denver	5	9	0	325	350	Los Angeles	6	7	1	291	286	
San Diego	4	9	1	264	344	New Orleans	2	11	1	215	361	
	С	entral	Divis	ion		Central Division						
Pittsburgh	11	3	0	343	175	Green Bay	10	4	0	304	226	
Cleveland	10	4	0	268	249	Detroit	8	5	1	339	290	
Cincinnati	8	6	0	299	229	Minnesota	7	7	0	301	252	
Houston	1	13	0	164	380	Chicago	4	9	1	225	275	
	Е	astern	Divis	ion		Eastern Division						
Miami	14	0	0	385	171	Washington	11	3	0	336	218	
NY Jets	7	7	0	367	324	Dallas	10	4	0	319	240	
Baltimore	5	9	0	235	252	NY Giants	8	6	0	331	247	
Buffalo	4	9	1	257	377	St. Louis	4	9	1	193	303	
New England	3	11	0	192	446	Philadelphia	2	11	1	145	352	

AFC PLAYOFFS: Pittsburgh 13, Raiders 7; Miami 20, Cleveland 14

AFC CHAMPIONSHIP: Miami 21, Pittsburgh 17

NFC PLAYOFFS: Dallas 30, San Francisco 28; Washington 16, Green Bay 3

NFC CHAMPIONSHIP: Washington 26, Dallas 3 SUPER BOWL VII: Miami 14, Washington 7

Α	MERI	CAN (	CONF	ERENC	E		NATI	ONAL	CONF	ERENC	E
	W	esterr	n Divi	sion		Western Division					
Team	W	L	Т	Pts	Орр	Team	W	L	Т	Pts	Орр
Raiders	9	4	1	292	175	Los Angeles	12	2	0	388	178
Denver	7	5	2	354	296	Atlanta	9	5	0	318	224
Kansas City	7	5	2	231	192	New Orleans	5	9	0	163	312
San Diego	2	11	1	188	386	San Francisco	5	9	0	262	319
	C	entral	Divis	ion		Central Division					
Cincinnati	10	4	0	286	231	Minnesota	12	2	0	296	168
Pittsburgh	10	4	0	347	210	Detroit	6	7	1	271	247
Cleveland	7	5	2	234	255	Green Bay	5	7	2	202	259
Houston	1	13	0	199	447	Chicago	3	11	0	195	334
	E	astern	Divis	sion		Eastern Division					
Miami	12	2	0	343	150	Dallas	10	4	0	382	203
Buffalo	9	5	0	259	230	Washington	10	4	0	325	198
New England	5	9	0	258	300	Philadelphia	5	8	1	310	393
Baltimore	4	10	0	226	341	St. Louis	4	9	1	286	365
NY Jets	4	10	0	240	306	NY Giants	2	11	1	226	362

AFC PLAYOFFS: Raiders 33, Pittsburgh 14; Miami 34, Cincinnati 16

AFC CHAMPIONSHIP: Miami 27, Raiders 10

NFC PLAYOFFS: Minnesota 27, Washington 20; Dallas 27, Los Angeles 16

NFC CHAMPIONSHIP: Minnesota 27, Dallas 10 SUPER BOWL VIII: Miami 24, Minnesota 7

П	0	7	4

A	MER	ICAN (	CON	FERENCE			NAT	ONAL	CONF	ERENC	E
	٧	Vester	n Div	rision				Weste	rn Div	ision	
Team	W	L	Т	Pts	Орр	Team	W	L	Т	Pts	Орр
Raiders	12	2	0	355	228	Los Angeles	10	4	0	263	181
Denver	7	6	1	302	294	San Francisco	6	8	0	226	236
Kansas City	5	9	0	233	293	New Orleans	5	9	0	166	263
San Diego	5	9	0	212	285	Atlanta	3	11	0	111	271
	С	entral	Divis	sion			C	entral	Divisi	on	
Pittsburgh	10	3	1	305	189	Minnesota	10	4	0	310	195
Cincinnati	7	7	0	283	259	Detroit	7	7	0	256	270
Houston	7	7	0	236	282	Green Bay	6	8	0	210	206
Cleveland	4	10	0	251	344	Chicago	4	10	0	152	279
	Е	astern	Divi	sion			E	astern	Divisi	on	
Miami	11	3	0	327	216	St. Louis	10	4	0	285	218
Buffalo	9	5	0	264	244	Washington	10	4	0	320	196
New England	7	7	0	348	289	Dallas	8	6	0	297	235
NY Jets	7	7	0	279	300	Philadelphia	7	7	0	242	217
Baltimore	2	12	0	190	329	NY Giants	2	12	0	195	299

AFC PLAYOFFS: Raiders 28, Miami 26; Pittsburgh 32, Buffalo 14

AFC CHAMPIONSHIP: Pittsburgh 24, Raiders 13

NFC PLAYOFFS: Minnesota 30, St Louis 14; Los Angeles 19, Washington 10

NFC CHAMPIONSHIP: Minnesota 14, Los Angeles 10

SUPER BOWL IX: Pittsburgh 16, Minnesota 6

Α	MER	ICAN (	CONF	FERENCE	Ē		NAT	ONAL	CONF	ERENC	E
	V	esterr/	n Divi	sion				Weste	rn Divi	sion	
Team	W	L	Т	Pts	Орр	Team	W	L	Т	Pts	Opp
Raiders	11	3	0	375	255	Los Angeles	12	2	0	312	135
Denver	6	8	0	254	307	San Francisco	5	9	0	255	286
Kansas City	5	9	0	282	341	Atlanta	4	10	0	240	289
San Diego	2	12	0	189	345	New Orleans	2	12	0	165	360
	С	entral	Divis	ion			C	entral	Divisi	on	
Pittsburgh	12	2	0	373	162	Minnesota	12	2	0	377	180
Cincinnati	11	3	0	340	246	Detroit	7	7	0	245	262
Houston	10	4	0	293	226	Chicago	4	10	0	191	379
Cleveland	3	11	0	218	372	Green Bay	4	10	0	226	285
	Е	astern	Divis	sion			E	astern	Divisi	on	
Baltimore	10	4	0	395	269	St. Louis	11	3	0	356	276
Miami	10	4	0	357	222	Dallas	10	4	0	350	268
Buffalo	8	6	0	420	355	Washington	8	6	0	325	276
New England	1 3	11	0	258	358	NY Giants	5	9	0	216	306
NY Jets	3	11	0	258	433	Philadelphia	4	10	0	225	302

AFC PLAYOFFS: Raiders 31, Cincinnati 28; Pittsburgh 28, Baltimore 10

AFC CHAMPIONSHIP: Pittsburgh 16, Raiders 10

NFC PLAYOFFS: Dallas 17, Minnesota 14; Los Angeles 35, St. Louis 23

NFC CHAMPIONSHIP: Dallas 37, Los Angeles 7 SUPER BOWL X: Pittsburgh 21, Dallas 17

1	0	7	6

P	MER	ICAN (	CONF	ERENC	E		NATI	ONAL	CONF	ERENC	E
	W	estern	n Divi	sion			,	Wester	n Divi	sion	
Team	W	L	Т	Pts	Орр	Team	W	L	Т	Pts	Орр
Raiders	13	1	0	350	237	Los Angeles	10	3	1	351	190
Denver	9	5	0	315	206	San Francisco	8	6	0	270	190
San Diego	6	8	0	248	285	Atlanta	4	10	0	172	312
Kansas City	5	9	0	290	376	New Orleans	4	10	0	253	346
Tampa Bay	0	14	0	125	412	Seattle	2	12	0	229	429
	С	entral	Divis	ion			C	entral l	Divisio	on	
Team	W	L	Т	Pts	Opp	Team	W	L	Т	Pts	Opp
Pittsburgh	10	4	0	342	138	Minnesota	11	2	1	305	176
Cincinnati	10	4	0	335	210	Chicago	7	7	0	253	216
Cleveland	9	5	0	267	287	Detroit	6	8	0	262	220
Houston	5	9	0	222	273	Green Bay	5	9	0	218	299
	E	astern	Divis	sion			E	astern	Divisi	on	
Team	W	L	Т	Pts	Орр	Team	W	L	Т	Pts	Орр
Baltimore	11	3	0	417	246	Dallas	11	3	0	296	194
New England	d 11	3	0	376	236	Washington	10	4	0	291	217
Miami	6	8	0	263	264	St. Louis	10	4	0	309	267
NY Jets	3	11	0	169	383	Philadelphia	4	10	0	165	286
Buffalo	2	12	0	245	363	NY Giants	3	11	0	170	250

AFC PLAYOFFS: Raiders 24, New England 21; Pittsburgh 40, Baltimore 14

AFC CHAMPIONSHIP: Raiders 24, Pittsburgh 7

NFC PLAYOFFS: Minnesota 35, Washington 20; LA Rams 14, Dallas 12

NFC CHAMPIONSHIP: Minnesota 24, LA Rams 13 SUPER BOWL XI: **Raiders 32, Minnesota 14** 

Δ	MERI	CAN (	CONF	ERENCE	Ē		NAT	ONAL	CONF	FERENC	E
	V	Vesteri	n Div	ision				Wester	n Divi	ision	
Team	W	L	Т	Pts	Opp	Team	W	L	Т	Pts	Opp
Denver	12	2	0	274	148	Los Angeles	10	4	0	302	146
Raiders	11	3	0	351	230	Atlanta	7	7	0	179	129
San Diego	7	7	0	222	205	San Francisco	5	9	0	220	260
Seattle	5	9	0	282	373	New Orleans	3	11	0	232	336
Kansas City	2	12	0	225	349						
	C	entral	Divis	sion			С	entral l	Divisio	on	
Pittsburgh	9	5	0	283	243	Minnesota	9	5	0	231	227
Houston	8	6	0	299	230	Chicago	9	5	0	255	253
Cincinnati	8	6	0	238	235	Detroit	6	8	0	183	252
Cleveland	6	8	0	269	267	Green Bay	4	10	0	134	219
						Tampa Bay	2	12	0	103	223
	Е	astern	n Divi	sion			E	astern	Divisi	on	
Baltimore	10	4	0	295	221	Dallas	12	2	0	345	212
Miami	10	4	0	313	197	Washington	9	5	0	196	189
New England	9 t	5	0	278	217	St. Louis	7	7	0	272	287
NY Jets	3	11	0	191	300	Philadelphia	5	9	0	220	207
Buffalo	3	11	0	160	313	NY Giants	5	9	0	181	265
A E O DI AVOE	<b>-</b>		~-	D - 112	04 D	0.4 000 1	0.4				

AFC PLAYOFFS: Raiders 37, Baltimore 31; Denver 34, Pittsburgh 21

AFC CHAMPIONSHIP: Denver 20, Raiders 17

NFC PLAYOFFS: Dallas 37, Chicago 7; Minnesota 14, Los Angeles 7

NFC CHAMPIONSHIP: Dallas 23, Minnesota 6 SUPER BOWL XII: Dallas 27, Denver 10

#### 1978

Α				ERENCE	•					ERENC	E
	W	estern	Divi	sion				Wester	n Divi	sion	
Team	W	L	Т	Pts	Орр	Team	W	L	Т	Pts	Орр
Denver	10	6	0	282	198	Los Angeles	12	4	0	316	245
Raiders	9	7	0	311	283	Atlanta*	9	7	0	240	290
Seattle	9	7	0	345	358	New Orleans	7	9	0	281	298
San Diego	9	7	0	355	309	San Francisco	2	14	0	219	350
Kansas City	4	12	0	243	327						
	C	entral	Divis	ion			C	entral	Divisi	on	
Pittsburgh	14	2	0	356	195	Minnesota	8	7	1	294	306
Houston*	10	6	0	283	298	Green Bay	8	7	1	249	269
Cleveland	8	8	0	334	356	Detroit	7	9	0	290	300
Cincinnati	4	12	0	252	284	Chicago	7	9	0	253	274
						Tampa Bay	5	11	0	241	259
	E	astern	Divis	ion			E	astern	Divisi	on	
New England	111	5	0	358	286	Dallas	12	4	0	384	208
Miami*	11	5	0	372	254	Philadelphia*	9	7	0	270	250
NY Jets	8	8	0	359	364	Washington	8	8	0	273	283
Buffalo	5	11	0	302	354	St. Louis	6	10	0	248	296
Baltimore	5	11	0	239	421	NY Giants	6	10	0	264	298

AFC WILD CARD PLAYOFF: Houston 17, Miami 9

AFC PLAYOFFS: Pittsburgh 33, Denver 10; Houston 31, New England 14

AFC CHAMPIONSHIP: Pittsburgh 34, Houston 5

NFC WILD CARD PLAYOFF: Atlanta 14, Philadelphia 13

NFC PLAYOFFS: Dallas 27, Atlanta 20; Los Angeles 34, Minnesota 10

NFC CHAMPIONSHIP: Dallas 28, Los Angeles 0 SUPER BOWL XIII: Pittsburgh 35, Dallas 31

Α.	AMERICAN CONFERENCE						NATI	ONAL	CONF	ERENC	E
	W	esterr/	Divis	sion			,	Wester	n Divi	sion	
Team	W	L	Т	Pts	Орр	Team	W	L	Т	Pts	Орр
San Diego	12	4	0	411	246	Los Angeles	9	7	0	323	309
Denver*	10	6	0	289	262	New Orleans	8	8	0	370	360
Seattle	9	7	0	378	372	Atlanta	6	10	0	300	388
Raiders	9	7	0	365	337	San Francisco	2	14	0	308	416
Kansas City	7	9	0	238	262						
	С	entral	Divis	ion			C	entral l	Divisio	on	
Pittsburgh	12	4	0	416	262	Tampa Bay	10	6	0	273	237
Houston*	11	5	0	362	331	Chicago*	10	6	0	306	249
Cleveland	9	7	0	359	352	Minnesota	7	9	0	259	337
Cincinnati	4	12	0	337	421	Green Bay	5	11	0	246	316
						Detroit	2	14	0	219	365
	E	astern	Divis	ion			Е	astern	Divis	ion	
Mlami	10	6	0	341	257	Dallas	11	5	0	371	313
New England	9 b	7	0	411	326	Philadelphia*	11	5	0	339	282
NY Jets	8	8	0	337	383	Washington	10	6	0	348	295
Buffalo	7	9	0	268	279	NY Giants	6	10	0	237	323
Baltimore	5	11	0	271	351	St. Louis	5	11	0	307	358
	ADD F	N AVO	FF. 112		Donico	. 7					

AFC WILD CARD PLAYOFF: Houston 13, Denver 7

AFC PLAYOFFS: Houston 17, San Diego 14; Pittsburgh 34, Miami 14

AFC CHAMPIONSHIP: Pittsburgh 27, Houston 13

NFC WILD CARD PLAYOFF: Philadelphia 27, Chicago 17

NFC PLAYOFFS: Tampa Bay 24, Philadelphia 17; L.A. Rams 21, Dallas 19

NFC CHAMPIONSHIP: Los Angeles 9, Tampa Bay 0 SUPER BOWL XIV: Pittsburgh 31, L.A. Rams 19

#### 1980

Δ	MERI	CAN (	CONF	ERENCE	Ē		NATI	ONAL	CONF	ERENC	E
	W	estern	Divi	sion				Weste	rn Div	rision	
Team	W	L	Т	Pts	Opp	Team	W	L	Т	Pts	Орр
San Diego	11	5	0	418	327	Atlanta	12	4	0	305	272
Raiders*	11	5	0	364	306	L.A. Rams*	11	5	0	424	289
Kansas City	8	8	0	319	336	San Francisco	6	10	0	320	415
Denver	8	8	0	310	323	New Orleans	1	15	0	291	487
Seattle	4	12	0	291	408						
	С	entral	Divis	ion			C	entral	Divisio	on	
Cleveland	11	5	0	357	310	Minnesota	9	7	0	317	308
Houston*	11	5	0	295	251	Detroit	9	7	0	334	272
Pittsburgh	9	7	0	352	313	Chicago	7	9	0	304	264
Cincinnati	6	10	0	244	312	Tampa Bay	5	10	1	271	341
						Green Bay	5	10	1	231	371
	E	astern	Divis	ion			E	astern	Divisi	on	
Buffalo	11	5	0	320	260	Philadelphia	12	4	0	384	222
New England	10	6	0	441	325	Dallas*	12	4	0	454	311
Miami	8	8	0	266	305	Washington	6	10	0	261	293
Baltimore	7	9	0	355	387	St. Louis	5	11	0	299	350
NY Jets	4	12	0	302	395	NY Giants	4	12	0	249	425
	4	12	0				-		-		

AFC WILD CARD PLAYOFF: Raiders 27, Houston 7

AFC PLAYOFFS: Raiders 14, Cleveland 12; San Diego 20, Buffalo 14

AFC CHAMPIONSHIP: Raiders 34, San Diego 27 NFC WILD CARD PLAYOFF: Dallas 34, LA Rams 13

NFC PLAYOFFS: Philadelphia 31, Minnesota 16; Dallas 30, Atlanta 27

NFC CHAMPIONSHIP: Philadelphia 20, Dallas 7 SUPER BOWL XV: Raiders 27, Philadelphia 10

Α	MERI	CAN (	CONF	ERENCE	<b>=</b>		NAT	ONAL	CONF	FERENC	Έ
	٧	Vester	n Div	ision				Weste	rn Div	rision	
Team	W	L	Т	Pts	Орр	Team	W	L	Т	Pts	Opp
San Diego	10	6	0	478	390	San Francisco	13	3	0	357	250
Denver	10	6	0	321	289	Atlanta	7	9	0	426	355
Kansas City	9	7	0	343	290	LA Rams	6	10	0	303	351
Raiders	7	9	0	273	343	New Orleans	4	12	0	207	378
Seattle	6	10	0	322	388						
	C	entral	Divis	sion			C	entral	Divisi	on	
Cincinnati	12	4	0	421	304	Tampa Bay	9	7	0	315	268
Pittsburgh	8	8	0	356	297	Detroit	8	8	0	397	322
Houston	7	9	0	281	355	Green Bay	8	8	0	324	361
Cleveland	5	11	0	276	375	Minnesota	7	9	0	325	369
						Chicago	6	10	0	253	324
	Е	astern	Divi	sion			E	astern	Divisi	on	
Miami	11	4	1	345	275	Dallas	12	4	0	367	277
NY Jets*	10	5	1	355	287	Philadelphia*	10	6	0	368	221
Buffalo*	10	6	0	311	276	NY Giants*	9	7	0	295	257
Baltimore	2	14	0	259	533	Washington	8	8	0	347	349
New England	1 2	14	0	322	370	St. Louis	7	9	0	315	408
AFC WILD C	ARD F	PLAYO	FF: B	uffalo 31,	NY Jets	27					

AFC PLAYOFFS: San Diego 41, Miami 38 (OT); Cincinnati 28, Buffalo 21

AFC CHAMPIONSHIP: Cincinnati 27, San Diego 7

NFC PLAYOFFS: San Francisco 38, NY Giants 24; Dallas 38, Tampa Bay 0

NFC WILD CARD PLAYOFF: NY Giants 27, Philadelphia 21 NFC CHAMPIONSHIP: San Francisco 28, Dallas 27 SUPER BOWL XVI: San Francisco 26, Cincinnati 21

1982

					_						
		CAN (		FERENCE				ONAL Weste		ERENC	E
Team	W	L	T	Pts	Орр	Team	w	L	T	Pts	Орр
Raiders	8	1	0	260	200	Atlanta	5	4	0	183	199
San Diego*	6	3	0	288	221	New Orleans	4	5	0	129	160
Seattle	4	5	0	127	147	San Francisco	3	6	0	209	206
Kansas City	3	6	0	176	184	LA Rams	2	7	0	200	250
Denver	2	7	0	148	226						
	Ce	ntral	Divis	sion			Ce	ntral l	Divisio	on	
Cincinnati	7	2	0	232	177	Green Bay	5	3	1	226	169
Pittsburgh*	6	3	0	204	146	Tampa Bay*	5	4	0	158	178
Cleveland*	4	5	0	140	182	Minnesota*	5	4	0	187	198
Houston	1	8	0	136	245	Detroit*	4	5	0	181	176
						Chicago	3	6	0	141	174
	Ea	stern	Divis	sion			Ea	stern	Divisi	on	
Miami	7	2	0	198	131	Washington	8	1	0	190	128
NY Jets*	6	3	0	245	166	Dallas*	6	3	0	226	145
New Englar	nd* 5	4	0	143	157	St. Louis*	5	4	0	135	170
Buffalo	4	5	0	150	154	NY Giants	4	5	0	164	160
Baltimore	0	8	1	113	236	Philadelphia	3	6	0	191	195
AFC 1ST BO	A DIVID	I AYO	FFS:	Raiders :	27 Clev	reland 10: Miami 3	26 Nev	v Enal	and 1	R. San D	)ieao

AFC 1ST ROUND PLAYOFFS: Raiders 27, Cleveland 10; Miami 26, New England 13; San Diego

31, Pittsburgh 28; NY Jets 44, Cincinnati 17

AFC 2ND ROUND PLAYOFFS: NY Jets 17, Raiders 14; Miami 34, San Diego 13

AFC CHAMPIONSHIP: Miami 17, NY Jets 0 NFC 1ST ROUND PLAYOFFS: Washington 31, Detroit 7; Green Bay 41, St. Louis 16; Dallas 30,

Tampa Bay 17; Minnesota 30, Atlanta 24

NFC 2ND ROUND PLAYOFFS: Dallas 37, Green Bay 26; Washington 21, Minnesota 7

NFC CHAMPIONSHIP: Washington 31, Dallas 17

SUPER BOWL XVII: Washington 27, Miami 17

Α	MER	ICAN (	CONF	ERENCE	Ξ.		NATI	ONAL	CONF	FERENC	E	
	V	estern/	Divi	sion			,	Wester	n Divi	sion		
Team	W	L	Т	Pts	Opp	Team	W	L	Т	Pts	Орр	
Raiders	12	4	0	442	338	San Francisco	10	6	0	432	293	
Seattle*	9	7	0	403	397	LA Rams*	9	7	0	361	344	
Denver*	9	7	0	302	327	New Orleans	8	8	0	319	337	
Kansas City	6	10	0	386	367	Atlanta	7	9	0	370	389	
San Diego	6	10	0	358	462							
	С	entral	Divis	ion			C	entral [	Divisio	on		
Pittsburgh	10	6	0	355	303	Detroit	9	7	0	347	286	
Cleveland	9	7	0	356	342	Chicago	8	8	0	311	301	
Cincinnati	7	9	0	346	302	Green Bay	8	8	0	429	439	
Houston	2	14	0	288	460	Minnesota	8	8	0	316	348	
						Tampa Bay	2	14	0	241	380	
	Е	astern	Divis	ion		Eastern Division						
Miami	12	4	0	389	250	Washington	14	2	0	541	332	
Buffalo	8	8	0	283	351	Dallas*	12	4	0	479	360	
New England	8	8	0	274	289	St. Louis	8	7	1	374	428	
Baltimore	7	9	0	264	354	Philadelphia	5	11	0	233	322	
NY Jets	7	9	0	313	331	NY Giants	3	12	1	267	347	
AFC WILD CA	ARD F	PLAYO	FF: S	eattle 31,	Denver 7	7						

AFC PLAYOFFS: Seattle 27, Miami 20; Raiders 38, Pittsburgh 10

AFC CHAMPIONSHIP: Raiders 30, Seattle 14
NFC WILD CARD PLAYOFF: LA Rams 24, Dallas 17

NFC PLAYOFFS: Washington 51, LA Rams 7; San Francisco 24, Detroit 23

NFC CHAMPIONSHIP: Washington 24, San Francisco 21

SUPER BOWL XVIII: Raiders 38, Washington 9

#### 1984

						<i>7</i>						
Δ.	MERI	CAN (	CONF		NATIONAL CONFERENCE							
	W	estern	Divi	sion			W	estern	Divis	ion		
Team	W	L	Т	Pts	Opp	Team	W	L	Т	Pts	Opp	
Denver	13	3	0	353	241	San Francisco	15	1	0	475	227	
Seattle*	12	4	0	418	282	LA Rams*	10	6	0	346	316	
Raiders*	11	5	0	368	278	New Orleans	7	9	0	298	361	
Kansas City	8	8	0	314	324	Atlanta	4	12	0	281	382	
San Diego	7	9	0	394	413							
_	C	entral	Divis	ion		Central Division						
Pittsburgh	9	7	0	.387	310	Chicago	10	6	0	325	248	
Cincinnati	8	8	0	339	339	Green Bay	8	8	0	390	309	
Cleveland	5	11	0	250	297	Tampa Bay	6	10	0	335	380	
Houston	3	13	0	240	437	Detroit	4	11	1	283	408	
						Minnesota	3	13	0	276	484	
	Ea	astern	Divis	ion			E	astern	Divisi	on		
Miami	14	2	0	513	298	Washington	11	5	0	426	310	
New England	9 b	7	0	362	352	NY Giants*	9	7	0	299	301	
NY Jets	7	9	0	332	364	St. Louis	9	7	0	423	345	
Indianapolis	4	12	0	239	414	Dallas	9	7	0	308	308	
Buffalo	2	14	0	250	454	Philadelphia	6	9	1	278	320	

AFC WILD CARD PLAYOFF: Seattle 13, Raiders 7

AFC PLAYOFFS: Miami 31, Seattle 10; Pittsburgh 24, Denver 17

AFC CHAMPIONSHIP: Miami 45, Pittsburgh 28

NFC WILD CARD PLAYOFF: NY Giants 16, LA Rams 13

NFC PLAYOFFS: San Francisco 21, NY Giants 10; Chicago 23, Washington 19

NFC CHAMPIONSHIP: San Francisco 23; Chicago 0 SUPER BOWL XIX: San Francisco 38, Miami 16

Α	MERI	CAN (	CONF	ERENC	E	NATIONAL CONFERENCE						
	W	estern	Divis	sion			W	estern	Divis	ion		
Team	W	L	Т	Pts	Opp	Team	W	L	Т	Pts	Opp	
Raiders	12	4	0	354	308	LA Rams	11	5	0	340	277	
Denver	11	5	0	380	329	San Francisco*	10	6	0	411	263	
Seattle	8	8	0	349	303	New Orleans	5	11	0	294	401	
San Diego	8	8	0	467	435	Atlanta	4	12	0	282	452	
Kansas City	6	10	0	317	360							
	C	entral	Divisi	ion			C	entral l	Divisio	on		
Cleveland	8	8	0	287	294	Chicago	15	1	0	456	198	
Cincinnati	7	9	0	441	437	Green Bay	8	8	0	337	355	
Pittsburgh	7	9	0	379	355	Minnesota	7	9	0	346	359	
Houston	5	11	0	284	412	Detroit	7	9	0	307	366	
						Tampa Bay	2	14	0	294	443	
	Ea	astern	Divis	ion		Eastern Division						
Miami	12	4	0	428	320	Dallas	10	6	0	357	333	
NY Jets*	11	5	0	393	264	NY Giants*	10	6	0	399	283	
New England	11*1	5	0	362	290	Washington	10	6	0	297	312	
Indianapolis	5	11	0	320	386	Philadelphia	7	9	0	286	310	
Buffalo	2	14	0	200	381	St. Louis	5	11	0	278	414	
AFC WILD C	ARD F	LAYO	FF: No	ew Engla	and 26, N	Y Jets 14						
AEC DI AVOI	EC. M	liami a	4 ()	wolond o	1 · Nour E	England 27 Daid	250 20	١.				

AFC PLAYOFFS: Miami 24, Cleveland 21; New England 27, Raiders 20

AFC CHAMPIONSHIP: New England 31, Miami 14

NFC WILD CARD PLAYOFF: NY Giants 21, San Francisco 3 NFC PLAYOFFS: Chicago 21, NY Giants 0; LA Rams 20, Dallas 0

NFC CHAMPIONSHIP: Chicago 24, LA Rams 0 SUPER BOWL XX: Chicago 46, New England 10

#### 1986

					-	700						
Α	MER	ICAN (	CONF		NATIONAL CONFERENCE							
	W	estern/	Divi	sion			,	Wester	n Divi	sion		
Team	W	L	Т	Pts	Орр	Team	W	L	Т	Pts	Opp	
Denver	11	5	0	378	327	San Francisco	10	5	1	374	247	
Kansas City*	10	6	0	358	326	LA Rams*	10	6	0	309	267	
Seattle	10	6	0	366	293	Atlanta	7	8	1	280	280	
Raiders	8	8	0	323	346	New Orleans	7	9	0	288	287	
San Diego	4	12	0	335	396							
	С	entral	Divis	ion		Central Division						
Cleveland	12	4	0	391	310	Chicago	14	2	0	352	187	
Cincinnati	10	6	0	409	394	Minnesota	9	7	0	398	273	
Pittsburgh	6	10	0	307	336	Detroit	5	11	0	277	326	
Houston	5	11	0	274	329	Green Bay	4	12	0	254	418	
						Tampa Bay	2	14	0	239	473	
	Е	astern	Divis	ion			E	astern	Divisi	on		
New England	11	5	0	412	307	NY Giants	14	2	0	371	236	
NY Jets*	10	6	0	364	386	Washington*	12	4	0	368	296	
Miami	8	8	0	430	405	Dallas	7	9	0	346	337	
Buffalo	4	12	0	287	348	Philadelphia	5	10	1	256	312	
Indianapolis	3	13	0	229	400	St. Louis	4	11	1	218	351	

AFC WILD CARD PLAYOFF: NY Jets 35, Kansas City 15

AFC PLAYOFFS: Cleveland 23, NY Jets 20: Denver 22, New England 17

AFC CHAMPIONSHIP: Denver 23, Cleveland 10

NFC WILD CARD PLAYOFFS: Washington 19, LA Rams 7

NFC PLAYOFFS: Washington 27, Chicago 13; NY Giants 49, San Francisco 3

NFC CHAMPIONSHIP: NY Giants 17, Washington 0

SUPER BOWL XXI: NY Giants 39, Denver 20

Α	MERI	ICAN (	CONF	ERENCE	•	NATIONAL CONFERENCE							
	W	estern/	Divi	sion			,	Wester	n Divi	sion			
Team	W	L	Т	Pts	Opp	Team	W	L	Т	Pts	Opp		
Denver	10	4	1	379	288	San Francisco	13	2	0	459	253		
Seattle*	9	6	0	371	314	New Orleans*	12	3	0	422	283		
San Diego	8	7	0	253	317	LA Rams	6	9	0	317	361		
Raiders	5	10	0	301	289	Atlanta	3	12	0	205	436		
Kansas City	4	11	0	273	388								
Central Division Central Division													
Cleveland	10	5	0	390	239	Chicago	11	4	0	356	282		
Houston*	9	6	0	345	349	Minnesota*	8	7	0	336	335		
Pittsburgh	8	7	0	285	299	Green Bay	5	9	1	255	300		
Cincinnati	4	11	0	285	370	Tampa Bay	4	11	0	286	360		
						Detroit 4 11 0 269 384							
	E	astern	Divis	ion			Е	astern	Divis	ion			
Indianapolis	9	6	0	300	238	Washington	11	4	0	379	285		
New England	8	7	0	320	293	Dallas	7	8	0	340	348		
Miami	8	7	0	362	335	St. Louis	7	8	0	362	368		
Buffalo	7	8	0	270	305	Philadelphia	7	8	0	337	380		
NY Jets	6	9	0	334	360	NY Giants	6	9	0	280	312		
AFC WILD CA	ARD F	PLAYOR	FF: H	ouston 2	3, Seattle	20							
AFO DLAVOE	FO. C	N I	D 0 4   1   4	40									

AFC PLAYOFFS: Cleveland 38, Indianapolis 21; Denver 34, Houston 10

AFC CHAMPIONSHIP: Denver 38, Cleveland 33

NFC WILD CARD PLAYOFF: Minnesota 44, New Orleans 10

NFC PLAYOFFS: Minnesota 36, San Francisco 24; Washington 21, Chicago 17

NFC CHAMPIONSHIP: Washington 17, Minnesota 10 SUPER BOWL XXII: Washington 42, Denver 10

#### 1988

						700					
	AMERI	CAN (	CONF		NATIONAL CONFERENCE						
	V	ester/	n Divi	ision			W	estern	Divis	ion	
Team	W	L	Т	Pts	Opp	Team	W	L	Т	Pts	Opp
Seattle	9	7	0	339	329	San Francisco	10	6	0	369	294
Denver	8	8	0	327	352	LA Rams*	10	6	0	407	293
Raiders	7	9	0	335	369	New Orleans	10	6	0	312	283
San Diego	6	10	0	231	332	Atlanta	5	11	0	244	315
Kansas City	4	11	1	254	320						
	C	entral	Divisi	ion		Central Division					
Cincinnati	12	4	0	448	329	Chicago	12	4	0	312	215
Cleveland*	10	6	0	304	288	Minnesota*	11	5	0	406	233
Houston*	10	6	0	424	365	Tampa Bay	5	11	0	261	350
Pittsburgh	5	11	0	336	421	Detroit	4	12	0	220	313
						Green Bay	4	12	0	240	315
	Ea	astern	Divis	ion			Ea	astern D	Divisi	on	
Buffalo*	12	4	0	329	237	Philadelphia	10	6	0	379	319
Indianapolis	9	7	0	354	315	NY Giants	10	6	0	359	304
New Englan	d 9	7	0	250	284	Washington	7	9	0	345	387
NY Jets	8	7	1	372	354	Phoenix	7	9	0	344	398
Miami	6	10	0	319	380	Dallas	3	13	0	265	381

AFC WILD CARD PLAYOFF: Houston 24, Cleveland 23

AFC PLAYOFFS: Cincinnati 21, Seattle 13; Buffalo 17, Houston 10

AFC CHAMPIONSHIP: Cincinnati 21, Buffalo 10

NFC WILD CARD PLAYOFF: Minnesota 28, LA Rams 17

NFC PLAYOFFS: Chicago 20, Philadelphia 12; San Francisco 34, Minnesota 9

NFC CHAMPIONSHIP: San Francisco 28, Chicago 3 SUPER BOWL XXIII: San Francisco 20, Cincinnati 16

Α	MER	ICAN (	CONF	ERENCE	Ē	NATIONAL CONFERENCE					
	W	esterr/	Divi	sion			,	Wester	n Divi	sion	
Team	W	L	Т	Pts	Opp	Team	W	L	Т	Pts	Орр
Denver	11	5	0	362	226	San Francisco	14	2	0	442	253
Kansas City	8	7	1	318	286	LA Rams*	11	5	0	426	344
Raiders	8	8	0	315	286	New Orleans	9	7	0	386	301
Seattle	7	9	0	241	327	Atlanta	3	13	0	279	437
San Diego	6	10	0	266	290						
	С	entral	Divis	ion			C	entral l	Divisio	on	
Cleveland	9	6	1	334	254	Minnesota	10	6	0	351	275
Houston*	9	7	0	365	412	Green Bay	10	6	0	362	356
Pittsburgh*	9	7	0	265	326	Detroit	7	9	0	312	364
Cincinnati	8	8	0	404	285	Chicago	6	10	0	358	377
						Tampa Bay	5	11	0	320	419
	E	astern	Divis	ion			E	astern	Divisi	on	
Buffalo	9	7	0	409	317	NY Giants	12	4	0	348	252
Indianapolis	8	8	0	298	301	Philadelphia*	11	5	0	342	274
Miami	8	8	0	331	379	Washington	10	6	0	386	308
New England	5	11	0	297	391	Phoenix	5	11	0	258	377
NY Jets	4	12	0	253	411	Dallas	1	15	0	204	393
AFC WILD CARD PLAYOFF: Pittsburgh 26, Houston 23 (OT)											

AFC PLAYOFFS: Cleveland 34, Buffalo 30; Denver 24, Pittsburgh 23

AFC CHAMPIONSHIP: Denver 37, Cleveland 21

NFC WILD CARD PLAYOFF: L.A. Rams 21, Philadelphia 7

NFC PLAYOFFS: LA Rams 19, NY Giants 13; San Francisco 41, Minnesota 13

NFC CHAMPIONSHIP: San Francisco 30, LA Rams 3 SUPER BOWL XXIV: San Francisco 55, Denver 10

1	9	9	0
---	---	---	---

	Al		CAN (		FERENCE		NATIONAL CONFERENCE Western Division					
	Team	w	L	Т	Pts	Орр	Team	W	L	T	Pts	Орр
	Raiders	12	4	0	337	268	San Francisco	14	2	0	353	239
	Kansas City*	11	5	0	369	257	New Orleans*	8	8	0	274	275
	Seattle	9	7	0	306	286	LA Rams	5	11	0	345	412
	San Diego	6	10	0	315	281	Atlanta	5	11	0	348	365
	Denver	5	11	0	331	374						
		C	entral	Divi	sion			С	entral [	Divisio	on	
	Cincinnati	9	7	0	360	352	Chicago	11	5	0	348	280
	Houston*	9	7	0	405	307	Tampa Bay	6	10	0	264	367
	Pittsburgh	9	7	0	292	240	Detroit	6	10	0	373	413
	Cleveland	3	13	0	228	462	Green Bay	6	10	0	271	347
							Minnesota	6	10	0	351	326
		Ea	astern	Divi	sion			Е	astern	Divisi	on	
	Buffalo	13	3	0	428	263	NY Giants	13	3	0	335	211
	Miami*	12	4	0	336	242	Philadelphia*	10	6	0	396	299
	Indianapolis	7	9	0	281	353	Washington*	10	6	0	381	301
	NY Jets	6	10	0	295	345	Dallas	7	9	0	244	308
	New England	1	15	0	181	446	Phoenix	5	11	0	268	396
AFC WILD CARD PLAYOFFS: Miami 17 Kansas City 16:								ti 41	Houstor	า 14		

AFC WILD CARD PLAYOFFS: Miami 17, Kansas City 16; Cincinnati 41, Houston 14

AFC PLAYOFFS: Buffalo 44, Miami 34; Raiders 20, Cincinnati 10

AFC CHAMPIONSHIP: Buffalo 51, Raiders 3

NFC WILD CARD PLAYOFFS: Washington 20, Philadelphia 6; Chicago 16, New Orleans 6

NFC PLAYOFFS: San Francisco 28, Washington 10; NY Giants 31, Chicago 3

NFC CHAMPIONSHIP: NY Giants 15, San Francisco 13

SUPER BOWL XXV: NY Giants 20, Buffalo 19

						-						
	Al	MER	ICAN (	CONF		NATIONAL CONFERENCE						
		V	estern/	Divi	sion			,	Wester	n Divi	sion	
	Team	W	L	Т	Pts	Opp	Team	W	L	Т	Pts	Орр
	Denver	12	4	0	304	235	New Orleans	12	4	0	339	295
	Kansas City*	10	6	0	322	252	Atlanta*	10	6	0	361	338
	Raiders*	9	7	0	298	297	San Francisco	10	6	0	393	239
	Seattle	7	9	0	276	261	LA Rams	3	13	0	234	390
	San Diego	4	12	0	274							
San Diego 4 12 0 274 342  Central Division Central Division												
	Houston	11	5	0	386	251	Detroit	12	4	0	339	295
	Pittsburgh	7	9	0	292	344	Chicago*	11	5	0	299	269
	Cleveland	6	10	0	293	298	Minnesota	8	8	0	301	306
	Cincinnati	3	13	0	.263	435	Green Bay	4	12	0	273	313
							Tampa Bay	3	13	0	199	365
		Е	astern	Divis	sion			E	astern	Divisi	on	
	Buffalo	13	3	0	458	318	Washington	14	2	0	485	244
	NY Jets*	8	8	0	314	293	Dallas*	11	5	0	342	310
	Miami	8	8	0	343	349	Philadelphia	10	6	0	285	244
	New England	6	10	0	211	305	NY Giants	8	8	0	281	297
	Indianapolis	1	15	0	143	381	Phoenix	4	12	0	196	344
	AFC WILD CA	ARD F	PLAYO	FFS:	Kansas C	ity 10,	Raiders 6; Housto	n 17,	NY Jet	s 10		
			_									

AFC PLAYOFFS: Denver 26, Houston 24; Buffalo 37, Kansas 14

AFC CHAMPIONSHIP: Buffalo 10, Denver 7

NFC WILD CARD PLAYOFFS: Atlanta 27, New Orleans 20; Dallas 17, Chicago 13

NFC PLAYOFFS: Washington 24, Atlanta 7; Detroit 38, Dallas 6

NFC CHAMPIONSHIP: Washington 31, Detroit 10 SUPER BOWL XXVI: Washington 37, Buffalo 24

i.	0	O	~
	~	7	4

Α		ICAN C Vestern		FERENCE ision		NATIONAL CONFERENCE Western Division					
Team	W	L	Т	Pts	Opp	Team	W	L	Т	Pts	Орр
San Diego	11	5	0	335	241	San Francisco	14	2	0	431	236
Kansas City*	10	6	0	348	282	New Orleans*	12	4	0	330	202
Denver	8	8	0	262	329	Atlanta	6	10	0	327	414
Raiders	7	9	0	249	281	LA Rams	6	10	0	313	383
Seattle	2	14	0	140	312						
	C	entral	Divis	sion			C	entral l	Divisio	on	
Pittsburgh	11	5	0	299	225	Minnesota	11	5	0	374	249
Houston*	10	6	0	352	258	Green Bay	9	7	0	276	296
Cleveland	7	9	0	272	275	Detroit	5	11	0	267	365
Cincinnati	5	11	0	274	364	Chicago	5	11	0	295	361
						Tampa Bay	5	11	0	273	332
	Е	astern	Divi	sion		Eastern Division					
Miami	11	5	0	340	281	Dallas	13	3	0	409	243
Buffalo*	11	5	0	381	283	Philadelphia*	11	5	0	354	245
Indianapolis	9	7	0	216	302	Washington*	9	7	0	300	255
NY Jets	4	12	0	220	315	NY Giants	6	10	0	306	367
New England	2	14	0	205	363	Phoenix	4	12	0	243	332
AEC WILD CARD PLAYOFES: San Diego 17 Kansas City 0: Buffalo 41 Hou										OT)	

AFC WILD CARD PLAYOFFS: San Diego 17, Kansas City 0; Buffalo 41, Houston 38 (OT)

AFC PLAYOFFS: Buffalo 24, Pittsburgh 3; Miami 31, San Diego 0

AFC CHAMPIONSHIP:Buffalo 29, Miami 10

NFC WILD CARD PLAYOFFS: Washington 24, Minnesota 7; Philadelphia 36, New Orleans 20

NFC PLAYOFFS: San Francisco 20, Washington 13; Dallas 34, Philadelphia 10.

NFC CHAMPIONSHIP: Dallas 30, San Francisco 20

SUPER BOWL XXVII: Dallas 52, Buffalo 17

Α	MER	ICAN (	CON	<b>FERENCE</b>		NATIONAL CONFERENCE							
	٧	Vesterr	n Div	ision				Wester	n Divi	sion			
Team	W	L	Т	Pts	Opp	Team	W	L	Т	Pts	Opp		
Kansas City	11	5	0	328	291	San Francisco	10	6	0	473	295		
Raiders*	10	6	0	306	326	New Orleans	8	8	0	317	343		
Denver*	9	7	0	373	284	Atlanta	6	10	0	316	385		
San Diego	8	8	0	322	290	LA Rams	5	11	0	221	367		
Seattle	6	10	0	280	314								
Central Division Central Division													
Houston	12	4	0	368	238	Detroit	10	6	0	298	292		
Pittsburgh*	9	7	0	308	281	Minnesota*	9	7	0	277	290		
Cleveland	7	9	0	304	307	Green Bay*	9	7	0	340	282		
Cincinnati	3	13	0	187	319	Chicago	7	9	0	234	230		
						Tampa Bay	5	11	0	237	376		
	Е	astern	Divi	sion			Е	astern	Divis	ion			
Buffalo	12	4	0	329	242	Dallas	12	4	0	376	229		
Miami	9	7	0	349	351	NY Giants*	11	5	0	288	205		
NY Jets	8	8	0	270	247	Philadelphia	8	8	0	293	315		
New England	1 5	11	0	238	286	Phoenix	7	9	0	326	269		
Indianapolis	4	12	0	189	378	Washington	4	12	0	230	345		
AFC WILD C	ARD	PLAYO	FFS:	Raiders 4	2, Den	ver 24; Kansas Cit	y 27,	Pittsbur	gh 24	(OT)			
	FC WILD CARD PLAYOFFS: Raiders 42, Denver 24; Kansas City 27, Pittsburgh 24 (OT) FC PLAYOFFS: Buffalo 29, Raiders 23: Kansas City 28, Houston 20												

AFC PLAYOFFS: **Buffalo 29, Raiders 23**; Kansas City 28, Houston 20

AFC CHAMPIONSHIP: Buffalo 30, Kansas City 13

NFC WILD CARD PLAYOFFS: Green Bay 28, Detroit 24; NY Giants 17, Minnesota 10

NFC PLAYOFFS: San Francisco 44, NY Giants 3; Dallas 27, Green Bay 17

NFC CHAMPIONSHIP: Dallas 38, San Francisco 21 SUPER BOWL XXVIII: Dallas 30, Buffalo 13

#### 1994

						<i></i>					
Α	MER	ICAN (	CONF	ERENCI	Ε		NAT	ONAL	CONF	FERENC	E
	W	estern/	Divi	sion		Western Division					
Team	W	L	Т	Pts	Opp	Team	W	L	Т	Pts	Орр
San Diego	11	5	0	381	306	San Francisco	13	3	0	505	296
Kansas City*	9	7	0	319	298	New Orleans	7	9	0	348	407
Raiders	9	7	0	303	327	Atlanta	7	9	0	317	385
Denver	7	9	0	347	396	LA Rams	4	12	0	286	365
Seattle	6	10	0	287	323						
	С	entral	Divis	ion				Centra	I Divis	ion	
Pittsburgh	12	4	0	316	234	Minnesota	10	6	0	356	314
Cleveland*	11	5	0	340	204	Green Bay*	9	7	0	382	287
Cincinnati	3	13	0	276	406	Detroit*	9	7	0	357	342
Houston	2	14	0	226	352	Chicago*	9	7	0	271	307
						Tampa Bay	6	10	0	251	351
	E	astern	Divis	ion		Eastern Division					
Miami	10	6	0	389	327	Dallas	12	4	0	414	248
New England	*10	6	0	351	312	NY Giants	9	7	0	279	305
Indianapolis	8	8	0	307	320	Arizona	8	8	0	235	267
Buffalo .	7	9	0	340	356	Philadelphia	7	9	0	308	308
NY Jets	6	10	0	264	320	Washington	3	13	0	320	412

AFC WILD CARD PLAYOFFS: Miami 27, Kansas City, 17; Cleveland 20, New England 13

AFC PLAYOFFS: Pittsburgh 29, Cleveland 9; San Diego 22, Miami 21

AFC CHAMPIONSHIP: San Diego 17, Pittsburgh 13

NFC WILD CARD PLAYOFFS: Green Bay 16, Detroit 12; Chicago 35, Minnesota 18

NFC PLAYOFFS: San Francisco 44, Chicago 15; Dallas 35, Green Bay 9

NFC CHAMPIONSHIP: San Francisco 38, Dallas 28 SUPER BOWL XXIX: San Francisco 49, San Diego 26

Α	MER	ICAN (	CON	FERENCE			NAT	ONAL	CONF	ERENC	E
	W	esterr/	ı Div	ision			,	Wester	n Divi	sion	
Team	W	L	Т	Pts	Opp	Team	W	L	Т	Pts	Opp
Kansas City	13	3	0	358	241	San Francisco	11	5	0	457	258
San Diego*	9	7	0	321	323	Atlanta*	9	7	0	362	349
Raiders	8	8	0	348	332	New Orleans	7	9	0	319	348
Seattle	8	8	0	363	366	St. Louis	7	9	0	309	418
Denver	8	8	0	388	345	Carolina	7	9	0	289	325
	С	entral	Divis	sion				Centra	I Divis	ion	
Pittsburgh	11	5	0	407	327	Green Bay	11	5	0	404	314
Cincinnati	7	9	0	349	374	Detroit*	10	6	0	436	336
Houston	7	9	0	348	324	Chicago	9	7	0	392	366
Cleveland	5	11	0	289	356	Minnesota	8	8	0	412	385
Jacksonville	4	12	0	275	404	Tampa Bay	7	9	0	238	335
	E	astern	Divi	sion				Easteri	n Divis	sion	
Buffalo	10	6	0	350	335	Dallas	12	4	0	435	291
Indianapolis*	9	7	0	331	316	Philadelphia*	10	6	0	318	338
Miami*	9	7	0	398	332	Washington	6	10	0	326	359
New England	6	10	0	294	377	NY Giants	5	11	0	300	340
NY Jets	3	13	0	233	384	Arizona	4	12	0	275	422
AFC WILD CA	ARD F		FFS.	Buffalo 37	Miam	i 22. Indiananolis 3	5 Sar	Diego	20		

AFC WILD CARD PLAYOFFS: Buffalo 37, Miami 22; Indianapolis 35, San Diego 20

AFC PLAYOFFS: Pittsburgh 40, Buffalo 21; Indianapolis 10, Kansas City 7

AFC CHAMPIONSHIP: Pittsburgh 20, Indianapolis 16

NFC WILD CARD PLAYOFFS: Philadelphia 58, Detroit 37; Green Bay 37, Atlanta 20

NFC PLAYOFFS: Green Bay 27, San Francisco 17; Dallas 30, Philadelphia 11

NFC CHAMPIONSHIP: Dallas 30, Green Bay 27 SUPER BOWL XXX: Dallas 27, Pittsburgh 17

-	-	-
Y	v	0

Α		ICAN ( /esterr		ERENC sion	E	NATIONAL CONFERENCE Western Division					E
Team	W	L	Т	Pts	Орр	Team	W	L	T	Pts	Орр
Denver	13	3	0	391	275	Carolina	12	4	0	367	218
Kansas City	9	7	0	297	300	San Francisco*	12	4	0	398	257
San Diego	8	8	0	310	376	St. Louis	6	10	0	303	409
Raiders	7	9	0	340	293	Atlanta	3	13	0	309	461
Seattle	7	9	0	317	376	New Orleans	3	13	0	229	339
	С	entral	Divis	ion			С	entral	Divisio	on	
Pittsburgh	10	6	0	344	257	Green Bay	13	3	0	456	210
Jacksonville*	9	7	0	325	335	Minnesota*	9	7	0	298	315
Cincinnati	8	8	0	372	369	Chicago	7	9	0	283	305
Houston	8	8	0	345	319	Tampa Bay	6	10	0	221	293
Baltimore	4	10	0	371	441	Detroit	5	11	0	302	368
	Е	astern	Divis	ion			E	astern	Divisi	on	
New England	111	5	0	418	313	Dallas	10	6	0	286	250
Buffalo*	10	6	0	319	266	Philadelphia*	10	6	0	363	341
Indianapolis*	9	7	0	317	334	Washington	9	7	0	364	312
Miami	8	8	0	339	325	Arizona	7	9	0	300	397
NY Jets	_ 1	15	0	279	454	NY Giants	6	10	0	242	297

AFC WILD CARD PLAYOFFS: Jacksonville 30, Buffalo 27; Pittsburgh 42, Indianapolis 14

AFC PLAYOFFS: Jacksonville 30, Denver 27; New England 28, Pittsburgh 3

AFC CHAMPIONSHIP: New England 20, Jacksonville 6

NFC WILD CARD PLAYOFFS: Dallas 40, Minnesota 15; San Francisco 14, Philadelphia 0

NFC PLAYOFFS: Green Bay 35, San Francisco 14; Carolina 26, Dallas 17

NFC CHAMPIONSHIP: Green Bay 30, Carolina 13 SUPER BOWL XXXI: Green Bay 35, New England 21

					-						
Α	MER	ICAN (	CONF	ERENCE	Ē		NAT	IONAL (	CON	FERENC	E
	W	estern/	Divis	sion				Westerr	n Div	ision	
Team	W	L	Т	Pts	Opp	Team	W	L	Т	Pts	Opp
Kansas City	13	3	0	375	272	San Francisco	13	3	0	375	265
Denver*	12	4	0	472	287	Carolina	7	9	0	265	314
Seattle	8	8	0	365	362	Atlanta	7	9	0	320	361
Raiders	4	12	0	324	419	New Orleans	6	10	0	237	327
San Diego	4	12	0	266	425	St. Louis	5	11	0	299	359
	С	entral	Divisi	ion				Central	Divis	sion	
Pittsburgh	11	5	0	372	307	Green Bay	13	3	0	422	282
Jacksonville*	11	5	0	394	318	Tampa Bay*	10	6	0	299	263
Tennessee	8	8	0	333	310	Detroit*	9	7	0	379	306
Cincinnati	7	9	0	355	405	Minnesota*	9	7	0	354	359
Baltimore	6	9	1	326	345	Chicago	4	12	0	263	421
	E	astern	Divis	ion			Е	astern D	)ivisi	on	
New England	10	6	0	369	289	NY Giants	10	5	1	307	265
Miami*	9	7	0	339	327	Washington	8	7	1	327	289
NY Jets	9	7	0	348	287	Philadelphia	6	9	1	317	372
Buffalo	6	10	0	255	367	Dallas	6	10	0	304	314
Indianapolis	3	13	0	313	401	Arizona	4	12	0	283	379
				_							

AFC WILD CARD PLAYOFFS: Denver 42, Jacksonville 17; New England 17, Miami 3

AFC PLAYOFFS: Pittsburgh 7, New England 6; Denver 14, Kansas City 10

AFC CHAMPIONSHIP: Denver 24, Plttsburgh 21

NFC WILD CARD PLAYOFFS: Minnesota 23, NY Giants 22; Tampa Bay 20, Detroit 10

NFC PLAYOFFS: Green Bay 21, Tampa Bay 7; San Francisco 38, Minnesota 22

NFC CHAMPIONSHIP: Green Bay 23, San Francisco 10

SUPER BOWL XXXII: Denver 31, Green Bay 24

1998	
------	--

A		CAN (		FERENCE		NATIONAL CONFERENCE Western Division						
Team	W	L	Т	Pts	Opp	Team	W	L	Т	Pts	Opp	
Denver	14	2	0	501	309	Atlanta	14	2	0	442	289	
Raiders	8	8	0	288	356	San Francisco*	12	4	0	479	328	
Seattle	8	8	0	372	310	New Orleans	6	10	0	305	359	
Kansas City	7	9	0	327	363	Carolina	4	12	0	336	413	
San Diego	5	11	0	241	342	St. Louis	4	12	0	285	378	
	C	entral	Divi	sion		Central Division						
Jacksonville	11	5	0	392	338	Minnesota	15	1	0	556	296	
Tennessee	8	8	0	330	320	Green Bay*	11	5	0	408	319	
Pittsburgh	7	9	0	263	303	Tampa Bay	8	8	0	314	295	
Baltimore	6	10	0	269	335	Detroit	5	11	0	306	378	
Cincinnati	3	13	0	268	452	Chicago	4	12	0	276	368	
	Ea	astern	Divi	sion			Eastern Division					
NY Jets	12	4	0	416	266	Dallas	10	6	0	381	275	
Miami*	10	6	0	321	265	Arizona*	9	7	0	325	378	
Buffalo*	10	6	0	400	333	NY Giants	8	8	0	287	309	
New England	d* 9	7	0	337	329	Washington	6	10	0	319	421	
Indianapolis	3	13	0	310	444	Philadelphia	3	13	0	161	344	
VEC MILD C	ADD D		EEQ.	Miami 24	Duffolo	17: Jacksonville 9	= NIO	w Engl	nd 10	١		

AFC WILD CARD PLAYOFFS: Miami 24, Buffalo 17; Jacksonville 25, New England 10

AFC PLAYOFFS: Denver 38, Miami 3; NY Jets 34, Jacksonville 24

AFC CHAMPIONSHIP: Denver 23, NY Jets 10

NFC WILD CARD PLAYOFFS: Arizona 20, Dallas 7; San Francisco 30, Green Bay 27

NFC PLAYOFFS: Atlanta 20, San Francisco 18; Minnesota 41, Arizona 21

NFC CHAMPIONSHIP: Atlanta 30, Minnesota 27 (OT)

SUPER BOWL XXXIII: Denver 34, Atlanta 19

						777					
	AMERI	CAN (	CONI	FERENCE	•		NATI	ONAL	CONF	ERENC	E
	W	estern	n Divi	ision			,	Wester	n Divi	sion	
Team	W	L	Т	Pts	Opp	Team	W	L	Т	Pts	Орр
Seattle	9	7	0	338	298	St. Louis	13	3	0	442	289
Kansas City	9	7	0	390	322	Carolina	8	8	0	421	381
Raiders	8	8	0	390	329	Atlanta	5	11	0	285	380
San Diego	8	8	0	269	316	San Francisco	4	12	0	295	453
Denver	6	10	0	314	318	New Orleans	3	13	0	260	434
	C	entral	Divis	ion			C	entral [	Divisio	on	
Jacksonville	14	2	0	396	217	Tampa Bay	11	5	0	270	235
Tennessee*	13	3	0	392	324	Minnesota*	10	6	0	399	335
Baltimore	8	8	0	324	277	Detroit*	8	8	0	322	323
Pittsburgh	6	10	0	317	320	Green Bay	8	8	0	357	341
Cincinnati	4	12	0	283	460	Chicago	6	10	0	272	341
Cleveland	2	14	0	217	437						
	E	astern	Divis	sion			Ea	astern	Divisi	on	
Indianapolis	13	3	0	423	333	Washington	10	6	0	443	377
Buffalo*	11	5	0	320	229	Dallas*	8	8	8	352	276
Miami*	9	7	0	326	336	NY Giants	7	9	0	299	358
NY Jets	8	8	0	308	309	Arizona	6	10	0	245	382
New Englan	d 8	8	0	299	284	Philadelphia	5	11	0	272	357
AFC WILD C	ARD F	PLAYO	FFS:	Tennesse	e 22, Bu	ffalo 16; Miami 20	, Seat	tle 17			

AFC WILD CARD PLAYOFFS: Tennessee 22, Buffalo 16; Miami 20, Seattle AFC PLAYOFFS: Jacksonville 62, Miami 7; Tennessee 19, Indianapolis 16

AFC CHAMPIONSHIP: Tennessee 33, Jacksonville 14

NFC WILD CARD PLAYOFFS: Washington 27, Detroit 13; Minnesota 27, Dallas 10

NFC PLAYOFFS: St. Louis 49, Minnesota 37; Tampa Bay 13, Washington 13 NFC CHAMPIONSHIP: St. Louis 11, Tampa Bay 6

SUPER BOWL XXXIII: St. Louis 23, Tennessee 16

#### 2000

					_						
Α	MER	ICAN (	CON	FERENCE			NATI	ONAL	CONF	ERENC	E
	٧	Vestern	ı Div	ision			,	Wester	n Divi	sion	
Team	W	L	Т	Pts	Opp	Team	W	L	Т	Pts	Opp
Raiders	12	4	0	479	299	New Orleans	10	6	0	354	305
Denver*	11	5	0	485	369	St. Louis*	10	6	0	540	471
Kansas City	7	9	0	355	354	Carolina	7	9	0	310	310
Seattle	6	10	0	320	405	San Francisco	6	10	0	388	422
San Diego	1	15	0	269	440	Atlanta	4	12	0	252	413
	C	entral	Divis	sion			C	entral l	Divisio	on	
Tennessee	13	3	0	346	191	Minnesota	11	5	0	397	371
Baltimore*	12	4	0	333	165	Tampa Bay*	10	6	0	388	269
Pittsburgh	9	7	0	321	255	Green Bay	9	7	0	353	323
Jacksonville	7	9	0	367	327	Detroit	9	7	0	307	307
Cincinnati	4	12	0	185	359	Chicago	5	11	0	216	355
Cleveland	3	13	0	161	419						
	Е	astern	Divi	sion			Ea	astern	Divisi	on	
Miami	11	5	0	323	226	NY Giants	12	4	0	328	246
Indianapolis*	10	6	0	429	326	Philadelphia*	11	5	0	351	245
NY Jets	9	7	0	321	321	Washington	8	8	0	281	269
Buffalo	8	8	0	315	350	Dallas	5	11	0	294	361
New England	1 5	11	0	276	338	Arizona	3	13	0	210	443
AFC WILD CA	ARD I	PI AYOI	FFS:	<b>Baltimore</b>	21 Den	ver 3: Miami 23	Indian	anolis :	17(OT)	١	

AFC WILD CARD PLAYOFFS: Baltimore 21, Denver 3; Miami 23, Indianapolis 17(OT)

AFC PLAYOFFS: Raiders 27, Miami 0; Baltimore 24, Tennessee 10

AFC CHAMPIONSHIP: Baltimore 16, Raiders 3

NFC WILD CARD PLAYOFFS: New Orleans 31, St. Louis 28; Philadelphia 21, Tampa Bay 3

NFC PLAYOFFS: Minnesota 34, New Orleans 16; NY Giants 20, Philadelphia 10

NFC CHAMPIONSHIP: NY Giants 41, Minnesota 0 SUPER BOWL XXXV: Baltimore 34, NY Giants 7

					-	<b>UU</b> I					
	<b>AMERI</b>	CAN (	CON	ERENC	E	NATIONAL CONFERENCE					
	W	esterr	n Divi	sion			1	Wester	n Divi	sion	
Team	W	L	Т	Pts	Opp	Team	W	L	Т	Pts	Opp
Raiders	10	6	0	399	327	St. Louis	14	2	0	503	273
Seattle	9	7	0	301	324	San Francisco*	12	4	0	409	282
Denver	8	8	0	340	339	New Orleans	7	9	0	333	409
Kansas City	6	10	0	320	344	Atlanta	7	9	0	291	377
San Diego	5	11	0	332	321	Carolina	1	15	0	253	410
	C	entral	Divis	ion			C	entral [	Divisio	n	
Pittsburgh	13	3	0	352	212	Chicago	13	3	0	338	203
Baltimore*	10	6	0	303	265	Green Bay*	12	4	0	390	266
Cleveland	7	9	0	285	319	Tampa Bay*	9	7	0	324	280
Tennessee	7	9	0	336	388	Minnesota	5	11	0	290	390
Jacksonville	6	10	0	294	286	Detroit	2	14	0	270	424
Cincinnati	6	10	0	226	309						
	Ea	astern	Divis	sion			Ea	astern	Divisi	on	
New Englar	nd 11	5	0	371	272	Philadelphia	11	5	0	343	208
Miami*	11	5	0	344	290	Washington	8	8	0	256	303
NY Jets*	10	6	0	308	295	NY Giants	7	9	0	294	321
Indianapolis	6	10	0	413	486	Arizona	7	9	0	295	343
Buffalo	3	13	0	265	420	Dallas	5	11	0	246	338

AFC WILD CARD PLAYOFFS: Raiders 38, NY Jets 24; Baltimore 20, Miami 3 AFC PLAYOFFS: New England 16, Raiders 13 (OT); Pittsburgh 27, Baltimore 10

AFC CHAMPIONSHIP: New England 24, Pittsburgh 17

NFC WILD CARD PLAYOFFS: Philadelphia 31, Tampa Bay 9; Green Bay 25, San Francisco 15

NFC PLAYOFFS: Philadelphia 33, Chicago 19; St. Louis 45, Green Bay 17

NFC CHAMPIONSHIP: St. Louis 29, Philadelphia 24 SUPER BOWL XXXVI: New England 20, St. Louis 17

-			•
4	v	v	4

					_						_	
A	MERI	CAN	CON	FERENCE	N/			NATIONAL CONFERENCE				
	W	estern	Div	ision				Westeri	n Div	rision		
Team	W	L	Т	Pts	Орр	Team	W	L	Т	Pts	Opp	
Raiders	11	5	0	450	304	San Francisco	10	6	0	367	351	
Denver	9	7	0	392	344	St. Louis	7	9	0	316	369	
San Diego	8	8	0	333	367	Seattle	7	9	0	355	369	
Kansas City	8	8	0	467	399	Arizona	5	11	0	262	417	
	Ea	astern	Divi	sion			E	astern [	Divisi	ion		
NY Jets	9	7	0	359	336	Philadelphia	12	4	0	415	241	
New England	9	7	0	381	346	NY Giants*	10	6	0	320	279	
Miami	9	7	0	378	301	Washington	7	9	0	307	365	
Buffalo	8	8	0	379	397	Dallas	5	11	0	217	329	
	No	ortheri	n Div	/ision			N	orthern	Div	ision		
Pittsburgh	10	5	1	390	345	Green Bay	12	4	0	398	328	
Cleveland*	9	7	0	344	320	Minnesota	6	10	0	390	442	
Baltimore	7	9	0	316	354	Chicago	4	12	0	281	379	
Cincinnati	2	14	0	279	456	Detroit	3	13	0	306	451	
	So	outher	n Div	vision			S	outhern	Div	rision		
Tennessee	11	5	0	367	324	Tampa Bay	12	4	0	346	196	
Indianapolis*	10	6	0	349	313	Atlanta*	9	6	1	402	314	
Jacksonville	6	10	0	328	315	New Orleans	9	7	0	432	388	
Houston	4	12	0	213	356	Carolina	7	9	0	258	302	
AFC WILD C	ARD P	OYA I	FFS:	NY Jets 41	India	anapolis 0: Pittsburg	ah 36	Clevela	nd 3	3		

AFC WILD CARD PLAYOFFS: NY Jets 41, Indianapolis 0; Pittsburgh 36, Cleveland 33

AFC PLAYOFFS: Tennessee 34, Pittsburgh 31; Raiders 30, NY Jets 10

AFC CHAMPIONSHIP: Raiders 41, Tennessee 24

NFC WILD CARD PLAYOFFS: Atlanta 27, Green Bay 7; San Francisco 39, NY Giants 38

NFC PLAYOFFS: Philadelphia 20, Atlanta 6; Tampa Bay 31, San Francisco 6

NFC CHAMPIONSHIP: Tampa Bay 27, Philadelphia 10

SUPER BOWL XXXVII: Tampa Bay 48, Raiders 21

						_						
	Α	MER	ICAN (	CONF	ERENCE	•		NAT	IONAL	CONF	FERENC	E
	Western Division							Western Division				
	Team	W	L	Т	Pts	Opp	Team	W	L	Т	Pts	Opp
	Kansas City	13	3	0	484	332	St. Louis	12	4	0	447	328
	Denver*	10	6	0	381	301	Seattle*	10	6	0	404	327
	Raiders	4	12	0	270	379	San Francisco	7	9	0	384	337
	San Diego	4	12	0	313	441	Arizona	4	12	0	225	452
Eastern Division Eastern Division												
	New England	14	2	0	348	238	Philadelphia	12	4	0	374	287
	Miami	10	6	0	311	261	Dallas*	10	6	0	289	260
	Buffalo	6	10	0	243	279	Washington	5	11	0	287	372
	NY Jets	6	10	0	283	299	NY Giants	4	12	0	243	387
		N	lorther	n Div	ision			N	orthern	Divi	sion	
	Baltimore	10	6	0	391	281	Green Bay	10	6	0	442	307
	Cincinnati	8	8	0	346	384	Minnesota	9	7	0	416	353
	Pittsburgh	6	10	0	300	327	Chicago	7	9	0	283	346
	Cleveland	5	11	0	254	322	Detroit	5	11	0	270	379
		S	outher	n Div	ision			So	uthern	Divis	sion	
	Indianapolis	12	4	0	447	336	Carolina	11	5	0	325	304
	Tennessee*	12	4	0	435	324	New Orleans	8	8	0	340	326
	Jacksonville	5	11	0	276	331	Tampa Bay	7	9	0	301	264
	Houston	5	11	0	255	380	Atlanta	5	11	0	299	422

AFC WILD CARD PLAYOFFS: Tennessee 20, Baltimore 17; Indianapolis 41, Denver 10

AFC PLAYOFFS: New England 17, Tennessee 14; Indianapolis 38, Kansas City 31

AFC CHAMPIONSHIP: New England 24, Indianapolis 14

NFC WILD CARD PLAYOFFS: Carolina 29, Dallas 10; Green Bay 33, Seattle 27 NFC PLAYOFFS: Carolina 29, St. Louis 23; Philadelphia 20, Green Bay 17

NFC CHAMPIONSHIP: Carolina 14, Philadelphia 3 SUPER BOWL XXXVIII: New England 32, Carolina 29

#### 2004

Α	MER	ICAN (	CONF	ERENCI	Ε		NAT	ONAL	CONF	ERENC	E
Western Division							Western Division				
Team	W	L	Т	Pts	Opp	Team	W	L	Т	Pts	Орр
San Diego	12	4	0	446	313	Seattle	9	7	0	371	373
Denver*	10	6	0	381	304	St. Louis*	8	8	0	319	392
Kansas City	7	9	0	483	435	Arizona	6	10	0	284	322
Raiders	5	11	0	320	442	San Francisco	2	14	0	259	452
	Е	astern	Divis	ion			E	astern	Divisi	on	
New England	114	2	0	437	260	Philadelphia	13	3	0	386	260
NY Jets*	10	6	0	333	261	NY Giants	6	10	0	303	347
Buffalo	9	7	0	395	284	Dallas	6	10	0	293	405
Miami	4	12	0	275	354	Washington	6	10	0	240	265
	N	orther	n Divi	ision			N	Northern Division			
Pittsburgh	15	1	0	372	251	Green Bay	10	6	0	424	380
Baltimore	9	7	0	317	268	Minnesota*	8	8	0	405	395
Cincinnati	8	8	0	374	372	Detroit	6	10	0	296	350
Cleveland	4	12	0	276	390	Chicago	5	11	0	231	331
	S	outher	n Div	ision			S	outher	n Divi	sion	
Indianapolis	12	4	0	522	351	Atlanta	11	5	0	340	337
Jacksonville	9	7	0	261	280	New Orleans	8	8	0	348	405
Houston	7	9	0	309	339	Carolina	7	9	0	355	339
Tennessee	5	11	0	344	439	Tampa Bay	5	11	0	301	304
4 E O 14 / II D O		1 41/0			1.1.00	0 0 17 (0	T\ 1	P	11 40	D .	0.4

AFC WILD CARD PLAYOFFS: New York Jets 20, San Diego 17 (OT); Indianapolis 49, Denver 24

AFC PLAYOFFS: Pittsburgh 20, New York Jets 17 (OT); New England 20, Indianapolis 3

AFC CHAMPIONSHIP: New England 41, Pittsburgh 27

NFC WILD CARD PLAYOFFS: St. Louis 27, Seattle 20; Minnesota 31, Green Bay 17

NFC PLAYOFFS: Atlanta 47, St. Louis 17; Philadelphia 27, Minnesota 14

NFC CHAMPIONSHIP: Philadelphia 27, Atlanta 10 SUPER BOWL XXXIX: New England 24, Philadelphia 21

Δ.	MER	ICAN (	CONF	ERENCI	E		NATI	ONAL	CONF	ERENC	E
	Western Division							Western Division			
Team	W	L	Т	Pts	Орр	Team	W	L	Т	Pts	Орр
Denver	13	3	0	395	258	Seattle	13	3	0	452	271
Kansas City	10	6	0	403	325	St. Louis	6	10	0	363	429
San Diego	9	7	0	418	312	Arizona	5	11	0	311	387
Raiders	4	12	0	290	383	San Francisco	4	12	0	239	428
Eastern Division							Ea	astern	Divisi	on	
New England	10	6	0	379	338	NY Giants	11	5	0	422	314
Miami	9	7	0	318	317	Washington*	10	6	0	359	293
Buffalo	5	11	0	271	367	Dallas	9	7	0	325	308
NY Jets	4	12	0	240	355	Philadelphia	6	10	0	310	388
		orther	n Div	ision			Northern Division				
Cincinnati	11	5	0	421	350	Chicago	11	5	0	260	202
Pittsburgh	11	5	0	389	258	Minnesota	9	7	0	306	344
Baltimore	6	10	0	265	299	Detroit	5	11	0	254	345
Cleveland	6	10	0	232	301	Green Bay	4	12	0	298	344
	S	outher	n Div	ision			S	outher	n Divi	sion	
Indianapolis	14	2	0	439	247	Tampa Bay	11	5	0	300	274
Jacksonville*	12	4	0	361	269	Carolina*	11	5	0	391	259
Tennessee	4	12	0	299	421	Atlanta	8	8	0	351	341
Houston	2	14	0	260	431	New Orleans	3	13	0	235	398

AFC WILD CARD PLAYOFFS: New England 38, Jacksonville 3; Pittsburgh 31, Cincinnati 17

AFC PLAYOFFS: Denver 27, New England 13; Pittsburgh 21, Indianapolis 18

AFC CHAMPIONSHIP: Pittsburgh 34, Denver 17

NFC WILD CARD PLAYOFFS: Washington 17, Tampa Bay 10; Carolina 23, New York Giants 0

NFC PLAYOFFS: Seattle 20, Washington 10; Carolina 29, Chicago 21

NFC CHAMPIONSHIP: Seattle 34, Carolina 14 SUPER BOWL XL: Pittsburgh 21, Seattle 10

## ALL-TIME RAIDERS COACHES

CALLAHAN, Bill	HEAD COACHES.Western Kentucky.1997.Illinois Benedictine.2002-03.Oklahoma.1962
	.Syracuse
	.Stanford
	Pacific
	.Dayton1998-01
	.Cal Poly, San Luis Obispo
	.Georgia       .1966-68         .Eastern Illinois       .1988-89
	.Maryland State
TURNER, Norv	.Oregon
WHITE, Mike	.California1995-96
AS	SISTANT COACHES
ADOLPH, Dave AVEZZANO, Joe BAYLESS, Martin BILETNIKOFF, Fred BOGHOSIAN, Sam BRESNAHAN, Chuck	Air Force       .2003         Akron       .1989-91, 1997-98         Florida State       .2004-05         Bowling Green       .2004-05         Florida State       .1989-06         UCLA       .1979-87         Navy       .1998-03
BROWN, Willie	.Grambling

BUGEL, Joe	.Western Kentucky	1995-96
CALLAHAN, Bill	.Illinois Benedictine	1998-01
CASULLO, Bob	.Brockport State	
COLLETTO, Jim	.UCLA	
	.Pittsburgh	
CODY. Ed	.Purdue	
	.Oklahoma	
	.Oregon	
	.San Diego State	
DAISHED Tod	.Western Michigan	2006
	.Notre Dame	
DUNN, John	.Penn State	1987-89
EATMAN, IV	.UCLA	
	.East Tennessee State	
	.Montclair State	
	.San Diego State	
	.Long Beach State	
FELDMAN, Marty	.Stanford	1960-61
FISH, Jeff	.Western Carolina	2004-06
FLORES, Tom	.Pacific	1972-78
	.Houston	
	.San Diego State	
	.Utah	
	.Citadel	
	.St. Mary's	
GIRRS Alex	.Davidson	1088-80
	Fullerton College	
	.Hobart	
	.Villanova	
	.San Jose State	
	.North Carolina A&T	
	.Oklahoma	
	.Michigan	
	.Indiana of Pennsylvania	
	.Florida	
	.Pacific	
HARRIS, Bishop	.North Carolina Central	1995-97
HOLOVAK, Mike	.Boston College	
	.UCLA	
	.Arkansas	
	.Northeast Oklahoma	
	.Nevada	
	La Verne	
	.Miami (Ohio)	
	Louisiana State	
	.Nevada	
LONE Mandrew	.Alabama	1000.00
*	.Mt. Union	
	.Cal Poly, San Luis Obispo	
	.Notre Dame	
	.Ohio State	
	.Mississippi State	
	.Southern California	
	.Harvard	
	.Defiance College	
	.Northwestern Oklahoma State	
	.Pittsburgh	
	Eastern Washington	
,	3,411	

McKINNEY, Odis	Colorado1990-94
	Stanford
MICHAELS, Walt	Washington & Lee
	Washington State
	Army
	California-Davis
	Western Michigan
NICOLAU, Nick	Southern Connecticut
NORVELL, Jay	lowa
	La Verne1978-86, 1990-94
PAGAC, Fred	Ohio State
	Wyoming
	Kansas1998-06
	San Francisco State
	Alabama
	. Michigan State
	Georgia1963-65
	Michigan State
REILLY, Jack	Long Beach State1994
ROACH, Paul	Black Hills State
ROBINSON, John	Oregon1975
BOBISKIF, Terry	LSU
	Western State (Colo.)
	Washington State
	Stanford
RYAN, Rob	Southwestern Oklahoma State
	Brigham Young
SCANNELLA, Joe	Lehigh1972-77, 1987-93
SHAFER, Steve	Utah State1995-97
SHAW, David	Stanford
	New Mexico1998-99
	Maryland State
	UCLA
	University of the South
	Wisconsin
	Jackson State
	Springfield1995-97
SPENCER, Oliver	Kansas1962-79
STANTON, Jack	North Carolina State1989-94
	John Carroll
	William & Mary1963-68, 1979-83, 1987-88
	Portland State
	Long Beach State
	. Northern Arizona
	Morehead State
	Ohio State1989-90, 1997
WALSH, Bill	San Jose State
WALSH, Tom	U.C. Santa Barbara1982-94; 2006
WARD. Lorenzo	Alabama
	lllinois
	Utah State
	California
	Cal Poly, San Luis Obispo
•	Southern Methodist
	California1978-87
	Washington State
	Auburn1969-70
ZEMAN, Bob	Wisconsin
	·

# ALL-TIME RAIDERS PLAYERS

	<b>-A-</b>	
ACKERMAN, Rick	.Memphis State	DT1984, 1987
ADAMS, Sam		
ADAMS, Stanley		
ADAMS, Stefon		
AGAJANIAN, Ben		
AIKENS, Carl	Northern Illinois	W/B 1987
ALEXANDER, Elijah	Kansas State	IB 2000-01
ALEXANDER, Mike		
ALLEN, Dalva		
ALLEN, Eric	Arizona State	DB1998-01
ALLEN, Jackie	Baylor	DB1969
ALLEN, Marcus	Southern California	RB1982-92
ALZADO, Lyle		
		DB1998
ANDERSON, Courtney		
ANDERSON, Eddie		
ANDERSON, Marques	Stanban E Austin	DB2004
ARCHER, Dan	Orogon	T 1067
ARMSTRONG, Ramon	Tayas Christian	T 1960
ARMSTRONG, Trace	Florida	DE
ASAD, Doug	Northwestern	TE1960-61
ASHMORE, Darryl		
ASOMUGHA, Nnamdi	California	DB2003-05
ASKA, Joe	Central Oklahoma	RB1995-97
ATKINS, Larry	UCLA	LB2003
ATKINS, Pervis		
ATKINSON, George		DB1968-77
BADGER, Brad	-B-	0.7
BAHR. Chris	Stantord	.G-12002-05
BALDWIN, Keith		
BALL, Eric		
BALL, Jerry	Southern Methodist	DT 1994-96
BANASZAK, Pete		
BANKS, Estes		
BANKSTON, Warren		
BANSAVAGE, Al		
BARBEE, Joe		
BARKSDALE, Rod		
BARNES, Jeff	California	LB1977-87
BARNES, Larry		
BARNES, Pat		
BARNWELL, Malcolm		
BARRETT, Jan	Fresno State	TF 1963-64
BARTLEWSKI, Rich	Fresno State	TF 1990
BARTON, Eric	.Marvland	LB1999-03
BATES, Patrick	Texas A&M	DB1993-94
BELCHER, Kevin		
BELL, Anthony	Michigan State	LB1992
BELL, Greg		
BELL, Joe		
BELL, Nick	lowa	RB1991-93
BELWAY, Brian	0 1	
DENDED W	Calgary	DE1987
BENDER, Wes	Calgary	RB1994
BENDER, Wes	Calgary	RB1994 LB1967-71
BENDER, Wes	Calgary	RB
BENDER, Wes	Calgary Southern California Hamline Oklahoma Nebraska	RB
BENDER, Wes BENSON, Duane BENSON, Tom BERNS, Rick BESS, Rufus	.Calgary .Southern California .Hamline .Oklahoma .Nebraska .South Carolina State	RB .1994 LB .1967-1 LB .1989-92 RB .1982-83 DB .1979
BENDER, Wes BENSON, Duane BENSON, Tom BERNS, Rick BESS, Rufus BESSILLIEU, Don	Calgary Southern California Hamline Oklahoma Nebraska South Carolina State Georgia Tech	RB 1994 LB 1967-71 LB 1989-92 RB 1982-83 DB 1979 DB 1983, 1985
BENDER, Wes BENSON, Duane BENSON, Tom BERNS, Rick BESS, Rufus BESSILLIEU, Don BEUERLEIN, Steve	Calgary Southern California Hamline Oklahoma Nebraska South Carolina State Georgia Tech Notre Dame Colorado	RB .1994 LB .1967-71 LB .1989-92 RB .1982-83 DB .1979 DB .1983, 1985 QB .1988-90 LB .1993-01
BENDER, Wes BENSON, Duane BENSON, Tom BERNS, Rick BESS, Rufus BESSILLIEU, Don BEUERLEIN, Steve	Calgary Southern California Hamline Oklahoma Nebraska South Carolina State Georgia Tech Notre Dame Colorado	RB .1994 LB .1967-71 LB .1989-92 RB .1982-83 DB .1979 DB .1983, 1985 QB .1988-90 LB .1993-01

BIBB B 1		55	
BIRD, Rodger			
BIRDWELL, Dan			
BISHOP, Sonny	.Fresno State	.G	1963
BLACK, Barry	Roise State	G	1987
BLANDA, George	Kontucky	OR K	067.75
BLANKENGUID C	. Refitucky	.QD-N	307-73
BLANKENSHIP, Greg			
BONNESS, Rik			
BOYD, Greg	.San Diego State	.DT	1984
BOYDSTON, Max	Oklahoma	TF	1962
BOYNTON, George			
BRABHAM, Cary			
BRACELIN, Greg			
BRADSHAW, Morris	.Ohio State	.WR1	974-81
BRANCH, Calvin	.Colorado State	.DB1997-00	0, 2005
BRANCH, Cliff			
BRANTON, Gene			
BRAVO, Alex	.Cai Poly, San Luis Obispo .	.DD	960-61
BRAYTON, Tyler			
BREECH, Jim	.California	.K	978-79
BREWINGTON, Jim	.North Carolina College	.T	1961
BRIGHAM, Jeremy			
BROMELL, Lorenzo	Clamaan	DE	2002
BROOKS, Bobby			
BROOKS, Bucky			
BROUGHTON, Willie	.Miami	.DT	992-93
BROWN, Bob	.Nebraska	.T	971-73
BROWN, Charles			
BROWN, Derek			
BROWN, Derek	.Notre Dame	.	1998
BROWN, Doug	.Fresno State	.DI	1964
BROWN, Larry			
BROWN, Ron	.Southern California	.DE	987-88
BROWN, Ron	Arizona State	DB	1990
BROWN, Tim	Notre Dame	WR 1	088-03
BROWN, Willie			
BROWNE, Jim			
BROWNER, Keith			
BROWNING, Dave	.Washington	.DE-DT	978-82
BRUCE, Aundray			
BRUNSON, Larry			
BRYANT, Tony			
BRYANT, Warren			
BUCHANAN, Ray	.Louisville	.DB	2004
BUCHANON, Phillip	.Miami (Fla.)	.DB	2002-04
BUCZKOWSKI, Bob	.Pittsburgh	.DE	1987
BUDNESS, Bill	Roston University	IB 1	964-70
BUEHLER, George			
BUIE, Drew			
BUNCH, Jarrad			
BURCH, Gerald	.Georgia Tech	.TE	1961
BURGESS, Derrick	.Mississippi	.DE	2005
BURTON, Ron			
BUTCHER, Paul	Wayne State	IB	1006
BYRD, Darryl	Wayne otate	LD	4 1007
Bird, Darryi	.IIIIIIOIS		
		.LD1905-0-	+, 1307
	-c-		,
CALDWELL, Tony	<b>-C-</b> .Washington	.LB1	983-85
CALHOUN. Rick	-C- .Washington	.LB1 .RB1	983-85 1987
CALHOUN. Rick	-C- .Washington	.LB1 .RB1	983-85 1987
CALHOUN. Rick	-C- .Washington	.LB1 .RB1	983-85 1987
CALHOUN, Rick	Washington Cal State-Fullerton Washington Maryland	LB	983-85 1987 1996 980-81
CALHOUN, Rick	Washington Cal State-Fullerton Washington Maryland lowa State	LB .1 RB P DE .1	983-85 1987 1996 980-81 1962
CALHOUN, Rick CAMARILLO, Rich CAMPBELL, Joe CAMPBELL, Stan CANNAVINO. Joe	Washington Cal State-Fullerton Washington Maryland Iowa State Ohio State	LB	983-85 1987 1996 980-81 1962 960-61
CALHOUN, Rick CAMARILLO, Rich CAMPBELL, Joe CAMPBELL, Stan CANNAVINO, Joe CANNON, Billy	Washington Cal State-Fullerton Washington Maryland Iowa State Ohio State Louisiana State	LB	983-85 1987 1996 980-81 1962 960-61 964-69
CALHOUN, Rick CAMARILLO, Rich CAMPBELL, Joe CAMPBELL, Stan CANNAVINO. Joe	Washington Cal State-Fullerton Washington Maryland Iowa State Ohio State Louisiana State	LB	983-85 1987 1996 980-81 1962 960-61 964-69
CALHOUN, Rick CAMARILLO, Rich CAMPBELL, Joe CAMPBELL, Stan CANNAVINO, Joe CANNON, Billy CARR, Chetti	Washington Cal State-Fullerton Washington Maryland lowa State Ohio State Louisiana State Northwest Oklahoma	LB 1 RB P DE 1 G DB 1 TE 1 WR	983-85 1987 1996 980-81 1962 960-61 964-69 1987
CALHOUN, Rick CAMARILLO, Rich CAMPBELL, Joe CAMPBELL, Stan CANNAVINO, Joe CANNON, Billy CARR, Chetti CARR, Chris	Washington Cal State-Fullerton Washington Maryland lowa State Ohio State Louisiana State Northwest Oklahoma Boise State	LB 1 RB P DE 1 G DB 1 TE 1 WR CB	983-85 1987 1996 980-81 1962 960-61 964-69 1987 2005
CALHOUN, Rick CAMARILLO, Rich CAMPBELL, Joe CAMPBELL, Stan CANNAVINO, Joe CANNON, Billy CARR, Chetti CARR, Chris CARRINGTON, Darren	Washington Cal State-Fullerton Washington Maryland Iowa State Ohio State Louisiana State Northwest Oklahoma Boise State Northern Arizona	LB 1 RB P. DE DB TE WR CB DB	983-85 1987 1996 980-81 1962 960-61 964-69 1987 2005 1996
CALHOUN, Rick CAMARILLO, Rich CAMPBELL, Joe CAMPBELL, Stan CANNAVINO, Joe CANNON, Billy CARR, Chetti CARR, Chris CARRINGTON, Darren CARROLL, Joe	Washington Cal State-Fullerton Washington Maryland Iowa State Ohio State Louisiana State Northwest Oklahoma Boise State Northra Arizona Pittsburgh	LB 1 RB P DE 1 G DB 1 TE 1 WR CB DB LB 1	983-85 1987 1996 980-81 1962 960-61 964-69 1987 2005 1996 972-73
CALHOUN, Rick CAMARILLO, Rich CAMPBELL, Joe CAMPBELL, Stan CANNAVINO, Joe CANNON, Billy CARR, Chetti CARR, Chris CARRINGTON, Darren CARROLL, Joe CARTER, Louis	Washington Cal State-Fullerton Washington Maryland Iowa State Ohio State Louisiana State Northwest Oklahoma Boise State Northern Arizona Pittsburgh Maryland	LB 1 RB	983-85 1987 1996 980-81 1962 960-61 964-69 1987 2005 1996 972-73 1975
CALHOUN, Rick CAMARILLO, Rich CAMPBELL, Joe CAMPBELL, Stan CANNAVINO, Joe CANNON, Billy CARR, Chetti CARR, Chris CARRINGTON, Darren CARROLL, Joe CARTER, Louis CARTER, Perry	Washington Cal State-Fullerton Washington Maryland lowa State Ohio State Louisiana State Northwest Oklahoma Boise State Northern Arizona Pittsburgh Maryland Mississippi	LB 1 RB P DE 1 G DB 1 TE 1 WR CB DB LB 1 RB DB 1	983-85 . 1987 . 1996 980-81 . 1962 960-61 964-69 . 1987 . 2005 . 1996 972-73 . 1975 996-98
CALHOUN, Rick CAMARILLO, Rich CAMPBELL, Joe CAMPBELL, Stan CANNAVINO, Joe CANNON, Billy CARR, Chetti CARR, Chris CARRINGTON, Darren CARROLL, Joe CARTER, Louis CARTER, Perry CARTER, Russell	Washington Cal State-Fullerton Washington Maryland Iowa State Ohio State Louisiana State Northwest Oklahoma Boise State Northern Arizona Pittsburgh Maryland Mississippi Southern Methodist	LB 1 RB P DE 1 G DB 1 TE 1 WR CB DB 1 RB 1 RB 1 RB 1 RB 1 DB 1	983-85 .1987 .1996 980-81 .1962 960-61 964-69 .1987 .2005 .1996 972-73 .1975 996-98 988-89
CALHOUN, Rick CAMARILLO, Rich CAMPBELL, Joe CAMPBELL, Stan CANNAVINO, Joe CANNON, Billy CARR, Chetti CARR, Chris CARRINGTON, Darren CARROLL, Joe CARTER, Louis CARTER, Perry CARTER, Russell	Washington Cal State-Fullerton Washington Maryland Iowa State Ohio State Louisiana State Northwest Oklahoma Boise State Northern Arizona Pittsburgh Maryland Mississippi Southern Methodist	LB 1 RB P DE 1 G DB 1 TE 1 WR CB DB 1 RB 1 RB 1 RB 1 RB 1 DB 1	983-85 .1987 .1996 980-81 .1962 960-61 964-69 .1987 .2005 .1996 972-73 .1975 996-98 988-89
CALHOUN, Rick CAMARILLO, Rich CAMPBELL, Joe CAMPBELL, Stan CANNAVINO, Joe CANNON, Billy CARR, Chris CARRINGTON, Darren CARROLL, Joe CARTER, Louis CARTER, Perry CARTER, Russell CASH, Kerry	Washington Cal State-Fullerton Washington Maryland Iowa State Ohio State Louisiana State Northwest Oklahoma Boise State Northern Arizona Pittsburgh Maryland Mississippi Southern Methodist Texas	LB 1 RB 7 RB 7 RB 7 DE 1 G 7 DB 1 TE 1 WR 7 CB 7 LB 1 RB 7 RB 7 DB 1 TE 1 RB 7 TE 1	983-85 .1987 .1996 980-81 .1962 960-61 964-69 .1987 .2005 .1996 972-73 .1975 996-98 988-89 .1995
CALHOUN, Rick CAMARILLO, Rich CAMPBELL, Joe CAMPBELL, Stan CANNAVINO, Joe CANNON, Billy CARR, Chetti CARR, Chris CARRINGTON, Darren CARROLL, Joe CARTER, Louis CARTER, Perry CARTER, Russell CASH, Kerry CASPER, Dave	Washington Cal State-Fullerton Washington Maryland Iowa State Ohio State Louisiana State Northwest Oklahoma Boise State Northern Arizona Pittsburgh Maryland Mississippi Southern Methodist Texas Notre Dame	LB 1 RB 7	983-85 .1987 .1996 980-81 .1962 960-61 964-69 .1987 .2005 972-73 .1975 996-98 998-89 9.1995 0, 1984
CALHOUN, Rick CAMARILLO, Rich CAMPBELL, Joe CAMPBELL, Stan CANNAVINO, Joe CANNON, Billy CARR, Chetti CARR, Chris CARRINGTON, Darren CARROLL, Joe CARTER, Louis CARTER, Perry CARTER, Russell CASH, Kerry CASPER, Dave CAVALLI, Carmen	Washington Cal State-Fullerton Washington Maryland lowa State Ohio State Louisiana State Northwest Oklahoma Boise State Northern Arizona Pittsburgh Maryland Mississippi Southern Methodist Texas Notre Dame Richmond	LB 1 RB 7 P	983-85 . 1987 . 1996 980-81 . 1962 960-61 964-69 . 1987 . 2005 . 1996 972-73 . 1975 996-98 988-89 . 1995 0, 1984 . 1960
CALHOUN, Rick CAMARILLO, Rich CAMPBELL, Joe CAMPBELL, Stan CANNAVINO, Joe CANNON, Billy CARR, Chetti CARR, Chris CARRINGTON, Darren CARROLL, Joe CARTER, Louis CARTER, Perry CARTER, Russell CASH, Kerry CASPER, Dave	Washington Cal State-Fullerton Washington Maryland lowa State Ohio State Louisiana State Northwest Oklahoma Boise State Northern Arizona Pittsburgh Maryland Mississippi Southern Methodist Texas Notre Dame Richmond	LB 1 RB 7 P	983-85 . 1987 . 1996 980-81 . 1962 960-61 964-69 . 1987 . 2005 . 1996 972-73 . 1975 996-98 988-89 . 1995 0, 1984 . 1960

CHANDLER, Bob	Southern California	WB	1080-82
CHAPMAN. Ted			
CHARLES, Mike			
CHESTER, Raymond	Morgan State	.TE	.1970-72. 1978-81
CHRISTENSON, Brandon			
CHRISTENSEN, Todd	Brigham Young	.RB-TE	
CHURCHWELL, Hansen		.DT	1960
CLARK, Danny	lllinois	.LB	
CLAY, John	Missouri	. <u>T</u>	
CLINE, Tony	Miami	.DE	1970-75
COLEMAN, Kenyon	UCLA	.DE	2002
COLEMAN, Rod			
COLLINS, Kerry			
COLLINS, No			
COLLONS, Ferric			
COMBS. Derek			
CONNERS, Dan			
CONWAY. Brett	Penn State	.K	
COOLBAUGH, Bob	Richmond	.WR	1961
COOPER, Chris	.Nebraska-Omaha	.DT	
COOPER, Earl	Rice	.TE	1986
COOPER, Jarrod	Kansas State	.DB	
COPELAND, Horace	Miami	.WR	
CORMIER, Joe			
COSTA, Dave			
COSTELLO, Joe			
CRAIG, Dobie			
CRAIG, Roger			
CROCKETT, Zack			
CROW, Wayne			
CRUDUP, Derrick			
CUNNINGHAM, Rick			
CURRY, Ronald	orth Carolina	.WH	
DALBY, Dave		0.0	1070.05
DALUISO, Brad	LICLA	.U-G	2001
DANIELS, Clemon			
DANIELS, David			
DAVIDSON, Ben			
DAVIDSON, Cotton			
DAVIS, Bruce			
DAVIS, Clarence			
DAVIS, Greg	The Citadel	.K	1998
DAVIS, James			
DAVIS, Mike	.Colorado	.DB	
DAVIS, Scott			
DAVISON, Jerone			
DENNERY, Mike			
DePOYSTER, Jerry			
DESKINS, Don	Michigan	.G	1960
DICKERSON, Andy			
DICKERSON, Eric			
DICKEY, Eldridge			
DICKINSON, Bo			
DiNAPOLI, Gennaro			
DITTRICH, John			
DIXON, Hewritt	Florida A&M	.G	1966-70
DIXON, Frnest	South Carolina	IR	1998
DIXON, Rickey			
DORN, Torin			
DORSETT, Anthony			
DORSEY, Dick			
DOTSON, AI			
DOUGHERTY, Bob			
DREISBACH, Scott			
DUDLEY, Rickey			
DUFAULT, Paul			
DUFF, John			
DUNN, David			
	Texas A&I		

DYSON, Matt	Michigan	.DT-LB	1995
EASON, John	Florida A&M	.TE	1968
EASY, Omar	Penn State	.FB	
EDMONDS, Bobby Joe	Arkansas	.WR	
EDWARDS, Lloyd			
EISCHEID, Mike			
EKEJIUBA, Isaiah			
ELLIS, Jim			
ELLISON, Glenn			
ELLISON, Riki	.Southern California	.LB	
ENIS, Hunter			
ENYART, Bill			
EVANS, Vince		.QB	1987-95
FAIRBAND, Bill	Colorado	I.B.	1967-68
FARGAS, Justin			
FELLOWS, Ron			
FENNER, Derrick			
FERNANDEZ, Mervyn			
FICCA, Dan			
FIELDS, George			
FINNERAN, Garry			
FLEMING, George			
FLEMISTER, Zeron			
FLORES, Tom			
FOLSTON, James			
FORD, Cole			
FOSCHI, John Paul	Georgia Tech	.FB	
FOSTER, Ron	Cal State-Northridge	.DB	1987
FRANKLIN, Keith			
FRANK. Donald			
FRANKS, Elvis			
FREDRICKSON, Rob	Michigan State	.LB	1994-97
FREEMAN, Mike	Arizona	.G	
FREEMAN, Russell	Georgia Tech	.T	
FULCHER, David		.LB	1993
FULCHER, Mondriel			
TOLLETT, Offaries	-G-		
GABRIEL, Doug		.WR	
GAINER, Derrick	.Florida A&M	.RB	1992
GALLEGOS, Chon			
GALLERY, Robert	lowa	. <u>T</u>	2004-05
GAMACHE, VinceGANNON, Rich	Cai State-Northridge	.K	1000.04
GARNER, Bob			
GARNER, Charlie	Tennessee	BB	2001-03
GARRETT, Carl	New Mexico Highlands	.RB	
GAULT, Willie	Tennessee	.WR	
GBAJA-BIAMILA, Akbar			
GEORGE, Jeff			
GESEK, John			
GIBSON, Claude			
GILBERT, Sean			
GILLETT, Fred	Los Angeles State	.TE	1964
GINN, Hubie			
GIPSON, Tom			
GLOVER, Andrew	Grambling	.TE	
GLOVER, La'Roi			1996
GOGAN, Kevin			1960
GOLIC, Bob			
GOLSTEYN, Jerry			1984
GOLTZ, Rick	.Simon Fraser	.DE	
GOODLOW, Darryl			1987
GORDON, Alex			1990
GORDON, Darrien	.Stantora	.ng	1999-00, 2002

	Francisco III natio	D	4000.00
GOSSETT, Jeff			
GRADDY, Sam	Tennessee	WR	1990-92
GRAHAM, Aaron			
GRAHAM, Derrick	Appalachian State	G	1998
GRAHAM, Jeff			
GRANT, DeLawrence	Orogon State	DETB	2001.05
ODAYEO D	Object Of the control	DL-LD	4000.04
GRAVES, Rory			
GRAYSON, David			
GREEN, Charley	Wittenberg	QB	
GREENWOOD, David			
GRIMES, Phil			
GROSSART, Kyle			
GROVE, Jake	Virginia Tech	C-G	
GUY, Louie	Mississippi	DB	1964
GUY, Ray			
GO1, 11dy	- <b>H</b> -		
HAGBERG, Roger	Minnesete	DD	1005.00
HAGBERG, Roger	wiinnesota	<u>HB</u>	1965-69
HALL, Tim	Robert Morris	RB	1996-97
HALL, Willie	Southern California	LB	1975-78
HAMILTON, Bobby			
HANNAH, Charley			
HARDEN, Mike			
HARDMAN, Cedrick	North Texas State	DE	1980-81
HARDY, Charles	San Jose State	WR	1960-62
HARDY, David			
HARKEY, Lance			
HARLOW, Pat	Southern California		1996-98
HARRIS, James	Temple	DE	1998-99
HARRIS, John			
HARRIS, Johnnie			
HARRIS, Napoleon	Morthwestern		0000 04
HARRISON, Dwight			
HARRISON, Nolan	Indiana	DT-DE	1991-96
HARRISON, Rob	Cal State-Sacramento	RB	1987
HART, Harold	Tevas Southern	BB	107/-75 1078
HART, Roy			
HARVEY, James			
114 DV/EV/ D:-LI			
HARVEY, RICHARD	Tulane	LB	1998-99
HASSELBECK, Don	Colorado	TE	
HASSELBECK, Don	Colorado	TE DB	1983
HASSELBECK, Don	Colorado	TE	
HASSELBECK, Don HASTY, James HAWKINS, Clarence HAWKINS, Frank	. Colorado	TE	
HASSELBECK, Don	.Colorado .Washington State .Florida A&M .Nevada, Reno .Texas A&I	TE DB RB RB LB	
HASSELBECK, Don	.Colorado .Washington State .Florida A&M .Nevada, Reno .Texas A&I	TE DB RB RB LB	
HASSELBECK, Don HASTY, James HAWKINS, Clarence HAWKINS, Frank HAWKINS, Mike HAWKINS, Wayne	.Colorado .Washington State .Florida A&M .Nevada, Reno .Texas A&I .Pacific	. TE	
HASSELBECK, Don HASTY, James HAWKINS, Clarence HAWKINS, Frank HAWKINS, Mike HAWKINS, Wayne HAWTHORNE, Anntaj	.Colorado .Washington State .Florida A&M .Nevada, Reno .Texas A&I .Pacific .Wisconsin	.TE	
HASSELBECK, Don HASTY, James HAWKINS, Clarence HAWKINS, Frank HAWKINS, Mike HAWKINS, Wayne HAWTHORNE, Anntaj HAYES, Lester	Colorado Washington State Florida A&M Nevada, Reno Texas A&I Pacific Wisconsin Texas A&M	.TE	
HASSELBECK, Don HASTY, James HAWKINS, Clarence HAWKINS, Frank HAWKINS, Mike HAWKINS, Wayne HAWTHORNE, Anntaj HAYES, Lester HAYNES, Mike	Colorado Washington State Florida A&M Nevada, Reno Texas A&I Pacific Wisconsin Texas A&M Arizona State	.TE	
HASSELBECK, Don HASTY, James HAWKINS, Clarence HAWKINS, Frank HAWKINS, Mike HAWKINS, Wayne HAWTHORNE, Anntaj HAYES, Lester HAYNES, Mike HEINRICH, Don	Colorado Washington State Florida A&M Nevada, Reno Texas A&I Pacific Wisconsin Texas A&M Arizona State Washington	.TE	
HASSELBECK, Don HASTY, James HAWKINS, Clarence HAWKINS, Frank HAWKINS, Mike HAWKINS, Wayne HAWTHORNE, Anntaj HAYES, Lester HAYNES, Mike HEINRICH, Don	Colorado Washington State Florida A&M Nevada, Reno Texas A&I Pacific Wisconsin Texas A&M Arizona State Washington	.TE	
HASSELBECK, Don HASTY, James HAWKINS, Clarence HAWKINS, Frank HAWKINS, Mike HAWKINS, Wayne HAWTHORNE, Anntaj HAYES, Lester HAYNES, Mike HEINRICH, Don HENDRICKS, Ted	Colorado Washington State Florida A&M Nevada, Reno Texas A&I Pacific Wisconsin Texas A&M Arizona State Washington Miami	.TE	
HASSELBECK, Don HASTY, James HAWKINS, Clarence HAWKINS, Frank HAWKINS, Mike HAWKINS, Wayne HAWTHORNE, Anntaj HAYES, Lester HAYNES, Mike HEINRICH, Don HENDRICKS, Ted HERMANN, Dick	Colorado Washington State Florida A&M Nevada, Reno Texas A&I Pacific Wisconsin Texas A&M Arizona State Washington Miami Florida State	TE	
HASSELBECK, Don HASTY, James HAWKINS, Clarence HAWKINS, Frank HAWKINS, Mike HAWKINS, Wayne HAWTHORNE, Anntaj HAYES, Lester HAYNES, Mike HEINRICH, Don HENDRICKS, Ted HERMANN, Dick HERMANN, Dick	Colorado Washington State Florida A&M Nevada, Reno Texas A&I Pacific Wisconsin Texas A&M Arizona State Washington Miami Florida State West Virginia	TE DB RB LB G DT DB DB LB QB LB LB LB	
HASSELBECK, Don HASTY, James HAWKINS, Clarence HAWKINS, Frank HAWKINS, Mike HAWKINS, Wayne HAWTHORNE, Anntaj HAYES, Lester HAYNES, Mike HEINRICH, Don HENDRICKS, Ted HERMANN, Dick HEROCK, Ken HESTER, Jessie	Colorado Washington State Florida A&M Nevada, Reno Texas A&I Pacific Wisconsin Texas A&M Arizona State Washington Miami Florida State West Virginia Florida State	TE	
HASSELBECK, Don HASTY, James HAWKINS, Clarence HAWKINS, Frank HAWKINS, Mike HAWKINS, Wayne HAWTHORNE, Anntaj HAYES, Lester HAYNES, Mike HEINRICH, Don HENDRICKS, Ted HERMANN, Dick HERMANN, Dick	Colorado Washington State Florida A&M Nevada, Reno Texas A&I Pacific Wisconsin Texas A&M Arizona State Washington Miami Florida State West Virginia Florida State	TE	
HASSELBECK, Don HASTY, James HAWKINS, Clarence HAWKINS, Frank HAWKINS, Frank HAWKINS, Mike HAWKINS, Mike HAWTHORNE, Anntaj HAYES, Lester HAYNES, Mike HEINRICH, Don HENDRICKS, Ted HERMANN, Dick HEROCK, Ken HESTER, Jessie	Colorado Washington State Florida A&M Nevada, Reno Texas A&I Pacific Wisconsin Texas A&M Arizona State Washington Miami Florida State West Virginia Florida State Yale	TE	
HASSELBECK, Don HASTY, James HAWKINS, Clarence HAWKINS, Frank HAWKINS, Mike HAWKINS, Wayne HAWTHORNE, Anntaj HAYES, Lester HAYNES, Mike HEINRICH, Don HENDRICKS, Ted HERMANN, Dick HEROCK, Ken HESTER, Jessie HETHERINGTON, Chris HIGHSMITH, Don	Colorado .Washington State .Florida A&M .Nevada, Reno .Texas A&I .Pacific .Wisconsin .Texas A&M .Arizona State .Washington .Miami .Florida State .West Virginia .Florida State .Yale .Michigan State	TE	
HASSELBECK, Don HASTY, James HAWKINS, Clarence HAWKINS, Frank HAWKINS, Mike HAWKINS, Wayne HAWTHORNE, Anntaj HAYES, Lester HAYNES, Mike HEINRICH, Don HENDRICKS, Ted HERMANN, Dick HEROCK, Ken HESTER, Jessie HETHERINGTON, Chris HIGHSMITH, Don HILGER, Rusty	Colorado Washington State Florida A&M Nevada, Reno Texas A&I Pacific Wisconsin Texas A&M Arizona State Washington Miami Florida State West Virginia Florida State Yale Michigan State Oklahoma State	TE DB RB LB G DT DB DB LB LB UB CB UB CB	
HASSELBECK, Don HASTY, James HAWKINS, Clarence HAWKINS, Frank HAWKINS, Mike HAWKINS, Wayne HAWTHORNE, Anntaj HAYES, Lester HAYNES, Mike HEINRICH, Don HENDRICKS, Ted HERMANN, Dick HERMANN, Dick HEROCK, Ken HESTER, Jessie HETHERINGTON, Chris HIGHSMITH, Don HILGER, Rusty HILL, Greg	Colorado Washington State Florida A&M Nevada, Reno Texas A&I Pacific Wisconsin Texas A&M Arizona State Washington Miami Florida State West Virginia Florida State Yale Michigan State Oklahoma State Oklahoma State	TE	
HASSELBECK, Don HASTY, James HAWKINS, Clarence HAWKINS, Frank HAWKINS, Frank HAWKINS, Mike HAWKINS, Mike HAWTHORNE, Anntaj HAYES, Lester HAYNES, Mike HEINRICH, Don HENDRICKS, Ted HERMANN, Dick HEROCK, Ken HESTER, Jessie HETHERINGTON, Chris HIGHSMITH, Don HILGER, Rusty HILL, Greg HLLL, Kenny	Colorado .Washington State .Florida A&M .Nevada, Reno .Texas A&I .Pacific .Wisconsin .Texas A&M .Arizona State .Washington .Miami .Florida State .West Virginia .Florida State .Yale .Michigan State .Oklahoma State .Oklahoma State	TE	
HASSELBECK, Don HASTY, James HAWKINS, Clarence HAWKINS, Frank HAWKINS, Mike HAWKINS, Wayne HAWTHORNE, Anntaj HAYES, Lester HAYNES, Mike HEINRICH, Don HENDRICKS, Ted HERMANN, Dick HEROCK, Ken HESTER, Jessie HETHERINGTON, Chris HIGHSMITH, Don HILGER, Rusty HILL, Greg HILL, Kenny HILL, Madre	Colorado Washington State Florida A&M Nevada, Reno Texas A&I Pacific Wisconsin Texas A&M Arizona State Washington Miami Florida State West Virginia Florida State Yale Michigan State Oklahoma State Oklahoma State Vale Arkansas	TE	
HASSELBECK, Don HASTY, James HAWKINS, Clarence HAWKINS, Frank HAWKINS, Frank HAWKINS, Mike HAWKINS, Wayne HAWTHORNE, Anntaj HAYES, Lester HAYNES, Mike HEINRICH, Don HENDRICKS, Ted HERMANN, Dick HEROCK, Ken HESTER, Jessie HETHERINGTON, Chris HIGHSMITH, Don HILGER, Rusty HILL, Greg HILL, Kenny HILL, Madre HILL, Renaldo	Colorado Washington State Florida A&M Nevada, Reno Texas A&I Pacific Wisconsin Texas A&M Arizona State Washington Miami Florida State West Virginia Florida State Yale Michigan State Oklahoma State Oklahoma State Yale Arkansas Michigan State	TE	
HASSELBECK, Don HASTY, James HAWKINS, Clarence HAWKINS, Frank HAWKINS, Frank HAWKINS, Mike HAWKINS, Wayne HAWTHORNE, Anntaj HAYES, Lester HAYNES, Mike HEINRICH, Don HENDRICKS, Ted HERMANN, Dick HEROCK, Ken HESTER, Jessie HETHERINGTON, Chris HIGHSMITH, Don HILGER, Rusty HILL, Greg HILL, Kenny HILL, Madre HILL, Renaldo	Colorado Washington State Florida A&M Nevada, Reno Texas A&I Pacific Wisconsin Texas A&M Arizona State Washington Miami Florida State West Virginia Florida State Yale Michigan State Oklahoma State Oklahoma State Yale Arkansas Michigan State	TE	
HASSELBECK, Don HASTY, James HAWKINS, Clarence HAWKINS, Frank HAWKINS, Frank HAWKINS, Mike HAWKINS, Wayne HAWTHORNE, Anntaj HAYES, Lester HAYNES, Mike HEINRICH, Don HENDRICKS, Ted HERMANN, Dick HERMANN, Dick HEROCK, Ken HESTER, Jessie HETHERINGTON, Chris HIGHSMITH, Don HILGER, Rusty HILL, Greg HILL, Kenny HILL, Madre HILL, Renaldo HILL, Rod	Colorado Washington State Florida A&M Nevada, Reno Texas A&I Pacific Wisconsin Texas A&M Arizona State Washington Miami Florida State West Virginia Florida State Yale Michigan State Oklahoma State Oklahoma State Yale Arkansas Michigan State Kentucky State Kentucky State	TE	
HASSELBECK, Don HASTY, James HAWKINS, Clarence HAWKINS, Frank HAWKINS, Frank HAWKINS, Mike HAWKINS, Mike HAWTHORNE, Anntaj HAYES, Lester HAYNES, Mike HEINRICH, Don HENDRICKS, Ted HERMANN, Dick HEROCK, Ken HESTER, Jessie HETHERINGTON, Chris HIGHSMITH, Don HILGER, Rusty HILL, Greg HILL, Kenny HILL, Renaldo HILL, Rod HILL, Rod HINTON, Marcus	Colorado .Washington State .Florida A&M .Nevada, Reno .Texas A&I .Pacific .Wisconsin .Texas A&M .Arizona State .Washington .Miami .Florida State .West Virginia .Florida State .Wale .Michigan State .Oklahoma State .Oklahoma State .Oklahoma State .Vale .Arkansas .Michigan State .Arkansas .Michigan State .Kentucky State .Alcon State .Alcon State .Ale	TE	
HASSELBECK, Don HASTY, James HAWKINS, Clarence HAWKINS, Frank HAWKINS, Mike HAWKINS, Wayne HAWTHORNE, Anntaj HAYES, Lester HAYNES, Mike HEINRICH, Don HENDRICKS, Ted HERMANN, Dick HEROCK, Ken HESTER, Jessie HETHERINGTON, Chris HIGHSMITH, Don HILGER, Rusty HILL, Greg HILL, Kenny HILL, Madre HILL, Renaldo HILL, Renaldo HILL, Rod HINTON, Marcus HIPP, I.M.	Colorado .Washington State .Florida A&M .Nevada, Reno .Texas A&I .Pacific .Wisconsin .Texas A&M .Arizona State .Washington .Miami .Florida State .West Virginia .Florida State .Washington .Mideni .Florida State .West Virginia .Florida State .Wast Virginia .Florida State .Yale .Michigan State .Oklahoma State .Oklahoma State .Oklahoma State .Vale .Arkansas .Michigan State .Kentucky State .Alcorn State .Nebraska	TE	
HASSELBECK, Don HASTY, James HAWKINS, Clarence HAWKINS, Frank HAWKINS, Mike HAWKINS, Wayne HAWTHORNE, Anntaj HAYES, Lester HAYNES, Mike HEINRICH, Don HENDRICKS, Ted HEROCK, Ken HESTER, Jessie HETHERINGTON, Chris HIGHSMITH, Don HILGER, Rusty HILL, Greg HILL, Kenny HILL, Renaldo HILL, Renaldo HILL, Rod HINTON, Marcus HIPP, I.M. HOBBS. Daryl	Colorado Washington State Florida A&M Nevada, Reno Texas A&I Pacific Wisconsin Texas A&M Arizona State Washington Miami Florida State West Virginia Florida State Yale Michigan State Oklahoma State Oklahoma State Yale Arkansas Michigan State Kentucky State Alcorn State Alcorn State Nebraska Pacific	TE     DB     RB     RB     LB     G     DT     DB     OB     QB     LB     TE     WR     FB     RB     OB     DB     CB     TE     WR     FB     RB     CB     DB     DB     DB     RB     CB     DB     RB     RB     CB     MR     WR	
HASSELBECK, Don HASTY, James HAWKINS, Clarence HAWKINS, Frank HAWKINS, Mike HAWKINS, Wayne HAWTHORNE, Anntaj HAYES, Lester HAYNES, Mike HEINRICH, Don HENDRICKS, Ted HEROCK, Ken HESTER, Jessie HETHERINGTON, Chris HIGHSMITH, Don HILGER, Rusty HILL, Greg HILL, Kenny HILL, Renaldo HILL, Renaldo HILL, Rod HINTON, Marcus HIPP, I.M. HOBBS. Daryl	Colorado Washington State Florida A&M Nevada, Reno Texas A&I Pacific Wisconsin Texas A&M Arizona State Washington Miami Florida State West Virginia Florida State Yale Michigan State Oklahoma State Oklahoma State Yale Arkansas Michigan State Kentucky State Alcorn State Alcorn State Nebraska Pacific	TE     DB     RB     RB     LB     G     DT     DB     OB     QB     LB     TE     WR     FB     RB     QB     DB     DB     TE     WR     FB     RB     CB     DB     DB     DB     MB     CB     MB     WR	
HASSELBECK, Don HASTY, James HAWKINS, Clarence HAWKINS, Frank HAWKINS, Frank HAWKINS, Mike HAWKINS, Mike HAWTHORNE, Anntaj HAYES, Lester HAYNES, Mike HEINRICH, Don HENDRICKS, Ted HERMANN, Dick HEROCK, Ken HESTER, Jessie HETHERINGTON, Chris HIGHSMITH, Don HILGER, Rusty HILL, Greg HILL, Greg HILL, Kenny HILL, Rod HINTON, Marcus HIPP, I.M. HOBBS, Daryl HOBERT, Billy Joe	Colorado .Washington State .Florida A&M .Nevada, Reno .Texas A&I .Pacific .Wisconsin .Texas A&M .Arizona State .Washington .Miami .Florida State .West Virginia .Florida State .Wash State .Washington .Michigan State .West Virginia .Florida State .Yale .Michigan State .Oklahoma State .Oklahoma State .Oklahoma State .Vale .Arkansas .Michigan State .Kentucky State .Alcorn State .Nebraska .Pacific .Washington	TE	
HASSELBECK, Don HASTY, James HAWKINS, Clarence HAWKINS, Frank HAWKINS, Mike HAWKINS, Mike HAWTHORNE, Anntaj HAYES, Lester HAYNES, Mike HEINRICH, Don HENDRICKS, Ted HERMANN, Dick HEROCK, Ken HESTER, Jessie HETHERINGTON, Chris HIGHSMITH, Don HILGER, Rusty HILL, Greg HILL, Kenny HILL, Kenny HILL, Rod HILL, Rod HINTON, Marcus HIPP, I.M. HOBBS, Daryl HOBERT, Billy Joe HOISINGTON, AI	Colorado .Washington State .Florida A&M .Nevada, Reno .Texas A&I .Pacific .Wisconsin .Texas A&M .Arizona State .Washington .Miami .Florida State .West Virginia .Florida State .Wash State .Wash State .West Virginia .Florida State .West Virginia .Florida State .Wash State .Wash State .Wale .Michigan State .Oklahoma State .Oklahoma State .Oklahoma State .Vale .Arkansas .Michigan State .Washington .Pasadena J.C	TE	
HASSELBECK, Don HASTY, James HAWKINS, Clarence HAWKINS, Frank HAWKINS, Mike HAWKINS, Wayne HAWTHORNE, Anntaj HAYES, Lester HAYNES, Mike HEINRICH, Don HENDRICKS, Ted HERMANN, Dick HEROCK, Ken HESTER, Jessie HETHERINGTON, Chris HIGHSMITH, Don HILGER, Rusty HILL, Greg HILL, Kenny HILL, Madre HILL, Rod HINTON, Marcus HIPP, I.M. HOBBS, Daryl HOBERT, Billy Joe HOISINGTON, AI HOLLAND, Jamie	Colorado .Washington State .Florida A&M .Nevada, Reno .Texas A&I .Pacific .Wisconsin .Texas A&M .Arizona State .Washington .Miami .Florida State .West Virginia .Florida State .Washington .Michigan State .Washington .Wisconsin .Texas A&M .Arizona State .Washington .Miami .Florida State .West Virginia .Florida State .Vale .Alcon State .Oklahoma State .Oklahoma State .Oklahoma State .Oklahoma State .Oklahoma State .Vale .Arkansas .Michigan State .Kentucky State .Alcorn State .Nebraska .Pacific .Washington .Pasadena J.C .Ohio State	TE DB RB RB LB G DT DB DB DB LB LB TE WR FB RB QB DB DB DB DB DB TE RB QB DB	
HASSELBECK, Don HASTY, James HAWKINS, Clarence HAWKINS, Frank HAWKINS, Frank HAWKINS, Mike HAWKINS, Wayne HAWTHORNE, Anntaj HAYES, Lester HAYNES, Mike HEINRICH, Don HENDRICKS, Ted HEROCK, Ken HESTER, Jessie HETHERINGTON, Chris HIGHSMITH, Don HILGER, Rusty HILL, Greg HILL, Kenny HILL, Renaldo HILL, Rod HINTON, Marcus HIPP, I.M. HOBBS, Daryl HOBERT, Billy Joe HOISINGTON, Al HOLLAND, Jamie HOLLAND, Jamie	Colorado Washington State Florida A&M Nevada, Reno Texas A&I Pacific Wisconsin Texas A&M Arizona State Washington Miami Florida State West Virginia Florida State Yale Michigan State Oklahoma State Oklahoma State Arkansas Michigan State Kentucky State Acorn State Nebraska Pacific Washington	TE	
HASSELBECK, Don HASTY, James HAWKINS, Clarence HAWKINS, Frank HAWKINS, Frank HAWKINS, Mike HAWKINS, Mike HAWTHORNE, Anntaj HAYES, Lester HAYNES, Mike HEINRICH, Don HENDRICKS, Ted HERMANN, Dick HEROCK, Ken HESTER, Jessie HETHERINGTON, Chris HIGHSMITH, Don HILGER, Rusty HILL, Greg HILL, Kenny HILL, Kenny HILL, Rod HINTON, Marcus HIPP, I.M. HOBBS, Daryl HOBERT, Billy Joe HOISINGTON, AI HOLLAND, Jamie HOLLAND, Jamie HOLLAND, Jamie	Colorado .Washington State .Florida A&M .Nevada, Reno .Texas A&I .Pacific .Wisconsin .Texas A&M .Arizona State .Washington .Miami .Florida State .West Virginia .Florida State .Wale .Michigan State .Oklahoma State .Oklahoma State .Oklahoma State .Vale .Arkansas .Michigan State .Arkansas .Michigan State .Washington .Pasadena J.C .Ohio State .Rice .Stanford	TE	
HASSELBECK, Don HASTY, James HAWKINS, Clarence HAWKINS, Frank HAWKINS, Frank HAWKINS, Mike HAWKINS, Wayne HAWTHORNE, Anntaj HAYES, Lester HAYNES, Mike HEINRICH, Don HENDRICKS, Ted HEROCK, Ken HESTER, Jessie HETHERINGTON, Chris HIGHSMITH, Don HILGER, Rusty HILL, Greg HILL, Kenny HILL, Renaldo HILL, Rod HINTON, Marcus HIPP, I.M. HOBBS, Daryl HOBERT, Billy Joe HOISINGTON, Al HOLLAND, Jamie HOLLAND, Jamie	Colorado .Washington State .Florida A&M .Nevada, Reno .Texas A&I .Pacific .Wisconsin .Texas A&M .Arizona State .Washington .Miami .Florida State .West Virginia .Florida State .Wale .Michigan State .Oklahoma State .Oklahoma State .Oklahoma State .Vale .Arkansas .Michigan State .Arkansas .Michigan State .Washington .Pasadena J.C .Ohio State .Rice .Stanford	TE	
HASSELBECK, Don HASTY, James HAWKINS, Clarence HAWKINS, Frank HAWKINS, Frank HAWKINS, Mike HAWKINS, Mike HAWTHORNE, Anntaj HAYES, Lester HAYNES, Mike HEINRICH, Don HENDRICKS, Ted HERMANN, Dick HEROCK, Ken HESTER, Jessie HETHERINGTON, Chris HIGHSMITH, Don HILGER, Rusty HILL, Greg HILL, Kenny HILL, Kenny HILL, Renaldo HILL, Rod HINTON, Marcus HIPP, I.M. HOBBS, Daryl HOBERT, Billy Joe HOISINGTON, AI HOLLAND, Jamie HOLLAS, Donald HOLLAS, Donald HOLLOWAY, Brian HOLMBERG, Rob	Colorado .Washington State .Florida A&M .Nevada, Reno .Texas A&I .Pacific .Wisconsin .Texas A&M .Arizona State .Washington .Miami .Florida State .West Virginia .Florida State .Washington .Mideni .Florida State .West Virginia .Florida State .Washington .Florida State .Washington .Florida State .Washington .Florida State .Wale .Michigan State .Oklahoma State .Oklahoma State .Oklahoma State .Vale .Arkansas .Michigan State .Kentucky State .Alcorn State .Nebraska .Pacific .Washington .Pasadena J.C .Ohio State .Rice .Stanford .Penn State	TE DB RB RB LB G DT DB DB DB LB LB LB LB LB TE WR FB RB CB DB	
HASSELBECK, Don HASTY, James HAWKINS, Clarence HAWKINS, Frank HAWKINS, Frank HAWKINS, Mike HAWKINS, Wayne HAWTHORNE, Anntaj HAYES, Lester HAYNES, Mike HEINRICH, Don HENDRICKS, Ted HERMANN, Dick HEROCK, Ken HESTER, Jessie HETHERINGTON, Chris HIGHSMITH, Don HILGER, Rusty HILL, Greg HILL, Kenny HILL, Madre HILL, Rod HINTON, Marcus HIPP, I.M. HOBBS, Daryl HOBERT, Billy Joe HOISINGTON, AI HOLLAND, Jamie HOLLAS, Donald HOLLOWAY, Brian HOLLMES, Lester	Colorado Washington State Florida A&M Nevada, Reno Texas A&I Pacific Wisconsin Texas A&M Arizona State Washington Miami Florida State West Virginia Florida State Vale Michigan State Oklahoma State Oklahoma State Oklahoma State Oklahoma State Tyale Oklahoma State	TE	
HASSELBECK, Don HASTY, James HAWKINS, Clarence HAWKINS, Frank HAWKINS, Frank HAWKINS, Mike HAWKINS, Mike HAWTHORNE, Anntaj HAYES, Lester HAYNES, Mike HEINRICH, Don HENDRICKS, Ted HERMANN, Dick HEROCK, Ken HESTER, Jessie HETHERINGTON, Chris HIGHSMITH, Don HILGER, Rusty HILL, Greg HILL, Kenny HILL, Kenny HILL, Renaldo HILL, Rod HINTON, Marcus HIPP, I.M. HOBBS, Daryl HOBERT, Billy Joe HOISINGTON, AI HOLLAND, Jamie HOLLAS, Donald HOLLAS, Donald HOLLOWAY, Brian HOLMBERG, Rob	Colorado .Washington State .Florida A&M .Nevada, Reno .Texas A&I .Pacific .Wisconsin .Texas A&M .Arizona State .Washington .Miami .Florida State .West Virginia .Florida State .West Virginia .Florida State .Wichigan State .Oklahoma State .Oklahoma State .Oklahoma State .Oklahoma State .Vale .Arkansas .Michigan State .Arcon State .Alcorn State .Nebraska .Pacific .Washington .Pasadena J.C .Ohio State .Rice .Stanford .Penn State .Jackson State .Texas A&M	TE	

HOSKINS, Derrick	Southern Mississippi	DB	1992-95
HOSTETLER, Jeff			
HOWARD, Desmond	.Michigan	.WR	1997-98
HOYING, Bobby	.Ohio State	.QB	1999-01
HUBBARD, Marv			
HUDSON, Bob	.Northeast Oklahoma	.RB	1973-74
HUDDLESTON, John			
HUMM, David	Nehraska	OB -	1975-79 1983-84
HUNLEY, Ricky	Arizona	.LB	
HUSTED, Michael	.Virginia	.K	1999
	-1-		
IOANE, Junior			
IRONS, Gerald			
IRONS, Grant			
ISMAIL, Hagriib		.vvn	1993-93
JACKSON, Bo		.RB	1987-90
JACKSON, Bobby	.New Mexico State	.RB	1964
JACKSON, Grady			
JACKSON, Leonard	.Oklahoma State	.LB	
JACKSON, Monte			
JACKSON, Richard			
JACKSON, Steve			
JACOBS, Proverb			
JAEGER, Jeff			
JAGIELSKI, Harry			
JAKOWENKO, George			
JAMES, Tory	.Louisiana State	.DB	2000-02
JANIKOWSKI, Sebastian			
JASPER, Ed			
JELACIC, Jon			
JENKINS, Robert	Northern Arizona	.I	1994-96
JENNINGS. Brandon	Toyas A&M	.nd	2000 02
JENNINGS, Rick			
JENSEN, Derrick			
JENSEN, Russ			
JETT, James			
JIMERSON, A.J			
JOHNSON, Eric			
JOHNSON, Kevin			
JOHNSON, Rob			
JOHNSON, Teyo			
JOHNSON, Tim			
JOHNSTON, Mark	.Northwestern	.DB	1964
JOHNSTONE, Lance			
JOLLEY, Doug			
JONES, Calvin	.Nebraska	.KB	1994-95
JONES, Horace			
JONES, Jim			
JONES, Mike			
JONES, Sean			
JONES, Willie			
JORDAN, Charles			
JORDAN, LaMont	.Maryland	.RB	
JORDAN, Randy			
JORDAN, Shelby			
JUNKIN, Trey			
Contrart, 110y	-K-		.1000 00, 1000
KAUFMAN, Napoleon		.RB	1995-00
KEATING, Tom	.Michigan	.DT	1966-72
KELLY, Joe			
KELLY, Tommy			
KENNEDY, Lincoln			
KEYES, Bob			
KIDD, Carl			

KIMMEL, Jamie	0	I D	4000.00
	Syracuse	LB	1986-88
KING, Emanuel	Alabama	LB	1989
KING, Joe			
KING, Kenny			
KING, Linden			
KINLAW, Reggie	Oklahoma	DT	1979-84
KIRBY, Terry			
KINDI, ICIIY	viigiilia	<u>n</u> D	2000-02
KLEIN, Dick	lowa		1963-64
KLINGER. David	Houston	QB	1996-97
KNIGHT, Marcus			
KOCH, Pete			
KOCOUREK, Dave	Wisconsin	TE	1967-68
KOEGEL, Warren			
KOHN, Tim			
KORVER, Kelvin	Northwestern (lowa)	DT	1973-77
KOWALCZYK, Walt			
NOVALOZIN, Walt	viionigan otate		
	Texas		
KRAKOSKI, Joe	Illinois	DB	1963-66
KRUSE, Bob			
KUNZ, Terry			
KWALICK, Ted	. Penn State	TE	1975-77
KYSAR, Jeff	Arizona State	Т	1005-06
KTOAH, Jell			1333-30
	-L-		
LACHEY, Jim	Ohio State	T	1988
LAMONICA, Daryle			
LAND, Dan			
LANIER. Ken	. Florida State	T	1993
LARSCHIED, Jack			
LARSON, Paul			
LASKEY, Bill	Michigan	LB	1966-70
LASSITER, Issac			
LATHAN, Greg			
LAWRENCE, Henry	Florida A&M	T	1974-86
LAWRENCE, Larry	lowa	OB	107/1-75
LECHLER, Shane			
LEE, Zeph	Southern California	RB-DB	1987-89
LEKKERKERKER, Brad			
LEVITT, Chad			
LEWIS, Albert	Grambling	DB	1994-98
LEWIS, Bill			
LEWIS, Garry			
LEWIS, Harold	Houston	RB	1962
LEWIS, Tahaun	Nehraska	DB	1991
LILES, Alva			1980
LLOYD, Doug	North Dakota State	RR	
LOCKETT Wade			
			1991
	Cal State-Fullerton	WR	
LOCKLIN, Billy Ray	Cal State-Fullerton	WR	1991 1987 1960
LOCKLIN, Billy Ray LOFTON, James	Cal State-Fullerton	WR	1991 1987 1960 1987-88
LOCKLIN, Billy Ray LOFTON, James	Cal State-Fullerton	WR	1991 1987 1960 1987-88
LOCKLIN, Billy Ray LOFTON, James LONG, Howie	Cal State-FullertonNew Mexico StateStanford	WR	1991 1987 1960 1987-88 1981-93
LOCKLIN, Billy Ray LOFTON, James LONG, Howie LOTT, Billy	Cal State-Fullerton New Mexico State Stanford .Villanova Mississippi	WR G WR DE-DT RB	1991 1987 1960 1987-88 1981-93
LOCKLIN, Billy Ray LOFTON, James LONG, Howie	Cal State-Fullerton New Mexico State Stanford .Villanova Mississippi	WR G WR DE-DT RB	1991 1987 1960 1987-88 1981-93
LOCKLIN, Billy Ray LOFTON, James LONG, Howie LOTT, Billy LOTT, Ronnie	. Cal State-Fullerton . New Mexico State . Stanford . Villanova . Mississippi . Southern California	WR G WR DE-DT RB	1991 1987 1960 1987-88 1981-93 1960 1991-92
LOCKLIN, Billy Ray LOFTON, James LONG, Howie LOTT, Billy LOTT, Ronnie LOUDERBACK, Tom	. Cal State-Fullerton . New Mexico State . Stanford . Villanova . Mississippi . Southern California . San Jose State	.WR .G .WR .DE-DT .RB .DB	
LOCKLIN, Billy Ray LOFTON, James LONG, Howie LOTT, Billy LOTT, Ronnie LOUDERBACK, Tom LOVE, Clarence	Cal State-Fullerton New Mexico State Stanford Villanova Mississippi Southern California San Jose State Toledo	.WR .G .WR .DE-DT .RB .DB .LB	
LOCKLIN, Billy Ray LOFTON, James LONG, Howie LOTT, Billy LOTT, Ronnie LOUDERBACK, Tom LOVE, Clarence LYNCH, Lorenzo	Cal State-Fullerton New Mexico State Stanford Villanova Mississippi Southern California San Jose State Toledo Sacramento State	. WR . G . WR . DE-DT . RB . DB . LB . DB	
LOCKLIN, Billy Ray LOFTON, James LONG, Howie LOTT, Billy LOTT, Ronnie LOUDERBACK, Tom LOVE, Clarence LYNCH, Lorenzo	Cal State-Fullerton New Mexico State Stanford Villanova Mississippi Southern California San Jose State Toledo Sacramento State	. WR . G . WR . DE-DT . RB . DB . LB . DB	
LOCKLIN, Billy Ray LOFTON, James LONG, Howie LOTT, Billy LOTT, Ronnie LOUDERBACK, Tom LOVE, Clarence	Cal State-Fullerton New Mexico State Stanford Villanova Mississippi Southern California San Jose State Toledo Sacramento State Washington	. WR . G . WR . DE-DT . RB . DB . LB . DB	
LOCKLIN, Billy Ray LOFTON, James LONG, Howie LOTT, Billy LOTT, Ronnie LOUDERBACK, Tom LOVE, Clarence LYNCH, Lorenzo LYONS, Lamar	Cal State-Fullerton New Mexico State Stanford Villanova Mississippi Southern California San Jose State Toledo Sacramento State Washington	.WR .G .WR .DE-DT .RB .DB .LB .DB .DB	
LOCKLIN, Billy Ray LOFTON, James LONG, Howie LOTT, Billy LOTT, Ronnie LOUDERBACK, Tom LOVE, Clarence LYNCH, Lorenzo LYONS, Lamar  MACON, Ed	Cal State-Fullerton New Mexico State Stanford Villanova Mississippi Southern California San Jose State Toledo Sacramento State Washington -M- Pacific	.WR .G .WR .DE-DT .RB .DB .LB .DB .DB	
LOCKLIN, Billy Ray LOFTON, James LONG, Howie LOTT, Billy LOTT, Ronnie LOUDERBACK, Tom LOVE, Clarence LYNCH, Lorenzo LYONS, Lamar  MACON, Ed	Cal State-Fullerton New Mexico State Stanford Villanova Mississippi Southern California San Jose State Toledo Sacramento State Washington -M- Pacific	.WR .G .WR .DE-DT .RB .DB .LB .DB .DB	
LOCKLIN, Billy Ray LOFTON, James LONG, Howie LOTT, Billy LOTT, Ronnie LOUDERBACK, Tom LOVE, Clarence LYNCH, Lorenzo LYONS, Lamar  MACON, Ed MacKINNON, Jacque	Cal State-Fullerton New Mexico State Stanford Villanova Mississippi Southern California San Jose State Toledo Sacramento State Washington  M Pacific Colgate	. WR	
LOCKLIN, Billy Ray LOFTON, James LONG, Howie LOTT, Billy LOTT, Ronnie LOUDERBACK, Tom LOVE, Clarence LYNCH, Lorenzo LYONS, Lamar  MACON, Ed MacKINNON, Jacque MANN Frrol	Cal State-Fullerton New Mexico State Stanford Villanova Mississippi Southern California San Jose State Toledo Sacramento State Washington Pacific Colgate North Dakota	.WR .G .WR .DE-DT .RB .DB .DB .DB .DB	
LOCKLIN, Billy Ray LOFTON, James LONG, Howie LOTT, Billy LOTT, Ronnie LOUDERBACK, Tom LOVE, Clarence LYNCH, Lorenzo LYONS, Lamar  MACON, Ed MacKINNON, Jacque MANN, Errol MANOUKIAN, Don	Cal State-Fullerton New Mexico State Stanford Villanova Mississippi Southern California San Jose State Toledo Sacramento State Washington  Pacific Colgate North Dakota Stanford	.WR .G .WR .DE-DT .RB .DB .LB .DB .DB .DB .DB .DB .TE .K	
LOCKLIN, Billy Ray LOFTON, James LONG, Howie LOTT, Billy LOTT, Ronnie LOUDERBACK, Tom LOVE, Clarence LYNCH, Lorenzo LYONS, Lamar  MACON, Ed MacKINNON, Jacque MANN, Errol MANOUKIAN, Don MARINOVICH, Mary	Cal State-Fullerton New Mexico State Stanford Villanova Mississippi Southern California San Jose State Toledo Sacramento State Washington  M Pacific Colgate North Dakota Stanford Southern California	. WR . G . WR . DE-DT . RB . DB . LB . DB . DB . DB . DB . DB . TE . K	
LOCKLIN, Billy Ray LOFTON, James LONG, Howie LOTT, Billy LOTT, Ronnie LOUDERBACK, Tom LOVE, Clarence LYNCH, Lorenzo LYONS, Lamar  MACON, Ed MacKINNON, Jacque MANN, Errol MANOUKIAN, Don MARINOVICH, Mary	Cal State-Fullerton New Mexico State Stanford Villanova Mississippi Southern California San Jose State Toledo Sacramento State Washington  M Pacific Colgate North Dakota Stanford Southern California	. WR . G . WR . DE-DT . RB . DB . LB . DB . DB . DB . DB . DB . TE . K	
LOCKLIN, Billy Ray LOFTON, James LONG, Howie LOTT, Billy LOTT, Ronnie LOUDERBACK, Tom LOVE, Clarence LYNCH, Lorenzo LYONS, Lamar  MACON, Ed MacKINNON, Jacque MANN, Errol MANOUKIAN, Don MARINOVICH, Marv MARINOVICH, Todd	Cal State-Fullerton New Mexico State Stanford Villanova Mississippi Southern California San Jose State Toledo Sacramento State Washington Pacific Colgate North Dakota Stanford Southern California Southern California	. WR	
LOCKLIN, Billy Ray LOFTON, James LONG, Howie LOTT, Billy LOTT, Ronnie LOUDERBACK, Tom LOVE, Clarence LYNCH, Lorenzo LYONS, Lamar  MACON, Ed MacKINNON, Jacque MANN, Errol MANOUKIAN, Don MARINOVICH, Marv MARINOVICH, Todd MARSH, Curt	Cal State-Fullerton New Mexico State Stanford Villanova Mississippi Southern California San Jose State Toledo Sacramento State Washington  -M- Pacific Colgate North Dakota Stanford Southern California Southern California Southern California Washington	. WR	
LOCKLIN, Billy Ray LOFTON, James LONG, Howie LOTT, Billy LOTT, Ronnie LOUDERBACK, Tom LOVE, Clarence LYNCH, Lorenzo LYONS, Lamar  MACON, Ed MacKINNON, Jacque MANN, Errol MANOUKIAN, Don MARINOVICH, Marv MARINOVICH, Todd MARSH, Curt	Cal State-Fullerton New Mexico State Stanford Villanova Mississippi Southern California San Jose State Toledo Sacramento State Washington  -M- Pacific Colgate North Dakota Stanford Southern California Southern California Southern California Washington	. WR	
LOCKLIN, Billy Ray LOFTON, James LONG, Howie LOTT, Billy LOTT, Ronnie LOUDERBACK, Tom LOVE, Clarence LYNCH, Lorenzo LYONS, Lamar  MACON, Ed MacKINNON, Jacque MANN, Errol MANOUKIAN, Don MARINOVICH, Marv MARINOVICH, Todd MARSH, Curt MARTIN, Rod	Cal State-Fullerton New Mexico State Stanford Villanova Mississippi Southern California San Jose State Toledo Sacramento State Washington	.WR .G .WR .DE-DT .RB .DB .DB .DB .DB .DB .CB .CB .CB .CB .CB .CB .CB .CB .CB .C	
LOCKLIN, Billy Ray LOFTON, James LONG, Howie LOTT, Billy LOTT, Ronnie LOUDERBACK, Tom LOVE, Clarence LYNCH, Lorenzo LYONS, Lamar  MACON, Ed MacKINNON, Jacque MANN, Errol MANOUKIAN, Don MARINOVICH, Marv MARINOVICH, Todd MARSH, Curt MARTIN, Rod MARTIN, Tee	Cal State-Fullerton New Mexico State Stanford Villanova Mississippi Southern California San Jose State Toledo Sacramento State Washington  M Pacific Colgate North Dakota Stanford Southern California Southern California Southern California Washington Southern California Tennessee	.WR .G .WR .DE-DT .RB .DB .DB .DB .DB .DB .CB .CB .CB .CG .G .GG .GG .QB .GG .QB	
LOCKLIN, Billy Ray LOFTON, James LONG, Howie LOTT, Billy LOTT, Ronnie LOUDERBACK, Tom LOVE, Clarence LYNCH, Lorenzo LYONS, Lamar  MACON, Ed MacKINNON, Jacque MANN, Errol MANOUKIAN, Don MARINOVICH, Marv MARINOVICH, Todd MARSH, Curt MARTIN, Rod MARTIN, Tee MARTINI, Rich	Cal State-Fullerton New Mexico State Stanford Villanova Mississippi Southern California San Jose State Toledo Sacramento State Washington Pacific Colgate North Dakota Stanford Southern California Southern California Southern California Vashington Southern California Vashington Southern California California California California California	. WR	
LOCKLIN, Billy Ray LOFTON, James LONG, Howie LOTT, Billy LOTT, Ronnie LOUDERBACK, Tom LOVE, Clarence LYNCH, Lorenzo LYONS, Lamar  MACON, Ed MacKINNON, Jacque MANN, Errol MANOUKIAN, Don MARINOVICH, Marv MARINOVICH, Todd MARSH, Curt MARTIN, Rod MARTIN, Tee MARTINI, Rich	Cal State-Fullerton New Mexico State Stanford Villanova Mississippi Southern California San Jose State Toledo Sacramento State Washington Pacific Colgate North Dakota Stanford Southern California Southern California Southern California Vashington Southern California Vashington Southern California California California California California	. WR	
LOCKLIN, Billy Ray LOFTON, James LONG, Howie LOTT, Billy LOTT, Ronnie LOUDERBACK, Tom LOVE, Clarence LYNCH, Lorenzo LYONS, Lamar  MACON, Ed MacKINNON, Jacque MANN, Errol MANOUKIAN, Don MARINOVICH, Marv MARINOVICH, Todd MARSH, Curt MARTIN, Rod MARTIN, Rod MARTINI, Rich MARVIN, Mickey	Cal State-Fullerton New Mexico State Stanford Villanova Mississippi Southern California San Jose State Toledo Sacramento State Washington  — M— Pacific Colgate North Dakota Stanford Southern California Southern California Southern California Southern California Tennessee California-Davis Tennessee	.WR .G .WR .DE-DT .RB .DB .DB .DB .DB .DB .CB .CB .CB .CB .CB .CB .CB .CB .CB .C	
LOCKLIN, Billy Ray LOFTON, James LONG, Howie LOTT, Billy LOTT, Ronnie LOUDERBACK, Tom LOVE, Clarence LYNCH, Lorenzo LYONS, Lamar  MACON, Ed MacKINNON, Jacque MANN, Errol MANOUKIAN, Don MARINOVICH, Marv MARINOVICH, Todd MARSH, Curt MARTIN, Rod MARTIN, Rod MARTIN, Tee MARTINI, Rich MARVIN, Mickey MARYLAND, Russell	Cal State-Fullerton New Mexico State Stanford Villanova Mississippi Southern California San Jose State Toledo Sacramento State Washington  -M- Pacific Colgate North Dakota Stanford Southern California Southern California Southern California Tennessee California-Davis Tennessee Miami	.WR .G .WR .DE-DT .RB .DB .DB .DB .DB .DB .CB .CB .CB .CB .CB .CB .CB .CB .CB .C	
LOCKLIN, Billy Ray LOFTON, James LONG, Howie LOTT, Billy LOTT, Ronnie LOUDERBACK, Tom LOVE, Clarence LYNCH, Lorenzo LYONS, Lamar  MACON, Ed MacKINNON, Jacque MANN, Errol MANOUKIAN, Don MARINOVICH, Marv MARINOVICH, Todd MARSH, Curt MARTIN, Rod MARTIN, Tee MARTINI, Rich MARVIN, Mickey MARYLAND, Russell MASON, Lindsey	Cal State-Fullerton New Mexico State Stanford Villanova Mississippi Southern California San Jose State Toledo Sacramento State Washington  M  Pacific Colgate North Dakota Stanford Southern California Southern California Washington Southern California Coughtern California Southern California Coughtern California Coughtern California Southern California Coughtern Ca	.WR .G .WR .DE-DT .RB .DB .DB .DB .DB .DB .CDB .DB .CDB .CDB	
LOCKLIN, Billy Ray LOFTON, James LONG, Howie LOTT, Billy LOTT, Ronnie LOUDERBACK, Tom LOVE, Clarence LYNCH, Lorenzo LYONS, Lamar  MACON, Ed MacKINNON, Jacque MANN, Errol MANOUKIAN, Don MARINOVICH, Marv MARINOVICH, Todd MARSH, Curt MARTIN, Rod MARTIN, Rod MARTIN, Tee MARTINI, Rich MARVIN, Mickey MARYLAND, Russell	Cal State-Fullerton New Mexico State Stanford Villanova Mississippi Southern California San Jose State Toledo Sacramento State Washington  M  Pacific Colgate North Dakota Stanford Southern California Southern California Washington Southern California Coughtern California Southern California Coughtern California Coughtern California Southern California Coughtern Ca	.WR .G .WR .DE-DT .RB .DB .DB .DB .DB .DB .CDB .DB .CDB .CDB	
LOCKLIN, Billy Ray LOFTON, James LONG, Howie LOTT, Billy LOTT, Ronnie LOUDERBACK, Tom LOVE, Clarence LYNCH, Lorenzo LYONS, Lamar  MACON, Ed MacKINNON, Jacque MANN, Errol MANOUKIAN, Don MARINOVICH, Marv MARINOVICH, Todd MARTIN, Rod MARTIN, Tee MARTINI, Tee MARVIN, Mickey MARVLAND, Russell MASON, Lindsey MATSOS, Arch	Cal State-Fullerton New Mexico State Stanford Villanova Mississippi Southern California San Jose State Toledo Sacramento State Washington M— Pacific Colgate North Dakota Stanford Southern California Southern California Southern California Colgate North Dakota Stanford Southern California Couthern California Tennessee California-Davis Tennessee Miami Kansas Michigan State	.WR .G .WR .DE-DT .RB .DB .DB .DB .DB .DB .CB .CB .CB .CB .CB .CB .CB .CB .CB .C	
LOCKLIN, Billy Ray LOFTON, James LONG, Howie LOTT, Billy LOTT, Ronnie LOUDERBACK, Tom LOVE, Clarence LYNCH, Lorenzo LYONS, Lamar  MACON, Ed MacKINNON, Jacque MANN, Errol MANOUKIAN, Don MARINOVICH, Marv MARINOVICH, Todd MARSH, Curt MARTIN, Rod MARTIN, Tee MARTINI, Rich MARVIN, Mickey MARYLAND, Russell MASON, Lindsey MATSOS, Arch MATTINES	Cal State-Fullerton New Mexico State Stanford Villanova Mississippi Southern California San Jose State Toledo Sacramento State Washington  -M- Pacific Colgate North Dakota Stanford Southern California Southern California Southern California Tennessee California-Davis Tennessee Miami Kansas Michigan State	.WR .G .WR .DE-DT .RB .DB .DB .DB .DB .DB .CB .CG .G	
LOCKLIN, Billy Ray LOFTON, James LONG, Howie LOTT, Billy LOTT, Ronnie LOUDERBACK, Tom LOVE, Clarence LYNCH, Lorenzo LYONS, Lamar  MACON, Ed MacKINNON, Jacque MANN, Errol MANOUKIAN, Don MARINOVICH, Marv MARINOVICH, Todd MARTIN, Rod MARTIN, Tee MARTINI, Tee MARVIN, Mickey MARVLAND, Russell MASON, Lindsey MATSOS, Arch	Cal State-Fullerton New Mexico State Stanford Villanova Mississippi Southern California San Jose State Toledo Sacramento State Washington  -M- Pacific Colgate North Dakota Stanford Southern California Southern California Southern California Tennessee California-Davis Tennessee Miami Kansas Michigan State	.WR .G .WR .DE-DT .RB .DB .DB .DB .DB .DB .CB .CG .G	

MAXWELL, Tom	T A Q M A	DD 1071.7	
MAYBERRY, Doug			
McCALL, Joe			
McCALLUM, Napoleon			
McCLANAHAN, Randy			
McCLOUGHAN, Kent			
McCOLL, Milt			
McCOY, Larry			
McCOY, Mike	.Notre Dame	.DT1977-7	8
McDANIEL, Terry	.Tennessee	.DB1988-9	7
McELROY, Reggie	.West Texas State	.G-T1991-9	2
McELROY, Vann			
McFARLAN, Nyle			
McGLOCKTON, Chester			
McKENZIE, Reggie			
McKINNEY, Odis			
McLEMORE, Chris			
McMATH, Herb			
McMILLEN, Dan			
McMILLIN, Jim	Colorado Stato	DD 1062 6	. /
McMURTRY, Chuck			
McRAE, Charles	Tennessee	.1	ь
MEDLIN, Dan			
MENDENHALL, Terry			
MERCER, Mike			
MERRILL, Mark			
MICKELL, Darren			
MICKENS, Terry	.Florida A&M	.WR1998-0	0
MIDDLETON, Frank	.Arizona	.G2001-0	4
MILLEN, Matt			
MILLER, Alan			
MILLER. Bill			
MILLS, John Henry			
MINCY, Charles			
MINGO, Gene			
MIRALDI. Dean			
MIRER, Rick			
MIRICH, Rex			
MISCHAK, Bob	.U.S. Military Academy	.TE-G1963-6	5
MITCHELL, Tom	.Bucknell	. <u>I</u> E196	6
MIX, Ron			
MOFFETT, Tim			
MONTALBO, Mel			
MONTEZ, Alfred			
MONTGOMERY, Cle			
MONTGOMERY, Tyrone	.Mississippi	.RB1993-9	4
MONTOYA, Max	.UCLA	.G1990-9	4
MOODY, Keith	.Syracuse	.DB198	0
MOORE, Bob			
MOORE, Manfred			
MORANT, Johnnie			
MORRIS, Riley	Florida A&M	DF 1960-6	2
MORRISON, Dave	Southwest Texas State	DB 196	2
MORRISON, Kirk	San Diego State	I.B. 200	15
MORROW, Tom	Southorn Mississippi	DR 1062.6	:4
MORTON, Mike	North Carolina	.DD1902-0	4
MOSEBAR, Don			
MOSEBAR, DOIL	.Southern California	.0-0-11983-9	4
MOSS, Randy			
MOSS, Winston			
MOSTARDI, Rich			
MRAZ, Mark			
MUELLER, Vance			
MUHAMMAD, Calvin			
MUIRBROOK, Shay			
MURANSKY, Ed			
MURDOCK, Jesse			
MUSTAFAA, Najee			
		.DB199	
	.Georgia Tech		
MYLES, Toby	.Georgia Tech	.G-T2000-0	1
MYLES, Toby	.Georgia Tech	.G-T2000-0	1
MYLES, Toby	.Georgia Tech	.G-T	)1 )4
MYLES, Toby	.Georgia Tech	.G-T2000-0 .DB200 .K199	)1 )4 )9

NEWMAN, Anthony	Oregon	DB	
NICKLAS, Pete	Baylor	T	1962
NOBLE, Mike	. Stanford	LB	1987
NORRIS, Jim			
NOVSEK, Joe			
NOVOLN, doe	-0-	DL	
OATS, Carleton		DT	1005 70
OGAS, Dave			
OGLESBY, Paul			
OLIVER, Ralph			
OSBORNE, Chuck	Arizona	DT	
OSBORNE, Clancy	Arizona State	LB	1963-64
O'STEEN, Dwayne			
OTTO, Gus			
OTTO, dus			
OWENS, Burgess			
OWENS, burgess		DB	1960-62
	_P_		
PAPAC, Nick			
PARILLI, Babe			
PARKER, Andy	Utah	TE	1984-88, 1990
PARKS, Nate	. Stanford	G-T	1999-00
PARRELLA, John			
PASTORINI, Dan			
PATTEN, Joel			
PATTERSON, Elvis			
PATTISON, Mark			
PEAR, Dave	Washington	DT	
PEAT, Todd	Northern Illinois	G	1990, 1992-93
PEETE, Rodney	Southern California	QB	
PERRY, Gerald			
PERRY, Mario			
PERRYMAN, Raymond			
PETERS, Volney			
PETERSON, Calvin			
PHILLIPS, Charles			
PHILLIPS, Irvin			
PHILLIPS, Jess	Michigan State	RB	1975
PHILYAW, Charles	Texas Southern	DE	
PICKEL, Bill			
PICKENS, Bruce			
PIERSON, Shurron			
PITTS, Frank			
PLUNKETT, Jim			
POPE, Marquez			
PORTER, Jerry	West Virginia	WR	
PORTER, Kerry	Washington State	RB	1989
POWELL, Art			
POWELL. Charlie			
POWERS, Warren			
PREBOLA, Gene			
PRICE, Dennis			
PRIOR, Anthony			
PROUT, Bob			
PRUITT, Greg	Oklahoma	RB	
PYLE, Palmer	Michigan State	G	1966
PYLES, David	Miami (Ohio)	T	1987
,	-Q-		
QUEEN, Jeff		DR TE	1072 72
QULLIN, Jell	iviorgan state	nb-1L	
DAE MI	-K-	0.0	1070 70
RAE, Mike			
RAMSEY, Derrick			
RATHMAN, Tom			
RAY, Marcus			
REDMOND,J.R	Arizona State	RB	
REESE, Archie			
REGENT, Shawn			
REINFELDT, Mike	Missonsin Milwayles	o	1070
DEVAIOURE BILL		םע	19/6
REYNOLDS, Billy	riusburgn		1960
REYNOLDS, M.C			
RICE, Floyd			
RICE, Harold	Tennessee State	DE	1971
RICE, Jerry			

RICE, Ken	Auburn	т	1064 65
RICH, Randy			
RIDDICK, Louis			
RIDDLE, Ryan			
RIDLEHUBER, Preston			
RIEHM, Chris			
RIEVES. Charles			
RISON, Andre			
RITCHIE. Jon			
RIVERA, Hank	. Oregon State	.DB	1962
RIVERS, David		.QB	2004
ROBBINS, Austin			
ROBBINS, Barret	Texas Christian	.C	1995-03
ROBERSON, Bo	Cornell	.WR	1962-65
ROBERTS, Cliff			
ROBINSON, Greg			
ROBINSON, Jerry	UCLA	. <u>LB</u>	1985-91
ROBINSON, Johnny			
ROBISKIE, Terry	Louisiana State	.RB	1977-79
RODERICK, John			
RODRIGUEZ, Mike			
ROEDEL, Herb			
ROMANO, Jim			
ROMANOWSKI, Bill			
ROSENSTEIL, Bob			
ROUTT, Stanford			
ROWE. Dave			
RUBKE, Karl			
RUSSELL, Booker			
RUSSELL, Darrell	Southern California	DT-DE	1007-01
HOOOLLE, Darron	- <b>S</b> -		1007 01
SABAL, Ron		Т	1960-61
SANDS, Terdell	Tennessee Chattanooga	DT	2003-05
SANTIAGO, O.J.			
SAPP, Warren			
SCHMAUTZ, Ray			
SCHIVIAUTZ. nav	3an Dieuo State	.LD	1900
SCHROEDER, Jay			
	UCLA	.QB	1988-92
SCHROEDER, Jay	UCLA	.QB	1988-92
SCHROEDER, Jay	. UCLA	.QB	1988-92 1965-70 2004-05 2002-03
SCHROEDER, Jay SCHUH, Harry SCHWEIGERT, Stuart SCOTT, Carey SEALE, Sam	. UCLA	.QB	1988-92 1965-70 2004-05 2002-03 -87; 1992
SCHROEDER, Jay SCHUH, Harry SCHWEIGERT, Stuart SCOTT, Carey SEALE, Sam SEILER, Paul	. UCLA	.QB	1988-92 1965-70 2004-05 2002-03 87; 1992 1971-73
SCHROEDER, Jay SCHUH, Harry SCHWEIGERT, Stuart SCOTT, Carey SEALE, Sam SEILER, Paul SHABAZZ, Sideeq	. UCLA . Memphis State . Purdue . Kentucky State . Western State (Col.) . Notre Dame . New Mexico State	.QB	. 1988-92 . 1965-70 . 2004-05 . 2002-03 87; 1992 . 1971-73 2003
SCHROEDER, Jay SCHUH, Harry SCHWEIGERT, Stuart SCOTT, Carey SEALE, Sam SEILER, Paul SHABAZZ, Sideeq SHAW, Glenn	UCLA Memphis State Purdue Kentucky State Western State (Col.) Notre Dame New Mexico State Kentucky	.QB	. 1988-92 . 1965-70 . 2004-05 . 2002-03 87; 1992 . 1971-73 2003 . 1963-64
SCHROEDER, Jay SCHUH, Harry SCHWEIGERT, Stuart SCOTT, Carey SEALE, Sam SEILER, Paul SHABAZZ, Sideeq SHAW, Glenn SHAW, Terrance	UCLA Memphis State Purdue Kentucky State Western State (Col.) Notre Dame New Mexico State Kentucky Stephen F. Austin	.QB	1988-92 1965-70 2004-05 2002-03 87; 1992 1971-73 2003 1963-64 2002-03
SCHROEDER, Jay SCHUH, Harry SCHWEIGERT, Stuart SCOTT, Carey SEALE, Sam SEILER, Paul SHABAZZ, Sideeq SHAW, Glenn SHAW, Terrance SHEDD, Kenny	. UCLA Memphis State . Purdue . Kentucky State . Western State (Col.) . Notre Dame . New Mexico State . Kentucky Stephen F. Austin . Northern Iowa	.QB	. 1988-92 . 1965-70 . 2004-05 . 2002-03 87; 1992 . 1971-73 2003 . 1963-64 2002-03 1996-99
SCHROEDER, Jay SCHUH, Harry SCHWEIGERT, Stuart SCOTT, Carey SEALE, Sam SEILER, Paul SHABAZZ, Sideeq SHAW, Glenn SHAW, Terrance SHEDD, Kenny SHELL, Art	UCLA Memphis State Purdue Kentucky State Western State (Col.) Notre Dame New Mexico State Kentucky Stephen F. Austin Northern Iowa Maryland State	.QB .T	1988-92 1965-70 2004-05 2002-03 -87; 1992 1971-73 2003 1963-64 2002-03 1996-99 1968-82
SCHROEDER, Jay SCHUH, Harry SCHWEIGERT, Stuart SCOTT, Carey SEALE, Sam SEILER, Paul SHABAZZ, Sideeq SHAW, Glenn SHAW, Terrance SHEDD, Kenny SHELL, Art SHERMAN, Rod	UCLA Memphis State Purdue Kentucky State Western State (Col.) Notre Dame New Mexico State Kentucky Stephen F. Austin Northern lowa Maryland State Southern California	.QB	.1988-92 .1965-70 .2004-05 .2002-03 .87; 1992 .1971-73 2003 .1963-64 .2002-03 .1996-99 .1968-82 /, 1969-71
SCHROEDER, Jay SCHUH, Harry SCHWEIGERT, Stuart SCOTT, Carey SEALE, Sam SEILER, Paul SHABAZZ, Sideeq SHAW, Glenn SHAW, Terrance SHEDD, Kenny SHELL, Art SHERMAN, Rod SHIPP, Jackie	UCLA Memphis State Purdue Kentucky State Western State (Col.) Notre Dame New Mexico State Kentucky Stephen F. Austin Northern Iowa Maryland State Southern Callifornia Oklahoma	.QB	.1988-92 .1965-70 .2004-05 .2002-03 -87; 1992 .1971-73 2003 .1963-64 .2002-03 .1996-99 .1968-82 ,1969-71 1989
SCHROEDER, Jay SCHUH, Harry SCHWEIGERT, Stuart SCOTT, Carey SEALE, Sam SEILER, Paul SHABAZZ, Sideeq SHAW, Glenn SHAW, Terrance SHEDD, Kenny SHELL, Art SHERMAN, Rod SHIPP, Jackie SHIRKEY, George	UCLA Memphis State Purdue Kentucky State Western State (Col.) Notre Dame New Mexico State Kentucky Stephen F. Austin Northern Iowa Maryland State Southern California Oklahoma Stephen F. Austin	.QB	.1988-92 .1965-70 .2004-05 .2002-03 -87; 1992 .1971-73 2003 .1963-64 .2002-03 .1996-99 .1968-82 /, 1969-71 1989 1962
SCHROEDER, Jay SCHUH, Harry SCHWEIGERT, Stuart SCOTT, Carey SEALE, Sam SEILER, Paul SHABAZZ, Sideeq SHAW, Glenn SHAW, Terrance SHEDD, Kenny SHELL, Art SHERMAN, Rod SHIPP, Jackie SHIRKEY, George SIANI, Mike	UCLA Memphis State Purdue Kentucky State Western State (Col.) Notre Dame New Mexico State Kentucky Stephen F. Austin Northern Iowa Maryland State Southern California Oklahoma Stephen F. Austin	.QB .T	.1988-92 .1965-70 .2004-05 .2002-03 -87; 1992 .1971-73 2003 .1963-64 .2002-03 .1996-99 .1968-82 7, 1969-71 1989 1962
SCHROEDER, Jay SCHUH, Harry SCHWEIGERT, Stuart SCOTT, Carey SEALE, Sam SEILER, Paul SHABAZZ, Sideeq SHAW, Glenn SHAW, Terrance SHEDD, Kenny SHELL, Art SHERMAN, Rod SHIPP, Jackie SHIRKEY, George SIANI, Mike SIMPSON, Jack	UCLA Memphis State Purdue Kentucky State Western State (Col.) Notre Dame New Mexico State Kentucky Stephen F. Austin Northern Iowa Maryland State Southern California Oklahoma Stephen F. Austin Villanova Mississippi	.QB .T	.1988-92 .1965-70 .2004-05 .2002-03 -87; 1992 .1971-73 2003 .1963-64 .2002-03 .1996-99 .1968-82 ,1969-71 1989 1962 .1972-77
SCHROEDER, Jay SCHUH, Harry SCHWEIGERT, Stuart SCOTT, Carey SEALE, Sam SEILER, Paul SHABAZZ, Sideeq SHAW, Glenn SHAW, Terrance SHEDD, Kenny SHELL, Art SHERMAN, Rod SHIPP, Jackie SHIRKEY, George SIANI, Mike SIMPSON, Jack SIMPSON, Willie	UCLA Memphis State Purdue Kentucky State Western State (Col.) Notre Dame New Mexico State Kentucky Stephen F. Austin Northern Iowa Maryland State Southern Callifornia Oklahoma Stephen F. Austin Villanova Mississippi San Francisco State	.QB	.1988-92 .1965-70 .2004-05 .2002-03 -87; 1992 .1971-73 2003 .1966-64 .2002-03 .1996-99 .1968-82 .1969-71 1989 1962 .1972-77 .1962-64 1962
SCHROEDER, Jay SCHUH, Harry SCHWEIGERT, Stuart SCOTT, Carey SEALE, Sam SEILER, Paul SHABAZZ, Sideeq SHAW, Glenn SHAW, Terrance SHEDD, Kenny SHELL, Art SHERMAN, Rod SHIPP, Jackie SHIRKEY, George SIANI, Mike SIMPSON, Jack SIMPSON, Willie SIMS, Barry	UCLA Memphis State Purdue Kentucky State Western State (Col.) Notre Dame New Mexico State Kentucky Stephen F. Austin Northern Iowa Maryland State Southern California Oklahoma Stephen F. Austin Villanova Mississippi San Francisco State Utah	.QB	.1988-92 .1965-70 .2004-05 .2002-03 -87; 1992 .1971-73 2003 .1963-64 .2002-03 .1996-99 .1968-82 (, 1969-71 1989 1962 .1972-77 .1962-64 .1962 .1999-05
SCHROEDER, Jay SCHUH, Harry SCHUH, Harry SCHWEIGERT, Stuart SCOTT, Carey SEALE, Sam SEILER, Paul SHABAZZ, Sideeq SHAW, Glenn SHAW, Terrance SHEDD, Kenny SHELL, Art SHERMAN, Rod SHIPP, Jackie SHIRKEY, George SIANI, Mike SIMPSON, Jack SIMPSON, Jack SIMPSON, Willie SIMS, Barry SISTRUNK, Otis	UCLA Memphis State Purdue Kentucky State Western State (Col.) Notre Dame New Mexico State Kentucky Stephen F. Austin Northern Iowa Maryland State Southern California Oklahoma Stephen F. Austin Villanova Mississippi San Francisco State Utah None	.QB .T	.1988-92 .1965-70 .2004-05 .2002-03 -87; 1992 .1971-73 2003 .1963-64 .2002-03 .1996-99 .1968-82 (, 1969-71 1962 .1972-77 .1962-64 1962 .1999-05 .1972-79
SCHROEDER, Jay SCHUH, Harry SCHWEIGERT, Stuart SCOTT, Carey SEALE, Sam SEILER, Paul SHABAZZ, Sideeq SHAW, Glenn SHAW, Terrance SHEDD, Kenny SHELL, Art SHERMAN, Rod SHIPP, Jackie SHIRKEY, George SIANI, Mike SIMPSON, Jack SIMPSON, Willie SIMS, Barry SISTRUNK, Otis SKREPENAK, Greg	UCLA Memphis State Purdue Kentucky State Western State (Col.) Notre Dame New Mexico State Kentucky Stephen F. Austin Northern lowa Maryland State Southern Callifornia Oklahoma Stephen F. Austin Villanova Mississippi San Francisco State Utah None Michigan	.QB	.1988-92 .1965-70 .2004-05 .2002-03 -87; 1992 .1971-73 2003 .1996-94 .1968-82 .1969-71 1989 1962 .1972-77 .1962-64 1962 .1999-05 .1972-79 .1992-95
SCHROEDER, Jay SCHUH, Harry SCHWEIGERT, Stuart SCOTT, Carey SEALE, Sam SEILER, Paul SHABAZZ, Sideeq SHAW, Glenn SHAW, Terrance SHEDD, Kenny SHELL, Art SHERMAN, Rod SHIPP, Jackie SHIRKEY, George SIANI, Mike SIMPSON, Jack SIMPSON, Willie SIMS, Barry SISTRUNK, Otis SKREPENAK, Greg SLAUGHTER. Chad	UCLA Memphis State Purdue Kentucky State Western State (Col.) Notre Dame New Mexico State Kentucky Stephen F. Austin Northern Iowa Maryland State Southern Callifornia Oklahoma Stephen F. Austin Villanova Mississippi San Francisco State Utah None Michigan Alcorn State	.QB	.1988-92 .1965-70 .2004-05 .2002-03 -87; 1992 .1971-73 2003 .1966-64 .2002-03 .1996-99 .1968-82 .1972-77 .1962 .1972-77 .1962-64 1962 .1972-79 .1992-95 .1972-79 .1992-95
SCHROEDER, Jay SCHUH, Harry SCHWEIGERT, Stuart SCOTT, Carey SEALE, Sam SEILER, Paul SHABAZZ, Sideeq SHAW, Glenn SHAW, Terrance SHEDD, Kenny SHELL, Art SHERMAN, Rod SHIPP, Jackie SHIPP, Jackie SHIRKEY, George SIANI, Mike SIMPSON, Jack SIMPSON, Willie SIMS, Barry SISTRUNK, Otis SKREPENAK, Greg SLAUGHTER, Chad SCHUKEIGERT	UCLA Memphis State Purdue Kentucky State Western State (Col.) Notre Dame New Mexico State Kentucky Stephen F. Austin Northern Iowa Maryland State Southern California Oklahoma Stephen F. Austin Villanova Mississippi San Francisco State Utah None Michigan Alcorn State North Carolina College	.QB .T	.1988-92 .1965-70 .2004-05 .2002-03 -87; 1992 .1971-73 .1963-64 .2002-03 .1996-99 .1968-82 7, 1969-71 .1962-64 .1962-64 .1962 .1999-05 .1972-79 .1992-95 .2002-05 .1967
SCHROEDER, Jay SCHUH, Harry SCHUH, Harry SCHWEIGERT, Stuart SCOTT, Carey SEALE, Sam SEILER, Paul SHABAZZ, Sideeq SHAW, Glenn SHAW, Terrance SHEDD, Kenny SHELL, Art SHERMAN, Rod SHIPP, Jackie SHIRKEY, George SIANI, Mike SIMPSON, Jack SIMPSON, Jack SIMPSON, Willie SIMS, Barry SISTRUNK, Otis SKREPENAK, Greg SLAUGHTER, Chad SLIGH, Richard SLOUGH, Greg	UCLA Memphis State Purdue Kentucky State Western State (Col.) Notre Dame New Mexico State Kentucky Stephen F. Austin Northern lowa Maryland State Southern California Oklahoma Stephen F. Austin Villanova Mississippi San Francisco State Utah None Michigan Alcorn State North Carolina College Southern California	.QB .T	.1988-92 .1965-70 .2004-05 .2002-03 -87; 1992 .1971-73 2003 .1963-64 .2002-03 .1996-99 1969-71 1989 1962 .1972-77 .1962-64 1962 .1999-05 1967 1962 1962 1962 1971-79 1967
SCHROEDER, Jay SCHUH, Harry SCHWEIGERT, Stuart SCOTT, Carey SEALE, Sam SEILER, Paul SHABAZZ, Sideeq SHAW, Glenn SHAW, Terrance SHEDD, Kenny SHELL, Art SHERMAN, Rod SHIPP, Jackie SHIRKEY, George SIANI, Mike SIMPSON, Jack SIMPSON, Willie SIMS, Barry SISTRUNK, Otis SKREPENAK, Greg SLAUGHTER, Chad SLIGH, Richard SLOUGH, Greg SMITH, Anthony	UCLA Memphis State Purdue Kentucky State Western State (Col.) Notre Dame New Mexico State Kentucky Stephen F. Austin Northern Iowa Maryland State Southern California Oklahoma Stephen F. Austin Villanova Mississippi San Francisco State Utah None Michigan Alcorn State North Carolina College Southern California	.QB .T	.1988-92 .1965-70 .2004-05 .2002-03 -87; 1992 .1971-73 2003 .1963-64 .2002-03 .1996-99 .1968-82 .1969-71 1989 1962 .1972-77 .1962-64 1962 .1972-79 .1992-95 .2002-05 1967 1967 1967 1969 19
SCHROEDER, Jay SCHUH, Harry SCHUH, Harry SCHWEIGERT, Stuart SCOTT, Carey SEALE, Sam SEILER, Paul SHABAZZ, Sideeq SHAW, Glenn SHAW, Terrance SHEDD, Kenny SHELL, Art SHERMAN, Rod SHIPP, Jackie SHIRKEY, George SIANI, Mike SIMPSON, Jack SIMPSON, Jack SIMPSON, Willie SIMS, Barry SISTRUNK, Otis SKREPENAK, Greg SLAUGHTER, Chad SLIGH, Richard SLOUGH, Greg	UCLA Memphis State Purdue Kentucky State Western State (Col.) Notre Dame New Mexico State Kentucky Stephen F. Austin Northern lowa Maryland State Southern California Oklahoma Stephen F. Austin Villanova Mississippi San Francisco State Utah None Michigan Alcorn State North Carolina College Southern California	.QB	.1988-92 .1965-70 .2004-05 .2002-03 -87; 1992 .1971-73 2003 .1996-94 .1968-82 .1972-77 1989 1962 .1972-77 .1962-64 1962 .1972-79 1962 .1972-79 1967 .1972-79 1967 .1971-72 1967 .1971-72
SCHROEDER, Jay SCHUH, Harry SCHUH, Harry SCHWEIGERT, Stuart SCOTT, Carey SEALE, Sam SEILER, Paul SHABAZZ, Sideeq SHAW, Glenn SHAW, Terrance SHEDD, Kenny SHELL, Art SHERMAN, Rod SHIPP, Jackie SHIRKEY, George SIANI, Mike SIMPSON, Jack SIMPSON, Jack SIMPSON, Willie SIMS, Barry SISTRUNK, Otis SKREPENAK, Greg SLAUGHTER, Chad SLIGH, Richard SLOUGH, Greg SMITH, Anthony SMITH, Bubba SMITH, Charles SMITH, Charles	UCLA Memphis State Purdue Kentucky State Western State (Col.) Notre Dame New Mexico State Kentucky Stephen F. Austin Northern Iowa Maryland State Southern California Oklahoma Stephen F. Austin Villanova Mississippi San Francisco State Utah None Michigan Alcorn State North Carolina College Southern California Arizona Michigan State Utah Utah North Carolina College Southern California Arizona Michigan State Utah Utah Utah Utah Utah Utah Utah Utah	.QB .T	.1988-92 .1965-70 .2004-05 .2002-03 -87; 1992 .1971-73 .1963-64 .2002-03 .1996-99 .1968-82 7, 1969-71 .1962-64 .1962-64 .1962-64 .1962-65 .1972-79 .1992-95 .2002-05 .1967-1971-72 .1991-97 .1991-97 .1973-74 .1968-74
SCHROEDER, Jay SCHUH, Harry SCHWEIGERT, Stuart SCOTT, Carey SEALE, Sam SEILER, Paul SHABAZZ, Sideeq SHAW, Glenn SHAW, Terrance SHEDD, Kenny SHELL, Art SHERMAN, Rod SHIPP, Jackie SHIPKEY, George SIANI, Mike SIMPSON, Jack SIMPSON, Willie SIMS, Barry SISTRUNK, Otis SKREPENAK, Greg SLAUGHTER, Chad SLIGH, Richard SLOUGH, Greg SMITH, Anthony SMITH, Bubba SMITH, Charles	UCLA Memphis State Purdue Kentucky State Western State (Col.) Notre Dame New Mexico State Kentucky Stephen F. Austin Northern Iowa Maryland State Southern California Oklahoma Stephen F. Austin Villanova Mississippi San Francisco State Utah None Michigan Alcorn State North Carolina College Southern California Arizona Michigan State Utah Utah North Carolina College Southern California Arizona Michigan State Utah Utah Utah Utah Utah Utah Utah Utah	.QB .T	.1988-92 .1965-70 .2004-05 .2002-03 -87; 1992 .1971-73 2003 .1963-64 .2002-03 .1996-99 1962 .1972-77 .1962-64 1962 .1999-05 .1972-79 .1992-95 .2002-05 .1971-72 .1991-97 .1973-74 .1968-74 1961
SCHROEDER, Jay SCHUH, Harry SCHWEIGERT, Stuart SCOTT, Carey SEALE, Sam SEILER, Paul SHABAZZ, Sideeq SHAW, Glenn SHAW, Terrance SHEDD, Kenny SHELL, Art SHERMAN, Rod SHIPP, Jackie SHIRKEY, George SIANI, Mike SIMPSON, Jack SIMPSON, Willie SIMS, Barry SISTRUNK, Otis SKREPENAK, Greg SLAUGHTER, Chad SLIGH, Richard SLOUGH, Greg SMITH, Anthony SMITH, Bubba SMITH, Hal SMITH, James SMITH, James SMITH, Jim	UCLA Memphis State Purdue Kentucky State Western State (Col.) Notre Dame New Mexico State Kentucky Stephen F. Austin Northern lowa Maryland State Southern California Oklahoma Stephen F. Austin Villanova Mississippi San Francisco State Utah None Michigan Alcorn State North Carolina College Southern California Arizona Michigan State Utah Vone Michigan Alcorn State North Carolina College Southern California Arizona Michigan State Utah UCLA Compton J.C Michigan	.QB .T	.1988-92 .1965-70 .2004-05 .2002-03 -87; 1992 .1971-73 2003 .1996-99 .1968-82 .1972-77 .1989 1962 .1972-77 .1962-64 1962 .1972-79 .1992-95 .2002-05 1967 .1971-72 .1991-97 .1973-74 .1968-74 1960 1960 1961
SCHROEDER, Jay SCHUH, Harry SCHWEIGERT, Stuart SCOTT, Carey SEALE, Sam SEILER, Paul SHABAZZ, Sideeq SHAW, Glenn SHAW, Terrance SHEDD, Kenny SHELL, Art SHERMAN, Rod SHIPP, Jackie SHIPP, Jackie SHIPP, Jackie SIMPSON, Jack SIMPSON, Willie SIMPSON, Willie SIMS, Barry SISTRUNK, Otis SKREPENAK, Greg SLAUGHTER, Chad SLIGH, Richard SLOUGH, Greg SMITH, Anthony SMITH, Bubba SMITH, Charles SMITH, Jim SMITH, Jim SMITH, Jim SMITH, Jimmy	UCLA Memphis State Purdue Kentucky State Western State (Col.) Notre Dame New Mexico State Kentucky Stephen F. Austin Northern Iowa Maryland State Southern California Oklahoma Stephen F. Austin Villanova Mississippi San Francisco State Utah None Michigan Alcorn State North Carolina College Southern California Arizona Michigan State Utah Utah None Michigan Alcorn State North Carolina College Southern California Arizona Michigan State Utah UCLA Compton J.C. Michigan Elon	.QB .T	.1988-92 .1965-70 .2004-05 .2002-03 -87; 1992 .1971-73 2003 .1963-64 .2002-03 .1996-99 .1968-82 (, 1969-71 1962 .1972-77 .1962-64 1962 .1972-79 .1992-95 .2002-05 1967 .1971-72 .1991-97 .1971-74 .1961 1961 1961 1961 1961 1961 1961 1961 1963 1961 1961 1963 1961 1961 1961 1963
SCHROEDER, Jay SCHUH, Harry SCHUH, Harry SCHWEIGERT, Stuart SCOTT, Carey SEALE, Sam SEILER, Paul SHABAZZ, Sideeq SHAW, Glenn SHAW, Terrance SHEDD, Kenny SHELL, Art SHERMAN, Rod SHIPP, Jackie SHIRKEY, George SIANI, Mike SIMPSON, Jack SIMPSON, Willie SIMS, Barry SISTRUNK, Otis SKREPENAK, Greg SLAUGHTER, Chad SLIGH, Richard SLOUGH, Greg SMITH, Anthony SMITH, Bubba SMITH, Charles SMITH, James SMITH, Jimm SMITH, Jimm SMITH, Jimm SMITH, Jimm SMITH, Jimmy	UCLA Memphis State Purdue Kentucky State Western State (Col.) Notre Dame New Mexico State Kentucky Stephen F. Austin Northern lowa Maryland State Southern California Oklahoma Stephen F. Austin Villanova Mississippi San Francisco State Utah None Michigan Alcorn State North Carolina College Southern California Arizona Michigan State Utah Utah None Michigan Alcorn State North Carolina College Southern California Arizona Michigan State Utah UCLA Compton J.C. Michigan Elon Alabama	.QB .T	.1988-92 .1965-70 .2004-05 .2002-03 -87; 1992 .1971-73 .1963-64 .2002-03 .1996-99 .1968-82 /, 1969-71 .1989 .1962-64 .1962 .1972-77 .1962-64 .1962 .1999-05 .2002-05 .1967-79 .1971-72 .1991-97 .1973-74 .1968-74 .1960 .1985 .1986-74 .1960 .1984 .2005
SCHROEDER, Jay SCHUH, Harry SCHWEIGERT, Stuart SCOTT, Carey SEALE, Sam SEILER, Paul SHABAZZ, Sideeq SHAW, Glenn SHAW, Terrance SHEDD, Kenny SHELL, Art SHERMAN, Rod SHIPP, Jackie SHIRKEY, George SIANI, Mike SIMPSON, Jack SIMPSON, Willie SIMS, Barry SISTRUNK, Otis SKREPENAK, Greg SLAUGHTER, Chad SLIGH, Richard SLOUGH, Greg SMITH, Anthony SMITH, Bubba SMITH, James SMITH, Jim SMITH, Jimm SMITH, Jimmy SMITH, Kenny SMITH, Kevin	UCLA Memphis State Purdue Kentucky State Western State (Col.) Notre Dame New Mexico State Kentucky Stephen F. Austin Northern Iowa Maryland State Southern California Oklahoma Stephen F. Austin Villanova Mississippi San Francisco State Utah None Michigan Alcorn State North Carolina College Southern California Aizona Michigan State Utah None Michigan Alcorn State North Carolina College Southern California Arizona Michigan State Utah UCLA Compton J.C Michigan Elon Alabama UCLA	.QB .T	.1988-92 .1965-70 .2004-05 .2002-03 -87; 1992 .1971-73 2003 .1963-64 .2002-03 .1996-99 .1968-82 .1969-71 1989 1962 .1972-77 .1962-64 1962 .1999-05 1967 1967 1967 1967 1967 1967 1967 1968-74 1961 1961 1961 1960 1960 1960 1985 1
SCHROEDER, Jay SCHUH, Harry SCHWEIGERT, Stuart SCOTT, Carey SEALE, Sam SEILER, Paul SHABAZZ, Sideeq SHAW, Glenn SHAW, Terrance SHEDD, Kenny SHELL, Art SHERMAN, Rod SHIPP, Jackie SHIPP, Jackie SHIRKEY, George SIANI, Mike SIMPSON, Jack SIMPSON, Willie SIMS, Barry SISTRUNK, Otis SKREPENAK, Greg SLAUGHTER, Chad SLIGH, Richard SLOUGH, Greg SMITH, Anthony SMITH, Bubba SMITH, Jimms SMITH, Jimms SMITH, Jimmy SMITH, Jimmy SMITH, Jimmy SMITH, Kevin SMITH, Ron	UCLA Memphis State Purdue Kentucky State Western State (Col.) Notre Dame New Mexico State Kentucky Stephen F. Austin Northern Iowa Maryland State Southern California Oklahoma Stephen F. Austin Villanova Mississippi San Francisco State Utah None Michigan Alcorn State North Carolina College Southern California Arizona Michigan State Utah UCLA Compton J.C. Michigan Elon Alabama UCLA Wisconsin	.QB .T .DB .DB .DB .WR-DB .1984 .T .DB .RB .DB .WR .T .WR .DB .WR .T .WR .DT .WR .LB .DT .T .DE-DT .T .T .T .LB .DE-DT .T .T .RB .DE .DE .RB .DE .RB .DE .RB .DE .RB .DE .RB .DE .RB .DE .DE .RB .DE .RB .DE .DE .RB .DT .RB .RB .DT .RB .RB .DT .T .T .T .T .LB .DE .DE .DE .DE .RB .DT .RB .DT .RB .RB .DT .RB .RB .DT .RB .RB .DT .RB .RB .RB .T	.1988-92 .1965-70 .2004-05 .2002-03 -87; 1992 .1971-73 .1963-64 .2002-03 .1966-99 .1968-82 /, 1969-71 .1962-64 .1962-64 .1962-64 .1962-05 .1972-79 .1992-95 .2002-05 .1967-1971-72 .1991-97 .1968-74 .1961 .1961 .1965 .1965 .1965 .1965 .1968-74 .1961 .1965 .1986 .1986 .1986 .1986 .1986 .1991-97 .1993-94 .1984 .1974
SCHROEDER, Jay SCHUH, Harry SCHUH, Harry SCHWEIGERT, Stuart SCOTT, Carey SEALE, Sam SEILER, Paul SHABAZZ, Sideeq SHAW, Glenn SHAW, Terrance SHEDD, Kenny SHELL, Art SHERMAN, Rod SHIPP, Jackie SHIRKEY, George SIANI, Mike SIMPSON, Jack SIMPSON, Willie SIMS, Barry SISTRUNK, Otis SKREPENAK, Greg SLAUGHTER, Chad SLIGH, Richard SLOUGH, Greg SMITH, Anthony SMITH, Bubba SMITH, Jimms SMITH, Jimms SMITH, Jimms SMITH, Jimmy SMITH, Kenny SMITH, Ron SMITH, Ron SMITH, Steve	UCLA Memphis State Purdue Kentucky State Western State (Col.) Notre Dame New Mexico State Kentucky Stephen F. Austin Northern Iowa Maryland State Southern California Oklahoma Stephen F. Austin Willanova Mississippi San Francisco State Utah None Michigan Alcorn State North Carolina College Southern California Arizona Michigan State Utah UCLA Compton J.C. Michigan Elon Alabama UCLA Wisconsin Penn State	.QB .T	.1988-92 .1965-70 .2004-05 .2002-03 .87; 1992 .1971-73 2003 .1963-64 .2002-03 .1996-99 .1968-82 (, 1969-71 1962 .1972-77 .1962-64 1962 .1992-05 .1992-05 .1991-97 .1991-97 .1991-97 .1991-97 .1991-97 .1991-97 .19961 1960 1960 1961 1960 1961 1961 1961 1961 1961 1961 1961 1961 1961 1984 2005 1992-94 1974 1974
SCHROEDER, Jay SCHUH, Harry SCHWEIGERT, Stuart SCOTT, Carey SEALE, Sam SEILER, Paul SHABAZZ, Sideeq SHAW, Glenn SHAW, Terrance SHEDD, Kenny SHELL, Art SHERMAN, Rod SHIPP, Jackie SHIPP, Jackie SHIRKEY, George SIANI, Mike SIMPSON, Jack SIMPSON, Willie SIMS, Barry SISTRUNK, Otis SKREPENAK, Greg SLAUGHTER, Chad SLIGH, Richard SLOUGH, Greg SMITH, Anthony SMITH, Bubba SMITH, Jimms SMITH, Jimms SMITH, Jimmy SMITH, Jimmy SMITH, Jimmy SMITH, Kevin SMITH, Ron	UCLA Memphis State Purdue Kentucky State Western State (Col.) Notre Dame New Mexico State Kentucky Stephen F. Austin Northern Iowa Maryland State Southern California Oklahoma Stephen F. Austin Willanova Mississippi San Francisco State Utah None Michigan Alcorn State North Carolina College Southern California Arizona Michigan State Utah UCLA Compton J.C. Michigan Elon Alabama UCLA Wisconsin Penn State	.QB .T	.1988-92 .1965-70 .2004-05 .2002-03 .87; 1992 .1971-73 2003 .1963-64 .2002-03 .1996-99 .1968-82 (, 1969-71 1962 .1972-77 .1962-64 1962 .1992-05 .1992-05 .1991-97 .1991-97 .1991-97 .1991-97 .1991-97 .1991-97 .19961 1960 1960 1961 1960 1961 1961 1961 1961 1961 1961 1961 1961 1961 1984 2005 1992-94 1974 1974

SMITH, Willie	Michigan	DB	1061
COMMED Mile	Wichigan	.nd	1901
SOMMER, Mike	George wasnington	.HB	1963
SPENCER, Ollie			
SPIVEY, Mike			
SQUIREK, Jack	IIIinois	.LB	1982-85
STABLER, Ken	Alabama	.QB	1970-79
STALLS, Dave			
STEINFORT, Fred			
STEMKE, Kevin			
STEPHENS, Rich			
STEWART, Joe			
STINCHCOMB, Matt	Georgia	.T	1999-03
STOKES, Barry	Eastern Michigan	.T	
STONE, Jack	Oregon	T	1961-62
STONE, John	Wake Forest	WD	2004
STONE, Ron	boston College	.G	2004-05
STRACHAN, Steve	Boston College	.RB	1985-89
STREIGEL, Bill	Pacific	.LB	
STUBBLEFIELD, Dana	Kansas	.DT	
SVIHUS, Bob	Southern California	.T	1965-70
SWEENEY, Steve			
SWLLING, Pat	Coorgio Took	DE	1005 06 1000
SWORD, Sam	Georgia recir	.DE	. 1990-90, 1990
SYLVESTER, Steve		.C-G-T	1975-83
	-T-		
TALLEY, Stan	Texas Christian	.K	
TATUM, Jack			
TAUTOLO, John			
TAVES, Josh			
TAYLOR, Billy			
TAYLOR, Malcolm			
TEAL, Willie			
TERESA ,Tony	San Jose State	.RB	1960
TERRELL, David	Texas-Fl Paso	DB	2004
THOMAS, Skip			
THOMAS, William			
THOMS, Art			
TILLMON, Tony			
TODD, Larry	Arizona State	.RB	1965-70
TONGUE, Reggie	. Oregon State	.S	
TOOMAY, Pat			
TORAN, Stacey			
TOMAIN, Stately	Notie Daine		1304-00
TOWNSEND, Greg	I exas Christian	.DE-LB	.1983-93; 1997
TRAPP, James			
TRASK, Orville	Rice	.DT	1962
TREU, Adam	Nebraska	.C-G-T	1997-05
TRUAX, Dalton			
TRUITT, Olanda			
TUIASOSOPO, Marques			
TUITELE, Maugaula			
TURK, Dan	Wisconsin	.C	1989-96
TURNER, Eric	UCLA	.DB	1997-99
TYSON, Richard	Tulsa	.G	1966
	-U-		
UPSHAW, Gene		0	1007.01
UPSHAW, Regan			
URENDA, Herman		.WR	1963
	-V-		
VALDEZ, Vernon	San Diego University	.DB	1962
VAN DIVIER, Randy	Washington	G	1982
van EEGHEN, Mark			
VANNI Namusasi		.nb	4000
VANN, Norwood			
VAN PELT, Brad			
VAUGHAN, Ruben	Colorado	.DT-DE	1982
VELLA, John	Southern California	.G-T	1972-79
VILLAPIANO, Phil			
VOIGHT, Bob			
VOIGITI, DOD	-W-		
WALKED D.		DD	000: 005
WALKER, Denard			2004-2005
WALKER, Derrick	Michigan	.TE	1999
WALKER, Fulton	West Virginia	.DB	1985-86
WALKER, Langston	California	.T	2002-05
, 3			

WALKER, Marguis	Southorn Missouri	D.D.	
WALLACE, Aaron			
WALTER. Andrew			
WARE, Tim			
WARREN, Jimmy			
WARZEKA, Ron			
WASHINGTON, Fabian			
WASHINGTON, Lionel			
WASHINGTON, Ronnie			
WASHINGTON, Ted			
WATTS, Robert	Tevas Tech	DR	1081-84
WAYMER, Dave			
WEATHERS. Carl			
WEAVER, Gary			
WELLS, Warren	Texas Southern	.WR	1967-70
WESTBROOKS, Greg			
WHEATLEY, Tyrone	Michigan	.RB	1999-03
WHEELER, Dwight			
WHEELER, Ron			
WHITE, AlbertoWHITE, Eugene	rexas Southern	.DE	1062
WHITE, Eugene	Clemeon	.nb C-G	1007
WHITTAKER, Scott			
WHITTED, Alvis			
WHITTINGTON, Arthur			
WILKERSON, Bruce	Tennessee	.G-T	1987-94, 1998
WILLIAMS, Brock			
WILLIAMS, David			
WILLIAMS, Demise			
WILLIAMS, Dokie			
WILLIAMS, Harvey			
WILLIAMS, Jamie			
WILLIAMS. Jermaine			
WILLIAMS, K.D.			
WILLIAMS, Howie			
WILLIAMS, Marcus			
WILLIAMS, Randal	New Hampshire	.WR	
WILLIAMS, Ricky	Langston	.DB	1985, 1987
WILLIAMS, Rodney	Arizona	.WR	
WILLIAMS, Sam			
WILLIAMS, Willie			
WILLIAMSON, Fred			
WILLIAMSON, J.R			
WILLIS, Chester	Auburn	.RB	1981-84
WILLIS, Mitch			
WILSON, Marc			
WILSON, Marcus			
WILSON, Nemiah			
WILSON, Olis	Fact Toyas State	OR	1008-00
WINANS. Jeff			
WISE, Mike			
WISNIEWSKI, Steve	Penn State	.G	
WOLFF, Scott			
WONG, Joe	Brigham Young	.G-T	
WOOD, Dick	Auburn	.QB	1965
WOODEN, Terry			
WOODS, Chris			
WOODSON, Charles			
WRIGHT, Alexander	Auburn	WR	1992-94
WRIGHT, Steve			
WYATT, Alvin			
	-Y-		
YOUSO, Frank		.T	1963-65
ZEOLIED D' L	- <b>Z</b> -	_	
ZECHER, Rich	Utah State	.I	1965
ZEREOUE, Amos			
2000, JUIII	uoise olale		

## RAIDERS ALL-TIME DRAFTS

#### 1960

#### (First selections)

Jim Andreotti, C, Northwestern Maxie Baughan, C, Georgia Tech George Blanch, HB, Texas Cloyd Boyette, T-G, Texas Willie Boykin, T, Michigan Carmen Cavalli, E, Richmond Jim Chastain, T-G, Michigan State Fran Curci, QB, Miami Carroll Dale, E. Virginia Tech Purcell Daniels, FB, Pepperdine Don Deskin, T, Michigan Leon Dumbrowski, T-G, Delaware Ken Fitch, T, Kansas Dale Hackbart, QB, Wisconsin Abner Haynes, HB, No. Texas St. Vin Hogan, HB, Boston College Bob Jarus, HB, Purdue Earl Kohlhaas, G, Penn State Bobby Lackey, QB, Texas Neil MacLean, FB, Wake Forest Larry Muff, E, Benedictine Don Norton, E, Iowa Jim O'Brien, T, Boston College Jim Otto, C, Miami Chuck Pollard, E, Rice Billy Roland, G, Georgia Ray Smith, FB, UCLA Wade Smith, HB, North Carolina Jerry Stalcup, G, Wisconsin John Wilcox, T, Oregon Al Witcher, E, Baylor Silas Woods, HB, Marquette Mike Wright, T, Minnesota

(Second selections)

C.J. Alexander, HB, Southeastern Pervis Atkins, HB, New Mexico St. Al Bansavage, T-G, USC Walter Beach, HB, Central Michigan Johnny Brewer, E, Mississippi Don Edington, E, Florida Howard Evans, C, Houston Fred Hageman, C, Kansas Bill Herron, E, Georgia Bob Hogue, T-G, Shepherd Gerald Lambert, T-G, Texas A&I Sam McCord, QB, East Texas St. Rich Mostardo, HB, Kent State Bob Parker, T-G, East Texas State Tony Polychronis, T-G, Utah Dan Sheehan, T-G, Tenn.-Chattanooga Howard Turley, E, Louisville

#### 1961

- 1 Joe Rutgens, T, Illinois
- 2 George Fleming, HB, Washington

Jim Woodward, T-G, Lamar

Jim Williams, T-G, North Carolina

- 3 Myron Pottios, G, Notre Dame
- 4 Elbert Kimbrough, E, Northwestern
  - Dick Norman, QB, Stanford
- 6 Bobby Crespino, HB, Mississippi
- 7 Ray Purdin, HB, Northwestern
- 8 Tom Watkins, HB, Iowa State
- 9 Lowndes Shingler, QB, Clemson
- 10 Ken Peterson, T, Utah
- 11 Dave Mayberry, FB, Utah State
- 12 Bob Schmitz, G, Montana State
- 13 Gerald Burch, E, Georgia Tech
- 14 Clark Miller, T, Utah State
- 15 Bob Coolbaugh, E, Richmond
- 16 Chuck Lamson, HB, Wyoming
- 17 Joe Novsek, T, Tulsa
- 18 Joe Krakoski, HB, Illinois
- 19 Charles Fuller, HB, San Francisco St.
- 20 Preston Fuller, FB, Grambling
- 21 Mike Jones, QB, San Jose State
- 22 Blayne Jones, G, Idaho State
- 23 Roger Fisher, C, Utah State
- 24 Jack Novak, G, Miami
- 25 Paul Yanke, E, Northwestern
- 26 Dean Hinshaw, T, Stanford
- 27 Clair Appledoom, E, San Jose St.
- 28 Dave Grosz, QB, Oregon
- 29 Ed Morris, T, Indiana
- 30 Bill Face, HB, Stanford

- 1 Roman Gabriel, QB, No. Carolina St
- 3 Ed Pine, C, Utah
- 4 John Myers, T, Washington
- 5 Joe Hernandez, HB, Arizona
- 6 Dan Birdwell, C, Houston
- 7 Jim Norris, T, Houston
- 8 Ferrell Yarbrough, E, Northwestern
- 9 Jim Dillard, HB, Oklahoma State
- 10 Henry Rivera, HB, Oregon State
- 12 Jim Skaggs, G, Washington
- 12 Oscar Donahue, E, San Jose State
- 13 George Pierovich, FB, California
- 15 Floyd Dean, E, Florida
- 16 Pat Russ, T, Purdue
- 17 Larry Ferguson, HB, Iowa
- 18 Jim Vollenweider, FB, Miami
- 19 Dennis Spurlock, QB, Whitworth
- 19 Kent Horne, T, BYU
- 20 John Sutro, G, San Jose State
- 21 Bill Tunnicliff, FB, Michigan
- 22 Jim Cadile, E, San Jose State
- 23 Elvin Basham, G, Kansas
- 24 Mickey Bruce, G, Oregon
- 25 Tom Cagaanan, HB, Utah State
- 26 Fred Miller, T. LSU
- 27 Keith Luhnow, FB, Santa Ana J.C.
- 28 Mary Marinovich, T. USC
- 29 Leon Donahue, E, San Jose State
- 30 Pete Nicklas, T, Baylor

- 31 Bob Elliot, FB, North Carolina
- 32 Eugene White, HB, Florida A&M
- 34 Bill Worrell, T, Georgia

- 6 Butch Wilson, HB, Alabama
- 7 Dave Costa, T, Utah
- 8 Roger Locke, E, Arizona State
- 9 Jerry Logan, HB, West Texas State
- 10 Ray Schoenke, G, SMU
- 12 Walt Burdin, LB, McNeese State
- 12 Doyle Branson, HB, So. Oregon
- Darnell Haney, E, Utah State 13
- 13 Drew Roberts, E, Humboldt State
- 15 Vern Burke, E, Oregon
- 16 Jim Moss, HB, West Virginia
- 17 John Murio, HB ,Whitworth
- 18 Terry Dillon, HB, Montana
- 18 George Hogan, G, Texas A&M
- 19 Tony Fiorentino, G, UCLA 20
- Rex Mirich, T, Arizona State 21 Neal Petties, HB, San Diego State
- 22
- Hugh Campbell, E. Washington St. 23 Jon Anabo, QB, Fresno State
- 24 Dick Peters, T, Whittier
- 25 Bill McFarland, FB, Oklahoma St.
- 26 Dennis Claridge, QB, Nebraska
- 27 Dick Skelly, HB, Florida
- 28 Larry Campbell, FB, Utah State
- 29 Dick Anderson, E, Penn State

#### 1964

- Tony Lorick, HB, Arizona State 1
- 2 Dan Conners, T, Miami
- 3 George Bednar, T, Notre Dame
- 4 Bill Budness, LB, Boston University
- 5 Don Green, DB, Susquehanna
- 7 John Sapinsky, T, William & Mary
- 8 Vince Petno, DB, Citadel
- 9 John Williamson, G. Louisiana Tech
- 9 Herschel Turner, T, Kentucky
- 10 Mel Renfro, HB, Oregon
- Larry Rakestraw, QB, Georgia 11
- 12 Billy Lothridge, QB, Georgia Tech
- 13 Mickey Babb, E, Georgia
- 14 Fred Polser, G, East Texas State
- 15 Mike Geirs, T, USC
- 16 Ron Wilkening, HB, No. Dakota St.
- 17 Fred Lewis, HB, Massachusetts
- 18 Ron Calcagno, QB, Santa Clara 19 Tom Michel, FB, East Carolina
- Ed Beard, T, Tennessee 20
- Carleton Oats, E, Florida A&M 21
- 22 Jim Long, FB, Fresno State
- 23 Bill Curry, C, Georgia Tech
- 24 Kent Francisco, T, UCLA
- 25 Terry Sieg, HB, Virginia
- 26 Gordon Guest, QB, Arkansas

#### 1965

- Harry Schuh ,T, Memphis State
- 2 Fred Biletnikoff, WR, Florida State
- 3 Bob Svihus, T, USC
- Gus Otto, LB, Missouri

- 9 Rich Zecher, T, Utah State
- 10 Craig Morton, QB, California
- 11 Bill Minor, LB, Illinois
- 13 Wally Mahle, DB, Syracuse
- 14 Loren Hawley, DB, California
- 15 Bill Cronin, DE, Boston College
- 16 Fred Hill, E, USC
- 17 Gary Porterfield, E, Tulsa
- 18 John Dugan, T, Holy Cross
- 19 Frank McClendon, T, Alabama
- 20 Bo Scott, HB, Ohio State

#### 1965 REDSHIRT

- 1 Larry Todd, HB, Arizona State
- 2 Jim Harvey ,T, Mississippi
- 3 Stave Mass ,T, Detroit
- 4 Mickey Cox, T, LSU
- 5 Bob Taylor, G, Cincinnati
- 6 Gregg Kent, T, Utah
- 7 John Carroll, T, Texas
- 8 Henry Pinkett, HB, Baylor 9
- Frank Pennie, T, Florida State 10 Brent Berry, T, San Jose State
- 11 Tom Longo, DB, Notre Dame
- 12 Dennis Duncan, HB, Louisiana College

#### 1966

- 1 Rodger Bird ,DB, Kentucky
- 2 Butch Allison, T, Missouri
- 3 Tom Mitchell, E, Bucknell
- 4 Richard Tyson, G. Tulsa
- 5 Pete Banaszak, HB, Miami
- 7 Franklin McRae, T, Tennessee St.
- Clifton Kinney, LB, San Diego State 9
- Tony Jeter, E, Nebraska 10
- 11 Joe Labruzzo, HB, LSU
- 12 Wayne Foster, T, Washington State
- 13 John Niland, G, Iowa
- 14 Mike Johnson, HB, Kansas Steve Renko, FB, Kansas 15
- 16 Craig Ritchev, DB, Stanford
- 17 Ted Holman, DB, Syracuse
- 18 Art Robinson, E, Florida A&M
- 19 Jack Shinholser, LB, Florida State
- 20 Steve Bowman, FB, Alabama

#### 1966 REDSHIRT

- 1 Rod Sherman, HB, USC
- 2 Tom Cichowski, T, Maryland
- 3 Ron Parson, E, Austin Peay
- 4 John Crumbacher, T, Tennessee
- 5 George Patton, T. Georgia
- 6 Dan Archer, T, Oregon
- 7 Bill Thomas, HB, Oklahoma
- 8 Ray Schmautz, LB, San Diego St.
- 9 Mel Tom, LB, San Jose State
- 10 Joe O'Brien, FB, Texas-Arlington Mike Brundage, QB, Oregon

11

- Gene Upshaw, G, Texas A&I 1
- Bill Fairband, LB, Colorado 3
- 4 James Roy Jackson, E, Oklahoma
- 5 Gerald Wakefield, HB, Mississippi
- 5 Mike Hibler, LB, Stanford Rick Egloff, QB, Wyoming

- 7 Ron Lewellen, DT, Tennessee-Martin
- 8 Estes Banks, RB, Colorado
- 9 Mark Devilling, LB, Muskingum
- 10 Richard Sligh, T, No. Carolina Central
- 11 Dwayne Benson, LB, Hamline
- 12 Bob Kruse, T, Wayne State
- 13 Len Kleinpete, E, SW Louisiana
- 14 Casey Boyett, E, BYU
- 15 Ben Woodson, HB, Utah
- 16 Don Bruce, G, Virginia Tech
- 17 Mike Cullin, DE, Slippery Rock

- 1 Eldridge Dickey, QB, Tennessee St.
- 2 Ken Stabler, QB, Alabama
- 3 Art Shell, T, Maryland State
- 4 Charlie Smith, RB, Utah
- 5 John Naponic, T, Virginia
- 7 John Harper, C, Adams State
- 7 George Atkinson, DB, Morris Brown
- 9 John Eason, TE, Florida A&M
- 10 Rick Owens, DB, Pennsylvania
- 11 Marv Hubbard, FB, Colgate
- 11 Ralph Oliver, LB, San Diego State
- 12 Larry Plantz, WR, Colorado
- 13 Larry Blackstone, RB, Fairmont St.
- 14 Ray Carlson, LB, Hamline
- 15 Mike Leinert, RB, Texas Tech
- 16 David Morrison, DB, SW Texas
- 17 Steve Berry, E, Catawba

#### 1969

- 1 Art Thoms, DL, Syracuse
- 2 George Buehler, OL, Stanford
- 3 Lloyd Edwards, TE, San Diego St.
- 4 Ruby Jackson, DL, New Mexico St.
- 6A Ken Newfield, RB, LSU
- 6B Jackie Allen, DB, Baylor
- 7 Finnis Taylor, DB, Prairie View
- 9 Drew Buie, WR, Catawba
- 11 Harold Rice, LB, Tennessee A&I
- 12 Al Goddard, DB, J.C. Smith
- 13 Dave Husted, LB, Wabash
- 14 Harold Busby, WR, UCLA
- 15 Alvin Presnell, RB, Alabama A&M
- 16 Junior Davis, LB, Alabama
- 17 Billy Austin, G, Arkansas AM&N

#### 1970

- 1 Raymond Chester, TE, Morgan St.
- 2 Ted Koy, RB, Texas
- 3 Gerald Irons, LB, Maryland State
- 4 Tony Cline, LB, Miami
- 5 Art Laster, T, Maryland State
- 6 Alvin Wyatt, DB, Bethune-Cookman
- 7 Steve Svitak, LB, Boise State
- 8 Mike Wynn, DE, Nebraska
- 9 Ike Hill, DB, Catawba
- 10 Gordon Bosserman, T, UCLA
- 11 Emery Hicks, LB, Kansas
- 12 Jerry DeLoach, G, U.C. Davis
- 13 Don Highsmith , RB, Michigan St.
- 14 John Riley, K, Auburn
- 15 Fred Moore, DB, Washington

- 16 Tim Roth, C, South Dakota State
- 17 Eric Stolberg, WR, Indiana

#### 1971

- 1 Jack Tatum, DB, Ohio State
- 2A Warren Koegel, C, Penn State
- 2B Phil Villapiano, LB, Bowling Green
- 4 Clarence Davis, RB, USC
- 5 Bob Moore, TE, Stanford
- 6 Greg Slough, LB, USC
- 7 Don Martin, DB, Yale
- 9 Dave Garnett, RB, Pittsburgh
- 10A Bill West, DB, Tennessee State10B Tim Oesterling, DT, UCLA
- 11 James Poston, DT, South Carolina
- 12 Horace Jones, DE, Louisville
- 13 Mick Natzel, DB, Central Michigan
- 14 Tom Gipson, DT, North Texas State
- 15 Andy Giles, LB, William & Mary
- 16 Tony Stawarz, DB, Miami
- 17 Chuck Hill, WR, Sam Houston St.

#### 1972

- 1 Mike Siani, WR, Villanova
- 2A Kelvin Korver, DT, NW Iowa
- 2B John Vella, T, USC
- 3 Mel Lunsford, DE, Central St.
- 4A Cliff Branch, WR, Colorado
- 4B Dave Dalby, C, UCLA
- 6 Dan Medlin, DT, North Carolina St.
- 7A Skip Thomas, DB, USC
- 7B Dennis Pete, DB, San Francisco St.
- 8 Jackie Brown, RB, Stanford9 Dave Bigler, RB, Morningside
- 9 Dave Bigler, RB, Morningsid10 Phil Price, DB, Idaho State
- Joe Carroll, LB, PittsburghKent Gaydos, TE, Florida State
- 13 Ted Covington, WR, San Fernando St.
- 14 Dennis Cambal, RB, William & Mary
- 15A Charles Hester, RB, Central St.
- 15B Dave Snesrud, LB, Hamline
- 16 Willie Wright, WR, No.Carolina A&T

- 1 Ray Guy, P, Southern Mississippi
- 2 Monte Johnson, LB, Nebraska
- 4A Perry Smith, DB, Colorado State
- 4B Joe Wylie, WR, Oklahoma 5A Louis Neal, WR, Prairie View
- 5B Ron Mikalojczyk, T, Tampa
- 6 Brent Myers, T, Purdue
- 7 Gary Weaver, LB, Fresno State
- 8 Mike Rae, QB, USC
- 9 Steve Sweeney, WR, California10 Leo Allen, WR, Tuskegee
- 11 Jerry List, RB, Nebraska
- 12 James Krapf, LB, Alabama
- 14 Bruce Polen, DB, William Penn
- David Leffers, G, VanderbiltJerry Gadlin, WR, Wyoming
- 17 Mike Ryan, C, USC

- Henry Lawrence, T. Florida A&M 1
- 2 Dave Casper, TE, Notre Dame
- 3 Mark van Eeghen, RB, Colgate
- 4 Morris Bradshaw, WR, Ohio State
- 5 Pete Wessel , DB, Northwestern
- James McAlister, RB, UCLA 6
- 7 Rod Garcia, K, Stanford
- 9 Kenith Pope, DB, Oklahoma
- 10
- Chris Arnold, DB, Virginia State 11
- Harold Hart, RB, Texas Southern
- Noe Gonzalez, RB, SW Texas St. 12
- 13 Mike Dennery, LB, So. Mississippi
- 14 Don Willingham, RB, Wisc.-Milwaukee 1979
- 15 Greg Mathis, DB, Idaho State
- 16 Delario Robinson, WR, Kansas
- 17 James Morris, DT, Missouri Valley

#### 1975

- Neal Colzie, DB, Ohio State
- 2 Charles Phillips, DB, USC
- Louis Carter, RB, Maryland 3
- 5 David Humm, QB, Nebraska
- 7 James Daniels, DB, Texas A&M
- 9 Harry Knight, QB, Richmond
- Steve Sylvester, G, Notre Dame 10 12 Jack Magee, C, Boston College
- 14 Tom Doyle, DB, Yale
- Paul Careathers, RB, Tennessee 15

#### 1976

- 2A Charles Philyaw, DE, Texas Southern
- 2B Jeb Blount, QB, Tulsa
- Rik Bonness, LB, Nebraska
- 4 Herb McMath, DE, Morningside
- 5 Fred Steinfort, K, Boston College 7
- Clarence Chapman, WR, E.Michigan 8A Jerome Dove, DB, Colorado State
- 8B Terry Kunz, RB, Colorado
- 10 Dwight Lewis, DB, Purdue
- 11 Rick Jennings, RB, Maryland
- 12 Cedric Brown, DB, Kent State
- 13A Craig Crnick, DE, Idaho
- 13B Mark Young, G, Washington State
- 14 Calvin Young, RB, Fresno State
- 15 Carl Hargrave, DB, Upper Iowa
- 16 Doug Hogan, DB, USC
- 17A Buddy Tate, DB, Tulsa
- 17B Nate Beasley, RB, Delaware

#### 1977

- 2A Mike Davis, DB, Colorado
- 2B Ted McKnight, RB, Minnesota-Duluth
- Mickey Marvin, G, Tennessee
- 5A Lester Hayes, DB, Texas A&M
- 5B Jeff Barnes, LB, California
- 7 Rich Martini, WR, Cal-Davis
- 8 Terry Robiskie, RB, LSU
- 12A Rod Martin, LB, USC
- 12B Rolf Benirschke, K, Cal-Davis

#### 1978

- Dave Browning, DE, Washington 2
- 3A Derrick Jensen, RB, Texas-Arlington

- 3B Lindsey Mason, T, Kansas
- 4A Maurice Harvey, DB, Ball State
- 4B Joe Stewart, WR, Missouri
- 5 Derrick Ramsey, TE, Kentucky
- 6A Tom Davis, C, Nebraska
- 6B Mike Levenseller, WR, Washington St.
- 7A Arthur Whittington, RB, SMU 7B Earl Inmon, LB, Bethune-Cookman
- 7B Earl Inmon, LB, Bethune-Cookman
  8 Mark Nickols, LB, Colorado State
  11A Dean Jones, WR, Fresno State
  11B Bob Glazebrook, DB, Fresno State
  - 12 Joe Conron, WR, Pacific

- 2 Willie Jones, DE, Florida State
- 6A Ira Matthews, KR, Wisconsin
- 6B Henry Williams, DB, San Diego State
- 7 Jack Matia, T, Drake
- 8 Robert Hawkins, RB, Kentucky
- 9 Jim Rourke, T, Boston College
- 10 Ricky Smith, DB, Tulane 11 Bruce Davis, T, UCLA
- 12A Dirk Abernathy, DB, Bowling Green
- 12B Reggie Kinlaw, DT, Oklahoma

#### 1980

- 1 Marc Wilson, QB, BYU
- 2 Matt Millen, LB, Penn State
- 5A Kenny Lewis, RB, Virginia Tech
- 5B John Adams, LB, LSU
- 5C William Bowens, LB, North Carolina
- 7 Malcolm Barnwell, WR, Virginia Union
- 8 Kenny Hill, DB, Yale
- 10 Walter Carter, DT, Florida State
- 11 Mike Massey, LB, Arkansas
- 12 Calvin Muhammad, WR, Tx. Southern

#### 1981

- 1A Ted Watts, CB, Texas Tech
- 1B Curt Marsh, T. Washington
- 2 Howie Long, DT, Villanova
- 4 Johnny Robinson, DT, Louisiana Tech
- 5 James Davis, CB, Southern
- 9 Curt Mohl, T, UCLA
- 10 Frank Hawkins, RB, Nevada-Reno
  - 11 Chester Willis, RB, Auburn
  - 12 Phil Nelson, TE, Delaware

#### 1982

- Marcus Allen, RB, USC
- 2A Jack Squirek, LB, Illinois
- 2B Jim Romano, C, Penn. State
- 3 Vann McElroy, S, Baylor
- 4 Ed Muransky, T, Michigan
- 5 Ed Jackson, LB, Louisiana Tech
- 7 Jeff Jackson, DE, Toledo
- 10 Rich D'Amico, LB, Penn State
- 11 Willie Turner, WR, LSU
- Randy Smith, WR, East Texas State 12

- 1 Don Mosebar, T, USC
- 2 Bill Pickel, DT, Rutgers
- 3 Tony Caldwell, LB, Washington

- 4 Greg Townsend, DE, TCU
- 5 Dokie Williams, WR, UCLA
- 7 Jeff McCall, RB, Clemson
- 8 Mike Dotterer, RB, Stanford
- Kent Jordan, TE, St. Mary's 9
- Mervyn Fernandez, WR, San Jose St. 10
- 11 Scott Lindquist, QB, No. Arizona

- 2 Sean Jones, DT, Northwestern
- 3 Joe McCall, RB, Pittsburgh
- 5 Andy Parker, TE, Utah
- Stacey Toran, S, Notre Dame 6
- 7 Mitch Willis, DE, SMU
- 8 Sam Seale, WR, Western State
- Gardner Williams, CB, St. Mary's 11
- 12 Randy Essington, QB, Colorado

#### 1985

- 1 Jessie Hester, WR, Florida State
- 3A Tim Moffett, WR, Mississippi
- 3B Stefon Adams, DB, East Carolina
- 4 Jamie Kimmel, LB, Syracuse
- 5 Dan Reeder, RB, Delaware
- 6 Rusty Hilger, QB, Oklahoma State
- 7A Kevin Belcher, T, Wisconsin
- 7B Mark Pattison, WR, Washington
- 7C Bret Clark, DB, Nebraska
- 7D Nick Haden, C, Penn State
- 8 Leonard Wingate, DT, So. Carolina St.
- Chris Sydnor, DB, Penn State
- 10A Reggie McKenzie, LB, Tennessee
- 10B Albert Myres, DB, Tulsa
- 11 Steve Strachan, RB, Boston College
- 12 Raymond Polk, DB, Oklahoma St.

#### 1986

- 1 Bob Buczkowski, DE, Pittsburgh
- 3 Brad Cochran, CB, Michigan
- 4A Mike Wise, DE, U.C. Davis
- 4B Vance Mueller, RB, Occidental
- 4C Napoleon McCallum, RB, Navy
- Doug Marrone, T, Syracuse 6
- 7 Bill Lewis, C, Nebraska
- 8 Joe Mauntel, LB, Eastern Kentucky
- 9 Zeph Lee, RB, USC
- 10 Jeff Reinke, DE, Mankato State
- Randall Webster, LB, SW Oklahoma St 11
- 12 Larry Shephard, WR, Houston

#### 1987

- John Clay, T, Missouri 1
- Bruce Wilkerson, T, Tennessee 2
- 3 Steve Smith, RB, Penn State
- 4 Steve Beuerlein, QB, Notre Dame
- 7 Bo Jackson, RB, Auburn
- 9 Scott Eccles, TE, E. New Mexico
- 10A Rob Harrison, RB, Sacramento St.
- 10B John Gesek, G, Sacramento St.
- 10C Jim Ellis, LB, Boise State
- 11A Chris McLemore, RB, Arizona
- 11B Mario Perry, TE, Mississippi

#### 1988

- 1A Tim Brown, WR, Notre Dame
- 1B Terry McDaniel, CB, Tennessee
- 1C Scott Davis, DE, Illinois
- 4 Tim Rother, DT, Nebraska
- 5 Dennis Price, CB, UCLA
- 6 Erwin Grabisna, LB, Case W. Reserve
- 7 Derrick Crudup, DB, Oklahoma
- 8 Mike Alexander, WR, Penn State
- 9A Reggie Ware, RB, Auburn
- 9B Scott Tabor, P, California
- 10 Newt Harrell, G, West Texas State
- 11 David Weber, QB, Carroll College
- 12 Greg Kunkel, G, Kentucky

#### 1989

- 2 Steve Wisniewski, G. Penn State
- 6A Jeff Francis, QB, Tennessee
- 6B Doug Lloyd, RB, North Dakota St.
- Derrick Gainer, RB, Florida A&M
- 9 Gary Gooden, WR, Indiana
- 10 Charles Jackson, DT, Jackson St.

#### 1990

- Anthony Smith, DE, Arizona 1
- 2 Aaron Wallace, LB, Texas A&M
- 4 Torin Dorn, CB, North Carolina
- 6 Marcus Wilson, RB, Virginia
- 7 Garry Lewis, CB, Alcorn State 8 A.J. Jimerson, LB. Norfolk State
- 9 Leon Perry, RB, Oklahoma
- 11A Ron Lewis, WR, Jackson State
- 11B Myron Jones, RB, Fresno State
- 12A Major Harris, QB .West Virginia
- 12B Demetruis Davis, TE, Nevada-Reno

#### 1991

- 1 Todd Marinovich, QB, USC
- Nick Bell, RB, Iowa 2
- 4 Raghib Ismail, WR, Notre Dame
- 6 Nolan Harrison, DT, Indiana
- 8A Brian Jones, LB, Texas
- 8B Todd Woulard, LB, Alabama A&M
- Tahaun Lewis, CB, Nebraska
- 10 Andrew Glover, TE, Grambling
- 12 Dennis Johnson, CB, Winston-Salem

#### 1992

- 1 Chester McGlockton, DT, Clemson
- 2 Greg Skrepenak, T, Michigan
- 5 Derrick Hoskins, S, So. Mississippi
- 6 Tony Rowell, C, Florida
- 7A Curtis Cotton, S, Nebraska 7B Kevin Smith, RB, UCLA
- 10 Alberto White, LB, Texas Southern
- 12 Tom Roth, G, Southern Illinois

- 1 Patrick Bates, S, Texas A&M
- 3A Billy Joe Hobert, QB, Washington
- 3B James Trapp, CB, Clemson
- 5 Olanda Truitt, WR, Mississippi St.
- 7 Greg Biekert, LB, Colorado 8 Greg Robinson, RB, NE Louisiana

- 1 Rob Fredrickson, LB, Michigan St.
- 2 James Folston, DE, NE Louisiana
- 3 Calvin Jones, RB, Nebraska
- 4 Austin Robbins, DT, North Carolina
- 5 Roosevelt Patterson. G. Alabama
- 7 Rob Holmberg, LB, Penn State

#### 1995

- 1 Napoleon Kaufman, RB, Washington
- 2 Barret Robbins, C, TCU
- 3 Joe Aska, RB, Central State
- 4 Mike Morton, LB, North Carolina
- 5A Matt Dyson, LB, Michigan
- 5B Jeff Kysar, T, Arizona State
- Eli Herring, T, Brigham Young

#### 1996

- 1 Rickey Dudley, TE, Ohio State
- 2 Lance Johnstone, DE, Temple
- 5 La'Roi Glover, DT, San Diego State
- 6 Tim Hall, RB, Robert Morris
- 7A Sedric Clark, LB, Tulsa
- 7B Darius Smith, C, Sam Houston St.
- 7C Joey Wylie, G, Stephen F. Austin

#### 1997

- 1 Darrell Russell, DT, USC
- 3A Adam Treu, G, Nebraska
- 3B Tim Kohn, G, Iowa State
- 4 Chad Levitt, RB, Cornell
- 6A Calvin Branch, CB, Colorado St.
- 6B Grady Jackson, DT, Knoxville

#### 1998

- 1A Charles Woodson, CB, Michigan
- 1B Mo Collins, T, Florida
- 2 Leon Bender, DT, Washington St.
- 3 Jon Ritchie, RB, Stanford
- 4 Gennaro DiNapoli, G, Virginia Tech
- 5A Jeremy Brigham, TE, Washington
- 5B Travian Smith, LB, Oklahoma
- 7A Vince Amey, DE, Arizona State
- 7B David Sanders, DE, Arkansas

#### 1999

- 1 Matt Stinchcomb, T, Georgia
- 2 Tony Bryant, DE, Florida State
- 4 Dameane Douglas, WR, California
- 5A Eric Barton, LB, Maryland
- 5B Rod Coleman, LB, East Carolina
- 6 Daren Yancey, DT, BYU
- 7 JoJuan Armour, LB, Miami (Ohio)

#### 2000

- 1 Sebastian Janikowski, K, Florida State
- 2 Jerry Porter, WR, West Virginia
- 4 Junior Ioane, DT, Arizona State
- 5 Shane Lechler, P, Texas A&M
- 7A Mondriel Fulcher, TE, Miami
- 7B Cliffton Black, S, SW Texas State

#### 2001

- Derrick Gibson, S, Florida State
- 2 Marques Tuiasosopo, QB, Washington
- 3 DeLawrence Grant, DE, Oregon State
- 5 Raymond Perryman, S, Northern Arizona
- 6 Chris Cooper, DT, Nebraska-Omaha
- 7A Derek Combs, RB, Ohio State
- 7B Ken-Yon Rambo, WR, Ohio State

#### 2002

- 1A Phillip Buchanon, CB, Miami (Fla.)
- 1B Napoleon Harris, LB, Northwestern
- 2A Langston Walker, OL, California
- 2B Doug Jolley, TE, Brigham Young
- 5 Kenyon Coleman, DE, UCLA
- 6A Keyon Nash, S, Albany State (Ga.)
- 6B Larry Ned, RB, San Diego State
- 7 Ronald Curry, QB, North Carolina

#### 2003

- 1A Nnamdi Asomugha, CB, California
- 1B Tyler Brayton, DE, Colorado
- 2 Teyo Johnson, TE, Stanford
- 3A Sam Williams, DE, Fresno State
- 3B Justin Fargas, RB, USC
- 4 Shurron Pierson, DE, S. Florida
- Doug Gabriel, WR, Central FloridaDustin Rykert, T, Brigham Young
- 7A Siddeeg Shabazz, S, New Mexico State
- 7B Ryan Hoag, WR, Gustavus Adolphus

#### 2004

- 1 Robert Gallery, T, Iowa
- 2 Jake Grove, C. Virginia Tech
- 3 Stuart Schweigert, S, Purdue
- 4 Carlos Francis, WR, Texas Tech
- Johnnie Morant, WR, SyracuseShawn Johnson, DE, Delaware
- 6B Cody Spencer, LB, North Texas
- 7A Courtney Anderson, TE, San Jose State
- 7B Andre Sommersell, LB, Colorado State

- 1 Fabian Washington, CB, Nebraska
- 2 Stanford Routt. CB, Houston
- 3A Andrew Walter, QB, Arizona State
- 3B Kirk Morrison, LB, San Diego State
- 6A Anttaj Hawthorne, DT, Wisconsin
- 6B Ryan Riddle, LB, California6C Pete McMahon, T, Iowa
- 2006
- 1 Michael Huff, DB, Texas
- 2 Thomas Howard, LB, UTEP
- 3 Paul McQuistan, OL, Weber State
- 4 Darnell Bing, LB, USC
- 6 Kevin Boothe, OL, Cornell
- 7A Chris Morris, OL, Michigan State
- 7B Kevin McMahan, WR, Maine

## RAIDERS HISTORICAL HIGHLIGHTS

#### 1959

August 14—First organizational meeting held under leadership of league founder Lamar Hunt. August 22—American Football League chosen as official name. November 22—First draft meeting held, with first round choices composed of: Boston—Gerhard Schwedes; Buffalo—Richie Lucas; Dallas—Don Meredith; Denver—Roger LeClerc; Houston—Billy Cannon; Los Angeles—Monty Stickles; Minneapolis—Dale Hackbart; New York—George Izo. November 23—Cooperative television plan adopted by AFL. November 30—Joe Foss named league commissioner.

#### 1960

January 26—Lamar Hunt of the Dallas Texans named first AFL president. January 27—First 14-game home-and-away schedule adopted. January 30—Oakland group awarded former Minneapolis franchise. February 9—Eddie Erdelatz appointed as first head coach of Raiders. March 3—Special draft plan adopted to stock Oakland club. June 9—AFL signs five-year contract with ABC for network televising of games. July 30—First pre-season game held: Boston defeats Buffalo, 28-7, before 16,000 at Buffalo. September 9—First league game held: Denver defeats Boston, 13-10, before 21,597 at Boston. September 11—Raiders open at home, losing to Houston, 37-22. December 6—AFL establishes Player Benefit Fund.

#### 1961

**January 1**—First AFL championship game held: Houston defeats Los Angeles, 24-16, before 32,183. **January 17**—E.W. McGah named president of Raiders as partnership reorganized.

#### 1962

**January 7**—First AFL All-Star Game held: West defeats East, 47-27, before 20,973 at San Diego. **June 27**—Special draft of veteran players established to assist Oakland and Denver.

#### 1963

January 15—Al Davis named head coach and general manager of Raiders. February 8—Dallas Texans announce move of franchise to Kansas City, becoming the Chiefs. March 28—New York Titans sold to group headed by David (Sonny) Werblin. Club becomes the Jets. May 11—AFL allowed Oakland and New York to select players from other franchises to provide more competitive balance. December 22—Raiders down Houston, 52-49, to finish one game out of playoffs with 10-4-0 record, first winning season in club history.

#### 1964

**January 17**—AFL owners vote to recognize AFL Players' Association, formed just three days earlier. **January 29**—AFL and NBC sign a five-year, \$36-million television contract to begin with 1965 season. **June 1**— AFL announces establishment of pension and hospitalization plans.

#### 1965

**February 1**—Construction started on 54,000-seat Oakland Coliseum, completion date set for Aug. 25, 1966. **August 16**—AFL awards expansion franchise for 1966 to Miami, Florida.

#### 1966

April 8—Al Davis, general manager and head coach of Oakland Raiders, is named second Commissioner of American Football League, succeeding Joe Foss. June 8—American Football League and National Football League agree to an alliance that includes common draft and Championship Game. July 25—Al Davis resigns as League Commissioner. Milt Woodard appointed President of the American Football League. Davis rejoins Raiders as Managing General Partner. September 18—Oakland Raiders open 54,000-seat Oakland-Alameda County Coliseum against Kansas City Chiefs.

#### 1967

January 15—First World Championship Game played at Los Angeles. NFL champion Green Bay Packers pull away from AFL champion Kansas City in second half to win, 35-10. January 21—AFL All-Star Game held in Oakland. East posts first series win, 30-23. March 14-15—First AFL-NFL common draft held. May 24—Cincinnati awarded AFL expansion franchise. August-September—First pre-season games between AFL and NFL held, including Sept. 3 meeting between Oakland Raiders and San Francisco 49ers. December 24—Raiders finish season with 13-1 mark, best record in AFL history. December 31—Raiders rout Houston, 40-7, to win AFL Championship.

#### 1968

January 14—Super Bowl—Green Bay pulled away from AFL champions, the Oakland Raiders, to win 33-14. November 17—"Heidi" becomes part of sports vocabulary when final minutes of

Raiders 43-32 comeback win over New York were cut off to permit television special to begin on time. Viewers were unaware that Raiders scored two late touchdowns to win. **December 22**—Raiders wallop visiting Kansas City, 41-6, to capture Western Division Playoff. **December 29**—Raiders fall to New York Jets, 27-23, in AFL Championship Game at Shea Stadium before 62,627.

#### 1969

February 4—John Madden appointed Raiders head coach to replace John Rauch, who left to go with Buffalo Bills. May 10—Pro football realignment finds Cleveland Browns, Baltimore Colts and Pittsburgh Steelers moving to American League (Conference) in 1970. Colts join Boston, Buffalo, Miami and New York in one division. Browns and Steelers join Houston and Cincinnati in another and Kansas City, Denver, San Diego and Oakland remain together in third division. June 1—Veteran AFL player personnel director and administrator AI LoCasale named Executive Assistant for the Raiders. June 26—ABC acquires rights to televise NFL regular season Monday night games. October 19—Raiders quarterback Daryle Lamonica sets pro record with six touchdown passes in first half to direct a 50-21 win over Buffalo. October 26—Raiders defeat San Diego, 24-12, to equal AFL record of unbeaten games at 15. December 13—Raiders beat Kansas City, 10-6, in regular season finale and win record-tying third straight AFL Western Division title. December 21—Raiders win playoff, set club scoring mark in 56-7 win over Houston.

#### 1970

January 4—Raiders bow to Kansas City, 17-7, in AFL Championship Game before record Oakland Coliseum crowd of 54,544. March 16-21—Pro football owners meet in Honolulu. Uniform rules adopted, including discarding of AFL's two-point conversion option in favor of the one-point kick, acceptance of the NFL game ball and use of players' names on the back of team jerseys. December 12—Raiders become first AFC club ever to capture four consecutive Western Division crowns with a 20-6 triumph over the Kansas City Chiefs. December 27—Raiders win third straight playoff by defeating AFC Eastern Conference runner-up Miami Dolphins, 21-14, at the Oakland Coliseum.

#### 1971

**January 3**—Baltimore Colts defeat Raiders, 27-17, in American Football Conference title game at Baltimore's Memorial Stadium. **September 26**—Raiders commence nine-week unbeaten string by blanking Chargers, 34-0, in San Diego. **December 12**—Field goal with 1:34 left provides Kansas City Chiefs 16-14 victory over visiting Raiders to end Oakland string of four division titles.

#### 1972

March 20-24—Owners move the in-bounds markers in to 23 yards, 21 inches from each sideline. Former location was 20 yards in from sideline. December 3—Raiders return to glory by capturing fifth AFC Western Division title in six seasons with a 21-19 victory against the Chargers in San Diego. December 17—Raiders boast winningest record of 1963-72 10-year period (94-36-10) with 10-3-1 finish. December 23—Controversial pass deflection on fourth down in final 22 seconds provides Pittsburgh with a 13-7 playoff decision over Raiders, who had taken 7-6 lead with 1:13 left to play.

#### 1973

September 23—Largest Bay Area crowd to attend a pro game (74,121) fills California Memorial Stadium as Raiders stun Super Bowl Champion Miami, 12-7, on four George Blanda field goals. Dolphin win streak stopped at 18. December 16—Raiders down Denver Broncos, 21-17, to capture third consecutive AFC Western Division title and sixth in seven seasons. December 22—Oakland returns to AFC Championship Game with 33-14 playoff triumph against Pittsburgh. December 30—Miami wins third consecutive AFC title, topping Raiders, 27-10.

#### 1974

April 25—Rule changes, culminating three years of study, are announced at NFL Owners' meeting in New York. Preseason and regular season games tied after regulation time will be allotted a single 15 minute or sudden death overtime. Goal posts moved to the end line, kickoffs are from the 35-yard line, missed field goals are returned to line of scrimmage or 20-yard line, whichever is farther from goal line; and members of a team kicking from scrimmage (punt or field goal) cannot cross line of scrimmage until ball is kicked. Offensive holding penalty, illegal use of hands and tripping infractions occurring in area of line of scrimmage and three yards beyond are reduced from 15 to 10 yards. Wide receivers blocking back toward the ball three yards from line of scrimmage cannot block below the waist. **September 22**—Raiders begin nine-game winning streak with 27-7 victory over rival Kansas City. November 18—Oakland captures seventh AFC Western Division title after only 10 regular season games as Kansas City topples Denver in Monday night clash following Raiders 17-10 Sunday victory over San Diego. December 14—Raiders complete 1974 campaign with 27-23 victory over Dallas and best won-loss record in NFL (12-2). December 21-Miami's fourth consecutive Super Bowl appearance bid is ended as Raiders defeat the World Champions, 28-26, at the Oakland Coliseum in AFC Playoffs. December 29—Pittsburgh defeats Oakland, 24-13, and advances to Super Bowl.

February 7—Long Island Athletic Club selects Al Davis as NFL Executive of the Year. March 17—Pro football owners meet in Honolulu. Rule changes include: Penalties for having an illegal player downfield and offensive pass interference are reduced from 15 to 10 yards. September 3—Jim Otto, last original Raider, retires after 15 years as the Raiders' starting center. September 22—Raiders snap Miami's 31-game Orange Bowl winning streak with a 31-21 Monday night victory. November 3—Raiders become pro football's all-time winningest team since 1960 with a victory over New Orleans to up its all-time record to 129-77-11, a winning percentage of .626. November 23—Raiders go into overtime for the first time in history, defeating the Washington Redskins, 26-23, at 7:13 of the extra period. November 30—Raiders clinch eighth AFC Western Division title in past nine seasons with a 37-34 overtime victory over Atlanta. December 21—George Blanda's second of four extra-point kicks against Kansas City made the 26-year veteran the first player in pro football history to score 2,000 points. December 28—Raiders advance to AFC title game with 31-28 win over Cincinnati at home.

#### 1976

January 4—Raiders bow 16-10 at Pittsburgh in AFC Championship Game. March 15—Pro football owners meet in Coronado, California. Rule changes adopted include: Official coin toss moved to three minutes before kickoff; two 30-second time clocks will be placed in each end zone so fans can see how long it takes offense to put ball in play. March 30—Tampa Bay Buccaneers and Seattle Seahawks complete their selection of veteran players in NFL Expansion draft. Raiders losing Bob Moore, Harold Hart and Louis Carter. November 21—Raiders clinch ninth Western Division Championship in 10 years with 26-7 win over the Eagles in Philadelphia. December 12—With 24-0 victory over San Diego, Raiders conclude league season with 13-1 record, the best in pro football. December 18—Raiders defeat New England, 24-21, in AFC Playoff to advance to Conference Championship. December 26—Raiders win AFC Championship with impressive 24-7 win over Pittsburgh at home.

#### 1977

January 9—Raiders defeat the Minnesota Vikings, 32-14, in Super Bowl XI at the Rose Bowl in Pasadena before a record crowd of 103,424, plus a world-wide television audience of over 130 million. January 10—Over 20,000 fans turn out at the Coliseum to greet World Champions on their return to Oakland. January 29—Raider Head Coach John Madden named the Washington Touchdown Club's Coach of the Year. March 5—AI Davis, Raiders managing general partner, named NFL Executive of the Year. March 29—At NFL meetings in Phoenix, owners vote to go to four preseason, 16 regular season game schedule in 1978; Seattle assigned to the AFC Western Division. June 8—Raiders players and staff receive World Championship rings. October 9—Raiders down Cleveland, 26-10, to win 17th consecutive game, a record topped only twice in 58 years of NFL play. December 11—Raiders clinch 10th playoff appearance in 11 years with 35-13 win over Minnesota in Coliseum. December 18—Raiders beat Kansas City, 21-20, to become first NFL team to win 150 league games since 1960. December 24—Raiders defeat Colts at Baltimore, 37-31, in second overtime period to win AFC Playoff and advance to Conference Championship. At 75 minutes and 43 seconds, this game was longest in Raider history and third longest played in NFL to date.

#### 1978

January 1—Raiders lose, 20-17, at Denver in AFC Championship Game. March 13—NFL owners meet in Palm Springs. Rule changes adopted include: liberalized pass protection blocking, elimination of defenders bumping eligible pass receivers more than five yards downfield and the addition of a seventh game official. June 7—NFL owners vote to increase active rosters to 45 players. October 1—Raiders record in overtime games goes to 4-0 with 25-19 fifth-quarter win over Bears in Chicago. November 5—John Madden becomes 13th coach in NFL history to win 100 games as Oakland wins in Kansas City, 20-10. December 17—Raiders beat Minnesota Vikings in Coliseum, 27-20, to wrap up 14th consecutive winning season.

#### 1979

January 4—John Madden retires from football coaching after 12 years with Raiders—two as linebackers coach and 10 as head coach. February 8—Tom Flores named as head coach of the Oakland Raiders by Managing General Partner Al Davis. March 12—NFL owners meet in Honolulu. Rule changes adopted include: eliminating blocking below the waist on punt and kick-off returns, officials instructed to blow the play dead as soon as the quarterback is in the grasp of any tackler. Active roster for 1979 will be 45 players. May 11—Pete Banaszak retires after 13 seasons at running back for the Raiders. July 1—Cornerback Willie Brown retires after 12 seasons with Raiders and 16 seasons in the league. July 9—Raiders close season ticket sales at an all-time high of 51,825. July 28—Raiders play in Pro Football Hall of Fame Game for first time in Canton, Ohio, defeating Dallas, 20-13. September 2—New Head Coach Tom Flores gets his first league

win as Raiders down the Rams, 24-17, at L.A. Coliseum. **October 14**—Raiders score 50 points for fifth time in team history, defeating Atlanta, 50-19. **December 3**—Raiders run Monday Night record to 13-1-1 with great comeback win against Saints in New Orleans, 42-35. **December 9**—Win over Cleveland, 19-14, earns Raiders 15th straight winning season, tying all-time NFL record set 35 years prior by Chicago. **December 16**—Raiders complete 1979 season having scored in 198 consecutive games.

#### 1980

April 29—Raiders select BYU quarterback Marc Wilson, nation's leading passer, in first round of college player draft. August 2—Original Raider Jim Otto, starting center for 210 consecutive league games from 1960 through 1974, is inducted into Pro Football Hall of Fame in Canton, Ohio. September 7—Raiders open 21st season with 27-14 win over Chiefs in Kansas City. December 1—Raiders become first team in NFL history to earn 16 consecutive winning seasons. The 9-3 win over Denver runs Monday Night Football record to 16-1-1, best record in NFL. December 21—With a 33-17 victory over the N.Y. Giants, the Raiders concluded the league season with an 11-5 record, tied for first place in AFC West and entered the playoffs for the 11th time since 1967. Raiders now have scored in 214 consecutive league games. December 28—Raiders defeat Houston, 27-7, in AFC Wild Card Playoff.

#### 1981

January 4—Raiders defeat Cleveland, 14-12, in AFC Playoff Game played in sub-zero weather to advance to Conference Championship. January 11—Raiders win AFC Championship against Chargers in San Diego, 34-27. January 25—Raiders win World Championship of Professional Football for second time in five years by downing Philadelphia Eagles, 27-10, in Super Bowl XV at the Superdome in New Orleans before a crowd of 75,500, plus a world-wide television audience of over 125 million. March 15—NFL owners meet in Hawaii. Rule changes adopted include prohibition against use of adhesive or slippery substances on the body, equipment or uniform of any player. April 28—With two first round draft choices for first time in club history, Raiders select Texas Tech defensive back Ted Watts and University of Washington offensive tackle Curt Marsh. August 1—Raider quarterback and place kicker George Blanda, leading scorer in both NFL and Raider history, is inducted into Pro Football Hall of Fame in Canton, Ohio. August 2—Raiders players and staff receive World Championship rings in ceremony at Kaiser Center. September 20—Raiders score in 217th consecutive game, downing Seattle, 20-10. December 7—Raiders down Pittsburgh, 30-27, to run Monday Night Football record to 18-1-1.

#### 1982

April 27—Raiders select USC running back Marcus Allen, 1981 Heisman Trophy winner, in first round of draft. May 7—U.S. Federal District Court Jury unanimously finds for the Raiders and against the NFL on both the antitrust count and bad faith charges setting up court order to prevent Raiders from being illegally stopped from moving to Los Angeles. August 29—Los Angeles Raiders play first home preseason game in the L.A. Coliseum downing the Green Bay Packers, 24-3. September 12—Raiders open 23rd season with 23-17 win over defending Super Bowl Champion 49ers in San Francisco. November 22—After 57-day strike by NFL players, season resumes and Los Angeles Raiders finally play their first home league game, overcoming a 24-point deficit to defeat the San Diego Chargers, 28-24. December 12—Raiders down Chiefs in final seconds in Kansas City, 21-16, to clinch 17th winning season in last 18 years and earn 200th league win in club's history. December 18—Raiders record first million-dollar home league game gate in NFL history while downing the Rams, 37-31.

#### 1983

January 2—In game added to original schedule as part of strike settlement, Raiders beat Chargers in San Diego, 41-34, to finish shortened 1982 league season with a league-best 8-1-0 record. Raiders win 10th Division Championship since 1967 and enter playoffs for the 12th time. January 8—Raiders triumph, 27-10, over Cleveland Browns in Coliseum in first round of playoffs and record 16th postseason game win since 1967. January 15—Record playoff gate established as 90,688 tickets issued for Raiders Coliseum playoff game against the Jets, won by New York, 17-14. Only 651 no-shows as home crowd of 90,037 is top non-Super Bowl attendance in recent years of NFL play. April 13—Federal District Court jury awards Los Angeles Raiders almost \$35,000,000 in compensatory damages from NFL for anti-trust and bad faith violations. Los Angeles Memorial Coliseum awarded nearly \$15 million in damages in same decision. April 26—Raiders select USC offensive tackle Don Mosebar in first round of college draft. May 5-Raiders hold their first workouts at new Los Angeles area facility in El Segundo during off-season rookie camp. May 19-Raider veterans have initial opportunity to utilize team's new facilities at first mini-camp held in Los Angeles. May 31—50,000 watt KRLA Radio becomes the flagship station of the expanding Raider Radio Network for 1983-85. July 15-Raiders open 1983 training camp at El Rancho Motel complex in Santa Rosa. July 22—California State Superior Court upholds the Raiders move to Los

Angeles by ruling against City of Oakland and for the Raiders in Eminent Domain case heard in Monterey County. Court rules City does not have the right to acquire the Raiders through condemnation. August 6—Raiders begin 24th season of play in preseason opener against San Francisco in the L.A. Coliseum. September 4—Raiders open 24th season with 20-10 victory over Bengals in Cincinnati. September 17—E.W. McGah, courageous Raider General Partner and the only remaining original partner, who added stability and credibility to the franchise for three decades, dies at age 84. September 19—With 27-14 win over Miami in Coliseum, Raiders raise Monday Night Football record to an incredible 20-2-1. November 13—Raiders down Bills in final seconds in Buffalo, 27-24, to clinch 18th winning season in last 19 years.

#### 1984

January 1—Raiders triumph, 38-10, over Pittsburgh Steelers in AFC Playoff Game before AFC record playoff crowd (92,434 tickets issued). January 8—Raiders down Seattle Seahawks, 30-14, before largest championship game crowd in AFC history (92,335 tickets issued) to win 11th conference championship. January 22—Raiders win World Championship of Professional Football for third time in eight years by defeating Washington Redskins, 38-9, in Super Bowl XVIII at Tampa Stadium in Tampa, Florida before crowd of 72,290 and a world-wide radio and television audience of over 125 million. January 24-World Champion Raiders presented with key to City of Los Angeles in ceremony on steps of City Hall before record crowd for sports celebration. February 28—Federal Court of Appeals upholds unanimous jury verdict for Raiders reached earlier in Federal District Court on both the anti-trust count and the bad faith charges. May 26-Raiders players and staff receive World Championship rings in ceremony at Beverly Hilton Hotel. July 16-California State Superior Court again upholds Raiders move to Los Angeles by ruling against City of Oakland and for the Raiders in Eminent Domain case. July 28—Former cornerback Willie Brown becomes third Raider player inducted into Pro Football Hall of Fame in Canton, Ohio. September 2—Raiders open 25th anniversary season with 24-14 win over Oilers in Houston. September 16— Raiders down Chiefs in Kansas City, 22-20, to earn Tom Flores his 50th league win since becoming head coach in 1979. October 28-92,469 tickets issued for game against Denver in the Los Angeles Memorial Coliseum sets all-time Raider record. November 5—United States Supreme Court upholds Raider victory in antitrust case against the NFL by refusing to alter previous favorable decisions for the Raiders made by United States Federal Court of Appeals panel and United States Federal District Court jury. November 25-Raiders down Indianapolis Colts, 21-7, in Coliseum to clinch 19th winning season in last 20 years. December 9-Raiders assured of postseason playoff berth for 14th time in last 18 years. December 10-With 24-3 win over Detroit in Pontiac Silverdome, Raiders raise Monday Night Football record to an unparalleled 22-3-1. December 22—Raiders lose, 13-7, at Seattle in AFC Wild Card Playoff Game.

#### 1985

January 27—Eight Raiders play with victorious AFC All-Stars who down NFC, 22-14, in Pro Bowl in Honolulu. April 9—Raiders enter into agreement to hold preseason training camps in Oxnard. April 30—Raiders select Florida State wide receiver Jessie Hester in first round of college draft. July 18—Raiders open first Southern California preseason training camp in Oxnard. August 3— Raiders host first Family Day in Southern California before club record 12,000 fans at Oxnard High. September 3—Largest crowd in Los Angeles Chamber of Commerce sports banquet history turns out to honor Raiders prior to opening of season. September 8-Raiders open 26th season in Coliseum with 31-0 shutout of N.Y. Jets before largest first home crowd in team history. September 22—92,487 tickets issued for home game against San Francisco in the Los Angeles Memorial Coliseum sets all-time Raider ticket record and new NFL league game gate record. November 15—California State Court of Appeals rules in favor of the Raiders in the Eminent Domain case initiated by the City of Oakland. Court determines that Oakland's "proposed exercise of eminent domain power would violate the commerce clause of the U.S. Constitution." **December** 1-Raiders defeat Falcons, 34-24, in Atlanta to clinch 20th winning season in last 21 years. December 15—Raiders earn playoff berth for 15th time in last 19 years and fourth time in their four seasons in Los Angeles by downing Seattle, 13-3, in Coliseum, Win assures Raiders of 13th Western Division Championship or co-championship. December 23—With 16-6 win over Rams in Anaheim, Raiders raise league's best Monday night record to 24-3-1. Victory gives Tom Flores his 70th league game win in seven years as Raiders head coach.

#### 1986

January 5—Raiders lose to New England, 27-20, in AFC Playoff Game before NFL postseason high of 89,289 in Coliseum. February 27—California State Supreme Court again upholds Raiders move to Los Angeles by refusing to alter previous favorable decision in State Court of Appeals for the Raiders and against City of Oakland in Eminent Domain case. April 29—Raiders select University of Pittsburgh defensive end Bob Buczkowski in first round of college draft. June 11—George Anderson, Raider head trainer since 1960, inducted into National Athletic Trainers'

Association Hall of Fame. **June 30—**U.S. Supreme Court upholds Raiders move to Los Angeles by refusing to alter prior series of favorable decisions in California state courts for Raiders and against City of Oakland in Eminent Domain case. **October 12—**Raiders defeat Seattle, 14-10, to record 200th league victory against an AFC team. **November 2—**Raiders set all-time club single game record with 92,496 tickets issued for home game against Denver. **November 16—**Raiders down Cleveland, 27-14, to win 50th league game since relocation to Los Angeles in 1982.

1987

January 24—Former offensive guard Gene Upshaw becomes fourth Raider voted into Pro Football Hall of Fame, joining center Jim Otto, quarterback-kicker George Blanda and cornerback Willie Brown. April 28—Raiders select Missouri offensive tackle John Clay in first round of college draft. July 22—Raiders open new training camp headquarters at Radisson Hotel in Oxnard. August 8—Former Raider offensive guard Gene Upshaw inducted into Pro Football Hall of Fame in ceremony at Canton, Ohio, with presentation speech made by Raider Owner-Managing General Partner Al Davis. September 13—Raiders open 28th league season with 20-0 shutout victory against Packers in Green Bay. November 30—Raiders become first NFL team to win 250 league games since 1960 by defeating Seattle, 37-14. Win raises Raiders Monday Night Football record to league-best 25-5-1. December 27—Ticket count of 86,011 for Raiders home game against Chicago is tops in NFL for 1987.

#### 1988

January 20—Tom Flores retires as Raiders head football coach after nine years and 91 wins including two World Championships. January 30—Former wide receiver Fred Biletnikoff becomes fifth Raider voted into Pro Football Hall of Fame. February 29—Mike Shanahan named as head coach of the Raiders. April 24—Raiders have three first round draft choices for first time in club history, select Notre Dame wide receiver Tim Brown, University of Tennessee cornerback Terry McDaniel and University of Illinois defensive end Scott Davis. July 30—Former Raider wide receiver Fred Biletnikoff inducted into Pro Football Hall of Fame in ceremony at Canton, Ohio with presentation speech made by Raider Owner-Managing General Partner Al Davis. September 26—Raiders defeat Broncos in overtime, 30-27, in Denver to run Monday Night Football record to 26-5-1. November 16—Raiders agree to settlement offer for damages from City of Oakland to complete victory in Eminent Domain case that began in 1980. December 18—Final game loss to Seahawks in Coliseum prevents Raiders from winning AFC Western Division title and being in playoffs.

#### 1989

January 21—Former 15-year offensive tackle Art Shell becomes sixth Raider voted into Pro Football Hall of Fame, joining teammates center Jim Otto, quarterback-kicker George Blanda, cornerback Willie Brown, guard Gene Upshaw and wide receiver Fred Biletnikoff. March 4—Raiders agree to settlement offer for damages from National Football League to complete Federal Anti-Trust case won by Raiders over right to relocate. April 23—Raiders use second round choice obtained in draft-day trade with Dallas Cowboys to select Penn State guard Steve Wisniewski as Raiders top pick in 1989 college player draft. August 5—Former Raider offensive tackle Art Shell inducted into Pro Football Hall of Fame in ceremony in Canton, Ohio with presentation speech made by Raider Owner-Managing General Partner Al Davis. October 3—Art Shell named as head coach of Raiders, replacing Mike Shanahan who was released the previous day. October 9—Art Shell records first win as head coach with 14-7 victory over N.Y. Jets in Giants Stadium to run Monday Night Football record to 27-6-1. December 3—Raiders defeat Denver Broncos, 16-13, in overtime before 90,016, largest ticket count in NFL in 1989.

#### 1990

January 27—Ted Hendricks, who wore the Silver and Black from 1975-83, becomes seventh Raider voted into Pro Football Hall of Fame. April 22—Raiders select Arizona defensive end Anthony Smith in first round of college draft. August 4—Ted Hendricks inducted into Pro Football Hall of Fame in ceremony in Canton, Ohio, with presentation speech made by Raider Owner Al Davis. August 5—Raiders play New Orleans Saints in historic Wembley Stadium in London in first Raider preseason game ever in a foreign country. September 9—Raiders open 31st season and ninth in Los Angeles with 14-9 win over Denver Broncos in the L.A. Memorial Coliseum for the Silver and Black's 150th home league game victory. December 10—Win over Detroit, 38-31, in Pontiac Silverdome earns Raiders their 275th league game victory—most by any NFL team since 1960. December 30—Win over San Diego Chargers, 17-12, in Coliseum earns Raiders their 14th AFC Division Championship and 16th season in the playoffs

#### 1991

January 13—Raiders defeat Cincinnati Bengals, 20-10, to record 20th postseason victory. Coliseum ticket count of 92,488 is largest in NFL for the '90 season. April 21—Raiders select University of Southern California quarterback Todd Marinovich in first round of college player draft. May 24—Raider Owner Al Davis presented first NFL Players Association Award of Excellence "for

his contributions to the men who played the game." August 4—Raiders pay first visit to Japan to play preseason game against the Miami Dolphins. September 29—Raiders defeat San Francisco, 12-6, before 92,488 at Los Angeles Memorial Coliseum, top ticket count in NFL for 1991.

#### 1002

January 25—Raiders owner-leader Al Davis voted into Pro Football Hall of Fame. February 2—Eight Raider players, as many as any other NFL team, play in Pro Bowl in Honolulu. April 26—Raiders select Clemson defensive lineman Chester McGlockton in first round of draft. August 1—Raiders owner-leader Al Davis inducted into Pro Football Hall of Fame in ceremony in Canton, Ohio, with presentation speech made by former Raiders head coach and now TV analyst John Madden. August 8—Los Angeles Raiders begin second decade of play since relocating from Oakland on the road with preseason game against the 49ers in San Francisco.

#### 1993

February 7—Raider cornerback Terry McDaniel, who along with defensive lineman Howie Long represented the Raiders, scoops up fumble and returns it 27 yards for touchdown to lead AFC over NFC in Pro Bowl in Honolulu. February 17—Renovation begins on Los Angeles Memorial Coliseum to provide more "intimate" facility for Raiders and their fans. Stadium capacity will be reduced from NFL-high 92,488 to 67,800. April 25—Raiders select Texas A&M safety Patrick Bates in the first round of college player draft. September 5—Raiders play first game in renovated Coliseum, beating Minnesota Vikings, 24-7, in 1993 NFL league season opener.

#### 1994

January 2—In front of a sellout crowd of 67,800 at the Coliseum, the Raiders overcome a 17-point fourth quarter deficit to beat Denver, 33-30, in overtime to qualify for the playoffs for the 18th time. January 9—The Raiders, in front of another sellout at the Coliseum, beat Denver for the third time during the 1993 season in the AFC Wild Card Playoff, 42-24. January 15—The Raiders, playing in sub-zero temperatures in Buffalo, narrowly lose to the Bills, 29-23, falling one win short of the AFC Championship Game. April 24—The Raiders select Michigan State linebacker Rob Fredrickson in the first round of the 1994 college player draft. July 31—The Silver and Black travel overseas for their third American Bowl in five years to play in Barcelona, Spain against Denver. The game was played in Montjuic Stadium, the site of the opening and closing ceremonies of the 1992 Summer Olympics.

#### 1995

February 2—Mike White becomes 10th head coach in 35-year history of the Raiders, replacing Art Shell. April 22—The Raiders select University of Washington running back Napoleon Kaufman in the first round of the 1995 draft. June 23—Letter of intent is signed between the Raiders and the Oakland Coliseum. August 7—Agreement is signed during ceremony held in locker room at Oakland-Alameda County Coliseum. Coliseum representatives declared a sold out stadium for 1995 and Board President George Vukasin stated that the Raiders will enjoy "sellouts" for decades to come. August 12—Raiders play first home preseason game after relocating to Oakland against St. Louis Rams at Oakland-Alameda County Coliseum. September 3—Raiders kick off their 23rd league season in Oakland with a 1995 home opener against defending AFC Champion San Diego Chargers.

#### 1996

March 27—Raiders announce plans to hold summer training camp in Napa, Calif. with team being housed at the Napa Marriott Hotel and practices held on the grounds of the adjacent Redwood Middle School. April 20—The Raiders select Ohio State tight end Rickey Dudley in the first round of the 1996 draft. June 17—Raiders move into Alameda facility, just one mile from the team's old training facility on Doolittle Drive. "This is the final step in a tremendous process of relocating the organization. This state-of-the-art facility will provide the Raiders organization a positive, winning environment. When completed, this facility will be the finest in all of professional sports and will provide a solid base for years to come, as the true greatness of the Raiders is in its future." July 12—Raiders open training camp in Napa. July 27—Raiders open 1996 preseason versus Cowboys in Dallas. September 1—Raiders open their 37th league season of pro football with inaugural league contest in Baltimore versus Ravens. September 15—Raiders open 1996 home league schedule against Jacksonville in newly-renovated Oakland-Alameda County Coliseum.

#### 1997

January 25—Former defensive back Mike Haynes becomes the ninth Raider voted into Pro Football Hall of Fame. January 30—Raiders name Joe Bugel — whose coaching career has spanned four decades — as head coach. Bugel, 56, becomes the 11th head coach in the organization's 37 years of professional football competition. Bugel is a veteran of over 30 years of coaching, including 21 in the NFL and the last two with the Silver and Black as the team's assistant head coach/offense. February 2—Three Raiders play in Pro Bowl in Honolulu: wide receiver Tim Brown, cornerback Terry McDaniel and defensive tackle Chester McGlockton. March 31—The Raiders moved up eight spots in the first round of the NFL Draft, acquiring the second overall selec-

tion in a trade with the New Orleans Saints. April 19—Raiders select USC defensive lineman Darrell Russell in the first round of the 1997 NFL Draft. May 8—The Silver and Black and Susquehanna Radio Corp. announce that Raider games will be carried on "The Ticket," 1050 AM, the Bay Area's newest all-sports radio station. July 19—Raiders open second year of training camp based in Napa, Calif. July 26—Former Raider cornerback Mike Haynes inducted into Pro Football Hall of Fame in ceremony in Canton, Ohio. August 31—Silver and Black open their 38th league season of pro football and 25th year as Oakland Raiders with inaugural league contest vs. the Tennessee Oilers in Memphis. September 8 —Raiders open 1997 home league schedule on Monday Night against Kansas City Chiefs at the Oakland-Alameda County Coliseum. December 21—Tim Brown passed Pro Football Hall of Famer Fred Biletnikoff for the top spot on the Raiders all-time receiving list after catching a 20-yard pass from Jeff George in the first quarter of Raiders-Jacksonville contest. Biletnikoff, the Raiders receivers coach, had 589 career catches. Brown also set a Raiders record for receptions in a single game against Jacksonville with 14, breaking his own record of 12 on Nov. 19, 1995 against Dallas.

#### 1998

January 22—Jon Gruden named as head coach of the Oakland Raiders. Gruden, 34, becomes the youngest head coach presently employed in the NFL and the third-youngest in the history of the Silver and Black. Raiders owner Al Davis was 33 when he was named head coach and general manager in 1963 while John Madden was 32 when he was promoted to head coach in 1969. February 1—Three Raiders play in Pro Bowl: wide receiver Tim Brown, defensive tackle Chester McGlockton and guard Steve Wisniewski. April 19—Raiders select Michigan defensive back Charles Woodson with the fourth overall pick in the 1998 draft. Woodson is the first primarily defensive player to ever win the Heisman. The Raiders made a draft day trade to acquire Tampa Bay's first round pick and select Florida tackle Mo Collins. July 21—Raiders open training camp in Napa, Calif. August 8—Raiders open 1998 preseason in Dallas vs. Cowboys. September 6—Raiders open league season on the road with Sunday night contest in Kansas City against Chiefs. December 26—Raiders play regular season finale vs. their season opening opponent, Kansas City, this time at Network Associates Coliseum.

#### 1999

February 7—Two Raider players — second-year defensive tackle Darrell Russell and rookie cornerback Charles Woodson — play in the NFC-AFC Pro Bowl in Honolulu, Hawaii. April 17— Raiders select University of Georgia offensive lineman Matt Stinchcomb in the first round of the National Football League Draft. July 23—Raiders open training camp in Napa, Calif. August 7— Raiders open 1999 preseason in St. Louis vs. Rams. Former Raider running back Eric Dickerson is inducted into Pro Football Hall of Fame in ceremony in Canton, Ohio. September 12—Raiders open 40th regular season in Green Bay vs. Packers.

#### 2000

February 6—Three Raider players, quarterback Rich Gannon, defensive tackle Darrell Russell and cornerback Charles Woodson, play in the NFC-AFC Pro Bowl in Honolulu, Hawaii. Another Raider, Tim Brown, was voted to his eighth Pro Bowl (which ties a Raiders record) but did not play. April 15—Raiders select Florida State placekicker Sebastian Janikowski in the first round of the NFL Draft. July 21—Raiders open training camp in Napa, Calif. July 29—Former Raider greats Howie Long and Ronnie Lott inducted into Pro Football Hall of Fame in Canton, Ohio ceremony. August 5—Raiders open 2000 preseason in St. Louis vs. Super Bowl champion Rams. September 3—Raiders open 41st regular season at home vs. San Diego Chargers.

#### 2001

January 6—Raiders, AFC West Champs and following a bye, defeat Miami Dolphins 27-0 in Divisional Playoff game at Network Associates Coliseum. January 14—Raiders host AFC Championship Game vs. Baltimore Ravens. February 4—Four Raider players — quarterback Rich Gannon, cornerback Charles Woodson, and offensive linemen Lincoln Kennedy and Steve Wisniewski — play for victorious AFC in Pro Bowl at Honolulu, Hawaii that was coached by Jon Gruden and his Raiders assistants. Gannon is also named the game's MVP. April 21—Raiders select Florida State defensive back Derrick Gibson in the first round of the NFL Draft. July 20—Raiders open training camp in Napa, Calif. August 4—Raiders open 2001 preseason vs. Dallas Cowboys at Network Associates Coliseum. August 27—Raiders face Cowboys in Monday Night American Bowl preseason contest in Mexico City. September 9—Raiders open 42nd regular season in Kansas City vs. Chiefs.

#### 2002

**January 12**—Raiders, AFC West Champs for the second straight year, defeat New York Jets, 38-24, in Wild Card Playoff game at Network Associates Coliseum. **January 19**—Raiders lose controversial Divisional Playoff Game to New England Patriots, 16-13, in overtime. **February 9**—Five Raider players — wide receiver Tim Brown, quarterback Rich Gannon, cornerback Charles

Woodson, offensive lineman Lincoln Kennedy and punter Shane Lechler — play for victorious AFC in Pro Bowl at Honolulu. Gannon is named the game's MVP for the second straight year. March 12—Offensive Coordinator Bill Callahan is named as the 13th head coach in Raiders history. April 20—Raiders select Miami defensive back Phillip Buchanon and Northwestern linebacker Napoleon Harris in the first round of the National Football League Draft. July 25-Raiders open training camp in Napa, Calif. August 3—Raiders Legend Dave Casper is inducted into Pro Football Hall of Fame in ceremony at Canton, Ohio. August 9-Raiders open 2002 preseason against Cowboys in Dallas. September 8—Raiders open 43rd regular season of pro football competition against the Seattle Seahawks at Network Associates Coliseum. September 15—Rich Gannon sets an NFL record for most completions in non-overtime game with 43 during 30-17 win at Pittsburgh. September 29—With 151 yards during 52-25 win over Tennessee, Jerry Rice becomes the NFL's all-time leader in yards from scrimmage. In same game, Rod Woodson returns interception 82 vards for score to become NFL leader for most career interception return vards. November 11— Rich Gannon set NFL record for consecutive completions with 21 during 34-10 win at Denver. November 17—Tim Brown breaks Gene Upshaw's (217) Raiders record for most games played in Silver and Black. November 24—Raiders reached 400-win mark in regular and postseason contests with 41-20 win over Arizona. December 2—Tim Brown joins Raiders teammate Jerry Rice and Cris Carter as only the third player in NFL history to catch 1.000 passes during 26-20 win over N.Y. Jets. December 22—Raiders clinch third straight AFC West title with 28-16 win over Denver. After connecting on 18 passes in that game, Rich Gannon sets new NFL single season completions record (404).

#### 2003

January 19—Raiders record 25th postseason victory — most of any AFC team — in 41-24 win over Tennessee for AFC Championship before second-largest crowd (62,544) in Oakland postseason history. January 26—Raiders become only team in pro football history to play in Super Bowls in four different decades with appearance in Super Bowl XXXVII in San Diego. February 2—Four Raiders — quarterback Rich Gannon, tackle Lincoln Kennedy, wide receiver Jerry Rice and safety Rod Woodson — play in Pro Bowl in Honolulu. April 19—Raiders select defensive back Nnamdi Asomugha and defensive lineman Tyler Brayton in the first round of the 2003 NFL Draft. September 7—Raiders open 44th season in a nationally televised game at Tennessee against the Titans.

#### 2004

January 26—The Raiders name Norv Turner Head Coach. January 31—Bob Brown was selected for induction into the Pro Football Hall of Fame. April 24—Raiders select offensive tackle Robert Gallery in the first round of the 2004 NFL Draft. May 7—The Raiders accept an offer to have its 2004 games broadcast on KSFO 560 AM, the Bay Area's Talk Leader. KSFO 560 AM, the popular Bay Area talk radio station, will serve as the anchor for the multi-state, multi-station Raiders Radio Network. Raider broadcasts will include extensive pre-and post-game shows as well as Raider-specific programming during the week. July 30—Raiders open training camp in Napa, Calif. August 7—Bob Brown becomes 15th Raider to be inducted into the Pro Football Hall of Fame. August 14—Raiders open preseason play on road vs. San Francisco 49ers. September 12—Raiders begin 45th season of pro football competition with regular season opener against Steelers in Pittsburgh. September 19—Raiders begin home slate vs. Buffalo.

#### 2005

February 12—Defensive end Derrick Burgess, among the top free agent acquisitions in the NFL, represents the Raiders in the Pro Bowl. Burgess led the NFL in sacks with a team-record 16. April 24—Raiders select cornerback Fabian Washington in the first round of the 2005 NFL Draft. July 28—Raiders open training camp in Napa, Calif. August 13—Raiders open preseason play on road vs. San Francisco 49ers. September 8—Raiders begin 46th season of pro football competition with regular season opener vs. Patriots in New England in Thursday night NFL inaugural contest for 2005. September 18—Raiders begin home slate against Kansas City.

#### 2006

February 10— Pro Football Hall of Famer Art Shell returns for his second stint as Raiders Head Coach. April 29— Raiders select University of Texas defensive back Michael Huff in the first round of the 2006 NFL Draft. July 24—Raiders open training camp in Napa, Calif. August 5—John Madden, former Raiders head coach and present leading pro football television analyst, inducted into the Pro Football Hall of Fame with presentation speech made by Raider Owner Al Davis. August 6—Raiders open preseason play in Hall of Fame game vs. Philadelphia in Canton, Ohio. September 11—Raiders begin 47th season of pro football competition with regular season opener versus San Diego Chargers in nationally televised prime time-contest on ESPN at McAfee Coliseum in Oakland.

### RAIDERS RADIO NETWORK

For the third straight year, The Oakland Raiders, The Team of the Decades, will broadcast their 2006 games on KSFO 560 AM, the Bay Area's Talk Leader.

KSFO

This year, Oakland Raiders broadcasts on KSFO will include extensive pre- and postgame shows as well as Raiders-specific programming during the week.

KSFO Radio has enjoyed a very successful relationship with Oakland Raiders football. The Raiders Commitment to Excellence and commitment to winning in 2006 is the quality of professional sports that KSFO is excited about presenting on the radio.

KSFO 560 AM is the Bay Area's Talk Leader, committed to presenting "the news and views you won't hear anywhere else" along with Oakland Raiders football. KSFO Radio is the ABC-owned talk radio station broadcasting at 560 AM in San Francisco and throughout Northern California.

Greg Papa returns for his 10th season broadcasting the Silver and Black. Papa also serves the Bay Area as the radio and television voice of the San Francisco Giants after previously handling broadcast duties for the Oakland Athletics. Papa got his start in broadcasting in 1984 as the Indiana Pacers back-up announcer and in 1986, did play-by-play for the Golden State Warriors.

Papa will team up with former Raiders quarterback and head coach Tom Flores. Flores is one of only two people in NFL history to have a Super Bowl ring as a player, assistant coach and head coach. He earned his rings as a reserve quarterback with the Kansas City Chiefs in Super Bowl IV, as a Raiders assistant coach in Super Bowl XI and as a head coach of the Silver and Black in Super Bowls XV and XVIII.

Raiders Legends George Atkinson and David Humm will collaborate on the pre- and postgame shows, as will KSFO's Rich Walcoff.



GREG PAPA



TOM FLORES



GEORGE ATKINSON



DAVID HUMM

#### **RAIDERS RADIO NETWORK AFFILIATES**

CALIFORNIA			KSUE	1240 AM	Susanville
KSFO	560 AM	San Francisco	KEWE	1340 AM	Chico
		(Flagship)	CANADA		
KNZR	1560 AM	Bakersfield	CKST	1040 AM	Vancouver, BC
KATA	1410 AM	Eureka	HAWAII		
KCBL/KVBL	1340 AM	Fresno/Visalia	KMVI	550 AM	Maui
KRKC	1490 AM	King City	KHLO	850 AM	Hilo
KTHO	590 AM	Lake Tahoe	KKON	970 AM	Kona
KWSZ	105.1 FM	Lompoc/Santa Maria	KKEA	1420 AM	Honolulu
KXTA	570 AM	Los Angeles	OREGON		
KMFB	92.7/96.7 FM	Mendocino	KUIK	1360 AM	Hillsboro/Portland
KHKK	104.1 FM	Modesto	NEVADA		
KABL	1460 AM	Monterey	KBAD	920 AM	Las Vegas
KPRL	1230 AM	Paso Robles	KPLY	1320 AM	Reno
KHTK	1140 AM	Sacramento	KTHO	590 AM	S. Lake Tahoe
KYNS	1340 AM	San Luis Obispo	NEW MEXICO		
KKBN	93.5 FM	Sonora	KBZU	96.3 FM	Albuquerque
KHRD	103.1 FM	Redding	OVERSEAS		
KHRD	93.3 FM	Redding	AFN		Armed Forces Network to 177
KGAM	1450 AM	Palm Springs			Countries Around the world
KPAD	1240 AM	Crescent City			

## RAIDERS SPANISH RADIO/TELEVISION

Raiders Spanish Radio is back and stronger than ever!

Raiders fans can listen to veteran broadcasters Armando Botello and Ramon Diaz call all of the action on KLOK 1170 AM — "Noticias, Deportes y Mas," the Official Flagship Spanish Radio Station for the Oakland Raiders 2006 season.

KLOK-AM transmits 50,000 watts of power from the San Jose tower covering the entire San Francisco Metro area. In addition, KLOK-AM provides bonus spill into neighboring Monterey/Salinas/Santa Cruz Metro to the south and the Modesto /Stockton Metro market to the east.



Botello enters his first season as the play-by-play announcer for the Raiders Spanish radio broadcasts. With more than 30 years of experience, Botello has held positions ranging from television to print to radio in Sacramento's local media scene. Most recently, he co-hosted "Voz y Voto," a weekly political television show broadcast by the Univision Network throughout California from 1999-01. He was inducted into the California Chicano News Media Association Hall of Fame in the summer of 2002.

Diaz enters his first season with the Raiders as the color analyst for the Spanish Radio broadcast. He has worked at KSTS Telemundo since 1994 and has been the sports director/anchor at the station since 1996. Diaz co-produced the Emmy-nominated show, "Telemundo Deportivo Edicion Raiders" (2005) and has anchored the "Telemundo Deportivo Edicion Raiders" show for the last three seasons.

The broadcasts open with a pregame show 15 minutes before kickoff. Botello and Diaz analyze the preceding contest, the NFL standings, the history between the two teams meeting that day and the keys to victory for the Raiders and the opponent. After the game, Botello and Diaz wrap up with a summary of each quarter, discuss that day's scores across the NFL and look ahead to next week's opponent.







**RAMON DIAZ** 

### OAKLAND RAIDERS SPANISH RADIO NETWORK

Bay Area/Monterey KLOK 1170 AM Salinas/Santa Cruz Modesto/Stockton

#### RAIDERS SPANISH TELEVISION

The Raiders will again partner with Bay Area Spanish-language television station Telemundo KSTS-TV Channel 48 to produce a five-part series special that focuses on the Silver and Black's progress throughout the 2006 season. KSTS Sports Anchor and Paiders Spanish Badio Color Analyst Ramon Diaz co hosts that

T48

Raiders Spanish Radio Color Analyst Ramon Diaz co-hosts the show with the Raiders Patty Herrera to take periodic looks at the Raiders in 2006.

The specials, produced by the Raiders own Silver and Black Productions, will air regularly throughout the season.

### RAIDERS TV

Silver and Black Productions, the Raiders in-house television production operation, will once again provide viewers with innovative, cutting-edge and behind-the-scenes content devoted solely to the Oakland Raiders.

Three dynamic television shows will air in the Bay Area as well as in additional television outlets throughout California, Nevada, Hawaii, Oregon and Idaho and will feature the personalities that make up the NFL's most dynamic organization.

In addition, Silver and Black Productions will produce three of the of the team's five preseason games. The other two — Aug. 6 vs. Philadelphia in the Hall of Fame game (NBC) and Aug. 14 at Minnesota (ESPN) will be televised nationally.

"The Silver and Black Show" consists of an in-depth comprehensive week-by-week analysis of the Raiders throughout the 2006 NFL season. The show also offers a retrospective look at the previous week's Raider game and a breakdown preview of the upcoming contest with a look at the matchups.

Features on players past and present are part of the new, cutting-edge program profiling the Silver and Black. Raiders radio play-by-play man Greg Papa hosts the half-hour show while Raiders Legend Jim Plunkett, MVP of Super Bowl XV, is co-host.

"Behind the Shield" provides viewers with unprecedented access for an inside look at pro football's winningest team. This unique show offers a behind-the-scenes perspective on the Raiders preparation for the upcoming week's game as experienced by the entire organization including players, coaches and team personnel.

Raiders Legend George Atkinson, who roamed the secondary for the Silver and Black from 1968-77, hosts this television show.

"The Raiders Report" is an hour-long show which combines analysis and a behind-the-scenes look at the Oakland Raiders. "The Raiders Report " is hosted by nationally syndicated sports talk show host JT the Brick. Papa, Plunkett and Atkinson also contribute to this program. "The Raiders Report" focuses on longer, in-depth pieces featuring the Team of the Decades all year long.

All three shows are produced by the Raiders own Silver and Black Productions. The shows originate from Silver and Black Productions state-of-the-art studio located within the Raiders 100,000-square foot Alameda facility.

#### PRESEASON GAMES

- -KCBS (Los Angeles)
- -KTVU/KICU (Bay Area)
- -KMAX/KOVR (Sacramento)
- -KPDX (Portland, Ore.)
- -KVWB/KFBT (Las Vegas)
- -KGPE (Fresno)
- -KGMB (Hawaii)
- -KAME (Reno, Nev.)
- -KBCI (Boise, Id.)
- -KCOY (Santa Maria)
- -KERO (Bakersfield)
- -KHSL (Chico)
- -KMVU (Medford, Ore.)
- -KPSP (Palm Springs)
- -KIDK (Idaho Falls, Id.)

#### THE SILVER AND BLACK SHOW

- -KCBS (Los Angeles)
- -KTVU (Bay Area)
- -KMAX/KOVR (Sacramento)
- -KVWB/KFBT (Las Vegas)
- -KGPE (Fresno)
- -KGMB (Hawaii)
- -KAME (Reno, Nev.)
- -KBCI (Boise, Idaho)

- -KERO (Bakersfield)
- -KHSL (Chico)
- -KMVU (Medford, Ore.)
- -KPSP (Palm Springs)

#### **BEHIND THE SHIELD**

- -KICU (Bay Area)
- -KMAX/KOVR (Sacramento)
- -KPDX (Portland, Ore.)
- -KVWB/KFBT (Las Vegas)
- -KGPE (Fresno)
- -KAME (Reno, Nev.)
- -KBCI (Boise, Id.)
- -KCOY (Santa Maria)
- -KHSL (Chico)

#### THE RAIDERS REPORT

-Comcast Sports Net West (Northern California)

### RAIDERS.COM

The Raiders were among the first professional sports teams to launch an official web site when the team went online in 1995. Since then, the site has evolved into one of the top online destinations in all of sports.

In late 2002, the Raiders broke new ground again with the launch of Raiders en Español (www.raidersenespanol.com), the first complete Spanish-language web site in the National Football League. The site also offers original and translated content in Chinese and German.



During the spring of 2006, the Raiders launched RaiderNation.com (www.raidernation.com) — The Official Web Site for Oakland Raiders Game Tickets. Fans can manage their season ticket accounts, contact Raiders ticket sales and service representatives, view a stadium pricing map and take an interactive 3-D Virtual Tour of McAfee Coliseum which includes sightlines from every section in the stadium, pricing and more. Luxury Suites and the Eastside and Westside Clubs are also part of the virtual tour.


In 2006, Raiders.com will undergo a complete re-design and re-launch, the first such undertaking in four years. In addition to an exciting new design, the site will feature new technology and content such as expert commentary, site search, podcasts, blogs, RSS feeds and more.

Located at www.raiders.com, the site continues to provide comprehensive photography, official press releases, transactions, player biographies, profiles on current and former players and team personnel, along with features and updates on the Raiders Commitment to Community. Raiders.com also features a daily online video news program — "On the Edge" — which features in-depth interviews, press conference highlights and much more.

During games, fans can access the Raiders.com Game Center and view live updates, sideline action photography and listen to a live audio stream from the Raiders flagship radio station — KSFO 560. Comprehensive game recaps, postgame press conferences and complete game statistics are available after each game.

In addition, Raiders.com provides complete coverage of the NFL Draft, team mini-camps, training camp and the Raiderettes. Since 2004, the team has offered "live" coverage of the NFL Draft in both English and Spanish.

In 2006, the official web site of The Oakland Raiders — www.raiders.com — and its sister site Raiders en Español — www.raidersenespanol.com — will continue to use cutting edge technology to provide the Raider Nation with news, information, team history and entertainment, offering visitors an in-depth, state-of-the-art look at the Silver and Black.




## THE RAIDER IMAGE

THE RAIDER IMAGE, LLC (The Image) is the official team shop of The Oakland Raiders. All stores are owned and operated by The Oakland Raiders out of the team's headquarters in Alameda. The Image began as a retail catalog while the team was in Los Angeles.

In addition, The Image currently operates 17 brick and mortar locations throughout California. The Image also plans to increase that number this season.

The Raider Image online store opened for business in September 1999 on the Raiders official web site, www.raiders.com. The Image e-commerce store provides the best selection of Raider merchan-



dise to Raider fans around the world. In August 2000, the Raiders followed up their internet success with their first store located in Southland Mall in Hayward, Calif., giving Bay Area fans an opportunity to shop in a store dedicated to Raiders merchandise.

As of August 2006, there are 17 Raider Image locations throughout California to reach out to the many fans across the state. There are currently seven Bay Area locations including Hegenberger Gateway in Oakland, Sun Valley Mall in Concord, Southland Mall in Hayward, and West Gate Center in San Leandro. The Image has also expanded outside of the Bay Area with stores in Arden Fair Mall in Sacramento, Fashion Fair Mall in Fresno and Weberstown Mall in Stockton. To serve our Southern California fans, locations were opened at Lakewood Mall, Montebello Town Center, Ontario Mills and Fox Hills Mall in Culver City. In addition, The Image added a new twist with the June 2003 opening of its Signature Store at Universal City Walk in Universal City.

The successful chain of stores continues to grow with two new stores in 2005 (Hegenberger Gateway in Oakland and Oakridge Mall in San Jose) and one new store in 2006 (Moreno Valley Mall in Moreno Valley) The Raider Image will continue to expand to meet the growing needs of Raider fans around the world.

#### For more information please contact:

E-Commerce store, www.raiders.com	
The Raider Image, Southland Mall, Hayward	
The Raider Image, Sun Valley Mall, Concord	)
The Raider Image, Arden Fair Mall, Sacramento	)
The Raider Image, Lakewood Mall, Lakewood	)
The Raider Image, New Park Mall, Newark510-797-4200	)
The Raider Image, Hilltop Mall, Richmond510-222-7700	)
The Raider Image, Montebello Town Center, Montebello	)
The Raider Image, Factory Stores at Vacaville, Vacaville	7
The Raider Image, West Gate Center, San Leandro510-568-2900	)
The Raider Image, Fox Hills Mall, Culver City	)
The Raider Image, Universal City Walk, Universal City*818-763-4000	)
The Raider Image, Ontario Mills Mall, Ontario909-476-3800	)
The Raider Image, Weberstown Mall, Stockton	)
The Raider Image, Oakridge Mall, San Jose	)
The Raider Image, Hegenberger Gateway, Oakland510-632-0202	)
The Raider Image, Fashion Fair Mall, Fresno	ļ
The Raider Image, Moreno Valley Mall, Moreno ValleyComing Sept. 200	)6
*Raiders Signature Store	

## THE SILVER & BLACK CLUB



Do you bleed Silver & Black?

The Silver & Black Club is the official fan club of The Oakland Raiders. The S&B Club is owned and operated by The Oakland Raiders. The fan club opened its doors to Raider fans around the world in 2001 and set out to serve the needs of the Raider Nation.

In 2002, the S&B Club launched its members-only website (www.silver-andblackclub.com). The website allows members around the world to interact with one another by sharing photos, talking to each other through online message boards, participating in members-only contests and accessing exclusive articles about the Silver & Black.

Club members receive exclusive Silver & Black Club merchandise with their membership such as a members-only T-shirt, S&B Club hat, S&B Club jacket, S&B stacker cups, fleece blanket, an 8x10 Autographed Raider Player Photograph, a Randy Moss collector's football and many other items. These items are only available to club members and are not available anywhere else. Members also receive a 10 percent year-long discount at The Raider Image, the official store of The Oakland Raiders; a Raiderette calendar; a media guide; a membership card plus much more.

For more information about The Silver & Black Club, log on to www.silverandblack-club.com or call 1-800-RAIDERS.



## Media Information

OAKLAND RAIDERS: 510-864-5000 P.R. FAX: 510-864-5160

PRESS BOX: 510-567-0702, 0703 PRESS BOX FAX: 510-382-1520 VISITING P.R.: 510-567-0704

CREDENTIAL REQUESTS: Credential requests will be honored only for working media on specific assignment for a recognized news or sports organization. Credentials will not be issued to freelance writers or photographers unless requested by a recognized news or sports organization. All credential requests must be issued to the Raiders Public Relations Department on the official Credential Request Form. The Credential Request Form can be faxed or emailed to you along with Media Game Day Information by request via email (raiderspr@raiders.com). Please send all completed forms to: MEDIA CREDENTIALS, Oakland Raiders, 1220 Harbor Bay Parkway, Alameda, CA 94502 or by fax to 510-864-5160, and email all headshots to raiderspr@raiders.com. All season-long requests must be received by August 1 prior to the season and all game-by-game requests must be received by noon, Monday, prior to the home game.

**PARKING:** Media parking is limited. Every effort will be made to accommodate requests for parking passes, but parking cannot be provided for all credentialed media. The appropriate parking pass will be required for access to stadium parking. TV trucks which provide satellite, uplink or microwave functions will need to make prior arrangements with John Finnerty at McAfee Coliseum at 510-383-4805 to secure locations.

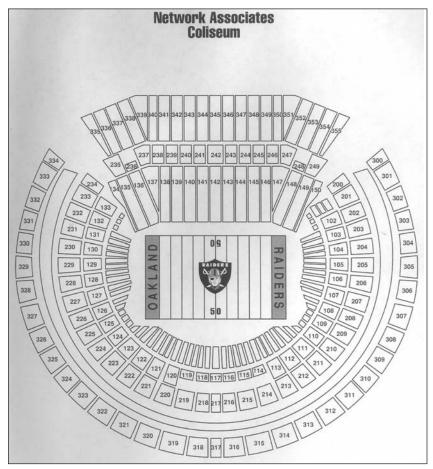
**MEDIA ENTRANCE, PRESS WILL-CALL:**The Press Box Will-Call booth is located on the east side of the F parking lot in a kiosk. Each person must pick up their own credential and present corresponding photo identification. *Press Will-Call will open three hours prior to the scheduled kickoff.* All media must enter McAfee Coliseum through the F parking lot. Media credentials will not be honored at any other gate. All media must check in upon entering the Coliseum through the press entrance. You will be asked to go through security checks upon entering the stadium.

**PHOTOGRAPHERS:** Sideline access for NFL games is limited to photographers and videographers on assignment for a recognized news or sports organization. All field photographers must remain outside the bench areas and outside the yellow border surrounding the playing field.

**POSTGAME INTERVIEWS, LOCKER ROOM ACCESS:** Members of the media needing to conduct postgame interviews will be given access to the Raiders interview room after each game, as well as the home and visiting locker rooms. Raiders Head Coach Art Shell conducts his postgame news conference in a room adjacent to the Raiders locker room. Selected players will also be brought into the interview room following the game. The opponent's head coach and selected players will be available either in the press lounge on Level 1 or adjacent to the visitor's locker room.

**PRESS BOX, SERVICES:** The press box and all broadcast positions are located on Level 3 accessed by the press elevator. Programs, lineups, depth charts, statistics and game notes are provided. Game stats are provided at the end of each quarter. Complete team and individual statistics, lineups and substitutions, scoring summary, coaches and players comments and quarter summaries are available after the game. If postgame faxing of final stats or play-by-play is needed, contact a member of the Raiders P.R. staff. There is a nominal charge for faxing postgame stats, as agreed upon by the Pro Football Writers Association.

### **TICKET INFORMATION**



For ticket information, call 1-800-RAIDERS or visit www.raidernation.com

### RAIDERS TRAIN IN NAPA

The Oakland Raiders are now in their 11th year of summer training in Napa, Calif. The Raiders are housed at the Napa Valley Marriott Hotel and Conference Center with practice sessions held at the adjacent Redwood Middle School.

The state-of-the-art facility located in the Napa Valley has two, 100-yard practice fields with an additional 50-yard field.

The Raiders summer training facility also consists of a 10,000-square foot field house that includes locker rooms, showers, training and equipment quarters. There's an additional 3,000-square foot outdoor weight training area.

The facilities serve the Raiders during the summer training camp period and are available for Napa youth activities and other community functions during the year.

## BAY AREA MEDIA

#### KGO, Channel 7 (ABC)

900 Front St. San Francisco 94111 Martin Wyatt Mike Shumann Larry Beil Tim Sotter

#### KPIX, Channel 5 (CBS)

855 Battery St.
San Francisco 94111
Kim Coyle
Rick Quan
Dennis O'Donnell
Colin Resch
Brian Stites
Anthony Catchatoorian

#### KNTV, Channel 11 (NBC)

2451 North 1st St. San Jose 95103 Craig Fierro Raj Mathai Daryl Hawks

### KSTS, Channel 48 (Telemundo)

2349 Bering Dr. San Jose 95131 Ramon Diaz

#### **TELEVISION**

KTVU, Channel 2 (FOX) 2 Jack London Square Oakland 94607 Mark Ibanez Fred Inglis Joe Fonzi Pete Lupetti

### KDTV, Channel 14 (Univision)

50 Fremont St., 41st floor San Francisco 94105 Tony Lopez

#### KCRA, Channel 3 (NBC) 3 Television Circle

Sacramento 95814
Del Rogers
Chris Lango

#### KXTV, Channel 10 (ABC)

400 Broadway Sacramento 95818 Brian May Ryan Yamamoto

#### KOVR, Channel 13 (CBS)

2713 KOVR Dr. West Sacramento 95605 Arran Anderson

#### KTXL, Channel 40 (FOX)

4655 Fruitridge Rd. Sacramento 95820 Jim Crandell Mark Demsky

#### KMAX, Channel 31 (UPN)

500 Media Place Sacramento 95815 Arran Andersen

#### KRON, Channel 4 (Ind.)

1001 Van Ness St. San Francisco 94109 Gary Radnich Vernon Glenn Kevin Seiter Jason Applebaum Dave Guingona

#### KICU, Channel 36 (Ind.) 2102 Commerce Dr.

San Jose 95131 Mlke Sklut

#### KFTY, Channel 50 (Ind.)

533 Mendocino Ave. Santa Rosa 95402 Kym McNicholas Cindy Chen

#### **RADIO**

#### KSFO AM 560 FLAGSHIP STATION

900 Front St. San Francisco 94111 Michael Black Ken Berry Ron Fell Jack Swanson Larry Krueger Trish Robbins Rich Walcoff

#### KCBS (740 AM)

865 Battery St. San Francisco 94111 Hal Ramey Steve Bitker

#### KFBK (1530 AM)

1440 Ethan Way, Suite 200 Sacramento 95825 Pat Walsh

#### KGO (810 AM)

900 Front St. San Francisco 94111 Rich Walcoff Larry Krueger

#### KHTK (1140 AM)

5244 Madison Ave. Sacramento 95841 Mike Remy (P.D.) Grant Napear Sean Cunningham Joe Pittman Jim Kozimor Dave Carmichael Jason Ross Mike Lamb

#### KNBR (680 AM)

55 Hawthorne St., Ste. 1100
San Francisco 94105
Lee Hammer (P.D.)
Ralph Barbieri
Rick Barry
Rod Brooks
Tim Liotta
Paul McCaffrey
Brian Murphy
Tom Tolbert
Mike Hohler
Jennifer Violet Kennedy
Damon Bruce

#### KNBR (1050 AM)

55 Hawthorne St. San Francisco 94105 Lee Hammer (P.D.)

#### SPORT BYLINE USA

300 Broadway, Suite 8 San Francisco 94133 Ron Barr Doug McCormick

#### ALAMEDA JOURNAL

1516 Oak St. Alameda 94501 Bill Krussink

#### ASSOCIATED PRESS

303 Second St., Ste 640 N San Francisco 94107 Greg Beacham Janie McCauley Josh Dubow

#### CHICO ENTERPRISE

400 E. Park Ave. Chico 95927 Dave Davies (S.E.)

#### **CONTRA COSTA TIMES**

P.O. Box 5088
Walnut Creek 94596
Tom Barnidge (S.E.)
Steve Corkran (Beat)
Neil Hayes
Gary Peterson
Eric Gilmore
Dave Belli
Mike Lefkow
Cam Inman

#### **DAVIS ENTERPRISE**

315 G. St. Davis 95617 Matt O'Donnell (S.E.) C. Colton

### FAIRFIELD DAILY REPUBLIC

1250 Texas St. Fairfield 94533 Ted Sillanpaa (S.E.)

#### **FRESNO BEE**

1626 "E" St. Fresno 93786 Robert Zizzo (S.E.) Matt James

#### MARIN INDEPENDENT JOURNAL

150 Alameda Del Prado Novato 94948 Dave Allen (S.E.) David Albee

#### MARTINEZ NEWS-GAZETTE

615 Estudillo St. Martinez 94553 Chuck Nan Todd Fierner

#### **MERCED SUN-STAR**

P.O. Box 739 Merced 95341 James TenNapel (S.E.)

#### NEWSPAPERS

#### MODESTO BEE

P.O. Box 5256 Modesto 95352-5256 Brian Clark (S.E.) Ron Agostini

#### **NAPA VALLEY REGISTER**

P.O. Box 150 Napa 94559 Marty James (E.S.E.) Randy Johnson (S.E) Erin Lawley

#### **OAKLAND TRIBUNE**

4770 Willow Road Pleasanton 94588 Jon Becker (S.E.) Bill Soliday (Beat) Jerry McDonald Carl Steward Monte Poole Art Spander

#### **POST NEWSPAPERS**

P.O. Box 1350 Oakland 94604 Victor Martinez

#### **SACRAMENTO BEE**

P.O. Box 15779 Sacramento 95852 Bill Bradley (S.E.) Jason Jones (Beat) Jim Jenkins Ailene Voisan Marcos Breton

#### SALINAS CALIFORNIAN

123 W. Alisal St. Salinas 93901 Joey Delgado (S.E.) George Watkins Bryan Wallace

#### SAN FRANCISCO CHRONICLE

901 Mission St.
San Francisco 94103
Glenn Schwarz (S.E.)
David White (Beat)
Bruce Adams
Nancy Gay
Ron Kroichick
Scott Ostler
Gwen Knapp
Ray Ratto
Tom Fitzgerald

### SAN FRANCISCO EXAMINER

Bruce Jenkins

988 Market St. San Francisco 94102 Jim Pimentel (S.E.) John Crowley

#### SAN JOSE MERCURY NEWS

750 Ridder Park Drive San Jose 95190 Rachel Wilner (S.E.) Bud Geracie Ann Killion Tim Kawakami Mark Purdy

#### SANTA CRUZ SENTINEL

207 Church St. Santa Cruz 95060 Tom Moore (S.E.)

#### SANTA ROSA PRESS DEMOCRAT

P.O. Box 910 Santa Rosa 95402 Jim Barger (S.E.) Phil Barber (Beat) Lowell Cohn Bob Padecky Bill Pinella

#### **SPORTS XCHANGE**

P.O. Box 918 Novato 94948 Frank Cooney Ira Miller Rick Vacek Howard Balzer

#### STOCKTON RECORD

530 East Market St. Stockton 95202 Tom Patterson (S.E.) Scott Linesburgh Lori Gilbert Sam Smith Jason Anderson

#### **TRACY PRESS**

P.O. Box 419 Tracy 95378-0419 Richard Taolinelli (S.E.)

#### **UKIAH DAILY JOURNAL**

P.O. Box 749 Ukiah 95482 Tony Adame (S.E.)

#### VACAVILLE REPORTER

916 Cotting Lane Vacaville 95688 Tim Roe (S.E.) Matt Miller

#### **VALLEJO TIMES-HERALD**

440 Curtola Parkway Vallejo 94590 Ken Hart (S.E.) Tim Scott

# 2006 NFL Preseason Schedule

(ALL TIMES LOCAL AND SUBJECT TO CHANGE)

Sunday, August 6	HALL OF FAME WEEKEND – August 5-6 Oakland vs. Philadelphia at Canton (Hall of Fame Game)8:00p (ET)(NBC)
Thursday Assessed 10	WEEK 1 – AUGUST 10-14
Thursday, August 10	Indianapolis at St. Louis 7:00p (CT)(FOX) Cleveland at Philadelphia
Friday, August 11	New England at Atlanta8:00p (ET)(CBS)
	Denver at Detroit         .7:30p (ET)           New York Jets at Tampa Bay         .7:30p (ET)
	New York Giants at Baltimore8:00p (ET)
Saturday, August 12	Chicago at San Francisco
Cataraay, Aagust 12	Buffalo at Carolina
	Jacksonville at Miami
	New Orleans at Tennessee
	Dallas at Seattle7:00p (PT)
Sunday, August 13	Green Bay at San Diego
Monday, August 14	Oakland at Minnesota7:00p (CT)(ESPN)
	WEEK 2 – AUGUST 17-21
Thursday, August 17	Kansas City at New York Giants
Friday, August 18	San Diego at Chicago
-	Cincinnati at Buffalo 7:00p (ET) Detroit at Cleveland 7:30p (ET)
Saturday, August 19	Arizona at New England
,, 0	Carolina at Jacksonville
	Arizona at New England         8:00p (ET) (NFLN)           Carolina at Jacksonville         7:30p (ET)           Miami at Tampa Bay         7:30p (ET)           Atlanta at Green Bay         7:00p (CT)           Houston at St. Louis         7:00p (CT)
	Houston at St. Louis
	Minnesota at Pittsburgh
	Tennessee at Denver
Sunday, August 20	Seattle at Indianapolis
Monday, August 21	Dallas at New Orleans (Shreveport, LA)
	WEEK 3 - AUGUST 24-28
Thursday, August 24 Friday, August 25	Miami at Carolina
i iluay, August 25	Arizona at Chicago
	Baltimore at Minnesota
	New York Giants at New York Jets
Saturday, August 26	Tampa Bay at Jacksonville
	Cleveland at Buffalo
	Atlanta at Tennessee
	San Francisco at Dallas
	St. Louis at Kansas City
Sunday, August 27	Seattle at San Diego         8:00p (PT)           Houston at Denver         6:00p (MT) (NFLN)
Monday, August 28	Green Bay at Cincinnati
	WEEK 4 – AUGUST 31-SEPTEMBER 1
Thursday, August 31	Buffalo at Detroit
	Jacksonville at Atlanta
	New England at New York Giants
	St. Louis at Miami
	Object of Object of
	Chicago at Cleveland
	Minnesota at Dallas
	Minnesota at Dallas         .7:00p (CT)           Image: Sea of CT o
	Minnesota at Dallas         7:00p (CT)           Tampa Bay at Houston         7:00p (CT)           New Orleans at Kansas City         7:30p (CT)           Denver at Arizona         7:00p (MST)
Friday, September 1	Minnesota at Dallas       7:00p (CT)         Tampa Bay at Houston       7:00p (CT)         New Orleans at Kansas City       7:30p (CT)         Denver at Arizona       7:00p (MST)         Oakland at Seattle       7:00p (PT)         Tennessee at Green Bay       3:00p (CT)
Friday, September 1	Minnesota at Dallas       7:00p (CT)         Tampa Bay at Houston       7:00p (CT)         New Orleans at Kansas City       7:30p (CT)         Denver at Arizona       7:00p (MST)         Oakland at Seattle       7:00p (PT)

# 2006 NFL REGULAR SEASON

ALL TIMES LOCAL	ST. LOUIS AT ARIZONA1:15p (MST)
(* — GAME TIMES FROM TENTH WEEKEND	PHILADELPHIA AT SAN FRANCISCO1:15p (PT)
THROUGH THE END OF THE REGULAR SEASON	N.Y. GIANTS AT SEATTLE1:15p (PT)
ARE SUBJECT TO CHANGE DUE TO FLEX	DENVER AT NEW ENGLAND8:15p (ET)
SCHEDULING)	MONDAY, SEPTEMBER 25
	ATLANTA AT NEW ORLEANS7:30p (CT)
THURSDAY, SEPTEMBER 7 (FIRST WEEKEND)	
MIAMI AT PITTSBURGH8:30p (ET)	SUNDAY, OCTOBER 1 (FOURTH WEEKEND)
SUNDAY, SEPTEMBER 10	(BYES: DENVER, N.Y. GIANTS, PITTSBURGH,
ATLANTA AT CAROLINA1:00p (ET)	TAMPA BAY)
NEW ORLEANS AT CLEVELAND1:00p (ET)	ARIZONA AT ATLANTA1:00p (ET)
SEATTLE AT DETROIT	SAN DIEGO AT BALTIMORE1:00p (ET)
PHILADELPHIA AT HOUSTON12:00p (CT)	MINNESOTA AT BUFFALO
CINCINNATI AT KANSAS CITY12:00p (CT)	NEW ORLEANS AT CAROLINA1:00p (ET)
BUFFALO AT NEW ENGLAND1:00p (ET)	MIAMI AT HOUSTON12:00p (CT)
DENVER AT ST. LOUIS12:00p (CT)	SAN FRANCISCO AT KANSAS CITY12:00p (CT)
BALTIMORE AT TAMPA BAY1:00p (ET)	INDIANAPOLIS AT N.Y. JETS1:00p (ET)
N.Y. JETS AT TENNESSEE	DALLAS AT TENNESSEE
SAN FRANCISCO AT ARIZONA1:15p (MST)	DETROIT AT ST. LOUIS
CHICAGO AT GREEN BAY	NEW ENGLAND AT CINCINNATI4:15p (ET)
DALLAS AT JACKSONVILLE	CLEVELAND AT OAKLAND1:15p (PT)
INDIANAPOLIS AT N.Y. GIANTS 8:15p (ET)	JACKSONVILLE AT WASHINGTON4:15p (ET)
MONDAY, SEPTEMBER 11	SEATTLE AT CHICAGO
MINNESOTA AT WASHINGTON7:00p (ET)  SAN DIEGO AT OAKLAND7:15p (PT)	GREEN BAY AT PHILADELPHIA8:30p (ET)
SAN DIEGO AT CARLAND	CHEEN DAT AT PHILADELPHIA
SUNDAY, SEPTEMBER 17 (SECOND WEEKEND)	SUNDAY, OCTOBER 8 (FIFTH WEEKEND)
TAMPA BAY AT ATLANTA1:00p (ET)	(BYES: ATLANTA, CINCINNATI, HOUSTON, SEATTLE)
OAKLAND AT BALTIMORE1:00p (ET)	CLEVELAND AT CAROLINA1:00p (ET)
DETROIT AT CHICAGO12:00p (CT)	BUFFALO AT CHICAGO12:00p (CT)
CLEVELAND AT CINCINNATI1:00p (ET)	ST. LOUIS AT GREEN BAY12:00p (CT)
NEW ORLEANS AT GREEN BAY12:00p (CT)	TENNESSEE AT INDIANAPOLIS1:00p (ET)
HOUSTON AT INDIANAPOLIS1:00p (ET)	DETROIT AT MINNESOTA12:00p (CT)
BUFFALO AT MIAMI1:00p (ET)	MIAMI AT NEW ENGLAND1:00p (ET)
CAROLINA AT MINNESOTA12:00p (CT)	TAMPA BAY AT NEW ORLEANS12:00p (CT)
N.Y. GIANTS AT PHILADELPHIA 1:00p (ET)	WASHINGTON AT N.Y. GIANTS1:00p (ET)
ST. LOUIS AT SAN FRANCISCO1:05p (PT)	KANSAS CITY AT ARIZONA1:05p (MST)
ARIZONA AT SEATTLE1:05p (PT)	N.Y. JETS AT JACKSONVILLE4:05p (ET)
KANSAS CITY AT DENVER2:15p (MT)	OAKLAND AT SAN FRANCISCO1:05p (PT)
NEW ENGLAND AT N.Y. JETS4:15p (ET)	DALLAS AT PHILADELPHIA4:15p (ET)
TENNESSEE AT SAN DIEGO1:15p (PT)	PITTSBURGH AT SAN DIEGO5:15p (PT)
WASHINGTON AT DALLAS	MONDAY, OCTOBER 9
MONDAY, SEPTEMBER 18	BALTIMORE AT DENVER 6:30p (MT)
PITTSBURGH AT JACKSONVILLE8:30p (ET)	SUNDAY, OCTOBER 15 (SIXTH WEEKEND)
SUNDAY, SEPTEMBER 24 (THIRD WEEKEND)	(BYES: CLEVELAND, GREEN BAY, INDIANAPOLIS,
(BYES: DALLAS, KANSAS CITY, OAKLAND,	JACKSONVILLE, MINNESOTA, NEW ENGLAND)
SAN DIEGO)	N.Y. GIANTS AT ATLANTA
N.Y. JETS AT BUFFALO1:00p (ET)	CAROLINA AT BALTIMORE1:00p (ET)
GREEN BAY AT DETROIT	HOUSTON AT DALLAS
WASHINGTON AT HOUSTON12:00p (CT)	BUFFALO AT DETROIT1:00p (ET)
JACKSONVILLE AT INDIANAPOLIS1:00p (ET)	PHILADELPHIA AT NEW ORLEANS
TENNESSEE AT MIAMI	SEATTLE AT ST. LOUIS
CHICAGO AT MINNESOTA12:00p (CT)	CINCINNATI AT TAMPA BAY1:00p (ET)
CINCINNATI AT PITTSBURGH	TENNESSEE AT WASHINGTON
CAROLINA AT TAMPA BAY	MIAMI AT N.Y. JETS
BALTIMORE AT CLEVELAND4:05p (ET)	KANSAS CITY AT PITTSBURGH4:15p (ET)
(E1)	(21)

CAN DIFOC AT CAN EDANGING 4.45- (DT)	DUEEN O AT INDIANADOUG
SAN DIEGO AT SAN FRANCISCO1:15p (PT)	BUFFALO AT INDIANAPOLIS1:00p (ET)
OAKLAND AT DENVER6:15p (MT)	HOUSTON AT JACKSONVILLE1:00p (ET)
MONDAY, OCTOBER 16	KANSAS CITY AT MIAMI1:00p (ET)
CHICAGO AT ARIZONA	GREEN BAY AT MINNESOTA12:00p (CT)
SUNDAY, OCTOBER 22 (SEVENTH WEEKEND)	N.Y. JETS AT NEW ENGLAND1:00p (ET)
(BYES: BALTIMORE, CHICAGO, NEW ORLEANS, ST.	CHICAGO AT N.Y. GIANTS1:00p (ET)
LOUIS, SAN FRANCISCO, TENNESSEE)	WASHINGTON AT PHILADELPHIA1:00p (ET)
PITTSBURGH AT ATLANTA1:00p (ET)	NEW ORLEANS AT PITTSBURGH1:00p (ET)
NEW ENGLAND AT BUFFALO1:00p (ET)	BALTIMORE AT TENNESSEE12:00p (CT)
CAROLINA AT CINCINNATI1:00p (ET)	DENVER AT OAKLAND1:05p (PT)
JACKSONVILLE AT HOUSTON12:00p (CT)	DALLAS AT ARIZONA
SAN DIEGO AT KANSAS CITY	ST. LOUIS AT SEATTLE
GREEN BAY AT MIAMI	NBC GAME TBD
DETROIT AT N.Y. JETS	MONDAY, NOVEMBER 13
1 \ /	- , -
PHILADELPHIA AT TAMPA BAY1:00p (ET)	TAMPA BAY AT CAROLINA
DENVER AT CLEVELAND	SUNDAY, NOVEMBER 19 (ELEVENTH WEEKEND)*
WASHINGTON AT INDIANAPOLIS	ATLANTA AT BALTIMORE1:00p (ET)
ARIZONA AT OAKLAND1:15p (PT)	ST. LOUIS AT CAROLINA1:00p (ET)
MINNESOTA AT SEATTLE1:15p (PT)	PITTSBURGH AT CLEVELAND1:00p (ET)
MONDAY, OCTOBER 23	INDIANAPOLIS AT DALLAS12:00p (CT)
N.Y. GIANTS AT DALLAS7:30p (CT)	NEW ENGLAND AT GREEN BAY12:00p (CT)
	BUFFALO AT HOUSTON12:00p (CT)
SUNDAY, OCTOBER 29 (EIGHTH WEEKEND)	OAKLAND AT KANSAS CITY12:00p (CT)
(BYES: BUFFALO, DETROIT, MIAMI, WASHINGTON)	MINNESOTA AT MIAMI1:00p (ET)
SAN FRANCISCO AT CHICAGO12:00p (CT)	CINCINNATI AT NEW ORLEANS12:00p (CT)
ATLANTA AT CINCINNATI1:00p (ET)	CHICAGO AT N.Y. JETS1:00p (ET)
ARIZONA AT GREEN BAY12:00p (CT)	TENNESSEE AT PHILADELPHIA1:00p (ET)
SEATTLE AT KANSAS CITY12:00p (CT)	WASHINGTON AT TAMPA BAY1:00p (ET)
BALTIMORE AT NEW ORLEANS12:00p (CT)	DETROIT AT ARIZONA
TAMPA BAY AT N.Y. GIANTS1:00p (ET)	SEATTLE AT SAN FRANCISCO1:05p (PT)
JACKSONVILLE AT PHILADELPHIA1:00p (ET)	SAN DIEGO AT DENVER2:15p (MT)
HOUSTON AT TENNESSEE12:00p (CT)	NBC GAME TBD
ST. LOUIS AT SAN DIEGO1:05p (PT)	MONDAY, NOVEMBER 20
N.Y. JETS AT CLEVELAND4:15p (ET)	N.Y. GIANTS AT JACKSONVILLE 8:30p (ET)
N.Y. JETS AT CLEVELAND	N.Y. GIANTS AT JACKSONVILLE 8:30p (ET)
INDIANAPOLIS AT DENVER	
INDIANAPOLIS AT DENVER	THURSDAY, NOVEMBER 23 (TWELFTH WEEKEND)*
INDIANAPOLIS AT DENVER         .2:15p (MT)           PITTSBURGH AT OAKLAND         .1:15p (PT)           DALLAS AT CAROLINA         .8:15p (ET)	THURSDAY, NOVEMBER 23 (TWELFTH WEEKEND)* MIAMI AT DETROIT
INDIANAPOLIS AT DENVER	THURSDAY, NOVEMBER 23 (TWELFTH WEEKEND)* MIAMI AT DETROIT
INDIANAPOLIS AT DENVER         .2:15p (MT)           PITTSBURGH AT OAKLAND         .1:15p (PT)           DALLAS AT CAROLINA         .8:15p (ET)	THURSDAY, NOVEMBER 23 (TWELFTH WEEKEND)*         MIAMI AT DETROIT       .12:30p (ET)         TAMPA BAY AT DALLAS       .3:15p (CT)         DENVER AT KANSAS CITY       .7:00p (CT)
INDIANAPOLIS AT DENVER	THURSDAY, NOVEMBER 23 (TWELFTH WEEKEND)*         MIAMI AT DETROIT       .12:30p (ET)         TAMPA BAY AT DALLAS       .3:15p (CT)         DENVER AT KANSAS CITY       .7:00p (CT)         SUNDAY, NOVEMBER 26
INDIANAPOLIS AT DENVER	THURSDAY, NOVEMBER 23 (TWELFTH WEEKEND)*         MIAMI AT DETROIT       .12:30p (ET)         TAMPA BAY AT DALLAS       .3:15p (CT)         DENVER AT KANSAS CITY       .7:00p (CT)         SUNDAY, NOVEMBER 26         NEW ORLEANS AT ATLANTA       .1:00p (ET)
INDIANAPOLIS AT DENVER .2:15p (MT)  PITTSBURGH AT OAKLAND .1:15p (PT)  DALLAS AT CAROLINA .8:15p (ET)  MONDAY, OCTOBER 30  NEW ENGLAND AT MINNESOTA .7:30p (CT)  SUNDAY, NOVEMBER 5 (NINTH WEEKEND)  (BYES: ARIZONA, CAROLINA, N.Y. JETS,	THURSDAY, NOVEMBER 23 (TWELFTH WEEKEND)*         MIAMI AT DETROIT       .12:30p (ET)         TAMPA BAY AT DALLAS       .3:15p (CT)         DENVER AT KANSAS CITY       .7:00p (CT)         SUNDAY, NOVEMBER 26         NEW ORLEANS AT ATLANTA       .1:00p (ET)         PITTSBURGH AT BALTIMORE       .1:00p (ET)
INDIANAPOLIS AT DENVER .2:15p (MT) PITTSBURGH AT OAKLAND .1:15p (PT) DALLAS AT CAROLINA .8:15p (ET) MONDAY, OCTOBER 30 NEW ENGLAND AT MINNESOTA .7:30p (CT)  SUNDAY, NOVEMBER 5 (NINTH WEEKEND) (BYES: ARIZONA, CAROLINA, N.Y. JETS, PHILADELPHIA)	THURSDAY, NOVEMBER 23 (TWELFTH WEEKEND)*           MIAMI AT DETROIT         .12:30p (ET)           TAMPA BAY AT DALLAS         .3:15p (CT)           DENVER AT KANSAS CITY         .7:00p (CT)           SUNDAY, NOVEMBER 26         NEW ORLEANS AT ATLANTA         .1:00p (ET)           PITTSBURGH AT BALTIMORE         .1:00p (ET)           JACKSONVILLE AT BUFFALO         .1:00p (ET)
INDIANAPOLIS AT DENVER .2:15p (MT)  PITTSBURGH AT OAKLAND .1:15p (PT)  DALLAS AT CAROLINA .8:15p (ET)  MONDAY, OCTOBER 30  NEW ENGLAND AT MINNESOTA .7:30p (CT)  SUNDAY, NOVEMBER 5 (NINTH WEEKEND)  (BYES: ARIZONA, CAROLINA, N.Y. JETS, PHILADELPHIA)  CINCINNATI AT BALTIMORE .1:00p (ET)	THURSDAY, NOVEMBER 23 (TWELFTH WEEKEND)*           MIAMI AT DETROIT         .12:30p (ET)           TAMPA BAY AT DALLAS         .3:15p (CT)           DENVER AT KANSAS CITY         .7:00p (CT)           SUNDAY, NOVEMBER 26           NEW ORLEANS AT ATLANTA         .1:00p (ET)           PITTSBURGH AT BALTIMORE         .1:00p (ET)           JACKSONVILLE AT BUFFALO         .1:00p (ET)           CINCINNATI AT CLEVELAND         .1:00p (ET)
INDIANAPOLIS AT DENVER	THURSDAY, NOVEMBER 23 (TWELFTH WEEKEND)*           MIAMI AT DETROIT         .12:30p (ET)           TAMPA BAY AT DALLAS         .3:15p (CT)           DENVER AT KANSAS CITY         .7:00p (CT)           SUNDAY, NOVEMBER 26           NEW ORLEANS AT ATLANTA         .1:00p (ET)           PITTSBURGH AT BALTIMORE         .1:00p (ET)           JACKSONVILLE AT BUFFALO         .1:00p (ET)           CINCINNATI AT CLEVELAND         .1:00p (ET)           PHILADELPHIA AT INDIANAPOLIS         .1:00p (ET)
INDIANAPOLIS AT DENVER .2:15p (MT)  PITTSBURGH AT OAKLAND .1:15p (PT)  DALLAS AT CAROLINA .8:15p (ET)  MONDAY, OCTOBER 30  NEW ENGLAND AT MINNESOTA .7:30p (CT)  SUNDAY, NOVEMBER 5 (NINTH WEEKEND)  (BYES: ARIZONA, CAROLINA, N.Y. JETS, PHILADELPHIA)  CINCINNATI AT BALTIMORE .1:00p (ET)  GREEN BAY AT BUFFALO .1:00p (ET)  MIAMI AT CHICAGO .12:00p (CT)	THURSDAY, NOVEMBER 23 (TWELFTH WEEKEND)*           MIAMI AT DETROIT         .12:30p (ET)           TAMPA BAY AT DALLAS         .3:15p (CT)           DENVER AT KANSAS CITY         .7:00p (CT)           SUNDAY, NOVEMBER 26           NEW ORLEANS AT ATLANTA         .1:00p (ET)           PITTSBURGH AT BALTIMORE         .1:00p (ET)           JACKSONVILLE AT BUFFALO         .1:00p (ET)           CINCINNATI AT CLEVELAND         .1:00p (ET)           PHILADELPHIA AT INDIANAPOLIS         .1:00p (ET)           ARIZONA AT MINNESOTA         .12:00p (CT)
INDIANAPOLIS AT DENVER .2:15p (MT)  PITTSBURGH AT OAKLAND .1:15p (PT)  DALLAS AT CAROLINA .8:15p (ET)  MONDAY, OCTOBER 30  NEW ENGLAND AT MINNESOTA .7:30p (CT)  SUNDAY, NOVEMBER 5 (NINTH WEEKEND)  (BYES: ARIZONA, CAROLINA, N.Y. JETS, PHILADELPHIA)  CINCINNATI AT BALTIMORE .1:00p (ET)  GREEN BAY AT BUFFALO .1:00p (ET)  MIAMI AT CHICAGO .12:00p (CT)  ATLANTA AT DETROIT .1:00p (ET)	THURSDAY, NOVEMBER 23 (TWELFTH WEEKEND)*           MIAMI AT DETROIT         .12:30p (ET)           TAMPA BAY AT DALLAS         .3:15p (CT)           DENVER AT KANSAS CITY         .7:00p (CT)           SUNDAY, NOVEMBER 26           NEW ORLEANS AT ATLANTA         .1:00p (ET)           PITTSBURGH AT BALTIMORE         .1:00p (ET)           JACKSONVILLE AT BUFFALO         .1:00p (ET)           CINCINNATI AT CLEVELAND         .1:00p (ET)           PHILADELPHIA AT INDIANAPOLIS         .1:00p (ET)           ARIZONA AT MINNESOTA         .12:00p (CT)           CHICAGO AT NEW ENGLAND         .1:00p (ET)
INDIANAPOLIS AT DENVER .2:15p (MT)  PITTSBURGH AT OAKLAND .1:15p (PT)  DALLAS AT CAROLINA .8:15p (ET)  MONDAY, OCTOBER 30  NEW ENGLAND AT MINNESOTA .7:30p (CT)  SUNDAY, NOVEMBER 5 (NINTH WEEKEND)  (BYES: ARIZONA, CAROLINA, N.Y. JETS, PHILADELPHIA)  CINCINNATI AT BALTIMORE .1:00p (ET)  GREEN BAY AT BUFFALO .1:00p (ET)  MIAMI AT CHICAGO .12:00p (CT)  ATLANTA AT DETROIT .1:00p (ET)  TENNESSEE AT JACKSONVILLE .1:00p (ET)	THURSDAY, NOVEMBER 23 (TWELFTH WEEKEND)*           MIAMI AT DETROIT         .12:30p (ET)           TAMPA BAY AT DALLAS         .3:15p (CT)           DENVER AT KANSAS CITY         .7:00p (CT)           SUNDAY, NOVEMBER 26           NEW ORLEANS AT ATLANTA         .1:00p (ET)           PITTSBURGH AT BALTIMORE         .1:00p (ET)           JACKSONVILLE AT BUFFALO         .1:00p (ET)           CINCINNATI AT CLEVELAND         .1:00p (ET)           PHILADELPHIA AT INDIANAPOLIS         .1:00p (ET)           ARIZONA AT MINNESOTA         .12:00p (CT)           CHICAGO AT NEW ENGLAND         .1:00p (ET)           HOUSTON AT N.Y. JETS         .1:00p (ET)
INDIANAPOLIS AT DENVER .2:15p (MT)  PITTSBURGH AT OAKLAND .1:15p (PT)  DALLAS AT CAROLINA .8:15p (ET)  MONDAY, OCTOBER 30  NEW ENGLAND AT MINNESOTA .7:30p (CT)  SUNDAY, NOVEMBER 5 (NINTH WEEKEND)  (BYES: ARIZONA, CAROLINA, N.Y. JETS, PHILADELPHIA)  CINCINNATI AT BALTIMORE .1:00p (ET)  GREEN BAY AT BUFFALO .1:00p (ET)  MIAMI AT CHICAGO .12:00p (CT)  ATLANTA AT DETROIT .1:00p (ET)  TENNESSEE AT JACKSONVILLE .1:00p (ET)  HOUSTON AT N.Y. GIANTS .1:00p (ET)	THURSDAY, NOVEMBER 23 (TWELFTH WEEKEND)*           MIAMI AT DETROIT         .12:30p (ET)           TAMPA BAY AT DALLAS         .3:15p (CT)           DENVER AT KANSAS CITY         .7:00p (CT)           SUNDAY, NOVEMBER 26           NEW ORLEANS AT ATLANTA         .1:00p (ET)           PITTSBURGH AT BALTIMORE         .1:00p (ET)           JACKSONVILLE AT BUFFALO         .1:00p (ET)           CINCINNATI AT CLEVELAND         .1:00p (ET)           PHILADELPHIA AT INDIANAPOLIS         .1:00p (ET)           ARIZONA AT MINNESOTA         .12:00p (CT)           CHICAGO AT NEW ENGLAND         .1:00p (ET)           HOUSTON AT N.Y. JETS         .1:00p (ET)           SAN FRANCISCO AT ST. LOUIS         .12:00p (CT)
INDIANAPOLIS AT DENVER	THURSDAY, NOVEMBER 23 (TWELFTH WEEKEND)*           MIAMI AT DETROIT         .12:30p (ET)           TAMPA BAY AT DALLAS         .3:15p (CT)           DENVER AT KANSAS CITY         .7:00p (CT)           SUNDAY, NOVEMBER 26           NEW ORLEANS AT ATLANTA         .1:00p (ET)           PITTSBURGH AT BALTIMORE         .1:00p (ET)           JACKSONVILLE AT BUFFALO         .1:00p (ET)           CINCINNATI AT CLEVELAND         .1:00p (ET)           PHILADELPHIA AT INDIANAPOLIS         .1:00p (ET)           ARIZONA AT MINNESOTA         .1:00p (ET)           CHICAGO AT NEW ENGLAND         .1:00p (ET)           HOUSTON AT N.Y. JETS         .1:00p (ET)           SAN FRANCISCO AT ST. LOUIS         .12:00p (CT)           N.Y. GIANTS AT TENNESSEE         .12:00p (CT)
INDIANAPOLIS AT DENVER	THURSDAY, NOVEMBER 23 (TWELFTH WEEKEND)*           MIAMI AT DETROIT         .12:30p (ET)           TAMPA BAY AT DALLAS         .3:15p (CT)           DENVER AT KANSAS CITY         .7:00p (CT)           SUNDAY, NOVEMBER 26           NEW ORLEANS AT ATLANTA         .1:00p (ET)           PITTSBURGH AT BALTIMORE         .1:00p (ET)           JACKSONVILLE AT BUFFALO         .1:00p (ET)           CINCINNATI AT CLEVELAND         .1:00p (ET)           PHILADELPHIA AT INDIANAPOLIS         .1:00p (ET)           ARIZONA AT MINNESOTA         .1:00p (ET)           HOUSTON AT N.Y. JETS         .1:00p (ET)           SAN FRANCISCO AT ST. LOUIS         .12:00p (CT)           N.Y. GIANTS AT TENNESSEE         .12:00p (CT)           CAROLINA AT WASHINGTON         .1:00p (ET)
INDIANAPOLIS AT DENVER .2:15p (MT)  PITTSBURGH AT OAKLAND .1:15p (PT)  DALLAS AT CAROLINA .8:15p (ET)  MONDAY, OCTOBER 30  NEW ENGLAND AT MINNESOTA .7:30p (CT)  SUNDAY, NOVEMBER 5 (NINTH WEEKEND)  (BYES: ARIZONA, CAROLINA, N.Y. JETS, PHILADELPHIA)  CINCINNATI AT BALTIMORE .1:00p (ET)  GREEN BAY AT BUFFALO .1:00p (ET)  MIAMI AT CHICAGO .12:00p (CT)  ATLANTA AT DETROIT .1:00p (ET)  HOUSTON AT N.Y. GIANTS .1:00p (ET)  KANSAS CITY AT ST. LOUIS .1:00p (CT)  NEW ORLEANS AT TAMPA BAY .1:00p (ET)  DALLAS AT WASHINGTON .1:00p (ET)	THURSDAY, NOVEMBER 23 (TWELFTH WEEKEND)*           MIAMI AT DETROIT         .12:30p (ET)           TAMPA BAY AT DALLAS         .3:15p (CT)           DENVER AT KANSAS CITY         .7:00p (CT)           SUNDAY, NOVEMBER 26           NEW ORLEANS AT ATLANTA         .1:00p (ET)           PITTSBURGH AT BALTIMORE         .1:00p (ET)           JACKSONVILLE AT BUFFALO         .1:00p (ET)           CINCINNATI AT CLEVELAND         .1:00p (ET)           PHILADELPHIA AT INDIANAPOLIS         .1:00p (ET)           ARIZONA AT MINNESOTA         .1:00p (ET)           HOUSTON AT NEW ENGLAND         .1:00p (ET)           HOUSTON AT N.Y. JETS         .1:00p (ET)           SAN FRANCISCO AT ST. LOUIS         .12:00p (CT)           N.Y. GIANTS AT TENNESSEE         .12:00p (CT)           CAROLINA AT WASHINGTON         .1:00p (ET)           OAKLAND AT SAN DIEGO         .1:05p (PT)
INDIANAPOLIS AT DENVER .2:15p (MT)  PITTSBURGH AT OAKLAND .1:15p (PT)  DALLAS AT CAROLINA .8:15p (ET)  MONDAY, OCTOBER 30  NEW ENGLAND AT MINNESOTA .7:30p (CT)  SUNDAY, NOVEMBER 5 (NINTH WEEKEND)  (BYES: ARIZONA, CAROLINA, N.Y. JETS, PHILADELPHIA)  CINCINNATI AT BALTIMORE .1:00p (ET)  GREEN BAY AT BUFFALO .1:00p (ET)  MIAMI AT CHICAGO .12:00p (CT)  ATLANTA AT DETROIT .1:00p (ET)  TENNESSEE AT JACKSONVILLE .1:00p (ET)  HOUSTON AT N.Y. GIANTS .1:00p (ET)  KANSAS CITY AT ST. LOUIS .12:00p (CT)  NEW ORLEANS AT TAMPA BAY .1:00p (ET)  DALLAS AT WASHINGTON .1:00p (ET)  MINNESOTA AT SAN FRANCISCO .1:05p (PT)	THURSDAY, NOVEMBER 23 (TWELFTH WEEKEND)*           MIAMI AT DETROIT         .12:30p (ET)           TAMPA BAY AT DALLAS         .3:15p (CT)           DENVER AT KANSAS CITY         .7:00p (CT)           SUNDAY, NOVEMBER 26           NEW ORLEANS AT ATLANTA         .1:00p (ET)           PITTSBURGH AT BALTIMORE         .1:00p (ET)           JACKSONVILLE AT BUFFALO         .1:00p (ET)           CINCINNATI AT CLEVELAND         .1:00p (ET)           PHILADELPHIA AT INDIANAPOLIS         .1:00p (ET)           ARIZONA AT MINNESOTA         .1:00p (ET)           HOUSTON AT NEW ENGLAND         .1:00p (ET)           HOUSTON AT N.Y. JETS         .1:00p (CT)           SAN FRANCISCO AT ST. LOUIS         .12:00p (CT)           N.Y. GIANTS AT TENNESSEE         .12:00p (CT)           CAROLINA AT WASHINGTON         .1:00p (ET)           OAKLAND AT SAN DIEGO         .1:05p (PT)           NBC GAME TBD         .8:15p (ET)
INDIANAPOLIS AT DENVER .2:15p (MT)  PITTSBURGH AT OAKLAND .1:15p (PT)  DALLAS AT CAROLINA .8:15p (ET)  MONDAY, OCTOBER 30  NEW ENGLAND AT MINNESOTA .7:30p (CT)  SUNDAY, NOVEMBER 5 (NINTH WEEKEND)  (BYES: ARIZONA, CAROLINA, N.Y. JETS, PHILADELPHIA)  CINCINNATI AT BALTIMORE .1:00p (ET)  GREEN BAY AT BUFFALO .1:00p (ET)  MIAMI AT CHICAGO .12:00p (CT)  ATLANTA AT DETROIT .1:00p (ET)  TENNESSEE AT JACKSONVILLE .1:00p (ET)  HOUSTON AT N.Y. GIANTS .1:00p (ET)  KANSAS CITY AT ST. LOUIS .1:00p (CT)  NEW ORLEANS AT TAMPA BAY .1:00p (ET)  DALLAS AT WASHINGTON .1:00p (ET)  MINNESOTA AT SAN FRANCISCO .1:05p (PT)  DENVER AT PITTSBURGH .4:15p(ET)	THURSDAY, NOVEMBER 23 (TWELFTH WEEKEND)* MIAMI AT DETROIT
INDIANAPOLIS AT DENVER .2:15p (MT)  PITTSBURGH AT OAKLAND .1:15p (PT)  DALLAS AT CAROLINA .8:15p (ET)  MONDAY, OCTOBER 30  NEW ENGLAND AT MINNESOTA .7:30p (CT)  SUNDAY, NOVEMBER 5 (NINTH WEEKEND)  (BYES: ARIZONA, CAROLINA, N.Y. JETS, PHILADELPHIA)  CINCINNATI AT BALTIMORE .1:00p (ET)  GREEN BAY AT BUFFALO .1:00p (ET)  MIAMI AT CHICAGO .12:00p (CT)  ATLANTA AT DETROIT .1:00p (ET)  TENNESSEE AT JACKSONVILLE .1:00p (ET)  HOUSTON AT N.Y. GIANTS .1:00p (ET)  KANSAS CITY AT ST. LOUIS .1:00p (ET)  NEW ORLEANS AT TAMPA BAY .1:00p (ET)  MINNESOTA AT SAN FRANCISCO .1:05p (PT)  DENVER AT PITTSBURGH .4:15p (PT)  CLEVELAND AT SAN DIEGO .1:15p (PT)	THURSDAY, NOVEMBER 23 (TWELFTH WEEKEND)*           MIAMI AT DETROIT         .12:30p (ET)           TAMPA BAY AT DALLAS         .3:15p (CT)           DENVER AT KANSAS CITY         .7:00p (CT)           SUNDAY, NOVEMBER 26           NEW ORLEANS AT ATLANTA         .1:00p (ET)           PITTSBURGH AT BALTIMORE         .1:00p (ET)           JACKSONVILLE AT BUFFALO         .1:00p (ET)           CINCINNATI AT CLEVELAND         .1:00p (ET)           PHILADELPHIA AT INDIANAPOLIS         .1:00p (ET)           ARIZONA AT MINNESOTA         .1:00p (ET)           HOUSTON AT NEW ENGLAND         .1:00p (ET)           HOUSTON AT N.Y. JETS         .1:00p (CT)           SAN FRANCISCO AT ST. LOUIS         .12:00p (CT)           N.Y. GIANTS AT TENNESSEE         .12:00p (CT)           CAROLINA AT WASHINGTON         .1:00p (ET)           OAKLAND AT SAN DIEGO         .1:05p (PT)           NBC GAME TBD         .8:15p (ET)
INDIANAPOLIS AT DENVER .2:15p (MT)  PITTSBURGH AT OAKLAND .1:15p (PT)  DALLAS AT CAROLINA .8:15p (ET)  MONDAY, OCTOBER 30  NEW ENGLAND AT MINNESOTA .7:30p (CT)  SUNDAY, NOVEMBER 5 (NINTH WEEKEND)  (BYES: ARIZONA, CAROLINA, N.Y. JETS, PHILADELPHIA)  CINCINNATI AT BALTIMORE .1:00p (ET)  GREEN BAY AT BUFFALO .1:00p (ET)  MIAMI AT CHICAGO .12:00p (CT)  ATLANTA AT DETROIT .1:00p (ET)  TENNESSEE AT JACKSONVILLE .1:00p (ET)  HOUSTON AT N.Y. GIANTS .1:00p (ET)  KANSAS CITY AT ST. LOUIS .12:00p (CT)  NEW ORLEANS AT TAMPA BAY .1:00p (ET)  DALLAS AT WASHINGTON .1:00p (ET)  DALLAS AT WASHINGTON .1:00p (ET)  DENVER AT PITTSBURGH .4:15p (FT)  INDIANAPOLIS AT NEW ENGLAND .8:15p (ET)	THURSDAY, NOVEMBER 23 (TWELFTH WEEKEND)*           MIAMI AT DETROIT         .12:30p (ET)           TAMPA BAY AT DALLAS         .3:15p (CT)           DENVER AT KANSAS CITY         .7:00p (CT)           SUNDAY, NOVEMBER 26           NEW ORLEANS AT ATLANTA         .1:00p (ET)           PITTSBURGH AT BALTIMORE         .1:00p (ET)           JACKSONVILLE AT BUFFALO         .1:00p (ET)           CINCINNATI AT CLEVELAND         .1:00p (ET)           PHILADELPHIA AT INDIANAPOLIS         .1:00p (ET)           ARIZONA AT MINNESOTA         .1:00p (ET)           HOUSTON AT N.Y. JETS         .1:00p (ET)           SAN FRANCISCO AT ST. LOUIS         .12:00p (CT)           N.Y. GIANTS AT TENNESSEE         .12:00p (CT)           CAROLINA AT WASHINGTON         .1:00p (ET)           OAKLAND AT SAN DIEGO         .1:05p (PT)           NBC GAME TBD         .8:15p (ET)           MONDAY, NOVEMBER 27           GREEN BAY AT SEATTLE         .5:30p (PT)
INDIANAPOLIS AT DENVER .2:15p (MT)  PITTSBURGH AT OAKLAND .1:15p (PT)  DALLAS AT CAROLINA .8:15p (ET)  MONDAY, OCTOBER 30  NEW ENGLAND AT MINNESOTA .7:30p (CT)  SUNDAY, NOVEMBER 5 (NINTH WEEKEND)  (BYES: ARIZONA, CAROLINA, N.Y. JETS, PHILADELPHIA)  CINCINNATI AT BALTIMORE .1:00p (ET)  GREEN BAY AT BUFFALO .1:00p (ET)  MIAMI AT CHICAGO .12:00p (CT)  ATLANTA AT DETROIT .1:00p (ET)  TENNESSEE AT JACKSONVILLE .1:00p (ET)  HOUSTON AT N.Y. GIANTS .1:00p (ET)  KANSAS CITY AT ST. LOUIS .12:00p (CT)  NEW ORLEANS AT TAMPA BAY .1:00p (ET)  DALLAS AT WASHINGTON .1:00p (ET)  MINNESOTA AT SAN FRANCISCO .1:05p (PT)  DENVER AT PITTSBURGH .4:15p(ET)  INDIANAPOLIS AT NEW ENGLAND .8:15p (ET)  MONDAY, NOVEMBER 6	THURSDAY, NOVEMBER 23 (TWELFTH WEEKEND)*  MIAMI AT DETROIT
INDIANAPOLIS AT DENVER .2:15p (MT)  PITTSBURGH AT OAKLAND .1:15p (PT)  DALLAS AT CAROLINA .8:15p (ET)  MONDAY, OCTOBER 30  NEW ENGLAND AT MINNESOTA .7:30p (CT)  SUNDAY, NOVEMBER 5 (NINTH WEEKEND)  (BYES: ARIZONA, CAROLINA, N.Y. JETS, PHILADELPHIA)  CINCINNATI AT BALTIMORE .1:00p (ET)  GREEN BAY AT BUFFALO .1:00p (ET)  MIAMI AT CHICAGO .12:00p (CT)  ATLANTA AT DETROIT .1:00p (ET)  HOUSTON AT N.Y. GIANTS .1:00p (ET)  KANSAS CITY AT ST. LOUIS .1:00p (ET)  NEW ORLEANS AT TAMPA BAY .1:00p (ET)  DALLAS AT WASHINGTON .1:00p (ET)  MINNESOTA AT SAN FRANCISCO .1:05p (PT)  DENVER AT PITTSBURGH .4:15p(ET)  LEVELAND AT SAN DIEGO .1:15p (PT)  INDIANAPOLIS AT NEW ENGLAND .8:15p (ET)  MONDAY, NOVEMBER 6  OAKLAND AT SEATTLE .5:30p (PT)	THURSDAY, NOVEMBER 23 (TWELFTH WEEKEND)*  MIAMI AT DETROIT
INDIANAPOLIS AT DENVER .2:15p (MT)  PITTSBURGH AT OAKLAND .1:15p (PT)  DALLAS AT CAROLINA .8:15p (ET)  MONDAY, OCTOBER 30  NEW ENGLAND AT MINNESOTA .7:30p (CT)  SUNDAY, NOVEMBER 5 (NINTH WEEKEND)  (BYES: ARIZONA, CAROLINA, N.Y. JETS, PHILADELPHIA)  CINCINNATI AT BALTIMORE .1:00p (ET)  GREEN BAY AT BUFFALO .1:00p (ET)  MIAMI AT CHICAGO .12:00p (CT)  ATLANTA AT DETROIT .1:00p (ET)  TENNESSEE AT JACKSONVILLE .1:00p (ET)  HOUSTON AT N.Y. GIANTS .1:00p (ET)  KANSAS CITY AT ST. LOUIS .12:00p (CT)  NEW ORLEANS AT TAMPA BAY .1:00p (ET)  DALLAS AT WASHINGTON .1:05p (PT)  DENVER AT PITTSBURGH .4:15p(ET)  CLEVELAND AT SAN FRANCISCO .1:55p (PT)  DENVER AT PITTSBURGH .4:15p(ET)  CLEVELAND AT SAN DIEGO .1:55p (ET)  MONDAY, NOVEMBER 6  OAKLAND AT SEATTLE .5:30p (PT)  SUNDAY, NOVEMBER 12 (TENTH WEEKEND)*	THURSDAY, NOVEMBER 23 (TWELFTH WEEKEND)*  MIAMI AT DETROIT
INDIANAPOLIS AT DENVER .2:15p (MT)  PITTSBURGH AT OAKLAND .1:15p (PT)  DALLAS AT CAROLINA .8:15p (ET)  MONDAY, OCTOBER 30  NEW ENGLAND AT MINNESOTA .7:30p (CT)  SUNDAY, NOVEMBER 5 (NINTH WEEKEND)  (BYES: ARIZONA, CAROLINA, N.Y. JETS, PHILADELPHIA)  CINCINNATI AT BALTIMORE .1:00p (ET)  GREEN BAY AT BUFFALO .1:00p (ET)  MIAMI AT CHICAGO .12:00p (CT)  ATLANTA AT DETROIT .1:00p (ET)  TENNESSEE AT JACKSONVILLE .1:00p (ET)  HOUSTON AT N.Y. GIANTS .1:00p (ET)  NEW ORLEANS AT TAMPA BAY .1:00p (ET)  DALLAS AT WASHINGTON .1:00p (ET)  MINNESOTA AT SAN FRANCISCO .1:05p (PT)  DENVER AT PITTSBURGH .4:15p (PT)  UNDIANAPOLIS AT NEW ENGLAND .8:15p (ET)  MONDAY, NOVEMBER 6  OAKLAND AT SATTLENTS  LICOUP (ET)  SUNDAY, NOVEMBER 12 (TENTH WEEKEND)*  CLEVELAND AT ATLANTA .1:00p (ET)	THURSDAY, NOVEMBER 23 (TWELFTH WEEKEND)*  MIAMI AT DETROIT
INDIANAPOLIS AT DENVER .2:15p (MT)  PITTSBURGH AT OAKLAND .1:15p (PT)  DALLAS AT CAROLINA .8:15p (ET)  MONDAY, OCTOBER 30  NEW ENGLAND AT MINNESOTA .7:30p (CT)  SUNDAY, NOVEMBER 5 (NINTH WEEKEND)  (BYES: ARIZONA, CAROLINA, N.Y. JETS, PHILADELPHIA)  CINCINNATI AT BALTIMORE .1:00p (ET)  GREEN BAY AT BUFFALO .1:00p (ET)  MIAMI AT CHICAGO .12:00p (CT)  ATLANTA AT DETROIT .1:00p (ET)  HOUSTON AT N.Y. GIANTS .1:00p (ET)  KANSAS CITY AT ST. LOUIS .1:00p (ET)  DALLAS AT WASHINGTON .1:00p (ET)  MINNESOTA AT SAN FRANCISCO .1:05p (PT)  DENVER AT PITTSBURGH .4:15p(ET)  CLEVELAND AT SAN DIEGO .1:15p (PT)  INDIANAPOLIS AT NEW ENGLAND .8:15p (ET)  MONDAY, NOVEMBER 6  OAKLAND AT SEATTLE .5:30p (PT)  SUNDAY, NOVEMBER 12 (TENTH WEEKEND)*  CLEVELAND AT ATLANTA .1:00p (ET)  SAN DIEGO AT CINCINNATI .1:00p (ET)	THURSDAY, NOVEMBER 23 (TWELFTH WEEKEND)*  MIAMI AT DETROIT
INDIANAPOLIS AT DENVER .2:15p (MT)  PITTSBURGH AT OAKLAND .1:15p (PT)  DALLAS AT CAROLINA .8:15p (ET)  MONDAY, OCTOBER 30  NEW ENGLAND AT MINNESOTA .7:30p (CT)  SUNDAY, NOVEMBER 5 (NINTH WEEKEND)  (BYES: ARIZONA, CAROLINA, N.Y. JETS, PHILADELPHIA)  CINCINNATI AT BALTIMORE .1:00p (ET)  GREEN BAY AT BUFFALO .1:00p (ET)  MIAMI AT CHICAGO .12:00p (CT)  ATLANTA AT DETROIT .1:00p (ET)  TENNESSEE AT JACKSONVILLE .1:00p (ET)  HOUSTON AT N.Y. GIANTS .1:00p (ET)  NEW ORLEANS AT TAMPA BAY .1:00p (ET)  DALLAS AT WASHINGTON .1:00p (ET)  MINNESOTA AT SAN FRANCISCO .1:05p (PT)  DENVER AT PITTSBURGH .4:15p (PT)  UNDIANAPOLIS AT NEW ENGLAND .8:15p (ET)  MONDAY, NOVEMBER 6  OAKLAND AT SATTLENTS  LICOUP (ET)  SUNDAY, NOVEMBER 12 (TENTH WEEKEND)*  CLEVELAND AT ATLANTA .1:00p (ET)	THURSDAY, NOVEMBER 23 (TWELFTH WEEKEND)*  MIAMI AT DETROIT

LYANGAG GITY AT OLEVELAND	THURSDAY DESCRIPTION
KANSAS CITY AT CLEVELAND1:00p (ET)	THURSDAY, DECEMBER 21
N.Y. JETS AT GREEN BAY	(SIXTEENTH WEEKEND)*
JACKSONVILLE AT MIAMI1:00p (ET)	MINNESOTA AT GREEN BAY7:00p (CT)
DETROIT AT NEW ENGLAND1:00p (ET)	SATURDAY, DECEMBER 23
SAN FRANCISCO AT NEW ORLEANS12:00p (CT)	KANSAS CITY AT OAKLAND5:00p (PT)
DALLAS AT N.Y. GIANTS1:00p (ET)	SUNDAY, DECEMBER 24
TAMPA BAY AT PITTSBURGH 1:00p (ET)	CAROLINA AT ATLANTA1:00p (ET)
ARIZONA AT ST. LOUIS12:00p (CT)	TENNESSEE AT BUFFALO1:00p (ET)
INDIANAPOLIS AT TENNESSEE12:00p (CT)	TAMPA BAY AT CLEVELAND1:00p (ET)
ATLANTA AT WASHINGTON	CHICAGO AT DETROIT1:00p (ET)
HOUSTON AT OAKLAND1:05p (PT)	INDIANAPOLIS AT HOUSTON12:00p (CT)
SEATTLE AT DENVER	NEW ENGLAND AT JACKSONVILLE1:00p (ET)
NBC GAME TBD8:15p (MT)	NEW ORLEANS AT N.Y. GIANTS1:00p (ET)
	BALTIMORE AT PITTSBURGH1:00p (ET)
MONDAY, DECEMBER 4	,
CAROLINA AT PHILADELPHIA8:30p (ET)	WASHINGTON AT ST. LOUIS12:00p (CT)
	ARIZONA AT SAN FRANCISCO1:05p (PT)
THURSDAY, DECEMBER 7	CINCINNATI AT DENVER2:15p (MT)
(FOURTEENTH WEEKEND)*	SAN DIEGO AT SEATTLE1:15p (PT)
CLEVELAND AT PITTSBURGH8:00p (ET)	MONDAY, DECEMBER 25
SUNDAY, DECEMBER 10	PHILADELPHIA AT DALLAS4:00p (CT)
N.Y. GIANTS AT CAROLINA1:00p (ET)	N.Y. JETS AT MIAMI 8:30p (ET)
OAKLAND AT CINCINNATI1:00p (ET)	
NEW ORLEANS AT DALLAS12:00p (CT)	SATURDAY, DECEMBER 30
MINNESOTA AT DETROIT1:00p (ET)	(SEVENTEENTH WEEKEND)*
TENNESSEE AT HOUSTON12:00p (CT)	N.Y. GIANTS AT WASHINGTON8:00p (ET)
INDIANAPOLIS AT JACKSONVILLE1:00p (ET)	SUNDAY, DECEMBER 31
BALTIMORE AT KANSAS CITY12:00p (CT)	BUFFALO AT BALTIMORE1:00p (ET)
NEW ENGLAND AT MIAMI1:00p (ET)	GREEN BAY AT CHICAGO12:00p (CT)
BUFFALO AT N.Y. JETS1:00p (ET)	PITTSBURGH AT CINCINNATI1:00p (ET)
ATLANTA AT TAMPA BAY1:00p (ET)	DETROIT AT DALLAS12:00p (CT)
SEATTLE AT ARIZONA	CLEVELAND AT HOUSTON12:00p (CT)
GREEN BAY AT SAN FRANCISCO 1:05p (PT)	MIAMI AT INDIANAPOLIS1:00p (ET)
DENVER AT SAN DIEGO1:15p (PT)	JACKSONVILLE AT KANSAS CITY
NBC GAME TBD	ST. LOUIS AT MINNESOTA12:00p (CT)
MONDAY, DECEMBER 11	CAROLINA AT NEW ORLEANS12:00p (CT)
CHICAGO AT ST. LOUIS	OAKLAND AT N.Y. JETS1:00p (ET)
(,	ATLANTA AT PHILADELPHIA1:00p (ET)
THURSDAY, DECEMBER 14	SEATTLE AT TAMPA BAY1:00p (ET)
(FIFTEENTH WEEKEND)*	NEW ENGLAND AT TENNESSEE12:00p (CT)
SAN FRANCISCO AT SEATTLE5:00p (PT)	SAN FRANCISCO AT DENVER2:15p (MT)
SATURDAY, DECEMBER 16	ARIZONA AT SAN DIEGO1:15p (PT)
DALLAS AT ATLANTA 8:00p (ET)	NBC GAME TBD
SUNDAY, DECEMBER 17	NDO GAME TOD
CLEVELAND AT BALTIMORE1:00p (ET)	POSTSEASON
MIAMI AT BUFFALO1:00p (ET)	SATURDAY, JANUARY 6 AFC / NFC Wild Card Playoffs
PITTSBURGH AT CAROLINA1:00p (ET)	(NBC)
	SUNDAY, JANUARY 7 AFC / NFC Wild Card Playoffs
TAMPA BAY AT CHICAGO	
DETROIT AT GREEN BAY	
N.Y. JETS AT MINNESOTA	SATURDAY, JANUARY 13AFC / NFC Divisional
HOUSTON AT NEW ENGLAND1:00p (ET)	
WASHINGTON AT NEW ORLEANS12:00p (CT)	SUNDAY, JANUARY 14AFC / NFC Divisional Playoffs
PHILADELPHIA AT N.Y. GIANTS1:00p (ET)	(CBS and FOX)
JACKSONVILLE AT TENNESSEE12:00p (CT)	SUNDAY, JANUARY 21AFC / NFC Championship
DENVER AT ARIZONA2:05p (MT)	
KANSAS CITY AT SAN DIEGO1:05p (PT)	SUNDAY, FEBRUARY 4Super Bowl XLI
ST. LOUIS AT OAKLAND1:15p (PT)	at Dolphins Stadium, South Florida (CBS)
NBC GAME TBD8:15p (ET)	SATURDAY, FEBRUARY 10AFC-NFC Pro Bowl
MONDAY, DECEMBER 18	(CBS)
CINCINNATI AT INDIANAPOLIS8:30p (ET)	



# TOP PROFESSIONAL FOOTBALL RECORDS (1963-2005)

	winning
<u>Team</u>	<u>Percentage</u>
1. RAIDERS	.602
2. Miami Dolphins (since 1966)	.599
3. Dallas Cowboys	.592