THE OAKLAND RAIDERS



THE TEAM OF THE DECADES

Index

50th Anniversary 2	King, Dr. Warren25	Raiders Radio Network 281
AFL All-Star Game Raiders 188	Kingdon, Jon 21	Raiders Superlatives 174
Albo, Dr. Robert 24	Lal, Sanjay 14	Raiders TV 283
All-League Performers 185	Last Time Against Raiders . 159	Records, Individual 162
All-Time Raider Coaches 246	Last Time by Raiders 159	Records,
All-Time Raider Drafts 263	Leaders By Years 168	Individual Postseason 190
All-Time Raider Players 249	League vs. All Opponents . 203	Records, Team 160
Attendance Records 195	League Game Results 203	Records, Team Postseason 190
Board, Dwaine 11	Leone, Bert 15	Rings, World Championship . 8
Branch, Calvin 20	Longest Plays vs. Raiders . 166	Roll, Brad 17
Brown, Willie11	Longest Plays By Raiders . 166	Romanski, Bob 28
Cable, Tom9	Marshall, John 15	Romanski, Richard 28
Caracciolo, Pete 27	Martin, H. Rod 26	Rookie, First Yr. Free Agents . 151
Club Directory 3	Marvin, Mickey 22	Roster, 2009 154-155
Coach of the Year 188	McCloughan, Kent 22	Rowen, Keith 22
Coia, Angelo 20	Media, Bay Area 289	Scangarello, Rich 18
Coliseum Information 286	Media Information 288	Schedule, 2009 NFL 291-IBC
Corday, Dr. Stephen 24	Michalczik, Jim 16	Schedule, 2009 NFL Preseason .290
Cortez, Chris 26	Monday Night Record 193	Schedule, 2009 Raiders 1
Crockett, Zack 20	Morgan, Chris 16	Shutout Victories 194
Davis, Al 6	Nash, Dave 27	Skipper, Kelly 18
Delaney, Tom 21	Nicola, Dr. Fred 25	Single Game Bests, 2008 . 158
Draftees 2009 Bios 145	Opponents By Series 218	Spanish/Navajo Radio 282
Draft List, 2009 145	Otten, Jim 27	Statistics, 2008 Raiders . 156-157
Fassel, John	Otten, John 28	Strudwick, Dr. Warren 25
Greatness of the Raiders 4	Overtime Game Results 194	Super Bowl Records 189
Hackett, Paul 12	Pelch, Aaron	Team Won-Lost Records 161
Hall of Fame Raiders 178	Postseason Game Results. 189	Thomas, William 23
Haluchak, Mike 13	Preseason Game Results . 198	Ticket Information 287
Hanson, Randy 13	Preseason vs.	Tollner, Ted 19
Henry, Adam14	All Opponents 198	Training Camp 287
Historical Highlights 269	Pro Bowl Raiders 187	Touchet, Scott 26
Home Records by Stadium . 196	Raiders Administration 29	Trask, Amy 29
Interest Holders 8	Raiders.com 284	Veteran Bios 34
Jones, Tom 27	Raiders Facility 286	Washington, Lionel 19
Kebric, Bruce 21	Raider Image, The 285	Yearly Standings 225

THE OAKLAND RAIDERS

1220 Harbor Bay Parkway Alameda, CA 94502 PHONE: 510-864-5000 FAX: 510-864-5134

www.raiders.com

THE OAKLAND RAIDERS

PRESEASON Thursday, August 13 ... DALLAS COWBOYS 7:00 p.m.

Saturday, August 22 at San Francisco 49ers. 5:15 p.m.

REGULAR SEASON Monday, September 14 . SAN DIEGO CHARGERS
REGULAR SEASON Monday, September 14 . SAN DIEGO CHARGERS
Monday, September 14 . SAN DIEGO CHARGERS7:15 p.m. Sunday, September 20 at Kansas City Chiefs
Monday, September 14 . SAN DIEGO CHARGERS7:15 p.m. Sunday, September 20 at Kansas City Chiefs
Sunday, September 20 at Kansas City Chiefs
Sunday, September 27. DENVER BRONCOS 1:15 p.m. Sunday, October 4 at Houston Texans 10:00 a.m. Sunday, October 11 at New York Giants 10:00 a.m. Sunday, October 18 PHILADELPHIA EAGLES 1:05 p.m.
Sunday, October 4 at Houston Texans
Sunday, October 11 at New York Giants 10:00 a.m. Sunday, October 18 PHILADELPHIA EAGLES
Sunday, October 18 PHILADELPHIA EAGLES 1:05 p.m.
L VIII MITTHEWAY CEILEN
Sunday, October 25 NEW YORK JETS 1:05 p.m.
Sunday, November 1 at San Diego Chargers 1:05 p.m.
Sunday, November 8 BYE WEEK
Sunday, November 15 KANSAS CITY CHIEFS 1:05 p.m.
Sunday, November 22 CINCINNATI BENGALS 1:15 p.m.
Thursday, November 26 at Dallas Cowboys 1:15 p.m.
Sunday, December 6 at Pittsburgh Steelers 10:00 a.m.
Sunday, December 13 WASHINGTON REDSKINS 1:05 p.m.
Sunday, December 20 at Denver Broncos 1:05 p.m.
Sunday, December 27 at Cleveland Browns 10:00 a.m.
Sunday, January 3 BALTIMORE RAVENS 1:15 p.m.

(All starting times are Pacific Times)

RAIDERS COMMEMORATE 50th SEASON

n February, The Oakland Raiders, the Team of the Decades, unveiled its logo that commemorates the organization's 50th year of professional football. During the 2009 season, the Raiders will celebrate the franchise's exciting history.

The Raiders 50th season logo merges the franchise's glorious history with an eye towards the greatness that lies in its future. It features professional sports' most recognizable mark, the Raiders shield, at the top of a crest displaying the "Commitment to Excellence" word mark that echoes the organization's philosophy.

The number 50, commemorating the team's 50 seasons, is beveled in silver and white, and shaped to resemble the sleeve numbers on the team's 1963 era jerseys. The years 1960 and 2009 mirror the font used for the team's 1963 helmet numeral decals. Three large diamonds commemorate the team's three World

Championships, earned in Super Bowl XI, XV and XVIII; while two smaller diamonds signify the American Football League and AFC Championships that led to berths in Super Bowl II and XXXVII. Finally, a lighting effect at the top of the logo represents the organization's focus on its future.

The Raider Nation is an integral part of the 50th season celebration. Many other commemorative activities and events are planned for the 2009 season. The Silver and Black's ardent fans are having the opportunity to share Raider memories through interactive features online and participate in numerous other activities throughout the year.

On Jan. 30, 1960, the city of Oakland was awarded the eighth franchise in the newly formed AFL. The team's first preseason game was played against the Dallas Texans, with the first regular season game against the Houston Oilers on Sept. 11, 1960.

The American Football League, which merged with the NFL in 1970, played its first season in 1960 with eight teams. The original eight AFL teams were the Oakland Raiders, Buffalo Bills, Denver Broncos, Kansas City Chiefs (played as the Dallas Texans), New England Patriots (Boston Patriots), New York Jets (Titans of New York), San Diego Chargers (Los Angeles Chargers), and Tennessee Titans (Houston Oilers). The Miami Dolphins became the ninth AFL franchise in 1966 and the Cincinnati Bengals became the 10th in 1968.

The Oakland Raiders are participating in four of the 16 Legacy Games that will be played during the 2009 NFL season. As part of the celebration, the eight original AFL teams will wear historic uniforms during Legacy Games.

Eleven Legacy Games will be match-ups between the eight original AFL teams. On Sept. 14, ESPN will host a "Monday Night Football" doubleheader that will be part of the NFL's celebration of the AFL's 50th anniversary season. The MNF nightcap (7:15 p.m. PT) will be an AFC West battle as the Raiders play host to the San Diego Chargers.

In the other Raiders Legacy Games, Oakland will play host to the New York Jets on Oct. 25 (1:05 p.m. PT) and Kansas City on Nov. 15 (1:05 p.m. PT). The fourth Legacy Game for the Silver and Black will take place on Nov. 26 (1:15 p.m. PT) when the Raiders visit Dallas. This will be the first Thanksgiving game for the Raiders since 1970.

RAIDERS CELEBRATE 50TH ANNIVERSARY ONLINE

The Oakland Raiders launched a micro-site, www.raiders50thseason.com., to commemorate the 50th year of Raiders football. The web site includes photo galleries, interactive games and contests and videos showcasing great moments in Raiders history.

BILLBOARD CAMPAIGN PAYS TRIBUTE TO RAIDERS TRADITION

The Oakland Raiders are celebrating the organization's 50th season of professional football in 2009 and this season's billboard campaign pays tribute to Raiders tradition, featuring definitive plays that span the team's history in a groundbreaking way.

The billboards feature striking images, as well as exclusive phone numbers that connect callers to the radio broadcast of the play that is featured on the billboard.

"These unique billboards, which celebrate our rich tradition, allow individuals to revisit with wonderful moments in Raider history," Chief Executive Amy Trask said.


One billboard features an image of Bo Jackson's 91-yard touchdown run during the Raiders Monday Night Football game against the Seattle Seahawks in 1987. On the billboard, the number (1-877-419-5050) is displayed. Fans can call this number and have the opportunity to hear the actual radio call made by Bill King during this historic moment.

Three other plays are featured on billboards throughout the greater Bay Area, including the "Holy Roller" finish against San Diego in 1978, Jim Plunkett's 99-yard touchdown pass to Cliff Branch in 1983 and Tyrone Wheatley's unstoppable run in 2000.

THE OAKLAND RAIDERS DIRECTORY

AL DAVIS			
			Administration
	ACHING STAFF		Raider Image
			General Counsel
	Defensive Line		Finance/Technology
	ensive Backs, Squad Development		Youth Initiatives
	Special Teams Coordinator		Senior Administrator
	Quarterbacks		
	Linebackers		
	Assistant Coach — Defense		
	Tight Ends		Raider Image
	Wide Receivers		
	Defensive Quality Control		
	Defensive Coordinator		Broadcasting
JIM MICHALCZIK	Offensive Line		
			Ticketing
	Assistant Special Teams		
	Strength & Conditioning		Ticketing
RICH SCANGARELLO .	Offensive Quality Control	SCOTT FINK Busines	ss Affairs/Community Initiatives
KELLY SKIPPER	Running Backs	JENNIFER HAMILTON	
TED TOLLNER	Passing Game Coordinator		
LIONEL WASHINGTON	Defensive Backs	JOHN HERRERA	Senior Executive
1			Sponsorships
FOO	OTBALL STAFF	BENNY HONG	Technology
WALE ADEFELA	Equipment Assistant		Ticketing
NICK BEACH	Football Operations	ROBERT KINNARD	
	Player Personnel	WILL KISS	Public Relations
PETE CARACCIOLO	Football Operations	JERRY KNAAK	Internet
ANGELO COIA	Player Personnel	KAREN KOVAC	Raiderettes
CHRIS CORTEZ	Athletic Trainer	SHONA LAURITANO	Suites
	Player Personnel		Raider Image
	Player Personnel		Administration
	Strength & Conditioning Assistant	BRIAN MORAN	Raider Image
	Assistant to Head Coach		Special Projects
	Player Personnel		Special Projects
BRUCE KEBRIC	Player Personnel	PANOS PAPPAS	
JON KINGDON	Player Personnel	MATTHEW PASCO	Technology
H. ROD MARTIN	Head Athletic Trainer	CAROLYN PAUL	Administration
MICKEY MARVIN	Player Personnel	RICK PELLUM	
KENT McCLOUGHAN .	Player Personnel	DEREK PERSON	Finance
DANNY MOLINA	Equipment Assistant	BRAD PHINNEY	Broadcasting
DAVE NASH	Video Director	ANDREW RENTMEESTER.	
JIM OTTEN	Video Operations	JEFF ROMANSKI	Raider Image
JOHN OTTEN	Video Operations	MARK SHEARER	Raider Image
CHRIS PEARSON	Strength & Conditioning Assistant	ANDREA STAMPS	Suites
	Equipment Manager	MONIKA SWEETWYNE	Administration
RICHARD ROMANSKI	Assistant Equipment Manager	KARLA TAI	Raider Image
KEITH ROWEN	Player Personnel	MIKE TAYLOR	Public Relations Director
WILLIAM THOMAS	Player Personnel	PAUL TAYLOR	Raider Image
SCOTT TOUCHET	Athletic Trainer	SHAWN TESTA	
DAVID TURNER	Player Personnel	JEANETTE THOMPSON	Broadcasting
		CLINT TRIXNER	Finance
ADMIN	ISTRATIVE STAFF	MONICA TUCKER	
AMY TRASK	Chief Executive	ELENA VALENZUELA	Multi-Cultural Initiatives
			Raider Image
	Raider Image		Administration
	Sponsorships		Counsel
	Ticketing		
	O		Finance
	Finance		Sponsorships

THE GREATNESS OF THE RAIDERS



he Raiders — who began play in the American Football League in 1960 — enter their 50th year of professional football competition, including the last 39 as a member of the National Football League.

In five memorable decades — the 1960s, '70s, '80s, '90s and the 2000s — the Raiders have been dominant in professional football since Al Davis first pledged in 1963 to build the finest organization in pro sports.

During these Decades of Dominance, the Raiders have won an AFL Championship, four American Football Conference Championships, three World Championships of Professional Football, participated in five Super Bowls, played in 14 Championship Games, won or tied for 17 Division Championships, had 21 playoff seasons, finished 33 seasons at .500 or better and played in 40 postseason games.

Pro Football's Dynamic Organization placed first in the AFC West in 2000, 2001 and 2002 despite playing among the toughest schedules in the NFL in each of those seasons. With their appearance in Super Bowl XXXVII, the Raiders became the only NFL team to play in Super Bowls in four different decades.

The Raiders are the only team to have been in Super Bowls in the '60s, the '70s, the '80s and the 2000s and have won the most games of any original AFL franchise.

The Silver and Black are the only AFC team — and one of just two NFL teams (Minnesota) — to play in Championship Games in each of the last five decades.

The Raiders are one of only two original AFL teams to have captured three World Championships of Professional Football with Super Bowl victories. The Raiders are one of only four AFC teams to have won more than one Super Bowl since 1980.

In road games, the Raiders have the best record in the AFC at 179-183-8. In their five Super Bowl appearances, the Raiders have been led by four different head coaches and started four different quarterbacks.

The Raiders are the last AFC Western Division team to go to the Super Bowl. With four postseason victories, the Raiders are one of only two AFC West teams to win more than one playoff game in the new millennium.

Since 1963, when Al Davis first took over the failing Oakland franchise that had struggled to win only nine of 42 league games in the initial three seasons of the new AFL and pledged to build the finest organization in sports, the Raiders have totally dominated professional football in terms of consistent victory. During those memorable 46 years in Oakland and Los Angeles, the Raiders have won 396 league games, tied 11 and lost only 291.

"Commitment to Excellence" has never been an idle phrase to those who have proudly represented the Raider organization during the '60s, '70s, '80s, '90s and now the new millennium as shown by their domination of pro football.

Sixteen of the great players who proudly wore the Silver and Black, as well as Owner-Leader Al Davis and legendary Head Coach John Madden, have been enshrined in the Professional Football Hall of Fame. The Raiders have also produced five Pro Coaches of the Year.

In addition, 57 Pro Bowl players have made 169 Pro Bowl appearances representing the Silver and Black. In 1970, as the Raiders began their second decade of play, the merger between the AFL and NFL became a reality on the field. In the 1970 through 2008 period of interconference play, the Raiders have compiled a remarkable 87-58-1 record against present National Football Conference rivals.

Another innovation came to professional football in 1970 — "Monday Night Football." The Raiders total domination of this prime-time television series has seen the Silver and Black build an incredible 36-24-1 record in Monday night play. In the 38 years of this series, the Raiders are 15-6-0 in "Monday Night Football" games at home.

For their five decades — the '60s, '70s, '80s, '90s and now the 2000s — the Raiders have had the greatest players, the greatest coaches, the greatest plays and participated in the greatest games in the annals of professional sports.

Challengers to Raider domination of professional football will arise as they have in the '60s, '70s, '80s, '90s and the new millennium. The Raider organization will continue to meet these challenges. The past has been glorious, but **THE TRUE GREATNESS OF THE RAIDERS WILL CONTINUE IN ITS FUTURE**.

RAIDERS OWNERS

AL DAVIS OWNER

n unyielding total commitment to excellence has marked the three-time World Champion Raiders monumental rise during the last 46 years to the very top of the professional sports world.

In these memorable 46 years, the Raiders have had 28 winning seasons, including 16 in a row from 1965 through the 1980 World Championship season. In 33 of those seasons, the Raiders earned a record of .500 or better.

Al Davis' six-decade professional football story, from assistant coach of the Chargers, to head coach and general manager of the Raiders, to Commissioner of the American Football League and finally to principal owner and president of the general partner of The Oakland Raiders — is a standard that no one in the history of professional football can match for winning and excellence.

In April 1966, the then 36-year-old Davis, head coach and general manager of the Raiders, became Commissioner of the American Football League. This was a post he accepted reluctantly, for first and foremost, Al Davis was a football coach and knew that assuming the Commissionership would in all probability mean an end to his coaching career.

But AFL owners, in their battle with the rival National Football League, prevailed on Davis to accept the position. He was described by AFL president and Buffalo Bills owner Ralph Wilson as "a coaching genius and astute administrator."

Just eight weeks later, when pro football's two major leagues put an end to their six-year war, Davis was acclaimed nationally as the driving force who brought the leagues to merge. In 1969, he was once again a prime force in the dramatic realignment of professional football when two, 13-team conferences — the AFC and NFC — were formed for 1970.

As a member of the NFL Management Council's Executive Committee, Davis has been a major factor in achieving collective bargaining agreements with the players.

Al Davis first came to the Raiders in January 1963, dedicated to rescuing the faltering Oakland franchise and building the finest organization in professional sports. Just 33, Davis was the youngest man in pro football to hold the demanding dual positions of head coach and general manager.

But Davis already possessed 14 years coaching experience. He had been tabbed a "young coaching genius" by Sports Illustrated and "the most inventive mind in the country" by Scholastic Coach Magazine.

The Raiders — "picked to finish dead last" — thundered to a 10-4 record and just missed the Division Championship. In 1963, Davis was named Pro Football Coach of the Year.

Perhaps his most singular honor is having made a record nine presentations of inductees to the Pro Football Hall of Fame in Canton, Ohio. The nine great enshrinees to have selected Al Davis to make the presentation speeches on their behalf are Lance Alworth, Jim Otto, George Blanda, Willie Brown, Gene Upshaw, Fred Biletnikoff, Art Shell, Ted Hendricks and recently retired leading television football analyst John Madden.

Davis himself became enshrined on Aug. 1, 1992 when he was presented for induction into the Pro Football Hall of Fame by Madden.



In May of 1991, Al Davis became the very first recipient of the NFL Players Association's Retired Players Award of Excellence "for his contributions to the men who played the game."

Born July 4, 1929, Al Davis was raised in Brockton, Mass. and moved at an early age to Brooklyn, N.Y. He attended Wittenberg College and Syracuse University, earning a degree in English while participating in football, basketball and baseball.

Al Davis received a Letterman of Distinction Award from Syracuse University. In March of 1998, Davis was inducted into the NFL Alumni's "Order of the Leather Helmet," presented annually to "Individuals who have made significant contributions to the game of professional football."

On Dec. 29, 1999, the Oakland Tribune and the Alameda Newspaper Group named Al Davis as the Bay Area's most significant sports figure of the 20th Century on a list that included such greats as Joe Montana, Willie Mays, Joe DiMaggio and Bill Russell. The Orange Bowl inducted Davis into its Hall of Fame in 2001.

In 1950, Davis was named line coach at Adelphi College in New York. He then went into the Army, being assigned as head football coach at Ft. Belvoir, Va. There he molded a national power service team and capped one season by defeating the University of Maryland, National Collegiate Champions, in a squad game.

Davis next served on the staff of the NFL's Baltimore Colts in 1954, at age 24, concentrating on player personnel work. During 1955-56, he was line coach and chief recruiter at The Citadel. He then spent three years at the University of Southern California as line coach.

In 1960, head coach Sid Gillman hired Davis as offensive end coach of the newly formed Los Angeles Chargers. After two Division Championships in just three years there, it was on to meet the challenges with the Raiders of Oakland in 1963.

Based on personal achievement, team achievement and contributions to the game, no one has had a more profound and lasting impact on professional football. In recognition of his status in pro football annals, NFL Films produced a film entitled, "AL DAVIS, NO. 1 FOR ALL TIME."

INTEREST HOLDERS

Ginny Boscacci Bob Seaman Rita Boscacci Doray Vail

Jack Hartman Gertrude Winkenbach

SUPER BOWL RINGS

he Raiders World Championship rings
— awarded to players, coaches, staff and
owners after the dominating victories in Super Bowl XI, Super Bowl XV and Super Bowl XVIII
— are renowned as the most memorable pieces of
championship team jewelry ever produced.

The rings were produced by Lenox Awards of St. Charles, Ill., whose staff developed creative concepts incorporating the explicit guidelines established by the Raiders — white gold, a raised football-shaped crest of diamonds on a black surface and a design based on "massive excellence" that would recognize these crowning achievements by the Raider organization.

The Super Bowl XI ring design, featuring a large center diamond and 26, five-point diamonds on the ring face, was developed by Raiders Managing General Partner Al Davis, Head Coach John Madden, Executive Assistant Al LoCasale and Lenox Awards artist Elliot Ingberg.

The Super Bowl XV ring design, featuring two large center diamonds to symbolize the two World Championships won within five years and 33, five-point diamonds on the ring face, was developed by Al Davis, Head Coach Tom Flores, Al LoCasale and Lenox Awards President Tom Brasher.

The Super Bowl XVIII ring design features three large diamonds to represent the three World Championships won within eight years, each centered in a football-shaped crest plus an additional 20, five-point diamonds.

The ring was developed by Al Davis, Tom Flores, Al LoCasale and Lenox Awards President Tom Marzullo.







RAIDERS COACHES

TOM CABLE **Head Coach**

om Cable was named the 17th head coach of The Oakland Raiders by Owner Al Davis on Feb. 3, 2009. Cable served as the interim head coach for 12 games of the 2008 season following his appointment on Sept. 30, 2008 and led the Raiders to victories in the campaign's final two games. In addition to his duties as head coach, Cable tutored an offensive line that helped the Raiders rank 10th in the NFL in rushing.



"He was steadfast in his belief for the Raiders, steadfast in his passion for the Raiders," Davis said.

Cable, who has 22 years of coaching experience, including four as a head coach at the college level, joined the Raiders in 2007 as the offensive line coach. In 2007, Cable coached a Raiders offensive line that contributed to the Silver and Black finishing sixth in the NFL in both rushing and Inside-the-20 touchdown percentage.

"I'm honored to have the privilege and the responsibility to be the head coach of the Oakland Raiders," Cable said while being introduced as permanent head coach of the Silver and Black. "I look forward to getting to work and working hard to bringing a championship to Oakland. It is something that is dear to all of us, dear to the city and it is something that we will set out to do beginning now."

Cable, 44, spent the 2006 season as offensive line coach for Atlanta, where he tutored a unit that was the driving force behind helping the Falcons lead the NFL in rushing.

From 2004-05, Cable was both the offensive coordinator and offensive line coach at UCLA, where he helped develop one of the most productive offensive units in the nation.

In 2005, Cable coordinated a UCLA offense that averaged 431 yards in total offense per game while earning 10 wins and a bowl berth. In 2004, the Bruin offense under Cable improved by more than 1,000 yards from the previous season while averaging 410 yards per game.

Cable was head coach of the University of Idaho from 2000-03. During his tenure at Idaho, his teams averaged 424.1 yards of total offense per game. Cable also spent two years at the University of Colorado.

In 1998, he served as the offensive line coach and the following year was promoted to offensive coordinator. Under his direction, the Buffaloes offense was ranked 14th in the nation in 1999, averaging 424.9 yards per game.

He spent six seasons (1992-97) as offensive line coach at the University of California, where he tutored four first team All-Pac-10 selections, including Jeremy Newberry, who played for the Raiders in 2007. Cable began his coaching career at his alma mater, serving as a graduate assistant at Idaho in 1987 and 1988.

He was a graduate assistant at San Diego State in 1989, defensive line coach at Cal State Fullerton in 1990 and offensive line coach at Nevada-Las Vegas in 1991. The Merced, Calif. native played four years at Idaho, three as a starting guard, and spent one season with the Indianapolis Colts before beginning his coaching career. Cable and his wife Carol have four children: Ryan, Amanda, Alex and Zach.



TOM CABLE'S FOOTBALL CAREER

2008-09	Head Coach, Oakland Raiders
2007-08	Offensive Line Coach, Oakland Raiders
2006	Offensive Line Coach, Atlanta Falcons
2004-05	Offensive Coordinator/Offensive Line Coach, UCLA
2000-03	Head Coach, Idaho
1998-99	Offensive Coordinator/Offensive Line Coach, Colorado
1992-97	Offensive Line Coach, California
1991	Offensive Line Coach, UNLV
1990	Defensive Line Coach, Cal State Fullerton
1989	Graduate Assistant, San Diego State
1987-88	Graduate Assistant, Idaho

DWAINE BOARDDefensive Line

waine Board is in his first season on the Raiders coaching staff. Board tutored the defensive line with the Seattle Seahawks from 2003-08. Before that, he spent 23 seasons with the San Francisco 49ers, 10 as a player and 13 as an assistant coach. In 19 seasons as a coach, Board has tutored 10 players who went to the Pro Bowl and has coached one NFL Defensive Player of the Year. From 2005-07, Board's linemen



helped Seattle rank second in the NFL with 136 sacks. His group generated 36 sacks in 2004 and in 2005, his unit contributed 32.5 of Seattle's NFL-leading 50 sacks. They also helped to allow just one 100-yard rusher, set the franchise mark by allowing only 94.4 rushing yards per game (fifth in the NFL) and ranked second in the NFL by allowing only five rushing touchdowns. Board made an immediate impact in his first season, helping improve Seattle's run defense from last in the NFL to 19th in 2003, the second-greatest turnaround in the NFL. He also helped the club rank fourth in the NFC and seventh in the NFL with 41 sacks. Board began his coaching career in 1990 as a defensive line assistant with San Francisco before being promoted to defensive line coach in 1994. Among those tutored by Board in San Francisco was DT Dana Stubblefield, who was named the 1997 NFL Defensive Player of the Year, A member of four World Championship San Francisco teams as a player and coach. Board recorded 61 career sacks and eight more in the postseason from 1979-88. His play in Super Bowl XIX earned him Defensive Player of the Game honors. A graduate of Franklin County (Va.) High. Board was a three-time All-America selection at North Carolina A&T and a fifth round draft choice of the Steelers in 1979. Following his release by Pittsburgh, Board signed with the 49ers and registered a team-leading seven sacks as a rookie in 1979. He retired following the 1988 campaign after joining the New Orleans Saints in midseason. The Rocky Mount, Va. native has three daughters, Camille, Allie and Tessa Raine.

WILLIE BROWN Defensive Backs, Squad Development

Pro Football Hall of Famer Willie Brown is in his 39th year with the Raiders and 15th season as director of squad development and defensive backs assistant. He was secondary coach for the Raiders from 1979-88, during which the team won two World Championships of Professional Football in Super Bowls XV and XVIII. He also coached the secondary in 1997 while serving as director of squad development. Brown was an assistant at Long Beach State before taking over as head



coach in 1991. In 1994, he was head coach at Los Angeles Jordan High. Brown earned his master's degree in education at Long Beach State. He starred for the Raiders from 1967-78, beginning his pro career as a free agent with Houston. He spent 1963-66 with Denver before being traded to the Raiders. Brown played in 205 games and was chosen for three American Football League All-Star Games and four NFL Pro Bowls. He shares the Raider career interceptions record with 39, set the Super Bowl record for the longest interception return with a 75-yard TD in Super Bowl XI and is one of only two players to have intercepted at least one pass in 16 straight seasons. He intercepted 54 passes in his pro career and was selected to the AFL-NFL 25-Year All-Star Team. The Yazoo City, Miss. native starred at Grambling from 1959-62 and is a member of the Louisiana Sports, Grambling State, Southwestern Athletic Conference, Mississippi Sports, Black Sports and Bay Area Sports Halls of Fame. He was inducted into the Pro Football Hall of Fame in 1984. The Brown family includes wife Yvonne, two daughters and one son.

JOHN FASSEL Special Teams Coordinator

ohn Fassel is in his second year with the Raiders coaching staff, the first in his current capacity. Before joining the Raiders, Fassel spent three years as the assistant special teams coach for the Baltimore Ravens. Fassel served in a special teams quality control role in 2008 where he helped tutor one of the top units in the NFL as the Raiders ranked ninth in the league in kickoff returns (receiving team) with an average start



of 28.8 and 10th in the league in kickoff coverage (kicking team) with a 26.4 average start for opponents. As a punt return unit, he helped guide the Raiders to the second-best punt return average in the NFL at 13 yards per return. In addition, Fassel's unit contributed five touchdowns on returns and included punter Shane Lechler, who led the NFL with a 41.2 net punting average and earned a Pro Bowl berth, From 2005-07, Fassel was Baltimore's assistant special teams coach. He helped the Ravens to top-10 finishes in punt and kickoff return average in 2006 and 2007 and his units returned five kicks for touchdowns in two seasons. From 2003-04, he was the head coach and assistant athletic director at New Mexico Highlands University. Fassel also served six months as the school's interim athletic director and taught undergraduate and graduate courses. In 1999 and 2001, Fassel coached wide receivers and recruited for Bucknell. In Spring 2000, Fassel was the strength and conditioning and wide receivers coach for the Amsterdam Admirals of NFL Europe. After graduating from Weber State in 1999 with a degree in Exercise Science, Fassel signed as a rookie free agent wide receiver with the Indianapolis Colts. He earned a master's degree in Athletic Administration at Idaho State University, where he was a graduate assistant and sports science instructor from 2000-01. Fassel is also a triathlete who has finished three Ironman distance triathlons. His father, Jim. is a longtime NFL assistant and NFL head coach who served as an assistant with the Raiders in 1995. Fassel and his wife. Elizabeth, just celebrated their first anniversary.

PAUL HACKETT Quarterbacks

Paul Hackett is in his second year on the Raiders staff and first as quarterbacks coach. Hackett, who assisted the Raiders coaching staff with special projects last season, enters his 40th season as a coach at the college and NFL levels. Hackett has served on a Super Bowl and an NCAA National Championship staff during his career. He has been on four division winners as an NFL offensive coordinator, helping lead teams to seven playoff appearances and a 90-54 record. In his



last 13 seasons as an NFL assistant coach, Hackett helped nine teams reach the playoffs. Before coming to Oakland, Hackett was guarterbacks coach at Tampa Bay from 2005-07 and helped the Buccaneers to two playoff appearances. Hackett was the New York Jets offensive coordinator from 2001-04, helping the Jets make the playoffs in three of his four seasons. Hackett joined the Jets after three seasons as head coach for the University of Southern California (1998-00). Before USC, Hackett was Kansas City's offensive coordinator (1993-97). Hackett also spent four years at the University of Pittsburgh (1989-92), including three as head coach. He began his pro coaching career with Cleveland (1981-82) and later served as an assistant with San Francisco (1982-85) and Dallas (1986-88). Before entering the NFL, Hackett spent five years at USC (1976-80) as quarterbacks coach, wide receivers coach and passing game coordinator. The Trojans won the 1978 National Championship and played in four bowl games, including three Rose Bowl appearances. Hackett began his coaching career at his alma mater, UC Davis, in 1969 and later served as an assistant coach at California (1972-75). As a player, Hackett was a three-year starter at quarterback for UC Davis (1966-68). A graduate of Miramonte High School in Orinda, Calif., he and his wife Elizabeth have two sons, David and Nathaniel.

MIKE HALUCHAK Linebackers

ike Haluchak is in his first year as Raiders linebackers coach. The Concord, Calif. native has served 23 years as an assistant coach in the NFL, including the last four as linebackers coach with the Cleveland Browns. In Cleveland. Haluchak developed a number of young linebackers including 2006 first round draft pick Kamerion Wimbley. In 2008, Haluchak's linebackers helped the Cleveland defense rank 14th in the NFL against the pass and 12th in the league in defense in-



side the 20-yard line. Under Haluchak's tutelage, Cleveland's linebackers collected 10 sacks in 2008. Before his stint in Cleveland, Haluchak spent two seasons (2003-04) as linebackers coach for the Jacksonville Jaquars. He joined Jacksonville from St. Louis, where he coached for three seasons (2000-02) and helped the Rams to an appearance in Super Bowl XXXVI. Second round draft choice Tommy Polley was named to the NFL All-Rookie Team under Haluchak's guidance in 2000. Haluchak began his NFL coaching career with San Diego in 1986 and spent six seasons with the Chargers. He has also coached with the Cincinnati Bengals (1992-93), Washington Redskins (1994-96), and New York Giants (1997-99). During his 23 seasons in the NFL. Haluchak has coached three players to six Pro Bowl selections. including San Diego's Junior Seau (1991), Washington's Ken Harvey (1995-96) and New York's Jesse Armstead (1997-99). Haluchak was a high school coach in Southern California from 1972-75 and entered the collegiate ranks as a graduate assistant at USC from 1976-77. He moved to Cal State Fullerton in 1978 as the defensive backfield coach and his first tour as a linebackers coach was at Pacific (1979-80). Haluchak also coached at California (1981), North Carolina State (1982) and spent three seasons with the Oakland Invaders of the USFL (1983-85). He played linebacker and safety at USC and saw action in the 1969 and 1970 Rose Bowl games against Ohio State and Michigan. He holds a degree in History from USC and a master's degree in Secondary Education from California Lutheran. Haluchak is married to his wife, Carol.

RANDY HANSON Assistant Coach — Defense

andy Hanson is in his third season with the Raiders, the first in his present capacity. He served the previous two seasons as assistant defensive backs coach with the Raiders, coaching a secondary that ranked among the top-10 in the NFL in pass defense in both years. Hanson spent the 2006 season as an offensive assistant (running backs) with St. Louis. In his one season, the Rams ranked sixth in the NFL in total offense and Steven Jackson rushed for a career-high 1,528 yards.



Hanson spent the first three years of his NFL coaching career with the Minnesota Vikings, the first two as an offensive assistant and the third as the assistant quarterbacks coach. While an offensive assistant (quarterbacks) with the Vikings, Daunte Culpepper finished as the highest rated quarterback twice and the team finished in the top-five in total offense on two occasions, ranking as the top overall offense in 2003. From 2000-02, Hanson coached the secondary at Portland State. He also coached special teams in his final two seasons at PSU. Hanson came to Portland State from Eastern Washington, where he spent five seasons coaching the secondary. Hanson was a graduate assistant at the University of Washington from 1996-97, helping coach the defensive line and special teams. The Burlington, Wash. native played quarterback at Stockton Delta Junior College in 1987, Walla Walla (Wash.) Community College from 1988-89 and Pacific University (Forest Grove, Ore.) from 1990-91.

ADAM HENRY Tight Ends

dam Henry is in his third year with the Raiders, the first in his present capacity coaching Silver and Black tight ends. He spent his first two years with the Raiders as offensive quality control assistant. Before joining the Raiders, Henry was assistant head coach, offensive coordinator and receivers coach at McNeese State University. Henry spent 10 seasons at McNeese State, where he coached NFL player B.J.



Sams, the conference player of the year as a senior, and Jermaine Martin, the school's all-time leading receiver. One of his receivers was named the team most valuable player in five seasons. Henry, 37, served a coaching internship with Cleveland. The Beaumont, Texas native was an all-conference wide receiver at McNeese State and remains among the school's all-time top-10 among receivers with 93 catches for 1,690 yards. He has a master's degree in Instructional Technology. He signed with New Orleans as a free agent in 1994 and also spent training camp and the preseason with the Saints in 1995 and 1996. He was on the Saints practice squad in 1995. Henry and his wife Eunice have three children: Darian, Kynidee and Ava.

SANJAY LAL Wide Receivers

anjay Lal is in his third season with the Raiders, the first in his present capacity coaching wide receivers for the Silver and Black. Lal joined The Oakland Raiders in 2007 working with the wide receivers and operating as offensive quality control assistant. Before joining the Raiders, Lal spent three seasons as an offensive assistant-quarterbacks coach at Cal, following one season on the football staff at Saint Mary's Col-



lege as quarterback and strength, speed and conditioning coach. The Bears played in bowl games in each of Lal's seasons at Cal and captured a share of the school's first Pac-10 title (tied with USC) in 2006. He was the wide receivers coach at Los Medanos College (2003) and was passing game coordinator and wide receivers coach at Miramonte High (1996-02), when the school won five North Coast Section Championships and one state title, including a 13-0 record in 2001. Lal played wide receiver at the University of Washington and was a Husky Hall of Fame selection. He was on the Huskies 1992 National Championship team and a member of two Rose Bowl teams. Before transferring to Washington, he was a member of the 1989 UCLA Cotton Bowl Championship team. Lal signed as a free agent with the St. Louis Rams in 1998 and was with the Scottish Claymores of NFL Europe in 1999.

BERT LEONE Quality Control, Defense


Bert Leone is in his first season with The Oakland Raiders as defensive quality control coach and will assist with the linebackers this year. Leone spent the last four seasons with the Cleveland Browns, serving the past two campaigns as defensive quality control coach and assisting with defensive backs and the defensive line. Leone also served as a coaching assistant with the Browns from 2005-06. In the defensive quality control capacity with the Browns, Leone analyzed game film to



scout opposing offenses and self-scout the defense. He also assisted in running the scout team during practices and developed scouting reports and defensive playbooks for the team throughout the season. Before joining the Browns, Leone worked as a student intern at Ohio State under Head Coach Jim Tressel from 2002-05. He assisted the program with coaching, scouting and recruiting. Leone graduated from Ohio State in 2005 with a degree in Finance. Leone is a native of Garfield Heights, Ohio.

JOHN MARSHALL Defensive Coordinator

ohn Marshall is in his first season with The Oakland Raiders as defensive coordinator. Marshall, who most recently served in the same capacity with the Seattle Seahawks, enters his 30th season as an NFL assistant coach. Since beginning his coaching career in 1967, Marshall has helped coach two Super Bowl Champions and one National Champion at the collegiate level. Since entering the NFL ranks in 1980, Marshall has assumed the defensive coordinator role five times: Atlanta (1983-85), San Francisco (1997-98), Carolina



(1999-01), Seattle (2006-08) and now with the Raiders. Marshall began his tenure with the Seahawks as linebackers coach from 2003-05 before moving to defensive coordinator. He helped tutor a defense that ranked second in the NFL in sacks from 2005-07 with 136. In 2007, Marshall's defense led the NFL in touchdown passes allowed (15) and ranked fourth in the NFL with 20 interceptions. His defensive unit boasted four Pro Bowlers and two AP First Team All-Pros. Two players earned Pro Bowl selections under Marshall's tutelage in 2006 and one player earned a Pro Bowl spot in 2005. Marshall was elevated to the defensive coordinator position before the 2005 season. His defense led the NFL with 50 sacks, allowed only one 100-yard rusher, finished second in the NFL in red zone defense (40.4 percent) and rushing touchdowns allowed (five) en route to a berth in Super Bowl XL. Marshall joined the Seahawks after one season as an assistant defensive line coach for the Detroit Lions in 2002. Before Detroit, Marshall spent three seasons (1999-01) as the assistant head coach/defensive coordinator of the Carolina Panthers. His defense ranked fourth in the NFL with 105 takeaways over his three-year tenure. Before Carolina, Marshall was part of two Super Bowl squads in San Francisco from 1989-98, working with the defensive line from 1989-93, linebackers from 1994-96 and two years as defensive coordinator from 1997-98. As defensive coordinator in 1997, he spearheaded the NFL's top-rated defense, second vs. the rush and pass, while helping send five players to the Pro Bowl. Marshall coached nearly a decade in the NFL before going to San Francisco, starting as the Green Bay Packers special teams coach in 1980 and taking over as linebackers coach in 1981. He served as defensive coordinator for the Atlanta Falcons from 1983-85 and coached the defensive line of the Indianapolis Colts from 1986-88. Marshall's coaching career started as an assistant at Hancock (Calif.) Junior College in 1967 before holding several positions for the University of Oregon from 1968-76: freshman assistant coach (1968), freshman head coach (1969-71) and offensive line coach (1972-76). He then moved to the University of Southern California where he coached linebackers from 1977-79 and helped lead the Trojans to two Rose Bowl victories and the 1978 National Championship. In 1964, Marshall began his college playing career at Washington State before having his playing career cut short due to a neck injury. He went on to major in health education at the University of Oregon in 1969. Marshall and his wife, Becky, have two daughters, Sarah and Meg.

JIM MICHALCZIK Offensive Line

im Michalczik is in his first year as Raiders offensive line coach. Michalczik has 18 seasons of college coaching experience, including the past seven at the University of California. The Port Angeles, Wash. native most recently served a short stint as offensive coordinator at the University of Washington. In 2008 at Cal, he was assistant head coach, co-offensive coordinator and offensive line coach and helped lead the Bears to a 9-4 overall record and a win over Miami (Fla.) in the Emer-



ald Bowl. Under his tutelage, Bears center Alex Mack won two consecutive Morris Trophies, given to the top offensive and defensive linemen in the Pac-10. While at Cal, he mentored seven first team all-conference selections. In all. 24 Bears offensive linemen earned some level of All-Pac-10 honors during his tenure, including all five starters making the list in 2004. Additionally, Cal produced seven 1.000-yard rushers, including one 2.000-yard rusher, in his seven seasons. Most recently, Jahvid Best led the Pac-10 in 2008 with 1,580 rushing yards. Before joining the staff at California in 2002, Michalczik spent three seasons as offensive line, tight ends and special teams coach at Oregon State. In his first season at Corvallis, the Beavers completed their first winning season in 29 years, wrapping up the year with a trip to the O'ahu Bowl. The following year, OSU went 11-1, tied for the Pac-10 Conference Championship and beat Notre Dame, 41-9, in the Fiesta Bowl to finish with the No. 4 spot in the final AP ranking. Michalczik was the offensive line coach at Montana State from 1992-98 and helped the Bobcats to four winning seasons. From 1990- 91, Michalczik was assistant defensive line coach on Dennis Erickson's coaching staff at Miami (Fla.) that won a share of the National Championship in his final season with the Hurricanes. Michalczik earned three letters as an offensive guard at Washington State, earning honorable mention All-Pac-10 and honorable mention All-America from The Sporting News as a senior, when the Cougars beat Houston, 24-22, in the 1988 Aloha Bowl. After completing his WSU career, he signed a free agent contract with the Arizona Cardinals. Michalczik and his wife Jennifer have two sons. Max and Chase.

CHRIS MORGANAssistant Offensive Line

hris Morgan is in his first season with the Raiders as assistant offensive line coach. Morgan, 32, was an offensive lineman at the University of Colorado where he was tutored by Raiders Head Coach Tom Cable. He also served as an offensive graduate assistant while Cable was head coach at the University of Idaho in 2003, earning a master's degree in Educational Leadership. Morgan spent the past five seasons coaching at the high school level in his native Texas, serving as



offensive line coach, special teams coordinator, offensive coordinator and assistant head coach at Westfield High School in Houston. Before his stint as a graduate assistant at Idaho, Morgan was an assistant at Copperas Cove High School in Copperas from 2001-02. As a prep coach, Morgan tutored over a dozen players that have gone on to play at NCAA Division I institutions. Morgan played guard at Colorado from 1995-99, helping the Buffaloes to a 4-0 record in bowl games including wins in the Cotton, Holiday, Aloha and Insight Bowls. He was named the program's most improved offensive player in 1998. A native of Killeen, Morgan helped Killeen High School to the Texas 5A-1 State Championship in 1991. Morgan and his wife of two years, Holly, had their first child, a daughter, in June.

AARON PELCHAssistant Special Teams

aron Pelch is in his first season as assistant special teams coach. Pelch spent the previous three seasons as an assistant at Millsaps College in Jackson, Miss., working with the special teams unit among other duties. The Sandy, Utah native coached the Millsaps special teams for the last three seasons, tutoring three players who earned special teams player of the year honors. The Majors ranked eighth in the nation in punt return defense in 2007, surrendering just 4.05 yards per return



and Millsaps' punter ranked first in the SCAC in punting average en route to all-conference honors in 2008. Pelch joined the Majors staff in 2006 as the defensive line and special teams coach, and in his first year, helped four players (including three defensive linemen) garner All-SCAC recognition. In 2007, the defensive line ranked first in the SCAC in rushing defense, allowing 93.3 yards per game, an improvement of 31.5 yards per game from 2006. During his time at Millsaps, the Majors posted a 26-7 overall record and a 19-1 mark in conference play, earning three consecutive SCAC Championships for the first time in program history. The Pelch family includes wife Gemaa.

BRAD ROLLStrength and Conditioning

Prad Roll is in his second season with The Oakland Raiders as strength and conditioning coach. Roll, who has 16 years of pro coaching experience, spent 2006-07 with the St. Louis Rams after two years as strength and conditioning coordinator for the Buffalo Bills. He spent eight seasons as the assistant strength and conditioning coach for the Miami Dolphins (1996-03). From 1993-95, Roll was the head strength coach for the Tampa Bay Buccaneers after serving as strength and con-



ditioning coach at the University of Miami (Fla.) from 1989-92, when the Hurricanes won two National Championships. Roll was strength and conditioning coach at Kansas from 1987-88, working closely with the National Championship basketball team in 1988. He worked at Louisiana-Lafayette from 1981-86 after beginning his coaching career in 1980 as a graduate assistant at Stephen F. Austin. The Houston native played center in football at Blinn (Texas) Junior College and Stephen F. Austin, where he earned his bachelor's and master's degrees in Education. He also studied at the Moscow (Russia) Sports Institute during the summers of 1985 and 1986, as well as with the German Olympic weightlifting coaching and training staff in Leipzig in 1987. In 2003, Roll was inducted into the professional category of the USA Strength & Conditioning Coaches Hall of Fame and in 2004, he was inducted into the Stephen F. Austin Ring of Honor. He serves on the executive committee of the NFL Coaches Association.

RICH SCANGARELLO Quality Control, Offense

Ich Scangarello is in his first season as offensive quality control coach with The Oakland Raiders. Scangarello previously served on the UC Davis staff in a number of offensive coaching roles. Scangarello was the co-offensive coordinator/quarterbacks coach for the Aggies from 2007-08 and served as an offensive assistant/passing game coordinator and wide receivers coach from 2004-07. The Roseville, Calif. native was an offensive assistant/quarterbacks coach under Raiders



Head Coach Tom Cable at Idaho from 2002-03 and served as the offensive coordinator at Carleton College in Northfield, Minn. during the 2001 season. Scangarello was an offensive graduate assistant and quarterbacks coach at Idaho in 2000 and began his coaching career at UC Davis as an offensive assistant from 1998-99, helping tutor Harlon Hill Trophy finalists and future NFL draft picks Kevin Daft and JT O'Sullivan. Scangarello graduated from Sacramento State with a degree in Business Administration.

KELLY SKIPPERRunning Backs

elly Skipper is in his third season with the Raiders, two as tight ends coach and now his first as running backs coach. Skipper, 42, has 21 years of coaching experience and has served as an offensive coordinator at the NCAA Division I level. Under Skipper's guidance, tight end Zach Miller led the Raiders in receptions (56) and receiving yards (778) in 2008. Those totals placed Miller eighth in the NFL among tight ends. Skipper tutored a Raider tight ends unit in 2007 that included Miller, who led



all rookie tight ends in receptions and ranked fourth in the NFL among all rookie pass catchers with 44. Before joining the Raiders, Skipper spent four seasons coaching running backs and special teams at Washington State. He also spent two summers, one with Seattle and one with Washington, as an NFL minority coaching fellowship intern. From 1998-02, Skipper was on the coaching staff at UCLA, where he was offensive coordinator from 2001-02. He has tutored a number of players who went on to the NFL, including Lorenzo Neal, Michael Pittman and De-Shaun Foster. Skipper also coached Jerome Harrison, who broke Washington State's single season rushing record after running for 1,900 yards. He was an assistant at Fresno State, his alma mater, from 1989-97, beginning his coaching career as a graduate assistant before becoming a full-time assistant in 1991. He handled running backs, return specialists and served as recruiting coordinator on the Bulldog staff. Skipper's father, Jim, is a longtime NFL assistant and was head coach of the XFL's San Francisco Demons. The Brawley, Calif. native played running back at Fresno State and rushed for 2,237 career yards to rank in the Bulldog top-10 list. He also scored 28 touchdowns during his college career when Fresno State went 36-9-1. As a senior, Skipper was a first team All-Big West running back and earned Associated Press All-America honorable mention honors. He earned a degree in Business from Fresno State in 1989. He was inducted into his high school's — Churchill in Eugene, Ore. — Hall of Fame in 2008. Skipper and his wife, Mary, have two children, Kaelen and Darius.

TED TOLLNER Passing Game Coordinator

Veteran coach Ted Tollner has joined The Oakland Raiders coaching staff in 2009 as passing game coordinator. Tollner, who has 46 years of coaching experience at the high school, college and pro levels, spent 2007-08 as an offensive assistant and quarterbacks coach in his second stint with the San Francisco 49ers. He joined the 49ers as quarterbacks coach in 2002 and was promoted to offensive coordinator in 2004. In 2005, Tollner joined the Detroit Lions coaching staff where he



served as offensive coordinator and tight ends coach. Tollner served as the Buffalo Bills wide receivers coach from 1987-88, the San Diego Chargers offensive coordinator from 1989-91 and the quarterbacks coach for the Los Angeles (now St. Louis) Rams from 1992-93. Tollner joined the staff at USC in 1982 and became the head coach in 1983. He was 26-20-1 as USC's head coach from 1983-86 and led the Trojans to victories in two Rose Bowls and a Pac-10 title. In 1994, he returned to San Diego State, this time as head coach. He coached there for eight years and led the Aztecs to a 43-48 record through 2001. The former Cal Poly quarterback coached at the College of San Mateo from 1968-72, and was the offensive coordinator at San Diego State from 1973-80. In 1981, Tollner tutored quarterbacks at BYU. He began his coaching career as the offensive coordinator (and later head coach) at Woodside High School in Redwood City, Calif. in 1963.

LIONEL WASHINGTON Defensive Backs

ionel Washington, who played cornerback for nine seasons with the Raiders from 1987-94 and 1997, returns to the Silver and Black in a coaching capacity tutoring defensive backs. Washington is in his 26th year in the NFL as a player or coach. He spent the past 10 seasons with the Green Bay Packers tutoring defensive backs. Packer cornerbacks Al Harris and former Raider Charles Woodson earned Pro Bowls berths under Washington's tutelage. In 2005, Washington's defensive



backs helped Green Bay lead the league in fewest passing yards allowed per game (167.5) as well as fewest passing first downs (143). Washington entered the NFL in 1983 as a fourth round choice of the St. Louis (now Arizona) Cardinals out of Tulane. He played cornerback in the NFL for 15 seasons, one of the longest playing careers for a defensive back in pro football history. He played in 205 NFL games with 165 starts and recorded 37 interceptions, returning four for touchdowns. In his career, Washington intercepted at least one pass in 13 of his 15 pro seasons, with at least three in five different years, including a career-high eight as a rookie in 1983. After playing four years with the Cardinals (1983-86), Washington was traded to the Los Angeles Raiders in 1987 and played for the Silver and Black through 1994. He spent two years with the Broncos before returning to the Raiders in 1997 for one final season. Washington is the father of Deron Washington, a professional basketball player who was selected in the second round of the 2008 NBA Draft by the Detroit Pistons following a stellar college career at Virginia Tech. Washington and his wife Denise also have two daughters: Lakai and Jordan.

RAIDERS PLAYER PERSONNEL

CALVIN BRANCH

Player Personnel

alvin Branch first joined the Raiders as a sixth round pick in 1997 out of Colorado State. He played defensive back and was a valuable member of the Silver and Black's special teams from 1997-01. The Louisville, Ky. native also played in NFL Europe in 2002. Branch began his college career at lowa State as a running back before transferring to Colorado State, where he ranked third in the nation in scoring (132 points) as a senior. His wife's name is Michele. His brother, Colin, is a defensive back who played in the NFL for the Carolina Panthers.



ANGELO COIA Player Personnel

former NFL standout wide receiver, Angelo Coia is now in his 25th season with the Raiders. Coia, 71, played in the NFL from 1960-66 with Chicago, Washington and Atlanta. He was a member of the Bears 1963 NFL Champions. Coia was a football and track All-American at Northeast High in his native Philadelphia. He attended The Citadel before transferring to USC, where he was an all-conference wide receiver. He has one son.



ZACK CROCKETT Player Personnel

ack Crockett is in his first year as a member of the Raiders player personnel department. He played 14 NFL seasons, including eight with the Silver and Black (1999-06). Crockett was a productive, versatile veteran performer as halfback, fullback, short yardage back and a key member on special teams. Crockett led the team in rushing touchdowns twice. In 2003, he led the Raiders with eight touchdowns while in 2001, he had six. His 35 career rushing touchdowns as a Raider ties him for third place in



club history with Mark van Eeghen. Crockett began his NFL career as a third round draft choice of Indianapolis in 1995 and played for the Colts through 1998. During the 1995 AFC Wild Card Game against the San Diego Chargers, where he started in place of the injured Marshall Faulk, Crockett rushed for 147 yards and scored two touchdowns to help the Colts win their first playoff game in 24 years. He also played for the Jacksonville Jaguars in 1998 and culminated his NFL career with brief stints with the Tampa Bay Buccaneers and Dallas Cowboys in 2007. Crockett was a two-year letterman at Florida State after transferring from Hinds Community College. The Pompano Beach, Fla. native was all-district and all-state at Ely High as two-way performer. His brother, Henri, also played at Florida State and played linebacker in the NFL.

TOM DELANEY

Player Personnel

om Delaney is in his 10th year with the Raiders. The Pleasanton native holds a math degree from U.C. Davis. Before joining the Raiders, Delaney, 33, worked in asset management and as a financial analyst. His wife's name is Evelyn.



BRUCE KEBRIC Player Personnel

Pruce Kebric is in his 29th year with the Raiders. He was assistant general manager/player personnel director for the USFL's Oklahoma/Arizona Outlaws from 1983-86. From 1978-83, Kebric worked in player personnel for the Raiders. He spent 1972-77 as director of scouting for the Houston Oilers. Kebric, 65, was an administrative assistant for San Diego from 1968-70. He was an assistant sports information director at Stanford



from 1965-66 and a researcher for the NASA Space Center in 1969. Kebric earned a political science degree from Stanford and a master's degree from San Diego State. He played basketball at Stanford and coached JV basketball as a senior. He and his wife Liz have two daughters.

JON KINGDON Player Personnel

on Kingdon is in his 31st year with the Raiders. Kingdon, 56, received his bachelor's degree in English from Oberlin College in Ohio, where he played tight end. In addition, he was sports editor for the school newspaper. He has a master's degree in Sports Administration from the University of Massachusetts. Born in Brooklyn, Kingdon grew up in Roslyn, N.Y. The Kingdon family includes wife Karen, daughter Kelly and son Stephen.



MICKEY MARVIN Player Personnel

Ickey Marvin is in his 33rd year with the Raiders, first as a player and now as a scout. The Hendersonville, N.C. native played 11 seasons (1977-87) at guard for the Raiders, with starts in two Raider World Championship wins in Super Bowls XV and XVIII. Marvin was a three-year starter at Tennessee and an All-American in 1975. Marvin was an all-state lineman at Henderson-ville and Brevard High Schools. Marvin and his wife Lisa, a former Raiderette, have one son and one daughter.



KENT McCLOUGHAN Player Personnel

ent McCloughan is in his 44th season with the Raiders, first as a player and now as a scout. The Broken Bow, Neb. native began scouting in 1972 after retiring. He was a standout cornerback for the Raiders from 1965-70, earning All-AFL honors in 1966 and 1967 and played for the Raiders in Super Bowl II. He attended Nebraska, where he played offense and defense, leading the Big Eight in scoring as a senior. McCloughan, 65, attended Broken Bow High and was all-state in basketball and All-America



in both football and track and set a state record in the 220. McCloughan and his wife Elnora have three sons — including David, who played in the NFL, and Scot, both of whom are player personnel executives for the San Francisco 49ers.

KEITH ROWENPlayer Personnel


eith Rowen is in his second year in player personnel with the Raiders and in his fourth season overall with the Silver and Black. Rowen, who coached offensive line for the Raiders from 1997-98, was tight ends coach for Atlanta in 2007. He also coached tight ends as well as offensive line and special teams for the Falcons from 1990-93. He was offensive coordinator for Arizona from 2005-06 and guided the Cardinals to the NFL's top rated passing offense in 2005. He coached tight ends for Kansas



City from 1999-04 and the Minnesota Vikings offensive line from 1994-96. He was a three-year letterman at Stanford and was drafted by Philadelphia as an offensive lineman. Rowen began his coaching career at Stanford in 1975 and coached offensive line at Long Beach State (1978) and Arizona (1974-77). He coached the USFL's Boston/New Orleans Breakers from 1983-84 before joining Cleveland as running backs coach for one season. He then coached offensive line/special teams for Indianapolis from 1985-88 before spending a season with New England. Rowen, whose father, Vic, was a legendary coach at San Francisco State, holds a Master's from Stanford and a doctorate from Southern California. His family includes wife Kimberly and four children: Mandee, Holly, Kelly and Michael.

WILLIAM THOMAS Player Personnel

filliam Thomas, who played 11 seasons in the NFL including his last two with the Raiders, re-joined the Silver and Black in 2008. Most recently, Thomas was on the coaching staff at La Salle University as a volunteer assistant working with linebackers. Thomas entered the NFL as a fourth round pick by Philadelphia in 1991 and spent nine seasons with the Eagles. He ended his career with 37



sacks and 27 interceptions and was a two-time Pro Bowler (1995-96). Thomas was the Southwest Conference Defensive Player of the Year and an All- American honorable mention pick as a senior when he led Texas A&M with 13 sacks. As a junior, he was All-American honorable mention after finishing second on the team with 8.5 sacks. A three-year starter, he played his final two seasons at linebacker after beginning as a free safety. Thomas was an all-conference defensive back as a senior while also seeing time on offense at Palo Duro High School in Amarillo, Texas. He was a sprinter in track and member of the school's relay team. He is married with three children.



BRAD KAPLAN




DAVID TURNER PLAYER PERSONNEL

RAIDERS MEDICAL STAFF

he Raider Medical Director is Dr. Robert Albo. The Raider medical consultants are Orthopedic Specialists Dr. Warren King, Dr. Warren J. Strudwick, Dr. Fred Nicola and internist Dr. Stephen Corday.

DR. ROBERT ALBO Medical Director

r. Robert Albo has been associated with the Raiders organization for five decades. Dr. Albo completed his undergraduate studies at the University of California at Berkeley, where he lettered in basketball and received his medical degree from the University of California, San Francisco. Dr. Albo performed his residency training at the University of California Medical Center



in San Francisco. He is currently the Clinical Professor of Surgery at the University of California Medical Center in San Francisco. Dr. Albo is also a member of the American Board of Surgery and the California Medical Association. Dr. Albo serves on the Committee for Young Surgeons and the American College of Surgery. He is certified by the American Board of Surgery and the Fellow American College of Surgery. Dr. Albo also serves as the team doctor for the Golden State Warriors.

DR. STEPHEN CORDAY Medical Consultant

r. Stephen Corday, who joined the Raiders medical staff in 1990, earned both his undergraduate and medical degrees from Stanford University. The Los Angeles native did his residency and fellowship at the UCLA Center for the Health Sciences. Dr. Corday is presently an assistant clinical professor at UCLA. Dr. Corday is also a research scientist and attending physi-



cian at both Cedars-Sinai and UCLA Medical Centers. In addition, Dr. Corday conducts a private practice in West Los Angeles.

DR. WARREN KING Medical Consultant

r. Warren King, in his 14th year with the Raiders organization, earned his undergraduate degree from the University of Southern California. The Bay Area native completed his residency at the University of Southern California-Los Angeles County Medical Center. Dr. King completed his sports medicine fellowship with the Kerlan-Jobe Orthopedic Group in Inglewood, Calif. Dr. King is presently serving as orthopedic consultant for



professional baseball and hockey teams in the Bay Area — the San Francisco Giants and the San Jose Sharks. He was also an orthopedic consultant for the United States Olympic Soccer and the U.S. Rugby teams. Dr. King is presently in practice in the sports medicine department of the Palo Alto Medical Association in the Bay Area. He is a member of the American College of Sports Medicine, National Football League Team Physician's Association, Major League Baseball Team Physician's Society and the National Hockey League Team Physician's Society.

DR. FRED NICOLA Medical Consultant

r. Fred Nicola has been associated with the Raider organization since 1983. The Los Angeles native earned his undergraduate degree from UCLA and received his medical degree from Rush Medical School in Chicago. Dr. Nicola served his residency at UCLA and fellowship at Johns Hopkins Medical Center in Baltimore. He previously served as chief of orthopedic clinical services at Cedars-Sinai. He is presently in private practice



in West Los Angeles and is an attending orthopedic surgeon at both Cedars-Sinai and Century City Hospitals in Southern California. Dr. Nicola is a member of the Arthroscopy Association of North America, the National Football League Team Physician's Association and the American Society for Sports Medicine.

DR. WARREN STRUDWICK Medical Consultant

r. Warren Strudwick is in his 14th year with the Raiders organization. Dr. Strudwick completed his undergraduate work at Brown University and received his medical degree from Howard University in Washington, D.C. Dr. Strudwick completed his residency at Stanford and his fellowship in France. Dr. Strudwick is presently in private practice in Oakland specializing in knee and shoulder injuries. Dr. Strudwick has also served as orthopedic



consultant for the Golden State Warriors, United States Track and Field Association as well as to the United States Boxing Association and the United States Weightlifting Association. In addition, he was a member of the United States Medical Team for the 1996 Olympic Games in Atlanta. Dr. Strudwick is a member of the Major League Baseball Team Physician's Society and the National Hockey League Team Physician's Society.

RAIDERS TRAINERS

H. ROD MARTIN Head Athletic Trainer

A district of Martin is now in his 30th year with the Raider organization and 15th as head trainer, having joined the Silver and Black as a trainer in 1980 after having served two years as an assistant trainer at the University of Maryland. Before coming to the Raiders, Martin served one year at the University of Kentucky as a graduate assistant trainer. The 57-year-old native of Lawrenceberg, Ky. graduated in 1975 from Morehead State University in Kentucky



with a bachelor's degree in Recreation. In 1977, Martin received a master's degree in Education from Morehead State. Martin is a member of the National Athletic Trainers Association. Martin and his wife Donna have two children, Rodman and Jenna.

CHRIS CORTEZ Athletic Trainer

hris Cortez is in his third year as a full-time member of the Raiders training staff. He previously served a summer internship with the Raiders as well as with the Dallas Cowboys. The 2004 Texas State University graduate with a bachelor's degree in Exercise Science with an emphasis in athletic training also interned for a season with the Arena Football League's Austin Wranglers. While earning his master's degree from Oklahoma



State, Cortez was a graduate assistant athletic trainer for men's track and field and cross country and received the 2006 Graduate Assistant of the Year Award. The Cortez family includes wife Keely.

SCOTT TOUCHET Athletic Trainer

Cott Touchet is in his 15th season with the Raiders, having completed his master's degree requirements in Athletic Training from the University of Arizona in 1995. Touchet, 39, graduated with a bachelor's degree in Health Education from Lamar University in Beaumont, Texas in 1993, where he also served as a student athletic trainer for the football, baseball, volleyball and basketball teams. A native of Corpus Christi, Texas, Touchet served



athletic trainer internships during summer preseason training camp with the Washington Redskins in 1991 and in 1992 with the Dallas Cowboys. Touchet is a member of the National Athletic Trainers Association. The Touchet family includes wife Gloria, daughter Katrice, and sons Jordan and Wyatt.

RAIDERS FOOTBALL STAFF

PETE CARACCIOLO

Football Operations

ete Caracciolo is in his 12th season with the Raiders. Caracciolo, 33, started with the Raiders video department before moving into football operations in 2004 and also works in player development. He received his bachelor's of science from Springfield College. The Oceanside, N.Y. native and his wife Maggie have two children, Mackenzie and Peter.



TOM JONES Assistant to Head Coach

om Jones is in his third year with the Raiders, the first in his present capacity. Jones, 26, was a coaches assistant for two seasons before assuming his current role, in which he works directly with Head Coach Tom Cable organizing day-to-day football operations for the Raiders. The Bay Area native earned a bachelor's degree in Political Science from Chico State before earning his master's degree in Sport Management at the University of San Francisco in 2007.



DAVE NASH Video Director

ave Nash is now in his 25th year with the Raiders. The Kingsport, Tenn. native graduated from El Dorado High School in Placentia, Calif. where he lettered in football as a running back and defensive back and in baseball as an infielder. Nash attended Fullerton College, where he majored in Communications. Nash and his wife Sabrina have five children: Montana, Clint, Chad, Dominic and Alana.



JIM OTTEN Video Operations

im Otten is now in his 24th year with the Raiders. Otten attended Bishop O'Dowd High School in Oakland, lettering three years in baseball. He also played baseball at Chabot College in Hayward as a first baseman and was team captain as a sophomore. His wife Fudgie is also employed by the Raiders.



www.raiders.com 27

JOHN OTTEN

Video Operations

ohn Otten is now in his 41st year with the Raiders and his 31st in a full-time capacity. The 52-year-old Oakland native attended Bishop O'Dowd High School in Oakland. He studied computer data processing at Chabot College and at Cal State Hayward. At Bishop O'Dowd, Otten was a varsity quarterback for three seasons and threw the shot and discus in track. Otten and his wife Suzanne have one son.



BOB ROMANSKI


Equipment Manager

bob Romanski is now in his 41st year with the Raiders and 28th in a full-time capacity. Romanski, 47, was a field house aide in 1969 before becoming a full-time equipment assistant in 1980. A graduate of Marina High in his hometown of San Leandro, Romanski and his wife Cecilia have one son, Lucas, and one daughter, Abbey.



RICHARD ROMANSKI Assistant Equipment Manager

Ichard Romanski is in his fifth decade with the Raiders, having joined the organization in 1963. During two years in the Army at Ft. Belvoir, Va., he was a quarterback and later a coach for Al Davis' outstanding service teams. The Milwaukee native was all-league in his final two years at Messmer High in football, hockey, boxing, basketball and baseball. He was inducted into



the school Hall of Fame in 2002. He was Catholic All-America at St. Norbert College and was inducted in the school's Hall of Fame in 1988. He taught and coached at a high school in Milwaukee following his Army tour of duty. Romanski has two daughters and two sons, including Bob, who's the Raiders equipment manager.



WALE ADEFELA
FOUIPMENT ASSISTANT



NICK BEACH FOOTBALL OPERATIONS



CHRIS DISANTO STRENGTH & CONDITIONING ASSISTANT



DANNY MOLINA
FOLIPMENT ASSISTANT



CHRIS PEARSON STRENGTH & CONDITIONING ASSISTANT

RAIDERS BUSINESS STAFF

AMY TRASK Chief Executive

my Trask is now in her 22nd season with the Raiders. Trask holds a bachelor's degree in Political Science from the University of California at Berkeley and a Juris Doctorate from the University of Southern California. Trask is the club's chief executive and oversees business operations for the Silver and Black. Her husband's name is Rob.



LANGSTON ADAIR
TICKETING
JOHN ANDREWS
RAIDER IMAGE
FARNOUSH ANSARI
SPONSORSHIPS







TAMRA APPIANO
TICKETING
FRANCISCO ASCENCIO
TICKETING
MARC BADAIN
FINANCE







KRISTI BAILEY ADMINISTRATION KRIS BAYLISS RAIDER IMAGE JEFF BIRREN GENERAL COUNSEL







TOM BLANDA
FINANCE/TECHNOLOGY
ROSIE BONE
YOUTH INITIATIVES
MORRIS BRADSHAW
SENIOR ADMINISTRATOR







ETHEL BRUAL
TICKETING
ESTEBAN CARBAJAL
TICKETING
CLAYTON CASEY
TICKETING







TERESA CETRARO
RAIDER IMAGE
JAY CHESS
TICKETING
ROBERT DAVIS
TICKETING







VITTORIO DEBARTOLO
BROADCASTING
JARROD DILLON
TICKETING
PAUL ENGL
TICKETING













SCOTT FINK
BUSINESS AFFAIRS/
COMMUNITY INITIATIVES
JENNIFER HAMILTON
TICKETING
QIAVA HARPER
TICKETING

JOHN HERRERA SENIOR EXECUTIVE Deanna Holland SPONSORSHIPS BENNY HONG TECHNOLOGY

COURTNEY JEFFRIES
TICKETING
ROBERT KINNARD
SPONSORSHIPS
WILL KISS
PUBLIC RELATIONS

JERRY KNAAK
INTERNET
KAREN KOVAC
RAIDERETTES
SHONA LAURITANO
SUITES

JONATHAN MARTINEZ
RAIDER IMAGE
DONNA MENDOZA
ADMINISTRATION



BRIAN MORAN RAIDER IMAGE CHERYL NICHOLS SPECIAL PROJECTS JIM OTTO SPECIAL PROJECTS



RICK PELLUM TICKETING **DEREK PERSON** FINANCE **BRAD PHINNEY BROADCASTING**

ANDREW RENTMEESTER **TICKETING** JEFF ROMANSKI RAIDER IMAGE **MARK SHEARER TICKETING**

ANDREA STAMPS SUITES MONIKA SWEETWYNE ADMINISTRATION







KARLA TAI RAIDER IMAGE MIKE TAYLOR PUBLIC RELATIONS DIRECTOR PAUL TAYLOR RAIDER IMAGE

SHAWN TESTA **TECHNOLOGY** JEANETTE THOMPSON BROADCASTING CLINT TRIXNER **FINANCE**


MONICA TUCKER TICKETING ELENA VALENZUELA MULTI-CULTURAL INITIATIVES NATHAN VALERIO RAIDER IMAGE

PAT VALERIO **ADMINISTRATION** DAN VENTRELLE COUNSEL **ANDRES VILLALOBOS TICKETING**

> **ED VILLANUEVA** FINANCE **MEKA WHITE SPONSORSHIPS**



2009 RAIDERS VETERANS



ALSTON

BORN: 6/4/83

6-0

RAIDERS: 3

NFL: 4

COLLEGE: STANFORD

St. Louis, 2006.

Signed by the Raiders as a free agent in September, 2007.

PRO: Signed by Raiders early in 2007 and has played in 27 games with four starts over two seasons...2008: Played in 14 games with four starts at OLB...Collected 34 total tackles...Registered a team-high 14 special teams tackles...Inactive due to injury from 10/26-11/2...(9/8) vs. DEN: Made two tackles on special teams...(9/14) @ KC: Made a solo tackle on special teams...(9/21) @ BUF: Made a pair of special teams tackles...(9/28) vs. SD: Made two special teams tackles...(10/12) @ NO: Had one pass defensed and one tackle on special teams...(10/19) vs. NYJ: Had first career carry on a fake punt, running for 22 yards and a first down...Also made a tackle on special teams...(11/9) vs. CAR: Returned to action after missing two games due to injury...Had one special teams tackle...(11/16) @ MIA: Saw action on special teams and made one tackle...(11/23) @ DEN: Made first career start at OLB...Had one tackle for a loss...(11/30) vs. KC: Started at OLB...Had three solo tackles and assisted on two additional stops...(12/4) @ SD: Started at OLB...Made a career-high seven total tackles...Had six solo stops including one on special teams...(12/14) vs. NE: Saw action at OLB...Had one special teams tackle...(12/21) vs. HOU: Started at OLB...Had four tackles, including three solo...Forced a fumble...(12/28) @ TB: Saw time at OLB...Made two solo tackles...2007: After being signed by Raiders, spent time on practice squad before being promoted to active roster...Played in 13 games and logged eight tackles...(11/11) vs. HOU: Saw action at LB, making two tackles...(11/18) @ MIN: Recorded three tackles...2006: Played in three games for the St. Louis Rams...(12/17) @ OAK: Saw his first game action against the Raiders on special teams...(12/24) vs. WAS: Saw action at LB...Recorded one solo and one special teams tackle...Selected by St. Louis in the third round of 2006 NFL Draft (77th overall).

COLLEGE: All-Pac-10 honorable mention as a senior at Stanford, where he finished with 52 total tackles, 6.5 sacks, three forced fumbles, one interception and defensed one pass...All-Pac-10 second team after becoming the only player in the conference to finish among the top-six and led Stanford in sacks (fourth, 9.5), forced fumbles (tied for fifth, three) and tackles for loss (sixth, 14.0)...Shared team lead with two fumble recoveries and was third on the Cardinal with 61 total tackles...His 14 tackles for loss ranks ninth on Stanford's all-time single season list and his 9.5 sacks places him No. 12... Started all 11 games at outside linebacker as a junior and was named as the team's most outstanding junior...Played backup outside linebacker as a sophomore and earned a letter for the second consecutive season...Finished the year with three sacks (tied for second on the team), four tackles for a loss and 21 total tackles...Began redshirt freshman year as a backup at outside linebacker, but later made five starts during the middle of the season...Finished the year with 30 total tackles, two tackles for loss, two sacks and one forced fumble.

PERSONAL: Voted to Super-Prep's All-Southwest region team in his senior year at Loyola College Prep in Shreveport, La....Class AA all-state, all-city and all-conference linebacker and all-conference as a running back...Academic all-state honoree as a senior...Recorded 134 tackles and 21 tackles for loss in his senior season...Besides running back, played at free safety, tight end and middle linebacker...Member of the National Honor Society.



NNAMDI ASOMUGHA

6-2 210

BORN: 7/6/81 6-2 2 RAIDERS: 7 NFL: 7

COLLEGE: CALIFORNIA

Raiders 1st round pick in 2003.

PRO: Raiders top pick in 2003 has emerged as a key member of the Silver and Black defense and as one of the NFL's elite cornerbacks...Earned first Pro Bowl selection as a starter following 2008 season...Has played in 92 games with 69 starts and has 10 interceptions in six seasons...2008: Named All-Pro by the Associated Press...Started 15 games at CB...Was inactive (12/28) @ TB due to injury...Collected 40 tackles, defensed a team-high nine passes and had one interception...Received his second Commitment To Excellence Award (2006)...(9/8) vs. DEN: Four solo tackles...(9/14) @ KC: Made one solo tackle...Defensed a team-high three passes...(9/21) @ BUF: Four solo tackles and assisted on an additional stop...Forced a fumble to thwart a potential scoring drive deep in Raiders territory just before halftime...(9/28) vs. SD: Started at CB but saw limited action due to elbow injury...(10/12) @ NO: One solo tackle...(10/19) vs. NYJ: Made two solo tackles...(10/26) @ BAL: Recorded a solo tackle...(11/2) vs. ATL: Made a season-high seven tackles, four solo...Had one tackle for a loss...(11/9) vs. CAR: Intercepted a pass in the first quarter, had two passes defensed and added a tackle...(11/16) @ MIA: Had two solo tackles including a tackle for a loss...(11/23) @ DEN: Had one pass defensed...(11/30) vs. KC: Five solo tackles and one assist...(12/4) @ SD: Made two solo tackles and had an assist...One pass defensed...(12/14) vs. NE: Four solo tackles and defensed two passes...(12/21) vs. HOU: Contributed three tackles, two solo...2007: Started 15 games at CB...Inactive (11/11) vs. CHI due to injury...Tallied 34 tackles, defensed seven passes and had an interception, which came against the Vikings (11/18) and resulted in a touchback...(9/9) vs. DET: Made two tackles...(9/16) @ DEN: Had five solo tackles and a team-high three passes defensed...(9/23) vs. CLE: Recorded three solo tackles and an assist...(9/30) @ MIA: Had three solo tackles...(10/14) @ SD: Four solo tackles...(10/21) vs. KC: Made two solo tackles...(10/28) @ TEN: One solo tackle...(11/4) vs. HOU: Assisted on one tackle...(11/18) @ MIN: Recorded two solo tackles...Intercepted a pass to halt a Vikings drive at the Raiders 3-yard line...(11/25) @ KC: Had one pass defended...(12/2) vs. DEN: Two solo tackles and two passes defensed...(12/9) @ GB: Had three solo tackles...(12/16) vs. IND: Recorded three solo tackles...(12/30) vs. SD: Recorded two solo tackles...2006: Tied for third in the NFL with eight interceptions...Selected as a Pro Bowl alternate...Named AP Second Team All-Pro...Named to the Sports Illustrated Dr. Z All-Pro Team...Received his first Raiders Commitment to Excellence Award...Started 15 games at CB, recording 50 tackles (48 solo) and led the team with 19 passes defensed...(9/11) vs. SD: Recorded three tackles...(9/17) @ BAL: Inactive, did not play due to injury...(10/1) vs. CLE: Recorded three tackles and his first two career interceptions...(10/8) @ SF: Three tackles...(10/15) @ DEN: Recorded three tackles...(10/22) vs. AZ: Two tackles and two passes defensed...(10/29) vs. PIT: Had nine tackles, a pass defensed and a 24-yard interception return for touchdown, the first score of his pro career...(11/6) @ SEA: Recorded one tackle...(11/12) vs. DEN: Had three tackles, one interception and two passes defensed...(11/19) @ KC: Recorded six tackles, one sack, a pass defensed and a forced fumble...(11/26) @ SD: Posted one tackle, one interception and three passes defensed...(12/3) vs. HOU: Recorded two tackles...(12/10) @ CIN: Had two tackles, two interceptions and three passes defensed...(12/17) vs. STL: Recorded one tackle and three passes defensed...(12/23) vs. KC: Four tackles, one interception and one pass defensed...(12/31) @ NYJ: Seven tackles and one pass defensed...2005: Started all 16 games at CB and recorded 60 tackles (55) from his CB position and led the team with 14 passes defensed...Set a career-high with three pass deflections in Week 3 at Philadelphia and tied it in Week 8 at Tennessee...(9/8) @ NE: Registered eight tackles (seven)...Also played on special teams...(9/18) vs. KC: Contributed two solo tackles...Also played on special teams...(9/25) @ PHI: Recorded three solo tackles and three passes defensed...Also played on special

teams...(10/2) vs. DAL: Registered four solo tackles and played on special teams...(10/16) vs. SD: Contributed three solo tackles and an assist...Also played on special teams...(10/23) vs. BUF: Three solo tackles and one pass defensed...Also played on special teams...(10/30) @ TEN: Recorded one tackle and three passes defensed...Also played on special teams...(11/6) @ KC: Registered five solo tackles and a pass defensed...(11/13) vs. DEN: Contributed four solo tackles and played on special teams...(11/20) @ WAS: Tallied five solo tackles, an assist and one pass defensed...Also played on special teams...(11/27) vs. MIA: A pair of solo tackles and played on special teams...(12/4) @ SD: Registered five solo tackles, a pass defensed and played on special teams...(12/11) @ NYJ: Contributed four solo tackles and played on special teams...(12/18) vs. CLE: Tallied three solo tackles and one pass defensed...Also played on special teams...(12/24) @ DEN: Recorded four total tackles, three solo, and one pass defensed...Also played on special teams...(12/31) vs. NYG: Registered a pair of solo tackles and two passes defensed...Also played on special teams...2004: Played in all 16 games, starting seven...Totaled 39 tackles (33) on defense...Picked up first NFL sack in Week 2 against Buffalo...Recorded three pass deflections and forced an interception in Week 16 at Kansas City...(9/12) @ PIT: Played at CB and on special teams...Recorded one special teams tackle...(9/19) vs. BUF: Played at CB, making two tackles, and teamed on a sack for an 8-yard loss...Also played on special teams...(9/26) vs. TB: Played at CB, recording three tackles and one pass defensed and played on special teams...(10/3) @ HOU: Started at SS when team opened in "nickel" package, recording two tackles...Also played on special teams...(10/10) @ IND: Played at CB, making two tackles...Also played on special teams...(10/17) vs. DEN: Played at CB, making one tackle...Also recorded a tackle on special teams...(10/24) vs. NO: Played at CB, making one tackle...Also played on special teams...(10/31) @ SD: Started at SS, making six tackles and recorded one tackle on special teams...(11/7) @ CAR: Started at CB, making two tackles...Recorded his first career blocked punt in the first quarter, setting up a touchdown...(11/21) vs. SD: Played at CB and on special teams...(11/28) @ DEN: Started at CB when the team opened in a "dime" package and recorded two tackles...Also played on special teams...(12/5) vs. KC: Played at CB, making one stop...Recorded one pass defensed and played on special teams...(12/12) @ ATL: Played at CB and on special teams...(12/19) vs. TEN: Started at CB, making nine solo tackles...Also recorded a tackle on special teams...(12/25) @ KC: Started at CB, making five tackles...Forced an interception on the second play of the game when he hit the WR as the ball arrived, causing the ball to bounce up and into the arms of a teammate...Also played on special teams...(1/2/05) vs. JAX: Started at CB, making three solo tackles and one pass defensed...Also played on special teams...2003: Played in 15 games with one start at FS...Tallied 25 tackles on defense, with three stops and a fumble recovery on special teams...(9/7) @ TEN: Inactive...(9/14) vs. CIN: Played at CB for the first time in his pro career and made four tackles...Also played on special teams...(9/22) @ DEN: Played at DB and on special teams...(9/28) vs. SD: Played at CB and on special teams, making one stop...(10/5) @ CHI: Played on special teams, making one stop...(10/12) @ CLE: Played at DB, making two tackles...Also played on special teams...(10/20) vs. KC: Played at DB and on special teams, making one stop...(11/2) @ DET: Played on special teams, recovering one fumble...(11/9) vs. NYJ: Played at DB, making two stops, and played on special teams...(11/16) vs. MIN: Played at DB and on special teams...(11/23) @ KC: Played at DB, making three tackles...Also played on special teams...(11/30) vs. DEN: Made his first career start at FS, making four stops...(12/7) @ PIT: Played at DB, had two stops...Also played on special teams...(12/14) vs. BAL: Played at DB, making four tackles...Also played on special teams...(12/22) vs. GB: Played at CB, had three tackles...Also played on special teams...(12/28) @ SD: Played at DB, making two tackles...Also played on special teams...Selected in the first round (31st overall) of the 2003 NFL Draft.

COLLEGE: Finished his career with 187 tackles (133 solo), three sacks, 19 stops behind the line of scrimmage, seven interceptions for 134 yards in returns, 15 pass deflections, two fumble recoveries and a forced fumble in 41 games...Returned three interceptions for touchdowns...As a senior, finished fourth on the team with 53 tackles (42), including five stops for losses of 21 yards...Gained 85 yards on three interception returns and led Cal with 10 pass deflections...Caused a fumble and recovered two others...Deflected a pass and returned an interception 85 yards for a touchdown vs. Arizona State...Recorded 54 tackles (40) with three interceptions for 11 yards, a pass deflection and had seven stops for losses of 15 yards as a junior free safety...Also blocked a field goal attempt vs. Arizona...Collected seven tackles (five), including two stops for minus-3 yards and picked off two passes, returning one 16 yards for a

touchdown in the Big Game against Stanford...As a sophomore, started at free safety, leading the team with 76 tackles (48), including three sacks for minus-16 yards and seven stops for losses of 31 yards...Returned an interception 31 yards and deflected five passes...Caused and recovered a fumble...Earned Pac-10 Conference Defensive Player of the Week honors as he returned an interception 31 yards for a touchdown, deflected two passes and totaled seven tackles (four) vs. UCLA...Saw action in eight games as a freshman reserve safety...Recorded four tackles (three)...Business Management major.

PERSONAL: One of the nation's most highly recruited defensive backs in 1999 as a senior at Narbonne High in Los Angeles...First team all-state selection by Student Sports Magazine and one of the top-20 defensive backs in the country by Super Prep as a member of its All-American team...Finished his senior year with 86 tackles and seven interceptions, returning one 98 yards for a school record...Caused eight fumbles and recovered six others as a senior...Also returned two kickoffs and one punt for touchdowns...Had 23 receptions for 408 yards and six touchdowns on offense...Saw action at quarterback, completing 14 of 22 passes for 192 yards and two scores...Played in the California-Texas Shrine All-Star Game...Also a standout basketball player who earned all-league honors as a junior and senior guard...Nigerian name means "Jesus Lives"...Older brother, Chijjoke, was a cornerback at Stanford...Cousin is former California teammate and former Raiders running back Adimchinobi Echemandu...Also a cousin of former California and San Francisco 49ers wide receiver Iheanyi Uwaezuoke.

YEAR	TEAM	GP	GS	SACKS	YDS	FF	FR	INT	YDS	PD
2003	OAK	15	1	0.0	0	0	0	0	0	0
2004	OAK	16	7	1.0	8	0	0	0	0	3
2005	OAK	16	16	0.0	0	0	0	0	0	14
2006	OAK	15	15	1.0	11	1	0	8	59	11
2007	OAK	15	15	0.0	0	0	0	1	10	7
2008	OAK	15	15	0.0	0	1	0	1	0	9
NFL TO	TALS	92	69	2.0	19	2	0	10	69	44

CAREER SINGLE GAME HIGHS

Interceptions: 2, twice, last (12/10/06) @ CIN

Return Yards: 24 (10/29/06) vs. PIT

Forced Fumbles: 1, twice, last (9/21/08) @ BUF

Tackles: 9, twice, last (10/29/06) vs. PIT

Passes Defensed: 3, six times, last (9/16/07) @ DEN

Sacks: 1.0 (11/19/06) @ KC **Touchdowns:** 1 (10/29/06) vs. PIT



KHALIF BARNES

BORN: 4/21/82 6-5 325

RAIDERS: 1 NFL: 5

COLLEGE: WASHINGTON

Jacksonville, 2005-08.

Signed by the Raiders as a free agent in March, 2009.

PRO: Veteran tackle who appeared in 60 games with 57 starts in four seasons with Jackson-ville...Helped the Jaguars set a franchise record with 2,541 rushing yards in 2006...**2008:** Started all 16 games at left tackle...Helped two running backs rank among the AFC's top-20 rushers...(9/21) @ IND: Part of an offensive line that allowed no sacks...Helped RB rush for a season-high 121 yards...(10/12) @ DEN: Helped pave the way for RB to rush for 125 yards and two touchdowns...Pass blocking helped QB throw for 276 yards and a touchdown on 25 completions...(11/9) @ DET: Blocking allowed RBs to rush for a combined 150 yards and three touchdowns...Part of an offensive line that allowed just one sack...(11/23) vs. MIN:

Pass blocking helped QB throw for a career-high 317 yards...2007: Played in a career-high 16 games with 14 starts...Only Jacksonville offensive lineman to play in all 16 games...Part of an offensive line that allowed only 31 sacks, the third-fewest in team history...Helped QB set single-season franchise records for passer rating (102.2) and highest completion percentage (64.0)...Jaguars ranked second in the NFL with 2,391 rushing yards (149.4 avg.), the second-most in team history...Helped pave the way for a 4.7-yard average per rush, which ranked first in the AFC and third in the NFL...Jaquars also led the NFL with six rushes of 50-plus yards and ranked second with 68 rushes of 10-plus yards...(9/23) @ DEN: Suffered ankle injury in the second quarter...(10/7) @ KC: Played only on FG/PAT unit due to ankle injury...(10/14) vs. HOU: Blocked for running game that produced 244 yards on 26 carries (9.4), the highest single-game average in franchise history...Member of an offensive line that did not allow a sack in consecutive games for the first time in franchise history...Also accomplished the feat on (12/9) vs. CAR and (12/16) @ PIT...Postseason: (1/5/08) @ PIT: Started AFC Wild Card Game at left tackle...(1/12/09) @ NE: Starter in AFC Divisional Playoff Game...2006: Started 15 games at left tackle...Jaguars set a single-season franchise record with 2,541 rushing yards (158.8 per game)...Helped pave the way for a franchise-record 5.0yard rushing average...Part of an offensive line that allowed only 30 sacks, the second-fewest in team history...(11/12) vs. HOU: Inactive, ending a streak of 20 consecutive starts...(12/10) vs. IND: Part of an offensive line that led Jaguars to a franchise-record 375 rushing yards, one of two 200-yard rushing games on the season...2005: Played in 13 games with 12 starts at left tackle as a rookie...Did not allow a sack in his first 11 starts...Postseason: (1/7/06) @ NE: Started in the AFC Wild Card Game...Played the entire second half with a broken leg...Second round pick (52nd overall) by Jaguars in the 2005 NFL Draft.

COLLEGE: Started at both right and left tackle at Washington...Moved from defensive tackle as a redshirt freshman...Allowed just three sacks in final two seasons...Anchored offensive line at left tackle for the first five games of senior season before fracturing his wrist...An All-Pac-10 Conference honorable mention selection as a junior at left tackle...Criminal Justice major.

PERSONAL: Attended Mount Miguel (Spring Valley, Calif.) High School...Recorded 120 tackles and nine sacks as a defensive lineman as a senior...Member of the San Diego Union-Tribune's All-Academic first team...Named all-league and All-CIF in 1998 and 1999...Voted the conference's defensive most valuable player...Also lettered in basketball...Sister, Ijlal, played basketball at San Diego State and brother, Ahmad, played football at Texas Southern.



RYAN BOSCHETTI

1960 2009

73 pt

BORN: 10/7/81

6-4 310

RAIDERS: 1

NFL: 6

COLLEGE: UCLA

Washington, 2004-08.

Signed by the Raiders as a free agent in April, 2009.

PRO: Bay Area native spent five seasons as a reserve for Washington...Has seen action in 22 contests with two starts and has 19 tackles...2008: Saw action in three games, making a pair of tackles...Released by Redskins before regular season but re-signed on 11/25...(11/30) vs. NYG: Collected one solo tackle...(12/7) @ BAL: Posted one solo tackle...2007: Played in one game...Inactive for 15 contests...2006: Appeared in two regular season games...Collected three tackles, including two solo...Inactive for 13 contests...2005: Saw action in 13 games and one postseason contest at DT...Made one start...Posted seven tackles, including four solo...(12/4) @ STL: Started at DT...Postseason: (1/14/06) @ SEA: Appeared in NFC Divisional Playoff contest...2004: Split time between the practice squad and active roster as a rookie...Saw action in three games...(11/28) @ PIT: Made his NFL debut and collected four tackles...(12/12) vs. PHI: Made his first career start...Originally signed as an undrafted free agent by the Redskins in 2004.

COLLEGE: Played in all 13 games as a senior at UCLA and finished the season ranked eighth on the Bruins with 43 tackles (32 solo)...Also recorded 2.5 sacks, eight tackles for a loss and a blocked punt...Recorded 23 tackles as a junior to rank fourth among UCLA defensive linemen...Made his first career start against Oregon and was credited with four tackles, including one sack and a tackle for a loss...Played two seasons (2000-01) of junior college football at College of San Mateo...Majored in Political Science.

PERSONAL: Attended Carlmont (Belmont, Calif.) High School...Lettered three times in football and named first team all-league, all-county and all-state as a defensive lineman...Served as team captain in football, baseball, and basketball... Earned two letters in track and was named Carlmont's Athlete of the Year for football, basketball and baseball as a senior...Active in his hometown of Belmont...Married with a daughter and son.

CAREER SINGLE GAME HIGHS

Tackles: 4 (11/28/04) @ PIT



JOHN **BOWIE**

5-11 190

BORN: 5/11/84 RAIDERS: 2

NFL: 2


COLLEGE: CINCINNATI

Raiders 4th round pick in 2007.

PRO: Young defensive back who spent 2008 on Injured Reserve...2008: Placed on Injured Reserve on 8/25...2007: Saw limited action as a rookie...Inactive early, but saw playing time later in the year...(11/11) vs. CHI: Suited up as a reserve CB and on special teams...(12/30) vs. SD: Played as a reserve CB and on special teams...Recorded one special teams tackle...Fourth round (110th overall) selection by the Raiders in the 2007 NFL Draft.

COLLEGE: Played in 33 games at Cincinnati, starting 12...Recorded 56 tackles (41 solo) with 2.5 stops for minus-9 vards and recovered a fumble that he advanced 24 vards... Intercepted two passes for 49 yards in returns with a touchdown...Deflected four passes... Competed in track in 2006 and won the Big East Conference 100-meter title...Won starting role as a senior, starting 12 of 13 games at strong side cornerback...Recorded 38 tackles (24) with 2.5 stops for losses of nine yards...Gained 29 yards on a fumble recovery and 49 yards on two interceptions, returning one for a touchdown...Also deflected four passes... As a junior, became the team's nickel back in their first two games, then suffered an injury vs. Penn State that sidelined him for the rest of the year...Finished with six solo tackles...As a sophomore, saw action on special teams in 10 games, recording nine tackles (eight)... Played in eight games as a redshirt freshman, mainly on special teams...Recorded three solo tackles...On Bearcat Academic Honor Roll...Criminal Justice major.

PERSONAL: Attended Northland (Columbus, Ohio) High School...Second team all-state choice by the Associated Press as a senior...Two-way starter who compiled 628 all-purpose yards on offense, 24 tackles and eight pass break-ups on defense as a senior...Added first team all-city and all-district honors.



TYVON BRANCH

33 s

BORN: 12/11/86

205

RAIDERS: 2

NFL: 2

6-0

COLLEGE: CONNECTICUT

Raiders 4th round pick in 2008.

PRO: Talented defensive back with outstanding speed...Emerged as a special teams standout, playing in eight games in 2008 before suffering a season-ending injury...2008: Saw action at S and on special teams in eight games...Collected 10 tackles, one interception and had one fumble recovery...Returned six kickoffs for 89 yards, averaging 14.8 yards per return...(9/8) @ DEN: Made NFL debut, seeing action at S...(9/14) @ KC: Made first NFL interception, returning it 36 yards in the first quarter to set up a Raiders field goal...Assisted on a special teams tackle...(9/21) @ BUF: Recorded two solo tackles and had an assist...Had one special teams tackle...(9/28) vs. SD: Recorded one tackle on defense and two on special teams...(10/12) @ NO: Returned first career kickoff for 11 yards...Also had two tackles...(10/19) vs. NYJ: Handled all kickoff return duties...Returned a season-high four kicks for 62 yards...Recorded first career fumble recovery on special teams...(11/2) vs. ATL: Returned one kickoff for 16 yards...Selected by the Raiders in the fourth round (100th overall) of the 2008 NFL Draft.

COLLEGE: Played in 48 games with 31 starts in the secondary and was UConn's primary kick returner...Made 230 career tackles (133 solo) with 7.5 tackles for loss, including a half-sack...Intercepted three passes and broke up 18 more...Also returned 37 kickoffs for 980 yards (26.5 avg.) and a pair of scores...Helped UConn to its first Big East Championship in 2007 and a spot in the 2004 Motor City Bowl and the 2007 Meineke Car Care Bowl...Following his senior season, played in the Hula Bowl and was invited to the NFL Scouting Combine where he topped all defensive backs with a 4.31-second time in the 40-yard dash... As a senior, started all 13 games. 12 at cornerback, with one start at safety against West Virginia...Named second team All-Big East, team's Special Teams MVP after leading the Big East in kickoff returns, running back 27 for 780 yards (28.9 avg.) with two touchdowns...The 780 yards are second-best in UConn history and the 28.9 average set a school record...Became the first Husky to ever return two kickoffs for touchdowns in the same season and one of just seven players in Big East history to do so...Twice named Big East Special Teams Player of the Week...Also made 89 total tackles on defense and in both punt and kickoff coverage...Returned a kickoff 97 yards for a touchdown against both Rutgers and Akron...His 184 kickoff return yards against Rutgers set a school record and also had a season-high 13 stops in UConn's 38-19 win over the Scarlet Knights...As a junior, started all 12 games at cornerback and led all UConn defensive backs with 79 total tackles...Had 47 solo tackles, an interception and four pass break-ups while also both forcing and recovering two fumbles... Was one tackle off a career high with 10 against Pittsburgh, a game where he forced a fumble and had a half-tackle for loss...Responsible for two turnovers at Rutgers with both an interception and a fumble recovery to accompany his team-high nine tackles...Appeared in all 11 games on defense and special teams, starting the last five contests at cornerback as a sophomore...Had 42 tackles (21) while making a half-tackle for loss, two interceptions and broke up four other passes...Made a career-high 11 stops against Louisville, which was second on the team...In his first start of the season, recorded nine tackles against Rutgers and intercepted a pass...Appeared in all 12 games as a freshman...Earned a start at cornerback at Georgia Tech, becoming the only true freshman to start a game all season...Returned 10 kickoffs for a 20.0 per return average...Made 20 tackles (12)...Exploratory major.

PERSONAL: Earned second team all-state honors at Cicero-North Syracuse (N.Y.) High School...Named second team All-Central New York and second team all-area...A tailback and outside linebacker for the Northstars...Won the 2004 National Indoor Track Championship in the 60 meters (6.82)...Gatorade New York State Track Athlete of the Year...Finished first in the state in the 100 and 200 meters as a senior, setting a school record with a 10.60-second clocking in the 100.

YEAR	TEAM	GP	GS	SACKS	YDS	FF	FR	INT	YDS	PD
2008	OAK	8	0	0.0	0	0	1	1	36	1
NFL TO	TALS	8	0	0.0	0	0	1	1	36	1
				KICKOF	F RETUR	RNS				
	YEAR	TE	MΑ	NO	YDS	AVG	LG	TD		
	2008	OAI	K	6	89	14.8	20	0		
	NFL TOTA	ALS		6	89	14.8	20	0		

CAREER SINGLE GAME HIGHS

Kick Returns: 4 (10/19/08) vs. NYJ Kick Return Yards: 62 (10/19/08) vs. NYJ Longest Kick Return: 20 (10/19/08) vs. NYJ

Interceptions: 1 (9/14/08) @ KC

Fumble Recoveries: 1 (10/19/08) vs. NYJ

Tackles: 3 (9/21/08) @ BUF



DARRICK BROWN

39 CB

BORN: 2/18/84 6-4 200 RAIDERS: 2 NFL: 2

COLLEGE: MCNEESE STATE
Signed by the Raiders as a free agent in May, 2008.

PRO: Defensive back spent majority of 2008 season on Raiders practice squad...Signed to the active roster for the final five games of the season...**2008:** Spent first 11 weeks of regular season on the practice squad...Signed to the active roster on 11/25...Inactive from 11/30-

12/21...(12/28) @ TB: Suited up as a reserve DB, but did not play.

COLLEGE: Played in all 12 games as a senior at McNeese State, recording 32 tackles with one for a loss...Played two seasons at wide receiver before switching to defensive back in his junior season...As a sophomore, started five games and caught five passes for 160 yards and two touchdowns...As a freshman, had 11 catches for 157 yards and a touchdown... Standout track performer...Won the Southland Conference title in triple jump in 2006...In 2005, won SLC indoor long jump title.

PERSONAL: All-district running back at Kentwood (Tangipahoa, La.) High School...Gained 2,200 yards in his career...State prep MVP twice in track...State champion in long jump, triple jump and high jump.



RICKY BROWN

57 LB

BORN: 12/27/83 6-2 235

RAIDERS: 4 NFL: 4

COLLEGE: BOSTON COLLEGE

Signed by the Raiders as a free agent in 2006.

PRO: Young linebacker emerged as a starter during 2008 training camp...Has played in 36 games with seven starts over three years with the Raiders...**2008**: Played in seven games.

six starts...Tallied 37 tackles with one pass defensed and one forced fumble...Inactive due to injury from 11/2-12/21...Placed on Injured Reserve on 12/26...(9/8) vs. DEN: Made two solo tackles...(9/14) @ KC: Made first start of the season...Recorded three tackles, including one for a loss...(9/21) @ BUF: Collected seven tackles...(9/28) vs. SD: Registered three solo tackles...Had one pass defensed and one forced fumble...(10/12) @ NO: Posted four tackles...(10/19) vs. NYJ: Totaled eight tackles...Had seven solo tackles and one assist...(10/26) @ BAL: Collected a career-high 10 total tackles (six solo and four assists)...Missed the rest of the season with an injury...2007: Played in 16 games, mostly on special teams...Recorded nine tackles...(9/30) @ MIA: Made one special teams tackle...(10/14) @ SD: Made one special teams tackle...(10/28) @ TEN: Made one special teams tackle...(11/11) vs. CHI: Made one special teams tackle...(11/18) @ MIN: Assisted on two special teams tackles...(12/2) vs. DEN: Played on special teams...(12/9) @ GB: Recorded two special teams tackles...(12/16) vs. IND: Saw time at LB and on special teams...Assisted on one tackle...(12/23) @ JAX: Made first NFL start at LB and saw time on special teams...Recorded two solo tackles and had one on special teams...(12/30) vs. SD: Saw time at LB and on special teams...Assisted on one tackle...2006: Played in 13 games as a rookie...Spent the first three games on the practice squad before being promoted...(10/8) @ SF: Signed to active roster from practice squad and saw action on special teams...(10/15) @ DEN: Had one tackle on special teams...(10/22) vs. AZ: Recorded one special teams tackle...(11/05) @ SEA: Posted one special teams tackle...(11/12) vs. DEN: Made one special teams tackle...(11/19) @ KC: Recorded three special teams tackles ...(12/23) vs. KC: Had one special teams tackle...(12/31) @ NYJ: Saw action on special teams...Joined Raiders as an undrafted rookie free agent in 2006.

COLLEGE: As a senior, had 69 solo tackles and 42 assists...Led BC with 81 tackles in 2004, with four tackles for losses of seven yards...Registered two quarterback hurries, forced two fumbles, had three fumble recoveries and broke up a pass...Moved from outside to middle linebacker in Spring 2003...Made Big East All-Freshman Team...Finance major.

PERSONAL: Two-time all-city and All-Greater Catholic League first team at Elder High in hometown of Cincinnati...Logged 176 tackles (21 for loss), nine sacks and five fumbles...Returned one kickoff 84 yards for a touchdown...Set Elder High record for career kickoff returns (23) and kickoff return average (26.7)...Captain on football and track teams as a senior... Participated in track and field and chosen most valuable sprinter in junior and senior years.

YEAR	TEAM	GP	GS	SACKS	YDS	INT	FF	FR
2006	OAK	13	0	0.0	0	0	0	0
2007	OAK	16	1	0.0	0	0	0	0
2008	OAK	7	6	0.0	0	0	1	0
NFL TO	TALS	36	7	0.0	0	0	1	0

CAREER SINGLE GAME HIGHS Tackles: 10 (10/26/08) @ BAL



DERRICK BURGESS

56 DE

BORN: 8/12/78 6-2 260 RAIDERS: 5 NFL: 9

COLLEGE: MISSISSIPPI

Philadelphia, 2001-04.

Signed by the Raiders as a free agent in March, 2005.

PRO: Emerged as one of the NFL's most dominant pass rushers in four seasons with the Raiders...Regarded among pro football's top free agent signings in 2005...Has played in 85 games with 67 starts in seven seasons and has tallied 227 tackles (187 solo) and 47 sacks...

Earned first Pro Bowl nod in his first season in Oakland when he led the NFL in sacks with a franchise record 16.0, eclipsing Sean Jones' 15.5 in 1986...Returned to the Pro Bowl the following season with 11 sacks in 2006...Became the first Raider to lead the league in sacks since the sack became an official stat in 1982...Set an NFL record for most multiple sack games by a veteran player in his first year with a new team (six)... 2008; Started all 10 games that he played...Collected 3.5 sacks, 24 tackles, six quarterback hurries, three passes defensed and one forced fumble...Inactive for six games from 10/12-11/16 due to injury...(9/8) vs. DEN: Assisted on a tackle...(9/14) @ KC: Registered first sack...Collected five tackles. four solo...Also forced a fumble...(9/21) @ BUF: Recorded four tackles...Credited with a half-sack...(11/23) @ DEN: Returned to action at DE after missing six games due to injury... Had two solo tackles...(11/30) vs. KC: Had one solo tackle and assisted on two...(12/4) @ SD: Collected five tackles, had one pass defensed and one guarterback hurry...(12/14) vs. NE: Made one tackle and had one pass defensed...(12/21) vs. HOU: Sacked QB twice... Credited with two solo tackles and three quarterback hurries...(12/28) @ TB: Had one solo tackle and one quarterback hurry...2007: Tied for team lead in sacks with eight... Started 14 games, was inactive for two due to injury and recorded 39 tackles and defensed one pass...(9/9) vs. DET: Posted one tackle...(10/21) vs. KC: Recorded four solo tackles and assisted on another...(10/28) @ TEN: Sacked QB on third-and-two for a 9-yard loss...Recorded one solo tackle and assisted on another...(11/4) vs. HOU: Made two solo tackles...(11/11) vs. CHI: Recorded four solo tackles and sacked the QB for a 10-yard loss...(11/18) @ MIN: Had one solo tackle and a sack...(11/25) @ KC: Recorded four solo tackles and an assist...Had two sacks and three quarterback hurries...(12/2) vs. DEN: Made four solo tackles and had a quarterback hurry...(12/9) @ GB: Recorded three solo tackles and one assist... Had two quarterback hurries...(12/16) vs. IND: Had three solo tackles and two assists... Sacked QB for a 6-yard loss...Deflected a pass that was intercepted by LB Thomas Howard...(12/23) @ JAX: Sacked QB for an 8-yard loss...(12/30) vs. SD: Had four solo tackles, one assist and one sack...Recovered a fumble in San Diego territory to set up a three-play. 35-yard touchdown drive...2006: Earned his second consecutive Pro Bowl selection...Led the Silver and Black in sacks for the second straight season...Voted AFC Defensive Player of the Week in Week 7...Finished the season with 51 tackles, 11 sacks, one forced fumble and two tackles for loss...Recorded three multiple sack games...Started all 16 games...(9/11) vs. SD: Recorded five tackles...(9/17) @ BAL: Recorded one tackle...(10/1) vs. CLE: Recorded five tackles and two sacks...(10/8) @ SF: Recorded one tackle...(10/15) @ DEN: Recorded four tackles and one sack...(10/22) vs. AZ: Recorded five tackles and two sacks...Also deflected a pass that was intercepted by DT Terdell Sands and led to a Raiders score...(10/29) vs. PIT: Recorded three tackles and two sacks...(11/6) at SEA: Recorded two tackles and one sack...(11/12) vs. DEN: Recorded two tackles...(11/19) @ KC: Recorded one tackle...(11/26) @ SD: Recorded one tackle and a half-sack...(12/3) vs. HOU: Recorded four tackles, 1.5 sacks and a forced fumble...(12/10) @ CIN: Recorded three tackles...(12/17) vs. STL: Recorded six tackles and one sack...(12/23) vs. KC: Recorded four tackles...(12/31) @ NYJ: Recorded four tackles...2005: Joined the Silver and Black after helping Philadelphia reach the Super Bowl for the first time in 24 years, signing as a free agent on March 12... Played in all 16 games with 12 starts at DE and also played on special teams...Tallied 56 tackles (50), 16 sacks, three forced fumbles and two fumble recoveries...Recorded a sack in 10 of the team's 16 contests...Named the AFC Defensive Player of the Month in October when he had two sacks in the Raiders first three games of the month...Won the organization's Commitment to Excellence Award for "The Player Who Best Exemplifies the Pride and Spirit of The Oakland Raiders" as voted by team members...(9/8) @ NE: Made his Raiders debut at DE, registering two solo tackles...(9/18) vs. KC: Played at DE, recording five total tackles (four)...Had Raiders only sack for an 8-yard loss...(9/25) @ PHI: Made first start at DE, making two solo tackles...(10/2) vs. DAL: Played at DE, registering four solo tackles and a game-high two sacks for a loss of six yards...(10/16) vs. SD: Started at DE, contributing four solo tackles...Helped lead the defense with two sacks for a loss of 12 yards...(10/23) vs. BUF: Played at DE, leading the defense with two sacks for a loss of 26 yards and four solo tackles...Also had one tackle on special teams...(10/30) @ TEN: Started at DE, assisting on one tackle...(11/6) @ KC: Started at DE and recorded one solo tackle and recovered a fumble -- his first since 2001 rookie season...(11/13) vs. DEN: Started at DE, contributing five total tackles (four) and forced a fumble in the fourth quarter...(11/20) @ WAS: Started at DE,

tallying three solo tackles and forced and recovered one fumble...Registered two sacks for a loss of 17 yards, including one with 17 seconds left in the game to seal the victory...Also had one tackle on special teams...(11/27) vs. MIA: Started at DE and recorded two solo tackles...Registered two sacks for the second consecutive week for a loss of eight vards...(12/4) @ SD: Started at DE, racking up six total tackles (five)...(12/11) @ NYJ: Started at DE, registering six total tackles (four)...Recorded two sacks for a loss of nine yards...(12/18) vs. CLE: Started at DE, recording four solo tackles and one sack for a loss of nine yards...(12/24) @ DEN: Started at DE, contributing four solo tackles and one sack for a loss of five yards...(12/31) vs. NYG: Started at DE, registering three solo tackles and one forced fumble...Sacked QB for a 4-yard loss, breaking the team's all-time season sack record with 16...2004: Made 10 tackles (nine) and had team-leading three sacks in the postseason...Four career postseason sacks tied him for first in Eagles history with Reggie White and Hugh Douglas...Played in 12 games at DE, starting the first 11 contests of the season...Recorded 44 tackles (22) and 2.5 sacks...(9/12) vs. NYG: Started at DE in the season opener, his first game action since the first game of the 2002 season...Recorded two tackles and registered a half-sack...(10/3) @ CHI: Notched three solo stops, including an 8-yard sack...(10/24) @ CLE: Recorded three tackles and dropped Cleveland QB for a 5-yard loss...(10/31) vs. BAL: Tallied three tackles, one pass defensed and five QB pressures as the defense held the Ravens to just 10 points...(11/7) @ PIT: Recorded a career-high 13 tackles (six)...Also knocked down a pass attempt and recorded one QB pressure...Inactive for final four games of the regular season, but returned for the playoffs...Received the 2004 Ed Block Courage Award for bouncing back from consecutive season-ending injuries in 2002 and 2003 to become a key member of the Eagles 2004 Super Bowl run...Postseason: Started all three playoff contests and led the team in postseason sacks with three...(1/23/05) vs. ATL: Started at DE in the NFC Championship Game and notched six solo tackles and tied a career high by sacking QB twice for minus-14 yards...Named NFC Defensive Player of the Week... Super Bowl XXXIX (2/6/05) vs. NE: Started at DE and recorded four tackles (three)...Sacked QB for an 8-yard loss in the second quarter...2003: Missed the season after suffering a torn Achilles tendon in preseason...2002: Suffered a foot injury in the season opener at Tennessee (9/8) and missed the remainder of the regular season...2001: Played in all 16 games as a rookie, starting four contests...Ranked second in the NFC and fifth in the NFL among rookies in sacks with six...Six sacks were the second most by a rookie in Eagles history behind Corey Simon's 9.5 in 2000...(9/9) vs. STL: Made his professional debut in the season opener...(9/23) @ SEA: Recorded his first career sack, dropping QB for a 6-yard loss...(9/30) vs. DAL: Made his first career start at DE and recorded four tackles...(10/22) @ NYG: Notched five tackles and his second sack of the season, tackling QB for a 10-yard loss...(11/18) @ DAL: Started for the second time and recorded four tackles (three) and a sack...(11/25) vs. WAS: Started at DE for the second consecutive game and recorded a season-high 11 tackles...(12/9) vs. SD: Recorded a career-high two sacks for minus-10 yards...(1/6/02) @ TB: Tallied six tackles in the season finale, including a 7-yard sack in the second quarter...Postseason: Played in all three postseason contests at DE and recorded four tackles, a sack and one forced fumble...(1/19/02) @ CHI: Played at DE in NFC Divisional Playoff Game and registered two tackles and a pass defensed...(1/27/02) @ STL: Played at DE in the NFC Championship Game and got his first career postseason sack, dropping QB for a 2-yard loss on the final play of the first half...Also forced a fumble in the game...Philadelphia's third round (63rd overall) pick in the 2001 NFL Draft.

COLLEGE: All-America and All-SEC selection finished his career at Ole Miss with 166 tackles, 40 tackles for a loss and 17.5 sacks... A third team All-America choice by the Football News and first team All-SEC selection as a senior... Ranked third on the team as a senior with a careerhigh 60 tackles and led the squad with 9.5 sacks and 18 tackles for a loss... Business major.

PERSONAL: Born in Lake City, S.C. and moved to Greenbelt, Md. as a child where, as a senior at Eleanor Roosevelt High School, he was an all-state selection at outside linebacker... Collected 102 tackles, four sacks, an interception and returned a fumble for a touchdown that season, earning him team most valuable player and defensive player of the year honors...Selected to compete in the Chesapeake Classic All-Star Game...Also earned two letters in basketball, averaging 18 points and 11 rebounds over his junior and senior seasons.


YEAR	TEAM	GP	GS	SACKS	FF	FR
2001	PHI	16	4	6.0	0	1
2002	PHI	1	0	0.0	0	0
2003	PHI	0	0	0.0	0	0
2004	PHI	12	11	2.5	0	0
2005	OAK	16	12	16.0	3	2
2006	OAK	16	16	11.0	1	0
2007	OAK	14	14	8.0	0	1
2008	OAK	10	10	3.5	1	0
NFL TO	TALS	85	67	47.0	5	4

CAREER SINGLE GAME HIGHS

Tackles: 13 (11/7/04) @ PIT*

Sacks: 2, 13 times, last (12/21/08) vs. HOU Forced Fumbles: 1, five times, last (9/14/08) @ KC Fumble Recoveries: 1, four times, last (12/30/07) vs. SD

* — with Philadelphia



MICHAEL BUSH

29 RB

BORN: 6/16/84 6-1 245

RAIDERS: 2 NFL: 2 COLLEGE: LOUISVILLE

Raiders 4th round pick in 2007.

PRO: Young running back was impressive in Raiders backfield in 2008...Spent 2007 on Injured Reserve, rehabbing from a broken leg suffered during his final college season...2008: Saw action in 15 games, finishing third on the team with 421 yards rushing on 95 carries (4.4 avg.)...Tied for fourth on the team with 19 receptions for 162 yards...Also attempted two passes, completing one for eight yards...Saw time at RB and FB...(9/8) vs. DEN: Made NFL debut, playing at RB and on special teams...(9/14) @ KC: Rushed for 90 yards on 16 carries...Scored his first career touchdown on a 32-yard run in the fourth quarter...(9/21) @ BUF: Led team with 55 yards rushing on 14 carries...(9/28) vs. SD: Carried the ball a teamhigh 14 times for 48 yards...Also led the team with seven receptions for 80 yards...(10/12) @ NO: Rushed three times for nine yards...Had one reception for four yards...(10/19) vs. NYJ: Saw action on special teams...(10/26) @ BAL: Had five carries for eight yards...Had one reception for three yards...(11/2) vs. ATL: Had three carries and three receptions for 15 yards...(11/9) vs. CAR: Rushed eight times for 30 yards...Led team with five catches for 43 yards...(11/16) @ MIA: Did not play...(11/23) @ DEN: Saw action at FB...Completed first career pass, connecting with TE Zach Miller for an 8-yard gain...(11/30) vs. KC: Saw time at FB and on special teams...(12/4) @ SD: Carried the ball two times for four yards...(12/14) vs. NE: Saw time at FB and on special teams...Had one kickoff return for 14 yards...Also attempted a pass...(12/21) vs. HOU: Saw time at FB and on special teams...(12/28) @ TB: Rushed 27 times for a career-high 177 yards and a pair of touchdowns...Rushing yards marked a Raiders season high and stands as the seventh-highest single-game total in Raiders history...Had a career-long run of 67 yards for a touchdown in the fourth quarter...Added one reception for six yards...2007: Spent season on Injured Reserve...Joined Raiders as a fourth round selection (100th overall) in the 2007 NFL Draft.

COLLEGE: His 2,508 yards rushing rank seventh on the University of Louisville's all-time list...His 435 rushing attempts is seventh in Louisville history...Average of 5.8 yards per rushing attempt ranks fourth in school history...His 39 rushing touchdowns were four shy

of the school career record...His string of nine consecutive games with at least one rushing touchdown in 2005 is the second-longest streak in Louisville history...Ran for more than 100 yards in 10 games during his career...His 23 rushing touchdowns in 2005 set a school single-season record, breaking the previous mark of 20, and rank third on the Big East Conference single-season record list...His 1.143 yards rushing in 2005 rank seventh on the school's single-season record list...His 144 points scored in 2005 set a school singleseason record...His 246 points scored rank third in Louisville history...As a senior, named consensus All-American and was an All-Big East Conference first team preseason selection...Saw his senior campaign come to an end midway through the season opener vs. Kentucky when he suffered a broken bone in his right leg...In slightly over two quarters, he rushed for 128 yards and three touchdowns on 17 carries (7.5 avg.)...As a junior, named first team All-Big East Conference...Played in 10 games, starting eight, as he led the nation in scoring (14.4 points per game)...Ranked 13th nationally and second in the Big East (114.3 yards per game rushing)...Finished second in the conference and 23rd in NCAA Division I-A (139.6 all-purpose yards per game)...Led the team with 205 carries for a career high 1,143 yards (5.6) and a school single-season record 23 touchdowns...His 1,143 yards rank seventh on the school's single-season record list...Finished fifth on the squad with 21 receptions for 253 yards (12.0) and a score...His 144 points scored set another school single-season record...Ran for more than 100 yards in six contests and scored at least two touchdowns in nine consecutive games...Played in every game as a sophomore...Ranked second on the team with 132 carries for 734 yards (5.6) and seven touchdowns, adding 155 yards on 11 receptions (14.1)...Returned two kickoffs for 40 yards (20.0) and recorded three tackles (two solo)...He also completed one of two pass attempts for a 48-yard touchdown...Saw action in 13 games as freshman... Finished third on the team with 81 carries for 503 yards (6.2) and six touchdowns...Also caught 17 passes for 240 yards (14.1) and a score...Named to the Conference USA All-Freshman team...Credited with two 100-yard rushing games during the season...Gained 48 yards on three kickoff returns (16.0) and made two solo tackles...Completed 4 of 11 passes (36.4 percent) for 67 yards and two scores...Communications major.

PERSONAL: At Male High School in his native Louisville, Ky., spent his senior season playing quarterback...Also saw action at running back, wide receiver, defensive back, linebacker and defensive end...Finished his prep career ranked fourth in the state record books in career receiving yards (3,031) on 180 catches (16.8) and 37 touchdowns...Also rushed 256 times for 1,581 yards (6.2) and 25 scores and completed 221 of 385 passes (57.4 percent) for 3,379 yards and 40 touchdowns.

						REC	EIVING	à					
YEAR	TEAM	GP	GS	ATT	YDS	AVG	LG	TD	NO	YDS	AVG	LG	TD
2008	OAK	15	0	95	421	4.4	67	3	19	162	8.5	25	0
NFL TO	DTALS	15	0	95	421	4.4	67	3	19	162	8.5	25	0

CAREER SINGLE GAME HIGHS

Rushing Attempts: 27 (12/28/08) @ TB Rushing Yards: 177 (12/28/08) @ TB Rushing Touchdowns: 2 (12/28/08) @ TB Longest Rush: 67 (12/28/08) @ TB

Receptions: 7 (9/28/08) vs. SD Receiving Yards: 80 (9/28/08) vs. SD Longest Reception: 25 (9/28/08) vs. SD



COOPER CARLISLE

66 G

BORN: 8/11/77 6-5 295

RAIDERS: 3 NFL: 10

COLLEGE: FLORIDA

Denver, 2000-06.

Signed by the Raiders as a free agent in April, 2007.

PRO: Veteran blocker has started 31 of 32 games since joining the Raiders before the 2007 season...Has played in 126 games with 69 starts over a nine-year NFL career...Helped pave the way for an Oakland rushing attack that finished sixth in the league in rushing in 2007 and 10th last season...2008: Started all 15 games in which he was active...(9/8) vs. DEN: Helped Raiders rush for 150 yards on the ground...(9/14) @ KC: Payed the way for Raiders running backs to rush for 300 yards, the most by a Raiders team since 1987...Helped block for RB Darren McFadden, who gained 164 yards...Part of an offensive line that didn't allow a sack...(9/21) @ BUF: Cleared a path for QB JaMarcus Russell's first career rushing touchdown on a 1-yard dive in the third quarter...(9/28) vs. SD: Inactive due to injury, missing his first league game since 2002...(10/12) @ NO: Returned to action and started at G...(10/19) vs. NYJ: Blocked for a Raiders offense that gained 153 yards rushing...Also blocked for a six-play, 42-yard drive that set up game-winning field goal in overtime...(10/26) @ BAL: Started at G...(11/2) vs. ATL: Started at G...(11/9) vs. CAR: Helped Raiders rush for 147 yards, including an 89-yard effort from RB Justin Fargas...(11/16) @ MIA: Started at G...(11/23) @ DEN: Blocked for Raiders rushing attack that gained 158 yards...Helped Fargas post his first 100-yard rushing game of the season with 107...Part of an offensive line unit that didn't allow a sack...(11/30) vs. KC: Started on an offensive line that didn't allow a sack for the second straight week and the third time in 2008...Helped pave the way for an Oakland ground attack that gained 139 yards rushing...Helped block on a 1-yard touchdown run by Fargas in the third quarter...(12/4) @ SD: Started at G...(12/14) vs. NE: Blocked on a line that enabled McFadden and Fargas to combine for 116 yards rushing...(12/21) vs. HOU: Part of an outstanding all-around effort that allowed running backs to gain 139 rushing yards and enabled Russell to complete 18 of 25 pass attempts for 236 yards and two touchdowns...(12/28) @ TB: Started on an offensive line that helped the Raiders rush for 192 yards, the second-highest ground yardage total of the season...Helped RB Michael Bush rush for a career-high 177 vards...Helped limit the Buccaneer defense to just one sack...2007: Started all 16 games... Played an important role in Fargas rushing for 1,009 yards...(9/9) vs. DET: Blocked for three Raider TD drives including a six-play, 62-yard drive and an eight-play, 70-yard drive...Helped create a hole up the middle for RB LaMont Jordan's 12-vard score in third quarter...(9/16) @ DEN: Pushed the defensive line back to allow Jordan to convert a key fourth-and-one on a 10-yard pass play in the third quarter...(9/23) vs. CLE: Blocked for an eight-play, 93-yard touchdown drive and a 15-play, 80-yard touchdown drive...Held the line to allow QB Josh McCown to throw a 41-yard touchdown strike...Created a hole up the middle for Jordan's 1-yard touchdown run...(9/30) @ MIA: Part of unit that allowed just one sack and blocked for five touchdown drives and 299 rushing vards...(10/14) @ SD: Blocked for a 17-play. 60-yard fourth guarter touchdown drive...(10/21) vs. KC: Held the line to give QB Daunte Culpepper time to hit WR Jerry Porter on a 59-yard pass as part of a two-play, 80-yard touchdown drive...(11/4) vs. HOU: Started at RG...Blocked for a 14-play, 85-yard touchdown drive...Created a hole up the middle for Fargas' one-yard touchdown plunge...Gave McCown time to hit WR Tim Dwight for a 28-yard touchdown late in the fourth quarter...(11/18) @ MIN: Blocked for a five-play, 67-yard drive that was capped off by TE John Madsen's touchdown reception...(11/25) @ KC: Blocked for an eight-play, 65-yard touchdown drive...Created a hole up the middle for Fargas' eventual game-winning 14-yard touchdown run to cap off a three-play, 77-yard drive...(12/2) vs. DEN: Helped to pave the way for four Raider touchdown drives, including the team's 10-play, 83-yard opening drive...Helped create a hole on the right side for Fargas' 5-yard touchdown plunge...Was part of an offensive line that allowed

no sacks...(12/9) @ GB: Blocked for a four-play, 67-yard touchdown drive that was capped off by Porter's touchdown reception...Part of an offensive line that allowed no sacks...(12/16) vs. IND: Blocked for a 20-play, 99-yard touchdown drive and a 13-play, 60-yard touchdown drive...Helped create a hole on the right side for Fargas' 2-yard touchdown run...Was part of an offensive line that allowed no sacks...(12/23) @ JAX: Helped lead the way for RB Dominic Rhodes' 115 rushing yards...(12/30) vs. SD: Helped lead the way for Rhodes' 122 rushing yards...2006: Started all 16 games and was one of three players to take all 1,002 offensive snaps...Contributed to an offensive line that blocked for a 1.000-vard Denver rusher...The line also allowed only 31 sacks...Helped the Broncos eclipse 100 rushing yards 14 times, en route to placing eighth in the league with 2,152 rushing yards...In his two seasons as a starter, the team allowed the fifth-fewest sacks (54) in the league...(9/17) vs. KC: Helped clear the way for 145 rushing yards without allowing a sack in the home opener...(9/24) @ NE: Started on an offensive line that paved the way for Denver running back's 100-yard performance and didn't allow a sack...(10/15) vs. OAK: Helped pave the way for the team's 144 rushing yards while yielding only two sacks on "Sunday Night Football"...(10/29) vs. IND: Contributed as a starter to the team's 227-yard performance, including a 136-yard outing for a Denver running back, while allowing only one sack...(11/19) vs. SD: Contributed towards the team's 158 rushing yards on 35 carries (4.5 avg.) on "Sunday Night Football"...(12/24) vs. CIN: Helped cleared the way for 127 rushing yards, including 101 in the second half...2005: Started all 16 regular season games and both playoff contests...The Broncos offensive line helped the club rank second in the NFL in rushing (158.7 ypg) and also yielded the third-fewest sacks (23) in the league and in team history...Helped to pave the way for a franchise-record 145 rushing first downs...Also was a factor in the team having two, 900-plus yard rushers, a 1,000-yard receiver and a 3,000-yard passer in the same season...(9/26) vs. KC: The team allowed only one sack and rushed for 221 yards on "Monday Night Football"...(10/30) vs. PHI: Aided in two running backs reaching 100 yards rushing in a single game and helped the guarterback pass for 300 yards...(11/24) @ DAL: Played on an offensive line that paved the way for 144 rushing yards on Thanksgiving Day...(12/17) vs. BUF: Blocked for a rushing attack that amassed 178 yards and allowed just one sack...(12/24) vs. OAK: Cleared the way for 155 rushing yards...2004: Played in all 16 regular season games on special teams and started four at guard...Helped Denver set a franchise record by allowing only 15 sacks...(12/12) vs. MIA: Made his first start of the season at right guard...(12/19) KC: Started his second consecutive game...(12/25) @ TEN: Started third consecutive game...(1/2/05) IND: Started in the season finale, helping the Broncos post their secondhighest rushing total of the year (214 yards)...Postseason: (1/9/05) @ IND: Made his first postseason start at right guard in the AFC Wild Card Game...2003: Saw action in all 16 regular season games and started two...His play as a reserve helped Denver rush for a franchise-record 2,629 yards...Saw majority of action on special teams...Also contributed in a reserve role and at tackle in goal-line situations in several games...(9/14) @ SD: Became the first Broncos offensive lineman to catch a touchdown pass since 1986 with a 6-yard scoring reception for his first career touchdown...(10/26) @ BAL: Saw action at LT...(11/3) vs. NE: Played several series at T...(12/21) @ IND: Made first career start, replacing the starting RG and played a key role in paving the way for the Broncos to rush for 227 yards and three touchdowns...2002: Inactive for 15 of 16 games...(9/30) @ BAL: Saw action on special teams...2001: Played on special teams in all 16 regular season games...(12/9) vs. SEA: Saw action at RT for several plays as reserve...2000: Played primarily on special teams...(9/17) @ OAK: Played in his first NFL contest on special teams...(10/22) @ CIN: Saw his first action on offense...Postseason: (12/31) @ BAL: Saw action on special teams in AFC Wild Card Game...Selected by the Broncos in the fourth round (112th overall) of the 2000 NFL Draft.

COLLEGE: Played in 48 games with 32 starts in his four-year career at the University of Florida...Started at the four guard and tackle positions on the offensive line...Four-year Southeastern Conference Academic Honor Roll selection...Named All-American and All-SEC as a senior in 1999 when he started all 13 games as a team tri-captain...Also was a co-recipient of the team's Leadership Award...As a junior, was co-recipient of the Gators Most Consistent Award and received the James Kyne Award as Florida's offensive lineman "Iron Man," playing 12 games and starting nine...Received the Dr. Lombardi GPA Award during the spring before his sophomore season and went on to play all 12 games with four starts at LT...Played

in all 11 games and started six at LT as a redshirt freshman in 1996, helping the Gators to a National Championship with a 52-20 win against Florida State in the Sugar Bowl...He was co-recipient of the offensive squad's Most Improved Freshman Award during the spring... Business/Finance major.

PERSONAL: Blue Chip Illustrated All-America selection, a USA Today honorable mention selection and a first team all-state choice during his three years starting at McComb (Miss.) High School...Rated one of the nation's top-15 offensive linemen by Blue Chip Illustrated and chosen to play in the Mississippi-Alabama All-Star Game...Brother Will played on the offensive line at Tulane...Married with one daughter.



JON CONDO

59 LB/LS

BORN: 8/26/81

250

6-3

RAIDERS: 3 NFL: 4
COLLEGE: MARYLAND

Dallas, 2005.

Signed by the Raiders as a free agent in 2006.

PRO: Athletic specialist who has handled all long-snapping duties for the past two seasons...Began his NFL career at Dallas in 2005...2008: Played in 16 games, handling all long-snapping duties and contributing on special teams...Also collected four special teams tackles...(9/8) vs. DEN: Handled all snaps on punts and place kicks...(9/14) @ KC: Snapped on a then-franchise record 56-yard field goal by K Sebastian Janikowski...(9/21) @ BUF: Saw action as the long snapper...(9/28) vs. SD: Snapped on P Shane Lechler's season-high 70-yard punt...(10/12) @ NO: Handled all long snapping duties...(10/19) vs. NYJ: Snapped on Janikowski's 57-yard game-winning field goal that set a Raiders record and an NFL record for longest overtime field goal...(10/26) @ BAL: Handled all snaps on punts and place kicks...(11/2) vs. ATL: Handled all long snapping duties...(11/9) vs. CAR: Snapped on a season-high 11 punts...(11/16) @ MIA: Handled all snaps on punts and place kicks...Contributed two special teams tackles...(11/23) @ DEN: Handled all long snapping duties...(11/30) vs. KC: Saw action as the long snapper...(12/4) @ SD: Handled all snaps on punts and place kicks...(12/14) vs. NE: Handled all long snapping duties...(12/21) vs. HOU: Saw action as the long snapper...Collected two tackles on special teams...(12/28) @ TB: Handled all long snapping duties...2007: Played in 16 games and also contributed to the kick coverage units...(9/9) vs. DET: Handled all snaps on punts and place kicks...Tackled Detroit return specialist on a punt return...(9/16) @ DEN: Handled all snaps on punts and place kicks...(9/23) vs. CLE: Handled all snaps on punts and place kicks...(9/30) @ MIA: Handled all snaps on punts and place kicks...(10/14) @ SD: Handled all snaps on punts and place kicks...Assisted on a special teams tackle...(10/21) vs. KC: Handled all snaps on punts and place kicks...Recorded one special teams tackle and assisted on another...(10/28) @ TEN: Handled all snaps on punts and place kicks...(11/4) vs. HOU: Handled all snaps on punts and place kicks...Recorded one special teams tackle...(11/11) vs. CHI: Handled all snaps on punts and place kicks...(11/18) @ MIN: Handled all snaps on punts and place kicks...(11/25) @ KC: Handled all snaps on punts and place kicks...(12/2) vs. DEN: Handled all snaps on punts and place kicks...(12/9) @ GB: Handled all snaps on punts and place kicks...Recorded one special teams tackle...(12/16) vs. IND: Handled all snaps on punts and place kicks...Recorded one special teams tackle...(12/23) @ JAX: Handled all snaps on punts and place kicks...(12/30) vs. SD: Handled all snaps on punts and place kicks...Had one special teams tackle...2006: Did not play in NFL...2005: Played three games for the Cowboys.

COLLEGE: Served as Maryland's long snapper and was a reserve defensive end...Was atop the depth chart at long snapper for 38 straight games...Played in all 13 games as a senior... Earned the team award as "Top Special Teams Performer" — the first pure long snapper to earn the honor in Maryland history...Majored in Science Education.

PERSONAL: A 2000 graduate of Philipsburg-Osceola (Pa.) High School...Named first team all-state by the Pittsburgh Post-Gazette as a senior after rushing for nearly 1,000 yards and totaling more than 100 tackles, including 13 sacks...Also had three interceptions...Unanimous All-Big 8 Conference selection as a running back, linebacker and punter...Nominated to play in the Big 33 All-Star Game...As a junior, was a first team all-conference selection as a running back, linebacker and punter after rushing for 1,008 yards and nine touchdowns while averaging 17 tackles per game...Set school career records for rushing yards (2,700) and tackles (374).



KEITH DAVIS

28 DB

BORN: 12/30/78

5-11 210

RAIDERS: 1

NFL: 7

COLLEGE: SAM HOUSTON STATE

Dallas, 2002, 2004-08.

Signed by the Raiders as a free agent in May, 2009.

PRO: Veteran defensive back signed by the Raiders this past May...Saw action in 84 league games with 31 starts in six seasons with the Dallas Cowboys...Totals include 171 career tackles (127 solo) and six passes defensed...A top special teams contributor...2008: Saw action in all 16 games with nine starts...Posted 39 tackles (30) and one pass defensed...(10/5) vs. CIN: Started at S...Recorded two solo tackles...(11/2) @ NYG: Started at S...Totaled a season-high five solo tackles...Had one pass defensed...(11/16) @ WAS: Started at S and tallied three solo tackles...(12/7) @ PIT: Started at S and had five total tackles (three)...(12/20) vs. BAL: Started at S...Matched a season-high with five solo tackles...2007: Played in 14 games with one start and had 18 tackles and two passes defensed...(9/16) @ MIA: Totaled two tackles (one)...(9/23) @ CHI: One solo tackle...(10/14) vs. NE: One solo tackle...(11/4) @ PHI: Notched a season-high four solo tackles...(11/29) vs. GB: Had two solo tackles...(12/9) @ DET: Made two solo stops...(12/22) @ CAR: Started at S and had two passes defensed and a solo tackle...Postseason: (1/13/08) vs. NYG: Played in NFC Divisional Playoff Game...2006: Played in 15 games with six starts at free safety...Finished fourth on the team with 14 special teams tackles...(9/10) @ JAX: Made two tackles on punt coverage...(10/1) @ TEN: Posted a tackle on special teams...(10/8) @ PHI: Led team with a career-high four special teams tackles...Added a tackle on defense...(10/15) vs. HOU: Had one special teams tackle and a guarterback hurry...(10/29) @ CAR: On "Sunday Night Football," posted one tackle...(11/5) @ WAS: Made first start of the season...Had four tackles and one stop on special teams...(11/12) @ AZ: Started at S and totaled four tackles...(11/19) vs. IND: Started and helped limit the Colts to a season-low 14 points...Had four tackles...(12/3) @ NYG: Made a season-high five tackles...Postseason: (1/6/07) @ SEA: Assisted on a tackle in NFC Wild Card Game...2005: Started a career-high 15 games and saw action in all 16 regular season contests...Finished fourth on the team with 68 tackles and led Dallas with 16 special teams stops...(9/11) @ SD: Made his first career start at FS...Had three tackles and broke up a pass in the end zone...(9/19) vs. WAS: Had four tackles and recovered a fumble...(9/25) @ SF: Made five tackles and tied for the team lead with two special teams stops...(10/2) @ OAK: Totaled six tackles...(10/16) vs. NYG: Added four assists...(10/23) @ SEA: Made two tackles...(10/30) vs. AZ: Totaled four tackles and a pass defensed...(11/14) @ PHI: Produced six tackles...(11/20) vs. DET: Racked up a career-high seven tackles...Led the team with two special teams tackles...(11/24) vs. DEN: Third on the team with five tackles...Had a pair of special teams stops...Downed a punt at the Broncos 2-yard line...(12/4) @ NYG: Made five tackles...(12/11) vs. KC: Totaled five tackles...(12/18) @ WAS: Made four tackles and broke up his second pass of the season...(1/6/06) vs. STL: Recorded five tackles, including one for a loss...2004: Saw action in 15 games and emerged as a key special teams contributor...Finished second on Dallas with 21 special teams tackles...Named to the USA Today All-Joe Team...(9/12) @ MIN: Tied for the team lead with two special teams stops...(9/27) @ WAS: Had two special teams stops...Helped limit key returner to six-vard average on three punt returns...(10/17) vs. PIT: Had three special teams tackles and forced a fumble on the opening kickoff return...(10/31) vs. DET: Made three special teams stops...(12/6) @ SEA: Had three stops on special teams...(12/12) vs. NO: Led the team with three special teams tackles...(12/26) vs. WAS: Had three tackles on special teams and forced a fumble on punt coverage...2003: Missed entire season due to an offseason injury...2002: Played in eight games as a rookie...Spent time on the practice squad and was signed to the active roster on 10/12...(10/13) vs. CAR: Made four tackles in NFL debut...(10/20) @ AZ: Had a tackle. two quarterback hurries and a pass defensed...(11/28) vs. WAS: Totaled two special teams tackles...Signed by the Dallas Cowboys as a free agent in 2002.

COLLEGE: Led Sam Houston State with 96 tackles and seven passes defensed, while forcing three fumbles as a senior...Earned All-American honors from the American Football Coaches Association and All-Southland Conference honors...Finished fourth on the school's career tackles list with 339...As a junior, named Southland Conference's Defensive Player of the Year and the team's most valuable player after posting 99 tackles, a team-high 14 tackles for a loss, two interceptions and two blocked punts... As a sophomore, earned honorable mention All-Southland honors after notching 104 tackles, 11 passes defensed, three forced fumbles, two interceptions, two fumble recoveries and three blocked punts...Started five games as a redshirt freshman for the Bearkats and made 40 tackles.

PERSONAL: Two-time all-state and all-district wide receiver and defensive back for Italy (Texas) High School, where he was a four-year starter...Blocked five punts and caught 33 touchdown passes in his junior and senior seasons...Starter on the Gladiators basketball team, which won the 1997 Class AA state championship...Also a starter on the baseball team.

YEAR	TEAM	GP	GS	SACKS	YDS	FF	FR	INT	YDS	PD
2002	DAL	8	0	0.0	0	0	0	0	0	1
2003	DNP	-	-	-	-	-	-	-	-	-
2004	DAL	15	0	0.0	0	0	0	0	0	0
2005	DAL	16	15	0.0	0	0	1	0	0	3
2006	DAL	15	6	0.0	0	0	0	0	0	0
2007	DAL	14	1	0.0	0	0	0	0	0	2
2008	DAL	16	9	0.0	0	0	0	0	0	1
NFL TO	TALS	84	31	0.0	0	0	1	0	0	7

CAREER SINGLE GAME HIGHS

Tackles: 7 (11/20/05) vs. DET

(all with Dallas)



ISAIAH EKEJIUBA

240

BORN: 10/5/81 **RAIDERS: 5** NFL: 5

COLLEGE: VIRGINIA

Signed by the Raiders as a free agent in October, 2005.

PRO: Key special teams contributor was named an alternate for the 2009 Pro Bowl...Has played in 48 games and has recorded 33 total tackles...2008: Saw special teams duty in all 16 games...Tied for third on the team with eight special teams tackles...Also blocked a field goal and a punt...Forced two fumbles on special teams...(9/14) @ KC: Made one special teams tackle...(9/21) @ BUF: Had two tackles on special teams...(9/28) vs. SD: Blocked his first career field goal, a 44-vard attempt in the second guarter...(11/2) vs. ATL: Recorded a

special teams tackle...Blocked a Falcon punt...(12/4) @ SD: Had two solo tackles on special teams and forced a fumble that was recovered by the Raiders...(12/14) vs. NE: Had one tackle on special teams...(12/21) vs. HOU: Recorded a special teams stop...(12/28) @ TB: Forced a fumble on special teams...2007: Played in 10 games at LB and on special teams. collecting 11 solo tackles and one assist...Inactive for the first four weeks of the season and in Weeks 10 and 11...(10/14) @ SD: Made two special teams tackles...(10/21) vs. KC: Recorded one special teams tackle...(10/28) @ TEN: Made two special teams tackles...(11/4) vs. HOU: Recorded one special teams tackle...(11/11) vs. CHI: Made two special teams tackles...(12/2) vs. DEN: Recorded two special teams tackles...(12/16) vs. IND: Had one special teams tackle...(12/30) vs. SD: Saw time at LB and on special teams...Assisted on one tackle...2006: Saw action in 12 games, contributing on special teams...(9/11) vs. SD: Saw action at LB and special teams...(9/17) @ BAL: Saw action at LB and special teams, recording one tackle...(10/22) vs. AZ: Saw action on special teams, making one tackle...(12/3) vs. HOU: Had one special teams tackle...(12/23) vs. KC: Recorded one special teams tackle...(12/31) @ NYJ: Recorded one special teams tackle...2005: Spent first seven weeks of the season on the Raiders practice squad after being signed (9/6)...Promoted to the active roster (10/28)...Played in the final 10 games of the year, seeing action exclusively on special teams and finishing the year with eight tackles, seven solo...(10/30) @ TEN: Made his NFL debut and played on special teams...(11/6) @ KC: Played on special teams and recorded one tackle...(11/13) vs. DEN: Played on special teams, contributing one tackle...(11/20) @ WAS: Played on special teams and had one tackle...(12/18) vs. CLE: Played on special teams and recorded one tackle...(12/24) @ DEN: Played on special teams, contributing one tackle...(12/31) vs. NYG: Played on special teams, registering two solo tackles and one assist...Signed with the Cardinals as an undrafted rookie free agent...Spent training camp with Arizona, but was released before the regular season.

COLLEGE: A walk-on at the University of Virginia who joined the team as a wide receiver in 2002...Special teams standout as a senior in 2003, playing in all 13 games...Recorded seven tackles on kickoff coverage and finished third on the team in kickoff coverage tackles...Awarded a scholarship before 2004 and became one of the team's leading special teams players...Electrical Engineering major.

PERSONAL: Born in Nigeria, lived throughout much of Africa, China and London while his mother worked for the United Nations...Eventually moved to upstate New York, where his mother taught at Colgate...Never played high school football, but did excel in soccer, basketball and track.

CAREER SINGLE GAME HIGHS

Special Teams Tackles: 3 (12/31/05) vs. NYG



GREG ELLIS

BORN: 8/14/75

6-6 265

RAIDERS: 1 NFL: 12

COLLEGE: NORTH CAROLINA

Dallas, 1998-08.

Signed by the Raiders as a free agent in June, 2009.

PRO: Veteran spent eight seasons as a defensive end before moving to linebacker in 2006... Named 2007 NFL Comeback Player of the Year...Selected to the 2007 Pro Bowl after tallying a career-high 12.5 sacks...Led or tied for team lead in sacks every year from 2001-05...Has recorded 77 career sacks, 10th among active players...Tallied 505 total tackles, 21 forced fumbles and scored two defensive touchdowns in career...Has played in 162 games with 156 starts...2008: Started all 16 games in his final season with the Dallas Cowboys...Finished season with 36 tackles, eight sacks and one interception...(9/15) vs. PHI: Had four tackles and two sacks...(10/5) vs. CIN: Recorded an interception and returned it 11 yards...(10/19)

@ STL: Recorded a season-high five solo tackles...Also had a sack...(12/14) vs. NYG: Recorded a season-high six tackles and 2.5 sacks...2007: Selected to first Pro Bowl...Named NFL Comeback Player of the Year...Set a career high with 12.5 sacks...(10/14) vs. NE: Forced a fumble on a sack that was recovered by Dallas and returned for a touchdown...(10/21) vs. MIN: Made first start of the season...Recorded two sacks, five tackles and two QB pressures...(11/11) @ NYG: Sacked Giants QB, forcing a fumble on the final drive to preserve victory...Marked his fourth consecutive game with a sack...(11/22) vs. NYJ: Had season highs in tackles with six and sacks with two on Thanksgiving Day...(11/29) vs. GB: Had two sacks for the second straight week... Postseason: (1/13/08) vs. NYG: Totaled three solo tackles in NFC Divisional Playoff Game...2006: Moved from DE to LB before the season...Was tied for team lead in sacks and tackles for a loss before suffering a season-ending injury (11/12) @ AZ...(9/10) @ JAX: Recorded a season-high seven tackles...(10/1) vs. TEN: Finished with five tackles and a forced fumble...(10/8) @ PHI: Forced a fumble that was returned 69 yards for a touchdown...(10/15) vs. HOU: Had third career interception...(10/29) @ CAR: Tallied a season-high two sacks...Forced a fumble...2005: (10/16) vs. NYG: Sacked QB and recovered a fumble, returning it 37 yards to set up a field goal at the end of regulation...(10/30) vs. AZ: Finished with 1.5 sacks, his only multi-sack game of the season...(11/20) vs. DET: Forced a fumble on his seventh sack of the season...(11/24) vs. DEN: Recorded a sack for the fourth consecutive game...(12/4) @ NYG: Did not start, snapping a streak of 121 consecutive starts...2004: Finished the year with nine sacks and 12 passes defensed, second-most in the league...Led the team in sacks for the fourth straight season...(9/19) vs. CLE: Led the team with seven tackles and five quarterback pressures, including one that led to a safety...Also had a sack...(9/27) @ WAS: Registered two sacks...(10/10) vs. NYG: Tipped two passes along with his two sacks...(12/19) @ PHI: Blocked an extra point...Set up a touchdown with his sack and forced fumble in the second quarter...2003: Led the team with eight sacks, the most by a Cowboy since 1996...(12/21) vs. NYG: Tallied two sacks for first multi-sack game of the season... Postseason: (1/3/04) @ CAR: Had team's only sack in NFC Wild Card Game...2002: Finished with a career-high 87 tackles...His 7.5 sacks led Dallas...(9/15) vs. TEN: Finished the game with two sacks...(9/22) @ PHI: Recorded two sacks in back-to-back games, becoming the first Dallas player since 1996 to accomplish the feat...(9/29) @ STL: Ended a drive with his second career interception...Sacked Rams QB on third down late to force a long field goal...(11/24) vs. JAX: Had a season-high 10 tackles... Also added a sack...2001: Started all 16 regular season games...Led Dallas with six sacks, 26 quarterback pressures and four forced fumbles...His 83 tackles were the most among the team's defensive linemen...2000: Moved from left to right end before the season...(9/18) @ WAS: Recorded a sack on the game's final play to preserve a win on "Monday Night Football"...(10/29) vs. JAX: Blocked first field goal of his career (49-yarder)...1999: Led the team with 7.5 sacks despite playing just 13 games...(10/3) vs. AZ: Returned a fumble 98 yards, the longest return by a defensive lineman in team history...(9/20) vs. ATL: Returned an interception 87 yards for a touchdown...(12/12) vs. PHI: Fractured his tibia and fibula in the first quarter...1998: Became first Cowboy rookie to start a season opener at defensive end since Bob Lilly in 1961...Was the first Cowboy rookie to lead the team's defensive linemen in tackles...Finished rookie season with three sacks, 63 tackles and a forced fumble...Postseason: (1/2/99) vs. AZ: Made first career postseason start in NFC Wild Card Game...Selected by the Cowboys with the eighth overall pick in the first round of the 1998 NFL Draft.

COLLEGE: Left North Carolina as the school's all-time sack leader (32.5)...A three-time All-ACC selection...Was a finalist for the Lombardi Award as a senior...Posted 87 tackles, nine sacks and 32 pressures...As a junior, was named second team All-America by The Sporting News...Recorded 62 tackles and 12.5 sacks, the second-most sacks in a season in school history...Also recorded school-record 38 quarterback pressures...Named first team All-ACC as a sophomore...Communications major.

PERSONAL: Attended East Wake (Wendell, N.C.) High School where he was an all-state selection as a tight end and defensive end...Returned all five career interceptions for touchdowns...Voted Male High School Athlete of the Year by the Greensboro News as a senior.

YEAR	TEAM	GP	GS	SACKS	FF	FR	
1998	DAL	16	16	3.0	1	1	
1999	DAL	13	13	7.5	2	1	
2000	DAL	16	16	3.0	0	2	
2001	DAL	16	16	6.0	4	2	
2002	DAL	15	15	7.5	1	0	
2003	DAL	16	16	8.0	4	0	
2004	DAL	16	16	9.0	1	0	
2005	DAL	16	13	8.0	2	2	
2006	DAL	9	9	4.5	3	0	
2007	DAL	13	10	12.5	3	0	
2008	DAL	16	16	8.0	0	0	
NFL TOTA	ALS	162	156	77.0	21	8	

CAREER SINGLE GAME HIGHS

Tackles: 11 (9/24/00) vs. SF **Sacks**: 2.5 (12/14/08) vs. NYG

Passes Defensed: 3 (9/15/03) @ NYG

Interceptions: 1, four times, last (10/5/08) vs. CIN

(all with Dallas)



HIRAM EUGENE

31 s

BORN: 11/24/80 6-2 200 RAIDERS: 4 NFL: 4

COLLEGE: LOUISIANA TECH


Signed by the Raiders as a free agent in September, 2005.

PRO: Athletic performer and proven special teams contributor who emerged as a starter at safety in 2008...Also started five games in the defensive backfield in 2007...2008: Saw action in all 16 games...Started 10 games at FS...Collected 57 total tackles (46 solo)...Also contributed three passes defensed and one forced fumble...Had six tackles on special teams...(9/8) vs. DEN: Recorded one tackle and forced a fumble on special teams...(9/28) vs. SD: Collected a tackle on special teams...(10/12) @ NO: Tallied two special teams tackles...(10/19) vs. NYJ: Made first start at FS...Recorded four solo tackles...(10/26) @ BAL: Racked up seven total tackles (four)...(11/2) vs. ATL: Set a season high with nine total tackles (six)...(11/9) vs. CAR: Had one tackle and one pass defensed...(11/16) @ MIA: Made one solo tackle and had one assist...(11/23) @ DEN: Had two solo tackles...(11/30) vs. KC: Collected six total tackles...(12/4) @ SD: Tied a season high with nine total tackles and set one with eight solo stops...(12/14) vs. NE: Notched two special teams tackles...(12/21) vs. HOU: Had six solo tackles...(12/28) @ TB: Recorded two solo tackles and one assist...Had one pass defensed...2007: Played in 16 games and started five...Finished the season with 31 total tackles...(9/9) vs. DET: Played S and recorded two tackles...(9/23) vs. CLE: Saw time at S and on special teams... Assisted on one tackle and made a special teams tackle... (9/30) @ MIA: Recorded one special teams tackle...(11/4) vs. HOU: Recorded one special teams tackle...(11/11) vs. CHI: Made one special teams tackle...(11/18) @ MIN: Played at S and on special teams...Recorded three tackles and one assist...(11/25) @ KC: Started at S and had four solo tackles...(12/2) vs. DEN: Started at S and recorded three tackles and an assist...(12/9) @ GB: Started at S and had three solo tackles and three assists...(12/16) vs. IND: Played S and recorded one solo tackle and an assist...(12/23) @ JAX: Saw time at S...Had two solo tackles and an assist...(12/30) vs. SD: Started at S and assisted on one tackle...2006: Spent the majority of the season on the practice squad before being elevated to the active roster...(12/31) @ NYJ: Inactive...Played in NFL Europa in 2006 with the Berlin Thunder as defensive back and on special teams...2005: Assigned to practice squad after joining the Silver and Black following start of the regular season.

COLLEGE: Recorded 29 tackles with a sack in 12 games as a senior at Louisiana Tech... Played two years at Pearl River Community College...Named second team All-South Division of the Mississippi Junior Colleges in 2002...Helped lead Pearl River to the 2002 South Division Championship.

PERSONAL: Lettered three years at Jeanerette (La.) High School...Earned all-district and all-state honors in 1997 and 1999 at free safety and wide receiver...Was all-state in basketball and track and field (high jump and long jump) in 1999.

CAREER SINGLE GAME HIGHS Tackles: 9, twice, last (12/4/08) @ SD



JUSTIN FARGAS

BORN: 1/25/80 RAIDERS: 7 COLLEGE: USC

Raiders 3rd round pick in 2003.

25 RB

6-1 220 NFL: 7

PRO: Durable, slashing runner followed a breakout 2007 season by posting solid rushing numbers in 2008...Has played in 80 games with 28 starts through six seasons and has led the Raiders in rushing for three straight years...Has rushed for 2,878 yards and seven touchdowns in six seasons...Has also caught 60 passes for 410 yards...Eclipsed the 1,000 rushing yards plateau for the first time in his career with 1,009 in 2007...2008: Started 14 games, starting every game that he dressed for...Paced the team with 853 yards on 218 carries...Rushing total was the second highest of his career...Also caught 10 passes for 52 yards...Inactive due to injury from 9/21-9/28...(9/8) vs. DEN: Rushed for a team-high 97 yards on 18 carries...Broke a season-long 42-yard run in the fourth quarter...(9/14) @ KC: Had nine carries for 43 yards before leaving the game with a groin injury...(10/12) @ NO: Led team with 35 yards rushing on 10 carries...(10/19) vs. NYJ: Paced the Oakland ground attack with 74 yards on a season-high 28 carries...(10/26) @ BAL: Had 24 yards on 12 rushes...(11/2) vs. ATL: Rushed for 23 yards on six attempts...(11/9) vs. CAR: Had a teamhigh 22 carries for 89 yards...(11/16) @ MIA: Led team with 17 carries for 57 yards...(11/23) @ DEN: Posted first 100-yard rushing game of the season, leading team with 107 yards on 24 carries...Carried one time for a game-high 21 yards and rushed four times for 37 yards to help set up a fourth guarter touchdown run by RB Darren McFadden...(11/30) vs. KC: Rushed for 82 yards on 18 carries...Scored a touchdown on a 1-yard dive in the third quarter, marking his seventh career rushing touchdown...Had one reception for a 3-yard gain...(12/4) @ SD: Rushed 12 times for 50 yards...Caught two passes for nine yards...(12/14) vs. NE: Rushed for 70 yards on 15 carries...(12/21) vs. HOU: Had a gamehigh 22 carries for 93 yards...Gained 19 yards on three carries during a third guarter touchdown drive that gave the Raiders a 20-13 lead...Added one reception for four yards...(12/28) @ TB: Had six carries for 11 yards before leaving game with an injury...2007: Played in 14 games and started seven...Rushed for a career-high 1,009 yards and four touchdowns... Caught 23 passes for 188 yards before being placed on the inactive list and then Injured Reserve for the last two weeks of the season...Broke loose for a 48-yard run against Miami (9/30), his longest rush of the season...Finished the game against the Dolphins with 179 yards on 22 attempts, setting a career high for yards in a single game...(9/9) vs. DET: Carried the ball five times for 19 yards...His 11-yard run in the fourth quarter set the table for a 7-vard touchdown reception...(9/16) @ DEN: Carried the ball eight times for 13 yards...(9/23) vs. CLE: Carried the ball eight times for 50 yards and caught one pass for seven yards...

Had a 21-vard run on third-and-one to prolong an eventual eight-play, 93-vard touchdown drive...Carried the ball four times for 20 yards on a 15-play, 80-yard touchdown drive...(9/30) @ MIA: Carried the ball a game-high 22 times for 179 yards...His 48-yard run set up a 5yard touchdown run in the third quarter...Had eight carries for 79 yards on the team's final drive that took up 5:54 to seal the victory...(10/14) @ SD: Carried the ball two times for 10 yards...Had a 16-yard reception on third-and-14 to prolong the team's eventual 17-play, 60-yard touchdown drive...(10/21) vs. KC: Carried the ball once for one yard...Had three catches for 19 yards...(10/28) @ TEN: Had 12 carries for 61 yards...Caught three passes for 36 yards...(11/4) vs. HOU: Started at RB and carried 23 times for 104 yards...Had two receptions for 15 yards...Capped off a 14-play, 85-yard drive with a 1-yard touchdown run... Carried the ball seven times for 25 yards on that drive...(11/11) vs. CHI: Started at RB and carried the ball 23 times for 81 yards...Had five receptions for 23 yards...(11/18) @ MIN: Started at RB and ran 22 times for 60 yards...Caught three passes for 29 yards...(11/25) @ KC: Started at RB and had 22 carries for 139 yards...Caught two passes for 18 yards... Capped off a three-play, 77-yard drive with a 14-yard touchdown run that proved to be the difference...Gained three first downs on the Raiders final drive to preserve the victory...(12/2) vs. DEN: Started at RB and ran a career-high 33 times for 146 yards...Capped off a 10-play. 43-yard drive in the fourth quarter with a 5-yard touchdown run to seal the victory...Had eight carries for 43 yards on the team's 10-play, 83-yard opening touchdown drive...Caught two passes for 18 yards...(12/9) @ GB: Started at RB and ran 15 times for 57 yards...(12/16) vs. IND: Started at RB...Carried the ball 26 times for 89 yards...Caught one pass for seven yards...Carried the ball eight times for 38 yards on the team's 20-play, 99-yard touchdown drive...Carried the ball eight times for 28 yards on the team's 13-play, 60-yard touchdown drive which he capped off with a 2-yard touchdown run...2006: Played in 16 games with six starts...Led the Silver and Black in rushing attempts (178) and rushing yards (659)...(9/11) vs. SD: Carried five times for 35 vards...(9/17) @ BAL: Carried one time for one vard...(10/1) vs. CLE: Had three carries for 54 yards...(10/8) @ SF: Rushed eight times for 63 yards and one catch for five yards...(10/15) @ DEN: Carried three times for 11 yards...(10/22) vs. AZ: Rushed 23 times for 66 yards...(10/29) vs. PIT: Carried 18 times for 55 yards...(11/6) @ SEA: Carried one time for minus-2 yards...(11/12) vs. DEN: Carried eight times for minus-6 yards...(11/19) @ KC: Had 19 carries for 52 yards...(11/26) @ SD: Started at RB and carried 14 times for 32 yards...(12/3) vs. HOU: Started at RB, carrying the ball 14 times for 49 vards...Caught one pass for nine vards...(12/10) @ CIN: Started at RB and carried 13 times for 37 yards and made two catches for two yards...(12/17) vs. STL: Started at RB and carried 12 times for 43 yards and caught one pass for 10 yards...(12/23) vs. KC: Started at RB, ran 19 times for 90 yards and caught two passes for seven yards...(12/31) @ NYJ: Started at RB, carrying 17 times for 79 yards...Made three catches for nine yards...2005: Played in the final 14 games, seeing action as a reserve RB and on special teams...Rushed five times for 28 yards and caught one pass for nine yards...Recorded eight special teams tackles...(9/25) @ PHI: Saw first action of the season at RB and gained two yards on one carry...(10/2) vs. DAL: Played at RB and rushed once for two yards...(10/16) vs. SD: Played on special teams and registered one solo tackle...(10/30) @ TEN: Played on special teams and recorded one solo stop...(11/6) @ KC: Played on special teams and had two tackles...(12/4) @ SD: Had one special teams tackle...(12/18) vs. CLE: Made one tackle on special teams...(12/24) @ DEN: Played at RB and recorded a season-high 26 yards on two carries, with a long of 15 yards...Caught one pass for nine yards...Also had one tackle on special teams...(12/31) vs. NYG: Played at RB and tallied one solo tackle on special teams...2004: Saw action in 11 games at RB and on special teams...Rushed 35 times for 126 yards...Also caught 11 passes for 68 yards...Recorded four tackles on special teams...(9/12) @ PIT: Played at RB, rushing seven times for 17 yards and catching two passes for 19 yards...Also played on special teams...(9/26) vs. TB: Played at RB, rushing six times for 28 yards with a long of 15...(10/3) @ HOU: Played at RB, carrying the ball one time for three yards...(10/10) @ IND: Played at RB, carrying the ball one time for a 1-yard touchdown, the first of his career...(10/17) vs. DEN: Played on special teams...Inactive for next three games...(11/28) @ DEN: Played at RB, rushing three times for no gain...Caught four passes for 15 yards...(12/5) vs. KC: Played at RB, rushing two times for 14 yards with a long of 15...Caught three passes for 17 yards...(12/12) @ ATL: Had one carry for seven yards...(12/19) vs. TEN: Played at RB, rushing seven times for 17 yards with a long of five and caught one pass for 21 yards...(12/25) @ KC: Had six carries for a team-high 38 yards and caught one pass for a 4-vard loss...Also had one special teams tackle...(1/2/05) vs. JAX: Played at RB, rushing one time for one yard...Made two special teams tackles...2003: Played in 10 games with one start before suffering a knee injury...Ran the ball 40 times for 203 yards with a team-high 53-yard run vs. CIN (9/14)...Averaged 5.1 yards per carry, the highest average of any back with 20 or more carries...Caught two passes for two yards... Finished third on the team in kickoff returns with 16 for 315 yards (19.7 per return) with a long of 32...(9/7) @ TEN: Played in his first regular season game and carried the ball twice for six yards and caught one pass for six yards...Played on special teams...(9/14) vs. CIN: Played at RB, carrying the ball twice for 56 yards with a long of 53...Had one special teams tackle...(9/22) @ DEN: Played at RB, running the ball four times for nine yards with a long of four...Tied for a team-high two tackles on special teams...(9/28) SD: Had one carry for minus-2 yards...Returned five kickoffs for 83 yards with a long of 29...(10/5) @ CHI: Played on special teams, returning two kickoffs for 39 yards with a long of 22...(10/12) @ CLE: Made the first start of his career, running the ball six times for a team-high 33 yards with a long of 10...Made a team-high three stops on special teams...(10/20) vs. KC: Had three carries for three yards...Caught one pass for minus-4 yards...Also played on special teams...(11/2) @ DET: Played at RB, carrying the ball three times for 12 yards with a long of seven...Returned two kickoffs for 60 yards with a long of 32...(11/9) vs. NYJ: Ran the ball 16 times for 62 yards, both team highs, with a long of nine...Returned five kickoffs for 99 vards with a long of 26...(11/16) vs. MIN: Played at RB, running the ball three times for 24 yards with a long of 12...Returned one kickoff for 21 yards before being placed on Injured Reserve...Drafted by the Raiders in the third round (96th overall) of the 2003 NFL Draft.

COLLEGE: Played at the University of Michigan before transferring to Southern California for senior season...Gained 1,077 yards with eight touchdowns on 257 carries (4.2 avg.) in three years...All-Pac-10 Conference second team selection in 2002 for the Trojans and recipient of the team's Courage Award...Played in 12 games, starting vs. Oregon, Stanford, Arizona State and UCLA in his only year at Southern California...Caught eight passes for 101 yards (12.6) and returned seven kickoffs for 132 yards (18.9)...Carried 27 times for 139 yards and a 15-yard score, adding 25 yards on a kickoff return against Oregon and rushed nine times for 43 yards and a 7-yard touchdown vs. Stanford...Amassed 125 yards on 26 attempts, including a 3-yard score, a 22-yard kickoff return and two receptions for 48 yards against Arizona State...Earned Player of the Game honors as he carried 20 times for 123 yards, made four catches for 41 yards and returned a kickoff 26 yards against Notre Dame...Gained 122 yards on 20 attempts, including 4- and 50-yard touchdowns, adding nine yards on a reception and 33 yards on two kickoff returns against Iowa in Orange Bowl...Sat out 2001 at Southern California under NCAA transfer rules...Played in 11 games for Michigan in 2000...Moved from tailback to free safety for the final seven contests...Recorded 10 tackles (eight solos) with a forced fumble...Carried 18 times for 85 yards (4.7) and returned seven kickoffs for 124 yards (17.7)...Redshirted in 1999...Played in 10 games at Michigan as a freshman...Carried 77 times for 277 yards (3.6) and a touchdown...Returned 16 kickoffs for 311 yards (19.4) and had a 5-yard reception...Also made three solo tackles...Sociology major.

PERSONAL: Ran for 6,357 yards and 82 touchdowns on 668 carries (9.5), all school records, in his three-year (1995-97) career at Notre Dame High School in Sherman Oaks, Calif....As a senior, was regarded as the nation's top prep running back...Named Parade All-American, USA Today All-USA first team, All-California Interscholastic Federation Southern Section first team, All-CIF Division III Offensive Most Valuable Player, Los Angeles Times All-Valley MVP, Los Angeles Daily News All-Valley MVP and All-Mission League MVP...In 1997, rushed for 2,818 yards and 35 TDs on a school record 313 carries (9.0)...In one game, he ran for 404 yards with six scores... As a junior in 1996, he gained 2,970 yards (then the third-most in California history) with 38 TDs on 281 carries (10.6) while earning USA Today All-USA honorable mention. All-CIF Southern Section first team. All-CIF Division. III Offensive Co-MVP, Los Angeles Times All-Valley MVP, Los Angeles Daily News All-Valley MVP and All-Mission League MVP honors...Also caught 22 passes for 284 yards (12.9) with four scores in 1996...As a 1995 sophomore fullback, rushed for 569 yards and nine TDs on 74 carries (7.7)...Played defensive back all three years at Notre Dame...Also ran track, winning the state 100 meters crown in 1997 (his best in the 100 was 10.47)...Father, actor Antonio Fargas, has appeared in numerous television shows.

				RUSH	ING					REC	CEIVING	à	
YEAR	TEAM	GP	GS	ATT	YDS	AVG	LG	TD	NO	YDS	AVG	LG	TD
2003	OAK	10	1	40	203	5.1	53	0	2	2	1	6	0
2004	OAK	12	0	35	126	3.6	15	1	11	68	6.2	21	0
2005	OAK	14	0	5	28	5.6	15	0	1	9	9.0	9	0
2006	OAK	16	6	178	659	3.7	48	1	13	91	7.0	21	0
2007	OAK	14	7	222	1,009	4.5	48	4	23	188	8.2	17	0
2008	OAK	14	14	218	853	3.9	42	1	10	52	5.2	12	0
NFL TO	TALS	80	28	698	2,878	4.1	53	7	60	410	6.8	21	0

		:	2008 G <i>A</i>	AME-BY	-GAME	STATIST	ıcs			
		R	USHING	ì			F	RECEIVING	à	
OPPONENT	ATT	YDS	AVG	LG	TD	NO	YDS	AVG	LG	TD
9/8 vs. DEN	18	97	5.4	42	0	2	12	6.0	12	0
9/14 @ KC	9	43	4.8	11	0	-	-	-	-	-
9/21 @ BUF			Di	d Not P	lay					
9/28 vs. SD			Di	d Not P	lay					
10/12 @ NO	10	35	3.5	7	0	-	-	-	-	-
10/19 vs. NYJ	28	74	2.6	16	0	2	7	3.5	4	0
10/26 @ BAL	11	22	2.0	8	0	-	-	-	-	-
11/2 vs. ATL	6	23	3.8	13	0	-	-	-	-	-
11/9 vs. CAR	22	89	4.0	17	0	1	9	9.0	9	0
11/16 @ MIA	17	57	3.4	15	0	-	-	-	-	-
11/23 @ DEN	24	107	4.5	21	0	1	8	8.0	8	0
11/30 vs. KC	18	82	4.6	15	1	1	3	3.0	3	0
12/4 @ SD	12	50	4.2	8	0	2	9	4.5	8	0
12/14 vs. NE	15	70	4.7	13	0	-	-	-	-	-
12/21 vs. HOU	22	93	4.2	13	0	1	4	4.0	4	0
12/28 @ TB	6	11	1.8	5	0	-	-	-	-	-
TOTAL	218	853	3.9	42	1	10	52	5.2	12	0

CAREER SINGLE GAME HIGHS

Rushing Attempts: 33 (12/2/07) vs. DEN **Rushing Yards:** 179 (9/30/07) @ MIA

Rushing Touchdowns: 1, seven times, last (11/30/08) vs. KC

Longest Rush: 53 (9/14/03) vs. CIN Receptions: 5 (11/11/07) vs. CHI Receiving Yards: 36 (10/28/07) @ TEN

Longest Reception: 21, twice, last (11/12/06) vs. DEN



JOHN PAUL FOSCHI

47 TE

BORN: 5/19/82 6-3 265 RAIDERS: 3 NFL: 4

RAIDERS: 3 NFL: 4
COLLEGE: GEORGIA TECH

Raiders, 2005-06; Kansas City, 2008.

Re-signed by the Raiders as a free agent in May, 2009.

PRO: Returned to Raiders as a free agent this past May...Has ability to contribute at tight end, fullback and special teams...2008: Saw action in seven games with the Kansas City

Chiefs...Recorded one tackle on special teams...2007: Did not play...2006: Appeared in one game for the Raiders...Inactive for two games before being released on 10/7...(10/1) vs. CLE: Played on special teams...2005: Played in 10 games with five starts at fullback... Caught six passes for 37 yards (6.2 avg.) and had a special teams tackle...(9/8) @ NE: Made NFL debut...Played TE, FB and contributed on special teams...(9/18) vs. KC: Played at FB...(10/23) vs. BUF: Made his first career start at FB...Caught two passes for 11 yards... Also had a tackle on special teams...(10/30) @ TEN: Started at FB...Caught two passes for 14 yards...(11/6) @ KC: Had one reception for one yard...(11/20) @ WAS: Started at FB...(12/24) @ DEN: Started at FB...Caught one pass for 11 yards...(12/31) vs. NYG: Started at FB...2004: Signed to Raiders practice squad on 11/15...In training camp with the New York Jets before being released prio to the regular season...Originally signed by the Jets as an undrafted rookie free agent.

COLLEGE: Started 21 of 44 games at Georgia Tech...Recorded 41 receptions for 377 yards and four touchdowns...Honorable Mention All-ACC selection as Tech's starting TE following his senior year in 2003...Finished as Georgia Tech's third-leading receiver that season with 24 catches for 174 yards and two touchdowns...Caught nine passes for 75 yards and two touchdowns as a junior...On ACC Academic Honor Roll for 2002-03...Caught four passes for 58 yards (14.5) as a freshman...Building Construction major.

PERSONAL: Attended Chaminade (Glen Head, N.Y.) High School...Four-year letterwinner in football and basketball...Named an All-American by PrepStar and SuperPrep...Caught 18 passes for 250 yards and two touchdowns as a senior, adding 45 tackles and 12 sacks on defense...Selected to Governor's Bowl All-Star Team (New York vs. New Jersey) following his prep career...Also earned first team All-Catholic League honors in basketball...Added 22 receptions for 330 yards and three scores as a junior and helped lead Chaminade to the New York Catholic High School title...Member of the National Honor Society.

CAREER SINGLE GAME HIGHS

Receptions: 2, twice, last (10/30/05) @ TEN Receiving Yards: 14 (10/30/05) @ TEN Longest Reception: 11 (12/24/05) @ DEN



WILL FRANKLIN

17 WR

210

BORN: 10/13/85 6-0 RAIDERS: 1 NFL: 2

COLLEGE: MISSOURI

COLLEGE: MISSO

Kansas City, 2008. Claimed by the Raiders via waivers in May, 2009.

PRO: Receiver with speed claimed off waivers by Raiders after being released by the Detroit Lions...2008: Saw action in 13 games with one start for the Kansas City Chiefs...Had seven receptions for 83 yards, averaging 11.9 yards per catch...(9/21) @ ATL: Made NFL debut...(9/28) vs. DEN: Made first career reception for eight yards...(11/16) vs. NO: Hauled in a season-high 42-yard reception...(11/23) vs. BUF: Had one reception for five yards...(11/30) @ OAK: Caught one pass for four yards...(12/14) vs. SD: Made first career start...Had a season-high three receptions for 24 yards...Selected in fourth round (105th overall) of the 2008 NFL Draft by Kansas City.

COLLEGE: Caught 143 passes for 2,125 yards (14.9 avg.) and 13 touchdowns at Missouri... Also had nine carries for 11 yards and one punt return...Tied for fourth in school history with 143 receptions and 2,125 yards...Started all 14 games as a senior...Caught 49 passes for 709 yards (14.5) with four touchdowns...Named honorable mention All-Big 12...Recorded eight catches for 105 yards and two touchdowns against Mississippi...Produced five catches for 77 yards in the Cotton Bowl against Arkansas...Started 11 games as a junior...Had 48

receptions for a career-high 829 yards (17.3) and three touchdowns...Named honorable mention All-Big 12...His 829 receiving yards tied for the seventh-highest single-season total in Missouri history...Appeared in 12 games as a sophomore, starting 11...Finished fourth on the team with 40 catches for 413 yards (10.3) and two touchdowns...Also had eight carries for 17 yards...Tallied nine receptions for 94 yards against Nebraska...Played in 11 games as a freshman, catching six passes for 174 yards (29.0) and a touchdown.

PERSONAL: A prep standout at Vashon (St. Louis, Mo.) High School...Earned all-state, all-metro and all-league honors as a senior...Caught 37 passes for 907 yards with 17 touchdowns...Had 367 receiving yards as a sophomore at Beaumont (St. Louis, Mo.) High School...Also scored nine touchdowns and recorded four interceptions to earn all-league accolades...Also played basketball.

			REC	EIVING	ì			
YEAR	TEAM	GP	GS	NO	YDS	AVG	LG	TD
2008	KC	13	1	7	83	11.9	42	0
NFL TO	TALS	13	1	7	83	11.9	42	0

CAREER SINGLE GAME HIGHS Receptions: 3 (12/14/08) vs. SD Receiving Yards: 42 (11/16/08) vs. NO Longest Reception: 42 (11/16/08) vs. NO



CHARLIE FRYE

6-4 220

BORN: 8/28/81 RAIDERS: 1 NFL: 5 COLLEGE: AKRON

Cleveland, 2005-07: Seattle, 2007-08.

Signed by the Raiders as a free agent in June, 2009.

PRO: Veteran quarterback entering fifth NFL season, first with the Raiders...Has seen action in 23 league games with 20 starts...Completed 366 of 590 attempts for 3.573 yards and 16 touchdowns...Started 13 games with the Cleveland Browns in 2006...2008: Saw action in two games (one start) for the Seattle Seahawks...Completed 12 of 23 attempts for 83 yards and two touchdowns...(10/12) vs. GB: Made first start as a Seahawk...Threw for 84 yards on 12 of 23 passing with two touchdowns...Also rushed for 30 yards on two attempts including a career-long 27-yard run...(12/14) @ STL: Saw action as a reserve...2007: Acquired by Seattle in a trade with the Cleveland Browns following Week 1 of the regular season...Inactive as third QB in 15 games...(9/9) vs. PIT: Started the season opener for the Browns...Completed 4 of 10 attempts for 34 yards...2006: Started 13 games and completed 252 of 393 passes for 2,454 yards and 10 touchdowns...Posted a 72.0 quarterback rating and a 64.1 completion percentage, the second-highest percentage in franchise history...(9/10) vs. NO: Started season opener and was 16 of 27 passing for 132 yards and one touchdown...Also rushed for 44 yards and a touchdown on six carries...(9/17) @ CIN: Completed 20 of 33 attempts for 244 yards...Rushed four times for 10 yards and a touchdown...(9/24) vs. BAL: Completed 21 of 33 passes for a career-high 298 yards and a touchdown...Rushed for six yards and a touchdown on two carries...(10/1) @ OAK: Established a career high with three touchdown passes...Threw for 192 yards on 22 of 32 passing...(10/8) @ CAR: Completed 26 of 43 attempts for 173 yards...(10/22) vs. DEN: Completed 19 of 33 passes for 149 yards and a touchdown...(11/29) vs. NYJ: Threw for 141 yards and a touchdown on 15 of 22 passing...(11/5) @ SD: Attempted a career-high 44 passes, completing 26 for 241 yards and a touchdown...(11/12) @ ATL: Was 16 of 22 passing for 165 yards and a touchdown...(11/19) vs. PIT: Completed 17 of 27 passes for 224 yards...Rushed five times

for 27 yards...(11/26) vs. CIN: Threw for 186 yards on 18 of 29 passing...(12/3) vs. KC: Completed 11 of 13 passes for 122 yards and a touchdown...(12/31) @ HOU: Threw for 187 yards on 25 of 35 passing...Also rushed for 36 yards on five carries...**2005**: Saw action in seven contests, starting the season's final five games...Was 98 of 164 passing for 1,002 yards and four touchdowns...Posted a 72.8 quarterback rating...Named Diet Pepsi Rookie of the Week three times — (12/4) vs. JAX, (12/18) @ OAK and (1/1/06) vs. BAL...(11/20) vs. MIA: Made NFL debut...Completed 6 of 11 passes for 58 yards...(11/27) @ MIN: Attempted one pass...(12/4) vs. JAX: Made first career start...Established a franchise single-game rookie record with a 136.7 quarterback rating...Was 13 of 20 passing for 226 yards and two touchdowns...(12/11) @ CIN: Passed for 138 yards and a touchdown...Completed 16 of 24 passes...(12/18) @ OAK: Completed 21 of 32 passes for 198 yards...(12/24) vs. PIT: Was 20 of 39 passing for 183 yards...(1/1/06) vs. BAL: Threw for 199 yards and a touchdown on 22 of 37 passing...Originally selected in the third round (67th overall) by Cleveland in the 2005 NFL Draft.

COLLEGE: Finished collegiate career at Akron with 54 school passing and offensive records...Played in 46 games and completed 63.6 percent of his passes for 11,049 yards and 64 touchdowns...Only third QB in Mid-American Conference history to throw for at least 2,000 yards in four consecutive seasons...His 11,049 yards passing ranks third in conference annals...His 11,478 yards of total offense ranks second on the MAC career record list and 10th in NCAA history...In 2004, named an All-Mid American Conference first team choice and recipient of the MAC's Verne Smith Leadership Award, given to the top player in the conference as a senior...Completed 220 of 346 passes for 2,623 yards and 18 TDs...As a junior in 2003, ranked fifth in the country in total offense (319.8 ypg) and 10th in passing.

						PASSI	NG						
YEAR	TEAM	GP	GS	ATT	CMP	PCT	YD	s '	YDS/ATT	TD	INT	LG	RATING
2005	CLE	7	5	164	98	59.8	1,00)2	6.1	4	5	45	72.8
2006	CLE	13	13	393	252	64.1	2,45	54	6.2	10	17	75	72.0
2007	CLE/SEA	1	1	10	4	40.0	3	34	3.4	0	1	15	10.0
2008	SEA	2	1	23	12	52.2	8	33	3.6	2	2	19	53.4
NFL TO	TALS	23	20	590	366	62.0	3,57	73	6.1	16	25	75	70.4
					F	RUSHI	NG						
	YEAR	TEAN	Л	GP	GS	Α	TT	YDS	S AVG	ı	LG	TI	כ
	2005	CLE		7	5		18	60	3.3		12		1
	2006	CLE		13	13		47	215	5 4.6		17		3
	2007	CLE/	SEA	1	1		1	•	1 1.0		1		0
	2008	SEA		2	1		2	30	0 15.0		27		0
	NFL TOTA	ALS		23	20		68	306	6 4.5		27		4

CAREER SINGLE GAME HIGHS

Passing Attempts: 44 (11/5/06) @ SD*

Passing Completions: 26, twice, last (11/5/06) @ SD*

Passing Yards: 298 (9/24/06) vs. BAL*
Passing Touchdowns: 3 (10/1/06) @ OAK*
Longest Completion: 75 (9/17/06) @ CIN*
Rushing Attempts: 6, twice, last (9/10/06) vs. NO*

Rushing Yards: 44 (9/10/06) vs. NO* Longest Rush: 27 (10/12/08) vs. GB**

* — with Cleveland

** — with Seattle



ROBERT GALLERY

6-7 325

BORN: 7/26/80 RAIDERS: 6

NFL: 6

COLLEGE: IOWA

Raiders 1st round pick in 2004.

PRO: Productive offensive lineman who has started 73 of 74 games in five seasons...2008: Started 16 games at left guard for the second straight season...Part of a unit that helped the Raiders rank 10th in the NFL in rushing with 124.2 yards per game and 4.3 yards per attempt...Helped pave the way for three different running backs that rushed for more than 400 yards...(9/8) vs. DEN: Helped Raiders rush for 150 yards on the ground...(9/14) @ KC: Paved the way for Raiders running backs to rush for 300 yards, the most by a Raider team since 1987...Helped block for RB Darren McFadden, who gained 164 rushing yards...Part of an offensive line that didn't allow a sack...(9/21) @ BUF: Cleared a path for QB JaMarcus Russell's first career rushing touchdown on a 1-yard dive in the third quarter...(9/28) vs. SD: Provided pass protection for Russell, who completed 22 of 37 pass attempts for a careerhigh 277 yards and a touchdown...(10/12) @ NO: Started at G...(10/19) vs. NYJ: Blocked for a Raider offense that accumulated 153 yards on the ground...Also blocked for a six-play, 42-yard drive that set up game-winning field goal in overtime...(10/26) @ BAL: Started at G...(11/2) vs. ATL: Started at G...(11/9) vs. CAR: Helped Raiders rush for 147 yards, including an 89-yard effort from RB Justin Fargas...(11/16) @ MIA: Started at G...(11/23) @ DEN: Blocked for Raiders rushing attack that gained 158 yards...Helped Fargas post his first 100-yard rushing game of the season (107)...Part of an offensive line that didn't allow a sack...(11/30) vs. KC: Started on an offensive line that didn't allow a sack for the second straight week and the third time in 2008...Helped the Raiders rush for 139 vards... Helped clear the way on a 1-yard touchdown run by Fargas in the third quarter...(12/4) @ SD: Started at G...(12/14) vs. NE: Blocked on a line that enabled McFadden and Fargas to combine for 116 yards rushing...(12/21) vs. HOU: Part of an outstanding all-around effort on offense...Raider running backs combined for 139 rushing yards...Part of a unit that allowed just one sack and enabled Russell to complete 18 of 25 pass attempts for 236 yards and two touchdowns...(12/28) @ TB: Started on an offensive line that helped the Raiders rush for 192 yards, the second-highest total of the season...Helped RB Michael Bush rush for a career-high 177 yards...Helped limit the Buccaneer defense to just one sack...2007: Started 16 games at left guard...Contributed to an offensive line that ranked sixth in the NFL in total rushing yards with 2,086...Helped pave the way for Fargas to gain 1,009 yards rushing...(9/9) vs. DET: Helped block for three Raider touchdown drives including a sixplay, 62-yard drive and an eight-play, 70-yard drive...Created a hole up the middle for RB LaMont Jordan's 12-yard touchdown run in the third quarter...(9/16) @ DEN: Blocked for the team's seven-play, 65-yard drive that culminated in a 46-yard touchdown by WR Jerry Porter...Pushed the defensive line back that allowed Raiders to convert a key fourth-and-one on that drive...(9/23) vs. CLE: Blocked for an eight-play, 93-yard touchdown drive and a 15play, 80-yard touchdown drive...Held the line to allow a 41-yard touchdown pass from QB Josh McCown to WR Ronald Curry...Created a hole up the middle for Jordan's 1-yard touchdown run...(9/30) @ MIA: A crucial part of the offensive line that allowed just one sack and blocked for five Raider touchdown drives...Led the way for the team's 299 rushing yards and QB Daunte Culpepper's three rushing touchdowns...(10/14) @ SD: Blocked for a 17-play, 60-yard fourth quarter touchdown drive...(10/21) vs. KC: Held the line to give Culpepper time to hit Porter on a 59-yard pass as part of a two-play, 80-yard touchdown drive...(11/4) vs. HOU: Blocked for a 14-play, 85-yard touchdown drive...Created a hole up the middle for Fargas' 1-yard touchdown plunge...Gave McCown time to hit WR Tim Dwight for a 28-yard touchdown late in the fourth quarter...(11/18) @ MIN: Blocked for a five-play, 67-yard drive that was capped off by TE John Madsen's touchdown reception...(11/25) @ KC: Blocked for an eight-play, 65-yard touchdown drive...Created a hole up the middle for Fargas' eventual

game-winning 14-yard touchdown run to cap off a three-play, 77-yard drive...(12/2) vs. DEN: Blocked for four Raider touchdown drives — including the team's 10-play, 83-yard opening drive...Part of an offensive line that allowed no sacks...(12/9) @ GB: Blocked for a four-play, 67-yard touchdown drive that was capped off by a touchdown reception...Part of an offensive line that allowed no sacks...(12/16) vs. IND: Blocked for a 20-play, 99-yard touchdown drive and a 13-play, 60-yard touchdown drive...Helped create a hole on the right side for Fargas' 2-yard touchdown run...Part of an offensive line that allowed no sacks...(12/23) @ JAX: Helped lead the way for RB Dominic Rhodes to rush for 115 vards...(12/30) vs. SD: Helped lead the way for Rhodes to run for 122 yards...2006: Changed positions from RT to LT...Started at LT in 10 games while battling injuries...Was inactive on (9/17) @ BAL, (11/12) vs. DEN, (11/26) @ SD, (12/3) vs. HOU, (12/7) @ CIN and (12/14) vs. STL...(10/1) vs. CLE: Started at LT, helping the team accumulate 194 yards rushing...(10/8) @ SF: Contributed to an offense that gained 370 yards...(10/15) @ DEN: Helped QB Andrew Walter throw for 189 vards...(10/22) vs. AZ: Contributed to offensive line that helped produce 395 total yards of offense...(11/6) @ SEA: Started at LT, helped Walter throw for 166 yards...(11/19) @ KC: Started at LT, contributed to a 57 percent third down conversion percentage...(12/23) vs. KC: Part of an offensive line that helped produce 307 total offensive yards...2005: Started 15 games at RT...Part of an offensive line that helped produce a 3,500-yard passer, a 1,000yard receiver and a 1,000-yard rusher...Also played on the kick protection unit on special teams...(9/8) @ NE: Helped the team gain more than 350 yards of total offense...(9/18) vs. KC: Started at RT as part of an offensive line that allowed the team to amass more than 300 yards of total offense...(9/25) @ PHI: Part of an offensive line that allowed QB Kerry Collins to throw for more than 300 yards and two touchdowns...(10/2) vs. DAL: Aided an offensive line that allowed Jordan to rush for 126 yards...(10/16) vs. SD: Part of an offensive line that allowed the team to tally more than 300 yards of total offense...(10/23) vs. BUF: Aided an offensive line that allowed Jordan to rush for 122 yards and three touchdowns...(10/30) @ TEN: Helped the offense generate more than 300 total yards...(11/13) vs. DEN: Aided an offensive line that allowed Collins to throw for more than 300 yards and two touchdowns...(12/18) vs. CLE: Helped pave the way for Jordan to rush for a career-high 132 yards...(12/31) vs. NYG: Sat out after suffering an injury the previous week...2004: Played in every game and started the last 15 at RT...Protected QBs Rich Gannon and Collins, who combined to throw for more than 4,000 yards...Part of an offensive line that surrendered the fifth-fewest sacks (30) in the NFL...Played on the kick protection unit on special teams...(9/12) @ PIT: Made his professional debut on the offensive line at both RT and LG, helping Gannon pass for 305 yards...(9/19) vs. BUF: Made his first career start at RT...(10/3) @ HOU: Started at RT, helping RB Amos Zereoue rush for 117 yards on just 14 carries...(10/24) vs. NO: Gave Collins time to throw for 350 yards...(11/28) @ DEN: Helped Collins pass for more than 330 yards...(12/5) vs. KC: Helped Collins throw for more than 340 yards...(12/12) @ ATL: Helped the team rush for more than 130 yards...(12/19) vs. TEN: Helped Collins throw for over 370 yards and five touchdowns...(1/2/05) vs. JAX: Helped RB Zack Crockett rush for more than 130 yards...Selected by the Raiders with the second overall pick in the first round of the 2004 NFL Draft.

COLLEGE: Outland Trophy winner in 2003 as the nation's best interior lineman...Unanimous All-America first team selection was rated the best prospect for the 2004 NFL Draft and received the highest rating of any offensive lineman (perfect 9.0 score), since Southern California's Tony Boselli (8.8) in 1995, by The NFL Draft Report...The Big Ten's Offensive Lineman of the Year...Did not allow a sack in his last 36 college games...Team captain who also excelled in the team's weight room, winning Iron Hawk Award honors in 2003, along with earning the Hayden Fry "Extra Heartbeat" Award...Named to the Big Ten's Academic All-Conference squad as a senior...Against Michigan State, made one of his best plays of the game, a touchdown-saving tackle following an lowa fumble...Helped lowa offense rush for 212 yards and gain 386 yards in total offense in a win over Penn State...In a win over Illinois, he helped the lowa offense gain a season-best 505 yards, including 244 rushing yards and 261 passing yards...In the Outback Bowl win over Florida, helped offense rush for 238 yards and gain 408 yards total offense... As a junior in 2002, he was a member of an lowa offense that set season records for total points (484), scoring average (37.2) and touchdowns (60)... Part of Iowa offense that totaled 593 yards total offense, including 376 net rushing yards and 217 passing yards, in win over Akron...Played every offensive down in a win at Miami, as

lowa rushed for 188 yards and had 256 yards passing...Played every offensive down in a win at Penn State as lowa scored 42 points and gained 470 yards total offense...Opened at left tackle vs. USC in Orange Bowl...As sophomore in 2001, was key member of offensive line as lowa led the Big Ten Conference in scoring with an average of 32.6 points per game...lowa's offense averaged 393.5 yards per game, including 175.3 yards rushing and 218.2 yards passing...Helped pave the way for a 1,000-yard rusher for the second straight season...As redshirt freshman in 2000, had three catches for 52 yards as starting tight end before moving to tackle before first Big Ten game at Indiana...Started final six games of the season at right tackle...Elementary Education major.

PERSONAL: Attended East Buchanan (Winthrop, Iowa) High School...Three-year starter at tight end with 33 catches for 604 yards and three touchdowns, adding totals of 86 solo tackles and 90 assists, with three recovered fumbles and two interceptions as an outside line-backer during his career...Caught 11 passes for 207 yards and posted 76 tackles and two interceptions during his senior season...Also handled punting and kickoff duties...Helped the team compile a three-year record of 24-8, including a 19-2 mark in district play...Lettered in basketball and track...Placed second in the high jump (6-foot-5) at the Class 1A state meet as a junior...Named to the Des Moines Register Class 1A All-State first team, adding all-conference first team honors as a junior and senior after earning honorable mention recognition as a sophomore...Honor roll student...Named to the academic all-state football team and was a member of the National Honor Society and senior class president...Brother, Nick, was an All-Big Ten Conference punter for the Hawkeyes from 1993-96, and a younger brother, John, was a teammate and reserve punter at lowa...Sister, Julie, competed on lowa's track team.



JEFF GARCIA

BORN: 2/24/70

6-1 205

RAIDERS: 1 NFL: 11
COLLEGE: SAN JOSE STATE

Calgary (CFL), 1994-98; San Francisco, 1999-03; Cleveland, 2004; Detroit, 2005; Philadelphia, 2006; Tampa Bay, 2007-08. Signed by the Raiders as a free agent in April, 2009.

PRO: Veteran guarterback who has been selected to four Pro Bowls during 10-year NFL career...Went to three consecutive Pro Bowls from 2000-02 with the San Francisco 49ers and in 2007 as a member of the Tampa Bay Buccaneers...Spent one season each with the Cleveland Browns (2004). Detroit Lions (2005) and Philadelphia Eagles (2006)...Played five seasons in the Canadian Football League, highlighted by a 1998 Grey Cup Championship with the Calgary Stampeders...Has passed for 300 or more yards in 20 career regular season games, including two 400-plus yard performances...Became the first quarterback in the Super Bowl Era (since 1966) to start a playoff game for a division winner for three different franchises, helping lead the 49ers to a pair of playoff berths (2001 and 2002), while also leading the Eagles to a playoff appearance in 2006 and guiding the Buccaneers to the 2007 NFC South title...Played in 124 regular season games with 116 starts... Has also started all six postseason contests he has appeared in...Completed 2,264 of 3,676 attempts for 25,537 yards, 161 touchdowns and 83 interceptions for a passer rating of 87.5...Also rushed 465 times for 2,142 rushing yards and 26 touchdowns...Only the third active quarterback to rush for 2,000 yards and complete 2,000 passes in their career...2008: Played in 12 games with 11 starts for Tampa Bay...Ranked ninth in the NFL with a 64.9 completion percentage, which is No. 2 in Buccaneer history...Ranked ninth in the NFL with a quarterback rating of 90.2...Became first quarterback in franchise history to post a guarterback rating over 90.0 in two seasons (94.6 in 2007 and 90.2 in 2008)... Completed 244 of 376 attempts for 2,712 yards, 12 touchdowns, six interceptions and a quarterback rating of 90.2...Also had 35 carries for 148 yards and one touchdown...Inactive as third QB from 9/14-9/28...(9/7) @ NO: Started at QB...Completed 24 of 41 attempts for 221 yards, one touchdown and one interception...Completed passes to seven different receivers...(10/5) @ DEN: Appeared in relief due to injury and completed 13 of 17 attempts for 93 vards, one touchdown and one interception...Also had one carry for six yards, giving him 2,001 career rushing yards...Became just the third active quarterback to rush for 2,000 yards and complete 2,000 passes in their career...(10/12) vs. CAR: Started at QB...Completed 15 of 20 attempts for 173 yards, one touchdown and a quarterback rating of 117.3...Also had three carries for six yards...(10/19) vs. SEA: Completed 27 of 36 attempts for 310 yards, one touchdown and a quarterback rating of 109.7...Also had two carries for eight yards...(10/26) @ DAL: Completed 27 of 43 attempts for 227 yards...Also had two carries for seven yards...(11/2) @ KC: Started at QB and completed 31 of 43 attempts for 339 yards, one touchdown and one interception...Capped off the largest comeback in franchise history with a 24-yard game-tying touchdown pass with 19 seconds remaining and connected on the ensuing two-point conversion to send the game into overtime...(11/16) vs. MIN: Started and completed 23 of 30 attempts for 255 yards and a rating of 101.4...Also rushed for 21 yards on six carries...(11/23) @ DET: Started at QB and completed 13 of 18 attempts for 165 yards, two touchdowns and a quarterback rating of 137.5...Tied for the second-largest comeback in franchise history after trailing 17-0 in the first guarter...(11/30) vs. NO: Started and completed nine of 23 attempts for 119 yards, including a 39-yard touchdown pass...Rushed for a season-high 42 yards on seven carries...(12/8) @ CAR: Completed 24 of 38 attempts for 321 yards, two touchdowns and a quarterback rating of 107.5...Also had two carries for six yards...Marked his third 300-yard passing game of the season and 20th of his career...(12/14) @ ATL: Inactive due to injury...(12/21) vs. SD: Started and completed 21 of 34 attempts for 232 yards and one touchdown...Also had a team-high 45 yards rushing on six carries and one touchdown...(12/28) vs. OAK: Completed 17 of 33 attempts for 257 yards and one touchdown...Also had three carries for 10 yards...2007: Named to fourth Pro Bowl in first season with Tampa Bay...Started 13 regular season games and one playoff game...Finished the season with 209 completions on 327 attempts for 2,440 yards, 13 touchdowns and four interceptions for a 94.6 rating...Set a team record for the lowest interception percentage in a single season with 1,2...Broke a franchise record with 197 consecutive attempts without an interception...His 94.6 rating ranked third in the NFC and seventh in the NFL...Also rushed 35 times for 116 yards and one touchdown...Inactive 12/2, 12/9 and 12/30...(9/9) @ SEA: Started at QB, his 100th career game... Completed 19 of 27 passes for 201 yards...(9/16) vs. NO: Completed 10 of 16 passes for 243 yards and two touchdowns...Also rushed twice for six yards...Set single-game record for Buccaneers with 15.2 yards per pass attempt...(9/23) vs. STL: Started at QB, competing 14 of 22 passes for 151 yards...Also rushed three times...(9/30) @ CAR: Completed 15 of 25 passes for 176 yards...Also rushed four times for 10 yards and one touchdown...(10/7) @ IND: Completed 18 of 23 passes for 143 yards and two touchdowns...Also rushed once for seven yards...(10/14) vs. TEN: Completed 20 of 31 passes for a season-high 274 yards and one touchdown...(10/21) @ DET: Completed a career-high 37 of 45 passes for 316 yards and two touchdowns...Also rushed six times for 10 yards...37 completions represented the secondmost in Tampa Bay history and his 18 consecutive completions set a franchise single-game record...Completion percentage of 82.2 was fifth-best in a single game in team history...(11/4) vs. AZ: Completed 18 of 28 passes for 196 yards and one touchdown...(11/18) @ ATL: Completed 10 of 20 passes for 159 yards and two touchdowns...(11/25) vs. WAS: Started at QB but injured his back and left the game on the third play from scrimmage...Returned in the fourth quarter, completing two of four passes for nine yards...(12/16) vs. ATL: Returned to starting lineup and completed 15 of 25 passes for 109 yards with one touchdown...(12/23) @ SF: Completed 12 of 20 passes for 196 yards and one touchdown...Postseason: (1/6) vs. NYG: Started at QB in NFC Wild Card Game and completed 23 of 39 passes for 207 yards with one touchdown...Added one rush for two yards...2006: Played in eight games with six starts for Philadelphia...Completed 116 of 188 attempts for 1,309 yards, 10 touchdowns and two interceptions for a passer rating of 95.8...(11/19) vs. TEN: Took over quarterbacking duties in the second quarter after Donovan McNabb was injured...Completed 26 of 48 attempts for 189 yards and one touchdown...(11/26) @ IND: Made first start as an Eagle...Completed 19 of 23 passes for 140 yards and two touchdowns for a passer rating of 121.0...Had a career-best 82.6 completion percentage...(12/4) vs. CAR: Threw for 312 yards and three touchdowns on 21 of 39 passing for a passer rating of 105.9...Marked the first time he threw for more than 300 yards since 2004 ...(12/10) @ WAS: Completed 15 of 24 passes for 164 yards and two touchdowns...Had a 115.1 passer rating, becoming the first franchise QB to have a 100-plus passer rating in first three starts with the club...(12/17) @ NYG: Completed 19 of 28 attempts for 237 yards and one touchdown...(12/25) @ DAL: Completed 15 of 23 attempts for 238 yards, one

touchdown and one interception for a passer rating of 95.9... Earned the FedEx Air Player of the Week Award...Also rushed for a season-high 43 yards...Postseason: (1/7) vs. NYG: Started at QB, leading team to a 23-20 win in NFC Wild Card Game...Completed 17 of 31 passes for 153 yards and one touchdown...Led the Eagles on a 10-play, 46-yard scoring drive that ended with a game-winning 38-yard field goal as time expired...(1/13) @ NO: Completed 15 of 30 pass attempts for 240 yards and one touchdown in NFC Divisional Playoff game...Completed a 75-yard touchdown pass in the second quarter, which marked the longest pass play in Eagles playoff history...Became the second quarterback in NFL history with postseason touchdown passes of 75 yards or more with two different teams, also connecting on a 76yarder against the Giants in the 2002 playoffs...QB Daryle Lamonica had a 93-yarder while with the Bills in 1963 and an 82-yarder to Rod Sherman with the Raiders in 1970...Only two other quarterbacks — John Elway and Terry Bradshaw — have thrown two career playoff touchdown passes of 75 yards or more...2005: Played in six games, five starts, for Detroit... Completed 102 of 173 attempts for 937 yards, three touchdowns and six interceptions for a passer rating of 65.1...Also rushed 17 times for 51 yards and one touchdown...Missed first five games due to a leg injury suffered in preseason finale... Inactive from 11/6-11/20 and 12/24-1/1...(10/23) @ CLE: Returned from injury to make first start of the season...Scored first touchdown as a Lion on a 1-yard scramble...Passed for 210 yards on 22 for 34 attempts...(10/30) vs. CHI: Completed a season-high 23 passes on 35 attempts for 197 yards...(11/24) vs. ATL: Saw action as a reserve...Completed 14 of 24 attempts for 154 yards and a touchdown...(12/4) vs. MIN: Returned to starting lineup...Was 17 for 35 passing for 126 yards...(12/11) @ GB: Completed 13 of 24 attempts for 112 yards and a touchdown...(12/18) vs. CIN: Passed for 138 yards and a touchdown on 13 completions...2004: Played in 11 games with 10 starts for Cleveland...Completed 144 of 252 pass attempts for 1,731 yards, 10 touchdowns and nine interceptions for a passer rating of 76.7...(9/12) vs. BAL: Led the Browns to an opening day win, passing for 180 yards — including a 46-yard touchdown pass...Also rushed for a 3-yard touchdown...(10/3) vs. WAS: Completed 14 of 21 attempts for 195 yards and a touchdown for a 112.2 quarterback rating...Completed four of five pass attempts for 45 yards during the nineplay, 80-yard game-winning touchdown drive in the fourth quarter...(10/17) vs. CIN: Registered 310 passing yards, completing 16 of 23 attempts...Matched a career high by throwing four touchdown passes including a career-long 99-yard connection with WR André Davis... Placed on Injured Reserve with a left knee injury on 12/13...2003: Started 13 games for San Francisco...Missed three games due to injury...Inactive from 11/2-11/17...Completed 225 of 392 attempts for 2,704 yards, 18 touchdowns and 13 interceptions for a passer rating of 80.1... Rushed 56 times for 319 yards and a career-high seven touchdowns...Recorded eight multiple passing touchdown performances in 13 games, including the final four games of the season...(9/7) vs. CHI: Threw for two touchdowns and ran for an additional score...Completed 19 of 35 attempts for 229 yards...(9/14) @ STL: Completed 19 of 25 attempts for 22 yards and two touchdowns...(10/5) vs. DET: Completed 15 of 27 attempts for 192 yards and two touchdowns, adding 35 rushing yards and a score in a 24-17 win...(10/19) vs. TB: Passed for 253 yards and two touchdowns on 15 of 29 passing...Had a season-long 75-yard touchdown strike...(12/7) vs. AZ: Named NFC Offensive Player of the Week after contributing to six touchdowns in a 50-14 win...Completed 19 of 28 attempts for 252 yards and four touchdowns to tie a career-high...Also gained 32 yards on the ground and tied a career high with two rushing touchdowns...(12/14) @ CIN: Set season highs with 26 completions on 33 attempts for 244 yards...Connected for two touchdown passes and ran for 51 yards and a touchdown...2002: Started all 16 regular season games and two postseason contests for San Francisco...Completed 328 of 528 pass attempts for 3,344 passing yards, 21 touchdowns and 10 interceptions for a passer rating of 85.6... Exceeded the 3,000-yard passing mark (3,344) for the third consecutive season...Became first quarterback in 49ers history to complete 300 or more passes in three consecutive seasons (328 in 2002, 316 in 2001 and 355 in 2000)...Rushed a careerhigh 73 times for 353 yards and three touchdowns...Selected to third consecutive Pro Bowl... Totaled seven multiple touchdown games, including one in postseason...Registered five fourth quarter comebacks in 2002 to share 49ers record with Y.A. Tittle...(10/14) @ SEA: Passed for 202 yards on 16 of 29 passing and two touchdowns, including 37-yard game-winner in fourth quarter...Also rushed seven times for 48 yards...(10/27) vs. AZ: Passed for 252 yards on 18 of 28 passing and matched career high with four touchdown passes...(11/3) @ OAK: Led San Francisco to a dramatic 23-20 overtime victory, passing for 282 yards and two touchdowns while completing 25 of 36 attempts... Was 17 of 19 passing in the second half...

Connected on five of six passes during the game-winning drive in overtime which culminated in a 23-yard field goal...(11/17) @ SD: Completed 25 of 43 attempts for a season-high 337 yards and two touchdowns...Connected with WR Terrell Owens for a 76-yard touchdown strike...(12/8) @ DAL: Matched career high with 36 completions on a career-high 55 attempts for 276 yards and three touchdowns...Recorded seventh career come-from-behind victory as a starter, throwing three fourth quarter touchdowns, including game-winning 8-yard strike with 12 seconds remaining...Also led 49ers with 50 yards rushing on eight carries, including a 21vard touchdown run in second quarter...Postseason: (1/5/03) vs. NYG: Directed secondgreatest postseason comeback in NFL history, leading the 49ers from a 24-point deficit to a 39-38 victory in NFC Wild Card Game...Set postseason career highs in all categories...Completed 27 of 44 passes for 331 yards and three touchdowns...Rushed seven times for 60 yards including a 14-yard touchdown...Connected on a 76-yard touchdown pass in the first quarter, marking the second-longest scoring play in San Francisco postseason history...Named NFL Offensive Player of the Week ...(1/12/03) @ TB: Completed 22 of 41 attempts for 193 yards in NFC Divisional Playoff Game...2001: Started all 16 games and one playoff contest for San Francisco...Completed 316 of 504 attempts for 3,538 passing yards, 32 touchdowns and 12 interceptions for a passer rating of 94.8... Passed for 32 touchdowns, becoming first quarterback in team history to throw 30-or-more touchdowns in back-to-back seasons...Rushed 72 times for 254 yards and a then career-high five touchdowns...Registered four fourth quarter comebacks...Totaled three 300-yard games and was selected to second consecutive Pro Bowl...Earned Victor Sport Player of the Year Award...(9/9) vs. ATL: Completed 26 of 40 passes for 335 yards and one touchdown in come-from-behind win...(10/14) @ ATL: Led second come-from-behind victory of season, completing 27 of 41 passes for 332 yards and three touchdowns...Had a career-high 14 carries and 70 yards rushing, including a 7-yard touchdown on third-and-goal in the second quarter...(11/4) vs. DET: Completed 26 of 35 passes for 296 vards and three touchdowns...(11/11) vs. NO: Led 49ers to third come-from-behind victory in fourth quarter with a 10-yard touchdown pass... Tied a career high with four touchdown passes while completing 21 of 34 attempts for 252 yards...Named NFC Offensive Player of the Week...(11/18) @ CAR: Threw for 305 yards on 34 of 54 passing in come-from-behind win, marking 12th career 300-yard game...Passed for three touchdowns, including a score with one second remaining in regulation to help send game to overtime... Earned NFC Offensive Player of the Month in November...(1/6/02) @ NO: Completed 14 of 21 attempts for 263 yards...Matched a career high with second four-touchdown passing game of the season... Postseason: (1/13/02) @ GB: Made first career postseason start in NFC Wild Card Game... Completed 22 of 32 passes for 233 yards...Had a 14-yard touchdown completion...2000: Started all 16 games for San Francisco...Completed 355 of 561 attempts for 4,278 yards, 31 touchdowns and 10 interceptions for a passer rating of 97.6... Named to first Pro Bowl after throwing for 49ers franchise record and career-high 4,278 yards and finishing second in the NFL with 31 touchdown passes in first full season as a starter...Set career high with 414 rushing yards and four touchdowns...Recorded fifth 30-touchdown season in franchise history... Recorded six 300-yard passing games, the second-most in team history...Directed offense that finished fourth in NFL with 6,040 total yards...(9/24) @ DAL: Completed 16 of 26 passes for 178 yards and a career-high four touchdowns...Also gained 43 yards on six carries...(10/8) vs. OAK: Completed 28 of 41 pass attempts for 336 yards and matched a career high with four touchdown passes...(10/15) @ GB: Passed for 336 yards for the second straight game... Completed 27 of 42 passes and matched a career high with four touchdowns...(10/22) @ CAR: Completed 25 of 39 pass attempts for 307 yards and two touchdowns...Streak of 150 passes without interception was snapped in second quarter...(11/12) vs. KC: Completed 20 of 25 attempts for 244 yards and rushed eight times for 37 yards...Rushed for a career-high two touchdowns...(12/10) vs. NO: Threw for 305 yards on 25 of 38 passing and two touchdowns... Also ran for two touchdowns, matching a career high...(12/17) vs. CHI: Completed then career-high 36 of 44 pass attempts for 402 yards, including two touchdowns...Surpassed the 4,000-yard passing mark, becoming only the second quarterback in 49ers franchise history to break 4,000 yards...(12/23) @ DEN: Completed 18 of 40 passes for 188 yards, including an 8-yard touchdown...Broke 49ers team record for most passing yards in a season (4,278)...1999: Played in 13 games with 10 starts for San Francisco, replacing injured QB Steve Young...Completed 225 of 375 passes for 2,544 yards and 11 touchdowns in his first NFL season...Sacked just 15 times in 13 games...Over final five games of season, completed 121 of 182 passes for 1,441 yards, eight touchdowns and posted a quarterback rating of 98.3...(9/12) @ JAX: Saw

first NFL action late in second half...Completed five of nine passes for 45 yards...(9/27) @ AZ: Replaced Young in second half and completed five of six passes for 30 yards...Also rushed three times for nine yards...(10/3) vs. TEN: Made first career start...Completed 21 of 33 passes for 243 yards and two touchdowns...(12/5) @ CIN: Threw for a career-high 437 yards while completing 33 of 49 passes for three touchdowns...**CFL:** Played five seasons (1994-98) with Calgary...Led the Stampeders to the Grey Cup Championship in 1998 and was named the game's most valuable player after completing 22 of 32 passes for 250 yards and rushing 11 times for 47 yards and a touchdown vs. Hamilton...Named West Division All-Star for four consecutive seasons (1995-98)...In 1997, finished second to QB Doug Flutie as Canada's Most Outstanding Player while posting a quarterback rating of 97.0.

COLLEGE: Three-year starter (1990-93) at San Jose State, where he completed 504 of 887 passes for 6,545 yards and 48 touchdowns...Ranked first in school history with 7,274 yards of total offense...Spartans third all-time passing leader in yards, completions and passer rating (129.4)...Earned UPI All-America honors as a junior after throwing for 2,418 yards and 15 touchdowns...Finished third in the country in passing efficiency as a sophomore, completing 61 percent of his passes for 1,519 yards and 12 touchdowns...Starting quarterback at Gavilan College for one season before attending San Jose State...Earned junior college honorable mention All-America honors after throwing for 2,038 yards and 18 touchdowns as a freshman...Rushed for 584 yards and four touchdowns at Gavilan...Majored in Business/Marketing.

PERSONAL: Prepped at Gilroy (Calif.) High School where he was a two-sport star in basketball and football...Father, Bob, was athletic director and football coach at Gavilan College in Gilroy...Grandfather, Red Elder, was a long-time head football coach at Gilroy...Captured the most valuable player honors at the 1994 East-West Shrine Game when his grandfather, a college football star at Kansas State, served as an honorary captain for the game...Became the first grandfather/grandson combination to have participated in that game...Married with a daughter.

						24.0011	10					
						PASSIN						
YEAR	TEAM	GP	GS	ATT	CMP	PCT	YDS	YDS/ATT	TD	INT	LG	RATING
1999	SF	13	10	375	225	60.0	2,544	6.8	11	11	62	77.9
2000	SF	16	16	561	355	63.3	4,278	7.6	31	10	69	97.6
2001	SF	16	16	504	316	62.7	3,538	7.0	32	12	61	94.8
2002	SF	16	16	528	328	62.1	3,344	6.3	21	10	76	85.6
2003	SF	13	13	392	225	57.4	2,704	6.9	18	13	75	80.1
2004	CLE	11	10	252	144	57.1	1,731	6.9	10	9	99	76.7
2005	DET	6	5	173	102	59.0	937	5.4	3	6	49	65.1
2006	PHI	8	6	188	116	61.7	1,309	7.0	10	2	65	95.8
2007	TB	13	13	327	209	63.9	2,440	7.5	13	4	69	94.6
2008	TB	12	11	376	244	64.9	2,712	7.2	12	6	71	90.2
NFL TO	DTALS	124	116	3,676	2,264	61.6	25,537	6.9	161	83	99	87.5

RUSHING											
YEAR	TEAM	GP	GS	ATT	YDS	AVG	LG	TD			
1999	SF	13	10	45	231	5.1	25	2			
2000	SF	16	16	72	414	5.8	33	4			
2001	SF	16	16	72	254	3.5	25	5			
2002	SF	16	16	73	353	4.8	21	3			
2003	SF	13	13	56	319	5.7	21	7			
2004	CLE	11	10	35	169	4.8	21	2			
2005	DET	6	5	17	51	3.0	14	1			
2006	PHI	8	6	25	87	3.5	12	0			
2007	TB	13	13	35	116	3.3	21	1			
2008	TB	12	11	35	148	4.2	20	1			
NFL TO	NFL TOTALS		116	465	2,142	4.6	33	26			

2008 GAME-BY-GAME STATISTICS												
		P	ASSING			RUSHING						
OPPONENT	ATT	COMP	YDS	TD	INT	LG	NO	YDS	AVG	TD		
9/7 @ NO	41	24	221	1	1	26	1	1	1.0	0		
9/14 vs. ATL	Did Not Play											
9/21 @ CHI	Did Not Play											
9/28 vs. GB	Did Not Play											
10/5 @ DEN	17	13	93	1	1	14	1	6	6.0	0		
10/12 vs. CAR	20	15	173	1	0	29	3	6	2.0	0		
10/19 vs. SEA	36	27	310	1	0	47	2	8	4.0	0		
10/26@ DAL	43	27	227	0	0	34	2	7	3.5	0		
11/2 @ KC	43	31	339	1	1	29	-	-	-	-		
11/16 vs. MIN	30	23	255	0	0	36	6	21	3.5	-		
11/23 @ DET	18	13	165	2	0	36	2	-4	-2.0	0		
11/30 vs. NO	23	9	119	1	0	39	7	42	6.0	0		
12/8 @ CAR	38	24	321	2	0	52	2	6	3.0	0		
12/14 @ ATL	0	0	0	0	0	-	0	0	0.0	0		
12/21 vs. SD	34	21	232	1	2	71	6	45	7.5	1		
12/28 vs.OAK	33	17	257	1	1	58	3	10	3.3	0		
TOTAL	376	244	2,712	12	6	71	35	148	4.2	1		

CAREER SINGLE GAME HIGHS

Passing Attempts: 55 (12/8/02) @ DAL*

Passing Completions: 37 (10/21/07) @ DET***


Passing Yards: 437 (12/5/99) @ CIN*

Passing Touchdowns: 4, eight times, last (10/17/04) vs. CIN**

Longest Completion: 99 (10/17/04) vs. CIN**

* — with San Francisco ** — with Cleveland

*** — with Tampa Bay



BRUCE 5 QB GRADKOWSKI

BORN: 1/27/83 6-1 220 RAIDERS: 1 NFL: 4

COLLEGE: TOLEDO
Tampa Bay. 2006-07: Cleveland. 2008.

Claimed by the Raiders via waivers in February, 2009.

PRO: Mobile signal-caller entering fourth NFL season, first with the Raiders...Has seen action in 19 games with 12 starts...Completed 197 of 373 attempts for 1,817 yards and nine touch-downs...2008: Joined Cleveland after spending training camp with the St. Louis Rams...Saw action in two games with one start...Completed seven of 21 attempts for 26 yards...(12/21) vs. CIN: Saw first action of the season, completing two of five attempts for eight yards...(12/28) @ PIT: Started at QB...Completed five of 16 attempts for 18 yards...2007: Played in four games as a reserve with the Buccaneers...Completed 13 of 24 attempts for 130 yards...(10/7) @ IND: Was three of four passing for 22 yards...(11/18) @ ATL: Completed only pass attempt for two yards...(11/25) vs. WAS: Saw extended action at QB in a 19-13 win...Completed nine of 19 attempts for 106 yards...Also rushed for 24 yards on two attempts, including a 13-yard run...(12/16) vs. ATL: Saw brief action at QB and didn't attempt a pass...2006: Played in 13 games with 11 starts as a rookie...Completed 177 of 328 attempts for 1,661 yards with nine touchdowns and nine interceptions...Passing yards, touchdowns, completions and attempts

were the most by a rookie in Tampa Bay history...Became only third QB in NFL history to throw only one interception in first 150 pass attempts (Tom Brady, New England: Tim Rattay, San Francisco)...Set NFL record for most pass attempts (202) before throwing second interception of career...(9/10) vs. BAL: Saw first regular season action of his career after entering game in fourth quarter...Completed one pass for four vards...(9/24) vs. CAR: Saw limited action at QB and completed one pass for 16 yards...(10/8) @ NO: Made first career start and completed 21 of 31 attempts for 225 yards and two touchdowns...Finished game with a 107.6 QB rating... Rushed six times for 19 yards...(10/15) vs. CIN: Started at QB...Completed 25 of 44 passes for 184 yards and two touchdowns...Also rushed four times for 19 yards...Led Tampa Bay to a 14-13 come-from-behind victory...(10/22) vs. PHI: Started at QB...Completed 13 of 26 passes for 104 yards...Also rushed three times for 11 yards...Led team on deciding drive with 27 seconds remaining in game to set up game-winning field goal...(10/29) @ NYG: Started at QB...Attempted a career-high 48 passes, completing 20 for 139 yards...Also rushed three times for 18 yards...(11/5) vs. NO: Started at QB and completed 18 of 31 attempts for 185 yards and two touchdowns...Had two rushes for 12 yards...(11/13) @ CAR: Started at QB...Went 17 for 32 passing for 173 yards and one touchdown...Gained 22 yards on five rushing attempts...(11/19) vs. WAS: Started at QB and completed 14 of 21 for 178 yards and two touchdowns...Eclipsed Tampa Bay record for most touchdown passes and most passing yards for a rookie in a single season...Also rushed six times for nine yards...(11/23) @ DAL: Started at QB...Completed 10 of 20 pass attempts for 120 yards...Gained 17 yards on four rushing attempts...(12/3) @ PIT: Completed 20 of 34 attempts for 175 yards...Rushed six times for 26 yards...(12/10) vs. ATL: Completed 13 of 24 passes for 121 yards...Gained eight yards on two rushing attempts...(12/17) @ CHI: Started at QB...Completed five of 11 attempts for 37 yards...Originally selected in the sixth round (194th overall) by Tampa Bay in 2006 NFL Draft.

COLLEGE: Played in 49 games, 36 starts, for Toledo...Completed 766 of 1,123 passes for 9,225 vards and 85 touchdowns and 27 interceptions while setting 19 school and three conference records, including Toledo marks for most pass completions, yards passing and touchdowns... Rushed for 1,018 yards with 14 touchdowns on 248 rushing attempts (4.1 avg.)...Became the first quarterback in NCAA Division 1-A history to complete more than 70 percent of his passes in consecutive seasons (71.2 in 2003 and 70.2 in 2004)...His career pass completion percentage of 68.2 set a Division 1-A all-time record, breaking the previous mark of 67.1 percent (795 of 1,184) set by Kentucky's Tim Couch ... Earned All-Mid-American Conference first team honors and was named co-recipient of the Vern Smith Award, given to the MAC's Most Valuable Player, as a senior in 2005...Set a MAC single season record as a sophomore and ranked second in the nation with a 71.2 percent completion rate...Ranked sixth in NCAA Division 1-A with a 161.5 passing efficiency rating...Named honorable mention All-American in 2004 when he ranked second in the nation with 70.2 percent pass completion percentage...Became the seventh player in MAC history to gain more than 10,000 yards in total offense during a career, coming up with 10,243 yards and 99 scores on 1,371 plays...Finished his career as UT's career leader in touchdown passes (85), completions (766) and passing yards (9,225)...Also holds the Toledo all-time records for passing efficiency (156.61), passing yards per attempt (8.21 avg.), touchdown pass percentage (7.57 percent) and 300-yard passing games (nine)...Ranked seventh on the all-time MAC list in passing yardage and fourth in touchdown passes...Majored in Business Marketing.

PERSONAL: Earned all-state and "Fab 22 Team" honors from the Pittsburgh Post-Gazette in junior and senior seasons at Seton-La Salle (Pittsburgh, Pa.) High School...Threw for 2,978 yards with 30 touchdowns as a senior...Passing yardage was most in conference's 87-year history, surpassing prominent players such as Johnny Lujack, George Blanda, Joe Namath, Terry Hanratty, Joe Montana and Dan Marino.

PASSING												
YEAR	TEAM	GP	GS	ATT	CMP	PCT	YDS	YDS/ATT	TD	INT	LG	RATING
2006	TB	13	11	328	177	54.0	1,661	5.1	9	9	53	65.9
2007	TB	4	0	24	13	54.2	130	5.4	0	1	20	52.4
2008	CLE	2	1	21	7	33.3	26	1.2	0	3	12	2.8
NFL TO	OTALS	19	12	373	197	52.8	1,817	4.9	9	13	53	59.9

		RU	SHING			
YEAR	TEAM	ATT	YDS	AVG	LG	TD
2006	TB	41	161	3.9	14	0
2007	TB	7	20	2.9	13	0
2008	CLE	1	2	2.0	2	0
NFL TO	TALS	49	183	3.7	14	0

CAREER SINGLE GAME HIGHS

Passing Attempts: 48 (10/29/06) @ NYG Passing Completions: 25 (10/15/06) vs. CIN

Passing Yards: 225 (10/8/06) @ NO

Passing Touchdowns: 2, four times, last (11/19/06) vs. WAS

Longest Completion: 53 (11/23/06) @ DAL

Rushing Attempts: 6, three times, last (12/3/06) @ PIT

Rushing Yards: 26 (12/3/06) @ PIT Longest Rush: 14 (10/29/06) @ NYG

(all with Tampa Bay)



DERRICK GRAY

92 DE

BORN: 11/11/85 6-4 265

RAIDERS: 1 NFL: 1

COLLEGE: TEXAS SOUTHERN

Signed by the Raiders as a free agent in May, 2008.

PRO: Young lineman spent the 2008 season on the Raiders practice squad...**2008**: Spent training camp with the Raiders and signed to the practice squad on 9/3...Signed as an undrafted free agent in May, 2008.

COLLEGE: In senior season, was selected to the All-Southwestern Athletic Conference second team...Recorded 76 tackles, 24.5 tackles for a loss and 9.5 sacks with three forced fumbles as a senior...Chosen as a preseason All-SWAC pick entering final year.

PERSONAL: Attended Kennedy (Silver Spring, Md.) High School...Is from the same hometown as Raiders WR Darrius Heyward-Bey.



CORNELL GREEN

74

T

BORN: 8/25/76 6-6 315

RAIDERS: 3 NFL: 10

COLLEGE: CENTRAL FLORIDA

New York Jets, 2000-01; Tampa Bay, 2002-03; Denver, 2004-05; Tampa Bay, 2006. Signed by the Raiders as a free agent in March, 2007.

PRO: Experienced veteran who has played both tackle slots during NFL career...Has played in 77 games with 34 starts...Has started 26 games at right tackle since joining the Raiders before the 2007 season...Appeared on the rosters of the N.Y. Jets and Miami before the Dolphins traded him to Tampa Bay prior to the 2002 season...Joined the Broncos in 2004...Rejoined Tampa Bay in 2006 as a reserve...**2008**: Started all 16 games at right tackle for the

first time in his career...Part of a unit that helped the Raiders rank 10th in the NFL in rushing yards average per game (124.2) and per attempt (4.3)...Helped pave the way for three different running backs who rushed for more than 400 yards...(9/8) vs. DEN: Helped Raiders rush for 150 yards on the ground...(9/14) @ KC: Payed the way for Raiders running backs to rush for 300 yards, the most by a Raiders team since 1987...Helped block for RB Darren McFadden, who gained 164 rushing yards...Part of an offensive line that didn't allow a sack...(9/21) @ BUF: Cleared a path for QB JaMarcus Russell's first career rushing touchdown on a 1-vard dive in the third quarter...(9/28) vs. SD: Provided pass protection for Russell, who completed 22 of 37 pass attempts for a career-high 277 yards and a touchdown...(10/12) @ NO: Started at T...(10/19) vs. NYJ: Blocked for a Raider offense that accumulated 153 rushing yards...Also blocked for a six-play, 42-yard drive that set up game-winning field goal in overtime...(10/26) @ BAL: Started at T...(11/2) vs. ATL: Started at T...(11/9) vs. CAR: Helped Raiders rush for 147 yards, including an 89-yard effort from RB Justin Fargas...(11/16) @ MIA: Started at T...(11/23) @ DEN: Blocked for a Raider rushing attack that gained 158 rushing yards...Helped Fargas post his first 100-yard rushing game of the season with 107 yards...Part of an offensive line that didn't allow a quarterback sack...(11/30) vs. KC: Started on an offensive line that didn't allow a sack for the second straight week and the third time in 2008...Helped pave the way for an Oakland ground attack that gained 139 yards rushing...Helped clear the way on a 1-yard touchdown run by Fargas in the third quarter...(12/4) @ SD: Started at T...(12/14) vs. NE: Blocked on a line that enabled McFadden and Fargas to combine for 116 yards rushing...(12/21) vs. HOU: Part of an outstanding all-around effort on offense...Raiders running backs combined for 139 yards on the ground...Part of a unit that allowed just one sack and enabled Russell to complete 18 of 25 pass attempts for 236 vards and two touchdowns...(12/28) @ TB: Started on an offensive line that helped the Raiders rush for 192 yards, the second-highest ground yardage total of the season...Helped RB Michael Bush rush for a career-high 177 yards...Helped limit the Buccaneers defense to just one sack...2007: Started 10 games at right tackle for the Raiders...Suffered a leg injury late in the season and was placed on Injured Reserve for the remainder of the year...(9/9) vs. DET: Helped block for three Raider touchdown drives — including a six-play. 62-yard drive and an eight-play, 70-yard drive...(9/16) @ DEN: Blocked for the team's seven-play, 65-yard drive that culminated in WR Jerry Porter's 46-yard touchdown catch...Pushed the defensive line back to allow RB LaMont Jordan to convert a key fourth-and-one on that drive...(9/23) vs. CLE: Blocked for an eight-play, 93-yard touchdown drive and a 15-play, 80-yard touchdown drive...Held the line to allow QB Josh McCown to throw a 41-yard touchdown strike to WR Ronald Curry...(9/30) @ MIA: Was a crucial part of the offensive line that allowed just one sack and blocked for five Raider touchdown drives...Led the way for the team's 299 rushing yards and QB Daunte Culpepper's three rushing touchdowns...(10/14) @ SD: Blocked for a 17-play, 60-yard fourth quarter touchdown drive...(10/21) vs. KC: Held the line to give Culpepper time to hit Porter on a 59-yard pass as part of a two-play, 80-yard touchdown drive...(11/4) vs. HOU: Blocked for a 14-play, 85-yard touchdown drive...Gave Mc-Cown time to hit WR Tim Dwight for a 28-yard touchdown late in the fourth quarter...(11/18) @ MIN: Started at RT...Blocked for a five-play, 67-yard drive that was capped off by TE John Madsen's touchdown reception...(11/25) @ KC: Placed on injured reserve...2006: Played in 15 games for Tampa Bay, missing only the season opener...Primarily used as the second team LT...(9/17) @ ATL: Contributed to an offensive line that cleared the way for a 313-yard passing performance...(12/17) @ CHI: Helped offensive line block for QB to pass for 268 yards...2005: (9/11) @ MIN: Part of an offense that produced a 148-yard rusher en route to a win...(9/18) vs. BUF: Helped the Buccaneers gain 191 rushing yards...(9/25) @ GB: Paved way for RB to produce 158 rush yards...(10/2) vs. DET: Contributed on offensive line that allowed QB to throw for 308 yards...(10/16) vs. MIA: Part of an offensive line that opened holes for 180 rushing yards...2004: Inactive for 13 of 16 games, as he was hampered early in the year by a groin injury suffered late in the preseason...Did not log any game action...Dressed for the final three games during the regular season: (12/19) @ KC, (12/25) @ TEN and (1/2/05) vs. IND...2003: Played in eight games and made five starts for Tampa Bay...Was inactive for the first seven games before starting a string of games at RT, including (11/2) vs. NO, (11/9) @ CAR and (11/16) vs. GB...(11/30) @ JAX: Saw action at RT...(12/14) vs. HOU: Started at RT...(12/20) vs. ATL: Saw action at RT...(12/28) @ TEN: Started at RT, recovered a fumble on special teams...2002: Played in all 16 regular season games and made three

starts at RT for Tampa Bay...Joined Buccaneers via trade from Miami for an undisclosed draft pick (8/20)...Helped Tampa Bay to a victory in Super Bowl XXXVII...Played mostly on special teams in all three playoff contests...(9/8) vs. NO: Started at RT in the season opener, which marked his NFL debut...(9/15) @ BAL: Saw action mostly on special teams...(9/23) vs. STL: Saw action in the fourth quarter...(9/29) @ CIN: Started at RT...(10/6) @ ATL: Started at RT...Played primarily on special teams in the final 11 games...2001: Spent first 11 weeks of season with the New York Jets, but was waived (12/3)...While with the Jets, was inactive for nine contests and dressed but did not play in two other contests...Signed to the Dolphins practice squad (12/11), where he spent the final four regular season games...2000: Signed with Washington (7/14) and was waived by the Redskins at the end of training camp (8/27)...Claimed off waivers by Jets the following day and spent nine games on the practice squad and seven on the club's 53-man roster...Inactive for all seven contests...1999: Signed as an undrafted free agent with Atlanta (5/17), waived in final cutdown.

COLLEGE: Played four seasons (1995-98) at the University of Central Florida...Started all 11 games in each of his final three seasons...Played LT and RT...Voted as the team's Outstanding Offensive Lineman as a sophomore, junior and senior...Originally recruited as a defensive lineman, then moved to the offensive line as a redshirt freshman...College teammate of QB Daunte Culpepper, who played for the Raiders in 2007.

PERSONAL: Attended Lakewood (St. Petersburg, Fla.) High School...Participated in the NFL/United Way Hometown Huddle in October, 2003.



GREYSON GUNHEIM

97 DE

BORN: 4/4/86 6-5 265 RAIDERS: 2 NFL: 2

COLLEGE: WASHINGTON

Signed by the Raiders as a free agent in May, 2008.

PRO: Promising lineman saw action in three games in his first NFL season...2008: Spent first half of the season on the practice squad before being signed to the active roster on 11/8...Posted two tackles and a sack...Also returned a kickoff for nine yards...Inactive for five games from 11/23-12/21...(11/9) vs. CAR: Saw time on special teams in his NFL debut...(11/16) @ MIA: Registered first career tackle...(12/28) @ TB: Recorded first career sack on final play of the game...Credited with one tackle and one quarterback hurry...Also returned his first career kickoff for nine yards...Signed by the Raiders as an undrafted rookie free agent.

COLLEGE: Played in 47 games at Washington, starting 41...Defensive captain in 2007... Finished season with 41 tackles, 11 for a loss, 6.5 sacks and one interception with a 5-yard return...In 2006, earned All-Pac-10 honorable mention after posting 44 tackles and six sacks...In 2005, led team with five sacks and 11 tackles for a loss...In 2004, was one of two freshman to see action in all 11 games.

PERSONAL: Named Defensive Player of the Year by the Petaluma Argus Courier and first team All-Empire as a running back at Analy (Sebastopol, Calif.) High School...Rushed for 1,700 yards and 25 touchdowns...On defense, had 55 tackles with 11 sacks...Chosen as a scholar-athlete by the Northern California chapter of the National Football Foundation and College Hall of Fame.

YEAR	TEAM	GP	GS	SACKS	YDS	INT	FF	FR
2008	OAK	3	0	1.0	9	0	0	0
NFL TOTALS		3	0	1.0	9	0	0	0



MARIO 7 HENDERSON

BORN: 10/29/84 6-7 300

RAIDERS: 3 NFL: 3
COLLEGE: FLORIDA STATE

Raiders 3rd round pick in 2007.

PRO: Athletic offensive lineman saw increased action in 2008...Emerged as a starter at left tackle in his second season...2008: Appeared in 11 games with five starts, including starts in the final three games at left tackle...Part of a unit that helped the Raiders rank 10th in the NFL in per game rushing average (124.2) and average per attempt (4.3)...(9/8) vs. DEN: Inactive for the season opener...(9/14) @ KC: Made his first career start at LT and paved the way for Raiders running backs to rush for 300 yards, the most by a Raiders team since 1987...Helped block for RB Darren McFadden, who gained 164 rushing vards...Part of an offensive line that didn't allow a sack...(9/21) @ BUF: Made second straight start at LT...Cleared a path for QB JaMarcus Russell's first career rushing touchdown on a 1-yard dive in the third quarter...(9/28) vs. SD: Saw action as a reserve...(10/12) @ NO: Did not play...(10/19) vs. NYJ: Did not play...(10/26) @ BAL: Did not play...(11/2) vs. ATL: Did not play...(11/9) vs. CAR: Saw significant action in a reserve role on the offensive line...Helped Raiders rush for 147 yards, including an 89-yard effort from RB Justin Fargas...(11/16) @ MIA: Saw time on special teams...(11/23) @ DEN: Saw action on special teams...(11/30) vs. KC: Appeared in a reserve role...(12/4) @ SD: Saw limited action on offensive line... Made first appearance at RT following an injury to Cornell Green...(12/14) vs. NE: Started at LT...Blocked on a line that enabled McFadden and Fargas to combine for 116 yards rushing...(12/21) vs. HOU: Started at LT...Part of an outstanding all-around effort on offense...Raiders running backs combined for 139 yards on the ground...Part of a unit that allowed just one sack and enabled Russell to complete 18 of 25 attempts for 236 yards and two touchdowns...(12/28) @ TB: Started on an offensive line that helped the Raiders rush for 192 yards, the season's second-highest total...Helped RB Michael Bush rush for a career-high 177 yards...Helped limit the Buccaneer defense to just one sack...2007: Spent his rookie season on inactive list and was primarily a reserve...(11/25) @ KC: Saw time on special teams...Raiders third round (91st overall) choice in the 2007 NFL Draft.

COLLEGE: As a senior in 2006, provided solid protection for an offense that ranked fourth in the Atlantic Coast Conference in scoring, averaging 25.1 points per game during the regular season...One of four offensive linemen to start all 13 games for the Seminoles...Lined up at left offensive tackle, registering 34 knockdowns for an offense that ranked fourth overall in the ACC (315.9 yards per game), second in passing (222.8) and fourth in scoring (25.1 points per game)...During junior year, moved into the starting lineup in the final two games of the season and played extremely well... Saw action in all 13 games, on special teams and at tackle...Played in all 12 games as a sophomore and served as a back-up...Earned playing time as a reserve offensive tackle and on special teams as a member of the kicking units... Saw time in practice as a blocking tight end in situational offensive formations...Also earned practice playing time at right tackle late in the season just before the Gator Bowl...Saw action in 11 of 12 games and earned the first starting assignment of his career in the Orange Bowl against Miami...Earned most of his playing time in the field goal and extra point units... Worked on the line for an offense that finished second in the ACC in scoring, third in pass offense, third in total offense, fourth in passing efficiency...One of only five true freshmen to see playing time in 2003...Social Science major.

PERSONAL: Attended Lehigh (Lehigh Acres, Fla.) High School as a senior...Rated a three-star player by Rivals.com and one of the Top-40 offensive guards in the country...One of Florida's Top-100 according to the Orlando Sentinel and earned all-district, all-region and all-county honors as a senior in leading his team to an 8-3 record...Averaged 14 points and 11 rebounds as a member of the Lehigh basketball team.



JOHNNIE LEE 15 WR HIGGINS

BORN: 9/8/83 RAIDERS: 3 5-11 185

NFL: 3

COLLEGE: UTEP

Raiders 3rd round pick in 2007.

PRO: Exciting playmaker emerged as dangerous receiver and return specialist last season... Has played in 32 games with five starts... Named AFC Special Teams Player of the Week after his performance at Denver in Week 12 of the 2008 season...Named to 2008 Sports Illustrated All-Pro Team...2008: Had a breakout season...Played in all 16 games with three starts at WR...Led the team with seven touchdowns...Excelled as a punt returner after handling both punt and kickoff return duties early in the season...Set a Raiders franchise record with three punt returns for touchdowns...Became first Raider to return punts for touchdowns in back-to-back games, bringing back punts at Miami (11/16) and at Denver (11/23)...Led the NFL with 570 punt return yards...Fourth in the NFL with an average of 13.0 yards per punt return...Also ranked third on the team with 22 receptions for 366 yards...Scored a team-high four receiving touchdowns...Led Raiders with an average of 16.6 yards per catch...Returned 36 kickoffs for 842 yards...Averaged 23.4 yards per kick return, with a long of 69 yards...Also had three rushes for 34 yards...(9/8) vs. DEN: Returned six kickoffs for 154 yards (25.7 avg.)...Had a 54-yard kickoff return in the first quarter...Also returned two punts for three yards...(9/14) @ KC: Returned six punts for 46 yards...Returned a pair of kickoffs for 75 vards, including a 42-vard return...(9/21) @ BUF: Caught first career touchdown on an 84yard pass from QB JaMarcus Russell...Had three kickoff returns for 98 yards, including a career-high 69-yard return...Also returned three punts for 36 yards...(9/28) vs. SD: Had six kickoff returns for 129 yards...Returned three punts for 33 yards...Had four receptions for 35 yards...(10/12) @ NO: Returned four kickoffs for 73 yards...Fielded one punt and returned it for 35 yards...Also added one reception for 35 yards...(10/19) vs. NYJ: Returned three punts for 33 yards...Had a career-long rush of 18 yards on a reverse...(10/26) @ BAL: Returned six kickoffs for 109 yards...Returned three punts for five yards...Added two catches for 16 vards...(11/2) vs. ATL: Fielded four kickoffs and accumulated 107 return yards...(11/9) vs. CAR: Returned four kickoffs for 72 yards...Added seven punt returns for 17 yards...(11/16) @ MIA: Returned a fourth quarter punt 93 yards for a touchdown, marking the second-longest punt return in Raiders history...Totaled 113 yards on four punt returns (23.8 avg.)...Also returned a kickoff for 25 yards...(11/23) @ DEN: Returned a punt for a touchdown for the second straight game, returning a second quarter punt 89 yards for his third touchdown of the season...The punt return was the third longest in Raiders history...Also ran the ball once for a 9-yard gain...Named AFC Special Teams Player of the Week...(11/30) vs. KC: Made first start of the season at WR...Ran the ball once for seven yards...Had two fair catches on punts...(12/4) @ SD: Started at WR...Had two catches for 22 yards...Returned three punts for three yards...(12/14) vs. NE: Had three receptions for 66 yards, including a 56-yard touchdown catch in the first quarter...Returned one punt for nine yards...(12/21) vs. HOU: Started at WR...Had three receptions for 56 yards, including a 29-yard touchdown reception in the third quarter...Returned two punts for 80 yards, including an 80-yard punt return for a touchdown...Became the first Raider to return three punts for touchdowns in a single season...(12/28) @ TB: Started at WR...Had a career-high six receptions for 52 yards...Scored his seventh touchdown on a 12-yard scoring strike from Russell in the fourth quarter...Also returned four punts for 67 yards...2007: Played in 16 games with two starts...Finished the season with six receptions for 47 yards...Also returned 20 punts for 103 yards...(9/9) vs. DET: Saw time at WR and PR and returned two punts...(9/16) @ DEN: Saw time at WR and

PR, returning one punt for six yards...(9/23) vs. CLE: Saw time at WR and PR...Returned two punts for one yard...(9/30) @ MIA: Saw time at WR and PR, returning two punts for nine yards...(10/14) @ SD: Saw time at WR...Caught two passes for 14 yards, including his first career NFL reception in the first quarter...(10/21) vs. KC: Started at WR...(10/28) @ TEN: Saw time at WR and PR and returned one punt for nine yards...(11/4) vs. HOU: Saw time at WR and PR...Had one carry for eight yards...Returned one punt for three yards...(11/11) vs. CHI: Saw time at WR and PR...Returned three punts for two yards...Made one special teams tackle...(11/18) @ MIN: Saw time at WR...(11/25) @ KC: Saw time at WR...(12/2) vs. DEN: Saw time at WR and on special teams...Made one special teams tackle...(12/9) @ GB: Saw time at WR...Had one reception for five yards...(12/16) vs. IND: Saw time at WR and PR and returned two punts for 12 yards...(12/23) @ JAX: Saw time at WR, PR and on special teams... Caught two passes for 21 yards...Had one carry...Returned two punts for two yards...Made one special teams tackle...(12/30) vs. SD: Caught one pass for seven yards...Returned four punts for 59 yards...His 54-yard punt return set up WR Jerry Porter's 32-yard touchdown reception...Raiders third round selection (99th overall) in the 2007 NFL Draft.

COLLEGE: Concluded UTEP career among the leaders in these categories: career all-purpose yards (4,745 - second), single season all-purpose yards (1,468 in 2005 - seventh; 1,873 in 2006 - third), career receptions (190 - second), career receiving yards (3,218 - first), career touchdown receptions (32 - first), career 100-plus receiving yard games (11 - third), career points scored (210 - fourth), career punt return average (15.0 - second), career reception average (16.9 - seventh), career kickoff return yards (1,033 - seventh), single season receptions (82 in 2006 - first), single season touchdown receptions (13 in 2006 - first), single season average vards per reception (20.6 in 2005 - second)...Average of 23.4 yards per punt return in 2006 set a Conference USA single-season record and ranked second in school annals...Caught 13 passes vs. Texas Tech in 2006, the second-best game total in UTEP history...Gained a career-high 223 yards receiving vs. New Mexico State in 2006, the fifth-best game performance in Miners history...Semi-finalist for the Biletnikoff Award, presented to the nation's top wide receiver...Two-time Conference USA Player of the Week during the season...Lined up at flanker, starting 11 of 12 games...Ranked second in the nation with 109.9 yards receiving per game and finished third in the nation with an average of 156.1 all-purpose yards...Tied for eighth in the nation with 6.8 catches per game...Set school single season record with 82 receptions and 13 touchdowns, good for 1,319 yards (16.1)... Had 12 punt returns for 281 yards and two touchdowns...Added 275 yards on 18 kickoff returns (15.3)...Scored 90 points and recorded one tackle...Amassed a career-high 1,873 all-purpose yards, the third-best season total in school history...Earned All-Conference USA second team honors as a junior...Led the team with 49 receptions for 837 yards (17.1) and nine touchdowns...His nine scoring grabs ranked seventh on the school's single-season record list...As a sophomore, he was named second team All-Western Athletic Conference... Ranked second on the team with 34 receptions for 700 yards (20.6, the second-best season average in school history) and 10 touchdowns (tied for fourth on the school's single-season record list)...Ranked seventh in the WAC with an average of 58.3 yards per game receiving...Appeared as a redshirt freshman in 13 games as a reserve flanker and finished third on the team with 25 receptions for 362 yards (14.5)...Also rushed eight times for 32 yards (4.0) and a score while recording one solo tackle...Communications major.

PERSONAL: First team all-state pick by the Associated Press as a senior at Sweeny (Texas) High School...Named Team Offensive Most Valuable Player after collecting 48 catches for 918 yards and 10 touchdowns...Also rushed 16 times for 113 yards (7.1) with three scores... Had a 38-yard interception for a TD and added a 75-yard kickoff return for another score... Overall, reached the end zone 15 times as a senior...On defense, tallied 55 tackles, three interceptions and a fumble recovery...Junior stats included 24 catches for 448 yards and eight touchdowns...Played wide receiver, cornerback and quarterback in both his junior and senior seasons...Saw time at cornerback and running back as a sophomore...Team Most Valuable Player on the basketball team, as well as a first team all-district and second team All-Brazoria County player...Competed in the high jump and triple jump...Honor roll student.

			F	RECEI	VING					R	USHING	3	
YEAR	TEAM	GP	GS	NO	YDS	AVG	LG	TD	ATT	YDS	AVG	LG	TD
2007	OAK	16	2	6	47	7.8	16	0	2	3	1.5	8	0
2008	OAK	16	3	22	366	16.6	84	4	3	34	11.3	18	0
NFL TO	OTALS	32	5	28	413	14.8	84	4	5	37	7.4	18	0
			PUNT	RET	URNS					KICKO	FF RET	TURNS	3
YEAR	TEAM	NO	FC	YDS	AVG	LG	TD		NO	YDS	AVG	LG	TD
2007	OAK	20	6	103	5.2	54	0		0	0	0	0	0
2008	OAK	44	12	570	13.0	93	3		36	842	23.4	69	0
NFL TO	OTALS	64	18	673	10.5	93	3		36	842	23.4	69	0

CAREER SINGLE GAME HIGHS

Receptions: 6 (12/28/08) @ TB **Receiving Yards:** 84 (9/21/08) @ BUF

Receiving Touchdowns: 1, four times, last (12/28/08) @ TB

Longest Reception: 84 (9/21/08) @ BUF Punt Returns: 7 (11/9/08) vs. CAR Punt Return Yards: 113 (11/16/08) @ MIA

Punt Return Touchdowns: 1, three times, last (12/21/08) vs. HOU

Longest Punt Return: 93 (11/16/08) @ MIA Kick Returns: 6, three times, last (10/26/08) @ BAL

Kick Return Yards: 109 (10/26/08) @ BAL Longest Kick Return: 69 (9/21/08) @ BUF

JOHNNIE LEE HIGGINS' PLAYS OF 50 YARDS OR LONGER:

93 - Punt Return TD (11/16/08) @ MIA

89 - Punt Return TD (11/23/08) @ DEN

84 - Reception TD (9/21/08) @ BUF

80 - Punt Return TD (12/21/08) vs. HOU

69 - Kick Return (9/21/08) @ BUF 56 - Reception (12/14/08) vs. NE

54 - Kick Return (9/8/08) vs. DEN

54 - Punt Return (12/30/07) vs. SD

		2	2008 GA	ME-BY-	GAME	STATISTICS				
		Р	UNT RE	TURNS			KI	CK RETU	IRNS	
OPPONENT	NO	YDS	AVG	LG	TD	NO	YDS	AVG	LG	TD
9/8 vs. DEN	2	3	1.5	2	0	6	154	25.7	58	0
9/14 @ KC	6	46	7.7	19	0	2	75	37.5	42	0
9/21 @ BUF	3	36	12.0	20	0	3	98	32.7	69	0
9/28 vs. SD	3	34	11.3	16	0	6	129	21.5	39	0
10/12 @ NO	1	35	35.0	35	0	4	73	18.3	20	0
10/19 vs. NYJ	3	33	11.0	22	0	-	-	-	-	-
10/26 @ BAL	3	5	1.7	4	0	6	109	18.2	25	0
11/2 vs. ATL	0	0	0.0	0	0	4	107	26.8	39	0
11/9 vs. CAR	7	17	2.4	11	0	4	72	18.0	24	0
11/16 @ MIA	4	113	28.3	93	1	1	25	25.0	25	0
11/23 @ DEN	1	89	89.0	89	1	-	-	-	-	-
11/30 vs. KC	1	0	0.0	0	0	-	-	-	-	
12/4 @ SD	3	3	1.0	5	0	-	-	-	-	-
12/14 vs. NE	1	9	9.0	9	0	-	-	-	-	-
12/21 vs. HOU	2	80	40.0	80	1	-	-	-	-	-
12/28 @ TB	4	67	16.8	31	0	-	-	-	-	-
TOTAL	44	570	13.0	93	3	36	842	23.4	69	0



JONATHAN HOLLAND

10 WR

BORN: 2/18/85

195

RAIDERS: 2

NFL: 2

COLLEGE: LOUISIANA TECH

Raiders 7th round pick in 2007.

PRO: Athletic receiver saw first NFL action last season and excelled on special teams...2008: Spent first 12 games of the season on the practice squad before being signed to the active roster on 12/4...Saw action in three games, collecting five special teams tackles and recovering a fumble...(12/4) @ SD: Saw time at WR and special teams...Recovered a fumble on kickoff coverage...(12/14) vs. NE: Inactive...(12/21) vs. HOU: Saw time at WR and on special teams...Had two special teams tackles...(12/28) @ TB: Made a team-high three special teams tackles...2007: Injured early in preseason workouts and was placed on Injured Reserve...Raiders seventh round (254th overall) pick in the 2007 NFL Draft.

COLLEGE: Ended collegiate career by recording at least one reception in 23 consecutive games...As a senior, started all 12 games, catching 33 passes for 503 yards (15.2 avg.) and three touchdowns...Led the punt coverage unit with 11 tackles (eight solo) and a fumble recovery...His 11 tackles in 2006 led all Western Athletic Conference punt coverage defenders...Also gained 12 yards on a kickoff return...Started 10 of 11 games as a junior, coming up with 29 receptions for 421 yards (14.5) and two touchdowns...Rushed three times for 34 yards (11.3) and gained 16 yards on a kickoff return...Also recorded two solo tackles...As a sophomore, started seven of 12 games, collecting 19 passes for 422 yards (22.2) and a touchdown...Added 61 yards and a score on four carries (15.3)...Returned two kickoffs for 25 yards and recorded a solo tackle...Played in 12 games as a freshman reserve, catching four passes for 80 yards (20.0)...Ran for 23 yards and a touchdown on three carries (7.7) and returned four kickoffs for 76 yards (19.0)...Member of the Louisiana Tech track and field team...An All-WAC performer at the 2005 WAC Outdoor Championships in both the 100- and 200-meters...NCAA Mideast Regional qualifier in both events...Participant in the NCAAs in the 100-meters...Liberal Arts major.

PERSONAL: Attended Mangham (Monroe, La.) High School...Earned all-district honors as a tight end in 2000 and 2001, as a free safety in 2001 and as a wide receiver in 2002...Named all-state by the state coaches in 2001 and by the Louisiana Sports Writers Association in 2002...Also named All-Northeast Louisiana in 2001 and 2002...Returned nine kicks for touchdowns in his career (five punt returns and four kickoffs)...Caught 95 passes for 1,457 yards and 24 touchdowns in high school.



JASON HORTON

27 CB

BORN: 2/16/80

6-0

190

RAIDERS: 1 NFL: 3

DEITO. I IVI E. O

COLLEGE: NORTH CAROLINA A&T

Toronto (CFL), 2003; Green Bay, 2004-05.

Signed by the Raiders as a free agent in March, 2009.

PRO: Defensive back played in 23 games for the Green Bay Packers from 2004-05...Played with the Toronto Argonauts in the Canadian Football League in 2003...**2008**: Signed by the

Kansas City Chiefs in May...2007: Spent season on Injured Reserve as a member of the Houston Texans...Suffered injury in first preseason game...Signed by Houston as a free agent in January, 2007...2006: Did not play in the NFL...2005: Saw action in nine games for the Packers...Finished season with seven total tackles (six solo)...(10/19) vs. NO: Registered one solo tackle...(10/23) @ MIN: Had a season-high three tackles...Made two stops on special teams...(11/21) vs. MIN: Totaled three tackles (two)...2004: Saw action in 14 games... Finished the season with five total tackles...Also had 16 special teams tackles to rank third on the team...(9/19) vs. CHI: Made NFL debut...Collected a special teams tackle...(9/26) @ IND: Registered a season-high four tackles (three)...(10/3) vs. NYG: Assisted on one tackle...(12/24) @ MIN: Registered two special teams tackles...Postseason: (1/9) vs. MIN: Saw action in NFC Wild Card Game...Signed by the Packers as a free agent in January, 2004.

COLLEGE: Finished his college career at North Carolina A&T after spending his freshman season at North Carolina...Saw action in 10 games as a junior, collecting 58 tackles, six interceptions for 58 yards, two fumble recoveries and 13 passes defensed...Saw action in 11 games as a sophomore...Finished season with 47 tackles and a team-high five interceptions...Also had one fumble recovery and 14 passes defensed...Played in 11 games during freshman season at North Carolina...Made 20 tackles and had one interception...Communications major with an emphasis in public relations.

PERSONAL: Four-time letter winner at Hertford County (Ahoskie, N.C.) High School... Named Roanoke-Chowan Area Defensive Player of the Year...All-state and all-conference in high school...Also lettered in basketball and track...Has two daughters.

YEAR	TEAM	GP	GS	SACKS	YDS	FF	FR	PD	INT	YDS
2004	GB	14	0	0.0	0	0	0	0	0	0
2005	GB	9	0	0.0	0	0	0	0	0	0
NFL TO	TALS	23	0	0.0	0	0	0	0	0	0

CAREER SINGLE GAME HIGHS

Tackles: 3, twice, last (11/21/05) @ MIN



THOMAS HOWARD

6-3 240

BORN: 7/14/83 RAIDERS: 4

NFL: 4

COLLEGE: UTEP

Raiders 2nd round pick in 2006.

PRO: Playmaking outside linebacker who recorded his seventh career interception last season...Productive performer earned a starting job his rookie year and has started 47 of 48 games in his three seasons with the Raiders...2008: Started all 16 games for the second straight year...Ranked third on the team with 97 tackles and 80 solo stops...Also recorded one sack, one quarterback hurry, one interception, five passes defensed and two forced fumbles...(9/8) vs. DEN: Collected four tackles...(9/14) @ KC: Tallied a team-high five solo tackles and assisted on two additional tackles...Sacked Chiefs QB for an 8-yard loss...Also recorded two passes defensed and forced a fumble...(9/21) @ BUF: Notched four solo tackles and two assists...(9/28) vs. SD: Racked up four solo tackles...(10/12) @ NO: Tied a career-high and led team with 11 tackles...(10/19) vs. NYJ: Recorded seven total tackles (five solo)...(10/26) @ BAL: Racked up seven total tackles...(11/2) vs. ATL: Recorded seven solo tackles...(11/9) vs. CAR: Had three solo tackles and two assists... Had one tackle for a loss...(11/16) @ MIA: Tallied seven solo tackles...Had one pass

defensed...(11/23) @ DEN: Made seven solo tackles and an assist...Intercepted a pass and had one pass defensed...(11/30) vs. KC: Had five total tackles, including two for a loss...(12/4) @ SD: Made four tackles (three)...(12/14) vs. NE: Contributed four total tackles...(12/21) vs. HOU: Had five solo tackles, including one tackle for a loss...Recorded one pass defensed...(12/28) @ TB: Had five solo tackles and one assist...2007: Started all 16 games at outside linebacker...Had a team and career high in interceptions with six and led the AFC in interception return yardage (172) while returning two for scores...Racked up 76 tackles, one sack and defensed 11 passes...Also recovered one fumble...(9/9) vs. DET: Had five solo tackles and an assist...In the fourth quarter, sacked Detroit QB on thirdand-goal to hold the Lions to a field goal...(9/16) @ DEN: Intercepted a pass and returned it 44 yards for a touchdown to give the Raiders an 18-17 fourth quarter lead...Led the team with nine solo tackles and 10 combined tackles...Also had two passes defensed and a fumble recovery...(9/23) vs. CLE: Intercepted pass in the second quarter and returned it 26 yards...Recorded five solo tackles and had three assists...(9/30) @ MIA: Returned an interception 28 yards to the Miami 11-yard line to set up a WR Jerry Porter touchdown reception...Had four solo tackles and two passes defensed...(10/14) @ SD: Intercepted a pass for the fourth consecutive game and returned it 66 yards for a touchdown...Recorded two solo tackles and an assist...(10/21) vs. KC: Recorded six solo tackles, assisted on two others and had a pass defensed...(10/28) @ TEN: Recorded four solo tackles and assisted on two...Had one pass defensed...(11/4) vs. HOU: Had six solo tackles and an assist...(11/11) vs. CHI: Recorded seven solo tackles and an assist...(11/18) @ MIN: Had three solo tackles...(11/25) @ KC: Recorded two solo tackles and had three assists...(12/2) vs. DEN: Had five solo tackles and assisted on two...Intercepted a pass in Denver territory to set up a K Sebastian Janikowski field goal...(12/9) @ GB: Recorded three solo tackles...(12/16) vs. IND: Had five solo tackles and two passes defensed...Intercepted pass in the second quarter...(12/23) @ JAX: Recorded seven solo tackles...(12/30) vs. SD: Had four solo tackles and assisted on another...2006: Played in all 16 games, starting 15 at outside linebacker...Recorded 110 tackles (88), 4.5 tackles for a loss and two passes defensed...(9/11) vs. SD: Led team with nine tackles...(9/17) @ BAL: Recorded seven tackles...(10/1) vs. CLE: Started at LB, recorded six tackles...(10/8) @ SF: Played on special teams, recorded seven tackles...(10/15) @ DEN: Played on special teams, recorded five tackles...(10/22) vs. AZ: Saw action at LB, recorded five tackles...(10/29) vs. PIT: Recorded seven tackles and deflected a pass that was intercepted by CB Nnamdi Asomugha and returned for a TD...(11/6) @ SEA: Recorded seven tackles...(11/12) vs. DEN: Started at LB and played on special teams, recording eight tackles...(11/19) @ KC: Recorded two tackles...(11/26) @ SD: Recorded four tackles...(12/3) vs. HOU: Led team with 10 tackles...(12/10) @ CIN: Collected nine tackles...(12/17) vs. STL: Recorded four tackles...(12/23) vs. KC: Notched six tackles...(12/31) @ NYJ: Recorded a career-high 11 tackles...Raiders second round selection (38th overall) in the 2006 NFL Draft.

COLLEGE: Former strong safety moved into the starting lineup midway through his redshirt freshman season at weakside linebacker before shifting to the strongside as a junior...In 48 games with the Miners, the defensive captain recorded 296 tackles (182) with 13 sacks...40 of his tackles stymied opposing scoring drives, coming on third down plays and he added three more drive-killing stops on fourth down plays...His 34.5 stops behind the line of scrimmage ranked third on the school's career record list...Registered a touchdown on a fumble recovery and added another touchdown on an interception return...As a senior in 2005, was an All-Conference USA second team selection after ranking third on the team with 85 tackles (44)...Had three sacks for minus-21 yards and seven stops for losses of 30 yards...Credited with three quarterback pressures and recovered a fumble...Deflected seven passes and gained 20 yards on an interception return...In 2004, All-Western Athletic Conference first team pick by The NFL Draft Report, adding second team honors from the league's media and coaches...Ranked third on the team with 62 tackles (48)...Second in the WAC with eight sacks for minus-59 yards (fourth-best season total in school history)...Collected 14 stops for losses of 74 yards, the ninth-best season total in UTEP annals...Also caused three fumbles, recovered two others, intercepted two passes and deflected four others...As sophomore in 2003, started 11 games at weakside linebacker and finished second on the team, collecting a career-high 118 tackles (67) with two sacks and 11.5 stops behind the line of scrimmage...Also returned an interception 56 yards for a touchdown and deflected a pass...Played in 11 games at weakside linebacker in 2002 as a redshirt freshman and started four times, recording 31 tackles (23) with two stops for losses and a pass break-up...Recovered a fumble that he returned 54 yards for a touchdown to help him earn The Sporting News All-WAC Freshman Team honors...Communications major.

PERSONAL: All-district honorable mention at Estacado High in Lubbock, Texas, adding all-city honors as a senior...Named team's Outstanding Defensive Back after registering 100 tackles and two interceptions his senior year as a strong safety...Also lettered in track and was a member of the National Honor Society...Father, Thomas Sr., was an All-American at Texas Tech who went on to play in NFL for the Kansas City Chiefs and St. Louis Cardinals...Cousin, Terry Ellis, is a member of the singing group, En Vogue.

YEAR	R TEAM	GP	GS	SACKS	YDS	INT	FF	FR
2006	OAK	16	15	0.0	0	0	0	0
2007	OAK	16	16	1.0	0	6	0	1
2008	OAK	16	16	1.0	8	1	1	0
NFL	TOTALS	48	47	2.0	8	7	1	1

CAREER SINGLE GAME HIGHS

Tackles: 11, twice, last (10/12/08) @ NO **Sacks**: 1, twice, last (9/14/08) @ KC

Interceptions: 1, seven times, last (11/23/08) @ DEN



MICHAEL HUFF

6-1 205

BORN: 3/6/83 RAIDERS: 4

NFL: 4

COLLEGE: TEXAS

Raiders 1st round pick in 2006.

PRO: Talented performer who has been a regular in the defensive backfield in each of his three seasons with the Raiders...Moved to FS before the 2008 season...Has 165 career tackles, one sack, one interception and 15 passes defensed...Has played in 48 games with 39 starts...2008: Appeared in all 16 games with seven starts...(9/8) vs. DEN: Started at FS...Made one tackle and assisted on another stop...(9/14) @ KC: Started at FS...Collected four tackles and credited with two passes defensed...(9/21) @ BUF: Started at FS...Registered two solo tackles and added an assist...(9/28) vs. SD: Started at FS...(10/12) @ NO: Started at FS...Recorded three tackles...(10/19) vs. NYJ: Recorded two tackles and two passes defensed...(10/26) @ BAL: Logged two solo tackles...(11/2) vs. ATL: Collected three tackles...(11/9) vs. CAR: Assisted on one tackle...(11/16) @ MIA: Saw time at S and on special teams...(11/23) @ DEN: Made two tackles...(11/30) vs. KC: Contributed one special teams tackle...(12/4) @ SD: Had one solo tackle...(12/14) vs. NE: Started at SS...(12/21) vs. HOU: Logged two solo tackles and contributed two special teams stops...(12/28) @ TB: Started as an additional DB...2007: Started all 16 games at SS...Logged 62 tackles and defensed one pass...(9/9) vs. DET: Second on the team with six solo tackles...(9/16) @ DEN: Recorded five solo tackles and an assist...Sacked QB in the first quarter...(9/23) vs. CLE: Had five solo tackles and one assist...(9/30) @ MIA: Recorded three solo tackles...(10/14) @ SD: Recorded seven solo tackles and one pass defensed...(10/21) vs. KC: Recorded six solo tackles and two passes defensed...(10/28) @ TEN: Had six solo tackles and one pass defensed...(11/4) vs. HOU: Recorded one solo

tackle and an assist...Forced a fumble and had a pass defensed...(11/11) vs. CHI: Recorded five solo tackles, assisted on another and had a pass defensed...(11/18) @ MIN: Had three solo tackles...(11/25) @ KC: Recorded seven solo tackles and assisted on two others...Intercepted a pass in Kansas City territory to set up K Sebastian Janikowski's first field goal...(12/2) vs. DEN: Had three solo tackles and assisted on another...Recorded three passes defensed...(12/9) @ GB: Recorded five solo tackles and two assists...(12/16) vs. IND: Had two solo tackles and two assists...(12/23) @ JAX: Recorded four solo tackles...(12/30) vs. SD: Had six solo tackles and one pass defensed...2006: Started all 16 games at SS...Recorded 78 tackles, 64 solo, one pass defensed and a safety...(9/11) vs. SD: Recorded three tackles...(9/17) @ BAL: Recorded two tackles...(10/1) vs. CLE: Notched seven tackles...(10/8) @ SF: Totaled six tackles...(10/15) @ DEN: Recorded four tackles...(10/22) vs. AZ: Tallied four tackles and a safety...(10/29) vs. PIT: Started at SS and recorded four tackles...(11/6) @ SEA: Racked up six tackles...(11/12) vs. DEN: Recorded six tackles...(11/19) @ KC: Logged nine tackles...(11/26) @ SD: Registered four tackles...(12/3) vs. HOU: Recorded one tackle...(12/10) @ CIN: Tallied seven tackles...(12/17) vs. STL: Started at SS, recording two tackles...(12/23) vs. KC: Collected six tackles...(12/31) @ NYJ: Recorded four tackles...Selected by the Raiders in the first round (seventh overall) of the 2006 NFL Draft.

COLLEGE: The first player in University of Texas history to win the Thorpe Award, given to the nation's top defensive back...Started 50 of 51 games during his career...In 51 games with the Longhorns, registered 318 tackles (191 solo) with two sacks for minus-18 yards and 26 stops for losses of 75 yards...Recovered three fumbles for 21 yards with a touchdown and also caused six fumbles...Set school career record with four interceptions returned for touchdowns, topping the previous mark of three...Only player to return two interceptions for scores in a season twice (2002-03)...His 162 yards on interception returns ranked fifth on the Longhorns all-time list...Ranked fourth in school history with three blocked kicks and his 44 pass deflections were sixth in Texas annals...First team All-American by The NFL Draft Report, American Football Coaches Association, Associated Press, Football Writers Association of America, The Sporting News and the Walter Camp Football Foundation...Started every game at strong safety as a senior while helping Longhorns to the National Championship and led a secondary that ranked fifth in the nation in pass defense (155.9 ypg) and second in lowest pass efficiency (91.3 rating)...Ranked second on the squad with 109 tackles (53) in 2005, including two sacks and 10 stops behind the line of scrimmage...Recovered two fumbles, returning one for a touchdown and also caused four fumbles...Picked off two passes, deflected 14 others and blocked a kick...As a junior, consensus All-Big 12 Conference choice after starting every game at strong safety in 2004...Posted 73 tackles (50) with 14 pass deflections and a pair of interceptions...In 2003 as a sophomore, saw action at cornerback while lining up mostly at strong safety and totaled 66 tackles (45) with four stops for losses...Blocked two kicks, batted away six passes and also intercepted two others...Freshman All-American third team pick after starting every game as a redshirt freshman, lining up at strong safety in 10 contests and at cornerback in three others...Recorded 70 tackles (43) while his 10 stops behind the line of scrimmage was the fifth-best season total by a Texas freshman (four ahead of him were all defensive linemen)...Also had two interceptions and 10 pass deflections...Also competed in track for the Longhorns as sprinter and member of the sprint relay teams...Youth and Community Services major.

PERSONAL: Excelled as a safety, cornerback and wide receiver during his three-year career at Nimitz High School in Irving, Texas...Recorded 238 tackles and returned three of his nine interceptions for scores during his final two seasons...Posted 127 tackles and five interceptions (two returned for scores) as a senior...Registered a career-high 18 tackles and an interception in one game...Also scored on a 69-yard run and a 40-yard catch in that contest...Collected 111 tackles and four interceptions (one returned for a touchdown) as a junior and had 12 receptions for 220 yards as a sophomore receiver...Was also a four-year letterman in track and finished seventh in the 100-meters at the 2000 USATF Junior Nationals...Brother, Marcus King, played at the University of Missouri while another brother, Terrence Holmes, played at Texas Southern.

YEAR	TEAM	GP	GS	SACKS	YDS	FF	FR	PD	INT	YDS
2006	OAK	16	16	0.0	0	0	0	1	0	0
2007	OAK	16	16	1.0	0	1	1	11	1	4
2008	OAK	16	7	0.0	0	0	0	5	0	0
NFL TO	TALS	48	39	1.0	0	1	1	17	1	4

CAREER SINGLE GAME HIGHS Tackles: 10 (11/19/06) @ KC Interceptions: 1 (11/25/07) @ KC Passes Defensed: 3 (12/2/07) vs. DEN

Sacks: 1 (9/16/07) @ DEN

Forced Fumbles: 1 (11/04/07) vs. HOU



SEBASTIAN 11 JANIKOWSKI

BORN: 3/2/78 6-2 250 RAIDERS: 10 NFL: 10

COLLEGE: FLORIDA STATE

Raiders 1st round pick in 2000.

PRO: Productive kicker who became the Raiders all-time scoring leader (905 points) in 2008... Eclipsed Pro Football Hall of Famer George Blanda's previous franchise mark of 863 points... Has led the team in scoring in each of his nine seasons...Has played in 141 games and seven postseason contests, including Super Bowl XXXVII...Owns the highest field goal percentage in Raiders history at 77.2...Has made 203 of 263 FG attempts and is 296 of 299 on PATs...Has topped the century mark in scoring in four of his nine professional seasons...Booted the longest field goal in club history, a 57-yarder, in overtime (10/19/08) vs. NYJ...The attempt also set an NFL record for longest overtime field goal...Topped his own Raiders distance record. having made a 56-yard field goal (9/14/08) @ KC...Also set a Raiders record with a 76-yard field goal attempt (9/28/08) vs. SD...Tied an NFL record with four field goals in one guarter (10/5/03) @ CHI...Has tied the team record for most field goals in a game (five) three times: (10/29/00) vs. DEN, (10/5/03) @ CHI and (11/18/07) @ MIN...Has made three or more field goals in a game 22 times and has booted four or more in a game eight times...Received AFC Special Teams Player of Week honors following his overtime field goal against the Jets in Week 7 of 2008...Named AFC Special Teams Player of the Month in September 2001...Won AFC Special Teams Player of the Week following Week 9 of his rookie year in 2000 and after Week 4 of 2005...Just the fifth kicker drafted in the first round of the NFL Draft...2008: Played in all 16 games...Led the team in scoring with 97 points...Made 24 of 30 field goal attempts, making five from 40 yards or longer...Converted 25 of 26 PATs...Set a Raiders record with a 56-vard field goal (9/14) @ KC...Broke his own franchise distance record and set an NFL mark for longest overtime field goal with a 57-yarder (10/19) vs. NYJ...Tied for second in the NFL with 22 touchbacks on kickoffs...Helped the Raiders rank 10th in the NFL in kickoffs, limiting opponents to an average start of 26.4... Also collected two special teams tackles... (9/8) vs. DEN: Good on two PAT attempts...(9/14) @ KC: Made three field goals, including a Raiders record 56-yarder in the first quarter...Also good from 25 and 40 yards...Added two extra points...(9/21) @ BUF: Perfect on three field goals (23, 35 and 32 yards)...Also made two PATs...(9/28) vs. SD: Good on three of four field goal attempts (22, 28, and 32)...Only miss came on a 76yarder, which set a Raiders record for longest attempt...Added a PAT...(10/12) @ NO: Onefor-three on field goal attempts...Good on a 24-yard attempt...Misses came on attempts of 57 and 59 yards...(10/19) vs. NYJ: Made three of four field goal attempts — including a careerlong and Raider record 57-yarder to win the game in OT...Attempt marked the longest over-

time field goal in NFL history...Also converted on attempts of 29 and 37 yards...Hit the upright on a 40-yard attempt in the second guarter...Also converted on a PAT...(10/26) @ BAL: Good on a 22-yard field goal and converted only PAT attempt...(11/2) vs. ATL: Handled kickoff duties...(11/9) vs. CAR: Went two-for-three on field goal attempts, converting from 38 and 45 yards...Broke the Raiders career scoring record with his 45-yard field goal in the third quarter...Increased his career points total to 865, eclipsing the Raiders record of 863 set by Blanda...(11/16) @ MIA: Scored seven points...Good on two of three field goal attempts...Connected from 21 and 37 yards out and hit the right upright on a 46-yard attempt...Added a PAT...(11/23) @ DEN: Totaled seven points...Contributed a 26-yard field goal...Perfect on four extra point attempts...(11/30) vs. KC: Made field goals from 25 and 51 yards...Added an extra point...(12/4) @ SD: Made one PAT...(12/14) vs. NE: Made two extra points...(12/21) vs. HOU: Good on field goals of 33 and 30 yards...Converted all three extra points...(12/28) @ TB: Good on a 25-yard field goal attempt...Tied a season-high with four extra points...With seven points, surpassed the 900-point (905) plateau for his career...2007: Played in all 16 games... Led the team in scoring with 97 points...Made 23 of 32 field goals, 13 of which were 40 yards or longer...Perfect (28/28) in PATs...Nearly connected on an NFL record long 64-yarder (11/4) vs. HOU...(9/9) vs. DET: Went three-for-three on extra points...Pushed a Detroit return man out of bounds on a kickoff...(9/16) @ DEN: Went one-for-two in field goal attempts and converted his lone PAT...Had successful onside kick in the third quarter...(9/23) vs. CLE: Made all four of his field goal attempts and both extra points...His 48-yard field goal in the fourth guarter proved to be the difference in the game...(9/30) @ MIA: Made all five of his extra point attempts...(10/14) @ SD: Made both of his extra point attempts...(10/21) vs. KC: Made a 37yard field goal and his only extra point attempt...(10/28) @ TEN: Went three-for-three in field goal attempts, including hitting a 54-yarder at the end of the first half...(11/4) vs. HOU: Made one of two field goal attempts and both PATs...(11/11) vs. CHI: Went two-for-two in field goal attempts — including a 52-varder that gave the Raiders a fourth guarter lead...(11/18) @ MIN: Five-for-five in field goal attempts, four of which were 42 yards or longer...Made his only extra point attempt...(11/25) @ KC: Two-for-two in field goal attempts and on extra points...(12/2) vs. DEN: Made two of his four field goal attempts and both PATs...(12/9) @ GB: Converted lone PAT...(12/16) vs. IND: Made both PATs...(12/23) @ JAX: Converted lone field goal attempt...(12/30) vs. SD: One-for-two in field goal attempts and was perfect on two PATs...Made a 53-yard field goal as time expired in the first half...2006: Played in all 16 games...Team's leading scorer for the seventh straight season with 70 points...Connected on 18 of 25 FG attempts, with a long of 55, and had seven touchbacks...Recorded three tackles...Tied his Raiders record (broken in 2008) with a 55-yard field goal (11/12) vs. DEN...(9/11) vs. SD: Had one kickoff...(9/17) @ BAL: Made two FGs (34 and 51 yards)...(10/1) vs. CLE: Made three PATs...(10/8) @ SF: Made two FGs (33 and 36 yards) — and two PATs...(10/15) @ DEN: Made one FG from 47 yards...(10/22) vs. AZ: Made two FGs (31 and 35 yards) and two PATs...(10/29) vs. PIT: Made two FGs on two attempts (19 and 41 yards) and two PATs...(11/6) @ SEA: Had one touchback...(11/12) vs. DEN: Made two FGs, including a 55-yarder that tied his Raiders record for longest FG (broken in 2008), plus one PAT...(11/19) @ KC: Made both FGs (41 and 36 yards) and one PAT...(11/26) @ SD: Made both PAT attempts, missed one FG attempt...(12/3) vs. HOU: Made two PAT attempts, missed three FG attempts...(12/10) @ CIN: Made one PAT attempt and one of two FG attempts...(12/17) vs. STL: Had one kickoff...(12/23) vs. KC: Made all three FGs (25, 37 and 53 yards)...(12/31) @ NYJ: Made lone FG attempt...2005: Played in all 16 games...Led the team in scoring for the sixth straight season with 90 points...Connected on 20 of 30 FG attempts and was perfect on 30 PATs...Kicked off 70 times and put 22 in the end zone with 11 touchbacks...Named AFC Special Teams Player of the Week for Week 4 when he was perfect on four FG attempts and accounted for 13 points in a 19-13 victory over Dallas (10/2)...Made at least three FG in three games...(9/8) @ NE: Kicked off four times, putting one into the end zone...Connected on both PATs...Missed only FG attempt from 43 yards...(9/18) vs. KC: Kicked off four times...Also hit both PATs and made one of two field goal tries, connecting from 29 yards in the second quarter...(9/25) @ PHI: Kicked off five times, putting three in the end zone with one touchback...Also converted on both PATs and made two of four field goals (28 and 26 yards)...(10/2) vs. DAL: Made all four FG attempts, including two of more than 40 yards (one being a season-long 49-yarder)...Connected on only extra point attempt...Also kicked off six times, putting five in the end zone, four touchbacks...Earned AFC Special Teams Player of the Week honors...(10/16) vs. SD: Converted both PATs...(10/23) vs. BUF: Made only FG attempt (25 yards)...Converted on all five PATs...Also kicked off seven times, placing one in the end zone...(10/30) @ TEN: Connected on both FG attempts (22 and 32 yards) and was perfect on four extra points...Kicked off seven times, putting six into the end zone (four touchbacks)...(11/6) @ KC: Perfect on three FG attempts (32, 49 and 48 yards) all in the first half...Kicked off six times...His "pooch" kicks helped limit Kansas City return specialist to just 15.8 yards per return...(11/13) vs. DEN: Kicked off four times, putting one in the end zone for a touchback... Also hit a 40-yard field goal in the fourth quarter and made both PATs...(11/20) @ WAS: Kicked the game-winning field goal from 19 yards in the fourth guarter to put the Raiders up by three points...Also connected on an extra point attempt and two other field goals (30 and 25 yards)...Kicked off five times (one touchback)...(11/27) vs. MIA: Kicked off five times, putting three in the end zone...Also connected on all three PATs...(12/4) @ SD: Kicked off three times, putting one in the end zone... Hit a 37-yard field goal to score the first points of the game in the first quarter...Also converted only PAT...(12/11) @ NYJ: Connected on a 42-yard FG attempt in the second quarter and on only extra point try after WR Jerry Porter's fourth quarter touchdown...Also kicked off three times...(12/18) vs. CLE: Connected on only PAT...Also kicked off twice...(12/24) @ DEN: Connected on a 43-yard field goal for the team's only score of the day in the fourth quarter...Also kicked off twice...(12/31) vs. NYG: Converted all three PATs...Also kicked off four times...2004: Played in all 16 games...Led the team in scoring for the fifth consecutive year and topped the century mark in scoring for the fourth time in five years (106 points)...Tallied his 100th field goal against Tampa Bay (9/26) when he drilled a 39-yarder in the third quarter...Recorded the most accurate season of his career, connecting on 89.3 percent of his FG attempts (25 of 28), while going 31 of 32 on extra points...Kicked off 76 times, putting 27 into the end zone (12 touchbacks)...Nailed a 19-yard field goal at Carolina (11/7) with nine seconds left to win the game... Also booted a game-winning field goal against Buffalo (9/19), connecting from 33 yards to put the Raiders ahead with 2:27 remaining...(9/12) @ PIT: Connected on field goals of 28 and 38 vards and made only PAT...Kicked off five times...(9/19) vs. BUF: Connected on field goals of 21 and 33 yards and made only PAT...33-yard FG with 2:27 remaining in the game proved to be the game-winner...Also recorded one tackle...(9/26) vs. TB: Good on three of four FG attempts (23, 40 and 39 yards)...The 39-yard field goal marked the 100th of his career...Perfect on three PATs...Kicked off seven times, putting three in the end zone (one touchback)...(10/3) @ HOU: Made one of two FG attempts, missing a 35-yarder, before connecting on a 50-yard attempt and made both PATs...Kicked off four times, placing one in the end zone...(10/10) @ IND: Perfect on two PATs...Kicked off three times, putting two in the end zone (one touchback)...(10/17) vs. DEN: Made his only FG attempt, a 35-yarder...Kicked off twice, putting one into the end zone for a touchback...(10/24) vs. NO: Scored a season-high 14 points, hitting all four field goals (28, 42, 44 and 40 yards) and both PATs...Kicked off seven times and put three in the end zone with two touchbacks...(10/31) @ SD: Perfect on two PATs and put all three kickoffs into the end zone with one touchback...(11/7) @ CAR: Perfect on two FG attempts, connecting from 26 yards in the first guarter and on a game-winning 19-yarder with just six seconds left in the game...Made all three PATs...Kicked off six times, putting one in the end zone...(11/21) vs. SD: Connected on a 31-yard field goal, his only attempt of the game...Perfect on two PATs...Kicked off four times, putting two into the end zone (one touchback)...(11/28) @ DEN: Kicked off five times, putting two into the end zone (one touchback)...Missed on a 48-vard FG attempt and connected on one of two PATs...(12/5) vs. KC: Connected on field goals of 27 and 36 yards and was perfect on three PATs...Kicked off six times, putting two into the end zone (one touchback)...(12/12) @ ATL: Connected on a season-long 52-yard field goal in the first quarter — his longest since making a then-career long 55-yarder on 11/2/03 at Detroit...Also connected on only extra point...Kicked off three times, placing one in the end zone...(12/19) vs. TEN: Connected on his only FG attempt (42 yards) in the fourth guarter and was perfect on five PATs...Kicked off seven times, putting a season-high four into the end zone with two touchbacks...(12/25) @ KC: Perfect on three FG attempts (40, 45 and 46 yards)...The 46-yarder put the Raiders ahead, 30-28, with just 1:03 left...Perfect on three PATs...(1/2/05) vs. JAX: Perfect on two FG attempts, connecting from 35 yards in the first quarter and from 27 on the last play of the first half...Kicked off three times...2003: Played in all 16 games and led the team in scoring for the fourth consecutive season with 94 points...Converted 88 percent (22 of 25) of FG attempts...Tied career and franchise single game highs with five FGs at Chicago (10/5)...(9/7) @ TEN: Converted on two FG attempts, both from 47 yards...Kicked off five times with two going into the end zone with one touchback...(9/14) vs. CIN: Converted all three FG attempts (26, 39 and 40 yards), including the game-winner...Kicked off six times with

two going into the end zone and one touchback...(9/22) @ DEN: Converted on only FG attempt of the game from 41 yards...Kicked off three times with two touchbacks...(9/28) vs. SD: Converted both FG attempts from 23 and 46, the game-winner...Kicked off seven times with two going into the end zone and one touchback...(10/5) @ CHI: Converted on five of six FG attempts, tying a personal best for field goals made and attempts...Made field goals from 32, 33, 36, 39 and 49 yards with one blocked...Kicked off six times with four going into the end zone and one touchback...Missed his first PAT of his career following 147 straight...(10/12) @ CLE: Converted on lone PAT and kicked off twice with one going into the end zone...(10/20) vs. KC: Converted on only FG attempt from 27 yards and one PAT...Kicked off three times...(11/2) @ DET: Converted two of three FG attempts from 24 and a then-franchise record 55 yards...Kicked off three times and made lone PAT...(11/9) vs. NYJ: Converted only FG attempt from 22 yards...Kicked off six times with one going into the end zone for a touchback...(11/16) vs. MIN: Missed Ione FG attempt from 52 yards...Kicked off five times with one going into the end zone...(11/23) @ KC: Converted on only FG attempt from 41 yards...Made all three PATs and kicked off five times...(11/30) vs. DEN: Connected on both FG attempts (46 and 48 yards)...Kicked off three times with one going into the end zone...(12/7) @ PIT: Didn't attempt a field goal, made one PAT...Kicked off twice with one going into the end zone...(12/14) vs. BAL: Made both FG attempts (23 and 37 yards)...Made both PATs while kicking off five times with one going into the end zone...(12/22) vs. GB: Kicked off twice and made only PAT of the game...(12/28) @ SD: Converted both PATs...Kicked off three times...2002: Played in all 16 games while leading the team in scoring for the third straight season with 128 points, second-highest in team history behind Jeff Jaeger (132 in 1993)...The 128-point performance ranked first in the AFC and was tied for fourth in the NFL...Posted career highs in FG attempts with 33 and field goals made with 26...Also set career highs in kickoffs (97), kickoffs into the end zone (48) and touchbacks (22 - led NFL)...Finished the season by making 18 of his last 20 FGs...(9/8) vs. SEA: Converted on only FG attempt, a 27-varder...Had six kickoffs with three going into the end zone and two touchbacks...Connected on all four PATs...(9/15) @ PIT: Connected on three of four FG attempts from 27, 41 and 45 while missing from 46...Had seven kickoffs with four going into the end zone...Made all three PATs...(9/29) vs. TEN: Converted on lone FG attempt from 28 yards...Had nine kickoffs with seven going into the end zone and six touchbacks...Made all seven PATs...(10/6) @ BUF: Had eight kickoffs with six going into the end zone and five touchbacks...(10/13) @ STL: Converted on two of three FG attempts from 32 and 45 while missing from 35...Had four kickoffs with two going into the end zone...(10/20) vs. SD: Had five kickoffs with one going into the end zone for a touchback... Made all three PATs and missed two FG attempts...(10/27) @ KC: Connected on one of two field goals from 32 yards and had a 44-yard attempt blocked, the first block of his career... Kicked off three times with two going into the end zone...(11/3) vs. SF: Connected on both FG attempts from 23 and 42...Had six kickoffs with two going into the end zone and one touchback...(11/11) @ DEN: Converted on both FG attempts from 32 and 47 yards...Made all three PATs...Had seven kickoffs with four going into the end zone with one touchback...(11/17) vs. NE: Converted on two of three FG attempts from 28 and 39 yards and had one blocked from 49 yards...Had six kickoffs with one going into the end zone...Made all three PATs...(11/24) @ AZ: Converted on both FG attempts from 37 and 51 and all five PATs...Had eight kickoffs with four going into the end zone and one touchback...Also had one tackle...(12/2) vs. NYJ: Converted on all four FG attempts from 23, 29, 36 and 48 yards...Made both PATs...Kicked off seven times with two going into the end zone...(12/8) @ SD: Converted on two of three FG attempts from 20 and 51, tying a season-long, while missing from 49...Kicked off six times with four going into the end zone and two touchbacks to bring his total to an NFL season-high 19...Made all three PATs...(12/15) @ MIA: Converted all three FG attempts from 26, 38 and 45 yards...Kicked off five times with two going into the end zone...Made only PAT...(12/22) vs. DEN: Converted four PATs and kicked off five times with two going into the end zone with one touchback...(12/28) vs. KC: Converted sole FG attempt from 27 yards out and all three PATs... Postseason: (1/12/03) vs. NYJ: Converted three of four FG attempts (29, 31 and 34) in AFC Divisional Playoffs...Made all three PATs and kicked off seven times with none going into the end zone...(1/19/03) vs. TEN: Connected on both FG attempts from 32 and 43 yards...Made all five PATs in the AFC Championship Game...Kicked off seven times with no touchbacks... Super Bowl XXXVII (1/26/03) vs. TB: Made only FG attempt from 40 yards...Kicked off five times with one going into the end zone and one touchback...2001: Played in 15 games, missing the final regular season contest...Had 111 points to lead the team for the second straight

season...Connected on 23 of 28 FG attempts...The 23 field goals were the most made since 1996 (Cole Ford, 24)...Converted on 11 of 12 attempts...Made at least two field goals in seven contests...Made at least three field goals in three games and four field goals in two games... Converted all 42 PATs to rank first in the AFC and fourth in the NFL...His 82 kickoffs tied for second in the AFC and third in the NFL...Of the 82 kickoffs, 23 were 70-plus yards to rank third in the AFC and fifth in the NFL...Had 12 touchbacks, tied for second in the NFL...Ranked fourth in the AFC and eighth in the NFL in touchback percentage (14.6)...Finished third in the AFC and tied for fifth in the NFL in kickoffs that reached the end zone with 23...Finished with 11 opponent possessions starting inside the opponents 20-yard line (second in the AFC and tied for third in the NFL)...(9/9) @ KC: Connected on all four FG attempts from 43, 42, 36 and one from 31 yards with 15 seconds remaining in the game for the win...(9/23) @ MIA: Connected on all three FG attempts (42, 25 and 45)...Connected on all eight FG attempts and six PATs in September to win AFC Special Teams Player of the Month honors...(10/14) @ IND: Converted on three of four FG attempts, missing a 59-yarder...Connected on field goals from 39, 42 and from 37 yards with 2:22 remaining in the game to extend the lead for the win...(12/15) @ SD: Made FG attempt from 20 and one from 31 yards with 1:11 remaining in the game for the win...Postseason: (1/12/02) vs. NYJ: Connected on all three FG attempts (21, 41 and 45) in AFC Wild Card Game...Had eight kickoffs with no touchbacks...Also made one tackle... Made all four PATs...(1/19/02) @ NE: Connected on both field goals from 38 and 45 yards in AFC Divisional Playoff Game...Had five kickoffs with no touchbacks...Made the game's only PAT...2000: Had a team-high 112 points to rank fifth in the AFC and ninth in the NFL...The 112 points were the most scored by a Raider since 1993 (Jaeger, 132)...Had 83 kickoffs with 23 going into the end zone and 14 touchbacks, good for second in the NFL...Connected on 22 of 32 field goals to rank ninth in the AFC...Tied for first in the AFC by making a then-career long 54-yard field goal...Connected on all 46 PATs to rank second in the AFC and NFL...The 46 PATs were the most by a Raider since 1983 (Chris Bahr, 51)...(9/10) @ IND: Had seven kickoffs, all going into the end zone with a season-high three touchbacks...Also made his first career field goal from 24 yards...(10/15) @ KC: Had five kickoffs with one touchback...Also connected on two of four FG attempts, including the game-winner from 43 yards...(10/29) @ SD: Connected on five field goals, tying Jaeger's franchise record...Converted on a 54-yard field goal to tie George Fleming (10/1/61) and Jaeger (10/4/92) for the club's record...Also connected on a 24-yarder to win the game...Postseason: (1/6/01) vs. MIA: Connected on two of three field goals from 33 and 36 yards in the AFC Divisional Playoff Game...Also had six kickoffs, four going into the end zone and one touchback...(1/14/01) vs. BAL: Connected on one field goal from 24 yards in AFC Championship Game...Selected by the Raiders in the first round (17th overall) of the 2000 NFL Draft.

COLLEGE: In only three seasons, left Florida State ranked second on the school's career scoring list with 324 points...In 1999, consensus All-American and All-Atlantic Coast Conference first team selection...Recipient of the Lou Groza Award, given to the nation's top kicking specialist...Led the team in scoring with 116 points, the third-highest season total in school history...Connected on 23 of 30 field goals and all 47 extra point attempts...His 23 field goals rank behind his 1998 school season record of 27... Against North Carolina State, connected on field goals from 30, 47, 22, 31 and 47 yards and had three PATs...His five field goals tied the school game record, first set by Bill Capece vs. Pittsburgh in 1980 and matched his own mark set vs. Maryland in 1998...As a sophomore, won his first Lou Groza Award...Named All-American by the Associated Press. Football Writer's Association and Football News...First team All-ACC pick...Set school and ACC records for field goals in a season with 27...Made 27 of his 32 attempts (84.4 percent)...Set the ACC and Florida State season kicker scoring record with 123 points, which also ranked second on the FSU all-time season scoring list...Led the nation with an average of 2.25 field goals per game...Against Duke, made a career-high eight PATs to go with a 35- and 40-yard field goal... As a freshman in 1997, led the Seminoles in scoring with 85 points...Began the season as the starter on kickoffs...Made 16 of 21 field goals and converted 37 of 39 extra points...Ranked sixth in the nation with 1.45 field goals per game and 30th with 7.64 points per game...His 56-yarder set a school record...General Studies major.

PERSONAL: Played football only in his senior season at Seabreeze High in Daytona Beach, Fla....Was 31 of 31 on extra points and 9 of 15 on field goals...Nailed a career-long 60-yarder against Palatka, which was also the second-longest field goal in state history...Also hit field goals from 56, 53 and 51 yards...Had just two kickoffs returned and 80 percent went through

the end zone...First team All-USA selection by USA Today and also earned All-American accolades...Selected to play in the Florida-Georgia All-Star Game...Listed as the state's top kicking prospect on the Florida Times-Union Super 75...Scored a state record 69 goals as a senior for the school's soccer team...Former member of the Polish national under-17 soccer team... Turned down various soccer contract offers in South America to enroll at Florida State.

					sc	ORING	à					
YEAR	TEAM	GP	FG	FGA	PCT	LG	BLK	ΧP	XPA	PCT	BLK	PTS
2000	OAK	14	22	32	68.8	54	0	46	46	100.0	0	112
2001	OAK	15	23	28	82.1	52	1	42	42	100.0	0	111
2002	OAK	16	26	33	78.8	51	2	50	50	100.0	0	128
2003	OAK	16	22	25	88.0	55	1	28	29	96.6	0	94
2004	OAK	16	25	28	89.3	52	0	31	32	96.9	1	106
2005	OAK	16	20	30	66.7	49	1	30	30	100.0	0	90
2006	OAK	16	18	25	72.0	55	0	16	16	100.0	0	70
2007	OAK	16	23	32	71.9	54	1	28	28	100.0	0	97
2008	OAK	16	24	30	80.0	57	0	25	26	96.2	1	97
NFL TO	TALS	141	203	263	77.2	57	6	296	299	99.0	2	905

					FIELD	GOALS					
YEAR	TEAM	1-19	PCT	20-29	PCT	30-39	PCT	40-49	PCT	50+	PCT
2000	OAK	1/1	100.0	6/6	100.0	6/7	85.7	8/14	57.1	1/4	25.0
2001	OAK	0/0	0.0	7/7	100.0	9/10	90.0	6/9	66.7	1/2	50.0
2002	OAK	0/0	0.0	10/11	90.9	7/8	87.5	7/12	58.3	2/2	100.0
2003	OAK	0/0	0.0	6/6	100.0	6/6	100.0	9/10	90.0	1/3	33.3
2004	OAK	1/1	100.0	7/7	100.0	7/8	87.5	8/10	80.0	2/2	100.0
2005	OAK	1/1	100.0	7/8	87.5	5/6	83.3	7/12	58.3	0/3	0.0
2006	OAK	1/1	100.0	2/3	66.7	9/11	81.8	3/3	100.0	3/7	42.9
2007	OAK	0/0	0.0	4/4	100.0	6/7	85.7	7/10	70.0	6/11	54.5
2008	OAK	0/0	0.0	11/11	100.0	8/8	100.0	2/4	50.0	3/7	42.9
NFL TO	TALS	4/4	100.0	60/63	95.2	63/71	88.7	57/84	67.9	19/41	46.3

		2008 G		-GAME S	STATIST	ics			
OPPONENT	FGA	FGM	10-19	20-29	30-39	40-49	50-59	60+	PATS
9/8 vs. DEN	0	0	0-0	0-0	0-0	0-0	0-0	0-0	2-2
9/14 @ KC	3	3	0-0	1-1	0-0	1-1	1-1	0-0	2-2
9/21 @ BUF	3	3	0-0	1-1	2-2	0-0	0-0	0-0	2-2
9/28 vs. SD	4	3	0-0	2-2	1-1	0-0	0-0	0-1	1-1
10/12 @ NO	3	1	0-0	1-1	0-0	0-0	0-2	0-0	0-0
10/19 vs. NYJ	4	3	0-0	1-1	1-1	0-1	1-1	0-0	1-1
10/26 @ BAL	1	1	0-0	1-1	0-0	0-0	0-0	0-0	1-1
11/2 vs. ATL	0	0	0-0	0-0	0-0	0-0	0-0	0-0	0-0
11/9 vs. CAR	3	2	0-0	0-0	1-1	1-1	0-1	0-0	0-0
11/16 @ MIA	3	2	0-0	1-1	1-1	0-1	0-0	0-0	1-1
11/23 @ DEN	1	1	0-0	1-1	0-0	0-0	0-0	0-0	4-4
11/30 vs. KC	2	2	0-0	1-1	0-0	0-0	1-1	0-0	1-1
12/4 @ SD	0	0	0-0	0-0	0-0	0-0	0-0	0-0	1-1
12/14 vs. NE	0	0	0-0	0-0	0-0	0-0	0-0	0-0	2-3
12/21 vs. HOU	2	2	0-0	0-0	2-2	0-0	0-0	0-0	3-3
12/28 @ TB	1	1	0-0	1-1	0-0	0-0	0-0	0-0	4-4
TOTAL	30	24	0-0	11-11	8-8	2-4	3-6	0-1	25-26

CAREER SINGLE GAME HIGHS

Kickoffs: 9 (9/29/02) vs. TEN

In End Zone: 7, twice, last (9/29/02) vs. TEN

Touchbacks: 6 (9/29/02) vs. TEN

Field Goals Made: 5, three times, last (11/18/07) @ MIN Field Goals Attempted: 6, twice, last (10/5/03) @ CHI

Field Goal Long: 57 (10/19/08) vs. NYJ Field Goal Long Attempt: 76 (9/28/08) vs. SD



CHRIS JOHNSON

37 CB

200

NFL: 6

BORN: 9/25/79 RAIDERS: 3

COLLEGE: LOUISVILLE Green Bay, 2003-04; St. Louis, 2005.

Signed by the Raiders as a free agent in March, 2007.

PRO: Experienced defensive back has seen action in 41 games, including 28 with the Raiders over two seasons...2008: Appeared in 15 games...Started seven contests at CB...Tied for the team lead and set a career high with three interceptions...Totaled 35 tackles, 12 passes defensed and one forced fumble...(9/8) vs. DEN: Saw action at CB and on special teams...(9/14) @ KC: Saw time in a reserve role...(9/21) @ BUF: Inactive...(9/28) vs. SD: Recorded first career interception...Credited with a pass defensed...Registered one solo tackle for a loss...(10/12) @ NO: Saw action at CB and on special teams...(10/19) vs. NYJ: Saw time in a reserve capacity...(10/26) @ BAL: Saw time at CB and on special teams...(11/2) vs. ATL: Appeared on special teams...(11/9) vs. CAR: Made first start of the season at CB...Had three solo tackles...Credited with a career-high three passes defensed...(11/16) @ MIA: Tied a career high with nine tackles...Forced a fumble...(11/23) @ DEN: Started at CB...Had two passes defensed...(11/30) vs. KC: Started at CB...Intercepted second pass of the season and returned it 44 yards...Credited with one pass defensed...(12/4) @ SD: Started at CB...Made two solo tackles...(12/14) vs. NE: Started at CB...Had five solo tackles and assisted on an additional stop...Recorded one pass defensed...(12/21) vs. HOU: Started at CB...Had three solo tackles and assisted on another stop...Intercepted a pass in the fourth guarter...Credited with three passes defensed...(12/28) @ TB: Started at CB and had four solo tackles...Added one pass defensed...2007: Saw action in 13 games at CB and special teams, contributing 10 special teams tackles...Was inactive 10/21-11/4...Recorded one solo tackle, two assists and two passes defensed at CB...(9/16) @ DEN: Recorded one special teams tackle...(9/23) vs. CLE: Recorded one special teams tackle...(11/11) vs. CHI: Assisted on two tackles and had a pass defensed...(11/18) @ MIN: Recorded two special teams tackles...(11/25) @ KC: Made one special teams tackle...(12/2) vs. DEN: Recorded two special teams tackles...(12/9) @ GB: Had one solo tackle and recorded one special teams tackle...(12/16) vs. IND: Had one pass defensed...(12/30) vs. SD: Had one special teams tackle...2006: Acquired by the Kansas City Chiefs and released before the start of the season...2005: Acquired by the St. Louis Rams in 2005 and saw action in 14 games, starting one...Inactive for two games with a back injury...Recorded 25 tackles (22 solo)...Also had 38 kickoff returns for 857 yards (22.6 avg.) and a 99-yard touchdown return...(9/11) @ SF: Made NFL debut and had four kickoff returns for 55 yards...(9/18) @ AZ: Had two tackles and one pass defensed...(9/25) vs. TEN: Forced first career fumble...(10/2) @ NYG: Returned six kickoffs for 146 yards...(10/9) vs. SEA: Took back six kickoffs for 202 yards, including a career-best 99-yard return for his first career touchdown... (11/20) vs. AZ: Had a career-high nine tackles and had one pass defensed...(11/27) @ HOU: In his first NFL start, registered seven tackles...2004: Did not play...2003: Drafted by the Green Bay Packers in the seventh round (245th overall) of the 2003 NFL Draft.

COLLEGE: A two-year letterwinner at Louisville after transferring from Blinn Junior College (Brenham, Texas)...Played in 26 games at Louisville with eight starts...Posted 44 total tackles (32 solo), one tackle for a loss and seven passes defensed...As a senior, played in all of Louisville's 13 games and started seven contests...Was a starter in seven of the last eight games...Also a standout on both the punt and kickoff coverage units, which ranked among the nation's best... Provided depth to a talented secondary as a junior...Broke into the starting lineup at the Liberty Bowl against BYU...Had fourth quarter interception in his first major bowl game, sealing the Cardinals 28-10 victory over the Cougars...Honorable mention junior college All-America choice following his sophomore season at Blinn JC...Logged seven interceptions and a pair of blocked field goals in 2000...Justice Administration major.

PERSONAL: Three-year starter in the secondary at Pinetree (Longview, Texas) High School... Two-time all-district selection in football...Picked off 12 passes as a senior, helping Pinetree to a 7-3 mark...Also earned three letters in track and field, making regionals in the 200, 4x100, long jump and triple jump.

YEAR	TEAM	GP	GS	SACKS	YDS	FF	FR	PD	INT	YDS
2005	STL	13	1	0.0	0	1	1	4	0	0
2006	DNP	-	-	-	-	-	-	-	-	-
2007	OAK	13	0	0.0	0	0	0	2	0	0
2008	OAK	15	7	0.0	0	1	0	12	3	68
NFL TO	OTALS	41	8	0.0	0	2	1	18	3	68

CAREER SINGLE GAME HIGHS

Interceptions: 1, three times, last (12/21/08) vs. HOU

Return Yards: 44 (11/30/08) vs. KC Tackles: 9, twice, last (11/16/08) @ MIA Passes Defensed: 3 (11/9/08) vs. CAR



MARCUS JOHNSON

78

BORN: 12/1/81 6-6 320 RAIDERS: 1 NFL: 5

COLLEGE: MISSISSIPPI

Minnesota, 2005-08.

Signed by the Raiders as a free agent in April, 2009.

PRO: Versatile lineman has started in the NFL at both G and T...Has seen action in 47 contests with 18 starts...2008: Saw action in seven games for the Minnesota Vikings...Inactive for 10 games including the postseason...Played in a reserve role in the season's first four contests...2007: Played in all 16 games...(10/28) vs. PHI: Played entire second half at RT...(12/2) vs. DET: Member of kickoff return wedge that helped return team set a Minnesota record with a 28.7 average...Also blocked for longest play in team history with a 104-yard return for a touchdown...(12/17) vs. CHI: Saw time at RT...2006: Started 10 games at RT...Helped RB Chester Taylor rush for 1,214 yards, the fourth-highest total in franchise history...(10/22) @ SEA: Started at RT...Helped block for a Vikings-record 95-yard touchdown run by Taylor...2005: Played in 14 games (eight starts), including the opening four contests at RG...(9/11) vs. TB: Became the first Minnesota rookie to start a season opener at G...(9/25) vs. NO: Started at RG and helped RB Mewelde Moore rush for 101 yards...(11/21) @ GB: Stepped into lineup at RT in first quarter of "Monday Night Football" contest...Helped Moore rush for 122 yards...Selected by the Vikings in the second round (49th overall) of the 2005 NFL Draft.

COLLEGE: Started all of his 48 games at Mississippi, opening 45 at RG and three at RT... Earned second team All-SEC honors as a senior...Played in 2005 Senior Bowl...Team captain

as a senior...Protected eventual No. 1 overall pick QB Eli Manning from 2001-03...Played alongside older brother. Belton (who would play for the Cincinnati Bengals), in 2001-02...Did not allow a defender more than two tackles in any game as a senior...Earned J. Richard Price Courage and Compassion Award as a rising senior...Criminal Justice major.

PERSONAL: Three-year starter for Coffeeville (Miss.) High School...Named first team allstate as a senior...Named to Super Prep All-Dixie Team...Played both offensive and defensive line as a junior and senior.



WILLIAM **JOSEPH**

BORN: 9/3/79

6-5

310 NFL: 6

RAIDERS: 2 COLLEGE: MIAMI

NY Giants, 2003-07.

Signed by the Raiders as a free agent in March, 2008.

PRO: Experienced defensive lineman has played both tackle and end...Has played in 63 games with 17 starts...Recorded 82 tackles (53 solo), seven sacks, two forced fumbles and six passes defensed...2008: Saw action in eight games, contributing at DT and on special teams...Spent training camp with the Raiders and was released before the regular season...Signed to the active roster on 11/5...Collected eight tackles and added a quarterback hurry...(11/9) vs. CAR: Made Raiders debut on special teams...(11/16) @ MIA: Saw time at DT and on special teams...(11/23) @ DEN: Assisted on one tackle...(11/30) vs. KC: Recorded a solo tackle...(12/4) @ SD: Contributed one solo stop...(12/14) vs. NE: Assisted on a season-high three tackles...(12/21) vs. HOU: Had one solo tackle...(12/28) @ TB: Registered a quarterback hurry...Assisted on a special teams tackle...2007: Member of the Giants Super Bowl XLII Championship team but didn't play during the regular season...Placed on Injured Reserve following the first week...2006: Played in all 16 games with three starts at defensive end...Finished the season with 21 tackles (13), two sacks, two passes defensed and one forced fumble...(10/23) @ DAL: Notched his first sack of the season...(11/12) vs. CHI: Started at left end and had four tackles (one)...(12/10) @ CAR: Recorded one sack and forced a fumble...2005: Started 10 games...Finished the season with 19 tackles (14), two sacks, three passes defensed and one fumble recovery...(9/11) vs. AZ: Had three tackles (two), one sack and one pass defensed...Broke up a pass in the first guarter and sacked Cardinals QB for a 9-yard loss...(11/13) vs. MIN: Logged four tackles...Played a key role in limiting the Vikings to 12 yards rushing...Postseason: (1/8/06) vs. CAR: Recorded five tackles (three) in the NFC Wild Card Game...2004: Played in 15 games with four starts...Finished the season with 25 tackles (20), two sacks and two passes defensed...(10/3) @ GB: Had one solo tackle and a pass defensed...(10/24) vs. DET: Made his first career start at right defensive tackle...Finished with two tackles...(12/26) @ CIN: Started at right defensive tackle and finished with four solo tackles, all for no gain or losses...2003: Played in 14 games as a rookie, primarily as a reserve DT...Finished the season with six tackles, one sack and one forced fumble...(9/7) vs. STL: Recorded one tackle, one sack and a forced fumble...Made an immediate impact in his NFL debut by sacking the Rams QB in the end zone and forcing a fumble that was recovered by the Giants for their first touchdown of the season...First round pick (25th overall) by the Giants in the 2003 NFL Draft.

COLLEGE: Started all 47 games, including bowl games, in four seasons at Miami, where he was credited with 199 tackles (87), 19.5 sacks, 46 tackles for a loss and 75 quarterback pressures...All-Big East Conference first team selection as a senior in 2002...Started every game at left defensive tackle, recording 51 tackles (21) with five sacks for minus-35 yards...Led the team with 29 quarterback pressures and 15 stops for losses of 60 yards...Also deflected five passes...As a junior in 2001, earned third team All-American recognition by the Associated Press...Second team All-Big East Conference selection by the conference's head coaches...

Led the team in sacks (10 for 69 yards) and tackles for loss (19 for 85 yards)...His 10 sacks tied for 10th on the Miami single season sacks list with Kevin Patrick (1993)...Ranked fourth on the team in tackles with 59 (34) and caused four fumbles...Posted sacks in six games, including the last four straight...Had 17 quarterback pressures...Liberal Arts major.

PERSONAL: Named All-Southeast by National Recruiting Advisor, adding Florida SuperPrep Top 50, Florida Times-Union Super 75, St. Petersburg Times honorable mention, Florida Class 6A All-State second team and first team All-Dade County honors at Edison (Miami, Fla.) High School...Also played at defensive tackle...As a defensive end, he recorded 109 tackles, 17 sacks, 12 stops for losses, six fumbles caused and four fumbles recovered as a senior...Totaled 90 tackles and 11 sacks as a junior...Began his high school career as an offensive lineman...Brother, Carlos, was a teammate and the starting left offensive tackle for the Hurricanes.

VEAD	TEAM	OB	-00	CAOKO	VDC		
YEAR	TEAM	GP	GS	SACKS	YDS	FF	FR
2003	NYG	14	0	1.0	6	1	0
2004	NYG	15	4	2.0	12	0	0
2005	NYG	10	10	2.0	14	0	1
2006	NYG	16	3	2.0	9	1	0
2007	NYG	0	0	0.0	0	0	0
2008	OAK	8	0	0.0	0	0	0
NFL TO	TALS	63	17	7.0	41	2	1



TOMMY KELLY

93 DT

BORN: 12/27/80 6-6 300 RAIDERS: 6 NFL: 6 COLLEGE: MISSISSIPPI STATE

Signed by the Raiders as a free agent in May, 2004.

PRO: Versatile, stellar defensive lineman has seen action in 65 games with 53 starts in five seasons...Led the team in sacks as a rookie...Career totals include 17.5 sacks for losses of 133 yards, six forced fumbles, one fumble recovery and six passes defensed...2008: One of six Raiders to start all 16 games...Ranked third on the team with 4.5 sacks for losses totaling 26 yards...Accumulated 55 tackles (31 solo)...Added eight guarterback hurries...(9/8) vs. DEN: Had three solo tackles and an assist...(9/14) @ KC: Had one solo tackle and an assist...(9/21) @ BUF: Recorded three tackles...(9/28) vs. SD: Racked up three tackles...(10/12) @ NO: Tallied four total tackles...Credited with one quarterback hurry...(10/19) vs. NYJ: Recorded his first sack of the season, tackling QB for an 8-yard loss...Notched four tackles...(10/26) @ BAL: Tallied four total tackles...(11/2) vs. ATL: Racked up four solo tackles and three assists...(11/9) vs. CAR: Sacked QB for a 7-yard loss...Tallied four tackles...(11/16) @ MIA: Credited with 1.5 sacks for losses totaling five yards...Made five solo tackles and an assist...Had two quarterback hurries...(11/23) @ DEN: Started at DT...(11/30) vs. KC: Collected four total tackles and a sack for a 6-yard loss...Credited with one quarterback hurry...(12/4) @ SD: Had two solo tackles and an assist...(12/14) vs. NE: Assisted on two tackles...(12/21) vs. HOU: Made three solo tackles...(12/28) @ TB: Had two solo tackles and an assist...2007: Played in seven games, starting six before suffering season-ending injury...Recorded one sack and one pass defensed...Missed the final nine games of the season after being placed on Injured Reserve with a right knee injury...(9/9) vs. DET: Made two solo tackles...(9/16) @ DEN: Recorded six solo tackles and an assist...(9/23) vs. CLE: Had four solo tackles and a pass deflection...Blocked game-winning field goal attempt as time expired to preserve Oakland's first win...(9/30) @ MIA: Recorded three solo tackles and one sack...(10/14) @ SD: Recorded two solo tackles...(10/21) vs. KC: Saw time on the defensive line...Recorded six solo tackles and an assist...(10/28) @ TEN: Had four solo tackles and an assist...(11/4) vs. HOU: Placed on Injured Reserve for the remainder of the season...2006: Started all 16 games at both DT and DE, logged 3.5 sacks, forced one fumble and defensed three passes...(9/11) vs. SD: Recorded three tackles...(9/17) @ BAL: Recorded one tackle...(10/1) vs. CLE: Recorded one tackle...(10/8) @ SF: Registered four tackles...(10/15) @ DEN: Started at defensive tackle, led team with seven tackles, defensed one pass...(10/22) vs. AZ: Tallied three tackles...(10/29) vs. PIT: Collected six tackles and two sacks...(11/6) @ SEA: Recorded 10 tackles...(11/12) vs. DEN: Logged two tackles...(11/19) @ KC: Racked three tackles...(11/26) @ SD: Recorded four tackles and a half-sack...(12/3) vs. HOU: Recorded seven tackles, one sack and defensed one pass...(12/10) @ CIN: Registered six tackles...(12/17) vs. STL: Tallied four tackles...(12/23) vs. KC: Recorded three tackles...(12/31) @ NYJ: Recorded four tackles...2005: Played in all 16 games with 12 starts, eight at DE and four at DT...Recorded 46 tackles, including 36 solo stops, along with 4.5 sacks for 39 yards in losses, three forced fumbles and a pass defensed...Tied a club single-game record with a career-high three sacks in Week 9 @ KC (11/6)...Began the season playing primarily at end and moving inside on passing downs, but saw increased time at DT late in the year...Also saw action on special teams...(9/8) @ NE: Recorded one solo tackle...(9/18) vs. KC: Registered three solo tackles...(9/25) @ PHI: Played at DE and recorded one solo tackle...(10/2) vs. DAL: Contributed four solo tackles...(10/16) vs. SD: Tallied three solo tackles...(10/30) @ TEN: Lined up at DE and DT, registering four tackles (one)...(11/6) @ KC: Registered three solo tackles and a pair of forced fumbles...All three tackles were quarterback sacks, a career high...Knocked the ball out of QB's hand on Kansas City's opening possession, setting up a field goal...Caused another fumble in the third quarter when he again got to QB...Third sack came on Kansas City's final drive when he dropped QB for a 7-yard loss...(11/13) vs. DEN: Made one tackle...(11/20) @ WAS: Recorded three solo tackles and an assist...Had one forced fumble in the first quarter that was recovered by S Stuart Schweigert, setting up the Raiders first score...(11/27) vs. MIA: Recorded three solo tackles and an assist...Also assisted on a sack for a 2-yard loss...(12/4) @ SD: Contributed three solo tackles...(12/11) @ NYJ: Registered four solo tackles and an assist...(12/18) vs. CLE: Started at DT and recorded a pair of tackles...(12/24) @ DEN: Recorded a season-high seven tackles (four)...(12/31) vs. NYG: Registered one tackle and an assist...Sacked NY QB for a 9-yard loss...Also had one pass defensed...2004: Played in 10 games, starting three at DT...Led team with four sacks for 35 yards in losses...Three of his sacks came in the first three games of his career...Also batted down two passes, forced two fumbles and recovered another...Inactive for the first six games of the season...(10/24) vs. NO: Made his professional debut at DT and made one tackle and a 2-yard sack...(10/31) @ SD: Made two tackles and had an 8-yard sack...(11/7) @ CAR: Made three tackles...Recorded his third sack in as many games, dropping Carolina QB for a 15yard loss and forcing a fumble...(11/21) vs. SD: Made first career start at DE and recorded three tackles and one pass defensed...Also played on special teams...(11/28) @ DEN: Recorded two tackles and one pass defensed...Also played on special teams...(12/12) @ ATL: Made three tackles...Also played on special teams...(12/19) vs. TEN: Made two tackles...Recorded his fourth sack of the season, dropping Tennessee QB for a 10-yard loss and forcing a fumble on the play...(12/25) @ KC: Made four tackles...(1/2/05) vs. JAX: Recorded his first career fumble recovery...Signed by the Raiders as an undrafted rookie free agent.

COLLEGE: Played in 22 games for Mississippi State, earning 16 starts along the defensive line following his transfer from junior college...Made 82 tackles while at MSU, including 15 for loss (minus-37 yards), two of which were sacks (minus-12 yards)...As senior, made move from DT to DE...Started nine of the 11 games in which he played during his junior campaign...Had 32 tackles, including seven for loss (minus-19 yards), one of which was a sack (minus-7 yards)...Credited with one forced fumble...Made one tackle at Memphis in the Bulldogs 29-17 victory at the Liberty Bowl...Had five tackles, including one for loss (minus-4 yards) in State's game vs. Kentucky...Played in all 11 games, starting seven, as a sophomore...Totaled 50 tackles on the year, including eight for loss (minus-18 yards),

one of which was a sack...Played one year at Hinds (Miss.) Community College...Inter-disciplinary Studies major.

PERSONAL: Played just one year of football at Provine (Jackson, Miss.) High School... Two-way standout, playing both TE and DE...Selected to play in the Mississippi/Alabama High School All-Star Game following his senior season...During his only full season playing high school football, he made 102 total tackles, including 11 sacks.

YEAR	TEAM	GP	GS	SACKS	YDS	FF	FR	PD	
2004	OAK	10	3	4.0	35	2	1	2	
2005	OAK	16	12	4.5	39	3	0	1	
2006	OAK	16	16	3.5	24	1	0	2	
2007	OAK	7	6	1.0	8	0	0	1	
2008	OAK	16	16	4.5	26	0	0	0	
NFL TO	DTALS	65	53	17.5	132	6	1	6	

CAREER SINGLE GAME HIGHS

Tackles: 10 (11/06/06) @ SEA Sacks: 3 (11/6/05) @ KC

Forced Fumbles: 2 (11/6/05) @ KC Fumble Recoveries: 1 (1/2/05) vs. JAX

Passes Defensed: 1, six times, last (9/23/07) vs. CLE



LUKE LAWTON

1960 2009

240

BORN: 8/26/80 RAIDERS: 2

NFL: 4

6-0

COLLEGE: McNEESE STATE

NY Jets, 2005; Indianapolis, 2007.

Signed by the Raiders as a free agent in August, 2008.

PRO: Physical fullback signed by the Raiders in August, 2008...Saw limited action with several teams before appearing in all 16 games last season...Has caught 10 passes for 59 yards...Returned eight kickoffs for 124 yards...Has also made 10 special teams tackles in three seasons...2008: Appeared in all 16 games, making seven starts...Caught six passes for 30 yards...Returned a pair of kickoffs for 29 yards...Also contributed four tackles on special teams...(9/8) vs. DEN: Made Raiders debut on special teams...(9/14) @ KC: Made one tackle on special teams...(9/21) @ BUF: Saw action on special teams...(9/28) vs. SD: Played on special teams...(10/12) @ NO: Saw time on special teams...(10/19) vs. NYJ: Contributed on special teams...(10/26) @ BAL: Recorded a team-high three special teams tackles...(11/2) vs. ATL: Made first career start at FB...(11/9) vs. CAR: Recorded two receptions for 16 yards...(11/16) @ MIA: Hauled in one reception...(11/23) @ DEN: Started at FB...(11/30) vs. KC: Started at FB...(12/4) @ SD: Started at FB...(12/14) VS. NE: Had one reception for three yards...(12/21) vs. HOU: Caught two passes for 13 yards...Returned a kickoff for 14 yards...(12/28) @ TB: Saw time at FB and on special teams...2007: Appeared in 11 games for the Indianapolis Colts at FB and on special teams...Waived during mid-season and was not with team from games 7-11...Rushed for 13 yards on five attempts...Had four receptions for 29 yards and a touchdown...Returned five kickoffs for 95 yards, averaging 19.0 yards per return...(9/6) vs. NO: Returned one kickoff for 22 yards...(9/23) @ HOU: Fielded one kickoff for 22 yards...(9/30) vs. DEN: Had four carries for 13 yards on the ground...(10/7) vs. TB: Had one rush...(12/2) vs. JAX: Returned to the Colts after being waived and re-signed...Scored his first career touchdown on a 1-yard shovel pass from QB Peyton Manning...Also returned a kickoff 18 yards...(12/9) @ BAL: Had a kickoff return for 20 yards...(12/23) vs. HOU: Returned a kickoff 13 yards...(12/30) vs. TEN: Had three receptions for a career-high 28 yards...**Postseason:** (1/13/08) vs. SD: Saw action on special teams in the AFC Divisional Playoff Game...Assisted on one tackle...**2006:** Spent majority of season on Colts practice squad...**2005:** Saw action in four games with the New York Jets...Made two tackles on special teams...(11/20) @ DEN: Made NFL debut...(12/4) @ NE: Fielded a kickoff...Originally signed as an undrafted rookie by the Buffalo Bills.

COLLEGE: A three-year starter at McNeese State...Carried 246 times for 1,114 yards and 22 touchdowns...Added 569 receiving yards and nine touchdowns on 70 receptions...His 22 rushing touchdowns were seventh on the school's all-time list, while his nine touchdown receptions ranked eighth...All-American first team selection at FB by The NFL Draft Report as a senior...Named first team All-Southland Conference...Marketing major.

PERSONAL: Attended St. Thomas More (New Iberia, La.) High School...Earned all-district and all-parish honors in football and baseball...Was a high school teammate of Raiders WR Javon Walker.

RECEIVING									R	USHING	ì		
YEAR	TEAM	GP	GS	NO	YDS	AVG	LG	TD	ATT	YDS	AVG	LG	TD
2005	NYJ	4	0	0	0	0.0	0	0	0	0	0.0	0	0
2006	DNP	-	-	-	-	-	-	-	-	-	-	-	-
2007	IND	11	0	4	29	7.3	11	1	5	13	2.6	4	0
2008	OAK	16	7	6	30	5.0	12	0	0	0	0.0	0	0
NFL TO	DTALS	31	7	10	59	5.9	12	1	5	13	2.6	4	0
				F	PUNT F	RETUR	NS			KICKO	F RETU	IRNS	
YEAR	TEAM		NO	FC	YDS	AVG	LG	TD	NO	YDS	AVG	LG	TD
2005	NYJ		0	0	0	0.0	0	0	1	0	0.0	0	0
2006	DNP		-	-	-	-	-	-	-	-	-	-	-
2007	IND		0	0	0	0.0	0	0	5	95	19.0	22	0
2008	OAK		0	0	0	0.0	0	0	2	29	14.5	15	0
NFL TO	NFL TOTALS 0 0 0					0.0	0	0	8	124	15.5	22	0



SHANE LECHLER

6-2 225

RAIDERS: 10 NFL: 10

COLLEGE: TEXAS A&M

Raiders 5th round pick in 2000.

BORN: 8/7/76

PRO: Among the NFL's best punters since entering the league in 2000 and has set league and franchise records in his nine pro seasons...Four-time Pro Bowler (2001, 2004, 2007 and 2008)...Named an All-Pro in 2000, 2003, 2004 and 2008...Holds NFL record for best average per punt in a career (46.8), topping the legendary Sammy Baugh (45.1)...Holds the five best single-season punting averages in Raiders history, including a career-best 49.1 in 2007, and set a Raider record for most punting yards in a season with 4,503 in 2003...Has punted 682 times for 31,902 yards in his nine-year career...Total punting yards is the second-highest total in Raiders history, behind Ray Guy (44,493)...Had at least one punt of 50 yards or more in 33 consecutive games from Week 13 of 2003 through Week 14 of 2005, the longest such streak by any player since the AFL/NFL Merger in 1970...Two-time AFC Special Teams Player of the Week...Has played in 142 regular season games and seven postseason contests, including Super Bowl XXXVII...2008: Named to his fourth Pro Bowl after leading the NFL in net punting average (career-high 41.2) and ranking second in the league in punting (48.8)... Punted 90 times for 4,391 yards...Had a career-high 33 punts land inside the 20-yard line...

Registered a punt of 50 or more vards in all 16 games...Posted 14 punts of 60 or more vards...(9/8) vs. DEN: Punted five times for 255 vards (51.0)...Had two touchbacks and one punt inside the 20...(9/14) @ KC: Punted four times for 179 yards (44.8)...Booted a 67-yard punt in the second guarter...(9/21) @ BUF: Punted six times for 305 yards (50.8)...Had a long punt of 57 yards...Added one touchback and four punts inside the 20...(9/28) vs. SD: Had six punts for 302 yards (50.2)...Placed two punts inside the 20...Registered a seasonlong 70-yard punt...(10/12) @ NO: Punted four times for 199 yards (49.8)...Had a long punt of 65 yards...(10/19) vs. NYJ: Had seven punts for 303 yards (43.3) with a long of 60 yards... Had one touchback and tied a career high with five punts landing inside the 20...(10/26) @ BAL: Punted five times for 249 yards (49.8)...(11/2) vs. ATL: Had six punts for 301 yards... Boomed four punts for 50 yards or longer with a long punt of 64 yards...(11/9) vs. CAR: Set career highs with 11 punts for 556 yards... Eclipsed his previous career high of 10 punts set during his rookie season against San Diego...Averaged 50.5 yards per punt with a long of 63 yards...(11/16) @ MIA: Punted six times for 316 yards...Landed four punts inside the 20-yard line...Averaged 52.7 yards per punt with a long of 58 yards...(11/23) @ DEN: Had three punts for 176 yards (season-best 58.7) with a long of 59 yards...(11/30) vs. KC: Punted four times for 173 yards...Had one punt inside the 20...Had a long punt of 57 yards...(12/4) @ SD: Had seven punts for 328 yards (46.9) with a long of 59 yards...Had three punts inside the 20-yard line...(12/14) vs. NE: Punted six times for 261 yards (43.5) with a long of 66...(12/21) vs. HOU: Had four punts for 194 yards (48.5) with a long of 58...(12/28) @ TB: Punted six times for 286 yards (47.7)...Had a 69-yard punt, marking his second-longest of the season...2007: Earned his third Pro Bowl bid by leading the NFL in both punt average (49.1) and net punt average (41.1)...Registered a punt of 49 yards or more in all 16 regular season games...Punted for a then-career single-game high 461 yards (10/21) vs. KC...Had just seven touchbacks, the fewest in his career...(9/9) vs. DET: Punted three times for 149 yards...Punted 52 yards to pin Detroit at their own 1-yard line in the first quarter...(9/16) @ DEN: Punted four times for 194 yards...Twice pinned the Broncos inside their own 10-yard line, one of which led to Gerard Warren's sack in the end zone for a safety...(9/23) vs. CLE: Punted three times for 165 yards...Had a 69-yard punt in the first quarter...Downed the Browns inside their own 10-yard line with just over one minute remaining in the game...(9/30) @ MIA: Punted three times for 133 yards...Did not allow a single punt return and downed one punt inside the 20...(10/14) @ SD: Punted four times for 172 yards, including a 62varder...(10/21) vs. KC: Punted nine times for 461 yards...Six of his punts were 50 yards or longer -- including a 66-yarder...Downed three punts inside the 20...(10/28) @ TEN: Punted six times for 311 yards...Downed one punt inside the 20...Booted a 70-yard punt into the end zone for a touchback...(11/4) vs. HOU: Punted two times for 126 yards...Netted 60 yards on a first quarter punt to pin Houston inside their own 20...(11/11) vs. CHI: Punted nine times for 433 yards...Pinned the Bears inside their own 20 four times...Held Bears top returner to a 2.3-yard return average...Made one special teams tackle...(11/18) @ MIN: Punted five times for 239 yards...Landed two punts inside the Vikings 20-yard line...(11/25) @ KC: Punted four times for 169 yards...(12/2) vs. DEN: Had one punt for 63 yards...(12/9) @ GB: Punted five times for 225 yards...(12/16) vs. IND: Punted five times for 248 yards...(12/23) @ JAX: Punted six times for 297 yards...Downed three punts inside the 20...(12/30) vs. SD: Punted four times for 200 yards...2006: Played in 16 games and punted 77 times for 3,660 yards, setting a club record for average (47.5)...(9/11) vs. SD: Punted nine times (46.7) with a long of 58, one touchback and four inside the 20...(9/17) @ BAL: Had four punts (53.5) with a long of 61, two touchbacks and one inside the 20...(10/1) vs. CLE: Recorded six punts (48.7) with a long of 58 and three inside the 20...(10/8) @ SF: Punted once for 65 yards...(10/15) @ DEN: Averaged 55 yards on four punts with a long of 67 and one touchback...(10/22) vs. AZ: Had three punts (45.0) with a long of 57...(10/29) vs. PIT: Punted seven times (48.1) with a long of 53, one touchback and three inside the 20...(11/6) @ SEA: Boomed a punt 61 yards, had three touchbacks and three inside the 20...Punted 10 times (45.0) average...(11/12) vs. DEN: Punted seven times (44.5) with a long of 57, two touchbacks and three inside the 20...(11/19) @ KC: Recorded three punts (44.8) with a long of 51, one touchback and one inside the 20...(11/26) @ SD: Had six punts (46.0) with a long of 59 and one touchback...(12/3) vs. HOU: Punted four times (56.8) with a long of 63 and two touchbacks...(12/10) @ CIN: Recorded two punts (51.0) and a long of 56...(12/17) vs. STL: Punted four times (42.8)...Had a long of 52 yards and two punts inside the 20...(12/23) vs. KC: Had two punts

(39.5) with a long of 45...(12/31) @ NYJ: Punted three times (45.7) with a long of 59...2005: Played in all 16 games and punted 82 times for 3,744 yards (45.7)...Extended his streak of consecutive games with a punt of 50 yards or more to 33, surpassing Rick Tuten's mark of 30 straight games from 1993-95 with Seattle as the longest streak since the 1970 AFL/NFL Merger...Launched 34 punts of 50 yards or more and had two travel at least 60...Had his best season in terms of placement, downing a career-high 26 punts inside the opponent's 20-yard line...45.7 yards per attempt average was the second-highest in the NFL, just 0.003 yards per punt shy of the league lead...Also rushed one time for two yards...(9/8) @ NE: Punted eight times (44.5), including two of more than 50 yards...Had three punts downed inside the New England 20-yard line...(9/18) vs. KC: Punted four times for 204 yards...Recorded an AFC-leading average of 51.0 yards...Had one punt downed inside the Kansas City 20-yard line...Boomed three punts of more than 50 yards with a long of 56...(9/25) @ PHI: Punted six times for 248 yards, putting one inside the Eagles 20-yard line...Recorded a pair of 50-yard punts...(10/2) vs. DAL: Punted four times for 181 yards (45.3), including a 59-yarder...Also put at least one punt inside the opponent's 20-yard line for the fourth consecutive game...(10/16) vs. SD: Averaged 47.0 yards on six punts, totaling 292 yards... Placed three punts inside San Diego's 20-yard line...First punt of the game sailed 55 yards for a game-long kick, giving S Jarrod Cooper time to sprint down the field and tackle San Diego's returner and force a fumble as the ball arrived...(10/23) vs. BUF: Punted three times for 137 yards, including a game-long 54-yard kick... Averaged more than 45 yards per punt for the third consecutive game (45.7)...(10/30) @ TEN: Punted three times (52.0) with a long of 57 and downed one inside the Tennessee 20-yard line...(11/6) @ KC: Punted five times (47.0)... Extended his streak of games with a 50-plus yard punt to 29 with a 53-yarder in the first quarter...Helped limit Kansas City's return specialist to just 6.4 yards per return...(11/13) vs. DEN: Boomed a 59-yard kick in the third guarter...Punted five times for 233 yards (46.6) and putting two inside the 20-yard line...(11/20) @ WAS: Totaled 209 yards on five punts (41.8)...Longest kick of the day came in the first quarter, sailing 50 yards...Placed three punts inside the 20-yard line...(11/27) vs. MIA: Punted six times for 205 yards (34.3)...Longest kick of the day sailed 56 yards...(12/4) @ SD: Tallied 150 yards over four punts (37.5)... Had a long of 52 yards...Placed one kick inside the 20-yard line...(12/11) @ NYJ: Kicked for 116 yards on three punts (38.7)...Placed two punts inside the 20-yard line...Longest kick of the day sailed 49 yards, snapping his streak of consecutive games with a 50-plus yard punt at 33...(12/18) vs. CLE: Punted six times for 296 yards (29.3), placing two kicks inside the 20-yard line...(12/24) @ DEN: Kicked for 295 yards on five punts (59.0)...Recorded longest kick of the season with a 64-yarder in the second quarter...(12/31) vs. NYG: Punted nine times for 421 yards, both season highs, averaging 46.8 yards per kick with a long of 57...Also placed a season-high four kicks inside the opponent's 20-yard line...2004: Named to the Pro Bowl for the second time after leading the NFL in punting for the second consecutive year (46.7)...Had a punt travel at least 50 yards in every game, booming 29 punts of 50 yards or longer...Had 10 punts of more than 60 yards...Downed 22 punts inside the opponent's 20yard line...(9/12) @ PIT: Punted three times for 132 yards, including a 63-yarder, and had one kick downed inside the Pittsburgh 20-yard line...(9/19) vs. BUF: Punted five times (49.8) with a long of 62 yards...Had two punts downed inside the Buffalo 20-yard line...(9/26) vs. TB: Boomed a pair of 50-yard punts and had one punt downed at the Tampa Bay 7-yard line...(10/3) @ HOU: Punted three times (48.7)...(10/10) @ IND: Punted four times (55.5) including punts of 61 and 64 yards...Landed two punts inside the Colts 20-yard line...(10/17) vs. DEN: Punted seven times (47.6) and a long of 65, his fifth punt of the season of more than 60 yards...Landed one punt inside the Broncos 20-yard line...(10/24) vs. NO: Punted five times (39.0)...Landed two punts inside the New Orleans 20-yard line and had a long punt of 60 yards, his sixth of the season of at least 60 yards...(10/31) @ SD: Averaged 50.4 yards on five punts with a long of 59 and had one punt downed inside the San Diego 20-yard line...(11/7) @ CAR: Averaged a season-high 55.7 yards on three punts...Boomed his seventh punt of 60-plus yards with a season long 67-yarder in the fourth quarter...Also launched a 56-varder that landed at the Carolina 1-vard line before being downed at the three...(11/21) vs. SD: Punted six times (45.0) with a long of 57...(11/28) @ DEN: Punted six times (43.5) with a long of 57...Landed three of his six punts inside the Denver 20-yard line...(12/5) vs. KC: Punted three times (43.3)...Pinned the Kansas City offense on their own 12-vard line late in the game and boomed a 66-yarder in the third quarter, his eighth punt of more than 60

yards on the season...(12/12) @ ATL: Punted four times (49.3), including two of more than 50 yards...Boomed a 52-yarder in the second quarter and followed it up with a 67-yarder from the Raiders 19 to the Atlanta 14...The 67-yarder tied his season long...Landed two of his four punts inside the Atlanta 20-yard line, including one which was downed on the Falcons 10-yard line in the third quarter...(12/19) vs. TEN: Punted six times for 300 yards (50.0), with a long of 60...Boomed punts of 54, 55, 60 and 52 yards, marking the fifth game of the season in which he averaged at least 50 yards per kick...Had two punts downed inside the Tennessee 20-yard line, including pinning the Titans at their own 13-yard line with 25 seconds remaining in the game to set up a game-clinching safety...(12/25) @ KC: Punted five times (43.4) with a long of 58...Had two punts downed inside the Kansas City 20-yard line...(1/2/05) vs. JAX: Punted six times with an average of 39.7 yards per punt and a long of 50...Had one punt downed inside the 20-yard line and no touchbacks...50-yarder in the third quarter extended his streak of consecutive games with at least one punt of 50 yards or more to 21...In the Pro Bowl, punted twice for a 42.5-yard average, pinning both punts inside the NFC 20-yard line...2003: Had perhaps his best season as a professional...Posted career highs in attempts (96), punting yards (4,503-led NFL) and punts downed inside the 20-yard line (27)...Boomed eight punts of more than 60 yards and two of more than 70...Averaged more than 50 yards per punt in six games...Named to the Associated Press All-Pro team...46.9 yards per punt was the highest average in the NFL and his 73-yarder vs. San Diego on 9/28 was the NFL's longest punt of the season...96 punts tied Ray Guy (1981) for second highest total in Raider history behind Leo Araguz (98 in 1998)...(9/7) @ TEN: Punted seven times for 353 yards (50.4) with a long of 65...Placed two punts inside the 20...(9/14) vs. CIN: Punted six times for 325 yards (54.2) with two inside the 20 and a long of 61...(9/22) @ DEN: Punted eight times for 418 yards (52.3) with a long of 64 and two touchbacks...(9/28) vs. SD: Punted six times for 284 yards (46.5)...Had a career-long 73-yarder while placing two punts inside the 20...(10/5) @ CHI: Punted three times for 166 yards (55.3) with a long of 62...(10/12) @ CLE: Punted six times for 277 yards (46.2) with a long of 59 and placed two punts inside the 20...(11/2) @ DET: Punted four times for 205 yards (51.3) with a long of 59 yards and placed one inside the 20...(11/9) vs. NYJ: Punted four times for 178 yards with a long of 55...(11/16) vs. MIN: Punted four times for 154 yards (38.5) with a long of 49 and placed three punts inside the 20...(11/23) @ KC: Punted five times for 180 yards with a long of 42 and placed three inside the opponent's 20...(11/30) vs. DEN: Punted five times for 220 yards (44.0) and placed two inside the opponent's 20 with one touchback...(12/7) @ PIT: Punted nine times for 403 yards (44.8) with a long of 61...(12/14) vs. BAL: Punted nine times for 391 yards (43.4) with a long of 65...Placed two inside the 20...(12/22) vs. GB: Punted five times for 257 vards with a long of 57 to average 51.4 yards per attempt with three inside the 20 and one touchback...(12/28) @ SD: Had 424 yards on nine punts (47.1) with a long of 55...2002: Had another solid season punting 53 times for 2,251 yards (42.5) while ranking fourth in the AFC and eighth in the NFL...Had a season long punt of 70 yards while placing 18 punts inside the opponent's 20-yard line with 12 touchbacks...(9/8) vs. SEA: Inactive...(9/15) @ PIT: Inactive...(9/29) vs. TEN: Made regular season debut and punted three times for 134 yards (44.7) with a long of 57 yards...(10/6) @ BUF: Punted five times for 250 yards with a long of 70...Averaged 50 yards per punt with one inside the 20...(10/13) @ STL: Punted three times for 150 yards (50.0) for the second consecutive week...Placed one inside the 20 with a long of 56...(10/20) vs. SD: Punted four times for 181 yards, with a long of 51, to average 45.3 per attempt...(10/27) @ KC: Punted three times for 84 yards (28.0), with a long of 31, and placed one inside the 20...(11/3) vs. SF: Punted three times for 131 yards (43.7) with two inside the 20 and a long of 52 yards...(11/11) @ DEN: Punted twice for 95 yards (47.5) with a long of 55...(11/17) vs. NE: Punted three times for 113 yards with a long of 41 and placed all three inside the 20...(11/24) @ AZ: Punted five times for 211 yards with a long of 58...Averaged 42.2 yards per attempt with one inside the 20 and one touchback...(12/2) vs. NYJ: Punted four times for 150 yards with a long of 41...Placed two punts inside the 20 and had one touchback...(12/8) @ SD: Punted five times for 189 yards (37.8) with a long of 54...Placed one inside the 20 and had one touchback...Also made one tackle...(12/15) @ MIA: Punted five times for 243 yards (48.6) with a long of 61 and placed a season-high three inside the 20-yard line with one touchback...(12/22) vs. DEN: Punted six times for 244 yards (40.7) with a long of 51...Placed one inside the 20 and had three touchbacks...(12/28) vs. KC: Punted twice for 76 yards with a long of 49 and placed one inside the opponent's 20...Postseason:

Played in all three playoff games...(1/12/03) vs. NYJ: Punted three times for 108 yards (36.0) with two placed inside the 20...(1/19/03) vs. TEN: Punted three times for 120 yards with a long of 46 and one punt inside the 20...Super Bowl XXXVII (1/26/03) vs. TB: Punted five times for 195 yards (39.0) with a long of 53 and two punts placed inside the 20...2001: Named to his first Pro Bowl following another spectacular season...Punted 73 times for 3.375 yards...46.2 average ranked first in the AFC and second in the NFL...Placed 23 of his 73 punts inside the 20-yard line...Tied for second in the AFC and third in the NFL on punts of more than 50 yards with 21...Finished first in the AFC and third in the NFL on punts of more than 60 yards with eight...(9/9) @ KC: Punted four times for 185 yards with two touchbacks and a season-high 65 yarder...(9/23) @ MIA: Punted a season-high seven times for 345 yards, another season high...(10/21) @ IND: Punted five times for 262 yards and a season-high 52.4 yards per attempt with a long of 59 yards...(10/28) @ PHI: Punted five times for 228 yards and placed four inside the Eagles 20-yard line...Also had a long of 59 yards...(11/18) vs. SD: Punted five times for 239 yards and placed two inside the 20-yard line to average 47.8 yards per attempt with a long of 63...(12/22) vs. TEN: Punted five times, putting four inside the opponent's 20 while averaging 45.4 yards per punt...Finished the season with a 45.0 average or better in 12 of 16 games, 47.0 yards or higher in four games and 52.4 in one contest...In the Pro Bowl, he punted four times for 243 yards to average 60.8 yards per attempt, the highest among players with four attempts (Darren Bennett, 55.5 in 1996)...Had a long punt of 73 yards, breaking the record of 64 yards (Tom Wittum, 1974 and Bennett, 1996)...Named to AP's All-Pro second team, Pro Football Weekly All-AFC Team, Football Digest All-Pro first team, College and Pro Football News Weekly All-Pro second team... Postseason: (1/12/02) vs. NYJ: Punted twice in the AFC Wild Card Game for 89 yards (44.5)...Had a long punt of 49 yards...(1/19/02) @ NE: Saw action in the AFC Divisional Playoff Game and tied Guy for the most punts in a Raider playoff game with nine for 352 yards...Had a long punt of 51 yards and placed one punt inside the 20-yard line...2000: Had a record-breaking rookie season by punting 65 times for 2,984 yards...Averaged 45.91 yards per punt for the second-best punting average by a rookie in NFL history (Frank Sinkwich with Detroit in 1943 averaged 45.92)... The 45.9 yards per punt ranked second in the NFL and was also a single season franchise record, breaking Guy's 45.3 per punt average (1973)...Finished first in the NFL in net average yards per punt (38.0)...Tied for second in the AFC and NFL with a 45.9 gross average per punt...Finished second in the NFL for the longest punt of the season, a 69-yarder...Tied for third in the AFC with 10 touchbacks...Tied for eighth in the AFC for inside-the-20 punts with 24...Recorded five punts of 60 yards or longer and 19 of 50 yards or longer...(9/3) vs. SD: Made NFL debut and amassed 10 punts for 424 yards with a season-high five being downed inside the opponent's 20-yard line and a long of 55 yards...(9/24) vs. CLE: Boomed six punts for 282 yards (47.0) and a season-high 69-yard punt...(10/22) vs. SEA: Punted five times for 248 yards and tied a season high with a 69-yarder...(11/19) @ NO: Punted four times for 219 yards for a season-high 54.8-yard average and also placed two inside the 20-yard line to earn AFC Special Teams Player of the Week honors...(11/5) vs. KC: Filled the role of kicker, making eight kickoffs with two going into the end zone and one touchback...Connected on all seven PATs and missed one field goal attempt...Named AFC Special Teams Player of the Week for a second time after his performance (12/10) vs. NYJ, punting seven times for 311 yards and placing four inside the opponent's 20-yard line...Named to the 2000 AP All-Pro first team, Pro Football Weekly All-Rookie first team, College & Pro Football Newsweekly first team, The Sporting News All-Pro first team, Football News All-Rookie team, Football Digest second team and the USA Today All-Pro team...Postseason: (1/6/01) vs. MIA: Punted five times in the AFC Divisional Playoff Game for 234 yards (46.8) with a long of 54 yards and one inside the opponent's 20-yard line...(1/14/01) vs. BAL: Punted seven times in the AFC Championship Game for 315 yards (45.0)...Placed four punts inside the opponent's 20-yard line and had a long punt of 64 yards... Averaged 45.8 yards in the 2000 playoffs to rank first in team history with a minimum of 10 punts...Raiders fifth round draft pick (142nd overall) in the 2000 Draft.

COLLEGE: Finished college career at Texas A&M with a pair of NCAA records: career punt average (44.7) and career games with a 40-yard-plus average (37)...Two-time All-American and a three-time All-Big 12 selection as a punter...Finished his career with 268 punts for 11,977 yards...Set school and Big 12 records for career punts, yardage, career gross

and net average (40.6), career 40-yard and 50-yard (10) game averages and single season gross average (46.9, 1997)...Did not have a punt blocked and did not allow a punt return for a touchdown during his career...As senior, earned first team All-America and All-Big 12 honors after averaging 46.5 yards on 60 punts...Posted 17 "coffin corner" kicks and nine fair catches...Posted nine 40-vard-plus game averages and three 50-vard-plus game performances...Broke his own single game punt average record with a 57.2 performance against Texas Tech...Posted a 42.7 net punt average, which beat his own school record by over a vard...Gross average of 46.5 was No. 2 in school history behind his 46.9 effort in 1997...Also handled the kickoff duties and was the holder on placements before taking over the place kicker job for the final two games of the season...Connected on six of eight extra points and on his lone field goal attempt...In 1998, was first team All-Big 12 selection at punter for the second straight year after averaging 43.6 yards per boot and recording 21 "coffin corner" punts...Also named first team All-American...His net punt average was 39.2, while his 43.6 gross average was the No. 3 best single-season effort in A&M history behind his 1997 average of 47...Had single game averages more than 50 yards against Louisiana Tech and Southern Mississippi...Threw a touchdown pass on a fake field goal against Texas Tech...As sophomore, earned All-Big 12 honors and All-America mention after averaging 47.0 yards per punt...1997 average shattered the A&M record of 43.8 set by David Davis in 1992...His season net average was 41.3, which broke the school record of 40.1...Had three games with a 50-yard plus average...Booted 50-yard-plus punts in 10 of 12 contests...Earned Big 12 Special Teams Player of the Week honors after averaging 44.0 yards on six punts in the rain vs. Texas...In 1996 as redshirt freshman, earned Freshman All-America honors from The Sporting News after averaging an A&M freshman record 42.7 yards per boot on 72 punts...Average ranked No. 29 nationally and was the top average by a freshman...Set a single game school record by averaging 54.7 yards per punt against Iowa State, including a pair of crucial 70-yarders...Had 50-yard plus punts in nine of 12 contests...Saw action at quarterback but did not throw a pass...History major.

PERSONAL: As starting quarterback, punter and place kicker, led East Bernard High in hometown of Sealy, Texas to a 12-2 record and the quarterfinals of the playoffs...Completed 87 of 101 (86.1 percent) passes for 1,640 yards and 11 touchdowns...Passed for nearly 5,000 yards and averaged 41.6 yards as a punter and had punts of 85 and 78 yards...Also lettered in baseball and basketball...Father played football while his mother played basketball at Baylor...Married, wife Erin was an All-American volleyball player at Texas A&M.

PUNTING												
YEAR	TEAM	G	NO	YDS	AVG	RET	YDS	NET	ТВ	IN 20	LG	BK
2000	OAK	16	65	2,984	45.9	30	279	38.0	10	24	69	1
2001	OAK	16	73	3,375	46.2	34	502	35.6	12	23	65	1
2002	OAK	14	53	2,251	42.5	18	276	32.7	12	18	70	0
2003	OAK	16	96	4,503	46.9*	52	669	37.2	13	27	73	0
2004	OAK	16	73	3,409	46.7*	35	413	37.2	14	22	67	0
2005	OAK	16	82	3,744	45.7	39	460	37.9	9	26	64	0
2006	OAK	16	77	3,660	47.5	34	437	36.4	19	19	67	1
2007	OAK	16	73	3,585	49.1*	40	445	41.1*	7	25	70	0
2008	OAK	16	90	4,391	48.8	43	425	41.2*	13	33	70	0
NFL TO	TALS	142	682	31,902	46.8**	325	3,906	37.9	109	217	73	3
*Led the NFL **NFL Record												

CAREER SINGLE GAME HIGHS


Punts: 11 (11/9/08) vs. CAR

Punting Yards: 556 (11/9/08) vs. CAR **Longest Punt**: 73 (9/28/03) vs. SD

Punts Inside 20-yard line: 5, twice, last (10/19/08) vs. NYJ

Punts Blocked: 1, three times, last (10/8/06) @ SF

2008 GAME-BY-GAME STATISTICS										
PUNTING										
OPPONENT	NO	YDS	AVG	TB	120	LG	BLK			
9/8 vs. DEN	5	255	51.0	2	1	62	0			
9/14 @ KC	4	179	44.8	1	1	67	0			
9/21 @ BUF	6	305	50.8	1	4	57	0			
9/28 vs. SD	6	302	50.3	0	2	70	0			
10/12 @ NO	4	199	49.8	1	1	65	0			
10/19 vs. NYJ	7	303	43.3	1	5	60	0			
10/26 @ BAL	5	249	49.8	0	0	59	0			
11/2 vs. ATL	6	301	50.2	0	2	64	0			
11/9 vs. CAR	11	556	50.5	1	2	63	0			
11/16 @ MIA	6	316	52.7	0	4	58	0			
11/23 @ DEN	3	176	58.7	2	1	59	0			
11/30 vs. KC	4	173	43.3	1	1	57	0			
12/4 @ SD	7	328	46.9	0	3	58	0			
12/14 vs. NE	6	269	44.8	1	1	66	0			
12/21 vs. HOU	4	194	48.5	1	2	58	0			
12/28 @ TB	6	286	47.7	1	3	69	0			
TOTAL	90	4,391	48.8	13	33	70	0			



JAMES MARTEN

69 T

BORN: 4/18/84 6-8 310

RAIDERS: 2 NFL: 3 COLLEGE: BOSTON COLLEGE

Dallas, 2007.

Claimed by the Raiders via waivers in September, 2008.

PRO: Young offensive lineman was claimed off waivers from Dallas before Week 2 of the 2008 season...**2008**: Inactive for 14 regular season games...(9/21) @ BUF: Made NFL debut on special teams...**2007**: Inactive for all 16 regular season games and the postseason with the Dallas Cowboys...Selected by Dallas in the third round (67th overall) of the 2007 NFL Draft.

COLLEGE: Started each his final 38 games, 25 at left guard and the last 13 at left tackle, at Boston College...As a senior, started all 13 games at left tackle and named to All-ACC second team...Paved the way for seven 100-yard rushing games and a collective 1,424 rushing yards...Started all 12 games at left guard as a junior and paved the way for four 100-yard rushing performances and a collective 1,515 yards rushing...As a sophomore, started all 12 games for the Eagles at left guard...Played in all 13 games, starting one as redshirt freshman...Made his first collegiate start at right tackle in the Diamond Walnut San Francisco (now Emerald) Bowl.

PERSONAL: Earned 2001 All-Midwest honors, was a two-time All-State Class 3A selection and a two-time All-County choice at Brebeuf Jesuit (Indianapolis, Ind.) High School...Named to the Indiana Football Coaches Top 50 in 2001 and was on the North-South All-Star Team... Lettered in basketball, leading the team to the State 3A title in 2000...Also lettered in track and field, competing in the discus and serving as team captain during his senior campaign.



DARREN McFADDEN

20 RB

BORN: 8/27/87

-2 210

RAIDERS: 2

NFL: 2

COLLEGE: ARKANSAS

Raiders 1st round pick in 2008.

PRO: Explosive running back made an instant impact in his rookie season...2008: Saw action in 13 games (five starts)...Inactive in three midseason games from 10/26-11/9...Second on the team with 499 rushing yards on 113 carries...Averaged 4.4 yards per rush...Led team with four rushing touchdowns...Also ranked second on the team with 29 receptions for 285 yards...Averaged 9.8 yards per catch...(9/8) vs. DEN: Started at RB in his NFL debut...Had nine carries for 46 yards...Also had one reception for 11 yards...(9/14) @ KC: Enjoyed a breakout game, rushing for 164 yards on 21 carries... Yardage total tied for 10thhighest in Raiders history...Scored first career touchdown on a 19-yard run in the third guarter...Also broke off a 50-yard run on a third quarter scoring drive...Added one catch for nine yards...(9/21) @ BUF: Started at RB...Had 14 carries for 42 yards...Added a teamhigh three receptions for six yards...(9/28) vs. SD: Started at RB...Carried seven times for 20 yards...Caught two passes for 17 yards...(10/12) @ NO: Rushed for 30 yards on eight carries...(10/19) vs. NYJ: Had 39 yards rushing on eight carries...Added three catches for 50 yards...(11/16) @ MIA: Returned to action after being inactive for three weeks due to injury...Rushed three times for 13 yards...Caught two passes for one yard...(11/23) @ DEN: Had 10 carries for 38 yards...Had two 1-yard touchdown runs...Caught two passes for 14 yards...(11/30) vs. KC: Rushed for 13 yards on seven carries...Added three receptions for 50 yards...Had a gain of 20 yards on a lateral from WR Ronald Curry in the first quarter...(12/4) @ SD: Caught two passes for eight yards...(12/14) vs. NE: Ran the ball 12 times for 46 yards, including an 11-yard touchdown run in the fourth quarter...Added three receptions for a season-high 68 yards...Had a career-long 27-yard reception...(12/21) vs. HOU: Carried the ball 12 times for 46 yards...Added a team-high five receptions for 41 yards...(12/28) @ TB: Started at RB...Carried the call once for a 2-yard gain...Had two receptions for 10 yards...Selected by the Raiders in the first round (fourth overall) of the 2008 NFL Draft.

COLLEGE: Two-time Heisman runner-up, two-time Doak Walker Award winner who shattered numerous school and Southeastern Conference records during his three seasons at Arkansas, establishing himself as one of the conference's elite all-time backs...In 38 games at Arkansas, carried 785 times for 4,590 yards (5.85 avg.) and 41 touchdowns...Caught 46 passes for 365 yards (7.9) and two scores, returned 38 kickoffs for 926 yards (24.4) and a touchdown...Completed 14 of 22 passes (63.6 percent) for 205 yards, seven touchdowns and one interception while recording five solo tackles with a fumble recovery...Totaled 268 points with 44 overall touchdowns and amassed 5,881 all-purpose yards (154.76 yards per game)...Ran for 100 or more yards in 22 games...By gaining 1,113 yards rushing in 2005, 1,647 in 2006 and a school-record 1,830 yards in 2007, joined Georgia's Herschel Walker (1980-82) as the only players in conference history to rush for more than 1,000 yards as a freshman, sophomore and junior...Ran for 41 touchdowns during his career, second in school history...Joined Walker (49, 1980-82), Kevin Faulk (46, 1995-98), Auburn's Carnell Williams (45, 2001-04), Dalton Hilliard (44, 1982-85), former Raider Bo Jackson of Auburn (43, 1982-85), Alabama's Shaun Alexander (41, 1996-99) and Charles Alexander (40, 1975-78) as the only players in SEC history to run for 40 or more touchdowns in a career...Became the first sophomore to win the Doak Walker Award and by winning in 2006 and 2007, joined Ricky Williams of Texas (1997-98) as the only player to win that honor twice...The first player to twice finish second in the voting for the Heisman Trophy (2006-07)...McFadden (1.647 yards in 2006 and 1,830 in 2007) and Felix Jones (1,168 in 2006 and 1,162 in 2007) became the first teammates in SEC history to run for more than 1,000 yards in consecutive seasons and the third tandem to accomplish that feat in one campaign...Consensus All-American as a junior while again winning the Doak Walker Award and finishing second in the Heisman Trophy race...Gained more than 100 yards rushing 10 times, as he broke his own school record with 1,830 yards and 16 touchdowns on 325 rushes (5.6)...Had 21 catches for 164 yards (7.8) and a score, hit on 6 of 11 throws (54.5) for 123 yards and four touchdowns, scoring 102 points...Finished the season with 102 points scored and gained 2,310 all-purpose yards (177.69 ypg.) to set a conference mark and break his own school season record of 2,058 in 2006...His 355 all-purpose yards vs. South Carolina in 2007 set a school record, breaking his own previous mark of 315 yards vs. South Carolina in 2006...321 yards rushing vs. South Carolina in 2007 topped the old school record of 271 and tied the conference mark...His 325 runs in 2007 set the school's single season record and his 4,590 yards rushing shattered previous school all-time record of 3,570 yards and rank second in conference annals behind Walker (5,259 in 33 games, 1980-82)...His average of 120.79 yards per game rushing placed him third on the SEC's career-record list behind Walker (159.36) and Florida's Emmitt Smith (126.71, 1987-89)...His 2007 total of 1,830 yards on the ground are surpassed only by Walker's 1,891 yards (1981) on the SEC single season list...His 16 touchdown runs in 2007 tied for third on the school's single season list...His 14 rushing touchdowns in 2006 tied for seventh on the Arkansas annual record list... As a sophomore, his rushing yardage total of 1,647 on 284 attempts (5.8) was more than that of 54 of the 119 Division I-A teams (45.4 percent), while his 14 rushing touchdowns were better than 43 teams nationally (36.1 percent)...Consensus All-American, Doak Walker Award winner and finished second in Heisman Trophy voting...Had 11 receptions for 149 yards (13.5) and a score while completing 7 of 9 passes (77.8) for 69 yards and three touchdowns...Averaged 26.2 yards with a score on 10 kickoff returns and 147 all-purpose yards, scoring 98 points...Rushed for more than 100 yards eight times...Set school freshman rushing records with 1,113 yards and 11 scores on 176 carries (6.3) in 2005...Caught 14 passes for 52 yards, returned 12 kickoffs for 348 yards (29.0) and averaged 137.5 all-purpose vards per game...All-American honorable mention from Pro Football Weekly and earned first team freshman All-American accolades...Conference Freshman of the Year by the Associated Press and the SEC's coaches.

PERSONAL: Attended Pulaski Oak Grove (Little Rock, Ark.) High School and became the only player from Arkansas to be named to the Parade All-American team in 2004...Twotime all-state, all-area and all-south choice...Arkansas Democrat-Gazette's Offensive Player of the Year as a senior and was selected to their All-Arkansas squad... Atlanta Journal-Constitution's Super Southern 100 and participated in the 2005 Arkansas High School All-Star Game...Class 4A-Southeast Conference's Outstanding Back as a senior after rushing for 1,965 yards and 27 touchdowns on 184 carries... Averaged 10.7 yards per carry and scored three or more rushing touchdowns in six games during his final campaign...Also had three receptions for 67 yards and one score, completed 6 of 15 passes for 75 yards and two touchdowns as a quarterback and returned nine punts for 370 yards and three touchdowns...As a junior, rushed for a school record 2,027 yards and 19 touchdowns on 204 carries...Averaged 9.9 yards per attempt, leading his squad to an 8-4 record and a second place finish in the conference...Hauled in nine passes for 252 yards and two touchdowns as a junior and also gained 103 yards on 12 punt returns...In his sophomore campaign, rushed for 859 yards and 13 touchdowns on 109 carries...Had 12 receptions for 333 yards and five scores, returned 10 punts for 82 yards and 14 kickoffs for 372 yards...Totaled 4,871 yards rushing on 497 attempts (9.8) in his prep career...In addition to football, was a standout in baseball and track and field as a sprinter.

CAREER SINGLE GAME HIGHS

Rushing Attempts: 21 (9/14/08) @ KC Rushing Yards: 164 (9/14/08) @ KC Rushing Touchdowns: 2 (11/23/08) @ DEN

Longest Rush: 50 (9/14/08) @ KC Receptions: 5 (12/21/08) vs. HOU Receiving Yards: 68 (12/14/08) vs. NE Longest Reception: 27 (12/14/08) vs. NE

RUSHING								RI	ECEIVII	NG	
YEAR TEAM	GP GS	ATT	YDS	AVG	LG	TD	NO	YDS	AVG	LG	TD
2008 OAK	13 5	113	499	4.4	50	4	29	285	9.8	27	0
NFL TOTALS	13 5	113	499	4.4	50	4	29	285	9.8	27	0
	2008 GAME-BY-GAME STATISTICS										
		R	USHING	3				RE	CEIVIN	IG	
OPPONENT	ATT	YDS	AVG	LG	TD		NO	YDS	AVG	LG	TD
9/8 vs. DEN	9	46	5.1	10	0		1	11	11.0	11	0
9/14 @ KC	21	164	7.8	50	1		1	9	9.0	9	0
9/21 @ BUF	14	42	3.0	12	0		3	6	2.0	7	0
9/28 vs. SD	7	20	2.9	8	0		2	17	8.5	10	0
10/12 @ NO	8	30	3.8	8	0		-	-	-	-	-
10/19 vs. NYJ	8	39	4.9	15	0		3	50	16.7	25	0
10/26 @ BAL			D	id Not F	Play						
11/2 vs. ATL			D	id Not F	Play						
11/9 vs. CAR			D	id Not F	Play						
11/16 @ MIA	3	13	4.3	8	0		2	1	0.5	2	0
11/23 @ DEN	10	38	3.8	11	2		2	14	7.0	9	0
11/30 vs. KC	7	13	1.9	7	0		3	50	16.7	20	0
12/4 @ SD	1	0	0.0	0	0		2	8	4.0	8	0
12/14 vs. NE	12	46	3.8	12	1		3	68	22.7	27	0
12/21 vs. HOU	12	46	3.8	14	0		5	41	8.2	17	0
12/28 @ TB	1	2	2.0	2	0		2	10	5.0	6	0
TOTAL	113	499	4.4	50	4		29	285	9.8	27	0



PAUL McQUISTAN

79 g

BORN: 4/30/83

6-6 315

RAIDERS: 3 NFL: 3 COLLEGE: WEBER STATE

Raiders 3rd round pick in 2006.

PRO: Versatile offensive lineman sat out most of 2008 due to injury...Gained valuable starting experience in his first two NFL seasons...2008: Spent nearly all of 2008 on Injured Reserve...Saw action in a reserve role in one game...Placed on Injured Reserve on 9/10...(9/8) vs. DEN: Saw time on offensive line in season opener...2007: Started the final six games of the season and saw time on special teams...The Raiders had a 100-yard rusher in four of his six starts...(11/18) @ MIN: Saw time on the offensive line and on special teams...Recovered the ball after Minnesota player fumbled...(11/25) @ KC: Blocked for an eight-play, 65-yard touchdown drive...Sealed the right side on RB Justin Fargas' eventual game-winning 14yard touchdown run to cap off a three-play, 77-yard drive...(12/2) vs. DEN: Blocked for four Raider touchdown drives including the team's 10-play, 83-yard opening drive...Helped create a hole on the right side for Fargas' 5-yard touchdown plunge...Part of an offensive line that allowed no sacks...(12/9) @ GB: Blocked for a four-play, 67-yard touchdown drive that was capped off by WR Jerry Porter's touchdown reception...Part of an offensive line that allowed no sacks...(12/16) vs. IND: Blocked for a 20-play, 99-yard touchdown drive and a 13-play, 60-yard touchdown drive...Helped create a hole on the right side for Fargas' 2-yard touchdown run...Part of an offensive line that allowed no sacks...(12/23) @ JAX: Helped lead the way for RB Dominic Rhodes' 115 rushing yards...(12/30) vs. SD: Helped lead the way for Rhodes' 122 rushing yards...2006: Started six games — two at RG and four at

LG — as a rookie...(9/11) vs. SD: Started at RG...(9/17) @ BAL: Started at RG...(10/1) vs. CLE: Saw action at G and on special teams...(10/8) @ SF: Saw action at G and on special teams...(10/15) @ DEN: Saw action at G and on special teams...(12/10) @ CIN: Made first start at LG...(12/17) vs. STL: Started at LG...(12/23) vs. KC: Started at LG...(12/31) @ NYJ: Started at LG...Selected by the Raiders in the third round (69th overall) of the 2006 NFL Draft.

COLLEGE: Started his final 42 games at LT at Weber State...As a senior in 2005, American Football Coaches Association, Sports Network and The NFL Draft Report All-American first team selection...All-Big Sky Conference first team choice...Started all year at left tackle, helping the offense average 372.8 yards per game, an improvement of 65.2 yards from the previous season...Credited with 60 knockdowns and eight touchdown-resulting blocks...All-Big Sky honorable mention in 2004, helping the offense average 307.6 yards per game...Started all year at left tackle as a junior and made 44 knockdowns with five touchdown-resulting blocks...As a sophomore, All-Big Sky Conference honorable mention...Started every game at left tackle, helping the team lead the conference in rushing yards per game (203.2) and rank fourth in total offense (372.9)...Helped TB Nick Chournos rush for a WSU season-best 1,649 yards...Took over left tackle duties in the season's third game as redshirt freshman...Part of an offensive line that allowed only 26 sacks as the team averaged 358.8 yards per game...Geography major.

PERSONAL: Attended Lebanon (Ore.) High School...Second team All-Valley League selection as an offensive lineman...Added all-league honorable mention as a defensive lineman...Twin brother, Pat, was a teammate at Weber State (2001-05), starting alongside Paul at left offensive guard...His brother was selected by Dallas in the seventh round of the 2006 NFL Draft and has been on the Cowboys roster for the last three seasons.



JUSTIN MILLER

22 CB/KR

BORN: 2/14/84

5-10 195

RAIDERS: 2 NFL: 5
COLLEGE: CLEMSON

NY Jets. 2005-08

Claimed by the Raiders via waivers in November, 2008.

PRO: Exciting kick returner saw action in seven games after being claimed off waivers from the New York Jets in November, 2008...Became the first player in Raiders history to return two kickoffs for touchdowns in a single season...Selected to the Pro Bowl after the 2006 season and has returned five career kickoffs for touchdowns...2008: Saw action in eight games, seven with the Raiders...Returned 32 kickoffs for 794 yards for the Raiders, averaging 24.8 yards per return...Contributed a solo tackle on defense...Also saw action in one game with the Jets, returning a kickoff for 22 yards and making a tackle while seeing action as a defensive back...(11/16) @ MIA: Assumed kick returning duties in first game as a Raider...Fielded four kickoffs for 84 yards (21.0 per return), including a 40-yard return to open the contest...(11/23) @ DEN: Had three kick returns for 63 yards, including a long of 29 yards...Also saw time at CB...(11/30) vs. KC: Returned five kickoffs for 103 yards...(12/4) @ SD: Had six kickoff returns for 174 yards — including a 92-yard return for a touchdown in the second quarter...(12/14) vs. NE: Returned six kickoffs for 188 yards — including a 91-yard return for a touchdown...Became the first player in franchise history to return kickoffs for a touchdown in consecutive games...Had one solo tackle on defense...(12/21) vs. HOU: Had four returns for 92 yards...(12/28) @ TB: Had four returns for 90 yards...Also saw action at CB...2007: Appeared in two games before being placed on Injured Reserve on 9/18...(9/9) vs. NE: Returned one kickoff for 26 yards and recorded two tackles in season opener...(9/16) @ BUF: Returned one kickoff for 22 yards...2006: Named to AFC Pro Bowl squad after leading the NFL with an average of 28.3 yards per return and two touchdowns on 46 kickoff returns...Saw action in all 16 games, making four starts at CB...Totaled 53 tackles

and six passes defensed...Had two forced fumbles and one fumble recovery...(9/10) @ TEN: Had five tackles and two passes defensed...Had a 41-yard kickoff return that set up the go-ahead touchdown drive late in the fourth guarter...(10/1) vs. IND: Set a Jets record with a 103-yard kick return for a touchdown...Also chipped in with nine tackles, matching a career high...(10/8) @ JAX: Returned a career-high eight kickoffs for 172 yards...(10/22) vs. DET: Had a 56-yard kickoff return to set up a touchdown...Had three kickoff returns for 98 yards, averaging 32.7 yards per return...(10/29) @ CLE: Returned a kickoff for 99 yards and a touchdown, marking his second touchdown of the season and third in his career (setting a Jets record)...Totaled 161 yards on four kick returns (40.3)...(11/12) @ NE: Had a 62-yard kick return...(12/10) vs. BUF: Recorded a forced fumble and first career fumble recovery, setting up offense at Buffalo's 26-vard line for a field goal drive...Also contributed a 42-vard kick return that set up New York's only touchdown...Postseason: (1/7/07) @ NE: Returned six kickoffs for 136 yards in AFC Wild Card Game...Also posted two solo tackles and one pass defensed...2005: Saw action in all 16 games with eight starts at CB...Returned 60 kickoffs for 1.577 yards (26.3) and a touchdown...Totaled 44 tackles and two passes defensed...(9/11) @ KC: Had first career kickoff return for 30 yards...Finished with 182 yards on six returns and a long of 50 yards...(10/2) @ BAL: Made first career tackle...Also returned four kickoffs for 109 yards (27.3)...(10/16) @ BUF: Contributed two solo tackles...(11/13) @ CAR: Made first career start at CB...Collected six tackles and helped hold WR Steve Smith to 34 receiving yards...Also returned seven kicks for 133 yards...(12/26) vs. NE: Made his seventh straight start and collected nine tackles...(1/1/06) vs. BUF: Returned six kickoffs for 221 yards, including his first career touchdown on a 95-yard return...Also posted three tackles and a pass defensed...Selected by the Jets in the second round (57th overall) of the 2005 NFL Draft.

COLLEGE: Had 13 interceptions in three collegiate seasons, placing him third in Clemson history behind Terry Kinard (17, 1978-82) and Fred Knoebel (15, 1950-52)...Ranks fourth in Clemson history with 44 career pass breakups...His five career kick return touchdowns and 30.7-yard kick return average set Clemson records and his average is the best in Atlantic Coast Conference history and fourth in NCAA history...As junior in final Clemson season, had school single season record of three touchdowns on kick returns and led nation with 33.1-yard kick return average...Earned All-America first team selection as return specialist by The NFL Draft Report, second team honors from Rivals.com and All-ACC second team honors at DB as a junior...Started every game at CB as sophomore...Selected unanimous Freshman All-America first team choice by Football Writers Association, The Sporting News and College Football News.

PERSONAL: At Owensboro (Ky.) High School, was ranked Super Prep All-American as ninth-best skill athlete in nation and second-best player in Kentucky...As a senior, rushed for 814 yards and 21 TDs and caught 19 passes for 489 yards and six TDs...Had eight INTs and 19 PDs on defense and returned three kickoffs for TDs...In track, ran 10.6 seconds in 100-meter dash and won state long jump title as junior...Won title of "NFL's Fastest Man" after winning 40-yard dash before 2007 Pro Bowl in Honolulu...Mother, Donna Bowman, served in Army as drill instructor for initial-entry soldiers for two tours in Korea and one tour at Fort Gordon (Ga.) before retiring in 2001.

YEAR	TEAM	GP	GS	SACKS	YDS	FF	FR	INT	YARDS	PD		
2005	NYJ	16	8	0.0	0	0	0	0	0	2		
2006	NYJ	16	4	0.0	0	1	1	0	0	6		
2007	NYJ	2	0	0.0	0	0	0	0	0	0		
2008	NYJ/OAK	8	0	0.0	0	0	0	0	0	0		
NFL TO	TALS	42	12	0.0	0	1	1	0	0	8		
	KICKOFF RETURNS											
	YEAR	TEAM		NO	YDS		AVG	LG	TD			
	2005	NYJ		60	1,577		26.3	95	1			
	2006	NYJ		46	1,304		28.3	103	2			
	2007	NYJ		2	48		24.0	26	0			
	2008	NYJ/O	AK	33	816		24.7	92	2			
	NFL TOTAL	.S		141	3,745		26.6	103	5			

CAREER SINGLE GAME HIGHS

Kick Returns: 8 (10/8/06) @ JAX*

Kick Return Yards: 221 (1/1/06) vs. BUF* Longest Kick Return: 103 (10/1/06) vs. IND*

Kick Return Touchdowns: 1, five times, last (12/14/08) vs. NE

Forced Fumbles: 1 (11/12/06) @ NE* Tackles: 9, twice, last (10/1/06) vs. IND* Passes Defensed: 2 (9/10/06) @ TEN*

* - with New York Jets



ZACH MILLER

80 TE

255

BORN: 12/11/85 6-5 RAIDERS: 3 NFL: 3

COLLEGE: ARIZONA STATE

Raiders 2nd round pick in 2007.

PRO: Productive pass receiver emerged as one of the NFL's top tight ends in his second pro season...Has played in 32 games with 31 starts in two years...Career totals include 100 receptions for 1,222 yards (12.2 avg.) and four touchdowns...2008: Became first tight end since Todd Christensen in 1986 to lead the team in receptions...His 56 receptions ranked eighth among NFL tight ends and 778 receiving yards was sixth... Averaged 13.9 yards per reception, the most among NFL tight ends with at least 50 catches...Scored one touchdown...Appeared in all 16 games, making 15 starts...(9/8) vs. DEN: Had a team-high four catches for 34 yards, including a 21-yard reception...(9/14) @ KC: Caught two passes for 24 yards...(9/21) @ BUF: Started at TE...(9/28) vs. SD: Led team with 95 yards receiving on five catches...Had a career-long 63yard touchdown reception on a pass from QB JaMarcus Russell...(10/12) @ NO: Tied for team lead with four catches for 46 yards...(10/19) vs. NYJ: Recorded four catches for 57 yards...Had a 27-yard reception in overtime to set up the game-winning field goal by K Sebastian Janikowski...(10/26) @ BAL: Caught two passes for 56 yards...(11/2) vs. ATL: Had two receptions for nine yards...(11/9) vs. CAR: Made three catches for 42 yards...(11/16) @ MIA: Hauled in four receptions for 67 yards...Averaged 16.8 yards per catch...(11/23) @ DEN: Had three catches for 41 yards, including a second quarter reception that went for a 30-yard gain...(11/30) vs. KC: Led team with five catches for 79 yards...(12/4) @ SD: Tied a career-high with eight catches for 64 yards...(12/14) vs. NE: Led team with five receptions for 60 yards...(12/21) vs. HOU: Caught four passes for 70 yards...(12/28) @ TB: Had two receptions for 34 yards...2007: Had 44 receptions for 444 yards and three touchdowns to lead all NFL rookie tight ends...Receptions set a Raiders rookie tight end record...Caught a season-high eight passes for 84 yards in the final game of the season, which was Russell's first career start...Started all 16 games as a rookie...(9/9) vs. DET: Caught three passes for 23 yards...(9/16) @ DEN: Caught three passes for 18 yards...(9/23) vs. CLE: Had one reception for 13 yards...(9/30) @ MIA: Started at TE...(10/14) @ SD: Caught three passes for 17 yards...Capped off a 17-play, 60-yard scoring drive with a 1-yard touchdown reception, his first NFL TD...(10/21) vs. KC: Caught four passes for 48 yards...(10/28) @ TEN: Had two catches for 19 yards...(11/4) vs. HOU: Caught one pass for three yards...(11/11) vs. CHI: Caught four passes for 43 yards...(11/18) @ MIN: Caught three passes for 33 yards...(11/25) @ KC: Had four receptions for 38 yards...Had a key 28-yard reception on the team's three-play, 77-yard touchdown drive...(12/2) vs. DEN: Caught three passes for a team-high 58 yards...Gave the Raiders a lead with his 13-yard touchdown reception in the second guarter...(12/9) @ GB: Caught one pass for eight yards...(12/16) vs. IND: Caught one pass for 12 yards...(12/23) @ JAX: Had three receptions for 27 yards...Capped off a 12-play, 70-yard drive with a 2-yard touchdown reception...(12/30) vs. SD: Had a game-high eight receptions for 84 yards...Caught three passes for 29 yards on a five-play, 37-yard drive to set up Janikowski's 53-yard field goal at the end of the first half...Selected in second round (38th overall) of the 2007 NFL Draft.

COLLEGE: His 144 career receptions rank sixth in Arizona State history and are a school record for tight ends...His 1,512 yards rank second on the ASU all-time list for tight ends...His 14 touchdown catches surpassed the old school career record for tight ends (11)...Caught 56 passes in 2004, the 11th-best season total in school history and a school single-season record for tight ends, topping the old mark of 55...Those 56 grabs also set a school single-season record for freshmen...His 50 receptions in 2006 rank third on ASU's single-season record chart for tight ends...Only tight end to catch 50 or more passes twice in a career...His 552 yards receiving in 2004 rank seventh on the school's tight end single-season list...Caught at least one pass in 33 of his 35 games...Had at least five receptions in 14 of those games...One of only three players in the Pac-10 Conference to be named first team All-Pac-10 and first team Academic All-Pac-10 in 2006...Became Arizona State's first consensus All-American since 2002 and the team's 16th overall in 2006...Started all 35 games in which he played at ASU during the 2004-06 seasons...As a junior, made first team All-American...John Mackey Award Finalist... ESPN Academic All-American selection...First team All-Pac-10 Conference, Academic All-Pac-10 and ESPN Academic All-District VIII choice...Started 13 games at tight end...ASU's Most Valuable Offensive Player of the Year and also earned the team's Cecil Abono Team Captain and Pat Tillman Valor Awards...Led all Pac-10 tight ends with 50 catches for 484 yards (9.7) and scored four times...Caught at least one pass in every game and made four or more receptions in nine contests...Also recorded three tackles (two solo)...38 of his receptions produced first downs, as he converted 18 of 32 third down plays and two of four fourth downs...Six of his catches were good for 20 yards or longer...Caught four of seven passes thrown to him inside the red zone...In his sophomore season, he was named All-Pac-10 honorable mention and second team All-Academic Pac-10 (3.75 GPA)...Started 10 games and had 38 catches for 476 yards (12.5) and four touchdowns... Third on the team in receptions and fifth in receiving yards... Became second Sun Devil named the Pac-10 Freshman of the Year...Shattered ASU's freshman receiving records and broke ASU's single-season record for receptions by a tight end...His 56 catches tied him for the most in the nation by a tight end and ranked ninth in the ASU overall record book for receptions in a season.

PERSONAL: At Desert Vista High School in Phoenix, was unanimous selection as the No. 1 tight end prospect in the nation...USA Today first team All-American tight end and played in the U.S. Army All-American Bowl High School All-Star Game...Arizona Gatorade Player of the Year in 2003...Named the Phoenix Metro Magazine Player of the Year...Had 47 catches for 790 yards and six touchdowns as a senior...Also added 134 tackles on defense, 11 sacks and one interception...Won the Larry Gordon Award, presented annually to the state's best linebacker and the Henry Stanton Award as the state's top receiver...Amassed 27 receptions for 520 yards and six touchdowns as a junior...On defense, accumulated 102 tackles, 16 tackles for loss and 11 sacks...As a sophomore, made Student Sports Magazine Sophomore All-America tight end... Third team all-state by the Arizona Republic...Made All-Central Region second team at tight end as a freshman...Earned four letters in football and three in track and field...Set the school discus record and was the shot put regional champion in 2004...Finished third in the state in discus in 2003...Brother, Brent, also played for Arizona State and shared tight end duties with Zach in 2006.

			RE	CEIVIN	G				
YEAR	TEAM	GP	GS	NO	YDS	AVG	LG	TD	
2007	OAK	16	16	44	444	10.1	28	3	
2008	OAK	16	15	56	778	13.9	63	1	
NFL TOTA	ALS	32	31	100	1,222	12.2	63	4	

CAREER SINGLE GAME HIGHS

Receptions: 8, twice, last (12/4/08) @ SD Receiving Yards: 95 (9/28/08) vs. SD

Receiving Touchdowns: 1, four times, last (9/28/08) vs. SD

Longest Reception: 63 (9/28/08) vs. SD

	2008 (GAME-BY-GAN	ME STATISTICS	6		
		RECEIV	ING			
OPPONENT	NO	YDS	AVG	LG	TD	
9/8 vs, DEN	4	34	8.5	21	0	
9/14 @ KC	2	24	12.0	14	0	
9/21 @ BUF	0	0			0	
9/28 vs. SD	5	95	19.0	63	1	
10/12 @ NO	3	46	15.3	23	0	
10/19 vs. NYJ	4	57	14.3	27	0	
10/26 @ BAL	2	56	28.0	31	0	
11/2 vs. ATL	2	9	4.5	6	0	
11/9 vs. CAR	3	42	14.0	28	0	
11/16 @ MIA	4	67	16.8	27	0	
11/23 @ DEN	3	41	13.7	30	0	
11/30 vs. KC	5	79	15.8	28	0	
12/4 @ SD	8	64	8.0	21	0	
12/14 vs. NE	5	60	12.0	23	0	
12/21 vs. HOU	4	70	17.5	22	0	
12/28 @ TB	2	34	17.0	28	0	
TOTALS	56	778	13.9	63	1	



CHRIS MORRIS

51

BORN: 2/22/83 6-4 305

RAIDERS: 4 NFL: 4 COLLEGE: MICHIGAN STATE

Raiders 7th round pick in 2006.

PRO: Versatile offensive lineman has NFL experience at guard and center...Has seen action in 31 games with one start...2008: Played in all 16 games on the offensive line and special teams...(9/28) vs. SD: Made first career start at RG in place of an injured Cooper Carlisle...(11/9) vs. CAR: Saw action at C...(12/28) @ TB: Entered game at C as an injury replacement...2007: Saw time on special teams and as a reserve offensive lineman in 10 games...Inactive or DNP in six games...(9/23) vs. CLE: Saw time at LG while Robert Gallery was sidelined with an injury...2006: Played in five games as long snapper on punts...(12/10) @ CIN: Signed to active roster from practice squad and made NFL debut as long snapper on punts...Selected by the Raiders in the seventh round (214th overall) of the 2006 NFL Draft.

COLLEGE: Three-year starter at Michigan State...Recorded 186 career knockdown blocks and allowed only one sack over his final two college seasons...Four-time Academic All-District IV selection...As a senior, helped Michigan State rank fifth in the nation in total offense in 2005, averaging 497.27 yards per game...Honorable mention All-Big Ten selection as a junior...Started all 12 games at center in 2004, scoring a 90 percent grade or better in 11 contests...Produced a career-best 80 pancake blocks and was mainstay on an offensive line that helped produce a rushing attack that ranked second in the Big Ten and No. 10 in the NCAA, averaging 238.5 yards per game...Didn't allow a sack in nearly 400 passing plays...Posted a 96 percent grade vs. Hawaii in the season finale, including six pancakes, as the Spartans gained 598 total yards...Graded 98 percent vs. Wisconsin, including nine pancakes, while helping MSU amass 430 yards on the ground...Scored 96 percent vs. Michigan, including a career-best 15 pancakes, as the Spartans rushed for 368 yards and four touchdowns... Graded 98 percent against Minnesota, lowa and Central Michigan...Played a near-perfect game vs. Illinois, grading out at 99 percent with nine pancakes...Also produced double-digit

pancakes vs. Indiana (11)...Also saw action on special teams as the short snapper...Started all 13 games at center in 2003...Graded out 90 percent or better in 10 of 12 regular season games...Ranked second on the team in pancake blocks with 46...Produced his top grade of the 2003 season vs. Illinois, scoring 98 percent while recording seven pancakes...Graded 96 percent vs. Penn State, including three knockdowns...Scored 95 percent vs. Notre Dame (seven pancakes), Minnesota and Michigan...Saw action in the first nine games of the 2002 season and played 86.5 minutes as a redshirt freshman...Graded out 90 percent or better in all nine games...Produced a perfect score (100 percent) vs. Notre Dame...Also posted high marks vs. Michigan and Eastern Michigan, scoring 97 percent in each game...Credited with 11 pancakes, including three vs. Iowa and Northwestern...Finance major.

PERSONAL: Three-year starter at center and defensive tackle at Bedford Senior (Temperance, Mich.) High School...PrepStar All-American, first team all-state selection...Recorded 42 tackles as a senior, including nine for losses with five sacks...Ranked among the Midwest's top 80 prospects (No. 79)...Rated among the state's top players by The Detroit News (No. 11), Detroit Free Press (No. 17) and Lansing State Journal (No. 21)...Two-year starter on the basketball team.



KIRK MORRISON

52 LB

BORN: 2/19/82

6-2 240

RAIDERS: 5

NFL: 5

COLLEGE: SAN DIEGO STATE

Raiders 3rd round pick in 2005.

PRO: Productive linebacker who has been in the starting lineup since NFL rookie season... Racked up 488 tackles, seven interceptions, 16 passes defensed, three sacks, four fumble recoveries, three forced fumbles and a touchdown in first four NFL seasons...Was one of the most productive rookies in the league in 2005...2008: Started all 16 games at MLB for the third straight season...Led the team and established a career-high with 135 tackles...Tackle total ranked fifth in the NFL...Made 99 solo stops...Also contributed one sack, one interception, one pass defensed and two forced fumbles...(9/8) vs. DEN: Collected five tackles (two solo)...(9/14) @ KC; Sacked QB for a 1-vard loss...Recorded his seventh career interception, picking off a pass in the fourth quarter...Collected five solo tackles and an assist...Credited with one pass defensed...(9/21) @ BUF: Led team with 10 total tackles (nine)...Forced a fumble...(9/28) vs. SD: Recorded five solo tackles and an assist...(10/12) @ NO: Racked up eight tackles...(10/19) vs. NYJ: Recorded nine total tackles...Forced his second fumble of the season...(10/26) @ BAL: Led team with 13 total tackles...Posted 11 solo stops and two assists...(11/2) vs. ATL: Paced team with 12 total tackles (nine solo and three assists)...(11/9) vs. CAR: Led Raiders with eight total tackles...Made six solo stops...(11/16) @ MIA: Had nine tackles (seven) and one tackle for a loss...(11/23) @ DEN: Had three solo tackles and two assists...(11/30) vs. KC: Led team with nine total tackles...Made five solo tackles and four assists...(12/4) @ SD: Led team with 12 tackles (11)...(12/14) vs. NE: Had six solo tackles and one assist...(12/21) vs. HOU: Contributed two tackles...(12/28) @ TB: Had a season-high 13 tackles (eight solo and five assists)...2007: Started in every game at MLB for the second straight season...Led the team with 119 tackles...Also added 10 passes defensed, four interceptions and one sack...Had an interception in each of the first three games of the season...(9/9) vs. DET: Led the team with nine solo tackles...Made a key interception in the end zone to halt Detroit's scoring attempt in the first quarter...Also had two passes defensed...(9/16) @ DEN: Intercepted pass in the second quarter...Recorded five solo tackles and assisted on two others...Had two passes defensed...Recorded one special teams tackle...(9/23) vs. CLE: Intercepted a pass and returned it 45 yards to set up a K Sebastian Janikowski field goal...Recorded two solo tackles, two assists and two passes defensed...(9/30) @ MIA: Had four solo tackles...(10/14) @ SD: Had seven solo tackles

and an assist...(10/21) vs. KC: Recorded six solo tackles and a pass defensed...(10/28) @ TEN: Recorded eight solo tackles and four assists...Led the team with 12 combined tackles...(11/4) vs. HOU: Had seven solo tackles, assisted on another and had a pass defensed...(11/11) vs. CHI: Recorded seven solo tackles and two assists...Sacked Bears QB for an 8-yard loss...(11/18) @ MIN: Recorded eight solo tackles and two assists...Recovered a fumble that led to a field goal...(11/25) @ KC: Had a game-high 10 solo and 11 combined tackles...Stopped Chiefs RB on a crucial fourth-and-one late in the fourth quarter...(12/2) vs. DEN: Recorded seven solo tackles and three assists...(12/9) @ GB: Had four solo tackles and three assists...(12/16) vs. IND: Recorded three solo tackles and a pass defensed...(12/23) @ JAX: Recorded one solo tackle and an assist...Halted a Jaguars drive by intercepting pass in the end zone and returning it 36 yards...(12/30) vs. SD: Had a teamhigh seven solo tackles and two assists...2006: Started in all 16 games at MLB...Led team with 122 tackles...Also contributed five special teams tackles...(9/11) vs. SD: Led team with nine tackles...(9/17) @ BAL: Registered seven tackles and first career interception...(10/1) vs. CLE: Logged nine tackles...(10/8) @ SF: Recorded 10 tackles...(10/15) @ DEN: Had four tackles...(10/22) vs. AZ: Had five stops...(10/29) vs. PIT: Was highly active with nine tackles, one interception and two passes defensed...Also broke up a pass on fourth-andgoal to seal the Raiders victory...(11/6) @ SEA: Led team with 11 tackles...(11/12) vs. DEN: Registered eight tackles...(11/19) @ KC: Had five tackles...(11/26) @ SD: Contributed with six tackles...(12/3) vs. HOU: Had six tackles and recovered a fumble and returned it 35 yards for a touchdown for first career score...(12/10) @ CIN: Led the team with 13 tackles...(12/17) vs. STL: Recorded six tackles and first career sack...(12/23) vs. KC: Logged seven tackles...(12/31) @ NYJ: Had seven tackles...2005: Saw action in all 16 games, starting the final 15 at LB...Finished second on the team with 112 tackles, including 87 solo...Led all rookie defenders in tackles...Tallied 10 or more tackles in four games and led or tied for the team lead in seven contests...Also notched two passes defensed and a pair of fumble recoveries...Contributor on special teams and recorded seven tackles as a part of the kick and punt coverage units...(9/8) @ NE: Played at LB in NFL debut and registered a game-high 10 tackles, including six solo...(9/18) vs. KC: Made his first NFL start at LB when team opened in the "nickel" package, registering seven solo tackles and three assists...Also had one stop on special teams...(9/25) @ PHI: Tied for the team lead with eight tackles (seven) and one pass defensed...(10/2) vs. DAL: Recorded two solo tackles and assisted on five...(10/16) vs. SD: Led the defense in tackles with eight solo...(10/23) vs. BUF: Led the defense in total tackles for the second consecutive game with seven (three) and four assists...Also recovered one fumble...(10/30) @ TEN: Recorded seven tackles (four)...(11/6) @ KC: Turned in two tackles (one)...Also had one special teams tackle...(11/13) vs. DEN: Led the defense in tackles with a season high 12 (11)...Also had one pass defensed...(11/20) @ WAS: Had three tackles, all solo...(11/27) vs. MIA: Recorded five solo tackles...Also had one fumble recovery in the fourth guarter...(12/4) @ SD: Led defense with 11 solo tackles, tying his career high (set 11/13 vs. DEN)...Also had one tackle on special teams...(12/11) @ NYJ: Registered six solo tackles and assisted on two others...(12/18) vs. CLE: Contributed four solo tackles...(12/24) @ DEN: Registered five solo tackles...(12/31) vs. NYG: Contributed five total tackles (four)... Also had one tackle on special teams...Selected in the third round (78th overall) by the Raiders in the 2005 NFL Draft.

COLLEGE: Became the first two-time All-American at SDSU since Marshall Faulk (1991-93)...Four-time All-Mountain West Conference selection and two-time MWC Defensive Player of the Year...Played in 47 games, starting the final 43...Finished his career with 396 tackles (241), ranking second on the school's all-time tackle list...Also recorded 9.5 sacks for minus-54 yards and 40 stops for losses of 113 yards...Recovered 10 fumbles, caused eight others, intercepted six passes and had 11 pass deflections...Named a second team All-American by The Sporting News as a senior in 2004...All-Mountain West Conference first team choice for the third straight year, adding MWC Co-Defensive Player of the Year honors...Semifinalist for the Butkus Award as the nation's top linebacker...Also nominated for the Bronko Nagurski Trophy (nation's most outstanding defensive player), Lombardi Award (lineman), Bednarik Award (defensive player) and Lott Trophy (defensive impact player)...Two-time MWC Defensive Player of the Week (vs. Colorado State and Air Force)...Ranked second in the conference with 115 tackles (72), including nine stops for losses of 18 yards...Recov-

ered three fumbles and caused another...Had a 14-yard interception return and two pass deflections...First team All-American selection by College Football News following junior season in 2003...All-MWC first team pick and named MWC Defensive Player of the Year by the conference's coaches and media...Ranked second on the team with 115 tackles (70), including 3.5 sacks for minus-22 yards and 17 stops for losses of 44 yards while starting every game at middle linebacker...Caused four fumbles and recovered two others...Had one interception and three pass deflections...All-MWC first team as a sophomore in 2002 and named the team's Defensive Player of the Year after leading the team with 97 tackles (60), including three sacks for minus-15 yards and nine stops for losses of 27 yards...Recovered five fumbles and caused two others...Intercepted three passes for 91 yards in returns and a touchdown...Also deflected three passes...Earned Freshman All-American accolades from The Sporting News and All-MWC honorable mention after moving into the starting lineup at middle linebacker for the final seven contests as a redshirt freshman...Finished with 69 tackles (39), three sacks for minus-17 yards and five stops for losses of 24 yards...Caused a fumble, intercepted a pass and had three pass deflections...Criminal Justice major.

PERSONAL: Oakland native who attended Bishop O'Dowd High School and played for 1999 National Coach of the Year Paul Perenon...Named to the Oakland Tribune, Contra Costa Times and San Francisco Examiner first team defenses...An ANG Newspapers first team "1999 Best of the Bay" selection...Hayward Area Athletic League's Defensive Player of the Year and two-time HAAL first teamer...Registered a team-high 98 tackles with four sacks, two interceptions and a pair of fumble recoveries as a linebacker and totaled 583 yards and 10 touchdowns at running back in 1999...Led the Dragons to back-to-back (1997-98) NorCal Section 3A and HAAL Championships...Also competed in track.

YEAR	TEAM	GP	GS	SACKS	YDS	INT	FF	FR	
2005	OAK	16	15	0.0	0	0	0	2	
2006	OAK	16	16	1.0	7	2	1	1	
2007	OAK	16	16	1.0	8	4	0	1	
2008	OAK	16	16	1.0	0	1	2	0	
NFL TO	TALS	64	63	3.0	15	7	3	4	

CAREER SINGLE GAME HIGHS

Tackles: 14 (12/10/06) vs. CIN

Passes Defensed: 2, four times, last (9/23/07) vs. CLE Forced Fumbles: 1, three times, last (10/19/08) vs. NYJ Fumble Recoveries: 1, four times, last (11/18/07) @ MIN



LORENZO NEAL

5-11 255

BORN: 12/27/70 5-11 25! RAIDERS: 1 NFL: 17

COLLEGE: FRESNO STATE

New Orleans, 1993-96; New York Jets, 1997; Tampa Bay, 1998; Tennessee, 1999-00; Cincinnati, 2001-02; San Diego, 2003-07; Baltimore, 2008. Signed by the Raiders as a free agent in May, 2009.

PRO: Premier fullback and four-time Pro Bowl selection signed by Raiders in May, 2009... Has seen action in 239 games with 131 starts...Career totals include 807 rushing yards with six touchdowns and 1,086 receiving yards with 12 touchdowns...2008: Played in all 16 games for the Baltimore Ravens, starting five...Had 12 carries for 25 yards on the ground and seven receptions for 35 yards...(9/7) vs. CIN: Caught one pass for 13 yards...(9/21) vs. CLE: Rushed once for two yards...(10/5) vs. TEN: Rushed twice for four yards...(10/19) vs. MIA: Had one carry for two yards...(11/2) vs. CLE: Had one rush for two yards...(11/23) vs. PHI: Logged two rushes for four yards and one reception for a loss of two yards...(11/30) vs. CIN:

Started at FB...Had one rush attempt for one vard and one reception for four vards...(12/14) vs. PIT: Started at FB and had one rush for two yards and two receptions for 15 yards...(12/20) vs. DAL: Had one carry for five yards...Added one reception...(12/28) vs. JAX: Rushed twice for three yards...Had one reception for six yards...Postseason: (1/4/09) @ MIA: Had one carry for four yards and an 8-yard reception in AFC Wild Card Game...(1/10/09) @ TEN: Logged one carry for one yard and one reception for seven yards in AFC Divisional Playoff...2007: Earned third straight and fourth career Pro Bowl selection...Played in 13 games with eight starts for the Chargers...Had streak of 221 consecutive games played snapped after suffering injury in Week 14...(9/9) vs. CHI: Rushed four times for 12 yards...Had one reception for two yards...(9/16) @ NE: Totaled one reception for one yard and a touchdown...(9/23) @ GB: Rushed once and hauled in two receptions for six yards...(9/30) vs. KC: Rushed once and had two receptions for eight yards...(10/7) @ DEN: Carried once for three yards...(10/14) vs. OAK: Made one reception for four yards...(10/28) vs. HOU: Two rushing attempts for two yards...(11/11) vs. IND: Had two carries for 15 yards...(11/18) @ JAX: Carried the ball twice and gained one yard...(12/2) @ KC: Had one reception for two yards... Postseason: (1/20/08) @ NE: Saw action in AFC Championship Game...2006: Earned second straight Pro Bowl starting nod...First team All-Pro selection by the Associated Press, USA Today Sports Weekly and ESPN.com...(9/11) @ OAK: Had three rush attempts for six vards...(9/17) vs. TEN: Had one reception for one yard...(10/1) @ BAL: Five rush attempts for 13 yards and one reception for 18 yards...(10/8) vs. PIT: Rushed once for three yards... Added a reception...(10/15) @ SF: Five rushing attempts for 15 yards and two receptions for three yards...(10/22) @ KC: Rushed once for 10 yards...(11/05) vs. CLE: One reception for 21 yards...(11/12) @ CIN: Two receptions for 11 yards...(11/19) @ DEN: Rushed three times for seven yards...Had one reception for five yards...(11/26) vs. OAK: Had one reception for six yards...(12/3) @ BUF: Gained eight yards on three rushing attempts...Added one reception...(12/10) vs. DEN: Had three rushing attempts for 20 yards and one touchdown...Recorded one reception for four yards...(12/17) vs. KC: Logged two rushing attempts for 10 yards and made two receptions for three yards...(12/24) @ SEA: Rushed once for two yards...Added a 7-yard reception...(12/31) vs. AZ: Had two rushing attempts for 46 yards and two receptions for six yards...Postseason: (1/14/07) vs. NE: Had a postseason careerhigh three carries for five yards and two receptions for 20 yards in the AFC Divisional Playoff Game...2005: Made first career Pro Bowl start...Played in 16 games with 15 starts...Totaled 98 yards on the ground on 29 carries...(9/11) vs. DAL: Made 100th career start in season opener...Had three rushing attempts for 15 yards and one reception for six yards...(9/18) @ DEN: Rushed three times for nine yards and had one reception for six yards...(9/25) vs. NYG: Rushed twice for 14 yards...Gained four yards on one reception...(10/2) @ NE: Had one reception for four yards...(10/10) vs. PIT: Rushed once for one yard...(10/16) @ OAK: Totaled two yards on one rush attempt...Had four receptions for 27 yards...(10/23) @ PHI: Had two rushes for five yards and one reception for 21 yards...(10/30) vs. KC: Carried three times for 10 yards and had two receptions for 21 yards...(11/6) @ NYJ: Had three rush attempts for six yards...Added one reception for six yards...(11/20) vs. BUF: Totaled five receptions for 22 yards and one touchdown...(11/27) @ WAS: Had one rush for three yards and one reception for four yards...(12/4) vs. OAK: Rushed three times for eight yards...Had one reception for three yards...(12/11) vs. MIA: Rushed twice for six yards...Totaled five receptions for 21 yards...(12/18) @ IND: Had four rushing attempts for 17 yards...(12/24) @ KC: Had a 2-yard run...2004: Named a first alternate for the Pro Bowl...Started 10 games at FB...Helped San Diego running game accumulate 2,185 yards on the ground...(9/12) @ HOU: Rushed once for three yards...(9/19) vs. NYJ: Had one reception for eight yards...(9/26) @ DEN: Had one rush for two yards...(10/3) vs. TEN: Totaled three receptions for 16 yards...(10/10) vs. JAX: Had one rushing attempt for three yards...(10/17) @ ATL: Totaled one rush for one yard and two receptions for one yard...(10/24) @ CAR: Made one reception for four yards...(10/31) vs. OAK: Carried five times for 14 yards...Added two receptions for 14 yards...(11/7) vs. NO: Made two receptions for 13 yards...(11/21) @ OAK: Rushed once for four yards...(11/28) @ KC: Made one catch for seven yards...(12/5) vs. DEN: Had one rushing attempt for eight yards...(12/12) vs. TB: One carry for two yards...(12/19) @ CLE: Totaled four rushing attempts for 16 yards... Postseason: (1/8/05) vs. NYJ: Had one carry for three yards in AFC Wild Card Game...2003: Tabbed as first alternate for the Pro Bowl...Started 15 regular season games at FB...Paved the way for 2,146 team rushing yards...(9/14) vs. DEN: Made two receptions for 13 yards...(9/21) vs. BAL: Totaled three rushing attempts for seven yards...

Added two receptions for 13 yards...(9/28) @ OAK: Had three rushing attempts for five yards and one touchdown...Had three receptions for nine yards...(10/19) @ CLE: Had a seasonhigh seven carries for 22 yards...(10/27) vs. MIA: Had three rushing attempts for five yards and one reception for two yards...(11/2) @ CHI: Caught two passes for eight yards...(11/23) vs. CIN: Had one reception for 10 yards...2002: Selected to first Pro Bowl as a member of the Cincinnati Bengals...Started eight games and saw action in all 16 contests...Had 21 receptions for 133 yards...Returned a career-high five kickoffs for 52 yards...(9/15) @ CLE: Rushed once for five vards...Added one reception for seven vards...(9/22) @ ATL: Had one rushing attempt for three yards and two receptions for seven yards...(9/29) vs. TB: Rushed twice for 10 yards...(10/6) @ IND: Had one carry for nine yards...Totaled two receptions for 11 yards...(10/27) vs. TEN: Carried twice for four yards...Hauled in a season-high five passes for 37 yards and one touchdown...(11/10) @ BAL: Made two receptions for 13 yards...(11/17) vs. CLE: Caught two passes for 17 yards...(12/15) vs. JAX: Had two receptions for eight yards...2001: Second alternate for the Pro Bowl...Appeared in all 16 games with 10 starts...(9/30) @ SD: Had two receptions for eight yards...(10/7) @ PIT: Totaled two receptions for three yards and a touchdown...(10/14) vs. CLE: Had three receptions for 13 yards...(10/28) @ DET: Logged three rushing attempts for six yards...Added one reception for four yards...(12/30) vs. PIT: Hauled in two receptions for 16 yards...(1/6/02) @ TEN: Made two receptions for 11 yards...2000: Third alternate for the Pro Bowl in final season with the Tennessee Titans...Started six games, helping Eddie George accumulate 1,509 yards and 13 touchdowns...(11/12) vs. BAL: Had a 4-yard touchdown reception...(12/10) vs. CIN: Scored a touchdown on 1-yard reception...1999: Started 14 regular season games and saw action in all 16...Totaled one rushing touchdown and two receiving touchdowns...Postseason: (1/8/00) vs. BUF: Started at FB in AFC Wild Card Game...(1/23/00) @ JAX: Had one reception for one yard in the AFC Championship Game...(1/30/00) vs. STL: Saw action in Super Bowl XXXIV...1998: Played in all 16 games with one start with the Tampa Bay Buccaneers...Totaled five receptions for 14 yards and a touchdown...1997: Played in all 16 games with 10 starts for the New York Jets...Rushed for 28 yards on 10 carries...Added eight receptions for 40 yards and a touchdown...1996: Saw action in 16 games with 11 starts for the New Orleans Saints...Set career highs with 31 receptions and 194 receiving yards...Had one rushing touchdown and one receiving touchdown...(11/17) @ ATL: Had a career-high six receptions for 40 yards and a touchdown...(12/8) vs. ATL: Matched career-high with six receptions for 19 yards...1995: Played in all 16 games...Had 12 receptions for 123 yards...(12/3) vs. NE: Hauled in a career-high 69-yard touchdown pass...1994: Played in all 16 games with seven starts...Set a career high with 30 rushing attempts...Gained 90 yards on the ground and scored one touchdown...(10/9) @ CHI: Had a career-high 14 rushing attempts...(10/16) vs. SD: Had three carries and a touchdown...1993: Started first two games of NFL career before suffering a season-ending injury in Week 2 against Atlanta...(9/5) vs. HOU: Rushed 13 times in NFL debut, gaining 89 yards...(9/12) @ ATL: Had eight carries for 86 yards including a career-long 74-yard touchdown run...Selected by the Saints in the fourth round (89th overall) of the 1993 NFL Draft.

COLLEGE: Finished career as Fresno State's second-leading rusher with 2,405 yards from 1989-92...An All-Big West selection as a junior and senior...Played in Japan Bowl All-Star Game...An All-American heavyweight wrestler for Bulldogs as a junior...Criminal Justice major.

PERSONAL: Born in Hanford, Calif....Played fullback and linebacker at Lemoore High School...Won a California state wrestling title as a senior.

CAREER SINGLE GAME HIGHS

Rushing Attempts: 14 (10/9/94) @ CHI* Rushing Yards: 89 (9/5/93) vs. HOU* Longest Rush: 74 (9/12/93) @ ATL*

Rushing Touchdowns: 1, six times, last (12/10/06) @ DEN**

Receptions: 6, twice, last (12/8/96) vs. ATL* Receiving Yards: 78 (12/3/95) @ NE* Longest Reception: 69 (12/3/95) @ NE*

Receiving Touchdowns: 1, 12 times, last (9/16/07) @ NE**

* — with New Orleans ** — with San Diego

			F	RUSHI	NG					RE	CEIVIN	ıg	
YEAR	TEAM	GP	GS	ATT	YDS	AVG	LG	TD	NO	YDS	AVG	LG	TD
1993	NO	2	2	21	175	8.3	74	1	0	0	0	0	0
1994	NO	16	7	30	90	3	12	1	2	9	4.5	5	0
1995	NO	16	5	5	3	0.6	3	0	12	123	10.3	69	1
1996	NO	16	11	21	58	2.8	11	1	31	194	6.3	23	1
1997	NYJ	16	3	10	28	2.8	8	0	8	40	5	14	1
1998	TB	16	1	5	25	5	12	0	5	14	2.8	5	1
1999	TEN	16	14	2	1	0.5	1	1	7	27	3.9	8	2
2000	TEN	16	6	1	-2	-2	-2	0	9	31	3.4	8	2
2001	CIN	16	10	5	10	2	4	0	19	101	5.3	12	1
2002	CIN	16	8	9	31	3.4	9	0	21	133	6.3	15	1
2003	SD	16	15	18	40	2.2	7	1	16	62	3.9	11	0
2004	SD	16	10	16	53	3.3	8	0	13	66	5.1	12	0
2005	SD	16	15	29	98	3.4	9	0	24	145	6	21	1
2006	SD	16	11	29	140	4.8	43	1	17	83	4.9	21	0
2007	SD	13	8	13	32	2.5	10	0	8	23	2.9	9	1
2008	BAL	16	5	12	25	2.1	5	0	7	35	5	13	0
NFL TO	TALS	239	131	226	807	3.6	74	6	199	1,086	5.5	69	12



OREN O'NEAL

46 FB

BORN: 9/8/83 5-11 245
RAIDERS: 2 NFL: 2
COLLEGE: ARKANSAS STATE

Raiders 6th round pick in 2007.

PRO: Spent 2008 on Injured Reserve after earning a spot on the active roster and receiving playing time as a rookie in 2007...2008: Placed on Injured Reserve during preseason...2007: Played in 14 games as a rookie...Saw action at fullback and on special teams...Caught one pass for one yard...Made three special teams tackles...(10/21) vs. KC: Recorded one special teams tackle...(10/28) @ TEN: Caught one pass for one yard...(11/25) @ KC: Helped block for RB Justin Fargas' 139 rushing yards...Recorded one special teams tackle...(12/2) vs. DEN: Helped block for Fargas' 146 rushing yards...(12/23) @ JAX: Helped lead the way for RB Dominic Rhodes' 115 rushing yards...Recorded one special teams tackle...Drafted by Raiders in the sixth round (175th overall) of the 2007 NFL Draft.

COLLEGE: Started 41 games at Arkansas State after making the team as a walk-on...Posted 289 rushing yards as a fullback...Received a sixth year of eligibility after successfully appealing to the NCAA due to a medical condition suffered as a freshman...Named the national Walk-On of the Year among all Division I-A players...As a senior, started nine games at fullback... Finished with 59 yards on eight carries (7.4 avg.) and caught three passes for 16 yards (5.3)... Started all 12 games as a junior...Collected 34 yards with two touchdowns on 13 carries (2.6)... Snared four passes for 47 yards (11.8) and a score...Also recorded three tackles (two solo)... Gained a career-high 146 yards on 25 carries (5.8) and caught six passes for 20 yards (3.3) and two touchdowns...Returned to football as a redshirt sophomore, starting 10 games...Finished with 11 carries for 42 yards (3.8) and two touchdowns...Caught four passes for 39 yards (9.8)...Sat out first two seasons for medical reasons...Industrial Technology major.

PERSONAL: At Stuttgart (Ark.) High School, lettered three times in football at linebacker on football team...Named all-conference as a junior and senior...Also lettered in track and field.

				RUSHIN	G			REC	CEIVING		
YEAR	TEAM	ATT	YDS	AVG	LG	TD	NO	YDS	AVG	LG	TD
2007	OAK	0	0	0.0	0	0	1	1	1.0	1	0
2008	OAK	-	-	-	-	-	-	-	-	-	-
NFL TO	TALS	0	0	0.0	0	0	1	1	1.0	1	0



SAMIE PARKER

85 WR

BORN: 3/25/81 5-11 190

RAIDERS: 1 NFL: 5

COLLEGE: OREGON

Kansas City, 2004-07.

Signed by the Raiders as a free agent in May, 2009.

PRO: Veteran wide receiver signed by Raiders in May, 2009...Saw action in 47 games with 31 starts in four seasons with Kansas City...Career totals include 110 receptions for 1,529 yards and seven touchdowns...2008: In training camp with the Denver Broncos...Also spent time with the Seattle Seahawks and Carolina Panthers, but did not play...2007: Played in 15 games with seven starts for the Kansas City Chiefs...Totaled 24 receptions for 298 yards and two touchdowns...(9/9) @ HOU: Caught a season-high four passes for 48 yards...(10/7) vs. JAX: Scored on a 13-yard reception...(12/16) vs. TEN: Had three receptions for 33 yards...Had a 10yard touchdown reception...(12/23) @ DET: Had two receptions for 56 yards...(12/30) @ NYJ: Caught two passes for 23 yards...2006: Made 15 starts and saw action in all 16 regular season games...Posted career highs with 41 receptions for 561 yards...Had four games with five catches...Scored one touchdown...(9/10) vs. CIN: Caught two passes for 24 yards...(9/17) @ DEN: Recorded five catches for 37 yards...(10/1) vs. SF: Had two receptions for nine yards...(10/8) @ AZ: Caught five passes for 37 yards — including a 15-yard touchdown...(10/15) @ PIT: Had five receptions for 72 yards...(11/5) @ STL: Had a 43-yard reception...(11/12) @ MIA: Made a 13-yard reception and rushed once for five yards...(11/19) vs. OAK: Logged three receptions for 44 yards...(11/23) vs. DEN: Produced three receptions for 71 yards...(12/10) vs. BAL: Recorded five catches for 71 yards...(12/23) @ OAK: Caught three passes for 48 yards...(12/31) vs. JAX: Registered two receptions for 29 yards...Postseason: (1/6/07) @ IND: Made first career postseason start in AFC Wild Card Game...2005: Appeared in 12 games with nine starts...Totaled 36 catches for 533 yards and three touchdowns...(9/11) vs. NYJ: Recorded two receptions for 23 yards...(9/18) @ OAK: Had three catches for 86 yards, including a career-long 49-yard reception...(9/26) @ DEN: Had a 21-yard touchdown catch...(11/20) @ HOU: Caught two passes for 23 vards, including a 6-yard touchdown grab...(12/4) vs. DEN: Caught four passes for 39 yards...(12/11) @ DAL: Made five receptions for 79 yards...(12/17) @ NYG: Recorded a careerhigh six receptions for 87 yards...(12/24) vs. SD: Registered four receptions for 58 yards...Had a 42-yard touchdown catch...2004: Played in four games as a rookie...Totaled nine receptions for 137 yards and a touchdown...(10/4) @ BAL: Made his NFL debut at WR...(12/19) vs. DEN: Caught first three passes of NFL career...Totaled 84 yards — including a 48-yard reception...(12/25) vs. OAK: Had three receptions for 18 yards...Selected by Kansas City in the fourth round (105th overall) of the 2004 NFL Draft.

COLLEGE: Saw action in 50 games (29 starts) at Oregon, totaling 178 receptions for 2,761 yards (15.5 avg.) with 19 touchdowns...Also rushed five times for 19 yards...Started all 13 games at split end as a senior, setting a school single-season record with 77 receptions for 1,088 yards (14.1) with seven scores to earn honorable mention All-Pac-10 Conference honors...Season receiving yards ranked second in Oregon annals...Received the Duane J. Cargill Award, given to the team's impact player as chosen by the coaching staff...Started all 13 games as a junior in 2002 and earned honorable mention all-conference accolades after he led the team with 49 receptions for 724 yards (14.8) and eight touchdowns...Ranked third in the Pac-10 with an 18.2-yard reception average (41-748) as a sophomore...Played in 12 games as a redshirt freshman in

2000, making 11 catches for 201 yards (18.3)...Competed on the Oregon track team during his first three collegiate seasons.

PERSONAL: Attended Long Beach Polytechnic High School in Long Beach, Calif....Was a first team All-CIF selection as a senior...Caught a team-high 58 passes for a school-record 1,214 yards (20.9) with 16 touchdowns that year...Younger brother, Travionte Session, plays wide receiver at the University of Nevada-Reno...Majored in Ethnic Studies.

			R	ECEIVIN	ıG				
YEAR	TEAM	GP	GS	NO	YDS	AVG	LG	TD	
2004	KC	4	0	9	137	15.2	48	1	
2005	KC	12	9	36	533	14.8	49	3	
2006	KC	16	15	41	561	13.7	43	1	
2007	KC	15	7	24	298	12.4	24	2	
2008	DNP	-	-	-	-	-	-	-	
NFL TO	TALS	47	31	110	1,529	13.9	49	7	

CAREER SINGLE GAME HIGHS

Receptions: 6 (12/17/05) @ NYG Receiving Yards: 87 (12/17/05) @ NYG

Receiving Touchdowns: 1, seven times, last (12/16/07) vs. TEN

Longest Reception: 49 (9/18/05) @ OAK

(all with Kansas City)



ERIK PEARS

72 T

BORN: 6/25/82 6-8 305 RAIDERS: 1 NFL: 4

COLLEGE: COLORADO STATE

Denver, 2005-08.

Signed by the Raiders as a free agent in March, 2009.

PRO: Versatile tackle has seen action in 32 games with 26 starts, 16 at right tackle and 10 at left tackle...2008: Did not see action for the Broncos...Placed on the reserve/non-football illness list on 10/22 after undergoing an appendectomy...Inactive for first seven games...2007: Started all 16 games at right tackle in his second professional season...Helped the Broncos rank fifth in the NFL in yards per rush (4.6 avg.) and ninth in rushing yards per game (122.3)... Blocked for five individual 100-yard rushing performances...(9/9) @ BUF: Started the season opener...Helped Denver total season highs in vards (470) and vards per play (6.5)...(9/30) @ IND: Part of an offensive effort that resulted in a season-best 223 rushing yards on 32 carries (6.2)...(12/9) vs. KC: Paved the way for 215 rushing yards on 34 carries (6.3)...(12/30) vs. MIN: Helped team rush for 128 yards on 27 carries (4.7) against the league's top-ranked rushing defense...2006: Played in all 16 games and started the final 10 at left tackle in his first full season...(9/10) @ STL: Made his professional debut, seeing time on special teams...(10/22) @ CLE: Saw first career action on the offensive line...(10/29) vs. IND: Made his first career start at left tackle...Helped team post 227 rushing yards...(12/3) vs. SEA: Helped block for Tatum Bell's career-high 133 yards on "Sunday Night Football"...(12/10) @ SD: Helped clear the way for Bell's 116-yard outing...2005: Spent season on the Broncos practice squad...Allocated to NFL Europe and earned All-NFL Europe honors as a standout for the Cologne Centurions...Started all 10 games for Cologne...Made three starts at tackle and seven starts at guard...Signed as an undrafted free agent by the Broncos.

COLLEGE: A three-year starter and two-time first team All-Mountain West Conference selection at Colorado State...Played in 48 games (40 starts) for the Rams...Started every game in each of his final two seasons...Selected to play in the East-West Shrine Game and the Gridiron Classic

after earning first team all-conference honors in 2004...A preseason Outland Trophy candidate entering his junior year in 2003...Named first team All-MWC as a junior...Started 13 of 14 contests as a sophomore...Garnered honorable mention All-MWC honors...Started three games as a redshirt freshman in 2001, making his first career start in a win against Utah.

PERSONAL: Two-time all-state selection in football at Kennedy High School in Denver...Won three consecutive league wrestling titles in his weight class...Also competed in track...Married with a son.



LOUIS RANKIN

40 RB

BORN: 5/4/85

205

RAIDERS: 1

: 1/ COA

6-1


COLLEGE: WASHINGTON

Signed by the Raiders as a rookie free agent in May, 2008.

PRO: Explosive back spent majority of 2008 season on the practice squad...2008: Signed to active roster on 12/13...Inactive for final three games of the season from 12/14-28...Signed by Raiders as an undrafted rookie free agent in May, 2008.

COLLEGE: Totaled 2,480 yards with 11 touchdowns and averaged 5.1 yards per carry in his career at Washington...Also produced 205 receiving yards and two touchdowns...In 2007, totaled 1,294 yards, good for fifth on the Husky record books for season yardage...Named to All-Pac-10 second team...Third Washington running back to have two 200-yard games in a career...Ranked second in Pac-10 in all purpose yards and second in Washington history with 2,396 yards.

PERSONAL: Scored 41 touchdowns as a senior at Lincoln High in Stockton, Calif....Touchdowns are most in school history, second in California and fifth all-time in the San Joaquin Section...Added 2,245 rushing yards as a senior...First team all-state selection by CalHi Sports...Also a member of Lincoln's basketball and track teams.



MARCEL REECE

45 RB

BORN: 6/23/85

6-3 240

RAIDERS: 1 NFL:

COLLEGE: WASHINGTON

Signed by the Raiders as a free agent in May, 2008.

PRO: Converted wide receiver spent most of 2008 season on the practice squad...2008: Signed to active roster on 12/26...(12/28) @ TB: Inactive for final game of the season...Signed by Raiders as an undrafted rookie free agent in May, 2008.

COLLEGE: Had 48 receptions for 980 yards and nine touchdowns at Washington...Started all 13 games as a senior and earned a team award for most improved offensive player...Set Washington record for longest play from scrimmage with a 98-yard touchdown reception vs. Arizona...Finished season with 39 receptions for 761 yards and eight touchdowns...At El Camino CC, helped lead Warriors to 11-1 record and trip to California state semifinals.

PERSONAL: Attended Hesperia (Calif.) High School...First team all-league performer in football, basketball and track...Had 41 receptions for 989 yards and 11 touchdowns in his senior season.



JAY 98 DE RICHARDSON

BORN: 1/27/84 6-6 280

RAIDERS: 3 NFL: 3

COLLEGE: OHIO STATE

Raiders 5th round pick in 2007.

PRO: Athletic defender who has been a valuable addition to the defensive line...Has seen action in 32 games with 22 starts in two seasons...Has accumulated 86 tackles and four sacks...2008: Saw action in all 16 games with 11 starts...Collected three sacks for losses totaling 24 yards...Racked up a career-high 53 tackles (39 solo)...Credited with one pass defensed, three quarterback hurries and a safety...(9/8) vs. DEN: Posted four tackles (two)...(9/14) @ KC: Collected two solo tackles...(9/21) @ BUF: Recorded two solo tackles and two assists...(9/28) vs. SD: Recorded first sack of the season, dropping the San Diego QB for a 9-yard loss...Added four total tackles...(10/12) @ NO: Set a career high with eight total tackles...(10/19) vs. NYJ: Recorded two tackles...(10/26) @ BAL: Recorded four solo tackles and two assists...(11/2) vs. ATL: Notched two solo tackles...(11/9) vs. CAR: Had two solo tackles...(11/16) @ MIA: Sacked Dolphin QB in the end zone for a safety and 6-yard loss in the first quarter...Made two solo tackles...Credited with one quarterback hurry and one pass defensed...(11/23) @ DEN: Had one solo tackle...(11/30) vs. KC: Had three solo tackles — including one for a loss...(12/4) @ SD: Made three total tackles (one)...(12/14) vs. NE: Had four solo tackles...(12/21) vs. HOU: Made four total tackles including two solo stops and two assists...Sacked Houston QB for a 9-yard loss...Credited with a quarterback hurry...(12/28) @ TB: Recorded one solo tackle and one assist...2007: Played in all 16 games as a rookie...Started 11 games at RE and had 33 tackles and one sack...(9/9) vs. DET: Saw time at DE...(9/16) @ DEN: Deflected pass which led to LB Thomas Howard's 44-yard interception return for a touchdown in the fourth quarter...Also had a solo tackle and two assists...(9/23) vs. CLE: Assisted on three tackles...(9/30) @ MIA: Made two solo tackles...(10/14) @ SD: Started at DT...Had two solo tackles...(10/21) vs. KC: Recorded one solo tackle...(10/28) @ TEN: Recorded two solo tackles...(11/4) vs. HOU: Recorded three solo tackles...Blocked Texans 40-yard field goal attempt in the third quarter...(11/11) vs. CHI: Assisted on two solo tackles...(11/18) @ MIN: Recorded one solo tackle...(11/25) @ KC: Had four solo tackles...(12/2) vs. DEN: Had two solo tackles...Recorded his first career sack for an 8-yard loss...(12/9) @ GB: Started at DE...(12/16) vs. IND: Recorded two solo tackles...(12/23) @ JAX: Had two solo tackles...(12/30) vs. SD: Recorded three solo tackles and assisted on another...Fifth round selection (138th overall) by Oakland in the 2007 NFL Draft.

COLLEGE: Saw action in 39 games at Ohio State and registered 52 tackles (28 solo) with seven sacks for minus-39 yards, 12.5 stops for losses of 52 yards and three quarterback pressures...Caused and recovered a fumble while also deflecting nine passes...Started all 13 games as a senior at left defensive end...Recorded 25 tackles (15) with four sacks for minus-17 yards and 8.5 stops for losses of 26 yards...Credited with two quarterback pressures and recovered one fumble...Led the team's down linemen with seven pass deflections...As a junior, played in 12 games as a reserve left defensive end...Had 11 tackles (five) with two sacks for minus-10 yards, adding two pass deflections and a forced fumble...As a sophomore, started the first six games at weak side (right) defensive end, appearing in nine contests...Recorded 15 tackles (eight) with a 12-yard sack, two stops for losses of 16 yards and a quarterback pressure...Saw action in five games as a redshirt freshman, making one assisted tackle...African-American Studies major.

PERSONAL: First team All-Ohio selection as a senior after leading Dublin Scioto High School to a 10-2 record...Of his 73 tackles that year, 43 were from behind the line of scrimmage... Also played tight end and led the league in touchdown receptions as a senior...Lettered in basketball for three seasons and averaged seven blocks per game as a senior, earning all-

district honors...Father played college football at Tiffin University while his mother played rugby at Ohio State.

YEAR	TEAM	GP	GS	SACKS	YDS	FF	FR
2007	OAK	16	11	1.0	8	0	0
2008	OAK	16	11	3.0	24	0	0
NFL TOTA	LS	32	22	4.0	32	0	0

CAREER SINGLE GAME HIGHS

Tackles: 8 (10/12/08) @ NO

Sacks: 1, four times, last (12/21/08) vs. HOU Sack Yards: 9, twice, last (12/21/08) vs. HOU



STANFORD ROUTT

26 CB

BORN: 7/26/83 6-1 195

RAIDERS: 5 NFL: 5

COLLEGE: HOUSTON
Raiders 2nd round pick in 2005.

PRO: Talented performer with world-class speed who has been a key contributor in the defensive backfield and on special teams for the Silver and Black...Has played in 61 games with 22 starts...Has collected four interceptions, 16 passes defensed and one sack...2008: Saw action in 15 games with four starts...Credited with 16 tackles and five passes defensed...(9/8) vs. DEN: Started at CB and saw action on special teams...Made one solo tackle...(9/14) @ KC: Collected two solo tackles...(9/21) @ BUF: Recorded two solo tackles and an assist...(9/28) vs. SD: Inactive due to injury...(10/12) @ NO: Saw action at CB and on special teams...(10/19) vs. NYJ: Recorded one solo tackle and one pass defensed...(10/26) @ BAL: Credited with one pass defensed...(11/2) vs. ATL: Saw action at CB...(11/9) vs. CAR: Had one solo tackle...(11/16) @ MIA: Started at CB...Made three solo tackles...(11/23) @ DEN: Posted three solo tackles...Had one pass defensed...(11/30) vs. KC: Had one solo tackle...(12/4) @ SD: Saw action at CB and on special teams...(12/14) vs. NE: Assisted on one tackle...(12/21) vs. HOU: Had one solo tackle and one pass defensed...(12/28) @ TB: Assisted on a tackle...2007: Played in all 16 games, starting the last 14...Set career highs with 42 tackles, seven passes defensed and three interceptions...(9/9) vs. DET: Made a crucial interception and returned it 31 yards to set up the Raiders four-play, 27-yard touchdown drive...Had one solo tackle...(9/16) @ DEN: Recorded two solo tackles...(9/23) vs. CLE: Recorded one solo tackle and one pass defensed...(9/30) @ MIA: Intercepted pass at the Raiders 2-yard line to end a Miami scoring bid...Recorded three solo tackles...(10/14) @ SD: Made one solo tackle...(10/21) vs. KC: Intercepted a pass in Raiders territory to halt the Chiefs drive...Recorded one solo tackle...(10/28) @ TEN: Recorded one solo tackle and an assist...(11/4) vs. HOU: Had one solo tackle and an assist...(11/11) vs. CHI: Recorded three solo tackles...(11/18) @ MIN: Had seven solo tackles...(11/25) @ KC: Recorded two solo tackles and an assist...(12/2) vs. DEN: Recorded two solo tackles and one assist...Had two passes defensed...(12/9) @ GB: Had two solo tackles and an assist...(12/16) vs. IND: Recorded one solo tackle and two assists...(12/23) @ JAX: Had four solo tackles...(12/30) vs. SD: Recorded three solo tackles and one pass defensed...2006: Contributed solid minutes as a reserve DB for the Silver and Black...Had 15 tackles, one interception and defensed two passes...Also finished with seven tackles on special teams, tying him for second place on the kick coverage units...(9/11) vs. SD: Recorded two tackles...(9/17) @ BAL: Notched three tackles...(10/1) vs. CLE: Recorded two tackles and contributed on special teams...(10/8) @ SF: Made his first NFL start...Got his first career interception and five tackles...(10/15) @ DEN: Registered one tackle and defensed one pass...(11/26) @ SD: Recorded one tackle and two

special teams tackles...(12/3) vs. HOU: Recorded one special teams tackle...(12/17) vs. STL: Recorded one tackle...(12/23) vs. KC: Recorded one tackle...(12/31) @ NYJ: Recorded three tackles...2005: Played in 14 games with two starts at CB in rookie year...Finished season with 25 tackles, including 23 solo stops, one sack for a 4-yard loss and a pair of pass deflections... Also saw extensive action on special teams...(9/8) @ NE: Made his NFL debut in the season opener...Played at CB and recorded five solo tackles...Also played on special teams...(9/18) vs. KC: Made first career start at CB when the Raiders opened with a "nickel" package...Registered one solo tackle and an assist...(10/16) vs. SD: Contributed two solo tackles...(10/23) vs. BUF: Recorded two solo tackles...(10/30) @ TEN: Registered one solo tackle when he stopped Tennessee QB short of the first down marker on third down late in the game...(11/20) @ WAS: Recorded one solo tackle....(12/4) @ SD: Played on special teams...(12/11) @ NYJ: Recorded one solo tackle....(12/18) vs. CLE: Had four total tackles, three solo stops, one sack for a loss of four yards and two passes defensed...(12/24) @ DEN: Started at CB, registering four solo tackles...(12/31) vs. NYG: Finished the game with a pair of solo tackles...Selected by the Raiders in the second round (38th overall) of the 2005 NFL Draft.

COLLEGE: In addition to being a standout CB, was one of the top sprinters in Conference USA... Split time between track and football in his first three years at the University of Houston...Played in 47 games for the Cougars, starting 27...Recorded 36 career tackles (111 solo) with three stops for losses of 15 yards, seven interceptions for 96 yards in returns, 23 pass break-ups, a fumble recovery, a blocked kick and three kickoff returns for 36 yards...All-Conference USA third team choice as a senior in 2004...Started all year at RCB, making a career-high 60 tackles (53) with two stops for losses of eight yards and a fumble recovery...Intercepted two passes for 37 yards in returns and gained 36 yards on three kickoff returns...Also deflected eight passes...Named 2004 Conference USA Men's Indoor Track Athlete of the Year after winning the 60- and 200-meter dashes and qualified to compete in the 60- and 200-meter dashes at the NCAA Indoor Championships for the second consecutive year...Won the 200 meters at the NCAA Midwest Regional Championships for the second straight year...Started the team's first nine games as a junior in 2003 and the Hawaii Bowl at RCB...Recorded 28 tackles (21) with a fumble recovery...Tied for the team lead with a career-high four interceptions for 44 yards in returns...Deflected eight passes and blocked a kick...Qualified to compete in the 60- and 200-meter dashes for the 2003 NCAA Indoor Championships...Earned NCAA Outdoor All-American honors after finishing third in the 200 meters at the 2003 NCAA Outdoor Meet...Played in 11 games as a sophomore in 2002, starting at weak side CB in the final two contests vs. South Florida and Louisville...Finished with 22 tackles (19), a stop for a 7-yard loss and two pass deflections...Made five solo tackles vs. South Florida and collected eight tackles (seven) with a pass deflection vs. Louisville...Played in 11 games, starting four, as a freshman...Recorded 26 tackles (18) with an interception and five pass deflections...Returned an interception 15 yards in the Texas clash, adding four tackles...Had another four stops vs. Memphis...Sports Administration major.

PERSONAL: At Connally High School in Pflugerville, Texas, was a unanimous All-District selection and earned All-American honors in track...Ran the ninth-fastest time in the 200 meters nationally as a junior...State qualifier in both the 200 meters and 4x400-meter relay team.

YEAR	TEAM	GP	GS	SACKS	YDS	FF	FR	INT	YARDS	PD
2005	OAK	14	2	1.0	4	0	0	0	0	2
2006	OAK	16	2	0.0	0	0	0	1	6	2
2007	OAK	16	14	0.0	0	0	0	3	31	7
2008	OAK	15	4	0.0	0	0	0	0	0	5
NFL TO	TALS	61	22	1.0	4	0	0	4	37	16

CAREER SINGLE GAME HIGHS

Interceptions: 1, four times, last (10/21/07) vs. KC

Tackles: 7 (11/18/07) @ MIN Sacks: 1 (12/18/05) vs. CLE Sack Yards: 4 (12/18/05) vs. CLE

Passes Defensed: 2, twice, last (12/2/07) vs. DEN



GARY RUSSELL

23 RB

BORN: 9/8/86

5-11 215

RAIDERS: 1

NFL: 3

COLLEGE: MINNESOTA

Pittsburgh, 2007-08.


Signed by the Raiders as a free agent in May, 2009.

PRO: Running back with postseason experience signed by Raiders in May, 2009...2008: Saw action in 12 games...Rushed for 77 yards on 28 attempts and three touchdowns...Had six carries in three postseason games including a touchdown in Super Bowl XLIII...(10/5) @ JAX: Had a career-high six carries for 25 yards...Had one carry for a career-long 15vard gain...(10/19) @ CIN: Had four carries...(10/26) vs. NYG: Rushed once for eight vards...(11/16) vs. SD: Had two carries for 10 yards...(11/20) vs. CIN: Rushed three times for five yards including a 2-yard touchdown run...(11/30) @ NE: Had three carries for one yard including a 1-vard touchdown run...(12/7) vs. DAL; Carried the ball four times for six vards... Had a 4-yard run...(12/14) @ BAL: Rushed once for one yard...(12/28) vs. CLE: Had four carries for a season-high 21 yards...Had a long run of eight yards...Scored one touchdown... Postseason: (1/11/09) vs. SD: Carried the ball four times for five yards and a touchdown in AFC Divisional Playoff Game...(2/1/09) vs. AZ: Rushed twice and scored a touchdown on a 1-yard run in Super Bowl XLIII... 2007: Played in three regular season games and one playoff contest...Totaled 21 yards on seven carries in the regular season...(12/2) vs. CIN: Made NFL debut at RB...Had one carry for one yard...(12/16) vs. JAX: Saw time on special teams and collected one solo tackle...(12/30) @ BAL: Finished with a season-high six carries for 20 yards...Had a long rush of eight yards...Postseason: (1/5/08) vs. JAX: Had three carries for two yards and caught one pass for six yards in AFC Wild Card Game...Signed by Pittsburgh as an undrafted free agent.

COLLEGE: Eclipsed the 1,000-yard rushing mark by finishing his final season at Minnesota with 1,130 yards on 186 carries (6.1 avg.) in 2005...Scored 18 touchdowns on the ground... Caught 16 passes for 168 yards with one touchdown...Averaged 94.2 rushing yards per game...Shared the backfield with Laurence Maroney, forming one of the most productive backfields in the country...Helped the Golden Gophers to their first victory over Michigan since 1986 to capture the Little Brown Jug, finishing with 128 yards rushing...Against Purdue, scored the game-winning touchdown in the second overtime...Ran for 188 yards and three touchdowns vs. Indiana...Appeared in eight games in 2004, totaling 144 yards on 24 carries with a long run of 15 yards...Averaged 6.0 yards per carry...Had 79 yards on 14 carries in season opener vs. Toledo...Had 10 carries for 65 yards vs. Illinois...Took over kick return duties at Wisconsin, tallying 74 yards on four returns...Had two returns, including a 22-yarder, in the regular season finale vs. lowa...Did not play in 2006.

PERSONAL: A 2004 graduate of Walnut Ridge (Ohio) High School...Named to the Super-Prep Midwest Team...Along with being an all-state selection, was a three-time all-city and all-conference performer and a two-time all-county and all-area choice...Gained 2,136 yards and scored 29 touchdowns his senior season after rushing for 1,800 yards and 29 scores his junior season...Played in the North-South All-Star Game...Was a Buckeye Blue Chip Award winner...Also lettered in wrestling and basketball.

			R	USHIN	G					RE	CEIVIN	G	
YEAR	TEAM	GP	GS	ATT	YDS	AVG	LG	TD	NO	YDS	AVG	LG	TD
2007	PIT	3	0	7	21	3.0	8	0	1	-2	-2.0	-2	0
2008	PIT	12	0	28	77	2.8	15	3	-	-	-	-	-
NFL TO	TALS	15	0	35	98	2.8	15	3	1	-2	-2.0	-2	0



JaMARCUS RUSSELL

BORN: 8/9/85 RAIDERS: 3 COLLEGE: LSU

Raiders 1st round pick in 2007.

260 6-6

NFL: 3

PRO: Talented, strong-armed QB who was the No. 1 overall pick in 2007 NFL Draft by the Raiders...2008: Showed progress in his first full season as Oakland's starting QB...Started 15 games...Completed 198 of 368 passes for 2,423 yards with 13 touchdowns...Ranked 10th in the NFL in interception percentage (2.2), throwing just eight interceptions in 368 attempts...Also rushed 17 times for 127 yards...Posted a 77.1 quarterback rating...(9/8) vs. DEN: Completed 17 of 26 attempts for 180 yards...Tossed two touchdown passes in the fourth quarter...Also rushed four times for seven yards...(9/14) @ KC: Made first career road start...Completed six of 17 attempts for 55 yards...(9/21) @ BUF: Completed nine of 19 passes for 156 yards...Connected with WR Johnnie Lee Higgins for a career-long 84-yard touchdown pass in the fourth quarter...Scored first career rushing touchdown on a 1-yard quarterback keeper...(9/28) vs. SD: Set a single-game career high with 277 passing yards on 37 attempts, completing 22...Connected with TE Zach Miller for a 63-yard touchdown pass...Carried the ball twice for four yards...(10/12) @ NO: Connected on completions with nine different receivers...Completed 13 of 35 attempts for 159 yards...Had one carry for 11 yards...(10/19) vs. NYJ: Completed 17 of 30 attempts for 202 yards...Tossed an 8-yard touchdown pass to WR Javon Walker...Engineered the game-winning drive in overtime, completing a 16-yard pass to Walker and a 27-yard pass to Miller to set up K Sebastian Janikowski's record-setting 57-yard field goal...(10/26) @ BAL: Completed 15 of 33 passes for 228 yards...Had a touchdown pass to FB Justin Griffith...(11/2) vs. ATL: Completed six of 19 attempts for 31 yards...Led team with two rushes for 46 yards — including a career-long 24-yard run...(11/9) vs. CAR: Inactive as third quarterback...(11/16) @ MIA: Completed 15 of 22 attempts for 156 yards...Connected with Miller for a 27-yard completion...Posted an 88.4 quarterback rating for the game...(11/23) @ DEN: Completed 10 of 11 passes for 152 vards...His 90.9 completion percentage tied for second on the Raiders single-game chart... Had a 4-yard touchdown pass to WR Ashley Lelie in the fourth quarter...Finished game with a 149.1 passer rating...Also ran the ball three times for three yards...(11/30) vs. KC: Completed 10 of 28 passes for 68 yards...Ran the ball twice for 37 yards...(12/4) @ SD: Connected on nine of 13 attempts for 68 yards before leaving the game with an injury...(12/14) vs. NE: Threw for 242 yards on 17 for 31 passing...Tossed two touchdown passes...Connected with Higgins on a 56-yard score in the first quarter...Piloted a five-play, 54-yard scoring drive in the third quarter, culminating in a 10-yard touchdown pass to WR Ronald Curry...(12/21) vs. HOU: Completed 18 of 25 attempts for 236 yards and two touchdowns...Had a 20-yard touchdown pass to WR Chaz Schilens in the first guarter...Added a 19-yard scoring strike to Higgins in the third quarter...Posted a passer rating of 128.1...(12/28) @ TB: Notched his third straight game with multiple touchdown passes...Completed 14 of 21 passes for 148 yards and two touchdowns...Had a 3-yard touchdown pass to Schilens and a 12-yard strike to Higgins...Posted a 98.9 quarterback rating...Added one rushing attempt for two yards...2007: Saw action in four games in December...Inactive from 9/9-11/25...(12/2) vs. DEN: Made his NFL debut at QB...Completed four of seven passes for 56 yards...Ran the ball three times for four yards...(12/16) vs. IND: Saw time at QB...Completed two of five passes for 10 yards...(12/23) @ JAX: Saw significant time at QB...Completed seven of 23 passes for 83 yards...Engineered a 12-play, 70-yard drive which he capped off with his first NFL touchdown pass...(12/30) vs. SD: Made first NFL start at QB...Completed 23 of 31 passes for 224 yards...Connected with WR Jerry Porter on a 32-yard touchdown pass...Posted a QB rating of 91.3... Selected by the Raiders as the first overall pick in the 2007 NFL Draft.

COLLEGE: Finished ranked among the top-five in every career passing category at LSU... Compiled a 25-4 mark as LSU's starting quarterback...His 25 wins are tied for the third-highest total in LSU history...Ranked second all-time at LSU in career completion percentage (61.9) and career touchdown passes (52)...Additional career ranks: third in completions (493) and passing yards (6,625) and fourth in attempts (797)...Just the fourth player in school history to go over the 6,000-yard mark in total offense (6,704)...Capped career ranked No. 3 in school history with 6,704 yards of total offense...Only the fourth quarterback in LSU history to pass for more than 6,000 yards...Left LSU with single-season records in touchdown passes, completions (232) and completion percentage (67.8)...ls the only quarterback to lead the Tigers to at least 10 wins in back-to-back seasons...Won 10 games as a starter in 2005 and followed that by starting in all 11 victories in 2006...First team All-SEC selection as a junior by the Associated Press and the SEC coaches...Capped junior season by leading the Tigers to a 41-14 win over Notre Dame in the Sugar Bowl...Named the MVP of the Sugar Bowl after throwing for a career-best 332 yards and two touchdowns and also running for a score...Finished the game by connecting on 21 of 34 passes...His 67.8 completion percentage set the LSU single-season mark, while his 3,129 yards ranks second in school history... Also set the school record for completions in a season with 232, breaking the previous mark of 229...Named the SEC Offensive Player of the Week a conference-leading three times...As a sophomore in 2005, was LSU's starting quarterback for the first 12 games and logged a 10-2 record...Led the Tigers to four fourth quarter comeback or overtime wins...Ranked third in the SEC in pass efficiency...Connected on 188 of 311 passes for 2,443 yards, 15 touchdowns and just nine interceptions...Threw at least one TD pass in nine straight games...Served as primarily as a backup in his redshirt freshman year...Played in 11 games, starting four times...Finished the season connecting on 73 of 144 passes for 1,053 yards, nine touchdowns and four interceptions.

PERSONAL: Attended Lillie B. Williamson High in hometown of Mobile, Ala....One of the nation's top-rated quarterbacks...Consensus top-five national pro-style quarterback by every major recruiting publication...Named to the prestigious Parade All-America Team...Named Alabama's Mr. Football and SuperPrep Dixie Offensive Player of the Year...All-time leading passer in Alabama history, throwing for 10,744 yards, eclipsing the mark set by former Alabama and current Kansas City Chiefs quarterback Brodie Croyle...Two-time 5A all-state selection who rewrote the record books with 84 touchdown passes...Connected on 219 of 372 passes for 3,332 yards and 22 TDs as a senior...On the ground, added 400 yards and five TDs in 2002...Passed for 1,850 yards and 17 touchdowns as a junior...Standout basketball star as well...Made national news in the fall of 2005 after sharing his apartment with legendary musician Fats Domino in the days following Hurricane Katrina...Housed more than a dozen family and friends for a week following the storm.

						PASSI	NG					
YEAR	TEAM	GP	GS	ATT	CMP	PCT	YDS	YDS/ATT	TD	INT	LG	RATING
2007	OAK	4	1	66	36	54.5	373	5.7	2	4	32	55.9
2008	OAK	15	15	368	198	53.8	2,423	6.6	13	8	84	77.1
NFL TO	TALS	19	16	434	234	53.9	2,796	6.4	15	12	84	73.9
							•					

CAREER SINGLE GAME HIGHS

Passing Attempts: 37 (9/28/08) vs. SD Passing Completions: 23 (12/30/07) vs. SD

Passing Yards: 277 (9/28/08) vs. SD

Passing Touchdowns: 2, four times, last (12/28/08) @ TB

Longest Completion: 84 (9/21/08) @ BUF

Rushing Attempts: 3, three times, last (11/23/08) @ DEN

Rushing Yards: 46 (11/2/08) vs. ATL Longest Rush: 24 (11/2/08) vs. ATL

		200	8 GAME	-BY-GA	ME STA	ATISTICS	3			
		P	ASSING					RUSHII	NG	
OPPONENT	ATT	COMP	YDS	TD	INT	LG	ATT	YDS	AVG	TD
9/8 vs. DEN	26	17	180	2	0	24	3	7	2.3	0
9/14 @ KC	17	6	55	0	0	14	1	3	3.0	0
9/21 @ BUF	19	9	156	1	0	84t	1	1	1.0	1
9/28 vs. SD	37	22	277	1	1	63t	2	4	2.0	0
10/12 @ NO	35	13	159	0	1	35	1	11	11.0	0
10/19 vs. NYJ	30	17	203	1	0	27	-	-	-	-
10/26 @ BAL	33	15	228	1	1	60	1	13	13.0	0
11/2 vs. ATL	19	6	31	0	1	7	2	46	23.0	0
11/9 vs. CAR			D	id Not F	Play					
11/16 @ MIA	22	15	156	0	0	27	-	-	-	-
11/23 @ DEN	11	10	152	1	0	51	3	3	1.0	0
11/30 vs. KC	28	10	132	0	0	28	2	37	18.5	0
12/4 @ SD	13	9	68	0	2	21	-	-	-	-
12/14 vs. NE	32	17	242	2	1	56t	-	-	-	-
12/21 vs. HOU	25	18	236	2	0	29t	-	-	-	-
12/28 @ TB	21	14	148	2	1	28	1	2	2.0	0
TOTAL	368	198	2,423	13	8	84	17	127	7.5	1



TERDELL SANDS

90 DT

BORN: 10/31/79 6-7 335

RAIDERS: 7 NFL: 9

COLLEGE: TENNESSEE-CHATTANOOGA

Kansas City, 2001-02; Green Bay, 2003.

Signed by the Raiders as a free agent in November, 2003.

PRO: Big, physical defensive lineman who has played in 76 games with 12 starts...Has four sacks, two fumble recoveries, one interception and has defensed 10 passes...2008: Saw action in all 16 games at DT...Set a career high with two sacks...Collected 29 tackles (19 solo)...Notched two passes defensed and four quarterback hurries...Recovered one fumble...(9/14) @ KC: Collected one solo tackle...(9/21) @ BUF: Tallied two tackles...Recovered a Bills fumble that led to a second guarter field goal...(9/28) vs. SD: Enjoyed one of his best days as a pro...Set a career high with two sacks for combined losses of 16 vards...Added five solo tackles...Had a first guarter sack of the San Diego QB for a loss of nine yards...Also registered a third guarter sack for a loss of seven yards...(10/12) @ NO: Recorded four total tackles...(10/26) @ BAL: Tallied four solo tackles and an assist...(11/2) vs. ATL: Recorded two total tackles, one solo and one assisted...(11/9) vs. CAR: Assisted on one tackle...(11/23) @ DEN: Assisted on one tackle...Had one pass defensed...(11/30) vs. KC: Made two solo tackles, including one stop for a loss...(12/4) @ SD: Assisted on two tackles...(12/14) vs. NE: Had one solo tackle...(12/21) vs. HOU: Made one solo tackle...Recorded one pass defensed...2007: Started a career-high 11 games, providing consistent pressure up the middle...(9/9) vs. DET: Made one solo tackle...(9/23) vs. CLE: Assisted on one tackle...(9/30) @ MIA: Recorded one solo tackle and deflected a pass on third down to force a punt...(10/14) @ SD: Made one solo tackle and assisted on another...(10/21) vs. KC: Recorded one solo tackle...(10/28) @ TEN: Recorded four solo tackles...(11/4) vs. HOU: Recorded three solo tackles and one assist...(11/11) vs. CHI: Had two solo tackles and an assist...(11/18) @ MIN: Assisted on one tackle...(11/25) @ KC: Assisted on one tackle...(12/2) vs. DEN: Made one solo tackle...(12/23) @ JAX: Had two solo tackles...(12/30) vs. SD: Recorded one solo tackle and one pass defensed...2006: Played in all 16 games...Tallied a

career-high 41 tackles (30)...Had four passes defensed, one sack and recorded his first NFL interception...(9/11) vs. SD: Registered eight tackles...(9/17) @ BAL: Recorded two tackles. defensed two passes...(10/1) vs. CLE: Assisted on two tackles...(10/8) @ SF: Contributed with four tackles...(10/15) @ DEN: Had three solo tackles and assisted on another...(10/22) vs. AZ: Intercepted his first NFL pass...(10/29) vs. PIT: Had two solo tackles...(11/6) @ SEA: Recorded two tackles...(11/12) vs. DEN: Made three tackles...(11/19) @ KC: Defensed one pass...(11/26) @ SD: Recorded one tackle...(12/3) vs. HOU: Posted four tackles and one sack...(12/10) @ CIN: Turned in five tackles...(12/17) vs. STL: Assisted on one tackle and had two solo takedowns...(12/31) @ NYJ: Recorded one tackle...2005: Played in the final nine games at DT and finished with seven tackles, including six solo stops...Also had one sack for minus-7 yards and one fumble recovery...Saw action on special teams as part of the kick block unit...Inactive for first seven games of the year...(11/6) @ KC: Saw his first action of the year at DT and recorded one solo tackle...(11/13) vs. DEN: Registered one solo tackle...(11/27) vs. MIA: Played at DT, recording one tackle and an assist...(12/4) @ SD: Collected a pair of solo tackles and his first career sack for a 7-yard loss...(12/11) @ NYJ: Recorded a pair of tackles...(12/18) vs. CLE: Registered a pair of tackles and his first career fumble recovery...2004: Saw action in 15 games at DT and recorded 22 tackles (17) and two passes defensed...Also saw time on special teams...(9/19) vs. BUF: Registered two tackles...(10/3) @ HOU: Recorded one tackle and a pass defensed...(10/10) @ IND: Made one tackle...(10/17) vs. DEN: Recorded one tackle...(10/31) @ SD: Inactive...(12/5) vs. KC: Collected a season-high five tackles and one pass defensed...(12/12) @ ATL: Made two tackles...Also played on special teams...(12/19) vs. TEN: Tallied three tackles...(1/2/05) vs. JAX: Recorded two tackles...2003: Started with the Green Bay Packers...Signed by Raiders on 11/12...Played in three games with one start...Inactive for first four games with the Raiders...(11/2) @ MIN: Made NFL debut with the Packers...Made one solo tackle...(12/14) vs. BAL: Made his Raiders debut and started at DT, making one tackle...(12/22) vs. GB: Played at DT, making two stops...(12/28) @ SD: Played at DT...2002: Allocated to Berlin Thunder of NFL Europe by Kansas City...Saw action in 10 games as a DT, logging 14 tackles (11), one sack and one pass defensed...Spent training camp with Kansas City before being released before the regular season...Signed to Chiefs practice squad (9/10)...Released (9/19)... Signed by Green Bay to practice squad (11/20)...2001: Did not see action in training camp due to foot injury...Placed on the reserve/non-football injury list and missed the remainder of the season...Seventh round pick (243rd overall) by Kansas City in the 2001 NFL Draft.

COLLEGE: Played and lettered one year (1999) at Tennessee-Chattanooga, recording 36 tackles (26), a sack, two passes defensed, two fumble recoveries and a forced fumble.

PERSONAL: Won four letters in football and basketball while attending Howard High School in Chattanooga, Tenn....Played G, T, DE, DT and LB during his high school career...Three-time all-state and all-city selection...Nominated for Tennessee's "Mr. Football" Award as a senior...All-star performer at center and forward in basketball.

YEAR	TEAM	GP	GS	SACKS	YDS	FF	FR	
2003	GB/OAK	4	1	0.0	0	0	0	
2004	OAK	15	0	0.0	0	0	0	
2005	OAK	9	0	1.0	7	0	1	
2006	OAK	16	0	1.0	4	0	0	
2007	OAK	16	11	0.0	0	0	0	
2008	OAK	16	0	2.0	16	0	1	
NFL TO	TALS	76	12	4.0	27	0	2	

CAREER SINGLE GAME HIGHS

Tackles: 8 (9/11/06) vs. SD **Sacks**: 2 (9/28/08) vs. SD

Fumble Recoveries: 1, twice, last (9/21/08) @ BUF

Passes Defensed: 2 (9/17/06) @ BAL



SAMSON SATELE

64 c

BORN: 11/29/84

6-3 300

RAIDERS: 1

NFL: 3

COLLEGE: HAWAII

Miami, 2007-08.

Acquired by the Raiders in trade with Miami in March, 2009

PRO: Durable center has been a starter since entering the NFL with Miami in 2007...Has started 32 contests in two seasons...2008: Started 16 games at C...Helped Dolphins rank 10th in the NFL in passing and 11th in rushing...(12/14) vs. SF: Started at C...Saw first career action at G...Postseason: (1/4/09) vs. BAL: Made playoff debut, starting at C in AFC Wild Card Game...2007: Started 16 games at C...Became first rookie in Dolphins history to start every regular season game at C...An all-rookie selection by several media outlets...Participated in every offensive snap in 15 of 16 regular season contests...Became just the fourth NFL rookie in a decade to start every game at center...(9/9) @ WAS: Started at C and became first rookie in Dolphins history to start at C on opening day...Selected by the Dolphins in the second round (60th overall) of the 2007 NFL Draft.

COLLEGE: A four-year letterman at Hawaii...Started each of the 53 games in which he played during his career, marking a streak that was the longest among active players in college football in 2006...Served as a team captain as a senior, starting all 12 games at center...A first team All-Western Athletic Conference selection...Helped spearhead an offense that led the nation in total offense (559.21 ypg), passing offense (441.29 ypg) and scoring (46.86 ppg)...Started all 12 games at left guard his junior year and was named a first team All-WAC pick...Helped Hawaii rank second in the nation in passing offense (384.25) and 11th in total offense (476.17) as a junior...Started all 13 games as a sophomore, including 10 at left guard and three at center...Made the first start of his college career at left tackle...Final 13 starts of his freshman season were at left guard, as he garnered second team all-conference accolades...Redshirted as a true freshman in 2002...Majored in Sociology.

PERSONAL: Attended Kailua (Hawaii) High School where he was a first team all-state offensive lineman as a senior...A three-time letterwinner in basketball and track, performing the shot put and the discus...Named the school's athlete of the year as a junior...Nephew of former University of Hawaii and San Diego Chargers linebacker Alvis Satele.



CHAZ SCHILENS

81 WR

BORN: 11/7/85

6-4 225

RAIDERS: 2

NFL: 2

COLLEGE: SAN DIEGO STATE

Raiders 7th round pick in 2008.

PRO: Exciting pass catcher emerged as a starter in first NFL season...**2008**: Played in all 16 games, six starts...Hauled in 15 passes for 226 yards with two touchdowns...Ranked fourth among NFL rookies with 15.1 yards per reception...(9/8) vs. DEN: Made NFL debut at WR...Had two receptions for 29 yards...(10/12) @ NO: Saw time at WR and caught one pass for nine yards...(10/19) vs. NYJ: Made first start at WR...Had two receptions for 10 yards...(10/26) @ BAL: Started at WR...Had a three receptions for 76 yards...Hauled in a career-long 60-yard pass from QB JaMarcus Russell...(11/2) vs. ATL: Started at WR...(11/9) vs. CAR: Started at WR...Had first career rush for minus-2 yards...(11/16) @ MIA: Started at

WR...(12/14) vs. NE: Had one reception for four yards...(12/21) vs. HOU: Matched a season high with three receptions for 52 yards...Had first career touchdown reception on a 20-yard pass from Russell on game's opening drive...(12/28) @ TB: Had three receptions for 40 yards...Had a 3-yard touchdown reception in the second quarter...Selected by the Raiders in the seventh round (226th overall) of the 2008 NFL Draft.

COLLEGE: Played in 39 games and caught 103 passes for 1,603 yards and seven touchdowns at San Diego State...Caught at least 34 passes in each of his last three college seasons...As a senior, caught 35 passes for 679 yards and three touchdowns while starting at wide receiver...Set school record with a 97-yard touchdown catch vs. Texas Christian...In 2006, started all 12 games at wide receiver and placed first in yards per catch (14.2) and second on the team in receptions (34) and receiving yards (483)... Caught six passes for 67 yards with a long of 20 yards vs. UTEP...First touchdown of the year came on a 49-yard reception against Air Force...Had five receptions for 69 yards vs. Cal Poly...Caught a 60yard pass for a touchdown at Wyoming...Had season-high seven receptions for 56 yards at New Mexico...Team's starting flanker as sophomore and also saw action on special teams, recording six tackles...Played in all 12 games, starting seven...First career 100-yard receiving game came at Hawaii, logging eight catches for 119 yards and a touchdown...Had six catches for 85 yards, including his first career touchdown (20 yards), at Colorado State... Posted three catches against TCU, Ohio State and Air Force and had four catches for 42 yards at Utah...Logged his first career reception in the third quarter against UCLA...Ended up with a pair of catches for 25 yards vs. the Bruins...Saw duty in three games as redshirt freshman in 2004...Anthropology major.

PERSONAL: An all-region pick in Arizona as a free safety and receiver at Highland (Gilbert, Ariz.) High School...Caught 35 passes for 648 yards...Recorded 53 tackles with six interceptions on defense...Credited with four pass break-ups and caused three fumbles...Also earned four varsity letters in baseball and was an all-region selection as an outfielder...Invited to Arizona state all-star football game...Selected in Major League Baseball draft by the Detroit Tigers out of high school.

				REC	CEIVING	G				R	USHIN	IG	
YEAR	TEAM	GP	GS	NO	YDS	AVG	LG	TD	ATT	YDS	AVG	LG	TD
2008	OAK	16	6	15	226	15.1	60	2	1	-2	-2.0	-2	0
NFL TO	TALS	16	6	15	226	15.1	60	2	1	-2	-2.0	-2	0

CAREER SINGLE GAME HIGHS

Receptions: 3, three times, last (12/28/08) @ TB Receiving Yards: 76 (10/26/08) @ BAL Longest Reception: 60 (10/26/08) @ BAL

Receiving Touchdowns: 1, twice, last (12/28/08) @ TB



TREVOR SCOTT

255

BORN: 8/30/84 6-5 2 RAIDERS: 2 NFL: 2

COLLEGE: BUFFALO

Raiders 6th round pick in 2008.

PRO: Dynamic pass rusher who was a solid contributor in first NFL campaign...Tied for the NFL lead among rookies with five sacks...**2008**: Played in all 16 games at DE and on special teams...Tied for the team lead with five sacks...Totaled 24 tackles (19 solo) stops...Ranked

second on the team with nine special teams tackles...Also forced one fumble...(9/8) vs. DEN: Made NFL debut on special teams...(9/21) @ BUF: Recorded a tackle on special teams...(9/28) vs. SD: Tallied one tackle on special teams...(10/12) @ NO: Saw time at DE and on special teams...Recorded one tackle...(10/19) vs. NYJ: Saw significant action at DE and on special teams...Recorded two sacks for losses totaling 13 yards...Recorded first career sack in the third quarter, dropping QB for a 5-yard loss and forcing a fumble...Second sack was for an 8-yard loss in overtime...Collected a season-high six total tackles...Contributed a special teams stop...(10/26) @ BAL: Posted two special teams tackles...(11/2) vs. ATL: Recorded third sack of the season, dropping QB for a 6-yard loss...Totaled two solo tackles...(11/9) vs. CAR: Made one solo stop on special teams...(11/23) @ DEN: Posted one solo tackle...(12/4) @ SD: Made one tackle on special teams....(11/24) vs. NE: Notched second two-sack game of the season...Got to QB twice for losses totaling eight yards...Collected five total tackles, including four solo stops...Had three tackles for a loss...(12/28) @ TB: Assisted on one tackle...Selected by the Raiders in the sixth round (169th overall) of the 2008 NFL Draft.

COLLEGE: Starter at defensive end in final two college seasons at the University of Buffalo after spending first two years as a tight end...Recorded 10 sacks as a senior, the most by a Bulls defender since the team joined NCAA Division 1-A in 1999 and ranked fourth overall... Added 15 tackles for a loss...In 2006, started all 12 games at defensive end and in his first year playing the position, led the Bulls with nine sacks and also recorded 45 tackles...Named the team's best defensive lineman in 2006 after totaling a team-best 13.5 tackles for loss... Recorded two sacks at Northern Illinois and registered 1.5 sacks and recovered a fumble against Miami (Ohio)...Had two sacks and three quarterback hurries against Kent State... Earned two sacks and blocked a kick at Wisconsin...Recorded a season-high eight tackles against Central Michigan...As a sophomore, played in seven games as a reserve tight end and had eight catches for 55 yards...Had a career-best six catches for 42 yards, including a season-high 21-yarder at Western Michigan...Had a catch for six yards at Syracuse and a catch for seven yards at Toledo...Added a pair of special teams tackles...As a redshirt freshman in 2004, played in 10 games, highlighted by a 42-yard catch during the Bulls win over Central Michigan...Saw action in three of the four games in which Buffalo compiled 200-plus rushing yards: vs. Central Florida, at Marshall and against Central Michigan...Recorded two tackles against Kent State, Central Michigan and at Connecticut...Sociology major

PERSONAL: Two-time All-Northern selection at Potsdam (N.Y.) High while playing tight end and outside linebacker...Earned two letters and was twice a captain...Team Most Valuable Player as a junior and senior and was a Watertown Daily Times first team selection...Also earned four letters in track and field and two in basketball...Caught the game-winning touchdown and two-point conversion in the final 30 seconds of a high school game with Potsdam to win by a point.

VEAD		25	-00	0.4.01/.0		
YEAR	TEAM	GP	GS	SACKS	FF	FR
2008	OAK	16	0	5.0	1	0
NFL TOTA	ALS	16	0	5.0	1	0

CAREER SINGLE GAME HIGHS

Tackles: 6 (10/19/08) vs. NYJ **Sacks**: 2, twice, last (12/14/08) vs. NE **Forced Fumbles**: 1 (10/19/08) vs. NYJ



ARMAN SHIELDS

14 WR

BORN: 7/10/85

195

RAIDERS: 1

NFL: 1

6-1

COLLEGE: RICHMOND

Raiders 4th round pick in 2008.

PRO: Young wide receiver spent 2008 on Injured Reserve...Joined Raiders as a fourth round (125th overall) selection in the 2008 NFL Draft.

COLLEGE: Caught 160 passes for 1,930 yards to rank second in school history and averaged 12.0 yards per catch with 13 touchdowns during college career at Richmond...Finished his Spiders career with seven 100-yard receiving performances in 37 games...In 2007, caught 14 passes for 125 yards and averaged 8.9 yards per catch as season was cut short due to injury...Second team All-Atlantic 10 selection as a junior...Caught a career-high five touchdown passes...Ranked 47th in the country (fifth in the Atlantic-10) with 64.3 receiving yards per game and 29th nationally (seventh in the conference) with 5.4 receptions per game...In Richmond's season-opening 13-0 win at Duke, caught five passes for 69 yards and a touchdown...Had a career-best 41-yard kick off return against Delaware...Also caught seven passes for 83 yards vs. the Blue Hens...Caught two touchdown passes and had 124 yards receiving in a late-season game at Villanova...Hauled in eight passes in each of Richmond's final three games of the season...In 2005, helped an offense which scored 349 points, second-most in school history...Recorded five 100-plus yard receiving games, becoming the first Spider to break the century mark five times in a season since 1992... Had 62 catches for 842 yards and four touchdowns...His receptions ranked third on the Richmond all-time single-season list...His 842 yards were sixth-best in a single season at Richmond...Garnered a 14-catch game in the Spiders double-overtime win over Hofstra, the third highest single-game total in Spiders history and the most since Walker Gillette's 20-catch game in 1968...Played in 10 games, starting three as redshirt freshman in 2004... Second on team with 30 receptions and 320 receiving yards...Tied for team lead with four receiving touchdowns.

PERSONAL: Earned all-conference honors after leading Gonzaga College High in Washington, D.C. to its first conference championship in 2002...Had 26 receptions for 350 yards and five touchdowns as a senior...Recorded 22 tackles, four pass break-ups and one interception for the conference's top-ranked defense...Also helped lead the track team to a conference title.



TONY STEWART

86 TE

BORN: 8/9/79

6-5 260

RAIDERS: 3

NFL: 9

COLLEGE: PENN STATE

Philadelphia, 2001-02; Cincinnati, 2002-06. Signed by the Raiders as a free agent in March, 2007.

PRO: Veteran performer has contributed on offense and special teams...Has played in 100 games and started 27...Has 66 receptions for 545 yards and three touchdowns...**2008**: Played in all 16 games, making four starts at tight end...Totaled 11 receptions for 81 yards...Ranked third on the team with eight special teams tackles...(9/8) vs. DEN: Saw action at TE and made

one special teams tackle...(9/14) @ KC: Saw time at TE and had one special teams tackle...(9/21) @ BUF: Started at TE and saw action on special teams...(9/28) vs. SD: Saw time at TE and made two special teams tackles...(10/12) @ NO: Had first reception (seven yards) of the season...(10/19) vs. NYJ: Started at TE and saw time on special teams...Caught one pass for four vards...(10/26) @ BAL: Saw action at TE and on special teams...Had one reception for five yards...Contributed a tackle on special teams...(11/9) vs. CAR: Made two receptions for 10 yards...(11/16) @ MIA: Had second straight two-catch game...Totaled 17 receiving vards...(11/23) @ DEN: Started at TE and saw time on special teams...Had one reception for five yards...Made one special teams tackle...(11/30) vs. KC: Saw time at TE and made two solo tackles on special teams...(12/4) @ SD: Saw action at TE and on special teams...Had one reception for 11 yards...(12/14) vs. NE: Saw time at TE and on special teams...Caught two passes for 22 yards...(12/28) @ TB: Started at TE and saw time on special teams...Played in his 100th game...2007: A steady performer on special teams, totaling six tackles...(9/9) vs. DET: Saw time at TE and on special teams...(9/16) @ DEN: Saw time at TE and on special teams...(10/21) vs. KC: Saw time at TE and had one special teams tackle...(11/11) vs. CHI: Saw time at TE and recorded one special teams tackle...(11/18) @ MIN: Saw time at TE and had one special teams tackle...(12/16) vs. IND: Saw time at TE and recorded two special teams tackles...(12/30) vs. SD: Saw time at TE and recorded one special teams tackle...2006: Had three starts in Bengals TE rotation...Logged 14 catches for 120 yards and one touchdown...Averaged 8.6 yards a catch and added 14 special teams tackles (eight solo)...(9/24) @ PIT: His fourth quarter recovery of a muffed punt set up TD that gave Bengals the win...(10/22) vs. CAR: Had two catches for 33 yards, including key 19-yarder in fourth quarter that set up a Bengals first down on their winning TD drive...Also had four special teams tackles, highest game total by a Bengal on the season...(11/12) vs. SD: Made a one-handed, over-the-shoulder catch for 26 yards that set up a 7-yard TD run...(11/26) @ CLE: Had two catches for 15 yards...(12/18) @ IND: Had a fumble recovery on muffed punt in second quarter that set up 12-yard TD run and also made a solo tackle on kickoff coverage at Colts 18-yard line in fourth quarter...(12/24) @ DEN: Had a catch for seven yards, a special teams tackle and tipped a Broncos punt from the end zone in first quarter, setting up an 18-yard Bengals drive for a touchdown...(12/31) vs. PIT: Had two catches for four yards, including a 5-yard TD that put Bengals ahead with less than three minutes to go...2005: Tied for seventh on the team in special teams tackles (11) and fifth in special teams snaps (230)...Played in 14 games, missing two because of back injury, breaking his streak of 40 straight Bengals games played...(10/25) @ CHI: Recorded two special teams tackles...(1/1/06) @ KC: Had two catches for 16 yards...Postseason: (1/8/06) vs. PIT: Led special teams with two tackles in AFC Wild Card Game...2004: Played in every game for the second straight season, had a career-high nine starts and 10 catches for 48 yards with a touchdown...On special teams, had seven tackles and a forced fumble...(11/14) @ WAS: Recorded his first Bengals touchdown and second career score, grabbing a 1-yard pass...2003: Broke into the lineup in his third pro season, playing in all 16 games (six starts)...Achieved career highs in receptions (21) and receiving yards (212)...(9/28) @ CLE: Tied single game high in receptions (five) and set one with 56 receiving yards...(10/5) @ BUF: Tied his career high in receptions (five) and had 35 yards...2002: Spent preseason with Philadelphia and was on the inactive list for season opener (9/8) @ TEN...Waived on 9/11 and signed 9/12 to Philadelphia's practice squad...Signed from Eagles practice squad to Bengals 53-man roster on 11/23...(12/15) vs. JAX: Made Cincinnati debut, recording a 6-yard reception...2001: Played in three games and started one...Finished season with five catches for 52 yards...(11/29) @ KC: Made NFL debut and had two catches for 11 yards, including a 1-yard TD pass...Became first Eagle since Charlie Garner in 1994 to score a TD in his first game...(1/6/02) @ TB: Made first NFL start...Caught three passes for 41 yards...Selected by Eagles in fifth round (147th overall) of the 2001 NFL Draft.

COLLEGE: Two-year starter at Penn State...Finished career with 59 receptions for 861 yards and three touchdowns...As a senior, became the first TE since 1979 to lead the Nittany Lions in receiving with 38 catches for 451 yards and two TDs...His 38 catches as a senior set a Penn State season record for a TE...Earned honorable mention All-America honors from Football News as a senior and earned a bid to the 2001 Hula Bowl.

PERSONAL: Born in Lohne, Germany, where he lived with his military family until age three...Attended high school in Allentown, Pa., earning All-American first team honors at Al-

lentown Central Catholic...Father was in U.S. Army and mother is a native German...Fluent in German...Married with three children.

RECEIVING											
YEAR	TEAM	GP	GS	NO	YDS	AVG	LG	TD			
2001	PHI	3	1	5	52	10.4	15	1			
2002	CIN	3	0	1	6	6.0	6	0			
2003	CIN	16	7	21	212	10.1	21	0			
2004	CIN	16	9	10	48	4.8	9	1			
2005	CIN	14	3	4	26	6.5	10	0			
2006	CIN	16	3	14	120	8.6	26	1			
2007	OAK	16	0	0	0	0.0	0	0			
2008	OAK	16	4	11	81	7.4	17	0			
NFL TO	TALS	100	27	66	545	8.3	26	3			

CAREER SINGLE GAME HIGHS

Receptions: 5, twice, last (10/05/03) vs. BUF Receiving Yards: 56 (9/28/03) vs. CLE Receiving Touchdowns: 1 (12/31/06) vs. PIT Longest Reception: 26 (11/12/06) vs. SD

(all with Cincinnati)



DARRELL STRONG

82 TE

BORN: 5/21/86 6-5 265 RAIDERS: 1 NFL: 1

COLLEGE: PITTSBURGH

Signed by the Raiders as a free agent in May, 2008.

PRO: Tight end spent majority of rookie season on the practice squad...**2008**: Signed to the active roster for final two games of the season...(12/28) @ TB: Made NFL debut, seeing action on special teams...Signed by the Raiders as a rookie free agent in May, 2008.

COLLEGE: Totaled 64 catches with 783 yards and seven touchdowns at Pittsburgh...As a senior starter at tight end, posted career highs in catches (29) and receiving yards (328)... Also tied career high in TDs (three)...Played in 10 games, making four starts as a junior and had 15 catches for 171 yards (11.4 avg.) with three touchdowns...Matched his career high with four catches vs. Toledo (51 yards)...Also had a 1-yard touchdown catch vs. the Rockets...As a sophomore, played in all 11 games and started two in his first season at tight end... Had 16 receptions for 226 yards (14.1) and one touchdown...Had a pair of two-point conversions...Scored his first career touchdown with an 8-yard catch vs. South Florida...Played in all 12 games as a freshman reserve, making one start when Pitt opened in a four-receiver set at Notre Dame.

PERSONAL: Two-year starter for perennial Florida power Plantation High...All-Broward County and all-district honoree...Started at receiver as a junior and quarterback as a senior... Threw for 1,330 yards and 17 touchdowns as a senior...Completed 63 of 109 passes (.577)... Helped team to a two-year mark of 21-3 (.875) and back-to-back district championships and Florida 6A playoff berths...Selected to play in the prestigious Broward-Dade County All-Star Game...Lettered in basketball and track and field.



JOHN WADE

71 c

BORN: 1/25/75

6-5 300

RAIDERS: 2 NFL: 12

COLLEGE: MARSHALL

Jacksonville, 1998-02; Tampa Bay, 2003-07. Signed by the Raiders as a free agent in March, 2008.

PRO: Experienced offensive lineman has played in 131 league games with 110 starts...Spent five seasons with the Tampa Bay Buccaneers before joining the Raiders last season...2008: Appeared in five games with four starts at center...Inactive for 10 contests...(9/28) vs. SD: Saw first action in a Raider uniform, playing on special teams...(11/16) @ MIA: Made first start of the season at C...(11/23) @ DEN: Started at C...Part of an offensive line that didn't allow a sack...Helped clear the way for RB Justin Fargas' 107 rushing yards...(11/30) vs. KC: Started at C...Part of an offensive line that didn't allow a sack...(12/4) @ SD: Started at C...2007: Started all 16 games as Tampa Bay won the NFC South...Helped the Buccaneers average 117 yards per game on the ground (11th in the NFL)...2006; Started all 16 games at C for Tampa Bay...(9/17) @ ATL: Helped contribute to 311 passing yards...(10/8) @ NO: Helped contribute to 187 rushing yards and a 5.7 yards-per-carry average...(10/15) vs. CIN: Started and helped the team rush for 126 vards in a win...(11/19) vs. WAS: Helped the Buccaneers rush for 181 yards...(12/24) @ CLE: Helped the team rush for 153 yards...2005: Started all 16 regular season games and one playoff game at C...One of five members of the offensive line that started all 16 games for the first time in franchise history and one of only three in the NFL...Provided blocking to allow for RB Cadillac Williams to establish a new team record with six 100-yard rushing performances and a franchise rookie record 1,178 rushing yards...(9/11) @ MIN: Helped the offense achieve a balanced attack, totaling 199 passing yards and 146 rushing yards...(9/18) vs. BUF: Helped the team gain 191 rushing yards and run for two touchdowns...Led an offensive line that helped the Buccaneers control the clock for 38:50...(10/2) vs. DET: Helped provide time for QB to pass for 302 yards and two touchdowns...(10/16) vs. MIA: Helped RB rush for 127 yards and one touchdown...(11/13) vs. WAS: Helped lead the way for FB to rush for two touchdowns and a game-winning twopoint conversion...(11/20) at ATL: Helped lead the way for RB to rush for 116 yards and one touchdown...(12/11) @ CAR: Helped RB rush for 112 yards and two touchdowns...(12/24) vs. ATL: Allowed RB to rush for 150 yards and one touchdown...(1/1/06) vs. NO: Helped Bucs rush for 149 yards...Postseason: (1/7/06) vs. WAS: Started NFC Wild Card Game at C...2004: Started eight games at C before being placed on injured reserve on 11/10... Part of an offensive line that helped QB finish first in the NFL in completion percentage and RB to rank in the NFC's top-10 in rushing yards...Started at C in the season's first eight games before suffering a dislocated knee on Tampa Bay's first offensive play (11/7) vs. KC...2003: Started all 16 games at C...Member of an offensive line that ranked fifth-best in the NFL in fewest sacks allowed (23)...Part of an offense that reached all-time franchise season highs in total offense (340.8 ypg) and passing offense (237.8), while ranking in the league's top-10 in both categories in the same year for just the second time in team history...Ranked 10th in total offense and sixth in passing offense, tying for the best final rankings in club history...A member of an offensive line that prevented QB from being sacked in a team-record 160 consecutive pass attempts during the season...(9/8) @ PHI: Made his Buccaneer debut, starting at C...(10/6) vs. IND: Caused a fumble following an interception, leading to a 57-yard fumble return for a touchdown...2002: Started all 16 games at C for the Jacksonville Jaguars... Regained starting status after suffering from foot injuries the previous two seasons...(9/8) vs. IND: Started at C, marking his first start since 9/25/00 @ IND...(9/29) vs. NYJ: Helped the Jaguars rush for 223 yards, third highest in franchise history...(10/20) @ BAL: Helped RB rush for 151 yards...(12/8) vs. CLE: Helped pave the way for RB to rush for 145 yards...2001: Played in 15 games, mostly on special teams...Suffered a stress fracture in his right foot during June pre-camp workouts...Missed training camp after undergoing surgery on 6/25...

Inactive for season opener (9/9) vs. PIT...2000: Missed all four preseason games after suffering a stress fracture in his right foot early in training camp...Inactive for first two regular season games...Placed on Injured Reserve on 9/26 and missed remainder of season...1999: One of only four offensive players who started all 16 regular season games...(9/19) @ CAR: Started at C as team rushed for a club record 214 yards...Started both playoff games for second consecutive season...Postseason: (1/15/00) vs. MIA: Started at C in AFC Divisional Playoff...(1/23/00) vs. TEN: Started at C in AFC Championship Game...1998: Dressed, but didn't play in the season opener and then was inactive for the next 10 games...Saw action in the final five games of the regular season, then started both playoff games...(1/29) @ CIN: Played for the first time in his NFL career on special teams...Postseason: (1/3/99) vs. NE: Made the first start of his NFL career at C in the AFC Wild Card Game...(1/10/99) @ NYJ: Made his second straight start and played the entire AFC Divisional Playoff Game...Fifth round pick (148th overall) by Jacksonville in the 1998 NFL Draft.

COLLEGE: First player from Marshall selected to play in the Senior Bowl and the first to be chosen for the Blue-Gray Game since 1940...Started every game as a senior in 1997 as his team finished seventh in the nation with an average of 306.0 passing yards per game and 10th with an average of 445.2 yards of total offense...Named first team All-Mid-American Conference by Football News...Started all 15 games in 1996 as team won the Division I-AA National Championship...Was part of an offense that amassed 7,287 yards in total offense (485.8 per game)...Reserve C and G in 1995, making one start...Reserve guard in 1994... Redshirted as a freshman in 1993...Majored in Business Management.

PERSONAL: Lettered three times in football and baseball at Harrisonburg (Va.) High School... Selected first team all-district and second team all-state as a two-way lineman.



JAVON WALKER

84 WR

BORN: 10/14/78 6-3 215

RAIDERS: 2 NFL: 8
COLLEGE: FLORIDA STATE

Green Bay, 2002-05; Denver, 2006-07. Signed by the Raiders as a free agent in March, 2008.

PRO: Veteran receiver has appeared in 80 league contests (46 starts)...Has hauled in 267 passes for 4.011 yards (15.0 yards per reception) and 31 touchdowns...Earned his first Pro Bowl selection with the Packers in 2004 after ranking third in the NFL with a career and teamhigh 1,382 receiving yards while setting personal bests in receptions (89) and touchdown catches (12)...Owns 11 100-yard receiving games, including two in the postseason...Became just the third wide receiver since the 1970 AFL-NFL Merger to record both a touchdown run (72) and a touchdown reception (83) of at least 70 yards in the same season, doing so with Denver in 2006...2008: Saw action in eight games (seven starts) before suffering a season-ending injury...Totaled 15 receptions for 196 yards (13.1) and one touchdown...Inactive for three games...Placed on Injured Reserve on 11/26...(9/14) @ KC: Started at WR...(9/21) @ BUF: Saw action at WR and recorded first catch in a Raider uniform...Totaled two receptions for 18 yards...(9/28) vs. SD: Started at WR...Caught a season-long 29-yard pass from QB JaMarcus Russell...Had two catches for 34 yards...(10/12) @ NO: Started at WR with one reception for seven yards...(10/19) vs. NYJ: Started at WR... Caught a season-high five balls for 75 yards...Had an 8-yard touchdown pass from Russell...Also caught a key 16-yard pass to help lead to a game-winning field goal in overtime...(10/26) @ BAL: Started at WR...Had two receptions for 28 yards...(11/2) vs. ATL: Started at WR...Had one reception for seven yards...(11/9) vs. CAR: Started at WR...Had two receptions for 27 yards...Inactive on 9/8 and from 11/16-11/23...2007: Played in eight games with five starts and had 26 catches for 287 yards (11.0) for Denver...Had 19 catches

for 230 yards through the first three games...(9/9) @ BUF: Registered a game-high nine catches for 119 yards in the season opener...Accounted for 34 yards on two catches on the team's first scoring drive of the game...Caught four balls for 51 yards, including three thirddown catches for 43 yards, on the game's final drive culminating in game-winning 42-yard field goal...Made 21-yard catch on the game-winning drive...Became the 15th Bronco receiver to post a 100-yard outing in a season opener and his 119 yards were tied for eighth on the team's all-time list...(9/16) vs. OAK: Recorded eight catches for 101 yards...On consecutive plays in the second guarter, made a 20-yard catch and drew a pass interference call which moved the team 15 yards to set up touchdown...(9/23) vs. JAX: Made two catches for 10 yards...Declared inactive for the next seven games due to knee surgery...(11/25) @ CHI: Saw time at WR...(12/2) @ OAK: Added a 7-yard catch...(12/9) vs. KC: Declared inactive due to a knee injury...(12/13) @ HOU: Made two catches for 20 vards...(12/24) @ SD: Added two catches for 14 yards...His second catch was his 250th career reception...(12/30) vs. MIN: Hauled in two passes for 16 yards...2006: In his first season with Denver, led the team with 69 catches for a team-high 1,084 yards (15.7) with eight touchdowns, including an 83yard scoring grab that marked the longest of his career...Started all 16 games for the first time and his 1,000-yard receiving effort was the second of his career, marking the third-highest output by a player in his first year with the Broncos...Also rushed nine times for 123 yards...(9/10) @ STL: Caught three passes for a team-high 41 yards in the season opener...(9/17) vs. KC: Led the club with five catches for 79 yards, including a 24-yard reception in overtime that set up the winning field goal...Collected 21 yards on consecutive rushes in the third quarter to pick up a fourth-and-one and set up a field goal...(9/24) @ NE: Recorded three catches for 130 yards (43.3) with two touchdowns on "Sunday Night Football"...His 83-yard catch-and-run score against the Patriots was the team's longest play of the season...(10/15) vs. OAK: Tied for the club lead with four catches for a team-leading 75 yards, including a 54-yarder...(10/22) @ CLE: Caught a season-high nine passes for 107 yards...(11/5) @ PIT: Led the team with six catches for a season-high 134 yards and a pair of receiving touchdowns to go with a 72-yard rushing touchdown, his first career rushing touchdown and the fifth-longest scoring run by a wide receiver since the 1970 AFL-NFL Merger...It also tied for the fourth-longest touchdown run in club history...(11/12) @ OAK: Hauled in a 39-yard touchdown pass...(11/23) @ KC: Led the team with six grabs for 55 yards on Thanksgiving Day...(12/17) @ AZ: Eclipsed the 1,000-yard receiving plateau as he led the team with five catches for 84 yards, including a 54-yard touchdown grab...(12/24) vs. CIN: Made three catches for 52 yards, including a 39-yard touchdown...2005: Suffered an injury after making four catches for 27 yards during Green Bay's season opener (9/11) @ DET...Placed on injured reserve on 9/23...2004: Earned first trip to the Pro Bowl after pacing Green Bay with career bests in catches (89), receiving yards (1,382) and touchdown receptions (12) in 16 regular season games (12 starts)...Ranked eighth in the league (fifth in NFC) in receptions, third in the NFL in receiving yards and sixth in the league (fourth) in touchdown catches...His 89 receptions ranked as the sixth-best single-season total in Packers history while he placed fifth in team annals for receiving yards (1,382) in a season...Posted an NFL-high 31 catches and 518 receiving yards on third downs while recording five 100yard receiving games, including four in a six-game span... Averaged 15.5 yards per catch on 89 grabs, the highest average by an NFL receiver with that many catches since David Boston averaged 16.3 yards on 98 receptions in 2001...(9/19) vs. CHI: Made his first start of the season and hauled in seven passes for 102 yards...(9/26) @ IND: Broke loose for a careerhigh 11-catch, 200-yard, three-touchdown outing with receiving scores of 36, 79 and 12 yards...Yardage marked the 10th time a Packers receiver had 200 yards in a game...(10/11) vs. TEN: On "Monday Night Football," made eight catches for 159 yards with one touchdown...(10/24) vs. DAL: Added eight catches for 129 yards (16.1) with a score...(11/14) vs. MIN: Made three grabs for 74 yards (24.7), including a 50-yard score...(12/5) @ PHI; Led the team with seven catches for 77 yards with one touchdown...(12/19) vs. JAX: Matched his career-high 11 grabs to go along with 152 receiving yards (13.8)...(12/24) @ MIN: Made five catches for 90 yards with one touchdown...(1/2/05) @ CHI: Hauled in a 25-yard touchdown and finished with three receptions for 82 yards (27.3)...2003: Played in all 16 regular season

games with three starts for Green Bay in his second season, leading the Packers with 716 receiving yards while placing third on the team with 41 catches...Ranked fourth in the NFC and led the team with nine touchdown catches...Ranked second in the NFL (minimum 25 receptions) with a 17.5 yards per reception average...(9/7) vs. MIN: In the season opener, caught five passes for 84 yards, including a 24-yard touchdown...(11/2) @ MIN: Posted the first two-touchdown outing of his career as part of a three-catch, 42-yard performance...(11/23) vs. SF: Caught a 66-yard touchdown pass...(11/27) @ DET: Registered 93 yards on three catches, including a 45-yard score, on Thanksgiving Day...(12/7) vs. CHI: Recorded a touchdown for the third consecutive week...(12/22) @ OAK: Notched his first regular season 100-yard receiving performance when he made four catches for 124 yards (31.0) with two first-half touchdown catches on "Monday Night Football"...Caught the 343rd touchdown pass of Brett Favre's career to move him past Fran Tarkenton into second place on the NFL's all-time touchdown pass list...Postseason: (1/4/04) vs. SEA: In NFC Wild Card Game, recorded a career postseason-high 111 receiving yards on five catches in his first playoff start...(1/11/04) @ PHI: In NFC Divisional Playoff Game, caught a 44-yard pass...2002: Played in 15 regular season games with two starts as a rookie...Inactive for one contest...In addition to making 23 catches for 319 yards (13.9) with one touchdown, contributed 35 kickoff returns for 769 yards (22.0) to tie for the most kickoff returns by a rookie in team history...Added an 11-yard run, one special teams tackle and four miscellaneous stops...(9/8) vs. ATL: Caught a touchdown in his first NFL game when he hauled in a 13-yard scoring pass from Favre...Postseason: (1/4/03) vs. ATL: Became the first Packers rookie to record his first 100-yard game in his postseason debut when he led the team's receivers with five catches for 104 yards (20.8) in NFC Wild Card Game...Selected by Green Bay in the first round (20th overall) of the 2002 NFL Draft.

COLLEGE: Played two seasons at Florida State after transferring from Jones County Junior College in Ellisville, Miss....Capped his FSU career with 65 receptions for 1,257 yards (19.3) and 10 touchdowns...Started all 11 games during his senior season in 2001 and paced the Seminoles with 45 grabs for 944 yards (21.0) with seven scores en route to garnering second team All-Atlantic Coast Conference accolades...Posted five 100-yard receiving games to finish second in the conference in receiving yards per game (85.8)...In the 2002 Gator Bowl, established a Florida State bowl record with a career-high 195 yards on four catches (48.8) in a 30-17 win over Virginia Tech...Won Gator Bowl Most Valuable Player honors as he broke Raider legend Fred Biletnikoff's school record of 192 receiving yards in the 1965 game...In 2000, appeared in nine games and placed fifth on FSU with 20 catches for 313 yards (15.7) with three touchdowns...Saw action in the National Championship Game against Oklahoma and caught one pass for 25 yards in FSU's Orange Bowl loss...Finished a stellar career at Jones County with 98 catches for 1,641 yards (16.7) with 15 touchdowns...A 1999 junior college All-America selection as he paced the Bobcats with 61 catches, 906 receiving yards and seven receiving touchdowns...Competed in football and track (triple and long jump) while attending junior college and at Florida State...Placed second in the Atlantic Coast Conference in the long jump as a junior...Majored in Social Science and Communications.


PERSONAL: Received honorable mention All-USA recognition from USA Today as a running back at St. Thomas More (Lafayette, La.) High School...Earned all-state honors and was selected Class 5A Player of the Year after amassing 1,900 yards with 29 rushing touchdowns in addition to 300 yards and four touchdowns receiving...Contributed three touchdowns on special teams...Earned four letters in track...Garnered All-America honors as the second-rated triple-jumper in the country while placing second in the state championships as a junior and senior...Runner-up in the state championship in the long jump as a senior... Earned a letter as a right fielder on the baseball team and was selected in the eighth round of the 1997 Major League Baseball free agent draft by the Florida Marlins...Played one full season and two summers in the Marlins minor league system.

RECEIVING							RUSHING						
YEAR	TEAM	GP	GS	NO	YDS	AVG	LG	TD	ATT	YDS	AVG	LG	TD
2002	GB	15	2	23	319	13.9	30	1	1	11	11.0	11	0
2003	GB	16	3	41	716	17.5	66	9	2	1	0.5	1	0
2004	GB	16	12	89	1,382	15.5	79	12	0	0	0	0	0
2005	GB	1	1	4	27	6.8	9	0	0	0	0	0	0
2006	DEN	16	16	69	1,084	15.7	83	8	9	123	13.7	72	1
2007	DEN	8	5	26	287	11.0	24	0	2	-3	-1.5	-1	0
2008	OAK	8	7	15	196	13.1	29	1	0	0	0	0	0
NFL TO	TALS	80	46	267	4,011	15.0	83	31	14	132	9.4	72	1

CAREER SINGLE GAME HIGHS

Receptions: 11, twice, last (12/19/04) vs. JAX* Receiving Yards: 200 (9/26/04) @ IND* Receiving Touchdowns: 3 (9/26/04) @ IND* Longest Reception: 83 (9/24/06) @ NE**

* — with Green Bay ** — with Denver



ANDREW WALTER

1960 2009

230

16 QB

BORN: 5/11/82 6-6

RAIDERS: 5 NFL: 5

COLLEGE: ARIZONA STATE

Raiders 3rd round pick in 2005.

PRO: Big, strong armed quarterback with NFL experience...Has seen action in 15 contests with nine starts...Completed 174 of 333 attempts for 1,919 yards and three touchdowns in four seasons...2008: Saw action in two games with one start...Completed 22 of 49 attempts for 204 yards...Rushed five times for 19 yards...Dressed but did not play in 10 games...Inactive as third QB in four contests...(11/9) vs. CAR: Made first start at QB since the 2006 season...Completed 14 of 32 passes for 143 yards...Connected for completions with six different receivers...Had a game-high 28-yard completion to TE Zach Miller...Had a careerhigh four rushes for 19 yards, including a career-high 13-yard scramble...(12/4) @ SD: Replaced injured QB JaMarcus Russell in third quarter...Completed eight of 17 attempts for 61 yards...2007: Did not see action or was inactive for 15 of Oakland's 16 games...(12/9) @ GB: Saw time at QB...Completed five of eight passes for 38 yards...2006: Saw significant action in his second season with the Raiders, starting eight of 12 games...(9/11) vs. SD: Completed two of five passes for 28 yards...(9/17) @ BAL: Completed 10 of 27 passes for 162 yards and had four carries for three yards...(10/1) vs. CLE: Made first NFL start at QB and completed nine of 23 passes for 68 yards, one interception and first career touchdown pass...(10/8) @ SF: Started at QB, completed 14 of 23 passes for 164 yards, one touchdown and two interceptions and had two carries for 11 yards...(10/15) @ DEN: Started at QB, completed 13 of 26 passes for 189 yards, one interception and one carry for zero yards...(10/22) vs. AZ: Started at QB, completed 17 of 30 passes for 263 yards, one touchdown, one interception and one carry for zero yards...(10/29) vs. PIT: Started at QB, completed five of 14 passes for 51 yards and one interception...(11/6) @ SEA: Started at QB, completed 16 of 35 passes for 166 yards...Had two carries for minus-one yard...(11/12) vs. DEN: Started at QB, completed 18 of 33 passes for 214 yards, one carry for zero yards...(11/19) @ KC: Saw action at QB, completed two of three passes for 15 yards...Dressed, but did not play

for the next three games...(12/17) vs. STL: Saw action at QB, completed 14 of 20 passes for 131 yards and two interceptions...(12/23) vs. KC: Started at QB, completed 27 of 37 passes for 226 yards and two interceptions...2005: Inactive for all 16 games as the third QB in his rookie season...Completed 26 of 44 passes for 352 yards with one touchdown and two interceptions during preseason...Selected by the Raiders in the third round (69th overall) of the 2005 NFL Draft.

COLLEGE: Finished his career as one of the top quarterbacks in Arizona State history, setting almost every school career and single season record for passing and total offense... Shattered the Pac-10 Conference record for career touchdown passes with 85, surpassing Pro Football Hall of Famer John Elway (77)...Finished fifth on the Pac-10's career charts for passing yards (10.617) and third for total offense (10.142)...Set ASU career record for passing yards, completions, attempts, touchdowns, interception percentage and total offense... Played in 48 games for the Sun Devils, starting 35...Two-time All-Pac-10 selection, earning second team honors as a senior in 2004 and an honorable mention following his junior year in 2003...Also named to the Freshman All-Pac-10 team in 2001...Recorded the top three single season passing totals in school history and is the only Sun Devil QB to throw for more than 3,000 yards in a season...Threw four or more touchdown passes in 10 games and also had 14 300-yard games, including eight with 400 yards or more...Finalist for the Johnny Unitas Golden Arm and semifinalist for the Davey O'Brien QB Awards as a senior in 2004, both of which go to the nation's top collegiate QB...Passed for 3,150 yards on 244 of 426 attempts (57.3 percent) and a school-record 30 touchdowns...ASU's Most Valuable Offensive Player...As a junior, threw for 3,044 yards, completing 221 of 421 passes (52.5) and tossed 24 touchdowns...Set the Arizona State single-season passing yardage record with 3,877 yards as a sophomore in 2002, breaking Danny White's old mark (2,878)...Began the season on the bench before moving into the starting lineup for the final 10 games of the year...Also shattered school records for passing attempts (483) and completions (274) and his 28 touchdowns were one shy of the school record...Threw for a school and conference game record 536 yards and four touchdowns against Oregon, completing 31 of 53 passes...Co-recipient of the team's Most Valuable Offensive Player Award...Completed 38 of 86 passes (44.2) for 546 yards with three touchdowns as a freshman in 2001...Started the team's final two contests vs. Arizona and UCLA...Named to the Freshman All-Pac-10 Conference Team by The Sporting News...Redshirted in 2000...Communications major.

PERSONAL: Attended Grand Junction (Colo.) High, where he was named honorable mention All-America by USA Today...Member of the Tacoma News Tribune's "Western 100" listing, ranked the 88th-best player in the nation by The Sporting News, second team All-West pick by the Orange County Register, PrepStar Top-100 Dream Team player as the nation's No. 8 quarterback...Max Emfinger listed him as a third team All-American for USA Today... Completed 193 of 361 passes for 2,789 yards and 24 touchdowns as a senior and hit on 131 of 261 throws for 2,116 yards and 21 touchdowns as a junior...All-Southwest League selection as a junior and senior...Earned all-conference honors in the Colorado Springs/Southwest League as a senior...Lettered three times in football, twice in basketball and once in track...Captained the football team during his senior year...Father, Randy, played baseball at Arizona State.

						PASS	SING					
YEAR	TEAM	GP	GS	ATT	CMP	PCT	YDS	YDS/ATT	TD	INT	LG	RATING
2005	OAK	-	-	-	-	-	-	-	-	-	-	-
2006	OAK	12	8	276	147	53.3	1,677	6.1	3	13	51	55.8
2007	OAK	1	0	8	5	62.5	38	4.8	0	0	19	74.0
2008	OAK	2	1	49	22	44.9	204	4.2	0	3	28	31.3
NFL TO	TALS	15	9	333	174	52.3	1,919	5.8	3	16	51	52.6

CAREER SINGLE GAME HIGHS

Passing Attempts: 37 (12/23/06) vs. KC Passing Completions: 27 (12/23/06) vs. KC

Passing Yards: 226 (12/23/06) vs. KC

Passing Touchdowns: 1, three times, last (10/29/06) vs. PIT

Longest Completion: 51 (10/15/06) @ DEN

Highest Completion Percentage: 83.1 (9/22/06) vs. AZ

Rushing Attempts: 4 (11/9/08) vs. CAR Rushing Yards: 19 (11/9/08) vs. CAR Longest Rush: 13 (11/9/08) vs. CAR



GERARD WARREN

61 DT

325

BORN: 7/25/78 6-4

RAIDERS: 3 NFL: 9

COLLEGE: FLORIDA
Cleveland, 2001-04; Denver, 2005-06.

Acquired by the Raiders in trade with Denver in August, 2007.

PRO: Top-three NFL overall pick who has played in 119 games...Has 262 tackles, 30 sacks and seven forced fumbles...2008: Started all 16 games at DT...Collected 39 tackles, five quarterback hurries, one pass defensed, one forced fumble and four sacks for losses totaling 33 yards...(9/8) vs. DEN: Started at DT and had one tackle...(9/14) @ KC: Started at DT...Recorded one sack for a 10-yard loss...Collected three solo tackles and two assists...(9/21) @ BUF: Started at DT...Recorded a sack in second straight game, dropping QB for an 11-yard loss...Totaled two solo tackles...(9/28) vs. SD: Started at DT...Racked up two solo tackles and two assists...Added one pass defensed...(10/12) @ NO: Started at DT...Posted three tackles, including one tackle for a loss...(10/19) vs. NYJ: Started at DT...Recorded one solo tackle...(10/26) @ BAL: Started at DT...Recorded one solo tackle and one assist...(11/2) vs. ATL: Started at DT...Tallied three solo tackles...Had one sack for a 4-yard loss...(11/9) vs. CAR: Started at DT...Had one tackle...Recorded one sack for an 8-yard loss...(11/16) @ MIA: Started at DT...Had one solo tackle...(11/23) @ DEN: Started at DT...Had two solo tackles...(11/30) vs. KC: Started at DT...Made one solo tackle and assisted on another...(12/4) @ SD: Started at DT...Made three solo tackles...Had one tackle for a loss...(12/14) vs. NE: Started at DT...Had two solo tackles...(12/21) vs. HOU: Started at DT...Had two solo tackles and assisted on an additional stop...(12/28) @ TB: Started at DT...Recorded three solo tackles and one assist...Had one guarterback hurry...2007: Made an immediate impression on the defensive line in his first season as a Raider after being acquired in a trade with Denver...Played in 12 games, starting four and recording 22 tackles, four sacks and one forced fumble...(9/9) vs. DET: Saw time at DT...(9/16) @ DEN: Made a huge impact at DT...Sacked QB in the end zone for a safety in the fourth quarter and recorded two solo tackles...(9/23) vs. CLE: Started at DT...Had two solo tackles...Sacked QB in the first quarter and forced him to fumble, resulting in a 24-yard loss...(9/30) @ MIA: Started at DT...Sacked QB for a 13-yard loss on third down to force a punt...Recorded three solo tackles...(11/11) vs. CHI: Saw time at DT...Recorded two solo tackles...(11/18) @ MIN: Saw time at DT...Had one solo tackle and assisted on another...(11/25) @ KC: Saw time at DT and recorded one quarterback hit...(12/2) vs. DEN: Saw time at DT...Assisted on one tackle...(12/9) @ GB: Saw time at DT...Had three solo tackles and one quarterback hurry...(12/16) vs. IND: Started at DT...Recorded five solo tackles...Sacked QB in the second quarter...(12/23) @ JAX: Started at DT...Had one solo tackle...(12/30) vs. SD: Saw time at DT...Recorded one solo tackle and one pass defensed...Inactive from 10/14-11/4...2006: In his second season as a Bronco, started all 15 games played and missed one contest with

a toe injury...Posted 51 tackles (32 solo), 2.5 sacks for 12 yards and two passes defensed while recording at least six tackles in a game three times during the season...(9/10) @ STL: Recorded six tackles (five) in the season opener...(9/17) vs. KC: Led unit with a season-high eight tackles (four) in the home opener...(9/24) @ NE: Registered six tackles (four) on "Sunday Night Football"...(10/15) vs. OAK: Tallied a pair of tackles...(10/22) @ CLE: Recorded a solo tackle before leaving the game after the first defensive series with a toe injury, which forced him to be inactive (10/29) vs. IND...(11/5) @ PIT: Returned to the lineup and assisted on a sack...(12/3) vs. SEA: Contributed five tackles (three) and a pass defensed on "Sunday Night Football"...(12/17) @ AZ: recorded two solo stops, including a 5-yard sack...(12/24) vs. CIN: Recorded six tackles (three)...(12/31) vs. SF: Collected a solo stop in the regular season finale...2005: First season with the Broncos after the club acquired him from Cleveland in an offseason trade...Started all 16 regular season games at DT...Placed second among Broncos defensive linemen with 42 tackles (22) while posting three sacks for 25 yards, three passes defensed and one forced fumble...Saw brief action as a lead blocker in goal-line situations during the year...In the postseason, made six tackles (four) in two games...(9/11) @ MIA: In his first start as a Bronco recorded five tackles (two) and was inserted as a FB in goal-line situations...(9/26) vs. KC: Contributed four tackles (two) and a sack...(10/2) @ JAX: Recorded his second sack of the season...Added three tackles...(10/9) vs. WAS: Recorded five tackles...(10/16) vs. NE: Tallied three tackles...(11/13) @ OAK: Registered one tackle... Defensed one pass...Tipped a 45- yard field goal attempt...(11/20) vs. NYJ: Assisted on two tackles...(12/31) @ SD: Posted two tackles and a sack for a 10-yard loss...Postseason: (1/14/06) vs. NE: Had one tackle in an AFC Divisional Playoff Game...(1/22/06) vs. PIT: Made five tackles (two) in the AFC Championship Game...2004: Played in 13 games, starting all of them at DT...Recorded 38 tackles and four sacks for 26.5 yards...Also tallied a team and career-high three forced fumbles...(9/12) vs. BAL: Left game with torn pectoral muscle...Injury forced him to miss the next four games...(10/17) vs. CIN: Recorded two tackles and a halfsack...(10/24) vs. PHI: Posted four tackles and one sack for a 4-yard loss in overtime...(11/7) @ BAL: Grabbed two tackles and a forced fumble...(11/21) vs. NYJ: Recorded 1.5 sacks for eight yards...(12/5) vs. NE: Posted three tackles...Forced one fumble...(12/26) @ MIA: Recorded a season-high seven tackles...2003: Played in all 16 games at DT...Recorded a career-high 5.5 sacks...Also had 70 tackles, three pass break-ups and two fumble recoveries...(9/7) vs. IND: Recorded two tackles...(9/14) @ BAL: Had three tackles and a fumble recovery...(9/21) @ SF: Registered three tackles...(10/5) @ PIT: Recorded his first sack of the season...Also tallied three tackles...(10/12) @ OAK: Had six tackles...(10/19) vs. SD: Recorded three tackles...(11/16) vs. AZ: Had two tackles and recovered a fumble...(11/23) vs. PIT: Recorded second sack of the season...Added seven tackles and had a career-best two pass breakups...(12/8) vs. STL: Posted a half-sack...Finished with six tackles...(12/15) @ DEN: Recorded season-high 10 tackles and also tallied a career-high two sacks...(12/21) @ BAL: Collected one sack and added seven tackles...2002: Started all 16 regular season games at DT...Totaled 56 tackles, two sacks and three passes defensed...Recovered and caused two fumbles and had a blocked field goal attempt...(9/8) vs. KC: Recorded three tackles...(9/29) @ PIT: Registered season-high eight tackles...(10/27) @ NYJ: Forced one fumble on one sack...(12/1) vs. CAR: Blocked a 22-yard field goal attempt...(12/15) vs. IND: Had one sack, forced and recovered a fumble...(12/29) vs. ATL: Posted three tackles...Recovered a fumble...Postseason: (1/5/03) @ PIT: Started and played in his first career playoff contest in AFC Wild Card Game...Recorded two tackles...2001: Had 83 tackles in his rookie season...Added five sacks and four pass breakups in 15 starts at DT...(9/9) vs. SEA: In his NFL debut, recorded his first career sack and eight tackles...(10/21) vs. BAL: Racked up another sack and recorded seven tackles...(11/14) @ CHI: Recorded two tackles and had two passes defensed...(12/9) @ NE: Recorded nine tackles and one sack...(12/16) vs. JAX: Posted one sack and tallied a career-high 11 tackles...(1/6/02) @ PIT: Recorded another sack and had nine tackles...Cleveland's first round (third overall) pick in the 2001 NFL Draft.

COLLEGE: Among top interior defensive linemen in the country as senior at Florida, where he posted 159 tackles (91), 9.5 sacks for 61 yards and 30 tackles for losses (121 yards) in

35 games (22 starts)...First team All-Southeastern Conference selection as a junior, was rated the best defensive tackle in college football and an All-America Dream Team selection by The NFL Draft Report in 2000...Instrumental in the Gators SEC Championship victory against Auburn in 2000 and received the team's Most Inspirational Player Award...As one of five team captains, started the first seven games of his junior season at left defensive tackle before switching to the right side for the final four contests...In his final year at Florida, he posted 76 tackles (45) along with 4.5 sacks (32 yards) and 12 tackles for losses...Led the Gators with 23 quarterback pressures (five resulted in interceptions) and added one forced fumble...As a sophomore, was named a second team All-SEC choice (coaches and AP)...A co-recipient of Florida's Best Effort Award, started 10 games (five at each DT position) and recorded 52 tackles, two sacks for 13 yards and 13 tackles for losses...Posted a team high 19 quarterback pressures and broke up three passes in 1999...As a redshirt freshman in 1998, played 10 games, recording 27 tackles (14) and two sacks for 13 yards...In 1997, played the first three games before being granted a medical redshirt due to a knee injury... Majored in Recreation Program Delivery.

PERSONAL: A PrepStar's All-America Dream Team member and ranked among the nation's top-10 defensive linemen by that publication at Union County (Lake Butler, Fla.) High School...Posted 36 career sacks and was tabbed a SuperPrep All-American...Named to Florida's prestigious Super Seniors Team and was a first team all-state (3A) selection for two seasons, helping Union County to three state titles and a 49-4 overall record...Also voted a second team All-American by USA Today and SuperPrep's Dixie Defensive Player of the Year.

YEAR	TEAM	GP	GS	SACKS	FF	FR
2001	CLE	15	15	5.0	0	0
2002	CLE	16	16	2.0	2	0
2003	CLE	16	15	5.5	0	0
2004	CLE	13	13	4.0	2	0
2005	DEN	16	16	3.0	1	0
2006	DEN	15	15	2.5	0	0
2007	OAK	12	5	4.0	1	0
2008	OAK	16	16	4.0	1	0
NFL TO	TALS	119	111	30.0	7	0

CAREER SINGLE GAME HIGHS Tackles: 11 (12/16/01) vs. JAX Sacks: 2 (12/15/03) @ DEN

Passes Defensed: 2 (11/4/01) @ CHI

(all with Cleveland)



TODD WATKINS

6-2 190

BORN: 6/22/83 6-2 RAIDERS: 2 NFL: 2

COLLEGE: BYU

Signed by the Raiders as a free agent in February, 2008.

PRO: Saw first NFL action with Raiders in 2008...Played in eight games at WR and on special teams...2008: Saw action in eight contests...Inactive for eight games...(11/2) vs. ATL: Made NFL debut...Saw time at WR and on special teams...2007: Spent time on Atlanta Fal-

cons practice squad...2006: Spent majority of rookie season on Arizona Cardinals practice squad...Selected by Cardinals in the seventh round (218th overall) of the 2006 NFL draft.

COLLEGE: Played at BYU, Grossmont College and Norfolk State...During his first game at BYU, made a 50-yard catch against double coverage to set up a touchdown in a 20-17 win over Notre Dame...Totaled 52 receptions for 1,042 yards and six touchdowns in his first season...Averaged a Mountain West Conference record 94.7 receiving yards per game and 20 vards per reception...Named Sports Illustrated's best deep threat in the nation, first team All-MWC and honorable mention All-American...Finished his senior season with 40 receptions for 678 yards and a team-high nine touchdowns...In the Las Vegas Bowl against California, made five catches for 93 yards and a touchdown.

PERSONAL: Attended Helix High in San Diego, where he lettered in football, volleyball, soccer and track...The only athlete in 25 years at Helix High to letter in four different sports... High school teammates included New Orleans Saints RB Reggie Bush and San Francisco 49ers QB Alex Smith.



SAM WILLIAMS

54 I B

BORN: 7/28/80

6-5 260

RAIDERS: 7

NFL: 7 COLLEGE: FRESNO STATE

Raiders 3rd round pick in 2003.

PRO: Athletic defender has been a solid contributor to the Raiders defense...Has seen action in 51 league games with 23 starts...Has recorded one interception, one sack and has recovered two fumbles...2008: Played in all 16 games, starting two at outside linebacker...Also a key contributor on special teams...Totaled 12 tackles, four special teams tackles, one interception and recovered one fumble...(9/21) @ BUF: Recorded one tackle on special teams...(10/19) vs. NYJ: Recorded multiple big plays on special teams...Recovered a fumble on a muffed punt to set up a first quarter field goal...Added two tackles...(11/2) vs. ATL: Recorded two solo tackles and two assists...(11/9) vs. CAR: Started at OLB...Recorded first career interception, picking off a third quarter pass to set up a field goal...Had one solo tackle and one assist...Recorded one tackle for a loss...(11/16) @ MIA: Started at OLB...Had two tackles including one tackle for a loss...(12/14) vs. NE: Had one tackle on special teams...2007: Played in 11 games, starting four at outside linebacker...Recorded 16 tackles, a pass defensed and a forced fumble...Missed five games due to injury...(9/9) vs. DET: Started at LB...Made three solo tackles...(9/16) @ DEN: Started at LB...Had four solo tackles and three assists...(9/23) vs. CLE: Started at LB...Assisted on one tackle...(9/30) @ MIA: Started at LB...Recorded one pass defended...(11/18) @ MIN: Had one special teams tackle...(11/25) @ KC: Saw time at LB and on special teams...Assisted on one tackle...(12/2) vs. DEN: Saw time on special teams...(12/9) @ GB: Saw time on special teams...(12/16) vs. IND: Saw time at LB and on special teams...Recorded one solo tackle...Had one special teams tackle and forced KR to fumble...(12/23) @ JAX: Saw time at LB and on special teams...(12/30) vs. SD: Saw time at LB...Had one solo tackle...2006: Started 13 games for the Silver and Black...Posted 37 tackles, one sack and a fumble recovery for a touchdown...(9/11) vs. SD: Recorded three tackles...(9/17) @ BAL: Inactive...(10/1) vs. CLE: Recorded three tackles and first career touchdown on 30-yard fumble recovery...(10/8) @ SF: Recorded three tackles...(10/15) @ DEN: Started at LB, recorded two tackles...(10/29) vs. PIT: Started at LB, recorded three tackles and a special teams stop...(11/6) @ SEA: Got second start of the season and stayed in the starting lineup for the rest of the season...Recorded four tackles and first career sack...(11/12) vs. DEN: Started at LB, recorded two tackles...(11/19) @ KC: Registered three tackles...(11/26) @ SD: Registered two tackles...(12/3) vs. HOU: Started at LB, recorded five tackles...(12/10) @ CIN: Registered four tackles...(12/17) vs. STL: Registered three tackles...(12/23) vs. KC: Started at LB...(12/31) @ NYJ: Started at LB...2005: Entered the season as a projected starter at OLB, but missed the entire season after suffering a torn ACL during training camp...Started in the first preseason game (8/13) @ SF at OLB, but injured his knee in practice the following week...Inactive for the last two preseason games before being placed on Injured Reserve on 8/29...2004: Saw action in nine games at LB and started four contests...Also contributed on special teams...Missed the first five contests due to a shoulder injury suffered in training camp...Received the Ed Block Courage Award, given annually to the player who has demonstrated tremendous courage while rehabilitating from injury...(10/17) vs. DEN: Saw first action of the season at LB and made two tackles...Also made one tackle on special teams...(10/24) vs. NO: Played at LB, making two tackles...(10/31) @ SD: Played at LB, making four tackles...(11/21) vs. SD: Made first career start at OLB and played on special teams...(11/28) @ DEN: Played at LB, recording six tackles and one pass defensed...(12/5) vs. KC: Started at OLB, recording two tackles and one pass defensed...(12/12) @ ATL: Started at OLB, recording four tackles and a pass defensed...(12/19) vs. TEN: Started at OLB, making six tackles, all solo stops...Inactive for the final two games of the season...2003: (9/22) @ DEN: Played for the first time in his career at DE after being inactive for first two regular season games...Also saw action on special teams before suffering a season-ending knee injury...Inactive for next seven games before being placed on Injured Reserve on 11/17...Selected by the Raiders in the third round (83rd overall) of the 2003 NFL Draft.

COLLEGE: Four-year letterman at Fresno State...Recorded 145 tackles with four sacks for minus-19 yards and 13 stops for losses of 36 yards in 45 games...All-Western Athletic Conference honorable mention as a senior after recording 60 tackles with six stops for losses of 11 yards and three quarterback pressures...Intercepted a pass and deflected six others...Also recovered two fumbles...Set up a score when he advanced a fumble recovery six yards, deflected a pass and had seven tackles with a pressure against Wisconsin...Posted a season-high 11 tackles vs. Oregon while playing strongside LB...Batted away four passes, intercepted another for a 2-yard return and was in on three solo tackles against Nevada and followed with 10 tackles and two stops for losses against San Jose State...Played in every game, starting the final seven contests at weakside OLB as a junior...Recorded 61 tackles, two sacks for minus-seven yards and four stops for losses of 11 yards...Caused a fumble... Blocked an extra point attempt and posted four hits against Colorado and picked off a pass to set up a score vs. Boise State...Collected three tackles and blocked a punt against Utah State and had six tackles in Silicon Valley Football Classic against Michigan State...Played in 10 games as a reserve OLB, seeing action mostly on special teams and recorded 16 tackles as a sophomore...Had a season-high four tackles vs. Nevada...As a redshirt freshman, played in 11 games, collecting eight tackles...Sociology major.

PERSONAL: Attended Clayton Valley High in the Bay Area suburb of Concord...Recorded 138 tackles (79 solo) and five interceptions (two were returned for touchdowns) as a senior...Also had 10 deflected passes and two blocked PATs to help lead the team to a 9-3 record (best in a decade)...First team All-Bay Valley Athletic League, All-Bay Area by the Oakland Tribune and named to the San Francisco Metro all-star team by the San Francisco Examiner...Named Clayton Valley High's "Mr. Defense."

YEAR	TEAM	GP	GS	SACKS	YDS	INT	FF	FR
2003	OAK	1	0	0.0	0	0	0	0
2004	OAK	9	4	0.0	0	0	0	0
2005	OAK	0	0	0.0	0	0	0	0
2006	OAK	15	13	1.0	4	0	0	1
2007	OAK	11	4	0.0	0	0	0	0
2008	OAK	16	2	0.0	0	1	0	1
NFL TO	TALS	52	23	1.0	4	1	0	2


CAREER SINGLE GAME HIGHS

Tackles: 6, twice, last (12/19/04) VS. TEN

Passes Defensed: 1, six times, last (11/9/08) vs. CAR

Interceptions: 1 (11/9/08) vs. CAR

Fumble Recoveries: 1, twice, last (10/19/08) vs. NYJ



MARK WILSON

63 T

BORN: 11/11/80 6-7 320

COLLEGE: CALIFORNIA

Washington, 2004.

RAIDERS: 1

Signed by the Raiders as a free agent in December, 2006.

NFL: 2

PRO: Big, strong tackle with NFL experience...Began career with the Washington Redskins, appearing in two games in 2004...2008: Placed on Injured Reserve during training camp...2007: Spent most of the season on the Raiders practice squad...Signed to active roster (12/30) vs. SD...2006: Signed to the Raiders practice squad on 12/1...Spent training camp and preseason with the Minnesota Vikings...2005: Joined Vikings practice squad after being released by Washington...2004: Appeared in two games with the Redskins...(11/28) @ PIT: Made NFL debut and first career start at RT...(1/2/05) vs. MIN: Saw action on offensive line...Washington's fifth round (151st overall) selection in the 2004 NFL Draft.

COLLEGE: Named first team All-Pac-10 in his final year at the University of California...Started the final 48 consecutive games for the Bears — best among Pac-10 offensive linemen and third nationally for most career starts...The streak started during his freshman year in 2000 and set a Cal record for an offensive lineman...Won the 2003 Brick Muller Award as the team's Most Valuable Offensive Lineman...Named first team Freshman All American and first team All-Pac-10 by Football News...Also tabbed third team Freshman All-American by The Sporting News...American Studies major.

PERSONAL: Prep Star All-American selection, rated as the No. 10 offensive line prospect in the West...Attended Fall River (McArthur, Calif.) High School...Ended his senior year with 16 receptions for 480 yards and two touchdowns at tight end.

2009 DRAFT CHOICES

1	Darrius Heyward-Bey	WR	Maryland
2	Mike Mitchell	s	Ohio
3	Matt Shaughnessy	DE	Wisconsin
4	Louis Murphy	WR	Florida
4	Slade Norris	LB	Oregon State
6	Stryker Sulak	DE	Missouri
6	Brandon Myers	TE	Iowa



DARRIUS 12 WR HEYWARD-BEY

BORN: 2/26/87 6-2 210 COLLEGE: MARYLAND

Raiders 1st round draft pick in 2009 (7th player taken).

COLLEGE: Two-time All-ACC performer...Two-time member of the Biletnikoff Award watch list (2007-08)...Freshman All-American in 2006 and honorable mention All-American in 2007...Finished career ranked second in Maryland football history in career receiving yards (2,089), third in receptions (138), tied for third in TD catches (13) and tied for sixth in 100-yard receiving games (four)...Also 17th in Maryland history in career all-purpose yards (2,403) despite never returning a punt or kickoff...Caught at least one pass in 34 of his last 37 contests...Posted 228 receiving yards in his three bowl game appearances...His 40-yard dash time of 4.23 in 2006 set the school record among WRs...Started all 12 games he appeared in as a junior...Led the team and ranked ninth in the ACC in receiving yards (50.8 ypg)...Among the nation's leaders in rushing by a wide receiver with a career-high 202 yards...Second on the team with six touchdowns (five receiving, one rushing) and third in all-purpose yards (69.9 ypg)...Had two plays of 75 yards or longer... His 609 receiving yards rank 18th on the Maryland single-season list...A preseason honorable mention All-American choice by The Sporting News...Member of the watch list for the Maxwell Award...Named the team's offensive MVP...Took a catch and run for 80 yards and a touchdown against MTSU, the team's longest play of the season and the second-longest play of his career...Had two catches for a team-high 59 yards vs. California, including a 27-yard touchdown reception...Rushed for a career-high 81 yards against Eastern Michigan...Had a career-long 76yard run on a reverse at Clemson, the longest run by a Maryland player since 2003...Recorded a career-high 11 receptions for a season-high 101 yards and a 9-yard TD reception vs. Wake Forest...Had four receptions for 48 yards vs. Nevada in the Humanitarian Bowl...An honorable mention All-America choice at wide receiver by Pro Football Weekly as a sophomore...Led the team in receptions (51) and receiving yards (786)...Ranked ninth in the ACC in receiving yards per game (60.5)...Maryland's fourth-leading rusher (107 yards)...His 51 receptions were tied for 10th on Maryland's all-time single-season list, while his 786 receiving yards are seventh... Started all 13 games...Earned the team's most valuable offensive player award...Made the watch list for the Biletnikoff Award...Caught a season-high six passes for 81 yards against Villanova...Took a hand-off on a reverse and ran a season-long 54 yards against Wake Forest...Led the team with four catches for a season-high 109 yards, including one for 47 against Georgia Tech...It marked the third time in his career he had surpassed 100 yards receiving in a game...Had a season-high 112 all-purpose yards and caught five passes for 75 yards receiving, scoring on a 37-yard run off a reverse against Boston College...Led the team with five catches for 82 yards and caught a 14-yard pass for his second touchdown of the season against Florida State...

Matched a season-high with six catches against North Carolina State...Had three receptions for 99 yards, his second-highest total of the season, against Oregon State in the Emerald Bowl... Scored on a 63-yard reception at the end of the first quarter — the second-longest by a Maryland player in a bowl game...His 99 receiving yards ranked fourth on the Maryland single-game bowl list...Named first team freshman All-American by The Sporting News and Rivals.com as a redshirt freshman...Also a second team All-ACC honoree...Played in all 13 games, including 10 starts...Led the team in receptions (45) and posted a Maryland freshman record 694 receiving yards...The receiving yards ranked ninth on the Maryland all-time single-season list and third on the ACC all-time freshman single-season chart...The receptions were tied for 17th on the Terps all-time single-season chart and tied for seventh on the conference freshman single-season list... Led Maryland with five touchdown receptions...Shattered the school record for longest play with his 96-yard touchdown catch against Miami...Ranked fifth in the ACC (No. 99 nationally) in receiving yards per game (53.4) and ninth in receptions per game (3.5)...Had two, 100-yard receiving games...Named the team's freshman of the year...Caught a season-high five passes for 49 yards against West Virginia...Matched his season-best with five receptions for 111 yards against Georgia Tech...Caught the first two touchdown passes of his career with 57 yards receiving on three receptions against Florida State...The first score was a five-yarder that was set up by his 22-yard catch on the same drive...Later in the game, he raced 30 yards for the gamedeciding score...Tied a season high with five catches and had a career-best 175 yards against Miami...Scored touchdowns from 65 and 96 yards...His 96-yard TD reception was the longest in school history, eclipsing a 92-yarder in 1949...Majored in American Studies.

PERSONAL: A three-year letterwinner and two-year starter at McDonogh (Owings Mills, Md.) High School...Played wide receiver and outside linebacker...Had 47 receptions for 821 yards and 10 touchdowns as a senior and 40 for 802 yards and 12 TDs as a junior...Consensus first team all-state as a senior...A PrepStar All-American and a SuperPrep All-American...Listed as the 23rd-best wide receiver in the nation by ESPN.com's Tom Lemming...A four-star player by Rivals.com and was picked as the fourth-best player overall in Maryland and the 12th-best wide receiver in the country...An all-area and all-conference selection as a junior...A first team All-America in the indoor 60-meter dash...Was fifth at nationals as a junior as well as MIAA champ in the 100- and 200-meters.



MIKE MITCHELL

34

BORN: 6/10/87 COLLEGE: OHIO 6-1 220

Raiders 2nd round draft pick in 2009 (47th player taken).

COLLEGE: A four-year letterwinner at Ohio University...Played in 11 games as a senior... Ranked fourth on the team in tackles (62), including 36 solo...Led the team in interceptions with three for 61 yards...Recorded 4.5 tackles behind the line of scrimmage for 13 yards lost, including a half-sack...Forced two fumbles...Broke up five passes to rank second on the team...Had nine tackles in a win over Akron...Made seven tackles and had an interception return for 18 yards in a win over Miami (Ohio)...Recorded two interceptions at Northwestern... Finished his career tied for eighth in interception return yardage (140)...Played in 11 games as a junior...Third on Ohio in tackles (74), including a team-high 47 solo...Shared team lead in interceptions (two) for a total of 49 yards...Recorded four tackles behind the line of scrimmage for 22 yards lost, including 1.5 sacks...Forced and recovered one fumble...Broke up four passes...Recorded career highs for total tackles (14) and interceptions (two) against Wyoming...Against Kent State, set career highs for assisted tackles (seven) and tackles for a loss with 1.5...As a sophomore, played in all 14 games, starting the last eight...Tied for fourth on the team with 55 tackles...Registered a career-best five tackles for a loss, including his first sack...Intercepted two passes and broke up two...Forced one fumble...Had 5-plus tackles seven times...Had a season-high seven stops against Western Michigan...Made his first career interception at Eastern Michigan that set up the Bobcats game-winning touchdown...Recorded six tackles and intercepted a pass in the end zone in the MAC Championship Game... Saw action in nine games at safety as a true freshman...Ended the season with 21 tackles, two passes defensed and one forced fumble...Made college debut against Pittsburgh...Recorded the first tackles of his career at Bowling Green with five, including his first tackle for a loss...Had a career-high eight tackles and forced his first career fumble against Toledo.

PERSONAL: A three-year letterwinner at Highlands (Ft. Thomas, Ky.) High School...Made 87 tackles as a senior...Forced three fumbles and recovered two...Scored one defensive touchdown in 2004...Twice named a Northern Kentucky All-Star...Honorable mention all-state as a senior...Led the Bluebirds to the 2004 state title...Member of the Future Business Leaders of America and the Fellowship of Christian Athletes.



LOUIS MURPHY

18 WR

200

BORN: 5/11/87 6-2 COLLEGE: FLORIDA

Raiders 4th round draft pick in 2009 (124th player taken).

COLLEGE: Played in 48 games with 26 starts and was on two national championship teams at Florida...Totaled 1,245 yards and 13 touchdowns on 77 receptions ...Had a career-long grab of 66 yards, Florida's longest pass play in 2007 ... Selected as a team captain in senior year and started in every game ... Extended his streak of consecutive games with a reception to 27 in the Gators BCS National Championship Game win...Led the team in receiving yards (655) and ranked second in receptions (38) and average receiving yards per game (46.8)...Averaged 17.2 yards per catch, tied for fourth-best in the SEC...Scored his final touchdown as a Gator on a 20yard pass in the first quarter of the BCS National Championship Game...Surpassed the 1,000 career-receiving yards mark with 54 yards in the victory over South Carolina...Three of his five touchdowns vs. Arkansas were for 15 yards or more and collected 70 total yards receiving in Florida's road victory...Notched his first TD of 2008 with a 48-yard reception against Miami...Saw action in all 13 games as a junior, making 10 starts...Ranked third on the team with 37 receptions and 548 yards...The only Gator receiver to have at least one reception in all 13 games during the year...Caught UF's longest pass of the year, a 66-yard touchdown against Kentucky...Had five touchdowns and averaged 14.8 yards per catch...Had a career-high 91 yards on four catches against the Wildcats secondary...Registered a five-game streak of at least three receptions... Scored in consecutive games for the first time in his career, catching touchdowns against Georgia and Kentucky...Reeled in a personal-best six grabs against Troy...Had a career-long 12-yard run on an end around against Florida Atlantic...Had a career-high two touchdowns and catches of 14 and 32 yards before halftime against Florida State...Had two receptions for 42 yards as a sophomore...Made the second start of his Florida career vs. Florida State...Enjoyed best game of the season against LSU, catching a 35-yard TD pass for his first career reception and added a seven-yard catch...Made his season debut in Florida's win at Tennessee...Played in the final nine games of the season as a freshman, mainly on special teams and five wideout sets...Recreation Event Management major.

PERSONAL: Three-year letterwinner, three-year starter and captain at Lakewood (St. Petersburg, Fla.) High School...Caught 26 passes for 520 yards and three touchdowns as a senior... Also returned one kick and one punt for touchdowns...As a junior, played option quarterback in a winged-T offense, but moved to wide receiver for his senior year...Ranked as the 47th-best wide receiver prospect in the nation by Scout.com and 37th by Rivals.com...Two-time offensive MVP and also named special teams MVP...Ran as the anchor on a 4x400 relay on Lakewood's track team, winning the state championship as a sophomore...Also played basketball at power forward...Attended same high school as Raiders T Cornell Green.



BRANDON MYERS

83 TE

BORN: 9/4/85 COLLEGE: IOWA 250

1014/4

Raiders 6th round draft pick in 2009 (202nd player taken).

COLLEGE: Four-year letterwinner at lowa...Totaled 56 receptions for 665 yards and nine touchdowns ... Averaged 11.9 yards per catch... Named first team All-Big Ten by conference coaches as a senior...Third on the team in receptions (34) and yards (441) and tied for team lead with four touchdown receptions...Led team with four receptions for 47 yards vs. Maine, with a long of 17 yards and a touchdown...Had three receptions for career-best 60 yards vs. FIU, including a career-long 23-yard touchdown catch...Also had career-best 28-yard reception...Had four receptions for 42 yards against Penn State with a long of 18 ... Started at tight end at Minnesota and helped lowa amass 483 yards of total offense...Had four receptions for 46 yards, including a 3-yard touchdown reception...Led lowa receivers with four catches for 49 yards vs. South Carolina in the Outback Bowl...Had 21 receptions for 208 yards and a career-high five touchdowns as a junior...Had three receptions for 44 yards against Indiana, including a 10-yard touchdown catch...Started at tight end in a win over 18th-ranked Illinois, helping offense rush for 141 yards and gain 323 yards total offense...Contributed three receptions for 38 yards against the Illini, including a 20-yard scoring reception in the third quarter for the only touchdown in a 10-6 win...Collected two receptions for 28 yards and one touchdown vs. Minnesota...Grabbed a deflected pass for 8-yard scoring catch to give lowa a 7-0 first quarter lead and added a 20-yard reception in the second half...Had career bests in receptions (six) and yards (59) vs. Western Michigan, including a three-yard touchdown reception...Saw action in three games as a sophomore...Contributed three special teams tackles...Had one reception for 16 yards as a freshman...First catch came in a win over Ball State...Collected six special teams tackles ...Saw action in Outback Bowl against Florida, returning a kickoff for six yards and assisting on a special teams tackle...Health and Sport Studies major.

PERSONAL: Class 2A first team all-state selection by the Des Moines Register at Prairie City-Monroe (Prairie City, Ia.) High School...Also a first team all-conference and all-state player as a junior...Ended prep career holding nine Prairie City-Monroe records, including receptions in a season (33) and career (82); touchdowns in a game (five), season (19) and career (29); points in a game (30), season (116) and career (186) and rushing touchdowns in a game (five)...Recorded 992 career rushing yards and 1,237 career receiving yards...Averaged 10.6 yards per carry as a senior while rushing for 932 yards and 15 touchdowns...Member of prep basketball team that posted a 27-0 season record during his senior year, winning Class 2A state championship...Named to Class 2A all-state first team by the Des Moines Register...Helped team advance to state basketball tournament in four consecutive seasons.



SLADE NORRIS

58 LB

BORN: 10/25/85 6-3 245 COLLEGE: OREGON STATE

Raiders 4th round draft pick in 2009 (126th player taken).

COLLEGE: Four-year letterwinner at Oregon State...Totaled 19 sacks during his junior and senior seasons...Collected 82 tackles during his collegiate career...Started all 13 games as a senior...Second on Oregon State with 10 sacks for 75 yards...Totaled 57 tackles, 19 solo ...Had 18.5 tackles for a loss for 119 yards...Registered two passes defensed and one quar-

terback hurry...Recovered one fumble and forced three...Moved from linebacker to defensive end before his junior season...Accounted for nine sacks and 10 overall tackles for a loss...Had 16 tackles for the season...His 87 sack yards was the third-highest in the Pac-10...Totaled nine tackles as a sophomore...Contributed on special teams and at linebacker...Named the defensive scout team MVP following the season...Missed most of his redshirt freshman season due to injuries...Speech Communication major.

PERSONAL: Named to the all-metro second team as a defensive back and third team as a slot receiver at Jesuit (Portland, Ore.) High School...Played only five gamesas a senior...Lettered and started four years for Head Coach Ken Potter...Lettered three years in baseball and led the team to second place in the state as a junior...Played center field and pitcher, hitting .583 as a junior...Also lettered one year in basketball...Recipient of the 2002 Multnomah Athletic Club Scholar-Athlete Award.



MATT 77 DE SHAUGHNESSY

270

BORN: 9/23/86 6-5 COLLEGE: WISCONSIN

Raiders 3rd round draft pick in 2009 (71st player taken).

COLLEGE: Played in 50 games, 46 starts, at Wisconsin...Recorded 174 tackles (109 solo) with 18.5 sacks for minus-119 yards, 41.5 stops for losses totaling 174 yards and 22 guarterback pressures...Caused and recovered one fumble while also deflecting nine passes...His 41.5 tackles behind the line of scrimmage rank sixth on the school's all-time list...His 18 stops for a loss in 2007 tied for 10th on Wisconsin's single-season record chart...His 84 yards in losses on those 18 tackles rank eighth...All-Big Ten Conference honorable mention as a senior...Recipient of the team's Jay Seiler Coaches Appreciation Award...Suffered a right fibula fracture in spring camp, but went on to start all 13 games at right defensive end...Recorded 40 tackles (29) with four sacks for minus-17 yards and eight stops for losses of 29 yards...Paced the defensive line with 10 quarterback pressures and deflected four passes...Made 40 plays against the run, as the opposition gained 116 yards with five touchdowns and 10 first downs (2.90 yards per carry)...Added two more hits, as he broke up a pass and posted three pressures, including one that forced an interception against Marshall...Produced five tackles (three) with a pressure and a sack against Ohio State...Had a pressure, five solo tackles and a stop behind the line of scrimmage against Penn State...Had a 4-yard sack against Illinois...Made three solo tackles, all behind the line of scrimmage, including a 7-yard sack against Michigan State...Credited with five tackles (four) and a pass deflection against Minnesota...Closed out his career with two solo tackles and three pressures against Florida State in the Champs Sports Bowl...All-Big Ten Conference second team and the team's Defensive Most Valuable Player as a junior...Started all 13 games at right defensive end...Ranked fourth in the conference and 19th nationally with 18.0 stops for losses of 84 yards...Recorded a career-high 60 tackles (41) with five sacks for minus-54 yards, three pass deflections and four pressures...Posted an 8-yard sack and two stops for minus-11 yards to go with four tackles (three) vs. Washington State...Collected five hits with an assisted sack and two stops for losses against Michigan State...Made six solo tackles and two stops for minus-3 yards vs. Illinois...Registered six more tackles (three) vs. Penn State and had a 7-yard sack vs. Northern Illinois...Followed with a 12-yard sack, three stops behind the line of scrimmage, three pressures and five tackles (four) vs. Indiana ... Recorded 1.5 sacks for minus-23 yards, 2.5 stops for losses and seven tackles (four) against Michigan ... Had a season-high nine tackles (six), along with 2.5 stops for minus-6 yards vs. Minnesota...Ended the year with five tackles (four) against Tennessee in the Outback Bowl...All-Big Ten Conference second team as a sophomore...Started all 13 games at right defensive end...Totaled 35 tackles (19)...Added four sacks for 28 yards, eight stops for losses of 34 yards and three pressures...Also caused and recovered a fumble...Opened the season with six tackles (three) vs. Bowling Green...Added two hits and returned a fumble 18 yards vs. Indiana...Had a 9-yard sack and two stops for losses against Northwestern...Delivered a 7-yard sack vs. Minnesota and made eight tackles (four)

with two sacks and three stops for losses of 13 vards vs. Illinois...Earned first team Freshman All-American honors from The Sporting News and ESPN.com in 2005...All-Big Ten Conference honorable mention...Appeared in 11 games, starting seven at right defensive end...Finished with 39 tackles (20), 2.5 sacks for minus-20 vards and five pressures...Also had 7.5 stops for losses of 29 yards and a pair of pass deflections...Sociology major.

PERSONAL: Attended Norwich (Norwich, Ct.) Free Academy, playing football for Head Coach Steve Robichaud...Earned Super Prep All-American honors and was rated one of the top 30 defensive ends in the nation according to Rivals.com...Rated one of top 35 players in the East by Prep Football Report and named to the Connecticut High School Coaches Association and New Haven Register all-state teams in 2004...Earned all-conference and all-area accolades in each of his three final seasons, adding three more letters in basketball and two in track.



STRYKER SULAK

BORN: 6/17/86 COLLEGE: MISSOURI

250

Raiders 6th round draft pick in 2009 (199th player taken).

COLLEGE: Three-time All-Big 12 honoree at Missouri... Started all 14 games as a senior... Posted career-best numbers in final season with 55 tackles, 15.5 tackles for loss, 10.5 sacks and an NCAA-leading six forced fumbles...Had six passes defensed...In addition, had 29 solo tackles...His 15.5 tackles for a loss were for 106 yards...Had six guarterback hurries...Received first team All-Big 12 honors from multiple media outlets after his junior season...Recorded 60 tackles and a team-best 11 tackles for a loss (71 yards), while adding six sacks...Also led the team with four forced fumbles...Tied his season-high with six tackles, including two tackles for a loss, against Arkansas in the Cotton Bowl...Made two tackles and had a sack against Western Michigan...Recorded a sack and three tackles against Illinois State...Made four tackles against Oklahoma and forced a fumble...Intercepted his first career pass as he picked a deflection and returned it 38 yards for the Tigers first touchdown against Texas Tech...Made four tackles against lowa State and had two sacks for losses totaling 19 yards...Also forced a fumble that was recovered in the end zone by Missouri...Made six stops against Texas A&M and forced a fumble...Recorded three tackles and blocked an extra point vs. Kansas...Also was in on a safety in the final seconds of the game to seal the win over Kansas...Made four stops against Oklahoma in the Big 12 Championship...Played in all 13 games as a sophomore, starting four...Had 51 total tackles, including five tackles for a loss and two sacks, to go with a forced fumble, three fumbles recovered, five quarterback pressures and five passes defensed...Came off the bench in the Sun Bowl to record five tackles, including a sack and a recovered fumble...Made five tackles against Ohio and collected six stops against both Murray State and Ole Miss...Had two tackles and two guarterback hurries against Colorado...Set a season-high with seven tackles against Kansas State...Shared the team's Freshman of the Year honors...Named a first team freshman All-Big 12 performer by The Sporting News...Took over as the starter at one end spot for the final seven games of the season...Had 38 total tackles, including 6.5 tackles for a loss (42 yards) and four sacks (34 yards)...Tied for second on the team with three forced fumbles...Had four tackles against lowa State in first career start including a sack...Followed with consecutive six-tackle performances against Nebraska and at Kansas...Was credited with two tackles and a 13-yard sack against Texas...Business major.

PERSONAL: First team all-state selection at Rockdale (Rockdale, Texas) High School by the Texas Sports Writers Association after leading his team with 83 tackles...Returned an interception 78 yards for a touchdown and also caught a touchdown and a two-point conversion playing tight end...Was his team's fifth-leading tackler as a junior with 70...Earned first team all-district mention as well as his team's defensive MVP award as a junior...Also competed in baseball, basketball and track and was a regional qualifier in the high jump in 2002.

ROOKIE, FIRST-YEAR FREE AGENTS

SHAWN BAYES

37 WR

BORN: 7/8/87 5-10 180 KENT STATE

COLLEGE: Four-year letterwinner at Kent State...Led team with 39 receptions for 642 yards and five touchdowns as a senior...Averaged 16.5 yards per catch and had an 82-yard touchdown reception...Started four games as a junior, making 14 catches for 234 yards...Shared team lead with three touchdowns...Returned three kickoffs for 129 yards, including one for a 95-yard score...Led the team with a 29.2-yards per game average...Ranked 10th in the MAC with 18.8 yards per kick return as a sophomore...Appeared in 11 games as a freshman, catching 15 passes for 182 yards...Communications major.

PERSONAL: Received all-state honorable mention honors in senior year as a receiver and defensive back at Craigmont (Memphis, Tenn.) High School...Also recorded seven touchdowns and seven interceptions...Totaled 548 yards and 15 interceptions during his prep career...A track and field standout, winning the state championship in the 200-meters as a junior.

JEROME BOYD

30 s

BORN: 5/26/86 6-2 225 OREGON

COLLEGE: Two-year starter at Oregon...Two-time honorable mention All-Pac-10 ...Had 80 tackles as a senior...Posted three sacks, including two against UCLA...Tallied a career-high 13 tackles vs. Arizona...Started all 13 games as a junior...Credited with 11 tackles at Stanford and recorded his first career interception against Washington State...Named team's Most Improved Player as a junior...Appeared in nine games as a sophomore and tallied five special teams tackles...Had a half-sack against Arizona State...Played in 12 games as a redshirt freshman and posted seven tackles...Political Science major.

PERSONAL: A PrepStar All-American at Dorsey (Los Angeles) High School...Rated among the top-40 prep prospects in California by SuperPrep Magazine...Tabbed as the sixth-best high school safety in the country by Rivals.com...Named first team All-Coliseum League... Earned first team all-state, all-city and all-area acclaim for the Dons, who posted a 12-1 record in 2003.

DESMOND BRYANT

67 DE

BORN: 12/15/85 6-5 280 HARVARD

COLLEGE: Appeared in 32 games in four seasons at Harvard...Named second team All-lvy League as a senior after leading the team with eight quarterback hurries and 4.5 tackles for a loss in 10 games...Recorded a sack against Dartmouth and a half-sack at Princeton...Took a leave of absence from school in 2007...Appeared in 10 games as a junior in 2006...Collected 19 tackles with 11 stops behind the line of scrimmage...Ranked second on the team with eight sacks...Appeared in two games as a sophomore...Played in 10 games as a freshman...Had two sacks in a win over Dartmouth...Economics major.

PERSONAL: Captain at East Bladen (Elizabethtown, N.C.) High School...All-conference pick for three consecutive seasons...Earned all-region honors as a senior...Won four letters in track and three in basketball...Member of the National Honor Society...Brother, Brenton, is a senior defensive tackle at Harvard.

JONATHAN COMPAS

62 g

BORN: 1/9/86 6-3 300 UC DAVIS

COLLEGE: Three-time first team All-Great West Football Conference selection at UC Davis... Also a three-time Academic All-Conference honoree...Started all 40 games, including the final 34...An Associated Press and Sports Network All-American as a senior...Started all 11 games as a junior at right guard...Started 11 games at right tackle as a sophomore...Named third team preseason All-American by The College Sporting News...Started six games as a freshman before suffering an injury...International Relations major.

PERSONAL: Garnered first team All-Avocado League honors as a senior at Carlsbad (Calif.) High School...Also named as team's Lineman of the Year and Lifter of the Year...Led team to the San Diego Section D-I championship in 2003...Also lettered in track and field, capturing Avocado League title in shot put.

FRANTZ JOSEPH

49 LB

BORN: 6/12/86 6-3 235 FLORIDA ATLANTIC

COLLEGE: Set single-season (154) and career (346) records for tackles at Florida Atlantic...Competed in the Texas vs. the Nation collegiate all-star game at the El Paso Sun Bowl... Named to the Butkus Award and Lombardi Award watch lists...Two-time first team All-Sun Belt Conference selection...Totaled nine tackles for a loss for 27 yards as a senior...Credited with a half-sack...Also recorded three passes defensed, two fumble recoveries and one forced fumble...Started 13 games as a junior...Had 12.5 tackles for a loss and two sacks... Started 11 games as a sophomore following a two-year layoff after transferring from Boston College...Totaled 61 tackles, an interception and a sack...Marketing and Business major.

PERSONAL: Earned 4A all-county honors as a senior at Ft. Lauderdale (Fla.) High School... Led team in tackles in 2002 (73 in five games) and 2003 (96 in seven)...Forced seven fumbles and recorded two interceptions in 2003...Earned team MVP honors and an All-American student-athlete award...Also lettered in basketball.

NICK MILLER

39 WR

BORN: 3/29/87 5-9 180 SOUTHERN UTAH

COLLEGE: Set Southern Utah records for single-game, single-season and career kickoff return yardage...Named the 2008 Great West Conference special teams Player of the Year as a senior...Led the nation (FCS) in all-purpose yards...Returned 49 kickoffs for 993 yards and 24 punts for 384 yards and a touchdown...Second on the team with 55 receptions for 763 yards and three touchdowns...Had 35 receptions for 433 yards and a touchdown as a junior...Also had 41 kickoff returns for 914 yards...Transferred from Scottsdale (Ariz.) CC, where he caught 20 balls for 400 yards and four touchdowns in 2006...Criminal Justice major.

PERSONAL: First team all-region wide receiver and defensive back at Red Mountain (Mesa, Ariz.) High School...Second team all-state honoree and a first team All-Tribune selection at DB...Had 656 receiving yards, eight touchdowns and intercepted five passes in his senior year...Also lettered in baseball and track.

DAVID NIXON

48 LB

BORN: 3/16/85 6-3 225 BYU

COLLEGE: Second team All-Mountain West Conference selection as a senior at BYU... Logged 275 career tackles (137 solo)...Set an MWC record with 43 career tackles for a loss totaling 149 yards...Recorded 12 career sacks, three interceptions, 14 passes defensed, one fumble recovery and two forced fumbles...Collected 90 tackles as a senior including a career-best 43 solo...Had two sacks and four passes defensed...Intercepted a career-high three passes...Three-time Academic All-MWC honoree...Started all 13 games as a junior...

Tallied 66 tackles (38)...Totaled 62 tackles as a sophomore...Played in 12 games with two starts as a freshman, making 57 tackles.

PERSONAL: A SuperPrep All-Southwest region and PrepStar Magazine all-region selection at A&M Consolidated (College Station, Texas) High School...Had 125 tackles, four interceptions, seven fumble recoveries and 10 sacks as a senior...Returned three interceptions for touchdowns...Received AP and TSWA all-state honors...Named the 13-5A Most Valuable Player.

CHRIS O'NEILL

12 LB

BORN: 2/21/86 6-3 250 BOISE STATE

COLLEGE: Played in 28 games at Boise State as a tight end...Finished career with 21 receptions for 254 yards and three touchdowns...Had 10 catches for 131 yards and two touchdowns through five games before a foot injury ended his senior season...Caught 11 passes for 123 yards and a touchdown as a junior...Had two multiple-catch games in 2007...On Boise State's Fiesta Bowl-winning team as a sophomore...Played four games as a freshman.

PERSONAL: Two-year letterman at Miramonte (Orinda, Calif.) High School...First team all-league, second team All-Contra Costa County playoff team and second team San Francisco Chronicle all-metro as a senior...Had 78 catches for 978 yards and 12 touchdowns...Also rushed for 200 yards and three touchdowns...Named all-league scholar-athlete.

RICKY SCHMITT

4 P

BORN: 8/17/85 6-3 210 SHEPHERD

PRO: Punter spent two training camps in the NFL before being signed to the Raiders practice squad...**2008**: Spent preseason with the San Francisco 49ers...Waived in August...Signed to the Raiders practice squad on 12/15...**2007**: In training camp with the Arizona Cardinals...Signed as an undrafted free agent by the Cardinals in April, 2007.

COLLEGE: Handled punting, kickoff and field goal duties at Shepherd College, where he set records for all-time scoring (250 points), field goals (33), extra points (151) and points in a season (80)...Punted 41 times for a 42.7 average with 12 punts inside the 20 as a senior... Also had eight kickoffs for touchbacks...Named first team All-WVIAC as a punter and kicker as a junior after punting 68 times for 2,607 yards, connecting on 50 of 54 extra point attempts and 10 of 14 field goals...Punted 62 times for 2,377 yards as a sophomore, while converting 33 of 36 extra point attempts and nine of 11 field goals...Punted 52 times for a 36.5 average as a freshman...Connected on 25 of 30 extra point attempts and four of six field goals.

PERSONAL: Played one year of football at Salem (Va.) High School...Named All-Beach District as a punter/kicker as a senior...Lettered four years in soccer.

DANNY SOUTHWICK

3 QB

BORN: 9/28/81 6-1 210 OCCIDENTAL

PRO: Played for the Louisville Fire in arenafootball2 in 2008...Assumed the starting role after joining the team late in the season...Threw 15 touchdowns in 98 pass attempts...Had a sixtouchdown performance in one game.

COLLEGE: Had a well-traveled collegiate career after signing with BYU out of high school... Made stops at Oregon State, Dixie State and Utah before playing his senior season at Occidental...Had a 174.12 quarterback rating and a 67 percent completion percentage as a senior...Led Dixie State to a 15-3 record as a starter when the school was at the junior college level...Earned NJCAA national offensive player of the week honors after a 506-yard, five touchdown performance...Passed for 1,913 yards and 11 touchdowns as a sophomore... Returned to Dixie State at the Division II level as a junior after redshirting at Utah.

PERSONAL: Attended Timpview (Provo, Utah) High School...Threw for 2,984 yards and 27 touchdowns in only 10 games as a senior...Served a Mormon mission in Texas from 2001-02.

2009 RAIDERS ALPHABETICAL ROSTER (ALL AGES AS OF JUNE 29, 2009)

						JUNE 29, 2			
NO	NAME	POS	HT	WT	AGE	EXP	COLLEGE	HOMETOWN	HOW ACQ.
55	Jon Alston	LB	6-0	225	26	4	Stanford	Shreveport, LA	FA-'07
21	Nnamdi Asomugha	CB	6-2	210	27	7	California	Los Angeles, CA	D1-'03
70	Khalif Barnes	Т	6-5	325	27	5	Washington	Spring Valley, CA	UFA-'09 (JAX)
87	Shawn Bayes	WR	5-10	180	21	R	Kent State	Memphis, TN	FA-'09
73	Ryan Boschetti	DT	6-4	310	27	6	UCLA	Belmont, CA	UFA-'09 (WAS)
35	John Bowie	CB	5-11	190	25		Cincinnati		D4-'07
						3 R		Columbus, OH	
30	Jerome Boyd	S	6-2	225	23	н	Oregon	Los Angeles, CA	FA-'09
33	Tyvon Branch	DB	6-0	205	22	2	Connecticut	Cicero, NY	D4-'08
39	Darrick Brown	DB	6-4	200	25	2	McNeese State	Tangipahoa, LA	FA-'08
57	Ricky Brown	LB	6-2	235	25	4	Boston College	Cincinnati, OH	FA-'06
67	Desmond Bryant	DL	6-5	290	23	R	Harvard	Elizabethtown, NC	FA-'09
56	Derrick Burgess	DE	6-2	260	30	9	Mississippi	Greenbelt, MD	UFA-'05 (PHI)
29		RB	6-1	245	25	2	Laviavilla		D4-'07
	Michael Bush						Louisville	Louisville, KY	
66	Cooper Carlisle	G	6-5	295	31	10	Florida	McComb, MS	UFA-'07 (DEN)
62	Jonathan Compas	OL	6-3	300	23	R	UC Davis	Carlsbad, CA	FA-'09
59	Jon Condo	LS/LB	6-3	250	27	4	Maryland	Philipsburg, PA	FA-'06
28	Keith Davis	DB	5-11	205	30	7	Sam Houston State	Italy, TX	UFA-'09 (DAL)
50	Isaiah Ekejiuba	LB	6-4	240	27	5	Virginia	Somerset, NJ	FA-'05
99	Greg Ellis	DE	6-6	265	33	12	North Carolina	Wendell, NC	UFA-'09 (DAL)
31			6-2		28				FA-'06
	Hiram Eugene	S		200		4	Louisiana Tech	Jeanerette, LA	
25	Justin Fargas	RB	6-1	220	29	7	Southern California	Sherman Oaks, CA	D3-'03
47	John Paul Foschi	TE	6-3	265	27	4	Georgia Tech	Mineola, NY	FA-'09
17	Will Franklin	WR	6-0	220	23	2	Missouri	St. Louis, MO	W-'09 (DET)
3	Charlie Frye	QB	6-4	220	27	5	Akron	Willard, OH	UFA-'09 (SEA)
76	Robert Gallery	Ğ	6-7	325	28	6	lowa	Masonville, IA	D1-'04
70	Jeff Garcia	QB	6-1	205	39	11	San Jose State		UFA-'09 (TB)
								Gilroy, CA	
5	Bruce Gradkowski	QB	6-1	220	26	4	Toledo	Pittsburgh, PA	W-'09 (CLEV)
92	Derrick Gray	DE	6-4	265	23	1	Texas Southern	Silver Spring, MD	FA-'08
74	Cornell Green	Т	6-6	315	32	11	Central Florida	St. Petersburg, FL	UFA-'07 (TB)
97	Greyson Gunheim	DE	6-5	265	23	2	Washington	Sebastopol, CA	FA-'08
75	Mario Henderson	Т	6-7	300	24	3	Florida State	Lehigh Acres, FL	D3-'07
12	Darrius Heyward-Bey	WR	6-2	210	22	Ř	Maryland	Owing Mills, MD	D1-'09
	Janus neyward-bey	WR	5-11		25	n	UTEP		D3-'07
15	Johnnie Lee Higgins			185		3		Sweeny, TX	
10	Jonathan Holland	WR	6-1	195	24	3 3	Louisiana Tech	Archibald, LA	D7-'07
27	Jason Horton	CB	6-0	190	29		North Carolina A&T	Ahoskie, NC	FA-'09
53	Thomas Howard	LB	6-3	240	25	4	UTEP	Lubbock, TX	D2-'06
24	Michael Huff	S	6-1	205	26	4	Texas	Irving, TX	D1-'06
11	Sebastian Janikowski	ĸ	6-2	250	31	10	Florida State	Daytona Beach, FL	D1-'00
37	Chris Johnson	CB	6-1	200	29	6	Louisvile	Longview, TX	UFA-'07 (KC)
78				320	29				
	Marcus Johnson	G	6-6			5	Mississippi	Greenville, MS	UFA-'09 (MIN)
49	Frantz Joseph	LB	6-3	235	23	R	Florida Atlantic	Ft. Lauderdale, FL	FA-'09
94	William Joseph	DT	6-5	310	29	7	Miami (FL)	Miami, FL	FA-'08
93	Tommy Kelly	DT	6-6	300	28	6	Mississippi State	Jackson, MS	FA-'04
44	Luke Lawton	RB	6-0	240	28	4	McNeese State	New Iberia, LA	FA-'08
9	Shane Lechler	Р	6-2	225	32	10	Texas A&M	Sealv, TX	D5-'00
69	James Marten	Ť	6-8	310	25	3	Boston College	Indianapolis, IN	W-'08 (DAL)
								Indianapons, in	(DAL)
20	Darren McFadden	RB	6-2	210	21	2	Arkansas	North Little Rock, Al	C D1-'08
79	Paul McQuistan	G	6-6	315	26	3	Weber State	Lebanon, OR	D3-'06
22	Justin Miller	CB	5-10	195	25	5 R	Clemson	Owensboro, KY	W-'08 (NYJ)
89	Nick Miller	WR	5-9	180	22	R	Southern Utah	Mesa, AZ	FA-'09
80	Zach Miller	TE	6-5	255	23	3	Arizona State	Phoenix, AZ	D2-'07
34	Mike Mitchell	S	6-1	220	22	Ř	Ohio	Florence, KY	D2-'09
51	Chris Morris	č	6-4	305	26	4	Michigan State	Temperance, MI	D7-'06
52	Kirk Morrison	LB	6-2	240	27	5		Oakland, CA	D3-'05
							San Diego State		
18	Louis Murphy	WR	6-2	200	22	R	Florida	St. Petersburg, FL	D4-'09
83	Brandon Myers	TE	6-4	250	23	R	lowa	Iowa City, IA	D6-'09
41	Lorenzo Neal	RB	5-11	255	38	17	Fresno State	Lemoore, CA	UFA-'09 (BAL)
48	David Nixon	LB	6-3	225	24	R	BYU	College Station, TX	FA-'09
58	Slade Norris	LB	6-3	245	23	R	Oregon State	Portland, OR	D4-'09
46	Oren O'Neal	RB	5-11	245	25	3	Arkansas State	Stuttgart, AR	D6-'07
40		LB	6-3	250	23				
	Chris O'Neill					R	Boise State	Orinda, CA	FA-'09
85	Samie Parker	WR	5-11	185	28	5	Oregon	Long Beach, CA	FA-'09
72	Erik Pears	T	6-8	305	27	4	Colorado State	Denver, CO	UFA-'09 (DEN)
40	Louis Rankin	RB	6-1	205	24	1	Washington	Stockton, CA	FA-'08
45	Marcel Reece	RB	6-2	240	24	1	Washington	Hesperia, CA	FA-'08
98	Jay Richardson	DE	6-6	280	25	3	Ohio State	Washington .C	D5-'07
26	Stanford Routt	CB	6-1	195	25	5	Houston	Austin, TX	D2-'05
23		RB	5-11	215	22	5	Minnesota	Austin, IX	UFA-'09 (PIT)
	Gary Russell					3 3		Columbus, OH	
2	JaMarcus Russell	QB	6-6	260	23	3	LSU	Mobile, AL	D1-'07
90	Terdell Sands	DT	6-7	335	29	7	Tenn. Chattanooga	Chattanooga, TN	W-'03 (KC)
64	Sampson Satele	С	6-3	300	24	3	Hawaii	Kailua, HI	TR-'09 (MIA)
81	Chaz Schilens	WR	6-4	225	23	2	San Diego State	Mesa, AZ	D7-'08
4	Ricky Schmitt	Р	6-3	210	23	1	Shepherd	Virginia Beach, VA	FA-'08
91	Trevor Scott	DE	6-5	255	24	2	Buffalo	Potsdam, NY	D6-'08
99	Matt Shaughnessy	DE	6-5	270	22	R	Wisconsin	Norwich, CT	D3-'09
14	Arman Shields	WR	6-1	195	23	1	Richmond	Washington, DC	D4-'08
6	Danny Southwick	QB	6-1	210	27	R	Occidental	Provo, UT	FA-'09
86	Tony Stewart	TE	6-5	260	29	9	Penn State	Allentown, PA	UFA-'07 (CIN)
82	Darrell Strong	TE	6-5	265	23	2	Pittsburgh	Plantation, FL	FA-'08
96	Stryker Sulak	DE	6-5	250	23	Ŕ	Missouri	Round Rock, TX	D6-'09
71	John Wade	C	6-5	300	34	12	Marshall	Harrisonburg, VA	UFA-'08 (TB)
84	Javon Walker	WR	6-3	215	30	8	Florida State	Lafayette, LA	FA-'08
16	Andrew Walter	QB	6-6	230	27	5	Arizona State	Grand Junction, CO	D3-'05
61	Gerard Warren	DT	6-4	325	30	9	Florida	Lake City, FL	TR-'07 (DEN)
19	Todd Watkins	WR	6-3	195	26	2	BYU	La Mesa, CA	FA-'08
54	Sam Williams	LB	6-5	260	28	7	Fresno State	Clayton, CA	D3-'03
63	Mark Wilson	T	6-7	320	28	2	California	McArthur, CA	FA-'06
						_			00

2009 RAIDERS NUMERICAL ROSTER

NO	NAME	POS	HT	WT	DOB	EXP	COLLEGE	HOMETOWN
2	JaMarcus Russell	QB	6-6	260	8/9/85	3	LSU	Mobile, AL
3 4	Charlie Frye Ricky Schmitt	QB P	6-4 6-3	220 210	8/28/81 8/17/85	5 1	Akron Shepherd	Willard, OH Virginia Beach, VA
5	Bruce Gradkowski	QB	6-1	220	1/27/83	4	Toledo	Pittsburgh, PA
6	Danny Southwick	QB	6-1	210	9/28/81	R	Occidental	Provo, UT
7	Jeff Garcia	QB	6-1	205	2/24/70	11	San Jose State	Gilroy, CA
9	Shane Lechler	P	6-2	225	8/7/76	10	Texas A&M	Sealy, TX
10	Jonathan Holland	WR	6-1	195	2/18/85	3	Louisiana Tech	Archibald, LA
11 12	Sebastian Janikowski Darrius Heyward-Bey	K WR	6-2 6-2	250 210	3/2/78 2/26/87	10 R	Florida State Maryland	Daytona Beach, FL Owings Mills, MD
14	Arman Shields	WR	6-1	195	7/10/85	1	Richmond	Washington, DC
15	Johnnie Lee Higgins	WR	5-11	185	9/8/83	3	UTEP	Sweeny, TX
16	Andrew Walter	QB	6-6	230	5/11/82	5	Arizona State	Grand Junction, CO
17	Will Franklin	WR	6-0	220	10/13/85	2	Missouri	St. Louis, MO
18	Louis Murphy	WR	6-2	200	5/11/87	R	Florida	St. Petersburg, FL
19 20	Todd Watkins Darren McFadden	WR RB	6-3 6-2	195 210	6/22/83 8/27/87	2	BYU Arkansas	La Mesa, CA North Little Rock, Ak
21	Nnamdi Asomugha	CB	6-2	210	7/6/81	7	California	Los Angeles, CA
22	Justin Miller	CB	5-10	195	2/14/84	5	Clemson	Owensboro, KY
23	Gary Russell	RB	5-11	215	9/8/86	3	Minnesota	Columbus, OH
24	Michael Huff	S	6-1	205	3/6/83	4	Texas	Irving, TX
25	Justin Fargas	RB	6-1	220	1/25/80	7	Southern California	Sherman Oaks, CA
26 27	Stanford Routt Jason Horton	CB CB	6-1 6-0	195 190	7/26/83 2/16/80	5 3	Houston North Carolina A&T	Austin, TX Ahoskie, NC
28	Keith Davis	DB	5-11	205	12/30/78	7	Sam Houston State	Italy, TX
29	Michael Bush	RB	6-1	245	6/16/84	2	Louisville	Louisville, KY
30	Jerome Boyd	S	6-2	225	5/26/86	R	Oregon	Los Angeles, CA
31	Hiram Eugene	S	6-2	200	11/24/80	4	Louisiana Tech	Jeanerette, LA
33	Tyvon Branch	DB	6-0	205	12/11/86	2 R	Connecticut	Cicero, NY
34 35	Mike Mitchell John Bowie	S CB	6-1 5-11	220 190	6/10/87 5/11/84	н 3	Ohio Cincinnati	Florence, KY Columbus, OH
37	Chris Johnson	CB	6-1	200	9/25/79	6	Louisvile	Longview, TX
39	Darrick Brown	DB	6-4	200	2/18/84	2	McNeese State	Tangipahoa, LA
40	Louis Rankin	RB	6-1	205	5/4/85	1	Washington	Stockton, CA
41	Lorenzo Neal	RB	5-11	255	12/27/70	17	Fresno State	Lemoore, CA
42	Chris O'Neill	LB	6-3	250	2/21/86	R	Boise State	Orinda, CA
44 45	Luke Lawton Marcel Reece	RB RB	6-0 6-2	240 240	8/26/80 6/23/85	4 1	McNeese State	New Iberia, LA
46	Oren O'Neal	RB	5-11	245	9/8/83	3	Washington Arkansas State	Hesperia, CA Stuttgart, AR
47	John Paul Foschi	TE	6-3	265	5/19/82	4	Georgia Tech	Mineola, NY
48	David Nixon	LB	6-3	225	3/16/85	R	BYU	College Station, TX
49	Frantz Joseph	LB	6-3	235	6/12/86	R	Florida Atlantic	Ft. Lauderdale, FL
50	Isaiah Ekejiuba	LB	6-4	240	10/5/81	5	Virginia	Somerset, NJ
51 52	Chris Morris Kirk Morrison	C LB	6-4 6-2	305 240	2/22/83 2/19/82	4 5	Michigan State San Diego State	Temperance, MI Oakland, CA
53	Thomas Howard	LB	6-3	240	7/14/83	4	UTEP	Lubbock, TX
54	Sam Williams	LB	6-5	260	7/28/80	7	Fresno State	Clayton, CA
55	Jon Alston	LB	6-0	225	6/4/83	4	Stanford	Shreveport, LA
56	Derrick Burgess	DE	6-2	260	8/12/78	9	Mississippi	Greenbelt, MD
57	Ricky Brown	LB	6-2	235	12/27/83	4	Boston College	Cincinnati, OH
58 59	Slade Norris Jon Condo	LB LS/LB	6-3 6-3	245 250	10/25/85 8/26/81	R 4	Oregon State Maryland	Portland, OR Philipsburg, PA
61	Gerard Warren	DT	6-4	325	7/25/78	9	Florida	Lake City, FL
62	Jonathan Compas	OL	6-3	300	1/9/86	Ř	UC Davis	Carlsbad, CA
63	Mark Wilson	Т	6-7	320	11/11/80	2	California	McArthur, CA
64	Sampson Satele	C	6-3	300	11/29/84	3	Hawaii	Kailua, HI
66	Cooper Carlisle	G	6-5	295	8/11/77	10	Florida	McComb, MS
67 69	Desmond Bryant James Marten	DL T	6-5 6-8	290 310	12/15/85 4/18/84	R 3	Harvard Boston College	Elizabethtown, NC Indianapolis, IN
70	Khalif Barnes	Ť	6-5	325	4/21/82	5	Washington	Spring Valley, CA
71	John Wade	Ċ	6-5	300	1/25/75	12	Marshall	Harrisonburg, VA
72	Erik Pears	Т	6-8	305	6/25/82	4	Colorado State	Denver, CO
73	Ryan Boschetti	DŢ	6-4	310	10/7/81	.6	UCLA	Belmont, CA
74 75	Cornell Green	T T	6-6 6-7	315 300	8/25/76	11 3	Central Florida Florida State	St. Petersburg, FL
76	Mario Henderson Robert Gallery	Ġ	6-7	325	10/29/84 7/26/80	6	lowa	Lehigh Acres, FL Masonville, IA
78	Marcus Johnson	G	6-6	320	12/1/81	5	Mississippi	Greenville, MS
79	Paul McQuistan	Ğ	6-6	315	4/30/83	3	Weber State	Lebanon, OR
80	Zach Miller	TE	6-5	255	12/11/85	3	Arizona State	Phoenix, AZ
81	Chaz Schilens	WR	6-4	225	11/7/85	2	San Diego State	Mesa, AZ
82	Darrell Strong	TE	6-5	265	5/21/86	2 R	Pittsburgh	Plantation, FL
83 84	Brandon Myers Javon Walker	TE WR	6-4 6-3	250 215	9/4/85 10/14/78	8	Iowa Florida State	Iowa City, IA Lafayette, LA
85	Samie Parker	WR	5-11	185	3/25/81	5	Oregon	Long Beach, CA
86	Tony Stewart	TE	6-5	260	8/9/79	9	Penn State	Allentown, PA
87	Shawn Bayes	WR	5-10	180	7/8/87	R	Kent State	Memphis, TN
89	Nick Miller	WR	5-9	180	3/29/87	R	Southern Utah	Mesa, AZ
90	Terdell Sands	DT	6-7	335	10/31/79	7	Tenn. Chattanooga	Chattanooga, TN
91 92	Trevor Scott Derrick Gray	DE DE	6-5 6-4	255 265	8/30/84	2 1	Buffalo Texas Southern	Potsdam, NY Silver Spring, MD
92	Tommy Kelly	DE	6-4 6-6	300	11/11/85 12/27/80	6	Mississippi State	Jackson, MS
94	William Joseph	DT	6-5	310	9/3/79	7	Miami (FL)	Miami, FL
96	Stryker Sulak	DE	6-5	250	6/17/86	R	Missouri	Round Rock, TX
97	Greyson Gunheim	DE	6-5	265	4/8/86	2	Washington	Sebastopol, CA
98	Jay Richardson	DE	6-6	280	1/27/84	3	Ohio State	Washington, DC
99 99	Matt Shaughnessy Greg Ellis	DE DE	6-5 6-6	270 265	9/23/86 8/14/75	R 12	Wisconsin North Carolina	Norwich, CT Wendell, NC
-	2g0	2	3.0	200	5, . 4, 15	12	. torur oaronna	. 10.100., 110

2008 RAIDERS STATISTICS

	RAIDERS	OPPONENTS
FIRST DOWNS		
Rushing		
Passing		
Penalty		
3rd Down: Made/Att./%	61/214/28.5	
4th Down: Made/Att./%		
TOTAL NET YARDS		
Avg. Per Game		
Total Plays		
Avg. Per Play	4.7	
NET YARDS RUSHING		
Avg. Per Game		
Total Rushes		
NET YARDS PASSING		
Avg. Per Game		201.3
Sacked/Yards Lost		32/188
Gross Yards		
Attempts/Completions		471/266
Pct. of Completions		
Had Intercepted		
PUNTS/AVERAGE		74/43.2
NET PUNTING AVG		74/34.2
PENALTIES/YARDS		74/633
FUMBLES/BALL LOST		21/8
Passing		
Returns		
TIME OF POSSESSION		

SCORE BY PERIODS

Period	1	2	3	4	ОТ	Total
RAIDERS	46	54	73	87	3	263
Opponents	81	115	58	134	0	388

SCORING

Player	TD	Ru	Pa	Rt	PAT	FGS	s	TP
Janikowski	0	0	0	0	25/26	24/30	0	97
Higgins	7	0	4	3	0	0	0	42
McFadden	4	4	0	0	0	0	0	24
Bush	3	3	0	0	0	0	0	18
Curry	2	0	2	0	0	0	0	12
Lelie	2	0	2	0	0	0	0	12
J. Miller LG	2	0	0	2	0	0	0	12
J. Miller TM	2	0	0	2	0	0	0	12
Schilens	2	0	2	0	0	0	0	12
Fargas	1	1	0	0	0	0	0	6
Griffith	1	0	1	0	0	0	0	6
Z. Miller	1	0	1	0	0	0	0	6
Russell	1	1	0	0	0	0	0	6
Walker	1	0	1	0	0	0	0	6
Richardson	0	0	0	0	0	0	1	2
G. Wilson	0	0	0	0	0	0	1	2
RAIDERS	27	9	13	5	25/26	24/30	2	263
OPPONENTS	45	23	20	2	43/43	23/31	1	388

2-Point Conversions: RAIDERS 0-1; Opponents 2-2

Safety: RAIDERS 2; Opponents 1

ΔS	181	_

					YDS/						SACK/	
PLAYER	ATTS.	COMP.	YDS.	COMP%	ATT	TD	TD%	INT	INT%	LG	LOST	RTG
Russell	368	198	2423	53.8	6.58	13	3.5	8	2.2	84t	31/210	77.1
Walter	49	22	204	44.9	4.16	0	0.0	3	6.1	28	5/39	31.3
Bush	2	1	8	50.0	4.00	0	0.0	0	0.0	8	0/0	60.4
Tuiasosopo	2	1	4	50.0	2.00	0	0.0	0	0.0	4	2/16	56.3
McFadden	0	0	0	-	-	0	-	0	-	-	1/5	-
RAIDERS	421	222	2639	52.7	6.27	13	3.1	11	2.6	84t	39/270	71.6
Opponents	471	266	3408	56.5	7.24	20	4.2	16	3.4	72	32/188	79.3

RECEIVING											
PLAYER	NO.	YDS.	AVG.	LG	TD						
Z. Miller	56	778	13.9	63t	1						
McFadden	29	285	9.8	27	0						
Higgins	22	366	16.6	84t	4						
Curry	19	181	9.5	16	2						
Bush	19	162	8.5	25	0						
Schilens	15	226	15.1	60	2						
Walker	15	196	13.1	29	1						
Lelie	11	197	17.9	51	2						
Stewart	11	81	7.4	17	0						
Fargas	10	52	5.2	12	0						
Griffith	9	85	9.4	24	1						
Lawton	6	30	5.0	12	0						
RAIDERS	222	2639	11.9	84t	13						
OPPONENTS	266	3408	12.8	72	20						

RUSHING										
PLAYER	NO.	YDS.	AVG.	LG	TD					
Fargas	218	853	3.9	42	1					
McFadden	113	499	4.4	50	4					
Bush	95	421	4.4	67t	3					
Russell	17	127	7.5	24	1					
Higgins	3	34	11.3	18	0					
Alston	1	22	22.0	22	0					
Walter	5	19	3.8	13	0					
Tuiasosopo	2	11	5.5	11	0					
Griffith	2	2	1.0	2	0					
Curry	1	1	1.0	1	0					
Lechler	1	0	0.0	0	0					
Schilens	1	-2	-2.0	-2	0					
RAIDERS	459	1987	4.3	67t	9					
OPPONENTS	542	2555	4.7	69t	23					

PUNT RETURNS									
NO.	FC	YDS.	AVG.	LG	TD				
44	12	570	13.0	93t	3				
44	12	570	13.0	93t	3				
43	11	425	9.9	55	0				
	NO. 44 44	NO. FC 44 12 44 12	NO. FC YDS. 44 12 570 44 12 570	44 12 570 13.0 44 12 570 13.0	NO. FC YDS. AVG. LG 44 12 570 13.0 93t 44 12 570 13.0 93t				

PUNTING								
PLAYER	NO	YDS.	ΔVG	NFT	TR	IN 20	IGF	RI K
Lechler	90	4391	48.8	41.2	13	33	70	0
RAIDERS	90	4391	48.8	41.2	13	33	70	0
Opponents	73	3199	43.2	34.2	5	23	73	1

	KICKOF	FF RETUR	RNS		
PLAYER	NO.	YDS.	AVG.	LG	TD
Higgins	36	842	23.4	69	0
J. Miller LG	33	816	24.7	92t	2
J. Miller TM	32	794	24.8	92t	2
Branch	6	89	14.8	20	0
Lawton	2	29	14.5	14	0
Bush	1	14	14.0	14	0
Gunheim	1	9	9.0	9	0
RAIDERS	78	1777	22.8	92t	2
Opponents	44	1074	24.4	95t	1

INTERCEPTIONS					
PLAYER	NO.	YDS.	AVG.	LG	TD
Johnson	3	68	22.7	44	0
De. Hall TM	3	31	10.3	21	0
Baker	3	8	2.7	8	0
G. Wilson	2	5	2.5	5	0
Branch	1	36	36.0	36	0
Asomugha	1	0	0.0	0	0
Morrison	1	0	0.0	0	0
Williams	1	0	0.0	0	0
Howard	1	-3	-3.0	-3	0
RAIDERS	16	145	9.1	44	0

	SACKS	;
PLAYER	NO.	YDS.
Edwards	5.0	25
Scott	5.0	21
Kelly	4.5	26
Warren	4.0	33
Burgess	3.5	22.5
Richardson	3.0	24
Sands	2.0	16
G. Wilson	1.5	3
Gunheim	1.0	2
Howard	1.0	8
Morrison	1.0	1
De. Hall TM	0.5	0.5
RAIDERS	32.0	188
Opponents	39.0	270

2008 Single Game Bests

INDIVIDUAL

YARDS RUSHING

177 Michael Bush

12-28 at Tampa Bay **RUSHING ATTEMPTS**

28 Justin Fargas 10-19 vs. N.Y. Jets

LONGEST RUN

67 Michael Bush 12-28 at Tampa Bay

RUSHING TOUCHDOWNS

- 2 Darren McFadden 11-23 at Denver
- Michael Bush

12-28 at Tampa Bay YARDS PASSING

277 JaMarcus Russell 9-28 vs. San Diego

PASS ATTEMPTS

37 JaMarcus Russell 9-28 vs. San Diego

PASS COMPLETIONS

22 JaMarcus Russell 9-28 vs. San Diego

LONGEST COMPLETION

84 Russell to Higgins 9-21 at Buffalo

TOUCHDOWN PASSES

2 JaMarcus Russell 9-8 vs. Denver 12-14 vs. New England 12-21 vs. Houston 12-28 at Tampa Bay

OFFENSE

TOTAL FIRST DOWNS

19 10-19 vs. N.Y. Jets 12-14 vs. New England

FIRST DOWNS RUSHING

14 9-14 at Kansas City FIRST DOWNS PASSING

12 12-14 vs. New England 12-21 vs. Houston

FIRST DOWNS BY PENALTY

9 9-28 vs. San Diego 12-28 at Tampa Bay

TOTAL NET YARDS

362 12-21 vs. Houston OFFENSIVE PLAYS

75 11-9 vs. Carolina

AVERAGE PER PLAY

6 11-23 at Denver 12-21 vs. Houston

YARDS RUSHING

300 9-14 at Kansas City **RUSHING ATTEMPTS**

47 9-14 at Kansas City

AVERAGE PER RUSH

6.4 9-14 at Kansas City TOUCHDOWNS RUSHING

2 9-14 at Kansas City

11-23 at Denver 12-28 at Tampa Bay

NET YARDS PASSING

251 9-28 vs. San Diego

RECEPTIONS

7 Michael Bush

9-28 vs. San Diego RECEPTION YARDS

92 Ashley Lelie

11-23 at Denver

LONGEST RECEPTION 84 Johnnie Lee Higgins

9-21 at Buffalo

TOUCHDOWN RECEPTIONS

1 13 times

TOTAL YDS. FROM SCRIMMAGE

183 Michael Bush

12-28 at Tampa Bay MOST FGS ATTEMPTED

4 Sebastian Janikowski 9-28 vs. San Diego 10-19 vs. N.Y. Jets

MOST FGS MADE

3 Sebastian Janikowski 9-14 at Kansas City 9-21 at Buffalo 9-28 vs. San Diego 10-19 vs. N.Y. Jets

LONGEST FG ATTEMPTED

76 Sebastian Janikowski 9-28 vs. San Diego

LONGEST FG MADE

57 Sebastian Janikowski 10-19 vs. N.Y. Jets

MOST PLINTS

11 Shane Lechler 11-9 vs. Carolina

PUNTING AVERAGE

Shane Lechler 11-23 at Denver

LONGEST PUNT

70 Shane Lechler 9-28 vs. San Diego LONGEST PUNT RETURN

93 Johnnie Lee Higgins

11-16 at Miami

LONGEST KICKOFF RETURN

92 Justin Miller

12-4 at San Diego

SACKS

2 Terdell Sands

9-28 vs. San Diego

2 Trevor Scott

10-19 vs. N.Y. Jets 12-14 vs. New England

2 Derrick Burgess

12-21 vs. Houston

INTERCEPTIONS

2 Rashad Baker 11-9 vs. Carolina

LONGEST INT. RETURN

44 Chris Johnson 11-30 vs. Kansas City

PASS ATTEMPTS

TEΔM

37 9-28 vs. San Diego

PASS COMPLETIONS 22 9-28 vs. San Diego

AVERAGE PER COMPLETION

22.0 9-28 vs. San Diego

COMPLETION PERCENTAGE

92% 11-23 at Denver

TOUCHDOWNS PASSING

2 9-8 vs. Denver 12-14 vs. New England 12-21 vs. Houston

12-28 at Tampa Bay

MOST POINTS SCORED

31 11-23 at Denver 12-28 at Tampa Bay

TIME OF POSSESSION

37:02 11-9 vs. Carolina 3RD DN CONVERSIONS

8 11-23 at Denver

DEFENSE

LEAST FIRST DOWNS ALLOWED

10 11-9 vs. Carolina LEAST TOTAL YARDS ALLOWED

190 9-14 at Kansas City LEAST FIRST DOWNS ALLOWED RUSH

3 9-14 at Kansas City

LEAST YARDS ALLOWED RUSHING

55 9-14 at Kansas City

LOWEST RUSHING AVG. ALLOWED

2.9 9-14 at Kansas City

LEAST FIRST DOWNS ALLOWED PASS

4 11-9 ve Carolina LEAST NET YARDS ALLOWED PASSING

57 11-9 vs. Carolina

LOWEST COMPLETION % ALLOWED

26 11-9 vs. Carolina

LOWEST 3RD DN CONVERSION ALLOWED

2 11-23 at Denver MOST SACKS

5 9-14 at Kansas City

MOST INTERCEPTIONS

4 11-9 vs. Carolina

MOST FUMBLES RECOVERED

2 9-21 at Buffalo

LEAST TIME OF POSS. ALLOWED

22:58 11-9 vs. Carolina

LEAST POINTS ALLOWED

8 9-14 at Kansas City

LEAST TD ALLOWED RUSHING

0 9-14 at Kansas City

TOUCHDOWNS PASSING

0 10-19 vs. N.Y. Jets

11-16 at Miami

11-23 at Denver

11-30 vs. Kansas City

LAST TIME BY, AGAINST RAIDERS

LAST TIME BY RAIDERS

	:
100 YARDS RUSHING	
Michael Bush	177 yards
100 YARDS RECEIVING	
Ronald Curry	120 yards
300 YARDS PASSING	
Daunte Culpepper	344 yards
AT LEAST FOUR TOUCHDOWNS SCORED	
Harvey Williams	4 touchdowns
AT LEAST FIVE FIELD GOALS	
Sebastian Janikowski	5 field goals1-18-07 at Minnesota
THREE PASSES INTERCEPTED	
Rod Woodson	3 interceptions
KICKOFF RETURN FOR TOUCHDOWN	
Justin Miller	91 yards
PUNT RETURN FOR TOUCHDOWN	
Johnnie Lee Higgins	80 yards
INTERCEPTION RETURN FOR TOUCHDOWN	
Thomas Howard	66 yards
FUMBLE RETURN FOR TOUCHDOWN	
Kirk Morrison	35 yards
SAFETY	
Jay Richardson	Sack in end zone
BLOCKED PUNT	
Isaiah Ekejiuba	11-2-08 vs. Atlanta
BLOCKED FIELD GOAL	
Isaiah Ekejiuba	9-28-08 vs. San Diego

LAST TIME AGAINST RAIDERS

100 YARDS RUSHING	
Sammy Morris	117 yards
100 YARDS RECEIVING	
Owen Daniels	111 yards
300 YARDS PASSING	
Drew Brees	320 yards
FOUR TOUCHDOWNS SCORED	
LaDanian Tomlinson	4 touchdowns
FOUR FIELD GOALS	
Mike Nugent	4 field goals12-11-05 at New York Jets
THREE PASSES INTERCEPTED	
Dwayne Harper	3 interceptions
KICKOFF RETURN FOR TOUCHDOWN	
Ellis Hobbs	95 yards
PUNT RETURN FOR TOUCHDOWN	
T.J. Rushing	90 yards12-16-07 vs Indianapolis
INTERCEPTION RETURN FOR TOUCHDOWN	
Clinton Hart	70 yards
FUMBLE RETURN FOR TOUCHDOWN	
Maurice Leggett	67 yards
SAFETY	
Jameel McClain	Tackle in end zone 10-26-08 at Baltimore
BLOCKED PUNT	
Manny Lawson	
BLOCKED FIELD GOAL	
Shaun Rogers	9-9-07 vs. Detroit

Raiders Team Records

Due to player strikes, the 1982 season was reduced to nine games and the 1987 season was reduced to 15 games.

SEASON

MOST POINTS SCORED

479 (2000)

FEWEST POINTS SCORED

168 (2006) MOST POINTS ALLOWED

458 (1961)

FEWEST POINTS ALLOWED

175 (1973)

MOST SHUTOUTS

2 (1975)

MOST SHUTOUTS AGAINST

3 (1981, 2006)

MOST PLAYS

1,101 (1983)

MOST TOTAL YARDS

6,237 (2002)

MOST FIRST DOWNS

366 (2002)

MOST TOUCHDOWNS

58 (1967, 2000)

MOST EXTRA POINTS

58 (1967)

MOST FIELD GOALS

35 (1993)

MOST TDS, RUSHING

28 (1975) MOST RUSHING ATTEMPTS

681 (1977)

MOST YARDS RUSHING

2,627 (1977)

BEST AVERAGE RUSHING 4.8 (1996, 2000)

MOST 1ST DOWNS, RUSHING

159 (1975)

MOST PASSES ATTEMPTED 619 (2002)

MOST PASSES COMPLETED

418 (2002)

MOST YARDS PASSING

4,689 (2002)

MOST OPP. YDS. LOST ON SACKS 666 (1967)

BEST PASSING PERCENTAGE

67.6 (2002)

MOST PASSES HAD INT.

33 (1964)

MOST TDS, PASSING

36 (1969)

MOST FIRST DOWNS, PASSING

226 (2002)

MOST PASSES INTERCEPTED

35 (1963, 1975, 1980)

MOST YARDS, INTERCEPTIONS

501 (1980)

MOST SACKS

67 (1967)

MOST PUNT RETURNS

71 (1985)

MOST YARDS, PUNT RETURNS

792 (1985)

MOST KICKOFF RETURNS

83 (2004)

MOST YARDS. KICKOFF RETURNS

1,832 (2005) MOST TDS, RETURNS

8 (1968)

MOST FUMBLES

46 (1983)

MOST FUMBLES LOST

25 (1983)

FEWEST FUMBLES LOST

9 (2002, 2005)

MOST PENALTIES

156 (1994, 1996) MOST YARDS PENALIZED

1,274 (1969)

MOST FIRST DOWNS, PENALTY

36 (1996)

MOST PUNTS

98 (1981, 1998)

HIGHEST PUNTING AVERAGE

49.1 (2007)

MOST SAFETIES, SEASON

3 (1981) LOWEST AVG. ALLOWED ON KOR

15.8 (1977)

FEWEST SACKS ALLOWED 27 (2001)

GAME

MOST POINTS SCORED

52 vs. Houston (12-22-63)

vs. Carolina (12-24-00)

vs. Tennessee (9-29-02)

MOST POINTS, OPPONENT

55 at Houston (9-6-61) 55 vs. San Diego (11-22-81)

MOST TOUCHDOWNS

7 vs. N.Y. Jets (10-20-63)

vs. Houston (12-22-63)

vs.Tampa Bay (11-28-76)

vs. Carolina (12-24-00)

vs. Tennessee (9-29-02)

MOST FIELD GOALS

5 vs Denver (12-11-94)

at San Diego (10-29-00) at Chicago (10-5-03)

MOST PLAYS

97 vs. Atlanta (11-20-75)

MOST TOTAL YARDS

637 vs. Denver (10-25-64)

MOST RUSHING ATTEMPTS 64 vs. Buffalo (11-28-77)

MOST YARDS RUSHING

356 at Seattle (11-30-87) MOST FIRST DOWNS PASSING

21 at Pittsburgh (9-15-02)

MOST PASSES INTERCEPTED

6 at Houston (9-7-73)

vs. L.A. (10-29-72)

151 at Miami (12-2-84)

MOST FIRST DOWNS

34 vs.New Orleans (11-9-75)

MOST FIRST DOWNS, PENALTY

8 at San Francisco (10-8-00)

MOST PENALTIES

20 at Denver (12-15-96)

MOST YARDS, RUSHING, OPP.

296 at New England (10-3-76) MOST TOUCHDOWNS, RUSHING

5 at Indianapolis (9-10-00)

MOST FIRST DOWNS, RUSHING

21 at Green Bay (9-17-78)

BEST RUSHING AVERAGE 8.1 vs. Cleveland (10-1-06)

MOST PASSING ATTEMPTS

65 at Pittsburgh (9-15-02)

MOST PASSING ATTEMPTS, OPP.

63 vs. Washington (10-29-89)

MOST PASS COMPLETIONS

43 at Pittsburgh (9-15-02)

MOST PASSING YARDS

469 vs. Kansas City (11-3-68) MOST TOUCHDOWNS PASSING

6 vs. Houston (12-22-63)

vs. Buffalo (10-19-69)

FEWEST RUSHING ATTEMPTS 7 vs. Buffalo (10-5-63)

MOST YARDS PENALIZED

186 at San Diego (11-15-87)

MOST PUNTS

16 vs. San Diego (10-11-98)

MOST YARDS PUNTING

709 vs. San Diego (10-11-98) BEST PUNTING AVERAGE

57.6 at Denver (9-6-81)

BEST PASSING PERCENTAGE

89.5 at Denver (11-11-02)

MOST PASSES HAD INTERCEPTED

7 vs. Denver (10-16-77)

FEWEST YARDS RUSHING, OPP.

10 vs. N.Y. Jets (12-10-00)

MOST YARDS PASSING, OPP.

504 vs. Kansas City (11-5-00)

FEWEST YARDS PASSING, OPP. -5 vs Houston (12-3-06)

MOST TOTAL YARDS, OPPONENT

593 at San Diego (11-10-85)

FEWEST TOTAL YARDS, OPPONENT

5 vs. Denver (9-10-67) TOUCHDOWNS PASSING, OPP.

6 vs. San Diego (11-22-85) TOUCHDOWNS RUSHING, OPP.

5 vs. San Diego (11-27-60) MOST SACKS

11 at Buffalo (10-15-67)

at Denver (11-5-67) MOST SAFETIES

2 vs. San Diego (10-26-75)

MOST YARDS PUNT RETURNS 225 vs. Buffalo (9-15-68)

MOST YARDS, INTERCEPTIONS

MISCELLANEOUS

MOST CONSECUTIVE TIMES, FIRST PLACE FINISH

5 (1972-76)

MOST CONSECUTIVE GAMES WON

(Including Postseason Games)

17 (1976-77)

MOST GAMES WON, ONE SEASON

(Including Postseason Games)

16 (1976)

15 (1980)

15 (1983)

MOST GAMES WON, SEASON

13 (1967)

13 (1976)

MOST CONSECUTIVE GAMES WON, ONE SEASON

(Including Postseason Games)

13 (1976)

MOST CONSECUTIVE HOME GAMES WON

18 (1968-70)

MOST CONSECUTIVE ROAD GAMES WON

9 (1967-68)

9 (1974-75) 9 (1976-77)

MOST SEASONS LEADING LEAGUE IN SCORING

5 (1967-69, 1974, 1977)

MOST CONSECUTIVE SEASONS LEADING LEAGUE IN SCORING

3 (1967-69)

MOST POINTS OVERCOME TO WIN GAME

24 (Raiders vs. Chargers, 11-22-82, trailed 0-24, won 28-24)

24 (Raiders at Denver, 9-26-88, trailed 0-24, won 30-27 in OT)

MOST POINTS SINGLE QUARTER

31 (4th quarter - vs. Denver, 12-17-60) (4th quarter — vs. San Diego, 12-8-63)

MOST CONSECUTIVE GAMES SCORING

217 (1966-81)

MOST CONSECUTIVE GAMES SCORING. **TOUCHDOWNS**

97 (1966-73)

RAIDERS LEAGUE RECORDS

		(1960-2008)		
				Winning
	Won	Lost	Tied	Pct.
HOME	226	141	3	.616
AWAY	179	183	8	.494
Totals	405	324	11	.556

ORIGINAL AFL TEAM WIN-LOSS RECORDS

				W	/inning
Rank	Team	Won	Lost	Tied	Pct.
1.	OAKLAND RAIDERS	405 ×	324	11	.556
2.	Denver Broncos	386	344	10	.529
3.	Kansas City Chiefs	381	*347	12	.523
4.	New England Patriots	377	354	9	.516
5.	San Diego Chargers	362	367	11	.497
6.	Tennessee Titans	363	371	6	.495
7.	Buffalo Bills	348	384	8	.475
8.	New York Jets	331	401	8	.452

RAIDERS INDIVIDUAL RECORDS

SERVICE

SEASONS ACTIVE

- 16 Tim Brown (1988-03)
- 15 Jim Otto (1960-74)
- 15 Art Shell (1968-82)
- 15 Gene Upshaw (1967-81)
- 14 Fred Biletnikoff (1965-78)
- Cliff Branch (1972-85)
- 14 Dave Dalby (1972-85)
- 14 Ray Guy (1973-86)

GAMES CAREER

- 240 Tim Brown (1988-03)
- 217 Gene Upshaw (1967-81)
- 210 Jim Otto (1960-74)
- 207 Art Shell (1968-81) 207 Ray Guy (1973-86)
- 206 Steve Wisniewski (1989-01)
- 205 Dave Dalby (1972-85)

CONSECUTIVE SEASONS, ACTIVE

- 16 Tim Brown (1988-03)
- 15 Jim Otto (1960-74)
- Art Shell (1968-82) 15
- 15 Gene Upshaw (1967-81)
- Fred Biletnikoff (1965-78)
- Cliff Branch (1972-85)
- Dave Dalby (1972-85)
- Ray Guy (1973-86)

CONSECUTIVE GAMES, CAREER

- 210 Jim Otto (1960-74)
- 207 Gene Upshaw (1967-81)
- 207 Ray Guy (1973-86)
- 205 Dave Dalby (1972-85) CONSECUTIVE STARTS, CAREER

210 Jim Otto (1960-74)

207 Gene Upshaw (1967-81)

SCORING CAREER

MOST POINTS

- 905 S. Janikowski (2000-08)
- 296 PAT 203 FG
- 863 George Blanda (1967-75) 395 PAT, 156 FG
- 817 Chris Bahr (1980-88) 331 PAT. 162 FG

MOST TOUCHDOWNS

- 104 Tim Brown (1988-03) Marcus Allen (1982-92)
- MOST EXTRA POINTS
 - George Blanda (1967-75)

331 Chris Bahr (1980-88)

MOST CONSECUTIVE EXTRA POINTS

201 George Blanda (1967-71)

MOST FIELD GOALS

- S. Janikowski (2000-08)
 - 162 Chris Bahr (1980-88)
 - 156 George Blanda (1967-75)

MOST FIELD GOAL ATTEMPTS

- 263 S. Janikowski (2000-08)
- 249 George Blanda (1967-75)
- 2/10 Chris Bahr (1980-88)

SEASON

MOST POINTS

- 132 Jeff Jaeger (1993)
- S. Janikowski (2002)

MOST TOUCHDOWNS

- 18 Marcus Allen (1984)
- Art Powell (1963) 16
- Pete Banaszak (1975)

MOST EXTRA POINTS

- 56 George Blanda (1967)
- George Blanda (1968)

MOST FIELD GOALS

- 35 Jeff Jaeger (1993)
- 29 Jeff Jaeger (1991)
- 26 S. Janikowski (2002)

MOST FIELD GOAL ATTEMPTS

- Jeff Jaeger (1993)
- 37 George Blanda (1969)
- 37 Chris Bahr (1980)

GAME

MOST POINTS

- Art Powell
- (12-22-63 vs. Houston)
- Marcus Allen 24
- (9-24-84 vs. San Diego) 24 Harvey Williams
- (11-4-97 at San Diego)

MOST TOUCHDOWNS

- Art Powell
- (12-22-63 vs. Houston)
- Marcus Allen
- (9-24-84 vs. San Diego) Harvey Williams
- (11-4-97 at San Diego)

MOST EXTRA POINTS Mike Mercer

- (10-22-63 vs. New York)
- Mike Mercer
- (12-22-63 vs. Houston)
- Errol Mann (11-28-76 vs. Tampa Bay)
- Sebastian Janikowski
- (10-24-00 vs. Carolina)
- Sebastian Janikowski (9-29-02 vs. Tennessee)
- MOST FIELD GOALS
 - Jeff Jaeger
 - (12-11-94 vs. Denver) Sebastian Janikowski
 - (10-29-00 at San Diego)
 - Sebastian Janikowski
 - (10-5-03 at Chicago) Sebastian Janikowski
 - (11-18-07 at Minnesota)
 - Mike Mercer
 - (11-7-65 at Houston) George Blanda
 - (12-10-67 at Houston)
 - George Blanda
 - (12-8-68 vs. Denver)
 - George Blanda
 - (9-23-73 vs. Miami)
 - Errol Mann
 - (10-9-77 at Cleveland)
 - Frrol Mann
 - (10-1-78 at Chicago)
 - Jim Breech
 - (12-9-79 vs. Cleveland)
 - Chris Bahr (10-26-80 vs. Seattle)

- Chris Bahr
- (10-6-85 vs. Kansas City)
- Chris Bahr
 - (10-23-83 at Dallas)
- Jeff Jaeger (11-12-89 at San Diego)
 - Jeff Jaeger
- (9-29-91 vs. San Francisco)

4

- Jeff Jaeger (1-2-94 vs. Denver) Cole Ford
- (12-22-94 vs. Denver)
- Sebastian Janikowski
- (10-24-04 vs. New Orleans) Sebastian Janikowski
- (10-2-05 vs. Dallas)

LONGEST FIELD GOAL MADE

- Sebastian Janikowski (10-19-08 vs. N.Y. Jets)
- 56 Sebastian Janikowski
 - (9-14-08 at Kansas City)
- Sebastian Janikowski (11-2-03 at Detroit)
- 55 Sebastian Janikowski (11-12-06 at Denver)
- George Fleming
- (10-2-61 vs. Denver)
- Jeff Jaeger
- (10-4-92 vs. N.Y. Giants)
- Sebastian Janikowski (10-29-00 at San Diego)
- Sebastian Janikowski
 - (10-28-07 at Tennessee) (11-25-07 at Kansas City)

LONGEST FIELD GOAL ATTEMPTED

- Sebastian Janikowski (9-28-08 vs. San Diego) Sebastian Janikowski
- (11-4-07 vs. Houston)
- 63 Chris Bahr (11-16-86 vs. Cleveland)
 - Sebastian Janikowski (12-4-05 at San Diego)

PASSING

CARFER

MOST PASSES ATTEMPTED

- 2,481 Ken Stabler (1970-79)
- 2.448 Rich Gannon (1999-04)
- 2 248 Darvle Lamonica (1967-74)
- MOST TOUCHDOWN PASSES
 - 150 Ken Stabler (1970-79)
 - 148 Darvle Lamonica (1967-74)

114 Rich Gannon (1999-04) MOST PASSES COMPLETED

- 1.533 Rich Gannon (1999-04)
- 1.486 Ken Stabler (1970-79)
- 1,138 Darvle Lamonica (1967-74) MOST YARDS GAINED PASSING
- 19.078 Ken Stabler (1970-79)
- 17.585 Rich Gannon (1999-04)

16.655 Daryle Lamonica (1967-74) MOST INTERCEPTIONS

- 143 Ken Stabler (1970-79)
- 115 Daryle Lamonica (1967-74)
- Marc Wilson (1980-87)

BEST PERCENTAGE (200 + ATTS.)

61.5 Rich Gannon (1999-04) 59.9 Ken Stabler (1970-79)

MOST CONSECUTIVE YEARS, 300 OR MORE YARDS PASSING

Rich Gannon (1999-04)

SEASON

MOST PASSES ATTEMPTED

Rich Gannon (2002) 618 565 Kerry Collins (2005) Rich Gannon (2001) 549

MOST PASSES COMPLETED

Rich Gannon (2002) 418 361 Rich Gannon (2001) 304 Rich Gannon (1999)

MOST YARDS PASSING

Rich Gannon (2002) 4.689 Jeff George (1997) 3.917 Rich Gannon (1999) 3 840

MOST TOUCHDOWN PASSES

34 Daryle Lamonica (1969) 30 Daryle Lamonica (1967)

29 Jeff George (1997) MOST INTERCEPTIONS

Ken Stabler (1978) 30 Ken Stabler (1979)

BEST PERCENTAGE

Rich Gannon (2002) 67.6 66.7 Ken Stabler (1976) 65.8 Rich Gannon (2001)

GAME

MOST PASSES ATTEMPTED

64 Rich Gannon (9-15-02 at Pittsburgh) 59 Todd Marinovich

(9-20-92 vs. Cleveland)

MOST COMPLETIONS

35

Rich Gannon (9-15-02 at Pittsburgh)

Rich Gannon (12-30-01 at Denver)

34 Jim Plunkett

(9-12-85 at Kansas City) MOST YARDS GAINED PASSING

424 Jeff Hostetler

(10-18-93 vs. San Diego) 419 Cotton Davidson

(10-25-64 vs. Denver)

MOST TOUCHDOWN PASSES

Tom Flores (12-22-63 vs. Houston) Daryle Lamonica

(10-19-69 vs. Buffalo)

MOST CONSECUTIVE GAMES, TD PASS

Daryle Lamonica (1968-70)

MOST INTERCEPTIONS

Ken Stabler (10-16-77 vs. Denver) Cotton Davidson

(11-1-64 at San Diego)

BEST COMPLETION PCT.

Ken Stabler (11-12) 91 7 (12-21-75 vs. Kansas Citv)

90.9 Ken Stabler (10-11) (12-17-72 vs. Chicago)

90.9 JaMarcus Russell (10-11) (11-23-08 at Denver)

LONGEST PASS PLAY

Jim Plunkett to Cliff Branch. 99 TD (10-2-83 at Washington) 94 George Blanda to Warren Wells, TD (11-10-68 at Denver)

RUSHING CAREER

MOST RUSHING ATTEMPTS

2.090 Marcus Allen (1982-92) 1.475 Mark van Eeghen (1974-81)

1.133 Clem Daniels (1961-67)

MOST YARDS BUSHING

Marcus Allen (1982-92) 8 545 5 907 Mark van Eeghen (1974-81)

Clem Daniels (1961-67) 5 103

MOST TOUCHDOWNS RUSHING

70 Marcus Allen (1982-92) 47

Pete Banaszak (1966-78) Mark van Eeghen (1974-81)

BEST AVG. PER RUSH (150+ ATTS)

Bo Jackson (1987-90) 54

Rich Gannon (1999-04)

49 Napoleon Kaufman (1995-00)

MOST CONSECUTIVE GAMES. 100 OR MORE YARDS RUSHING

Marcus Allen (1985-86)

SEASON

MOST RUSHING ATTEMPTS

380 Marcus Allen (1985) 324

Mark van Eeghen (1977)

282 Harvey Williams (1994) MOST YARDS RUSHING

1.759

Marcus Allen (1985) Napoleon Kaufman (1997) 1,294 1,273 Mark van Eeghen (1977)

MOST TOUCHDOWNS RUSHING

16 Pete Banaszak (1975)

Marcus Allen (1984) 13 Marcus Allen (1990) 12

BEST AVERAGE PER RUSH

Bo Jackson (1987) 6.8

Charlie Smith (1968) 6.0

5.9 Clarence Davis (1971)

Rich Gannon (2000) 5.9

GAME

MOST RUSHING ATTEMPTS

Mark van Eeghen 36 (10-23-77 at N.Y. Jets)

33 Marcus Allen

(9-13-87 at Green Bay)

Justin Fargas (12-2-07 vs. Denver)

MOST TOUCHDOWNS RUSHING

3 Tony Teresa (11-4-60 vs. Boston)

Pete Banaszak

(11-23-75 at Washington) (12-21-75 vs. Kansas City)

Mark van Eeghen

(10-14-79 vs. Atlanta) 3 Booker Russell

(10-25-79 vs. San Diego)

3 Marcus Allen (12-18-82 vs. L .A. Rams) (9-24-84 vs. San Diego) (12-2-84 at Miami)

(10-28-85 vs. San Diego) Rich Gannon

(9-10-00 at Indianapolis) 3 LaMont Jordan

(10-23-05 vs. Buffalo) 3

Daunte Culpepper (9-30-07 at Miami)

MOST YARDS RUSHING

227 Napoleon Kaufman (10-19-97 vs. Denver)

221 Bo Jackson

(11-30-87 at Seattle)

200

Clem Daniels (10-20-63 vs. New York)

BEST AVERAGE PER RUSH 15.3

Napoleon Kaufman (12-19-99 vs. Tampa Bay)

14.6 Bo Jackson

(12-16-90 vs. Cincinnati) LONGEST RUN FROM SCRIMMAGE

92 Bo Jackson

(11-5-89 vs. Cincinnati)

91 Bo Jackson

(11-30-87 at Seattle)

89 Kenny King

(11-12-80 vs. San Diego)

RECEIVING

CAREER

MOST PASS RECEPTIONS

1,070 Tim Brown (1988-03)

589 Fred Biletnikoff (1965-78) Cliff Branch (1972-85) 501

MOST YARDS GAINED

14,734 Tim Brown (1988-03)

8 974 Fred Biletnikoff (1965-78)

8 685 Cliff Branch (1972-85)

MOST TOUCHDOWN RECEPTIONS qq

Tim Brown (1988-03) 76 Fred Biletnikoff (1965-78)

67 Cliff Branch (1972-85)

BEST AVG. GAIN PER CATCH (40+recs.)

23.7 Jessie Hester (1985-87)

23.3 Warren Wells (1967-70)

20.7 James Lofton (1987-88)

MOST CONSECUTIVE GAMES. 100 OR MORE YARDS RECEIVING

Art Powell (1963, 64) Art Powell (1964) 3

Cliff Branch (1974) 3

Cliff Branch (1976) 3

Tim Brown (1999)

SEASON

MOST PASS RECEPTIONS

104 Tim Brown (1997)

95 Todd Christensen (1986)

92 Todd Christensen (1983)

Jerry Rice (2002) 92

Tim Brown (2001) 91

91 Charlie Garner (2002)

MOST YARDS GAINED

1.408 Tim Brown (1997) 1,361 Art Powell (1964)

1,344 Tim Brown (1999)

1.342 Tim Brown (1995)

MOST TOUCHDOWN RECEPTIONS

Art Powell (1963)

Warren Wells (1969) 14

BEST AVG. PER CATCH (16+ RECS.)

26.8 Warren Wells (1969)

26.0 Mervyn Fernandez (1988)

GAME

MOST PASS RECEPTIONS

- Tim Brown
- (12-21-97 vs. Jacksonville)
- 12 Tim Brown
 - (11-19-95 vs. Dallas)
- 12 Dave Casper
- (10-3-76 at New England) 11 Art Powell
- (10-8-65 at Boston) 11 Todd Christensen
 - (10-16-86 vs. Kansas City)
 - (11-2-86 vs. Denver) (11-20-86 at San Diego)
 - Tim Brown

 - (1-2-94 vs. Denver) (9-22-96 vs. San Diego)
 - (9-8-97 vs. Kansas City)
 - (10-24-99 vs. N.Y. Jets)
- 11 Jerry Rice

11

- (9-15-02 at Pittsburgh)
- Ronald Curry
 - (12-23-06 vs. Kansas City)

MOST YARDS GAINED

- 247 Art Powell
 - (12-22-63 vs. Houston)
- 206 Art Powell
 - (10-8-65 at Boston)

MOST TOUCHDOWN RECEPTIONS

- Art Powell
 - (12-2-63 vs. Houston) Art Powell
- 3 (12-8-63 vs. San Diego)
- 3 Fred Biletnikoff
- (11-10-68 at Denver) Warren Wells
 - (12-7-69 vs. Cincinnati)
- (10-11-70 vs. Denver) Raymond Chester
- (10-25-70 vs. Pittsburgh)
- Cliff Branch 3 (11-30-75 vs. Atlanta)
- Bob Chandler 3
- (10-26-80 vs. Seattle) Todd Christensen (11-16-83 at Seattle)
- (12-1-83 at San Diego) (10-26-86 at Houston)
- Tim Brown (8-31-97 at Tennessee)

BEST AVERAGE GAIN PER CATCH (3+RECS.)

- 57.3 Clem Daniels (3 for 172) (9-15-63 vs. Buffalo)
- 48.3 Jessie Hester (4 for 193) (11-30-86 vs. Philadelphia)

PUNT RETURNS

CAREER

MOST PUNT RETURNS

- 320 Tim Brown (1988-03)
- 168 Neal Colzie (1975-78) 148
- George Atkinson (1968-77) **BEST AVG. PER RETURN**

(20+ RETS.)

- Claude Gibson (1963-65) 12.6 11.9 Ron Smith (1974)

MOST RETURN YARDS

Tim Brown (1988-03) 3.272 1.747 Neal Colzie (1975-78)

MOST TOUCHDOWNS

- 3 Claude Gibson (1963-65)
- George Atkinson (1968-71) 3
- Tim Brown (1988-03)

- Phillip Buchanon (2002-03) 3
- Johnnie Lee Higgins (2007-08)

SEASON

MOST PUNT RETURNS

- 62 Fulton Walker (1985)
- 58 Greg Pruitt (1983)

MOST RETURN YARDS

- 692 Fulton Walker (1985)
- Greg Pruitt (1983) 668

2

MOST TOUCHDOWNS Johnnie Lee Higgins

(2008)

- Claude Gibson (1963)
- George Atkinson (1968)
- Desmond Howard (1998) Phillip Buchanon (2003)

BEST AVERAGE PER RETURN (14+ RETS.)

- 144 Claude Gibson (1964)
- 13.9 Cle Montgomery (1984)
- 13.0 Johnnie Lee Higgins (2008)

GAME

MOST PUNT RETURNS

- Rodger Bird
- (9-10-67 vs. Denver) Cle Montgomery q
- (12-10-84 at Detroit)
- Neal Colzie
- R (10-5-75 at San Diego)
- Desmond Howard
 - (10-11-98 vs. San Diego)

MOST RETURN YARDS

- 205 George Atkinson (7-15-68 at Buffalo)
- 152 Cle Montgomery

(12-10-84 at Detroit) MOST TOUCHDOWNS

- Claude Gibson
 - (11-3-63 vs. Kansas City)
- Claude Gibson
- (12-22-63 vs. Houston)
- Claude Gibson
- (9-12-65 vs. Kansas City) George Atkinson
- (9-15-68 at Buffalo)
- 1 George Atkinson
- (10-13-68 vs. San Diego)
- 1 Alvin Wyatt
- (9-20-70 at Cincinnati)
- 1 George Atkinson
- (9-16-73 at Minnesota) Ted Watts
- (12-7-81 vs. Pittsburgh)
- **Greg Pruitt**
- (10-2-83 at Washington) Cle Montgomery
- (12-10-84 at Detroit)
- 1 Fulton Walker
- (11-30-86 vs. Philadelphia)
- Rick Calhoun
- (10-12-87 at Denver)
- Tim Brown
- (11-24-91 at Cincinnati)
- Tim Brown 1
- (12-12-93 vs. Seattle)
- Desmond Howard (11-15-98 vs. Seattle)
- (12-13-98 at Buffalo) Tim Brown
- (12-9-01 vs. Kansas City)
- Phillip Buchanon (9-29-02 vs. Tennessee)

Terry Kirby

- (9-29-02 vs. Tennessee) Phillip Buchanon
- (11-9-03 vs. N.Y. Jets)
- (12-28-03 at San Diego) Johnnie Lee Higgins
- (11-16-08 at Miami) (11-23-08 at Denver)
- (12-21-08 vs. Houston)

BEST AVERAGE PER RETURN (3+ RETS.)

42.3 Neal Colzie

- (11-2-75 at Denver)
- 41 N George Atkinson (9-15-68 at Buffalo)

LONGEST PUNT RETURN

- Grea Pruitt 97
- (10-2-83 at Washington)
- 93 Johnnie Lee Higgins (11-16-08 at Miami)
- 89 Johnnie Lee Higgins (11-23-08 at Denver)

KICKOFF RETURNS CAREER

MOST KICKOFF RETURNS

- 201 Chris Carr (2005-07)
- Bo Roberson (1962-65) 113 110 Desmond Howard (1997-98)

MOST RETURN YARDS

- 4.841 Chris Carr (2005-07)
- 2 791 Bo Roberson (1962-65)
- 2 358 Desmond Howard(1997-98)

MOST TOUCHDOWNS

- Justin Miller (2008)
- Terry Kirby (2000-02) 2
- Bo Roberson (1962-65) 1 Jim Smith (1960) 1
- Harold Hart (1974-75,78)
- 1 Ira Matthews (1979-81)
- Arthur Whittington (1978-81)
- Derrick Jensen (1979-86)
- Tim Brown (1988-02)
- Napoleon Kaufman (1995-00)
- David Dunn (2000-01)

Doug Gabriel (2003) BEST AVERAGE PER RETURN

- (20+ RETS.)
 - 28.4 Jack Larscheid (1960-61) 27 1 Clarence Davis (1971-78)

SEASON

MOST KICKOFF RETURNS

- 73 Chris Carr (2005)
- 69 Chris Carr (2006)
- Chris Carr (2007) 59

61 Desmond Howard (1997) MOST YARDS RETURNED

- 1.762 Chris Carr (2006)
- 1,752 Chris Carr (2005) 1,327 Chris Carr (2007)
- 1,318 Desmond Howard (1997)
- MOST TOUCHDOWNS Justin Miller (2008) 2
 - Jim Smith (1960) Bo Roberson (1962)
 - 1 Harold Hart (1975)
 - Ira Matthews (1979) Arthur Whittington (1980)
 - Derrick Jensen (1980)
 - Tim Brown (1988) 1
 - Napoleon Kaufman (1995) 1
 - David Dunn (2000)

- Terry Kirby (2001) 1
- Terry Kirby (2002)
- Doug Gabriel (2003)

BEST AVERAGE PER RETURN

Harold Hart (1975)

28 4 Jack Larscheid (1960)

GAME

MOST KICKOFF RETURNS

- Desmond Howard 10 (10-26-97 at Seattle)
 - 7 Bo Roberson
 - (10-27-63 at San Diego) Bo Roberson
 - (12-22-63 vs. Houston)
 - 7 Tim Brown (12-18-88 vs. Seattle)
 - Doug Gabriel (10-3-04 at Houston)
 - (12-5-04 vs. Kansas City) Chris Carr (12-31-05 vs. N.Y. Giants) (9-17-06 at Baltimore)

(10-8-06 at San Francisco) MOST RETURN YARDS

- 223 Desmond Howard (10-26-97 at Seattle)
- 199 Doug Gabriel (10-3-04 at Houston)
- Chris Carr 191 (11-6-05 at Kansas City)
- Ira Matthews 180 (10-25-79 vs. San Diego)

MOST TOUCHDOWNS

- Jim Smith (10-9-60 at Dallas)
- Bo Roberson (9-30-62 vs. San Diego)
- Harold Hart (9-22-75 at Miami)
- Ira Matthews
- (10-25-79 vs.San Diego) Arthur Whittington
- (11-9-80 vs. Cincinnati) Derrick Jensen
- (12-21-80 at N.Y.Giants)
- Tim Brown (9-4-88 vs. San Diego)
- Napoleon Kaufman (10-22-95 vs. Indianapolis)
- David Dunn (11-26-00 vs Atlanta)
- Terry Kirby
- (11-11-01 at Seattle) (9-15-02 at Pittsburgh)
- Doug Gabriel (12-28-03 at San Diego)
- Justin Miller (12-4-08 at San Diego) (12-14-08 vs. New England)

BEST AVG. PER RETURN (3+ ATTS.)

- 53.0 Harold Hart (10-25-79 vs. San Diego)
- 45.3 David Dunn (11-26-00 vs. Atlanta)

LONGEST KICKOFF RETURN

- 104 Ira Matthews
- (10-25-79 vs. San Diego)
- 102 Harold Hart (9-22-75 at Miami)

INTERCEPTIONS

CAREFR

MOST INTERCEPTIONS

- Willie Brown (1967-78) 39
 - Lester Hayes (1977-86)
 - Terry McDaniel (1988-97) 34

MOST RETURN YARDS

- 636 Jack Tatum (1971-79) 624 Terry McDaniel (1988-97)
- 624 Dave Grayson (1965-70)

MOST TOUCHDOWNS

- Terry McDaniel (1988-97) 5 Dave Grayson (1965-70)
- 4 4
- Rod Martin (1977-88) 4
- Lester Hayes (1977-86) Phillip Buchanon (2002-04)
- 4 3 Burgess Owens (1980-82)
- 3 Eddie Anderson (1987-97)
- Eric Allen (1998-00)

SEASON

MOST INTERCEPTIONS

- 13 Lester Hayes (1980)
- Tommy Morrow (1962) 10
- 10 Dave Grayson (1968)

MOST RETURN YARDS

- 273 Lester Hayes (1980)
- Eddie Anderson (1989)

MOST TOUCHDOWNS

- Eric Allen (2000) 3
- 2 Dave Grayson (1965)
 - Gus Otto (1965)
- Warren Powers (1967) 2
- 2 Jimmy Warren (1971)
- 2 Lester Hayes (1979)
- 2 Rod Martin (1983)
- 2 Eddie Anderson (1989)
- 2 Terry McDaniel (1994) 2 Anthony Dorsett (2001)
- Rod Woodson (2002) 2
- 2 Phillip Buchanon (2003)
- Thomas Howard (2007)

GAME

- MOST INTERCEPTIONS
 - Tommy Morrow 3 (9-7-63 at Houston) 3
 - Dave Grayson (10-26-69 at San Diego)
 - Willie Brown 3 (10-29-72 vs .L.A. Rams)
 - 3 George Atkinson (10-6-74 at Cleveland)
 - 3 Charles Phillips (12-8-75 vs. Denver)
 - 3 Terry McDaniel
 - (10-9-94 at New England)
 - Rod Woodson (9-29-02 vs. Tennessee)

MOST CONSECUTIVE GAMES. INTERCEPTIONS

- Tommy Morrow (1962-63) 8
- Lester Haves (1980)

MOST RETURN YARDS

- 151 Mike Haynes (12-2-84 at Miami)
 - Tommy Morrow
 - (10-3-64 at Buffalo)

MOST TOUCHDOWNS

- By 40 players LONGEST INTERCEPTION RETURN
 - Eddie Anderson 102 (12-14-92 at Miami)

- 100 Chris Carr
 - (10-29-06 vs. Plttsburgh)
- Rod Woodson 98 (11-11-02 at Denver)
- 97 Mike Haynes (12-2-84 at Miami)
- QЛ Fric Turner (9-20-98 vs. Denver)
 - **PUNTING**

CAREER MOST PLINTS

- 1.049 Ray Guy (1973-86)
 - 682 Shane Lechler (2000-08)
- 642 Jeff Gossett (1988-96) MOST YARDS PUNTING

- 44.493 Ray Guy (1973-86)
- 31,902 Shane Lechler (2000-08) 26 745 Jeff Gossett (1988-96)

BEST AVERAGE PER PUNT

- Shane Lechler (2000-08) 46.8
- 429 Leo Araguz (1996-99) 42.5
- Ray Guy (1973-86)

SEASON

MOST PUNTS

- Leo Araguz (1998)
- 96 Shane Lechler (2003) 96
- Ray Guy (1981) MOST YARDS PUNTING
- 4,503 Shane Lechler (2003)
- 4.391 Shane Lechler (2008)
- 4,256 Leo Araguz (1998)
- 4.189 Leo Araguz (1997) BEST AVERAGE PER PUNT
- 49 1 Shane Lechler (2007)
- 48.8 Shane Lechler (2008)
- 47 5 Shane Lechler (2006)
- 46.9 Shane Lechler (2003)
- 46.7 Shane Lechler (2004)

GAME

- MOST PUNTS 16
 - Leo Araguz (10-11-98 vs. San Diego)
 - 11 Wayne Crow
 - (9-11-60 vs. Houston)
 - Mike Mercer (9-12-63 vs. Boston)
 - 11 Mike Eischeid (11-20-66 at Denver)
 - Ray Guy
 - (11-18-73 vs. Cleveland) Shane Lechler 11

(11-9-08 vs. Carolina) BEST AVG. PER PUNT (3+ ATTS.)

- 59.0 Shane Lechler (12-24-05 at Denver)
- 58.7 Shane Lechler (11-23-08 at Denver)
- 57.6 Ray Guy
- (9-6-81 at Denver) 56.8 Shane Lechler (12-3-06 vs. Houston)

LONGEST PUNT

- Wayne Crow (10-29-61 vs. N.Y.)
- Ray Guy
- (10-30-77 at Denver) 73 Shane Lechler
- (9-28-03 vs. San Diego) 72 Mike Eischeid
 - (12-10-68 vs. Denver) 72 Ray Guy
 - (12-2-73 at Houston)

Longest Plays In Raiders History

Raiders	

92 yards	
91 yards	
89 yards	
88 yards	

87 yards

Opponents 95 yards 87 yards 86 yards 83 yards

Raiders

9	9 уа	ards
9	4 ya	ards
9	3 ya	ards
9	2 ya	ards
0	٠	

82 yards

90 yards Opponente

nents
92 yards
87 yards
86 yards
85 yards
80 yards

Rai

Raiders
57 yards
56 yards
55 yards
55 yards
54 yards
53 yards
52 yards
51 yards
Opponents
58 yards
57 yards
E 4 voude

LONGEST RUNS

								11-5-89 vs. Cincinnati
Bo Jackson								11-30-87 at Seattle
								10-12-80 vs. San Diego
Bo Jackson								2-16-90 vs. Cincinnati (No TD)
Jack Larscheid								10-16-60 vs. Boston

Tiki Barber								12-31-05 vs. New York Giants
Paul Robinson								10-27-68 vs. Cincinnati
Keith Lincoln								9-30-62 vs. San Diego
Jess Phillips								11-2-69 at Cincinnati (No TD)
Gono Mingo								1 5 62 at Donyor

LONGEST PASS PLAYS

Jim Plunkett to Cliff Branch	
Tom Flores to Dobie Craig	10-20-63 vs. New York
Marc Wilson to Marcus Allen Cotton Davidson to Dick Dorsey	

Len Dawson to Gloster Richardson. . . . 11-3-68 vs. Kansas City Richard Todd to Wesley Walker. 10-23-77 at New York John Elway to Vance Johnson 9-26-88 at Denver Jake Plummer to Rod Smith 11-28-04 at Denver Jim Harbaugh to Dennis Gentry 9-30-90 vs. Chicago

LONGEST FIELD GOALS

Sebastian Janikowski	10-19-08 vs. N.Y. Jets
Sebastian Janikowski	9-14-08 at Kansas City
Sebastian Janikowski	11-12-06 vs. Denver
Sebastian Janikowski	11-2-03 at Detroit
Sebastian Janikowski	11-18-07 at Minnesota
Sebastian Janikowski	10-29-00 at San Diego
Jeff Jaeger	10-4-92 vs. N.Y. Giants
George Fleming	10-1-61 vs. Denver
Sebastian Janikowski	10-28-07 at Tennessee
Sebastian Janikowski	11-25-07 at Kansas City
Jeff Jaeger	9-19-93 vs. Cleveland
Jeff Jaeger	10-18-93 at Denver
Jeff Jaeger	10-18-92 at Seattle
Jeff Jaeger	12-1-91 at San Diego
Cole Ford	10-26-97 at Seattle
Sebastian Janikowski	12-30-07 vs. San Diego
George Blanda	11-8-70 vs. Cleveland
Chris Bahr	11-20-86 at San Diego
Joe Nedney	12-26-99 at San Diego
Sebastian Janikowski	11-11-01 at Seattle
Sebastian Janikowski	12-5-04 vs. Kansas City
Sebastian Janikowski	11-11-07 vs. Chicago
Sebastian Janikowski	11-18-07 at Minnesota
Jeff Jaeger	11-20-94 vs. New Orleans
Jeff Jaeger	11-22-92 vs. Denver
Jeff Jaeger	11-17-91 vs. Seattle
Chris Bahr	10-18-81 vs. Tampa Bay
Chris Bahr	10-25-81 vs. Kansas City
Chris Bahr	11-1-81 vs. New England
Chris Bahr	12-23-85 at L.A. Rams
Sebastian Janikowski	11-24-02 at Arizona
Sebastian Janikowski	12-8-02 at San Diego
Attall Laurence	0.40.05 -+ 1/ 0:+-

Nick Lowery 9-12-85 at Kansas City Michael Husted 12-19-93 vs. Tampa Bay George Blanda 12-9-62 at Houston Norm Johnson 12-8-86 at Seattle John Kasay 9-12-93 at Seattle
 John Hall
 1-6-02 vs. N.Y. Jets

 Kris Brown
 12-21-08 vs. Houston

54 yards

54 yards

53 yards 53 yards

53 yards

53 yards

53 yards 53 yards

	LONGEST PUNTS
Raiders	
77 yards	Wayne Crow 10-29-61 vs. New York
74 yards	Ray Guy
73 yards	Shane Lechler 9-28-03 vs. San Diego
72 yards	Mike Eischeid
Opponents	
75 yards	John James
75 yards	Rich Camarillo
74 yards	Craig Colguitt
74 yards	Ralf Moisieienko 10-29-89 vs. Washington
74 yards	Ralf Mojsiejenko
	Pustin Colorita
73 yards	Dustin Colquitt 9-14-08 at Kansas City
	LONGEST INTERCEPTION RETURNS
Raiders	
102 yards	Eddie Anderson 12-14-92 at Miami
100 yards	Chris Carr
98 yards	Rod Woodson 11-11-02 at Denver
97 yards	Rod Woodson
	wine nayles
94 yards	Eric Turner 9-20-98 vs. Denver
91 yards	Fred Williamson 9-30-62 vs. San Diego
Opponents	
102 yards	Donald Frank 10-31-93 vs. San Diego
100 yards	Donald Frank
87 yards	Polland Lawrence 11 20 75 vs. Mainte
87 yarus	Rolland Lawrence
84 yards	Sabby Piscitelli
83 yards	Lloyd Burruss
	LONGEST PUNT RETURNS
Raiders	
97 yards	Greg Pruitt
93 yards	lebaria Lea Higgins
	Jonnnie Lee Higgins
89 yards	Johnnie Lee Higgins 11-23-08 at Denver
88 yards	Tim Brown 12-9-01 vs. Kansas City
86 yards	Johnnie Lee Higgins 11-16-08 at Miami Johnnie Lee Higgins 11-23-08 at Denver Tim Brown 12-9-01 vs. Kansas City George Atkinson 9-15-68 at Buffalo
85 yards	Claude Gibson 11-3-63 vs. Kansas City
82 yards	Claude Gibson
	deorge Akinson
Opponents	
90 yards	T.J. Rushing
90 yards	Darrien Gordon 9-25-94 vs. San Diego
88 yards	J. I. Smith 9-23-79 at Kansas City
84 yards	Tamarick Vanover 1-2-00 at Kansas City
76 yards	Greag Garrity 11-30-86 vs. Philadelphia
76 yards	Tamarick Vanover 1-2-00 at Kansas City Gregg Garrity 11-30-86 vs. Philadelphia Dave Meggett 12-24-89 at NY Giants
,	
Raiders	LONGEST KICKOFF RETURNS
	10.05 TO 0.05
104 yards	Ira Matthews 10-25-79 vs. San Diego
102 yards	Harold Hart 9-22-75 at Miami
98 yards	Jim Smith 10-9-60 at Dallas
97 yards	Tim Brown 9-4-88 vs. San Diego
96 yards	Terry Kirby 9-15-02 at Pittsburgh
Opponents	16.1, 1.1.2, 1.1.1.1.1.1.1.1.1.1.1.1.1.1.1.1.1.1.1.
	Loop Burton 40.00 CO at New Varia
101 yards	Leon Burton 10-28-60 at New York
99 yards	Eddie Payton 9-14-81 at Minnesota
99 yards	Joe Howard 10-29-89 vs. Washington
99 yards	Josh Cribbs 9-23-07 vs. Cleveland
95 yards	Joe Auer
95 yards	Ellis Hobbs
,	
Raiders	LONGEST FUMBLE RETURNS
104 yards	Jack Tatum 9-24-72 at Green Bay
96 yards	Charles Phillips 10-8-78 vs. Houston
77 yards	Rod Martin
75 yards	Fred Williamson 10-29-61 vs. New York (No TD)
75 yards	Archie Reese 9-19-82 at Atlanta
	Aionio noose
Opponents	
91 yards	Gary Spani 10-25-81 vs. Kansas City
81 yards	Andre Waters
80 yards	Bill Thompson 10-22-73 at Denver
80 yards	James Hasty 9-8-96 at Kansas City
00 30.00	

RAIDERS LEADERS BY YEARS

Due to a players strike, the 1982 regular season was reduced to nine games and the 1987 regular season was reduced to 15 games.

			PASSIN	c			
		Atts.	Comp.	Yds.	Pct.	TD	Int.
1960	Tom Flores	252	136	1738	54.0	12	12
1961	Tom Flores	366	190	2176	51.9	15	19
1962	Cotton Davidson	321	119	1977	37.0	7	23
1963	Tom Flores	247	113	2101	45.7	20	13
1964	Cotton Davidson	320	155	2497	48.4	21	19
1965	Tom Flores	269	122	1593	45.3	14	11
1966	Tom Flores	306	151	2638	49.4	24	14
1967	Daryle Lamonica	425	220	3227	51.8	30	23
1968	Daryle Lamonica	416	206	3245	49.5	25	15
1969	Daryle Lamonica	426	221	3302	51.9	34	25
1970	Daryle Lamonica	356	179	2516	50.3	22	15
1971	Daryle Lamonica	242	118	1717	48.8	16	16
1972	Daryle Lamonica	281	149	1998	53.0	18	12
1973	Ken Stabler	260	163	1997	62.7	14	10
1974	Ken Stabler	310	178	2469	57.4	26	12
1975	Ken Stabler	293	171	2296	58.4	16	24
1976	Ken Stabler	291	194	2737	66.7	27	17
1977 1978	Ken Stabler Ken Stabler	294 406	169 237	2176 2944	57.5 58.4	20 16	20 30
1979	Ken Stabler	498	304	3615	61.0	26	22
1980	Jim Plunkett	320	165	2299	51.6	18	16
1981	Marc Wilson	366	173	2311	47.3	14	19
1982	Jim Plunkett	261	152	2035	58.2	14	15
1983	Jim Plunkett	379	230	2935	60.7	20	18
1984	Marc Wilson	282	153	2151	54.3	15	17
1985	Marc Wilson	388	193	2608	49.7	16	21
1986	Jim Plunkett	252	133	1986	52.8	14	9
1987	Marc Wilson	266	152	2070	57.1	12	8
1988	Jay Schroeder	256	113	1839	44.1	13	13
1989	Steve Beuerlein	217	108	1677	49.8	13	9
1990	Jay Schroeder	334	182	2849	54.5	19	9
1991	Jay Schroeder	357	189	2562	52.9	15	16
1992	Jay Schroeder	253	123	1476	48.6	11	11
1993	Jeff Hostetler	419	236	3242	56.2	14	10
1994 1995	Jeff Hostetler Jeff Hostetler	454 286	263 172	3334 1998	57.9 60.1	20 12	16 9
1996	Jeff Hostetler	402	242	2548	60.2	23	14
1997	Jeff George	521	290	3917	55.7	29	9
1998	Donald Hollas	260	135	1754	51.9	10	16
1999	Rich Gannon	515	304	3840	59.0	24	14
2000	Rich Gannon	473	284	3430	60.0	28	11
2001	Rich Gannon	548	361	3828	65.8	27	9
2002	Rich Gannon	618	418	4689	67.6	26	10
2003	Rich Gannon	225	125	1274	55.6	6	4
2004	Kerry Collins	513	289	3495	56.3	21	20
2005	Kerry Collins	565	302	3759	53.5	20	12
2006	Andrew Walter	276	147	1677	53.3	3	13
2007	Josh McCown	190	111	1151	58.4	10	11
2008	JaMarcus Russell	368	198	2423	53.8	13	8
			RUSHIN	IG			
		No.	Yds.	Avg.	TD	LR	
1960	Tony Teresa	139	608	4.4	6	83	
1961	Wayne Crow	119	490	4.1	2	62	
1962	Clem Daniels	161	766	4.7	7	72	
1963	Clem Daniels	215	1099	5.1	3	74	
1964	Clem Daniels	173	824	4.7	2	42	
1965	Clem Daniels	219	953	4.0	5	57	
1966	Clem Daniels	204	801	3.9	7	64	
1967	Clem Daniels	130	575	4.4	4	52	
1968	Hewritt Dixon	206	865	4.2	2	28	
1969	Charlie Smith	177	600	3.4	2	23	
1970 1971	Hewritt Dixon Marv Hubbard	197 181	861 867	4.4 4.8	1 5	39 20	
19/1	IVIAI V HUDDAI U	101	007	4.0	ວ	20	

1972	Mary Hubbard	219	1100	5.0	4	39
1973	Marv Hubbard	193	903	4.7	6	50
1974	Marv Hubbard	188	865	4.6	4	32
1975	Pete Banaszak	187	672	3.6	16	27
1976	Mark van Eeghen	233	1012	4.3	3	21
1977	Mark van Eeghen	324	1273	3.9	7	27
1978	Mark van Eeghen	270	1080	4.0	9	34
1979	Mark van Eeghen	223	818	3.7	7	19
1980	Mark van Eeghen	222	838	3.8	5	34
1981	Kenny King	170	828	4.9	0	60
1982	Marcus Allen	160	697	4.4	11	53
1983	Marcus Allen	266	1014	3.8	9	19
1984	Marcus Allen	275	1168	4.2	13	52
1985 1986	Marcus Allen Marcus Allen	380 208	1759 759	4.6 3.6	11 5	61 28
1987	Marcus Allen	200	759 754	3.8	5	44
1988	Marcus Allen	223	831	3.7	7	32
1989	Bo Jackson	173	950	5.5	4	92
1990	Bo Jackson	125	698	5.6	5	88
1991	Roger Craig	162	590	3.6	1	15
1992	Eric Dickerson	187	729	3.9	2	40
1993	Greg Robinson	156	591	3.8	1	16
1994	Harvey Williams	282	983	3.5	4	28
1995	Harvey Williams	255	1114	4.4	9	60
1996	Napoleon Kaufman	150	874	5.8	1	77
1997	Napoleon Kaufman	272	1294	4.8	6	83
1998	Napoleon Kaufman	217	921	4.2	2	80
1999	Tyrone Wheatley	242	936	3.9	8	30
2000	Tyrone Wheatley	232	1046	4.5	9	80
2001	Charlie Garner	211	839	4.0	1_	38
2002	Charlie Garner	182	962	5.3	7 4	36
2003	Tyrone Wheatley	159 112	678 425	4.3 3.8	3	41 55
2004 2005	Amos Zereoue LaMont Jordan	272	1025	3.8	9	26
2005	Justin Fargas	178	659	3.7	1	48
2007	Justin Fargas	222	1009	4.5	4	48
2008	Justin Fargas	218	853	3.9	1	42
2008	Justin Fargas	218	853	3.9	1	42
2008	Justin Fargas	218	853 RECEIVIN		1	42
2008	Justin Fargas	218 No.			1 TD	LR
1960	Billy Lott	No. 49	RECEIVIN Yds. 524	Avg. 10.7	TD 1	LR 28
1960 1961	Billy Lott Doug Asad	No. 49 36	RECEIVIN Yds. 524 501	Avg. 10.7 13.0	TD 1 2	LR 28 51
1960 1961 1962	Billy Lott Doug Asad Max Boydston	No. 49 36 30	RECEIVIN Yds. 524 501 374	Avg. 10.7 13.0 12.4	TD 1 2 0	LR 28 51 58
1960 1961 1962 1963	Billy Lott Doug Asad Max Boydston Art Powell	No. 49 36 30 73	RECEIVIN Yds. 524 501 374 1304	Avg. 10.7 13.0 12.4 17.8	TD 1 2 0 16	LR 28 51 58 85
1960 1961 1962 1963 1964	Billy Lott Doug Asad Max Boydston Art Powell Art Powell	No. 49 36 30 73 76	Yds. 524 501 374 1304 1361	Avg. 10.7 13.0 12.4 17.8 17.9	TD 1 2 0 16 11	LR 28 51 58 85 77
1960 1961 1962 1963 1964 1965	Billy Lott Doug Asad Max Boydston Art Powell Art Powell Art Powell	No. 49 36 30 73 76 52	Yds. 524 501 374 1304 1361 800	Avg. 10.7 13.0 12.4 17.8 17.9 15.4	TD 1 2 0 16 11 12	LR 28 51 58 85 77 66
1960 1961 1962 1963 1964 1965 1966	Billy Lott Doug Asad Max Boydston Art Powell Art Powell Art Powell Art Powell	No. 49 36 30 73 76 52 53	RECEIVIN Yds. 524 501 374 1304 1361 800 1026	Avg. 10.7 13.0 12.4 17.8 17.9 15.4 19.4	TD 1 2 0 16 11 12	LR 28 51 58 85 77 66 46
1960 1961 1962 1963 1964 1965 1966 1967	Billy Lott Doug Asad Max Boydston Art Powell Art Powell Art Powell Hewritt Dixon	No. 49 36 30 73 76 52 53 59	Yds. 524 501 374 1304 1361 800 1026 563	Avg. 10.7 13.0 12.4 17.8 17.9 15.4 19.4 9.5	TD 1 2 0 16 11 12 11 2	LR 28 51 58 85 77 66 46 48
1960 1961 1962 1963 1964 1965 1966 1967 1968	Billy Lott Doug Asad Max Boydston Art Powell Art Powell Art Powell Art Powell Hewritt Dixon Fred Biletnikoff	No. 49 36 30 73 76 52 53 59 61	Yds. 524 501 374 1304 1361 800 1026 563 1037	Avg. 10.7 13.0 12.4 17.8 17.9 15.4 19.4 9.5 17.0	TD 1 2 0 16 11 12 11 2 6	LR 28 51 58 85 77 66 46 48 82
1960 1961 1962 1963 1964 1965 1966 1967 1968 1969	Billy Lott Doug Asad Max Boydston Art Powell Art Powell Art Powell Art Powell Hewritt Dixon Fred Biletnikoff Fred Biletnikoff	No. 49 36 30 73 76 52 53 59 61 54	RECEIVIN Yds. 524 501 374 1304 1361 800 1026 563 1037 837	Avg. 10.7 13.0 12.4 17.9 15.4 19.4 9.5 17.0 15.3	TD 1 2 0 16 11 12 11 2 11 2 6 12	LR 28 51 58 85 77 66 46 48 82 53
1960 1961 1962 1963 1964 1965 1966 1967 1968	Billy Lott Doug Asad Max Boydston Art Powell Art Powell Art Powell Art Powell Hewritt Dixon Fred Biletnikoff	No. 49 36 30 73 76 52 53 59 61	Yds. 524 501 374 1304 1361 800 1026 563 1037	Avg. 10.7 13.0 12.4 17.8 17.9 15.4 19.4 9.5 17.0	TD 1 2 0 16 11 12 11 2 6	LR 28 51 58 85 77 66 46 48 82
1960 1961 1962 1963 1964 1965 1966 1967 1968 1969 1970	Billy Lott Doug Asad Max Boydston Art Powell Art Powell Art Powell Art Powell Hewritt Dixon Fred Biletnikoff Fred Biletnikoff	No. 49 36 30 73 76 52 53 59 61 54 45	Yds. 524 501 374 1304 1361 800 1026 563 1037 837 768	Avg. 10.7 13.0 12.4 17.8 17.9 15.4 19.4 9.5 17.0 15.3 17.1	TD 1 2 0 16 11 12 11 2 6 12 7	LR 28 51 58 85 77 66 46 48 82 53 51
1960 1961 1962 1963 1964 1965 1966 1967 1968 1969 1970 1971	Billy Lott Doug Asad Max Boydston Art Powell Art Powell Art Powell Art Powell Hewritt Dixon Fred Biletnikoff Fred Biletnikoff Fred Biletnikoff	No. 49 36 30 73 76 52 53 59 61 54 45 61	RECEIVIN Yds. 524 501 374 1304 1361 800 1026 563 1037 837 768 929	Avg. 10.7 13.0 12.4 17.8 17.9 15.4 19.5 17.0 15.3 17.1 15.2	TD 1 2 0 16 11 12 11 2 6 12 7 9	LR 28 51 58 85 77 666 46 48 82 53 51 49
1960 1961 1962 1963 1964 1965 1966 1967 1968 1969 1970 1971	Billy Lott Doug Asad Max Boydston Art Powell Art Powell Art Powell Art Powell Hewritt Dixon Fred Biletnikoff Fred Biletnikoff Fred Biletnikoff Fred Biletnikoff Fred Biletnikoff Fred Biletnikoff	No. 49 36 30 73 76 52 53 59 61 54 45 61 58	RECEIVIN Yds. 524 501 374 1304 1361 800 1026 563 1037 837 768 929 802	Avg. 10.7 13.0 12.4 17.9 15.4 19.4 9.5 17.0 15.3 17.1 15.2 13.8	TD 1 2 0 16 11 12 11 2 6 12 7 9 7	LR 28 51 58 85 77 66 46 48 82 53 51 49 39
1960 1961 1962 1963 1964 1965 1966 1967 1968 1969 1970 1971 1971 1972	Billy Lott Doug Asad Max Boydston Art Powell Art Powell Art Powell Art Powell Hewritt Dixon Fred Biletnikoff	No. 49 36 30 73 76 52 53 59 61 54 45 61 58 48	RECEIVIN Yds. 524 501 374 1304 1361 800 1026 563 1037 837 768 929 802 660	Avg. 10.7 13.0 12.4 17.9 15.4 19.4 9.5 17.0 15.3 17.1 15.2 13.8 13.8	TD 1 2 0 16 11 12 11 2 11 2 7 9 7 4	LR 28 51 58 85 77 66 46 48 82 53 51 49 39 32
1960 1961 1962 1963 1964 1965 1966 1967 1968 1969 1970 1971 1972 1973	Billy Lott Doug Asad Max Boydston Art Powell Art Powell Art Powell Art Powell Hewritt Dixon Fred Biletnikoff	No. 49 36 30 73 76 52 53 59 61 54 45 61 58 48 60	RECEIVIN Yds. 524 501 374 1304 1361 800 1026 563 1037 837 768 929 802 660 1092	Avg. 10.7 13.0 12.4 17.8 17.9 15.4 19.5 17.0 15.3 17.1 15.2 13.8 13.8 18.2	TD 1 2 0 16 11 12 11 2 6 12 7 9 7 4	LR 28 51 58 85 77 66 46 48 82 53 51 49 39 32 67
1960 1961 1962 1963 1964 1965 1966 1967 1968 1969 1970 1971 1972 1973 1974 1975	Billy Lott Doug Asad Max Boydston Art Powell Art Powell Art Powell Art Powell Hewritt Dixon Fred Biletnikoff	No. 49 36 30 73 76 52 53 59 61 54 45 61 58 48 60 51	RECEIVIN Yds. 524 501 374 1304 1361 800 1026 563 1037 837 768 929 802 660 1092 893	Avg. 10.7 13.0 12.4 17.8 17.9 15.4 19.5 17.0 15.3 17.1 15.2 13.8 13.8 18.2 17.5	TD 1 2 0 16 11 12 11 2 6 12 7 9 7 4 13	LR 28 51 58 85 77 66 48 82 53 51 49 39 32 67 53
1960 1961 1962 1963 1964 1965 1966 1967 1968 1969 1970 1971 1972 1973 1974 1975 1976 1977	Billy Lott Doug Asad Max Boydston Art Powell Art Powell Art Powell Art Powell Hewritt Dixon Fred Biletnikoff Cliff Branch Dave Casper Dave Casper Dave Casper	No. 49 36 30 73 76 52 53 59 61 54 45 61 58 48 60 51 53	RECEIVIN Yds. 524 501 374 1304 1361 800 1026 563 1037 837 768 929 802 660 1092 893 691 584 852	Avg. 10.7 13.0 12.4 17.8 17.9 15.4 19.5 17.0 15.3 17.1 15.2 13.8 13.8 18.2 17.5 13.0 12.2 13.7	TD 1 2 0 16 11 12 11 2 6 12 7 9 7 4 13 9 10 6 9	LR 28 51 58 58 77 66 48 82 53 51 49 39 32 27 53 30 27 44
1960 1961 1962 1963 1964 1965 1966 1967 1968 1969 1970 1971 1972 1973 1974 1975 1976 1977 1978	Billy Lott Doug Asad Max Boydston Art Powell Art Powell Art Powell Art Powell Art Powell Hewritt Dixon Fred Biletnikoff Fred Biletnikoff Fred Biletnikoff Fred Biletnikoff Fred Biletnikoff Cliff Branch Cliff Branch Dave Casper Dave Casper Dave Casper Cliff Branch	No. 49 36 30 73 76 52 53 59 61 54 45 61 58 48 60 51 53 48 62 59	RECEIVIN Yds. 524 501 374 1304 1361 800 1026 563 1037 837 768 929 802 660 1092 893 691 584 852 844	Avg. 10.7 13.0 12.4 17.8 17.9 15.4 19.4 9.5 17.0 15.3 17.1 15.2 13.8 13.8 13.8 18.2 17.5 13.0 12.2 13.7 14.3	TD 1 2 0 16 11 12 11 2 6 12 7 9 7 4 13 9 10 6 9 6	LR 28 51 58 85 77 66 48 82 53 51 49 39 32 67 53 300 27 444 66
1960 1961 1962 1963 1964 1965 1966 1967 1968 1969 1970 1971 1972 1973 1974 1975 1976 1977 1978	Billy Lott Doug Asad Max Boydston Art Powell Art Powell Art Powell Art Powell Art Powell Hewritt Dixon Fred Biletnikoff Fred	No. 49 36 30 73 76 52 53 59 61 54 45 61 58 48 60 51 53 48 62 59 49	RECEIVIN Yds. 524 501 374 1304 1361 800 1026 563 1037 768 929 802 660 1092 893 691 584 852 844 786	Avg. 10.7 13.0 12.4 17.8 17.9 15.4 19.4 9.5 17.0 15.3 17.1 15.2 13.8 13.8 18.2 17.5 13.0 12.2 13.7 14.3 16.0	TD 1 2 0 16 11 12 11 2 11 2 6 12 7 9 7 4 13 9 10 6 9 6 10	LR 28 51 58 85 577 666 466 48 82 53 51 49 39 32 67 53 30 27 44 666 56 56
1960 1961 1962 1963 1964 1965 1966 1967 1968 1969 1970 1971 1972 1973 1974 1975 1976 1977 1978 1979 1979 1979	Billy Lott Doug Asad Max Boydston Art Powell Art Powell Art Powell Art Powell Hewritt Dixon Fred Biletnikoff Cliff Branch Cliff Branch Dave Casper Dave Casper Dave Casper Cliff Branch Bob Chandler Derrick Ramsey	No. 49 36 30 73 76 52 53 59 61 54 45 61 58 48 60 51 53 48 62 59 49	RECEIVIN Yds. 524 501 374 1304 1361 800 1026 563 1037 768 929 802 660 1092 893 691 584 852 844 786 674	Avg. 10.7 13.0 12.4 17.8 17.9 15.4 19.5 17.0 15.3 17.1 15.2 13.8 13.8 18.2 17.5 13.0 12.2 13.7 14.3 16.0 13.0	TD 1 2 0 16 11 12 11 2 6 12 7 9 7 4 13 9 10 6 9 6 10 4	LR 28 51 58 577 66 46 48 82 53 51 49 39 32 67 53 30 27 44 66 66 66 66
1960 1961 1962 1963 1964 1965 1966 1967 1968 1969 1970 1971 1972 1973 1974 1975 1976 1977 1978 1979 1980	Billy Lott Doug Asad Max Boydston Art Powell Art Powell Art Powell Art Powell Art Powell Hewritt Dixon Fred Biletnikoff Fred	No. 49 36 30 73 76 52 53 59 61 54 45 61 58 48 60 51 53 48 62 59 49 49 52 42	RECEIVIN Yds. 524 501 374 1304 1361 800 1026 563 1037 837 768 929 802 660 1092 893 691 584 852 844 786 674 510	Avg. 10.7 13.0 12.4 17.8 17.9 15.4 19.5 17.0 15.3 17.1 15.2 13.8 13.8 18.2 17.5 13.0 12.2 13.7 14.3 16.0 13.0 12.1	TD 1 2 0 16 11 12 11 2 6 12 7 9 7 4 13 9 10 6 10 4 4	LR 28 51 58 577 666 46 82 53 51 149 39 32 67 53 300 27 44 666 56 66 50
1960 1961 1962 1963 1964 1965 1966 1967 1968 1969 1970 1971 1972 1973 1974 1975 1976 1977 1978 1979 1980 1980	Billy Lott Doug Asad Max Boydston Art Powell Art Powell Art Powell Art Powell Art Powell Hewritt Dixon Fred Biletnikoff Cliff Branch Cliff Branch Dave Casper	No. 49 36 30 73 76 52 53 59 61 54 45 61 58 48 60 51 53 48 62 59 49 52 42	RECEIVIN Yds. 524 501 374 1304 1361 800 1026 563 1037 837 768 929 802 660 1092 893 691 584 852 844 786 674 510 1247	Avg. 10.7 13.0 12.4 17.8 17.9 15.4 19.4 9.5 17.0 15.3 17.1 15.2 13.8 13.8 13.8 18.2 17.5 13.0 12.2 13.7 14.3 16.0 13.0 12.1 13.6	TD 1 2 0 16 11 12 11 12 11 2 6 12 7 4 13 9 10 6 9 6 10 4 4 12	LR 28 51 58 85 77 66 46 48 82 53 39 32 67 53 300 27 44 46 66 66 50 45
1960 1961 1962 1963 1964 1965 1966 1967 1968 1969 1970 1971 1972 1973 1974 1975 1976 1977 1978 1980 1980 1981 1982	Billy Lott Doug Asad Max Boydston Art Powell Art Powell Art Powell Art Powell Art Powell Hewritt Dixon Fred Biletnikoff Fred	No. 49 36 30 73 76 52 53 59 61 54 45 61 58 48 60 51 53 48 62 59 49 52 42 92 80	RECEIVIN Yds. 524 501 374 1304 1361 800 1026 563 1037 768 929 802 660 1092 893 691 584 852 844 786 674 510 1247 1007	Avg. 10.7 13.0 12.4 17.8 17.9 15.4 19.4 19.5 17.0 15.3 17.1 15.2 13.8 13.8 18.2 17.5 13.0 12.2 13.7 14.3 16.0 13.0 12.1 13.6 12.6	TD 1 2 0 16 11 12 11 2 11 2 6 12 7 9 7 4 13 9 10 6 9 6 10 4 4 4 12 7	LR 28 51 58 85 77 666 466 48 82 53 51 49 39 32 67 53 30 27 44 66 66 50 45 38
1960 1961 1962 1963 1964 1965 1966 1967 1968 1969 1970 1971 1972 1973 1974 1975 1976 1977 1978 1979 1980 1981 1982 1983 1984 1985	Billy Lott Doug Asad Max Boydston Art Powell Art Powell Art Powell Art Powell Hewritt Dixon Fred Biletnikoff	No. 49 36 30 73 76 52 53 59 61 54 45 61 58 48 60 51 53 48 62 59 49 52 42 92 80 82	RECEIVIN Yds. 524 501 374 1304 1361 800 1026 563 1037 837 768 929 802 660 1092 893 691 584 852 844 786 674 510 1247 1007 987	Avg. 10.7 13.0 12.4 17.8 17.9 15.4 19.5 17.0 15.3 17.1 15.2 13.8 13.8 18.2 17.5 13.0 12.2 13.7 14.3 16.0 13.0 12.1 13.6 12.6 12.0	TD 1 2 0 16 11 12 11 2 6 12 7 9 7 4 13 9 10 6 9 6 10 4 4 12 7 6	LR 28 51 58 577 66 46 48 82 53 51 49 39 32 7 67 53 30 27 44 66 56 66 50 45 38 8 48
1960 1961 1962 1963 1964 1965 1966 1967 1968 1969 1970 1971 1972 1973 1974 1975 1976 1977 1980 1981 1982 1983 1983 1984 1985	Billy Lott Doug Asad Max Boydston Art Powell Art Powell Art Powell Art Powell Art Powell Art Powell Hewritt Dixon Fred Biletnikoff Fred Biletn	No. 49 36 30 73 76 52 53 59 61 54 45 61 58 48 60 51 53 48 62 59 49 52 42 92 80 80 82	RECEIVIN Yds. 524 501 374 1304 1361 800 1026 563 1037 837 768 929 802 660 1092 893 691 584 852 844 786 674 510 1247 1007 987 1153	Avg. 10.7 13.0 12.4 17.8 17.9 15.4 19.5 17.0 15.3 17.1 15.2 13.8 13.8 13.2 17.5 13.0 12.2 13.7 14.3 16.0 13.0 12.1 13.6 12.6 12.0 12.1	TD 1 2 0 16 11 12 11 2 6 12 7 4 13 9 10 6 10 4 12 7 6 8	LR 28 51 58 85 77 66 48 82 53 51 49 39 32 67 53 300 27 44 66 56 66 50 45 38 48 83 35
1960 1961 1962 1963 1964 1965 1966 1967 1968 1969 1970 1971 1972 1973 1974 1975 1976 1977 1978 1980 1981 1982 1983 1984 1983	Billy Lott Doug Asad Max Boydston Art Powell Art Powell Art Powell Art Powell Art Powell Hewritt Dixon Fred Biletnikoff Fred	No. 49 36 30 73 76 52 53 59 61 54 45 61 58 48 60 51 53 48 62 59 49 52 42 92 80 82 95 51	RECEIVIN Yds. 524 501 374 1304 1361 800 1026 563 1037 837 768 929 802 660 1092 893 691 584 852 844 786 674 510 1247 1007 987 1153 410	Avg. 10.7 13.0 12.4 17.8 17.9 15.4 19.4 9.5 17.0 15.3 17.1 15.2 13.8 13.8 18.2 17.5 13.0 12.2 13.7 14.3 16.0 13.0 12.1 13.6 12.6 12.0 12.1 8.0	TD 1 2 0 16 11 12 11 12 11 2 6 12 7 9 7 4 13 9 10 6 9 6 10 4 4 12 7 6 8	LR 28 51 58 85 77 66 46 48 82 53 35 11 49 39 32 67 53 30 27 44 66 56 66 50 45 38 48 35 39
1960 1961 1962 1963 1964 1965 1966 1967 1968 1969 1970 1971 1972 1973 1974 1975 1977 1978 1979 1980 1981 1982 1983 1984 1985 1986	Billy Lott Doug Asad Max Boydston Art Powell Art Powell Art Powell Art Powell Art Powell Hewritt Dixon Fred Biletnikoff Fred Biletnikoff Fred Biletnikoff Fred Biletnikoff Fred Biletnikoff Fred Biletnikoff Cliff Branch Cliff Branch Dave Casper Dave Casper Dave Casper Dave Casper Cliff Branch Bob Chandler Derrick Ramsey Todd Christensen	No. 49 36 30 73 76 52 53 59 61 54 45 61 58 48 60 51 53 48 62 59 49 92 80 82 95 51 43	RECEIVIN Yds. 524 501 374 1304 1361 800 1026 563 1037 837 768 929 802 660 1092 893 691 584 852 844 786 674 510 1247 1007 987 1153 410 725	Avg. 10.7 13.0 12.4 17.8 17.9 15.4 19.4 9.5 17.0 15.3 17.1 15.2 13.8 13.8 18.2 17.5 13.0 12.2 13.7 14.3 16.0 13.0 12.1 13.6 12.6 12.0 12.1 8.0 16.9	TD 1 2 0 16 11 12 11 2 6 12 7 9 7 4 13 9 10 6 9 6 10 4 4 12 7 6 8 0 5	LR 28 51 58 577 66 46 48 82 53 11 49 39 32 67 53 30 27 44 66 56 66 50 45 38 48 35 39 65
1960 1961 1962 1963 1964 1965 1966 1967 1968 1969 1970 1971 1972 1973 1974 1975 1976 1977 1978 1979 1980 1981 1982 1983 1984 1985 1986 1986 1986	Billy Lott Doug Asad Max Boydston Art Powell Art Powell Art Powell Art Powell Art Powell Hewritt Dixon Fred Biletnikoff Fred	No. 49 36 30 73 76 52 53 59 61 54 45 61 58 48 60 51 53 48 62 59 49 52 42 92 80 82 95 51	RECEIVIN Yds. 524 501 374 1304 1361 800 1026 563 1037 837 768 929 802 660 1092 893 691 584 852 844 786 674 510 1247 1007 987 1153 410 725 1069	Avg. 10.7 13.0 12.4 17.8 17.9 15.4 19.4 9.5 17.0 15.3 17.1 15.2 13.8 13.8 13.8 13.0 12.2 13.7 14.3 16.0 13.0 12.1 13.6 12.6 12.0 12.1 8.0 16.9 18.8	TD 1 2 0 16 11 12 11 12 11 2 6 12 7 9 7 4 13 9 10 6 9 6 10 4 4 12 7 6 8	LR 28 51 58 577 66 46 48 82 53 51 49 39 32 67 53 30 27 44 66 66 66 50 45 38 8 35 39 65 65 75
1960 1961 1962 1963 1964 1965 1966 1967 1968 1969 1970 1971 1972 1973 1974 1975 1977 1978 1979 1980 1981 1982 1983 1984 1985 1986	Billy Lott Doug Asad Max Boydston Art Powell Art Powell Art Powell Art Powell Art Powell Hewritt Dixon Fred Biletnikoff Fred Biletnikoff Fred Biletnikoff Fred Biletnikoff Fred Biletnikoff Fred Biletnikoff Cliff Branch Cliff Branch Dave Casper Dave Casper Dave Casper Dave Casper Cliff Branch Bob Chandler Derrick Ramsey Todd Christensen	No. 49 36 30 73 76 52 53 59 61 54 45 61 58 48 60 51 53 49 52 42 92 80 82 95 51 43 57	RECEIVIN Yds. 524 501 374 1304 1361 800 1026 563 1037 837 768 929 802 660 1092 893 691 584 852 844 786 674 510 1247 1007 987 1153 410 725	Avg. 10.7 13.0 12.4 17.8 17.9 15.4 19.4 9.5 17.0 15.3 17.1 15.2 13.8 13.8 18.2 17.5 13.0 12.2 13.7 14.3 16.0 13.0 12.1 13.6 12.6 12.0 12.1 8.0 16.9	TD 1 2 0 16 11 12 11 2 6 12 7 9 7 4 13 9 10 6 10 4 4 12 7 6 8 0 5 9	LR 28 51 58 577 66 46 48 82 53 11 49 39 32 67 53 30 27 44 66 56 66 50 45 38 48 35 39 65
1960 1961 1962 1963 1964 1965 1966 1967 1968 1969 1970 1971 1972 1973 1974 1975 1976 1977 1980 1981 1982 1983 1984 1985 1986 1987 1986	Billy Lott Doug Asad Max Boydston Art Powell Art Powell Art Powell Art Powell Art Powell Art Powell Hewritt Dixon Fred Biletnikoff Cliff Branch Cliff Branch Dave Casper Dave Casper Dave Casper Cliff Branch Bob Chandler Derrick Ramsey Todd Christensen Todd Christensen Todd Christensen Todd Christensen Todd Christensen Todd Christensen Marcus Allen Tim Brown Mervyn Fernandez Mervyn Fernandez	No. 49 36 30 73 76 52 53 59 61 54 45 61 58 48 60 51 53 48 62 59 49 52 42 92 80 82 95 51 43 57 52	Yels 524 501 374 1304 1361 800 1026 563 1037 768 929 802 660 1092 893 691 584 852 844 786 674 510 1247 1007 987 1153 410 725 1069 839	Avg. 10.7 13.0 12.4 17.8 17.9 15.4 19.4 9.5 17.0 15.3 17.1 15.2 13.8 13.8 13.8 13.2 17.5 13.0 12.2 13.7 14.3 16.0 13.0 12.1 13.6 12.6 12.0 12.1 8.0 16.9 18.8 16.1	TD 1 2 0 16 11 12 11 12 11 2 6 12 7 4 13 9 10 6 10 4 12 7 6 8 0 5 9 5	LR 28 51 58 85 77 66 46 48 82 53 51 53 30 27 44 66 56 66 50 45 38 48 35 39 65 75 66
1960 1961 1962 1963 1964 1965 1966 1967 1968 1969 1970 1971 1972 1973 1974 1975 1976 1977 1978 1980 1981 1982 1983 1984 1985 1986 1987 1988 1988 1988 1988 1988 1988 1988	Billy Lott Doug Asad Max Boydston Art Powell Art Powell Art Powell Art Powell Hewritt Dixon Fred Biletnikoff Cliff Branch Cliff Branch Dave Casper Dave Casper Dave Casper Dave Casper Cliff Branch Bob Chandler Derrick Ramsey Todd Christensen	No. 49 36 30 73 76 52 53 59 61 54 45 61 58 48 60 51 53 48 62 59 49 52 42 92 80 82 95 51 43 57 52 53	Yds. 524 501 374 1304 1361 800 1026 563 1037 837 768 929 802 660 1092 893 691 584 852 844 786 674 510 1247 1007 987 1153 410 725 1069 839 50	Avg. 10.7 13.0 12.4 17.8 17.9 15.4 19.4 9.5 17.0 15.3 17.1 15.2 13.8 13.8 13.8 18.2 17.5 13.0 12.2 13.7 14.3 16.0 13.0 12.1 13.6 12.6 12.0 12.1 8.0 16.9 18.8 16.1 12.3	TD 1 2 0 16 11 12 11 2 6 12 7 9 7 4 13 9 10 6 9 6 10 4 4 12 7 6 8 0 5 9 5 5	LR 28 51 58 85 577 666 46 48 82 53 351 49 39 32 67 53 30 27 44 66 56 66 56 56 65 56 66 52

1994	Tim Brown	89	1309	14.7	9
1995	Tim Brown	89	1342	15.1	10
1996	Tim Brown	90	1104	12.3	9
1997	Tim Brown	104	1408	13.5	5
1998	Tim Brown	90	1344	14.9	6
2000	Tim Brown	76	1128	14.8	11
2001	Tim Brown	91	1165	12.8	9
2002	Jerry Rice	92	1211	13.2	7
2003	Jerry Rice	63	869	13.8	2
2004	Jerry Porter	64	998	15.6	9
2005	Jerry Porter	76	942	12.4	5
2005	Ronald Curry	62	727	11.7	1
2007	Ronald Curry	55	717	13.0	4
2007	Zach Miller	56	778	13.9	1
2000	Zacii Willei	30	770	13.5	'
			SCORIN	G	
		TD	PAT	FG	Total
1960	Tony Teresa	10	0	0	60
1961		1	24	11	63
1962	George Fleming Clem Daniels	8	0	0	48
1963 1964	Art Powell Mike Mercer	16 0	0 34	0 15	96 79
1964	Clem Daniels	12	0	0	79 72
1965					
1000	Art Powell	12	0	0	72
1966	Mike Eischeid	0	37	11	70
1967	George Blanda	0	56	20	116
1968	George Blanda	0	54	21	117
1969	George Blanda	0	45	20	105
1970	George Blanda	0	36	16	84
1971	George Blanda	0	41	15	86
1972	George Blanda	0	44	17	95
1973	George Blanda	0	31	23	100
1974	Cliff Branch	13	0	0	78
1975	Pete Banaszak	16	0	0	96
1976	Cliff Branch	12	0	0	72
1977	Errol Mann	0	39	20	99
1978	Errol Mann	0	33	12	66
1979	Jim Breech	0	41	18	95
1980	Chris Bahr	0	41	19	98
1981	Chris Bahr	0	27	14	69
1982	Marcus Allen	14	0	0	84
1983	Chris Bahr	0	51	21	114
1984	Marcus Allen	18	0	0	108
1985	Chris Bahr	0	40	20	100
1986	Chris Bahr	0	36	21	99
1987	Chris Bahr	0	27	19	84
1988	Chris Bahr	0	37	18	91
1989	Jeff Jaeger	0	34	23	103
1990	Jeff Jaeger	0	40	15	85
1991	Jeff Jaeger	0	29	29	116
1992	Jeff Jaeger	0	28	15	73
1993	Jeff Jaeger	0	27	35	132
1994	Jeff Jaeger	0	31	22	97
1995	Jeff Jaeger	0	22	18	61
1996	Cole Ford	0	36	24	108
1997	Cole Ford	0	33	13	72
	James Jett	12	0	0	72
1998	Greg Davis	0	31	17	82
1999	Michael Husted	0	30	20	90
2000	Sebastian Janikowski	0	46	22	112
2001	Sebastian Janikowski	0	42	23	111
2002	Sebastian Janikowski	0	50	26	128
2003	Sebastian Janikowski	0	28	22	94
2004	Sebastian Janikowski	0	31	25	106
2005	Sebastian Janikowski	0	30	20	90
2006	Sebastian Janikowski	0	16	18	70
2007	Sebastian Janikowski	0	28	23	97
2008	Sebastian Janikowski	0	25	24	97

		II	NTERCEPT	IONS		
		No.	Yds.	Avg.	TD	LR
1960	Eddie Macon	9	105	11.7	1	42
1961 1962	Joe Cannavino Tom Morrow	5 10	14 141	2.8 14.1	0 0	9 36
1962	Tom Morrow	9	104	11.5	0	35
1964	Fred Williamson	6	40	6.7	0	28
1965	Warren Powers	5	56	11.2	0	12
1966	Warren Powers	5	88	17.6	0	35
1967	Willie Brown	7	33	4.7	0	25
1968	Dave Grayson	10	195	19.5	1	54
1969	Dave Grayson	8	132	16.5	1	76
1970	Kent McCloughan	5 5	5 70	1.0	0	5 22
1971 1972	Nemiah Wilson Jack Tatum	5 4	70 91	14.0 22.8	0 0	56
1973	George Atkinson	3	48	16.0	0	36
1974	Alonzo Thomas	6	70	11.7	1	34
1975	Alonzo Thomas	6	86	14.3	0	48
1976	Monte Johnson	4	40	10.0	0	22
1977	Jack Tatum	6	146	24.3	0	41
1978	Charles Phillips	6	121	20.2	1	42
1979	Lester Hayes	7 13	100	14.3	2 1	52
1980 1981	Lester Hayes Odis McKinney	3	273 38	21.0 12.7	0	62 34
1982	Burgess Owens	4	56	14.0	0	35
1983	Vann McElroy	8	68	8.5	0	28
1984	Mike Haynes	6	220	36.7	1	97
1985	Lester Hayes	4	27	6.8	1	27
1986	Vann McElroy	7	105	15.0	0	28
1987	Vann McElroy	4	41	10.3	1	35
1988	Mike Haynes	3	30	10.0	0	30
1000	Vann McElroy	3 5	17	5.7	0 2	13
1989 1990	Eddie Anderson Eddie Anderson	3	233 19	46.6 16.3	0	87 15
1330	Terry McDaniel	3	20	6.7	0	15
	Mike Harden	3	19	6.3	0	15
1991	Ronnie Lott	8	52	6.5	0	27
1992	Terry McDaniel	4	180	45.0	0	67
1993	Terry McDaniel	5	87	17.4	1	36
1994	Terry McDaniel	7	103	14.7	2	35
1995	Terry McDaniel	6 5	46 150	7.7	1 1	42
1996 1997	Terry McDaniel Eric Turner	2	45	30.0 22.5	0	56 29
1337	Lionel Washington	2	44	22.0	0	44
	James Trapp	2	24	12.5	0	25
	Lorenzo Lynch	2	6	3.0	0	6
1998	Charles Woodson	5	118	23.6	1	46
	Eric Allen	5	59	11.8	0	22
1999	Darrien Gordon	3	44	14.7	0	28
	Eric Turner Eric Allen	3 3	43 33	14.3 11.0	0 0	24
2000	Eric Allen	6	145	24.2	3	31 50
2000	William Thomas	6	68	11.3	1	46
2001	Tory James	5	72	14.4	0	23
2002	Rod Woodson	8	225	28.1	2	98
2003	Phillip Buchanon	6	176	29.3	2	83
2004	Phillip Buchanon	3	69	23.0	1	37
2005	Stuart Schweigert	2	35	17.5	0	33
2006	Nnamdi Asomugha	8 6	59	7.4	1 2	24
2007 2008	Thomas Howard Chris Johnson	3	172 68	28.7 22.7	0	66 44
2006	DeAngelo Hall	3	31	10.3	0	21
	Rashad Baker	3	8	2.7	0	8
	naonaa banoi	ŭ	ŭ		ŭ	ŭ
			UNT RETU			
4000	Indiana.	No.	Yds.	Avg.	TD	LR
1960	Jack Larscheid	12	106	8.8	0	41
1961 1962	Charles Fuller Bob Garner	4 20	52 162	13.0 8.1	0 0	25 25
1962	Claude Gibson	20 26	307	11.8	2	25 85
1964	Claude Gibson	29	419	14.4	0	58
1965	Claude Gibson	31	357	11.8	1	58
1966	Rodger Bird	37	323	8.7	0	42

1067	Rodger Bird	46	610	100	0	70
1967	•	46	612	13.3	0	78
1968	George Atkinson	36	490	13.6	2	86
1969	George Atkinson	25	153	6.1	0	30
1970	Alvin Wyatt	25	231	9.2	1	63
					0	
1971	George Atkinson	20	159	8.0		34
1972	George Atkinson	10	33	3.3	0	8
1973	George Atkinson	41	336	8.2	1	63
1974	Ron Smith	41	486	11.9	0	55
1975	Neal Colzie	48	655	13.6	0	64
1976	Neal Colzie	41	448	10.9	0	32
1977	Neal Colzie	32	334	10.4	0	23
1978	Neal Colzie	47	310	6.6	0	24
1979	Ira Matthews	32	165	5.2	0	20
1980	Ira Matthews	48	421	8.8	0	34
1981	Ted Watts	35	284	8.1	1	52
1982	Greg Pruitt	26	209	8.0	0	25
1983	Greg Pruitt	58	668	11.5	1	97
1984	Greg Pruitt	53	473	8.9	0	38
1985	Fulton Walker	62	692	11.2	0	32
1986	Fulton Walker	49	440	9.0	1	70
1987	Chris Woods	26	189	7.3	0	34
1988	Tim Brown	49	444	9.1	0	36
1989	Stefon Adams	19	156	8.2	Ō	15
1990	Tim Brown	34	295	8.7	0	39
1991	Tim Brown	29	330	11.4	1	75
1992	Tim Brown	37	383	10.4	0	40
1993	Tim Brown	40	465	11.6	1	74
1994	Tim Brown	40	487	12.2	0	48
1995	Tim Brown	36	364	10.1	0	38
1996	Tim Brown	32	272	8.5	0	36
1997	Desmond Howard	27	210	7.8	0	31
1998	Desmond Howard	45	541	12.0	2	75
1999	Darrien Gordon	42	397	9.5	0	78
2000	Darrien Gordon	29	258	8.9	0	36
2001	David Dunn	19	169	8.9	0	23
2002	Phillip Buchanon	15	178	14.0	1	83
0000	Dhillin Dunhanan	20	404	13.6	0	80
2003	Phillip Buchanon	36	491		2	
2004	Phillip Buchanon	21	121	5.8	0	18
	Phillip Buchanon Chris Carr				0 0	
2004	Phillip Buchanon	21	121	5.8	0	18
2004 2005 2006	Phillip Buchanon Chris Carr Chris Carr	21 34 35	121 186 216	5.8 5.5 6.2	0 0 0	18 34 35
2004 2005 2006 2007	Phillip Buchanon Chris Carr Chris Carr Johnnie Lee Higgins	21 34 35 15	121 186 216 103	5.8 5.5 6.2 5.2	0 0 0	18 34 35 54
2004 2005 2006	Phillip Buchanon Chris Carr Chris Carr	21 34 35	121 186 216	5.8 5.5 6.2	0 0 0	18 34 35
2004 2005 2006 2007	Phillip Buchanon Chris Carr Chris Carr Johnnie Lee Higgins	21 34 35 15 44	121 186 216 103 570	5.8 5.5 6.2 5.2 13.0	0 0 0	18 34 35 54
2004 2005 2006 2007	Phillip Buchanon Chris Carr Chris Carr Johnnie Lee Higgins	21 34 35 15 44	121 186 216 103 570	5.8 5.5 6.2 5.2 13.0	0 0 0 0 3	18 34 35 54
2004 2005 2006 2007	Phillip Buchanon Chris Carr Chris Carr Johnnie Lee Higgins	21 34 35 15 44	121 186 216 103 570	5.8 5.5 6.2 5.2 13.0	0 0 0	18 34 35 54
2004 2005 2006 2007 2008	Phillip Buchanon Chris Carr Chris Carr Johnnie Lee Higgins Johnnie Lee Higgins	21 34 35 15 44 KIC No.	121 186 216 103 570 KOFF RE Yds.	5.8 5.5 6.2 5.2 13.0 TURNS Avg.	0 0 0 0 3	18 34 35 54 93
2004 2005 2006 2007 2008	Phillip Buchanon Chris Carr Chris Carr Johnnie Lee Higgins Johnnie Lee Higgins	21 34 35 15 44 KIC No.	121 186 216 103 570 **KOFF RE' Yds. 852	5.8 5.5 6.2 5.2 13.0 TURNS Avg. 28.4	0 0 0 0 3	18 34 35 54 93 LR 78
2004 2005 2006 2007 2008 1960 1961	Phillip Buchanon Chris Carr Chris Carr Johnnie Lee Higgins Johnnie Lee Higgins Jack Larscheid George Fleming	21 34 35 15 44 KIC No. 30 29	121 186 216 103 570 **KOFF RE' Yds. 852 588	5.8 5.5 6.2 5.2 13.0 TURNS Avg. 28.4 20.3	0 0 0 0 3 3	18 34 35 54 93 LR 78 36
2004 2005 2006 2007 2008	Phillip Buchanon Chris Carr Chris Carr Johnnie Lee Higgins Johnnie Lee Higgins	21 34 35 15 44 KIC No.	121 186 216 103 570 **KOFF RE' Yds. 852	5.8 5.5 6.2 5.2 13.0 TURNS Avg. 28.4	0 0 0 0 3	18 34 35 54 93 LR 78
2004 2005 2006 2007 2008 1960 1961	Phillip Buchanon Chris Carr Chris Carr Johnnie Lee Higgins Johnnie Lee Higgins Jack Larscheid George Fleming	21 34 35 15 44 KIC No. 30 29	121 186 216 103 570 **KOFF RE' Yds. 852 588	5.8 5.5 6.2 5.2 13.0 TURNS Avg. 28.4 20.3	0 0 0 0 3 3	18 34 35 54 93 LR 78 36
2004 2005 2006 2007 2008 1960 1961 1962 1963	Phillip Buchanon Chris Carr Chris Carr Johnnie Lee Higgins Johnnie Lee Higgins Jack Larscheid George Fleming Bo Roberson Bo Roberson	21 34 35 15 44 KIC No. 30 29 27 38	121 186 216 103 570 **KOFF RE' Yds. 852 588 748 809	5.8 5.5 6.2 5.2 13.0 TURNS Avg. 28.4 20.3 27.7 21.2	0 0 0 0 3 TD 0 0 1	18 34 35 54 93 LR 78 36 87 58
2004 2005 2006 2007 2008 1960 1961 1962 1963 1964	Phillip Buchanon Chris Carr Chris Carr Johnnie Lee Higgins Johnnie Lee Higgins Jack Larscheid George Fleming Bo Roberson Bo Roberson Bo Roberson	21 34 35 15 44 KIC No. 30 29 27 38 36	121 186 216 103 570 **KOFF RE' Yds. 852 588 748 809 975	5.8 5.5 6.2 5.2 13.0 TURNS Avg. 28.4 20.3 27.7 21.2 27.0	0 0 0 0 3 3 TD 0 0 1	18 34 35 54 93 LR 78 36 87 58
2004 2005 2006 2007 2008 1960 1961 1962 1963 1964 1965	Phillip Buchanon Chris Carr Chris Carr Johnnie Lee Higgins Johnnie Lee Higgins Jack Larscheid George Fleming Bo Roberson Bo Roberson Bo Roberson Larry Todd	21 34 35 15 44 KIC No. 30 29 27 38 36 20	121 186 216 103 570 :KOFF RE Yds. 852 588 748 809 975 461	5.8 5.5 6.2 5.2 13.0 TURNS Avg. 28.4 20.3 27.7 21.2 27.0 23.1	0 0 0 0 3 3 TD 0 0 1 0	18 34 35 54 93 LR 78 36 87 58 59 50
2004 2005 2006 2007 2008 1960 1961 1962 1963 1964	Phillip Buchanon Chris Carr Chris Carr Johnnie Lee Higgins Johnnie Lee Higgins Jack Larscheid George Fleming Bo Roberson Bo Roberson Bo Roberson	21 34 35 15 44 KIC No. 30 29 27 38 36	121 186 216 103 570 **KOFF RE' Yds. 852 588 748 809 975	5.8 5.5 6.2 5.2 13.0 TURNS Avg. 28.4 20.3 27.7 21.2 27.0	0 0 0 0 3 3 TD 0 0 1	18 34 35 54 93 LR 78 36 87 58
2004 2005 2006 2007 2008 1960 1961 1962 1963 1964 1965	Phillip Buchanon Chris Carr Chris Carr Johnnie Lee Higgins Johnnie Lee Higgins Jack Larscheid George Fleming Bo Roberson Bo Roberson Bo Roberson Larry Todd Pervis Atkins	21 34 35 15 44 KIC No. 30 29 27 38 36 20	121 186 216 103 570 :KOFF RE Yds. 852 588 748 809 975 461	5.8 5.5 6.2 5.2 13.0 TURNS Avg. 28.4 20.3 27.7 21.2 27.0 23.1	0 0 0 0 3 3 TD 0 0 1 0	18 34 35 54 93 LR 78 36 87 58 59 50
2004 2005 2006 2007 2008 1960 1961 1962 1963 1964 1965 1966 1967	Phillip Buchanon Chris Carr Chris Carr Johnnie Lee Higgins Johnnie Lee Higgins Jack Larscheid George Fleming Bo Roberson Bo Roberson Bo Roberson Larry Todd Pervis Atkins Dave Grayson	21 34 35 15 44 KIC No. 30 29 27 38 36 20 29 19	121 186 216 103 570 **KOFF RE' Yds. 852 588 748 809 975 461 608 405	5.8 5.5 6.2 5.2 13.0 TURNS Avg. 28.4 20.3 27.7 21.2 27.0 23.1 21.0 21.3	0 0 0 0 3 3 TD 0 0 0 0	18 34 35 54 93 LR 78 36 87 58 59 50 35 29
2004 2005 2006 2006 2007 2008 1960 1961 1962 1963 1964 1965 1966 1967 1968	Phillip Buchanon Chris Carr Chris Carr Johnnie Lee Higgins Johnnie Lee Higgins Jack Larscheid George Fleming Bo Roberson Bo Roberson Bo Roberson Larry Todd Pervis Atkins Dave Grayson George Atkinson	21 34 35 15 44 KIC No. 30 29 27 38 36 20 29 19	121 186 216 103 570 *KOFF RE' Yds. 852 588 748 809 975 461 608 405 802	5.8 5.5 6.2 5.2 13.0 FURNS Avg. 28.4 20.3 27.7 21.2 27.0 23.1 21.0 21.3 25.1	0 0 0 0 3 3 TD 0 0 0 0	18 34 35 54 93 LR 78 36 87 58 59 50 35 29
2004 2005 2006 2007 2008 1960 1961 1962 1963 1964 1965 1966 1967 1968	Phillip Buchanon Chris Carr Chris Carr Johnnie Lee Higgins Johnnie Lee Higgins Johnnie Lee Higgins Jack Larscheid George Fleming Bo Roberson Bo Roberson Bo Roberson Larry Todd Pervis Atkins Dave Grayson George Atkinson George Atkinson	21 34 35 15 44 KIC No. 30 29 27 38 36 20 29 19 32 16	121 186 216 103 570 *KOFF RE' Yds. 852 588 748 809 975 461 608 405 802 382	5.8 5.5 6.2 5.2 13.0 TURNS Avg. 28.4 20.3 27.7 21.2 27.0 23.1 21.0 21.3 25.1 23.9	0 0 0 0 3 3 TD 0 0 1 0 0 0 0	18 34 35 54 93 LR 78 36 87 59 50 35 29 60 39
2004 2005 2006 2006 2007 2008 1960 1961 1962 1963 1964 1965 1966 1967 1968	Phillip Buchanon Chris Carr Chris Carr Johnnie Lee Higgins Johnnie Lee Higgins Jack Larscheid George Fleming Bo Roberson Bo Roberson Bo Roberson Larry Todd Pervis Atkins Dave Grayson George Atkinson	21 34 35 15 44 KIC No. 30 29 27 38 36 20 29 19	121 186 216 103 570 *KOFF RE' Yds. 852 588 748 809 975 461 608 405 802	5.8 5.5 6.2 5.2 13.0 FURNS Avg. 28.4 20.3 27.7 21.2 27.0 23.1 21.0 21.3 25.1	0 0 0 0 3 3 TD 0 0 0 0	18 34 35 54 93 LR 78 36 87 58 59 50 35 29
2004 2005 2006 2007 2008 1960 1961 1962 1963 1964 1965 1966 1967 1968 1969 1969	Phillip Buchanon Chris Carr Chris Carr Johnnie Lee Higgins Johnnie Lee Higgins Johnnie Lee Higgins Jack Larscheid George Fleming Bo Roberson Bo Roberson Bo Roberson Larry Todd Pervis Atkins Dave Grayson George Atkinson George Atkinson	21 34 35 15 44 KIC No. 30 29 27 38 36 20 29 19 32 16	121 186 216 103 570 *KOFF RE' Yds. 852 588 748 809 975 461 608 405 802 382	5.8 5.5 6.2 5.2 13.0 TURNS Avg. 28.4 20.3 27.7 21.2 27.0 23.1 21.0 21.3 25.1 23.9 25.0	0 0 0 0 3 3 TD 0 0 0 0 0 0 0 0	18 34 35 54 93 LR 78 36 87 59 50 35 29 60 39
2004 2005 2006 2007 2008 1960 1961 1962 1963 1964 1965 1966 1967 1968 1969 1969 1970	Phillip Buchanon Chris Carr Chris Carr Johnnie Lee Higgins Johnnie Lee Higgins Johnnie Lee Higgins Jack Larscheid George Fleming Bo Roberson Bo Roberson Bo Roberson Larry Todd Pervis Atkins Dave Grayson George Atkinson George Atkinson George Atkinson Clarence Davis	21 34 35 15 44 KIC No. 30 29 27 38 36 20 29 19 32 16 23 27	121 186 216 103 570 **KOFF RE' Yds. 852 588 748 809 975 461 608 405 802 382 574 734	5.8 5.5 6.2 5.2 13.0 TURNS Avg. 28.4 20.3 27.7 21.2 27.0 23.1 21.0 21.3 25.1 23.9 25.0 27.2	0 0 0 0 3 3 TD 0 0 0 0 0 0	18 34 35 54 93 LR 78 36 87 58 59 50 35 29 60 39 44
2004 2005 2006 2007 2008 1960 1961 1962 1963 1964 1965 1966 1967 1968 1969 1970 1971	Phillip Buchanon Chris Carr Chris Carr Johnnie Lee Higgins Johnnie Lee Higgins Johnnie Lee Higgins Jack Larscheid George Fleming Bo Roberson Bo Roberson Bo Roberson Larry Todd Pervis Atkins Dave Grayson George Atkinson George Atkinson George Atkinson Clarence Davis Clarence Davis	21 34 35 15 44 KIC No. 30 29 27 38 36 20 29 19 32 16 23 27 18	121 186 216 103 570 *KOFF RE' Yds. 852 588 748 809 975 461 608 405 802 382 574 734 464	5.8 5.5 6.2 5.2 13.0 FURNS Avg. 28.4 20.3 27.7 21.2 27.0 23.1 21.0 21.3 25.1 23.9 25.0 27.2 25.8	0 0 0 0 3 3 TD 0 0 0 0 0 0 0	18 34 35 54 93 LR 78 36 87 59 50 35 29 60 39 62 44 49
2004 2005 2006 2007 2008 1960 1961 1962 1963 1964 1965 1966 1967 1969 1970 1971 1972 1972	Phillip Buchanon Chris Carr Chris Carr Johnnie Lee Higgins Johnnie Lee Higgins Johnnie Lee Higgins Jack Larscheid George Fleming Bo Roberson Bo Roberson Larry Todd Pervis Atkins Dave Grayson George Atkinson George Atkinson George Atkinson Clarence Davis Clarence Davis Clarence Davis	21 34 35 15 44 KIC No. 30 29 27 38 36 20 29 19 32 16 23 27 18 19	121 186 216 103 570 EKOFF RE Yds. 852 588 748 809 975 461 608 405 802 382 574 734 464 504	5.8 5.5 6.2 5.2 13.0 TURNS Avg. 28.4 20.3 27.7 21.2 27.0 23.1 21.0 21.3 25.1 23.9 25.0 27.2 25.8 26.5	0 0 0 0 3 3 TD 0 0 0 0 0 0	18 34 35 54 93 LR 78 36 87 58 59 50 35 29 60 39 62 44 49 49
2004 2005 2006 2007 2008 1960 1961 1962 1963 1964 1965 1966 1967 1968 1969 1970 1971	Phillip Buchanon Chris Carr Chris Carr Johnnie Lee Higgins Johnnie Lee Higgins Johnnie Lee Higgins Jack Larscheid George Fleming Bo Roberson Bo Roberson Bo Roberson Larry Todd Pervis Atkins Dave Grayson George Atkinson George Atkinson George Atkinson Clarence Davis Clarence Davis	21 34 35 15 44 KIC No. 30 29 27 38 36 20 29 19 32 16 23 27 18	121 186 216 103 570 *KOFF RE' Yds. 852 588 748 809 975 461 608 405 802 382 574 734 464	5.8 5.5 6.2 5.2 13.0 FURNS Avg. 28.4 20.3 27.7 21.2 27.0 23.1 21.0 21.3 25.1 23.9 25.0 27.2 25.8	0 0 0 0 3 3 TD 0 0 0 0 0 0 0	18 34 35 54 93 LR 78 36 87 59 50 35 29 60 39 62 44 49
2004 2005 2006 2007 2008 1960 1961 1962 1963 1964 1965 1966 1967 1968 1969 1970 1971 1971 1972	Phillip Buchanon Chris Carr Chris Carr Johnnie Lee Higgins Johnnie Lee Higgins Johnnie Lee Higgins Jack Larscheid George Fleming Bo Roberson Bo Roberson Larry Todd Pervis Atkins Dave Grayson George Atkinson George Atkinson George Atkinson Clarence Davis Clarence Davis Clarence Davis	21 34 35 15 44 KIC No. 30 29 27 38 36 20 29 19 32 16 23 27 18 19 18	121 186 216 103 570 **KOFF RE' Yds. 852 588 748 809 975 461 608 405 802 382 574 734 464 504	5.8 5.5 6.2 5.2 13.0 TURNS Avg. 28.4 20.3 27.7 21.2 27.0 23.1 21.0 21.3 25.1 23.9 25.0 27.2 25.8 26.5 25.9	0 0 0 0 3 3 TD 0 0 0 0 0 0 0 0	18 34 35 54 93 26 27 87 78 36 87 58 59 50 35 29 60 39 62 44 44 49 76 67
2004 2005 2006 2007 2008 1960 1961 1962 1963 1964 1965 1966 1967 1968 1969 1970 1971 1972 1973 1974 1975	Phillip Buchanon Chris Carr Chris Carr Johnnie Lee Higgins Jack Larscheid George Fleming Bo Roberson Bo Roberson Bo Roberson Larry Todd Pervis Atkins Dave Grayson George Atkinson George Atkinson George Atkinson Clarence Davis Clarence Davis Clarence Davis Harold Hart Harold Hart	21 34 35 15 44 KIC No. 30 29 27 38 36 20 29 19 32 16 23 27 18 19 18	121 186 216 103 570 KOFF RE' Yds. 852 588 748 809 975 461 608 405 802 382 574 734 464 504 466 518	5.8 5.5 6.2 5.2 13.0 TURNS Avg. 28.4 20.3 27.7 21.2 27.0 23.1 21.0 21.3 25.1 23.9 25.0 27.2 25.8 26.5 25.9 30.5	0 0 0 0 3 3 TD 0 0 0 0 0 0 0 0 0 0 0 0 0 0 0 0 0 0	18 34 35 54 93 LR 78 36 87 58 59 50 35 29 60 39 62 44 49 76 67 102
2004 2005 2006 2007 2008 1960 1961 1962 1963 1964 1965 1966 1967 1970 1971 1971 1972 1973 1974 1975	Phillip Buchanon Chris Carr Chris Carr Johnnie Lee Higgins Jack Larscheid George Fleming Bo Roberson Bo Roberson Bo Roberson Larry Todd Pervis Atkins Dave Grayson George Atkinson George Atkinson George Atkinson Clarence Davis Clarence Davis Clarence Davis Harold Hart Harold Hart Harold Hart Rick Jennings	21 34 35 15 44 No. 30 29 27 38 36 20 29 19 32 16 23 27 18 19 18 19 18	121 186 216 103 570 *KOFF RE' Yds. 852 588 748 809 975 461 608 405 802 382 574 734 464 504 466 518 417	5.8 5.5 6.2 5.2 13.0 TURNS Avg. 28.4 20.3 27.7 21.2 27.0 23.1 21.0 21.3 25.1 23.9 25.0 27.2 25.8 26.5 25.9 30.5 26.1	0 0 0 0 3 3 TD 0 0 0 0 0 0 0 0 0 0 0	18 34 35 54 93 LR 78 36 87 58 59 60 39 62 44 49 76 67 102 55
2004 2005 2006 2007 2008 1960 1961 1962 1963 1964 1965 1966 1967 1969 1970 1971 1972 1973 1974 1975 1976	Phillip Buchanon Chris Carr Chris Carr Johnnie Lee Higgins Bo Roberson Bo Roberson Bo Roberson Larry Todd Pervis Atkins Dave Grayson George Atkinson George Atkinson George Atkinson Clarence Davis Clarence Davis Clarence Davis Harold Hart Harold Hart Rick Jennings Carl Garrett	21 34 35 15 44 KIC No. 30 29 27 38 36 20 29 19 32 16 23 27 18 19 18 17 16 21	121 186 216 103 570 EKOFF RE Yds. 852 588 748 809 975 461 608 405 802 382 574 734 464 504 466 518 417 420	5.8 5.5 6.2 5.2 13.0 TURNS Avg. 28.4 20.3 27.7 21.2 27.0 23.1 21.0 21.3 25.1 23.9 25.0 27.2 25.0 27.2 25.9 30.5 26.1 20.0	0 0 0 0 3 3 TD 0 0 0 0 0 0 0 0 0 0 0 0 0 0 0 0 0 0 0	18 34 35 54 93 29 62 44 49 76 67 102 55 53
2004 2005 2006 2007 2008 1960 1961 1962 1963 1964 1965 1966 1967 1970 1971 1971 1972 1973 1974 1975	Phillip Buchanon Chris Carr Chris Carr Johnnie Lee Higgins Jack Larscheid George Fleming Bo Roberson Bo Roberson Bo Roberson Larry Todd Pervis Atkins Dave Grayson George Atkinson George Atkinson George Atkinson Clarence Davis Clarence Davis Clarence Davis Harold Hart Harold Hart Harold Hart Rick Jennings	21 34 35 15 44 No. 30 29 27 38 36 20 29 19 32 16 23 27 18 19 18 19 18	121 186 216 103 570 *KOFF RE' Yds. 852 588 748 809 975 461 608 405 802 382 574 734 464 504 466 518 417	5.8 5.5 6.2 5.2 13.0 TURNS Avg. 28.4 20.3 27.7 21.2 27.0 23.1 21.0 21.3 25.1 23.9 25.0 27.2 25.8 26.5 25.9 30.5 26.1	0 0 0 0 3 3 TD 0 0 0 0 0 0 0 0 0 0 0	18 34 35 54 93 LR 78 36 87 58 59 60 39 62 44 49 76 67 102 55
2004 2005 2006 2007 2008 1960 1961 1962 1963 1964 1965 1966 1967 1968 1969 1970 1971 1972 1973 1974 1975 1976 1977	Phillip Buchanon Chris Carr Chris Carr Johnnie Lee Higgins Bo Roberson Bo Roberson Bo Roberson Bo Roberson Bo Roberson Bo Roberson George Atkinson George Atkinson George Atkinson George Atkinson Clarence Davis Clarence Davis Clarence Davis Harold Hart Harold Hart Rick Jennings Carl Garrett Arthur Whittington	21 34 35 15 44 KIC No. 30 29 27 38 36 20 29 19 32 16 23 27 18 19 18 17 16 21 23	121 186 216 103 570 **KOFF RE' Yds. 852 588 748 809 975 461 608 405 802 382 574 734 464 504 466 518 417 420 473	5.8 5.5 6.2 5.2 13.0 TURNS Avg. 28.4 20.3 27.7 21.2 27.0 23.1 21.0 21.3 25.1 23.9 25.0 27.2 25.8 26.5 25.9 30.5 26.1 20.0 20.6	0 0 0 0 3 3 TD 0 0 0 0 0 0 0 0 0 0 0 0 0 0 0 0 0 0	18 34 35 54 93 28 78 36 87 58 59 50 35 29 60 39 62 44 49 76 66 67 102 55 31 34
2004 2005 2006 2006 2007 2008 1960 1961 1962 1963 1964 1965 1966 1967 1968 1969 1970 1971 1972 1973 1974 1975 1976 1977 1978	Phillip Buchanon Chris Carr Chris Carr Johnnie Lee Higgins Bo Roberson Bo Roberson Bo Roberson Bo Roberson Bo Roberson Gerge Atkinson George Atkinson George Atkinson George Atkinson George Atkinson Clarence Davis Clarence Davis Clarence Davis Clarence Davis Clarence Davis Harold Hart Harold Hart Harold Hart Rick Jennings Carl Garrett Arthur Whittington Ira Matthews	21 34 35 15 44 KIC No. 30 29 27 38 36 20 29 19 32 16 23 27 18 19 18 17 16 21 23 35	121 186 216 103 570 KOFF RE Yds. 852 588 748 809 975 461 608 405 802 382 574 734 464 504 466 518 417 420 473 873	5.8 5.5 6.2 5.2 13.0 TURNS Avg. 28.4 20.3 27.7 21.2 27.0 23.1 21.0 21.3 25.1 23.9 25.0 27.2 25.8 26.5 25.9 30.5 26.1 20.0 20.6 24.9	0 0 0 0 3 3 TD 0 0 0 0 0 0 0 0 0 0 0 0 0 0 0 0 0 0	18 34 35 54 93 LR 78 36 87 58 59 50 35 29 60 39 62 44 49 76 67 102 55 31 34
2004 2005 2006 2007 2008 1960 1961 1962 1963 1964 1965 1966 1967 1970 1971 1972 1973 1974 1975 1976 1977 1978	Phillip Buchanon Chris Carr Chris Carr Johnnie Lee Higgins Bo Roberson Bo Roberson Bo Roberson Bo Roberson Bo Roberson George Atkins Dave Grayson George Atkinson George Atkinson George Atkinson Clarence Davis Clarence Davis Clarence Davis Harold Hart Harold Hart Harold Hart Hick Jennings Carl Garrett Arthur Whittington Ira Matthews Ira Matthews	21 34 35 15 44 No. 30 29 27 38 36 20 29 19 32 16 23 27 18 19 18 17 16 21 23 35 27 29 29 29 29 29 29 29 29 29 29	121 186 216 103 570 *KOFF RE' Yds. 852 588 748 809 975 461 608 405 802 382 574 734 464 504 466 518 417 420 473 873 585	5.8 5.5 6.2 5.2 13.0 TURNS Avg. 28.4 20.3 27.7 21.2 27.0 23.1 21.0 21.3 25.1 23.9 25.0 27.2 25.8 26.5 25.9 30.5 26.1 20.0 20.	0 0 0 0 3 3 TD 0 0 0 0 0 0 0 0 0 0 0 0 0 0 0 0 0 0	18 34 35 54 93 LR 78 36 87 58 59 60 35 29 60 39 62 44 49 76 67 102 55 31 34 104 45
2004 2005 2006 2007 2008 1960 1961 1962 1963 1964 1965 1966 1967 1968 1999 1970 1971 1972 1973 1974 1975 1976 1977 1978 1979 1979	Phillip Buchanon Chris Carr Chris Carr Johnnie Lee Higgins Bo Roberson Bo Roberson Bo Roberson Bo Roberson Bo Roberson Bo Roberson George Atkinson George Atkinson George Atkinson George Atkinson Clarence Davis Clarence Davis Clarence Davis Harold Hart Harold Hart Rick Jennings Carl Garrett Arthur Whittington Ira Matthews Ira Matthews Ira Matthews Arthur Whittington	21 34 35 15 44 KIC No. 30 29 27 38 36 20 29 19 32 16 23 27 18 19 18 17 16 21 23 35	121 186 216 103 570 KOFF RE Yds. 852 588 748 809 975 461 608 405 802 382 574 734 464 504 466 518 417 420 473 873	5.8 5.5 6.2 5.2 13.0 TURNS Avg. 28.4 20.3 27.7 21.2 27.0 23.1 21.0 21.3 25.1 23.9 25.0 27.2 25.8 26.5 25.9 30.5 26.1 20.0 20.6 24.9	0 0 0 0 3 3 TD 0 0 0 0 0 0 0 0 0 0 0 0 0 0 0 0 0 0 0	18 34 35 54 93 LR 78 36 87 58 59 50 35 29 60 39 62 44 49 76 67 102 55 31 34
2004 2005 2006 2007 2008 1960 1961 1962 1963 1964 1965 1966 1967 1970 1971 1972 1973 1974 1975 1976 1977 1978	Phillip Buchanon Chris Carr Chris Carr Johnnie Lee Higgins Bo Roberson Bo Roberson Bo Roberson Bo Roberson Bo Roberson George Atkins Dave Grayson George Atkinson George Atkinson George Atkinson Clarence Davis Clarence Davis Clarence Davis Harold Hart Harold Hart Harold Hart Hick Jennings Carl Garrett Arthur Whittington Ira Matthews Ira Matthews	21 34 35 15 44 No. 30 29 27 38 36 20 29 19 32 16 23 27 18 19 18 17 16 21 23 35 27 29 29 29 29 29 29 29 29 29 29	121 186 216 103 570 *KOFF RE' Yds. 852 588 748 809 975 461 608 405 802 382 574 734 464 504 466 518 417 420 473 873 585	5.8 5.5 6.2 5.2 13.0 TURNS Avg. 28.4 20.3 27.7 21.2 27.0 23.1 21.0 21.3 25.1 23.9 25.0 27.2 25.8 26.5 25.9 30.5 26.1 20.0 20.	0 0 0 0 3 3 TD 0 0 0 0 0 0 0 0 0 0 0 0 0 0 0 0 0 0	18 34 35 54 93 LR 78 36 87 58 59 60 35 29 60 39 62 44 49 76 67 102 55 31 34 104 45
2004 2005 2006 2007 2008 1960 1961 1962 1963 1964 1965 1966 1967 1969 1970 1971 1972 1973 1974 1975 1976 1977 1978 1979 1989 1989 1989 1989 1989	Phillip Buchanon Chris Carr Chris Carr Johnnie Lee Higgins Bo Roberson Bo Roberson Bo Roberson Bo Roberson Bo Roberson George Atkinson George Atkinson George Atkinson George Atkinson Clarence Davis Harold Hart Harold Hart Rick Jennings Carl Garrett Arthur Whittington Ira Matthews Ira Matthews Arthur Whittington Greg Pruitt	21 34 35 15 44 KIC No. 30 29 27 38 36 20 29 19 32 16 23 27 18 19 18 17 16 21 23 35 19 19 19 10 11 11 12 13 14 15 16 16 16 17 16 16 17 16 16 16 16 16 16 16 16 16 16	121 186 216 103 570 **KOFF RE' Yds. 852 588 748 809 975 461 608 405 802 382 574 734 464 504 466 518 417 420 473 873 585 563 371	5.8 5.5 6.2 5.2 13.0 TURNS Avg. 28.4 20.3 27.7 21.2 27.0 23.1 21.0 21.3 25.1 23.9 25.0 27.2 25.8 26.5 25.9 30.5 26.1 20.0 20.	0 0 0 0 3 3 TD 0 0 0 0 0 0 0 0 0 0 0 0 0 0 0 0 0 0	18 34 35 54 93 28 78 36 87 58 59 50 35 29 60 39 62 44 49 76 67 102 55 31 34 104 45 47 55
2004 2005 2006 2007 2008 1960 1961 1962 1963 1964 1965 1966 1967 1970 1971 1972 1973 1974 1975 1976 1977 1978 1979 1980 1980 1981	Phillip Buchanon Chris Carr Chris Carr Johnnie Lee Higgins Bo Roberson Bo Roberson Bo Roberson Bo Roberson George Atkinson George Atkinson George Atkinson George Atkinson George Atkinson Clarence Davis Clarence Davis Clarence Davis Clarence Davis Harold Hart Harold Hart Harold Hart Harold Hart Harold Hart Harold Hart Mick Jennings Carl Garrett Arthur Whittington Ira Matthews Ira Matthews Arthur Whittington Greg Pruitt Cle Montgomery	21 34 35 15 44 No. 30 29 27 38 36 20 29 19 32 16 23 27 18 19 18 17 16 21 23 25 27 29 29 29 29 29 29 20 20 20 21 22 23 24 25 26 26 27 27 28 29 20 20 20 20 20 20 20 20 20 20	121 186 216 103 570 *KOFF RE' Yds. 852 588 748 809 975 461 608 405 802 382 574 734 464 504 466 518 417 420 473 873 585 563 371 464	5.8 5.5 6.2 5.2 13.0 TURNS Avg. 28.4 20.3 27.7 21.2 27.0 23.1 21.0 21.3 25.1 23.9 25.0 27.2 25.8 26.5 25.9 30.5 26.1 20.0 20.	0 0 0 0 3 3 TD 0 0 0 0 0 0 0 0 0 0 0 0 0 0 0 0 0 0	18 34 35 54 93 LR 78 36 87 58 59 60 39 62 44 9 76 60 71 02 55 31 34 104 45 47 555 48
2004 2005 2006 2007 2008 1960 1961 1962 1963 1964 1965 1966 1967 1970 1971 1972 1973 1974 1975 1977 1978 1979 1979 1979 1979 1979 1979	Phillip Buchanon Chris Carr Chris Carr Johnnie Lee Higgins Bo Roberson Bo Roberson Bo Roberson Bo Roberson Bo Roberson Bo Roberson Garoge Atkins Dave Grayson George Atkinson George Atkinson George Atkinson Clarence Davis Clarence Davis Clarence Davis Harold Hart Harold Hart Harold Hart Arthur Whittington Ira Matthews Ira Matthews Ira Matthews Arthur Whittington Greg Pruitt Cle Montgomery Dokie Williams	21 34 35 15 44 KIC No. 30 29 27 38 36 20 29 19 32 16 23 27 18 19 18 17 16 21 23 35 24 25 26 27 28 29 29 29 29 29 20 20 20 20 21 21 22 23 24 25 26 27 27 28 29 20 20 20 20 20 20 20 20 20 20	121 186 216 103 570 *KOFF RE' Yds. 852 588 748 809 975 461 608 405 802 382 574 734 466 518 417 420 473 873 585 563 371 464 621	5.8 5.5 6.2 5.2 13.0 TURNS Avg. 28.4 20.3 27.7 21.2 27.0 23.1 21.0 21.3 25.1 23.9 25.0 27.2 25.8 26.5 25.9 30.5 26.1 20.0 20.6 24.9 20.2 22.5 28.4 22.1 25.9	0 0 0 0 3 3 TD 0 0 0 0 0 0 0 0 0 0 0 0 0 0 0 0 0 0 0	18 34 35 54 93 LR 78 36 87 58 59 50 35 29 60 39 62 44 49 76 67 102 55 31 34 104 45 47 55 48 62
2004 2005 2006 2007 2008 1960 1961 1962 1963 1964 1965 1966 1967 1970 1971 1972 1973 1974 1975 1976 1977 1978 1979 1980 1980 1981	Phillip Buchanon Chris Carr Chris Carr Johnnie Lee Higgins Bo Roberson Bo Roberson Bo Roberson Bo Roberson George Atkinson George Atkinson George Atkinson George Atkinson George Atkinson Clarence Davis Clarence Davis Clarence Davis Clarence Davis Harold Hart Harold Hart Harold Hart Harold Hart Harold Hart Harold Hart Mick Jennings Carl Garrett Arthur Whittington Ira Matthews Ira Matthews Arthur Whittington Greg Pruitt Cle Montgomery	21 34 35 15 44 No. 30 29 27 38 36 20 29 19 32 16 23 27 18 19 18 17 16 21 23 25 27 29 29 29 29 29 29 20 20 20 21 22 23 24 25 26 26 27 27 28 29 20 20 20 20 20 20 20 20 20 20	121 186 216 103 570 *KOFF RE' Yds. 852 588 748 809 975 461 608 405 802 382 574 734 464 504 466 518 417 420 473 873 585 563 371 464	5.8 5.5 6.2 5.2 13.0 TURNS Avg. 28.4 20.3 27.7 21.2 27.0 23.1 21.0 21.3 25.1 23.9 25.0 27.2 25.8 26.5 25.9 30.5 26.1 20.0 20.	0 0 0 0 3 3 TD 0 0 0 0 0 0 0 0 0 0 0 0 0 0 0 0 0 0	18 34 35 54 93 LR 78 36 87 58 59 60 39 62 44 9 76 60 71 02 55 31 34 104 45 47 555 48
2004 2005 2006 2007 2008 1960 1961 1962 1963 1964 1965 1966 1967 1968 1997 1970 1971 1972 1978 1979 1979 1979 1979 1979 1979 1979	Phillip Buchanon Chris Carr Chris Carr Johnnie Lee Higgins Bo Roberson Carry Todd Pervis Atkins Dave Grayson George Atkinson George Atkinson George Atkinson Clarence Davis Clarence Davis Clarence Davis Harold Hart Harold Hart Harold Hart Rick Jennings Carl Garrett Arthur Whittington Ira Matthews Ira Matthews Ira Matthews Ira Mittington Greg Pruitt Cle Montgomery Dokie Williams Fulton Walker	21 34 35 15 44 No. 30 29 27 38 36 20 29 19 32 16 23 27 18 19 18 17 16 21 23 35 29 29 21 21 22 23 24 25 26 27 28 29 29 20 20 20 20 20 20 20 20 20 20	121 186 216 103 570 !KOFF RE' Yds. 852 588 748 809 975 461 608 405 802 382 574 734 464 504 466 518 417 420 473 873 585 563 371 464 621 467	5.8 5.5 6.2 5.2 13.0 TURNS Avg. 28.4 20.3 27.7 21.2 27.0 23.1 21.0 21.3 25.1 23.9 25.0 27.2 25.8 26.5 25.9 30.5 26.1 20.0 20.6 24.9 20.2 22.5 28.4 22.1 25.9 22.1 22.5 23.1 24.9 25.1 25.1 26.5 27.7 27.0 27.	0 0 0 0 3 3 TD 0 0 0 0 0 0 0 0 0 0 0 0 0 0 0 0 0 0	18 34 35 54 93 28 78 36 87 58 59 50 35 29 60 39 62 44 49 76 67 102 55 31 34 104 45 47 55 48 47 55 47 55 48 55 48 55 55 55 55 55 56 57 57 57 57 57 57 57 57 57 57 57 57 57
2004 2005 2006 2006 2007 2008 1960 1961 1962 1963 1964 1966 1967 1968 1969 1970 1971 1972 1973 1974 1975 1976 1977 1978 1979 1980 1981 1982 1983 1984 1982 1983 1984	Phillip Buchanon Chris Carr Chris Carr Johnnie Lee Higgins Bo Roberson Bo Roberson Bo Roberson Bo Roberson Bo Roberson George Atkinson George Atkinson George Atkinson George Atkinson Clarence Davis Clarence Davis Clarence Davis Clarence Davis Clarence Davis Clarence Davis Harold Hart Harold Hart Harold Hart Hick Jennings Carl Garrett Arthur Whittington Ira Matthews Ira Matthews Arthur Whittington Greg Pruitt Cle Montgomery Dokie Williams Fulton Walker Stefon Adams	21 34 35 15 44 No. 30 29 27 38 36 20 29 19 32 16 23 27 18 19 18 17 16 21 23 35 29 21 14 21 22 23 25 26 27 28 29 29 20 20 21 22 23 24 25 26 27 27 28 29 29 20 20 20 20 20 20 20 20 20 20	121 186 216 103 570 **KOFF RE' Yds. 852 588 748 809 975 461 608 405 802 382 574 734 464 504 466 518 417 420 473 873 585 563 371 464 621 467 573	5.8 5.5 6.2 5.2 13.0 TURNS Avg. 28.4 20.3 27.7 21.2 27.0 23.1 21.0 21.3 25.1 23.9 25.0 27.2 25.8 26.5 25.9 30.5 26.1 20.0 20.2 22.5 24.9 20.2 22.5 28.4 22.1 25.9 26.1 27.0 27.	0 0 0 0 3 3 TD 0 0 0 0 0 0 0 0 0 0 0 0 0 0 0 0 0 0	18 34 35 54 93 28 78 36 87 58 59 50 39 62 44 49 76 67 102 55 31 104 45 47 45 48 62 57 51
2004 2005 2006 2007 2008 1960 1961 1962 1963 1964 1965 1966 1967 1970 1971 1972 1973 1974 1975 1976 1977 1978 1979 1980 1981 1982 1983 1984 1982 1983 1984 1985	Phillip Buchanon Chris Carr Chris Carr Johnnie Lee Higgins Bo Roberson Bo Roberson Bo Roberson Bo Roberson Gorge Atkinson George Atkinson George Atkinson George Atkinson George Atkinson Clarence Davis Clarence Davis Clarence Davis Harold Hart Harold Hart Harold Hart Harold Hart Harold Hart Whittington Ira Matthews Ira Matthews Arthur Whittington Greg Pruitt Cle Montgomery Dokie Williams Fulton Walker Stefon Adams Vance Mueller	21 34 35 15 44 No. 30 29 27 38 36 20 29 19 32 16 23 27 18 19 18 17 16 21 23 35 29 21 21 22 23 24 25 26 27 27 28 29 29 29 27 27 28 29 29 29 20 21 21 22 23 24 25 26 26 27 27 28 29 29 20 20 20 20 20 20 20 20 20 20	121 186 216 103 570 KOFF RE Yds. 852 588 748 809 975 461 608 405 802 382 574 734 464 504 466 518 417 420 473 873 585 563 371 464 621 467 573 588	5.8 5.5 6.2 13.0 TURNS Avg. 28.4 20.3 27.7 21.2 27.0 23.1 21.0 21.3 25.1 23.9 25.0 27.2 25.8 26.5 25.9 30.5 26.1 20.0 20.6 24.9 20.2 22.5 28.4 22.1 25.9 22.2 21.8	0 0 0 0 3 3 TD 0 0 0 0 0 0 0 0 0 0 0 0 0 0 0 0 0 0	18 34 35 54 93 29 67 58 59 60 35 29 60 39 62 44 49 76 67 102 55 31 34 104 45 47 55 48 62 57 58 68 68 68 68 68 68 68 68 68 68 68 68 68
2004 2005 2006 2006 2007 2008 1960 1961 1962 1963 1964 1966 1967 1968 1969 1970 1971 1972 1973 1974 1975 1976 1977 1978 1979 1980 1981 1982 1983 1984 1982 1983 1984	Phillip Buchanon Chris Carr Chris Carr Johnnie Lee Higgins Bo Roberson Bo Roberson Bo Roberson Bo Roberson Bo Roberson George Atkinson George Atkinson George Atkinson George Atkinson Clarence Davis Clarence Davis Clarence Davis Clarence Davis Clarence Davis Clarence Davis Harold Hart Harold Hart Harold Hart Hick Jennings Carl Garrett Arthur Whittington Ira Matthews Ira Matthews Arthur Whittington Greg Pruitt Cle Montgomery Dokie Williams Fulton Walker Stefon Adams	21 34 35 15 44 No. 30 29 27 38 36 20 29 19 32 16 23 27 18 19 18 17 16 21 23 35 29 21 14 21 22 23 25 26 27 28 29 29 20 20 21 22 23 24 25 26 27 27 28 29 29 20 20 20 20 20 20 20 20 20 20	121 186 216 103 570 **KOFF RE' Yds. 852 588 748 809 975 461 608 405 802 382 574 734 464 504 466 518 417 420 473 873 585 563 371 464 621 467 573	5.8 5.5 6.2 5.2 13.0 TURNS Avg. 28.4 20.3 27.7 21.2 27.0 23.1 21.0 21.3 25.1 23.9 25.0 27.2 25.8 26.5 25.9 30.5 26.1 20.0 20.2 22.5 24.9 20.2 22.5 28.4 22.1 25.9 26.1 27.0 27.	0 0 0 0 3 3 TD 0 0 0 0 0 0 0 0 0 0 0 0 0 0 0 0 0 0	18 34 35 54 93 28 78 36 87 58 59 50 39 62 44 49 76 67 102 55 31 104 45 47 45 48 62 57 51

1989	Stefon Adams	22	425	19.3	0
1990	Jamie Holland	32	655	20.5	0
1991	Jamie Holland	22	421	19.1	0
1992	Alexander Wright	18	325	18.1	0
1993	Raghib Ismail	25	605	24.2	0
1994	Raghib Ismail	43	923	21.5	0
1995	Raghib Ismail	36	706	19.6	0
1996	Carl Kidd	29	622	21.4	0
1997	Desmond Howard	61	1318	21.6	0
1998	Desmond Howard	49	1040	21.1	0
1999	Napoleon Kaufman	42	831	19.8	0
2000	David Dunn	44	1073	24.4	1
2001	Terry Kirby	46	1066	23.2	1
2002	Marcus Knight	29	705	25.5	0
2003	Doug Gabriel	29	646	22.3	1
2004	Doug Gabriel	53	1140	21.5	0
2005	Chris Carr	73	1752	24.0	0
2006	Chris Carr	69	1762	25.5	0
2007	Chris Carr	59	1327	25.5	0
2008	Johnnie Lee Higgins	36	842	23.4	0
2000	201111110 200 1 Hgg.110	00	0.2	20	·
			PUNTIN	G	
		No.	Yds.	Avg.	LP
1960	Wayne Crow	76	2958	38.9	72
1961	Wayne Crow	61	2613	42.8	77
1962	Cotton Davidson	40	1569	39.2	64
1963	Mike Mercer	75	3007	40.0	53
1964	Mike Mercer	58	2446	42.1	67
1965	Mike Mercer	75	3079	41.1	70
1966	Mike Eischeid	64	2703	42.2	56
1967	Mike Eischeid	76	3364	44.3	62
1968	Mike Eischeid	64	2788	43.6	72
1969	Mike Eischeid	69	2944	42.7	58
1970	Mike Eischeid	79	3121	39.5	57
1971	Jerry DePoyster	57	2013	39.4	56
1972	Jerry DePoyster	55	2031	36.9	57
1973	Ray Guy	69	3127	45.3	72
1974	Ray Guy	74	3124	42.2	66
1975	Ray Guy	68	2979	43.8	64
1976	Ray Guy	67	2785	41.6	66
1977	Ray Guy	59	2552	43.3	74
1977	, ,	81	3462	43.3 42.7	69
1976	Ray Guy	69	2939	42.6	71
	Ray Guy				
1980	Ray Guy	71 96	3099	43.6	66
1981	Ray Guy		4195	43.7	69
1982	Ray Guy	47	1839	39.1	57
1983	Ray Guy	79	3384	42.8	67
1984	Ray Guy	91	3809	41.9	63
1985	Ray Guy	89	3627	40.8	68
1986	Ray Guy	90	3620	40.2	64
1987	Stan Talley	56	2277	40.7	63
1988	Jeff Gossett	91	3804	41.8	58
1989	Jeff Gossett	67	2711	40.5	60
1990	Jeff Gossett	60	2315	38.6	57
1991	Jeff Gossett	67	2961	44.2	61
1000	leff Cassett	77	2055	40.0	FC

42.3

41.8

43.9

41.2

39.7

45.0

43.4

40.1

45.9

46.2

42.3

46.9

46.7

45.7

47.5

49.1

48.8

Jeff Gossett

Jeff Gossett

Jeff Gossett

Jeff Gossett

Jeff Gossett

Leo Araguz

Leo Araguz

Leo Araguz

Shane Lechler

RAIDERS SUPERLATIVES

SEASON			150	Clam Daniela	12 22 62 vg. Hauston
	1.000 YARDS		158 156	Clem Daniels Marcus Allen	12-22-63 vs. Houston 12-5-82 vs. Seattle
Yds.	Name	Year	156	Marcus Allen	12-1-85 at Atlanta
1,759	Marcus Allen	1985	156	Tyrone Wheatley	10-22-00 vs. Seattle
1,294	Napoleon Kaufman	1997	155 152	Marcus Allen Napoleon Kaufman	12-2-84 at Miami 11-29-98 vs. Washington
1,273 1,168	Mark van Eeghen Marcus Allen	1977 1984	151	Mark van Eeghen	9-17-78 at Green Bay
1,114	Harvey Williams	1995	149	Larry Todd	11-7-65 at Houston
1,100	Marv Hubbard	1972	146	Charlie Smith	11-12-72 at Cincinnati
1,099	Clem Daniels	1963	146	Tyrone Wheatley	12-16-00 at Seattle
1,080	Mark van Eeghen	1978	146 144	Justin Fargas Clem Daniels	12-2-07 vs. Denver 12-20-64 vs. San Diego
1,046 1,025	Tyrone Wheatley LaMont Jordan	2000 2005	144	Bo Jackson	10-29-89 vs. Washington
1,014	Marcus Allen	1983	143	Mary Hubbard	12-5-71 at Atlanta
1,012	Mark van Eeghen	1976	143	Mark van Eeghen	10-23-77 at N.Y. Jets
1,009	Justin Fargas	2007	143	Mark van Eeghen	11-28-77 vs. Buffalo
	1,000 YARDS F	RECEIVING	143 141	Napoleon Kaufman Tony Teresa	10-25-98 vs. Cincinnati 11-13-60 vs. Buffalo
Yds.	Name	Year	140	Napoleon Kaufman	9-14-97 at Atlanta
1,408	Tim Brown	1997	139	Napoleon Kaufman	9-13-98 vs. N.Y. Giants
1,361	Art Powell	1964	139	Justin Fargas	11-25-07 at Kansas City
1,344 1,342	Tim Brown Tim Brown	1999 1995	138	Kenny King	10-12-80 vs. San Diego
1,309	Tim Brown	1994	136 136	Kenny King Marcus Allen	9-21-80 vs. Washington 9-13-87 at Green Bay
1,304	Art Powell	1963	136	Joe Aska	10-6-96 at N.Y. Jets
1,260	Warren Wells	1968	135	Marcus Allen	11-17-85 vs. Cincinnati
1,247	Todd Christensen	1983	135	Marcus Allen	12-8-85 at Denver
1,211 1,180	Jerry Rice Tim Brown	2002 1993	135	Charlie Garner	12-28-02 vs. Kansas City
1,165	Tim Brown	2001	134 134	Arthur Whittington Harvey Williams	11-5-78 at Kansas City 11-5-95 at Cincinnati
1,153	Todd Christensen	1986	134	Zack Crockett	1-2-05 vs. Jacksonville
1,139	Jerry Rice	2001	133	Mark van Eeghen	11-21-76 at Philadelphia
1,137	Warren Wells	1969	132	LaMont Jordan	12-18-05 vs. Cleveland
1,128 1.111	Tim Brown Cliff Branch	2000 1976	129	Bo Jackson	12-10-90 at Detroit
1,104	Tim Brown	1996	128 128	Harvey Williams LaMont Jordan	10-30-94 vs. Houston 10-1-06 vs. Cleveland
1,092	Cliff Branch	1974	127	Charlie Garner	9-8-02 vs. Seattle
1,069	Mervyn Fernandez	1989	126	Marcus Allen	1-2-83 at San Diego
1,037	Fred Biletnikoff Art Powell	1968	126	Marcus Allen	10-6-85 vs. Kansas City
1,026 1,012	Tim Brown	1966 1998	126	Napoleon Kaufman	9-21-97 at N.Y. Jets
1,007	Todd Christensen	1984	126 125	LaMont Jordan Marv Hubbard	10-2-05 vs. Dallas 9-24-72 at Green Bay
1,005	Randy Moss	2005	123	Pete Banaszak	10-26-69 at San Diego
	3,000 YARDS	PASSING	123	Marcus Allen	12-23-85 at Rams
Yds.	Name	Year	122	LaMont Jordan	10-23-05 vs. Buffalo
4,689	Rich Gannon	2002	122 122	Clem Daniels Marv Hubbard	11-3-63 vs. Kansas City 10-15-72 vs. Buffalo
3,917	Jeff George	1997	122	Napoleon Kaufman	12-19-99 vs. Tampa Bay
3,840 3,828	Rich Gannon Rich Gannon	1999 2001	122	Dominic Rhodes	12-30-07 vs. San Diego
3,759	Kerry Collins	2005	121	Marv Hubbard	12-2-73 at Houston
3,615	Ken Stabler	1979	121 120	LaMont Jordan Clarence Davis	9-23-07 vs Cleveland
3,495	Kerry Collins	2004	119	Marcus Allen	11-16-75 vs. Cleveland 11-10-85 at San Diego
3,430 3,334	Rich Gannon Jeff Hostetler	2000 1994	118	Charlie Smith	11-24-68 at Cincinnati
3,302	Daryle Lamonica	1969	118	Marv Hubbard	12-11-72 vs. N.Y. Jets
3,245	Daryle Lamonica	1968	118	Frank Hawkins	10-23-83 at Dallas
3,242	Jeff Hostetler	1993	117 117	Marv Hubbard Bo Jackson	10-27-74 at San Francisco 12-16-90 vs. Cincinnati
3,227	Daryle Lamonica	1967	117		10-3-04 at Houston (Texans)
	SINGLE (GAME	116	Clarence Davis	10-6-74 at Cleveland
	100 YARDS F	USHING	116	Mark van Eeghen	10-3-77 at Kansas City
Yds.	Name	Game	116 116	Marcus Allen Napoleon Kaufman	9-12-82 at San Francisco
227 221	Napoleon Kaufman Bo Jackson	10-19-97 vs. Denver 11-30-87 at Seattle	116	Napoleon Kaufman	9-22-96 vs. San Diego 9-27-98 at Dallas
200	Clem Daniels	10-20-63 vs. N.Y. Jets	115	Clem Daniels	9-26-65 vs. Houston
187	Clem Daniels	12-9-62 at Houston	115	Marv Hubbard	12-8-73 vs. Kansas City
187	Hewritt Dixon	9-29-68 at Houston	115	Mark van Eeghen	12-21-80 at N.Y. Giants
179	Justin Fargas	9-30-07 at Miami	115 114	Dominic Rhodes Mark van Eeghen	12-23-07 at Jacksonville 10-9-77 at Cleveland
177 173	Michael Bush Marcus Allen	12-28-08 at Tampa Bay 11-24-85 vs. Denver	114	Bo Jackson	12-10-89 vs. Phoenix
167	Clem Daniels	10-25-64 vs. Denver	113	Clem Daniels	10-8-65 at Boston
164	Hewritt Dixon	10-19-70 vs. Washington	112	Mark van Eeghen	12-11-77 vs. Minnesota
164	Darren McFadden	9-14-08 at Kansas City	112	Napoleon Kaufman	10-26-97 at Seattle
162	Napoleon Kaufman	9-28-97 vs. St. Louis	112 111	Tyrone Wheatley Marv Hubbard	11-5-00 vs. Kansas City 11-10-74 vs. Detroit
160 159	Harvey Williams Bo Jackson	10-8-95 vs. Seattle 11-5-89 vs. Cincinnati	111	Marcus Allen	10-28-85 vs. San Diego
159	LaMont Jordan	9-16-07 at Denver	111	Tyrone Wheatley	12-19-99 vs. Tampa Bay
				<u> </u>	

110	Marcus Allen	11-25-84 vs. Indianapolis		
109	Marcus Allen	12-15-85 vs. Seattle		
109	Napoleon Kaufman	11-16-97 at San Diego		
109	Napoleon Kaufman	10-19-97 vs. Denver		
109	Tyrone Wheatley	11-16-03 vs. Minnesota		
107	Wayne Crow	10-1-61 vs. Denver		
107	Mary Hubbard	11-3-74 at Denver		
107	Marcus Allen	10-21-84 at San Diego		
107	Marcus Allen	10-13-85 vs. New Orleans		
107	Eric Dickerson	11-22-92 vs. Denver		
107	Harvey Williams	10-23-94 vs. Atlanta		
107	Justin Fargas	11-23-08 at Denver		
106	Hewritt Dixon	10-25-70 vs. Pittsburgh		
105	Clarence Davis	10-30-77 at Denver		
105	Marcus Allen	9-19-83 vs. Miami		
104	Clem Daniels	11-15-64 vs. Houston		
104	Clem Daniels	12-12-65 vs. N.Y. Jets		
104	Clem Daniels	10-23-66 at N.Y. Jets		
104	Clem Daniels	11-13-66 at San Diego		
104	Hewritt Dixon	9-15-68 at Buffalo		
104	Marcus Allen	9-14-86 at Washington		
104	Napoleon Kaufman	11-24-96 vs. Seattle		
104	Justin Fargas	11-4-07 vs. Houston		
103	Clem Daniels	12-5-65 vs. Denver		
103	Mary Hubbard	10-4-71 at Cleveland		
103	Bo Jackson	11-12-89 at San Diego		
103	Eric Dickerson	11-29-92 at San Diego		
102	Clarence Davis	10-3-77 at Kansas City		
102	Kenny King	11-1-81 vs. New England		
102	Kenny King	12-7-81 vs. Pittsburgh		
102	Marcus Allen	9-7-86 vs. Denver		
102	Marcus Allen	10-23-88 at New Orleans		
102	Tyrone Wheatley	9-26-04 vs. Tampa Bay		
101	Clem Daniels	9-9-62 vs. N.Y. Titans		
101	Charlie Smith	11-19-72 at Denver		
101	Marcus Allen	11-3-85 at Seattle		
101	Harvey Williams	11-27-95 at San Diego		
100	Clarence Davis	11-6-77 vs. Seattle		
100	Booker Russell	11-25-79 at Denver		
100	Tyrone Wheatley	10-3-99 at Seattle		
100	Charlie Garner	11-24-02 at Arizona		
CAREER TOTAL 100-YARD RUSHING GAMES				

100-YARD RUSHING GAMES					
Gms.	Name	Yrs. Played			
22	Marcus Allen	1982-92			
14	Clem Daniels	1961-67			
14	Napoleon Kaufman	1995-00			
10	Marv Hubbard	1969-75			
8	Mark van Eeghen	1974-81			
7	Bo Jackson	1987-90			
7	Tyrone Wheatley	1999-04			
6	LaMont Jordan	2005-07			
5	Clarence Davis	1971-78			
5	Harvey Williams	1994-98			
5	Justin Fargas	2003-08			
4	Hewritt Dixon	1966-70			
4	Kenny King	1980-85			
3	Charlie Smith	1968-74			
3	Charlie Garner	2001-03			
2	Eric Dickerson	1992			
2	Dominic Rhodes	2007			
1	Pete Banaszak	1966-78			
1	Wayne Crow	1960-61			
1	Tony Teresa	1960			
1	Larry Todd	1965-70			
1	Arthur Whittington	1978-81			
1	Booker Russell	1978-79			
1	Frank Hawkins	1981-87			
1	Joe Aska	1995-97			
1	Zack Crockett	1999-06			
1	Amos Zereoue	2004			
1	Darren McFadden	2008			
1	Michael Bush	2008			
133	By 29 Backs				

100 YARDS RECEIVING

Yds.	Name	Game
247	Art Powell	12-22-63 vs. Houston
206	Art Powell	10-8-65 at Boston
198	Warren Wells	10-11-70 vs. Denver

Art Powell	9-7-63 at Houston
Rod Barksdale	12-21-86 vs. Indianapolis
Tim Brown	1-2-94 vs. Denver
Marcus Allen	10-7-84 vs. Seattle
Todd Christensen	11-20-86 at San Diego
Clem Daniels Tim Brown	9-15-63 vs. Buffalo 10-8-00 at San Francisco
Cliff Branch Tim Brown	10-10-76 at San Diego 12-21-97 vs. Jacksonville
Warren Wells	12-8-68 vs. Denver
Cliff Branch	11-7-76 at Chicago
Tim Brown	11-2-97 at Carolina
Tim Brown	11-19-95 vs. Dallas
Jerry Rice	12-22-03 vs. Green Bay
Fred Biletnikoff	11-23-67 at Kansas City
Todd Christensen	11-2-86 vs. Denver
Tim Brown	8-31-97 at Tennessee
Tim Brown	10-31-93 vs. San Diego
Cliff Branch	9-16-79 at Seattle
Tim Brown	10-1-95 at N.Y. Jets
Cliff Branch	11-30-75 vs. Atlanta
Dick Dorsey	12-2-62 at San Diego
Mervyn Fernandez	10-23-88 at New Orleans
Tim Brown	9-8-97 vs. Kansas City
Tim Brown	9-21-97 at N.Y. Jets
Warren Wells	11-30-69 at N.Y. Jets
Art Powell	10-25-64 vs. Denver
Todd Christensen	10-16-83 at Seattle
Art Powell	9-22-63 vs. Boston
Tim Brown	12-3-95 vs. Kansas City
Fred Biletnikoff	10-17-71 vs. Philadelphia
James Jett	9-21-97 at N.Y. Jets
Jerry Porter	12-19-04 vs. Tennessee
Willie Gault	11-5-89 vs. Cincinnati
Tim Brown Fred Biletnikoff	10-14-01 at Indianapolis
	11-3-68 vs. Kansas City 9-29-02 vs. Tennessee
Jerry Rice Tim Brown	12-28-02 vs. Kansas City
Art Powell	11-29-64 at Denver
Dokie Williams	9-28-86 vs. San Diego
Tim Brown	10-8-95 vs. Seattle
Jerry Porter	11-20-05 at Washington
Art Powell	10-10-64 at N.Y. Jets
Ronald Curry	12-5-04 vs. Kansas City
Todd Christensen	12-1-83 at San Diego
Tim Brown	12-26-98 vs. Kansas City
James Jett	11-21-93 at San Diego
Cliff Branch	12-1-74 vs. New England
Cliff Branch	9-19-82 at Atlanta
Fred Biletnikoff	11-24-68 at Cincinnati
Warren Wells	11-2-69 at Cincinnati
Dave Casper	10-3-76 at New England
Todd Christensen	12-18-83 vs. San Diego
Tim Brown	9-18-94 at Denver
Art Powell	9-13-64 vs. Boston
Cliff Branch	10-24-76 vs. Green Bay
Daryl Hobbs	9-24-95 vs. Philadelphia
Jerry Porter	11-28-04 at Denver
Todd Christensen	10-28-85 vs. San Diego
Mike Dyal	12-3-89 vs. Denver
Mervyn Fernandez	9-23-90 vs. Pittsburgh
Art Powell	9-18-66 vs. Kansas City
Warren Wells	11-24-68 at Cincinnati
Tim Brown	9-9-01 at Kansas City
Jerry Rice	10-13-02 at San Diego 9-9-07 vs. Detroit
Ronald Curry Art Powell	12-8-63 vs. San Diego
Fred Biletnikoff	9-20-69 vs. Miami
Cliff Branch	9-23-75 vs. Baltimore
James Lofton	12-6-87 vs. Buffalo
Tim Brown	11-20-94 vs. New Orleans
Dokie Williams	9-8-85 vs. N.Y. Jets
Willie Gault	9-10-89 vs. San Diego
Jerry Rice	11-18-01 vs. San Diego
James Lofton	9-18-88 vs. L.A. Rams
Mervyn Fernandez	10-7-90 at Buffalo
Tim Brown	10-23-94 vs. Atlanta
Randy Moss	9-8-05 at New England

11-30-86 vs. Philadelphia

10-24-99 vs. N.Y. Jets

12-5-93 at Buffalo

9-7-63 at Houston

Jessie Hester

Tim Brown

Tim Brown

Art Powell

129	Randy Moss	10-22-06 vs. Arizona	l 112	Dave Casper	11-5-78 at Kansas City
129	Hewritt Dixon	10-16-66 at Kansas City	112	Calvin Muhammad	10-2-83 at Washington
129	Malcolm Barnwell	9-16-84 at Kansas City	112	Todd Christensen	11-10-85 at San Diego
128	Fred Biletnikoff	10-31-71 vs. Kansas City	112	James Lofton	12-13-87 at Kansas City
128	Bob Chandler	12-21-81 at San Diego	112	James Jett	10-13-96 vs. Detroit
128	Cliff Branch	12-18-82 vs. L.A. Rams	112	Charlie Garner	9-7-03 at Tennessee
128	James Lofton	11-8-87 at Minnesota	111	Mike Siani	9-17-72 at Pittsburgh
127	Art Powell	12-15-63 vs. Denver	111	Mike Siani	9-16-73 at Minnesota
127	Warren Wells	9-27-70 at San Diego	111	Cliff Branch	12-12-82 at Kansas City
127	Tim Brown	12-24-95 vs. Denver	111	Mervyn Fernandez	10-1-89 vs. Seattle
127	Tim Brown	9-13-98 vs. N.Y. Giants	110	Billy Cannon	10-10-64 at N.Y. Jets
127	Randy Moss	9-18-05 vs. Kansas City	110	Fred Biletnikoff	12-7-67 vs. N.Y. Jets
126	Cliff Branch	12-3-79 at New Orleans	110	Fred Biletnikoff	11-9-69 vs. Denver
126	Tim Brown	11-4-96 vs. Denver	110	Raymond Chester	10-19-70 vs. Washington
125	Warren Wells	11-3-68 vs. Kansas City	110	Cliff Branch	11-28-76 vs. Tampa Bay
125	Cliff Branch		110	Jerry Rice	11-26-76 VS. Tampa Bay
		11-17-74 vs. San Diego			
125	Cliff Branch	11-23-80 at Philadelphia	110	Tim Brown	9-28-03 vs. San Diego 11-28-04 at Denver
125	Mervyn Fernandez	12-24-89 at N.Y. Giants	110	Ronald Curry Hewritt Dixon	
125	Raghib Ismail	10-22-95 vs. Indianapolis	109		11-25-64 vs. Denver
125	Tim Brown	11-30-97 vs. Miami	109	Clem Daniels	11-7-65 at Houston
124	Cliff Branch	10-13-74 at San Diego	109	Art Powell	10-23-66 at N.Y. Jets
124	Dave Casper	9-12-76 vs. Pittsburgh	109	Billy Cannon	11-20-66 at Denver
124	Todd Christensen	10-25-87 vs. Seattle	109	Art Powell	12-11-66 vs. Denver
124	Mervyn Fernandez	9-24-89 at Denver	109	Fred Biletnikoff	10-22-67 at Boston
123	Charles Hardy	12-4-60 vs. L.A. Chargers	109	Fred Biletnikoff	11-17-68 vs. N.Y. Jets
123	Cliff Branch	10-20-80 at Pittsburgh	109	Fred Biletnikoff	11-26-70 at Detroit
123	Ethan Horton	11-17-91 vs. Seattle	109	Cliff Branch	9-16-79 at Seattle
123	Randy Moss	10-2-05 vs. Dallas	109	Todd Christensen	12-1-85 at Atlanta
123	Jerry Porter	10-30-05 at Tennessee	109	Tim Brown	12-26-99 at San Diego
122	Derrick Ramsey	11-21-81 vs. San Diego	108	Cliff Branch	11-3-74 at Denver
122	Dokie Williams	12-2-84 at Miami	108	Mark van Eeghen	10-21-79 at N.Y. Jets
122	Steve Smith	9-26-88 at Denver	108	Willie Gault	12-18-88 vs. Seattle
122	Tim Brown	1-2-00 at Kansas City	108	Jerry Rice	12-30-01 at Denver
122	Tim Brown	11-13-00 at Denver	107	Bo Roberson	11-11-62 vs. Houston
121	Art Powell	10-16-64 at Boston	107	Fred Biletnikoff	10-6-68 vs. Boston
121	Fred Biletnikoff	11-24-74 vs. Denver	107	Raymond Chester	10-25-70 vs. Pittsburgh
121	Tim Brown	9-26-99 vs. Chicago	107	Morris Bradshaw	9-10-78 at San Diego
120	Todd Christensen	9-24-84 vs. San Diego	107	Dokie Williams	11-9-86 at Dallas
120	Tim Brown	9-22-96 vs. San Diego	107	Mervyn Fernandez	10-28-91 at Kansas City
120	Ronald Curry	11-18-07 at Minnesota	107	Tim Brown	12-18-94 at Seattle
119	Fred Biletnikoff	10-4-69 at Miami	107	Tim Brown	10-26-97 at Seattle
119	Mervyn Fernandez	12-10-89 vs. Phoenix	106	Warren Wells	9-21-68 at Miami
118	Fred Biletnikoff	10-24-65 vs. Boston	106	Tim Brown	12-8-91 vs. Buffalo
118	Warren Wells	10-27-68 vs. Cincinnati	106	Rickey Dudley	9-28-97 vs. St. Louis
118	Jerry Rice	9-28-03 vs. San Diego	106	James Jett	12-20-98 at San Diego
117	James Jett	11-28-93 at Cincinnati	106	Ronald Curry	12-23-06 vs. Kansas City
117	Willie Gault	12-22-90 at Minnesota	105	Jack Larscheid	9-11-60 vs. Houston
117	Tim Brown	11-14-99 vs. San Diego	105	Warren Wells	11-16-69 vs. San Diego
117	Andre Rison	11-13-00 at Denver	105	Fred Biletnikoff	11-11-73 vs. Pittsburgh
117	Tim Brown	11-25-01 at N.Y. Giants	105	Todd Christensen	9-28-86 vs. San Diego
117	Jerry Porter	10-6-02 at Buffalo	105	Rickey Dudley	12-8-98 at Baltimore
116	Tim Brown	10-18-93 at Denver	104	Alexander Wright	12-19-93 vs. Tampa Bay
116	Tony Teresa	9 -11-60 vs. Houston	104	Art Powell	9-2-66 at Miami
116	Art Powell	12-12-65 vs. N.Y. Jets	104	Dave Casper	10-10-76 at San Diego
116	Art Powell	11-24-66 vs. Buffalo	104	Marcus Allen	10-30-83 vs. Seattle
116	Fred Biletnikoff	10-22-73 at Denver	104	Todd Christensen	12-21-86 vs. Indianapolis
116	Mike Siani	10-22-73 at Denver	104	Mervyn Fernandez	10-2-88 vs. Cincinnati
116	Todd Christensen	9-12-85 at Kansas City	104	Tim Brown	9-13-92 at Cincinnati
116	Rickey Dudley	11-9-97 vs. New Orleans	104	Tim Brown	12-6-98 vs. Miami
116	James Jett	9-20-98 vs. Denver	104	Doug Jolley	12-8-02 at San Diego
116	Randy Moss	12-31-05 vs. N.Y. Giants	103	Cliff Branch	10-31-76 vs. Denver
115	Bo Roberson	10-16-64 at Boston	103	Sam Graddy	9-9-91 at Houston
115	Fred Biletnikoff	11-22-70 vs. San Diego	103	Jerry Rice	11-11-02 at Denver
115	Cliff Branch	11-13-77 vs. Houston	103	Warren Wells	12-7-69 vs. Cincinnati
114	Billy Cannon	9-17-67 vs. Houston	102	Cliff Branch	11-10-74 vs. Detroit
	- 1				
114	Iodd Christensen	11-13-83 vs. Denver	102	Marcus Allen	9-7-86 at Denver
114 114	Fred Biletnikoff	11-5-72 at Kansas City 11-28-88 at Seattle	102 102	Willie Gault Mervyn Fernandez	10-2-88 vs. Cincinnati
	Tim Brown Sam Graddy			Tim Brown	11-19-89 at Houston
114		9-20-92 vs. Cleveland	102		12-17-95 at Seattle
114	Tim Brown	10-7-01 vs. Dallas	101	Clem Daniels	10-29-67 vs. San Diego
113	Warren Wells	12-15-68 at San Diego	101	Warren Wells	10-19-69 vs. Buffalo
113	Fred Biletnikoff	9-20-70 at Cincinnati	101	Dave Casper	10-3-77 at Kansas City
113	Fred Biletnikoff	11-23-75 at Washington	101	Willie Gault	12-10-90 at Detroit
113	Dokie Williams	11-16-86 vs. Cleveland	101	Doug Gabriel	10-23-05 vs. Buffalo
113	James Lofton	10-9-88 vs. Miami	100	Dave Casper	9-10-78 at San Diego
113	Mervyn Fernandez	12-18-88 vs. Seattle	100	Napoleon Kaufman	10-5-97 vs. San Diego
113	Tim Brown	10-31-99 vs. Miami	100	Courtney Anderson	9-25-05 at Philadelphia
113	Jerry Rice	12-8-02 at San Diego	100	Doug Gabriel	12-31-05 vs. N.Y. Giants
113	Jerry Porter	10-24-04 vs. New Orleans	1		
112	Clem Daniels	10-30-66 at Boston	1		
112	Cliff Branch	12-6-76 vs. Cincinnati	1		
			•		

100-YARD RECEIVING GAMES			348	Jim Plunkett	11-20-86 at San Diego
Gms.	Name	Yrs. Played	348	Rich Gannon	9-28-03 vs. San Diego
43	Tim Brown	1988-03	346	Marc Wilson	9-7-86 at Denver
22	Cliff Branch	1972-85	345	Kerry Collins	9-25-05 at Philadelphia
21	Fred Biletnikoff	1965-78	344	Daryle Lamonica	9-21-68 at Miami
17	Art Powell	1963-66	344	Daunte Culpepper	11-18-07 at Minnesota
14	Todd Christensen	1979-88	343	Ken Stabler	9-16-79 at Seattle
13 11	Warren Wells	1967-70 1987-92	343 342	Kerry Collins Ken Stabler	12-5-04 vs. Kansas City 9-12-76 vs. Pittsburgh
9	Mervyn Fernandez Jerry Rice	2001-04	342	Ken Stabler	12-16-79 vs. Seattle
6	Willie Gault	1988-93	342	Rich Gannon	9-9-01 at Kansas City
6	Dave Casper	1974-80,1984	342	Rich Gannon	12-2-02 vs. N.Y. Jets
6	James Jett	1993-02	340	Rich Gannon	11-24-02 at Arizona
6	Jerry Porter	2000-06	339	Ken Stabler	10-10-76 at San Diego
5	Dokie Williams	1983-87	339	Marc Wilson	12-13-87 at Kansas City
5	James Lofton	1987-88	339	Kerry Collins	11-28-04 at Denver
5 4	Randy Moss	2005-06	338 337	Jeff Hostetler Cotton Davidson	9-18-94 at Denver 10-16-64 vs. Boston
3	Clem Daniels Billy Cannon	1961-67 1964-69	337	Marc Wilson	12-6-87 vs. Buffalo
3	Mike Siani	1972-77	336	Daryle Lamonica	12-17-67 vs. N.Y. Jets
3	Marcus Allen	1982-92	335	Vince Evans	10-22-95 vs. Indianapolis
3	Rickey Dudley	1996-00	334	Rich Gannon	10-27-02 at Kansas City
5	Ronald Curry	2002-07	333	Daryle Lamonica	11-30-69 at N.Y. Jets
2	Raymond Chester	1970-72,1978-81	333	Jeff Hostetler	10-8-95 vs. Seattle
2	Hewritt Dixon	1966-70	332	Marc Wilson	10-21-84 at San Diego
2	Bo Roberson	1962-65	332	Rich Gannon	10-13-02 at St. Louis
2	Sam Graddy	1989-92	331 328	Kerry Collins	12-31-05 vs. N.Y. Giants
2 1	Doug Gabriel Morris Bradshaw	2003-06 1974-81	324	Rich Gannon Jay Schroeder	12-8-02 at San Diego 10-2-88 vs. Cincinnati
i	Bob Chandler	1980-82	324	Rich Gannon	1-2-00 at Kansas City
i	Dick Dorsey	1962	322	Jim Plunkett	12-18-83 vs. San Diego
1	Charles Hardy	1960-62	321	Jim Plunkett	11-28-82 at Cincinnati
1	Jack Larscheid	1960-61	319	Jeff Hostetler	12-5-94 at San Diego
1	Derrick Ramsey	1978-82	318	Jim Plunkett	12-18-82 vs. L.A. Rams
1	Tony Teresa	1960	318	Marc Wilson	10-23-83 at Dallas
1	Mark van Eeghen	1974-81	317	Dan Pastorini	9-7-80 at Kansas City
1 1	Calvin Muhammad Malcolm Barnwell	1982-83 1981-84	316 315	Daryle Lamonica Cotton Davidson	10-29-67 vs. San Diego 9-15-63 vs. Buffalo
1	Jessie Hester	1985-87	314	Marc Wilson	9-28-86 vs. San Diego
i	Rod Barksdale	1986	313	Daryle Lamonica	10-19-69 vs. Buffalo
i	Steve Smith	1987-93	313	Ken Stabler	10-22-73 at Denver
1	Mike Dyal	1989-90	313	Jim Plunkett	9-16-84 at Kansas City
1	Ethan Horton	1987, 1989-93	313	Rich Gannon	12-30-01 at Denver
1	Alexander Wright	1992-94	313	Josh McCown	9-9-07 vs. Detroit
1	Daryl Hobbs	1993-95	311	Daryle Lamonica	11-17-68 vs. N.Y. Jets
1	Raghib Ismail	1993-95	311	Rich Gannon	11-18-01 vs. San Diego
1 1	Napoleon Kaufman Andre Rison	1995-00 2000	310 310	Jeff Hostetler Jeff Hostetler	1-2-94 vs. Denver 11-20-94 vs. New Orleans
1	Doug Jolley	2002-03	310	Rich Gannon	10-8-00 at San Francisco
i	Charlie Garner	2001-03	310	Kerry Collins	11-13-05 vs. Denver
1	Courtney Anderson	2004-06	309	Marc Wilson	10-7-84 vs. Seattle
241	By 49 Réceivers		307	Ken Stabler	9-10-78 at San Diego
	300 YARDS	DAGGING	305	Rich Gannon	9-12-04 at Pittsburgh
Yds.	Name	PASSING Game	304	Ken Stabler	10-28-73 at Baltimore
424	Jeff Hostetler	10-31-93 vs. San Diego	304 303	Jeff George Jim Plunkett	11-2-97 at Carolina
419	Cotton Davidson	10-25-64 vs. Denver	303	Jim Plunkett	12-12-82 at Kansas City 9-12-85 at Kansas City
407	Tom Flores	12-22-63 vs. Houston	303	Jeff George	9-13-98 vs. N.Y. Giants
403	Rich Gannon	9-15-02 at Pittsburgh	302	Rich Gannon	12-2-01 vs. Arizona
395	Todd Marinovich	9-20-92 vs. Cleveland	301	Tom Flores	10-16-66 at Kansas City
382	Rich Gannon	11-13-00 at Denver	1	000 VADD D: 00	NING CAMES
381 380	Rich Gannon Jay Schroeder	9-29-02 vs. Tennessee 9-13-92 at Cincinnati	Gms.	300-YARD PASS Name	SING GAMES Yrs. Played
375	Steve Beuerlein	9-18-88 vs. L.A. Rams	20	Rich Gannon	1999-04
374	Jeff George	9-21-97 vs. N.Y. Jets	10	Daryle Lamonica	1967-74
372	Jim Plunkett	10-2-83 at Washington	10	Jim Plunkett	1978-86
371	Kerry Collins	12-19-04 vs. Tennessee	8	Ken Stabler	1970-79
368	Daryle Lamonica	10-27-68 at Cincinnati	8	Marc Wilson	1980-87
367	Marc Wilson	11-2-86 vs. Denver	7	Kerry Collins	2004-05
366	Jim Plunkett Darvle Lamonica	11-30-86 vs. Philadelphia 10-11-70 vs. Denver	6	Jeff Hostetler	1993-95
364 363	Jim Plunkett	9-24-84 vs. San Diego	3	Cotton Davidson Jay Schroeder	1962-69 1988-92
360	Ken Stabler	10-21-79 at N.Y. Jets	3	Jeff George	1997-98
361	Rich Gannon	10-20-02 vs. San Diego	2	Tom Flores	1960-66
358	Cotton Davidson	11-22-64 vs. N.Y. Jets	1	Dan Pastorini	1980
357	Rich Gannon	10-6-02 at Buffalo	1	Steve Beuerlein	1988-90
354	Daryle Lamonica	12-8-68 vs. Denver	1	Todd Marinovich	1991-92
354	Jay Schroeder	12-18-88 vs. Seattle	1	Vince Evans	1987-95
352	Rich Gannon	10-24-99 vs. N.Y. Jets	1	Daunte Culpepper	2007
352 350	Rich Gannon Kerry Collins	11-11-02 at Denver 10-24-04 vs. New Orleans	1 87	Josh McCown By 17 Passers	2007
349	Daryle Lamonica	12-3-67 at San Diego	"	by II Fassels	

RAIDERS IN PROFESSIONAL FOOTBALL HALL OF FAME



JIM OTTO

C Miami (Fla.)

15 Years Joined Raiders: AFL Draft, 1959

Inducted into Pro Football Hall of Fame on Aug. 2, 1980...The only All-League center the American Football League ever had (1960-69)...Chosen to Hall of Fame AFL All-Star Team of the Decade...Named the All-American Football Conference center for three more seasons, 1970-72...Started in 210 consecutive league games, most in Raiders history...Including preseason, postseason and all-star games, he played in 308 games as a Raider...Last of the original Raiders...Participated in nine AFL All-Star Games and in the first three AFC-NFC Pro Bowls...During his 15-year career, the Raiders won seven division championships and the AFL Championship in 1967...Twice winner of the Gorman Award (1968 and 1971) as "Player Who Best Exemplifies the Pride and Spirit of the Oakland Raiders"...Selected to AFL-NFL 25-year All-Star Team...Third AFL player inducted into Hall of Fame...Elected to the Hall of Fame in his first year of eligibility...Rejoined Raiders front office in special projects in 1995.

GEORGE BLANDA

QB-K Kentucky

26 Years Joined Raiders: Trade, Houston, 1967

Inducted into Pro Football Hall of Fame on Aug. 1, 1981...The first player and one of only two in history to celebrate a Silver Anniversary in pro football, ending his NFL career in 1975 with an all-time high 26 seasons...Set an NFL record with 2,002 points...Completed 1,911 passes in career for 26,920 yards and threw for 236 touchdowns...Played in 224 straight games, 340 overall...Raiders all-time scoring leader with 863 points...Led NFL eight times in extra points scored in a season, including 64 in 1961...Missed only 16 of 959 extra point attempts in 26 years...Kicked 335 field goals, including nine of 50 yards or more...Named 1970 Player of the Year for quarterbacking and kicking feats...Winner of 1970 Gorman Award as "Player Who Best Exemplifies the Pride and Spirit of the Oakland Raiders"...Set Raider single-season scoring record with 117 points in 1968...Played in 11 championship games, seven with Raiders...Played on three AFL Championship teams, one with Oakland and two with Houston...Named to AFL-NFL 25-year All-Star Team...Chosen for the Hall of Fame in his first year of eligibility.

WILLIE BROWN

CB Grambling

16 Years Joined Raiders: Trade, Denver, 1967

Inducted into Pro Football Hall of Fame on July 28, 1984...Shares Raider all-time lead in interceptions with 39...All-Pro seven times, played in five AFL All-Star Games and four NFL Pro Bowls...Named to All-Time AFL team at cornerback in 1969...Played in three AFL and six AFC Championship Games with Raiders, plus Super Bowls II and XI...Set Super Bowl record with 75-yard interception return for touchdown against Minnesota in Super Bowl XI...Had two other postseason interception returns for touchdowns — against Miami in 1970 and Pittsburgh in 1973...Intercepted at least one pass for a then-NFL record 16 straight seasons...Intercepted 54 passes in career, with 472 return yards, two touchdowns in league play...Tied NFL record with four interceptions against N.Y. Jets on November 15, 1964...Played in 205 games...MVP in 1965 AFL All-Star Game...Winner of 1968 Gorman Award as "Player Who

Best Exemplifies the Pride and Spirit of the Oakland Raiders"...Raiders defensive captain for 10 years...Selected to AFL-NFL 25-year All-Star team...Chosen to the Hall of Fame in first year of eligibility...Originally signed as free agent by Houston Oilers, played four seasons with Denver Broncos...Served as Raiders defensive backfield coach from 1979-88...Head football coach at Long Beach State in 1991 and at L.A. Jordan High School in 1994...Inducted to Louisiana Sports Hall of Fame in 1992 and into Mississippi Sports Hall of Fame in 1994...Rejoined Raiders in 1995 as Director of Squad Development and returned to on-field coaching, tutoring Raider cornerbacks.

GENE UPSHAW

G Texas A&

15 Years Joined Raiders: 1st round draft choice, 1967

Inducted into Pro Football Hall of Fame on Aug. 8, 1987...All-Pro or All-Conference eight times, played in six Pro Bowls and one AFL All-Star Game...Games played (217) is second-most in team history...Missed only one league game in career...207 consecutive league games and starts are both second on Raider list...First player in NFL history to participate in Super Bowls in three different decades (after 1967,1976 and 1980 seasons)...Holds Raider all-time record with 24 playoff game starts...Offensive team captain for nine years (1973-81)...Only second guard inducted into Pro Football Hall of Fame...During 15-year active pro career, the Raiders made 11 playoff appearances, won eight division titles, one AFL Championship, two AFC titles and two World Championships of Professional Football...Named to AFL-NFL 25-year All-Star, NFL 75th Anniversary All-Time and All-Monday Night Teams... Chosen to the Hall of Fame in first year of eligibility...Served as Executive Director of NFL Players Association from 1983 until his passing in 2008.

FRED BILETNIKOFF

WR Florida State

14 Years Joined Raiders: 2nd round draft choice, 1965

Inducted into Pro Football Hall of Fame on July 30, 1988...No. 2 all-time in history of Silver and Black with 598 career catches...Ranked fourth on the NFL all-time receiving list at time of retirement...Also No. 2 among all-time Raiders in receiving yards (8,974) and receiving touchdowns (76)...Also caught 70 passes for 1,167 yards and 10 touchdowns in postseason games, ranking second on all-time NFL list upon retirement...Played in three AFL title games, five AFC Championships and Super Bowls II and XI...MVP in Super Bowl XI with four catches for 79 yards...Held NFL record of 10 straight seasons with 40 or more receptions (1967-76)... Raiders leading receiver for six consecutive seasons (1968-73)...Led NFL in receiving with 61 catches in 1971, then led AFC in 1972 with 58...All-AFL in 1969, All-AFC in 1970, 1972 and 1973...Played in two AFL All-Star Games and four Pro Bowls...Played in 190 games in 14 seasons...Had 21, 100-yard receiving games...Had four, 100-yard receiving games in playoffs... Never played in a losing season with the Raiders...Originally selected in the second round of the 1965 AFL Draft after record-setting collegiate career at Florida State...Named to Walter Camp All-Century Team...Rejoined Raiders as wide receivers coach in 1989...Award in his name goes to nation's top collegiate wide receiver...Was Raiders wide receivers coach from 1989-94, handled quality control from 1995-96 and returned to coach receivers in 1997 until retiring from coaching following the 2006 season.

ART SHELL

Maryland-Eastern Shore

15 Years Joined Raiders: 3rd round draft choice, 1968

Inducted into Pro Football Hall of Fame on Aug. 5, 1989...All-American Football Conference selection six straight years from 1973-78...All-Pro in 1973, 1974 and 1977...Played in 207

league games, fourth-highest in history of Silver and Black...Selected to play in eight Pro Bowls, second-most of any Raider player, during career which spanned three decades... Played in 23 postseason contests, including eight AFL-AFC Championships and Raider victories in Super Bowls XI and XV...Credited with near-perfect performance in Raiders Super Bowl XI victory over Minnesota, limiting Vikings highly regarded defensive end Jim Marshall to no tackles, sacks or assists during 32-14 win...Played in first 156 games before missing five games due to preseason injury...Launched another streak of 51 straight games...Named to NFL All-Monday Night Team...Originally selected in third round of the 1968 AFL draft after stellar career as a two-way lineman at Maryland-Eastern Shore...Raiders offensive line coach after retiring as a player in 1982 until 1988, when he became head coach of the Silver and Black...Served as head coach of the Raiders until 1994 and re-joined the Silver and Black as head coach in 2006...Also served as NFL assistant with Kansas City and Atlanta and was the NFL's senior vice president for football operations and development.

TED HENDRICKS

LB Miami (Fla.)

15 Years Joined Raiders: Free Agent, 1975

Inducted into Pro Football Hall of Fame on Aug. 4, 1990...Played in every game during his 15 NFL seasons, including nine with Silver and Black...Played in 131 consecutive league games with Raiders, 215 in career, most by any linebacker in NFL history...Member of all three Raider teams that won the World Championship of Professional Football (1976, 1980 and 1983 teams)...Intercepted 26 passes for 332 yards and one touchdown while recovering 16 opponents fumbles...Shares NFL record for most safeties in pro career with four... Also shares postseason NFL record for most opponent's fumbles recovered in career with four...Scored three touchdowns in career — on a fumble recovery, interception return and return of blocked punt...Named All-AFC seven times, All-NFC once and played in eight AFC-NFC Pro Bowls...Second round pick in the 1969 draft by Baltimore Colts...Was a member of Baltimore's Super Bowl V Championship team...Played for Colts before being traded to Green Bay in 1974, then joined Raiders as free agent in 1975...Three-time All-America line-backer/defensive end at the University of Miami...Named to the NFL 75th Anniversary All-Time team in 1994.

AL DAVIS

Scout, Assistant Coach, Head Coach, League Commissioner, Owner

Joined Raiders: 1963

Inducted into Pro Football Hall of Fame on Aug. 1, 1992...Went from assistant coach of the Los Angeles, now San Diego Chargers, to head coach and general manager of the Raiders, to Commissioner of the American Football League and to principal owner and chief executive officer of the Raiders, transforming the failing franchise into pro football's winningest team...In first season in Oakland, team went 10-4 in 1963 with Davis being named Coach of the Year by AP, UPI, Sports Illustrated, Sporting News and his fellow coaches...Became the first sports figure ever honored by the Chamber of Commerce as Oakland's Young Man of the Year...In 1966, became Commissioner of the AFL at 36 and was acclaimed nationally as the driving force who brought on the historic merger between the NFL and AFL...He played a vital role in the development of the game as a participant in the prestigious NFL Competition Committee and the NFL Owners Executive Committee...Has been chosen by a record nine Pro Football Hall of Fame inductees to present them at the Canton, Ohio ceremony — Lance Alworth, Jim Otto, George Blanda, Willie Brown, Gene Upshaw, Fred Biletnikoff, Art Shell, Ted Hendricks and John Madden...Became the first recipient of the NFL Players Association's Retired Players Award of Excellence "for his contributions to the men who played the game" in 1991...As a member of the Executive Committee of the NFL Management Council, Davis was a major factor in achieving a collective bargaining agreement with the players...Was offensive end coach of the Los Angeles Chargers from 1960-62, before being named Raiders head coach/general manager at age 33...He attended Wittenberg College and Syracuse, earning a degree in English while playing football, basketball and baseball in 1950...Named line coach at Adelphi College in New York...His innovative technical football articles published in the leading coaching magazines gained him wide acclaim...Went into the U.S. Army, being assigned as head football coach at Ft. Belvoir, Va....There he molded a national power service team and capped one season by defeating Maryland, national collegiate football champions, in a squad game...On the staff of the Baltimore Colts in 1954, at age 24, concentrating on player personnel...During 1955-56, served as line coach and chief recruiter at The Citadel...Then spent three years at USC as line coach and in 1959, was also defensive coordinator.

MIKE HAYNES

CB Arizona State

14 Years Joined Raiders: Trade, New England, 1983

Inducted into Pro Football Hall of Fame on July 26, 1997...Made nine Pro Bowl appearances in pro career...Credited with 46 career interceptions while playing with the Raiders and New England...Totaled 688 yards in interception returns and returned two interceptions for touchdowns in pro career...Tied for Raiders lead with three interceptions in 1988...Played in 43 consecutive games with Raiders before missing action in mid-season in 1986...Led league in return yards in 1984 with 220 yards on six interception returns, including single longest interception return of 97 yards at Miami...Had 13 career interceptions as a Raider...Joined Raiders in midseason 1983, played in final five league games plus three playoff wins...Had interception as Raiders downed Redskins in Super Bowl XVIII...Came to Raiders in trade with New England...Played out option with Patriots in 1982, completing seven seasons with New England...Made 58 consecutive starts with Patriots from 1976-79...Patriots top interceptor from 1976-78...New England's all-time punt return leader with 1,159 yards on 111 returns, a 10.4-yard average... Had two punt return touchdowns as a rookie in 1976, with runs of 89 and 62 yards...Also blocked and returned a field goal attempt for 65-yard touchdown in 1980... Fifth player and first defensive back taken in 1976 draft by New England...AFC Rookie of Year...All-Pro in 1978, 1982, 1984 and 1985 and All-Conference eight times...Named to NFL All-Time Team...All-America defensive back as junior and senior at Arizona State...Named MVP in 1976 Japan Bowl and 1973 Fiesta Bowl...Two-year letterman in track, winning conference long jump title one year and runner-up the other... Now is the NFL's vice president of player and employee development.

ERIC DICKERSON

RB Southern Methodist

14 Years Joined Raiders: Trade, Indianapolis, 1992

Inducted into Pro Football Hall of Fame on Aug. 7, 1999...Played 11 National Football League seasons and made six Pro Bowl appearances in pro career...Began NFL career as first round pick, second selection overall, by L.A. Rams in 1983...Also played for Indianapolis Colts (1987-91), Raiders (1992) and Atlanta Falcons (1993)...Led Raiders in rushing in 1992 with 729 yards...Played 11 seasons, 146 games...All-America, one of the best college runners in NCAA history...Rushed for 4,450 yards in four seasons at SMU...Holds NFL rookie-season records for most rushing attempts — 390; most yards rushing — 1,808; most touchdowns rushing — 18...Set NFL records for rushing yards in a season — 2,105; 100-yard rushing performances — 12; and combined yards from scrimmage — 2,244 in 1984...Retired from NFL ranked third in career rushing yardage — 13,259...Gained a playoff-record 248 yards rushing in 1985 NFC Divisional Playoff Game...In 1987, traded from Rams to Colts in block-buster deal that also involved the Bills...Recorded a then-record seven consecutive seasons

with 1,000 yards rushing...Named NFL Player of the Year, 1984; NFL Offensive Player of the Year, 1986...All-Pro 1983, 1984, 1986, 1987 and 1988...All-NFC 1983, 1984 and 1986...All-AFC 1987 and 1988...Born in Sealy, Texas.

HOWIE LONG

DE-DT Villanova

13 Years Joined Raiders: 2nd round draft choice, 1981

Inducted into Pro Football Hall of Fame on July 29, 2000...Played 13 National Football League seasons, all with the Raiders, and made eight Pro Bowl appearances in pro career... Moved into starting role with the Raiders beginning in the fifth game of the strike-shortened 1982 season...Just the second Raider defensive lineman to make a Pro Bowl...First or second team All-Pro choice in 1983, 1984, 1985, 1986 and 1989, was also named All-AFC four times...In 1985, posted 10 sacks, with at least one in eight games and was selected as Raider Lineman's Club Defensive Lineman of the Year by his teammates...Although he missed much of the 1988 season due to injury, he still managed to record three sacks and intercept the first pass of his career, which he returned 73 yards in a game against Houston...Member of the NFL's All-Decade team of the 1980s, recorded 84 career sacks, not including 7.5 sacks in 1981 before the sack was an official NFL stat...Raiders second round pick in 1981 NFL Draft and the 48th player selected overall...Four-year letterman at Villanova and MVP in the 1980 Blue-Gray Game...Is a studio host for NFL pregame show on FOX.

RONNIE LOTT

DB Southern California

14 Years Joined Raiders: Free Agent, 1991

Inducted into Pro Football Hall of Fame on July 29, 2000...Played 14 National Football League seasons — including two with the Raiders — and made 10 Pro Bowl appearances in pro career at three positions — cornerback, free safety and strong safety...Named All-Pro eight times, All-NFC six times, and All-AFC once, selected to play in 10 Pro Bowls and was named to the NFL's 75th Anniversary Team...In his first NFL season, led a young secondary that helped the 49ers to win Super Bowl XVI...Became the second rookie in NFL history to return three interceptions for touchdowns and finished second to Lawrence Taylor for Rookie of the Year honors... Used at both left and right cornerback positions and as a free and strong safety during his 14-year career...In 1986, played 14 games at the free safety position before an injury sidelined him for the final two games of the season...Still led the league with a career-most 10 interceptions, recorded 77 tackles, three forced fumbles and two sacks... During his career with the 49ers (1981-90), Los Angeles Raiders (1991-92) and the New York Jets (1993-94), recorded 63 career interceptions and twice led the league...Surpassed the 1,000-career tackle mark in 1993 and had five seasons of at least 100 tackles...In his 10 seasons with the 49ers, San Francisco won eight NFC Western Division titles and four Super Bowls...In 20 playoff contests (all starts), he recorded nine interceptions, 89 tackles, one forced fumble, one fumble recovery and two touchdowns...San Francisco 49ers first round draft pick and the eighth player chosen overall in the 1981 NFL Draft following All-American college career at Southern California.

DAVE CASPER

TE Notre Dame

11 Years Joined Raiders: 2nd round draft choice, 1974

Inducted into Pro Football Hall of Fame on Aug. 3, 2002...Played 11 seasons in the NFL, seven-and-a-half with the Raiders...During that time, named All-Pro and All-AFC four times and was selected to play in four Pro Bowls...Traded to the Houston Oilers for a first round and two second round draft picks midway through 1980 season, finished the season with 56

receptions and was named to his fifth Pro Bowl...In 1984, after a brief stint with the Minnesota Vikings, returned to the Raiders, finishing his career with 378 receptions for 5,216 yards and 52 touchdowns...Outstanding play contributed to Raiders success and 32-14 victory over Vikings in Super Bowl XI...Outstanding blocker as well as receiver...Caught the game winning 10-yard touchdown pass in 1977 double-overtime AFC playoff game...His infamous "Ghost to the Post," in reference to his 42-yard reception, set up the tying field goal at the end of regulation...All-America as an offensive tackle in 1972 and an All-America tight end in 1973 at Notre Dame...Second round pick by the Raiders in the 1974 NFL Draft... "The Ghost" is now an insurance executive.

MARCUS ALLEN

RB Southern California

16 Years Joined Raiders: 1st round draft choice, 1982

Inducted into Pro Football Hall of Fame on Aug. 3, 2003...The 10th player selected in the 1982 NFL Draft...Played 16 NFL seasons, including 11 with the Los Angeles Raiders...Gained 12,243 yards rushing, 5,411 yards receiving and scored 145 touchdowns...1981 Heisman Trophy winner while at Southern California and NFL Rookie of the Year in 1982...During his 11 seasons with the Raiders, named to the Pro Bowl five times and added a sixth appearance in 1994, as a member of the Kansas City Chiefs... Was the Raiders leading rusher seven consecutive years...Led the Raiders in receptions with 51 in 1987...Named MVP in Super Bowl XVIII when the Raiders defeated the Washington Redskins 38-9 after rushing for 191 yards and scoring two touchdowns, one a then-Super Bowl record 74-yarder...In 1985, named NFL MVP after leading the league with 1,759 rushing yards on 380 carries for a 4.6 yards per carry average and 11 touchdowns...Also caught 67 passes for 555 yards and scored an additional three touchdowns...In 1995, made NFL history when he became the first player in league history to rush for over 10,000 yards and catch passes for 5,000 more...Completed 12-of-27 passes for 282 yards and six touchdowns during his career...In 15 career playoff games, carried the ball 267 times for 1,347 yards and 11 touchdowns, averaging 5.0 yards per carry...Also added 52 catches for 522 yards and two receiving touchdowns...At the time of his retirement following the 1997 season, held the single-season record for most rushing and receiving yards combined (2,314), second in consecutive 100-yard games and was third in career-combined yardage.

JAMES LOFTON

WR Stanford

16 Years Joined Raiders: Trade, Green Bay, 1987

Inducted into Pro Football Hall of Fame on Aug. 3, 2003...Traded to the Raiders in 1987 and played two seasons for the Silver and Black...Later spent four seasons with the Buffalo Bills and also played for the L.A. Rams and Philadelphia Eagles in final NFL season...Entered NFL as No. 1 draft pick of Green Bay in 1978 and spent eight seasons with Packers...In 16 seasons, caught 764 passes for 14,004 yards — an 18.3-yard average per catch...Recorded more than 50 catches in a season nine times...His 14,004 career-reception yardage mark was an NFL best at the time of his retirement, while his 43 games with 100 or more yards receiving ranked third...First NFL player to score a touchdown in 1970s, 1980s and 1990s...Named All-Pro four times, All-NFC three times and selected to play in eight Pro Bowls...In 1991, at age 35, became the oldest player in league history to record 1,000 receiving yards in a season and recorded a career-best 220 receiving yards in a game against the Cincinnati Bengals...In 13 playoff game appearances, caught 41 passes for 759 yards and eight touchdowns, including a seven-reception game in Super Bowl XXVI...In three of those playoff games, recorded 100-yard plus performances... Won NCAA long jump title as a senior at Stanford...Returned to Raiders as wide receivers coach in 2008 after serving the same capacity for San Diego.

BOB BROWN

T Nebraska

10 Years Joined Raiders: Trade, L.A. Rams, 1971

Inducted into Pro Football Hall of Fame on Aug. 8, 2004...Played 10 pro seasons, his final three with the Raiders...First round draft pick (second overall) in the 1964 draft by the Philadelphia Eagles...Named first team All-NFL seven times...Earned NFL/NFC Offensive Lineman of the Year three times...Elected to six Pro Bowls —three with Eagles, two with Rams, and one with Raiders...Named to the NFL's All-Decade team of the 1960s...All-NFL seven of his 10 seasons with the Philadelphia Eagles (1964-68), L.A. Rams (1969-70) and Oakland Raiders (1971-73)...Two of the three years he did not make the All-NFL team, he was named second team All-NFL...In 1969, after five consecutive all-league seasons with the Eagles, was traded to Los Angeles and that year the Rams offensive line set an NFL record for protecting the passer...Voted college football's Lineman of the Year in 1963 by the Washington, D.C. Touchdown Club...All-America guard at Nebraska, was also drafted in the first round in 1964 by the Denver Broncos of the then-rival American Football League.

JOHN MADDEN

Head Coach Cal Poly, San Luis Obispo

Joined Raiders: 1967

Inducted into Pro Football Hall of Fame on Aug. 5, 2006...Assistant Coach with Allan Hancock College, 1960-61; Head Coach with Allan Hancock College, 1962-63; Assistant Coach with San Diego State, 1964-66; Assistant Coach with The Oakland Raiders, 1967-68; Head Coach with the Raiders, 1969-78...Regular season record: 103-32-7...Postseason record: 9-7...Overall record: 112-39-7...His .759 winning percentage during regular season ranks highest among coaches with 100 career victories...One of the youngest head coaches in history when Raiders hired him in 1969 at age 32...AFL Coach of the Year, 1969...Under Madden, Oakland never suffered losing record...Led Raiders to Super Bowl XI...Team won 17 straight games between 1976-77 seasons, one short of NFL record at the time....A leading pro football analyst for NBC after also holding the same position for ABC's "Monday Night Football," Fox and CBS...Retired from broadcasting following the 2008 season.

ROD WOODSON

DB Purdue

17 Years Joined Raiders: Free Agent, 2002

Inducted into Pro Football Hall of Fame on Aug. 8, 2009...Finished career with the Raiders from 2002-03, leading Oakland to the AFC title and appearance in Super Bowl XXXVII...Played in 238 games with 229 starts in 17 seasons with Pittsburgh, San Francisco, Baltimore and Oakland...Had 71 interceptions for an NFL-record 1,483 career return yards...Also collected 2,362 yards on punt returns...Scored 17 career touchdowns...Holds NFL record with 12 interception returns for touchdowns...A six-time first team All-Pro choice (1989, 1990, 1992, 1993, 1994, 2001)...One of five active players named to the NFL's 75th Anniversary Team in 1994...Named to the NFL All-Decade Team for the 1990s...Named NFL Defensive Player of the Year in 1993...Earned All-Pro honors as a cornerback, kick returner and safety...Selected to play in 11 Pro Bowls...Played in three Super Bowls with three different teams, including Super Bowl XXXV with the Steelers, Super Bowl XXXV with the Ravens and Super Bowl XXXVII with the Raiders...An All-American cornerback at Purdue...Was the 10th overall pick by the Pittsburgh Steelers in the 1987 NFL Draft.

RAIDERS ALL-LEAGUE-PERFORMERS

- 1960—Center Jim Otto
- 1961—Center Jim Otto
- 1962—Center Jim Otto, defensive back Fred Williamson.
- **1963**—Center Jim Otto, wide receiver Art Powell, running back Clem Daniels, defensive back Fred Williamson.
- 1964—Center Jim Otto, wide receiver Art Powell.
- 1965—Center Jim Otto, wide receiver Art Powell, defensive back Dave Grayson.
- 1966—Center Jim Otto, guard Wayne Hawkins, defensive back Kent McCloughan.
- **1967**—Center Jim Otto, guard Gene Upshaw, tackle Harry Schuh, tight end Billy Cannon, quarterback Daryle Lamonica, running back Hewritt Dixon, defensive end Ben Davidson, defensive tackle Tom Keating, linebacker Dan Conners, defensive back Kent McCloughan.
- **1968** Center Jim Otto, guard Gene Upshaw, running back Hewritt Dixon, defensive tackle Dan Birdwell, linebacker Dan Conners, defensive backs Willie Brown, Dave Grayson.
- **1969**—Center Jim Otto, guard Gene Upshaw, tackle Harry Schuh, wide receivers Fred Biletnikoff, Warren Wells, quarterback Daryle Lamonica, defensive backs Willie Brown, Dave Grayson, linebacker Dan Conners, defensive tackle Tom Keating.
- **1970—ALL PRO**: Center Jim Otto, guard Gene Upshaw, cornerback Willie Brown, wide receiver Fred Biletnikoff. **ALL CONFERENCE**: Otto, Upshaw, Brown, Biletnikoff, quarterback Daryle Lamonica, running back Hewritt Dixon, wide receiver Warren Wells, defensive tackle Tom Keating, tackle Harry Schuh.
- **1971—ALL PRO:** Center Jim Otto, cornerback Willie Brown, tackle Bob Brown. **ALL CONFERENCE:** Otto, W. Brown, B. Brown, tight end Raymond Chester, guard Gene Upshaw, kick return specialist Clarence Davis.
- **1972—ALL PRO:** Wide receiver Fred Biletnikoff, tackle Bob Brown, guard Gene Upshaw, cornerback Willie Brown. **ALL CONFERENCE:** Biletnikoff, B. Brown, Upshaw, W. Brown, center Jim Otto, tight end Raymond Chester.
- 1973 —ALL PRO: Tackle Art Shell, cornerback Willie Brown, punter Ray Guy. ALL CONFERENCE: Shell, W. Brown, Guy, wide receiver Fred Biletnikoff, quarterback Ken Stabler.
- **1974—ALL PRO:** Wide receiver Cliff Branch, tackle Art Shell, guard Gene Upshaw, quarterback Ken Stabler, punter Ray Guy. **ALL CONFERENCE:** Branch, Shell, Upshaw, Stabler, Guy, defensive tackle Otis Sistrunk, linebacker Phil Villapiano, safety Jack Tatum.
- **1975—ALL PRO:** Wide receiver Cliff Branch, punter Ray Guy. **ALL CONFERENCE:** Branch, Guy, tackle Art Shell, linebacker Phil Villapiano, safety Jack Tatum.
- **1976—ALL PRO:** Wide receiver Cliff Branch, tight end Dave Casper, punter Ray Guy. ALL CONFERENCE: Branch, Casper, Guy, linebacker Ted Hendricks, tackle Art Shell.
- **1977—ALL PRO:** Wide receiver Cliff Branch, tight end Dave Casper, punter Ray Guy, tackle Art Shell, guard Gene Upshaw. **ALL CONFERENCE:** Casper, Branch, Guy, Shell, Upshaw, kicker Errol Mann, safety Jack Tatum.
- 1978—ALL PRO: Tight end Dave Casper, punter Ray Guy. ALL CONFERENCE: Casper, Guy, tackle Art Shell.
- 1979—ALL PRO: Tight ends Dave Casper, Ray Chester. ALL CONFERENCE: Casper, Chester.
- **1980—ALL PRO:** Cornerback Lester Hayes, linebacker Ted Hendricks. **ALL CONFERENCE:** Hayes, Hendricks, punter Ray Guy.
- **1981—ALL PRO:** Cornerback Lester Hayes. **ALL CONFERENCE:** Hayes, linebackers Ted Hendricks and Rod Martin.
- 1982—ALL PRO: Running back Marcus Allen, cornerback Lester Hayes, linebacker Ted Hendricks, linebacker Rod Martin. ALL CONFERENCE: Allen, Hayes, Hendricks, Martin.
- **1983—ALL PRO:** Tight end Todd Christensen, defensive end Howie Long, linebacker Rod Martin. **ALL CONFERENCE:** Christensen, Long, Martin, cornerback Lester Hayes.
- 1984—ALL PRO: Tight end Todd Christensen, defensive end Howie Long, linebacker Rod

Martin, cornerbacks Mike Haynes and Lester Hayes. ALL CONFERENCE: Long, Martin, Haynes, running back Marcus Allen, tackle Henry Lawrence.

1985—ALL PRO: Running back Marcus Allen, tight end Todd Christensen, defensive end Howie Long, cornerback Mike Haynes. **ALL CONFERENCE:** Allen, Christensen, Long, Haynes, linebacker Matt Millen.

1986—ALL PRO: Tight end Todd Christensen, middle guard Bill Pickel, defensive end Howie Long. **ALL CONFERENCE:** Christensen, Pickel, Long, safety Vann McElroy.

1987—ALL CONFERENCE: Tight end Todd Christensen, safety Vann McElroy.

1988—ALL PRO: Kick returner Tim Brown. ALL CONFERENCE: Defensive end Greg Townsend.

1989—ALL CONFERENCE: Running back Bo Jackson, defensive end Greg Townsend.

1990—ALL PRO: Guard Steve Wisniewski, defensive end Greg Townsend. ALL CONFER-ENCE: Townsend. Wisniewski.

ENCE: Townsend, Wishlewski.

1991—ALL PRO: Punter Jeff Gossett, kicker Jeff Jaeger, safety Ronnie Lott, guard Steve Wisniewski, defensive end Greg Townsend, center Don Mosebar, kick returner Tim Brown. **ALL CONFERENCE:** Brown, Jaeger, Lott, Townsend, Wisniewski.

1992—ALL PRO: Guard Steve Wisniewski, cornerback Terry McDaniel. ALL CONFER-ENCE: McDaniel, Wisniewski.

1993—ALL PRO: Guard Steve Wisniewski, defensive end Anthony Smith, kick returner Raghib Ismail. **ALL CONFERENCE:** Cornerback Terry McDaniel, Wisniewski, Ismail, wide receiver Tim Brown, defensive end Howie Long.

1994—ALL PRO: Cornerback Terry McDaniel, defensive tackle Chester McGlockton, guard Steve Wisniewski. **ALL CONFERENCE:** Wide receiver Tim Brown, McDaniel, McGlockton, Wisniewski.

1995—ALL PRO: Cornerback Terry McDaniel, defensive tackle Chester McGlockton, guard Steve Wisniewski. **ALL CONFERENCE:** Wide receiver Tim Brown, McDaniel, McGlockton, defensive end Pat Swilling, Wisniewski.

1996—ALL PRO: Cornerback Terry McDaniel, defensive tackle Chester McGlockton, guard Steve Wisniewski, **ALL CONFERENCE:** Wide receiver Tim Brown, McGlockton, Wisniewski.

1997—ALL PRO: Wide receiver Tim Brown; defensive tackle Chester McGlockton, guard Steve Wisniewski. **ALL CONFERENCE:** Brown, McGlockton, Wisniewski.

1998—ALL PRO: Defensive tackle Darrell Russell. ALL CONFERENCE: Russell.

1999—ALL PRO: Defensive tackle Darrell Russell, cornerback Charles Woodson. **ALL CONFERENCE:** Russell, Woodson, center Barret Robbins, wide receiver Tim Brown, linebacker Greg Biekert.

2000—ALL PRO: Quarterback Rich Gannon, punter Shane Lechler, guard Steve Wisniewski, cornerback Charles Woodson, linebacker Willliam Thomas, tackle Lincoln Kennedy. **ALL CONFERENCE:** Gannon, Wisniewski, Woodson.

2001—ALL PRO: Quarterback Rich Gannon, tackle Lincoln Kennedy, punter Shane Lechler, cornerback Charles Woodson. **ALL CONFERENCE:** Gannon, Lechler, Woodson.

2002 — **ALL PRO:** Defensive tackle Rod Coleman, quarterback Rich Gannon, tackle Lincoln Kennedy, defensive tackle John Parrella, wide receiver Jerry Rice, center Barret Robbins, safety Rod Woodson. **ALL CONFERENCE:** Gannon, Kennedy, Woodson.

2003 — ALL PRO: Punter Shane Lechler.

2004 — ALL PRO: Punter Shane Lechler.

2005 — ALL PRO: Defensive end Derrick Burgess. ALL CONFERENCE: Burgess.

2006 — ALL PRO: Cornerback Nnamdi Asomugha.

2007 — ALL PRO: Punter Shane Lechler. ALL CONFERENCE: Lechler.

2008 — **ALL PRO:** Cornerback Nnamdi Asomugha, punter Shane Lechler, punt returner Johnnie Lee Higgins. **ALL CONFERENCE:** Asomugha, Lechler, Higgins.

RAIDERS IN THE PRO BOWL

Marcus Allen	RR	5	(1982 84 85 86* 87)
Nnamdi Asomugha	CB.	2	(2006* 08)
Fred Biletnikoff			
Cliff Branch	VVD	4	(1970,71,73,74)
Bob Brown			
			. (1988,91,93,94,95,96,97,99,01)
Willie Brown			
Derrick Burgess			
Dave Casper			
Raymond Chester	TE	4	. (1970,71,72,79)
Todd Christensen			
Dave Dalby			
Hewritt Dixon			
Rich Gannon		4	(1000 00 01 02)
Kevin Gogan			
Jeff Gossett			
Ray Guy			
Lester Hayes			
Mike Haynes			
Ted Hendricks	LB	4	. (1980,81,82,83)
Ethan Horton	TE	. 1	. (1991)
Jeff Hostetler			
Marv Hubbard			
Bo Jackson			
Jeff Jaeger			
Jen Jaeger	N		(1991)
Lincoln Kennedy			
Kenny King			
Daryle Lamonica			
Henry Lawrence			
Shane Lechler			
Howie Long	DE	8	. (1983,84,85,86,87,89,92,93)
Ronnie Lott			
Rod Martin			
Terry McDaniel			
Vann McElroy	OD	2	(1002,50,54,50,50)
Chester McGlockton	O	4	(1004.05.06.07)
Matt Millen			
Max Montoya			
Don Mosebar			
Jim Otto			
Greg Pruitt	KR	. 1	. (1983)
Jerry Rice	WR	. 1	. (2002)
Barret Robbins	C	. 1	. (2002*)
Darrell Russell			
Harry Schuh			
Art Shell	т	Ω	. (1972,73,74,75,76,77,78,80)
Otis Sistrunk		1	(1074)
Var Otalalan	DI	4	(1070 74 70* 77)
Ken Stabler	QB	4	. (1973,74,76°,77)
Jack Tatum			
Greg Townsend			
Gene Upshaw			
Mark van Eeghen	RB	. 1	. (1977)
Phil Villapiano	LB	4	. (1973,74,75,76)
Warren Wells	WR	. 1	. (1970)
			(1990,91,92*,93,94*,95,97,00)
Charles Woodson			
Rod Woodson			
*Selected but did not play	•		(2002)
Solotica but did flot play			

COACH OF THE YEAR

Another tribute to the unparalleled success of the Raider organization is the selection of five head coaches as "Coach of the Year."

Al Davis1963
John Rauch1967
John Madden1969
Tom Flores1982
Art Shell

RAIDERS IN AFL ALL-STAR GAME

George Atkinson	.CB	.2	. (1968,69)
Fred Biletnikoff			, ,
Dan Birdwell	.DT	.1	. (1968)
George Blanda	.к	.1	. (1967)
Willie Brown	.CB	.3	. (1967,68,69)
Billy Cannon	.TE	.1	. (1969)
Dan Conners	.LB	.3	(1966,67,68)
Dave Costa	.DT	.1	. (1963)
Clem Daniels	.RB	,4	(1963,64,65,66)
Ben Davidson	.DE	3	(1966,67,68)
Cotton Davidson	.QB	\$1. \S	(1963)
Hewritt Dixon	.RB	.3	. (1966,67,68)
Tom Flores	.*QB /		(1966)
Dave Grayson	.CB-S	.3	(1965,66,69)
Wayne Hawkins	.G!!	.5	(1963,64,65,66,67)
Tom Keating	.DT	.2	. (1966,67)
Daryle Lamonica			
Isaac Lassiter	DETVERS	ABY SEAD	. (1966)
Archie Matsos	.LB	.1	. (1963)
Kent McCloughan	.CB	.2th	. (1966,67*)
Alan Miller	. RB	الراب ا	. (1961)
Gus Otto	. LB	.1	. (1969)
Jim Otto	. C	. 9	. (1961,62,63,64,65,66,67,68,69)
Art Powell	.WR	.4	(1963,64,65,66)
Harry Schuh	.T	.2	. (1967,69)
Gene Upshaw	.G	.1	. (1968)
Warren Wells	.WR	.1	. (1968)
Fred Williamson	.CB	.3	. (1961,62,63)
Nemiah Wilson	.CB	.1	. (1967)
*Selected but did not play			

INDIVIDUAL SUPER BOWL RECORDS HELD BY RAIDERS

MOST INTERCEPTIONS (GAME)
3 Rod Martin (XV)
MOST PASS INTERCEPTIONS (CAREER)
*3 Rod Martin (XV, XVIII)

LOWEST INTERCEPTION PERCENTAGE (CAREER) * 0.00 Jim Plunkett (XV, XVIII) HIGHEST AVERAGE GAIN (CAREER)

9.6 Marcus Allen (XVIII)

* Shares record

RAIDERS POSTSEASON RESULTS

WON 25, LOST 18

12/31/67	W	40-7	HOUSTON (AFL Championship)	
1/14/68	L	14-33	GREEN BAY (SB II in Miami)(75,546)
12/22/68	W	41-6	KANSAS CITY (AFL Playoff)	
12/29/68	L	23-27	at N.Y. Jets (AFL Championship) (62,627)
12/21/69	W	56-7	HOUSTON (AFL Playoff) (53,539)
1/4/70	L	7-17	KANSAS CITY (AFL Championship)	
12/27/70	W	21-14	MIAMI (AFC Playoff)	
1/3/71	L	17-27	at Baltimore (AFC Championship)	56,368)
12/23/72	L	7-13	at Pittsburgh (AFC Playoff)	50,350)
12/22/73	W	33-14	PITTSBURGH (AFC Playoff)	
12/30/73	L	10-27	at Miami (AFC Championship) (i	80,047)
12/21/74	W	28-26	MIAMI (AFC Playoff)	
12/29/74	L	13-24	PITTSBURGH (AFC Championship)(54,004)
12/28/75	W	31-28	CINCINNATI (AFC Playoff)	
1/4/76	L	10-16	at Pittsburgh (AFC Championship)(49,103)
12/18/76	W	24-21	NEW ENGLAND (AFC Playoff)	54,037)
12/26/76	W	24-7	PITTSBURGH (AFC Championship)(53,821)
1/9/77	W	32-14	MINNESOTA (SB XI in Pasadena)	03,424)
12/24/77	W	37-31	at Baltimore (OT) (AFC Playoff)(
1/1/78	L	17-20	at Denver (AFC Championship) (75,044)
12/28/80	W	27-7	HOUSTON (AFC Wild Card Playoff)	54,539)
1/4/81	W	14-12	at Cleveland (AFC Playoff) (79,473)
1/11/81	W	34-27	at San Diego (AFC Championship)	52,675)
1/25/81	W	27-10	PHILADELPHIA (SB XV in New Orleans) (
1/8/83	W	27-10	CLEVELAND (AFC Playoff, Round 1)	
1/15/83	L	14-17	N.Y. JETS (AFC Playoff, Round 2)(90,688)
1/1/84	W	38-10	PITTSBURGH (AFC Playoff)	92,434)
1/8/84	W	30-14	SEATTLE (AFC Championship)	92,335)
1/22/84	W	38-9	WASHINGTON (SB XVIII in Tampa) (72,920)
12/22/84	L	7-13	at Seattle (AFC Wild Card Playoff)	64,910)
1/5/86	L	20-27	NEW ENGLAND (AFC Playoff)	89,289)
1/13/91	W	20-10	CINCINNATI (AFC Playoff) (92,488)
1/20/91	L	3-51	at Buffalo (AFC Championship)	80,632)
12/28/91	L	6-10	at Kansas City (AFC Wild Card Playoff) (
1/9/94	W	42-24	DENVER (AFC Wild Card Playoff)(67,800)
1/15/94	L	23-29	at Buffalo (AFC Playoff)	80,290)
1/6/01	W	27-0	MIAMI (AFC Playoff)	61,998)
1/14/01	L	3-16	BALTIMORE (AFC Championship)	
1/12/02	W	38-24	N.Y. JETS (AFC Wild Card)	, ,
1/19/02	L	13-16	at New England (OT)(AFC Playoff)(
1/12/03	W	30-10	N.Y. JETS (AFC Playoff)(
1/19/03	W	41-24	TENNESSEE (AFC Championship) (
1/26/03	L	21-48	TAMPA BAY (SB XXXVII in San Diego)	67,603)

RAIDERS POSTSEASON TEAM RECORDS

Most Points Scored

56 vs. Houston (12-21-69)

Most Points, Opponent

51 at Buffalo (1-20-91)

Most Points Scored, Quarter

28 vs. Houston (12-21-69)

Most Touchdowns

8 vs. Houston (12-21-69)

Most Field Goals

- 4 vs. Houston (12-31-67)
- 4 vs. Pittsburgh (12-22-73)

Most Plays

89 at Baltimore (OT) (12-24-77)

Most Total Yards

510 vs. Cleveland (1-8-83)

Most Rushing Attempts

55 vs. Pittsburgh (12-22-73)

Most Yards Rushing

266 vs. Minnesota (1-9-77)

Most Touchdowns, Rushing

4 vs. Pittsburgh (1-1-84)

Most First Downs, Rushing

14 vs. Pittsburgh (12-22-73)

Best Rushing Average 7.0 vs. Washington (1-22-84)

Most Passing Attempts

47 at N.Y. Jets (12-29-68)

Most Pass Completions

29 vs. Tennessee (1-19-03)

Most Yards Passing

393 at N.Y. Jets (12-29-68)

Best Passing Percentage

82.4 vs. Pittsburgh (12-22-73)

Most Touchdowns Passing

6 vs. Houston (12-21-69) Most Passes Had Intercepted

6 at Buffalo (1-20-91)

Most First Downs Passing

17 at Baltimore (OT) (12-24-77)

Most Passes Intercepted

- 5 vs. Seattle (1-8-84)
- 5 vs. Tampa Bay (1-26-03)

Most Yards, Interceptions

98 vs. Miami (1-6-01)

Most First Downs

28 at Baltimore (OT) (12-24-77) Most First Downs, Penalty

3 vs. Cincinnati (12-28-75)

- 3 at Baltimore (12-24-77)
- 3 at Denver (1-1-78)
- 3 vs. Miami (1-6-01)
- 3 vs. Tennessee (1-19-03)

Most Penalties

14 vs. Houston (12-21-69)

14 vs. Tennessee (1-19-03)

Most Yards Penalized 127 vs. Tennessee (1-19-03)

Most Punts

- 9 at New England (1-19-02)
- 9 vs. Houston (12-28-90)
- 9 at Cleveland (1-4-81) 460 vs. Houston (12-28-80)

Most Yards Punting

Best Punting Average

56.0 at San Diego (1-11-81)

Most Yards Punting, Opponent

280 at New England (1-19-02)

Most Yards Passing, Opponent

351 at San Diego (1-11-81) Most Total Yards, Opponent

434 at San Diego (1-11-81)

Most TDs Passing, Opponent

3 at N.Y. Jets (12-29-68)

3 vs. Denver (1-9-94) Most TDs Rushing, Opponent

4 at Buffalo (1-20-91)

Fewest Points Scored, Opponent

0 vs. Miami (1-6-01) Fewest First Downs, Opponent

10 vs. Miami (1-6-01)

Fewest Total Yards, Opponent

146 vs. Houston (12-31-67) Fewest Yards Rushing, Opponent

28 vs. Houston (12-21-69)

Fewest Yards Passing, Opponent

26 vs. Miami (12-30-73)

Most Punts, Opponent

13 at Baltimore (OT) (12-24-77)

Most Sacks

- 6 vs. Houston (12-21-69)
- 6 at Baltimore (OT) (12-24-77)
- 6 vs. Cleveland (1-8-83)
- 6 vs Washington (1-22-84)

RAIDERS POSTSEASON INDIVIDUAL RECORDS

SERVICE

Games, Career

- 24 Gene Upshaw (1967-81)
- 23 Art Shell (1968-82)
- 23 Dave Dalby (1972-85)
- 22 Cliff Branch (1972-85) 22 Ray Guy (1973-86)

Starts, Career

- 24 Gene Upshaw (1967-81)
- 18 Fred Biletnikoff (1965-78)
- 18 Cliff Branch (1972-85)
- 18 Art Shell (1968-82)
- 17 Dave Dalby (1972-85)
- 17 Ted Hendricks (1975-83)

SCORING CAREER

Most Points

- 99 George Blanda (1967-75) 42 PAT, 19 FG
- 78 Chris Bahr (1980-88) 33 PAT, 15 FG

Most Touchdowns

- 10 Fred Biletnikoff (1965-78)
- 10 Marcus Allen (1982-92)

Most Extra Points

- 42 George Blanda (1967-75)
- 33 Chris Bahr (1980-88)

Most Field Goals

- 19 George Blanda (1967-75)
- 15 Chris Bahr (1980-88)

Most Field Goal Attempts

- 33 George Blanda (1967-75)
- 19 Chris Bahr (1980-88)

GAME

Most Points

- 18 Fred Biletnikoff
 - (12-22-68 vs. Kansas City)
- 18 Dave Casper
 - (12-24-77 at Baltimore (OT))
- 18 Napoleon McCallum (1-9-94 vs. Denver)

Most Touchdowns

- 3 Fred Biletnikoff
 - (12-22-68 vs. Kansas City)
- 3 Dave Casper
 - (12-24-77 at Baltimore (OT))
- 3 Napoleon McCallum (1-9-94 vs. Denver)

Most Extra Points

- 8 George Blanda
- (12-21-69 vs. Houston)
- 5 George Blanda
- (12-22-68 vs. Kansas City)
- 5 Chris Bahr
- (1-1-84 vs. Pittsburgh) 5 Chris Bahr
- (1-22-84 vs. Washington)
- 5 Sebastian Janikowski

(1-19-03 vs. Tennessee) **Most Field Goals**

- 4 George Blanda
- (12-31-67 vs. Houston) 4 George Blanda

(12-22-73 vs. Pittsburgh) Longest Field Goal

49 Jeff Jaeger

47 Chris Bahr

- (1-13-91 vs. Cincinnati)
- 48 George Blanda
- (1-3-71 at Baltimore)
- (12-28-80 vs. Houston)

PASSING

CAREER

Most Passes Attempted

325 Ken Stabler (1970-79)

272 Jim Plunkett (1978-86)

238 Daryle Lamonica (1967-74)

Most Passes Completed

188 Ken Stabler (1970-79)

162 Jim Plunkett (1978-86)

136 Rich Gannon (1999-04)

Most Touchdown Passes

19 Ken Stahler (1970-79)

18 Daryle Lamonica (1967-74)

11 Jim Plunkett (1978-86)

11 Rich Gannon (1999-04)

Most Yards Gained Passing

2,398 Ken Stabler (1970-79)

2,293 Jim Plunkett (1978-86)

1,748 Daryle Lamonica (1967-74)

Most Interceptions

12 Jim Plunkett (1978-86)

11 Ken Stabler (1970-79)

8 Rich Gannon (1999-04)

Best Percentage

(90 or more Attempts) 63.6 Rich Gannon (1999-04)

59.6 Jim Plunkett (1978-86)

57.8 Ken Stabler (1970-79)

GAME

Most Passes Attempted

47 Daryle Lamonica (12-29-68 at N.Y. Jets)

44 Rich Gannon

(1-26-03 vs. Tampa Bay)

Most Passes Completed

29 Rich Gannon

(1-19-03 vs. Tennessee) 24 Jim Plunkett

(1-8-83 vs. Cleveland)

24 Rich Gannon

(1-26-03 vs. Tampa Bay)

23 Rich Gannon (1-12-02 vs. N.Y. Jets)

Most Touchdown Passes

6 Daryle Lamonica

(12-21-69 vs. Houston)

5 Daryle Lamonica

(12-22-68 vs. Kansas City)

Best Percentage

82.4 Ken Stabler

(12-22-73 vs. Pittsburgh)

79.3 Rich Gannon

(1-12-02 vs. N.Y. Jets)

76.5 Daryle Lamonica

(12-21-69 vs. Houston)

Most Interceptions

5 Rich Gannon

(1-26-03 vs. Tampa Bay)

4 Todd Marinovich

(12-28-91 at Kansas City)

3 George Blanda

(1-3-71 at Baltimore)

3 Daryle Lamonica (1-4-70 vs. Kansas City)

3 Ken Stabler

(12-29-74 vs. Pittsburgh)

3 Jim Plunkett (1-15-83 vs. N.Y. Jets)

3 Marc Wilson

(1-5-86 vs. New England)

Most Yards Gained Passing

401 Darvle Lamonica (12-29-68 at N.Y. Jets)

386 Jim Plunkett

(1-8-83 vs. Cleveland)

347 Daryle Lamonica

(12-22-68 vs. Kansas City) Longest Play

86 Jeff Hostetler to Tim Brown TD (1-15-94 at Buffalo)

82 Darvle Lamonica to Rod Sherman TD (12-27-70

RUSHING

CARFER

Most Rushing Attempts

vs. Miami)

163 Mark van Eeghen (1974-81)

157 Marcus Allen (1982-92)

128 Clarence Davis (1971-78)

Most Yards Rushing

933 Marcus Allen (1982-92)

579 Mark van Eeghen (1974-81)

506 Clarence Davis (1971-78)

Most Touchdowns Rushing

8 Marcus Allen (1982-92)

5 Pete Banaszak (1966-78)

4 Mark van Eeghen (1974-81)

Best Average Per Rush (90 or more Attempts)

5.9 Marcus Allen (1982-92)

3.9 Clarence Davis (1971-78)

3.7 Pete Banaszak (1966-78)

GAME

Most Rushing Attempts

25 Marcus Allen

(1-8-84 vs. Seattle)

22 Mark van Eeghen

(12-26-76 vs. Pittsburgh) 22 Marcus Allen

(1-5-86 vs. New England)

Most Yards Rushing 191 Marcus Allen

(1-22-84 vs. Washington)

158 Charlie Garner (1-12-02 vs. N.Y. Jets)

154 Marcus Allen

(1-8-84 vs. Seattle)

Most Touchdowns Rushing

3 Napoleon McCallum (1-9-94 vs. Denver)

2 Napoleon McCallum (1-15-94 at Buffalo)

2 Mary Hubbard

(12-22-73 vs. Pittsburgh) 2 Pete Banaszak

(1-9-77 vs. Minnesota)

2 Mark van Eeghen (1-4-81 at Cleveland)

2 Marcus Allen (1-8-83 vs. Cleveland) 2 Marcus Allen

(1-1-84 vs. Pittsburgh)

2 Frank Hawkins

(1-8-84 vs. Seattle)

2 Marcus Allen

(1-22-84 vs. Washington)

Best Average Per Rush

(Minimum 6 rushes)

12.8 Bo Jackson

(1-13-91 vs. Cincinnati) 10.5 Charlie Garner

(1-12-02 vs. N.Y. Jets) 9.6 Marcus Allen

(1-22-84 vs. Washington)

Longest Run From Scrimmage

80 Charlie Garner

(1-12-02 vs. N.Y. Jets)

74 Marcus Allen

(1-22-84 vs. Washington)

69 Hewritt Dixon

(12-31-67 vs. Houston)

RECEIVING

CAREER

Most Pass Receptions

73 Cliff Branch (1972-85)

70 Fred Biletnikoff (1965-78)

36 Marcus Allen (1982-92)

Most Yards Gained

1.289 Cliff Branch (1972-85)

1,167 Fred Biletnikoff (1965-78)

526 Tim Brown (1988-03)

Most Touchdown Receptions 10 Fred Biletnikoff (1965-78)

7 Dave Casper (1974-80.84)

5 Cliff Branch (1972-85) Longest Pass Reception

86 Tim Brown

(1-15-94 at Buffalo)

Best Average Per Catch

(15 or more receptions)

17.7 Cliff Branch (1974-85) 17.1 Raymond Chester

(1970-72, 78-81)

GAME

Most Pass Receptions

9 Tim Brown

(1-19-03 vs. Tennessee)

9 Jerry Rice

(1-12-02 vs. N.Y. Jets)

9 Fred Biletnikoff

(12-18-76 vs. New England)

9 Cliff Branch

(12-29-74 vs. Pittsburgh) Most Yards Gained

190 Fred Biletnikoff

(12-29-68 at N.Y. Jets) 186 Cliff Branch

(12-29-74 vs. Pittsburgh)

183 Jerry Rice

(1-12-02 vs. N.Y. Jets) Most Touchdown Receptions

3 Fred Biletnikoff

(12-22-68 vs. Kansas City)

3 Dave Casper

(12-24-77 at Baltimore (OT))

Longest Pass Reception

86 Tim Brown

(1-15-94 at Buffalo)

Best Average Gain Per Catch (3 or more receptions)

37.0 James Jett

(1-9-94 vs. Denver)

28.7 Tim Brown

(1-9-94 vs. Denver)

PUNT RETURNS

CAREER

Most Punt Returns

- 18 Neal Colzie (1975-78)
- 13 George Atkinson (1968-77)
- 13 Greg Pruitt (1982-84)

Most Yards Returned

- 221 Neal Colzie (1975-78)
- 101 Greg Pruitt (1982-84)

Most Touchdowns

None

Best Average Per Return

(10 or more returns)

12.3 Neal Colzie (1975-78)8.0 Rodger Bird (1967-71)

GAME

Most Punt Returns

- 5 Rodger Bird (12-31-67 vs. Houston)
- 5 Neal Colzie
 - (12-24-77 at Baltimore (OT))

5 Greg Pruitt (1-1-84 vs. Pittsburgh)

Most Yards Returned

- 64 Neal Colzie
 - (12-28-75 vs. Cincinnati)
- 53 Neal Colzie (12-18-76 vs. New England)

Most Touchdowns

None

Best Average Per Return

(3 or more returns)

- 17.7 Neal Colzie
 - (12-18-76 vs. New England)
- 16.0 Neal Colzie
 - (12-28-75 vs. Cincinnati)

Longest Punt Return

- 37 George Atkinson
 - (12-23-72 at Pittsburgh)
- 25 Neal Colzie
 - (1-1-77 vs. Minnesota)

KICKOFF RETURNS

CAREER

Most Kickoff Returns

- 16 Carl Garrett (1976-77)
- 16 Clarence Davis (1971-78)

Most Yards Returned

- 481 Carl Garrett (1976-77)
- 343 Clarence Davis (1971-78)

Best Average Per Return (10 or more returns)

- 30.0 Carl Garrett (1976-77)
- 27.9 George Atkinson (1968-77)

Most Touchdowns

None

GAME

Most Kickoff Returns

- 8 Marcus Knight (1-26-03 vs.
 - Tampa Bay)
- 5 Carl Garrett
 - (12-24-77 at Baltimore (OT))
- 4 by Several Players

Most Yards Returned

- 169 Carl Garrett
 - (12-24-77 at Baltimore (OT))
- 119 Carl Garrett

(12-18-76 vs. New England)

Most Touchdowns

None

Best Average Per Return

(3 or more ret.)

- 37.0 Carl Garrett (1-1-78 at Denver)
- 33.8 Carl Garrett (12-24-77 at Baltimore (OT))

Longest Kickoff Return

- 62 Carl Garrett (1-1-78 at Denver)
- 52 George Atkinson (1-4-70 vs. Kansas City)

INTERCEPTIONS

CAREER

Most Interceptions

- 8 Lester Hayes (1977-86)
- 7 Willie Brown (1967-77)

Most Yards Returned

- 196 Willie Brown (1967-77)
- 98 George Atkinson (1968-77)

Most Touchdowns

- 3 Willie Brown (1967-77)
- 2 Lester Hayes (1977-86)
- 1 George Atkinson (1968-77)
- 1 Tory James (2002)

GAME

Most Interceptions

- 3 Rod Martin
 - (1-25-81 vs. Philadelphia)
- 2 Jack Tatum
 - (1-4-76 vs. Pittsburgh)
- 2 Lester Hayes
 - (1-28-80 vs. Houston)
- 2 Lester Hayes
 - (1-4-81 at Cleveland)
- 2 Mike Davis
- (1-8-84 vs. Seattle)
- 2 Tory James
 - (1-6-01 vs. Miami)

Most Yards Returned

- 98 Tory James (1-6-01 vs. Miami)
- 75 Willie Brown
- 75 WILLE DIOWII

(1-9-77 vs. Minnesota) Most Touchdowns

George Atkinson

(12-21-69 vs. Houston)

- 1 Willie Brown (12-27-70 vs. Miami)
- 1 Willie Brown
 - (12-22-73 vs. Pittsburgh)
- 1 Willie Brown
- (1-9-77 vs. Minnesota) 1 Lester Hayes
- (12-28-80 vs. Houston)
- 1 Lester Hayes
- (1-1-84 vs. Pittsburgh)
- Jack Squirek
 (1-22-84 vs. Washington)
- 1 Tory James
 - (1-6-01 vs. Miami)

Longest Interception Return

- 90 Tory James (1-6-01 vs. Miami)
- 75 Willie Brown
 - (1-9-77 vs. Minnesota)

PUNTING CAREER

Most Punts

- 111 Ray Guy (1973-86)
- 42 Mike Eischeid (1966-71)

Most Yards Punting

- 4,695 Ray Guy (1973-86)
- 1,797 Mike Eischeid (1966-71)

Best Average Per Punt

- 42.8 Mike Eischeid (1966-71)
- 42.3 Ray Guy (1973-86)

GAME Most Punts

- 9 Shane Lechler
 - (1-19-02 at New England)
- 9 Ray Guy
- (1-4-81 at Cleveland)
- 9 Ray Guy (12-28-80 vs. Houston)

Most Yards Punting

- 460 Ray Guy
 - (12-28-80 vs. Houston)
- 374 Ray Guy
 - (12-24-77 at Baltimore (OT))

Best Avg. Per Punt (3+ punts)

- 56.0 Ray Guy
- (1-11-81 at San Diego) 51.0 Ray Guy

(12-28-80 vs. Houston)

- Longest Punt
 - 71 Ray Guy (1-11-81 at San Diego)
 - 66 Ray Guy
 - (12-28-80 vs. Houston)

RAIDERS MONDAY NIGHT RECORD

			1970-2008 (36-24-1)	
10/19/70	W	34-20	WASHINGTON	1 71)
10/4/71	W	34-20	at Cleveland	285)
10/9/72	W	34-0	at Houston	
12/11/72	W	24-16	NEW YORK JETS	
10/22/73	Т	23-23	at Denver(51,2	,
9/16/74	L	20-21	at Buffalo	,
9/22/75	W	31-21	at Miami	,
12/8/75	W	17-10	DENVER	,
9/20/76	W	24-21	at Kansas City	,
12/6/76	W	35-20	CINCINNATI(54,0	
10/3/77	W W	37-28	at Kansas City	,
11/28/77 11/13/78	W	34-13 34-21	BUFFALO(54,5 at Cincinnati(56,6	,
10/8/79	W	13-3	MIAMI(54,6	,
12/3/79	W	42-35	at New Orleans	,
10/20/80	W	45-34	at Pittsburgh	,
1/17/80	W	19-17	at Seattle	
12/1/80	W	9-3	DENVER	
9/14/81	W	36-10	at Minnesota	,
12/7/81	W	30-27	PITTSBURGH	,
12/21/81	L	10-23	at San Diego	975)
11/22/82	W	28-24	SAN DIEGO)60)
9/19/83	W	27-14	MIAMI(60,6	396)
9/24/84	W	33-30	SAN DIEGO	374)
11/12/84	L	14-17	at Seattle	- ,
12/10/84	W	24-3	at Detroit	,
10/28/85	W	34-21	SAN DIEGO(72,0	,
12/23/85	W	16-6	at L.A. Rams	,
2/8/86	L	0-37	at Seattle	•
10/12/87	L	14-30	at Denver(63,4	- /
11/30/87	W	37-14	at Seattle	/
9/26/88	W	30-27 27-35	at Denver (OT)(75,9	
11/28/88 10/9/89	L W	27-33 14-7	at Seattle(62,6 at New York Jets	
11/19/90	W	13-10	at Mami	,
12/10/90	W	38-31	at Detroit(80,0	,
10/28/91	Ľ	21-24	at Kansas City	
12/16/91	Ĺ	0-27	at New Orleans(68,6	,
9/28/92	Ĺ	7-28	at Kansas City	
12/14/92	L	7-20	at Miami(72,2	,
10/18/93	W	23-20	at Denver(75,9) 37)
9/5/94	L	14-44	at San Francisco(69,3	357)
12/5/94	W	24-17	at San Diego	304)
10/16/95	L	0-27	at Denver(75,§) 14)
11/27/95	L	6-12	at San Diego	
10/21/96	W	23-14	at San Diego	,
11/4/96	L	21-22	DENVER(61,6	,
12/9/96	W	26-7	KANSAS CITY	
9/8/97	L	27-28	KANSAS CITY	,
11/24/97 11/22/99	L L	3-31 21-27	at Denver	
11/22/99	L	21-27 24-27	at Deriver (01)	,
11/5/01 11/11/02	W	38-28 34-10	DENVER(62,6 at Denver(76,6	
12/2/02	W	26-20	NEW YORK JETS	
9/22/03	L	10-31	at Denver	
10/20/03	Ĺ	10-17	KANSAS CITY(62,3	
12/22/03	Ĺ	7-41	GREEN BAY	,
9/11/06	Ĺ	0-27	SAN DIEGO	,
11/6/06	L	0-16	at Seattle	
9/8/08	L	14-41	DENVER(62,7	
				,

RAIDERS SHUTOUT VICTORIES

(LEAGUE	GAMES	ONLY)
---------	-------	-------

12/16/62	20-0	BOSTON PATRIOTS
9/10/67	.51-0	DENVER BRONCOS
11/24/68	34-0	at Cincinnati Bengals
9/26/71	.34-0	at San Diego Chargers
10/9/72	.34-0	at Houston Oilers
11/4/73	.42-0	NEW YORK GIANTS
9/29/74	.17-0	at Pittsburgh Steelers
10/5/75	.6-0	at San Diego Chargers
10/26/75	25-0	SAN DIEGO CHARGERS
12/12/76	24-0	at San Diego Chargers
9/18/77	.24-0	SAN DIEGO CHARGERS
9/8/85	.31-0	NEW YORK JETS
9/13/87	.20-0	at Green Bay Packers
9/15/91	.16-0	INDIANAPOLIS COLTS
10/18/92	19-0	at Seattle Seahawks
11/22/92	24-0	DENVER BRONCOS
12/19/99	45-0	TAMPA BAY BUCCANEERS
12/28/02	24-0	KANSAS CITY CHIEFS

OVERTIME GAME RESULTS

Won 15, Lost 18

11/23/75	W	26-23 at Washington
11/30/75	W	37-34
12/24/77	W	37-31
10/1/78	W	25-19
9/14/80	L	24-30 at San Diego
10/28/84	L	19-22 DENVER
11/10/85	L	34-40 at San Diego
11/24/85	W	31-28 DENVER
12/8/85	W	17-14
11/20/86	W	37-31at San Diego
11/30/86	L	27-33PHILADELPHIA
9/26/88	W	30-27
12/3/89	W	16-13 DENVER
10/13/91	W	23-20 at Seattle
12/8/91	L	27-30BUFFALO
9/13/92	L	21-24
1/2/94	W	33-30 DENVER
10/16/94	L	17-20
9/17/95	L	17-23at Kansas City
11/10/96	L	7-20
11/17/96	L	13-16MINNESOTA
8/31/97	L	21-24
11/22/99	L	21-27
1/2/00	W	41-38
10/8/00	W	34-28 at San Francisco
12/2/01	L	31-34
1/19/02	L	13-16 at New England (AFC Playoff)
10/20/02	L	21-27
11/3/02	L	20-23 SAN FRANCISCO
9/28/03	W	34-31
11/9/03	L	24-27 NEW YORK JETS
9/16/07	L	20-23 at Denver
10/19/08	W	16-13 NEW YORK JETS

RAIDERS ATTENDANCE RECORDS

TOTAL ATTENDANCE—HOME AND AWAY

	League	Games	Total	Total	Total	i
Year	Home	Away	Preseason	Postseason	Games	Total
1960	87,281	94,010	48,643		19	209,934
1961	53,582	114,083	35,736		19	203,401
1962	76,893	133,081	49,053		19	259,027
1963	122,048	163,013	58,710		19	343,771
1964	127,369	185,249	80,152		19	372,770
1965	136,064	231,468	88,544		19	456,076
1966	253,508	229,605	104,144		18	587,257
1967	276,498	296,833	121,708	128,876	21	823,915
1968	328,705	287,007	209,469	115,984	21	941,165
1969	371,714	301,976	213,235	108,083	21	995,008
1970	381,418	378,080	333,790	110,769	22	1,204,037
1971	382,755	438,141	335,309		20	1,156,205
1972	379,522	405,628	351,940	50,350	21	1,187,440
1973	396,604	357,000	336,441	133,709	22	1,233,754
1974	376,541	428,572	266,455	108,024	22	1,179,592
1975	377,380	381,744	316,225	103,097	22	1,178,446
1976	375,013	407,915	253,139	211,282	23	1,247,349
1977	379,878	453,905	329,692	135,807	22	1,299,282
1978	435,225	515,731	220,527		20	1,171,483
1979	436,560	510,588	227,684		21	1,174,832
1980	394,682	531,815	186,011	262,187	24	1,374,695
1981	391,913	520,920	192,072		20	1,104,905
1982	227,193	269,997	228,717	147,934	15	873,841
1983	420,776	517,409	198,309	257,689	23	1,394,183
1984	560,181	541,835	216,908	64,910	21	1,383,834
1985	562,446	528,767	219,063	89,289	21	1,399,567
1986	560,081	520,717	213,923		20	1,294,721
1987	429,813*	441,488**	208,530		19***	1,079,831
1988	459,841	541,288	223,589		20	1,224,718
1989	423,641	563,263	165,596		20	1,152,500
1990	476,581	577,187	257,850	173,120	23	1,484,783
1991	521,600	530,509	242,663	77,191	22	1,371,963
1992	431,495	535,471	217,126		20	1,184,092
1993	399,076	548,340	265,725	148,090	23	1,361,231
1994	421,756	558,455	257,895		21	1,238,106
1995	423,376	556,666	209,046		20	1,189,088
1996	425,018	530,488	220,575		21	1,176,081
1997	375,499	514,622	171,339		20	1,061,460
1998	386,548	529,419	185,001		20	1,100,968
1999	497,041	634,089	186,426		20	1,131,130
2000	462,515	536,140	185,380	124,782	22	1,308,817
2001	472,091	563,480	266,369	121,795	23	1,423,735
2002	485,092	559,050	207,225	192,354	23	1,443,721
2003	440,063	535,730	193,686		20	1,169,479
2004	405,936	551,687	172,423		20	1,130,046
2005	418,450	595,011	200,161		20	1,213,622
2006	467,964	571,742	244,374		21	1,284,080
2007	472,876	560,974	218,849		20	1,252,699
2008	462,800	561,223	228,246		20	1,252,269

^{*—}Includes two games played with replacement players

^{**—}Includes one game played with replacement players

^{***—}Includes three games played with replacement players

AVERAGE HOME LEAGUE GAME TICKET COUNTS

		AVERAGE HOME LEAGUE GAME TICKET COUNTS
1960	9,612	Kezar Stadium (4)
	10,006	Candlestick Park (3)
1961	7,655	Candlestick Park (7)
1962	10,985	Frank Youell Field (7)
1963	17,435	Frank Youell Field (7)
1964	18,196	Frank Youell Field (7)
1965	21,012	Frank Youell Field (7)
1966	36,215	Oakland Coliseum (7)
1967	39,450	Oakland Coliseum (7)
1968	46,958	Oakland Coliseum (7)
1969	53,102	Oakland Coliseum (7)
1970	54,488	Oakland Coliseum (7)
1971	54,679	Oakland Coliseum (7)
1972	54,217	Oakland Coliseum (7)
1973	56,658	Oakland Coliseum (6); Cal Berkeley (1)
1974	53,792	Oakland Coliseum (7)
1975	53,911	Oakland Coliseum (7)
1976	53,573	Oakland Coliseum (7)
1977	54,268	Oakland Coliseum (7)
1978	54,403	Oakland Coliseum (8)
1979	54,570	Oakland Coliseum (8)
1980	49,335	Oakland Coliseum (8)
1981	48,989	Oakland Coliseum (8)
1982	56,798	Los Angeles Memorial Coliseum (4)
1983	52,597	Los Angeles Memorial Coliseum (4)
1984	70,023	Los Angeles Memorial Coliseum (8)
1985	70,306	Los Angeles Memorial Coliseum (8)
1986	70,010	Los Angeles Memorial Coliseum (8)
1987	53,727*	Los Angeles Memorial Coliseum (8)
1988	57,480	Los Angeles Memorial Coliseum (8)
1989	52,955	Los Angeles Memorial Coliseum (8)
1990	59,580	Los Angeles Memorial Coliseum (8)
1991	65,200	Los Angeles Memorial Coliseum (8)
1992	53,937	Los Angeles Memorial Coliseum (8)
1993	49,885	Los Angeles Memorial Coliseum (8)
1993	52,719	Los Angeles Memorial Coliseum (8)
1994	52,719 52,922	Oakland-Alameda County Coliseum (8)
1995	53,127	Oakland-Alameda County Coliseum (8)
	,	
1997	46,938	Oakland-Alameda County Coliseum (8)
1998	48,319	Network Associates Coliseum (8)
1999	49,768	Network Associates Coliseum (8)
2000	57,814	Network Associates Coliseum (8)
2001	59,011	Network Associates Coliseum (8)
2002	60,037	Network Associates Coliseum (8)
2003	55,008	Network Associates Coliseum (8)
2004	50,742	Network Associates Coliseum (8)
2005	52,306	McAfee Coliseum (8)
2006	58,496	McAfee Coliseum (8)
2007	59,110	McAfee Coliseum (8)
2008	57,850	Oakland-Alameda County Coliseum (8)

^{*}Includes two games played with replacement players.

HOME RECORDS BY STADIUM						
	WON	LOST	TIED	PCT.		
Kezar Stadium (1960)	2	2	0	.500		
Candlestick Park (1960-61)	2	8	0	.200		
Frank Youell Field (1962-65)	17	11	0	.607		
Oakland-Alameda County Coliseum (1966-81, 1995-08)	140	84	3	.625		
Memorial Stadium, Berkeley (1973)	1	0	0	1.000		
Los Angeles Memorial Coliseum (1982-94)	64	36	0	.640		
TOTAL	226	141	3	.616		

LEAGUE GAME RECORDS

	LEAGUE GAME RECORDS							
	HOME		I	AWAY				
92,496	Denver	1986	90,129	at Washington	2005			
92,488	San Francisco	1991	84,285	at Cleveland	1971			
92,488	Dallas	1992	83,102	at New Orleans	1971			
92,487	San Francisco	1985	82,094	at Kansas City	1972			
92,469	Denver	1984	81,503	at Cleveland	1977			
90,016	Denver	1989	80,638	at Detroit	1981			
87,291	Pittsburgh	1984	80,332	at Buffalo	1990			
	S .							
	NFL TEAMS AT RAIDERS			RAIDERS AT NFL CITIES				
61,595	Arizona	2006	58,814	at Arizona	2002			
61,196	Atlanta	2008	70,616	at Atlanta	2004			
45,398	Baltimore (Ravens)	2003	71,254	at Baltimore (Ravens)	2008			
86,746	Buffalo	1991	80,332	at Buffalo	1990			
60,637	Carolina	2000	73,518	at Carolina	2004			
86,011	Chicago	1987	66,950	at Chicago	1993			
59,012	Cincinnati	1985	65,882	at Cincinnati	2006			
70,030	Cleveland	1986	84,285	at Cleveland	1971			
92,488	Dallas	1992	65,070	at Dallas	1983			
92,496	Denver	1986	76,753	at Denver	2003			
61,547	Detroit	2007	80,638	at Detroit	1981			
62,298	Green Bay	2003	59,872	at Green Bay	1999			
54,705	Houston (Oilers)	1971	62,425	at Houston (Oilers)	1991			
49,603	Houston (Texans)	2007	70,741	at Houston (Texans)	2004			
62,000	Indianapolis	2007	57,230	at Indianapolis	2004			
46,433	Jacksonville	1996	82,094	at Kansas City	1972			
68,771	Kansas City	1986	71,039	at L.A. Rams	1977			
86,203	St. Louis Rams	1991	80,047	at Miami	1975			
74,121	Miami (at Berkeley)	1973	64,080	at Minnesota	1999			
56,653	Minnesota	2003	61,279	at New England	1976			
62,552	New England	2002	83,102	at New Orleans	1971			
56,269	New Orleans	1985	78,756	at New York Giants	2001			
73,318	New York Giants	1986	78,039	at New York Jets	2006			
62,632	New York Jets	2000	71,252	at Philadelphia	1980			
60,117	Philadelphia	1986	62,260	at Pittsburgh	2002			
87,291	Pittsburgh	1984	49,051	at St.Louis (Cardinals)	1973			
80,674	San Diego	1984	66,070	at St.Louis (Rams)	2002			
92,488	San Francisco	1991	68,097	at San Diego	2008			
81,201	Seattle	1985	69,357	at San Francisco	1994			
60,874	Tampa Bay	2004	68,681	at Seattle	2000			
61,934	Tennessee	2001	64,847	at Tampa Bay	2008			
56,763	Washington	1989	68,809	at Tennessee	2003			
	-		90,129	at Washington	2005			

POSTSEASON GAME RECORDS

	HOME			AWAY	
92,488	Cincinnati	1990	103.424	Minnesota (SB XI)	1976
92,434	Pittsburgh	1983	80.632	at Buffalo	1990
92,335	Seattle	1983	80.290	at Buffalo	1993
90,888	N.Y. Jets	1982	80.047	at Miami	1973
89,289	New England	1985	79.473	at Cleveland	1980
03,203	New England	1303	77,191	at Kansas City	1991
	NFL TEAMS AT RAIDERS		77,191	at Natisas Oity	1991
	= . =				
62,748	Baltimore	2000		RAIDERS AT NFL CITIES	
92,488	Cincinnati	1990	60,763	at Baltimore	1977
57,246	Cleveland	1982	80,632	at Buffalo	1990
67,800	Denver	1993	79,473	at Cleveland	1980
54,539	Houston	1980	75,044	at Denver	1977
54,544	Kansas City	1969	77,191	at Kansas City	1991
61,998	Miami	2000	75,105	at Miami	1973
89,289	New England	1985	62,627	at New York Jets	1968
90,688	New York Jets	1982	50,350	at Pittsburgh	1972
92,434	Pittsburgh	1983	52,675	at San Diego	1980
92,335	Seattle	1983	64,910	at Seattle	1984
62,554	Tennessee	2002	60,292	at New England	2001

Preseason Vs. All Opponents

Opponent	1st Met	W	L	T W	in Pct.
Arizona Cardinals	1976	7	4	0	.636
Atlanta Falcons	1974	3	1	0	.750
Buffalo Bills	1960	5	1	0	.833
Chicago Bears	1977	4	4	0	.500
Cleveland Browns	1982	1	3	0	.250
Dallas Cowboys	1972	16	9	0	.640
Denver Broncos	1961	7	4	0	.636
Detroit Lions	1974	4	1	0	.800
Green Bay Packers	1970	5	3	0	.625
Houston Texans	2005	0	1	0	.000
Indianapolis Colts	1968	2	4	0	.333
Kansas City Chiefs	1960	1	8	0	.111
Miami Dolphins	1984	0	3	0	.000
Minnesota Vikings	1973	1	3	0	.250
New England Patriots	1960	6	5	1	.545
New Orleans Saints	1990	2	1	0	.667
New York Jets	1960	7	2	0	.778
Philadelphia Eagles	1970	3	2	0	.600
Pittsburgh Steelers	1970	1	2 2 7	0	.333
St. Louis Rams	1970	11		0	.611
San Diego Chargers	1960	7	7	0	.500
San Francisco 49ers	1967	19	17	0	.528
Seattle Seahawks	1976	2	5	0	.286
Tampa Bay Buccaneers	1998	0	1	0	.000
Tennessee Titans	1961	5	5	0	.500
Washington Redskins	1980	1	4	0	.200
TOTALS		120	107	1	.529

Preseason Results

1960 (2-3)

7/31	L	13-20	DALLAS TEXANS (Kezar)
8/13	W	23-17	N.Y. Titans at Sacramento
8/19	L	17-24	L.A. CHARGERS (Kezar)
8/24	W	26-21	at Buffalo
8/28	L	14-28	Boston at Amherst, Mass
			1961 (1-3)
8/3	L	17-35	Houston at Honolulu
8/10	L	21-48	Denver at Spokane
8/27	L	7-35	at San Diego
9/4	W	49-12	DENVER (Candlestick)
			1962 (1-4)
8/4	L	3-13	Dallas Texans at Atlanta(8,000)
8/11	W	21-20	Boston at Providence, R.I(9,000)
8/18	L	6-22	Dallas Texans at Midland, Texas
8/26	L	27-33	SAN DIEGO (Youell)
8/31	L	12-41	Denver at Stockton
			1963 (3-2)
8/4	W	24-17	BOSTON (Youell)(9,721)
8/11	W	35-19	DENVER (Youell)
8/17	L	21-35	Kansas City at Seattle
8/23	W	43-16	NEW YORK JETS (Youell)
8/31	L	3-13	at San Diego
			1964 (3-2)
8/9	L	14-21	KANSAS CITY (Youell)
8/14	W	20-7	at Denver
8/23	W	34-31	BUFFALO (Youell)
8/29	W	34-20	Houston at Las Vegas
9/5	L	10-24	at San Diego

1965 (3-2)

			1905 (3-2)
8/7	W	10-3	at San Diego
	Ë		
8/14	_	17-27	Denver at Salt Lake City(18,000)
8/22	W	23-6	KANSAS CITY (Youell)
8/28	L	17-46	San Diego at Portland, Ore
-, -	_		
9/4	W	30-20	Denver at Sacramento
			1966 (2-2)
			· · ·
8/2	L	17-26	at Houston
8/13	W	17-7	at San Diego
8/20	L	10-21	Boston at Anaheim
8/28	W	52-21	at Denver
0/20	••	02 21	
			1967 (2-3)
8/5	W	24-23	
			SAN DIEGO
8/12	W	24-7	HOUSTON(23,647)*
8/19	L	0-48	Kansas City at Portland, Ore
8/27	L	17-21	Denver at North Platte, Neb
9/3	L	10-13	SAN FRANCISCO
			1050 (2.0)
			1968 (3-2)
8/3	L	12-14	BALTIMORE
- , -			
8/10	W	37-7	SAN DIEGO(38,922)*
8/24	L	21-31	at Kansas City
9/1	W	26-19	at San Francisco (Kezar)
9/7	W	23-7	Denver at Portland, Ore
			1969 (2-3)
			• •
8/2	L	17-23	Kansas City at Birmingham, Ala(21,000)*
8/9	L	30-34	BALTIMORE(51,246)*
	_		
8/16	L	7-10	at San Diego
8/25	W	24-6	NEW YORK JETS
8/31	W	42-28	SAN FRANCISCO
0/01	**	42-20	
			1970 (2-4)
0/0		04.00	
8/8	L	21-33	BALTIMORE(53,519)
8/17	W	30-19	at Philadelphia(50,853)
8/22	L	23-34	at L.A. Rams
	_		
8/30	L	7-37	GREEN BAY(53,395)
9/6	W	31-17	at San Francisco
9/12	Ë	6-20	PITTSBURGH
5/12	_	0 20	
			1971 (5-1)
8/9	L	24-25	PHILADELPHIA
8/14	W	41-20	NEW YORK JETS(53,693)*
	W		
8/21	W	20-7	L.A. RAMS (Berkeley)
8/21 8/28	W	20-7 17-13	L.A. RAMS (Berkeley)
8/21	W	20-7	L.A. RAMS (Berkeley)
8/21 8/28 9/4	W W W	20-7 17-13 34-28	L.A. RAMS (Berkeley)
8/21 8/28	W	20-7 17-13	L.A. RAMS (Berkeley) (67,739) at Green Bay (56,263)* SAN FRANCISCO (53,696)* Baltimore at Jacksonville, Fla. (50,212)*
8/21 8/28 9/4	W W W	20-7 17-13 34-28	L.A. RAMS (Berkeley)
8/21 8/28 9/4 9/11	W W W	20-7 17-13 34-28 24-3	L.A. RAMS (Berkeley)
8/21 8/28 9/4 9/11	W W W W	20-7 17-13 34-28 24-3	L.A. RAMS (Berkeley)
8/21 8/28 9/4 9/11 8/5 8/14	W W W W	20-7 17-13 34-28 24-3 31-24 16-0	L.A. RAMS (Berkeley) (67,739) at Green Bay (56,263)* SAN FRANCISCO (53,696)* Baltimore at Jacksonville, Fla. (50,212)* 1972 (4-2) NEW ENGLAND (53,661)* BALTIMORE (53,627)*
8/21 8/28 9/4 9/11	W W W W	20-7 17-13 34-28 24-3	L.A. RAMS (Berkeley)
8/21 8/28 9/4 9/11 8/5 8/14 8/19	W W W W	20-7 17-13 34-28 24-3 31-24 16-0 34-9	L.A. RAMS (Berkeley) (67,739) at Green Bay (56,263)* SAN FRANCISCO (53,696)* Baltimore at Jacksonville, Fla. (50,212)* 1972 (4-2) NEW ENGLAND (53,661)* BALTIMORE (53,627)* at L.A. Rams (60,762)*
8/21 8/28 9/4 9/11 8/5 8/14 8/19 8/26	W W W W W	20-7 17-13 34-28 24-3 31-24 16-0 34-9 31-13	L.A. RAMS (Berkeley) (67,739) at Green Bay (56,263)* SAN FRANCISCO (53,696)* Baltimore at Jacksonville, Fla. (50,212)* 1972 (4-2) NEW ENGLAND (53,661)* BALTIMORE (53,627)* at L.A. Rams (60,762)* BUFFALO (Berkeley) (60,046)
8/21 8/28 9/4 9/11 8/5 8/14 8/19 8/26 9/3	W W W W W W L	20-7 17-13 34-28 24-3 31-24 16-0 34-9	L.A. RAMS (Berkeley) (67,739) at Green Bay (56,263)* SAN FRANCISCO (53,696)* Baltimore at Jacksonville, Fla. (50,212)* 1972 (4-2) NEW ENGLAND (53,661)* BALTIMORE (53,627)* at L.A. Rams (60,762)* BUFFALO (Berkeley) (60,046) at San Francisco (61,237)*
8/21 8/28 9/4 9/11 8/5 8/14 8/19 8/26	W W W W W	20-7 17-13 34-28 24-3 31-24 16-0 34-9 31-13	L.A. RAMS (Berkeley) (67,739) at Green Bay (56,263)* SAN FRANCISCO (53,696)* Baltimore at Jacksonville, Fla. (50,212)* 1972 (4-2) NEW ENGLAND (53,661)* BALTIMORE (53,627)* at L.A. Rams (60,762)* BUFFALO (Berkeley) (60,046) at San Francisco (61,237)*
8/21 8/28 9/4 9/11 8/5 8/14 8/19 8/26 9/3	W W W W W W L	20-7 17-13 34-28 24-3 31-24 16-0 34-9 31-13 21-34	L.A. RAMS (Berkeley) (67,739) at Green Bay (56,263)* SAN FRANCISCO (53,696)* Baltimore at Jacksonville, Fla. (50,212)* 1972 (4-2) NEW ENGLAND (53,661)* BALTIMORE (53,627)* at L.A. Rams (60,762)* BUFFALO (Berkeley) (60,046) at San Francisco (61,237)* at Dallas (62,607)*
8/21 8/28 9/4 9/11 8/5 8/14 8/19 8/26 9/3	W W W W W W L L	20-7 17-13 34-28 24-3 31-24 16-0 34-9 31-13 21-34 10-16	L.A. RAMS (Berkeley) (67,739) at Green Bay (56,263)* SAN FRANCISCO (53,696)* Baltimore at Jacksonville, Fla. (50,212)* 1972 (4-2) NEW ENGLAND (53,661)* BALTIMORE (53,627)* at L.A. Rams (60,762)* BUFFALO (Berkeley) (60,046) at San Francisco (61,237)* at Dallas (62,607)*
8/21 8/28 9/4 9/11 8/5 8/14 8/19 8/26 9/3	W W W W W W L	20-7 17-13 34-28 24-3 31-24 16-0 34-9 31-13 21-34	L.A. RAMS (Berkeley) (67,739) at Green Bay (56,263)* SAN FRANCISCO (53,696)* Baltimore at Jacksonville, Fla. (50,212)* 1972 (4-2) NEW ENGLAND (53,661)* BALTIMORE (53,627)* at L.A. Rams (60,762)* BUFFALO (Berkeley) (60,046) at San Francisco (61,237)* at Dallas (62,607)*
8/21 8/28 9/4 9/11 8/5 8/14 8/19 8/26 9/3 9/9	W W W W W W W L L	20-7 17-13 34-28 24-3 31-24 16-0 34-9 31-13 21-34 10-16	L.A. RAMS (Berkeley) (67,739) at Green Bay (56,263)* SAN FRANCISCO (53,696)* Baltimore at Jacksonville, Fla. (50,212)* 1972 (4-2) NEW ENGLAND (53,661)* BALTIMORE (53,627)* at L.A. Rams (60,762)* BUFFALO (Berkeley) (60,046) at San Francisco (61,237)* at Dallas (62,607)* 1973 (4-1-1) at New England (43,914)*
8/21 8/28 9/4 9/11 8/5 8/14 8/19 8/26 9/3 9/9	W W W W W W W L L	20-7 17-13 34-28 24-3 31-24 16-0 34-9 31-13 21-34 10-16	L.A. RAMS (Berkeley) (67,739) at Green Bay (56,263)* SAN FRANCISCO (53,696)* Baltimore at Jacksonville, Fla. (50,212)* 1972 (4-2) NEW ENGLAND (53,661)* BALTIMORE (53,627)* at L.A. Rams (60,762)* BUFFALO (Berkeley) (60,046) at San Francisco (61,237)* at Dallas (62,607)* 1973 (4-1-1) at New England (43,914)* DALLAS (53,723)*
8/21 8/28 9/4 9/11 8/5 8/14 8/19 8/26 9/3 9/9 8/5 8/11 8/18	W W W W W W W L L	20-7 17-13 34-28 24-3 31-24 16-0 34-9 31-13 21-34 10-16 17-17 27-26 16-3	L.A. RAMS (Berkeley) (67,739) at Green Bay (56,263)* SAN FRANCISCO (53,696)* Baltimore at Jacksonville, Fla. (50,212)* 1972 (4-2) NEW ENGLAND (53,661)* BALTIMORE (53,627)* at L.A. Rams (60,762)* BUFFALO (Berkeley) (60,046) at San Francisco (61,237)* at Dallas (62,607)* 1973 (4-1-1) at New England (43,914)* DALLAS (53,723)* L.A. RAMS (Berkeley) (57,549)
8/21 8/28 9/4 9/11 8/5 8/14 8/19 8/26 9/3 9/9	W W W W W W W L L	20-7 17-13 34-28 24-3 31-24 16-0 34-9 31-13 21-34 10-16 17-17 27-26 16-3	L.A. RAMS (Berkeley) (67,739) at Green Bay (56,263)* SAN FRANCISCO (53,696)* Baltimore at Jacksonville, Fla. (50,212)* 1972 (4-2) NEW ENGLAND (53,661)* BALTIMORE (53,627)* at L.A. Rams (60,762)* BUFFALO (Berkeley) (60,046) at San Francisco (61,237)* at Dallas (62,607)* 1973 (4-1-1) at New England (43,914)* DALLAS (53,723)* L.A. RAMS (Berkeley) (57,549)
8/21 8/28 9/4 9/11 8/5 8/14 8/19 8/26 9/3 9/9 8/5 8/11 8/18 8/25	W W W W W W L L	20-7 17-13 34-28 24-3 31-24 16-0 34-9 31-13 21-34 10-16 17-17 27-26 16-3 10-34	L.A. RAMS (Berkeley) (67,739) at Green Bay (56,263)* SAN FRANCISCO (53,696)* Baltimore at Jacksonville, Fla. (50,212)* 1972 (4-2) NEW ENGLAND (53,661)* BALTIMORE (53,627)* at L.A. Rams (60,762)* BUFFALO (Berkeley) (60,046) at San Francisco (61,237)* at Dallas (62,607)* 1973 (4-1-1) at New England (43,914)* DALLAS (53,723)* L.A. RAMS (Berkeley) (57,515)
8/21 8/28 9/4 9/11 8/5 8/14 8/19 8/26 9/3 9/9 8/5 8/11 8/18 8/25 9/1	W W W W W W W L L	20-7 17-13 34-28 24-3 31-24 16-0 34-9 31-13 21-34 10-16 17-17 27-26 16-3 10-34 23-17	L.A. RAMS (Berkeley) (67,739) at Green Bay (56,263)* SAN FRANCISCO (53,696)* Baltimore at Jacksonville, Fla. (50,212)* 1972 (4-2) NEW ENGLAND (53,661)* BALTIMORE (53,627)* at L.A. Rams (60,762)* BUFFALO (Berkeley) (60,046) at San Francisco (51,237)* at Dallas (62,607)* 1973 (4-1-1) at New England (43,914)* DALLAS (53,723)* L.A. RAMS (Berkeley) (57,549) MINNESOTA (Berkeley) (57,515) SAN FRANCISCO (53,612)
8/21 8/28 9/4 9/11 8/5 8/14 8/19 8/26 9/3 9/9 8/5 8/11 8/18 8/25	W W W W W W L L	20-7 17-13 34-28 24-3 31-24 16-0 34-9 31-13 21-34 10-16 17-17 27-26 16-3 10-34	L.A. RAMS (Berkeley) at Green Bay 56,263)* SAN FRANCISCO 53,696)* Baltimore at Jacksonville, Fla. 1972 (4-2) NEW ENGLAND 53,661)* BALTIMORE 53,627)* at L.A. Rams (60,762)* BUFFALO (Berkeley) 54 CB,070)* at San Francisco 55 CB,077)* at Dallas 56 CB,077)* at New England 57 CB,072)* LA. RAMS (Berkeley) 57,549 MINNESOTA (Berkeley) 57,515 SAN FRANCISCO 56,612) at Buffalo 770,128)
8/21 8/28 9/4 9/11 8/5 8/14 8/19 8/26 9/3 9/9 8/5 8/11 8/18 8/25 9/1	W W W W W W W L L	20-7 17-13 34-28 24-3 31-24 16-0 34-9 31-13 21-34 10-16 17-17 27-26 16-3 10-34 23-17	L.A. RAMS (Berkeley) at Green Bay 56,263)* SAN FRANCISCO 53,696)* Baltimore at Jacksonville, Fla. 1972 (4-2) NEW ENGLAND 53,661)* BALTIMORE 53,627)* at L.A. Rams (60,762)* BUFFALO (Berkeley) 54 CB,070)* at San Francisco 55 CB,077)* at Dallas 56 CB,077)* at New England 57 CB,072)* LA. RAMS (Berkeley) 57,549 MINNESOTA (Berkeley) 57,515 SAN FRANCISCO 56,612) at Buffalo 770,128)
8/21 8/28 9/4 9/11 8/5 8/14 8/19 8/26 9/3 9/9 8/5 8/11 8/18 8/25 9/1 9/8	W W W W W W L L	20-7 17-13 34-28 24-3 31-24 16-0 34-9 31-13 21-34 10-16 17-17 27-26 16-3 10-34 23-17 17-7	L.A. RAMS (Berkeley) at Green Bay (56,263)* SAN FRANCISCO (53,696)* Baltimore at Jacksonville, Fla. (50,212)* 1972 (4-2) NEW ENGLAND (53,661)* BALTIMORE (53,627)* at L.A. Rams (60,762)* BUFFALO (Berkeley) (60,046) at San Francisco (61,237)* at Dallas (62,607)* 1973 (4-1-1) at New England (43,914)* DALLAS (53,723)* L.A. RAMS (Berkeley) (57,549) MINNESOTA (Berkeley) (57,515) SAN FRANCISCO (53,612) at Buffalo (70,128)
8/21 8/28 9/4 9/11 8/5 8/14 8/19 8/26 9/3 9/9 8/5 8/11 8/18 8/25 9/1	W W W W W W L L T W W W	20-7 17-13 34-28 24-3 31-24 16-0 34-9 31-13 21-34 10-16 17-17 27-26 16-3 10-34 23-17	L.A. RAMS (Berkeley) at Green Bay (56,263)* SAN FRANCISCO (53,696)* Baltimore at Jacksonville, Fla. (50,212)* 1972 (4-2) NEW ENGLAND (53,661)* BALTIMORE (53,627)* at L.A. Rams (60,762)* BUFFALO (Berkeley) (60,046) at San Francisco (61,237)* at Dallas (62,607)* 1973 (4-1-1) at New England (43,914)* DALLAS (57,549) MINNESOTA (Berkeley) (57,515) SAN FRANCISCO (53,612) at Buffalo (70,128) 1974 (5-1) DALLAS (41,049)*
8/21 8/28 9/4 9/11 8/5 8/14 8/19 8/26 9/3 9/9 8/5 8/11 8/18 8/25 9/1 9/8	W W W W W W L L	20-7 17-13 34-28 24-3 31-24 16-0 34-9 31-13 21-34 10-16 17-17 27-26 16-3 10-34 23-17 17-7	L.A. RAMS (Berkeley) at Green Bay (56,263)* SAN FRANCISCO (53,696)* Baltimore at Jacksonville, Fla. (50,212)* 1972 (4-2) NEW ENGLAND (53,661)* BALTIMORE (53,627)* at L.A. Rams (60,762)* BUFFALO (Berkeley) (60,046) at San Francisco (61,237)* at Dallas (62,607)* 1973 (4-1-1) at New England (43,914)* DALLAS (57,549) MINNESOTA (Berkeley) (57,515) SAN FRANCISCO (53,612) at Buffalo (70,128) 1974 (5-1) DALLAS (41,049)*
8/21 8/28 9/4 9/11 8/5 8/14 8/19 8/26 9/3 9/9 8/5 8/11 8/25 9/1 9/8	W W W W W W L L T W W W W	20-7 17-13 34-28 24-3 31-24 16-0 34-9 31-13 21-34 10-16 17-17 27-26 16-3 10-34 23-17 17-7 27-7 28-16	L.A. RAMS (Berkeley) at Green Bay (56,263)* SAN FRANCISCO (53,696)* Baltimore at Jacksonville, Fla. (50,212)* 1972 (4-2) NEW ENGLAND (53,661)* BALTIMORE (53,627)* at L.A. Rams (60,762)* BUFFALO (Berkeley) (60,046) at San Francisco (61,237)* at Dallas (62,607)* 1973 (4-1-1) at New England (43,914)* DALLAS (53,723)* L.A. RAMS (Berkeley) (57,549) MINNESOTA (Berkeley) (57,515) SAN FRANCISCO (53,612) at Buffalo (70,128) 1974 (5-1) DALLAS (41,049)* ATLANTA (Berkeley) (34,319)
8/21 8/28 9/4 9/11 8/5 8/14 8/19 8/26 9/3 9/9 8/5 8/11 8/25 9/1 9/8 8/3 8/10 8/16	W W W W W W L L T W W W W W	20-7 17-13 34-28 24-3 31-24 16-0 34-9 31-13 21-34 10-16 17-17 27-26 16-3 10-34 23-17 17-7 27-7 28-16 41-10	L.A. RAMS (Berkeley) at Green Bay (56,263)* SAN FRANCISCO (53,696)* Baltimore at Jacksonville, Fla. (50,212)* 1972 (4-2) NEW ENGLAND (53,661)* BALTIMORE (53,627)* at L.A. Rams (60,762)* BUFFALO (Berkeley) (60,046) at San Francisco (61,237)* at Dallas (62,607)* 1973 (4-1-1) at New England (43,914)* DALLAS (53,723)* L.A. RAMS (Berkeley) (57,549) MINNESOTA (Berkeley) (57,549) MINNESOTA (Berkeley) (57,549) ATLANTA (Berkeley) (41,049)* ATLANTA (Berkeley) (34,319) at Detroit (30,055)*
8/21 8/28 9/4 9/11 8/5 8/14 8/19 8/26 9/3 9/9 8/5 8/11 8/25 9/1 9/8	W W W W W L L W W W W W W L L W W W W W	20-7 17-13 34-28 24-3 31-24 16-0 34-9 31-13 21-34 10-16 17-17 27-26 16-3 10-34 23-17 17-7 27-7 28-16 41-10 14-25	L.A. RAMS (Berkeley) at Green Bay (56,263)* SAN FRANCISCO (53,696)* Baltimore at Jacksonville, Fla. (50,212)* 1972 (4-2) NEW ENGLAND (53,661)* BALTIMORE (53,627)* at L.A. Rams (60,762)* BUFFALO (Berkeley) (60,046) at San Francisco (61,237)* at Dallas (62,607)* 1973 (4-1-1) at New England (43,914)* DALLAS (53,723)* L.A. RAMS (Berkeley) MINNESOTA (Berkeley) (57,549) MINNESOTA (Berkeley) (57,515) SAN FRANCISCO (53,612) at Buffalo (70,128) 1974 (5-1) DALLAS (41,049)* ATLANTA (Berkeley) (34,319) at Detroit (30,055)* PHILADELPHIA (53,077)*
8/21 8/28 9/4 9/11 8/5 8/14 8/19 8/26 9/3 9/9 8/5 8/11 8/25 9/1 9/8 8/3 8/10 8/16	W W W W W W L L T W W W W W	20-7 17-13 34-28 24-3 31-24 16-0 34-9 31-13 21-34 10-16 17-17 27-26 16-3 10-34 23-17 17-7 27-7 28-16 41-10	L.A. RAMS (Berkeley) at Green Bay (56,263)* SAN FRANCISCO (53,696)* Baltimore at Jacksonville, Fla. (50,212)* 1972 (4-2) NEW ENGLAND (53,661)* BALTIMORE (53,627)* at L.A. Rams (60,762)* BUFFALO (Berkeley) (60,046) at San Francisco (61,237)* at Dallas (62,607)* 1973 (4-1-1) at New England (43,914)* DALLAS (53,723)* L.A. RAMS (Berkeley) (57,549) MINNESOTA (Berkeley) (57,549) MINNESOTA (Berkeley) (57,549) ATLANTA (Berkeley) (41,049)* ATLANTA (Berkeley) (34,319) at Detroit (30,055)*
8/21 8/28 9/4 9/11 8/5 8/14 8/19 8/26 9/3 9/9 8/5 8/11 8/18 8/25 9/1 9/8 8/3 8/10 8/24 9/2	W W W W W L L W W W W W W W W W W W W W	20-7 17-13 34-28 24-3 31-24 16-0 34-9 31-13 21-34 10-16 17-17 27-26 16-3 10-34 23-17 17-7 27-7 28-16 41-10 14-25 20-19	L.A. RAMS (Berkeley) at Green Bay (56,263)* SAN FRANCISCO (53,696)* Baltimore at Jacksonville, Fla. (50,212)* 1972 (4-2) NEW ENGLAND (53,661)* BALTIMORE (53,627)* at L.A. Rams (60,762)* BUFFALO (Berkeley) (60,046) at San Francisco (61,237)* at Dallas (62,607)* 1973 (4-1-1) at New England (43,914)* DALLAS (53,723)* L.A. RAMS (Berkeley) (57,549) MINNESOTA (Berkeley) (57,549) MINNESOTA (Berkeley) (57,549) MINNESOTA (Berkeley) (57,515) SAN FRANCISCO (53,612) at Buffalo (70,128) 1974 (5-1) DALLAS (41,049)* ATLANTA (Berkeley) (34,319) at Detroit (30,055)* PHILADELPHIA (53,077)* at San Francisco (52,538)*
8/21 8/28 9/4 9/11 8/5 8/14 8/19 8/26 9/3 9/9 8/5 8/11 8/25 9/1 9/8 8/3 8/10 8/16 8/24	W W W W W L L W W W W W W L L W W W W W	20-7 17-13 34-28 24-3 31-24 16-0 34-9 31-13 21-34 10-16 17-17 27-26 16-3 10-34 23-17 17-7 27-7 28-16 41-10 14-25	L.A. RAMS (Berkeley) at Green Bay (56,263)* SAN FRANCISCO (53,696)* Baltimore at Jacksonville, Fla. (50,212)* 1972 (4-2) NEW ENGLAND (53,661)* BALTIMORE (53,627)* at L.A. Rams (60,762)* BUFFALO (Berkeley) (60,046) at San Francisco (61,237)* at Dallas (62,607)* 1973 (4-1-1) at New England (43,914)* DALLAS (53,723)* L.A. RAMS (Berkeley) (57,549) MINNESOTA (Berkeley) (57,515) SAN FRANCISCO at Buffalo (70,128) 1974 (5-1) DALLAS (41,049)* ATLANTA (Berkeley) (34,319) at Detroit (30,055)* PHILADELPHIA (53,077)* at San Francisco (52,538)* NEW YORK JETS (Berkeley) (55,617)
8/21 8/28 9/4 9/11 8/5 8/14 8/19 8/26 9/3 9/9 8/5 8/11 8/18 8/25 9/1 9/8 8/3 8/10 8/24 9/2	W W W W W L L W W W W W W W W W W W W W	20-7 17-13 34-28 24-3 31-24 16-0 34-9 31-13 21-34 10-16 17-17 27-26 16-3 10-34 23-17 17-7 27-7 28-16 41-10 14-25 20-19	L.A. RAMS (Berkeley) at Green Bay (56,263)* SAN FRANCISCO (53,696)* Baltimore at Jacksonville, Fla. (50,212)* 1972 (4-2) NEW ENGLAND (53,661)* BALTIMORE (53,627)* at L.A. Rams (60,762)* BUFFALO (Berkeley) (60,046) at San Francisco (61,237)* at Dallas (62,607)* 1973 (4-1-1) at New England (43,914)* DALLAS (53,723)* L.A. RAMS (Berkeley) (57,549) MINNESOTA (Berkeley) (57,549) MINNESOTA (Berkeley) (57,549) MINNESOTA (Berkeley) (57,515) SAN FRANCISCO (53,612) at Buffalo (70,128) 1974 (5-1) DALLAS (41,049)* ATLANTA (Berkeley) (34,319) at Detroit (30,055)* PHILADELPHIA (53,077)* at San Francisco (52,538)*

1975 (5-1)

			1975 (5-1)
8/10	W	34-0	DETROIT (Berkeley)
8/17	W	24-21	PITTSBURGH (Berkeley)
8/23	W	22-7	at Atlanta
8/30	W	40-21	SAN FRANCISCO
9/5	W	31-20	at Dallas
- , -	Ľ	0-6	
9/11	L	0-6	at L.A. Rams
			1976 (5-1)
7/31	W	27-14	DALLAS
8/7	W	20-9	St. Louis at Phoenix, Ariz
8/13	w	41-17	at NY Jets (Yankee Stadium)(10,726)*
	L	14-23	
8/21	_		L.A. RAMS
8/29	W	14-9	at San Francisco
9/4	W	45-28	SEATTLE
			1977 (4-2)
8/8	W	40-0	HOUSTON(51,777)*
8/13	Ë	13-20	CHICAGO(52,909)*
8/18	ī	10-12	at Seattle
	W		
8/27		35-7	SAN DIEGO(52,346)*
9/3	W	33-0	SAN FRANCISCO
9/9	W	21-0	at L.A. Rams
			1978 (2-2)
8/5	W	14-13	at Chicago(54,758)*
8/12	Ľ	7-21	NEW ENGLAND
8/20	W	31-14	at San Francisco
8/26	L	3-28	L.A. RAMS(53,776)*
			1979 (3-2)
7/28	W	20-13	Dallas at Canton, Ohio
8/4	Ĺ	14-20 (OT)	at L.A. Rams(54,575)
8/11	w	41-10	SAN FRANCISCO
8/19	Ľ	14-35	at New England(46,518)
-, -	W	48-21	
8/25	VV	46-21	BUFFALO
			1980 (2-2)
8/9	L	14-33	at San Francisco
8/16	w	31-29	NEW ENGLAND
8/23	Ë	17-34	at Washington
8/30	W	24-23	
8/30	VV	24-23	PHILADELPHIA
			1981 (2-2)
8/8	W	17-16	ATLANTA
8/15	L	14-34	at Green Bay
8/22	Ĺ	21-23	at New England(43,032)
8/29	w	21-7	SAN FRANCISCO
0,25	**	217	
			1982 (2-2)
8/14	W	17-14	at San Francisco
8/21	L	16-30	at Detroit
8/29	W	24-3	GREEN BAY
9/4	L	10-37	CLEVELAND
			1983 (1-3)
- 1-		(OT)	· ·
8/6	W	26-23 (OT)	SAN FRANCISCO(41,337)*
8/13	L	17-20	at New York Jets(51,454)*
8/20	L	21-27	CHICAGO(41,032)*
8/26	L	17-20	at Cleveland(64,486)*
			1984 (1-3)
0/4		10.10	
8/4	L	10-13	at San Francisco
8/10	W	21-20	at Washington
8/19	L	23-29	MIAMI(47,060)
8/24	L	14-20	NEW YORK JETS
			1985 (1-3)
8/10	L	21-28	SAN FRANCISCO
8/18	Ĺ		WASHINGTON
		9-14	
8/24	L	17-23	MIAMI(55,414)*
8/30	W	26-7	at Cleveland(44,926)*

1980 (2-2)	1	986	(2-2)
------------	---	-----	-------

			1986 (2-2)
8/10	L	0-32	at San Francisco
8/16	W	24-19	DALLAS
8/22	W	24-10	NEW ENGLAND(52.061)*
8/28	Ë	22-25	CLEVELAND(57,780)*
0/20	-	22 20	, ,
			1987 (1-3)
8/15	L	16-42	SAN FRANCISCO
8/22	L	3-7	BUFFALO(47,281)*
8/30	W	34-10	at Dallas
9/5	Ë	17-20	CHICAGO(56,682)
3/3	_	17-20	
			1988 (1-3)
8/6	L	10-24	at San Francisco
8/13	L	17-27	DALLAS
8/20	Ĺ	27-45	WASHINGTON(45,982)*
8/26	w	37-22	Chicago
0/20	VV	31-22	
			1989 (0-4)
8/12	L	7-37	SAN FRANCISCO
8/19	L	20-27	DALLAS
8/26	Ĺ	21-23	Houston at Oakland
9/2	Ē	38-41	CHICAGO(39,061)
3/2	_	30-41	
			1990 (4-1)
8/5	L	10-17	New Orleans at London, England(63,106)*
8/11	W	23-13	at San Francisco
8/18	W	16-14	DALLAS
8/24	W	20-3	at Chicago
9/1	W	34-7	SAN DIEGO
			1991 (3-2)
7/27	L	17-24	SAN FRANCISCO(51,513)
8/3	ī	17-19	Miami at Tokyo, Japan
8/12	w	13-10	
-,			at Dallas
8/17	W	13-10	CHICAGO(35,538)
8/23	W	17-7	at San Diego
			1992 (1-3)
8/8	L	10-24	at San Francisco
	Ĺ		
8/15	_	16-19 (OT)	at L.A. Rams
8/22	L	23-27	WASHINGTON(53,424)
8/29	W	30-26	HOUSTON(50,084)
			1993 (2-3)
7/31	W	19-3	vs. Green Bay at Canton, Ohio
8/8	Ľ	0-27	vs. San Francisco at Palo Alto
8/14	Ĺ	7-13	at Dallas(62,557)*
8/20	L	7-18	at Indianapolis
8/28	W	20-19	at L.A. Rams
			1994 (4-1)
7/31	W	25-22 (OT)	Denver at Barcelona, Spain(37,406)*
8/7	W	27-19	at Dallas
	L		
8/13	_	17-27	at Pittsburgh
8/20	W	29-20	at L.A. Rams
8/27	W	24-23	at Houston
			1995 (3-1)***
8/5	W	27-14	at Dallas
8/12	W	27-14	
-,			ST. LOUIS(50,000)
8/18	L	17-20	at Minnesota
8/25	W	32-24	NEW ENGLAND at Palo Alto(51,709)*
			1996 (2-3)
7/27	L	34-35	at Dallas
8/2	W	26-3	at Arizona(36,869)*
8/8	L	19-24	SEATTLE
8/15	L	6-27	at Atlanta
8/23	W	44-27	N.Y. JETS
			*Night game
			***First season of Raiders return to Oakland

1997 (2-2)

8/3			1997 (2-2)
	W	34-27	at Dallas
8/8	L	24-37	GREEN BAY(42,956)
8/16	W	18-16	NEW ORLEANS(36,771)
			at Arizona(39,408)*
8/22	L	13-15	
			1998 (2-2)
8/8	W	16-3	at Dallas(61,048)*
8/16	W	27-21	at Green Bay
8/24	L	7-41	TAMPA BAY
8/29	L	14-21	ARIZONA
			1999 (3-1)
0/7	14/	40.47	· · · · · · · · · · · · · · · · · · ·
8/7	W	18-17	at St. Louis(45,449)*
8/15	W	10-3	DALLAS
8/30	L	8-16	SAN FRANCISCO
9/3	W	43-7	ARIZONA
			2000 (3-1)
o (=			
8/5	L	17-31	at St. Louis(64,125)
8/13	W	21-20	at Dallas(56,878)
8/18	W	23-17	DETROIT
8/24	W	20-0	SEATTLE
-,- :			2001 (3-2)
			• •
8/4	W	21-14	DALLAS
8/11	W	10-7	at Arizona
8/19	L	17-20	at San Francisco
8/27	Ē	6-21	Dallas at Mexico City, Mexico
8/31	W	24-13	GREEN BAY(38,783)*
0/31	VV	24-13	
			2002 (2-2)
8/8	L	6-20	at Dallas
8/15	L	14-24	at Tennessee
8/24	w	17-10	SAN FRANCISCO
8/29	W	31-3	ARIZONA
			2003 (1-3)
8/8	W	7-6	ST. LOUIS
8/14	Ë	10-14	at San Francisco
8/22	Ļ	6-21	MINNESOTA
8/28	L	13-52	at Dallas
			2004 (3-1)
8/14	W	30-33	
8/14	W	30-33	at San Francisco
8/21	L	20-21	at San Francisco
8/21 8/28	L W	20-21 17-16	at San Francisco
8/21	L	20-21	at San Francisco
8/21 8/28	L W	20-21 17-16	at San Francisco (63,854)* DALLAS (35,000)* at Arizona (35,070)* ST. LOUIS (38,499)*
8/21 8/28 9/2	L W W	20-21 17-16 28-24	at San Francisco (63,854)* DALLAS (35,000)* at Arizona (35,070)* ST. LOUIS (38,499)*
8/21 8/28 9/2 8/13	L W W	20-21 17-16 28-24 13-21	at San Francisco (63,854)* DALLAS (35,000)* at Arizona (35,070)* ST. LOUIS (38,499)* 2005 (1-3) at San Francisco (61,446)*
8/21 8/28 9/2 8/13 8/20	L W W	20-21 17-16 28-24 13-21 17-19	at San Francisco (63,854)* DALLAS (35,000)* at Arizona. (35,070)* ST. LOUIS (38,499)* 2005 (1-3) at San Francisco (61,446)* at Houston (70,116)*
8/21 8/28 9/2 8/13	L W W	20-21 17-16 28-24 13-21 17-19 16-17	at San Francisco (63,854)* DALLAS (35,000)* at Arizona. (35,070)* ST. LOUIS (38,499)* 2005 (1-3) at San Francisco (61,446)* at Houston (70,116)* ARIZONA (36,408)*
8/21 8/28 9/2 8/13 8/20	L W W	20-21 17-16 28-24 13-21 17-19	at San Francisco (63,854)* DALLAS (35,000)* at Arizona. (35,070)* ST. LOUIS (38,499)* 2005 (1-3) at San Francisco (61,446)* at Houston (70,116)*
8/21 8/28 9/2 8/13 8/20 8/26	L W W	20-21 17-16 28-24 13-21 17-19 16-17	at San Francisco (63,854)* DALLAS (35,000)* at Arizona. (35,070)* ST. LOUIS (38,499)* 2005 (1-3) at San Francisco (61,446)* at Houston (70,116)* ARIZONA (36,408)* NEW ORLEANS (32,191)*
8/21 8/28 9/2 8/13 8/20 8/26 9/1	L W W L L W	20-21 17-16 28-24 13-21 17-19 16-17 13-6	at San Francisco (63,854)* DALLAS (35,000)* at Arizona. (35,070)* ST LOUIS (38,499)* 2005 (1-3) at San Francisco (61,446)* at Houston (70,116)* ARIZONA (36,408)* NEW ORLEANS (32,191)*
8/21 8/28 9/2 8/13 8/20 8/26 9/1	L W W L L W	20-21 17-16 28-24 13-21 17-19 16-17 13-6	at San Francisco (63,854)* DALLAS (35,000)* at Arizona (35,070)* ST LOUIS (38,499)* 2005 (1-3) at San Francisco (61,446)* at Houston (70,116)* ARIZONA (36,408)* NEW ORLEANS (32,191)* 2006 (4-1) Philadelphia at Canton, Ohio (22,200)*
8/21 8/28 9/2 8/13 8/20 8/26 9/1 8/6 8/14	L W W L L W	20-21 17-16 28-24 13-21 17-19 16-17 13-6	at San Francisco (63,854)* DALLAS (35,000)* at Arizona. (35,070)* ST LOUIS (38,499)* 2005 (1-3) at San Francisco (61,446)* at Houston (70,116)* ARIZONA (36,408)* NEW ORLEANS (32,191)* 2006 (4-1) Philadelphia at Canton, Ohio (22,200)* at Minnesota (63,278)*
8/21 8/28 9/2 8/13 8/20 8/26 9/1	L W W L L W	20-21 17-16 28-24 13-21 17-19 16-17 13-6	at San Francisco (63,854)* DALLAS (35,000)* at Arizona (35,070)* ST LOUIS (38,499)* 2005 (1-3) at San Francisco (61,446)* at Houston (70,116)* ARIZONA (36,408)* NEW ORLEANS (32,191)* 2006 (4-1) Philadelphia at Canton, Ohio (22,200)*
8/21 8/28 9/2 8/13 8/20 8/26 9/1 8/6 8/14	L W W L L W	20-21 17-16 28-24 13-21 17-19 16-17 13-6	at San Francisco (63,854)* DALLAS (35,000)* at Arizona. (35,070)* ST LOUIS (38,499)* 2005 (1-3) at San Francisco (61,446)* at Houston (70,116)* ARIZONA (36,408)* NEW ORLEANS (32,191)* 2006 (4-1) Philadelphia at Canton, Ohio (22,200)* at Minnesota (63,278)*
8/21 8/28 9/2 8/13 8/20 8/26 9/1 8/6 8/14 8/20 8/25	L W W L L W W	20-21 17-16 28-24 13-21 17-19 16-17 13-6	at San Francisco (63,854)* DALLAS (35,000)* at Arizona. (35,070)* ST. LOUIS (38,499)* 2005 (1-3) at San Francisco (61,446)* at Houston (70,116)* ARIZONA (36,408)* NEW ORLEANS (32,191)* 2006 (4-1) Philadelphia at Canton, Ohio (22,200)* at Minnesota (63,278)* SAN FRANCISCO (47,849)* DETROIT (43,889)*
8/21 8/28 9/2 8/13 8/20 8/26 9/1 8/6 8/14 8/20	L W W L L L W	20-21 17-16 28-24 13-21 17-19 16-17 13-6 16-10 16-13 23-7 21-3	at San Francisco (63,854)* DALLAS (35,000)* at Arizona. (35,070)* ST. LOUIS (38,499)* 2005 (1-3) at San Francisco (61,446)* at Houston (70,116)* ARIZONA (36,408)* NEW ORLEANS (32,191)* 2006 (4-1) Philadelphia at Canton, Ohio (22,200)* at Minnesota (63,278)* SAN FRANCISCO (47,849)* DETROIT (43,889)* at Seattle (67,158)*
8/21 8/28 9/2 8/13 8/20 8/26 9/1 8/6 8/14 8/20 8/25 8/31	L W W L L L W W W W W L	20-21 17-16 28-24 13-21 17-19 16-17 13-6 16-10 16-13 23-7 21-3 7-30	at San Francisco (63,854)* DALLAS (35,000)* at Arizona. (35,070)* ST. LOUIS (38,499)* 2005 (1-3) at San Francisco (61,446)* at Houston (70,116)* ARIZONA (36,408)* NEW ORLEANS (32,191)* 2006 (4-1) Philadelphia at Canton, Ohio (22,200)* at Minnesota (63,278)* SAN FRANCISCO (47,849)* DETROIT (43,889)* at Seattle (67,158)*
8/21 8/28 9/2 8/13 8/20 8/26 9/1 8/6 8/14 8/20 8/25 8/31	L W W L L L W W W W W W W	20-21 17-16 28-24 13-21 17-19 16-17 13-6 16-10 16-13 23-7 21-3 7-30	at San Francisco (63,854)* DALLAS (35,000)* at Arizona. (35,070)* ST. LOUIS (38,499)* 2005 (1-3) at San Francisco (61,446)* at Houston (70,116)* ARIZONA (36,408)* NEW ORLEANS (32,191)* 2006 (4-1) Philadelphia at Canton, Ohio (22,200)* at Minnesota (63,278)* SAN FRANCISCO (47,849)* DETROIT (43,889)* at Seattle (67,158)* 2007 (2-2) Arizona. (39,911)*
8/21 8/28 9/2 8/13 8/20 8/26 9/1 8/6 8/14 8/20 8/25 8/31	L W W L L L W W W W W L	20-21 17-16 28-24 13-21 17-19 16-17 13-6 16-10 16-13 23-7 21-3 7-30	at San Francisco (63,854)* DALLAS (35,000)* at Arizona. (35,070)* ST. LOUIS (38,499)* 2005 (1-3) at San Francisco (61,446)* at Houston (70,116)* ARIZONA (36,408)* NEW ORLEANS (32,191)* 2006 (4-1) Philadelphia at Canton, Ohio (22,200)* at Minnesota (63,278)* SAN FRANCISCO (47,849)* DETROIT (43,889)* at Seattle (67,158)* 2007 (2-2) Arizona (39,911)* at San Francisco (68,107)*
8/21 8/28 9/2 8/13 8/20 8/26 9/1 8/6 8/14 8/20 8/25 8/31	L W W L L L W W W W W W W	20-21 17-16 28-24 13-21 17-19 16-17 13-6 16-10 16-13 23-7 21-3 7-30	at San Francisco (63,854)* DALLAS (35,000)* at Arizona. (35,070)* ST. LOUIS (38,499)* 2005 (1-3) at San Francisco (61,446)* at Houston (70,116)* ARIZONA (36,408)* NEW ORLEANS (32,191)* 2006 (4-1) Philadelphia at Canton, Ohio (22,200)* at Minnesota (63,278)* SAN FRANCISCO (47,849)* DETROIT (43,889)* at Seattle (67,158)* 2007 (2-2) Arizona. (39,911)*
8/21 8/28 9/2 8/13 8/20 8/26 9/1 8/6 8/14 8/20 8/25 8/31 8/11 8/18 8/24	L W W L L L W W W W W L	20-21 17-16 28-24 13-21 17-19 16-17 13-6 16-10 16-13 23-7 21-3 7-30 27-23 21-26	at San Francisco (63,854)* DALLAS (35,000)* at Arizona. (35,070)* ST. LOUIS (38,499)* 2005 (1-3) at San Francisco (61,446)* at Houston (70,116)* ARIZONA (36,408)* NEW ORLEANS (32,191)* 2006 (4-1) Philadelphia at Canton, Ohio (22,200)* at Minnesota (63,278)* SAN FRANCISCO (47,849)* DETROIT (43,889)* at Seattle (67,158)* 2007 (2-2) Arizona. (39,911)* at San Francisco (68,107)* St. Louis (44,131)*
8/21 8/28 9/2 8/13 8/20 8/26 9/1 8/6 8/14 8/20 8/25 8/31	L W W L L L W W W W W L	20-21 17-16 28-24 13-21 17-19 16-17 13-6 16-10 16-13 23-7 21-3 7-30 27-23 21-26 20-10	at San Francisco (63,854)* DALLAS (35,000)* at Arizona. (35,070)* ST. LOUIS (38,499)* 2005 (1-3) at San Francisco (61,446)* at Houston (70,116)* ARIZONA (36,408)* NEW ORLEANS (32,191)* 2006 (4-1) Philadelphia at Canton, Ohio (22,200)* at Minnesota (63,278)* SAN FRANCISCO (47,849)* at Seattle (67,158)* 2007 (2-2) Arizona. (39,911)* at San Francisco (68,107)* St. Louis (44,131)* at Seattle (66,700)*
8/21 8/28 9/2 8/13 8/20 8/26 9/1 8/6 8/14 8/20 8/25 8/31 8/11 8/18 8/24 8/30	L W W L L W W W W L	20-21 17-16 28-24 13-21 17-19 16-17 13-6 16-10 16-13 23-7 21-3 7-30 27-23 21-26 20-10 14-19	at San Francisco (63,854)* DALLAS (35,000)* at Arizona. (35,070)* ST. LOUIS (38,499)* 2005 (1-3) at San Francisco (61,446)* at Houston (70,116)* ARIZONA (36,408)* NEW ORLEANS (32,191)* 2006 (4-1) Philadelphia at Canton, Ohio (22,200)* at Minnesota (63,278)* SAN FRANCISCO (47,849)* DETROIT (43,889)* at Seattle (67,158)* 2007 (2-2) Arizona (39,911)* at San Francisco (68,107)* St. Louis (44,131)* at Seattle (66,700)*
8/21 8/28 9/2 8/13 8/20 8/26 9/1 8/6 8/14 8/20 8/25 8/31 8/11 8/11 8/18 8/24 8/30	L W W L L W W W W L W L	20-21 17-16 28-24 13-21 17-19 16-17 13-6 16-10 16-13 23-7 21-3 7-30 27-23 21-26 20-10 14-19	at San Francisco (63,854)* DALLAS (35,000)* at Arizona. (35,070)* ST. LOUIS (38,499)* 2005 (1-3) at San Francisco (61,446)* at Houston (70,116)* ARIZONA (36,408)* NEW ORLEANS (32,191)* 2006 (4-1) Philadelphia at Canton, Ohio (22,200)* at Minnesota (63,278)* SAN FRANCISCO (47,849)* DETROIT (43,889)* at Seattle (67,158)* 2007 (2-2) Arizona. (39,911)* at San Francisco (68,107)* St. Louis (44,131)* at Seattle (66,700)* 2008 (1-3) SAN FRANCISCO (52,609)*
8/21 8/28 9/2 8/13 8/20 8/26 9/1 8/6 8/14 8/20 8/25 8/31 8/11 8/18 8/24 8/30	L W W L L W W W L W L	20-21 17-16 28-24 13-21 17-19 16-17 13-6 16-10 16-13 23-7 21-3 7-30 27-23 21-26 20-10 14-19	at San Francisco (63,854)* DALLAS (35,000)* at Arizona. (35,070)* ST. LOUIS (38,499)* 2005 (1-3) at San Francisco (61,446)* at Houston (70,116)* ARIZONA (36,408)* NEW ORLEANS (32,191)* 2006 (4-1) Philadelphia at Canton, Ohio (22,200)* at Minnesota (63,278)* SAN FRANCISCO (47,849)* DETROIT (43,889)* at Seattle (67,158)* 2007 (2-2) Arizona (39,911)* at San Francisco (68,107)* St. Louis (44,131)* at Seattle (67,700)* 2008 (1-3) SAN FRANCISCO (52,609)* at Tennessee (69,143)*
8/21 8/28 9/2 8/13 8/20 8/26 9/1 8/6 8/14 8/20 8/25 8/31 8/11 8/11 8/18 8/24 8/30	L W W L L W W W W L W L	20-21 17-16 28-24 13-21 17-19 16-17 13-6 16-10 16-13 23-7 21-3 7-30 27-23 21-26 20-10 14-19	at San Francisco (63,854)* DALLAS (35,000)* at Arizona. (35,070)* ST. LOUIS (38,499)* 2005 (1-3) at San Francisco (61,446)* at Houston (70,116)* ARIZONA (36,408)* NEW ORLEANS (32,191)* 2006 (4-1) Philadelphia at Canton, Ohio (22,200)* at Minnesota (63,278)* SAN FRANCISCO (47,849)* DETROIT (43,889)* at Seattle (67,158)* 2007 (2-2) Arizona. (39,911)* at San Francisco (68,107)* St. Louis (44,131)* at Seattle (66,700)* 2008 (1-3) SAN FRANCISCO (52,609)*
8/21 8/28 9/2 8/13 8/20 8/26 9/1 8/6 8/14 8/25 8/31 8/11 8/18 8/24 8/30 8/8 8/15 8/23	L W W L L W W W L W L	20-21 17-16 28-24 13-21 17-19 16-17 13-6 16-10 16-13 23-7 21-3 7-30 27-23 21-26 20-10 14-19	at San Francisco (63,854)* DALLAS (35,000)* at Arizona. (35,070)* ST. LOUIS (38,499)* 2005 (1-3) at San Francisco (61,446)* at Houston (70,116)* ARIZONA (36,408)* NEW ORLEANS (32,191)* 2006 (4-1) Philadelphia at Canton, Ohio (22,200)* at Minnesota (63,278)* SAN FRANCISCO (47,849)* DETROIT (43,889)* at Seattle (67,158)* 2007 (2-2) Arizona (39,911)* at San Francisco (68,107)* St. Louis (44,131)* at Seattle (67,700)* 2008 (1-3) SAN FRANCISCO (52,609)* at Tennessee (69,143)*
8/21 8/28 9/2 8/13 8/20 8/26 9/1 8/6 8/14 8/20 8/25 8/31 8/11 8/18 8/24 8/30	L W W L L W W W W L W L	20-21 17-16 28-24 13-21 17-19 16-17 13-6 16-10 16-13 23-7 21-3 7-30 27-23 21-26 20-10 14-19 18-6 16-17 0-24	at San Francisco (63,854)* DALLAS (35,000)* at Arizona. (35,070)* ST. LOUIS (38,499)* 2005 (1-3) at San Francisco (61,446)* at Houston (70,116)* ARIZONA (36,408)* NEW ORLEANS (32,191)* 2006 (4-1) Philadelphia at Canton, Ohio (22,200)* at Minnesota (63,278)* SAN FRANCISCO (47,849)* DETROIT (43,889)* at Seattle (67,158)* 2007 (2-2) Arizona (39,911)* at San Francisco (68,107)* St. Louis (44,131)* at Seattle (66,700)* 2008 (1-3) SAN FRANCISCO (52,609)* at Tennessee (69,143)* ARIZONA (39,331)*

LEAGUE GAMES Vs. ALL OPPONENTS

Opponent	1st Met	w	L	т \	Vin Pct.
Arizona Cardinals	1973	5	2	0	.714
Atlanta Falcons	1971	7	5	0	.583
Baltimore Ravens	1996	1	4	0	.200
Buffalo Bills	1960	19	16	0	.543
Carolina Panthers	1997	2	2	0	.500
Chicago Bears	1972	6	6	0	.500
Cincinnati Bengals	1968	17	8	0	.680
Cleveland Browns	1970	10	7	0	.588
Dallas Cowboys	1974	6	3	0	.677
Denver Broncos	1960	55	40	2	.579
Detroit Lions	1970	6	4	0	.600
Green Bay Packers	1972	5	5	0	.500
Houston Texans	2004	1	3	0	.250
Indianapolis Colts	1971	7	4	0	.636
Jacksonville Jaguars	1996	1	3	0	.250
Kansas City Chiefs	1960	44	51	2	.463
Miami Dolphins	1966	16	12	1	.571
Minnesota Vikings	1973	8	4	0	.666
New England Patriots	1960	14	14	1	.500
New Orleans Saints	1971	5	5	1	.500
New York Giants	1973	7	3	0	.700
New York Jets	1960	20	14	2	.588
Philadelphia Eagles	1971	4	5	0	.444
Pittsburgh Steelers	1970	9	8	0	.529
St. Louis Rams	1972	7	4	0	.636
San Diego Chargers	1960	54	42	2	.562
San Francisco 49ers	1970	6	5	0	.545
Seattle Seahawks	1977	27	23	0	.540
Tampa Bay Buccaneers	1976	6	1	0	.857
Tennessee Titans	1960	23	18	0	.561
Washington Redskins	1970	7	3	0	.700
TOTALS		405	324	11	.556

LEAGUE GAMES Vs. ALL OPPONENTS

1960 (6-8)

9/11	L	22-37	HOUSTON (Kezar)	(12,703)
9/16	L	16-34	DALLAS (Kezar)	(8,021)*
9/25	W	14-13	at Houston (Jeppesen)	(12,241)
10/2	L	14-31	at Denver	(18,372)
10/9	W	20-19	at Dallas Texans (Cotton Bowl)	(21,000)
10/16	W	27-14	BOSTON (Kezar)	(11,500)
10/23	L	9-38	at Buffalo	(8,876)
10/28	W	28-27	at N.Y. Titans (Polo Grounds)	(10,000)*
11/4	L	28-34	at Boston (Boston U.)	(8,446)*
11/13	W	20-7	BUFFALO (Kezar)	(8,800)
11/27	L	28-52	at L.A. Chargers (Coliseum)	(15,075)
12/4	L	17-41	L.A. CHARGERS (Candlestick)	(12,061)
12/11	L	28-31	N.Y. TITANS (Candlestick)	(9,037)
12/17	W	48-10	DENVER (Candlestick)	(5,159)
			1961 (2-12)	
9/9	L	0-55	at Houston (Jeppesen)	(16,231)*
9/17	L	0-44	at San Diego (Balboa)	(20,216)
9/24	L	35-42	DALLAS TEXANS (Candlestick)	(6,737)
10/1	W	33-19	DENVER (Candlestick)	(8,361)
10/15	L	24-27	at Denver	(11,129)
10/22	L	10-41	SAN DIEGO (Candlestick)	(12,014)
10/29	L	6-14	N.Y. TITANS (Candlestick)	(7,138)
				*Night game

11/5	W	31-22	at Buffalo
11/11	L	12-23	at N.Y. Titans (Polo Grounds)
11/17	L	17-20	at Boston (Boston U.)
11/26	L	11-43	at Dallas Texans (Cotton Bowl)
12/3	L	21-26	BUFFALO (Candlestick)
12/10	L	21-35	BOSTON (Candlestick)
12/17	Ĺ	16-47	HOUSTON (Candlestick)
,	_		
			1962 (1-13)
9/9	L	17-28	N.Y. TITANS (Youell)
9/23	L	16-26	DALLAS TEXANS (Youell)
9/30	L	33-42	SAN DIEGO (Youell)
10/5	L	7-44	at Denver(22,452)*
10/14	L	6-23	DENVER (Youell)
10/20	L	6-14	at Buffalo
10/26	L	16-26	at Boston (Boston U.)
11/4	L	21-31	at N.Y. Titans (Polo Grounds)
11/11	Ē	20-28	HOUSTON (Youell)
11/18	Ĺ	6-10	BUFFALO (Youell)
11/15	Ĺ	7-35	at Dallas Texans (Cotton Bowl)
	Ĺ		
12/2		21-31	at San Diego (Balboa)
12/9	L.,	17-32	at Houston (Jeppesen)
12/16	W	20-0	BOSTON (Youell)
			1963 (10-4)
9/7	W	35-13	at Houston (Jeppesen)
9/15	W	35-17	BUFFALO (Youell)
9/22	Ĺ	14-20	BOSTON (Youell)
9/28	Ē	7-10	at N.Y. Jets (Polo Grounds)
10/5	Ē	0-12	at Buffalo
10/11	Ĺ	14-20	at Boston (Fenway)
10/11	W	49-26	N.Y. JETS (Youell)
10/20	W	34-33	at San Diego (Balboa)(30,182)
	W		
11/3		10-7	KANSAS CITY (Youell)
11/8	W	22-7	at Kansas City (Municipal)
11/24	W	26-10	at Denver
12/8	W	41-27	SAN DIEGO (Youell)
12/15	W	35-31	DENVER (Youell)
12/22	W	52-49	HOUSTON (Youell)
			1964 (5-7-2)
9/13	L	14-17	BOSTON (Youell)
9/19	Ē	28-42	at Houston (Jeppesen)
9/27	Ē	9-21	KANSAS CITY (Youell)
10/3	Ĺ	20-23	at Buffalo
10/10	Ĺ	13-35	at N.Y. Jets
10/16	T	43-43	at Boston (Fenway)
10/10	w	40-7	
-, -	VV L		DENVER (Youell)
11/1	_	17-31	at San Diego (Balboa)
11/8	L	7-42	at Kansas City
11/15	W	20-10	HOUSTON (Youell)
11/22	W	35-26	N.Y. JETS (Youell)
11/29	Τ	20-20	at Denver(15,958)
12/6	W	16-13	BUFFALO (Youell)
12/20	W	21-20	SAN DIEGO (Youell)
			1965 (8-5-1)
9/12	W	37-10	KANSAS CITY (Youell)
9/12	L	6-17	SAN DIEGO (Youell)
		6-17 21-17	
9/26	W		HOUSTON (Youell)
10/3	L	12-17	at Buffalo
10/8	W	24-10	at Boston (Fenway)
10/16	Т	24-24	at N.Y. Jets

10/24	W	30-21	BOSTON (Youell)
10/31	L	7-14	at Kansas City
11/7	W	33-21	at Houston (Rice)(35,729)
11/14	Ľ	14-17	BUFFALO (Youell)
11/21	W	28-20	at Denver(30,369)
12/5	W	24-13	DENVER (Youell)
12/12	W	24-14	N.Y. JETS (Youell)
12/19	L	14-24	at San Diego (Balboa)
			1966 (8-5-1)
9/2	W	23-14	at Miami (Orange Bowl)
9/10	L	0-31	at Houston (Rice)
9/18	L	10-32	KANSAS CITY(50,746)
9/25	L	20-29	SAN DIEGO
10/9	W	21-10	MIAMI(30,787)
10/16	W	34-13	at Kansas City
10/23	W	24-21	at N.Y. Jets
10/30	L	21-24	at Boston (Fenway)
11/6	W	38-23	HOUSTON(34,102)
11/13	W	41-19	at San Diego (Balboa)
11/20	W	17-3	at Denver(26,703)
11/24	Ĺ	10-31	BUFFALO(36,781)
12/3	T	28-28	N.Y. JETS
12/11	w	28-10	DENVER(31,765)
12/11	**	20-10	
			1967 (13-1)
9/10	W	51-0	DENVER
9/17	W	35-7	BOSTON
10/1	W	23-21	KANSAS CITY
10/7	L	14-27	at N.Y. Jets
10/15	W	24-20	at Buffalo
10/22	W	48-14	at Boston (Fenway)
10/29	W	51-10	SAN DIEGO
11/5	W	21-17	at Denver
11/19	W	31-17	MIAMI(37,295)
11/23	W	44-22	at Kansas City(44,020)
12/3	W	41-21	at San Diego(53,474)
12/3	W	19-7	at Houston (Rice)
	W	38-29	
12/17			N.Y. JETS(53,011)
12/24	W	28-21	BUFFALO(30,738)
			POSTSEASON (1-1)
12/31	W	40-7	HOUSTON (AFL Championship)
1/14	L	14-33	Green Bay (SB II at Miami)
			1968 (12-2)
9/15	W	48-6	at Buffalo
9/21	W	47-21	at Miami(40,007)*
	W	24-15	at Houston(46,098)
9/29			· , ,
10/6	W	41-10	BOSTON(44,253)
10/13	L	14-23	SAN DIEGO(53,257)
10/20	L	10-24	at Kansas City
10/27	W	31-10	CINCINNATI(37,083)
11/3	W	38-21	KANSAS CITY
11/10	W	43-7	at Denver(50,002)
11/17	W	43-32	N.Y. JETS
11/24	W	34-0	at Cincinnati (Nippert)
11/28	W	13-10	BUFFALO(39,883)
12/8	W	33-27	DENVER
12/15	W	34-27	at San Diego
/10	••	0.21	POSTSEASON (1-1)
10/00	۱۸/	41.0	KANSAS CITY (AFL Playoff)
12/22	W	41-6	
12/29	L	23-27	at N.Y. Jets (AFL Championship)(62,627)
			*Night game

1969 (12-1-1)

			1909 (12-1-1)
9/14	W	21-17	HOUSTON(49,361)
9/20	W	20-17	MIAMI(50,277)*
9/28	W	38-23	at Boston (Boston College)(19,069)
10/4	Τ	20-20	at Miami
10/12	W	24-14	at Denver(49,511)
10/19	W	50-21	BUFFALO(54,418)
10/26	W	24-12	at San Diego
11/2	L	17-31	at Cincinnati
11/9	W	41-10	DENVER(54 416)
11/16	W	21-16	SAN DIEGO(54,372)
11/23	W	27-24	at Kansas City
11/30	W	27-14	at N.Y. Jets
12/7	W	37-17	CINCINNATI(54,427)
12/13	W	10-6	KANSAS CITY(54,443)
			POSTSEASON (1-1)
12/21	W	56-7	HOUSTON (AFL Playoff)
1/4/70	Ľ	7-17	KANSAS CITY (AFL Championship)
1/4/10	-	, ,,	
			1970 (8-4-2)
9/20	L	21-31	at Cincinnati(56,616)
9/27	Т	27-27	at San Diego
10/3	L	13-20	at Miami(57,540)*
10/11	W	35-23	DENVER
10/19	W	34-20	WASHINGTON(54,471)*
10/25	W	31-14	PITTSBURGH
11/1	Т	17-17	at Kansas City
11/8	W	23-20	CLEVELAND(54,463)
11/15	W	24-19	at Denver(50,959)
11/22	W	20-17	SAN DIEGO
11/26	L	14-28	at Detroit (Tiger Stadium)
12/6	W	14-13	at N.Y. Jets(62,905)
12/12	W	20-6	KANSAS CITY
12/20	L	7-38	SAN FRANCISCO
			POSTSEASON (1-1)
12/27	W	21-14	MIAMI (AFC Playoff)
1/3/71	L	17-27	at Baltimore (AFC Championship)
			1971 (8-4-2)
0/40		0.00	· · · · · · · · · · · · · · · · · · ·
9/19	L	6-20	at New England (Schaefer)(55,405)
9/26	W	34-0	at San Diego
10/4	W	34-20	at Cleveland(84,285)*
10/10	W	27-16	at Denver(51,200)
10/17	W	34-10	PHILADELPHIA
10/24	W	31-27	CINCINNATI(54,699)
10/31	T	20-20	KANSAS CITY
11/7	T	21-21	at New Orleans (Tulane)
11/14	W	41-21	HOUSTON(54,705)
11/21	W	34-33	SAN DIEGO
11/28	L	14-37	BALTIMORE(54,689)
12/5	L	14-23	at Atlanta(58,850)
12/12	L	14-16	at Kansas City
12/19	W	21-13	DENVER(54,651)
			1972 (10-3-1)
9/17	L	28-34	at Pittsburgh
9/24	W	20-14	at Green Bay
10/1	Т	17-17	SAN DIEGO(53,455)
10/9	W	34-0	at Houston
10/15	W	28-16	BUFFALO(53,501)
10/22	L	23-30	DENVER
10/29	W	45-17	L.A. RAMS(54,660)
11/5	Ĺ	14-27	at Kansas City
, •			(02,001)

206 OAKLAND RAIDERS

11/12			
	W	20-14	at Cincinnati
11/19	W	37-20	at Denver(51,656)
11/26	W	26-3	KANSAS CITY
12/3	W	21-19	at San Diego
12/11	W	24-16	N.Y. JETS
12/17	W	28-21	CHICAGO(54,711)
			POSTSEASON (0-1)
12/23	L	7-13	at Pittsburgh (AFC Playoff)
,			1973 (9-4-1)
0/40		10.04	• •
9/16	L	16-24	at Minnesota
9/23	W	12-7	MIAMI (Berkeley)
9/30	L W	3-16 17-10	at Kansas City
10/7	W		at St. Louis
10/14	vv T	27-17	at San Diego
10/22	W	23-23	at Denver(51,270)*
10/28	W	34-21	at Baltimore
11/4	L VV	42-0	N.Y. GIANTS
11/11	L	9-17	PITTSBURGH
11/18	_	3-7	CLEVELAND
11/25	W	31-3 17-6	SAN DIEGO
12/2	W	•	at Houston
12/8	W	37-7	KANSAS CITY
12/16	W	21-17	DENVER(54,020)
			POSTSEASON (1-1)
12/22	W	33-14	PITTSBURGH (AFC Playoff)
12/30	L	10-27	at Miami (AFC Championship)
			1974 (12-2)
9/16	L	20-21	at Buffalo
9/22	W	27-7	KANSAS CITY
9/29	W	17-0	at Pittsburgh
10/6	W	40-24	at Cleveland(69,907)
10/13	W	14-10	at San Diego
10/20	W	30-27	CINCINNATI(54,020)
10/27	W	35-24	at San Francisco
11/3	W	28-17	at Denver(51,706)
11/10	W	35-13	DETROIT
11/17	W		
		17-10	SAN DIEGO
11/24	L	17-20	DENVER(54,020)
12/1	W	17-20 41-26	DENVER
12/1 12/8	W W	17-20 41-26 7-6	DENVER (54,020) NEW ENGLAND (54,020) at Kansas City (76,711)
12/1	W	17-20 41-26	DENVER
12/1 12/8	W W W	17-20 41-26 7-6	DENVER
12/1 12/8 12/14 12/21	W W W	17-20 41-26 7-6 27-23	DENVER (54,020) NEW ENGLAND (54,020) at Kansas City (76,711) DALLAS (54,020)* POSTSEASON (1-1) MIAMI (AFC Playoff) (54,020)
12/1 12/8 12/14	W W W	17-20 41-26 7-6 27-23	DENVER
12/1 12/8 12/14 12/21	W W W	17-20 41-26 7-6 27-23	DENVER (54,020) NEW ENGLAND (54,020) at Kansas City (76,711) DALLAS (54,020)* POSTSEASON (1-1) MIAMI (AFC Playoff) (54,020)
12/1 12/8 12/14 12/21	W W W	17-20 41-26 7-6 27-23	DENVER
12/1 12/8 12/14 12/21 12/29	W W W	17-20 41-26 7-6 27-23 28-26 13-24	DENVER
12/1 12/8 12/14 12/21 12/29 9/22 9/28	W W W L	17-20 41-26 7-6 27-23 28-26 13-24	DENVER
12/1 12/8 12/14 12/21 12/29 9/22 9/28 10/5	W W W L	17-20 41-26 7-6 27-23 28-26 13-24 31-21 31-20	DENVER
12/1 12/8 12/14 12/21 12/29 9/22 9/28	W W W L	17-20 41-26 7-6 27-23 28-26 13-24 31-21 31-20 6-0	DENVER
12/1 12/8 12/14 12/21 12/29 9/22 9/28 10/5 10/12	W W W L	17-20 41-26 7-6 27-23 28-26 13-24 31-21 31-20 6-0 10-42	DENVER
12/1 12/8 12/14 12/21 12/29 9/22 9/28 10/5 10/12 10/19	W W W L W W W L L	17-20 41-26 7-6 27-23 28-26 13-24 31-21 31-20 6-0 10-42 10-14	DENVER (54,020) NEW ENGLAND (54,020) at Kansas City (76,711) DALLAS (54,020)* POSTSEASON (1-1) MIAMI (AFC Playoff) (54,020) PITTSBURGH (AFC Championship) (54,004) 1975 (11-3) at Miami (78,744)* at Baltimore (41,023) at San Diego (34,147) at Kansas City (63,870) at Cincinnati (56,058)
12/1 12/8 12/14 12/21 12/29 9/22 9/28 10/5 10/12 10/19 10/26	W W W L W W L L	17-20 41-26 7-6 27-23 28-26 13-24 31-21 31-20 6-0 10-42 10-14 25-0	DENVER (54,020) NEW ENGLAND (54,020) at Kansas City (76,711) DALLAS (54,020)* POSTSEASON (1-1) MIAMI (AFC Playoff) (54,020) PITTSBURGH (AFC Championship) (54,004) 1975 (11-3) at Miami (78,744)* at Baltimore (41,023) at San Diego (34,147) at Kansas City (63,870) at Cincinnati (56,058) SAN DIEGO (53,791)
12/1 12/8 12/14 12/21 12/29 9/22 9/22 9/28 10/5 10/12 10/19 10/26 11/2	W W W L L W W W	17-20 41-26 7-6 27-23 28-26 13-24 31-21 31-20 6-0 10-42 10-14 25-0 42-17	DENVER (54,020) NEW ENGLAND (54,020) at Kansas City (76,711) DALLAS (54,020)* POSTSEASON (1-1) MIAMI (AFC Playoff) (54,020) PITTSBURGH (AFC Championship) (54,004) 1975 (11-3) at Miami (78,744)* at Baltimore (41,023) at San Diego (34,147) at Kansas City (63,870) at Cincinnati (56,058) SAN DIEGO (53,791) at Denver (52,868)
12/1 12/8 12/14 12/21 12/29 9/22 9/28 10/5 10/12 10/19 10/26 11/2 11/9	W W W L L W W W W	17-20 41-26 7-6 27-23 28-26 13-24 31-21 31-20 6-0 10-42 10-14 25-0 42-17 48-10	DENVER (54,020) NEW ENGLAND (54,020) at Kansas City (76,711) DALLAS (54,020)* POSTSEASON (1-1) MIAMI (AFC Playoff) (54,020) PITTSBURGH (AFC Championship) (54,004) 1975 (11-3) at Miami (78,744)* at Baltimore (41,023) at San Diego (34,147) at Kansas City (63,870) at Cincinnati (56,058) SAN DIEGO (53,791) at Denver (52,868) NEW ORLEANS (53,764)
12/1 12/8 12/14 12/21 12/29 9/22 9/28 10/5 10/12 10/19 10/26 11/2 11/9 11/16	W W W L L W W W W W W W W W W W W W W W	17-20 41-26 7-6 27-23 28-26 13-24 31-21 31-20 6-0 10-42 10-14 25-0 42-17 48-10 38-17	DENVER (54,020) NEW ENGLAND (54,020) at Kansas City (76,711) DALLAS (54,020)* POSTSEASON (1-1) MIAMI (AFC Playoff) (54,020) PITTSBURGH (AFC Championship) (54,004) 1975 (11-3) at Miami (78,744)* at Baltimore (41,023) at San Diego (34,147) at Kansas City (63,870) at Cincinnati (56,058) SAN DIEGO (53,791) at Denver (52,868) NEW ORLEANS (53,764) CLEVELAND (53,944)
12/1 12/8 12/14 12/21 12/29 9/22 9/28 10/5 10/12 10/19 10/26 11/2 11/9 11/16 11/23	W W W L L W W W W W W W W W	17-20 41-26 7-6 27-23 28-26 13-24 31-21 31-20 6-0 10-42 10-14 25-0 42-17 48-10 38-17 26-23 (OT)	DENVER (54,020) NEW ENGLAND (54,020) at Kansas City (76,711) DALLAS (54,020)* POSTSEASON (1-1) MIAMI (AFC Playoff) (54,020) PITTSBURGH (AFC Championship) (54,004) 1975 (11-3) at Miami (78,744)* at Baltimore (41,023) at San Diego (34,147) at Kansas City (63,870) at Cincinnati (56,058) SAN DIEGO (53,791) at Denver (52,868) NEW ORLEANS (53,764) CLEVELAND (53,944) at Washington (55,004)
12/1 12/8 12/14 12/21 12/29 9/22 9/28 10/5 10/12 10/19 10/26 11/2 11/9 11/16 11/23 11/30	W W W L L W W W W W W W W W W	17-20 41-26 7-6 27-23 28-26 13-24 31-21 31-20 6-0 10-42 10-14 25-0 42-17 48-10 38-17 26-23 (OT) 37-34 (OT)	DENVER (54,020) NEW ENGLAND (54,020) at Kansas City (76,711) DALLAS (54,020)* POSTSEASON (1-1) MIAMI (AFC Playoff) (54,020) PITTSBURGH (AFC Championship) (54,004) 1975 (11-3) at Miami (78,744)* at Baltimore (41,023) at San Diego (34,147) at Kansas City (63,870) at Cincinnati (56,058) SAN DIEGO (53,791) at Denver (52,868) NEW ORLEANS (53,764) CLEVELAND (53,944) at Washington (55,004) ATLANTA (53,804)

12/21	W	28-20	KANSAS CITY(54,020)		
			POSTSEASON (1-1)		
12/28	W	31-28	CINCINNATI (AFC Playoff)		
1/4/76	L	10-16	at Pittsburgh (AFC Championship)		
1976 (13-1)					
9/12	W	31-28	PITTSBURGH		
9/20	W	24-21	at Kansas City		
9/26	W	14-13	at Houston(45,426)		
10/3	L	17-48	at New England(59,837)		
10/10 10/17	W W	27-17 17-10	at San Diego		
10/17	W	18-14	GREEN BAY		
10/24	W	19-6	DENVER(53,805)		
11/7	W	28-27	at Chicago(57,359)		
11/14	W	21-10	KANSAS CITY		
11/21	W	26-7	at Philadelphia(65,990)		
11/28	W	49-16	TAMPA BAY		
12/6	W	35-20	CINCINNATI(54,037)*		
12/12	W	24-0	SAN DIEGO		
			POSTSEASON (3-0)		
12/18	W	24-21	NEW ENGLAND (AFC Playoff)		
12/26	W	24-7	PITTSBURGH (AFC Championship)		
1/9/77	W	32-14	Minnesota (SB XI at Pasadena)		
			1977 (11-3)		
9/18	W	24-0	SAN DIEGO		
9/25	W	16-7	at Pittsburgh		
10/3 10/9	W W	37-28 26-10	at Kansas City		
10/9	L	7-30	DENVER		
10/13	W	28-27	at N.Y. Jets		
10/30	W	24-14	at Denver		
11/6	W	44-7	SEATTLE		
11/13	W	34-29	HOUSTON(54,598)		
11/20	L	7-12	at San Diego		
11/28	W	34-13	BUFFALO(54,598)*		
12/4	L	14-20	at L.A. Rams		
12/11	W W	35-13	MINNESOTA		
12/18	VV	21-20	KANSAS CITY		
12/24	W	37-31 (OT)	POSTSEASON (1-1) at Baltimore (AFC Playoff)		
1/1/78	L	17-20	at Denver (AFC Championship)		
., ., . 0	_	0	1978 (9-7)		
9/3	L	6-14	at Denver(75,092)		
9/10	W	21-20	at San Diego		
9/17	W	28-3	at Green Bay		
9/24	L	14-21	NEW ENGLAND(53,500)*		
10/1	W	25-19 (OT)	at Chicago(57,359)		
10/8	W	21-17	HOUSTON(54,468)		
10/15	W	28-6	KANSAS CITY		
10/22	L	7-27	at Seattle		
10/29	L	23-27	SAN DIEGO		
11/5	W	20-10	at Kansas City		
11/13 11/19	W W	34-21 29-17	at Cincinnati		
11/19	L	29-17 16-17	SEATTLE		
12/3	Ĺ	6-21	DENVER(54,616)*		
12/10	Ĺ	6-23	at Miami		
12/17	W	27-20	MINNESOTA		

1979 (9-7)

			1979 (9-7)
9/2	W	24-17	at L.A. Rams
9/9	L	10-30	at San Diego
9/16	L	10-27	at Seattle
9/23	L	7-35	at Kansas City
9/30	W	27-3	DENVER(54,599)
10/8	W	13-3	MIAMI(54,600)*
10/14	W	50-19	ATLANTA
10/14	Ľ	19-28	at N.Y. Jets
10/21	W	45-22	SAN DIEGO
			, , ,
11/4	W	23-10	SAN FRANCISCO
11/11	L	17-31	at Houston
11/18	L	21-24	KANSAS CITY
11/25	W	14-10	at Denver(75,103)
12/3	W	42-35	at New Orleans
12/9	W	19-14	CLEVELAND
12/16	L	24-29	SEATTLE
			1980 (11-5)
9/7	W	27-14	at Kansas City
	L		
9/14	W	24-30 (OT)	at San Diego(52,675)
9/21		24-21	WASHINGTON
9/28	L	7-24	at Buffalo
10/5	L	17-31	KANSAS CITY
10/12	W	38-24	SAN DIEGO
10/20	W	45-34	at Pittsburgh
10/26	W	33-14	SEATTLE
11/2	W	16-10	MIAMI(48,473)
11/9	W	28-17	CINCINNATI(46,070)
11/17	W	19-17	at Seattle
11/23	L	7-10	at Philadelphia(71,522)
12/1	W	9-3	DENVER
12/7	L	13-19	DALLAS(54,578)
12/14	W	24-21	at Denver(75,103)
12/21	W	33-17	at N.Y. Giants
,	•••		POSTSEASON (4-0)
12/28	W	27-7	HOUSTON (AFC Wild Card Playoff)
	W	14-12	
1/4/81			at Cleveland (AFC Playoff)
1/11/81	W	34-27	at San Diego (AFC Championship)
1/25/81	W	27-10	Philadelphia (SB XV at New Orleans)
			1981 (7-9)
9/6	L	7-9	at Denver(75,123)
9/14	W	36-10	at Minnesota
9/20	W	20-10	SEATTLE
9/27	Ĺ	0-16	at Detroit
10/4	Ē	0-17	DENVER
10/4	L	0-17	at Kansas City
10/11	W	18-16	TAMPA BAY(44.811)
10/16	L	17-28	KANSAS CITY
	W	27-17	· , ,
11/1			NEW ENGLAND
11/8	L M	16-17	at Houston
11/15	W	33-17	at Miami
11/22	L	21-55	SAN DIEGO
11/29	W	32-31	at Seattle
12/7	W	30-27	PITTSBURGH(54,555)*
12/13	L	6-23	CHICAGO(45,825)
12/21	L	10-23	at San Diego(52,975)*
			1982 (8-1)
9/12	W	23-17	at San Francisco
9/19	W	38-14	
٥, .٥	••	JU	at Atlanta

11/22	W	28-24	SAN DIEGO (L.A. Coliseum)(55,060)*
11/28	L	17-31	at Cincinnati
12/5	W	28-23	SEATTLE
12/12	W	21-16	at Kansas City
12/18	W	37-31	L.A. RAMS(65,776)
12/26	W	27-10	DENVER(54,107)
1/2/83	W	41-34	at San Diego
			POSTSEASON (1-1)
1/8/83	W	27-10	CLEVELAND (AFC Playoff Round 1)(57,246)
1/15/83	L	14-17	N.Y. JETS (AFC Playoff Round 2)
			1983 (12-4)
9/4	W	20-10	at Cincinnati
9/11	W	20-10	HOUSTON
9/19	W	27-14	MIAMI(43,609)*
9/25	W	22-7	at Denver
10/2	L	35-37	at Washington
10/2	W	21-20	KANSAS CITY
10/9	L	36-38	at Seattle
10/10	W	40-38	at Dallas
10/23	L	21-34	SEATTLE
11/6	W	28-20	at Kansas City
11/13	W	22-20	DENVER
11/13	W	27-24	at Buffalo
11/20	W	27-24	N.Y. GIANTS
12/1	W	42-10	at San Diego(49,163)*
12/1	L	24-34	ST. LOUIS(43,869)
12/11	W	30-14	SAN DIEGO
12/10	**	30-14	
4/4/04	14/	38-10	POSTSEASON (3-0)
1/1/84	W W	38-10 30-14	PITTSBURGH (AFC Divisional Playoff)
1/8/84	VV		
4 /00 /04			
1/22/84	W	38-9	Washington (SB XVIII at Tampa)
	W	38-9	Washington (SB XVIII at Tampa)
9/2	W W	38-9 24-14	Washington (SB XVIII at Tampa)
9/2 9/9	W W W	38-9 24-14 28-7	Washington (SB XVIII at Tampa)
9/2 9/9 9/16	W W W	38-9 24-14 28-7 22-20	Washington (SB XVIII at Tampa) (72,920) 1984 (11-5) at Houston (52,678) GREEN BAY (54,057) at Kansas City (77,260)
9/2 9/9 9/16 9/24	W W W W	38-9 24-14 28-7 22-20 33-30	Washington (SB XVIII at Tampa) (72,920) 1984 (11-5) at Houston (52,678) GREEN BAY (54,057) at Kansas City (77,260) SAN DIEGO (80,674)*
9/2 9/9 9/16 9/24 9/30	W W W W L	38-9 24-14 28-7 22-20 33-30 13-16	Washington (SB XVIII at Tampa) (72,920) 1984 (11-5) (52,678) at Houston (52,678) GREEN BAY (54,057) at Kansas City (77,260) SAN DIEGO (80,674)* at Denver (75,100)
9/2 9/9 9/16 9/24 9/30 10/7	W W W W L	38-9 24-14 28-7 22-20 33-30 13-16 28-14	Washington (SB XVIII at Tampa) (72,920) 1984 (11-5) (52,678) at Houston (52,678) GREEN BAY (54,057) at Kansas City (77,260) SAN DIEGO (80,674)* at Denver (75,100) SEATTLE (80,929)
9/2 9/9 9/16 9/24 9/30 10/7 10/14	W W W W L W	38-9 24-14 28-7 22-20 33-30 13-16 28-14 23-20	Washington (SB XVIII at Tampa) (72,920) 1984 (11-5) (52,678) at Houston (52,678) GREEN BAY (54,057) at Kansas City (77,260) SAN DIEGO (80,674)* at Denver (75,100) SEATTLE (80,929) MINNESOTA (54,323)
9/2 9/9 9/16 9/24 9/30 10/7 10/14 10/21	W W W W L W	38-9 24-14 28-7 22-20 33-30 13-16 28-14 23-20 44-37	Washington (SB XVIII at Tampa) (72,920) 1984 (11-5) (52,678) at Houston (52,678) GREEN BAY (54,057) at Kansas City (77,260) SAN DIEGO (80,674)* at Denver (75,100) SEATTLE (80,929) MINNESOTA (54,323) at San Diego (60,183)
9/2 9/9 9/16 9/24 9/30 10/7 10/14 10/21 10/28	W W W W L W W	38-9 24-14 28-7 22-20 33-30 13-16 28-14 23-20 44-37 19-22 (OT)	Washington (SB XVIII at Tampa) (72,920) 1984 (11-5) (52,678) at Houston (52,678) GREEN BAY (54,057) at Kansas City (77,260) SAN DIEGO (80,674)* at Denver (75,100) SEATTLE (80,929) MINNESOTA (54,323) at San Diego (60,183) DENVER (92,469)
9/2 9/9 9/16 9/24 9/30 10/7 10/14 10/21 10/28 11/4	W W W W L W W L	24-14 28-7 22-20 33-30 13-16 28-14 23-20 44-37 19-22 (OT) 6-17	Washington (SB XVIII at Tampa) (72,920) 1984 (11-5) (52,678) at Houston (52,678) GREEN BAY (54,057) at Kansas City (77,260) SAN DIEGO (80,674)* at Denver (75,100) SEATTLE (80,929) MINNESOTA (54,323) at San Diego (60,183) DENVER (92,469) at Chicago (65,790)
9/2 9/9 9/16 9/24 9/30 10/7 10/14 10/21 10/28 11/4 11/12	W W W W U W U L L L	38-9 24-14 28-7 22-20 33-30 13-16 28-14 23-20 44-37 19-22 (OT) 6-17 14-17	Washington (SB XVIII at Tampa) (72,920) 1984 (11-5) (52,678) GREEN BAY (54,057) at Kansas City (77,260) SAN DIEGO (80,674)* at Denver (75,100) SEATTLE (80,929) MINNESOTA (54,323) at San Diego (60,183) DENVER (92,469) at Chicago (65,790) at Seattle (64,931)*
9/2 9/9 9/16 9/24 9/30 10/7 10/14 10/21 10/28 11/4 11/12 11/18	W W W W U U W W W W W W W W W W W W W W	24-14 28-7 22-20 33-30 13-16 28-14 23-20 44-37 19-22 (OT) 6-17 14-17 17-7	Washington (SB XVIII at Tampa) (72,920) 1984 (11-5) (52,678) at Houston (52,678) GREEN BAY (54,057) at Kansas City (77,260) SAN DIEGO (80,674)* at Denver (75,100) SEATTLE (80,929) MINNESOTA (54,323) at San Diego (60,183) DENVER (92,469) at Chicago (65,790) at Seattle (64,931)* KANSAS CITY (61,015)
9/2 9/9 9/16 9/24 9/30 10/7 10/14 10/21 10/28 11/4 11/12 11/18 11/25	W W W W U U W W W W W W W W W W W W W W	24-14 28-7 22-20 33-30 13-16 28-14 23-20 44-37 19-22 (OT) 6-17 14-17 17-7 21-7	Washington (SB XVIII at Tampa) (72,920) 1984 (11-5) (52,678) at Houston (52,678) GREEN BAY (54,057) at Kansas City (77,260) SAN DIEGO (80,674)* at Denver (75,100) SEATTLE (80,929) MINNESOTA (54,323) at San Diego (60,183) DENVER (92,469) at Chicago (65,790) at Seattle (64,931)* KANSAS CITY (61,015) INDIANAPOLIS (49,423)
9/2 9/9 9/16 9/24 9/30 10/7 10/14 10/21 10/28 11/4 11/12 11/18 11/25 12/2	W W W W L L L L W W W W	24-14 28-7 22-20 33-30 13-16 28-14 23-20 44-37 19-22 (OT) 6-17 14-17 17-7 21-7 45-34	Washington (SB XVIII at Tampa) (72,920) 1984 (11-5) (52,678) at Houston (52,678) GREEN BAY (54,057) at Kansas City (77,260) SAN DIEGO (80,674)* at Denver (75,100) SEATTLE (80,929) MINNESOTA (54,323) at San Diego (60,183) DENVER (92,469) at Chicago (65,790) at Seattle (64,931)* KANSAS CITY (61,015) INDIANAPOLIS (49,423) at Miami (75,151)
9/2 9/9 9/16 9/24 9/30 10/7 10/14 10/21 10/28 11/4 11/12 11/18 11/25 12/2 12/10	W W W W L L L W W W W W W W W W W W W W	38-9 24-14 28-7 22-20 33-30 13-16 28-14 23-20 44-37 19-22 (OT) 6-17 14-17 17-7 21-7 45-34 24-3	Washington (SB XVIII at Tampa) (72,920) 1984 (11-5) at Houston (52,678) GREEN BAY (54,057) at Kansas City (77,260) SAN DIEGO (80,674)* at Denver (75,100) SEATTLE (80,929) MINNESOTA (54,323) at San Diego (60,183) DENVER (92,469) at Chicago (65,790) at Seattle (64,931)* KANSAS CITY (61,015) INDIANAPOLIS (49,423) at Miami (75,151) at Detroit (70,742)*
9/2 9/9 9/16 9/24 9/30 10/7 10/14 10/21 10/28 11/4 11/12 11/18 11/25 12/2	W W W W L L L L W W W W	24-14 28-7 22-20 33-30 13-16 28-14 23-20 44-37 19-22 (OT) 6-17 14-17 17-7 21-7 45-34	Washington (SB XVIII at Tampa) (72,920) 1984 (11-5) (52,678) at Houston (52,678) GREEN BAY (54,057) at Kansas City (77,260) SAN DIEGO (80,674)* at Denver (75,100) SEATTLE (80,929) MINNESOTA (54,323) at San Diego (60,183) DENVER (92,469) at Chicago (65,790) at Seattle (64,931)* KANSAS CITY (61,015) INDIANAPOLIS (49,423) at Miami (75,151)
9/2 9/9 9/16 9/24 9/30 10/7 10/14 10/21 10/28 11/4 11/12 11/18 11/25 12/2 12/10	W W W W L L L W W W W W W W W W W W W W	38-9 24-14 28-7 22-20 33-30 13-16 28-14 23-20 44-37 19-22 (OT) 6-17 14-17 17-7 21-7 45-34 24-3	Washington (SB XVIII at Tampa) (72,920) 1984 (11-5) (52,678) GREEN BAY (54,057) at Kansas City (77,260) SAN DIEGO (80,674)* at Denver (75,100) SEATTLE (80,929) MINNESOTA (54,323) at San Diego (60,183) DENVER (92,469) at Chicago (65,790) at Seattle (64,931)* KANSAS CITY (61,015) INDIANAPOLIS (49,423) at Miami (75,151) at Detroit (70,742)* PITTSBURGH (87,291) POSTSEASON (0-1)
9/2 9/9 9/16 9/24 9/30 10/7 10/14 10/21 10/28 11/4 11/12 11/18 11/25 12/2 12/10	W W W W L L L W W W W W W W W W W W W W	38-9 24-14 28-7 22-20 33-30 13-16 28-14 23-20 44-37 19-22 (OT) 6-17 14-17 17-7 21-7 45-34 24-3	Washington (SB XVIII at Tampa) (72,920) 1984 (11-5) at Houston (52,678) GREEN BAY (54,057) at Kansas City (77,260) SAN DIEGO (80,674)* at Denver (75,100) SEATTLE (80,929) MINNESOTA (54,323) at San Diego (60,183) DENVER (92,469) at Chicago (65,790) at Seattle (64,931)* KANSAS CITY (61,015) INDIANAPOLIS (49,423) at Miami (75,151) at Detroit (70,742)* PITTSBURGH (87,291)
9/2 9/9 9/16 9/24 9/30 10/7 10/14 10/21 10/28 11/4 11/12 11/18 11/25 12/2 12/10 12/16	W W W W L L L W W W L L L L W W W L L L L W W W W L L L L W W W W M L L L W W W W	38-9 24-14 28-7 22-20 33-30 13-16 28-14 23-20 44-37 19-22 (OT) 6-17 14-17 17-7 21-7 45-34 24-3 7-13	Washington (SB XVIII at Tampa) (72,920) 1984 (11-5) (52,678) GREEN BAY (54,057) at Kansas City (77,260) SAN DIEGO (80,674)* at Denver (75,100) SEATTLE (80,929) MINNESOTA (54,323) at San Diego (60,183) DENVER (92,469) at Chicago (65,790) at Seattle (64,931)* KANSAS CITY (61,015) INDIANAPOLIS (49,423) at Miami (75,151) at Detroit (70,742)* PITTSBURGH (87,291) POSTSEASON (0-1)
9/2 9/9 9/16 9/24 9/30 10/7 10/14 10/21 10/28 11/4 11/12 11/18 11/25 12/2 12/10 12/16	W W W W L L L W W W L L L L W W W L L L L W W W W L L L L W W W W M L L L W W W W	38-9 24-14 28-7 22-20 33-30 13-16 28-14 23-20 44-37 19-22 (OT) 6-17 14-17 17-7 21-7 45-34 24-3 7-13	Washington (SB XVIII at Tampa) (72,920) 1984 (11-5) at Houston (52,678) GREEN BAY (54,057) at Kansas City (77,260) SAN DIEGO (80,674)* at Denver (75,100) SEATTLE (80,929) MINNESOTA (54,323) at San Diego (60,183) DENVER (92,469) at Chicago (65,790) at Seattle (64,931)* KANSAS CITY (61,015) INDIANAPOLIS (49,423) at Miami (75,151) at Detroit (70,742)* PITTSBURGH (87,291) POSTSEASON (0-1) at Seattle (AFC Wild Card Playoff) (64,910)
9/2 9/9 9/16 9/24 9/30 10/7 10/14 10/21 10/28 11/4 11/12 11/18 11/25 12/2 12/10 12/16	W W W W L L L W W W L L L L L L L L L L	38-9 24-14 28-7 22-20 33-30 13-16 28-14 23-20 44-37 19-22 (OT) 6-17 14-17 17-7 21-7 45-34 24-3 7-13	Washington (SB XVIII at Tampa) (72,920) 1984 (11-5) (52,678) GREEN BAY (54,057) at Kansas City (77,260) SAN DIEGO (80,674)* at Denver (75,100) SEATTLE (80,929) MINNESOTA (54,323) at San Diego (60,183) DENVER (92,469) at Chicago (65,790) at Seattle (64,931)* KANSAS CITY (61,015) INDIANAPOLIS (49,423) at Miami (75,151) at Detroit (70,742)* PITTSBURGH (87,291) POSTSEASON (0-1) at Seattle (AFC Wild Card Playoff) (64,910)
9/2 9/9 9/16 9/24 9/30 10/7 10/14 10/21 10/28 11/4 11/12 11/18 11/25 12/2 12/10 12/16 12/22 9/8 9/12	W W W W L L L W W W L L L W W W W L L L W	24-14 28-7 22-20 33-30 13-16 28-14 23-20 44-37 19-22 (OT) 6-17 14-17 17-7 21-7 45-34 24-3 7-13	Washington (SB XVIII at Tampa) (72,920) 1984 (11-5) (52,678) at Houston (52,678) GREEN BAY (54,057) at Kansas City (77,260) SAN DIEGO (80,674)* at Denver (75,100) SEATTLE (80,929) MINNESOTA (54,323) at San Diego (60,183) DENVER (92,469) at Chicago (65,790) at Seattle (64,931)* KANSAS CITY (61,015) INDIANAPOLIS (49,423) at Miami (75,151) at Detroit (70,742)* PITTSBURGH (87,291) POSTSEASON (0-1) (64,910) 1985 (12-4) N.Y. JETS (61,009) at Kansas City (74,359)*
9/2 9/9 9/16 9/24 9/30 10/7 10/14 10/21 10/28 11/4 11/12 11/18 11/25 12/2 12/10 12/16	W W W W L L L W W W L L L W W L L L W W W L L L L W W W W L L L W W W W W L L L W W W W W L L L W W L L W W L L W W L L W W L L W W L L W W L L W W L L W W L L W W L L W W L L W W L L W W L W W W L L W W W W W L L W	38-9 24-14 28-7 22-20 33-30 13-16 28-14 23-20 44-37 19-22 (OT) 6-17 14-17 17-7 21-7 45-34 24-3 7-13 7-13	Washington (SB XVIII at Tampa) (72,920) 1984 (11-5) (52,678) at Houston (52,678) GREEN BAY (54,057) at Kansas City (77,260) SAN DIEGO (80,674)* at Denver (75,100) SEATTLE (80,929) MINNESOTA (54,323) at San Diego (60,183) DENVER (92,469) at Chicago (65,790) at Seattle (64,931)* KANSAS CITY (61,015) INDIANAPOLIS (49,423) at Miami (75,151) at Detroit (70,742)* PITTSBURGH (87,291) POSTSEASON (0-1) at Seattle (AFC Wild Card Playoff) (64,910) 1985 (12-4) N.Y. JETS (61,009) at Kansas City (74,359)* SAN FRANCISCO (92,487)
9/2 9/9 9/16 9/24 9/30 10/7 10/14 10/21 10/28 11/4 11/12 11/18 11/25 12/2 12/10 12/16 12/22 9/8 9/12 9/22	W W W W L L W W W L L L W W W L L L L W W W L L L L W W W W L L L L W W W W L L L L W W L L L W W L L L W W L L L W W M M M M	38-9 24-14 28-7 22-20 33-30 13-16 28-14 23-20 44-37 19-22 (OT) 6-17 14-17 17-7 21-7 45-34 24-3 7-13 7-13 31-0 20-36 10-34	Washington (SB XVIII at Tampa) (72,920) 1984 (11-5) (52,678) at Houston (52,678) GREEN BAY (54,057) at Kansas City (77,260) SAN DIEGO (80,674)* at Denver (75,100) SEATTLE (80,929) MINNESOTA (54,323) at San Diego (60,183) DENVER (92,469) at Chicago (65,790) at Seattle (64,931)* KANSAS CITY (61,015) INDIANAPOLIS (49,423) at Miami (75,151) at Detroit (70,742)* PITTSBURGH (87,291) POSTSEASON (0-1) (64,910) 1985 (12-4) N.Y. JETS (61,009) at Kansas City (74,359)*
9/2 9/9 9/16 9/24 9/30 10/7 10/14 10/21 10/28 11/4 11/12 11/18 11/25 12/2 12/10 12/16 12/22 9/8 9/12 9/22 9/29	W W W W L L W W W L L L W W W L L L W W W W W L L L W	38-9 24-14 28-7 22-20 33-30 13-16 28-14 23-20 44-37 19-22 (OT) 6-17 14-17 17-7 21-7 45-34 24-3 7-13 7-13 31-0 20-36 10-34 35-20	Washington (SB XVIII at Tampa) (72,920) 1984 (11-5) (52,678) at Houston (52,678) GREEN BAY (54,057) at Kansas City (77,260) SAN DIEGO (80,674)* at Denver (75,100) SEATTLE (80,929) MINNESOTA (54,323) at San Diego (60,183) DENVER (92,469) at Chicago (65,790) at Seattle (64,931)* KANSAS CITY (61,015) INDIANAPOLIS (49,423) at Miami (75,151) at Detroit (70,742)* PITTSBURGH (87,291) POSTSEASON (0-1) at Seattle (AFC Wild Card Playoff) (64,910) 1985 (12-4) (74,359)* N.Y. JETS (61,009) at Kansas City (74,359)* SAN FRANCISCO (92,487) at New England (60,793) KANSAS CITY (61,409)
9/2 9/9 9/16 9/24 9/30 10/7 10/14 10/21 10/28 11/4 11/12 11/18 11/25 12/2 12/10 12/16 12/22 9/8 9/12 9/29 9/29 10/6 10/13	W W W W L L L W W W L L L W W W W W L L L W	38-9 24-14 28-7 22-20 33-30 13-16 28-14 23-20 44-37 19-22 (OT) 6-17 14-17 17-7 21-7 45-34 24-3 7-13 7-13 31-0 20-36 10-34 35-20 19-10	Washington (SB XVIII at Tampa) (72,920) 1984 (11-5) (52,678) at Houston (52,678) GREEN BAY (54,057) at Kansas City (77,260) SAN DIEGO (80,674)* at Denver (75,100) SEATTLE (80,929) MINNESOTA (54,323) at San Diego (60,183) DENVER (92,469) at Chicago (65,790) at Seattle (64,931)* KANSAS CITY (61,015) INDIANAPOLIS (49,423) at Miami (75,151) at Detroit (70,742)* PITTSBURGH (87,291) POSTSEASON (0-1) at Seattle (AFC Wild Card Playoff) (64,910) 1985 (12-4) N.Y. JETS (61,009) at Kansas City (74,359)* SAN FRANCISCO (92,487) at New England (60,793)
9/2 9/9 9/16 9/24 9/30 10/7 10/14 10/21 10/28 11/4 11/12 11/18 11/25 12/2 12/10 12/16 12/22 9/8 9/12 9/22 9/29 10/6	W W W W L L W W W L L L W W W W W W W W	38-9 24-14 28-7 22-20 33-30 13-16 28-14 23-20 44-37 19-22 (OT) 6-17 14-17 17-7 21-7 45-34 24-3 7-13 7-13 31-0 20-36 10-34 35-20 19-10 23-13	Washington (SB XVIII at Tampa) (72,920) 1984 (11-5) (52,678) at Houston (52,678) GREEN BAY (54,057) at Kansas City (77,260) SAN DIEGO (80,674)* at Denver (75,100) SEATTLE (80,929) MINNESOTA (54,323) at San Diego (60,133) DENVER (92,469) at Chicago (65,790) at Seattle (64,931)* KANSAS CITY (61,015) INDIANAPOLIS (49,423) at Miami (75,151) at Detroit (70,742)* PITTSBURGH (87,291) POSTSEASON (0-1) at Seattle (AFC Wild Card Playoff) (64,910) 1985 (12-4) (74,359)* N.Y. JETS (61,009) at Kansas City (74,359)* SAN FRANCISCO (92,487) at New England (60,793) KANSAS CITY (61,409) NEW ORLEANS (56,269)
9/2 9/9 9/16 9/24 9/30 10/7 10/14 10/21 11/28 11/4 11/12 11/18 11/25 12/2 12/10 12/16 12/22 9/8 9/12 9/22 9/29 10/6 10/13 10/20	W W W W L L W W W L L L W W W W W W W W	38-9 24-14 28-7 22-20 33-30 13-16 28-14 23-20 44-37 19-22 (OT) 6-17 14-17 17-7 21-7 45-34 24-3 7-13 7-13 31-0 20-36 10-34 35-20 19-10 23-13 21-20	Washington (SB XVIII at Tampa) (72,920) 1984 (11-5) (52,678) at Houston (52,678) GREEN BAY (54,057) at Kansas City (77,260) SAN DIEGO (80,674)* at Denver (75,100) SEATTLE (80,929) MINNESOTA (54,323) at San Diego (60,183) DENVER (92,469) at Chicago (65,790) at Seattle (64,931)* KANSAS CITY (61,015) INDIANAPOLIS (49,423) at Miami (75,151) at Detroit (70,742)* PITTSBURGH (87,291) POSTSEASON (0-1) (64,910) 1985 (12-4) (64,910) N.Y. JETS (61,009) at Kansas City (74,359)* SAN FRANCISCO (92,487) at New England (60,793) KANSAS CITY (61,409) NEW ORLEANS (56,269) at Cleveland (79,833)

11/10	L	34-40 (OT)	at San Diego(60,142)
11/17	W	13-6	CINCINNATI(59,012)
11/24	W	31-28 (OT)	DENVER
12/1	W	34-24	at Atlanta
12/8	W	17-14 (OT)	at Denver(75,100)
12/15	W	13-3	SEATTLE
12/23	W	16-6	at L.A. Rams
			POSTSEASON (0-1)
1/5/86	L	20-27	New England (AFC Playoff)
			1986 (8-8)
9/7	L	36-38	at Denver
9/14	Ĺ	6-10	at Washington
9/21	Ĺ	9-14	N.Y. GIANTS
9/28	w	17-13	SAN DIEGO
10/5	W	24-17	at Kansas City
10/12	W	14-10	SEATTLE(73,055)
10/19	W	30-28	at Miami
10/26	W	28-17	at Houston
11/2	Ľ	10-21	DENVER(92,496)
11/9	W	17-13	at Dallas
11/16	W	27-14	CLEVELAND
11/20	W	37-31 (OT)	at San Diego
11/30	Ĺ	27-33 (OT)	PHILADELPHIA
12/8	Ĺ	0-37	at Seattle
12/14	L	17-20	KANSAS CITY
12/21	L	24-30	INDIANAPOLIS
			1987 (5-10)
9/13	W	20-0	at Green Bay
9/20	W	27-7	DETROIT
10/4	W	35-17	KANSAS CITY
10/12	Ľ	14-30	at Denver
10/18	Ĺ	17-23	SAN DIEGO(34,807)
10/25	Ĺ	13-35	SEATTLE
11/1	L	23-26	at New England
11/8	L	20-31	at Minnesota
11/15	L	14-16	at San Diego
11/22	L	17-23	DENVER(68,116)
11/30	W	37-14	at Seattle
12/6	W	34-21	BUFFALO(52,100)
12/13	L	10-16	at Kansas City
12/20	L	17-24	CLEVELAND(51,019)
12/27	L	3-6	CHICAGO(86,011)
			1988 (7-9)
9/4	W	24-13	SAN DIEGO(45,171)
9/11	L	35-37	at Houston(47,305)
9/18	L	17-22	L.A. RAMS(86,027)
9/26	W	30-27 (OT)	at Denver(76,180)*
10/2	L	21-45	CINCINNATI(45,584)
10/9	L	14-24	MIAMI(55,178)
10/16	W	27-17	at Kansas City
10/23	L	6-20	at New Orleans
10/30	W	17-10	KANSAS CITY
11/6	W	13-3	at San Diego
11/13	W	9-3	at San Francisco
11/20	L	6-12	ATLANTA
11/28	L	27-35	at Seattle
12/4	W	21-20	DENVER
12/11	L	21-37	at Buffalo
12/18	L	37-43	SEATTLE
			*Night game

1989 (8-8)

	147	40.44	0AN DIFOO (40 000)
9/10	W	40-14	SAN DIEGO(43,086)
9/17	L	19-24	at Kansas City
9/24	L	21-31	at Denver(76,055)
10/1	L	20-24	SEATTLE
10/9	W	14-7	at N.Y. Jets
10/15	W	20-14	KANSAS CITY
10/22	L	7-10	at Philadelphia(66,883)
10/29	w	37-24	WASHINGTON(56,763)
11/5	W	28-7	CINCINNATI
11/12	L	12-14	at San Diego
11/19	L	7-23	at Houston(61,824)
11/26	W	24-21	NEW ENGLAND(41,349)
12/3	W	16-13 (OT)	DENVER(90,016)
12/10	W	16-14	PHOENIX(46,053)
12/17	L	17-23	at Seattle
12/24	L	17-34	at N.Y. Giants(77,073)
			1990 (12-4)
9/9	W	14-9	DENVER(55,684)
9/16	W	17-13	at Seattle
9/23	W	20-3	PITTSBURGH
9/30	W	24-10	CHICAGO
10/7	L	24-38	at Buffalo
10/14	W	24-17	SEATTLE
10/21	W	24-9	at San Diego
	L		at Kansas City
11/4		7-9	• • • • • • • • • • • • • • • • • • • •
11/11	L	16-29	GREEN BAY(52,638)
11/19	W	13-10	at Miami
11/25	L	24-27	KANSAS CITY
12/2	W	23-20	at Denver
12/10	W	38-31	at Detroit
12/16	W	24-7	CINCINNATI(55,110)
12/22	W	28-24	at Minnesota
,	• •		at(66,61.)
12/30	۱۸/	17-19	SAN DIEGO (64 445)
12/30	W	17-12	SAN DIEGO(64,445)
			POSTSEASON (1-1)
1/13/91	W	20-10	POSTSEASON (1-1) CINCINNATI (AFC Playoff)
			POSTSEASON (1-1)
1/13/91	W	20-10	POSTSEASON (1-1) (92,488) CINCINNATI (AFC Playoff) (92,488) at Buffalo (AFC Championship) (80,632)
1/13/91 1/20/91	W L	20-10 3-51	POSTSEASON (1-1) CINCINNATI (AFC Playoff) (92,488) at Buffalo (AFC Championship) (80,632) 1991 (9-7)
1/13/91 1/20/91 9/1	W L	20-10 3-51 17-47	POSTSEASON (1-1) CINCINNATI (AFC Playoff)
1/13/91 1/20/91 9/1 9/8	W L L	20-10 3-51 17-47 16-13	POSTSEASON (1-1) CINCINNATI (AFC Playoff)
1/13/91 1/20/91 9/1 9/8 9/15	W L L W	20-10 3-51 17-47 16-13 16-0	POSTSEASON (1-1) CINCINNATI (AFC Playoff)
1/13/91 1/20/91 9/1 9/8 9/15 9/22	W L L W W	20-10 3-51 17-47 16-13 16-0 17-21	POSTSEASON (1-1) CINCINNATI (AFC Playoff)
1/13/91 1/20/91 9/1 9/8 9/15	W L L W	20-10 3-51 17-47 16-13 16-0	POSTSEASON (1-1) CINCINNATI (AFC Playoff)
1/13/91 1/20/91 9/1 9/8 9/15 9/22	W L L W W	20-10 3-51 17-47 16-13 16-0 17-21	POSTSEASON (1-1) CINCINNATI (AFC Playoff)
1/13/91 1/20/91 9/1 9/8 9/15 9/22 9/29	W L W W L	20-10 3-51 17-47 16-13 16-0 17-21 12-6	POSTSEASON (1-1) CINCINNATI (AFC Playoff)
1/13/91 1/20/91 9/1 9/8 9/15 9/22 9/29 10/6	W L W W L W	20-10 3-51 17-47 16-13 16-0 17-21 12-6 13-21	POSTSEASON (1-1) CINCINNATI (AFC Playoff) (92,488) at Buffalo (AFC Championship) (80,632) 1991 (9-7) at Houston (62,425) DENVER (50,812) INDIANAPOLIS (42,008) at Atlanta (59,241) SAN FRANCISCO (92,488) SAN DIEGO (46,029) at Seattle (64,605)*
1/13/91 1/20/91 9/1 9/8 9/15 9/22 9/29 10/6 10/13 10/20	W L W W L W	20-10 3-51 17-47 16-13 16-0 17-21 12-6 13-21 23-20 (OT)	POSTSEASON (1-1) CINCINNATI (AFC Playoff) (92,488) at Buffalo (AFC Championship) (80,632) 1991 (9-7) at Houston (62,425) DENVER (50,812) INDIANAPOLIS (42,008) at Atlanta (59,241) SAN FRANCISCO (92,488) SAN DIEGO (46,029) at Seattle (64,605)* L.A. RAMS (86,203)
1/13/91 1/20/91 9/1 9/8 9/15 9/22 9/29 10/6 10/13 10/20 10/28	W L W W L W L W	20-10 3-51 17-47 16-13 16-0 17-21 12-6 13-21 23-20 (OT) 20-17 21-24	POSTSEASON (1-1) CINCINNATI (AFC Playoff) (92,488) at Buffalo (AFC Championship) (80,632) 1991 (9-7) at Houston (62,425) DENVER. (50,812) INDIANAPOLIS (42,008) at Atlanta (59,241) SAN FRANCISCO (92,488) SAN DIEGO (46,029) at Seattle (64,605)* L.A. RAMS (86,203) at Kansas City (77,870)*
1/13/91 1/20/91 9/1 9/8 9/15 9/22 9/29 10/6 10/13 10/20 10/28 11/10	W L W W L W L W	20-10 3-51 17-47 16-13 16-0 17-21 12-6 13-21 23-20 (OT) 20-17 21-24 17-16	POSTSEASON (1-1) CINCINNATI (AFC Playoff) (92,488) at Buffalo (AFC Championship) (80,632) 1991 (9-7) at Houston (62,425) DENVER. (50,812) INDIANAPOLIS (42,008) at Atlanta (59,241) SAN FRANCISCO (92,488) SAN DIEGO (46,029) at Seattle (64,605)* L.A. RAMS (86,203) at Kansas City (77,870)* at Denver (76,087)
1/13/91 1/20/91 9/1 9/8 9/15 9/22 9/29 10/6 10/13 10/20 10/28 11/10 11/17	W L W W L W L W	20-10 3-51 17-47 16-13 16-0 17-21 12-6 13-21 23-20 (OT) 20-17 21-24 17-16 31-7	POSTSEASON (1-1) CINCINNATI (AFC Playoff) (92,488) at Buffalo (AFC Championship) (80,632) 1991 (9-7) at Houston (62,425) DENVER. (50,812) INDIANAPOLIS (42,008) at Atlanta (59,241) SAN FRANCISCO (92,488) SAN DIEGO (46,029) at Seattle (64,605)* L.A. RAMS (86,203) at Kansas City (77,870)* at Denver (76,087) SEATTLE (50,302)
1/13/91 1/20/91 9/1 9/8 9/15 9/22 9/29 10/6 10/13 10/20 10/28 11/10 11/17 11/24	W L W W L W U W W U W	20-10 3-51 17-47 16-13 16-0 17-21 12-6 13-21 23-20 (OT) 20-17 21-24 17-16 31-7 38-14	POSTSEASON (1-1) CINCINNATI (AFC Playoff) (92,488) at Buffalo (AFC Championship) (80,632) 1991 (9-7) at Houston (62,425) DENVER. (50,812) INDIANAPOLIS (42,008) at Atlanta (59,241) SAN FRANCISCO (92,488) SAN DIEGO (46,029) at Seattle (64,605)* L.A. RAMS (86,203) at Kansas City (77,870)* at Denver (76,087) SEATTLE (50,302) at Cincinnati (60,046)
1/13/91 1/20/91 9/1 9/8 9/15 9/22 9/29 10/6 10/13 10/20 10/28 11/10 11/17 11/24 12/1	W L W W L W W L W W W W W	20-10 3-51 17-47 16-13 16-0 17-21 12-6 13-21 23-20 (OT) 20-17 21-24 17-16 31-7 38-14 9-7	POSTSEASON (1-1) CINCINNATI (AFC Playoff)
1/13/91 1/20/91 9/1 9/8 9/15 9/22 9/29 10/6 10/13 10/20 10/28 11/10 11/17 11/24 12/1 12/8	W L W W L W W W W W W W L	20-10 3-51 17-47 16-13 16-0 17-21 12-6 13-21 23-20 (OT) 20-17 21-24 17-16 31-7 38-14 9-7 27-30 (OT)	POSTSEASON (1-1) CINCINNATI (AFC Playoff)
1/13/91 1/20/91 9/1 9/8 9/15 9/22 9/29 10/6 10/13 10/20 10/28 11/10 11/17 11/24 12/1 12/8 12/16	W L W W L W W L W W L L W W L L L L L	20-10 3-51 17-47 16-13 16-0 17-21 12-6 13-21 23-20 (OT) 20-17 21-24 17-16 31-7 38-14 9-7	POSTSEASON (1-1) CINCINNATI (AFC Playoff) (92,488) at Buffalo (AFC Championship) (80,632) 1991 (9-7) at Houston (62,425) DENVER (50,812) INDIANAPOLIS (42,008) at Atlanta (59,241) SAN FRANCISCO (92,488) SAN DIEGO (46,029) at Seattle (64,605)* L.A. RAMS (86,203) at Kansas City (77,870)* at Denver (76,087) SEATTLE (50,302) at Cincinnati (60,046) at San Diego (61,610)* BUFFALO (86,746) at New Orleans (68,625)*
1/13/91 1/20/91 9/1 9/8 9/15 9/22 9/29 10/6 10/13 10/20 10/28 11/10 11/17 11/24 12/1 12/8	W L W W L W W W W W W W L	20-10 3-51 17-47 16-13 16-0 17-21 12-6 13-21 23-20 (OT) 20-17 21-24 17-16 31-7 38-14 9-7 27-30 (OT)	POSTSEASON (1-1) CINCINNATI (AFC Playoff)
1/13/91 1/20/91 9/1 9/8 9/15 9/22 9/29 10/6 10/13 10/20 10/28 11/10 11/17 11/24 12/1 12/8 12/16	W L W W L W W L W W L L W W L L L L L	20-10 3-51 17-47 16-13 16-0 17-21 12-6 13-21 23-20 (OT) 20-17 21-24 17-16 31-7 38-14 9-7 27-30 (OT) 0-27	POSTSEASON (1-1) CINCINNATI (AFC Playoff) (92,488) at Buffalo (AFC Championship) (80,632) 1991 (9-7) at Houston (62,425) DENVER (50,812) INDIANAPOLIS (42,008) at Atlanta (59,241) SAN FRANCISCO (92,488) SAN DIEGO (46,029) at Seattle (64,605)* L.A. RAMS (86,203) at Kansas City (77,870)* at Denver (76,087) SEATTLE (50,302) at Cincinnati (60,046) at San Diego (61,610)* BUFFALO (86,746) at New Orleans (68,625)* KANSAS CITY (67,012)
1/13/91 1/20/91 9/1 9/8 9/15 9/22 9/29 10/6 10/13 10/20 10/28 11/10 11/17 11/24 12/1 12/8 12/16 12/22	W L W W L W W W L L W W L L L L L	20-10 3-51 17-47 16-13 16-0 17-21 12-6 13-21 23-20 (OT) 20-17 21-24 17-16 31-7 38-14 9-7 27-30 (OT) 0-27 21-27	POSTSEASON (1-1) CINCINNATI (AFC Playoff) (92,488) at Buffalo (AFC Championship) (80,632) 1991 (9-7) at Houston (62,425) DENVER. (50,812) INDIANAPOLIS (42,008) at Atlanta (59,241) SAN FRANCISCO (92,488) SAN DIEGO (46,029) at Seattle (64,605)* L.A. RAMS (86,203) at Kansas City (77,870)* at Denver (76,087) SEATTLE (50,302) at Cincinnati (60,046) at San Diego (61,610)* BUFFALO (86,746) at New Orleans (68,625)* KANSAS CITY (67,012)
1/13/91 1/20/91 9/1 9/8 9/15 9/22 9/29 10/6 10/13 10/20 10/28 11/10 11/17 11/24 12/1 12/8 12/16	W L W W L W W L W W L L W W L L L L L	20-10 3-51 17-47 16-13 16-0 17-21 12-6 13-21 23-20 (OT) 20-17 21-24 17-16 31-7 38-14 9-7 27-30 (OT) 0-27	POSTSEASON (1-1) CINCINNATI (AFC Playoff) (92,488) at Buffalo (AFC Championship) (80,632) 1991 (9-7) at Houston (62,425) DENVER (50,812) INDIANAPOLIS (42,008) at Atlanta (59,241) SAN FRANCISCO (92,488) SAN DIEGO (46,029) at Seattle (64,605)* L.A. RAMS (86,203) at Kansas City (77,870)* at Denver (76,087) SEATTLE (50,302) at Cincinnati (60,046) at San Diego (61,610)* BUFFALO (86,746) at New Orleans (68,625)* KANSAS CITY (67,012) POSTSEASON (0-1) at Kansas City (AFC Wild Card Playoff) (77,191)
1/13/91 1/20/91 9/1 9/8 9/15 9/22 9/29 10/6 10/13 10/20 10/28 11/10 11/17 11/24 12/1 12/8 12/16 12/22	W L W W L W W L L L L L	20-10 3-51 17-47 16-13 16-0 17-21 12-6 13-21 23-20 (OT) 20-17 21-24 17-16 31-7 38-14 9-7 27-30 (OT) 0-27 21-27	POSTSEASON (1-1) CINCINNATI (AFC Playoff) (92,488) at Buffalo (AFC Championship) (80,632) 1991 (9-7) at Houston (62,425) DENVER (50,812) INDIANAPOLIS (42,008) at Atlanta (59,241) SAN FRANCISCO (92,488) SAN DIEGO (46,029) at Seattle (64,605)* L.A. RAMS (86,203) at Kansas City (77,870)* at Denver (76,087) SEATTLE (50,302) at Cincinnati (60,046) at San Diego (61,610)* BUFFALO (86,746) at New Orleans (68,625)* KANSAS CITY (67,012) POSTSEASON (0-1) at Kansas City (AFC Wild Card Playoff) (77,191)
1/13/91 1/20/91 9/1 9/8 9/15 9/22 9/29 10/6 10/13 10/20 10/28 11/10 11/17 11/24 12/1 12/8 12/16 12/22	W L W W L W W W L L W W L L L L L	20-10 3-51 17-47 16-13 16-0 17-21 12-6 13-21 23-20 (OT) 20-17 21-24 17-16 31-7 38-14 9-7 27-30 (OT) 0-27 21-27	POSTSEASON (1-1) CINCINNATI (AFC Playoff) (92,488) at Buffalo (AFC Championship) (80,632) 1991 (9-7) at Houston (62,425) DENVER (50,812) INDIANAPOLIS (42,008) at Atlanta (59,241) SAN FRANCISCO (92,488) SAN DIEGO (46,029) at Seattle (64,605)* L.A. RAMS (86,203) at Kansas City (77,870)* at Denver (76,087) SEATTLE (50,302) at Cincinnati (60,046) at San Diego (61,610)* BUFFALO (86,746) at New Orleans (68,625)* KANSAS CITY (67,012) POSTSEASON (0-1) at Kansas City (AFC Wild Card Playoff) (77,191)
1/13/91 1/20/91 9/1 9/8 9/15 9/22 9/29 10/6 10/13 10/20 10/28 11/10 11/17 11/24 12/1 12/8 12/16 12/22	W L W W L W W L L L L L	20-10 3-51 17-47 16-13 16-0 17-21 12-6 13-21 23-20 (OT) 20-17 21-24 17-16 31-7 38-14 9-7 27-30 (OT) 0-27 21-27	POSTSEASON (1-1) CINCINNATI (AFC Playoff) (92,488) at Buffalo (AFC Championship) (80,632) 1991 (9-7) at Houston (62,425) DENVER (50,812) INDIANAPOLIS (42,008) at Atlanta (59,241) SAN FRANCISCO (92,488) SAN DIEGO (46,029) at Seattle (64,605)* L.A. RAMS (86,203) at Kansas City (77,870)* at Denver (76,087) SEATTLE (50,302) at Cincinnati (60,046) at San Diego (61,610)* BUFFALO (86,746) at New Orleans (68,625)* KANSAS CITY (67,012) POSTSEASON (0-1) at Kansas City (AFC Wild Card Playoff) (77,191)

9/20	L	16-28	CLEVELAND
9/28	L	7-27	at Kansas City
10/4	W	13-10	N.Y. GIANTS
10/11	W	20-3	BUFFALO(53,017)
10/18	W	19-0	at Seattle
10/25	Ĺ	13-28	DALLAS
11/8	Ē	10-31	at Philadelphia(66,726)
11/15	W	20-3	SEATTLE
11/13	W	24-0	DENVER(50,129)
11/22	L	3-27	· , ,
	W		at San Diego
12/6		28-7	KANSAS CITY
12/14	L	7-20	at Miami
12/20	L	14-36	SAN DIEGO
12/26	W	21-20	at Washington
			1993 (10-6)
9/5	W	24-7	MINNESOTA
9/12	W	17-13	at Seattle
9/19	L	16-19	CLEVELAND(49,101)
	Ĺ	9-24	at Kansas City
10/3	_		• • • • • • • • • • • • • • • • • • • •
10/10	W	24-20	N.Y. JETS
10/18	W	23-20	at Denver
10/31	L	23-30	SAN DIEGO
11/7	W	16-14	at Chicago
11/14	L	20-31	KANSAS CITY
11/21	W	12-7	at San Diego
11/28	L	10-16	at Cincinnati(59,305)
12/5	W	25-24	at Buffalo
12/12	W	27-23	SEATTLE
12/19	W	27-20	TAMPA BAY
12/26	L	0-28	at Green Bay
1/2/94	W	33-30 (OT)	DENVER(67,800)
		, ,	DOSTSEASON (1.1)
	۱۸/	, ,	POSTSEASON (1-1) DENI/ED (AEC Wild Cord Dioueft) (67.900)
1/9/94	w	42-24	DENVER (AFC Wild Card Playoff)(67,800)
	W L	, ,	DENVER (AFC Wild Card Playoff). (67,800) at Buffalo (AFC Playoff). (80,290)
1/9/94		42-24	DENVER (AFC Wild Card Playoff)(67,800)
1/9/94		42-24	DENVER (AFC Wild Card Playoff). (67,800) at Buffalo (AFC Playoff). (80,290)
1/9/94 1/15/94	Ĺ	42-24 23-29	DENVER (AFC Wild Card Playoff)
1/9/94 1/15/94 9/5	L	42-24 23-29 14-44	DENVER (AFC Wild Card Playoff)
1/9/94 1/15/94 9/5 9/11 9/18	L L	42-24 23-29 14-44 9-38 48-16	DENVER (AFC Wild Card Playoff). (67,800) at Buffalo (AFC Playoff). (80,290) 1994 (9-7) at San Francisco (69,357)* SEATTLE (48,040) at Denver (75,959)
1/9/94 1/15/94 9/5 9/11 9/18 9/25	L L W L	42-24 23-29 14-44 9-38 48-16 24-26	DENVER (AFC Wild Card Playoff). (67,800) at Buffalo (AFC Playoff). (80,290) 1994 (9-7) at San Francisco. (69,357)* SEATTLE. (48,040) at Denver. (75,959) SAN DIEGO. (56,037)
1/9/94 1/15/94 9/5 9/11 9/18 9/25 10/9	L L W L	42-24 23-29 14-44 9-38 48-16 24-26 21-17	DENVER (AFC Wild Card Playoff). (67,800) at Buffalo (AFC Playoff). (80,290) 1994 (9-7) at San Francisco (69,357)* SEATTLE (48,040) at Denver (75,959) SAN DIEGO (56,037) at New England (60,992)
1/9/94 1/15/94 9/5 9/11 9/18 9/25 10/9 10/16	L L W L	42-24 23-29 14-44 9-38 48-16 24-26 21-17 17-20 (OT)	DENVER (AFC Wild Card Playoff). (67,800) at Buffalo (AFC Playoff). (80,290) 1994 (9-7) at San Francisco. (69,357)* SEATTLE. (48,040) at Denver. (75,959) SAN DIEGO. (56,037) at New England. (60,992) at Miami (74,207)
1/9/94 1/15/94 9/5 9/11 9/18 9/25 10/9 10/16 10/23	L L W L W	42-24 23-29 14-44 9-38 48-16 24-26 21-17 17-20 (OT) 30-17	DENVER (AFC Wild Card Playoff). (67,800) at Buffalo (AFC Playoff). (80,290) 1994 (9-7) at San Francisco. (69,357)* SEATTLE. (48,040) at Denver. (75,959) SAN DIEGO. (56,037) at New England. (60,992) at Miami (74,207) ATLANTA. (43,190)
1/9/94 1/15/94 9/5 9/11 9/18 9/25 10/9 10/16 10/23 10/30	L L W L W	42-24 23-29 14-44 9-38 48-16 24-26 21-17 17-20 (OT) 30-17 17-14	DENVER (AFC Wild Card Playoff). (67,800) at Buffalo (AFC Playoff). (80,290) 1994 (9-7) at San Francisco. (69,357)* SEATTLE. (48,040) at Denver. (75,959) SAN DIEGO. (56,037) at New England. (60,992) at Miami. (74,207) ATLANTA. (43,190) HOUSTON. (43,221)
1/9/94 1/15/94 9/5 9/11 9/18 9/25 10/9 10/16 10/23 10/30 11/6	L L W L W W L	42-24 23-29 14-44 9-38 48-16 24-26 21-17 17-20 (OT) 30-17 17-14 3-13	DENVER (AFC Wild Card Playoff). (67,800) at Buffalo (AFC Playoff). (80,290) 1994 (9-7) (69,357)* at San Francisco. (69,357)* SEATTLE. (48,040) at Denver. (75,959) SAN DIEGO. (56,037) at New England. (60,992) at Miami. (74,207) ATLANTA. (43,190) HOUSTON. (43,221) at Kansas City. (79,450)*
1/9/94 1/15/94 9/5 9/11 9/18 9/25 10/9 10/16 10/23 10/30 11/6 11/13	L L W L W L W	42-24 23-29 14-44 9-38 48-16 24-26 21-17 17-20 (OT) 30-17 17-14 3-13 20-17	DENVER (AFC Wild Card Playoff) (67,800) at Buffalo (AFC Playoff) (80,290) 1994 (9-7) at San Francisco (69,357)* SEATTLE (48,040) at Denver (75,959) SAN DIEGO (56,037) at New England (60,992) at Miami (74,207) ATLANTA (43,190) HOUSTON (43,221) at Kansas City (79,450)* at L.A. Rams (68,899)
1/9/94 1/15/94 9/5 9/11 9/18 9/25 10/9 10/16 10/23 10/30 11/6 11/13 11/20	L L W L W L W W	42-24 23-29 14-44 9-38 48-16 24-26 21-17 17-20 (OT) 30-17 17-14 3-13 20-17 24-19	DENVER (AFC Wild Card Playoff) (67,800) at Buffalo (AFC Playoff) (80,290) 1994 (9-7) at San Francisco (69,357)* SEATTLE (48,040) at Denver (75,959) SAN DIEGO (56,037) at New England (60,992) at Miami (74,207) ATLANTA (43,190) HOUSTON (43,221) at Kansas City (79,450)* at L.A. Rams (68,899) New Orleans (43,080)
1/9/94 1/15/94 9/5 9/11 9/18 9/25 10/9 10/16 10/23 10/30 11/6 11/13 11/20 11/27	L L W L W L W W L W	42-24 23-29 14-44 9-38 48-16 24-26 21-17 17-20 (OT) 30-17 17-14 3-13 20-17 24-19 3-21	DENVER (AFC Wild Card Playoff). (67,800) at Buffalo (AFC Playoff). (80,290) 1994 (9-7) at San Francisco. (69,357)* SEATTLE. (48,040) at Denver. (75,959) SAN DIEGO. (56,037) at New England (60,992) at Miami (74,207) ATLANTA (43,190) HOUSTON (43,221) at Kansas City (79,450)* at L.A. Rams (68,899) New Orleans (43,080) PITTSBURGH (60,399)
1/9/94 1/15/94 9/5 9/11 9/18 9/25 10/9 10/16 10/23 10/30 11/6 11/13 11/20 11/27 12/5	L L W L W W L W W L	42-24 23-29 14-44 9-38 48-16 24-26 21-17 17-20 (OT) 30-17 17-14 3-13 20-17 24-19 3-21 24-17	DENVER (AFC Wild Card Playoff). (67,800) at Buffalo (AFC Playoff). (80,290) 1994 (9-7) at San Francisco. (69,357)* SEATTLE. (48,040) at Denver. (75,959) SAN DIEGO. (56,037) at New England (60,992) at Miami (74,207) ATLANTA (43,190) HOUSTON. (43,221) at Kansas City (79,450)* at L.A. Rams (68,899) New Orleans (43,080) PITTSBURGH (60,399) at San Diego (63,604)*
1/9/94 1/15/94 9/5 9/11 9/18 9/25 10/9 10/16 10/23 10/30 11/6 11/13 11/20 11/27 12/5 12/11		42-24 23-29 14-44 9-38 48-16 24-26 21-17 17-20 (OT) 30-17 17-14 3-13 20-17 24-19 3-21 24-17 23-13	DENVER (AFC Wild Card Playoff). (67,800) at Buffalo (AFC Playoff). (80,290) 1994 (9-7) at San Francisco. (69,357)* SEATTLE. (48,040) at Denver. (75,959) SAN DIEGO. (56,037) at New England. (60,992) at Miami. (74,207) ATLANTA. (43,190) HOUSTON. (43,221) at Kansas City. (79,450)* at L.A. Rams. (68,899) New Orleans. (43,080) PITTSBURGH. (60,399) at San Diego. (63,604)* DENVER. (60,146)
1/9/94 1/15/94 9/5 9/11 9/18 9/25 10/9 10/16 10/23 10/30 11/6 11/13 11/20 11/27 12/5 12/11 12/18		42-24 23-29 14-44 9-38 48-16 24-26 21-17 17-20 (OT) 30-17 17-14 3-13 20-17 24-19 3-21 24-17 23-13 17-16	DENVER (AFC Wild Card Playoff). (67,800) at Buffalo (AFC Playoff). (80,290) 1994 (9-7) at San Francisco. (69,357)* SEATTLE. (48,040) at Denver. (75,959) SAN DIEGO. (56,037) at New England. (60,992) at Miami. (74,207) ATLANTA. (43,190) HOUSTON. (43,221) at Kansas City. (79,450)* at L.A. Rams. (68,899) New Orleans. (43,080) PITTSBURGH. (60,399) at San Diego. (63,604)* DENVER. (60,146) at Seattle. (65,991)*
1/9/94 1/15/94 9/5 9/11 9/18 9/25 10/9 10/16 10/23 10/30 11/6 11/13 11/20 11/27 12/5 12/11		42-24 23-29 14-44 9-38 48-16 24-26 21-17 17-20 (OT) 30-17 17-14 3-13 20-17 24-19 3-21 24-17 23-13	DENVER (AFC Wild Card Playoff) (67,800) at Buffalo (AFC Playoff) (80,290) 1994 (9-7) at San Francisco (69,357)* SEATTLE (48,040) at Denver (75,959) SAN DIEGO (56,037) at New England (60,992) at Miami (74,207) ATLANTA (43,190) HOUSTON (43,221) at Kansas City (79,450)* at L.A. Rams (68,899) New Orleans (43,080) PITTSBURGH (60,399) at San Diego (63,604)* DENVER (60,146) at Seattle (65,991)* KANSAS CITY (67,642)
1/9/94 1/15/94 9/5 9/11 9/18 9/25 10/9 10/16 10/23 10/30 11/6 11/13 11/20 11/27 12/5 12/11 12/18		42-24 23-29 14-44 9-38 48-16 24-26 21-17 17-20 (OT) 30-17 17-14 3-13 20-17 24-19 3-21 24-17 23-13 17-16	DENVER (AFC Wild Card Playoff). (67,800) at Buffalo (AFC Playoff). (80,290) 1994 (9-7) at San Francisco. (69,357)* SEATTLE. (48,040) at Denver. (75,959) SAN DIEGO. (56,037) at New England. (60,992) at Miami. (74,207) ATLANTA. (43,190) HOUSTON. (43,221) at Kansas City. (79,450)* at L.A. Rams. (68,899) New Orleans. (43,080) PITTSBURGH. (60,399) at San Diego. (63,604)* DENVER. (60,146) at Seattle. (65,991)*
1/9/94 1/15/94 9/5 9/11 9/18 9/25 10/9 10/16 10/23 10/30 11/6 11/13 11/20 11/27 12/5 12/11 12/18 12/24		42-24 23-29 14-44 9-38 48-16 24-26 21-17 17-20 (OT) 30-17 17-14 3-13 20-17 24-19 3-21 24-17 23-13 17-16 9-19	DENVER (AFC Wild Card Playoff). (67,800) at Buffalo (AFC Playoff). (80,290) 1994 (9-7) at San Francisco. (69,357)* SEATTLE. (48,040) at Denver. (75,959) SAN DIEGO. (56,037) at New England. (60,992) at Miami. (74,207) ATLANTA. (43,190) HOUSTON. (43,221) at Kansas City. (79,450)* at L.A. Rams. (68,899) New Orleans. (43,080) PITTSBURGH. (60,399) at San Diego. (63,604)* DENVER. (60,146) at Seattle. (65,991)* KANSAS CITY. (67,642)
1/9/94 1/15/94 9/5 9/11 9/18 9/25 10/9 10/16 10/23 10/30 11/6 11/13 11/20 11/27 12/5 12/11 12/18 12/24		42-24 23-29 14-44 9-38 48-16 24-26 21-17 17-20 (OT) 30-17 17-14 3-13 20-17 24-19 3-21 24-17 23-13 17-16 9-19	DENVER (AFC Wild Card Playoff) (67,800) at Buffalo (AFC Playoff) (80,290) 1994 (9-7) at San Francisco (69,357)* SEATTLE (48,040) at Denver (75,959) SAN DIEGO (56,037) at New England (60,992) at Miami (74,207) ATLANTA (43,190) HOUSTON (43,221) at Kansas City (79,450)* at L.A. Rams (68,899) New Orleans (43,080) PITTSBURGH (60,399) at San Diego (63,604)* DENVER (60,146) at Seattle (65,991)* KANSAS CITY (67,642) 1995 (8-8)*** SAN DIEGO (50,323)
1/9/94 1/15/94 9/5 9/11 9/18 9/25 10/9 10/16 10/23 10/30 11/6 11/13 11/20 11/27 12/5 12/11 12/18 12/24		42-24 23-29 14-44 9-38 48-16 24-26 21-17 17-20 (OT) 30-17 17-14 3-13 20-17 24-19 3-21 24-17 23-13 17-16 9-19	DENVER (AFC Wild Card Playoff) (67,800) at Buffalo (AFC Playoff) (80,290) 1994 (9-7) (69,357)* at San Francisco (69,357)* SEATTLE (48,040) at Denver (75,959) SAN DIEGO (56,037) at New England (60,992) at Miami (74,207) ATLANTA (43,190) HOUSTON (43,221) at Kansas City (79,450)* at L.A. Rams (68,899) New Orleans (43,080) PITTSBURGH (60,399) at San Diego (63,604)* DENVER (60,146) at Seattle (65,991)* KANSAS CITY (67,642) 1995 (8-8)*** SAN DIEGO (50,323) at Washington (56,454)
1/9/94 1/15/94 9/5 9/11 9/18 9/25 10/9 10/16 10/23 10/30 11/6 11/13 11/20 11/27 12/5 12/11 12/18 12/24		42-24 23-29 14-44 9-38 48-16 24-26 21-17 17-20 (OT) 30-17 17-14 3-13 20-17 24-19 3-21 24-17 23-13 17-16 9-19 17-7 20-8 17-723 (OT)	DENVER (AFC Wild Card Playoff) (67,800) at Buffalo (AFC Playoff) (80,290) 1994 (9-7) at San Francisco (69,357)* SEATTLE (48,040) at Denver (75,959) SAN DIEGO (56,037) at New England (60,992) at Miami (74,207) ATLANTA (43,190) HOUSTON (43,221) at Kansas City (79,450)* at L.A. Rams (68,899) New Orleans (43,080) PITTSBURGH (60,399) at San Diego (63,604)* DENVER. (60,146) at Seattle (65,991)* KANSAS CITY (67,642) 1995 (8-8)*** SAN DIEGO (50,323) at Washington (56,454) at Kansas City (79,359)
1/9/94 1/15/94 9/5 9/11 9/18 9/25 10/9 10/16 10/23 10/30 11/6 11/13 11/20 11/27 12/5 12/11 12/18 12/24 9/3 9/10 9/17 9/24		42-24 23-29 14-44 9-38 48-16 24-26 21-17 17-20 (OT) 30-17 17-14 3-13 20-17 24-19 3-21 24-17 23-13 17-16 9-19 17-7 20-8 17-23 (OT) 48-17	DENVER (AFC Wild Card Playoff) (67,800) at Buffalo (AFC Playoff) (80,290) 1994 (9-7) at San Francisco (69,357)* SEATTLE (48,040) at Denver (75,959) SAN DIEGO (56,037) at New England (60,992) at Miami (74,207) ATLANTA (43,190) HOUSTON (43,221) at Kansas City (79,450)* at L.A. Rams (68,899) New Orleans (43,080) PITTSBURGH (60,399) at San Diego (63,604)* DENVER. (60,146) at Seattle (65,991)* KANSAS CITY (67,642) 1995 (8-8)**** SAN DIEGO (50,323) at Washington (56,454) at Kansas City (79,359) PHILADELPHIA (50,101)
1/9/94 1/15/94 9/5 9/11 9/18 9/25 10/9 10/16 10/23 10/30 11/6 11/13 11/20 11/27 12/5 12/11 12/18 12/24 9/3 9/10 9/17 9/24 10/1		42-24 23-29 14-44 9-38 48-16 24-26 21-17 17-20 (OT) 30-17 17-14 3-13 20-17 24-19 3-21 24-17 23-13 17-16 9-19 17-7 20-8 17-23 (OT) 48-17 47-10	DENVER (AFC Wild Card Playoff) (67,800) at Buffalo (AFC Playoff) (80,290) 1994 (9-7) at San Francisco (69,357)* SEATTLE (48,040) at Denver (75,959) SAN DIEGO (56,037) at New England (60,992) at Miami (74,207) ATLANTA (43,190) HOUSTON (43,221) at Kansas City (79,450)* at L.A. Rams (68,899) New Orleans (43,080) PITTSBURGH (60,399) at San Diego (63,604)* DENVER (60,146) at Seattle (65,991)* KANSAS CITY (67,642) 1995 (8-8)*** SAN DIEGO (50,323) at Washington (56,454) at Kansas City (79,359) PHILADELPHIA (50,101) at N.Y. Jets (77,716)*
1/9/94 1/15/94 9/5 9/11 9/18 9/25 10/9 10/16 10/23 10/30 11/6 11/13 11/20 11/27 12/5 12/11 12/18 12/24 9/3 9/10 9/17 9/24 10/1 10/8		42-24 23-29 14-44 9-38 48-16 24-26 21-17 17-20 (OT) 30-17 17-14 3-13 20-17 24-19 3-21 24-17 23-13 17-16 9-19 17-7 20-8 17-23 (OT) 48-17 47-10 34-14	DENVER (AFC Wild Card Playoff) (67,800) at Buffalo (AFC Playoff) (80,290) 1994 (9-7) at San Francisco (69,357)* SEATTLE (48,040) at Denver (75,959) SAN DIEGO (56,037) at New England (60,992) at Miami (74,207) ATLANTA (43,190) HOUSTON (43,221) at Kansas City (79,450)* at L.A. Rams (68,899) New Orleans (43,080) PITTSBURGH (60,399) at San Diego (63,604)* DENVER (60,146) at Seattle (65,991)* KANSAS CITY (67,642) 1995 (8-8)*** SAN DIEGO (50,323) at Washington (56,454) at Kansas City (79,359) PHILADELPHIA (50,101) at N.Y. Jets (77,716)* SEATTLE (50,732)
1/9/94 1/15/94 9/5 9/11 9/18 9/25 10/9 10/16 10/23 10/30 11/6 11/13 11/20 11/27 12/5 12/11 12/18 12/24 9/3 9/10 9/17 9/24 10/1		42-24 23-29 14-44 9-38 48-16 24-26 21-17 17-20 (OT) 30-17 17-14 3-13 20-17 24-19 3-21 24-17 23-13 17-16 9-19 17-7 20-8 17-23 (OT) 48-17 47-10	DENVER (AFC Wild Card Playoff) (67,800) at Buffalo (AFC Playoff) (80,290) 1994 (9-7) at San Francisco (69,357)* SEATTLE (48,040) at Denver (75,959) SAN DIEGO (56,037) at New England (60,992) at Miami (74,207) ATLANTA (43,190) HOUSTON (43,221) at Kansas City (79,450)* at L.A. Rams (68,899) New Orleans (43,080) PITTSBURGH (60,399) at San Diego (63,604)* DENVER (60,146) at Seattle (65,991)* KANSAS CITY (67,642) 1995 (8-8)*** SAN DIEGO (50,323) at Washington (56,454) at Kansas City (79,359) PHILADELPHIA (50,101) at N.Y. Jets (77,716)*

10/22	W	30-17	INDIANAPOLIS
11/5	W	20-17	at Cincinnati(59,864)
	W	17-13	at N.Y. Giants
11/12			
11/19	L	21-34	DALLAS
11/27	L	6-12	at San Diego
12/3	L	23-29	KANSAS CITY
12/10	L	10-29	PITTSBURGH
12/17	L	10-44	at Seattle
12/24	Ĺ	28-31	DENVER
12/27	_	20-01	
			1996 (7-9)
9/1	L	14-19	at Baltimore
9/8	Ĺ	3-19	at Kansas City
9/15	W	17-3	Jacksonville
9/22	L	34-40	SAN DIEGO
9/29	L	17-19	at Chicago
10/6	W	34-13	at N.Y. Jets
10/13	W	37-21	DETROIT
10/21	W	23-14	at San Diego
11/4	L	21-22	DENVER(61,656)*
11/10	Ĺ	17-20 (OT)	at Tampa Bay(46,300)
		. ,	1 ,
11/17	L	13-16 (OT)	MINNESOTA(47,175)*
11/24	W	27-21	at Seattle
12/1	W	17-7	MIAMI(61,436)
12/9	W	26-7	KANSAS CITY
12/15	L	19-24	at Denver
12/22	L	21-28	SEATTLE
,	_		
			1997 (4-12)
8/31	L	21-24 (OT)	at Tennessee
9/8	L	27-28	KANSAS CITY
9/14	W	36-31	at Atlanta
9/21	Ĺ	22-23	at N.Y. Jets
9/28	W	35-17	ST. LOUIS
10/5	L	10-25	SAN DIEGO
10/19	W	28-25	DENVER(57,006)
10/26	L	34-45	at Seattle
11/2	L	14-38	at Carolina
11/9	L	10-13	NEW ORLEANS(40,091)
11/16	W	38-13	at San Diego
11/24	L	3-31	at Denver
11/30	Ĺ	16-34	MIAMI(50,569)
	Ĺ		• • •
12/7	_	0-30	at Kansas City
12/14	L	21-22	SEATTLE
12/21	L	9-20	JACKSONVILLE(40,032)
			1998 (8-8)
9/6	L	8-28	at Kansas City(79,765)
9/13	W	20-17	N.Y. GIANTS
9/20	L	17-34	DENVER
9/27	W	13-12	at Dallas
10/4	W	23-20	at Arizona
10/11	W	7-6	SAN DIEGO
10/25	W	27-10	CINCINNATI(40,089)
11/1	W	31-18	at Seattle(66,246)*
			at Baltimore
11/8	L	10-13	
11/15	W	20-17	SEATTLE
11/22	L	14-40	at Denver
11/29	L	19-29	WASHINGTON
12/6	L	17-27	MIAMI(61,254)
12/13	L	21-44	at Buffalo
12/20			
	W	17-10	at San Diego
12/26	W L	17-10 24-31	at San Diego

1999 (8-8)

			1222 (3.0)
9/12	L	24-28	at Green Bay
9/19	W	22-17	at Minnesota
9/26	W	24-17	CHICAGO(50,458)
10/3	Ĺ	21-22	at Seattle
			· , ,
10/10	L	13-16	DENVER
10/17	W	20-14	at Buffalo
10/24	W	24-23	N.Y. JETS
10/31	L	9-16	MIAMI(61,556)
11/14	w	28-9	SAN DIEGO(43,353)
11/22	L	21-27 (OT)	at Denver
11/28	L	34-37	KANSAS CITY
12/5	W	30-21	SEATTLE
12/9	L	14-21	at Tennessee
12/19	W	45-0	TAMPA BAY
, -	L		· , ,
12/26	_	20-23	at San Diego
1/2	W	41-38 (OT)	at Kansas City
			2000 (12-4)
0/0	W	0.0	• •
9/3		9-6	SAN DIEGO
9/10	W	38-31	at Indianapolis
9/17	L	24-33	DENVER(62,078)
9/24	W	36-10	CLEVELAND
10/8	W	34-28 (OT)	at San Francisco
10/15	W	20-17	,
			at Kansas City
10/22	W	31-3	SEATTLE
10/29	W	15-13	at San Diego
11/5	W	49-31	KANSAS CITY
11/13	L	24-27	at Denver
11/19	W	31-22	at New Orleans
	W	41-14	
11/26			ATLANTA
12/3	L	20-21	at Pittsburgh(55,811)
12/10	W	31-7	N.Y. JETS
12/16	L	24-27	at Seattle
12/24	W	52-9	CAROLINA(60,637)
,	••	02 0	
			POSTSEASON (1-1)
1/6/01	W	27-0	MIAMI (AFC Divisional Playoff)
1/14/01	L	3-16	BALTIMORE (AFC Championship)
			2001 (10-6)
9/9	W	27-24	·
			at Kansas City
9/23	L	15-18	at Miami(73,404)
9/30	W	38-14	SEATTLE
10/7	W	28-21	DALLAS
10/14	W	23-18	at Indianapolis
10/28	W	20-10	at Philadelphia(65,342)
	W		
11/5		38-28	DENVER(62,637)*
11/11	L	27-34	at Seattle
11/18	W	34-24	SAN DIEGO
11/25	W	28-10	at N.Y. Giants
12/2	L	31-34 (OT)	ARIZONA
12/9	w	28-26	KANSAS CITY
, -			,
12/15	W	13- 6	at San Diego
12/22	L	10-13	TENNESSEE
12/30	L	17-23	at Denver
1/6/02	L	22-24	N.Y. JETS(62,011)
			POSTSEASON (1-1)
1/12/02	14/	00.04	` ,
ロカンハウ		38-24	N.Y. JETS (AFC Wild Card Playoff)
	W		• • • • • • • • • • • • • • • • • • • •
1/19/02	L L	13-16 (OT)	at New England (AFC Divisional Playoff)

*Night game ***First season of Raiders return to Oakland

2002 (11-5)

9/8 9/15 9/29 10/6 10/13 10/20 10/27 11/3 11/11 11/17	W W W L L L W	31-17 30-17 52-25 49-31 13-28 21-27 (OT) 10-20 20-23 (OT) 34-10 27-20 41-20	SEATTLE (53,260) at Pittsburgh (62,260)* TENNESSEE (58,719) at Buffalo (73,038) at St. Louis (66,070) SAN DIEGO (60,974) at Kansas City (78,685) SAN FRANCISCO (62,660) at Denver (76,643)* NEW ENGLAND (62,552)* at Arizona (58,814)
12/2	W	26-20	N.Y. JETS
12/8	W	27-7	at San Diego
12/15	L	17-23	at Miami
12/22	W	28-16	DENVER(62,592)
12/28	W	24-0	KANSAS CITY(62,078)
			POSTSEASON (2-1)
1/12/03	W	30-10	N.Y. JETS (AFC Playoff)
1/19/03	W	41-24	TENNESSEE (AFC Championship) (62,544)
1/26/03	L	21-48	Tampa Bay (SB XXXVII at San Diego)
			2003 (4-12)
9/7	L	20-25	at Tennessee
9/14	W	23-20	CINCINNATI(50,135)
9/22	L	10-31	at Denver
9/28	W	34-31 (OT)	SAN DIEGO
10/5	L	21-24	at Chicago
10/12	L	7-13	at Cleveland(73,318)
10/20	L	10-17	KANSAS CITY(62,391)*
11/2	L	13-23	at Detroit
11/9 11/16	L W	24-27 (OT)	N.Y. JETS
11/16	VV L	28-18 24-27	· , ,
11/23	L	8-22	at Kansas City
12/7	Ĺ	7-27	at Pittsburgh(53,079)
12/14	w	20-12	BALTIMORE(45,398)
12/22	Ĺ	7-41	GREEN BAY
12/28	L	14-21	at San Diego
			2004 (5-11)
9/12	L	21-24	at Pittsburgh
9/19	W	13-10	BUFFALO(53,610)
9/26	W	30-20	TAMPA BAY
10/3	Ĺ	17-30	at Houston
10/10	L	14-35	at Indianapolis
10/17	L	3-31	DENVER(62,507)
10/24	L	26-31	NEW ORLEANS(45,337)
10/31	L	14-42	at San Diego
11/7	W	27-24	at Carolina
11/21	L	17-23	SAN DIEGO
11/28	W	25-24	at Denver
12/5	L	27-34	KANSAS CITY
12/12	L	10-35	at Atlanta(70,616)
12/19	W	40-35	TENNESSEE
12/25	L	30-31	at Kansas City(77,289)
1/2	L	6-13	JACKSONVILLE(41,112)
			2005 (4-12)
9/8	L	20-30	at New England (68,756)*
9/18	L	17-23	KANSAS CITY
9/25	L	20-23	at Philadelphia(67,735)
10/2	W	19-13	DALLAS

10/16	L	14-27	SAN DIEGO
10/23	w	38-17	BUFFALO(42,779)
10/20	W	34-25	at Tennessee
11/6	Ľ	23-27	at Kansas City
	Ĺ		•
11/13		17-31	DENVER
11/20	W	16-13	at Washington
11/27	L	21-33	MIAMI(49,097)
12/4	L	10-34	at San Diego
12/11	L	10-26	at New York Jets
12/18	L	7-9	CLEVELAND
12/24	L	3-22	at Denver
12/31	L	21-30	N.Y. GIANTS
			2006 (2-14)
9/11	L	0-27	SAN DIEGO
9/17	L	6-28	at Baltimore
10/01	L	21-24	CLEVELAND
10/08	L	20-34	at San Francisco
10/15	L	3-13	at Denver(76,691)*
10/22	W	22-9	ARIZONA(61,595)
10/29	W	20-13	PITTSBURGH
11/06	L	0-16	at Seattle
11/12	Ĺ	13-17	DENVER
11/19	Ĺ	13-17	at Kansas City
11/19	Ĺ	14-21	at San Diego
			• , ,
12/03	L	14-23	HOUSTON(46,276)
12/10	L	10-27	at Cincinnati
12/17	L	0-20	ST. LOUIS(50,164)
12/23	L	9-20	KANSAS CITY
12/31	L	3-23	at N.Y. Jets
			2007 (4-12)
9/9	L	21-36	DETROIT
			at Denver
9/16	L	20-23 (OT)	(-, -)
9/23	W	26-24	CLEVELAND
9/30	W	35-17	at Miami
10/14	L	14-28	at San Diego
10/21	L	10-12	KANSAS CITY
10/28	L	9-13	at Tennessee
11/04	L	17-24	HOUSTON(49,603)
11/11	L	6-17	CHICAGO
11/18	L	22-29	at Minnesota
11/25	W	20-17	at Kansas City
12/2	W	34-20	DENVER
12/9	Ľ	7-38	at Green Bay(70,828)
12/16	Ē	14-21	INDIANAPOLIS(62,000)
12/10	Ĺ	11-49	at Jacksonville
12/23	Ĺ	17-30	• • • • • • • • • • • • • • • • • • • •
12/30	L	17-30	SAN DIEGO
			2008 (5-11)
9/8	L	14-41	DENVER(62,762)*
9/14	W	23-8	at Kansas City
9/21	L	23-24	at Buffalo
9/28	Ē	18-28	SAN DIEGO
10/12	Ĺ	3-34	at New Orleans
	W		N.Y. JETS(10,000)
10/19		16-13 (OT)	
10/26	Ļ	10-29	at Baltimore
11/2	L	0-24	ATLANTA
11/9	L	6-17	CAROLINA
11/16	L	15-17	at Miami
		31-10	at Denver(76,067)
11/23	W		
11/30	L	13-20	KANSAS CITY
		13-20 7-34	KANSAS CITY
11/30	L		· , ,
11/30 12/4	L L	7-34	at San Diego
11/30 12/4 12/14	L L L	7-34 26-49	at San Diego
11/30 12/4 12/14 12/21	L L W	7-34 26-49 27-16	at San Diego

OPPONENTS BY SERIES

(League Games Only)

RAIDERS VS *ARIZONA

Raiders lead series, 5-2

1973	Oakland 17, at St. Louis 10
1983	St. Louis 34, at Los Angeles 24
1989	at Los Angeles 16, Phoenix 14
1998	Oakland 23, at Arizona 20
2001	Arizona 34, at Oakland 31 (OT)
2002	Oakland 41, at Arizona 20
2006	at Oakland 22, Arizona 9

*Franchise in St. Louis prior to 1988; known as Phoenix Cardinals prior to 1994.

RAIDERS VS. ATLANTA

Raiders lead series, 7-5

1971	at Atlanta 24, Oakland 13
1975	at Oakland 37, Atlanta 34 (OT)
1979	at Oakland 50, Atlanta 19
1982	Los Angeles 38, at Atlanta 14
1985	Los Angeles 34, at Atlanta 24
1988	Atlanta 12, at Los Angeles 6
1991	at Atlanta 21, Los Angeles 17
1994	at Los Angeles 30, Atlanta 17
1997	Oakland 36, at Atlanta 31
2000	at Oakland 41, Atlanta 14
2004	at Atlanta 35, Oakland 10
2008	Atlanta 24, at Oakland 0

RAIDERS VS. BALTIMORE

Baltimore leads series, 4-1

1996	at Baltimore 19, Oakland 14
1998	at Baltimore 13, Oakland 10
2003	at Oakland 20, Baltimore 12
2006	at Baltimore 28, Oakland 6
2008	at Baltimore 29, Oakland 10

PAIDERS VS. RUFFALO

RAIDE	RS VS. BUFFALO
Raiders	lead series, 19-16
1960	at Buffalo 38, Oakland 9
	at Oakland 20, Buffalo 7
1961	Oakland 31, at Buffalo 22
	Buffalo 26, at Oakland 21
1962	at Buffalo 14, Oakland 6
	Buffalo 10, at Oakland 6
1963	at Oakland 35, Buffalo 17
	at Buffalo 12, Oakland 0
1964	at Buffalo 23, Oakland 20
	at Oakland 16, Buffalo 13
1965	at Buffalo 17, Oakland 12
	Buffalo 17, at Oakland 14
1966	Buffalo 31, at Oakland 10
1967	Oakland 24, at Buffalo 20
	at Oakland 28, Buffalo 21
1968	Oakland 48, at Buffalo 6
	at Oakland 13, Buffalo 10
1969	at Oakland 50, Buffalo 21
1972	at Oakland 28, Buffalo 16
1974	at Buffalo 21, Oakland 20

1977	at Oakland 34, Buffalo 13
1980	at Buffalo 24, Oakland 7
1983	Los Angeles 27, at Buffalo 24
1987	at Los Angeles 34, Buffalo 21
1988	at Buffalo 37, Los Angeles 21
1990	at Buffalo 38, Los Angeles 24
1991	Buffalo 30, at Los Angeles 27 (OT)
1992	at Los Angeles 20, Buffalo 3
1993	Los Angeles 25, at Buffalo 24
1998	at Buffalo 44, Oakland 21
1999	Oakland 20, at Buffalo 14
2002	Oakland 49, at Buffalo 31
2004	at Oakland 13, Buffalo 10
2005	at Oakland 38, Buffalo 17
2008	at Buffalo 24, Oakland 23

RAIDERS VS. CAROLINA

Series tied at 2-2

1997	at Carolina 38, Oakland 14
2000	at Oakland 52, Carolina 9
2004	Oakland 27, at Carolina 24
2008	Carolina 17, at Oakland 6

RAIDERS VS. CHICAGO

Series tied at 6-6

at Oakland 28, Chicago 21
Oakland 28, at Chicago 27
Oakland 25, at Chicago 19 (OT)
Chicago 23, at Oakland 6
at Chicago 17, Los Angeles 6
Chicago 6, at Los Angeles 3
at Los Angeles 24, Chicago 10
Los Angeles 16, at Chicago 14
at Chicago 19, Oakland 17
at Oakland 24, Chicago 17
at Chicago 24, Oakland 21
Chicago 17, at Oakland 6

RAIDERS VS. CINCINNATI

Raiders lead series, 17-8

1968	at Oakland 31, Cincinnati 10
	Oakland 34, at Cincinnati 0
1969	at Cincinnati 31, Oakland 17
	at Oakland 37, Cincinnati 17
1970	at Cincinnati 31, Oakland 21
1971	at Oakland 31, Cincinnati 27
1972	Oakland 20, at Cincinnati 14
1974	at Oakland 30, Cincinnati 27
1975	at Cincinnati 14, Oakland 10
1976	at Oakland 35, Cincinnati 20
1978	Oakland 34, at Cincinnati 21
1980	at Oakland 28, Cincinnati 17
1982	at Cincinnati 31, Los Angeles 17
1983	Los Angeles 20, at Cincinnati 10
1985	at Los Angeles 13, Cincinnati 6
1988	Cincinnati 45, at Los Angeles 21
1989	at Los Angeles 28, Cincinnati 7
1990	at Los Angeles 24, Cincinnati 7

1991	Los Angeles 38, at Cincinnati 14	1970	at Oakland 35, Denver 23
1992	at Cincinnati 24, Los Angeles 21 (OT)		Oakland 24, at Denver 19
1993	at Cincinnati 16, Los Angeles 10	1971	Oakland 27, at Denver 16
1995	Oakland 20, at Cincinnati 17		at Oakland 21, Denver 13
1998	at Oakland 27, Cincinnati 10	1972	Denver 30, at Oakland 23
2003	at Oakland 23, Cincinnati 20		Oakland 37, at Denver 20
2006	at Cincinnati 27, Oakland 10	1973	at Denver 23, Oakland 23
DAID	ERS VS. CLEVELAND		at Oakland 21, Denver 17
	's lead series, 10-7	1974	Oakland 28, at Denver 17
1970	at Oakland 23, Cleveland 20		Denver 20, at Oakland 17
1971	Oakland 34. at Cleveland 20	1975	Oakland 42, at Denver 17
1971	Cleveland 7, at Oakland 3		at Oakland 17, Denver 10
	Oakland 40, at Cleveland 24	1976	Oakland 17, at Denver 10
1974	at Oakland 38, Cleveland 17		at Oakland 19, Oakland 6
1975	,	1977	Denver 30, at Oakland 7
1977	Oakland 26, at Cleveland 10		Oakland 24, at Denver 14
1979	at Oakland 19, Cleveland 14	1978	at Denver 14,Oakland 6
1985 1986	Los Angeles 21, at Cleveland 20 at Los Angeles 27, Cleveland 14		Denver 21, at Oakland 6
1987	<u> </u>	1979	at Oakland 27, Denver 3
	Cleveland 24, at Los Angeles 17 Cleveland 28, at Los Angeles 16		Oakland 14, at Denver 10
1992 1993	Cleveland 28, at Los Angeles 16 Cleveland 19, at Los Angeles 16	1980	at Oakland 9, Denver 3
	, 6		Oakland 24, at Denver 21
2000 2003	at Oakland 36, Cleveland 10	1981	at Denver 9, Oakland 7
	at Cleveland 13, Oakland 7		Denver 17, at Oakland 0
2005 2006	Cleveland 9, at Oakland 7 Cleveland 24, at Oakland 21	1982	at Los Angeles 27, Denver 10
2007	at Oakland 26, Cleveland 24	1983	Los Angeles 22, at Denver 7
	,		at Los Angeles 22, Denver 20
	ERS VS. DALLAS	1984	at Denver 16, Los Angeles 13
	's lead series, 6-3		Denver 22, at Los Angeles 19 (OT)
1974	at Oakland 27, Dallas 23	1985	at Los Angeles 31, Denver 28 (OT)
1980	Dallas 19, at Oakland 13		Los Angeles 17, at Denver 14 (OT)
1983	Los Angeles 40, at Dallas 38	1986	at Denver 38, Los Angeles 36
1986			
	Los Angeles 17, at Dallas 13		Denver 21, at Los Angeles 10
1992	Dallas 28, at Los Angeles 13	1987	at Denver 30, Los Angeles 14
1992 1995	Dallas 28, at Los Angeles 13 Dallas 34, at Oakland 21		at Denver 30, Los Angeles 14 Denver 23, at Los Angeles 17
1992 1995 1998	Dallas 28, at Los Angeles 13 Dallas 34, at Oakland 21 Oakland 13, at Dallas 12	1987 1988	at Denver 30, Los Angeles 14 Denver 23, at Los Angeles 17 Los Angeles 30, at Denver 27 (OT)
1992 1995 1998 2001	Dallas 28, at Los Angeles 13 Dallas 34, at Oakland 21 Oakland 13, at Dallas 12 at Oakland 28, Dallas 21	1988	at Denver 30, Los Angeles 14 Denver 23, at Los Angeles 17 Los Angeles 30, at Denver 27 (OT) at Los Angeles 21, Denver 20
1992 1995 1998 2001 2005	Dallas 28, at Los Angeles 13 Dallas 34, at Oakland 21 Oakland 13, at Dallas 12 at Oakland 28, Dallas 21 at Oakland 19, Dallas 13		at Denver 30, Los Angeles 14 Denver 23, at Los Angeles 17 Los Angeles 30, at Denver 27 (OT) at Los Angeles 21, Denver 20 at Denver 31, Los Angeles 21
1992 1995 1998 2001 2005	Dallas 28, at Los Angeles 13 Dallas 34, at Oakland 21 Oakland 13, at Dallas 12 at Oakland 28, Dallas 21 at Oakland 19, Dallas 13 ERS VS. DENVER	1988 1989	at Denver 30, Los Angeles 14 Denver 23, at Los Angeles 17 Los Angeles 30, at Denver 27 (OT) at Los Angeles 21, Denver 20 at Denver 31, Los Angeles 21 at Los Angeles 16, Denver 13 (OT)
1992 1995 1998 2001 2005 RAIDI Raider	Dallas 28, at Los Angeles 13 Dallas 34, at Oakland 21 Oakland 13, at Dallas 12 at Oakland 28, Dallas 21 at Oakland 19, Dallas 13 ERS VS. DENVER 's lead series, 55-40-2	1988	at Denver 30, Los Angeles 14 Denver 23, at Los Angeles 17 Los Angeles 30, at Denver 27 (OT) at Los Angeles 21, Denver 20 at Denver 31, Los Angeles 21 at Los Angeles 16, Denver 13 (OT) at Los Angeles 14, Denver 9
1992 1995 1998 2001 2005	Dallas 28, at Los Angeles 13 Dallas 34, at Oakland 21 Oakland 13, at Dallas 12 at Oakland 28, Dallas 21 at Oakland 19, Dallas 13 ERS VS. DENVER TS lead series, 55-40-2 at Denver 31, Oakland 14	1988 1989 1990	at Denver 30, Los Angeles 14 Denver 23, at Los Angeles 17 Los Angeles 30, at Denver 27 (OT) at Los Angeles 21, Denver 20 at Denver 31, Los Angeles 21 at Los Angeles 16, Denver 13 (OT) at Los Angeles 14, Denver 9 Los Angeles 23, at Denver 20
1992 1995 1998 2001 2005 RAIDI Raider 1960	Dallas 28, at Los Angeles 13 Dallas 34, at Oakland 21 Oakland 13, at Dallas 12 at Oakland 28, Dallas 21 at Oakland 19, Dallas 13 ERS VS. DENVER TS lead series, 55-40-2 at Denver 31, Oakland 14 at Oakland 48, Denver 10	1988 1989	at Denver 30, Los Angeles 14 Denver 23, at Los Angeles 17 Los Angeles 30, at Denver 27 (OT) at Los Angeles 21, Denver 20 at Denver 31, Los Angeles 21 at Los Angeles 16, Denver 13 (OT) at Los Angeles 14, Denver 9 Los Angeles 23, at Denver 20 at Los Angeles 16, Denver 13
1992 1995 1998 2001 2005 RAIDI Raider	Dallas 28, at Los Angeles 13 Dallas 34, at Oakland 21 Oakland 13, at Dallas 12 at Oakland 28, Dallas 21 at Oakland 19, Dallas 13 ERS VS. DENVER Is lead series, 55-40-2 at Denver 31, Oakland 14 at Oakland 48, Denver 10 at Oakland 33, Denver 19	1988 1989 1990 1991	at Denver 30, Los Angeles 14 Denver 23, at Los Angeles 17 Los Angeles 30, at Denver 27 (OT) at Los Angeles 21, Denver 20 at Denver 31, Los Angeles 21 at Los Angeles 16, Denver 13 (OT) at Los Angeles 14, Denver 9 Los Angeles 23, at Denver 20 at Los Angeles 16, Denver 13 Los Angeles 17, at Denver 16
1992 1995 1998 2001 2005 RAIDI Raider 1960	Dallas 28, at Los Angeles 13 Dallas 34, at Oakland 21 Oakland 13, at Dallas 12 at Oakland 28, Dallas 21 at Oakland 19, Dallas 13 ERS VS. DENVER Is lead series, 55-40-2 at Denver 31, Oakland 14 at Oakland 48, Denver 10 at Oakland 33, Denver 19 at Denver 27, Oakland 24	1988 1989 1990	at Denver 30, Los Angeles 14 Denver 23, at Los Angeles 17 Los Angeles 30, at Denver 27 (OT) at Los Angeles 21, Denver 20 at Denver 31, Los Angeles 21 at Los Angeles 16, Denver 13 (OT) at Los Angeles 14, Denver 9 Los Angeles 23, at Denver 20 at Los Angeles 16, Denver 13 Los Angeles 17, at Denver 16 at Denver, 17, Los Angeles 13
1992 1995 1998 2001 2005 RAIDI Raider 1960	Dallas 28, at Los Angeles 13 Dallas 34, at Oakland 21 Oakland 13, at Dallas 12 at Oakland 28, Dallas 21 at Oakland 19, Dallas 13 ERS VS. DENVER 's lead series, 55-40-2 at Denver 31, Oakland 14 at Oakland 48, Denver 10 at Oakland 33, Denver 19 at Denver 27, Oakland 24 at Denver 44, Oakland 7	1988 1989 1990 1991 1992	at Denver 30, Los Angeles 14 Denver 23, at Los Angeles 17 Los Angeles 30, at Denver 27 (OT) at Los Angeles 21, Denver 20 at Denver 31, Los Angeles 21 at Los Angeles 16, Denver 13 (OT) at Los Angeles 14, Denver 9 Los Angeles 23, at Denver 20 at Los Angeles 16, Denver 13 Los Angeles 17, at Denver 16 at Denver, 17, Los Angeles 13 at Los Angeles 24, Denver 0
1992 1995 1998 2001 2005 RAID Raider 1960 1961	Dallas 28, at Los Angeles 13 Dallas 34, at Oakland 21 Oakland 13, at Dallas 12 at Oakland 28, Dallas 21 at Oakland 19, Dallas 13 ERS VS. DENVER 's lead series, 55-40-2 at Denver 31, Oakland 14 at Oakland 48, Denver 10 at Oakland 33, Denver 19 at Denver 27, Oakland 24 at Denver 44, Oakland 7 Denver 23, at Oakland 6	1988 1989 1990 1991	at Denver 30, Los Angeles 14 Denver 23, at Los Angeles 17 Los Angeles 30, at Denver 27 (OT) at Los Angeles 21, Denver 20 at Denver 31, Los Angeles 21 at Los Angeles 16, Denver 13 (OT) at Los Angeles 14, Denver 9 Los Angeles 23, at Denver 20 at Los Angeles 16, Denver 13 Los Angeles 17, at Denver 16 at Denver, 17, Los Angeles 13 at Los Angeles 24, Denver 0 Los Angeles 23, at Denver 20
1992 1995 1998 2001 2005 RAIDI Raider 1960	Dallas 28, at Los Angeles 13 Dallas 34, at Oakland 21 Oakland 13, at Dallas 12 at Oakland 28, Dallas 21 at Oakland 19, Dallas 13 ERS VS. DENVER 's lead series, 55-40-2 at Denver 31, Oakland 14 at Oakland 48, Denver 10 at Oakland 33, Denver 19 at Denver 27, Oakland 24 at Denver 24, Oakland 7 Denver 23, at Oakland 6 Oakland 26, at Denver 10	1988 1989 1990 1991 1992 1993	at Denver 30, Los Angeles 14 Denver 23, at Los Angeles 17 Los Angeles 30, at Denver 27 (OT) at Los Angeles 21, Denver 20 at Denver 31, Los Angeles 21 at Los Angeles 16, Denver 13 (OT) at Los Angeles 14, Denver 9 Los Angeles 23, at Denver 20 at Los Angeles 16, Denver 13 Los Angeles 17, at Denver 16 at Denver, 17, Los Angeles 13 at Los Angeles 24, Denver 0 Los Angeles 23, at Denver 20 at Los Angeles 33, Denver 30 (OT)
1992 1995 1998 2001 2005 RAIDI Raider 1960 1961 1962	Dallas 28, at Los Angeles 13 Dallas 34, at Oakland 21 Oakland 13, at Dallas 12 at Oakland 28, Dallas 21 at Oakland 19, Dallas 13 ERS VS. DENVER 's lead series, 55-40-2 at Denver 31, Oakland 14 at Oakland 48, Denver 10 at Oakland 33, Denver 19 at Denver 27, Oakland 24 at Denver 27, Oakland 24 at Denver 44, Oakland 7 Denver 23, at Oakland 6 Oakland 26, at Denver 10 at Oakland 35, Denver 31	1988 1989 1990 1991 1992	at Denver 30, Los Angeles 14 Denver 23, at Los Angeles 17 Los Angeles 30, at Denver 27 (OT) at Los Angeles 21, Denver 20 at Denver 31, Los Angeles 21 at Los Angeles 16, Denver 13 (OT) at Los Angeles 14, Denver 9 Los Angeles 23, at Denver 20 at Los Angeles 16, Denver 13 Los Angeles 17, at Denver 16 at Denver, 17, Los Angeles 13 at Los Angeles 24, Denver 0 Los Angeles 23, at Denver 20 at Los Angeles 33, Denver 30 (OT) Los Angeles 48, at Denver 16
1992 1995 1998 2001 2005 RAID Raider 1960 1961	Dallas 28, at Los Angeles 13 Dallas 34, at Oakland 21 Oakland 13, at Dallas 12 at Oakland 28, Dallas 21 at Oakland 19, Dallas 13 ERS VS. DENVER 's lead series, 55-40-2 at Denver 31, Oakland 14 at Oakland 48, Denver 10 at Oakland 33, Denver 19 at Denver 27, Oakland 24 at Denver 44, Oakland 7 Denver 23, at Oakland 6 Oakland 26, at Denver 10 at Oakland 35, Denver 31 at Oakland 40, Denver 7	1988 1989 1990 1991 1992 1993 1994	at Denver 30, Los Angeles 14 Denver 23, at Los Angeles 17 Los Angeles 30, at Denver 27 (OT) at Los Angeles 21, Denver 20 at Denver 31, Los Angeles 21 at Los Angeles 16, Denver 13 (OT) at Los Angeles 14, Denver 9 Los Angeles 23, at Denver 20 at Los Angeles 16, Denver 13 Los Angeles 17, at Denver 16 at Denver, 17, Los Angeles 13 at Los Angeles 24, Denver 0 Los Angeles 23, at Denver 20 at Los Angeles 33, Denver 30 (OT) Los Angeles 48, at Denver 16 at Los Angeles 23, Denver 16
1992 1995 1998 2001 2005 RAIDI Raider 1960 1961 1962 1963	Dallas 28, at Los Angeles 13 Dallas 34, at Oakland 21 Oakland 13, at Dallas 12 at Oakland 28, Dallas 21 at Oakland 19, Dallas 13 ERS VS. DENVER 'S lead series, 55-40-2 at Denver 31, Oakland 14 at Oakland 48, Denver 10 at Oakland 33, Denver 19 at Denver 27, Oakland 24 at Denver 44, Oakland 7 Denver 23, at Oakland 6 Oakland 26, at Denver 10 at Oakland 35, Denver 31 at Oakland 40, Denver 7 at Denver 20, Oakland 20	1988 1989 1990 1991 1992 1993	at Denver 30, Los Angeles 14 Denver 23, at Los Angeles 17 Los Angeles 30, at Denver 27 (OT) at Los Angeles 21, Denver 20 at Denver 31, Los Angeles 21 at Los Angeles 16, Denver 13 (OT) at Los Angeles 14, Denver 9 Los Angeles 23, at Denver 20 at Los Angeles 16, Denver 13 Los Angeles 17, at Denver 16 at Denver, 17, Los Angeles 13 at Los Angeles 24, Denver 0 Los Angeles 23, at Denver 0 Los Angeles 33, Denver 30 (OT) Los Angeles 48, at Denver 16 at Los Angeles 23, Denver 16 at Los Angeles 23, Denver 13 at Denver 27, Oakland 0
1992 1995 1998 2001 2005 RAIDI Raider 1960 1961 1962	Dallas 28, at Los Angeles 13 Dallas 34, at Oakland 21 Oakland 13, at Dallas 12 at Oakland 28, Dallas 21 at Oakland 19, Dallas 13 ERS VS. DENVER 'S lead series, 55-40-2 at Denver 31, Oakland 14 at Oakland 48, Denver 10 at Oakland 33, Denver 19 at Denver 27, Oakland 24 at Denver 23, at Oakland 7 Denver 23, at Oakland 6 Oakland 26, at Denver 10 at Oakland 35, Denver 11 at Oakland 35, Denver 31 at Oakland 40, Denver 7 at Denver 20, Oakland 20 Oakland 28, at Denver 20	1988 1989 1990 1991 1992 1993 1994 1995	at Denver 30, Los Angeles 14 Denver 23, at Los Angeles 17 Los Angeles 30, at Denver 27 (OT) at Los Angeles 21, Denver 20 at Denver 31, Los Angeles 21 at Los Angeles 16, Denver 13 (OT) at Los Angeles 14, Denver 9 Los Angeles 23, at Denver 20 at Los Angeles 16, Denver 13 Los Angeles 17, at Denver 16 at Denver, 17, Los Angeles 13 at Los Angeles 24, Denver 0 Los Angeles 23, at Denver 20 at Los Angeles 23, at Denver 20 at Los Angeles 23, Denver 30 (OT) Los Angeles 48, at Denver 16 at Los Angeles 23, Denver 13 at Denver 27, Oakland 0 Denver 31, at Oakland 28
1992 1995 1998 2001 2005 RAIDI Raider 1960 1961 1962 1963 1964	Dallas 28, at Los Angeles 13 Dallas 34, at Oakland 21 Oakland 13, at Dallas 12 at Oakland 28, Dallas 21 at Oakland 19, Dallas 13 ERS VS. DENVER 'S lead series, 55-40-2 at Denver 31, Oakland 14 at Oakland 48, Denver 10 at Oakland 33, Denver 19 at Denver 27, Oakland 24 at Denver 24, Oakland 7 Denver 23, at Oakland 6 Oakland 26, at Denver 10 at Oakland 35, Denver 31 at Oakland 40, Denver 7 at Denver 20, Oakland 20 Oakland 28, at Denver 20 at Oakland 24, Denver 13	1988 1989 1990 1991 1992 1993 1994	at Denver 30, Los Angeles 14 Denver 23, at Los Angeles 17 Los Angeles 30, at Denver 27 (OT) at Los Angeles 21, Denver 20 at Denver 31, Los Angeles 21 at Los Angeles 16, Denver 13 (OT) at Los Angeles 14, Denver 9 Los Angeles 23, at Denver 20 at Los Angeles 16, Denver 13 Los Angeles 17, at Denver 16 at Denver, 17, Los Angeles 13 at Los Angeles 24, Denver 0 Los Angeles 23, at Denver 20 at Los Angeles 33, Denver 30 (OT) Los Angeles 33, Denver 30 at Los Angeles 24, Denver 16 at Los Angeles 23, Denver 10 benver 27, Oakland 0 Denver 31, at Oakland 28 Denver 22, at Oakland 21
1992 1995 1998 2001 2005 RAIDI Raider 1960 1961 1962 1963	Dallas 28, at Los Angeles 13 Dallas 34, at Oakland 21 Oakland 13, at Dallas 12 at Oakland 28, Dallas 21 at Oakland 19, Dallas 13 ERS VS. DENVER 'S lead series, 55-40-2 at Denver 31, Oakland 14 at Oakland 33, Denver 10 at Oakland 33, Denver 19 at Denver 27, Oakland 24 at Denver 24, Oakland 7 Denver 23, at Oakland 7 Denver 23, at Oakland 6 Oakland 26, at Denver 10 at Oakland 35, Denver 31 at Oakland 40, Denver 7 at Denver 20, Oakland 20 Oakland 28, at Denver 20 at Oakland 24, Denver 13 Oakland 17, at Denver 3	1988 1989 1990 1991 1992 1993 1994 1995	at Denver 30, Los Angeles 14 Denver 23, at Los Angeles 17 Los Angeles 30, at Denver 27 (OT) at Los Angeles 21, Denver 20 at Denver 31, Los Angeles 21 at Los Angeles 16, Denver 13 (OT) at Los Angeles 14, Denver 9 Los Angeles 23, at Denver 20 at Los Angeles 16, Denver 13 Los Angeles 17, at Denver 16 at Denver, 17, Los Angeles 13 at Los Angeles 24, Denver 0 Los Angeles 23, at Denver 20 at Los Angeles 33, Denver 30 (OT) Los Angeles 33, Denver 30 (OT) Los Angeles 24, Denver 16 at Los Angeles 23, Denver 16 at Los Angeles 33, Denver 16 at Los Angeles 48, at Denver 16 at Denver 27, Oakland 0 Denver 31, at Oakland 28 Denver 22, at Oakland 21 at Denver 24, Oakland 19
1992 1995 1998 2001 2005 RAIDI Raider 1960 1961 1962 1963 1964 1965 1966	Dallas 28, at Los Angeles 13 Dallas 34, at Oakland 21 Oakland 13, at Dallas 12 at Oakland 28, Dallas 21 at Oakland 19, Dallas 13 ERS VS. DENVER 's lead series, 55-40-2 at Denver 31, Oakland 14 at Oakland 48, Denver 10 at Oakland 33, Denver 19 at Denver 27, Oakland 24 at Denver 27, Oakland 24 at Denver 44, Oakland 7 Denver 23, at Oakland 6 Oakland 26, at Denver 10 at Oakland 35, Denver 31 at Oakland 40, Denver 7 at Denver 20, Oakland 20 Oakland 28, at Denver 20 at Oakland 24, Denver 13 Oakland 17, at Denver 3 at Oakland 28, Denver 3	1988 1989 1990 1991 1992 1993 1994 1995	at Denver 30, Los Angeles 14 Denver 23, at Los Angeles 17 Los Angeles 30, at Denver 27 (OT) at Los Angeles 21, Denver 20 at Denver 31, Los Angeles 21 at Los Angeles 16, Denver 13 (OT) at Los Angeles 16, Denver 9 Los Angeles 23, at Denver 20 at Los Angeles 16, Denver 13 Los Angeles 16, Denver 13 Los Angeles 17, at Denver 16 at Denver, 17, Los Angeles 13 at Los Angeles 24, Denver 0 Los Angeles 23, at Denver 20 at Los Angeles 33, Denver 30 (OT) Los Angeles 48, at Denver 16 at Los Angeles 23, Denver 16 at Los Angeles 24, Denver 16 at Los Angeles 27, Oakland 0 Denver 27, Oakland 28 Denver 22, at Oakland 21 at Denver 24, Oakland 19 at Oakland 28, Denver 25
1992 1995 1998 2001 2005 RAIDI Raider 1960 1961 1962 1963 1964	Dallas 28, at Los Angeles 13 Dallas 34, at Oakland 21 Oakland 13, at Dallas 12 at Oakland 28, Dallas 21 at Oakland 19, Dallas 21 at Oakland 19, Dallas 13 ERS VS. DENVER 's lead series, 55-40-2 at Denver 31, Oakland 14 at Oakland 48, Denver 10 at Oakland 33, Denver 19 at Denver 27, Oakland 24 at Denver 27, Oakland 24 at Denver 44, Oakland 7 Denver 23, at Oakland 6 Oakland 26, at Denver 10 at Oakland 35, Denver 31 at Oakland 40, Denver 7 at Denver 20, Oakland 20 Oakland 28, at Denver 20 at Oakland 24, Denver 13 Oakland 17, at Denver 3 at Oakland 28, Denver 10 at Oakland 51, Denver 0	1988 1989 1990 1991 1992 1993 1994 1995 1996	at Denver 30, Los Angeles 14 Denver 23, at Los Angeles 17 Los Angeles 30, at Denver 27 (OT) at Los Angeles 21, Denver 20 at Denver 31, Los Angeles 21 at Los Angeles 16, Denver 13 (OT) at Los Angeles 16, Denver 9 Los Angeles 16, Denver 9 Los Angeles 16, Denver 13 Los Angeles 16, Denver 13 Los Angeles 17, at Denver 16 at Denver, 17, Los Angeles 13 at Los Angeles 24, Denver 0 Los Angeles 23, at Denver 20 at Los Angeles 33, Denver 30 (OT) Los Angeles 48, at Denver 16 at Los Angeles 23, Denver 13 at Denver 27, Oakland 0 Denver 31, at Oakland 28 Denver 22, at Oakland 21 at Denver 24, Oakland 19 at Oakland 28, Denver 25 at Denver 31, Oakland 3
1992 1995 1998 2001 2005 RAIDI Raider 1960 1961 1962 1963 1964 1965 1966	Dallas 28, at Los Angeles 13 Dallas 34, at Oakland 21 Oakland 13, at Dallas 12 at Oakland 28, Dallas 21 at Oakland 19, Dallas 13 ERS VS. DENVER 's lead series, 55-40-2 at Denver 31, Oakland 14 at Oakland 48, Denver 10 at Oakland 33, Denver 19 at Denver 27, Oakland 24 at Denver 27, Oakland 7 Denver 23, at Oakland 7 Denver 23, at Oakland 6 Oakland 26, at Denver 10 at Oakland 35, Denver 31 at Oakland 40, Denver 7 at Denver 20, Oakland 20 Oakland 28, at Denver 20 at Oakland 24, Denver 13 Oakland 17, at Denver 3 at Oakland 28, Denver 3 at Oakland 28, Denver 10 at Oakland 51, Denver 0 Oakland 21, at Denver 0	1988 1989 1990 1991 1992 1993 1994 1995	at Denver 30, Los Angeles 14 Denver 23, at Los Angeles 17 Los Angeles 30, at Denver 27 (OT) at Los Angeles 21, Denver 20 at Denver 31, Los Angeles 21 at Los Angeles 16, Denver 13 (OT) at Los Angeles 16, Denver 19 Los Angeles 16, Denver 20 at Los Angeles 16, Denver 13 Los Angeles 16, Denver 13 Los Angeles 17, at Denver 16 at Denver, 17, Los Angeles 13 at Los Angeles 24, Denver 0 Los Angeles 23, at Denver 20 at Los Angeles 23, Denver 30 (OT) Los Angeles 48, at Denver 16 at Los Angeles 23, Denver 13 at Denver 27, Oakland 0 Denver 31, at Oakland 28 Denver 22, at Oakland 21 at Denver 24, Oakland 19 at Oakland 28, Denver 25 at Denver 31, Oakland 3 Denver 34, at Oakland 3
1992 1995 1998 2001 2005 RAIDI Raider 1960 1961 1962 1963 1964 1965 1966	Dallas 28, at Los Angeles 13 Dallas 34, at Oakland 21 Oakland 13, at Dallas 12 at Oakland 28, Dallas 21 at Oakland 19, Dallas 13 ERS VS. DENVER 's lead series, 55-40-2 at Denver 31, Oakland 14 at Oakland 48, Denver 10 at Oakland 33, Denver 19 at Denver 27, Oakland 24 at Denver 44, Oakland 7 Denver 23, at Oakland 6 Oakland 26, at Denver 10 at Oakland 35, Denver 31 at Oakland 40, Denver 7 at Denver 20, Oakland 20 Oakland 28, at Denver 13 Oakland 17, at Denver 13 Oakland 17, at Denver 10 at Oakland 28, Denver 10 at Oakland 51, Denver 10 at Oakland 51, Denver 10 Oakland 21, at Denver 17 Oakland 43, at Denver 17	1988 1989 1990 1991 1992 1993 1994 1995 1996 1997	at Denver 30, Los Angeles 14 Denver 23, at Los Angeles 17 Los Angeles 30, at Denver 27 (OT) at Los Angeles 21, Denver 20 at Denver 31, Los Angeles 21 at Los Angeles 16, Denver 13 (OT) at Los Angeles 16, Denver 13 (OT) at Los Angeles 16, Denver 13 Los Angeles 23, at Denver 20 at Los Angeles 16, Denver 13 Los Angeles 17, at Denver 16 at Denver, 17, Los Angeles 13 at Los Angeles 24, Denver 0 Los Angeles 23, at Denver 20 at Los Angeles 23, Denver 30 (OT) Los Angeles 48, at Denver 16 at Los Angeles 23, Denver 13 at Denver 27, Oakland 0 Denver 31, at Oakland 28 Denver 22, at Oakland 21 at Denver 24, Oakland 19 at Oakland 28, Denver 25 at Denver 31, Oakland 3 Denver 34, at Oakland 17 at Denver 40, Oakland 17
1992 1995 1998 2001 2005 RAIDI Raider 1960 1961 1962 1963 1964 1965 1966	Dallas 28, at Los Angeles 13 Dallas 34, at Oakland 21 Oakland 13, at Dallas 12 at Oakland 28, Dallas 21 at Oakland 19, Dallas 13 ERS VS. DENVER 's lead series, 55-40-2 at Denver 31, Oakland 14 at Oakland 48, Denver 10 at Oakland 33, Denver 19 at Denver 27, Oakland 24 at Denver 27, Oakland 7 Denver 23, at Oakland 7 Denver 23, at Oakland 6 Oakland 26, at Denver 10 at Oakland 35, Denver 31 at Oakland 40, Denver 7 at Denver 20, Oakland 20 Oakland 28, at Denver 20 at Oakland 24, Denver 13 Oakland 17, at Denver 3 at Oakland 28, Denver 3 at Oakland 28, Denver 10 at Oakland 51, Denver 0 Oakland 21, at Denver 0	1988 1989 1990 1991 1992 1993 1994 1995 1996	at Denver 30, Los Angeles 14 Denver 23, at Los Angeles 17 Los Angeles 30, at Denver 27 (OT) at Los Angeles 21, Denver 20 at Denver 31, Los Angeles 21 at Los Angeles 16, Denver 13 (OT) at Los Angeles 16, Denver 19 Los Angeles 16, Denver 20 at Los Angeles 16, Denver 13 Los Angeles 16, Denver 13 Los Angeles 17, at Denver 16 at Denver, 17, Los Angeles 13 at Los Angeles 24, Denver 0 Los Angeles 23, at Denver 20 at Los Angeles 23, Denver 30 (OT) Los Angeles 48, at Denver 16 at Los Angeles 23, Denver 13 at Denver 27, Oakland 0 Denver 31, at Oakland 28 Denver 22, at Oakland 21 at Denver 24, Oakland 19 at Oakland 28, Denver 25 at Denver 31, Oakland 3 Denver 34, at Oakland 3

at Oakland 41, Denver 10

2000	Denver 33, at Oakland 24	2001	Oakland 23, at Indianapolis 18
	at Denver 27, Oakland 24	2004	at Indianapolis 35, Oakland 14
2001	at Oakland 38, Denver 28	2007	Indianapolis 21, at Oakland 14
	at Denver 23, Oakland 17	*Francl	nise in Baltimore prior to 1984.
2002	Oakland 34, Denver 10	RAIDE	RS VS. JACKSONVILLE
	at Oakland 28, Denver 16		pnville leads series, 3-1
2003	at Denver 31, Oakland 10	1996	at Oakland 17, Jacksonville 3
	Denver 22, Oakland 8	1997	Jacksonville 20, at Oakland 9
2004	Denver 31, at Oakland 3	2004	Jacksonville 13, at Oakland 6
	Oakland 25, at Denver 24	2007	at Jacksonville 49, Oakland 11
2005	Denver 31, at Oakland 17	DAIDE	RS VS. *KANSAS CITY
0000	at Denver 22, Oakland 3		S City leads series, 51-44-2
2006	at Denver 13, Oakland 3	1960	Dallas 34, at Oakland 16
2007	Denver 17, at Oakland 13 at Denver 23, Oakland 20 (OT)	1000	Oakland 20, at Dallas 19
2007	at Oakland 34, Denver 20	1961	Dallas 42, at Oakland 35
2008	Denver 41, at Oakland 14		at Dallas 43, Oakland 11
2000	Oakland 31, at Denver 10	1962	Dallas 26, at Oakland 16
			at Dallas 35, Oakland 7
	RS VS. DETROIT	1963	at Oakland 10, Kansas City 7
	s lead series, 6-4		Oakland 22, at Kansas City 7
1970	at Detroit 28, Oakland 14	1964	Kansas City 21, at Oakland 9
1974	at Oakland 35, Detroit 13		at Kansas City 42, Oakland 7
1978	at Oakland 29, Detroit 17	1965	at Oakland 37, Kansas City 10
1981 1984	at Detroit 16, Oakland 0 Los Angeles 24, at Detroit 3		at Kansas Clty 14, Oakland 7
1987	at Los Angeles 27, Detroit 7	1966	Kansas City 32, at Oakland 10
1990	Los Angeles 38, at Detroit 31		Oakland 34, at Kansas City 13
1996	at Oakland 37, Detroit 21	1967	at Oakland 23, Kansas City 21
2003	at Detroit 23, Oakland 13		Oakland 44, at Kansas City 22
2007	Detroit 36, at Oakland 21	1968	at Kansas City 24, Oakland 10
	,		at Oakland 38, Kansas City 21
	RS VS. GREEN BAY	1969	Oakland 27, at Kansas City 24
	tied at 5-5	1070	at Oakland 10, Kansas City 6
1972 1976	at Oakland 20, at Green Bay 14 at Oakland 18, Green Bay 14	1970	Oakland 17, at Kansas City 17 at Oakland 20, Kansas City 6
1978	Oakland 28, at Green Bay 3	1971	at Oakland 20, Kansas City 20
1984	at Los Angeles 28, Green Bay 7	1971	at Kansas City 16, Oakland 14
1987	Los Angeles 20, at Green Bay 0	1972	at Kansas City 27, Oakland 14
1990	Green Bay 29, at Los Angeles 16	1072	at Oakland 26, Kansas City 3
1993	at Green Bay 28, Los Angeles 0	1973	at Kansas City 16, Oakland 3
1999	at Green Bay 28, Oakland 24		at Oakland 37, Kansas City 7
2003	Green Bay 41, at Oakland 7	1974	at Oakland 27, Kansas City 7
2007	at Green Bay 38, Oakland 7		Oakland 7, at Kansas City 6
DAIDE	RS VS. HOUSTON	1975	at Kansas City 42, Oakland 10
	n leads series, 3-1		at Oakland 28, Kansas City 20
2004	at Houston 30, Oakland 17	1976	Oakland 24, at Kansas City 21
2006	Houston 23, at Oakland 14		at Oakland 21, Kansas City 10
2007	Houston 24, at Oakland 17	1977	Oakland 37, at Kansas City 28
2008	at Oakland 27, Houston 16		at Oakland 21, Kansas City 20
		1978	at Oakland 28, Kansas City 6
	RS VS. *INDIANAPOLIS		Oakland 20, at Kansas City 10
	s lead series, 7-4	1979	at Kansas City 35, Oakland 7
1971	Baltimore 37, at Oakland 14		Kansas City 24, at Oakland 21
1973	Oakland 34, at Baltimore 21 Oakland 31, at Baltimore 20	1980	Oakland 27, at Kansas City 14
1975 1984	at Los Angeles 21, Indianapolis 7	400:	Kansas City 31, at Oakland 17
1984	Indianapolis 30, at Los Angeles 24	1981	at Kansas City 27, Oakland 0
1991	at Los Angeles 16, Indianapolis 0	1000	Kansas City 28, at Oakland 17
1995	at Oakland 30, Indianapolis 17	1982	Los Angeles 21, at Kansas City 1
2000	Oakland 39, at Indianapolis 31	1983	at Los Angeles 21, Kansas City 2

Los Angeles 28, at Kansas City 20

Oakland 38, at Indianapolis 31

2000

1984	Los Angeles 22, at Kansas City 20	1973	at Oakland 12, Miami 7
	at Los Angeles 17, Kansas City 7	1975	Oakland 31, at Miami 21
1985	at Kansas City 36, Los Angeles 20	1978	at Miami 23, Oakland 6
	at Los Angeles 19, Kansas City 10	1979	at Oakland 13, Miami 3
1986	Los Angeles 24, at Kansas City 17	1980	at Oakland 16, Miami 10
	Kansas City 20, at Los Angeles 17	1981	Oakland 33, at Miami 17
1987	at Los Angeles 35, Kansas City 17	1983	at Los Angeles 27, Miami 14
	at Kansas City 16, Los Angeles 10	1984	Los Angeles 45, at Miami 34
1988	Los Angeles 27, at Kansas City 17	1986	Los Angeles 30, at Miami 28
	at Los Angeles 17, Kansas City 10	1988	Miami 24, at Los Angeles 14
1989	at Kansas City 24, Los Angeles 19	1990	Los Angeles 13, at Miami 10
	at Los Angeles 20, Kansas City 14	1992	at Miami 20, Los Angeles 7
1990	at Kansas City 9, Los Angeles 7	1994	at Miami 20, Los Angeles 17 (OT)
	Kansas City 27, at Los Angeles 24	1996	at Oakland 17, Miami 7
1991	at Kansas City 24, Los Angeles 21	1997	Miami 34, at Oakland 16
1000	Kansas City 27, at Los Angeles 21	1998	Miami 27, at Oakland 17
1992	at Kansas City 27, Los Angeles 7	1999	Miami 16, at Oakland 9
1000	at Los Angeles 28, Kansas City 7	2001	at Miami 18, Oakland 15
1993	at Kansas City 24, Los Angeles 9	2002	at Miami 23, Oakland 17
1004	Kansas City 31, at Los Angeles 20	2005	Miami 33, at Oakland 21
1994	at Kansas City 13, Los Angeles 3 Kansas City 19, at Los Angeles 9	2007	Oakland 35, at Miami 17
1995	, ,	2008	at Miami 17, Oakland 15
1995	at Kansas City 23, Oakland 17 (OT) Kansas City 29, at Oakland 23	RAID	ERS VS. MINNESOTA
1996	at Kansas City 19, Oakland 3		rs lead series, 8-4
1990	at Oakland 26, Kansas City 7	1973	at Minnesota 24, Oakland 16
1997	Kansas City 28, at Oakland 27	1977	at Oakland 35, Minnesota 13
1991	at Kansas City 30, Oakland 0	1978	at Oakland 27, Minnesota 20
1998	at Kansas City 28, Oakland 8	1981	Oakland 36, at Minnesota 10
1330	Kansas City 31, at Oakland 24	1984	at Los Angeles 23, Minnesota 20
	randad only or, at Gamana Er	1987	at Minnesota 31, Los Angeles 20
1999	Kansas City 37, at Oakland 34	1	
1999	Kansas City 37, at Oakland 34 Oakland 41, at Kansas City 38 (OT)	1990	Los Angeles 28, at Minnesota 24
	Oakland 41, at Kansas City 38 (OT)	1990 1993	Los Angeles 28, at Minnesota 24 at Los Angeles 24, Minnesota 7
1999 2000	Oakland 41, at Kansas City 38 (OT) Oakland 20, at Kansas City 17	1990 1993 1996	Los Angeles 28, at Minnesota 24 at Los Angeles 24, Minnesota 7 Minnesota 16, at Oakland 13 (OT)
	Oakland 41, at Kansas City 38 (OT)	1990 1993 1996 1999	Los Angeles 28, at Minnesota 24 at Los Angeles 24, Minnesota 7 Minnesota 16, at Oakland 13 (OT) Oakland 22, at Minnesota 17
2000	Oakland 41, at Kansas City 38 (OT) Oakland 20, at Kansas City 17 at Oakland 49, Kansas City 31	1990 1993 1996 1999 2003	Los Angeles 28, at Minnesota 24 at Los Angeles 24, Minnesota 7 Minnesota 16, at Oakland 13 (OT) Oakland 22, at Minnesota 17 at Oakland 28, Minnesota 18
2000	Oakland 41, at Kansas City 38 (OT) Oakland 20, at Kansas City 17 at Oakland 49, Kansas City 31 Oakland 27, at Kansas City 24	1990 1993 1996 1999 2003 2007	Los Angeles 28, at Minnesota 24 at Los Angeles 24, Minnesota 7 Minnesota 16, at Oakland 13 (OT) Oakland 22, at Minnesota 17 at Oakland 28, Minnesota 18 at Minnesota 29, Oakland 22
2000 2001	Oakland 41, at Kansas City 38 (OT) Oakland 20, at Kansas City 17 at Oakland 49, Kansas City 31 Oakland 27, at Kansas City 24 at Oakland 28, Kansas City 26	1990 1993 1996 1999 2003 2007	Los Angeles 28, at Minnesota 24 at Los Angeles 24, Minnesota 7 Minnesota 16, at Oakland 13 (OT) Oakland 22, at Minnesota 17 at Oakland 28, Minnesota 18 at Minnesota 29, Oakland 22 ERS VS. *NEW ENGLAND
2000 2001	Oakland 41, at Kansas City 38 (OT) Oakland 20, at Kansas City 17 at Oakland 49, Kansas City 31 Oakland 27, at Kansas City 24 at Oakland 28, Kansas City 26 at Kansas City 20, Oakland 10	1990 1993 1996 1999 2003 2007 RAID Series	Los Angeles 28, at Minnesota 24 at Los Angeles 24, Minnesota 7 Minnesota 16, at Oakland 13 (OT) Oakland 22, at Minnesota 17 at Oakland 28, Minnesota 18 at Minnesota 29, Oakland 22 ERS VS. *NEW ENGLAND tied at 14-14-1
2000 2001 2002	Oakland 41, at Kansas City 38 (OT) Oakland 20, at Kansas City 17 at Oakland 49, Kansas City 31 Oakland 27, at Kansas City 24 at Oakland 28, Kansas City 26 at Kansas City 20, Oakland 10 at Oakland 24, Kansas City 0	1990 1993 1996 1999 2003 2007	Los Angeles 28, at Minnesota 24 at Los Angeles 24, Minnesota 7 Minnesota 16, at Oakland 13 (OT) Oakland 22, at Minnesota 17 at Oakland 28, Minnesota 18 at Minnesota 29, Oakland 22 ERS VS. *NEW ENGLAND tied at 14-14-1 at Oakland 27, Boston 14
2000 2001 2002	Oakland 41, at Kansas City 38 (OT) Oakland 20, at Kansas City 17 at Oakland 49, Kansas City 31 Oakland 27, at Kansas City 24 at Oakland 28, Kansas City 26 at Kansas City 20, Oakland 10 at Oakland 24, Kansas City 0 Kansas City 17, at Oakland 10 at Kansas City 27, Oakland 24 Kansas City 34, at Oakland 27	1990 1993 1996 1999 2003 2007 RAID Series 1960	Los Angeles 28, at Minnesota 24 at Los Angeles 24, Minnesota 7 Minnesota 16, at Oakland 13 (OT) Oakland 22, at Minnesota 17 at Oakland 28, Minnesota 18 at Minnesota 29, Oakland 22 ERS VS. *NEW ENGLAND tied at 14-14-1 at Oakland 27, Boston 14 at Boston 34, Oakland 28
2000 2001 2002 2003	Oakland 41, at Kansas City 38 (OT) Oakland 20, at Kansas City 17 at Oakland 49, Kansas City 31 Oakland 27, at Kansas City 24 at Oakland 28, Kansas City 26 at Kansas City 20, Oakland 10 at Oakland 24, Kansas City 0 Kansas City 17, at Oakland 10 at Kansas City 27, Oakland 24 Kansas City 34, at Oakland 27 at Kansas City 31, Oakland 30	1990 1993 1996 1999 2003 2007 RAID Series	Los Angeles 28, at Minnesota 24 at Los Angeles 24, Minnesota 7 Minnesota 16, at Oakland 13 (OT) Oakland 22, at Minnesota 17 at Oakland 28, Minnesota 18 at Minnesota 29, Oakland 22 ERS VS. *NEW ENGLAND tied at 14-14-1 at Oakland 27, Boston 14 at Boston 34, Oakland 28 at Boston 20, Oakland 17
2000 2001 2002 2003	Oakland 41, at Kansas City 38 (OT) Oakland 20, at Kansas City 17 at Oakland 49, Kansas City 31 Oakland 27, at Kansas City 24 at Oakland 28, Kansas City 26 at Kansas City 20, Oakland 10 at Oakland 24, Kansas City 0 Kansas City 17, at Oakland 10 at Kansas City 27, Oakland 10 at Kansas City 34, at Oakland 24 Kansas City 34, at Oakland 27 at Kansas City 31, Oakland 30 Kansas City 23, at Oakland 17	1990 1993 1996 1999 2003 2007 RAID Series 1960	Los Angeles 28, at Minnesota 24 at Los Angeles 24, Minnesota 7 Minnesota 16, at Oakland 13 (OT) Oakland 22, at Minnesota 17 at Oakland 28, Minnesota 18 at Minnesota 29, Oakland 22 ERS VS. *NEW ENGLAND Itied at 14-14-1 at Oakland 27, Boston 14 at Boston 34, Oakland 28 at Boston 20, Oakland 17 Boston 35, at Oakland 21
2000 2001 2002 2003 2004 2005	Oakland 41, at Kansas City 38 (OT) Oakland 20, at Kansas City 17 at Oakland 49, Kansas City 31 Oakland 27, at Kansas City 24 at Oakland 28, Kansas City 26 at Kansas City 20, Oakland 10 at Oakland 24, Kansas City 0 Kansas City 17, at Oakland 10 at Kansas City 27, Oakland 24 Kansas City 34, at Oakland 27 at Kansas City 31, Oakland 30 Kansas City 23, at Oakland 17 at Kansas City 23, at Oakland 23	1990 1993 1996 1999 2003 2007 RAID Series 1960	Los Angeles 28, at Minnesota 24 at Los Angeles 24, Minnesota 7 Minnesota 16, at Oakland 13 (OT) Oakland 22, at Minnesota 17 at Oakland 28, Minnesota 18 at Minnesota 29, Oakland 22 ERS VS. *NEW ENGLAND tied at 14-14-1 at Oakland 27, Boston 14 at Boston 34, Oakland 28 at Boston 20, Oakland 17 Boston 35, at Oakland 21 at Boston 26, Oakland 16
20002001200220032004	Oakland 41, at Kansas City 38 (OT) Oakland 20, at Kansas City 17 at Oakland 49, Kansas City 31 Oakland 27, at Kansas City 24 at Oakland 28, Kansas City 26 at Kansas City 20, Oakland 10 at Oakland 24, Kansas City 0 Kansas City 17, at Oakland 10 at Kansas City 27, Oakland 24 Kansas City 34, at Oakland 27 at Kansas City 34, 10 Oakland 30 Kansas City 23, at Oakland 17 at Kansas City 27, Oakland 23 at Kansas City 17, Oakland 23 at Kansas City 17, Oakland 13	1990 1993 1996 1999 2003 2007 RAID Series 1960 1961	Los Angeles 28, at Minnesota 24 at Los Angeles 24, Minnesota 7 Minnesota 16, at Oakland 13 (OT) Oakland 22, at Minnesota 17 at Oakland 28, Minnesota 18 at Minnesota 29, Oakland 22 ERS VS. *NEW ENGLAND tied at 14-14-11 at Oakland 27, Boston 14 at Boston 34, Oakland 28 at Boston 20, Oakland 17 Boston 35, at Oakland 21 at Boston 26, Oakland 16 at Oakland 20, Boston 0
2000 2001 2002 2003 2004 2005 2006	Oakland 41, at Kansas City 38 (OT) Oakland 20, at Kansas City 17 at Oakland 49, Kansas City 31 Oakland 27, at Kansas City 24 at Oakland 28, Kansas City 26 at Kansas City 20, Oakland 10 at Oakland 24, Kansas City 0 Kansas City 17, at Oakland 10 at Kansas City 27, Oakland 24 Kansas City 34, at Oakland 27 at Kansas City 34, at Oakland 30 Kansas City 33, at Oakland 30 Kansas City 23, at Oakland 17 at Kansas City 27, Oakland 23 at Kansas City 17, Oakland 13 Kansas City 20, at Oakland 9	1990 1993 1996 1999 2003 2007 RAID Series 1960	Los Angeles 28, at Minnesota 24 at Los Angeles 24, Minnesota 7 Minnesota 16, at Oakland 13 (OT) Oakland 22, at Minnesota 17 at Oakland 28, Minnesota 18 at Minnesota 29, Oakland 22 ERS VS. *NEW ENGLAND tited at 14-14-1 at Oakland 27, Boston 14 at Boston 34, Oakland 28 at Boston 20, Oakland 17 Boston 35, at Oakland 21 at Boston 26, Oakland 16 at Oakland 20, Boston 0 Boston 20, at Oakland 14
2000 2001 2002 2003 2004 2005	Oakland 41, at Kansas City 38 (OT) Oakland 20, at Kansas City 17 at Oakland 49, Kansas City 31 Oakland 27, at Kansas City 24 at Oakland 28, Kansas City 26 at Kansas City 20, Oakland 10 at Oakland 24, Kansas City 0 Kansas City 17, at Oakland 10 at Kansas City 27, Oakland 24 Kansas City 34, at Oakland 27 at Kansas City 31, Oakland 30 Kansas City 33, at Oakland 17 at Kansas City 23, at Oakland 17 at Kansas City 27, Oakland 23 at Kansas City 17, Oakland 13 Kansas City 20, at Oakland 9 Kansas City 12, at Oakland 10	1990 1993 1996 1999 2003 2007 RAID Series 1960 1961 1962	Los Angeles 28, at Minnesota 24 at Los Angeles 24, Minnesota 7 Minnesota 16, at Oakland 13 (OT) Oakland 22, at Minnesota 17 at Oakland 28, Minnesota 18 at Minnesota 29, Oakland 22 ERS VS. *NEW ENGLAND tied at 14-14-1 at Oakland 27, Boston 14 at Boston 34, Oakland 28 at Boston 20, Oakland 17 Boston 35, at Oakland 21 at Boston 26, Oakland 16 at Oakland 20, Boston 0 Boston 20, at Oakland 14 at Boston 20, Oakland 14 at Boston 20, Oakland 14
2000 2001 2002 2003 2004 2005 2006 2007	Oakland 41, at Kansas City 38 (OT) Oakland 20, at Kansas City 17 at Oakland 49, Kansas City 31 Oakland 27, at Kansas City 24 at Oakland 28, Kansas City 26 at Kansas City 20, Oakland 10 at Oakland 24, Kansas City 0 Kansas City 17, at Oakland 10 at Kansas City 27, Oakland 24 Kansas City 31, Oakland 27 at Kansas City 31, Oakland 30 Kansas City 33, at Oakland 17 at Kansas City 27, Oakland 23 at Kansas City 27, Oakland 23 at Kansas City 27, Oakland 13 Kansas City 20, at Oakland 9 Kansas City 12, at Oakland 10 Oakland 20, at Kansas City 17	1990 1993 1996 1999 2003 2007 RAID Series 1960 1961	Los Angeles 28, at Minnesota 24 at Los Angeles 24, Minnesota 7 Minnesota 16, at Oakland 13 (OT) Oakland 22, at Minnesota 17 at Oakland 28, Minnesota 18 at Minnesota 29, Oakland 22 ERS VS. *NEW ENGLAND tied at 14-14-1 at Oakland 27, Boston 14 at Boston 34, Oakland 28 at Boston 20, Oakland 17 Boston 35, at Oakland 21 at Boston 26, Oakland 16 at Oakland 20, Boston 0 Boston 20, at Oakland 14 at Boston 20, Oakland 14 Boston 17, at Oakland 14
2000 2001 2002 2003 2004 2005 2006	Oakland 41, at Kansas City 38 (OT) Oakland 20, at Kansas City 17 at Oakland 29, Kansas City 31 Oakland 27, at Kansas City 24 at Oakland 28, Kansas City 26 at Kansas City 20, Oakland 10 at Oakland 24, Kansas City 0 Kansas City 17, at Oakland 10 at Kansas City 27, Oakland 24 Kansas City 34, at Oakland 27 at Kansas City 31, Oakland 30 Kansas City 23, at Oakland 17 at Kansas City 27, Oakland 23 at Kansas City 27, Oakland 23 at Kansas City 27, Oakland 13 Kansas City 20, at Oakland 9 Kansas City 12, at Oakland 9 Kansas City 12, at Oakland 10 Oakland 20, at Kansas City 17 Oakland 23, at Kansas City 8	1990 1993 1996 1999 2003 2007 RAID Series 1960 1961 1962 1963	Los Angeles 28, at Minnesota 24 at Los Angeles 24, Minnesota 7 Minnesota 16, at Oakland 13 (OT) Oakland 22, at Minnesota 17 at Oakland 28, Minnesota 18 at Minnesota 29, Oakland 22 ERS VS. *NEW ENGLAND tied at 14-14-1 at Oakland 27, Boston 14 at Boston 34, Oakland 28 at Boston 20, Oakland 17 Boston 35, at Oakland 21 at Boston 26, Oakland 16 at Oakland 20, Boston 0 Boston 20, at Oakland 14 at Boston 20, Oakland 14 Boston 17, at Oakland 14 Oakland 43, at Boston 43
2000 2001 2002 2003 2004 2005 2006 2007 2008	Oakland 41, at Kansas City 38 (OT) Oakland 20, at Kansas City 17 at Oakland 29, Kansas City 31 Oakland 27, at Kansas City 24 at Oakland 28, Kansas City 26 at Kansas City 20, Oakland 10 at Oakland 24, Kansas City 0 Kansas City 17, at Oakland 10 at Kansas City 27, Oakland 24 Kansas City 31, Oakland 27 at Kansas City 31, Oakland 30 Kansas City 23, at Oakland 17 at Kansas City 27, Oakland 23 at Kansas City 27, Oakland 13 Kansas City 20, at Oakland 9 Kansas City 17, Oakland 9 Kansas City 12, at Oakland 10 Oakland 20, at Kansas City 17 Oakland 23, at Kansas City 8 Kansas City 20, at Oakland 13	1990 1993 1996 1999 2003 2007 RAID Series 1960 1961 1962	Los Angeles 28, at Minnesota 24 at Los Angeles 24, Minnesota 7 Minnesota 16, at Oakland 13 (OT) Oakland 22, at Minnesota 17 at Oakland 28, Minnesota 18 at Minnesota 29, Oakland 22 ERS VS. *NEW ENGLAND tied at 14-14-1 at Oakland 27, Boston 14 at Boston 34, Oakland 28 at Boston 20, Oakland 17 Boston 35, at Oakland 21 at Boston 26, Oakland 16 at Oakland 20, Boston 0 Boston 20, at Oakland 14 at Boston 20, Oakland 14 at Boston 17, at Oakland 14 Oakland 43, at Boston 43 Oakland 24, at Boston 10
2000 2001 2002 2003 2004 2005 2006 2007 2008	Oakland 41, at Kansas City 38 (OT) Oakland 20, at Kansas City 17 at Oakland 29, Kansas City 31 Oakland 27, at Kansas City 24 at Oakland 28, Kansas City 26 at Kansas City 20, Oakland 10 at Oakland 24, Kansas City 0 Kansas City 17, at Oakland 10 at Kansas City 27, Oakland 24 Kansas City 34, at Oakland 27 at Kansas City 31, Oakland 30 Kansas City 23, at Oakland 17 at Kansas City 27, Oakland 23 at Kansas City 27, Oakland 23 at Kansas City 27, Oakland 13 Kansas City 20, at Oakland 9 Kansas City 12, at Oakland 9 Kansas City 12, at Oakland 10 Oakland 20, at Kansas City 17 Oakland 23, at Kansas City 8	1990 1993 1996 1999 2003 2007 RAID Series 1960 1961 1962 1963 1964	Los Angeles 28, at Minnesota 24 at Los Angeles 24, Minnesota 7 Minnesota 16, at Oakland 13 (OT) Oakland 22, at Minnesota 17 at Oakland 28, Minnesota 18 at Minnesota 29, Oakland 22 ERS VS. *NEW ENGLAND tied at 14-14-1 at Oakland 27, Boston 14 at Boston 34, Oakland 28 at Boston 20, Oakland 17 Boston 35, at Oakland 21 at Boston 26, Oakland 16 at Oakland 20, Boston 0 Boston 20, at Oakland 14 at Boston 20, oakland 14 at Boston 20, Oakland 14 Boston 17, at Oakland 14 Oakland 43, at Boston 43 Oakland 24, at Boston 10 at Oakland 30, Boston 21
2000 2001 2002 2003 2004 2005 2006 2007 2008 *Know	Oakland 41, at Kansas City 38 (OT) Oakland 20, at Kansas City 17 at Oakland 29, Kansas City 31 Oakland 27, at Kansas City 24 at Oakland 28, Kansas City 26 at Kansas City 20, Oakland 10 at Oakland 24, Kansas City 0 Kansas City 17, at Oakland 10 at Kansas City 27, Oakland 24 Kansas City 31, Oakland 27 at Kansas City 31, Oakland 30 Kansas City 23, at Oakland 17 at Kansas City 27, Oakland 23 at Kansas City 27, Oakland 13 Kansas City 20, at Oakland 9 Kansas City 17, Oakland 9 Kansas City 12, at Oakland 10 Oakland 20, at Kansas City 17 Oakland 23, at Kansas City 8 Kansas City 20, at Oakland 13	1990 1993 1996 1999 2003 2007 RAID Series 1960 1961 1962 1963 1964 1965	Los Angeles 28, at Minnesota 24 at Los Angeles 24, Minnesota 7 Minnesota 16, at Oakland 13 (OT) Oakland 22, at Minnesota 17 at Oakland 28, Minnesota 18 at Minnesota 29, Oakland 22 ERS VS. *NEW ENGLAND tied at 14-14-1 at Oakland 27, Boston 14 at Boston 34, Oakland 28 at Boston 20, Oakland 17 Boston 35, at Oakland 21 at Boston 26, Oakland 16 at Oakland 20, Boston 0 Boston 20, at Oakland 14 at Boston 17, at Oakland 14 Boston 17, at Oakland 14 Oakland 43, at Boston 43 Oakland 24, at Boston 10 at Oakland 24, at Boston 10 at Oakland 30, Boston 21 at Boston 24, Oakland 21
2000 2001 2002 2003 2004 2005 2006 2007 2008 *Know	Oakland 41, at Kansas City 38 (OT) Oakland 20, at Kansas City 17 at Oakland 29, Kansas City 31 Oakland 27, at Kansas City 24 at Oakland 28, Kansas City 26 at Kansas City 20, Oakland 10 at Oakland 24, Kansas City 0 Kansas City 17, at Oakland 10 at Kansas City 27, Oakland 24 Kansas City 31, Oakland 27 at Kansas City 31, Oakland 30 Kansas City 33, at Oakland 30 Kansas City 23, at Oakland 17 at Kansas City 27, Oakland 23 at Kansas City 27, Oakland 30 Kansas City 20, at Oakland 13 Kansas City 10, at Oakland 9 Kansas City 12, at Oakland 10 Oakland 20, at Kansas City 8 Kansas City 20, at Oakland 13 an as Dallas Texans prior to 1963.	1990 1993 1996 1999 2003 2007 RAID Series 1960 1961 1962 1963 1964	Los Angeles 28, at Minnesota 24 at Los Angeles 24, Minnesota 7 Minnesota 16, at Oakland 13 (OT) Oakland 22, at Minnesota 17 at Oakland 28, Minnesota 18 at Minnesota 29, Oakland 22 ERS VS. *NEW ENGLAND tied at 14-14-1 at Oakland 27, Boston 14 at Boston 34, Oakland 28 at Boston 20, Oakland 17 Boston 35, at Oakland 21 at Boston 26, Oakland 16 at Oakland 20, Boston 0 Boston 20, at Oakland 14 at Boston 17, at Oakland 14 Boston 17, at Oakland 14 Oakland 43, at Boston 43 Oakland 24, at Boston 10 at Oakland 30, Boston 21 at Boston 24, Oakland 21 at Boston 24, Oakland 21 at Oakland 35, Boston 7
2000 2001 2002 2003 2004 2005 2006 2007 2008 *Know	Oakland 41, at Kansas City 38 (OT) Oakland 20, at Kansas City 17 at Oakland 29, Kansas City 31 Oakland 27, at Kansas City 24 at Oakland 28, Kansas City 26 at Kansas City 20, Oakland 10 at Oakland 24, Kansas City 0 Kansas City 17, at Oakland 10 at Kansas City 17, at Oakland 24 Kansas City 31, Oakland 27 at Kansas City 31, Oakland 27 at Kansas City 23, at Oakland 17 at Kansas City 23, at Oakland 17 at Kansas City 27, Oakland 23 at Kansas City 17, Oakland 13 Kansas City 20, at Oakland 9 Kansas City 12, at Oakland 9 Kansas City 12, at Oakland 10 Oakland 20, at Kansas City 17 Oakland 23, at Kansas City 8 Kansas City 20, at Oakland 13 as Dallas Texans prior to 1963. ERS VS. MIAMI rs lead series, 16-12-1 Oakland 23, at Miami 14	1990 1993 1996 1999 2003 2007 RAID Series 1960 1961 1962 1963 1964 1965 1966 1967	Los Angeles 28, at Minnesota 24 at Los Angeles 24, Minnesota 7 Minnesota 16, at Oakland 13 (OT) Oakland 22, at Minnesota 17 at Oakland 28, Minnesota 18 at Minnesota 29, Oakland 22 ERS VS. *NEW ENGLAND tited at 14-14-1 at Oakland 27, Boston 14 at Boston 34, Oakland 28 at Boston 20, Oakland 17 Boston 35, at Oakland 21 at Boston 26, Oakland 16 at Oakland 20, Boston 0 Boston 20, at Oakland 14 at Boston 20, Oakland 14 Boston 17, at Oakland 14 Oakland 43, at Boston 10 at Oakland 24, at Boston 10 at Oakland 30, Boston 21 at Boston 24, Oakland 21 at Oakland 35, Boston 7 Oakland 48, at Boston 14
2000 2001 2002 2003 2004 2005 2006 2007 2008 *Know RAID	Oakland 41, at Kansas City 38 (OT) Oakland 20, at Kansas City 17 at Oakland 29, Kansas City 31 Oakland 27, at Kansas City 24 at Oakland 28, Kansas City 26 at Kansas City 20, Oakland 10 at Oakland 24, Kansas City 0 Kansas City 17, at Oakland 10 at Kansas City 27, Oakland 24 Kansas City 31, Oakland 27 at Kansas City 31, Oakland 27 at Kansas City 27, Oakland 23 at Kansas City 27, Oakland 13 Kansas City 20, at Oakland 13 Kansas City 20, at Oakland 9 Kansas City 17, Oakland 13 Kansas City 12, at Oakland 9 Kansas City 12, at Oakland 10 Oakland 20, at Kansas City 17 Oakland 23, at Kansas City 8 Kansas City 20, at Oakland 13 as Dallas Texans prior to 1963. ERS VS. MIAMI rs lead series, 16-12-1	1990 1993 1996 1999 2003 2007 RAID Series 1960 1961 1962 1963 1964 1965 1966 1967	Los Angeles 28, at Minnesota 24 at Los Angeles 24, Minnesota 7 Minnesota 16, at Oakland 13 (OT) Oakland 22, at Minnesota 17 at Oakland 28, Minnesota 18 at Minnesota 29, Oakland 22 ERS VS. *NEW ENGLAND tited at 14-14-1 at Oakland 27, Boston 14 at Boston 34, Oakland 28 at Boston 20, Oakland 17 Boston 35, at Oakland 21 at Boston 26, Oakland 16 at Oakland 20, Boston 0 Boston 20, at Oakland 14 at Boston 20, Oakland 14 Boston 17, at Oakland 14 Oakland 43, at Boston 43 Oakland 24, at Boston 10 at Oakland 30, Boston 21 at Boston 24, Oakland 21 at Oakland 35, Boston 7 Oakland 48, at Boston 14 at Oakland 48, at Boston 14 at Oakland 48, at Boston 14 at Oakland 48, at Boston 14
2000 2001 2002 2003 2004 2005 2006 2007 2008 *Know RAID! Raider 1966	Oakland 41, at Kansas City 38 (OT) Oakland 20, at Kansas City 17 at Oakland 29, Kansas City 31 Oakland 27, at Kansas City 24 at Oakland 28, Kansas City 26 at Kansas City 20, Oakland 10 at Oakland 24, Kansas City 0 Kansas City 17, at Oakland 10 at Kansas City 27, Oakland 24 Kansas City 31, Oakland 27 at Kansas City 31, Oakland 30 Kansas City 23, at Oakland 17 at Kansas City 27, Oakland 23 at Kansas City 17, Oakland 23 at Kansas City 17, Oakland 13 Kansas City 20, at Oakland 9 Kansas City 20, at Oakland 10 Oakland 20, at Kansas City 17 Oakland 23, at Kansas City 8 Kansas City 20, at Oakland 13 as Dallas Texans prior to 1963. ERS VS. MIAMI as Oakland 23, at Miami 14 at Oakland 21, Miami 10 at Oakland 21, Miami 10	1990 1993 1996 1999 2003 2007 RAID Series 1960 1961 1962 1963 1964 1965 1966 1967	Los Angeles 28, at Minnesota 24 at Los Angeles 24, Minnesota 7 Minnesota 16, at Oakland 13 (OT) Oakland 22, at Minnesota 17 at Oakland 28, Minnesota 18 at Minnesota 29, Oakland 22 ERS VS. *NEW ENGLAND tited at 14-14-1 at Oakland 27, Boston 14 at Boston 34, Oakland 28 at Boston 20, Oakland 17 Boston 35, at Oakland 21 at Boston 26, Oakland 16 at Oakland 20, Boston 0 Boston 20, at Oakland 14 at Boston 20, Oakland 14 Boston 17, at Oakland 14 Oakland 43, at Boston 10 at Oakland 30, Boston 10 at Oakland 30, Boston 21 at Boston 24, Oakland 21 at Oakland 35, Boston 7 Oakland 48, at Boston 14 at Oakland 48, at Boston 14 at Oakland 48, at Boston 10 Oakland 38, at Boston 10
2000 2001 2002 2003 2004 2005 2006 2007 2008 *Know RAID! Raider 1966 1967 1968	Oakland 41, at Kansas City 38 (OT) Oakland 20, at Kansas City 17 at Oakland 29, Kansas City 31 Oakland 27, at Kansas City 24 at Oakland 28, Kansas City 26 at Kansas City 20, Oakland 10 at Oakland 24, Kansas City 0 Kansas City 17, at Oakland 10 at Kansas City 27, Oakland 24 Kansas City 34, at Oakland 27 at Kansas City 31, Oakland 30 Kansas City 23, at Oakland 17 at Kansas City 23, at Oakland 17 at Kansas City 27, Oakland 23 at Kansas City 27, Oakland 23 at Kansas City 20, at Oakland 13 Kansas City 17, Oakland 13 Kansas City 12, at Oakland 9 Kansas City 12, at Oakland 10 Oakland 20, at Kansas City 17 Oakland 23, at Kansas City 8 Kansas City 20, at Oakland 13 as Dallas Texans prior to 1963. ERS VS. MIAMI as lead series, 16-12-1 Oakland 23, at Miami 14 at Oakland 21, Miami 10 at Oakland 47, at Miami 17 Oakland 47, at Miami 21	1990 1993 1996 1999 2003 2007 RAID Series 1960 1961 1962 1963 1964 1965 1966 1967	Los Angeles 28, at Minnesota 24 at Los Angeles 24, Minnesota 7 Minnesota 16, at Oakland 13 (OT) Oakland 22, at Minnesota 17 at Oakland 28, Minnesota 18 at Minnesota 29, Oakland 22 ERS VS. *NEW ENGLAND tied at 14-14-1 at Oakland 27, Boston 14 at Boston 34, Oakland 28 at Boston 20, Oakland 17 Boston 35, at Oakland 21 at Boston 26, Oakland 16 at Oakland 20, Boston 0 Boston 20, at Oakland 14 at Boston 17, at Oakland 14 Oakland 43, at Boston 43 Oakland 24, at Boston 10 at Oakland 30, Boston 21 at Boston 24, Oakland 21 at Boston 24, Oakland 21 at Oakland 35, Boston 7 Oakland 48, at Boston 14 at Oakland 48, at Boston 14 at Oakland 48, at Boston 10 Oakland 38, at Boston 23 at New England 20, Oakland 6
2000 2001 2002 2003 2004 2005 2006 2007 2008 *Know RAID! Raider 1966	Oakland 41, at Kansas City 38 (OT) Oakland 20, at Kansas City 17 at Oakland 29, Kansas City 31 Oakland 27, at Kansas City 24 at Oakland 28, Kansas City 26 at Kansas City 20, Oakland 10 at Oakland 24, Kansas City 0 Kansas City 17, at Oakland 10 at Kansas City 27, Oakland 24 Kansas City 31, Oakland 27 at Kansas City 31, Oakland 27 at Kansas City 33, at Oakland 17 at Kansas City 23, at Oakland 17 at Kansas City 27, Oakland 23 at Kansas City 27, Oakland 23 at Kansas City 27, Oakland 13 Kansas City 20, at Oakland 9 Kansas City 12, at Oakland 10 Oakland 20, at Kansas City 17 Oakland 23, at Kansas City 8 Kansas City 20, at Oakland 13 as Dallas Texans prior to 1963. ERS VS. MIAMI as lead series, 16-12-1 Oakland 23, at Miami 14 at Oakland 21, Miami 10 at Oakland 47, at Miami 21 at Oakland 20, Miami 17	1990 1993 1996 1999 2003 2007 RAID Series 1960 1961 1962 1963 1964 1965 1966 1967 1968 1969 1971	Los Angeles 28, at Minnesota 24 at Los Angeles 24, Minnesota 7 Minnesota 16, at Oakland 13 (OT) Oakland 22, at Minnesota 17 at Oakland 28, Minnesota 18 at Minnesota 29, Oakland 22 ERS VS. *NEW ENGLAND tied at 14-14-1 at Oakland 27, Boston 14 at Boston 34, Oakland 28 at Boston 20, Oakland 17 Boston 35, at Oakland 21 at Boston 26, Oakland 16 at Oakland 20, Boston 0 Boston 20, at Oakland 14 at Boston 17, at Oakland 14 Oakland 43, at Boston 43 Oakland 24, at Boston 10 at Oakland 30, Boston 21 at Boston 24, Oakland 21 at Boston 24, Oakland 21 at Oakland 35, Boston 7 Oakland 48, at Boston 10 Oakland 48, at Boston 10 Oakland 38, at Boston 23 at New England 20, Oakland 6 at Oakland 41, New England 26
2000 2001 2002 2003 2004 2005 2006 2007 2008 *Know RAID! Raider 1966 1967 1968	Oakland 41, at Kansas City 38 (OT) Oakland 20, at Kansas City 17 at Oakland 29, Kansas City 31 Oakland 27, at Kansas City 24 at Oakland 28, Kansas City 26 at Kansas City 20, Oakland 10 at Oakland 24, Kansas City 0 Kansas City 17, at Oakland 10 at Kansas City 27, Oakland 24 Kansas City 34, at Oakland 27 at Kansas City 31, Oakland 30 Kansas City 23, at Oakland 17 at Kansas City 23, at Oakland 17 at Kansas City 27, Oakland 23 at Kansas City 27, Oakland 23 at Kansas City 20, at Oakland 13 Kansas City 17, Oakland 13 Kansas City 12, at Oakland 9 Kansas City 12, at Oakland 10 Oakland 20, at Kansas City 17 Oakland 23, at Kansas City 8 Kansas City 20, at Oakland 13 as Dallas Texans prior to 1963. ERS VS. MIAMI as lead series, 16-12-1 Oakland 23, at Miami 14 at Oakland 21, Miami 10 at Oakland 47, at Miami 17 Oakland 47, at Miami 21	1990 1993 1996 1999 2003 2007 RAID Series 1960 1961 1962 1963 1964 1965 1966 1967	Los Angeles 28, at Minnesota 24 at Los Angeles 24, Minnesota 7 Minnesota 16, at Oakland 13 (OT) Oakland 22, at Minnesota 17 at Oakland 28, Minnesota 18 at Minnesota 29, Oakland 22 ERS VS. *NEW ENGLAND tied at 14-14-1 at Oakland 27, Boston 14 at Boston 34, Oakland 28 at Boston 20, Oakland 17 Boston 35, at Oakland 21 at Boston 26, Oakland 16 at Oakland 20, Boston 0 Boston 20, at Oakland 14 at Boston 17, at Oakland 14 Oakland 43, at Boston 43 Oakland 24, at Boston 10 at Oakland 30, Boston 21 at Boston 24, Oakland 21 at Boston 24, Oakland 21 at Oakland 35, Boston 7 Oakland 48, at Boston 14 at Oakland 48, at Boston 14 at Oakland 48, at Boston 10 Oakland 38, at Boston 23 at New England 20, Oakland 6

1981	at Oakland 27, New England 17	
1985	Los Angeles 35, at New England 20	
1987	at New England 26, Los Angeles 23	
1989	at Los Angeles 24, New England 21	
1994	Los Angeles 21, at New England 17	
2002	at Oakland 27, New England 20	
2005	at New England 30, Oakland 20	
2008	New England 49, at Oakland 26	
*Franchise in Boston prior to 1971.		

RAIDERS VS. NEW ORLEANS Series tied at 5-5-1

Series tied at 5-5-1			
1971	Oakland 21, at New Orleans 21		
1975	at Oakland 48, New Orleans 10		
1979	Oakland 42, at New Orleans 35		
1985	at Los Angeles 23, New Orleans 13		
1988	at New Orleans 20, Los Angeles 6		
1991	at New Orleans 27, Los Angeles 0		
1994	at Los Angeles 24, New Orleans 19		
1997	New Orleans 13, at Oakland 10		
2000	Oakland 31, at New Orleans 22		
2004	New Orleans 31, at Oakland 26		
2008	at New Orleans 34, Oakland 3		

RAIDERS VS. NEW YORK GIANTS Raiders lead series, 7-3

1973	at Oakland 42, NY Giants 0
1980	Oakland 33, at NY Giants 17
1983	at Los Angeles 27, NY Giants 12
1986	NY Giants 14, at Los Angeles 9
1989	at NY Giants 34, Los Angeles 17
1992	at Los Angeles 13, NY Giants 10
1995	Oakland 17, at NY Giants 13
1998	at Oakland 20, NY Giants 17
2001	Oakland 28, at NY Giants 10
2005	NY Giants 30, at Oakland 21

RAIDERS VS. *NEW YORK JETS

Raiders	s lead series, 20-14-2
1960	Oakland 28, at NY Titans 27
	NY Titans 31, at Oakland 28
1961	NY Titans 14, at Oakland 6
	at NY Titans 23, Oakland 12
1962	NY Titans 28, at Oakland 17
	at NY Titans 31, Oakland 21
1963	at NY Jets 10, Oakland 7
	at Oakland 49, NY Jets 26
1964	at NY Jets 35, Oakland 13
	at Oakland 35, NY Jets 26
1965	Oakland 24, at NY Jets 24
	at Oakland 24, NY Jets 14
1966	Oakland 24, at NY Jets 21
	at Oakland 28, NY Jets 28
1967	at NY Jets 27, Oakland 14
	at Oakland 38, NY Jets 29
1968	at Oakland 43, NY Jets 32
1969	Oakland 27, at NY Jets 14
1970	Oakland 14 at NY Jets 13
1972	at Oakland 24, NY Jets 16
1977	Oakland 28, at NY Jets 27
1979	at NY Jets 28, Oakland 19

1989	Los Angeles 14, at NY Jets 7
1993	at Los Angeles 24, NY Jets 20
1995	Oakland 47, at NY Jets 10
1996	Oakland 34, at NY Jets 13
1997	at NY Jets 23, Oakland 22
1999	at Oakland 24, NY Jets 23
2000	at Oakland 31, NY Jets 7
2001	NY Jets 24, at Oakland 22
2002	at Oakland 26, NY Jets 20
2003	NY Jets 27, at Oakland 24 (OT)
2005	at NY Jets 26, Oakland 10
2006	at NY Jets 23, Oakland 3
2008	at Oakland 16, NY Jets 13 (OT)
*Knowr	as NY Titans prior to 1963.

RAIDERS VS. PHILADELPHIA

Philadelphia leads series, 5-4

1971	at Oakland 34, Philadelphia 10
1976	Oakland 26, at Philadelphia 7
1980	at Philadelphia 10, Oakland 7
1986	Philadelphia 33, at Los Angeles 27 (OT)
1989	at Philadelphia 10, Los Angeles 7
1992	at Philadelphia 31, Los Angeles 10
1995	at Oakland 48, Philadelphia 17
2001	Oakland 20, at Philadelphia 10
2005	at Philadelphia 23, Oakland 20

RAIDERS VS. PITTSBURGH

Raiders lead series, 9-8

1970	at Oakland 31, Pittsburgh 14
1972	at Pittsburgh 34, Oakland 28
1973	Pittsburgh 17, at Oakland 9
1974	Oakland 17, at Pittsburgh 0
1976	at Oakland 31, Pittsburgh 28
1977	Oakland 16, at Pittsburgh 7
1980	Oakland 45, at Pittsburgh 34
1981	at Oakland 30, Pittsburgh 27
1984	Pittsburgh 13, at Los Angeles 7
1990	at Los Angeles 20, Pittsburgh 3
1994	Pittsburgh 21, at Los Angeles 3
1995	Pittsburgh 29, at Oakland 10
2000	at Pittsburgh 21, Oakland 20
2002	Oakland 30, at Pittsburgh 17
2003	at Pittsburgh 27, Oakland 7
2004	at Pittsburgh 24, Oakland 21
2006	at Oakland 20, Pittsburgh 13

RAIDERS VS. *ST. LOUIS

Raiders lead series, 7-4

Halders	lead Series, 7-4	
1972	at Oakland 45, Los Angeles 17	
1977	at Los Angeles 20, Oakland 14	
1979	Oakland 24, at Los Angeles 17	
1982	at Los Angeles 37, L.A. Rams 31	
1985	Los Angeles 16, at L.A. Rams 6	
1988	L.A. Rams 22, at Los Angeles 17	
1991	at Los Angeles 20, L.A. Rams 17	
1994	Los Angeles 20, at L.A. Rams 17	
1997	at Oakland 35, St. Louis 17	
2002	at St. Louis 28, Oakland 13	
2006	St. Louis 20, at Oakland 0	
*Franchise in Los Angeles prior to 1995.		

1985

at Los Angeles 31, NY Jets 0

	ERS VS. *SAN DIEGO 's lead series, 54-42-2	1989	at Los Angeles 40, San Diego 14 at San Diego 14, Los Angeles 12
	-	1000	5 . 5
1960	at Los Angeles 52, Oakland 28	1990	Los Angeles 24, at San Diego 9
1001	Los Angeles 41, at Oakland 17	1001	at Los Angeles 17, San Diego 12
1961	at San Diego 44, Oakland 0	1991	San Diego 21, at Los Angeles 13
4000	San Diego 41, at Oakland10	1000	Los Angeles 9, at San Diego 7
1962	San Diego 42, at Oakland 33	1992	at San Diego 27, Los Angeles 3
	at San Diego 31, Oakland 21	4000	at San Diego 36, Los Angeles 14
1963	Oakland 34, at San Diego 33	1993	San Diego 30, at Los Angeles 23
	at Oakland 41, San Diego 27		Los Angeles 12, at San Diego 7
1964	San Diego 31, at Oakland 17	1994	San Diego 26, at Los Angeles 24
	at Oakland 21 San Diego 20		Los Angeles 24, at San Diego 17
1965	San Diego 17, at Oakland 6	1995	at Oakland 17, San Diego 7
	at San Diego 24, Oakland 14		at San Diego 12, Oakland 6
1966	San Diego 29, at Oakland 20	1996	San Diego 40, at Oakland 34
	Oakland 41, at San Diego19		Oakland 32, at San Diego 14
1967	at Oakland 51, San Diego 10	1997	San Diego 25, at Oakland 10
	Oakland 41, at San Diego 21		Oakland 38, at San Diego 13
1968	San Diego 23, at Oakland 14	1998	at Oakland 7, San Diego 6
	Oakland 34, at San Diego 27		Oakland 17, at San Diego 10
1969	Oakland 24, at San Diego 12	1999	at Oakland 28, San Diego 9
	at Oakland 21, San Diego 16		at San Diego 23, Oakland 20
1970	Oakland 27, at San Diego 27	2000	at Oakland 9, San Diego 6
	at Oakland 20, San Diego 17		Oakland 15, at San Diego 13
1971	Oakland 34, at San Diego 0	2001	at Oakland 34, San Diego 24
	at Oakland 34, San Diego 33		Oakland 13, at San Diego 6
1972	at Oakland 17, San Diego 17	2002	San Diego 27, at Oakland 21 (OT)
	Oakland 21, at San Diego 19		Oakland 27, at San Diego 7
1973	Oakland 27, at San Diego 17	2003	at Oakland 34, San Diego 31 (OT)
	at Oakland 31, San Diego 3		at San Diego 21, Oakland 14
1974	Oakland 14, at San Diego 10	2004	at San Diego 42, Oakland 14
	at Oakland 17, San Diego 10		San Diego 23, at Oakland 17
1975	Oakland 6, at San Diego 0	2005	San Diego 27, at Oakland 14
	at Oakland 25, San Diego 0		at San Diego 34, Oakland 10
1976	Oakland 27, at San Diego 17	2006	San Diego 27, at Oakland 0
.0.0	at Oakland 24, San Diego 0		at San Diego 21, Oakland 14
1977	at Oakland 24, San Diego 0	2007	at San Diego 28, Oakland 14
1077	at San Diego 12, Oakland 7	2007	San Diego 30, at Oakland 17
1978	Oakland 21, at San Diego 20	2008	San Diego 28, at Oakland 18
1370	San Diego 27, at Oakland 23	2000	at San Diego 34, Oakland 7
1979	at San Diego 30, Oakland 10	*Franc	chise in Los Angeles prior to 1961.
1373	at Oakland 45, San Diego 22		
1980	at San Diego 30, Oakland 24 (OT)		ERS VS. SAN FRANCISCO
1900	• , ,	Raide	rs lead series, 6-5
1001	at Oakland 38, San Diego 24	1970	San Francisco 38, at Oakland 7
1981	San Diego 55, at Oakland 21	1974	Oakland 35, at San Francisco 24
1000	at San Diego 23, Oakland 10	1979	at Oakland 23, San Francisco 10
1982	at Los Angeles 28, San Diego 24	1982	Los Angeles 23, at San Francisco 17
4000	Los Angeles 41, at San Diego 34	1985	San Francisco 34, at Los Angeles 10
1983	Los Angeles 42, at San Diego 10	1988	Los Angeles 9, at San Francisco 3
	at Los Angeles 30, San Diego 14	1991	at Los Angeles 12, San Francisco 6
1984	at Los Angeles 33, San Diego 30	1994	at San Francisco 44, Los Angeles 14
	Los Angeles 44, at San Diego 37	2000	Oakland 34, at San Francisco 28 (OT)
1985	at Los Angeles 34, San Diego 21	2002	San Francisco 23, at Oakland 20 (OT)
	at San Diego 40, Los Angeles 34 (OT)	2006	at San Francisco 34, Oakland 20
1986	at Los Angeles 17, San Diego 13		
	Los Angeles 37, at San Diego 31 (OT)		ERS VS. SEATTLE
1987	San Diego 23, at Los Angeles 17	Haide	rs lead series, 27-23

at San Diego 16, Los Angeles 14

at Los Angeles 24, San Diego 13

Los Angeles 13, at San Diego 3

1988

1977 at Oakland 44, Seattle 7

1978 at Seattle 27, Oakland 7

Seattle 17, at Oakland 16

1979	at Seattle 27, Oakland 10
	Seattle 29, at Oakland 24
1980	at Oakland 33, Seattle14
	Oakland 19, at Seattle 17
1981	at Oakland 20, Seattle 10
	Oakland 32, at Seattle 31
1982	at Los Angeles 28, Seattle 23
1983	at Seattle 38, Los Angeles 36 Seattle 34, at Los Angeles 21
1984	at Los Angeles 28, Seattle 14
1304	at Seattle 17, Los Angeles 14
1985	at Seattle 33, Los Angeles 3
	at Los Angeles 13, Seattle 3
1986	at Los Angeles 14, Seattle 10
	at Seattle 37, Los Angeles 0
1987	Seattle 35, at Los Angeles 13
	Los Angeles 37, at Seattle 14
1988	at Seattle 35, Los Angeles 27
	Seattle 43, at Los Angeles 37
1989	Seattle 24, at Los Angeles 20
	at Seattle 23, Los Angeles 17
1990	Los Angeles 17, at Seattle 13
	at Los Angeles 24, Seattle 17
1991	Los Angeles 23, at Seattle 20 (OT)
1992	at Los Angeles 31, Seattle 7 Los Angeles 19, at Seattle 0
1992	at Los Angeles 20, Seattle 3
1993	Los Angeles 17, at Seattle 13
1000	at Los Angeles 27, Seattle 23
1994	Seattle 38, at Los Angeles 9
	Los Angeles 17, at Seattle 16
1995	at Oakland 34, Seattle 10
	at Seattle 44, Oakland 10
1996	Oakland 27, at Seattle 21
	Seattle 28, at Oakland 21
1997	at Seattle 45, Oakland 34
	Seattle 22, at Oakland 21
1998	Oakland 31, at Seattle 18
	at Oakland 20, Seattle 17
1999	at Seattle 22, Oakland 21
0000	at Oakland 30, Seattle 21
2000	at Oakland 31, Seattle 3
2001	at Seattle 27, Oakland 24 at Oakland 38, Seattle 14
2001	at Seattle 34, Oakland 27
2002	at Oakland 31, Seattle 17
2002	at Seattle 16, Oakland 0
_000	at Journa 10, Juniana 0

RAIDERS VS. TAMPA BAY

Raiders lead series, 6-1

1976	at Oakland 49, Tampa Bay 16
1981	at Oakland 18, Tampa Bay 16
1993	at Los Angeles 27, Tampa Bay 20
1996	at Tampa Bay 20, Oakland 17 (OT)
1999	at Oakland 45, Tampa Bay 0
2004	at Oakland 30, Tampa Bay 20
2008	Oakland 31, at Tampa Bay 24

RAIDERS VS. *TENNESSEE

Raiders	lead series, 23-18
1960	Houston 37, at Oakland 2

Raiders	lead series, 23-18
1960	Houston 37, at Oakland 22
	Oakland 14, at Houston 13
1961	at Houston 55, Oakland 0
	Houston 47, at Oakland 16
1962	Houston 28, at Oakland 20
	at Houston 32, Oakland 17
1963	Oakland 24, at Houston 13
	at Oakland 52, Houston 49
1964	at Houston 42, Oakland 28
	at Oakland 20, Houston 10
1965	at Oakland 21, Houston 17
	Oakland 33, at Houston 21
1966	at Houston 31, Oakland 0
	at Oakland 38, Houston 23
1967	Oakland 19, at Houston 7
1968	Oakland 24, at Houston15
1969	at Oakland 21, Houston 17
1971	at Oakland 41, Houston 21
1972	Oakland 34, at Houston 0
1973	Oakland 17, at Houston 6
1975	Houston 27, at Oakland 26
1976	Oakland 14, at Houston 13
1977	at Oakland 34, Houston 29
1978	at Oakland 21, Houston 17
1979	at Houston 31, Oakland 17
1981	at Houston 17, Oakland 16
1983	at Los Angeles 20, Houston 6
1984	Los Angeles 24, at Houston 14
1986	Los Angeles 28, at Houston 17
1988	at Houston 38, Los Angeles 35
1989	at Houston 23, Los Angeles 7
1991	at Houston 47, Los Angeles 17
1994	at Los Angeles 17, Houston 14
1997	at Tennessee 24, Oakland 21(OT)
1999	at Tennessee 21, Oakland 14
2001	Tennessee 13, at Oakland 10
2002	at Oakland 52, Tennessee 25
2003	at Tennessee 25, Oakland 20
2004	at Oakland 40, Tennessee 35
2005	Oakland 34, at Tennessee 25
2007	at Tennessee 13, Oakland 9

RAIDERS VS. WASHINGTON

*Known as Houston Oilers prior to 1997.

Raiders lead series, 7-3

1970	at Oakland 34, Washington 20
1975	Oakland 26, at Washington 23 (OT)
1980	at Oakland 24, Washington 21
1983	at Washington 37, Los Angeles 35
1986	at Washington 10, Los Angeles 6
1989	at Los Angeles 37, Washington 24
1992	Los Angeles 21, at Washington 20
1995	Oakland 20, at Washington 8
1998	Washington 29, at Oakland 19
2005	Oakland 16, at Washington 13

YEARLY STANDINGS

3 11

0

CHAMPIONSHIP GAME: Kansas City 31, Buffalo 7 SUPER BOWL I: Green Bay 35, Kansas City 10

213

AMERICAN FOOTBALL LEAGUE

1960	
------	--

						.,,,,,	*					
	EAS	STERN	DIVISION	ON				WI	ESTERN	N DIVI	SION	
Team	w	L	Т	Pts	Орр		Team	w	L	Т	Pts	Орр
Houston	10	4	0	379	285		Los Angeles	10	4	0	373	336
New York	7	7	0	382	399		Dallas	8	6	0	362	253
Buffalo	5	8	1	296	303		Raiders	6	8	Ö	319	388
Boston	5	9	0	286	349		Denver	4	9	1	309	393
CHAMPION							Delivei	4	9	'	303	333
011/11/11/10/14	01111 01		iodotori	L-1, L00	rangelee 10	1961						
	E A 6	TEDN	DIVISION	ON		1901		14/1	ESTERN	LDIV	CION	
Team	W	L	T	ON Pts	Орр		Team	w	L	T T	Pts	Орр
Houston	10	3	1	513	242		San Diego	12	2	0	396	219
Boston	9	4	1	413	313		Dallas	6	8	0	334	343
New York	7	7	0	301	390		Denver	3	11	0	251	432
Buffalo	6	8	0	294	342		Raiders	2	12	0	237	458
CHAMPION:	-	-	-				Haiders	2	12	U	237	458
OTIANII IOIN	Orini Ca	TIVIL. I	ioustori	io, can	Diego o	1962	•					
	ΕΛG	STERN	DIVISION	ON		1702	•	wi	ESTERN	יואום ו	SION	
Team	W	L	T	Pts	Орр		Team	w	L	T	Pts	Орр
Houston	11	3	0	387	270		Dallas	11	3	0	389	233
Boston	9	4	1	346	295		Denver	7	7	0	353	334
Buffalo	7	6	1	309	272		San Diego	4	10	0	314	392
New York	5	9	0	278	423		Raiders	1	13	0	213	370
CHAMPION:							naideis		13	U	213	370
01111111111111111111	O		Zando Ze	, i iouoic	<i>,,,,,,,,,,,,,,,,,,,,,,,,,,,,,,,,,,,,,</i>	1963	1					
	EAG	STEDN	DIVISION	ON		1900	•	wi	ESTERN	יועום ו	RION	
Team	W	L	T	ON Pts	Орр		Team	W	L	T	Pts	Орр
Boston*	7	6	1	327	257		San Diego	11	3	0	399	255
Buffalo*	7	6	1	304	291		Raiders	10	4	Ö	363	288
Houston	6	8	0	302	372		Kansas City	5	7	2	347	263
New York	5	8	1	249	399		Denver	2	11	1	301	473
*Boston wor		-		249	333		Delivei	2			301	4/3
CHAMPION		-		o 51, Bo	ston 10							
				,		1964	,					
	EAS	STERN	DIVISION	ON				WI	ESTERN	N DIVI	SION	
Team	w	L	Т	Pts	Орр		Team	W	L	Т	Pts	Орр
Buffalo	12	2	0	400	242		San Diego	8	5	1	341	300
Boston	10	3	1	365	297		Kansas City	7	7	0	366	306
New York	5	8	1	278	315		Raiders	5	7	2	303	350
Houston	4	10	0	310	355		Denver	2	11	1	240	438
CHAMPION												
					-	1965	}					
	EAS	STERN	DIVISION	ON				WI	ESTERN	N DIVI	SION	
Team	w	L	Т	Pts	Орр		Team	w	L	Т	Pts	Орр
Buffalo	10	3	1	313	226		San Diego	9	2	3	340	227
New York	5	8	1	285	303		Raiders	8	5	1	298	239
Boston	4	8	2	244	302		Kansas City	7	5	2	322	285
Houston	4	10	0	298	429		Denver	4	10	0	303	392
CHAMPION	SHIP G	AME: E	Buffalo 2	3, San D	iego 0							
						1966	•					
	EAS	STERN	DIVISION	ON				WI	ESTERN	N DIVI	SION	
Team	W	L	T	Pts	Opp		Team	W	L	T	Pts	Opp
Buffalo	9	4	1	358	255		Kansas City	11	2	1	448	276
Boston	8	4	2	315	283		Raiders	8	5	1	315	288
New York	6	6	2	322	312		San Diego	7	6	1	335	284
Houston	3	11	0	335	396		Denver	4	10	0	196	381
Minmi	0	44	0	010	000							

	EA	STERN	DIVISIO	N	WESTERN DIVISION						
Team	W	L	Т	Pts	Орр	Team	W	L	Т	Pts	Орр
Houston	9	4	1	258	199	Raiders	13	1	0	468	233
New York	8	5	1	371	329	Kansas City	9	5	0	408	254
Buffalo	4	10	0	237	285	San Diego	8	5	1	360	352
Miami	4	10	0	219	407	Denver	3	11	0	256	409
Boston	3	10	1	280	389						

CHAMPIONSHIP GAME: Raiders 40, Houston 7 SUPER BOWL II: Green Bay 33, Raiders 14

1968

	E/	STERN	DIVISIO	N	WESTERN DIVISION						
Team	W	L	Т	Pts	Opp	Team	W	L	Т	Pts	Opp
New York	11	3	0	419	280	Raiders*	12	2	0	453	233
Houston	7	7	0	303	248	Kansas City*	12	2	0	371	170
Miami	5	8	1	276	355	San Diego	9	5	0	382	310
Boston	4	10	0	229	406	Denver	5	9	0	255	404
Buffalo	1	12	1	199	367	Cincinnati	3	11	0	215	329

*Raiders won playoff game 41-6

CHAMPIONSHIP GAME: NY Jets 27, Raiders 23

SUPER BOWL III: NY Jets 16, Baltimore 7

1969

	E#	ASTERN	DIVISIO	N	WESTERN DIVISION						
Team	W	L	Т	Pts	Орр	Team	W	L	Т	Pts	Opp
New York	10	4	0	353	269	Raiders	12	1	1	377	242
Houston	6	6	2	278	279	Kansas City	11	3	0	359	177
Boston	4	10	0	266	316	San Diego	8	6	0	288	276
Buffalo	4	10	0	230	359	Denver	5	8	1	297	344
Miami	3	10	1	233	332	Cincinnati	4	9	1	280	367

PLAYOFF: Kansas City 13, NY Jets 6 PLAYOFF: **Raiders 56, Houston 7**

CHAMPIONSHIP GAME: Kansas City 17, Raiders 7 SUPER BOWL IV: Kansas City 23, Minnesota 7

NATIONAL FOOTBALL LEAGUE

1970

		AN CO	NFEREN	CE	N	NATIONAL CONFERENCE Western Division						
Team	W	L	Т	Pts	Opp	Team	W	L	Т	Pts	Opp	
Raiders	8	4	2	300	293	San Francisco	10	3	1	352	267	
Kansas City	7	5	2	272	244	Los Angeles	9	4	1	325	202	
San Diego	5	6	3	282	278	Atlanta	4	8	2	206	261	
Denver	5	8	1	253	264	New Orleans	2	11	1	172	347	
	С	entral D	ivision			Central Division						
Cincinnati	8	6	0	312	255	Minnesota	12	2	0	335	143	
Cleveland	7	7	0	286	265	Detroit	10	4	0	347	202	
Pittsburgh	5	9	0	210	272	Chicago	6	8	0	256	261	
Houston	3	10	1	217	352	Green Bay	6	8	0	196	293	
	E	astern D	Division				E	astern D	ivisio	า		
Baltimore	11	2	1	321	234	Dallas	10	4	0	299	221	
Miami	10	4	0	297	228	NY Giants	9	5	0	301	270	
NY Jets	4	10	0	255	286	St. Louis	8	5	1	325	228	
Buffalo	3	10	1	204	337	Washington	6	8	0	297	314	
Boston	2	12	0	149	361	Philadelphia	3	10	1	241	332	

AFC PLAYOFFS: Raiders 21, Miami 14; Baltimore 17, Cincinnati 0

AFC CHAMPIONSHIP: Baltimore 27, Raiders 17

NFC PLAYOFFS: Dallas 5, Detroit 0; San Francisco 17, Minnesota 14

NFC CHAMPIONSHIP: Dallas 17, San Francisco 10

SUPER BOWL V: Baltimore 16, Dallas 13

	AMERIC. We	AN CON		CE	NATIONAL CONFERENCE Western Division								
Team	W	L	Т	Pts	Opp	Team W L T Pts Opp							
Kansas City	10	3	1	302	208	San Francisco 9 5 0 300 216							
Raiders	8	4	2	344	278	Los Angeles 8 5 1 313 260							
San Diego	6	8	0	311	341	Atlanta 7 6 1 274 277							
Denver	4	9	1	203	275	New Orleans 4 8 2 266 347							
	Ce	entral Di	vision			Central Division	Central Division						
Cleveland	9	5	0	285	273	Minnesota 11 3 0 245 139							
Pittsburgh	6	8	0	246	292	Detroit 7 6 1 341 286							
Houston	4	9	1	251	330	Chicago 6 8 0 185 276							
Cincinnati	4	10	0	284	265	Green Bay 4 8 2 274 298							
	Ea	stern Di	vision			Eastern Division							
Miami	10	3	1	315	174	Dallas 11 3 0 406 222							
Baltimore	10	4	0	313	140	Washington 9 4 1 276 190							
New England	6	8	0	238	325	Philadelphia 6 7 1 221 302							
NY Jets	6	8	0	212	299	St. Louis 4 9 1 231 279							
Buffalo	1	13	0	184	394	NY Giants 4 10 0 228 362							

AFC PLAYOFFS: Miami 27, Kansas City 24 (2 OT); Baltimore 20, Cleveland 3

AFC CHAMPIONSHIP: Miami 21, Baltimore 0

NFC PLAYOFFS: San Francisco 24, Washington 20; Dallas 20, Minnesota 12

NFC CHAMPIONSHIP: Dallas 14, San Francisco 3

SUPER BOWL VI: Dallas 24, Miami 3

1972

	AMERIC:	AN CON		E		NATIONAL CONFERENCE Western Division					
Team	w	L	Т	Pts	Opp	Team	w	L	Т	Pts	Орр
Raiders	10	3	1	365	248	San Francisco	8	5	1	353	249
Kansas City	8	6	0	287	254	Atlanta	7	7	0	269	274
Denver	5	9	0	325	350	Los Angeles	6	7	1	291	286
San Diego	4	9	1	264	344	New Orleans	2	11	1	215	361
_	C	entral Di	ivision		Central Division						
Pittsburgh	11	3	0	343	175	Green Bay	10	4	0	304	226
Cleveland	10	4	0	268	249	Detroit	8	5	1	339	290
Cincinnati	8	6	0	299	229	Minnesota	7	7	0	301	252
Houston	1	13	0	164	380	Chicago	4	9	1	225	275
	E	astern D	ivision				Easte	ern Divis	ion		
Miami	14	0	0	385	171	Washington	11	3	0	336	218
NY Jets	7	7	0	367	324	Dallas	10	4	0	319	240
Baltimore	5	9	0	235	252	NY Giants	8	6	0	331	247
Buffalo	4	9	1	257	377	St. Louis	4	9	1	193	303
New England	3	11	0	192	446	Philadelphia	2	11	1	145	352
AFO DI AVOFE	O. D!H - I	t- 40 D	-1-1		00 01						

AFC PLAYOFFS: Pittsburgh 13, Raiders 7; Miami 20, Cleveland 14

AFC CHAMPIONSHIP: Miami 21, Pittsburgh 17

NFC PLAYOFFS: Dallas 30, San Francisco 28; Washington 16, Green Bay 3

NFC CHAMPIONSHIP: Washington 26, Dallas 3

SUPER BOWL VII: Miami 14, Washington 7

			ONFERE				NATION				
	٧	/estern	Division				W€	estern D	ivision		
Team	W	L	Т	Pts	Opp	Team	W	L	Т	Pts	Opp
Raiders	9	4	1	292	175	Los Angeles	12	2	0	388	178
Denver	7	5	2	354	296	Atlanta	9	5	0	318	224
Kansas City	7	5	2	231	192	New Orleans	5	9	0	163	312
San Diego	2	11	1	188	386	San Francisco	5	9	0	262	319
	C	entral l	Division				Central Division				
Cincinnati	10	4	0	286	231	Minnesota	12	2	0	296	168
Pittsburgh	10	4	0	347	210	Detroit	6	7	1	271	247
Cleveland	7	5	2	234	255	Green Bay	5	7	2	202	259
Houston	1	13	0	199	447	Chicago	3	11	0	195	334
	E	astern	Division				Ea	stern Di	vision		
Miami	12	2	0	343	150	Dallas	10	4	0	382	203
Buffalo	9	5	0	259	230	Washington	10	4	0	325	198
New England	5	9	0	258	300	Philadelphia	5	8	1	310	393
Baltimore	4	10	0	226	341	St. Louis	4	9	1	286	365
NY Jets	4	10	0	240	306	NY Giants	2	11	1	226	362

AFC PLAYOFFS: Raiders 33, Pittsburgh 14; Miami 34, Cincinnati 16

AFC CHAMPIONSHIP: Miami 27, Raiders 10

NFC PLAYOFFS: Minnesota 27, Washington 20; Dallas 27, Los Angeles 16

NFC CHAMPIONSHIP: Minnesota 27, Dallas 10 SUPER BOWL VIII: Miami 24, Minnesota 7

1974

			ONFEREN Division			N		AL CON		ICE	
Team	W	L	Т	Pts	Opp	Team	W	L	Т	Pts	Opp
Raiders	12	2	0	355	228	Los Angeles	10	4	0	263	181
Denver	7	6	1	302	294	San Francisco	6	8	0	226	236
Kansas City	5	9	0	233	293	New Orleans	5	9	0	166	263
San Diego	5	9	0	212	285	Atlanta	3	11	0	111	271
	(Central	Division				Cent	ral Divis	ion		
Pittsburgh	10	3	1	305	189	Minnesota	10	4	0	310	195
Cincinnati	7	7	0	283	259	Detroit	7	7	0	256	270
Houston	7	7	0	236	282	Green Bay	6	8	0	210	206
Cleveland	4	10	0	251	344	Chicago	4	10	0	152	279
	E	Eastern	Division				East	ern Divis	sion		
Miami	11	3	0	327	216	St. Louis	10	4	0	285	218
Buffalo	9	5	0	264	244	Washington	10	4	0	320	196
New England	7	7	0	348	289	Dallas	8	6	0	297	235
NY Jets	7	7	0	279	300	Philadelphia	7	7	0	242	217
Baltimore	2	12	0	190	329	NY Giants	2	12	0	195	299

AFC PLAYOFFS: Raiders 28, Miami 26; Pittsburgh 32, Buffalo 14

AFC CHAMPIONSHIP: Pittsburgh 24, Raiders 13

NFC PLAYOFFS: Minnesota 30, St Louis 14; Los Angeles 19, Washington 10

NFC CHAMPIONSHIP: Minnesota 14, Los Angeles 10

SUPER BOWL IX: Pittsburgh 16, Minnesota 6

	AMERIC	CAN CO	NFEREN	CE		NA	TIONAL	L CONFI	EREN	CE		
	W	estern D	ivision				Weste	ern Divis	sion			
Team	W	L	Т	Pts	Орр	Team	W	L	Т	Pts	Opp	
Raiders	11	3	0	375	255	Los Angeles	12	2	0	312	135	
Denver	6	8	0	254	307	San Francisco	5	9	0	255	286	
Kansas City	5	9	0	282	341	Atlanta	4	10	0	240	289	
San Diego	2	12	0	189	345	New Orleans	2	12	0	165	360	
	Ce	entral Di	vision			Central Division						
Pittsburgh	12	2	0	373	162	Minnesota	12	2	0	377	180	
Cincinnati	11	3	0	340	246	Detroit	7	7	0	245	262	
Houston	10	4	0	293	226	Chicago	4	10	0	191	379	
Cleveland	3	11	0	218	372	Green Bay	4	10	0	226	285	
	Ea	stern Di	vision				Easte	ern Divis	ion			
Baltimore	10	4	0	395	269	St. Louis	11	3	0	356	276	
Miami	10	4	0	357	222	Dallas	10	4	0	350	268	
Buffalo	8	6	0	420	355	Washington	8	6	0	325	276	
New England	3	11	0	258	358	NY Giants	5	9	0	216	306	
NY Jets	3	11	0	258	433	Philadelphia	4	10	0	225	302	

AFC PLAYOFFS: Raiders 31, Cincinnati 28; Pittsburgh 28, Baltimore 10

AFC CHAMPIONSHIP: Pittsburgh 16, Raiders 10

NFC PLAYOFFS: Dallas 17, Minnesota 14; Los Angeles 35, St. Louis 23

NFCCHAMPIONSHIP: Dallas 37, Los Angeles 7 SUPER BOWL X: Pittsburgh 21, Dallas 17

1976

	AMERI W		NA		L CONFI		CE				
Team	W	L	Т	Pts	Орр	Team	w	L	Т	Pts	Орр
Raiders	13	1	0	350	237	Los Angeles	10	3	1	351	190
Denver	9	5	0	315	206	San Francisco	8	6	0	270	190
San Diego	6	8	0	248	285	Atlanta	4	10	0	172	312
Kansas City	5	9	0	290	376	New Orleans	4	10	0	253	346
Tampa Bay	0	14	0	125	412	Seattle	2	12	0	229	429
	С	entral D	Division			Cent	ral Divis	ion			
Pittsburgh	10	4	0	342	138	Minnesota	11	2	1	305	176
Cincinnati	10	4	0	335	210	Chicago	7	7	0	253	216
Cleveland	9	5	0	267	287	Detroit	6	8	0	262	220
Houston	5	9	0	222	273	Green Bay	5	9	0	218	299
	E	astern [Division				Easte	ern Divis	ion		
Baltimore	11	3	0	417	246	Dallas	11	3	0	296	194
New England	11	3	0	376	236	Washington	10	4	0	291	217
Miami	6	8	0	263	264	St. Louis	10	4	0	309	267
NY Jets	3	11	0	169	383	Philadelphia	4	10	0	165	286
Buffalo	2	12	0	245	363	NY Giants	3	11	0	170	250

AFC PLAYOFFS: Raiders 24, New England 21; Pittsburgh 40, Baltimore 14

AFC CHAMPIONSHIP: Raiders 24, Pittsburgh 7

NFC PLAYOFFS: Minnesota 35, Washington 20; LA Rams 14, Dallas 12

NFC CHAMPIONSHIP: Minnesota 24, LA Rams 13

SUPER BOWL XI: Raiders 32, Minnesota 14

	AMERI V		N/		L CONF tern Divi		CE					
Team	W	L	Т	Pts	Opp	Team	W	L	Т	Pts	Орр	
Denver	12	2	0	274	148	Los Angeles	10	4	0	302	146	
Raiders	11	3	0	351	230	Atlanta	7	7	0	179	129	
San Diego	7	7	0	222	205	San Francisco	5	9	0	220	260	
Seattle	5	9	0	282	373	New Orleans	3	11	0	232	336	
Kansas City	2	12	0	225	349							
	(Central I	Division				Central Division					
Pittsburgh	9	5	0	283	243	Minnesota	9	5	0	231	227	
Houston	8	6	0	299	230	Chicago	9	5	0	255	253	
Cincinnati	8	6	0	238	235	Detroit	6	8	0	183	252	
Cleveland	6	8	0	269	267	Green Bay	4	10	0	134	219	
						Tampa Bay	2	12	0	103	223	
		Eastern	Division				Ea	stern D	ivision			
Baltimore	10	4	0	295	221	Dallas	12	2	0	345	212	
Miami	10	4	0	313	197	Washington	9	5	0	196	189	
New England	9	5	0	278	217	St. Louis	7	7	0	272	287	
NY Jets	3	11	0	191	300	Philadelphia	5	9	0	220	207	
Buffalo	3	11	0	160	313	NY Giants	5	9	0	181	265	

AFC PLAYOFFS: Raiders 37, Baltimore 31; Denver 34, Pittsburgh 21

AFC CHAMPIONSHIP: Denver 20, Raiders 17

NFC PLAYOFFS: Dallas 37, Chicago 7; Minnesota 14, Los Angeles 7

NFC CHAMPIONSHIP: Dallas 23, Minnesota 6

SUPER BOWL XII: Dallas 27, Denver 10

1978

	AMERI V		NA.		L CONF		CE				
Team	W	L	Т	Pts	Opp	Team	W	L	Т	Pts	Орр
Denver	10	6	0	282	198	Los Angeles	12	4	0	316	245
Raiders	9	7	0	311	283	Atlanta*	9	7	0	240	290
Seattle	9	7	0	345	358	New Orleans	7	9	0	281	298
San Diego	9	7	0	355	309	San Francisco	2	14	0	219	350
Kansas City	4	12	0	243	327						
	(Central D	Division			Central Division					
Pittsburgh	14	2	0	356	195	Minnesota	8	7	1	294	306
Houston*	10	6	0	283	298	Green Bay	8	7	1	249	269
Cleveland	8	8	0	334	356	Detroit	7	9	0	290	300
Cincinnati	4	12	0	252	284	Chicago	7	9	0	253	274
						Tampa Bay	5	11	0	241	259
	E	astern D	ivision				Ea	stern Di	ivisior	1	
New England	11	5	0	358	286	Dallas	12	4	0	384	208
Miami*	11	5	0	372	254	Philadelphia*	9	7	0	270	250
NY Jets	8	8	0	359	364	Washington	8	8	0	273	283
Buffalo	5	11	0	302	354	St. Louis	6	10	0	248	296
Baltimore	5	11	0	239	421	NY Giants	6	10	0	264	298

AFC WILD CARD PLAYOFF: Houston 17, Miami 9

AFC PLAYOFFS: Pittsburgh 33, Denver 10; Houston 31, New England 14

AFC CHAMPIONSHIP: Pittsburgh 34, Houston 5

NFC WILD CARD PLAYOFF: Atlanta 14, Philadelphia 13

NFC PLAYOFFS: Dallas 27, Atlanta 20; Los Angeles 34, Minnesota 10

NFC CHAMPIONSHIP: Dallas 28, Los Angeles 0 SUPER BOWL XIII: Pittsburgh 35, Dallas 31

	AMERI W		NA		CONF		CE					
Team	W	L	Т	Pts	Opp	Team	W	L	Т	Pts	Opp	
San Diego	12	4	0	411	246	Los Angeles	9	7	0	323	309	
Denver*	10	6	0	289	262	New Orleans	8	8	0	370	360	
Seattle	9	7	0	378	372	Atlanta	6	10	0	300	388	
Raiders	9	7	0	365	337	San Francisco	2	14	0	308	416	
Kansas City	7	9	0	238	262							
	Ce	entral Di	vision			Central Division						
Pittsburgh	12	4	0	416	262	Tampa Bay	10	6	0	273	237	
Houston*	11	5	0	362	331	Chicago*	10	6	0	306	249	
Cleveland	9	7	0	359	352	Minnesota	7	9	0	259	337	
Cincinnati	4	12	0	337	421	Green Bay	5	11	0	246	316	
						Detroit	2	14	0	219	365	
	Ea	stern Di	vision				E	astern [Divisio	า		
Mlami	10	6	0	341	257	Dallas	11	5	0	371	313	
New England	9	7	0	411	326	Philadelphia*	11	5	0	339	282	
NY Jets	8	8	0	337	383	Washington	10	6	0	348	295	
Buffalo	7	9	0	268	279	NY Giants	6	10	0	237	323	
Baltimore	5	11	0	271	351	St. Louis	5	11	0	307	358	
AEC WILD CADE	א א א	C. Harrat	10 D	7								

AFC WILD CARD PLAYOFF: Houston 13, Denver 7

AFC PLAYOFFS: Houston 17, San Diego 14; Pittsburgh 34, Miami 14

AFC CHAMPIONSHIP: Pittsburgh 27, Houston 13

NFC WILD CARD PLAYOFF: Philadelphia 27, Chicago 17

NFC PLAYOFFS: Tampa Bay 24, Philadelphia 17; L.A. Rams 21, Dallas 19

NFC CHAMPIONSHIP: Los Angeles 9, Tampa Bay 0 SUPER BOWL XIV: Pittsburgh 31, L.A. Rams 19

1980

	AMERI	CAN CO	NFEREN	ICE		NATIONAL CONFERENCE					
	W	estern D	ivision				West	ern Divi	sion		
Team	W	L	Т	Pts	Орр	Team	W	L	Т	Pts	Орр
San Diego	11	5	0	418	327	Atlanta	12	4	0	305	272
Raiders*	11	5	0	364	306	Los Angeles*	11	5	0	424	289
Kansas City	8	8	0	319	336	San Francisco	6	10	0	320	415
Denver	8	8	0	310	323	New Orleans	1	15	0	291	487
Seattle	4	12	0	291	408						
	Ce	entral Div	/ision			Central Division					
Cleveland	11	5	0	357	310	Minnesota	9	7	0	317	308
Houston*	11	5	0	295	251	Detroit	9	7	0	334	272
Pittsburgh	9	7	0	352	313	Chicago	7	9	0	304	264
Cincinnati	6	10	0	244	312	Tampa Bay	5	10	1	271	341
						Green Bay	5	10	1	231	371
	Ea	stern Di	vision				Ea	stern D	ivision	1	
Buffalo	11	5	0	320	260	Philadelphia	12	4	0	384	222
New England	10	6	0	441	325	Dallas*	12	4	0	454	311
Miami	8	8	0	266	305	Washington	6	10	0	261	293
Baltimore	7	9	0	355	387	St. Louis	5	11	0	299	350
NY Jets	4	12	0	302	395	NY Giants	4	12	0	249	425

AFC WILD CARD PLAYOFF: Raiders 27, Houston 7

AFC PLAYOFFS: Raiders 14, Cleveland 12; San Diego 20, Buffalo 14

AFC CHAMPIONSHIP: Raiders 34, San Diego 27

NFC WILD CARD PLAYOFF: Dallas 34, LA Rams 13

NFC PLAYOFFS: Philadelphia 31, Minnesota 16; Dallas 30, Atlanta 27

NFC CHAMPIONSHIP: Philadelphia 20, Dallas 7 SUPER BOWL XV: **Raiders 27, Philadelphia 10**

	AMER	ICAN C	ONFERE	ENCE		NA	ATIONA	L CONF	EREN	CE	
	W	estern l	Division				Wes	tern Div	ision		
Team	W	L	Т	Pts	Орр	Team	W	L	Т	Pts	Opp
San Diego	10	6	0	478	390	San Francisco	13	3	0	357	250
Denver	10	6	0	321	289	Atlanta	7	9	0	426	355
Kansas City	9	7	0	343	290	Los Angeles	6	10	0	303	351
Raiders	7	9	0	273	343	New Orleans	4	12	0	207	378
Seattle	6	10	0	322	388						
	С	entral D	ivision				Cen	tral Divi	sion		
Cincinnati	12	4	0	421	304	Tampa Bay	9	7	0	315	268
Pittsburgh	8	8	0	356	297	Detroit	8	8	0	397	322
Houston	7	9	0	281	355	Green Bay	8	8	0	324	361
Cleveland	5	11	0	276	375	Minnesota	7	9	0	325	369
Chicago	6	10	0	253	324						
	E	astern D	ivision				Eas	stern Div	/ision		
Miami	11	4	1	345	275	Dallas	12	4	0	367	277
NY Jets*	10	5	1	355	287	Philadelphia*	10	6	0	368	221
Buffalo*	10	6	0	311	276	NY Giants*	9	7	0	295	257
Baltimore	2	14	0	259	533	Washington	8	8	0	347	349
New England	2	14	0	322	370	St. Louis	7	9	0	315	408
AFC WILD CARE	DI AVOE	T. D. #	- 01 NIV								

AFC WILD CARD PLAYOFF: Buffalo 31, NY Jets 27

AFC PLAYOFFS: San Diego 41, Miami 38 (OT); Cincinnati 28, Buffalo 21

AFC CHAMPIONSHIP: Cincinnati 27, San Diego 7

NFC PLAYOFFS: San Francisco 38, NY Giants 24; Dallas 38, Tampa Bay 0

NFC WILD CARD PLAYOFF: NY Giants 27, Philadelphia 21 NFC CHAMPIONSHIP: San Francisco 28, Dallas 27 SUPER BOWL XVI: San Francisco 26, Cincinnati 21

1982

						_						
		ICAN Co				NATIONAL CONFERENCE Western Division						
Team	w	L	T	Pts	000	Team	w		т	Pts	Орр	
		_	-		Орр			-	-			
Raiders	8	1	0	260	200	Atlanta	5	4	0	183	199	
San Diego*	6	3	0	288	221	New Orleans	4	5	0	129	160	
Seattle	4	5	0	127	147	San Francisco	3	6	0	209	206	
Kansas City	3	6	0	176	184	LA Rams	2	7	0	200	250	
Denver	2	7	0	148	226							
	Ce	entral Di	ivision				Cer	ntral Div	ision			
Cincinnati	7	2	0	232	177	Green Bay	5	3	1	226	169	
Pittsburgh*	6	3	0	204	146	Tampa Bay*	5	4	0	158	178	
Cleveland*	4	5	0	140	182	Minnesota*	5	4	0	187	198	
Houston	1	8	0	136	245	Detroit*	4	5	0	181	176	
Chicago	3	6	0	141	174							
	E	astern D	Division				Eas	stern Di	vision			
Miami	7	2	0	198	131	Washington	8	1	0	190	128	
NY Jets*	6	3	0	245	166	Dallas*	6	3	0	226	145	
New England*	5	4	0	143	157	St. Louis*	5	4	0	135	170	
Buffalo	4	5	0	150	154	NY Giants	4	5	0	164	160	
Baltimore	0	8	1	113	236	Philadelphia	3	6	0	191	195	

AFC 1ST ROUND PLAYOFFS: Raiders 27, Cleveland 10; Miami 26, New England 13; San Diego 31, Pittsburgh 28; NY Jets 44, Cincinnati 17

AFC 2ND ROUND PLAYOFFS: NY Jets 17, Raiders 14; Miami 34, San Diego 13

AFC CHAMPIONSHIP: Miami 14, NY Jets 0

NFC 1ST ROUND PLAYOFFS: Washington 31, Detroit 7; Green Bay 41, St. Louis 16; Dallas 30, Tampa Bay 17; Minnesota 30, Atlanta 24

NFC 2ND ROUND PLAYOFFS: Dallas 37, Green Bay 26; Washington 21, Minnesota 7

NFC CHAMPIONSHIP: Washington 31, Dallas 17 SUPER BOWL XVII: Washington 27, Miami 17

	Raiders 12 4 0 442 338							AL CONI		ICE			
Team	W	L	Т	Pts	Орр	Team	W	L	Т	Pts	Opp		
Raiders	12	4	0	442	338	San Francisco	10	6	0	432	293		
Seattle*	9	7	0	403	397	LA Rams*	9	7	0	361	344		
Denver*	9	7	0	302	327	New Orleans	8	8	0	319	337		
Kansas City	6	10	0	386	367	Atlanta	7	9	0	370	389		
San Diego	6	10	0	358	462								
	C	entral D	ivision			Central Division							
Pittsburgh	10	6	0	355	303	Detroit	9	7	0	347	286		
Cleveland	9	7	0	356	342	Chicago	8	8	0	311	301		
Cincinnati	7	9	0	346	302	Green Bay	8	8	0	429	439		
Houston	2	14	0	288	460	Minnesota	8	8	0	316	348		
Tampa Bay	2	14	0	241	380								
	E	astern [Division				Eas	stern Di	vision				
Miami	12	4	0	389	250	Washington	14	2	0	541	332		
Buffalo	8	8	0	283	351	Dallas*	12	4	0	479	360		
New England	8	8	0	274	289	St. Louis	8	7	1	374	428		
Baltimore	7	9	0	264	354	Philadelphia	5	11	0	233	322		
NY Jets	7	9	0	313	331	NY Giants	3	12	1	267	347		
A E O VAUL D O A DE	DI 41/05	T. O HI	- 04 D-										

AFC WILD CARD PLAYOFF: Seattle 31, Denver 7

AFC PLAYOFFS: Seattle 27, Miami 20; Raiders 38, Pittsburgh 10

AFC CHAMPIONSHIP: Raiders 30, Seattle 14

NFC WILD CARD PLAYOFF: LA Rams 24, Dallas 17

NFC PLAYOFFS: Washington 51, LA Rams 7; San Francisco 24, Detroit 23

NFC CHAMPIONSHIP: Washington 24, San Francisco 21

SUPER BOWL XVIII: Raiders 38, Washington 9

1984

						-					
		CAN CO				NATIONAL CONFERENCE					
	V	/estern l	Division				W	estern D	ivision	1	
Team	W	L	Т	Pts	Орр	Team	W	L	Т	Pts	Opp
Denver	13	3	0	353	241	San Francisco	15	1	0	475	227
Seattle*	12	4	0	418	282	LA Rams*	10	6	0	346	316
Raiders*	11	5	0	368	278	New Orleans	7	9	0	298	361
Kansas City	8	8	0	314	324	Atlanta	4	12	0	281	382
San Diego	7	9	0	394	413						
	C	entral Di	vision				Ce	entral Di	vision		
Pittsburgh	9	7	0	.387	310	Chicago	10	6	0	325	248
Cincinnati	8	8	0	339	339	Green Bay	8	8	0	390	309
Cleveland	5	11	0	250	297	Tampa Bay	6	10	0	335	380
Houston	3	13	0	240	437	Detroit	4	11	1	283	408
						Minnesota	3	13	0	276	484
	Ea	astern D	ivision				Ea	stern D	ivision		
Miami	14	2	0	513	298	Washington	11	5	0	426	310
New England	9	7	0	362	352	NY Giants*	9	7	0	299	301
NY Jets	7	9	0	332	364	St. Louis	9	7	0	423	345
Indianapolis	4	12	0	239	414	Dallas	9	7	0	308	308
Buffalo	2	14	0	250	454	Philadelphia	6	9	1	278	320

AFC WILD CARD PLAYOFF: Seattle 13, Raiders 7

AFC PLAYOFFS: Miami 31, Seattle 10; Pittsburgh 24, Denver 17

AFC CHAMPIONSHIP: Miami 45, Pittsburgh 28

NFC WILD CARD PLAYOFF: NY Giants 16, LA Rams 13

NFC PLAYOFFS: San Francisco 21, NY Giants 10; Chicago 23, Washington 19

NFC CHAMPIONSHIP: San Francisco 23; Chicago 0

SUPER BOWL XIX: San Francisco 38, Miami 16

	AMERI		N	IATION	AL CON	IFERE	NCE				
	W	estern l	Division				W	estern D	ivision	1	
Team	W	L	T	Pts	Opp	Team	w	L	Т	Pts	Opp
Raiders	12	4	0	354	308	LA Rams	11	5	0	340	277
Denver	11	5	0	380	329	San Francisco*	10	6	0	411	263
Seattle	8	8	0	349	303	New Orleans	5	11	0	294	401
San Diego	8	8	0	467	435	Atlanta	4	12	0	282	452
Kansas City	6	10	0	317	360						
	Ce	entral Di	vision			Central Division					
Cleveland	8	8	0	287	294	Chicago	15	1	0	456	198
Cincinnati	7	9	0	441	437	Green Bay	8	8	0	337	355
Pittsburgh	7	9	0	379	355	Minnesota	7	9	0	346	359
Houston	5	11	0	284	412	Detroit	7	9	0	307	366
						Tampa Bay	2	14	0	294	443
	Ea	stern D	ivision				Ea	stern Di	vision		
Miami	12	4	0	428	320	Dallas	10	6	0	357	333
NY Jets*	11	5	0	393	264	NY Giants*	10	6	0	399	283
New England*	11	5	0	362	290	Washington	10	6	0	297	312
Indianapolis	5	11	0	320	386	Philadelphia	7	9	0	286	310
Buffalo	2	14	0	200	381	St. Louis	5	11	0	278	414

AFC WILD CARD PLAYOFF: New England 26, NY Jets 14

AFC PLAYOFFS: Miami 24, Cleveland 21; New England 27, Raiders 20

AFC CHAMPIONSHIP: New England 31, Miami 14

NFC WILD CARD PLAYOFF: NY Giants 17, San Francisco 3

NFC PLAYOFFS: Chicago 21, NY Giants 0; LA Rams 20, Dallas 0

NFC CHAMPIONSHIP: Chicago 24, LA Rams 0 SUPER BOWL XX: Chicago 46, New England 10

1986

	Denver 11 5 0 378 327 Kansas City* 10 6 0 358 326					N		AL CON			
Team	W	L	Т	Pts	Орр	Team	W	L	Т	Pts	Opp
Denver	11	5	0	378	327	San Francisco	10	5	1	374	247
Kansas City*	10	6	0	358	326	LA Rams*	10	6	0	309	267
Seattle	10	6	0	366	293	Atlanta	7	8	1	280	280
Raiders	8	8	0	323	346	New Orleans	7	9	0	288	287
San Diego	4	12	0	335	396						
	C	entral Di	vision				Ce	ntral Div	vision		
Cleveland	12	4	0	391	310	Chicago	14	2	0	352	187
Cincinnati	10	6	0	409	394	Minnesota	9	7	0	398	273
Pittsburgh	6	10	0	307	336	Detroit	5	11	0	277	326
Houston	5	11	0	274	329	Green Bay	4	12	0	254	418
						Tampa Bay	2	14	0	239	473
	Ea	astern Di	ivision				Eas	stern Di	vision		
New England	11	5	0	412	307	NY Giants	14	2	0	371	236
NY Jets*	10	6	0	364	386	Washington*	12	4	0	368	296
Miami	8	8	0	430	405	Dallas	7	9	0	346	337
Buffalo	4	12	0	287	348	Philadelphia	5	10	1	256	312
Indianapolis	3	13	0	229	400	St. Louis	4	11	1	218	351

AFC WILD CARD PLAYOFF: NY Jets 35, Kansas City 15

AFC PLAYOFFS: Cleveland 23, NY Jets 20: Denver 22, New England 17

AFC CHAMPIONSHIP: Denver 23, Cleveland 10

NFC WILD CARD PLAYOFFS: Washington 19 , LA Rams 7

NFC PLAYOFFS: Washington 27, Chicago 13; NY Giants 49, San Francisco 3

NFC CHAMPIONSHIP: NY Giants 17, Washington 0

SUPER BOWL XXI: NY Giants 39, Denver 20

						N	NOITA	AL CON	FERE	NCE	
	W	estern [Division				We	estern D	ivision	ı	
Team	W	L	Т	Pts	Орр	Team	W	L	Т	Pts	Opp
Denver	10	4	1	379	288	San Francisco	13	2	0	459	253
Seattle*	9	6	0	371	314	New Orleans*	12	3	0	422	283
San Diego	8	7	0	253	317	LA Rams	6	9	0	317	361
Raiders	5	10	0	301	289	Atlanta	3	12	0	205	436
Kansas City	4	11	0	273	388						
	Ce	entral Di	vision				Ce	ntral Div	/ision		
Cleveland	10	5	0	390	239	Chicago	11	4	0	356	282
Houston*	9	6	0	345	349	Minnesota*	8	7	0	336	335
Pittsburgh	8	7	0	285	299	Green Bay	5	9	1	255	300
Cincinnati	4	11	0	285	370	Tampa Bay	4	11	0	286	360
Detroit	4	11	0	269	384						
	Ea	stern D	ivision				Ea	stern Di	vision		
Indianapolis	9	6	0	300	238	Washington	11	4	0	379	285
New England	8	7	0	320	293	Dallas	7	8	0	340	348
Miami	8	7	0	362	335	St. Louis	7	8	0	362	368
Buffalo	7	8	0	270	305	Philadelphia	7	8	0	337	380
NY Jets	6	9	0	334	360	NY Giants	6	9	0	280	312
	· · · ·										

AFC WILD CARD PLAYOFF: Houston 23, Seattle 20

AFC PLAYOFFS: Cleveland 38, Indianapolis 21; Denver 34, Houston 10

AFC CHAMPIONSHIP: Denver 38, Cleveland 33

NFC WILD CARD PLAYOFF: Minnesota 44, New Orleans 10

NFC PLAYOFFS: Minnesota 36, San Francisco 24; Washington 21, Chicago 17

NFC CHAMPIONSHIP: Washington 17, Minnesota 10 SUPER BOWL XXII: Washington 42, Denver 10

1988

	N	NATIONAL CONFERENCE Western Division									
	V	Vestern	Division				W	estern D	ivision		
Team	W	L	Т	Pts	Opp	Team	W	L	Т	Pts	Opp
Seattle	9	7	0	339	329	San Francisco	10	6	0	369	294
Denver	8	8	0	327	352	LA Rams*	10	6	0	407	293
Raiders	7	9	0	335	369	New Orleans	10	6	0	312	283
San Diego	6	10	0	231	332	Atlanta	5	11	0	244	315
Kansas City	4	11	1	254	320						
	С	entral D	ivision			Ce	entral Div	vision			
Cincinnati	12	4	0	448	329	Chicago	12	4	0	312	215
Cleveland*	10	6	0	304	288	Minnesota*	11	5	0	406	233
Houston*	10	6	0	424	365	Tampa Bay	5	11	0	261	350
Pittsburgh	5	11	0	336	421	Detroit	4	12	0	220	313
						Green Bay	4	12	0	240	315
	E	astern D	ivision				Ea	stern Di	vision		
Buffalo*	12	4	0	329	237	Philadelphia	10	6	0	379	319
Indianapolis	9	7	0	354	315	NY Giants	10	6	0	359	304
New England	9	7	0	250	284	Washington	7	9	0	345	387
NY Jets	8	7	1	372	354	Phoenix	7	9	0	344	398
Miami	6	10	0	319	380	Dallas	3	13	0	265	381

AFC WILD CARD PLAYOFF: Houston 24, Cleveland 23

AFC PLAYOFFS: Cincinnati 21, Seattle 13; Buffalo 17, Houston 10

AFC CHAMPIONSHIP: Cincinnati 21, Buffalo 10

NFC WILD CARD PLAYOFF: Minnesota 28, LA Rams 17

NFC PLAYOFFS: Chicago 20, Philadelphia 12; San Francisco 34, Minnesota 9

NFC CHAMPIONSHIP: San Francisco 28, Chicago 3 SUPER BOWL XXIII: San Francisco 20, Cincinnati 16

Denver 11 5 0 362 22						N	NOITA	IAL CON	IFERE	NCE	
	W	estern [Division	1			W	estern D	ivisior	1	
Team	W	L	T	Pts	Opp	Team	W	L	Т	Pts	Opp
Denver	11	5	0	362	226	San Francisco	14	2	0	442	253
Kansas City	8	7	1	318	286	LA Rams*	11	5	0	426	344
Raiders	8	8	0	315	286	New Orleans	9	7	0	386	301
Seattle	7	9	0	241	327	Atlanta	3	13	0	279	437
San Diego	6	10	0	266	290						
Central Division Central Division								vision			
Cleveland	9	6	1	334	254	Minnesota	10	6	0	351	275
Houston*	9	7	0	365	412	Green Bay	10	6	0	362	356
Pittsburgh*	9	7	0	265	326	Detroit	7	9	0	312	364
Cincinnati	8	8	0	404	285	Chicago	6	10	0	358	377
						Tampa Bay	5	11	0	320	419
	Ea	stern Di	ivision				Ea	stern D	ivision		
Buffalo	9	7	0	409	317	NY Giants	12	4	0	348	252
Indianapolis	8	8	0	298	301	Philadelphia*	11	5	0	342	274
Miami	8	8	0	331	379	Washington	10	6	0	386	308
New England	5	11	0	297	391	Phoenix	5	11	0	258	377
NY Jets	4	12	0	253	411	Dallas	1	15	0	204	393
AFC WILD CARD	PI AYOF	F· Pittshi	urah 26	Housto	n 23 (OT)						

AFC WILD CARD PLAYOFF: Pittsburgh 26, Houston 23 (OT)

AFC PLAYOFFS: Cleveland 34, Buffalo 30; Denver 24, Pittsburgh 23

AFC CHAMPIONSHIP: Denver 37, Cleveland 21

NFC WILD CARD PLAYOFF: L.A. Rams 21, Philadelphia 7

NFC PLAYOFFS: LA Rams 19, NY Giants 13; San Francisco 41, Minnesota 13

NFC CHAMPIONSHIP: San Francisco 30, LA Rams 3 SUPER BOWL XXIV: San Francisco 55, Denver 10

1990

	Raiders 12 4 0 337 268					1		AL CON			
Team	W	L	Т	Pts	Opp	Team	W	L	Т	Pts	Opp
Raiders	12	4	0	337	268	San Francisco	14	2	0	353	239
Kansas City*	11	5	0	369	257	New Orleans*	8	8	0	274	275
Seattle	9	7	0	306	286	LA Rams	5	11	0	345	412
San Diego	6	10	0	315	281	Atlanta	5	11	0	348	365
Denver	5	11	0	331	374						
	C	entral Di	vision				Ce	entral Di	vision		
Cincinnati	9	7	0	360	352	Chicago	11	5	0	348	280
Houston*	9	7	0	405	307	Tampa Bay	6	10	0	264	367
Pittsburgh	9	7	0	292	240	Detroit	6	10	0	373	413
Cleveland	3	13	0	228	462	Green Bay	6	10	0	271	347
						Minnesota	6	10	0	351	326
	Ea	astern D	ivision				Ea	stern D	ivision		
Buffalo	13	3	0	428	263	NY Giants	13	3	0	335	211
Miami*	12	4	0	336	242	Philadelphia*	10	6	0	396	299
Indianapolis	7	9	0	281	353	Washington*	10	6	0	381	301
NY Jets	6	10	0	295	345	Dallas	7	9	0	244	308
New England	1	15	0	181	446	Phoenix	5	11	0	268	396

AFC WILD CARD PLAYOFFS: Miami 17, Kansas City 16; Cincinnati 41, Houston 14

AFC PLAYOFFS: Buffalo 44, Miami 34; Raiders 20, Cincinnati 10

AFC CHAMPIONSHIP: Buffalo 51, Raiders 3

NFC WILD CARD PLAYOFFS: Washington 20, Philadelphia 6; Chicago 16, New Orleans 6

NFC PLAYOFFS: San Francisco 28, Washington 10; NY Giants 31, Chicago 3

NFC CHAMPIONSHIP: NY Giants 15, San Francisco 13

SUPER BOWL XXV: NY Giants 20, Buffalo 19

	AMERI	CAN CO	NFERE	NCE			IOITAN	VAL CO	NFERE	NCE	
	W	/estern [Division				W	estern D	ivisior	1	
Team	W	L	Т	Pts	Орр	Team	W	L	Т	Pts	Opp
Denver	12	4	0	304	235	New Orleans	12	4	0	339	295
Kansas City*	10	6	0	322	252	Atlanta*	10	6	0	361	338
Raiders*	9	7	0	298	297	San Francisco	10	6	0	393	239
Seattle	7	9	0	276	261	LA Rams	3	13	0	234	390
San Diego	4	12	0	274	342						
	Ce	entral Di	vision			Ce	entral Di	vision			
Houston	11	5	0	386	251	Detroit	12	4	0	339	295
Pittsburgh	7	9	0	292	344	Chicago*	11	5	0	299	269
Cleveland	6	10	0	293	298	Minnesota	8	8	0	301	306
Cincinnati	3	13	0	.263	435	Green Bay	4	12	0	273	313
						Tampa Bay	3	13	0	199	365
	Ea	stern Di	ivision				Ea	stern Di	vision		
Buffalo	13	3	0	458	318	Washington	14	2	0	485	244
NY Jets*	8	8	0	314	293	Dallas*	11	5	0	342	310
Miami	8	8	0	343	349	Philadelphia	10	6	0	285	244
New England	6	10	0	211	305	NY Giants	8	8	0	281	297
Indianapolis	1	15	0	143	381	Phoenix	4	12	0	196	344
AFC WILD CADD	DI AVOE	TC. Van	014	. 40 Da	dana C. Ha.	sten 17 NV lete 10					

AFC WILD CARD PLAYOFFS: Kansas City 10, Raiders 6; Houston 17, NY Jets 10

AFC PLAYOFFS: Denver 26, Houston 24; Buffalo 37, Kansas 14

AFC CHAMPIONSHIP: Buffalo 10, Denver 7

NFC WILD CARD PLAYOFFS: Atlanta 27, New Orleans 20; Dallas 17, Chicago 13

NFC PLAYOFFS: Washington 24, Atlanta 7; Detroit 38, Dallas 6

NFC CHAMPIONSHIP: Washington 31, Detroit 10 SUPER BOWL XXVI: Washington 37, Buffalo 24

1992

						_					
			ONFERE		NATIONAL CONFERENCE Western Division						
	V	estern	Division				VV	estern L	ivision	l	
Team	W	L	Т	Pts	Opp	Team	W	L	Т	Pts	Орр
San Diego	11	5	0	335	241	San Francisco	14	2	0	431	236
Kansas City*	10	6	0	348	282	New Orleans*	12	4	0	330	202
Denver	8	8	0	262	329	Atlanta	6	10	0	327	414
Raiders	7	9	0	249	281	LA Rams	6	10	0	313	383
Seattle	2	14	0	140	312						
	C	entral [Division				Ce	entral Di	vision		
Pittsburgh	11	5	0	299	225	Minnesota	11	5	0	374	249
Houston*	10	6	0	352	258	Green Bay	9	7	0	276	296
Cleveland	7	9	0	272	275	Detroit	5	11	0	267	365
Cincinnati	5	11	0	274	364	Chicago	5	11	0	295	361
						Tampa Bay	5	11	0	273	332
	Ea	stern	Division				Ea	stern D	ivision		
Miami	11	5	0	340	281	Dallas	13	3	0	409	243
Buffalo*	11	5	0	381	283	Philadelphia*	11	5	0	354	245
Indianapolis	9	7	0	216	302	Washington*	9	7	0	300	255
NY Jets	4	12	0	220	315	NY Giants	6	10	0	306	367
New England	2	14	0	205	363	Phoenix	4	12	0	243	332
. =											

AFC WILD CARD PLAYOFFS: San Diego 17, Kansas City 0; Buffalo 41, Houston 38 (OT)

AFC PLAYOFFS: Buffalo 24, Pittsburgh 3; Miami 31, San Diego 0

AFC CHAMPIONSHIP: Buffalo 29, Miami 10

NFC WILD CARD PLAYOFFS: Washington 24, Minnesota 7; Philadelphia 36, New Orleans 20

NFC PLAYOFFS: San Francisco 20, Washington 13; Dallas 34, Philadelphia 10.

NFC CHAMPIONSHIP: Dallas 30, San Francisco 20

SUPER BOWL XXVII: Dallas 52, Buffalo 17

	AMERIC	NFERE			IOITAN	VAL CO	NFERE	NCE			
	W	estern l	Division				W	estern D	ivision		
Team	W	L	Т	Pts	Орр	Team	W	L	т	Pts	Opp
Kansas City	11	5	0	328	291	San Francisco	10	6	0	473	295
Raiders*	10	6	0	306	326	New Orleans	8	8	0	317	343
Denver*	9	7	0	373	284	Atlanta	6	10	0	316	385
San Diego	8	8	0	322	290	LA Rams	5	11	0	221	367
Seattle	6	10	0	280	314						
	Ce	ntral Di	vision				Ce	entral Div	/ision		
Houston	12	4	0	368	238	Detroit	10	6	0	298	292
Pittsburgh*	9	7	0	308	281	Minnesota*	9	7	0	277	290
Cleveland	7	9	0	304	307	Green Bay*	9	7	0	340	282
Cincinnati	3	13	0	187	319	Chicago	7	9	0	234	230
						Tampa Bay	5	11	0	237	376
	Ea	stern D	ivision				Ea	stern Di	vision		
Buffalo	12	4	0	329	242	Dallas	12	4	0	376	229
Miami	9	7	0	349	351	NY Giants*	11	5	0	288	205
NY Jets	8	8	0	270	247	Philadelphia	8	8	0	293	315
New England	5	11	0	238	286	Phoenix	7	9	0	326	269
Indianapolis	4	12	0	189	378	Washington	4	12	0	230	345

AFC WILD CARD PLAYOFFS: Raiders 42, Denver 24; Kansas City 27, Pittsburgh 24 (OT)

AFC PLAYOFFS: Buffalo 29, Raiders 23; Kansas City 28, Houston 20

AFC CHAMPIONSHIP: Buffalo 30, Kansas City 13

NFC WILD CARD PLAYOFFS: Green Bay 28, Detroit 24; NY Giants 17, Minnesota 10

NFC PLAYOFFS: San Francisco 44, NY Giants 3; Dallas 27, Green Bay 17

NFC CHAMPIONSHIP: Dallas 38, San Francisco 21 SUPER BOWL XXVIII: Dallas 30, Buffalo 13

1994

	–						NATIONAL CONFERENCE Western Division					
Team	W	L	Т	Pts	Opp	Team	W	L	Т	Pts	Орр	
San Diego	11	5	0	381	306	San Francisco	13	3	0	505	296	
Kansas City*	9	7	0	319	298	New Orleans	7	9	0	348	407	
Raiders	9	7	0	303	327	Atlanta	7	9	0	317	385	
Denver	7	9	0	347	396	LA Rams	4	12	0	286	365	
Seattle	6	10	0	287	323							
	Ce	entral Di	vision			Central Division						
Pittsburgh	12	4	0	316	234	Minnesota	10	6	0	356	314	
Cleveland*	11	5	0	340	204	Green Bay*	9	7	0	382	287	
Cincinnati	3	13	0	276	406	Detroit*	9	7	0	357	342	
Houston	2	14	0	226	352	Chicago*	9	7	0	271	307	
						Tampa Bay	6	10	0	251	351	
	Ea	stern Di	vision				Ea	stern Di	vision			
Miami	10	6	0	389	327	Dallas	12	4	0	414	248	
New England*	10	6	0	351	312	NY Giants	9	7	0	279	305	
Indianapolis	8	8	0	307	320	Arizona	8	8	0	235	267	
Buffalo	7	9	0	340	356	Philadelphia	7	9	0	308	308	
NY Jets	6	10	0	264	320	Washington	3	13	0	320	412	

AFC WILD CARD PLAYOFFS: Miami 27, Kansas City, 17; Cleveland 20, New England 13

AFC PLAYOFFS: Pittsburgh 29, Cleveland 9; San Diego 22, Miami 21

AFC CHAMPIONSHIP: San Diego 17, Pittsburgh 13

NFC WILD CARD PLAYOFFS: Green Bay 16, Detroit 12; Chicago 35, Minnesota 18

NFC PLAYOFFS: San Francisco 44, Chicago 15; Dallas 35, Green Bay 9

NFC CHAMPIONSHIP: San Francisco 38, Dallas 28 SUPER BOWL XXIX: San Francisco 49, San Diego 26

NATIONAL CONFEDENCE

	AMERI	CAN CC	NEEKE			NATION	IAL CO	NEKE	NCE		
	٧	Vestern	Division				We	estern D	ivision	1	
Team	W	L	Т	Pts	Орр	Team	w	L	Т	Pts	Opp
Kansas City	13	3	0	358	241	San Francisco	11	5	0	457	258
San Diego*	9	7	0	321	323	Atlanta*	9	7	0	362	349
Raiders	8	8	0	348	332	New Orleans	7	9	0	319	348
Seattle	8	8	0	363	366	St. Louis	7	9	0	309	418
Denver	8	8	0	388	345	Carolina	7	9	0	289	325
	С	entral D	ivision				Ce	ntral Di	vision		
Pittsburgh	11	5	0	407	327	Green Bay	11	5	0	404	314
Cincinnati	7	9	0	349	374	Detroit*	10	6	0	436	336
Houston	7	9	0	348	324	Chicago	9	7	0	392	366
Cleveland	5	11	0	289	356	Minnesota	8	8	0	412	385
Jacksonville	4	12	0	275	404	Tampa Bay	7	9	0	238	335
	E	astern D	ivision				Ea	stern Di	vision		
Buffalo	10	6	0	350	335	Dallas	12	4	0	435	291
Indianapolis*	9	7	0	331	316	Philadelphia*	10	6	0	318	338
Miami*	9	7	0	398	332	Washington	6	10	0	326	359
New England	6	10	0	294	377	NY Giants	5	11	0	300	340
NY Jets	3	13	0	233	384	Arizona	4	12	0	275	422

AFC WILD CARD PLAYOFFS: Buffalo 37, Miami 22; Indianapolis 35, San Diego 20

AFC PLAYOFFS: Pittsburgh 40, Buffalo 21; Indianapolis 10, Kansas City 7

AMEDICAN CONFEDENCE

AFC CHAMPIONSHIP: Pittsburgh 20, Indianapolis 16

NFC WILD CARD PLAYOFFS: Philadelphia 58, Detroit 37; Green Bay 37, Atlanta 20

NFC PLAYOFFS: Green Bay 27, San Francisco 17; Dallas 30, Philadelphia 11

NFC CHAMPIONSHIP: Dallas 30, Green Bay 27 SUPER BOWL XXX: Dallas 27, Pittsburgh 17

1996

	AMERICAN CONFERENCE Western Division						NATIONAL CONFERENCE Western Division					
Team	W	L	Т	Pts	Орр	Team	W	L	T	Pts	Opp	
Denver	13	3	0	391	275	Carolina	12	4	0	367	218	
Kansas City	9	7	0	297	300	San Francisco*	12	4	0	398	257	
San Diego	8	8	0	310	376	St. Louis	6	10	0	303	409	
Raiders	7	9	0	340	293	Atlanta	3	13	0	309	461	
Seattle	7	9	0	317	376	New Orleans	3	13	0	229	339	
	C	entral Di	vision				Ce	entral Di	vision			
Pittsburgh	10	6	0	344	257	Green Bay	13	3	0	456	210	
Jacksonville*	9	7	0	325	335	Minnesota*	9	7	0	298	315	
Cincinnati	8	8	0	372	369	Chicago	7	9	0	283	305	
Houston	8	8	0	345	319	Tampa Bay	6	10	0	221	293	
Baltimore	4	10	0	371	441	Detroit	5	11	0	302	368	
	E	astern D	ivision				Ea	stern D	vision			
New England	11	5	0	418	313	Dallas	10	6	0	286	250	
Buffalo*	10	6	0	319	266	Philadelphia*	10	6	0	363	341	
Indianapolis*	9	7	0	317	334	Washington	9	7	0	364	312	
Miami	8	8	0	339	325	Arizona	7	9	0	300	397	
NY Jets	1					NY Giants	6	10	0	242	297	

AFC WILD CARD PLAYOFFS: Jacksonville 30, Buffalo 27; Pittsburgh 42, Indianapolis 14

AFC PLAYOFFS: Jacksonville 30, Denver 27; New England 28, Pittsburgh 3

AFC CHAMPIONSHIP: New England 20, Jacksonville 6

NFC WILD CARD PLAYOFFS: Dallas 40. Minnesota 15: San Francisco 14. Philadelphia 0

NFC PLAYOFFS: Green Bay 35, San Francisco 14; Carolina 26, Dallas 17

NFC CHAMPIONSHIP: Green Bay 30, Carolina 13 SUPER BOWL XXXI: Green Bay 35, New England 21

	AMERICAN CONFERENCE Western Division Team W L T Pts Opp						NATIONAL CONFERENCE Western Division					
Team	W	L	Т	Pts	Орр	Team	W	L	Т	Pts	Орр	
Kansas City	13	3	0	375	272	San Francisco	13	3	0	375	265	
Denver*	12	4	0	472	287	Carolina	7	9	0	265	314	
Seattle	8	8	0	365	362	Atlanta	7	9	0	320	361	
Raiders	4	12	0	324	419	New Orleans	6	10	0	237	327	
San Diego	4	12	0	266	425	St. Louis	5	11	0	299	359	
	C	entral Di	vision				Ce	entral Div	vision			
Pittsburgh	11	5	0	372	307	Green Bay	13	3	0	422	282	
Jacksonville*	11	5	0	394	318	Tampa Bay*	10	6	0	299	263	
Tennessee	8	8	0	333	310	Detroit*	9	7	0	379	306	
Cincinnati	7	9	0	355	405	Minnesota*	9	7	0	354	359	
Baltimore	6	9	1	326	345	Chicago	4	12	0	263	421	
	Ea	stern D	ivision				Ea	stern Di	vision			
New England	10	6	0	369	289	NY Giants	10	5	1	307	265	
Miami*	9	7	0	339	327	Washington	8	7	1	327	289	
NY Jets	9	7	0	348	287	Philadelphia	6	9	1	317	372	
Buffalo	6	10	0	255	367	Dallas	6	10	0	304	314	
Indianapolis	3	13	0	313	401	Arizona	4	12	0	283	379	

AFC WILD CARD PLAYOFFS: Denver 42, Jacksonville 17; New England 17, Miami 3

AFC PLAYOFFS: Pittsburgh 7, New England 6; Denver 14, Kansas City 10

AFC CHAMPIONSHIP: Denver 24, Plttsburgh 21

NFC WILD CARD PLAYOFFS: Minnesota 23, NY Giants 22; Tampa Bay 20, Detroit 10

NFC PLAYOFFS: Green Bay 21, Tampa Bay 7; San Francisco 38, Minnesota 22

NFC CHAMPIONSHIP: Green Bay 23, San Francisco 10 SUPER BOWL XXXII: Denver 31, Green Bay 24

1998

AMERICAN CONFERENCE Western Division Team W L T Pts Opp						NATIONAL CONFERENCE Western Division							
Team	W	L	Т	Pts	Opp	Team	W	L	Т	Pts	Opp		
Denver	14	2	0	501	309	Atlanta	14	2	0	442	289		
Raiders	8	8	0	288	356	San Francisco*	12	4	0	479	328		
Seattle	8	8	0	372	310	New Orleans	6	10	0	305	359		
Kansas City	7	9	0	327	363	Carolina	4	12	0	336	413		
San Diego	5	11	0	241	342	St. Louis 4 12 0 285 378							
	C	entral Di	vision				Ce	entral Di	vision				
Jacksonville	11	5	0	392	338	Minnesota	15	1	0	556	296		
Tennessee	8	8	0	330	320	Green Bay*	11	5	0	408	319		
Pittsburgh	7	9	0	263	303	Tampa Bay	8	8	0	314	295		
Baltimore	6	10	0	269	335	Detroit	5	11	0	306	378		
Cincinnati	3	13	0	268	452	Chicago	4	12	0	276	368		
	Ea	stern D	ivision				Ea	stern D	vision				
NY Jets	12	4	0	416	266	Dallas	10	6	0	381	275		
Miami*	10	6	0	321	265	Arizona*	9	7	0	325	378		
Buffalo*	10	6	0	400	333	NY Giants	8	8	0	287	309		
New England*	9	7	0	337	329	Washington	6	10	0	319	421		
Indianapolis	3	13	0	310	444	Philadelphia	3	13	0	161	344		

AFC WILD CARD PLAYOFFS: Miami 24, Buffalo 17; Jacksonville 25, New England 10

AFC PLAYOFFS: Denver 38, Miami 3; NY Jets 34, Jacksonville 24

AFC CHAMPIONSHIP: Denver 23, NY Jets 10

NFC WILD CARD PLAYOFFS: Arizona 20. Dallas 7: San Francisco 30. Green Bay 27

NFC PLAYOFFS: Atlanta 20, San Francisco 18; Minnesota 41, Arizona 21

NFC CHAMPIONSHIP: Atlanta 30, Minnesota 27 (OT)

SUPER BOWL XXXIII: Denver 34, Atlanta 19

							NATIONAL CONFERENCE Western Division						
Team	W	L	Т	Pts	Орр	Team	W	L	Т	Pts	Opp		
Seattle	9	7	0	338	298	St. Louis	13	3	0	442	289		
Kansas City	9	7	0	390	322	Carolina	8	8	0	421	381		
Raiders	8	8	0	390	329	Atlanta	5	11	0	285	380		
San Diego	8	8	0	269	316	San Francisco	4	12	0	295	453		
Denver	6	10	0	314	318	New Orleans	3	13	0	260	434		
	Ce	entral Di	vision			С	entral Di	vision					
Jacksonville	14	2	0	396	217	Tampa Bay	11	5	0	270	235		
Tennessee*	13	3	0	392	324	Minnesota*	10	6	0	399	335		
Baltimore	8	8	0	324	277	Detroit*	8	8	0	322	323		
Pittsburgh	6	10	0	317	320	Green Bay	8	8	0	357	341		
Cincinnati	4	12	0	283	460	Chicago	6	10	0	272	341		
Cleveland	2	14	0	217	437								
	Ea	stern Di	vision				Ea	stern Di	vision				
Indianapolis	13	3	0	423	333	Washington	10	6	0	443	377		
Buffalo*	11	5	0	320	229	Dallas*	8	8	8	352	276		
Miami*	9	7	0	326	336	NY Giants	7	9	0	299	358		
NY Jets	8	8	0	308	309	Arizona	6	10	0	245	382		
New England	8	8	0	299	284	Philadelphia	5	11	0	272	357		
AFC WILD CARE	PI AYOF	FS: Tenn	essee 2	Ruffal	o 16. Miam	i 20. Seattle 17							

AFC WILD CARD PLAYOFFS: Tennessee 22, Buffalo 16; Miami 20, Seattle 17 AFC PLAYOFFS: Jacksonville 62, Miami 7; Tennessee 19, Indianapolis 16

AFC CHAMPIONSHIP: Tennessee 33, Jacksonville 14

NFC WILD CARD PLAYOFFS: Washington 27, Detroit 13; Minnesota 27, Dallas 10

NFC PLAYOFFS: St. Louis 49, Minnesota 37; Tampa Bay 13, Washington 13 $\,$

NFC CHAMPIONSHIP: St. Louis 11, Tampa Bay 6 SUPER BOWL XXXIV: St. Louis 23, Tennessee 16

2000

			NFERE Division		NATIONAL CONFERENCE Western Division						
Team	W	L	T	Pts	Opp	Team	W	L	Т	Pts	Opp
Raiders	12	4	0	479	299	New Orleans	10	6	0	354	305
Denver*	11	5	0	485	369	St. Louis*	10	6	0	540	471
Kansas City	7	9	0	355	354	Carolina	7	9	0	310	310
Seattle	6	10	0	320	405	San Francisco	6	10	0	388	422
San Diego	1	15	0	269	440	Atlanta	4	12	0	252	413
	Ce	entral Di	vision			Central Division					
Tennessee	13	3	0	346	191	Minnesota	11	5	0	397	371
Baltimore*	12	4	0	333	165	Tampa Bay*	10	6	0	388	269
Pittsburgh	9	7	0	321	255	Green Bay	9	7	0	353	323
Jacksonville	7	9	0	367	327	Detroit	9	7	0	307	307
Cincinnati	4	12	0	185	359	Chicago	5	11	0	216	355
Cleveland	3	13	0	161	419						
	Ea	stern D	ivision				Ea	stern Di	ivision		
Miami	11	5	0	323	226	NY Giants	12	4	0	328	246
Indianapolis*	10	6	0	429	326	Philadelphia*	11	5	0	351	245
NY Jets	9	7	0	321	321	Washington	8	8	0	281	269
Buffalo	8	8	0	315	350	Dallas	5	11	0	294	361
New England	5	11	0	276	338	Arizona	3	13	0	210	443

AFC WILD CARD PLAYOFFS: Baltimore 21, Denver 3; Miami 23, Indianapolis 17(OT)

AFC PLAYOFFS: Raiders 27, Miami 0; Baltimore 24, Tennessee 10

AFC CHAMPIONSHIP: Baltimore 16, Raiders 3

NFC WILD CARD PLAYOFFS: New Orleans 31, St. Louis 28; Philadelphia 21, Tampa Bay 3

NFC PLAYOFFS: Minnesota 34, New Orleans 16; NY Giants 20, Philadelphia 10

NFC CHAMPIONSHIP: NY Giants 41, Minnesota 0

SUPER BOWL XXXV: Baltimore 34, NY Giants 7

AMERI	CAN CO	ONFERE	NCE		NATIONAL CONFERENCE					
W	estern/	Division				We	estern D	ivisior	1	
W	L	Т	Pts	Орр	Team	W	L	Т	Pts	Opp
10	6	0	399	327	St. Louis	14	2	0	503	273
9	7	0	301	324	San Francisco*	12	4	0	409	282
8	8	0	340	339	New Orleans	7	9	0	333	409
6	10	0	320	344	Atlanta	7	9	0	291	377
5	11	0	332	321	Carolina	1	15	0	253	410
C	entral D	ivision			Central Division					
13	3	0	352	212	Chicago	13	3	0	338	203
10	6	0	303	265	Green Bay*	12	4	0	390	266
7	9	0	285	319	Tampa Bay*	9	7	0	324	280
7	9	0	336	388	Minnesota	5	11	0	290	390
6	10	0	294	286	Detroit	2	14	0	270	424
6	10	0	226	309						
Ea	stern D	ivision				Ea	stern Di	vision		
11	5	0	371	272	Philadelphia	11	5	0	343	208
11	5	0	344	290	Washington	8	8	0	256	303
10	6	0	308	295	NY Giants	7	9	0	294	321
6	10	0	413	486	Arizona	7	9	0	295	343
3	13	0	265	420	Dallas	5	11	0	246	338
	W 10 9 8 6 5 Co 13 10 7 7 6 6 6 Ea 11 11 11 10 6	Western W L 10 6 9 7 8 8 8 6 10 5 11 Central D 13 3 10 6 7 9 7 9 6 10 6 10 Eastern D 11 5 11 5 11 5 10 6 6 10	10 6 0 399 327 9 7 0 301 324 8 8 0 340 339 6 10 0 320 344 5 11 0 332 321 Central Division 13 3 0 352 212 10 6 0 303 265 7 9 0 285 319 7 9 0 336 388 6 10 0 294 286 6 10 0 294 286 6 10 0 226 309 Eastern Division 11 5 0 371 272 11 5 0 344 290 10 6 0 308 295 6 10 0 413 486	Western Division W L T Pts Opp Team 10 6 0 399 327 St. Louis 9 7 0 301 324 San Francisco* 8 8 0 340 339 New Orleans 6 10 0 320 344 Atlanta 5 11 0 332 321 Carolina Central Division 13 3 0 352 212 Chicago 10 6 0 303 265 Green Bay* 7 9 0 285 319 Tampa Bay* 7 9 0 336 388 Minnesota 6 10 0 294 286 Detroit Eastern Division 11 5 0 371 272 Philadelphia 11 5 0 344 29	Western Division W W L T Pts Opp Team W 10 6 0 399 327 St. Louis 14 9 7 0 301 324 San Francisco* 12 8 8 0 340 339 New Orleans 7 6 10 0 320 344 Atlanta 7 5 11 0 332 321 Carolina 1 Central Division Central Division Central Division Central Division Central Division Tampa Bay* 9 7 9 0 285 319 Tampa Bay* 9 7 9 0 336 388 Minnesota 5 6 10 0 294 286 Detroit 2 Eastern Division Eastern Division Eastern Division	Western Division Western Division W L T Pts Opp Team W L 10 6 0 399 327 St. Louis 14 2 9 7 0 301 324 San Francisco* 12 4 8 8 0 340 339 New Orleans 7 9 6 10 0 320 344 Atlanta 7 9 5 11 0 332 321 Carolina 1 15 Central Division 13 3 0 352 212 Chicago 13 3 10 6 0 303 265 Green Bay* 12 4 7 9 0 285 319 Tampa Bay* 9 7 7 9 0 336 388 Minnesota 5 11 6	Western Division W L T Pts Opp Team W L T 10 6 0 399 327 St. Louis 14 2 0 9 7 0 301 324 San Francisco* 12 4 0 8 8 0 340 339 New Orleans 7 9 0 6 10 0 320 344 Atlanta 7 9 0 5 11 0 332 321 Carolina 1 15 0 Central Division 13 3 0 352 212 Chicago 13 3 0 10 6 0 303 265 Green Bay* 12 4 0 7 9 0 285 319 Tampa Bay* 9 7 0 7 9 0 336	Western Division W L T Pts Opp Team W L T Pts 10 6 0 399 327 St. Louis 14 2 0 503 9 7 0 301 324 San Francisco* 12 4 0 409 8 8 0 340 339 New Orleans 7 9 0 233 6 10 0 320 344 Atlanta 7 9 0 291 5 11 0 332 321 Carolina 1 15 0 253 Central Division 13 3 0 352 212 Chicago 13 3 0 388 10 6 0 303 265 Green Bay* 12 4 0 390 7 9 0 285 319 T		

AFC WILD CARD PLAYOFFS: Raiders 38, NY Jets 24; Baltimore 20, Miami 3 AFC PLAYOFFS: New England 16, Raiders 13 (OT); Pittsburgh 27, Baltimore 10

AFC CHAMPIONSHIP: New England 24, Pittsburgh 17

NFC WILD CARD PLAYOFFS: Philadelphia 31, Tampa Bay 9; Green Bay 25, San Francisco 15

NFC PLAYOFFS: Philadelphia 33, Chicago 19; St. Louis 45, Green Bay 17

NFC CHAMPIONSHIP: St. Louis 29, Philadelphia 24 SUPER BOWL XXXVI: New England 20, St. Louis 17

2002

		CAN CO /estern [NATIONAL CONFERENCE Western Division					
Team	W	L	Т	Pts	Орр	Team	W	L	Т	Pts	Орр
Raiders	11	5	0	450	304	San Francisco	10	6	0	367	351
Denver	9	7	0	392	344	St. Louis	7	9	0	316	369
San Diego	8	8	0	333	367	Seattle	7	9	0	355	369
Kansas City	8	8	0	467	399	Arizona	5	11	0	262	417
	Ea	stern Di	ivision				Ea	stern Di	vision		
NY Jets	9	7	0	359	336	Philadelphia	12	4	0	415	241
New England	9	7	0	381	346	NY Giants*	10	6	0	320	279
Miami	9	7	0	378	301	Washington	7	9	0	307	365
Buffalo	8	8	0	379	397	Dallas	5	11	0	217	329
	N	orthern [Division				Nort	hern Di	vision		
Pittsburgh	10	5	1	390	345	Green Bay	12	4	0	398	328
Cleveland*	9	7	0	344	320	Minnesota	6	10	0	390	442
Baltimore	7	9	0	316	354	Chicago	4	12	0	281	379
Cincinnati	2	14	0	279	456	Detroit	3	13	0	306	451
	Sc	outhern I	Division	1			Sout	hern Di	vision		
Tennessee	11	5	0	367	324	Tampa Bay	12	4	0	346	196
Indianapolis*	10	6	0	349	313	Atlanta*	9	6	1	402	314
Jacksonville	6	10	0	328	315	New Orleans	9	7	0	432	388
Houston	e 6 10 0 328 315 New Orleans 9 7 0 432 4 12 0 213 356 Carolina 7 9 0 258							258	302		

AFC WILD CARD PLAYOFFS: NY Jets 41, Indianapolis 0; Pittsburgh 36, Cleveland 33

AFC PLAYOFFS: Tennessee 34, Pittsburgh 31; Raiders 30, NY Jets 10

AFC CHAMPIONSHIP: Raiders 41, Tennessee 24

NFC WILD CARD PLAYOFFS: Atlanta 27, Green Bay 7; San Francisco 39, NY Giants 38

NFC PLAYOFFS: Philadelphia 20, Atlanta 6; Tampa Bay 31, San Francisco 6 $\,$

NFC CHAMPIONSHIP: Tampa Bay 27, Philadelphia 10

SUPER BOWL XXXVII: Tampa Bay 48, Raiders 21

	AMERICAN CONFERENCE						NATIONAL CONFERENCE					
Western Division Team W L T Pts Opp Kansas City 13 3 0 484 332 Persuart 10 6 0 284 281 294							We	estern D	ivision	1		
Team	W	L	Т	Pts	Орр	Team	W	L	Т	Pts	Opp	
Kansas City	13	3	0	484	332	St. Louis	12	4	0	447	328	
Denver*	10	6	0	381	301	Seattle*	10	6	0	404	327	
Raiders	4	12	0	270	379	San Francisco	7	9	0	384	337	
San Diego	4	12	0	313	441	Arizona	4	12	0	225	452	
	Ea	astern Di	ivision				Ea	stern Di	ivision			
New England	14	2	0	348	238	Philadelphia	12	4	0	374	287	
Miami	10	6	0	311	261	Dallas*	10	6	0	289	260	
Buffalo	6	10	0	243	279	Washington	5	11	0	287	372	
NY Jets	6	10	0	283	299	NY Giants	4	12	243	387		
	No	orthern [Division			Northern Division						
Baltimore	10	6	0	391	281	Green Bay	10	6	0	442	307	
Cincinnati	8	8	0	346	384	Minnesota	9	7	0	416	353	
Pittsburgh	6	10	0	300	327	Chicago	7	9	0	283	346	
Cleveland	5	11	0	254	322	Detroit	5	11	0	270	379	
	Sc	outhern I	Division	1			So	uthern	Divisio	n		
Indianapolis	12	4	0	447	336	Carolina	11	5	0	325	304	
Tennessee*	12	4	0	435	324	New Orleans	8	8	0	340	326	
Jacksonville	5	11	0	276	331	Tampa Bay	7	9	0	301	264	
Houston	5	11	0	255	380	Atlanta	5	11	0	299	422	

AFC WILD CARD PLAYOFFS: Tennessee 20, Baltimore 17; Indianapolis 41, Denver 10

AFC PLAYOFFS: New England 17, Tennessee 14; Indianapolis 38, Kansas City 31

AFC CHAMPIONSHIP: New England 24, Indianapolis 14

NFC WILD CARD PLAYOFFS: Carolina 29, Dallas 10; Green Bay 33, Seattle 27

NFC PLAYOFFS: Carolina 29, St. Louis 23; Philadelphia 20, Green Bay 17

NFC CHAMPIONSHIP: Carolina 14, Philadelphia 3 SUPER BOWL XXXVIII: New England 32, Carolina 29

2004

		CAN CO				NATIONAL CONFERENCE Western Division					
Team	w	I	T	Pts	Орр	Team	w	L	T	Pts	Орр
San Diego	12	4	0	446	313	Seattle	9	7	0	371	373
•			-					-	-		
Denver*	10	6	0	381	304	St. Louis*	8	8	0	319	392
Kansas City	7	9	0	483	435	Arizona	6	10	0	284	322
Raiders	5	11	0	320	442	San Francisco	2	14	0	259	452
	Ea	astern Di	ivision				Ea	stern D	ivision		
New England	14	2	0	437	260	Philadelphia	13	3	0	386	260
NY Jets*	10	6	0	333	261	NY Giants	6	10	0	303	347
Buffalo	9	7	0	395	284	Dallas	6	10	0	293	405
Miami	4	12	0	275	354	Washington	6	10	0	240	265
	No	orthern [Division				No	orthern I	Divisio	n	
Pittsburgh	15	1	0	372	251	Green Bay	10	6	0	424	380
Baltimore	9	7	0	317	268	Minnesota*	8	8	0	405	395
Cincinnati	8	8	0	374	372	Detroit	6	10	0	296	350
Cleveland	4	12	0	276	390	Chicago	5	11	0	231	331
	Sc	outhern I	Divisior	1			Sc	outhern	Divisio	n	
Indianapolis	12	4	0	522	351	Atlanta	11	5	0	340	337
Jacksonville	9	7	0	261	280	New Orleans	8	8	0	348	405
Houston	7	9	0	309	339	Carolina	7	9	0	355	339
Tennessee	5	11	0	344	439	Tampa Bay	5	11	0	301	304
AEC WILD CAD		TC. Name	Vaul. la	t- 00 C	Diago 17	(OT), Indiananalia 40	Damira	- 04			

AFC WILD CARD PLAYOFFS: New York Jets 20, San Diego 17 (OT); Indianapolis 49, Denver 24

AFC PLAYOFFS: Pittsburgh 20, New York Jets 17 (OT); New England 20, Indianapolis 3

AFC CHAMPIONSHIP: New England 41, Pittsburgh 27

NFC WILD CARD PLAYOFFS: St. Louis 27, Seattle 20; Minnesota 31, Green Bay 17

NFC PLAYOFFS: Atlanta 47, St. Louis 17; Philadelphia 27, Minnesota 14

NFC CHAMPIONSHIP: Philadelphia 27, Atlanta 10

SUPER BOWL XXXIX: New England 24, Philadelphia 21

	AMER	ICAN C	ONFERE	NCE		NATIONAL CONFERENCE						
	١	Vestern	Division				W	estern D	ivisior	1		
Team	W	L	Т	Pts	Opp	Team	W	L	Т	Pts	Opp	
Denver	13	3	0	395	258	Seattle	13	3	0	452	271	
Kansas City	10	6	0	403	325	St. Louis	6	10	0	363	429	
San Diego	9	7	0	418	312	Arizona	5	11	0	311	387	
Raiders	4	12	0	290	383	San Francisco	4	12	0	239	428	
	E	astern [Division				Ea	stern D	ivision			
New England	10	6	0	379	338	NY Giants	11	5	0	422	314	
Miami	9	7	0	318	317	Washington*	10	6	0	359	293	
Buffalo	5	11	0	271	367	Dallas	9	7	0	325	308	
NY Jets	4	12	0	240	355	Philadelphia	6	10	0	310	388	
	N	orthern	Division				Northern Division					
Cincinnati	11	5	0	421	350	Chicago	11	5	0	260	202	
Pittsburgh	11	5	0	389	258	Minnesota	9	7	0	306	344	
Baltimore	6	10	0	265	299	Detroit	5	11	0	254	345	
Cleveland	6	10	0	232	301	Green Bay	4	12	0	298	344	
	S	outhern	Division	1			Sc	uthern	Divisio	n		
Indianapolis	14	2	0	439	247	Tampa Bay	11	5	0	300	274	
Jacksonville*	12	4	0	361	269	Carolina*	11	5	0	391	259	
Tennessee	4	12	0	299	421	Atlanta					341	
Houston	2	14	0	260	431	New Orleans	3	13	0	235	398	

AFC WILD CARD PLAYOFFS: New England 38, Jacksonville 3; Pittsburgh 31, Cincinnati 17

AFC PLAYOFFS: Denver 27, New England 13; Pittsburgh 21, Indianapolis 18

AFC CHAMPIONSHIP: Pittsburgh 34, Denver 17

NFC WILD CARD PLAYOFFS: Washington 17, Tampa Bay 10; Carolina 23, New York Giants 0

NFC PLAYOFFS: Seattle 20, Washington 10; Carolina 29, Chicago 21

NFC CHAMPIONSHIP: Seattle 34, Carolina 14 SUPER BOWL XL: Pittsburgh 21, Seattle 10

2006

	I		NAL COI									
Team	W	L	Т	Pts	Орр	Team	w	L	Т	Pts	Opp	
San Diego	14	2	0	492	303	Seattle	9	7	0	335	341	
Kansas City*	9	7	0	331	315	St. Louis	8	8	0	367	381	
Denver	9	7	0	319	305	San Francisco	7	9	0	298	412	
Raiders	2	14	0	168	332	Arizona	5	11	0	314	389	
	Ea	stern Di	vision				Ea	stern Di	vision			
New England	12	4	0	385	237	Philadelphia	10	6	0	398	323	
NY Jets*	10 6 0 316 295 Dallas* 9									425	350	
Buffalo	7	9	0	300	311	NY Giants*	8	8	355	362		
Miami	6	10	0	260	283	Washington	5	11	0	312	307	
	No	orthern D	Division			Northern Division						
Baltimore	13	3	0	353	201	Chicago	13	3	0	427	255	
Cincinnati	8	8	0	373	331	Green Bay	8	8	0	301	366	
Pittsburgh	8	8	0	353	315	Minnesota	6	10	0	282	327	
Cleveland	4	12	0	238	356	Detroit	3	13	0	305	398	
	So	uthern I	Division	1		Southern Division						
Indianapolis	12	4	0	427	360	New Orleans	10	6	0	413	322	
Tennessee	8	8	0	324	400	Carolina	8	8	0	270	305	
Jacksonville	8	8	0	371	274	Atlanta	7	9	0	292	328	
Houston	6	10	0	267	366	Tampa Bay	4	12	0	211	353	
AFO MILE CARE	DI 43/0E	FO: 1:1:-		00 1/	0:4 - 0 - 1	1 F	V 1-	4- 40				

AFC WILD CARD PLAYOFFS: Indianapolis 23, Kansas City 8; New England 37, New York Jets 16

AFC PLAYOFFS: Indianapolis 15, Baltimore 6; New England 24, San Diego 21

AFC CHAMPIONSHIP: Indianapolis 38, New England 34

NFC WILD CARD PLAYOFFS: Seattle 21, Dallas 20; Philadelphia 23, New York Giants 20

NFC PLAYOFFS: New Orleans 27, Philadelphia 24; Chicago 27, Seattle 24 (OT)

NFC CHAMPIONSHIP: Chicago 39, New Orleans 14

SUPER BOWL XLI: Indianapolis 29, Chicago 17

	AMERIC	CAN CO	NFERE	NCE		NATIONAL CONFERENCE					
	W	estern [Division				We	estern D	ivision		
Team	W	L	Т	Pts	Орр	Team	W	L	T	Pts	Opp
San Diego	11	5	0	412	284	Seattle	10	6	0	393	291
Denver	7	9	0	320	409	Arizona	8	8	0	404	399
Kansas City	4	12	0	226	335	San Francisco	5	11	0	219	364
Raiders	4	12	0	283	398	St. Louis	3	13	0	263	438
	Ea	stern D	ivision				Ea	stern Di	vision		
New England	16	0	0	589	274	Dallas	13	3	0	455	325
Buffalo	7	9	0	252	354	NY Giants*	10	6	0	373	351
NY Jets	4	12	0	268	355	Washington*	9	7	0	334	310
Miami	1	15	0	267	427	Philadelphia	8	8	0	336	300
	No	orthern I	Division			Northern Division					
Pittsburgh	10	6	0	393	269	Green Bay	13	3	0	435	291
Cleveland	10	6	0	402	382	Minnesota	8	8	0	365	311
Cincinnati	7	9	0	380	297	Detroit	7	9	0	346	344
Baltimore	5	11	0	275	384	Chicago	7	9	0	334	348
	So	outhern	Division	ľ			So	uthern I	Divisio	n	
Indianapolis	13	3	0	450	284	Tampa Bay	9	7	0	334	270
Jacksonville*	11	5	0	411	409	Carolina	7	9	0	267	347
Tennessee*	10	6	0	301	335	New Orleans	7	9	0	379	388
Houston	8	8	0	379	398	Atlanta	4	12	0	259	414

AFC WILD CARD PLAYOFF: Jacksonville 31, Pittsburgh 29; San Diego 17, Tennessee 6

AFC PLAYOFFS: New England 31, Jacksonville 20; San Diego 28, Indianapolis 24

AFC CHAMPIONSHIP: New England 21, San Diego 12

NFC WILD CARD PLAYOFF: Seattle 35, Washington 14; NY Giants 24, Tampa Bay 14

NFC PLAYOFFS: Green Bay 42, Seattle 20; NY Giants 21, Dallas 17

NFC CHAMPIONSHIP: NY Giants 23, Green Bay 20 (OT) SUPER BOWL XLII: NY Giants 17, New England 14

2008

	I		NAL CO								
Team	W	L	Т	Pts	Орр	Team	w	L	Т	Pts	Орр
San Diego	8	8	0	439	347	Arizona	9	7	0	427	426
Denver	8	8	0	370	448	San Francisco	7	9	0	339	381
Raiders	5	11	0	263	388	Seattle	4	12	0	294	392
Kansas City	2	14	0	291	440	St. Louis	2	14	0	232	465
	Ea	stern Di	vision				Ea	stern D	ivision		
Miami	11	5	0	345	317	NY Giants	12	4	0	427	294
New England	11	5	0	410	309	Philadelphia*	9	6	1	416	289
NY Jets	9	7	0	405	356	Dallas	7	0	362	365	
Buffalo	7	9	0	336	342	Washington	8	8	0	265	296
	No	orthern [Division				No	rthern I	Divisio	า	
Pittsburgh	12	4	0	347	223	Minnesota	10	6	0	379	333
Baltimore*	11	5	0	385	244	Chicago	9	7	0	375	350
Cincinnati	4	11	1	204	364	Green Bay	6	10	0	419	380
Cleveland	4	12	0	232	350	Detroit	0	16	0	268	517
	Sc	outhern I	Divisior	1		Southern Division					
Tennessee	13	3	0	375	234	Carolina	12	4	0	414	329
Indianapolis*	12	4	0	377	298	Atlanta*	11	5	0	391	325
Houston	8	8	0	366	394	Tampa Bay	9	7	0	361	323
Jacksonville	5	11	0	302	367	New Orleans	8	8	0	463	393
AFO WILD OADD	DI AVOE	E. O D	: 00	the although	11- 47: D-	Minner 07 Minner 0					

AFC WILD CARD PLAYOFF: San Diego 23, Indianapolis 17; Baltimore 27, Miami 9

AFC PLAYOFFS: Baltimore 13, Tennessee 10; Pittsburgh 35, San Diego 24

AFC CHAMPIONSHIP: Pittsburgh 23, Baltimore 14

NFC WILD CARD PLAYOFF: Arizona 30, Atlanta 24; Philadelphia 26, Minnesota 14

NFC PLAYOFFS: Arizona 33, Carolina 13; Philadelphia 23, NY Giants 11

NFC CHAMPIONSHIP: Arizona 32, Philadelphia 25

SUPER BOWL XLIII: Pittsburgh 27, Arizona 23

ALL-TIME RAIDERS COACHES

HEAD COACHES

	HEAD COACHES
	. Western Kentucky
	. Idaho
CALLAHAN, Bill	. Illinois Benedictine
	. Oklahoma
DAVIS, AI	. Syracuse
ERDELATZ, Eddie	. St. Mary's1960-61
FELDMAN, Marty	. Stanford
FLORES, Tom	. Pacific
GRUDEN, Jon	. Dayton1998-01
KIFFIN, Lane	. Fresno State
MADDEN, John	. Cal Poly, San Luis Obispo
RAUCH, John	. Georgia
SHANAHAN, Mike	. Eastern Illinois
SHELL, Art	. Maryland Eastern Shore
TURNER, Norv	. Oregon
WHITE, Mike	. California
	ASSISTANT COACHES
ADAMS, Tim	. Air Force
	. Akron
	. Florida State
BAYLESS, Martin	. Bowling Green
BILETNIKOFF, Fred	. Florida State
BOARD, Dwaine	North Carolina A&T
	. UCLA1979-87
BRESNAHAN, Chuck	. Navy
	. Grambling
BUGEL, Joe	. Western Kentucky
CABLE, Tom	. Idaho
CALLAHAN, Bill	. Illinois Benedictine
CASULLO, Bob	. Brockport State
	. Pittsburgh
COE, Charles	. Kansas State
COLLETTO, Jim	. UCLA
CODY, Ed	. Purdue
CONKRIGHT, Red	. Oklahoma
CREGG, James	. Colorado State
CUNNINGHAM, Gunther	. Oregon
DAHMS, Tom	. San Diego State
DAISHER, Ted	. Western Michigan
DeFILIPPO, John	. James Madison2007-08
DICKSON, George	. Notre Dame
DUNN, John	. Penn State1987-89
EATMAN, Irv	. UCLA
ENGLEBERG, Buggsy	. East Tennessee State
ERBER, Lew	. Montclair State
ERKENBECK, Jim	. San Diego State
	. Long Beach State
	. Weber State
	. Stanford
	. Western Carolina
,	. Pacific
	. Houston
	. San Diego State
FRANKLIN, Chet	. Utah

	.TCU	
GANSZ, Frank Jr	. Citadel	1998-99
GEORGE, Ernie	. St. Mary's	1960
	. Davidson	
, -	Fullerton College.	
	. Hobart	
*	. Villanova	
GUIDICI, Fred	. San Jose State	1995
GUY. John	. North Carolina A&T	1995-97
,	. UC Davis	
	. Pacific	
	. USC	
HAMILTON, Ray	. Oklahoma	1993-94
HANSON, Randy	. Pacific (Ore.)	
	. Michigan	
	North Carolina Central	
	Indiana of Pennsylvania	
HELTON, Kim	. Florida	1990-92
HENRY, Adam	. McNeese State	2007-09
HOLOVAK, Mike	. Boston College	1971
JACKSON Mark	. Trinity	2007-08
	. UCLA	
	. Jersey City State	
•	. Arkansas	
	. Northeast Oklahoma	
KALMINAR, Tom	. Nevada	1960-62
	. La Verne	
	. Sacramento State	,
	. Miami (Ohio)	
LAL, Sanjay	. Washington	2007-09
LEGGETT, Earl	. Louisiana State	
		. 1979-88, 1991-92
LEONE, Bert	. Ohio State	. 1979-88, 1991-92
LEONE, Bert	. Ohio State	. 1979-88, 1991-92 2009 2008
LEONE, Bert	Ohio State Stanford Nevada	. 1979-88, 1991-92 2009 2008 2004-05
LEONE, Bert LOFTON, James LOPEZ, Clayton LOWE, Woodrow	Ohio State Stanford Nevada Alabama	. 1979-88, 1991-92
LEONE, Bert LOFTON, James LOPEZ, Clayton. LOWE, Woodrow. LYNN, Ron.	Ohio State Stanford. Nevada Alabama Mt. Union	. 1979-88, 1991-92
LEONE, Bert LOFTON, James LOPEZ, Clayton. LOWE, Woodrow. LYNN, Ron.	Ohio State Stanford Nevada Alabama	. 1979-88, 1991-92
LEONE, Bert LOFTON, James LOPEZ, Clayton LOWE, Woodrow LYNN, Ron MADDEN, John	Ohio State Stanford. Nevada Alabama Mt. Union	. 1979-88, 1991-92
LEONE, Bert LOFTON, James LOPEZ, Clayton LOWE, Woodrow LYNN, Ron MADDEN, John MADDOCK, Bob	Ohio State Stanford. Nevada Alabama Mt. Union Cal Poly, San Luis Obispo Notre Dame.	. 1979-88, 1991-92
LEONE, Bert LOFTON, James LOPEZ, Clayton LOWE, Woodrow LYNN, Ron MADDEN, John MADDOCK, Bob MADRO, Joe	Ohio State Stanford. Nevada Alabama Mt. Union Cal Poly, San Luis Obispo Notre Dame. Ohio State	. 1979-88, 1991-92
LEONE, Bert LOFTON, James LOPEZ, Clayton LOWE, Woodrow LYNN, Ron MADDEN, John MADDOCK, Bob MADRO, Joe MALAVASI, Ray	Ohio State Stanford. Nevada Alabama Mt. Union Cal Poly, San Luis Obispo Notre Dame. Ohio State Mississippi State	. 1979-88, 1991-92
LEONE, Bert LOFTON, James LOPEZ, Clayton LOWE, Woodrow LYNN, Ron MADDEN, John MADDOCK, Bob MADRO, Joe MALAVASI, Ray MARINOVICH, Marv	Ohio State Stanford. Nevada Alabama Mt. Union Cal Poly, San Luis Obispo Notre Dame. Ohio State Mississippi State Southern California	. 1979-88, 1991-92
LEONE, Bert LOFTON, James LOPEZ, Clayton LOWE, Woodrow LYNN, Ron MADDEN, John MADDOCK, Bob MADRO, Joe MALAVASI, Ray MARINOVICH, Marv MARSHALL, John	Ohio State Stanford. Nevada Alabama Mt. Union Cal Poly, San Luis Obispo Notre Dame Ohio State Mississippi State Southern California Washington State	. 1979-88, 1991-92
LEONE, Bert LOFTON, James LOPEZ, Clayton LOWE, Woodrow LYNN, Ron MADDEN, John MADDOCK, Bob MADRO, Joe MALAVASI, Ray MARINOVICH, Marv MARSHALL, John MARTIN, Don	Ohio State Stanford. Nevada Alabama Mt. Union Cal Poly, San Luis Obispo Notre Dame Ohio State Mississippi State Southern California Washington State Harvard	. 1979-88, 1991-92
LEONE, Bert LOFTON, James LOPEZ, Clayton LOWE, Woodrow LYNN, Ron MADDEN, John MADDOCK, Bob MADRO, Joe MALAVASI, Ray MARINOVICH, Marv MARSHALL, John MARTIN, Don	Ohio State Stanford. Nevada Alabama Mt. Union Cal Poly, San Luis Obispo Notre Dame Ohio State Mississippi State Southern California Washington State	. 1979-88, 1991-92
LEONE, Bert LOFTON, James LOPEZ, Clayton LOWE, Woodrow LYNN, Ron MADDEN, John MADDOCK, Bob MADRO, Joe MALAVASI, Ray MARINOVICH, Marv MARSHALL, John MARTIN, Don MARTINDALE, Don	Ohio State Stanford. Nevada Alabama Mt. Union Cal Poly, San Luis Obispo Notre Dame. Ohio State Mississippi State Southern California Washington State Harvard Defiance College.	. 1979-88, 1991-92
LEONE, Bert LOFTON, James LOPEZ, Clayton LOWE, Woodrow LYNN, Ron MADDEN, John MADDOCK, Bob MADRO, Joe MALAVASI, Ray MARINOVICH, Marv MARSHALL, John MARTIN, Don MARTINDALE, Don MARTINEZ, George	Ohio State Stanford. Nevada Alabama Mt. Union Cal Poly, San Luis Obispo Notre Dame. Ohio State Mississippi State Southern California Washington State Harvard Defiance College. Northwestern Oklahoma State	. 1979-88, 1991-92
LEONE, Bert LOFTON, James LOPEZ, Clayton LOWE, Woodrow LYNN, Ron MADDEN, John MADDOCK, Bob MADRO, Joe MALAVASI, Ray MARINOVICH, Marv MARSHALL, John MARTIN, Don MARTINDALE, Don MARTINEZ, George Mc CABE, Richard	Ohio State Stanford. Nevada Alabama Mt. Union Cal Poly, San Luis Obispo Notre Dame. Ohio State Mississippi State Southern California Washington State Harvard Defiance College. Northwestern Oklahoma State Pittsburgh	. 1979-88, 1991-92
LEONE, Bert LOFTON, James LOPEZ, Clayton. LOWE, Woodrow. LYNN, Ron. MADDEN, John. MADDOCK, Bob MADRO, Joe MALAVASI, Ray. MARINOVICH, Marv MARSHALL, John MARTIN, Don MARTINDALE, Don MARTINDEZ, George Mc CABE, Richard McELWAIN, Jim.	Ohio State Stanford. Nevada Alabama Mt. Union Cal Poly, San Luis Obispo Notre Dame Ohio State Mississippi State Southern California Washington State Harvard Defiance College Northwestern Oklahoma State Pittsburgh Eastern Washington	. 1979-88, 1991-92
LEONE, Bert LOFTON, James LOPEZ, Clayton. LOWE, Woodrow. LYNN, Ron. MADDEN, John. MADDOCK, Bob MADRO, Joe MALAVASI, Ray. MARINOVICH, Marv MARSHALL, John MARTIN, Don MARTINDALE, Don MARTINDEZ, George. Mc CABE, Richard. McELWAIN, Jim. McKINNEY, Odis	Ohio State Stanford. Nevada Alabama Mt. Union Cal Poly, San Luis Obispo Notre Dame Ohio State Mississippi State Southern California Washington State Harvard Defiance College Northwestern Oklahoma State Pittsburgh Eastern Washington Colorado	. 1979-88, 1991-92
LEONE, Bert LOFTON, James LOPEZ, Clayton. LOWE, Woodrow. LYNN, Ron. MADDEN, John. MADDOCK, Bob MADRO, Joe MALAVASI, Ray. MARINOVICH, Marv MARSHALL, John MARTIN, Don MARTINDALE, Don MARTINEZ, George. Mc CABE, Richard. McELWAIN, Jim. McKINNEY, Odis MEYERS, Bill	Ohio State Stanford. Nevada Alabama Mt. Union Cal Poly, San Luis Obispo Notre Dame Ohio State Mississippi State Southern California Washington State Harvard Defiance College Northwestern Oklahoma State Pittsburgh Eastern Washington Colorado Stanford.	. 1979-88, 1991-92
LEONE, Bert LOFTON, James LOPEZ, Clayton. LOWE, Woodrow. LYNN, Ron. MADDEN, John. MADDOCK, Bob MADRO, Joe MALAVASI, Ray. MARINOVICH, Marv MARSHALL, John MARTIN, Don MARTINDALE, Don MARTINEZ, George. Mc CABE, Richard. McELWAIN, Jim. McKINNEY, Odis MEYERS, Bill	Ohio State Stanford. Nevada Alabama Mt. Union Cal Poly, San Luis Obispo Notre Dame Ohio State Mississippi State Southern California Washington State Harvard Defiance College Northwestern Oklahoma State Pittsburgh Eastern Washington Colorado	. 1979-88, 1991-92
LEONE, Bert LOFTON, James LOPEZ, Clayton. LOWE, Woodrow. LYNN, Ron. MADDEN, John. MADDOCK, Bob MADRO, Joe MALAVASI, Ray. MARINOVICH, Marv MARSHALL, John MARTIN, Don MARTINDALE, Don MARTINDEZ, George. Mc CABE, Richard. McELWAIN, Jim. McKINNEY, Odis MEYERS, Bill MICHAELS, Walt	Ohio State Stanford. Nevada Alabama Mt. Union Cal Poly, San Luis Obispo Notre Dame Ohio State Mississippi State Southern California Washington State Harvard Defiance College Northwestern Oklahoma State Pittsburgh Eastern Washington Colorado Stanford.	. 1979-88, 1991-92
LEONE, Bert LOFTON, James LOPEZ, Clayton. LOWE, Woodrow LYNN, Ron MADDEN, John. MADDOCK, Bob MADRO, Joe MALAVASI, Ray MARINOVICH, Marv MARSHALL, John MARTIN, Don MARTINDALE, Don MARTINDALE, George Mc CABE, Richard McELWAIN, Jim. McKINNEY, Odis MEYERS, Bill MICHAELS, Walt MICHALCZIK, Jim	Ohio State Stanford. Nevada Alabama Mt. Union Cal Poly, San Luis Obispo Notre Dame Ohio State Mississippi State Southern California Washington State Harvard Defiance College Northwestern Oklahoma State Pittsburgh Eastern Washington Colorado Stanford. Washington & Lee. Washington & Lee. Washington & Lee. Washington State	. 1979-88, 1991-92
LEONE, Bert LOFTON, James LOPEZ, Clayton. LOWE, Woodrow LYNN, Ron MADDEN, John. MADDOCK, Bob MADRO, Joe MALAVASI, Ray MARINOVICH, Marv MARSHALL, John MARTIN, Don MARTINDALE, Don MARTINEZ, George Mc CABE, Richard McELWAIN, Jim. McKINNEY, Odis MEYERS, Bill MICHAELS, Walt MICHALCZIK, Jim MILLARD, Keith	Ohio State Stanford. Nevada Alabama Mt. Union Cal Poly, San Luis Obispo Notre Dame Ohio State Mississippi State Southern California Washington State Harvard Defiance College Northwestern Oklahoma State Pittsburgh Eastern Washington Colorado Stanford. Washington & Lee. Washington State	. 1979-88, 1991-92
LEONE, Bert LOFTON, James LOPEZ, Clayton. LOWE, Woodrow LYNN, Ron MADDEN, John MADDOCK, Bob MADRO, Joe MALAVASI, Ray MARINOVICH, Marv MARSHALL, John MARTIN, Don MARTINDALE, Don MARTINEZ, George Mc CABE, Richard McELWAIN, Jim McKINNEY, Odis MEYERS, Bill MICHAELS, Walt MICHALCZIK, Jim MILLARD, Keith MISCHAK, Bob	Ohio State Stanford. Nevada Alabama Mt. Union Cal Poly, San Luis Obispo Notre Dame Ohio State Mississippi State Southern California Washington State Harvard Defiance College. Northwestern Oklahoma State Pittsburgh Eastern Washington Colorado Stanford. Washington & Lee Washington State Washington State	. 1979-88, 1991-92
LEONE, Bert LOFTON, James LOPEZ, Clayton. LOWE, Woodrow LYNN, Ron MADDEN, John MADDOCK, Bob MADRO, Joe MALAVASI, Ray MARINOVICH, Marv MARSHALL, John MARTIN, Don MARTINDALE, Don MARTINEZ, George Mc CABE, Richard McELWAIN, Jim. McKINNEY, Odis MEYERS, Bill MICHAELS, Walt MICHALCZIK, Jim MILLARD, Keith MISCHAK, Bob MOORE, Myrel	Ohio State Stanford. Nevada Alabama Mt. Union. Cal Poly, San Luis Obispo Notre Dame. Ohio State Mississippi State Southern California Washington State Harvard Defiance College. Northwestern Oklahoma State Pittsburgh Eastern Washington Colorado Stanford. Washington State Washington & Lee. Washington State Army 1973 California-Davis	. 1979-88, 1991-92
LEONE, Bert LOFTON, James LOPEZ, Clayton. LOWE, Woodrow LYNN, Ron MADDEN, John MADDOCK, Bob MADRO, Joe MALAVASI, Ray MARINOVICH, Marv MARSHALL, John MARTIN, Don MARTINDALE, Don MARTINEZ, George Mc CABE, Richard McELWAIN, Jim McKINNEY, Odis MEYERS, Bill MICHAELS, Walt MICHALCZIK, Jim MILLARD, Keith MISCHAK, Bob MOORE, Myrel MORGAN, Chris	Ohio State Stanford. Nevada Alabama Mt. Union Cal Poly, San Luis Obispo Notre Dame Ohio State Mississippi State Southern California Washington State Harvard Defiance College. Northwestern Oklahoma State Pittsburgh Eastern Washington Colorado Stanford. Washington State Washington State Pittsburgh California Under College Northwestern Oklahoma State Pittsburgh Castern Washington Colorado Stanford. Washington & Lee Washington State Washington State Army 1973 California-Davis Colorado	. 1979-88, 1991-92
LEONE, Bert LOFTON, James LOPEZ, Clayton. LOWE, Woodrow LYNN, Ron MADDEN, John MADDOCK, Bob MADRO, Joe MALAVASI, Ray MARINOVICH, Marv MARSHALL, John MARTIN, Don MARTINDALE, Don MARTINEZ, George Mc CABE, Richard McELWAIN, Jim McKINNEY, Odis MEYERS, Bill MICHAELS, Walt MICHALCZIK, Jim MILLARD, Keith MISCHAK, Bob MOORE, Myrel MORGAN, Chris	Ohio State Stanford. Nevada Alabama Mt. Union. Cal Poly, San Luis Obispo Notre Dame. Ohio State Mississippi State Southern California Washington State Harvard Defiance College. Northwestern Oklahoma State Pittsburgh Eastern Washington Colorado Stanford. Washington State Washington & Lee. Washington State Army 1973 California-Davis	. 1979-88, 1991-92
LEONE, Bert LOFTON, James LOPEZ, Clayton. LOWE, Woodrow. LYNN, Ron MADDEN, John. MADDOCK, Bob MADRO, Joe MALAVASI, Ray. MARINOVICH, Marv MARSHALL, John MARTIN, Don MARTINDALE, Don MARTINEZ, George. Mc CABE, Richard. McELWAIN, Jim. McKINNEY, Odis MEYERS, Bill MICHAELS, Walt MICHALCZIK, Jim MILLARD, Keith MISCHAK, Bob MOORE, Myrel MORGAN, Chris MORTON, John.	Ohio State Stanford. Nevada Alabama Mt. Union Cal Poly, San Luis Obispo Notre Dame Ohio State Mississippi State Southern California Washington State Harvard Defiance College. Northwestern Oklahoma State Pittsburgh Eastern Washington Colorado Stanford. Washington State Washington State Pittsburgh California Under College Northwestern Oklahoma State Pittsburgh Castern Washington Colorado Stanford. Washington & Lee Washington State Washington State Army 1973 California-Davis Colorado	. 1979-88, 1991-92
LEONE, Bert LOFTON, James LOPEZ, Clayton. LOWE, Woodrow. LYNN, Ron. MADDEN, John. MADDOCK, Bob MADRO, Joe MALAVASI, Ray. MARINOVICH, Marv MARSHALL, John MARTIN, Don MARTINDALE, Don MARTINEZ, George. Mc CABE, Richard. McELWAIN, Jim. McKINNEY, Odis MEYERS, Bill MICHAELS, Walt MICHALCZIK, Jim MILLARD, Keith MISCHAK, Bob MOORE, Myrel MORGAN, Chris MORTON, John. NICOLAU, Nick	Ohio State Stanford. Nevada Alabama Mt. Union Cal Poly, San Luis Obispo Notre Dame. Ohio State Mississippi State Southern California Washington State Harvard Defiance College. Northwestern Oklahoma State Pittsburgh Eastern Washington Colorado Stanford. Washington State Washington & Lee Washington State Army 1973 California-Davis Colorado Western Michigan Southern Connecticut.	. 1979-88, 1991-92
LEONE, Bert LOFTON, James LOPEZ, Clayton. LOWE, Woodrow. LYNN, Ron. MADDEN, John. MADDOCK, Bob MADRO, Joe MALAVASI, Ray. MARINOVICH, Marv MARSHALL, John MARTINDALE, Don MARTINDEZ, George. Mc CABE, Richard. McELWAIN, Jim. McKINNEY, Odis MEYERS, Bill MICHALCZIK, Jim MILLARD, Keith MISCHAK, Bob MOORE, Myrel MORGAN, Chris MORTON, John. NICOLAU, Nick NORVELL, Jay.	Ohio State Stanford. Nevada Alabama Mt. Union Cal Poly, San Luis Obispo Notre Dame Ohio State Mississippi State Southern California Washington State Harvard Defiance College. Northwestern Oklahoma State Pittsburgh Eastern Washington Colorado Stanford. Washington State Washington State Pittsburgh California Stanford. Washington State Army 1973 California-Davis Colorado Western Michigan	. 1979-88, 1991-92

DACAC Frod	. Ohio State	2001.06
	. Wyoming	
	. Kansas	
	. Weber State	
	. Alabama	
	. Penn State	
	. San Francisco State	
POLONCHEK, John	. Michigan State	. 1967-71
RATHMAN, Tom	. Nebraska	. 2007-08
RAUCH, John	. Georgia	. 1963-65
	. Michigan State	
	Long Beach State	
	Black Hills State	
	Oregon	
	LSU	
	. Western State (Colo.)	
	Stephen F. Austin	
	. Washington State	
	. Stanford	
RYAN, Rob	. Southwestern Oklahoma State	. 2004-08
SARKISIAN, Steve	. Brigham Young	2004
SCANGARELLO, Rich	. Sacramento State	2009
SCANNELLA, Joe	. Lehigh	, 1987-93
	. Colorado State	
	. Utah State	
	Stanford	
	. New Mexico.	
	Maryland State	
	. UCLA	
	. University of the South	
	. Wisconsin	
	. Fresno State	
	. Jackson State	
SPENCER, Kevin	. Springfield	. 1995-97
SPENCER, Oliver	. Kansas	. 1962-79
STANTON, Jack	. North Carolina State	. 1989-94
STEVENS. Garv	. John Carroll	. 1998-00
	. William & Mary	
	Portland State	
	. Northern Arizona	
	. Cal Poly San Luis Obispo	
	. Morehead State.	
*		
	Long Beach State	
	. Ohio State	
	. San Jose State	
	. U.C. Santa Barbara1982	
	. Alabama	
WARREN, Jimmy	. Illinois	. 1987-88
WASHINGTON, Lionel	. Tulane	2009
WAUFLE, Mike	. Utah State	. 1998-03
WHITE, Mike	. California	. 1990-94
	. Cal Poly, San Luis Obispo	
	Southern Methodist	
	California	
WILSON Mike	. California	
	. Washington State	. 1995-96
WOOD, Dick		. 1995-96 . 1969-70

ALL-TIME RAIDERS PLAYERS

	_A _		
ACKERMAN, Rick	. Memphis State	.DT	.1984, 1987
	. Texas A&M		
	. Memphis State		
	. East Carolina		
	. South Carolina		
	New Mexico		
	. Kansas State		
	Penn State		
	. Houston		
	. Arizona State		
ALLEN, Jackie	. Baylor	.DB	1969
ALLEN, Marcus	. Southern California	.RB	1982-92
	. Stanford		
	. Yankton		
	. Arizona State		
	. San Jose State		
	Fort Valley State		
	. UCLA		
	Oregon		
	. Texas Christian		
	Florida		
	. Northwestern		
ASHMORE, Darryl	. Northwestern	.G-T	1998-01
	. Central Oklahoma		
	. California		
ATKINS, Larry	. UCLA	.LB	2003
ATKINS, Pervis	. New Mexico State	.WR	1965-66
ATKINSON, George	. Morris Brown	.DB	1968-77
	—B—		
DADOED D. I	_	0.7	0000 00
	. Stanford		
BAHR, Chris	Stanford	.K	1980-88
BAHR, Chris	Stanford	.K	1980-88
BAHR, Chris BAKER, Rashad BALDWIN, Keith	Stanford Penn State Tennessee Texas A&M	.K	1980-88 2007-08 1988
BAHR, Chris BAKER, Rashad BALDWIN, Keith BALL, Eric	Stanford Penn State Tennessee Texas A&M UCLA	.K	1980-88 2007-08 1988 1995
BAHR, Chris BAKER, Rashad BALDWIN, Keith BALL, Eric BALL, Jerry	Stanford Penn State Tennessee Texas A&M UCLA Southern Methodist	.K	1980-88 2007-08 1988 1995 1994-96
BAHR, Chris BAKER, Rashad BALDWIN, Keith BALL, Eric BALL, Jerry BANASZAK, Pete BANKS, Estes	Stanford Penn State Tennessee Texas A&M UCLA Southern Methodist Miami Colorado	.K	1980-88 2007-08 1988 1995 1994-96 1966-78 1967
BAHR, Chris BAKER, Rashad BALDWIN, Keith BALL, Eric BALL, Jerry BANASZAK, Pete BANKS, Estes BANKSTON, Warren	Stanford Penn State Tennessee Texas A&M UCLA Southern Methodist Miami Colorado Tulane	.K	1980-88 2007-08 1988 1995 1994-96 1966-78 1967 1973-78
BAHR, Chris BAKER, Rashad BALDWIN, Keith BALL, Eric BALL, Jerry BANASZAK, Pete BANKS, Estes BANKSTON, Warren BANSAVAGE, AI	Stanford Penn State Tennessee Texas A&M UCLA Southern Methodist Miami Colorado Tulane Southern California	.K	1980-88 2007-08 1988 1995 1994-96 1966-78 1967 1973-78
BAHR, Chris BAKER, Rashad BALDWIN, Keith BALL, Eric BALL, Jerry BANASZAK, Pete BANKS, Estes BANKSTON, Warren BANSAVAGE, AI BARBEE, Joe	Stanford Penn State Tennessee Texas A&M UCLA Southern Methodist Miami Colorado Tulane Southern California Kent State	.K	1980-88 2007-08 1988 1995 1994-96 1967-78 1967 1961 1960
BAHR, Chris BAKER, Rashad BALDWIN, Keith BALL, Eric BALL, Jerry BANASZAK, Pete BANKS, Estes BANKSTON, Warren BANSAVAGE, AI BARBEE, Joe BARKSDALE, Rod	Stanford Penn State Tennessee Texas A&M UCLA Southern Methodist Miami Colorado Tulane Southern California Kent State Arizona	.K	1980-88 2007-08 1988 1995 1994-96 1967 1967 1961 1960 1986
BAHR, Chris BAKER, Rashad BALDWIN, Keith BALL, Eric BALL, Jerry BANASZAK, Pete BANKS, Estes BANKSTON, Warren BANSAVAGE, AI BARBEE, Joe BARKSDALE, Rod BARNES, Jeff	Stanford Penn State Tennessee Texas A&M UCLA Southern Methodist Miami Colorado Tulane Southern California Kent State Arizona California	.K	1980-88 2007-08 1988 1995 1994-96 1967 1967 1961 1960 1986 197-87
BAHR, Chris BAKER, Rashad BALDWIN, Keith BALL, Eric BALL, Jerry BANASZAK, Pete BANKS, Estes BANKSTON, Warren BANSAVAGE, AI BARBEE, Joe BARKSDALE, Rod BARNES, Jeff BARNES, Larry	Stanford Penn State Tennessee Texas A&M UCLA Southern Methodist Miami Colorado Tulane Southern California Kent State Arizona California Colorado State	.K	1980-88 2007-08 1988 1995 1994-96 1967 1967 1961 1960 1986 1986 1977-87
BAHR, Chris BAKER, Rashad BALDWIN, Keith BALL, Eric BALL, Jerry BANASZAK, Pete BANKS, Estes BANKSTON, Warren BANSAVAGE, AI BARBEE, Joe BARKSDALE, Rod BARNES, Larry BARNES, Pat	Stanford Penn State Tennessee Texas A&M UCLA Southern Methodist Miami Colorado Tulane Southern California Kent State Arizona California Colorado State California	.K	1980-88 2007-08 1985 1995 1994-96 1966-78 1967 1961 1960 1986 1977-87 1960 1998
BAHR, Chris BAKER, Rashad BALDWIN, Keith BALL, Eric BALL, Jerry BANASZAK, Pete BANKS, Estes BANKSTON, Warren BANSAVAGE, AI BARBEE, Joe BARKSDALE, Rod BARNES, Jeff BARNES, Larry BANNES, Pat BARNES, Rodrigo	Stanford Penn State Tennessee Texas A&M UCLA Southern Methodist Miami Colorado Tulane Southern California Kent State Arizona California Colorado State California Rice	.K	1980-88 2007-08 1988 1995 1994-96 1966-78 1967 1961 1960 1986 1986 1986 1998 1998
BAHR, Chris BAKER, Rashad BALDWIN, Keith BALL, Eric BALL, Jerry BANASZAK, Pete BANKS, Estes BANKSTON, Warren BANSAVAGE, AI BARBEE, Joe BARKSDALE, Rod BARNES, Jeff BARNES, Larry BARNES, Radigo BARNWELL, Malcolm	Stanford Penn State Tennessee Texas A&M UCLA Southern Methodist Miami Colorado Tulane Southern California Kent State Arizona California Colorado State California Rice Virginia Union	.K	1980-88 2007-08 1988 1995 1994-96 1967 1967 1961 1960 1986 1977-87 1960 1998 1976 1976 1976 1976 1976
BAHR, Chris BAKER, Rashad BALDWIN, Keith BALL, Eric BALL, Jerry BANASZAK, Pete BANKS, Estes BANKSTON, Warren BANSAVAGE, AI BARBEE, Joe BARKSDALE, Rod BARNES, Jeff BARNES, Larry BARNES, Pat BARNES, Rodrigo BARNWELL, Malcolm BARRETT, Jan	Stanford Penn State Tennessee Texas A&M UCLA Southern Methodist Miami Colorado Tulane Southern California Kent State Arizona California Colorado State California Fise Virginia Union Fresno State	.K	1980-88 2007-08 1988 1995 1994-96 1967 1967 1961 1960 1986 1977-87 1960 1998 1976 1998 1976 1998 1976
BAHR, Chris BAKER, Rashad BALDWIN, Keith BALL, Eric BALL, Jerry BANASZAK, Pete BANKS, Estes BANKSTON, Warren BANSAVAGE, AI BARBEE, Joe BARKSDALE, Rod BARNES, Jeff BARNES, Larry BARNES, Pat BARNES, Rodrigo BARNWELL, Malcolm BARRETT, Jan BARTLEWSKI, Rich	Stanford Penn State Tennessee Texas A&M UCLA Southern Methodist Miami Colorado Tulane Southern California Kent State Arizona California Colorado State California Rice Virginia Union	.K	1980-88 2007-08 1988 1995 1994-96 1967 1967 1960 1986 1977-87 1960 1998 1976 1981-84 1990
BAHR, Chris BAKER, Rashad BALDWIN, Keith BALL, Eric BALL, Jerry BANASZAK, Pete BANKS, Estes BANKSTON, Warren BANSAVAGE, AI BARBEE, Joe BARKSDALE, Rod BARNES, Jeff BARNES, Larry BARNES, Pat BARNES, Rodrigo BARNWELL, Malcolm BARRETT, Jan BARTLEWSKI, Rich BARTON, Eric BATES, Patrick	Stanford Penn State Tennessee Texas A&M UCLA Southern Methodist Miami Colorado Tulane Southern California Kent State Arizona California Colorado State California Rice Virginia Union Fresno State Fresno State Maryland Texas A&M	.K	1980-88 2007-08 1988 1995 1994-96 1967 1967 1960 1986 1986 1996 1998 1976 1998 1976 1998 1999-03 1999-03 1999-03
BAHR, Chris BAKER, Rashad BALDWIN, Keith BALL, Eric BALL, Jerry BANASZAK, Pete BANKS, Estes BANKSTON, Warren BANSAVAGE, AI BARBEE, Joe BARKSDALE, Rod BARNES, Jeff BARNES, Larry BARNES, Pat BARNES, Rodrigo BARNWELL, Malcolm BARRETT, Jan BARTLEWSKI, Rich BARTON, Eric BATES, Patrick BELCHER, Kevin	Stanford Penn State Tennessee Texas A&M UCLA Southern Methodist Miami Colorado Tulane Southern California Kent State Arizona California Colorado State California Rice Virginia Union Fresno State Maryland Texas A&M Wisconsin	.K	1980-88 2007-08 1988 1995 1994-96 1967 1967 1961 1960 1986 1978-87 1960 1998 1976 1998 1976 1998 1999-03 1999-03 1993-94 1985
BAHR, Chris BAKER, Rashad BALDWIN, Keith BALL, Eric BALL, Jerry BANASZAK, Pete BANKS, Estes BANKSTON, Warren BANSAVAGE, AI BARBEE, Joe BARKSDALE, Rod BARNES, Jeff BARNES, Larry BARNES, Rodrigo BARNUELL, Malcolm BARRETT, Jan BARTLEWSKI, Rich BARTON, Eric BATES, Patrick BELCHER, Kevin BELL, Anthony	Stanford Penn State Tennessee Texas A&M UCLA Southern Methodist Miami Colorado Tulane Southern California Kent State Arizona California Colorado State California Cilifornia Colorado State California Tulane Southern California Colorado State California Texas A&M Wisconsin Michigan State	.K	1980-88 2007-08 1988 1995 1994-96 1967 1967 1961 1960 1986 1977-87 1960 1998 1976 1998 1976 1999 1999-03 1999-03 1985 1992
BAHR, Chris BAKER, Rashad BALDWIN, Keith BALL, Eric BALL, Jerry BANASZAK, Pete BANKS, Estes BANKSTON, Warren BANSAVAGE, AI BARBEE, Joe BARKSDALE, Rod BARNES, Jeff BARNES, Larry BARNES, Pat BARNES, Rodrigo BARNWELL, Malcolm BARRETT, Jan BARTLEWSKI, Rich BARTON, Eric BATES, Patrick BELCHER, Kevin BELL, Anthony BELL, Greg	Stanford Penn State Tennessee Texas A&M UCLA Southern Methodist Miami Colorado Tulane Southern California Kent State Arizona California Colorado State California Rice Virginia Union Fresno State Fresno State Maryland Texas A&M Wisconsin Michigan State Notre Dame	.K	1980-88 2007-08 1985 1994-96 1966-78 1967 1960 1986 1973-78 1960 1986 1978-7 1960 1998 1976 1981-84 1990 1999-03 1993-94 1995 1995 1992 1990
BAHR, Chris BAKER, Rashad BALDWIN, Keith BALL, Eric BALL, Jerry BANASZAK, Pete BANKS, Estes BANKSTON, Warren BANSAVAGE, AI BARBEE, Joe BARKSDALE, Rod BARNES, Jeff BARNES, Larry BARNES, Pat BARNES, Rodrigo BARNWELL, Malcolm BARRETT, Jan BARTLEWSKI, Rich BARTEN, Eric BATES, Patrick BELCHER, Kevin BELL, Anthony BELL, Greg BELL, Joe	Stanford Penn State Tennessee Texas A&M UCLA Southern Methodist Miami Colorado Tulane Southern California Kent State Arizona California Colorado State California Rice Virginia Union Fresno State Fresno State Maryland Texas A&M Wisconsin Michigan State Norfolk State Norfolk State Norfolk State	.K	1980-88 2007-08 1985 1995 1966-78 1967 1961 1960 1986 1978-78 1960 1998 1976 1998 1976 1993-94 1999-03 1993-94 1995 1992 1990 1999
BAHR, Chris BAKER, Rashad BALDWIN, Keith BALL, Eric BALL, Jerry BANASZAK, Pete BANKS, Estes BANKSTON, Warren BANSAVAGE, AI BARBEE, Joe BARKSDALE, Rod BARNES, Jeff BARNES, Pat BARNES, Pat BARNES, Rodrigo BARNWELL, Malcolm BARRETT, Jan BARTLEWSKI, Rich BARTLEWSKI, Rich BARTES, Patrick BELCHER, Kevin BELL, Anthony BELL, Greg BELL, Joe BELL, Joe BELL, Joe	Stanford Penn State Tennessee Texas A&M UCLA Southern Methodist Miami Colorado Tulane Southern California Kent State Arizona California Colorado State California Rice Virginia Union Fresno State Fresno State Maryland Texas A&M Wisconsin Michigan State Notre Dame Norfolk State Ieans Ieans Incolorado Incolora	.K	1980-88 2007-08 1988 1995 1994-96 1967 1967 1960 1986 1986 1996 1998 1976 1998 1993-94 1993-94 1992 1992 1999 1979 1979 1979
BAHR, Chris BAKER, Rashad BALDWIN, Keith BALL, Eric BALL, Jerry BANASZAK, Pete BANKS, Estes BANKSTON, Warren BANSAVAGE, AI BARBEE, Joe BARKSDALE, Rod BARNES, Jeff BARNES, Larry BARNES, Pat BARNES, Rodrigo BARNWELL, Malcolm BARRETT, Jan BARTLEWSKI, Rich BARTON, Eric BATES, Patrick BELCHER, Kevin BELL, Anthony BELL, Greg BELL, Joe BELL, Joe BELL, Nick BELWAY, Brian	Stanford Penn State Tennessee Texas A&M UCLA Southern Methodist Miami Colorado Tulane Southern California Kent State Arizona California Colorado State California Hice Virginia Union Fresno State Maryland Texas A&M Wisconsin Michigan State Notre Dame Norfolk State Ivana Calgary	.K	1980-88 2007-08 1988 1995 1996-78 1967 1961 1960 1986 1978-7 1960 1996 1998 1976 1998 1996 1999-03 1999-03 1992 1992 1990 1979 1979 1987
BAHR, Chris BAKER, Rashad BALDWIN, Keith BALL, Eric BALL, Jerry BANASZAK, Pete BANKS, Estes BANKSTON, Warren BANSAVAGE, AI BARBEE, Joe BARKSDALE, Rod BARNES, Jeff BARNES, Larry BARNES, Pat BARNES, Rodrigo BARNWELL, Malcolm BARRETT, Jan BARTLEWSKI, Rich BARTON, Eric BATES, Patrick BELCHER, Kevin BELL, Anthony BELL, Greg BELL, Joe BELL, Joe BELL, Joe BELL, Nick BELLWAY, Brian BENDER, Wes	Stanford Penn State Tennessee Texas A&M UCLA Southern Methodist Miami Colorado Tulane Southern California Kent State Arizona California Colorado State California Rice Virginia Union Fresno State Fresno State Maryland Texas A&M Wisconsin Michigan State Notre Dame Norfolk State lowa Calagary Southern California	.K	1980-88 2007-08 1995 1994-96 1966-78 1967 1960 1986 1973-78 1960 1986 1976 1998 1976 1981-84 1990 1999-03 1999-03 1995 1992 1990 1999 1999 1999 1999 1999 1999 1999 1999 1999 1999 1999 1999 1991
BAHR, Chris BAKER, Rashad BALDWIN, Keith BALL, Eric BALL, Jerry BANASZAK, Pete BANKS, Estes BANKSTON, Warren BANSAVAGE, AI BARBEE, Joe BARKSDALE, Rod BARNES, Jeff BARNES, Larry BARNES, Pat BARNES, Rodrigo BARNWELL, Malcolm BARRETT, Jan BARTLEWSKI, Rich BARTON, Eric BATES, Patrick BELCHER, Kevin BELL, Anthony BELL, Greg BELL, Joe BELL, Joe BELL, Nick BELWAY, Brian BENDER, Wes BENSON, Duane	Stanford Penn State Tennessee Texas A&M UCLA Southern Methodist Miami Colorado Tulane Southern California Kent State Arizona California Colorado State California Hice Virginia Union Fresno State Maryland Texas A&M Wisconsin Michigan State Notre Dame Norfolk State Ivana Calgary	.K	1980-88 2007-08 1985 1995 1994-96 1966-78 1967 1960 1986 1977-87 1960 1998 1976 1981-84 1990 1993-94 1995 1995 1995 1995 1997 1991

DECC Dufus	. South Carolina State	DB	1070
	. Georgia Tech		
	. Notre Dame		
	. Colorado		
BILETNIKOFF, Fred	. Florida State	.WR	1965-78
BIRD. Rodger	. Kentucky	.DB	1966-68
	. Houston		
	Fresno State		
	Boise State		
	. Kentucky		
	. Cal State-Hayward		
BONNESS, Rik	. Nebraska	.LB	1976
BOOTHE, Kevin	. Cornell	.G	2006
	. Cincinnati		
	San Diego State		
	. Oklahoma		
	East Texas State		
	. Southern Methodist		
	. California		
BRADSHAW, Morris	. Ohio State	.WR	1974-81
BRANCH, Calvin	. Colorado State	.DB	. 1997-00. 2005
	. Colorado		
	Connecticut.		
BRANTON, Gene	. Texas Southern	.IE	1967
BRAVO, Alex	. Cal Poly, San Luis Obispo	.DB	1960-61
	. Colorado		
BREECH, Jim	. California	.K	1978-79
BREWINGTON, Jim	. North Carolina College	.T	1961
BRIGHAM Jeremy	. Washington	TF	1998-02
BROMELL Lorenzo	. Clemson	DE	2003
BROOKS Agron	Virginia	OB	2006
	Fresno State		
	North Carolina		
	. Miami		
BROWN, Bob	. Nebraska	.T	1971-73
BROWN. Charles	. Houston	.T	1962
	. McNeese State		
	Notre Dame		
	Fresno State		
	. Texas Christian		
	. Boston College		
	. Southern California		
BROWN, Ron	. Arizona State	.DB	1990
	. Notre Dame		
	. Grambling		
	Boston College		
	Southern California		
	. Washington		
BRUCE, Aundray	. Auburn	.DE	1992-98
BRUNSON, Larry	. Colorado	.WR	1978-79
BRYANT, Tony	. Florida State	.DE	1999-02
BRYANT Warren	. Kentucky	Т	1984
	Louisville		
	. Miami (Fla.)		
	. Southern California		
BUCZKOWSKI, Bob	. Pittsburgh	.DE	1987
	. Boston University		
	. Stanford		
	. Catawba		
	. Michigan		
	. Georgia Tech		
	. Mississippi		
•	North Carolina		
	. Louisville		
	. Wayne State		
BYRD, Darryl	. Illinois	.LB	. 1983-84, 1987
•			

	. Washington		
CALHOUN, Rick	. Cal State-Fullerton	.RB	1987
CAMARILLO Rich	. Washington	P	1996
	. Maryland		
CAMPBELL. Stan	. lowa State	.G	1962
	. Ohio State		
CANNON, Billy	. Louisiana State	.TE	1964-69
CARLISLE Cooper	. Florida	G	2007-08
	. Northwest Oklahoma		
CARR, Chris	. Boise State	.CB	2005-07
CARRINGTON Darren	. Northern Arizona	DR	1996
	. Pittsburgh		
CARTER. Louis	. Maryland	.RB	1975
	. Mississippi		
CARTER, Russell	. Southern Methodist	.DB	1988-89
CASH Kerry	. Texas	TE	1995
	. Notre Dame		
CAVALLI, Carmen	. Richmond	.DE	1960
CELOTTO Mario	. Southern California	I B	1090 91
CHANDLER, Bob	. Southern California	.WR	1980-82
CHAPMAN, Ted	. Maryland	.DE	1987
	. Syracuse		
CHESTER, Raymond	. Morgan State	.TE	1970-72, 1978-81
CHRISTENSEN Todd	. Brigham Young	RR-TF	1979-88
OHIOTENOLIN, IOUU	. Diignam roung		
CHRISTENSON, Brandon	. Northwest Oklahoma State	IE	
CHURCHWELL, Hansen	. Mississippi	.DT	1960
	. Illinois		
CLAY, John	. Missouri	.T	1987
CLEMONS Chris	. Georgia	I B-DF	2007
	. Miami		
COLEMAN, Kenyon	. UCLA	.DE	
COLEMAN Bod	. East Carolina	DT	1999-03
	. Penn State		
COLLINS, Mo	. Florida	.G-T	1998-03
COLLONS Forric	. California	DT	1003
	. Ohio State		
COMBS. Derek	. Ohio State	.DB	
	. Maryland		
CONNERS, Dan	. Miami	.LB	1964-74
CONWAY Brett	. Penn State	K	2000
	. Richmond		
COOPER, Chris	. Nebraska-Omaha	.DT	2001-03
COOPER Farl	. Rice	TE	1086
COOPER, Jarrod	. Kansas State	.DB	2004-07
COOPER Marquis	. Washington	IB	2008
	. Miami		
CORMIER, Joe	. Southern California	.LB	1987
COSTA Dave	. Utah	DT	1963-65
	. Central Connecticut		
CRAIG, Dobie	. Howard Payne	.WR	1962-63
	. Nebraska		
	. Florida State		
CROW. Wavne	. California	.RB-DB	1960-61
	. Oklahoma		
	. Central Florida		
CUNNINGHAM Rick	. Texas A & M	.T	1996-98
CURRY, Ronaid	. North Carolina	.vvH	2002-08
	_D _		
	=		
DALBY, Dave	. UCLA	.C-G	1972-85
	.UCLA		
	. Prairie View		
DANIELS, David	. Florida A&M	.DT	1966
	. Washington		
DAVIDSON, Cotton	. Baylor	.QB	1962-69
	. UCLA		
DAVIS, Clarence	. Southern California	.KR	19/1-78
-,			

DAV///0. C	Th - 014-1-1	V	1000
	. The Citadel		
	. Southern		
	. Illinois		
DAVIS, Mike	. Colorado	.DB	1978-85
DAVIS. Scott	. Illinois	.DE	. 1988-91.1994
	. Arizona State		
	Southern Mississippi		
	. Wyoming		
	. Michigan		
	. California Lutheran		
DICKERSON, Eric	. Southern Methodist	.RB	
DICKEY, Eldridge	. Tennessee State	.WR	1968-71
DICKINSON BO	. Southern Mississippi	RB	1964
	. Virginia		
	. Virginia Tech		
	. Wisconsin		
	. South Carolina		
DIXON, Hewritt	. Florida A&M	.RB	1966-70
DIXON, Rickey	. Oklahoma	.DB	
	. North Carolina		
	Pittsburgh		
	. Southern California		
	. Grambling		
DOUGHERTY, Bob	. Kentucky	.LB	1960-63
	. Michigan		
	Ohio State		
	. New Hampshire		
	. New Mexico		
DUNN, David	. Fresno State	.WR-KR	2000-01
DWIGHT. Tim	. lowa	.WR	
	. Texas A&I		
	. Michigan		
D130N, Mall		.DI-LD	1995
	—E—		
FASON John	. Florida A&M	TF	1968
EACY Omor	Penn State	ED	2005
	. California		
	. Arkansas		
EDWARDS, Kalimba	. South Carolina	.DE	2008
FDWARDS Lloyd	. San Diego State	TF	1969
	. Upper Iowa		
	. Virginia		
ELLIS, Craig	. San Diego State	.KB	1987
	. Boise State		
ELLISON, Glenn	. Arkansas	.RB	
FLUSON Biki	. Southern California	IB	1990-92
	. Texas Christian		
	Oregon State		
	. Louisiana Tech		
EVANS, Vince	. Southern California	.QB	1987-95
	—F—		
E11001110 000	-	. 5	
	. Colorado		
FARGAS, Justin	. Southern California	.RB	2003-08
FELLOWS, Ron	. Missouri	.DB	1987-88
	. North Carolina		
	San Jose State		
	. Southern California		
	. Bakersfield J.C		
FINNERAN, Garry	. Southern California	.DT	1961
	. Southern California		
	. Washington		
	. lowa		
	. Pacific		
	. Northeast Louisiana		
FORD, Cole	. Southern California	.K	1995-97
- ,	. Georgia Tech		
FOSTER Ron	Cal State-Northridge	DB	1007
FRANCIS, Carios	. Texas Tech	.vvH	2004-05

FRANK, Donald	. Winston-Salem	.DB	1994
	. South Carolina		
	. Morgan State		
EDEDDICKON D.	. Morgan State	.DL	1903-00
FREDRICKSON, ROD	. Michigan State	.LB	1994-97
FREEMAN, Mike	. Arizona	.G	. 1988
	. Georgia Tech		
	. Arizona State		
	. Miami		
FULLER, Charles	. San Francisco State	.RB	1961-62
	_G _		
		=	
	. Central Florida		
GAINER, Derrick	. Florida A&M	.RB	1992
GALLEGOS Chon	. San Jose State	QB	1962
,	.lowa		
	. Cal State-Northridge		
	. Delaware		
GARNER, Bob	. Fresno State	.DB	1961-62
GARNER Charlie	. Tennessee	RB :	2001-03
CAPPETT Carl	. New Mexico Highlands	DR	1076 77
	. Tennessee		
GBAJA-BIAMILA, Akbar	. San Diego State	.DE-LB	2003-04
GEORGE, Jeff	. Illinois	.QB	1997-98
	. Sacramento State		
	North Carolina State		
	. Florida State		
GILBERT, Sean	. Pittsburgh	.DT	2003
GILLETT. Fred	. Los Angeles State	.TE	1964
	. Florida A&M		
	. North Texas State		
	. Grambling		
	. San Diego State		
GOGAN. Kevin	. Washington	.G	1994-96
	. North Carolina		
	. Notre Dame		
	. Northern Illinois		
GOLTZ, Rick	. Simon Fraser	.DE	1987
GOLTZ, Rick	. Simon Fraser	.DE	1987
GOLTZ, Rick	. Simon Fraser	.DE	1987
GOLTZ, Rick	. Simon Fraser	.DE	1987 1987 1990
GOLTZ, Rick	Simon Fraser. Oklahoma Cincinnati Stanford	.DE	1987 1987 1990
GOLTZ, Rick GOODLOW, Darryl GORDON, Alex GORDON, Darrien GOSSETT, Jeff	Simon Fraser. Oklahoma Cincinnati Stanford Eastern Illinois	.DE	1987 1987 1990 00, 2002 1988-96
GOLTZ, Rick GOODLOW, Darryl GORDON, Alex GORDON, Darrien GOSSETT, Jeff GRADDY, Sam	Simon Fraser. Oklahoma Cincinnati Stanford Eastern Illinois. Tennessee	.DE	1987 1987 1990 1990 1988-96 1990-92
GOLTZ, Rick GOODLOW, Darryl GORDON, Alex GORDON, Darrien GOSSETT, Jeff GRADDY, Sam	Simon Fraser. Oklahoma Cincinnati Stanford Eastern Illinois. Tennessee	.DE	1987 1987 1990 1990 1988-96 1990-92
GOLTZ, Rick GOODLOW, Darryl GORDON, Alex GORDON, Darrien GOSSETT, Jeff GRADDY, Sam GRAHAM, Aaron	Simon Fraser. Oklahoma Cincinnati Stanford Eastern Illinois. Tennessee Nebraska	.DE	1987 1987 1990 , 2002 1988-96 1990-92 2001
GOLTZ, Rick GOODLOW, Darryl GORDON, Alex GORDON, Darrien GOSSETT, Jeff GRADDY, Sam GRAHAM, Aaron GRAHAM, Derrick	Simon Fraser. Oklahoma Cincinnati Stanford Eastern Illinois. Tennessee Nebraska Appalachian State.	.DE	1987 1987 1990 2002 1988-96 1990-92 2001 1998
GOLTZ, Rick GOODLOW, Darryl GORDON, Alex GORDON, Darrien GOSSETT, Jeff GRADDY, Sam GRAHAM, Aaron GRAHAM, Derrick GRAHAM, Jeff	Simon Fraser. Oklahoma Cincinnati Stanford Eastern Illinois. Tennessee Nebraska Appalachian State Long Beach State	.DE	1987 1987 1990 .00, 2002 1988-96 1990-92 2001 1998 1995
GOLTZ, Rick GOODLOW, Darryl GORDON, Alex GORDON, Darrien GOSSETT, Jeff GRADDY, Sam GRAHAM, Aaron GRAHAM, Derrick GRAHAM, Jeff GRANT, DeLawrence	Simon Fraser. Oklahoma Cincinnati Stanford Eastern Illinois. Tennessee Nebraska Appalachian State. Long Beach State Oregon State.	.DE	1987 1987 1990 9002 1988-96 1990-92 2001 1998 1995 2001-05
GOLTZ, Rick GOODLOW, Darryl GORDON, Alex GORDON, Darrien GOSSETT, Jeff GRADDY, Sam GRAHAM, Aaron GRAHAM, Derrick GRAHAM, Jeff GRANT, DeLawrence	Simon Fraser. Oklahoma Cincinnati Stanford Eastern Illinois. Tennessee Nebraska Appalachian State Long Beach State	.DE	1987 1987 1990 9002 1988-96 1990-92 2001 1998 1995 2001-05
GOLTZ, Rick GOODLOW, Darryl GORDON, Alex GORDON, Darrien GOSSETT, Jeff GRADDY, Sam GRAHAM, Aaron GRAHAM, Derrick GRAHAM, Jeff GRANT, DeLawrence GRAVES, Rory	Simon Fraser. Oklahoma Cincinnati Stanford Eastern Illinois. Tennessee Nebraska Appalachian State. Long Beach State Oregon State. Ohio State	.DE	1987 1987 1990 .0, 2002 1988-96 1990-92 2001 1998 1995 2001-05 1988-91
GOLTZ, Rick GOODLOW, Darryl GORDON, Alex GORDON, Darrien GOSSETT, Jeff GRADDY, Sam GRAHAM, Aaron GRAHAM, Derrick GRAHAM, Jeff GRANT, DeLawrence GRAVES, Rory GRAYSON, David	Simon Fraser. Oklahoma Cincinnati Stanford Eastern Illinois. Tennessee Nebraska Appalachian State Long Beach State Oregon State Oregon Oregon	.DE	1987 1987 1990 .00, 2002 1988-96 1990-92 2001 1998 1995 2001-05 1988-91 1965-70
GOLTZ, Rick GOODLOW, Darryl GORDON, Alex GORDON, Darrien GOSSETT, Jeff GRADDY, Sam GRAHAM, Aaron GRAHAM, Derrick GRAHAM, Jeff GRANT, DeLawrence GRAVES, Rory GRAYSON, David GREEN, Charley	Simon Fraser. Oklahoma Cincinnati Stanford Eastern Illinois. Tennessee Nebraska Appalachian State. Long Beach State Oregon State Oregon Wittenberg	.DE	1987 1987 1990 9002 1988-96 1990-92 2001 1998 1995 2001-05 1988-91 1965-70 1966
GOLTZ, Rick GOODLOW, Darryl GORDON, Alex GORDON, Darrien GOSSETT, Jeff GRADDY, Sam GRAHAM, Aaron GRAHAM, Derrick GRAHAM, Jeff GRANT, DeLawrence GRAVES, Rory GRAYSON, David GREEN, Charley GREEN, Cornell	Simon Fraser. Oklahoma Cincinnati Stanford Eastern Illinois. Tennessee Nebraska Appalachian State. Long Beach State Oregon State Oregon Wittenberg. Central Florida.	.DE .LB	1987 1987 1990 .00, 2002 1988-96 1990-92 2001 1998 1998 2001-05 1988-91 1965-70 1966 2007-08
GOLTZ, Rick GOODLOW, Darryl GORDON, Alex GORDON, Darrien GOSSETT, Jeff GRADDY, Sam GRAHAM, Aaron GRAHAM, Derrick GRAHAM, Jeff GRANT, DeLawrence GRAYES, Rory GRAYSON, David GREEN, Charley GREEN, Cornell GREENWOOD, David	Simon Fraser. Oklahoma Cincinnati Stanford Eastern Illinois. Tennessee Nebraska Appalachian State. Long Beach State Oregon State. Ohio State Oregon Wittenberg Central Florida. Wisconsin	.DE .LB	1987 1987 1990 .00, 2002 .1988-96 1998 1995 2001 1998 1995 1965-70 1966 1968
GOLTZ, Rick GOODLOW, Darryl GORDON, Alex GORDON, Darrien GOSSETT, Jeff GRADDY, Sam GRAHAM, Aaron GRAHAM, Derrick GRAHAM, Jeff GRANT, DeLawrence GRAYES, Rory GRAYSON, David GREEN, Charley GREEN, Cornell GREENWOOD, David	Simon Fraser. Oklahoma Cincinnati Stanford Eastern Illinois. Tennessee Nebraska Appalachian State. Long Beach State Oregon State Oregon Wittenberg. Central Florida.	.DE .LB	1987 1987 1990 .00, 2002 .1988-96 1998 1995 2001 1998 1995 1965-70 1966 1968
GOLTZ, Rick GOODLOW, Darryl GORDON, Alex GORDON, Darrien GOSSETT, Jeff GRADDY, Sam GRAHAM, Aaron GRAHAM, Derrick GRAHAM, Jeff GRANT, DeLawrence GRAVES, Rory GRAYSON, David GREEN, Charley GREEN, Cornell GREENWOOD, David GRIFFITH, Justin	Simon Fraser. Oklahoma Cincinnati Stanford Eastern Illinois. Tennessee Nebraska Appalachian State. Long Beach State Oregon State. Ohio State Oregon Wittenberg Central Florida. Wisconsin Mississippi State	.DE .LB	1987 1987 1990 100, 2002 1988-96 1990-92 2001 1995 2001-05 1988-91 1965-70 1966 2007-08 1988
GOLTZ, Rick GOODLOW, Darryl GORDON, Alex GORDON, Darrien GOSSETT, Jeff GRADDY, Sam GRAHAM, Aaron GRAHAM, Derrick GRAHAM, Jeff GRANT, DeLawrence GRAVES, Rory GRAYSON, David GREEN, Cornell GREENWOOD, David GRIFFITH, Justin GRIMES, Phil	Simon Fraser. Oklahoma Cincinnati Stanford Eastern Illinois. Tennessee Nebraska Appalachian State. Long Beach State Oregon State Oregon Wittenberg Central Florida. Wisconsin Mississippi State Central Missouri	.DE	1987 1987 1990 100, 2002 1988-96 1990-92 2001 1995 2001-05 1988-91 1965-70 1966 2007-08 1988
GOLTZ, Rick GOODLOW, Darryl GORDON, Alex GORDON, Alex GORDON, Darrien GOSSETT, Jeff GRADDY, Sam GRAHAM, Aaron GRAHAM, Derrick GRAHAM, Jeff GRANT, DeLawrence GRAVES, Rory GRAYSON, David GREEN, Charley GREEN, Cornell GREENWOOD, David GRIFFITH, Justin GRIMES, Phil GROSSART, Kyle	Simon Fraser. Oklahoma Cincinnati Stanford Eastern Illinois. Tennessee Nebraska Appalachian State Long Beach State Oregon State Oregon Wittenberg Central Florida Wisconsin Mississippi State Central Missouri Oregon State.	.DE .LB	1987 1987 1990 .0, 2002 1988-96 1990-92 2001 1998 2001-05 1988-91 1965-70 1966 2007-08 1988 2007-08 1988
GOLTZ, Rick GOODLOW, Darryl GORDON, Alex GORDON, Darrien GOSSETT, Jeff GRADDY, Sam GRAHAM, Aaron GRAHAM, Derrick GRAHAM, Jeff GRANT, DeLawrence GRAYSON, David GREEN, Charley GREEN, Cornell GREENWOOD, David GRIFFITH, Justin GRIMES, Phil GROSSART, Kyle GROVE, Jake	Simon Fraser. Oklahoma Cincinnati Stanford Eastern Illinois. Tennessee Nebraska Appalachian State. Long Beach State Oregon State. Ohio State Oregon Wittenberg Central Florida. Wisconsin Mississippi State Central Missouri Oregon State. Virginia Tech	.DE .LB	1987 1987 1990 .00, 2002 1998 1995 1995 2001-05 1966 1966 1966 1988 1988 1988 1988 1988
GOLTZ, Rick GOODLOW, Darryl GORDON, Alex GORDON, Darrien GOSSETT, Jeff GRADDY, Sam GRAHAM, Aaron GRAHAM, Derrick GRAHAM, Jeff GRANT, DeLawrence GRAYSON, David GREEN, Charley GREEN, Cornell GREENWOOD, David GRIFFITH, Justin GRIMES, Phil GROSSART, Kyle GROVE, Jake GUNHEIM, Greyson	Simon Fraser. Oklahoma Cincinnati Stanford Eastern Illinois. Tennessee Nebraska Appalachian State. Long Beach State Oregon State. Ohio State Oregon Wittenberg Central Florida. Wisconsin Mississippi State Central Missouri Oregon State. Virginia Tech Washington	.DE .LB	1987 1987 1990 .00, 2002 1998.96 1995 20011998 1995 1965.70 1966 1988 1988 1988 1988 1988 1988 1988 1988 1988
GOLTZ, Rick GOODLOW, Darryl GORDON, Alex GORDON, Darrien GOSSETT, Jeff GRADDY, Sam GRAHAM, Aaron GRAHAM, Derrick GRAHAM, Jeff GRANT, DeLawrence GRAVES, Rory GRAYSON, David GREEN, Charley GROSSART, Kyle GROSSART, Kyle GROVE, Jake GUNHEIM, Greyson GUY, Louie	Simon Fraser. Oklahoma Cincinnati Stanford Eastern Illinois. Tennessee Nebraska Appalachian State. Long Beach State Oregon State. Ohio State Oregon Wittenberg Central Florida. Wisconsin Mississippi State Central Missouri Oregon State. Virginia Tech Washington Mississippi	.DE .LB	1987 1987 1990 100, 2002 1988-96 1990-92 2001 1995 2001-05 1988-91 1965-70 1966 2007-08 1988 2007-08 1988 2007-08 1980 2004-08 2008
GOLTZ, Rick GOODLOW, Darryl GORDON, Alex GORDON, Darrien GOSSETT, Jeff GRADDY, Sam GRAHAM, Aaron GRAHAM, Derrick GRAHAM, Jeff GRANT, DeLawrence GRAVES, Rory GRAYSON, David GREEN, Charley GROSSART, Kyle GROSSART, Kyle GROVE, Jake GUNHEIM, Greyson GUY, Louie	Simon Fraser. Oklahoma Cincinnati Stanford Eastern Illinois. Tennessee Nebraska Appalachian State. Long Beach State Oregon State. Ohio State Oregon Wittenberg Central Florida. Wisconsin Mississippi State Central Missouri Oregon State. Virginia Tech Washington Mississippi	.DE .LB	1987 1987 1990 100, 2002 1988-96 1990-92 2001 1995 2001-05 1988-91 1965-70 1966 2007-08 1988 2007-08 1988 2007-08 1980 2004-08 2008
GOLTZ, Rick GOODLOW, Darryl GORDON, Alex GORDON, Darrien GOSSETT, Jeff GRADDY, Sam GRAHAM, Aaron GRAHAM, Derrick GRAHAM, Jeff GRANT, DeLawrence GRAVES, Rory GRAYSON, David GREEN, Charley GROSSART, Kyle GROSSART, Kyle GROVE, Jake GUNHEIM, Greyson GUY, Louie	Simon Fraser. Oklahoma Cincinnati Stanford Eastern Illinois. Tennessee Nebraska Appalachian State. Long Beach State Oregon State. Ohio State Oregon Wittenberg Central Florida. Wisconsin Mississippi State. Central Missouri Oregon State. Virginia Tech Washington Mississippi Southern Mississippi.	.DE .LB	1987 1987 1990 100, 2002 1988-96 1990-92 2001 1995 2001-05 1988-91 1965-70 1966 2007-08 1988 2007-08 1988 2007-08 1980 2004-08 2008
GOLTZ, Rick GOODLOW, Darryl GORDON, Alex GORDON, Darrien GOSSETT, Jeff GRADDY, Sam GRAHAM, Aaron GRAHAM, Derrick GRAHAM, Jeff GRANT, DeLawrence GRAVES, Rory GRAYSON, David GREEN, Charley GREEN, Charley GREEN, Cornell GREENWOOD, David GRIFFITH, Justin GRIMES, Phil GROSSART, Kyle GROVE, Jake GUNHEIM, Greyson GUY, Louie GUY, Ray	Simon Fraser. Oklahoma Cincinnati Stanford Eastern Illinois. Tennessee Nebraska Appalachian State. Long Beach State Oregon State. Ohio State Oregon Wittenberg Central Florida. Wisconsin Mississippi State Central Missouri Oregon State. Virginia Tech Washington Mississippi Southern Mississippi	.DE .LB 1999-0	1987 1987 1990 100, 2002 1988-96 1990-92 2001 1995 2001-05 1988-91 1965-70 1966 2007-08 1987 1980 2004-08 1987 1980 2004-08 2008
GOLTZ, Rick GOODLOW, Darryl GORDON, Alex GORDON, Darrien GOSSETT, Jeff GRADDY, Sam GRAHAM, Aaron GRAHAM, Derrick GRAHAM, Jeff GRANT, DeLawrence GRAVES, Rory GRAYSON, David GREEN, Charley GREEN, Charley GREEN, Cornell GREENWOOD, David GRIFFITH, Justin GRIMES, Phil GROSSART, Kyle GROVE, Jake GUNHEIM, Greyson GUY, Louie GUY, Ray	Simon Fraser. Oklahoma Cincinnati Stanford Eastern Illinois. Tennessee Nebraska Appalachian State. Long Beach State Oregon State. Ohio State Oregon Wittenberg Central Florida. Wisconsin Mississippi State Central Missouri Oregon State. Virginia Tech Washington Mississippi Southern Mississippi	.DE .LB 1999-0	1987 1987 1990 100, 2002 1988-96 1990-92 2001 1995 2001-05 1988-91 1965-70 1966 2007-08 1987 1980 2004-08 1987 1980 2004-08 2008
GOLTZ, Rick GOODLOW, Darryl GORDON, Alex GORDON, Alex GORDON, Darrien GOSSETT, Jeff GRADDY, Sam GRAHAM, Aaron GRAHAM, Derrick GRAHAM, Jeff GRANT, DeLawrence GRAVES, Rory GRAYSON, David GREEN, Charley GREEN, Cornell GREENWOOD, David GRIFFITH, Justin GRIMES, Phil GROSSART, Kyle GROVE, Jake GUNHEIM, Greyson GUY, Louie GUY, Ray HAGBERG, Roger	Simon Fraser. Oklahoma Cincinnati Stanford Eastern Illinois. Tennessee Nebraska Appalachian State. Long Beach State Oregon State. Ohio State Oregon Wittenberg Central Florida. Wisconsin Mississippi State Central Missouri Oregon State. Virginia Tech Washington Mississippi Southern Mississippi Southern Mississippi	.DE .LB	1987 1987 1990 .0, 2002 1988-96 1990-92 2001 1995 2001-05 1988-91 1965-70 1986 2007-08 1988 2007-08 1980 2004-08 1980 2004-08 1986 1986
GOLTZ, Rick GOODLOW, Darryl GORDON, Alex GORDON, Alex GORDON, Darrien GOSSETT, Jeff GRADDY, Sam GRAHAM, Aaron GRAHAM, Derrick GRAHAM, Jeff GRANT, DeLawrence GRAVES, Rory GRAYSON, David GREEN, Charley GREEN, Cornell GREENWOOD, David GRIFFITH, Justin GRIMES, Phil GROSSART, Kyle GROVE, Jake GUNHEIM, Greyson GUY, Louie GUY, Ray HAGBERG, Roger HALL, DeAngelo	Simon Fraser. Oklahoma Cincinnati Stanford Eastern Illinois. Tennessee Nebraska Appalachian State. Long Beach State Oregon State. Ohio State Oregon Wittenberg. Central Florida. Wisconsin Mississippi State Central Missouri Oregon State. Virginia Tech Washington Mississisppi Southern Mississippi Southern Mississippi Misnissispi Southern Mississippi	.DE .LB	1987 1987 1990 2002 1988-96 1990-92 2001 1995 2001-05 1988-91 1965-70 1986 2007-08 1988 2007-08 1987 1980 2004-08 2008 1986 1973-86
GOLTZ, Rick GOODLOW, Darryl GORDON, Alex GORDON, Darrien GOSSETT, Jeff GRADDY, Sam GRAHAM, Aaron GRAHAM, Derrick GRAHAM, Jeff GRANT, DeLawrence GRAYSON, David GREEN, Charley GREEN, Cornell GREENWOOD, David GRIFFITH, Justin GRIMES, Phil GROSSART, Kyle GROVE, Jake GUNHEIM, Greyson GUY, Louie GUY, Ray HAGBERG, Roger HALL, DeAngelo HALL, Tim	Simon Fraser. Oklahoma Cincinnati Stanford Eastern Illinois. Tennessee Nebraska Appalachian State. Long Beach State Oregon State. Ohio State Oregon Wittenberg Central Florida. Wisconsin Mississippi State Central Missouri Oregon State. Virginia Tech Washington Minnesota Virginia Tech Robert Morris	.DE .LB	1987 1987 1990 .00, 2002 1998 1995 2001 1996 1996 1996 1996 1988 1988 1988 1988 1988 1988 1988 1988 1988 1986 1986 1987 1980 1987 1980 1986 1987 1986 1986 1987 1980 1986 1986 1987 1980 1986 1986 1986 1987 1980 1986 1
GOLTZ, Rick GOODLOW, Darryl GORDON, Alex GORDON, Darrien GOSSETT, Jeff GRADDY, Sam GRAHAM, Aaron GRAHAM, Derrick GRAHAM, Jeff GRANT, DeLawrence GRAYES, Rory GRAYSON, David GREEN, Charley GREEN, Cornell GREEN, Cornell GREEN, Cornell GREEN, GRAYSON, David GRIFFITH, Justin GRIMES, Phil GROSSART, Kyle GROVE, Jake GUNHEIM, Greyson GUY, Louie GUY, Ray HAGBERG, Roger HALL, DeAngelo HALL, Tim HALL, Willie	Simon Fraser. Oklahoma Cincinnati Stanford Eastern Illinois. Tennessee Nebraska Appalachian State. Long Beach State Oregon State. Ohio State Oregon Wittenberg Central Florida. Wisconsin Mississippi State. Central Missouri Oregon State. Virginia Tech Washington Mississippi Southern Mississippi ——— Minnesota Virginia Tech Robert Morris Southern California	.DE .LB	1987 1987 1990 .00, 2002 2002 2001 1998 1995 2007-08 1986 1986 1986 1988 1986 1988 1988 1988 1988 1988 1986 1988 1986 1988 1986 1988 1986
GOLTZ, Rick GOODLOW, Darryl GORDON, Alex GORDON, Darrien GOSSETT, Jeff GRADDY, Sam GRAHAM, Aaron GRAHAM, Derrick GRAHAM, Jeff GRANT, DeLawrence GRAYES, Rory GRAYSON, David GREEN, Charley GREEN, Cornell GREEN, Cornell GREEN, Cornell GREEN, GRAYSON, David GRIFFITH, Justin GRIMES, Phil GROSSART, Kyle GROVE, Jake GUNHEIM, Greyson GUY, Louie GUY, Ray HAGBERG, Roger HALL, DeAngelo HALL, Tim HALL, Willie	Simon Fraser. Oklahoma Cincinnati Stanford Eastern Illinois. Tennessee Nebraska Appalachian State. Long Beach State Oregon State. Ohio State Oregon Wittenberg Central Florida. Wisconsin Mississippi State Central Missouri Oregon State. Virginia Tech Washington Minnesota Virginia Tech Robert Morris	.DE .LB	1987 1987 1990 .00, 2002 2002 2001 1998 1995 2007-08 1986 1986 1986 1988 1986 1988 1988 1988 1988 1988 1986 1988 1986 1988 1986 1988 1986
GOLTZ, Rick GOODLOW, Darryl GORDON, Alex GORDON, Darrien GOSSETT, Jeff GRADDY, Sam GRAHAM, Aaron GRAHAM, Derrick GRAHAM, Jeff GRANT, DeLawrence GRAVES, Rory GRAYSON, David GREEN, Charley GREEN, GRE	Simon Fraser. Oklahoma Cincinnati Stanford Eastern Illinois. Tennessee Nebraska Appalachian State. Long Beach State Oregon State. Ohio State Oregon Wittenberg Central Florida. Wisconsin Mississippi State. Central Missouri Oregon State. Virginia Tech Washington Mississippi Southern Mississippi ——— Minnesota Virginia Tech Robert Morris Southern California Southern Mississippi	.DE .LB	1987 1987 1990 .00, 2002 1998.96 1995 2001-05 1996 2007-08 1988 1995 1986 1988 1985 1986 1988 1986 1988 1986 1988 1986 1988 1987 1980 1986 1987 1980 1987 1980 1984 1986 1986 1986 1987 1980 1986
GOLTZ, Rick GOODLOW, Darryl GORDON, Alex GORDON, Alex GORDON, Darrien GOSSETT, Jeff GRADDY, Sam GRAHAM, Aaron GRAHAM, Derrick GRAHAM, Jeff GRANT, DeLawrence GRAVES, Rory GRAYSON, David GREEN, Charley GREEN, Cornell GREEN, Cornell GREEN, GRAHAM GRIMES, Phil GROSSART, Kyle GROVE, Jake GUNHEIM, Greyson GUY, Louie GUY, Ray HAGBERG, Roger HALL, DeAngelo HALL, Tim HALL, Willie HAMILTON, Bobby HANNAH, Charley	Simon Fraser. Oklahoma Cincinnati Stanford Eastern Illinois. Tennessee Nebraska Appalachian State. Long Beach State Oregon State. Ohio State Oregon Wittenberg Central Florida. Wisconsin Mississippi State Central Missouri Oregon State. Virginia Tech Washington Mississippi Southern Mississippi Southern California Southern California Southern Mississippi Alabama	.DE .LB	1987 1987 1990 2002 1988-96 1990-92 2001 1995 2001-05 1988-91 1965-70 1988 2007-08 1988 2007-08 1987 1980 2004-08 2008 1964 1973-86
GOLTZ, Rick GOODLOW, Darryl GORDON, Alex GORDON, Darrien GOSSETT, Jeff GRADDY, Sam GRAHAM, Aaron GRAHAM, Derrick GRAHAM, Jeff GRANT, DeLawrence GRAYES, Rory GRAYSON, David GREEN, Charley GREEN, Cornell GREENWOOD, David GRIFFITH, Justin GRIMES, Phil GROVE, Jake GUNHEIM, Greyson GUY, Louie GUY, Ray HAGBERG, Roger HALL, DeAngelo HALL, Tim HALL, Willie HAMILTON, Bobby HANDEN, Mike	Simon Fraser. Oklahoma Cincinnati Stanford Eastern Illinois. Tennessee Nebraska Appalachian State. Long Beach State Oregon State. Ohio State Oregon Wittenberg Central Florida. Wisconsin Mississippi State Central Missouri Oregon State. Virginia Tech Washington Mississippi Southern Mississippi Southern Mississippi Southern Galifornia Southern California Southern Galifornia Southern Mississippi Alabama Michigan	.DE .LB	1987 1987 1990 .0, 2002 1988-96 1990-92 2001 1995 2001-05 1988-91 1965-70 1986 2007-08 1987 1980 2004-08 2008 1964 1973-86 1965-69 2008 1996-97 1975-78 2008
GOLTZ, Rick GOODLOW, Darryl GORDON, Alex GORDON, Darrien GOSSETT, Jeff GRADDY, Sam GRAHAM, Aaron GRAHAM, Derrick GRAHAM, Jeff GRANT, DeLawrence GRAYSON, David GREEN, Charley GREEN, Cornell GREEN, Cornell GREEN, Hil GROSSART, Kyle GROVE, Jake GUNHEIM, Greyson GUY, Louie GUY, Ray HAGBERG, Roger HALL, DeAngelo HALL, Tim HALL, Willie HAMILTON, Bobby. HANNAH, Charley HARDEN, Mike HARDMAN, Cedrick	Simon Fraser. Oklahoma Cincinnati Stanford Eastern Illinois. Tennessee Nebraska Appalachian State. Long Beach State Oregon State. Ohio State Oregon Wittenberg Central Florida. Wisconsin Mississippi State Central Missouri Oregon State. Virginia Tech Washington Mississippi Southern Mississippi ——— Minnesota Virginia Tech Robert Morris Southern California Southern Mississippi Alabama Michigan North Texas State	.DE .LB	1987 1987 1990 .00, 2002 2001 1998 1995 2001-05 1986 1986 1986 1986 1986 1987 1980 1987 1980 1987 1980 1984 1986 1986 1986 1987 1980 1986 1986 1986 1986 1987 1980 1986 1986 1986 1987 1980 1986 1986 1986 1987 1980 1986 1986 1986 1987 1980 1986 1987 1980 1986 1986 1987 1980 1986 1987 1986 1987 1980 1986 1987 1986 1987 1980 1986 1987 1986 1986 1987 1986 1987 1986 1986 1987 1986
GOLTZ, Rick GOODLOW, Darryl GORDON, Alex GORDON, Darrien GOSSETT, Jeff GRADDY, Sam GRAHAM, Aaron GRAHAM, Derrick GRAHAM, Jeff GRANT, DeLawrence GRAYSON, David GREEN, Charley GREEN, Cornell GREEN, Cornell GREEN, Hil GROSSART, Kyle GROVE, Jake GUNHEIM, Greyson GUY, Louie GUY, Ray HAGBERG, Roger HALL, DeAngelo HALL, Tim HALL, Willie HAMILTON, Bobby. HANNAH, Charley HARDEN, Mike HARDMAN, Cedrick	Simon Fraser. Oklahoma Cincinnati Stanford Eastern Illinois. Tennessee Nebraska Appalachian State. Long Beach State Oregon State. Ohio State Oregon Wittenberg Central Florida. Wisconsin Mississippi State Central Missouri Oregon State. Virginia Tech Washington Mississippi Southern Mississippi Southern Mississippi Southern Galifornia Southern California Southern Galifornia Southern Mississippi Alabama Michigan	.DE .LB	1987 1987 1990 .00, 2002 2001 1998 1995 2001-05 1986 1986 1986 1986 1986 1987 1980 1987 1980 1987 1980 1984 1986 1986 1986 1987 1980 1986 1986 1986 1986 1987 1980 1986 1986 1986 1987 1980 1986 1986 1986 1987 1980 1986 1986 1986 1987 1980 1986 1987 1980 1986 1986 1987 1980 1986 1987 1986 1987 1980 1986 1987 1986 1987 1980 1986 1987 1986 1986 1987 1986 1987 1986 1986 1987 1986

HARDY David	. Texas A&M	K	1987
	. Illinois		
	. Southern California		
HARRIS, James	. Temple	.DE	1998-99
HARRIS, John	. Santa Monica J.C	.DB	1960-61
	. Mississippi State		
	. Stanford		
	. Northwestern		
HARRISON, Dwight	. Texas A&I	.DB	1980
	. Indiana		
	. Cal State-Sacramento		
	. Texas Southern		
	South Carolina		
	. Tulane		
	. Colorado		
	. Washington State		
	. Florida A&M		
HAWKINS Frank	. Nevada, Reno	RB	1981-87
	. Texas A&I		
	. Pacific		
	. Wisconsin		
HAYES, Lester	. Texas A&M	.DB	1977-86
HAYNES, Mike	. Arizona State	.DB	1983-89
	. Washington		
	. Florida State		
	. Miami		
	. Florida State		
	. West Virginia		
	. Florida State		
	. Yale		
	. UTEP		
	. Michigan State		
	. Oklahoma State		
HILL Koppy	. Yale	.DB	1001 02
	. Arkansas		
	. Michigan State		
	. Kentucky State		
	. Alcorn State		
	. Nebraska		
	. Pacific		
HOBERT, Billy Joe	. Washington	.QB	1993-96
HOISINGTON, AI	. Pasadena J.C	.WR	1960
	. Ohio State		
	. Louisiana Tech		
	. Rice		
	. Stanford		
	. Penn State		
	. Jackson State		
	. Texas A&M		
	North Carolina		
	. Southern Mississippi		
HOWARD, Desmond	. Michigan	.WH	2006.09
	Ohio State		
	Colgate		
	. Utah		
	. Northeast Oklahoma		
	. Texas		
	. Clemson		
	. Nebraska		
	. Arizona		
HUNTLEY, Kevin	. Kansas State	.DE	2006
HUSTED, Michael	. Virginia	.K	1999

	,		
IOANE. Junior	. Arizona State	DT	2000-02
	. Maryland State		
	. Notre Dame		
ISMAIL, Raghib	. Notre Dame	WR1	1993-95
	J		
MOKOON D		DD .	
	. Auburn		
JACKSON, Bobby	. New Mexico State	RB	1964
JACKSON, Grady	. Knoxville	DT	1997-01
	. Oklahoma State		
	. San Diego State		
	. Southern		
	. Louisiana State		
JACKSON, Victor	. Bowie State	DB	1987
	. California		
	. Washington		
	. Indiana		
JAKOWENKO, George	. Syracuse	K	. 1974
JAMES Tory	. Louisiana State	DB 2	2000-02
	. Florida State		
	. Texas A&M		
JELACIC, Jon	. Minnesota	DE	1961-64
JENKINS. Robert	. UCLA	T	1994-96
	. Northern Arizona		
	. Texas A&M		
JENNINGS, Rick	. Maryland	WR	1976-77
JENSEN, Derrick	. Texas Arlington	RB-TE	1979-86
	. California Lutheran		
	. West Virginia		
	. Norfolk State		
JOHNSON, Chris	. Louisville	DB	2007-08
JOHNSON, Eric	. Nebraska	LB-DB	2000-03
	. Texas Southern		
	. Nebraska		
	. Southern California		
JOHNSON, Teyo	. Stanford	TE	2003-04
JOHNSON. Tim	. Youngstown State	LB	2002-05
	. Northwestern		
	. Temple		
JOHNSTONE, Lance	. lemple	DE	0, 2006
	. Brigham Young		
JONES, Calvin	. Nebraska	RB	1994-95
JONES. David	. Delaware State	.TE	1992
	. Louisville		
	. Washington		
	. Missouri		
JONES, Sean	. Northeastern	DE	1984-87
JONES Willie	. Florida State	DF 1	1979-82
	Long Beach City College		
	. Maryland		
JORDAN, Randy	. North Carolina	RB 1993, 1	1998-02
JORDAN, Shelby	. Washington (Mo.)	T	1983-86
	. Miami		
	. Diablo Valley J.C		
JUNKIN, Irey	. Louisiana Tech	I E 1985-8	9, 1996
	—K—		
			
	. Washington		
KEATING, Tom	. Michigan	DT	1966-72
KELLY. Joe	. Washington	LB	1993
	. Mississippi State		
	. Washington		
	. Utah		
KEYES, Bob	. San Diego	RB	1960
	. Arkansas		
	. Syracuse		
KING, Emanuel	Alanama	IB	1989
KING Joe			
	. Oklahoma State	DB	1995
		DB	1995
	. Oklahoma State	DB	1995 1980-85

KINO Lindon	. Colorado State	LD	1000.00
-,			
KINLAW, Reggie	. Oklahoma	.DT	. 1979-84
KIRRY Terry	. Virginia	RR	2000-02
	. lowa		
KLINGER, David	. Houston	.QB	. 1996-97
KNIGHT Marcus	. Michigan	WR	2001-02
	. Maryland		
KOCOUREK, Dave	. Wisconsin	.TE	. 1967-68
KOEGEL Warren	. Penn State	C	1971
	. Iowa State		
KORVER, Kelvin	. Northwestern (lowa)	.DT	. 1973-77
KOWALCZYK Walt	. Michigan State	RR	1961
	. Texas		
KRAKOSKI, Joe	. Illinois	.DB	. 1963-66
KRUSE Bob	. Wavne State	G	1967-68
KUNZ, Ierry	. Colorado	.RB	. 1976-77
KWALICK. Ted	. Penn State	.TE	. 1975-77
	. Arizona State		
NIOAN, Jell			. 1995-90
	—L—		
LACUEY II	-	-	4000
	. Ohio State		
LAMONICA. Darvle	. Notre Dame	.QB	. 1967-74
	. Albany State		
LANIER, Ken	. Florida State	.T	1993
	. Pacific		
LARSON, Paul	. California	.UB	1960
LASKEY BIII	. Michigan	IB	1966-70
	. St. Augustine		
LATHAN, Greg	. Cincinnati	.WR	1987
LAWRENCE Henry	. Florida A&M	т	107/1-86
	. lowa		
LAWTON. Luke	. McNeese State	.RB	2008
	. Texas A&M		
LEE, ReShard	. Middle Tennessee State	.RB	2006
LEE Zenh	. Southern California	RR-DR	1987-89
	. California-Davis		
LELIE. Ashlev	. Hawaii	.WR	2008
	. Cornell		
LEWIS, Albert	. Grambling	.DB	. 1994-98
LEWIS Bill	. Nebraska	C-G	1986-89
	. Alcorn State		
LEWIS. Harold	. Houston	.RB	1962
	. Nebraska		
LLVVIO, Idriauri	. Nebiaska		1991
LILES, Alva	. Boise State	.DT	1980
LLOYD Doug	. North Dakota State	RB	1991
	. Cal State-Fullerton		
LOCKLIN, Billy Ray	. New Mexico State	.G	1960
LOFTON James	. Stanford	WR	1987-88
	. Villanova		
LOTT, Billy	. Mississippi	.RB	1960
	. Southern California		
	. Journall Camolilla	. – –	. 1001-04
	0 1 0 1		
	. San Jose State		. 1960-61
LOVE. Clarence			. 1960-61
	. Toledo	.DB	. 1960-61 . 2002-03
LYNCH, Lorenzo	. Toledo	.DB	. 1960-61 . 2002-03 . 1996-97
LYNCH, Lorenzo	. Toledo	.DB	. 1960-61 . 2002-03 . 1996-97
LYNCH, Lorenzo	. Toledo	.DB	. 1960-61 . 2002-03 . 1996-97
LYNCH, Lorenzo	Toledo	.DB	. 1960-61 . 2002-03 . 1996-97 1996
LYNCH, Lorenzo	Toledo	.DB	. 1960-61 . 2002-03 . 1996-97 1996
LYNCH, Lorenzo	Toledo	.DB	. 1960-61 . 2002-03 . 1996-97 1996
LYNCH, Lorenzo LYONS, Lamar MacKINNON, Jacque. MACON, Ed	Toledo	.DB	. 1960-61 . 2002-03 . 1996-97 1996 1970 1960
LYNCH, Lorenzo LYONS, Lamar MacKINNON, Jacque. MACON, Ed	Toledo	.DB	. 1960-61 . 2002-03 . 1996-97 1996 1970 1960
LYNCH, Lorenzo LYONS, Lamar MacKINNON, Jacque MACON, Ed MADSEN, John	Toledo	.DB	. 1960-61 . 2002-03 . 1996-97 1996 1970 1960 . 2006-08
LYNCH, Lorenzo LYONS, Lamar MacKINNON, Jacque MACON, Ed MADSEN, John MANN, Errol	Toledo Sacramento State Washington -M- Colgate Pacific Utah North Dakota	.DB	. 1960-61 . 2002-03 . 1996-97 1996 1970 1960 . 2006-08 . 1976-78
LYNCH, Lorenzo LYONS, Lamar MacKINNON, Jacque MACON, Ed MADSEN, John MANN, Errol	Toledo	.DB	. 1960-61 . 2002-03 . 1996-97 1996 1970 1960 . 2006-08 . 1976-78
LYNCH, Lorenzo LYONS, Lamar MacKINNON, Jacque. MACON, Ed MADSEN, John MANN, Errol MANOUKIAN, Don	Toledo Sacramento State Washington -M Colgate Pacific Utah North Dakota Stanford	.DB	. 1960-61 . 2002-03 . 1996-97 1996 1970 1960 . 2006-08 1960
LYNCH, Lorenzo LYONS, Lamar MacKINNON, Jacque. MACON, Ed MADSEN, John MANN, Errol MANOUKIAN, Don MARINOVICH, Marv.	Toledo Sacramento State Washington —M— Colgate Pacific Utah North Dakota Stanford Southern California	.DB	. 1960-61 . 2002-03 . 1996-97 1996 1970 1960 . 2006-08 . 1976-78 1960 1965
LYNCH, Lorenzo LYONS, Lamar MacKINNON, Jacque. MACON, Ed MADSEN, John MANN, Errol MANOUKIAN, Don MARINOVICH, Marv MARINOVICH, Todd	Toledo Sacramento State Washington -M- Colgate Pacific Utah North Dakota Stanford Southern California Southern California	.DB	. 1960-61 . 2002-03 . 1996-97 1996 1970 1960 . 2006-08 . 1976-78 1960 1965 . 1991-92
LYNCH, Lorenzo LYONS, Lamar MacKINNON, Jacque. MACON, Ed MADSEN, John MANN, Errol MANOUKIAN, Don MARINOVICH, Marv MARINOVICH, Todd	Toledo Sacramento State Washington -M- Colgate Pacific Utah North Dakota Stanford Southern California Southern California	.DB	. 1960-61 . 2002-03 . 1996-97 1996 1970 1960 . 2006-08 . 1976-78 1960 1965 . 1991-92
LYNCH, Lorenzo LYONS, Lamar MacKINNON, Jacque. MACON, Ed MADSEN, John MANN, Errol MANOUKIAN, Don MARINOVICH, Marv MARINOVICH, Todd MARSH, Curt	Toledo Sacramento State Washington -M- Colgate Pacific Utah North Dakota Stanford Southern California Southern California Washington	.DB	. 1960-61 . 2002-03 . 1996-97 1996 1970 1960 . 2006-08 . 1976-78 1960 1965 . 1991-92 . 1981-86
LYNCH, Lorenzo LYONS, Lamar MacKINNON, Jacque. MACON, Ed MADSEN, John MANN, Errol MANOUKIAN, Don MARINOVICH, Marv MARINOVICH, Todd MARSH, Curt MARTEN, James	Toledo Sacramento State Washington -M- Colgate Pacific Utah North Dakota Stanford Southern California Southern California Washington Boston College	.DB	. 1960-61 . 2002-03 . 1996-97 1996 1970 1960 2006-08 . 1976-78 1960 1965 . 1991-92 . 1981-86 2008
LYNCH, Lorenzo LYONS, Lamar MacKINNON, Jacque. MACON, Ed MADSEN, John MANN, Errol MANOUKIAN, Don MARINOVICH, Marv MARINOVICH, Todd MARSH, Curt MARTEN, James	Toledo Sacramento State Washington -M- Colgate Pacific Utah North Dakota Stanford Southern California Southern California Washington	.DB	. 1960-61 . 2002-03 . 1996-97 1996 1970 1960 2006-08 . 1976-78 1960 1965 . 1991-92 . 1981-86 2008
LYNCH, Lorenzo LYONS, Lamar MacKINNON, Jacque. MACON, Ed MADSEN, John MANN, Errol MANOUKIAN, Don MARINOVICH, Marv MARINOVICH, Todd MARSH, Curt MARTEN, James MARTIN, Rod	Toledo Sacramento State Washington -M- Colgate Pacific Utah North Dakota Stanford Southern California Southern California Washington Boston College Southern California	.DB	. 1960-61 . 2002-03 . 1996-97 1996 1970 1960 2006-08 . 1976-78 1960 1965 . 1991-92 . 1981-86 2008 . 1977-88
LYNCH, Lorenzo LYONS, Lamar MacKINNON, Jacque. MACON, Ed MADSEN, John MANN, Errol MANOUKIAN, Don MARINOVICH, Marv MARINOVICH, Todd MARSH, Curt MARTEN, James MARTIN, Rod MARTIN, Tee	Toledo Sacramento State Washington —M— Colgate Pacific Utah North Dakota Stanford Southern California Southern California Washington Boston College Southern California Tennessee	.DB	. 1960-61 . 2002-03 . 1996-97 1996 1970 1960 . 2006-08 . 1976-78 1965 1965 . 1991-92 . 1981-86 2008 2003
LYNCH, Lorenzo LYONS, Lamar MacKINNON, Jacque. MACON, Ed MADSEN, John MANN, Errol MANOUKIAN, Don MARINOVICH, Marv MARINOVICH, Todd MARSH, Curt MARTEN, James MARTIN, Rod MARTIN, Tee	Toledo Sacramento State Washington -M- Colgate Pacific Utah North Dakota Stanford Southern California Southern California Washington Boston College Southern California	.DB	. 1960-61 . 2002-03 . 1996-97 1996 1970 1960 . 2006-08 . 1976-78 1965 1965 . 1991-92 . 1981-86 2008 2003

	. Tennessee		
MARYLAND, Russell	. Miami	.DT	1996-99
MASON, Lindsey	. Kansas	.T	1978-81
	. Michigan State		
	. Wisconsin		
MATUSTAK John	. Tampa	DE-DT	1076-82
	. Texas A&M		
	. Utah State		
	. Pittsburgh		
McCALLUM, Napoleon	. U.S. Naval Academy	.RB1	986, 1990-94
McCLANAHAN, Randy	. Southwestern Louisiana	.LB 1	977, 1980-82
	. Nebraska		
	. Stanford		
	Sam Houston State		
	. Lamar		
	. Notre Dame		
	. Tennessee		
McELROY, Reggie	. West Texas State	.G-T	1991-92
McELROY, Vann	. Baylor	.DB	1982-90
	. Arkansas		
	Brigham Young		
	. Southern California		
	. Clemson		
	. Tennessee		
McKINNEY, Odis	. Colorado	.DB	1980-86
McLEMORE. Chris	. Arizona	.RB	1987-88
	. Morninaside		
	. Colorado		
	. Colorado State		
	. Whittier		
	. Weber State		
	. Tennessee		
MEDLIN. Dan	. North Carolina State	.G 1	974-76. 1979
	. San Diego State		
	. Northern Arizona		
	. Minnesota		
	. Florida		
	. Florida A&M		
	. Arizona		
MILLEN, Matt	. Penn State	.LB	1980-88
MILLER, Alan	. Boston College	.RB 1	961-63, 1965
	. Miami		
	. Maryland		
	. Clemson		
	. Arizona State		
	. Wake Forest		
	. Washington		
MINGO, Gene	. None	.K	1964-65
MIRALDI, Dean	. Utah	.G	1987
MIRER Rick	. Notre Dame	OB	2002-03
	. Northern Arizona		
	. U.S. Military Academy		
	. Bucknell		
MIX, Ron	. Southern California		
MOFFETT, Tim	. Mississippi	.WR	
MONTALBO, Mel	. Utah State	.DB	1962
	. Western New Mexico		
	. Abilene Christian		
	. Mississippi		
	. UCLA		
	. Syracuse		
	. Stanford		
MOORE, Manfred	. Southern California	.RB	1976
	. Syracuse		
		C-G	2(10h-08
	. Michigan State		
MORRIS, Riley	. Michigan State	.DE	1960-62
MORRIS, Riley	. Michigan State	.DE	1960-62

MORROW. Tom			
	. Southern Mississippi	.DB	962-64
MORTON. Mike	. North Carolina	.LB 1	995-98
	. Southern California		
	. Marshall		
	. Miami		
MOSTARDI, Rich	. Kent State	.DB	1962
MRAZ. Mark	. Utah State	.DE	1989
	. Occidental		
	. Texas Southern		
MUIRBROOK, Shay	. Brigham Young	.LB	1997
MURANSKY, Ed	. Michigan	.G-T	982-84
	. California Western		
	. Georgia Tech		
MYLES, loby	. Jackson State	.G-I2	2000-01
	—N—		
NIACILI IZaviana	Alle and Otata	DD	0004
	. Albany State		
	. San Jose State		
NELSON. Bob	. Nebraska	.LB	980-85
	. California		
	. Oregon		
	. Baylor		
NOBLE, Mike	. Stanford	.LB	1987
	. Houston		
	. Tulsa		
NOVSER, JOE		.D⊑	1962
	-0-		
OATS Carloton	. Florida A&M	DT 1	065 70
OATS, Garietori	. FIUTIUA ACIVI	. <u>DI</u>	905-72
OGAS, Dave	. San Diego State	.LB	1968
OGLESBY, Paul	. UCLA	.T	. 1960
OLIVER Balph	. Southern California	IB 1	968-69
	. Arizona		
	. Arizona State		
O'NEAL, Oren	. Arkansas State	.RB 2	2007-08
O'STEEN. Dwavne	. San Jose State	.DB 1	980-81
	. Missouri		
	. Miami		
OWENS, Burgess			
- · · - · · · · · · · · · · · · · · · ·	. Miami		980-82
,g			980-82
-	—P—		
PALMER, Jonathan	—P— . Auburn	.G	. 2007
PALMER, Jonathan	—P—	.G	. 2007
PALMER, Jonathan	P . Auburn	.G	. 2007 1961
PALMER, Jonathan	. Auburn	.G	. 2007 1961 1960
PALMER, Jonathan PAPAS, Nick PARILLI, Babe PARKER, Andy	. Auburn	.G	. 2007 1961 1960 8, 1990
PALMER, Jonathan PAPAS, Nick PARILLI, Babe PARKER, Andy PARKS, Nate	. Auburn	.G	. 2007 . 1961 . 1960 8, 1990 999-00
PALMER, Jonathan PAPAS, Nick PARILLI, Babe PARKER, Andy PARKS, Nate	. Auburn	.G	. 2007 . 1961 . 1960 8, 1990 999-00
PALMER, Jonathan PAPAS, Nick PARILLI, Babe PARKER, Andy PARKS, Nate PARRELLA, John	Auburn Fresno State Kentucky Utah Stanford Nebraska	.G	. 2007 1961 1960 8, 1990 999-00
PALMER, Jonathan PAPAS, Nick PARILLI, Babe PARKER, Andy PARKS, Nate PARRELLA, John PASTORINI, Dan	Auburn Fresno State Kentucky Utah Stanford Nebraska Santa Clara	.G	. 2007 1961 1960 8, 1990 999-00 2002-04 1980
PALMER, Jonathan PAPAS, Nick PARILLI, Babe PARKER, Andy PARKS, Nate PARRELLA, John PASTORINI, Dan PATTEN, Joel	Auburn Fresno State Kentucky Utah Stanford Nebraska Santa Clara Duke	.G	. 2007 1961 1960 8, 1990 999-00 2002-04 1980 . 1991
PALMER, Jonathan PAPAS, Nick PARILLI, Babe PARKER, Andy PARKS, Nate PARRELLA, John PASTORINI, Dan PATTEN, Joel PATTERSON, Elvis	—P— Auburn Fresno State Kentucky Utah Stanford Nebraska Santa Clara Duke Kansas	.G	. 2007 . 1961 . 1960 8, 1990 999-00 2002-04 . 1980 . 1991 990-93
PALMER, Jonathan PAPAS, Nick PARILLI, Babe PARKER, Andy PARKS, Nate PARRELLA, John PASTORINI, Dan PATTEN, Joel PATTERSON, Elvis PATTISON, Mark	Auburn Fresno State Kentucky Utah Stanford Nebraska Santa Clara Duke Kansas Washington	.G	. 2007 1961 1960 8, 1990 999-00 2002-04 1980 1991 990-93 1986
PALMER, Jonathan PAPAS, Nick PARILLI, Babe PARKER, Andy PARKS, Nate PARRELLA, John PASTORINI, Dan PATTEN, Joel PATTERSON, Elvis PATTISON, Mark	Auburn Fresno State Kentucky Utah Stanford Nebraska Santa Clara Duke Kansas Washington	.G	. 2007 1961 1960 8, 1990 999-00 2002-04 1980 1991 990-93 1986
PALMER, Jonathan PAPAS, Nick PARILLI, Babe PARKER, Andy PARKS, Nate PARRELLA, John PASTORINI, Dan PATTEN, Joel PATTERSON, Elvis PATTISON, Mark PEAR, Dave	Auburn Fresno State Kentucky Utah Stanford Nebraska Santa Clara Duke Kansas Washington Washington	.G	. 2007 1961 1960 8, 1990 999-00 2002-04 1980 1991 990-93 1986 979-80
PALMER, Jonathan PAPAS, Nick PARILLI, Babe PARKER, Andy PARKS, Nate PARRELLA, John PASTORINI, Dan PATTEN, Joel PATTERSON, Elvis PATTISON, Mark PEAR, Dave PEAT, Todd	Auburn Fresno State Kentucky Utah Stanford Nebraska Santa Clara Duke Kansas Washington Washington Northern Illinois	.G	. 2007 . 1961 . 1960 999-00 2002-04 . 1980 . 1991 990-93 . 1986 979-80 992-93
PALMER, Jonathan PAPAS, Nick PARILLI, Babe PARKER, Andy PARKS, Nate PARRELLA, John PASTORINI, Dan PATTEN, Joel PATTERSON, Elvis PATTISON, Mark PEAR, Dave PEAT, Todd PEETE, Rodney	Auburn Fresno State Kentucky Utah Stanford Nebraska Santa Clara Duke Kansas Washington Washington Northern Illinois Southern California	.G	. 2007 1961 1960 8, 1990 999-00 2002-04 1980 1986 990-93 1986 9979-80
PALMER, Jonathan PAPAS, Nick PARILLI, Babe PARKER, Andy PARKS, Nate PARRELLA, John PASTORINI, Dan PATTEN, Joel PATTERSON, Elvis PATTISON, Mark PEAR, Dave PEAT, Todd PEETE, Rodney PERRY, Gerald	Auburn Fresno State Kentucky Utah Stanford Nebraska Santa Clara Duke Kansas Washington Washington Northern Illinois Southern Southern	G	. 2007 1961 1960 8, 1990 999-00 2002-04 1980 1986 9979-80 992-93 2000-01 993-95
PALMER, Jonathan PAPAS, Nick PARILLI, Babe PARKER, Andy PARKS, Nate PARRELLA, John PASTORINI, Dan PATTEN, Joel PATTERSON, Elvis PATTISON, Mark PEAR, Dave PEAT, Todd PEETE, Rodney PERRY, Gerald PERRY, Mario	Auburn Fresno State Kentucky Utah Stanford Nebraska Santa Clara Duke Kansas Washington Washington Northern Illinois Southern California Southern Mississippi	.G	. 2007 . 1961 . 1960 8, 1990 999-00 2002-04 . 1980 990-93 . 1986 979-80 992-93 2000-01 993-95 . 1987
PALMER, Jonathan PAPAS, Nick PARILLI, Babe PARKER, Andy PARKS, Nate PARRELLA, John PASTORINI, Dan PATTEN, Joel PATTERSON, Elvis PATTISON, Mark PEAR, Dave PEAT, Todd PEETE, Rodney PERRY, Gerald PERRY, Mario	Auburn Fresno State Kentucky Utah Stanford Nebraska Santa Clara Duke Kansas Washington Washington Northern Illinois Southern California Southern Mississippi	.G	. 2007 . 1961 . 1960 8, 1990 999-00 2002-04 . 1980 990-93 . 1986 979-80 992-93 2000-01 993-95 . 1987
PALMER, Jonathan PAPAS, Nick PARILLI, Babe PARKER, Andy PARKS, Nate PARRELLA, John PASTORINI, Dan PATTEN, Joel PATTERSON, Elvis PATTISON, Mark PEAR, Dave PEAT, Todd PEETE, Rodney PERRY, Gerald PERRY, Mario PERRY, Mario	Auburn Fresno State Kentucky Utah Stanford Nebraska Santa Clara Duke Kansas Washington Washington Northern Illinois Southern Mississippi Northern Arizona	.G	. 2007 . 1961 . 1960 8, 1990 999-00 2002-04 . 1980 . 1991 990-93 . 1986 979-80 992-93 2000-01 993-95 . 1987
PALMER, Jonathan PAPAS, Nick PARILLI, Babe PARKER, Andy PARKS, Nate PARRELLA, John PASTORINI, Dan PATTEN, Joel PATTERSON, Elvis PATTISON, Mark PEAR, Dave PEAT, Todd PEETE, Rodney PERRY, Gerald PERRY, Mario PERRY, Mario PERRY, Maymond PETERS, Volney	Auburn Fresno State Kentucky Utah Stanford Nebraska Santa Clara Duke Kansas Washington Washington Northern Illinois Southern Mississippi Northern Arizona Southern California	.G	. 2007 . 1961 . 1960 8, 1990 999-00 . 1980 . 1980 . 1986 979-80 992-93 2000-01 993-95 . 1987 . 2001 . 1961
PALMER, Jonathan PAPAS, Nick PARILLI, Babe PARKER, Andy PARKS, Nate PARRELLA, John PASTORINI, Dan PATTEN, Joel PATTERSON, Elvis PATTISON, Mark PEAR, Dave PEAT, Todd PEETE, Rodney PERRY, Gerald PERRY, Mario PERRYMAN, Raymond PETERS, Volney PETERSON, Calvin	Auburn Fresno State Kentucky Utah Stanford Nebraska Santa Clara Duke Kansas Washington Washington Northern Illinois Southern Mississippi Northern Arizona Southern California UCLA	.G	. 2007 . 1961 . 1960 8, 1990 999-00 . 1092-04 1980 . 1991 990-93 1986 979-80 992-93 1987 2001 1961 1961 1961
PALMER, Jonathan PAPAS, Nick PARILLI, Babe PARKER, Andy PARKS, Nate PARRELLA, John PASTORINI, Dan PATTEN, Joel PATTERSON, Elvis PATTISON, Mark PEAR, Dave PEAT, Todd PEETE, Rodney PERRY, Gerald PERRY, Mario PERRYMAN, Raymond PETERS, Volney PETERSON, Calvin PHILLIPS, Charles	Auburn Fresno State Kentucky Utah Stanford Nebraska Santa Clara Duke Kansas Washington Washington Northern Illinois Southern California Southern Mississippi Northern Arizona Southern California UCLA Southern California	G	. 2007 . 1961 . 1960 8, 1990 999-00 2002-04 . 1980 . 1991 . 1986 979-80 992-93 2000-01 2993-95 . 1987 2001 1982 975-80
PALMER, Jonathan PAPAS, Nick PARILLI, Babe PARKER, Andy PARKS, Nate PARRELLA, John PASTORINI, Dan PATTEN, Joel PATTERSON, Elvis PATTISON, Mark PEAR, Dave PEAT, Todd PEETE, Rodney PERRY, Gerald PERRY, Mario PERRYMAN, Raymond PETERS, Volney PETERSON, Calvin PHILLIPS, Charles	Auburn Fresno State Kentucky Utah Stanford Nebraska Santa Clara Duke Kansas Washington Washington Northern Illinois Southern Mississippi Northern Arizona Southern California UCLA	G	. 2007 . 1961 . 1960 8, 1990 999-00 2002-04 . 1980 . 1991 . 1986 979-80 992-93 2000-01 2993-95 . 1987 2001 1982 975-80
PALMER, Jonathan PAPAS, Nick PARILLI, Babe PARKER, Andy PARKS, Nate PARRELLA, John PASTORINI, Dan PATTEN, Joel PATTERSON, Elvis PATTISON, Mark PEAR, Dave PEAT, Todd PEETE, Rodney PERRY, Gerald PERRY, Mario PERRYMAN, Raymond PETERS, Volney PETERS, Volney PETERSON, Calvin PHILLIPS, Charles PHILLIPS, Irvin	Auburn Fresno State Kentucky Utah Stanford Nebraska Santa Clara Duke Kansas Washington Washington Northern Illinois Southern California Southern Arizona Southern California UCLA Southern California Southern California CCLA Southern California Arkansas Tech	.G	. 2007 1961 1960 8, 1990 999-00 2002-04 1980 1986 979-80 992-93 2000-01 993-95 1987 2001 1961 1982 975-80 1983
PALMER, Jonathan PAPAS, Nick PARILLI, Babe PARKER, Andy PARKS, Nate PARRELLA, John PASTORINI, Dan PATTEN, Joel PATTERSON, Elvis PATTISON, Mark PEAR, Dave PEAT, Todd PEETE, Rodney PERRY, Gerald PERRY, Mario PERRY, Mario PERRY, Mario PERRY, Mario PERRY, Open PERRY, Mario PERRY, Open PERRY, Calvin PHILLIPS, Charles PHILLIPS, Irvin PHILLIPS, Jess	Auburn Fresno State Kentucky Utah Stanford Nebraska Santa Clara Duke Kansas Washington Washington Northern Illinois Southern California Southern Southern California Southern California Southern California Southern California Southern California CUCLA Southern California Arkansas Tech Michigan State	.G	. 2007 1961 1960 8, 1990 999-00 2002-04 1980 1986 979-80 992-93 2000-01 993-95 1987 2001 1981 1982 975-80 975-80 1983 1975
PALMER, Jonathan PAPAS, Nick PARILLI, Babe PARKER, Andy PARKS, Nate PARRELLA, John PASTORINI, Dan PATTEN, Joel PATTERSON, Elvis PATTISON, Mark PEAR, Dave PEAT, Todd PEETE, Rodney PERRY, Gerald PERRY, Mario PERRY, Mario PERRY, Mario PETERS, Volney PETERSON, Calvin PHILLIPS, Charles PHILLIPS, Irvin PHILLIPS, Jess PHILYAW, Charles	Auburn Fresno State Kentucky Utah Stanford Nebraska Santa Clara Duke Kansas Washington Northern Illinois Southern Mississippi Northern Arizona Southern California UCLA Southern California Arkansas Tech Michigan State Texas Southern	.G	. 2007 . 1961 . 1960 8, 1990 999-00 . 1980 . 1981 990-93 . 1986 979-80 992-93 2000-01 993-95 . 1987 . 2001 . 1961 . 1982 975-80 . 1983 . 1975-80 . 1985 . 1987
PALMER, Jonathan PAPAS, Nick PARILLI, Babe PARKER, Andy PARKS, Nate PARRELLA, John PASTORINI, Dan PATTEN, Joel PATTERSON, Elvis PATTISON, Mark PEAR, Dave PEAT, Todd PEETE, Rodney PERRY, Gerald PERRY, Mario PERRYMAN, Raymond PETERS, Volney PETERSON, Calvin PHILLIPS, Charles PHILLIPS, Jess	Auburn Fresno State Kentucky Utah Stanford Nebraska Santa Clara Duke Kansas Washington Washington Northern Illinois Southern California Southern Mississippi Northern Arizona Southern California UCLA Southern California UCLA Southern California Arkansas Tech Michigan State Texas Southern Rutgers	G	. 2007 . 1961 . 1960 8, 1990 999-00 2002-04 . 1980 . 1986 979-80 992-93 2000-01 993-95 . 1987 . 2001 . 1982 975-80 . 1983 . 1975
PALMER, Jonathan PAPAS, Nick PARILLI, Babe PARKER, Andy PARKS, Nate PARRELLA, John PASTORINI, Dan PATTEN, Joel PATTERSON, Elvis PATTISON, Mark PEAR, Dave PEAT, Todd PEETE, Rodney PERRY, Gerald PERRY, Mario PERRYMAN, Raymond PETERS, Volney PETERSON, Calvin PHILLIPS, Charles PHILLIPS, Jess	Auburn Fresno State Kentucky Utah Stanford Nebraska Santa Clara Duke Kansas Washington Northern Illinois Southern Mississippi Northern Arizona Southern California UCLA Southern California Arkansas Tech Michigan State Texas Southern	G	. 2007 . 1961 . 1960 8, 1990 999-00 2002-04 . 1980 . 1986 979-80 992-93 2000-01 993-95 . 1987 . 2001 . 1982 975-80 . 1983 . 1975
PALMER, Jonathan PAPAS, Nick PARILLI, Babe PARKER, Andy PARKS, Nate PARRELLA, John PASTORINI, Dan PATTEN, Joel PATTERSON, Elvis PATTISON, Mark PEAR, Dave PEAT, Todd PEETE, Rodney PERRY, Gerald PERRY, Mario PERRYMAN, Raymond PETERS, Volney PETERS, Charles PHILLIPS, Irvin PHILLIPS, Irvin PHILLIPS, Jess PHILYAW, Charles PICKEL, Bill PICKENS, Bruce	Auburn Fresno State Kentucky Utah Stanford Nebraska Santa Clara Duke Kansas Washington Washington Northern Illinois Southern California Southern Mississippi Northern Arizona Southern California UCLA Southern California Arkansas Tech Michigan State Texas Southern Rutgers Nebraska	G	. 2007 . 1961 . 1960 8, 1990 999-00 2002-04 . 1980 . 1986 979-80 992-93 2000-01 2903-95 . 1987 . 2001 . 1982 975-80 . 1983 . 1975 976-79 983-99 . 1995
PALMER, Jonathan PAPAS, Nick PARILLI, Babe PARKER, Andy PARKS, Nate PARRELLA, John PASTORINI, Dan PATTEN, Joel PATTERSON, Elvis PATTISON, Mark PEAR, Dave PEAT, Todd PEETE, Rodney PERRY, Gerald PERRY, Mario PERRYMAN, Raymond PETERS, Volney PETERSON, Calvin PHILLIPS, Charles PHILLIPS, Irvin PHILLIPS, Jess PHILYAW, Charles PICKEL, Bill PICKENS, Bruce PIERSON, Shurron	Auburn Fresno State Kentucky Utah Stanford Nebraska Santa Clara Duke Kansas Washington Washington Northern Illinois Southern California Southern Arizona Southern California UCLA Southern California UCLA Southern California Arkansas Tech Michigan State Texas Southern Rutgers Nebraska South Florida.	.G	. 2007 1961 1960 8, 1990 999-00 2002-04 1980 1986 979-80 992-93 2000-01 993-95 1987 2001 1981 1982 975-80 1983 1975 976-79 983-90 1995 1995
PALMER, Jonathan PAPAS, Nick PARILLI, Babe PARKER, Andy PARKS, Nate PARRELLA, John PASTORINI, Dan PATTEN, Joel PATTERSON, Elvis PATTISON, Mark PEAR, Dave PEAT, Todd PEETE, Rodney PERRY, Gerald PERRY, Mario PERRY, Mario PERRY, Mario PERRYMAN, Raymond PETERS, Volney PETERSON, Calvin PHILLIPS, Charles PHILLIPS, Irvin PHILLIPS, Jess PHILLIPS, Jess PHILLIPS, Ursin PHILLIPS, Jess PHILLIPS, Bruce PICKEL, Bill PICKENS, Bruce PIERSON, Shurron PITTS, Frank	Auburn Fresno State Kentucky Utah Stanford Nebraska Santa Clara Duke Kansas Washington Washington Northern Illinois Southern California Southern Mississippi Northern Arizona Southern California UCLA Southern California Arkansas Tech Michigan State Texas Southern Rutgers Nebraska South Florida Southern	.G	. 2007 . 1961 . 1960 8, 1990 999-00 002-04 . 1980 . 1980 991-93 000-01 992-93 000-01 993-95 . 1987 . 2001 . 1981 . 1982 975-80 975-80 975-80 975-99 983-90 . 1995 . 1983 . 1975
PALMER, Jonathan PAPAS, Nick PARILLI, Babe PARKER, Andy PARKS, Nate PARRELLA, John PASTORINI, Dan PATTEN, Joel PATTERSON, Elvis PATTISON, Mark PEAR, Dave PEAT, Todd PEETE, Rodney PERRY, Gerald PERRY, Mario PERRY, Mario PETERS, Volney PETERSON, Calvin PHILLIPS, Irvin PHILLIPS, Irvin PHILLIPS, Jess PHILYAW, Charles PICKEN, Bill PICKENS, Bruce PIERSON, Shurron PITTS, Frank PLUNKETT, Jim	Auburn Fresno State Kentucky Utah Stanford Nebraska Santa Clara Duke Kansas Washington Northern Illinois Southern California Southern California UCLA Southern California UCLA Southern California Hishington Southern California UCLA Southern California Southern Rutgers Nebraska South Florida Southern Stanford	.G	. 2007 . 1961 . 1960 8, 1990 999-00 . 1980 . 1981 990-93 . 1986 6 979-80 992-93 2000-01 993-95 . 1987 . 2001 . 1961 . 1982 975-80 . 1983 . 1975 976-79 983-90 . 1995 . 2003 . 1995 . 2003
PALMER, Jonathan PAPAS, Nick PARILLI, Babe PARKER, Andy PARKS, Nate PARRELLA, John PASTORINI, Dan PATTEN, Joel PATTERSON, Elvis PATTISON, Mark PEAR, Dave PEAT, Todd PEETE, Rodney PEAT, Gerald PERRY, Gerald PERRY, Mario PERRYMAN, Raymond PETERS, Volney PETERS, Charles PHILLIPS, Irvin PHILLIPS, Irvin PHILLIPS, Irvin PHILLIPS, Irvin PHILLIPS, Bass PHILYAW, Charles PICKEL, Bill PICKENS, Bruce PIERSON, Shurron PITTS, Frank PLUNKETT, Jim POOLE, Tyrone	Auburn Fresno State Kentucky Utah Stanford Nebraska Santa Clara Duke Kansas Washington Washington Northern Illinois Southern California Southern Mississippi Northern Arizona Southern California UCLA Southern California Arkansas Tech Michigan State Texas Southern Rutgers Nebraska South Florida Southern Stanford Fort Valley State	G	. 2007 . 1961 . 1960 8, 1990 999-00 2002-04 . 1980 . 1986 979-80 992-93 2000-01 2993-95 . 1987 . 2001 . 1982 975-80 . 1983 . 1975 976-79 983-90 . 1995 . 2003 . 1974 978-86 . 2006
PALMER, Jonathan PAPAS, Nick PARILLI, Babe PARKER, Andy PARKS, Nate PARRELLA, John PASTORINI, Dan PATTEN, Joel PATTERSON, Elvis PATTISON, Mark PEAR, Dave PEAT, Todd PEETE, Rodney PEAT, Gerald PERRY, Gerald PERRY, Mario PERRYMAN, Raymond PETERS, Volney PETERS, Charles PHILLIPS, Irvin PHILLIPS, Irvin PHILLIPS, Irvin PHILLIPS, Irvin PHILLIPS, Bass PHILYAW, Charles PICKEL, Bill PICKENS, Bruce PIERSON, Shurron PITTS, Frank PLUNKETT, Jim POOLE, Tyrone	Auburn Fresno State Kentucky Utah Stanford Nebraska Santa Clara Duke Kansas Washington Northern Illinois Southern California Southern California UCLA Southern California UCLA Southern California Hishington Southern California UCLA Southern California Southern Rutgers Nebraska South Florida Southern Stanford	G	. 2007 . 1961 . 1960 8, 1990 999-00 2002-04 . 1980 . 1986 979-80 992-93 2000-01 2993-95 . 1987 . 2001 . 1982 975-80 . 1983 . 1975 976-79 983-90 . 1995 . 2003 . 1974 978-86 . 2006

PORTER, Jerry	. West Virginia	.WR	2000-07
	. Washington State		
PONTEN, Reliy	. Wasilington State	.nb	
POWELL, Art	. San Jose State	.WR	1963-66
	. None		
	. Nebraska		
PREBOLA Gene	. Boston University	TF	1960
PRICE, Dennis	. UCLA	.DB	1988-89
PRIOR Anthony	. Washington State	DB	1998
PROUT, BOD	. Knox College	.DB	1974
PRUITT Grea	. Oklahoma	RR	1982-84
PYLE, Palmer	. Michigan State	.G	1966
PYLES David	. Miami (Ohio)	Т	1987
1 1220, David			
	_Q _		
QUEEN, Jeff	. Morgan State	.RB-TE	1972-73
	R		
	—K—		
DAE Miko	. Southern California	OR	1076 79
, -			
RAMSEY, Derrick	. Kentucky	.TE	1978-83
DANKIN Louis	. Washington	DR	2008
RATHMAN, Tom	. Nebraska	.RB	1994
DAV Marcus	. Michigan	DB	1000
REDMOND, J.R	. Arizona State	.RB	2003-04
DEECE Marcol	. Washington	DR	2008
REESE. Archie	. Clemson	.DT	1982-83
DECENT Shown	. Boston College	C	1097
REINFELDT. Mike	. Wisconsin, Milwaukee	.DB	1976
	. Pittsburgh		
REYNOLDS, M.C	. Louisiana State	.QB	1962
PHONES Dominio	. Midwestern State	DR	2007
RICE, Floyd	. Alcorn A&M	.LB	1976-77
DICE Harold	. Tennessee State	DE	1071
RICE, Jerry	. Mississippi Valley State	.WR	2001-04
RICE Ken	. Auburn	т	1064-65
	. New Mexico		
RICHARDSON Jay	. Ohio State	DE	2007-08
RIDDICK, Louis	. Pittsburgh	.DB	1998
RIDDI F. Ryan	. California	IB	2005
RIDLEHUBER, Preston	. Georgia	.RB	1968
RIFHM Chris	. Ohio State	G	1986-88
RIEVES, Charles	. Houston	.LB	1962-63
RISON Andre	. Michigan State	WR	2000
	. Stanford		
RIVERA Hank	. Oregon State	DB	1962
	. Western Carolina		
ROBBINS. Austin	. North Carolina	.DT	1994-95, 2000
	. Texas Christian		
ROBERSON. Bo	. Cornell	.WR	1962-65
	. Illinois		
ROBINSON, Grea	. Northeast Louisiana	.RB	1993-94
DODINGON Journa	. UCLA	I D	1005.01
ROBINSON, Johnny	. Louisiana Tech	.DT-DE	1981-83
	. Louisiana State		
RODERICK, John	. Southern Methodist	.WR	1968
	. Alabama		
ROEDEL. Herb	. Marguette	.G	1961
*	•		
	. Penn State		
ROMANOWSKI, Bill	. Boston College	.LB	2002-03
	. Eastern Illinois		
ROTHER, Tim	. Nebraska	.T-DT	1989-90
	. Houston		
ROWE, Dave	. Penn State	.DT	1975-78
	. Southern California		
RUSSELL, Booker	. Southwest Texas State	.RB	1978-79
	. Southern California		
RUSSELL, JaMarcus	. LSU	.QB	2007-08
,			
	—S—		
CADAL Don		т	1000.01
SABAL, Ron	. Purdue	.т	1960-61

	. Tennessee Chattanooga		
	. Kent State		
	. Miami (Fla.)		
	. San Diego State		
SCHMAUTZ, Ray	. San Diego State	.LB	1966
	. UCLA		
	. Memphis State		
SCHWEIGERT, Stuart	. Purdue	.DB	2004-07
	. Kentucky State		
	. Buffalo		
	. Western State (Col.)		
	. Notre Dame		
SHABAZZ, Sideeq	. New Mexico State	.DB	
	. Kentucky		
	. Stephen F. Austin		
	. Northern Iowa		
	. Maryland State		
	. Southern California		
	. Oklahoma		
	. Stephen F. Austin		
SIANI, Mike	. Villanova	.WR	1972-77
	. Mississippi		
SIMPSON, Willie	. San Francisco State	.RB	1962
SIMS, Barry	. Utah	.G-T	1999-07
	. None		
	. Michigan		
SLAUGHTER, Chad	. Alcorn State	.T	2002-06
SLIGH, Richard	. North Carolina College	.T	1967
	. Southern California		
SMITH, Anthony	. Arizona	.DE	1991-97
SMITH, Bubba	. Michigan State	.DE	1973-74
SMITH, Charles	. Utah	.RB	1968-74
SMITH, Hal	. UCLA	.DT	1961
SMITH, James	. Compton J.C	.RB	1960
	. Michigan		
SMITH, Jimmy	. Elon	.RB	1984
SMITH, Kenny	. Alabama	.DT	2005
	. UCLA		
SMITH, Ron	. Wisconsin	.DB	1974
SMITH, Steve	. Penn State	.RB	1987-93
SMITH, Travian	. Oklahoma	.LB	1998-04
SMITH. Willie	. Michigan	.RB	1961
	. George Washington		
	. Kansas		
	. Colorado		
	. Illinois		
	. Alabama		
	Northern Colorado		
STARKS. Duane	. Miami	.CB	2006-07
STEINFORT. Fred	. Boston College	.K	1976
	. Wisconsin		
	. Tulsa		
	. Missouri		
STEWART, Tony	. Penn State	.TE	2007-08
STINCHCOMB. Matt	. Georgia	.T	1999-03
STOKES. Barry	. Eastern Michigan	.T	1999
STONE. Jack	Oregon	.T	1961-62
	. Wake Forest		
	Boston College		
	Boston College		
	. Pacific		
	Pittsburgh		
	. Kansas		
	Southern California		
	California		
	. Georgia Tech		
	. Michigan		
	. Notre Dame		
,			· -

TALLEY, Stan	. Texas Christian	.K 1987
	. Ohio State	
TAUTOLO, John	. UCLA	.T 1987
	. Northeastern	
TAYLOR, Billy	. Texas Tech	.RB
TAVI OR Malcolm	. Tennessee State	DT 1087-88
TAYLOR, Travis	. Florida	.WR2007
TEAL Willia	. Louisiana State	DR 1987
TERESA ,Tony	. San Jose State	.RB
	. Texas-El Paso	
THOMAS. Robert	. UCLA	.LB
	. Southern California	
THOMAS William	. Texas A&M	LB 2000-01
THOMS, Art	. Syracuse	.DI1969-76
TILL MON Tony	. Texas	DB 1987
TODD, Larry	. Arizona State	.RB1965-70
TONGLE Reggie	. Oregon State	9 2005
TOOMAY, Pat	. Vanderbilt	.DE 1977-79
	. Notre Dame	
TOWNSEND. Greg	. Texas Christian	.DE-LB 1983-93. 1997
TRAPP, James	. Clemson	.DB
TRASK Orville	. Rice	DT 1962
TREU, Adam	. Nebraska	.C-G-T
TRUAY Dalton	. Tulane	DT 1960
TRUITT. Olanda	. Mississippi State	.WR1996-97
	. Washington	
TUITELE, Maugaula,	. Colorado State	.LB2004
	. Wisconsin	
TURNER Fric	UCLA	.DB 1997-99
TYSON, Richard	. Tulsa	.G 1966
	_U _	
	- v-	
LIDCHAM Cono	. Texas A&I	C 1067.01
UPSHAW, Gelle	. IEXAS AQI	.G 1967-61
UPSHAW. Regan	. California	.DE2000-02
LIDENDA LI	. Pacific	WD 1000
URENDA, Herman	. Facilic	. *****
URENDA, Herman		
,	_v _	
,	_v _	
VALDEZ, Vernon	V_ . San Diego University	.DB1962
VALDEZ, Vernon	_v _	.DB1962
VALDEZ, Vernon	-V- San Diego University Washington	.DB
VALDEZ, Vernon VAN DIVIER, Randy van EEGHEN, Mark	V San Diego University	.DB
VALDEZ, Vernon VAN DIVIER, Randy van EEGHEN, Mark	V San Diego University	.DB
VALDEZ, Vernon VAN DIVIER, Randy van EEGHEN, Mark VANN, Norwood	. San Diego University	.DB .1962 .G .1982 .RB .1974-81 .LB .1988
VALDEZ, Vernon	. San Diego University	.DB .1962 .G .1982 .RB .1974-81 .LB .1988 .LB .1984-85
VALDEZ, Vernon	. San Diego University	.DB .1962 .G .1982 .RB .1974-81 .LB .1988 .LB .1984-85
VALDEZ, Vernon VAN DIVIER, Randy van EEGHEN, Mark VANN, Norwood VAN PELT, Brad VAUGHAN, Ruben	San Diego University Washington Colgate East Carolina Michigan State Colorado	DB .1962 .G .1982 .RB .1974-81 .LB .1988 .LB .1984-85 .DT-DE .1982
VALDEZ, Vernon VAN DIVIER, Randy van EEGHEN, Mark VANN, Norwood VAN PELT, Brad VAUGHAN, Ruben VELLA, John	San Diego University Washington Colgate East Carolina Michigan State Colorado Southern California	DB 1962 G 1982 RB 1974-81 LB 1988 LB 1984-85 DT-DE 1982 G-T 1972-79
VALDEZ, Vernon VAN DIVIER, Randy van EEGHEN, Mark VANN, Norwood VAN PELT, Brad VAUGHAN, Ruben VELLA, John	San Diego University Washington Colgate East Carolina Michigan State Colorado Southern California	DB 1962 G 1982 RB 1974-81 LB 1988 LB 1984-85 DT-DE 1982 G-T 1972-79
VALDEZ, Vernon VAN DIVIER, Randy van EEGHEN, Mark VANN, Norwood VAN PELT, Brad VAUGHAN, Ruben VELLA, John VILLA, John	. San Diego University . Washington . Colgate . East Carolina . Michigan State . Colorado . Southern California . Bowling Green	.DB .1962 .G .1982 .RB .1974-81 .LB .1988 .LB .1984-85 .DT-DE .1982 .G-T .1972-79 .LB .1971-79
VALDEZ, Vernon VAN DIVIER, Randy van EEGHEN, Mark VANN, Norwood VAN PELT, Brad VAUGHAN, Ruben VELLA, John VILLA, John	San Diego University Washington Colgate East Carolina Michigan State Colorado Southern California	.DB .1962 .G .1982 .RB .1974-81 .LB .1988 .LB .1984-85 .DT-DE .1982 .G-T .1972-79 .LB .1971-79
VALDEZ, Vernon VAN DIVIER, Randy van EEGHEN, Mark VANN, Norwood VAN PELT, Brad VAUGHAN, Ruben VELLA, John VILLA, John	San Diego University Washington Colgate East Carolina Michigan State Colorado Southern California Bowling Green Los Angeles State	.DB .1962 .G .1982 .RB .1974-81 .LB .1988 .LB .1984-85 .DT-DE .1982 .G-T .1972-79 .LB .1971-79
VALDEZ, Vernon VAN DIVIER, Randy van EEGHEN, Mark VANN, Norwood VAN PELT, Brad VAUGHAN, Ruben VELLA, John VILLAPIANO, Phil VOIGHT, Bob	San Diego University Washington Colgate East Carolina Michigan State Colorado Southern California Bowling Green Los Angeles State	DB .1962 .G .1982 .RB .1974-81 .LB .1988 .LB .1984-85 .DT-DE .1982 .G-T .1972-79 .LB .1971-79 .DE .1961
VALDEZ, Vernon VAN DIVIER, Randy van EEGHEN, Mark VANN, Norwood VAN PELT, Brad VAUGHAN, Ruben VELLA, John VILLAPIANO, Phil VOIGHT, Bob	San Diego University Washington Colgate East Carolina Michigan State Colorado Southern California Bowling Green Los Angeles State	DB .1962 .G .1982 .RB .1974-81 .LB .1988 .LB .1984-85 .DT-DE .1982 .G-T .1972-79 .LB .1971-79 .DE .1961
VALDEZ, Vernon VAN DIVIER, Randy van EEGHEN, Mark VANN, Norwood VAN PELT, Brad VAUGHAN, Ruben VELLA, John VILLAPIANO, Phil VOIGHT, Bob WADDELL, Michael	San Diego University Washington Colgate East Carolina Michigan State Colorado Southern California Bowling Green Los Angeles State ———— North Carolina	DB .1962 .G .1982 .RB .1974-81 .LB .1988 .LB .1984-85 .DT-DE .1982 .G-T .1972-79 .LB .1971-79 .DE .1961 .DB .2008
VALDEZ, Vernon VAN DIVIER, Randy van EEGHEN, Mark VANN, Norwood VAN PELT, Brad VAUGHAN, Ruben VELLA, John VILLAPIANO, Phil VOIGHT, Bob WADDELL, Michael	San Diego University Washington Colgate East Carolina Michigan State Colorado Southern California Bowling Green Los Angeles State	DB .1962 .G .1982 .RB .1974-81 .LB .1988 .LB .1984-85 .DT-DE .1982 .G-T .1972-79 .LB .1971-79 .DE .1961 .DB .2008
VALDEZ, Vernon VAN DIVIER, Randy van EEGHEN, Mark VANN, Norwood VAN PELT, Brad VAUGHAN, Ruben VELLA, John VILLAPIANO, Phil VOIGHT, Bob WADDELL, Michael WADE, John	San Diego University Washington Colgate East Carolina Michigan State Colorado Southern California Bowling Green Los Angeles State North Carolina Marshall	DB 1962 .G 1982 .RB 1974-81 .LB 1988 .LB 1984-85 .DT-DE 1982 .G-T 1972-79 .LB 1971-79 .DE 1961 .DB 2008 .C 2008
VALDEZ, Vernon VAN DIVIER, Randy van EEGHEN, Mark VANN, Norwood VAN PELT, Brad VAUGHAN, Ruben VELLA, John VILLAPIANO, Phil VOIGHT, Bob WADDELL, Michael WADE, John WAKEFIELD, Fred	San Diego University Washington Colgate East Carolina Michigan State Colorado Southern California Bowling Green Los Angeles State ———— North Carolina Marshall Illinois	DB 1962 G 1982 RB 1974-81 LB 1988 LB 1984-85 DT-DE 1982 G-T 1972-79 LB 1971-79 DE 1961 DB 2008 C 2008 C 2008 OL-DL 2008
VALDEZ, Vernon VAN DIVIER, Randy van EEGHEN, Mark VANN, Norwood VAN PELT, Brad VAUGHAN, Ruben VELLA, John VILLAPIANO, Phil VOIGHT, Bob WADDELL, Michael WADE, John WAKEFIELD, Fred	San Diego University Washington Colgate East Carolina Michigan State Colorado Southern California Bowling Green Los Angeles State North Carolina Marshall	DB 1962 G 1982 RB 1974-81 LB 1988 LB 1984-85 DT-DE 1982 G-T 1972-79 LB 1971-79 DE 1961 DB 2008 C 2008 C 2008 OL-DL 2008
VALDEZ, Vernon VAN DIVIER, Randy van EEGHEN, Mark VANN, Norwood VAN PELT, Brad VAUGHAN, Ruben VELLA, John VILLAPIANO, Phil VOIGHT, Bob WADDELL, Michael WADE, John WKEFIELD, Fred WALKER, Denard	San Diego University Washington Colgate East Carolina Michigan State Colorado Southern California Bowling Green Los Angeles State ———— North Carolina Marshall Illinois LSU	DB 1962 G 1982 RB 1974-81 LB 1988 LB 1984-85 DT-DE 1982 G-T 1972-79 LB 1971-79 DE 1961 DB 2008 C 2008 OL-DL 2008 DB 2004-05
VALDEZ, Vernon VAN DIVIER, Randy van EEGHEN, Mark VANN, Norwood VAN PELT, Brad VAUGHAN, Ruben VELLA, John VILLAPIANO, Phil VOIGHT, Bob WADDELL, Michael WADE, John WAKEFIELD, Fred WALKER, Denard WALKER, Derrick	San Diego University Washington Colgate East Carolina Michigan State Colorado Southern California Bowling Green Los Angeles State ———— North Carolina Marshall Illinois LSU Michigan	DB
VALDEZ, Vernon VAN DIVIER, Randy van EEGHEN, Mark VANN, Norwood VAN PELT, Brad VAUGHAN, Ruben VELLA, John VILLAPIANO, Phil VOIGHT, Bob WADDELL, Michael WADE, John WAKEFIELD, Fred WALKER, Denard WALKER, Derrick	San Diego University Washington Colgate East Carolina Michigan State Colorado Southern California Bowling Green Los Angeles State ———— North Carolina Marshall Illinois LSU Michigan	DB
VALDEZ, Vernon VAN DIVIER, Randy van EEGHEN, Mark VANN, Norwood VAN PELT, Brad VAUGHAN, Ruben VELLA, John VILLAPIANO, Phil VOIGHT, Bob WADDELL, Michael WADE, John WAKEFIELD, Fred WALKER, Denard WALKER, Derrick WALKER, Fulton	San Diego University Washington Colgate East Carolina Michigan State Colorado Southern California Bowling Green Los Angeles State ——W— North Carolina Marshall Illinois LSU Michigan West Virginia	DB 1962 G 1982 RB 1974-81 LB 1988 LB 1984-85 DT-DE 1982 G-T 1972-79 LB 1971-79 DE 1961 DB 2008 C 2008 C 2008 OL-DL 2008 DB 204-05 TE 1999 DB 1985-86
VALDEZ, Vernon VAN DIVIER, Randy van EEGHEN, Mark VANN, Norwood VAN PELT, Brad VAUGHAN, Ruben VELLA, John VILLAPIANO, Phil VOIGHT, Bob WADDELL, Michael WADE, John WAKEFIELD, Fred WALKER, Denard WALKER, Derrick WALKER, Fulton WALKER, Javon	San Diego University Washington Colgate East Carolina Michigan State Colorado Southern California Bowling Green Los Angeles State ———— North Carolina Marshall Illinois LSU Michigan West Virginia Florida State	DB 1962 G 1982 RB 1974-81 LB 1988 LB 1984-85 DT-DE 1982 G-T 1972-79 LB 1971-79 DE 1961 DB 2008 C 2008 C 2008 OL-DL 2008 DB 2004-05 TE 1999 DB 1985-86 WR 2008
VALDEZ, Vernon VAN DIVIER, Randy van EEGHEN, Mark VANN, Norwood VAN PELT, Brad VAUGHAN, Ruben VELLA, John VILLAPIANO, Phil VOIGHT, Bob WADDELL, Michael WADE, John WAKEFIELD, Fred WALKER, Denard WALKER, Derrick WALKER, Fulton WALKER, Javon	San Diego University Washington Colgate East Carolina Michigan State Colorado Southern California Bowling Green Los Angeles State ———— North Carolina Marshall Illinois LSU Michigan West Virginia Florida State	DB 1962 G 1982 RB 1974-81 LB 1988 LB 1984-85 DT-DE 1982 G-T 1972-79 LB 1971-79 DE 1961 DB 2008 C 2008 C 2008 OL-DL 2008 DB 2004-05 TE 1999 DB 1985-86 WR 2008
VALDEZ, Vernon VAN DIVIER, Randy van EEGHEN, Mark VANN, Norwood VAN PELT, Brad VAUGHAN, Ruben VELLA, John VILLAPIANO, Phil VOIGHT, Bob WADDELL, Michael WADE, John WAKEFIELD, Fred WALKER, Denrick WALKER, Derrick WALKER, Fulton WAKER, Javon WALKER, Langston	San Diego University Washington Colgate East Carolina Michigan State Colorado Southern California Bowling Green Los Angeles State ———— North Carolina Marshall Illinois LSU Michigan West Virginia Florida State California	DB 1962 G 1982 RB 1974-81 LB 1988 LB 1984-85 DT-DE 1982 G-T 1972-79 LB 1971-79 DE 1961 DB 2008 C 2008 C 2008 DB 2004-05 TE 1999 DB 1985- WR 2008 T 2002-06
VALDEZ, Vernon VAN DIVIER, Randy van EEGHEN, Mark VANN, Norwood VAN PELT, Brad VAUGHAN, Ruben VELLA, John VILLAPIANO, Phil VOIGHT, Bob WADDELL, Michael WADE, John WAKEFIELD, Fred WALKER, Denard WALKER, Derrick WALKER, Fulton WALKER, Javon WALKER, Langston WALKER, Marquis	San Diego University Washington Colgate East Carolina Michigan State Colorado Southern California Bowling Green Los Angeles State ———— North Carolina Marshall Illinois LSU Michigan West Virginia Florida State California Southern Missouri	DB 1962 G 1982 RB 1974-81 LB 1988 LB 1984-85 DT-DE 1982 G-T 1972-79 LB 1971-79 DE 1961 DB 2008 C 2008 C 2008 OL-DL 2008 DB 2004-05 TE 1999 DB 1985-86 WR 2008 T 2002-06 DB 1998-99
VALDEZ, Vernon VAN DIVIER, Randy van EEGHEN, Mark VANN, Norwood VAN PELT, Brad VAUGHAN, Ruben VELLA, John VILLAPIANO, Phil VOIGHT, Bob WADDELL, Michael WADE, John WAKEFIELD, Fred WALKER, Denard WALKER, Derrick WALKER, Fulton WALKER, Javon WALKER, Langston WALKER, Marquis	San Diego University Washington Colgate East Carolina Michigan State Colorado Southern California Bowling Green Los Angeles State ———— North Carolina Marshall Illinois LSU Michigan West Virginia Florida State California Southern Missouri	DB 1962 G 1982 RB 1974-81 LB 1988 LB 1984-85 DT-DE 1982 G-T 1972-79 LB 1971-79 DE 1961 DB 2008 C 2008 C 2008 OL-DL 2008 DB 2004-05 TE 1999 DB 1985-86 WR 2008 T 2002-06 DB 1998-99
VALDEZ, Vernon VAN DIVIER, Randy van EEGHEN, Mark VANN, Norwood VAN PELT, Brad VAUGHAN, Ruben VELLA, John VILLAPIANO, Phil VOIGHT, Bob WADDELL, Michael WADE, John WAKEFIELD, Fred WALKER, Denard WALKER, Derrick WALKER, Fulton WALKER, Javon WALKER, Langston WALKER, Marquis WALLACE, Aaron	San Diego University Washington Colgate East Carolina Michigan State Colorado Southern California Bowling Green Los Angeles State ———— North Carolina Marshall Illinois LSU Michigan West Virginia Florida State California Southern Missouri Texas A&M	DB 1962 G 1982 RB 1974-81 LB 1988 LB 1984-85 DT-DE 1982 G-T 1972-79 LB 1971-79 DE 1961 DB 2008 C 2008 C 2008 OL-DL 2008 DB 2004-05 TE 1999 DB 1985-86 WR 2008 T 2002-06 DB 1998-99 LB-DE 1997-98
VALDEZ, Vernon VAN DIVIER, Randy van EEGHEN, Mark VANN, Norwood VAN PELT, Brad VAUGHAN, Ruben VELLA, John VILLAPIANO, Phil VOIGHT, Bob WADDELL, Michael WADE, John WAKEFIELD, Fred WALKER, Denard WALKER, Derrick WALKER, Fulton WALKER, Javon WALKER, Langston WALKER, Marquis WALLACE, Aaron	San Diego University Washington Colgate East Carolina Michigan State Colorado Southern California Bowling Green Los Angeles State ———— North Carolina Marshall Illinois LSU Michigan West Virginia Florida State California Southern Missouri Texas A&M	DB 1962 G 1982 RB 1974-81 LB 1988 LB 1984-85 DT-DE 1982 G-T 1972-79 LB 1971-79 DE 1961 DB 2008 C 2008 C 2008 OL-DL 2008 DB 2004-05 TE 1999 DB 1985-86 WR 2008 T 2002-06 DB 1998-99
VALDEZ, Vernon VAN DIVIER, Randy van EEGHEN, Mark VANN, Norwood VAN PELT, Brad VAUGHAN, Ruben VELLA, John VILLAPIANO, Phil VOIGHT, Bob WADDELL, Michael WADE, John WAKEFIELD, Fred WALKER, Denard WALKER, Derrick WALKER, Derrick WALKER, Javon WALKER, Langston WALKER, Marquis WALLACE, Aaron WALTER, Andrew	San Diego University Washington Colgate East Carolina Michigan State Colorado Southern California Bowling Green Los Angeles State ————— North Carolina Marshall Illinois LSU Michigan West Virginia Florida State California Southern Missouri Texas A&M Arizona State	DB 1962 G 1982 RB 1974-81 LB 1988 LB 1984-85 DT-DE 1982 G-T 1972-79 LB 1971-79 DE 1961 DB 2008 C 2008 C 2008 C 2008 C 1961 DB 1985-86 WR 2008 T 2002-06 DB 1998-99 LB-DE 1990-95, 1997-98 LB-DE 1990-95, 1997-98 LB-DE 1980-208
VALDEZ, Vernon VAN DIVIER, Randy van EEGHEN, Mark VANN, Norwood VAN PELT, Brad VAUGHAN, Ruben VELLA, John VILLAPIANO, Phil VOIGHT, Bob WADDELL, Michael WADE, John WAKEFIELD, Fred WALKER, Denrick WALKER, Denrick WALKER, Derrick WALKER, Fulton WALKER, Javon WALKER, Javon WALKER, Marquis WALLACE, Aaron WALTER, Andrew WAND, Seth	San Diego University Washington Colgate East Carolina Michigan State Colorado Southern California Bowling Green Los Angeles State W— North Carolina Marshall Illinois LSU Michigan West Virginia Florida State California Southern Missouri Texas A&M Arizona State N.W. Missouri State	DB 1962 G 1982 RB 1974-81 LB 1988 LB 1984-85 DT-DE 1982 G-T 1972-79 LB 1971-79 DE 1961 DB 2008 C 2008 OL-DL 2008 DB 2004-05 TE 1999 DB 1985-86 WR 2008 T 2002-06 DB 1998-99 LB-DE 1990-95 LB-DE 1990-98 LG-DE 1905-08 T 2005-08 T 2005-08 T 2005-08 T 2008
VALDEZ, Vernon VAN DIVIER, Randy van EEGHEN, Mark VANN, Norwood VAN PELT, Brad VAUGHAN, Ruben VELLA, John VILLAPIANO, Phil VOIGHT, Bob WADDELL, Michael WADE, John WAKEFIELD, Fred WALKER, Denrick WALKER, Denrick WALKER, Derrick WALKER, Fulton WALKER, Javon WALKER, Javon WALKER, Marquis WALLACE, Aaron WALTER, Andrew WAND, Seth	San Diego University Washington Colgate East Carolina Michigan State Colorado Southern California Bowling Green Los Angeles State ————— North Carolina Marshall Illinois LSU Michigan West Virginia Florida State California Southern Missouri Texas A&M Arizona State	DB 1962 G 1982 RB 1974-81 LB 1988 LB 1984-85 DT-DE 1982 G-T 1972-79 LB 1971-79 DE 1961 DB 2008 C 2008 OL-DL 2008 DB 2004-05 TE 1999 DB 1985-86 WR 2008 T 2002-06 DB 1998-99 LB-DE 1990-95 LB-DE 1990-98 LG-DE 1905-08 T 2005-08 T 2005-08 T 2005-08 T 2008
VALDEZ, Vernon VAN DIVIER, Randy van EEGHEN, Mark VANN, Norwood VAN PELT, Brad VAUGHAN, Ruben VELLA, John VILLAPIANO, Phil VOIGHT, Bob WADDELL, Michael WADE, John WAKEFIELD, Fred WALKER, Denard WALKER, Derrick WALKER, Fulton WALKER, Javon WALKER, Langston WALKER, Marquis WALLACE, Aaron WALTER, Andrew WAND, Seth WARD	San Diego University Washington Colgate East Carolina Michigan State Colorado Southern California Bowling Green Los Angeles State ————— North Carolina Marshall Illinois LSU Michigan West Virginia Florida State California Southern Missouri Texas A&M Arizona State N.W Missouri State Florida State Florida State	DB 1962 G 1982 RB 1974-81 LB 1984-85 DT-DE 1982 G-T 1972-79 LB 1971-79 DE 1961 DB 2008 C 2008 C 2008 C 2008 DB 2004-05 TE 1990 DB 1985-86 WR 2008 T 2002-06 DB 1998-99 LB-DE 1990-95, 1997-98 QB 2005-08 T 2008 DB 2005-08 T 2008 DB 2005-08 T 2008 DB 2005-08 T 2008
VALDEZ, Vernon VAN DIVIER, Randy van EEGHEN, Mark VANN, Norwood VAN PELT, Brad VAUGHAN, Ruben VELLA, John VILLAPIANO, Phil VOIGHT, Bob WADDELL, Michael WADE, John WAKEFIELD, Fred WALKER, Denrick WALKER, Derrick WALKER, Javon WALKER, Javon WALKER, Langston WALKER, Marquis WALLACE, Aaron WALTER, Andrew WAND, Seth WARD, B.J WARE, Tim	San Diego University Washington Colgate East Carolina Michigan State Colorado Southern California Bowling Green Los Angeles State ———— North Carolina Marshall Illinois LSU Michigan West Virginia Florida State California Southern Missouri Texas A&M Arizona State N.W. Missouri State Florida State N.W. Missouri State N.W. Missouri State Florida State N.W. Missouri State Florida State Southern California	DB 1982 RB 1974-81 LB 1984-85 DT-DE 1982 G-T 1972-79 LB 1971-79 DE 1961 DB 2008 C 2008 C 2008 DB 2004-05 TE 1990-95 DB 1985-90 LB-DE 1990-95, 1997-98 QB 2005-08 T 2008 CD 20
VALDEZ, Vernon VAN DIVIER, Randy van EEGHEN, Mark VANN, Norwood VAN PELT, Brad VAUGHAN, Ruben VELLA, John VILLAPIANO, Phil VOIGHT, Bob WADDELL, Michael WADE, John WAKEFIELD, Fred WALKER, Denrick WALKER, Derrick WALKER, Javon WALKER, Javon WALKER, Langston WALKER, Marquis WALLACE, Aaron WALTER, Andrew WAND, Seth WARD, B.J WARE, Tim	San Diego University Washington Colgate East Carolina Michigan State Colorado Southern California Bowling Green Los Angeles State ———— North Carolina Marshall Illinois LSU Michigan West Virginia Florida State California Southern Missouri Texas A&M Arizona State N.W. Missouri State Florida State N.W. Missouri State N.W. Missouri State Florida State N.W. Missouri State Florida State Southern California	DB 1982 RB 1974-81 LB 1984-85 DT-DE 1982 G-T 1972-79 LB 1971-79 DE 1961 DB 2008 C 2008 C 2008 DB 2004-05 TE 1990-95 DB 1985-90 LB-DE 1990-95, 1997-98 QB 2005-08 T 2008 CD 20
VALDEZ, Vernon VAN DIVIER, Randy van EEGHEN, Mark VANN, Norwood VAN PELT, Brad VAUGHAN, Ruben VELLA, John VILLAPIANO, Phil VOIGHT, Bob WADDELL, Michael WADE, John WAKEFIELD, Fred WALKER, Denard WALKER, Denard WALKER, Fulton WALKER, Javon WALKER, Javon WALKER, Langston WALKER, Marquis WALLACE, Aaron WALTER, Andrew WAND, Seth WARD, B.J WARE, Tim WARREN, Gerard	San Diego University Washington Colgate East Carolina Michigan State Colorado Southern California Bowling Green Los Angeles State ——W— North Carolina Marshall Illinois LSU Michigan West Virginia Florida State California Southern Missouri Texas A&M Arizona State N. W. Missouri State Florida State Southern California Southern California Florida State Southern California Florida State Florida State Southern California Florida State Florida State Southern California Florida	DB 1962 G 1982 RB 1974-81 LB 1988 LB 1984-85 DT-DE 1982 G-T 1972-79 LB 1971-79 DE 1961 DB 2008 C 2008 C 2008 DB 2004-05 TE 1990 DB 1985-86 WR 2008 T 2002-06 DB 1990-95 DB 1990-95 LB-DE 1990-95 QB 2005-08 T 2008 DB 1990-95 DB
VALDEZ, Vernon VAN DIVIER, Randy van EEGHEN, Mark VANN, Norwood VAN PELT, Brad VAUGHAN, Ruben VELLA, John VILLAPIANO, Phil VOIGHT, Bob WADDELL, Michael WADE, John WAKEFIELD, Fred WALKER, Denard WALKER, Derrick WALKER, Fulton WALKER, Javon WALKER, Langston WALKER, Marquis WALLACE, Aaron WALTER, Andrew WAND, Seth WARD, B.J WAREN, Gerard WARREN, Gerard WARREN, Gerard WARREN, Gerard	San Diego University Washington Colgate East Carolina Michigan State Colorado Southern California Bowling Green Los Angeles State ——W— North Carolina Marshall Illinois LSU Michigan West Virginia Florida State California Southern Missouri Texas A&M Arizona State N.W. Missouri State Florida State Southern California Florida Illinois	DB 1962 G 1982 RB 1974-81 LB 1988 LB 1984-85 DT-DE 1982 G-T 1972-79 LB 1971-79 DE 1961 DB 2008 C 2008 C 2008 OL-DL 2008 DB 2004-05 TE 1999 DB 1985-86 WR 2008 T 2002-06 DB 1998-99 LB-DE 1990-95, 1997-98 QB 2005-08 T 2008 T 2008 DB 2005-08 T 2008 DB 2005-08 T 2008 DB 2005-08 T 2008 DB 2005-08 T 2008 DB 1990-95, 1997-98 CB 2007-08 DB 1989 DT 2007-08 DT 2007-08 DT 2007-08 DT 2007-08 DB 1970-74, 1977
VALDEZ, Vernon VAN DIVIER, Randy van EEGHEN, Mark VANN, Norwood VAN PELT, Brad VAUGHAN, Ruben VELLA, John VILLAPIANO, Phil VOIGHT, Bob WADDELL, Michael WADE, John WAKEFIELD, Fred WALKER, Denard WALKER, Derrick WALKER, Fulton WALKER, Javon WALKER, Langston WALKER, Marquis WALLACE, Aaron WALTER, Andrew WAND, Seth WARD, B.J WAREN, Gerard WARREN, Gerard WARREN, Gerard WARREN, Gerard	San Diego University Washington Colgate East Carolina Michigan State Colorado Southern California Bowling Green Los Angeles State ——W— North Carolina Marshall Illinois LSU Michigan West Virginia Florida State California Southern Missouri Texas A&M Arizona State N.W. Missouri State Florida State Southern California Florida Illinois	DB 1962 G 1982 RB 1974-81 LB 1988 LB 1984-85 DT-DE 1982 G-T 1972-79 LB 1971-79 DE 1961 DB 2008 C 2008 C 2008 OL-DL 2008 DB 2004-05 TE 1999 DB 1985-86 WR 2008 T 2002-06 DB 1998-99 LB-DE 1990-95, 1997-98 QB 2005-08 T 2008 T 2008 DB 2005-08 T 2008 DB 2005-08 T 2008 DB 2005-08 T 2008 DB 2005-08 T 2008 DB 1990-95, 1997-98 CB 2007-08 DB 1989 DT 2007-08 DT 2007-08 DT 2007-08 DT 2007-08 DB 1970-74, 1977
VALDEZ, Vernon VAN DIVIER, Randy van EEGHEN, Mark VANN, Norwood VAN PELT, Brad VAUGHAN, Ruben VELLA, John VILLAPIANO, Phil VOIGHT, Bob WADDELL, Michael WADE, John WAKEFIELD, Fred WALKER, Denrick WALKER, Denrick WALKER, Fulton WALKER, Javon WALKER, Javon WALKER, Javon WALKER, Marquis WALLACE, Aaron WALTER, Andrew WAND, Seth WARD, B.J WARE, Tim WARREN, Gerard WARZEKA, Ron	San Diego University Washington Colgate East Carolina Michigan State Colorado Southern California Bowling Green Los Angeles State ———— North Carolina Marshall Illinois LSU Michigan West Virginia Florida State California Southern Missouri Texas A&M Arizona State N.W. Missouri State Florida State Southern California Florida State Southern California Florida State Florida Illinois Hontana State Montana State	DB 1962 G 1982 RB 1974-81 LB 1988 LB 1984-85 DT-DE 1982 G-T 1972-79 LB 1971-79 DE 1961 DB 2008 C 2008 C 2008 OL-DL 2008 DB 2004-05 TE 1999 DB 1985-86 WR 2008 T 2002-06 DB 1990-95, 1997-98 LB-DE 1990-95 LB-DE 1990-95 TE 2008 T 2002-06 DB 1998-99 LB-DE 1990-95 LB-DE 1990-95 T 2007 WR 1989 DT 2007-08 DB 1985-06 DB 1985-06 DB 1985-06 DB 1990-95
VALDEZ, Vernon VAN DIVIER, Randy van EEGHEN, Mark VANN, Norwood VAN PELT, Brad VAUGHAN, Ruben VELLA, John VILLAPIANO, Phil VOIGHT, Bob WADDELL, Michael WADE, John WAKEFIELD, Fred WALKER, Denard WALKER, Denard WALKER, Derrick WALKER, Fulton WALKER, Javon WALKER, Langston WALKER, Langston WALKER, Marquis WALLACE, Aaron WALTER, Andrew WAND, Seth WARD, B.J WARE, Tim WARREN, Gerard WARREN, Jimmy WARZEKA, Ron WASHINGTON, Fabian	San Diego University Washington Colgate East Carolina Michigan State Colorado Southern California Bowling Green Los Angeles State ———————————————————————————————————	DB 1982 RB 1974-81 LB 1984-85 DT-DE 1982 G-T 1972-79 LB 1971-79 DE 1961 DB 2008 C 2008 C 2008 C 2008 DB 2004-05 TE 1990 DB 1985-86 WR 2008 T 2002-06 DB 1990-95 DB 1998-99 LB-DE 1990-95 DB 1985-80 T 2008 DB 2007-08 DB 2007-08 DB 2007-08 DB 1989-99 DB 1985-86 DB 1989-99 DB 1985-86 DB 1989-99 DB 1985-86 DB 1980-95 DB 19
VALDEZ, Vernon VAN DIVIER, Randy van EEGHEN, Mark VANN, Norwood VAN PELT, Brad VAUGHAN, Ruben VELLA, John VILLAPIANO, Phil VOIGHT, Bob WADDELL, Michael WADE, John WAKEFIELD, Fred WALKER, Denard WALKER, Denard WALKER, Derrick WALKER, Fulton WALKER, Javon WALKER, Langston WALKER, Langston WALKER, Marquis WALLACE, Aaron WALTER, Andrew WAND, Seth WARD, B.J WARE, Tim WARREN, Gerard WARREN, Jimmy WARZEKA, Ron WASHINGTON, Fabian	San Diego University Washington Colgate East Carolina Michigan State Colorado Southern California Bowling Green Los Angeles State ———————————————————————————————————	DB
VALDEZ, Vernon VAN DIVIER, Randy van EEGHEN, Mark VANN, Norwood VAN PELT, Brad VAUGHAN, Ruben VELLA, John VILLAPIANO, Phil VOIGHT, Bob WADDELL, Michael WADE, John WAKEFIELD, Fred WALKER, Denard WALKER, Denard WALKER, Derrick WALKER, Fulton WALKER, Javon WALKER, Langston WALKER, Marquis WALKER, Marquis WALLACE, Aaron WALTER, Andrew WAND, Seth WARD, B.J WARE, Tim WARREN, Gerard WARREN, Jimmy WARZEKA, Ron WASHINGTON, Fabian WASHINGTON, Esbian	San Diego University Washington Colgate East Carolina Michigan State Colorado Southern California Bowling Green Los Angeles State ——W— North Carolina Marshall Illinois LSU Michigan West Virginia Florida State California Southern Missouri Texas A&M Arizona State N. W. Missouri State Florida State Southern California Florida State Southern California Florida State Florida State Florida State Southern California Florida Illinois Montana State Nobraska Tulane	DB 1962 G 1982 RB 1974-81 LB 1988 LB 1984-85 DT-DE 1982 G-T 1972-79 LB 1971-79 DE 1961 DB 2008 C 2008 C 2008 DB 2004-05 TE 1990 DB 1985-86 WR 2008 T 2002-06 DB 1990-95 DB 1990-95 DB 1990-95 DB 2005-08 T 2008 DB 2005-08 T 2008 DB 2005-08 DB 1980-99 DB 1980-99 DB 1980-99 DB 1990-95 DB 2005-07 DB 1990-94 DB 1990-95
VALDEZ, Vernon VAN DIVIER, Randy van EEGHEN, Mark VANN, Norwood VAN PELT, Brad VAUGHAN, Ruben VELLA, John VILLAPIANO, Phil VOIGHT, Bob WADDELL, Michael WADE, John WAKEFIELD, Fred WALKER, Denard WALKER, Denard WALKER, Derrick WALKER, Fulton WALKER, Javon WALKER, Langston WALKER, Marquis WALKER, Marquis WALLACE, Aaron WALTER, Andrew WAND, Seth WARD, B.J WARE, Tim WARREN, Gerard WARREN, Jimmy WARZEKA, Ron WASHINGTON, Fabian WASHINGTON, Esbian	San Diego University Washington Colgate East Carolina Michigan State Colorado Southern California Bowling Green Los Angeles State ———————————————————————————————————	DB 1962 G 1982 RB 1974-81 LB 1988 LB 1984-85 DT-DE 1982 G-T 1972-79 LB 1971-79 DE 1961 DB 2008 C 2008 C 2008 DB 2004-05 TE 1990 DB 1985-86 WR 2008 T 2002-06 DB 1990-95 DB 1990-95 DB 1990-95 DB 2005-08 T 2008 DB 2005-08 T 2008 DB 2005-08 DB 1980-99 DB 1980-99 DB 1980-99 DB 1990-95 DB 2005-07 DB 1990-94 DB 1990-95

WASHINGTON Tod	. Louisville	DT	2004.05
	. BYU		
	. Boston College		
	. Texas Tech		
	. Notre Dame		
WEATHERS, Carl	. San Diego State	.LB	1970-71
	. Fresno State		
	. Texas Southern		
	. Colorado		
WHEATLEY, Tyrone	. Michigan	.HB	1999-03
WHEELER, DWIGHT	. Tennessee State		1984, 1987-88
	. Washington		
WHITE, Alberto	. Texas Southern	.DE	1994
WHITE, Eugene	. Florida A&M	.RB	1962
	. Clemson		
	. Kansas		
	. North Carolina State		
	Southern Methodist		
	. Tennessee		
	. Notre Dame		
	. Illinois		
WILLIAMS, Demise	. Oklahoma State	.DB	1987
WILLIAMS. Dokie	.UCLA	.WR	1983-87
WILLIAMS Harvey	. Louisiana State	RR-TF	1994-98
	. San Diego State		
	. Howard		
	. Nebraska		
	. Houston		
WILLIAMS, K.D	. Henderson State	.LB	1999
WILLIAMS, Marcus	. Washington State	.TE	2002
	. Southern California		
	. New Hampshire		
	Langston		
WILLIAMS, Rodney	. Arizona	.VVH	1998-99
WILLIAMS, Roland	. Syracuse	.TE	2001-02, 2004
WILLIAMS, Sam	. Fresno State	.LB	2003-08
WILLIAMS, Sam	Syracuse	.LB	2003-08
WILLIAMS, Sam	. Fresno State	.LB	2003-08
WILLIAMS, Sam WILLIAMS, Willie WILLIAMSON, Fred	Fresno State	.LB	2003-08 1966 1961-64
WILLIAMS, Sam WILLIAMS, Willie WILLIAMSON, Fred WILLIAMSON, J.R	Fresno State	.LB	2003-08 1966 1961-64 1964-67
WILLIAMS, Sam WILLIAMS, Willie WILLIAMSON, Fred WILLIAMSON, J.R WILLIS, Chester	Fresno State Grambling Northwestern Louisiana Tech Auburn	.LB	2003-08 1966 1961-64 1964-67 1981-84
WILLIAMS, Sam WILLIAMS, Willie WILLIAMSON, Fred WILLIAMSON, J.R WILLIS, Chester WILLIS, Mitch	Fresno State	.LB	2003-08 1966 1961-64 1964-67 1981-84 1985-88
WILLIAMS, Sam WILLIAMS, Willie WILLIAMSON, Fred WILLIAMSON, J.R WILLIS, Chester WILLIS, Mitch WILSON, Gibril	Fresno State Grambling Northwestern Louisiana Tech Auburn Southern Methodist Tennessee	LB	2003-08 1966 1961-64 1964-67 1981-84 1985-88 2008
WILLIAMS, Sam WILLIAMS, Willie WILLIAMSON, Fred WILLIAMSON, J.R WILLIS, Chester WILLIS, Mitch WILSON, Gibril WILSON, Marc	Fresno State Grambling Northwestern Louisiana Tech Auburn Southern Methodist Tennessee Brigham Young	LB	2003-08 1966 1961-64 1964-67 1981-84 1985-88 2008 1980-87
WILLIAMS, Sam WILLIAMS, Willie WILLIAMSON, Fred WILLIAMSON, J.R WILLIS, Chester WILLIS, Mitch WILSON, Gibril WILSON, Marc WILSON, Marcus	Fresno State Grambling Northwestern Louisiana Tech Auburn Southern Methodist Tennessee Brigham Young Virginia	LB DB LB RB DT DB CDB RB RB RB RB RB RB RB	
WILLIAMS, Sam WILLIAMS, Willie WILLIAMSON, Fred WILLIAMSON, J.R WILLIS, Chester WILLIS, Mitch WILSON, Gibril WILSON, Marc WILSON, Marcus	Fresno State Grambling Northwestern Louisiana Tech Auburn Southern Methodist Tennessee Brigham Young	LB DB LB RB DT DB CDB RB RB RB RB RB RB RB	
WILLIAMS, Sam WILLIAMS, Willie WILLIAMSON, Fred WILLIAMSON, J.R WILLIS, Chester WILLIS, Mitch WILSON, Gibril WILSON, Marc WILSON, Marcus WILSON, Mark	Fresno State Grambling Northwestern Louisiana Tech Auburn Southern Methodist Tennessee Brigham Young Virginia California	LB DB DB LB RB DT DB QB T	
WILLIAMS, Sam WILLIAMS, Willie WILLIAMSON, Fred WILLIAMSON, J.R WILLIS, Chester WILLIS, Mitch WILSON, Gibril WILSON, Marc WILSON, Marcus WILSON, Mark WILSON, Nemiah	Fresno State Grambling Northwestern Louisiana Tech Auburn Southern Methodist Tennessee Brigham Young Virginia California Grambling	LB .DB .DB .LB .RB .DT .DB .QB .T	
WILLIAMS, Sam WILLIAMS, Willie WILLIAMSON, Fred WILLIAMSON, J.R WILLIS, Chester WILLIS, Mitch WILSON, Gibril WILSON, Marc WILSON, Marcus WILSON, Mark WILSON, Mark WILSON, Nemiah WILSON, Otis	Fresno State Grambling Northwestern Louisiana Tech Auburn Southern Methodist Tennessee Brigham Young Virginia California Grambling Louisville	LB DB DB LB RB DT DB QB RB T	
WILLIAMS, Sam WILLIAMS, Willie WILLIAMSON, Fred WILLIAMSON, J.R WILLIS, Chester WILLIS, Mitch WILSON, Gibril WILSON, Marc WILSON, Marcus WILSON, Mark WILSON, Nemiah WILSON, Otis WILSON, Wade	Fresno State Grambling Northwestern Louisiana Tech Auburn Southern Methodist Tennessee Brigham Young Virginia California Grambling Louisville East Texas State	LB .DB .DB .LB .RB .DT .DB .QB .RB .T .DB	
WILLIAMS, Sam WILLIAMS, Willie WILLIAMSON, Fred WILLIAMSON, J.R WILLIS, Chester WILLIS, Mitch WILSON, Gibril WILSON, Marc WILSON, Marcus WILSON, Mark WILSON, Nemiah WILSON, Otis WILSON, Wade WINANS, Jeff	Fresno State Grambling Northwestern Louisiana Tech Auburn Southern Methodist Tennessee Brigham Young Virginia California Grambling Louisville East Texas State Southern California	LB DB LB RB RB DT DB T DB LB RB LB DT DB LB RB T DB LB CB	
WILLIAMS, Sam WILLIAMS, Willie WILLIAMSON, Fred WILLIAMSON, J.R WILLIS, Chester WILLIS, Mitch WILSON, Gibril WILSON, Marc WILSON, Marcus WILSON, Mark WILSON, Nemiah WILSON, Otis WILSON, Wade WINANS, Jeff WISE, Mike	Fresno State Grambling Northwestern Louisiana Tech Auburn Southern Methodist Tennessee Brigham Young Virginia California Grambling Louisville East Texas State Southern California California-Oavis	LB DB DB LB RB DT DB QB RB T DB LB QB GB CD DB LB DB LB DB LB DB DB LB DB	
WILLIAMS, Sam WILLIAMS, Willie WILLIAMSON, Fred WILLIAMSON, J.R WILLIS, Chester WILLIS, Mitch WILSON, Gibril WILSON, Marc WILSON, Marcus WILSON, Mark WILSON, Nemiah WILSON, Otis WILSON, Wade WINANS, Jeff WISE, Mike WISNIEWSKI, Steve	Fresno State Grambling Northwestern Louisiana Tech Auburn Southern Methodist Tennessee Brigham Young Virginia California Grambling Louisville East Texas State Southern California California-Davis Penn State	LB .DB .DB .LB .RB .DT .DB .QB .T .DB .LB .RB .T .DB .LB .CG .G-DT .DE	
WILLIAMS, Sam WILLIAMS, Willie WILLIAMSON, Fred WILLIAMSON, J.R WILLIS, Chester WILLIS, Mitch WILSON, Gibril WILSON, Marc WILSON, Marcus WILSON, Mark WILSON, Memiah WILSON, Otis WILSON, Wade WINANS, Jeff WISE, Mike WISNIEWSKI, Steve	Fresno State Grambling Northwestern Louisiana Tech Auburn Southern Methodist Tennessee Brigham Young Virginia California Grambling Louisville East Texas State Southern California California California More California Mt. Union	LB .DB .DB .LB .RB .DT .DB .QB .RB .T .DB .LB .QB .CB .CB .CB .CB .CB .CB .CB .CB .CB .C	
WILLIAMS, Sam WILLIAMS, Willie WILLIAMSON, Fred WILLIAMSON, J.R WILLIS, Chester WILLIS, Mitch WILSON, Gibril WILSON, Marc WILSON, Marc WILSON, Mark WILSON, Nemiah WILSON, Otis WILSON, Wade WINANS, Jeff WISE, Mike WISNIEWSKI, Steve WOLFF, Scott WONG, Joe	Fresno State Grambling Northwestern Louisiana Tech Auburn Southern Methodist Tennessee Brigham Young Virginia California Grambling Louisville East Texas State Southern California California-Davis Penn State Mt. Union Brigham Young	LB DB LB RB DT DB .CQB RB T DB LB CG GG	
WILLIAMS, Sam WILLIAMS, Willie WILLIAMSON, Fred WILLIAMSON, J.R WILLIS, Chester WILLIS, Mitch WILSON, Gibril WILSON, Marc WILSON, Marc WILSON, Mark WILSON, Nemiah WILSON, Otis WILSON, Wade WINANS, Jeff WISE, Mike WISNIEWSKI, Steve WOLFF, Scott WONG, Joe	Fresno State Grambling Northwestern Louisiana Tech Auburn Southern Methodist Tennessee Brigham Young Virginia California Grambling Louisville East Texas State Southern California California California More California Mt. Union	LB DB LB RB DT DB .CQB RB T DB LB CG GG	
WILLIAMS, Sam WILLIAMS, Willie WILLIAMSON, Fred WILLIAMSON, Fred WILLIAMSON, J.R WILLIS, Chester WILLIS, Mitch WILSON, Gibril WILSON, Marc WILSON, Marcus WILSON, Mark WILSON, Nemiah WILSON, Otis WILSON, Wade WINANS, Jeff WISE, Mike WISNIEWSKI, Steve WOLFF, Scott WONG, Joe WOOD, Dick	Fresno State Grambling Northwestern Louisiana Tech Auburn Southern Methodist Tennessee Brigham Young Virginia California Grambling Louisville East Texas State Southern California California-Davis Penn State Mt. Union Brigham Young Auburn	LB DB DB LB RB RB DT DB CB	
WILLIAMS, Sam WILLIAMS, Willie WILLIAMSON, Fred WILLIAMSON, Fred WILLIAMSON, J.R WILLIS, Chester WILLIS, Mitch WILSON, Gibril WILSON, Marc WILSON, Marcus WILSON, Mark WILSON, Nemiah WILSON, Otis WILSON, Otis WILSON, Wade WINANS, Jeff WISE, Mike WISNIEWSKI, Steve. WOLFF, Scott WONG, Joe WOOD, Dick WOODEN, Terry	Fresno State Grambling Northwestern Louisiana Tech Auburn Southern Methodist Tennessee Brigham Young Virginia California Grambling Louisville East Texas State Southern California California-Davis Penn State Mt. Union Brigham Young Auburn Syracuse	LB DB DB LB RB DT DB QB RB T DB LB G-DT DB CB QB LB G-DT DE G G G-DT DE G G G-T	
WILLIAMS, Sam WILLIAMS, Willie WILLIAMSON, Fred WILLIAMSON, J.R WILLIAMSON, J.R WILLIS, Chester WILLIS, Mitch WILSON, Gibril WILSON, Marcus WILSON, Marcus WILSON, Mark WILSON, Nemiah WILSON, Otis WILSON, Vade WINANS, Jeff WISE, Mike WISNIEWSKI, Steve WOLFF, Scott WONG, Joe WOOD, Dick WOODEN, Terry	Fresno State Grambling Northwestern Louisiana Tech Auburn Southern Methodist Tennessee Brigham Young Virginia California Grambling Louisville East Texas State Southern California California-Davis Penn State Mt. Union Brigham Young Auburn Syracuse Auburn	LB .DB .DBRB .DT .DB .QBT .DB .LB .QBT .DB .LB .QB .G-DT .DE .G .QB .G-T .QB .G-T .QB	
WILLIAMS, Sam WILLIAMS, Willie WILLIAMSON, Fred WILLIAMSON, J.R WILLIS, Chester WILLIS, Mitch WILSON, Gibril WILSON, Marc WILSON, Marc WILSON, Mark WILSON, Nemiah WILSON, Otis WILSON, Wade WINANS, Jeff WISE, Mike WISNIEWSKI, Steve WOLFF, Scott WONG, Joe WOOD, Dick WOODEN, Terry WOODS, Chris WOODSON, Charles	Fresno State Grambling Northwestern Louisiana Tech Auburn Southern Methodist Tennessee Brigham Young Virginia California Grambling Louisville East Texas State Southern California California-Davis Penn State Mt. Union Brigham Young Auburn Syracuse Auburn Michigan	LB DB LB RB DT DB .CQB RB T DB .CQB RB .T DB .CQB .CQB .CQB .CQB .CQB .CQB .CQB .CQ	
WILLIAMS, Sam WILLIAMS, Willie WILLIAMSON, Fred WILLIAMSON, Fred WILLIAMSON, J.R WILLIS, Chester WILLIS, Mitch WILSON, Gibril WILSON, Marc WILSON, Marcus WILSON, Mark WILSON, Nemiah WILSON, Otis WILSON, Vis WILSON, Wade WINANS, Jeff WISE, Mike WISNIEWSKI, Steve WOLFF, Scott WONG, Joe WOOD, Dick WOODEN, Terry WOODS, Chris WOODSON, Charles WOODSON, Charles	Fresno State Grambling Northwestern Louisiana Tech Auburn Southern Methodist Tennessee Brigham Young Virginia California Grambling Louisville East Texas State Southern California California-Davis Penn State Mt. Union Brigham Young Auburn Syracuse Auburn Michigan Purdue	LB DB LB RB RB DT DB . CB RB RB T DB . CB	
WILLIAMS, Sam WILLIAMS, Willie WILLIAMSON, Fred WILLIAMSON, Fred WILLIAMSON, J.R WILLIS, Chester WILLIS, Mitch WILSON, Gibril WILSON, Marc WILSON, Marcus WILSON, Mark WILSON, Nemiah WILSON, Otis WILSON, Wade WINANS, Jeff WISE, Mike WISNIEWSKI, Steve WOLFF, Scott WONG, Joe WOOD, Dick WOODEN, Terry WOODS, Chries WOODSON, Charles WOODSON, Rod WRIGHT, Alexander	Fresno State Grambling Northwestern Louisiana Tech Auburn Southern Methodist Tennessee Brigham Young Virginia California Grambling Louisville East Texas State Southern California California-Davis Penn State Mt. Union Brigham Young Auburn Syracuse Auburn Michigan Purdue Auburn	LB DB DB LB RB RB DT DB CB	
WILLIAMS, Sam WILLIAMS, Willie WILLIAMSON, Fred WILLIAMSON, Fred WILLIAMSON, J.R WILLIS, Chester WILLIS, Mitch WILSON, Gibril WILSON, Marc WILSON, Marcus WILSON, Mark WILSON, Mark WILSON, Wade WILSON, Vis WILSON, Vis WILSON, Wade WINANS, Jeff WISE, Mike WISNIEWSKI, Steve. WOLFF, Scott WONG, Joe WOOD, Dick WOODEN, Terry WOODS, Chris WOODSON, Charles WOODSON, Rod WRIGHT, Alexander WRIGHT, Alexander	Fresno State Grambling Northwestern Louisiana Tech Auburn Southern Methodist Tennessee Brigham Young Virginia California Grambling Louisville East Texas State Southern California California-Davis Penn State Mt. Union Brigham Young Auburn Syracuse Auburn Michigan Purdue Auburn Northern lowa	LB DB DB LB RB DT DB QB RB T DB LB QB G-DT DE G G LB LB WR DB LB LB CG-T DE CD DB LB LB LB CG-T DE CD	
WILLIAMS, Sam WILLIAMS, Willie WILLIAMSON, Fred WILLIAMSON, Fred WILLIAMSON, J.R WILLIS, Chester WILLIS, Mitch WILSON, Gibril WILSON, Marc WILSON, Marcus WILSON, Mark WILSON, Mark WILSON, Wade WILSON, Vis WILSON, Vis WILSON, Wade WINANS, Jeff WISE, Mike WISNIEWSKI, Steve. WOLFF, Scott WONG, Joe WOOD, Dick WOODEN, Terry WOODS, Chris WOODSON, Charles WOODSON, Rod WRIGHT, Alexander WRIGHT, Alexander	Fresno State Grambling Northwestern Louisiana Tech Auburn Southern Methodist Tennessee Brigham Young Virginia California Grambling Louisville East Texas State Southern California California-Davis Penn State Mt. Union Brigham Young Auburn Syracuse Auburn Michigan Purdue Auburn	LB DB DB LB RB DT DB QB RB T DB LB QB G-DT DE G G LB LB WR DB LB LB CG-T DE CD DB LB LB LB CG-T DE CD	
WILLIAMS, Sam WILLIAMS, Willie WILLIAMSON, Fred WILLIAMSON, Fred WILLIAMSON, J.R WILLIS, Chester WILLIS, Mitch WILSON, Gibril WILSON, Marc WILSON, Marcus WILSON, Mark WILSON, Mark WILSON, Wade WILSON, Vis WILSON, Vis WILSON, Wade WINANS, Jeff WISE, Mike WISNIEWSKI, Steve. WOLFF, Scott WONG, Joe WOOD, Dick WOODEN, Terry WOODS, Chris WOODSON, Charles WOODSON, Rod WRIGHT, Alexander WRIGHT, Alexander	Fresno State Grambling Northwestern Louisiana Tech Auburn Southern Methodist Tennessee Brigham Young Virginia California Grambling Louisville East Texas State Southern California California-Davis Penn State Mt. Union Brigham Young Auburn Syracuse Auburn Michigan Purdue Auburn Northern lowa	LB DB DB LB RB DT DB QB RB T DB LB QB G-DT DE G G LB LB WR DB LB LB CG-T DE CD DB LB LB LB CG-T DE CD	
WILLIAMS, Sam WILLIAMS, Willie WILLIAMSON, Fred WILLIAMSON, J.R WILLIS, Chester WILLIS, Mitch WILSON, Gibril WILSON, Marc WILSON, Marc WILSON, Mark WILSON, Nemiah WILSON, Otis WILSON, Vade WINANS, Jeff WISE, Mike WISNIEWSKI, Steve WOLFF, Scott WONG, Joe WOOD, Dick WOOD, Dick WOODSON, Charles WOODSON, Rod WRIGHT, Alexander WRIGHT, Steve WYATT, Alvin	Fresno State Grambling Northwestern Louisiana Tech Auburn Southern Methodist Tennessee Brigham Young Virginia California Grambling Louisville East Texas State Southern California California-Davis Penn State Mt. Union Brigham Young Auburn Syracuse Auburn Michigan Purdue Auburn Northern lowa Bethune-Cookman	LB DB DB LB RB DT DB QB QB RB T DB LB QB G-DT DE G QB QB G-T DE G T DB CB QB CB CB T T DB DB DB DB DB DB DB	
WILLIAMS, Sam WILLIAMS, Willie WILLIAMSON, Fred WILLIAMSON, J.R WILLIS, Chester WILLIS, Mitch WILSON, Gibril WILSON, Marc WILSON, Marc WILSON, Mark WILSON, Nemiah WILSON, Otis WILSON, Vade WINANS, Jeff WISE, Mike WISNIEWSKI, Steve WOLFF, Scott WONG, Joe WOOD, Dick WOOD, Dick WOODSON, Charles WOODSON, Rod WRIGHT, Alexander WRIGHT, Steve WYATT, Alvin	Fresno State Grambling Northwestern Louisiana Tech Auburn Southern Methodist Tennessee Brigham Young Virginia California Grambling Louisville East Texas State Southern California California-Davis Penn State Mt. Union Brigham Young Auburn Syracuse Auburn Michigan Purdue Auburn Northern Iowa Bethune-Cookman	LB DB DB LB RB DT DB QB QB RB T DB LB QB G-DT DE G QB QB G-T DE G T DB CB QB CB CB T T DB DB DB DB DB DB DB	
WILLIAMS, Sam WILLIAMS, Willie WILLIAMSON, Fred WILLIAMSON, J.R WILLIS, Chester WILLIS, Mitch WILSON, Gibril WILSON, Marc WILSON, Marcus WILSON, Mark WILSON, Nemiah WILSON, Otis WILSON, Vade WINANS, Jeff WISE, Mike WISNIEWSKI, Steve WOLFF, Scott WONG, Joe WOOD, Dick WOODEN, Terry WOODS, Chris WOODSON, Charles WOODSON, Rod WRIGHT, Alexander WRIGHT, Steve WYATT, Alvin	Fresno State Grambling Northwestern Louisiana Tech Auburn Southern Methodist Tennessee Brigham Young Virginia California Grambling Louisville East Texas State Southern California California-Davis Penn State Mt. Union Brigham Young Auburn Syracuse Auburn Michigan Purdue Auburn Northern lowa Bethune-Cookman	LB DB DB LB RB DT DB QB QB RB T DB LB QB G-DT DE G QB QB G-T DE G T DB CB QB CB CB T T DB DB DB DB DB DB DB	
WILLIAMS, Sam WILLIAMS, Willie WILLIAMSON, Fred WILLIAMSON, Fred WILLIAMSON, J.R WILLIS, Chester WILLIS, Mitch WILSON, Gibril WILSON, Marc WILSON, Marcus WILSON, Mark WILSON, Nemiah WILSON, Vois WILSON, Vis WILSON, Vis WILSON, Wade WINANS, Jeff WISE, Mike WISNIEWSKI, Steve WOLFF, Scott WONG, Joe WOOD, Dick WOODEN, Terry WOODS, Chris WOODSON, Charles WOODSON, Rod WRIGHT, Alexander WRIGHT, Alexander WRIGHT, Steve WYATT, Alvin	Fresno State Grambling Northwestern Louisiana Tech Auburn Southern Methodist Tennessee Brigham Young Virginia California Grambling Louisville East Texas State Southern California California-Davis Penn State Mt. Union Brigham Young Auburn Syracuse Auburn Michigan Purdue Auburn Northern Iowa Bethune-Cookman ——— Minnesota	LB DB DB LB RB DT DB QB RB T DB LB QB RB T DB LB QB LB QB CG-DT DE G G QB LB LB WR DB DB DB DB DB T DB T DB T DB T DB T T T	
WILLIAMS, Sam WILLIAMS, Willie WILLIAMSON, Fred WILLIAMSON, Fred WILLIAMSON, J.R WILLIS, Chester WILLIS, Mitch WILSON, Gibril WILSON, Marc WILSON, Marcus WILSON, Mark WILSON, Nemiah WILSON, Otis WILSON, Vemiah WILSON, Wade WINANS, Jeff WISE, Mike WISNIEWSKI, Steve WOLFF, Scott WONG, Joe WOOD, Dick WOODEN, Terry WOODS, Chris WOODSON, Charles WOODSON, Rod WRIGHT, Alexander WRIGHT, Alexander WRIGHT, Steve WYATT, Alvin YOUSO, Frank ZECHER, Rich	Fresno State Grambling Northwestern Louisiana Tech Auburn Southern Methodist Tennessee Brigham Young Virginia California Grambling Louisville East Texas State Southern California California-Davis Penn State Mt. Union Brigham Young Auburn Syracuse Auburn Michigan Purdue Auburn Northern lowa Bethune-Cookman ———— Minnesota ———— Utah State	LB DB DB LB RB RB DT DB .CQB RB T DB .CQB RB T DB .CQB RB T DB .CQB .CQB .CQB .CQB .CQB .CQB .CQB .CQ	
WILLIAMS, Sam WILLIAMS, Willie WILLIAMSON, Fred WILLIAMSON, Fred WILLIAMSON, J.R WILLIS, Chester WILLIS, Mitch WILSON, Gibril WILSON, Marcus WILSON, Marcus WILSON, Mark WILSON, Nemiah WILSON, Otis WILSON, Vede WILSON, Wade WINANS, Jeff WISE, Mike WISNIEWSKI, Steve WOLFF, Scott WONG, Joe WOOD, Dick WOODEN, Terry WOODS, Chris WOODSON, Charles WOODSON, Rod WRIGHT, Alexander WRIGHT, Steve WYATT, Alvin YOUSO, Frank ZECHER, Rich ZEREOUE, Amos	Fresno State Grambling Northwestern Louisiana Tech Auburn Southern Methodist Tennessee Brigham Young Virginia California Grambling Louisville East Texas State Southern California California-Davis Penn State Mt. Union Brigham Young Auburn Syracuse Auburn Michigan Purdue Auburn Northern Iowa Bethune-Cookman ——— Minnesota	LB DB DB LB RB RB DT DB CB	

RAIDERS ALL-TIME DRAFTS

1960

(First selections)

Jim Andreotti. C. Northwestern Maxie Baughan, C, Georgia Tech George Blanch, HB, Texas Cloyd Boyette, T-G, Texas Willie Boykin, T, Michigan Carmen Cavalli, E, Richmond Jim Chastain, T-G. Michigan State Fran Curci, QB, Miami Carroll Dale, E, Virginia Tech Purcell Daniels, FB, Pepperdine Don Deskin, T, Michigan Leon Dumbrowski, T-G, Delaware Ken Fitch. T. Kansas Dale Hackbart, QB, Wisconsin Abner Haynes, HB, No. Texas St. Vin Hogan, HB, Boston College Bob Jarus, HB, Purdue Earl Kohlhaas, G, Penn State Bobby Lackey, QB, Texas Neil MacLean, FB, Wake Forest Larry Muff, E, Benedictine Don Norton, E. Iowa Jim O'Brien, T, Boston College Jim Otto, C, Miami Chuck Pollard, E. Rice Billy Roland, G, Georgia Ray Smith, FB, UCLA Wade Smith, HB, North Carolina Jerry Stalcup, G, Wisconsin John Wilcox, T. Oregon Al Witcher, E. Baylor Silas Woods, HB, Marquette Mike Wright, T, Minnesota

(Second selections)

C.J. Alexander, HB, Southeastern Pervis Atkins, HB, New Mexico St. Al Bansavage, T-G, USC Walter Beach, HB, Central Michigan Johnny Brewer, E. Mississippi Don Edington, E, Florida Howard Evans, C, Houston Fred Hageman, C, Kansas Bill Herron, E, Georgia Bob Hoque, T-G, Shepherd Gerald Lambert, T-G, Texas A&I Sam McCord, QB, East Texas St. Rich Mostardo, HB, Kent State Bob Parker, T-G, East Texas State Tony Polychronis, T-G, Utah Dan Sheehan, T-G, Tenn.-Chattanooga Howard Turley, E. Louisville Jim Williams, T-G, North Carolina Jim Woodward, T-G, Lamar

1961

- 1 Joe Rutgens, T, Illinois
- 2 George Fleming, HB, Washington
- 3 Myron Pottios, G, Notre Dame
- 4 Elbert Kimbrough, E, Northwestern

- 5 Dick Norman, QB, Stanford
- 6 Bobby Crespino, HB, Mississippi
- 7 Ray Purdin, HB, Northwestern
- 8 Tom Watkins, HB, Iowa State
- 9 Lowndes Shingler, QB, Clemson
- 10 Ken Peterson, T, Utah
- 11 Dave Mayberry, FB, Utah State
- Bob Schmitz, G, Montana State
- 13 Gerald Burch, E, Georgia Tech
- 14 Clark Miller, T, Utah State
- 15 Bob Coolbaugh, E, Richmond
- 16 Chuck Lamson, HB. Wyoming
- 17 Joe Novsek, T, Tulsa
- 18 Joe Krakoski, HB, Illinois
- 19 Charles Fuller, HB, San Francisco St.
- 20 Preston Fuller, FB, Grambling
- 21 Mike Jones, QB, San Jose State
- 22 Blayne Jones, G, Idaho State
- 23 Roger Fisher, C, Utah State
- 24 Jack Novak, G, Miami
- 25 Paul Yanke, E, Northwestern
- 26 Dean Hinshaw, T, Stanford
- 27 Clair Appledoom, E, San Jose St.
- 28 Dave Grosz, QB, Oregon
- 29 Ed Morris, T, Indiana
- 30 Bill Face, HB, Stanford

- Roman Gabriel, QB, No. Carolina St
- 3 Ed Pine, C. Utah
- 4 John Myers, T, Washington
- 5 Joe Hernandez, HB, Arizona
- 6 Dan Birdwell, C, Houston
- 7 Jim Norris, T, Houston
- 8 Ferrell Yarbrough, E, Northwestern
- 9 Jim Dillard, HB, Oklahoma State
- Henry Rivera, HB, Oregon StateJim Skaggs G Washington
- Jim Skaggs, G, WashingtonOscar Donahue, E, San Jose State
- 13 George Pierovich, FB, California
- 15 Flovd Dean, E. Florida
- 16 Pat Russ, T, Purdue
- 17 Larry Ferguson, HB, Iowa
- 18 Jim Vollenweider, FB, Miami
- 19 Dennis Spurlock, QB, Whitworth
- 19 Kent Horne, T, BYU
- 20 John Sutro, G. San Jose State
- 21 Bill Tunnicliff, FB, Michigan
- 22 Jim Cadile, E, San Jose State
- 23 Elvin Basham, G, Kansas
- 24 Mickey Bruce, G, Oregon
- 25 Tom Cagaanan, HB, Utah State
- 25 IOIII Cayaariari, FIB, Olari State
- 26 Fred Miller, T, LSU
- 27 Keith Luhnow. FB. Santa Ana J.C.
- 28 Mary Marinovich, T, USC
- 29 Leon Donahue, E, San Jose State
- 30 Pete Nicklas, T, Baylor
- 31 Bob Elliot, FB, North Carolina
- 32 Eugene White, HB, Florida A&M
- 34 Bill Worrell, T, Georgia

- 6 Butch Wilson, HB, Alabama
- 7 Dave Costa, T, Utah
- 8 Roger Locke, E, Arizona State
- 9 Jerry Logan, HB, West Texas State
- 10 Ray Schoenke, G, SMU
- 12 Walt Burdin, LB, McNeese State
- Doyle Branson, HB, So. Oregon 12
- 13 Darnell Haney, E, Utah State
- 13 Drew Roberts, E, Humboldt State
- Vern Burke, E, Oregon 15
- 16 Jim Moss, HB, West Virginia
- 17 John Murio, HB ,Whitworth
- 18 Terry Dillon, HB, Montana
- 18 George Hogan, G, Texas A&M 19 Tony Fiorentino, G, UCLA
- 20 Rex Mirich, T. Arizona State
- 21 Neal Petties, HB, San Diego State
- 22 Hugh Campbell, E. Washington St.
- 23 Jon Anabo, QB, Fresno State
- 24 Dick Peters, T, Whittier
- 25 Bill McFarland, FB, Oklahoma St.
- 26 Dennis Claridge, QB, Nebraska
- 27 Dick Skelly, HB, Florida
- 28 Larry Campbell, FB, Utah State
- Dick Anderson, E, Penn State 29

1964

- 1 Tony Lorick, HB, Arizona State
- 2 Dan Conners, T, Miami
- 3 George Bednar, T, Notre Dame
- 4 Bill Budness, LB, Boston University
- 5 Don Green, DB, Susquehanna
- 7 John Sapinsky, T, William & Mary
- 8 Vince Petno, DB, Citadel
- 9 John Williamson, G. Louisiana Tech
- 9 Herschel Turner, T, Kentucky
- 10 Mel Renfro, HB, Oregon
- 11 Larry Rakestraw, QB, Georgia 12 Billy Lothridge, QB, Georgia Tech
- 13 Mickey Babb, E, Georgia
- 14 Fred Polser, G. East Texas State
- Mike Geirs, T, USC 15
- 16 Ron Wilkening, HB, No. Dakota St.
- 17 Fred Lewis, HB, Massachusetts
- 18 Ron Calcagno, QB, Santa Clara
- 19 Tom Michel, FB, East Carolina
- 20 Ed Beard, T, Tennessee
- Carleton Oats, E, Florida A&M 21
- 22 Jim Long, FB, Fresno State
- 23 Bill Curry, C, Georgia Tech Kent Francisco, T, UCLA 24
- 25 Terry Sieg, HB, Virginia
- 26 Gordon Guest, QB, Arkansas

1965

- 1 Harry Schuh ,T, Memphis State
- 2 Fred Biletnikoff, WR, Florida State
- 3 Bob Svihus, T, USC
- 4 Gus Otto, LB, Missouri
- 9 Rich Zecher, T. Utah State
- 10 Craig Morton, QB, California
- 11 Bill Minor, LB, Illinois
- 13 Wally Mahle, DB, Syracuse
- 14 Loren Hawley, DB, California

- 15 Bill Cronin, DE, Boston College
- 16 Fred Hill, E, USC
- 17 Gary Porterfield, E. Tulsa
- 18 John Dugan, T, Holy Cross
- 19 Frank McClendon, T, Alabama
- Bo Scott. HB. Ohio State 20 1965 REDSHIRT

Larry Todd, HB, Arizona State

- Jim Harvey ,T, Mississippi
- 2 3
- Stave Mass ,T, Detroit
- 4 Mickey Cox, T, LSU
- 5 Bob Taylor, G, Cincinnati
- 6 Gregg Kent, T, Utah
- 7 John Carroll, T. Texas
- 8 Henry Pinkett, HB, Baylor 9
 - Frank Pennie, T, Florida State Brent Berry, T, San Jose State
- 10 11 Tom Longo, DB, Notre Dame
- 12 Dennis Duncan, HB, Louisiana College

1966

- 1 Rodger Bird, DB, Kentucky
- 2 Butch Allison, T, Missouri
- 3 Tom Mitchell, E. Bucknell
- 4 Richard Tyson, G, Tulsa
- 5 Pete Banaszak, HB, Miami
- 7 Franklin McRae, T. Tennessee St.
- Clifton Kinney, LB, San Diego State 9 Tony Jeter, E, Nebraska
- 10 11 Joe Labruzzo, HB, LSU
- 12 Wayne Foster, T, Washington State
- 13 John Niland, G. Iowa
- 14 Mike Johnson, HB, Kansas
- 15 Steve Renko, FB, Kansas 16 Craig Ritchey, DB, Stanford
- 17 Ted Holman, DB, Syracuse
- 18 Art Robinson, E, Florida A&M
- 19 Jack Shinholser, LB. Florida State
- 20 Steve Bowman, FB, Alabama

1966 REDSHIRT

- Rod Sherman, HB, USC 1
- 2 Tom Cichowski, T, Maryland
- 3 Ron Parson, E, Austin Peay
- 4 John Crumbacher, T, Tennessee 5
 - George Patton, T, Georgia
- 6 Dan Archer, T, Oregon 7 Bill Thomas, HB, Oklahoma
 - Ray Schmautz, LB, San Diego St.
- 9 Mel Tom, LB, San Jose State
- 10 Joe O'Brien, FB, Texas-Arlington
- 11 Mike Brundage, QB, Oregon

1967

- Gene Upshaw, G, Texas A&I 1
- 3 Bill Fairband, LB, Colorado
- 4 James Roy Jackson, E, Oklahoma 5
 - Gerald Wakefield, HB, Mississippi
- 5 Mike Hibler, LB, Stanford 6 Rick Egloff, QB, Wyoming
- 7 Ron Lewellen, DT, Tennessee-Martin
- 8 Estes Banks, RB, Colorado
- 9 Mark Devilling, LB, Muskingum
- 10 Richard Sligh, T, No. Carolina Central
- 11 Dwayne Benson, LB, Hamline
- 12 Bob Kruse, T, Wayne State

- 13 Len Kleinpete, E, SW Louisiana
- 14 Casey Boyett, E, BYU
- 15 Ben Woodson, HB, Utah
- Don Bruce, G, Virginia Tech 16
- 17 Mike Cullin, DE, Slippery Rock

- 1 Eldridge Dickey, QB, Tennessee St.
- 2 Ken Stabler, QB, Alabama
- 3 Art Shell, T, Maryland State
- 4 Charlie Smith, RB, Utah
- 5 John Naponic, T, Virginia
- 7 John Harper, C, Adams State
- George Atkinson, DB, Morris Brown 7
- 9 John Eason, TE, Florida A&M
- Rick Owens, DB, Pennsylvania 10
- 11 Marv Hubbard, FB, Colgate
- 11 Ralph Oliver, LB, San Diego State
- 12 Larry Plantz, WR, Colorado
- 13 Larry Blackstone, RB, Fairmont St.
- Ray Carlson, LB, Hamline 14
- 15 Mike Leinert, RB, Texas Tech
- 16 David Morrison, DB, SW Texas
- 17 Steve Berry, E, Catawba

1969

- 1 Art Thoms, DL, Syracuse
- 2 George Buehler, OL, Stanford
- 3 Lloyd Edwards, TE, San Diego St.
- 4 Ruby Jackson, DL, New Mexico St.
- 6A Ken Newfield, RB, LSU 6B
- Jackie Allen, DB, Baylor
 - 7 Finnis Taylor, DB, Prairie View
- 9 Drew Buie, WR, Catawba
- 11 Harold Rice, LB, Tennessee A&I
- 12 Al Goddard, DB, J.C. Smith
- 13 Dave Husted, LB, Wabash
- 14 Harold Busby, WR, UCLA
- 15 Alvin Presnell, RB, Alabama A&M
- 16 Junior Davis, LB, Alabama
- 17 Billy Austin, G, Arkansas AM&N

1970

- Raymond Chester, TE, Morgan St.
- 2 Ted Koy, RB, Texas
- 3 Gerald Irons, LB, Maryland State
- 4 Tony Cline, LB, Miami
- 5 Art Laster, T, Maryland State
- 6 Alvin Wyatt, DB, Bethune-Cookman
- 7 Steve Svitak, LB, Boise State
- 8 Mike Wynn, DE, Nebraska
- 9 Ike Hill, DB, Catawba
- 10 Gordon Bosserman, T, UCLA
- 11 Emery Hicks, LB, Kansas
- 12 Jerry DeLoach, G, U.C. Davis
- 13 Don Highsmith, RB, Michigan St.
- 14 John Riley, K, Auburn
- Fred Moore, DB, Washington 15
- 16 Tim Roth, C, South Dakota State
- 17 Eric Stolberg, WR, Indiana

1971

- Jack Tatum, DB, Ohio State 1
- 2A Warren Koegel, C, Penn State
- 2B Phil Villapiano, LB, Bowling Green
 - 4 Clarence Davis, RB, USC

- 5 Bob Moore, TE, Stanford
- 6 Greg Slough, LB, USC
- 7 Don Martin, DB, Yale
- 9 Dave Garnett, RB, Pittsburgh
- 10A Bill West, DB, Tennessee State 10B
- Tim Oesterling, DT, UCLA 11 James Poston, DT, South Carolina
- 12 Horace Jones, DE, Louisville
- 13 Mick Natzel, DB, Central Michigan
- 14 Tom Gipson, DT, North Texas State
- 15 Andy Giles, LB, William & Mary
- 16 Tony Stawarz, DB, Miami
- 17 Chuck Hill, WR, Sam Houston St.

1972 1

- Mike Siani, WR, Villanova
- Kelvin Korver, DT, NW Iowa 2A
- 2B John Vella, T. USC
- 3 Mel Lunsford, DE, Central St.
- 4A Cliff Branch, WR. Colorado
- 4B Dave Dalby, C, UCLA
- 6 Dan Medlin, DT, North Carolina St.
- 7A Skip Thomas, DB, USC
- 7B Dennis Pete, DB, San Francisco St.
 - 8 Jackie Brown, RB, Stanford
- 9 Dave Bigler, RB, Morningside
- 10 Phil Price, DB, Idaho State
- 11 Joe Carroll, LB, Pittsburgh
- 12 Kent Gaydos, TE, Florida State
- 13 Ted Covington, WR, San Fernando St.
- 14 Dennis Cambal, RB, William & Mary
- 15A Charles Hester, RB, Central St. 15B Dave Snesrud, LB, Hamline
 - Willie Wright, WR, No.Carolina A&T 16

1973 2

- 1 Ray Guy, P, Southern Mississippi
 - Monte Johnson, LB, Nebraska
- 4A Perry Smith, DB, Colorado State
- 4B Joe Wylie, WR, Oklahoma 5A
- Louis Neal, WR, Prairie View
- 5B Ron Mikalojczyk, T, Tampa
 - 6 Brent Myers, T, Purdue 7 Gary Weaver, LB, Fresno State
 - 8 Mike Rae, QB, USC
- 9 Steve Sweeney, WR, California
- 10 Leo Allen, WR, Tuskegee
- 11 Jerry List, RB, Nebraska
- 12 James Krapf, LB, Alabama 14 Bruce Polen, DB, William Penn
- 15 David Leffers, G, Vanderbilt
- 16 Jerry Gadlin, WR, Wyoming
- 17 Mike Ryan, C, USC

1974

- 1 Henry Lawrence, T, Florida A&M
- 2 Dave Casper, TE, Notre Dame
- 3 Mark van Eeghen, RB, Colgate
- 4 Morris Bradshaw, WR, Ohio State
- 5 Pete Wessel, DB, Northwestern 6 James McAlister, RB, UCLA
- 7 Rod Garcia, K, Stanford
- 9 Kenith Pope, DB, Oklahoma
- 10 Chris Arnold, DB, Virginia State
- Harold Hart, RB, Texas Southern 12 Noe Gonzalez, RB, SW Texas St.

- 13 Mike Dennery, LB, So. Mississippi
- Don Willingham, RB, Wisc.-Milwaukee 14
- 15 Greg Mathis, DB, Idaho State
- Delario Robinson, WR, Kansas 16
- 17 James Morris, DT, Missouri Valley

- 1 Neal Colzie. DB. Ohio State
- 2 Charles Phillips, DB, USC
- Louis Carter, RB, Maryland 3
- 5 David Humm, QB, Nebraska
- 7 James Daniels, DB, Texas A&M
- 9 Harry Knight, QB, Richmond
- 10 Steve Sylvester, G, Notre Dame 12 Jack Magee, C, Boston College
- 14 Tom Doyle, DB, Yale
- Paul Careathers, RB, Tennessee 15

1976

- 2A Charles Philyaw, DE, Texas Southern
- 2B Jeb Blount, QB, Tulsa
- Rik Bonness, LB, Nebraska 3
- Herb McMath, DE, Morningside 4
- Fred Steinfort, K, Boston College 5
- 7 Clarence Chapman, WR, E.Michigan
- Jerome Dove, DB, Colorado State 8A Terry Kunz, RB, Colorado 8B
- Dwight Lewis, DB, Purdue 10
- 11 Rick Jennings, RB, Maryland Cedric Brown, DB, Kent State
- 12 Craig Crnick, DE, Idaho 13A
- 13B Mark Young, G, Washington State
- 14 Calvin Young, RB, Fresno State
- Carl Hargrave, DB, Upper Iowa 15
- 16 Doug Hogan, DB, USC
- Buddy Tate, DB, Tulsa 17A
- 17B Nate Beasley, RB, Delaware

1977

- 2A Mike Davis, DB, Colorado
- 2B Ted McKnight, RB, Minnesota-Duluth
- 4 Mickey Marvin, G, Tennessee
- 5A Lester Hayes, DB, Texas A&M
- 5B Jeff Barnes, LB, California
- 7 Rich Martini, WR, Cal-Davis Terry Robiskie, RB, LSU 8
- 12A Rod Martin, LB, USC
- 12B Rolf Benirschke, K, Cal-Davis

1978

- 2 Dave Browning, DE, Washington
- ЗА Derrick Jensen, RB, Texas-Arlington
- Lindsey Mason, T, Kansas зВ
- 4A Maurice Harvey, DB, Ball State
- 4B Joe Stewart, WR, Missouri
- Derrick Ramsev. TE. Kentucky 5
- Tom Davis, C, Nebraska 6A
- 6B Mike Levenseller, WR, Washington St.
- 7A Arthur Whittington, RB, SMU
- Earl Inmon, LB, Bethune-Cookman 7B
- 8 Mark Nickols, LB, Colorado State
- 11A Dean Jones. WR. Fresno State
- 11B Bob Glazebrook, DB, Fresno State
- Joe Conron, WR, Pacific 12

1979

- 2 Willie Jones, DE, Florida State
- 6A Ira Matthews, KR, Wisconsin
- 6B Henry Williams, DB, San Diego State
- Jack Matia, T, Drake 7
- 8 Robert Hawkins, RB, Kentucky
- 9 Jim Rourke, T, Boston College
- 10 Ricky Smith, DB, Tulane
- 11 Bruce Davis, T, UCLA
- 12A Dirk Abernathy, DB, Bowling Green
- 12B Reggie Kinlaw, DT, Oklahoma

1980

- 1 Marc Wilson, QB, BYU
- 2 Matt Millen, LB, Penn State 5A
 - Kenny Lewis, RB, Virginia Tech
- 5B John Adams, LB, LSU
- 5C William Bowens, LB, North Carolina
 - Malcolm Barnwell, WR, Virginia Union
 - 8 Kenny Hill, DB, Yale
- 10 Walter Carter, DT. Florida State
- 11 Mike Massey, LB, Arkansas
- 12 Calvin Muhammad, WR, Tx. Southern

1981

7

- Ted Watts, CB, Texas Tech 1A
- 1B Curt Marsh, T, Washington
- 2 Howie Long, DT, Villanova
- 4 Johnny Robinson, DT, Louisiana Tech
- 5 James Davis, CB, Southern 9
 - Curt Mohl, T. UCLA
- 10 Frank Hawkins, RB, Nevada-Reno
- 11 Chester Willis, RB, Auburn
- 12 Phil Nelson, TE, Delaware

1982

- Marcus Allen, RB, USC 1
- 2A Jack Squirek, LB, Illinois
- 2B Jim Romano, C, Penn. State
- 3 Vann McElroy, S. Baylor
- 4 Ed Muransky, T. Michigan
- 5 Ed Jackson, LB, Louisiana Tech
- 7 Jeff Jackson, DE, Toledo
- 10 Rich D'Amico, LB, Penn State
- 11 Willie Turner, WR, LSU
- 12 Randy Smith, WR, East Texas State

1983

- 1 Don Mosebar, T. USC
- 2 Bill Pickel, DT, Rutgers
- 3 Tony Caldwell, LB, Washington
- 4 Grea Townsend, DE, TCU
- 5 Dokie Williams, WR, UCLA
- 7 Jeff McCall, RB, Clemson 8 Mike Dotterer, RB, Stanford
- 9 Kent Jordan, TE, St. Mary's
- 10 Mervyn Fernandez, WR, San Jose St.
- 11 Scott Lindquist, QB, No. Arizona

- 2 Sean Jones, DT, Northeastern
- 3 Joe McCall, RB, Pittsburgh
- 5 Andy Parker, TE, Utah
- 6 Stacey Toran, S, Notre Dame
- 7 Mitch Willis, DE, SMU
- 8 Sam Seale, WR, Western State

- 11 Gardner Williams, CB, St. Mary's 12
 - Randy Essington, QB, Colorado

- 1 Jessie Hester, WR, Florida State
- ЗА Tim Moffett, WR, Mississippi
- 3B Stefon Adams, DB, East Carolina
 - Jamie Kimmel, LB, Syracuse 4
- 5 Dan Reeder, RB, Delaware
- 6 Rusty Hilger, QB, Oklahoma State
- 7A Kevin Belcher, T, Wisconsin
- 7B Mark Pattison, WR, Washington
- 7C Bret Clark, DB, Nebraska
- 7D Nick Haden, C. Penn State
- 8 Leonard Wingate, DT. So. Carolina St.
- 9 Chris Sydnor, DB, Penn State
- 10A Reggie McKenzie, LB, Tennessee
- 10B Albert Myres, DB, Tulsa
- 11 Steve Strachan, RB, Boston College
- 12 Raymond Polk, DB, Oklahoma St.

1986

- Bob Buczkowski, DE, Pittsburgh 1
- 3 Brad Cochran, CB, Michigan
- 4A Mike Wise, DE, U.C. Davis
- 4B Vance Mueller, RB, Occidental
- 4C Napoleon McCallum, RB, Navy
 - Doug Marrone, T, Syracuse 6
- 7 Bill Lewis, C, Nebraska
- 8 Joe Mauntel, LB, Eastern Kentucky
- 9 Zeph Lee, RB, USC
- 10 Jeff Reinke, DE, Mankato State
- 11 Randall Webster, LB, SW Oklahoma St
- Larry Shephard, WR, Houston 12

1987

- 1 John Clay, T. Missouri
- 2 Bruce Wilkerson, T, Tennessee
- 3 Steve Smith, RB, Penn State
- 4 Steve Beuerlein, QB, Notre Dame
- 7 Bo Jackson, RB, Auburn
- 9 Scott Eccles, TE, E. New Mexico
- 10A Rob Harrison, RB, Sacramento St.
- 10B John Gesek, G, Sacramento St.
- 10C Jim Ellis, LB, Boise State
- 11A Chris McLemore, RB, Arizona
- 11B Mario Perry, TE, Mississippi

1988

- 1A Tim Brown, WR, Notre Dame
- 1B Terry McDaniel, CB, Tennessee
- 1C Scott Davis, DE, Illinois
- Tim Rother, DT, Nebraska 4
- 5 Dennis Price, CB, UCLA
- 6 Erwin Grabisna, LB, Case W. Reserve
- 7 Derrick Crudup, DB, Oklahoma
- 8 Mike Alexander, WR, Penn State
- 9A Reggie Ware, RB, Auburn
- 9B Scott Tabor, P, California
- 10 Newt Harrell, G, West Texas State
- 11 David Weber, QB, Carroll College
- 12 Greg Kunkel, G, Kentucky

1989

- 2 Steve Wisniewski, G, Penn State
- 6A Jeff Francis, QB, Tennessee

- 6B Doug Lloyd, RB, North Dakota St.
- 8 Derrick Gainer, RB, Florida A&M
- 9 Gary Gooden, WR. Indiana
 - Charles Jackson, DT, Jackson St.

10 1990

- 1 Anthony Smith, DE, Arizona
- 2 Aaron Wallace, LB, Texas A&M
- 4 Torin Dorn, CB, North Carolina
- 6 Marcus Wilson, RB, Virginia
- 7 Garry Lewis, CB, Alcorn State 8 A.J. Jimerson, LB. Norfolk State
- 9 Leon Perry, RB, Oklahoma
- 11A Ron Lewis. WR. Jackson State
- 11B Myron Jones, RB, Fresno State
- 12A Major Harris, QB ,West Virginia
- 12B Demetruis Davis, TE, Nevada-Reno

1991

- 1 Todd Marinovich, QB, USC
- 2 Nick Bell, RB, Iowa
- 4 Raghib Ismail, WR. Notre Dame
- 6 Nolan Harrison, DT, Indiana
- A8 Brian Jones, LB, Texas
- Todd Woulard, LB, Alabama A&M 8B
- 9 Tahaun Lewis, CB, Nebraska
- 10 Andrew Glover, TE, Grambling
- 12 Dennis Johnson, CB, Winston-Salem

1992

- Chester McGlockton, DT, Clemson 1
- 2 Greg Skrepenak, T, Michigan
- 5 Derrick Hoskins, S, So. Mississippi
- 6 Tony Rowell, C. Florida
- Curtis Cotton, S, Nebraska 7A 7B Kevin Smith, RB, UCLA
- 10 Alberto White, LB, Texas Southern
- Tom Roth, G, Southern Illinois 12

1993

- 1 Patrick Bates, S, Texas A&M
- Billy Joe Hobert, QB, Washington ЗА
- 3B James Trapp, CB, Clemson
 - 5 Olanda Truitt, WR. Mississippi St.
 - 7 Greg Biekert, LB, Colorado
 - 8 Greg Robinson, RB, NE Louisiana

1994

- 1 Rob Fredrickson, LB, Michigan St.
- 2 James Folston, DE, NE Louisiana
- 3 Calvin Jones, RB, Nebraska 4 Austin Robbins, DT, North Carolina
- 5 Roosevelt Patterson, G. Alabama
- 7 Rob Holmberg, LB, Penn State

1995 1

- Napoleon Kaufman, RB, Washington
- 2 Barret Robbins, C, TCU
- 3 Joe Aska, RB, Central State
- 4 Mike Morton, LB, North Carolina
- 5A Matt Dyson, LB, Michigan 5B Jeff Kysar, T, Arizona State
- 6 Eli Herring, T, Brigham Young

- Rickey Dudley, TE, Ohio State
- 2 Lance Johnstone, DE, Temple

- 5 La'Roi Glover, DT, San Diego State
- 6 Tim Hall, RB, Robert Morris
- 7A Sedric Clark, LB, Tulsa
- Darius Smith. C. Sam Houston St. 7B
- 7C Joey Wylie, G, Stephen F. Austin

- 1 Darrell Russell, DT, USC
- ЗА Adam Treu, G. Nebraska
- 3B Tim Kohn, G, Iowa State
- Chad Levitt, RB, Cornell 4 6A
- Calvin Branch, CB, Colorado St. 6B Grady Jackson, DT, Knoxville

1998

- 1A Charles Woodson, CB, Michigan
- 1B Mo Collins, T, Florida
- 2 Leon Bender, DT, Washington St.
- 3 Jon Ritchie, RB, Stanford
- Gennaro DiNapoli, G, Virginia Tech 4
- 5A Jeremy Brigham, TE, Washington
- 5B Travian Smith, LB, Oklahoma
- 7A Vince Amey, DE, Arizona State
- David Sanders, DE, Arkansas 7B

1999

- 1 Matt Stinchcomb, T, Georgia
- 2 Tony Bryant, DE, Florida State
- 4 Dameane Douglas, WR, California
- 5A Eric Barton, LB, Maryland
- 5B Rod Coleman, LB, East Carolina
- 6 Daren Yancey, DT, BYU
- 7 JoJuan Armour, LB, Miami (Ohio)

2000

- 1 Sebastian Janikowski, K, Florida State
- 2 Jerry Porter, WR, West Virginia
- 4 Junior Ioane, DT. Arizona State
- 5 Shane Lechler, P. Texas A&M 7A Mondriel Fulcher, TE, Miami
- 7B Cliffton Black, S, SW Texas State

2001

- 1 Derrick Gibson, S, Florida State
- 2 Marques Tuiasosopo, QB, Washington
- 3 DeLawrence Grant, DE, Oregon State
- 5 Raymond Perryman, S, Northern Arizona
- 6 Chris Cooper, DT, Nebraska-Omaha 7A Derek Combs, RB, Ohio State
- Ken-Yon Rambo, WR, Ohio State 7B

2002

- 1A Phillip Buchanon, CB, Miami (Fla.)
- 1B Napoleon Harris, LB, Northwestern
- 2A Langston Walker, OL, California
- 2B Doug Jolley, TE, Brigham Young
- Kenyon Coleman, DE, UCLA 5
- 6A Keyon Nash, S, Albany State (Ga.)
- 6B Larry Ned. RB. San Diego State
- 7 Ronald Curry, QB, North Carolina

2003

- 1A Nnamdi Asomugha, CB, California
- 1B Tyler Brayton, DE, Colorado
- 2 Teyo Johnson, TE, Stanford
- ЗА Sam Williams, DE, Fresno State
- 3B Justin Fargas, RB, USC

- 4 Shurron Pierson, DE, S. Florida
- 5 Doug Gabriel, WR, Central Florida
- 6 Dustin Rykert, T. Brigham Young
- 7A Siddeeq Shabazz, S, New Mexico State
- 7B Ryan Hoag, WR, Gustavus Adolphus

2004

- Robert Gallery, T, Iowa 1
- 2 Jake Grove, C, Virginia Tech
- 3 Stuart Schweigert, S, Purdue
- 4 Carlos Francis, WR, Texas Tech 5 Johnnie Morant, WR, Syracuse
- 6A Shawn Johnson, DE, Delaware
- 6B
- Cody Spencer, LB, North Texas 7A Courtney Anderson, TE, San Jose State
- 7B Andre Sommersell, LB, Colorado State

2005

1

- Fabian Washington, CB, Nebraska
- 2 Stanford Routt, CB, Houston
- ЗА Andrew Walter, QB, Arizona State
- зВ Kirk Morrison, LB, San Diego State
- 6A Anttaj Hawthorne, DT, Wisconsin
- 6B Ryan Riddle, LB, California
- 6C Pete McMahon, T, Iowa

2006

- Michael Huff, DB, Texas 1
- 2 Thomas Howard, LB, UTEP
- 3 Paul McQuistan, OL, Weber State
- 4 Darnell Bing, LB, USC
- 6 Kevin Boothe, OL, Cornell
- 7A Chris Morris, OL, Michigan State 7B
 - Kevin McMahan, WR, Maine

2007

- JaMarcus Russell, QB, LSU 1
- 2 Zach Miller, TE. Arizona State
- ЗА Quentin Moses, DE, Georgia
- 3B Mario Henderson, T, Florida State
- зС Johnnie Lee Higgins, WR, UTEP
- Michael Bush, RB, Louisville 4A
- 4B John Bowie, CB, Cincinnati
- 5A Jav Richardson, DE. Ohio State
- 5B Eric Frampton, S, Washington State
 - 6 Oren O'Neal, RB, Arkansas State
 - 7 Jonathan Holland, WR, Louisiana Tech

2008

- 1 Darren McFadden, RB, Arkansas 4A
 - Tyvon Branch, DB, Connecticut
- 4B Arman Shields, WR, Richmond
 - 6 Trevor Scott, DE, Buffalo 7
 - Chaz Schilens, WR, San Diego State

- Darrius Heyward-Bey, WR, Maryland
- 2 Mike Mitchell, S. Ohio
- Matt Shaughnessy, DE, Wisconsin 3
- 4A Louis Murphy, WR, Florida
- 4B Slade Norris, LB, Oregon State
- 6A Strvker Sulak, DE, Missouri 6B Brandon Myers, TE, Iowa

RAIDERS HISTORICAL HIGHLIGHTS

1959

August 14—First organizational meeting held under leadership of league founder Lamar Hunt. August 22—American Football League chosen as official name. November 22—First draft meeting held, with first round choices composed of: Boston—Gerhard Schwedes; Buffalo—Richie Lucas; Dallas—Don Meredith; Denver—Roger LeClerc; Houston—Billy Cannon; Los Angeles—Monty Stickles; Minneapolis—Dale Hackbart; New York—George Izo. November 23—Cooperative television plan adopted by AFL. November 30—Joe Foss named league commissioner.

1960

January 26—Lamar Hunt of the Dallas Texans named first AFL president. January 27—First 14-game home-and-away schedule adopted. January 30—Oakland group awarded former Minneapolis franchise. February 9—Eddie Erdelatz appointed as first head coach of Raiders. March 3—Special draft plan adopted to stock Oakland club. June 9—AFL signs five-year contract with ABC for network televising of games. July 30—First pre-season game held: Boston defeats Buffalo, 28-7, before 16,000 at Buffalo. September 9—First league game held: Denver defeats Boston, 13-10, before 21,597 at Boston. September 11—Raiders open at home, losing to Houston, 37-22. December 6—AFL establishes Player Benefit Fund.

1961

January 1—First AFL championship game held: Houston defeats Los Angeles, 24-16, before 32,183. **January 17**—E.W. McGah named president of Raiders as partnership reorganized.

1962

January 7—First AFL All-Star Game held: West defeats East, 47-27, before 20,973 at San Diego. **June 27**—Special draft of veteran players established to assist Oakland and Denver.

1963

January 15—Al Davis named head coach and general manager of Raiders. February 8—Dallas Texans announce move of franchise to Kansas City, becoming the Chiefs. March 28—New York Titans sold to group headed by David (Sonny) Werblin. Club becomes the Jets. May 11—AFL allowed Oakland and New York to select players from other franchises to provide more competitive balance. December 22—Raiders down Houston, 52-49, to finish one game out of playoffs with 10-4-0 record, first winning season in club history.

1964

January 17—AFL owners vote to recognize AFL Players' Association, formed just three days earlier. **January 29**—AFL and NBC sign a five-year, \$36-million television contract to begin with 1965 season. **June 1**— AFL announces establishment of pension and hospitalization plans.

1965

February 1—Construction started on 54,000-seat Oakland Coliseum, completion date set for Aug. 25, 1966. **August 16**—AFL awards expansion franchise for 1966 to Miami.

1966

April 8—Al Davis, general manager and head coach of Oakland Raiders, is named second Commissioner of American Football League, succeeding Joe Foss. John Rauch hired as Raiders head coach. **June 8**—American Football League and National Football League agree to an alliance that includes common draft and Championship Game. **July 25**—Al Davis resigns as League Commissioner. Milt Woodard appointed President of the American Football League.

Davis rejoins Raiders as Managing General Partner. **September 18**—Oakland Raiders open 54,000-seat Oakland-Alameda County Coliseum against Kansas City Chiefs.

1967

January 15—First World Championship Game played at Los Angeles. NFL champion Green Bay Packers pull away from AFL champion Kansas City in second half to win, 35-10. January 21—AFL All-Star Game held in Oakland. East posts first series win, 30-23. March 14-15—First AFL-NFL common draft held. May 24—Cincinnati awarded AFL expansion franchise. August-September—First preseason games between AFL and NFL held, including Sept. 3 meeting between Oakland Raiders and San Francisco 49ers. December 24—Raiders finish season with 13-1 mark, best record in AFL history. December 31—Raiders rout Houston, 40-7, to win AFL Championship.

1968

January 14—Super Bowl II: Green Bay pulled away from AFL champions, the Oakland Raiders, to win 33-14. November 17—"Heidi" becomes part of sports vocabulary when final minutes of Raiders 43-32 comeback win over New York were cut off to permit television special to begin on time. Viewers were unaware that Raiders scored two late touchdowns to win. December 22—Raiders wallop visiting Kansas City, 41-6, to capture Western Division Playoff. December 29—Raiders fall to New York Jets, 27-23, in AFL Championship Game at Shea Stadium before 62,627.

1969

February 4—John Madden appointed Raiders head coach to replace John Rauch, who left to go with Buffalo Bills. May 10—Pro football realignment finds Cleveland Browns, Baltimore Colts and Pittsburgh Steelers moving to American League (Conference) in 1970. Colts join Boston, Buffalo, Miami and New York in one division. Browns and Steelers join Houston and Cincinnati in another and Kansas City, Denver, San Diego and Oakland remain together in third division. June 1—Veteran AFL player personnel director and administrator Al LoCasale named Executive Assistant for the Raiders. June 26—ABC acquires rights to televise NFL regular season Monday night games. October 19—Raiders quarterback Daryle Lamonica sets pro record with six touchdown passes in first half to direct a 50-21 win over Buffalo. October 26—Raiders defeat San Diego, 24-12, to equal AFL record of unbeaten games at 15. December 13—Raiders beat Kansas City, 10-6, in regular season finale and win record-tying third straight AFL Western Division title. December 21—Raiders win playoff, set club scoring mark in 56-7 win over Houston.

1970

January 4—Raiders bow to Kansas City, 17-7, in AFL Championship Game before record Oakland Coliseum crowd of 54,544. March 16-21—Pro football owners meet in Honolulu. Uniform rules adopted, including discarding of AFL's two-point conversion option in favor of the one-point kick, acceptance of the NFL game ball and use of players' names on the back of team jerseys. December 12—Raiders become first AFC club ever to capture four consecutive Western Division crowns with a 20-6 triumph over the Kansas City Chiefs. December 27—Raiders win third straight playoff by defeating AFC Eastern Conference runner-up Miami Dolphins, 21-14, at the Oakland Coliseum.

1971

January 3—Baltimore Colts defeat Raiders, 27-17, in American Football Conference title game at Baltimore's Memorial Stadium. **September 26**—Raiders commence nine-week unbeaten string by blanking Chargers, 34-0, in San Diego. **December 12**—Field goal with 1:34 left provides Kansas City Chiefs 16-14 victory over visiting Raiders to end Oakland string of four division titles.

March 20-24—Owners move the in-bounds markers in to 23 yards, 21 inches from each sideline. Former location was 20 yards in from sideline. December 3—Raiders return to glory by capturing fifth AFC Western Division title in six seasons with a 21-19 victory against the Chargers in San Diego. December 17—Raiders boast winningest record of 1963-72 10-year period (94-36-10) with 10-3-1 finish. December 23—Controversial pass deflection on fourth down in final 22 seconds provides Pittsburgh with a 13-7 playoff decision over Raiders, who had taken 7-6 lead with 1:13 left to play.

1973

September 23—Largest Bay Area crowd to attend a pro game (74,121) fills California Memorial Stadium as Raiders stun Super Bowl Champion Miami, 12-7, on four George Blanda field goals. Dolphin win streak stopped at 18. December 16—Raiders down Denver Broncos, 21-17, to capture third consecutive AFC Western Division title and sixth in seven seasons. December 22—Oakland returns to AFC Championship Game with 33-14 playoff triumph against Pittsburgh. December 30—Miami wins third consecutive AFC title, topping Raiders, 27-10.

1974

April 25—Rule changes, culminating three years of study, are announced at NFL Owners' meeting in New York. Preseason and regular season games tied after regulation time will be allotted a single 15 minute or sudden death overtime. Goal posts moved to the end line, kickoffs are from the 35-yard line, missed field goals are returned to line of scrimmage or 20-yard line. whichever is farther from goal line; and members of a team kicking from scrimmage (punt or field goal) cannot cross line of scrimmage until ball is kicked. Offensive holding penalty, illegal use of hands and tripping infractions occurring in area of line of scrimmage and three yards beyond are reduced from 15 to 10 yards. Wide receivers blocking back toward the ball three yards from line of scrimmage cannot block below the waist. September 22—Raiders begin nine-game winning streak with 27-7 victory over rival Kansas City. November 18-Oakland captures seventh AFC Western Division title after only 10 regular season games as Kansas City topples Denver in Monday night clash following Raiders 17-10 Sunday victory over San Diego. December 14—Raiders complete 1974 campaign with 27-23 victory over Dallas and best won-loss record in NFL (12-2). December 21—Miami's fourth consecutive Super Bowl appearance bid is ended as Raiders defeat the World Champions, 28-26, at the Oakland Coliseum in AFC Playoffs. December 29—Pittsburgh defeats Oakland, 24-13, and advances to Super Bowl.

1975

February 7—Long Island Athletic Club selects AI Davis as NFL Executive of the Year. March 17—Pro football owners meet in Honolulu. Rule changes include: Penalties for having an illegal player downfield and offensive pass interference are reduced from 15 to 10 yards. September 3—Jim Otto, last original Raider, retires after 15 years as the Raiders' starting center. September 22—Raiders snap Miami's 31-game Orange Bowl winning streak with a 31-21 Monday night victory. November 3—Raiders become pro football's all-time winningest team since 1960 with a victory over New Orleans to up its all-time record to 129-77-11, a winning percentage of .626. November 23—Raiders go into overtime for the first time in history, defeating the Washington Redskins, 26-23, at 7:13 of the extra period. November 30—Raiders clinch eighth AFC Western Division title in past nine seasons with a 37-34 overtime victory over Atlanta. December 21—George Blanda's second of four extra-point kicks against Kansas City made the 26-year veteran the first player in pro football history to score 2,000 points. December 28—Raiders advance to AFC title game with 31-28 win over Cincinnati at home.

1976

January 4—Raiders bow 16-10 at Pittsburgh in AFC Championship Game. **March 15**—Pro football owners meet in Coronado, Calif. Rule changes adopted include: Official coin toss

moved to three minutes before kickoff; two 30-second time clocks will be placed in each end zone so fans can see how long it takes offense to put ball in play. March 30—Tampa Bay Buccaneers and Seattle Seahawks complete their selection of veteran players in NFL Expansion draft. Raiders losing Bob Moore, Harold Hart and Louis Carter. November 21—Raiders clinch ninth Western Division Championship in 10 years with 26-7 win over the Eagles in Philadelphia. December 12—With 24-0 victory over San Diego, Raiders conclude league season with 13-1 record, the best in pro football. December 18—Raiders defeat New England, 24-21, in AFC Playoff to advance to Conference Championship. December 26—Raiders win AFC Championship with impressive 24-7 win over Pittsburgh at home.

1977

January 9—Raiders defeat the Minnesota Vikings, 32-14, in Super Bowl XI at the Rose Bowl in Pasadena before a record crowd of 103,424, plus a world-wide television audience of over 130 million. January 10—Over 20,000 fans turn out at the Coliseum to greet World Champions on their return to Oakland. January 29—Raider Head Coach John Madden named the Washington Touchdown Club's Coach of the Year. March 5—AI Davis, Raiders managing general partner, named NFL Executive of the Year. March 29—At NFL meetings in Phoenix, owners vote to go to four preseason, 16 regular season game schedule in 1978; Seattle assigned to the AFC Western Division. June 8—Raiders players and staff receive World Championship rings. October 9—Raiders down Cleveland, 26-10, to win 17th consecutive game, a record topped only seven times in NFL history. December 11—Raiders clinch 10th playoff appearance in 11 years with 35-13 win over Minnesota in Coliseum. December 18—Raiders beat Kansas City, 21-20, to become first NFL team to win 150 league games since 1960. December 24—Raiders defeat Colts at Baltimore, 37-31, in second overtime period to win AFC Playoff and advance to Conference Championship. At 75 minutes and 43 seconds, this game was longest in Raider history and third longest played in NFL to date.

1978

January 1—Raiders lose, 20-17, at Denver in AFC Championship Game. March 13—NFL owners meet in Palm Springs. Rule changes adopted include: liberalized pass protection blocking, elimination of defenders bumping eligible pass receivers more than five yards downfield and the addition of a seventh game official. June 7—NFL owners vote to increase active rosters to 45 players. October 1—Raiders record in overtime games goes to 4-0 with 25-19 fifth-quarter win over Bears in Chicago. November 5—John Madden becomes 13th coach in NFL history to win 100 games as Oakland wins in Kansas City, 20-10. December 17—Raiders beat Minnesota Vikings in Coliseum, 27-20, to wrap up 14th consecutive winning season.

1979

January 4—John Madden retires from football coaching after 12 years with Raiders — two as linebackers coach and 10 as head coach. February 8—Tom Flores named as head coach of the Oakland Raiders by Managing General Partner Al Davis. March 12—NFL owners meet in Honolulu. Rule changes adopted include: eliminating blocking below the waist on punt and kickoff returns, officials instructed to blow the play dead as soon as the quarterback is in the grasp of any tackler. Active roster for 1979 will be 45 players. May 11—Pete Banaszak retires after 13 seasons at running back for the Raiders. July 1-Cornerback Willie Brown retires after 12 seasons with Raiders and 16 seasons in the league. July 9-Raiders close season ticket sales at an all-time high of 51,825. July 28—Raiders play in Pro Football Hall of Fame Game for first time in Canton, Ohio, defeating Dallas, 20-13. September 2—New Head Coach Tom Flores gets his first league win as Raiders down the Rams, 24-17, at L.A. Coliseum. October 14—Raiders score 50 points for fifth time in team history, defeating Atlanta, 50-19. December 3—Raiders run Monday Night record to 13-1-1 with great comeback win against Saints in New Orleans, 42-35. December 9-Win over Cleveland, 19-14, earns Raiders 15th straight winning season, tying all-time NFL record set 35 years prior by Chicago. December 16—Raiders complete 1979 season having scored in 198 consecutive games.

April 29—Raiders select BYU quarterback Marc Wilson, nation's leading passer, in first round of college player draft. August 2—Original Raider Jim Otto, starting center for 210 consecutive league games from 1960 through 1974, is inducted into Pro Football Hall of Fame in Canton, Ohio. September 7—Raiders open 21st season with 27-14 win over Chiefs in Kansas City. December 1—Raiders become first team in NFL history to earn 16 consecutive winning seasons. The 9-3 win over Denver runs Monday Night Football record to 16-1-1, best record in NFL. December 21—With a 33-17 victory over the N.Y. Giants, the Raiders concluded the league season with an 11-5 record, tied for first place in AFC West and entered the playoffs for the 11th time since 1967. Raiders now have scored in 214 consecutive league games. December 28—Raiders defeat Houston, 27-7, in AFC Wild Card Playoff.

1981

January 4—Raiders defeat Cleveland, 14-12, in AFC Playoff Game played in sub-zero weather to advance to Conference Championship. January 11—Raiders win AFC Championship against Chargers in San Diego, 34-27. January 25—Raiders win World Championship of Professional Football for second time in five years by downing Philadelphia Eagles, 27-10, in Super Bowl XV at the Superdome in New Orleans before a crowd of 75,500, plus a world-wide television audience of over 125 million. March 15—NFL owners meet in Hawaii. Rule changes adopted include prohibition against use of adhesive or slippery substances on the body, equipment or uniform of any player. April 28—With two first round draft choices for first time in club history, Raiders select Texas Tech defensive back Ted Watts and University of Washington offensive tackle Curt Marsh. August 1—Raider quarterback and place kicker George Blanda, leading scorer in both NFL and Raider history, is inducted into Pro Football Hall of Fame in Canton, Ohio. August 2—Raiders players and staff receive World Championship rings in ceremony at Kaiser Center. September 20—Raiders score in 217th consecutive game, downing Seattle, 20-10. December 7—Raiders down Pittsburgh, 30-27, to run Monday Night Football record to 18-1-1.

1982

April 27—Raiders select USC running back Marcus Allen, 1981 Heisman Trophy winner, in first round of draft. May 7—U.S. Federal District Court Jury unanimously finds for the Raiders and against the NFL on both the antitrust count and bad faith charges setting up court order to prevent Raiders from being illegally stopped from moving to Los Angeles. August 29—Los Angeles Raiders play first home preseason game in the L.A. Coliseum downing the Green Bay Packers, 24-3. September 12—Raiders open 23rd season with 23-17 win over defending Super Bowl Champion 49ers in San Francisco. November 22—After 57-day strike by NFL players, season resumes and Los Angeles Raiders finally play their first home league game, overcoming a 24-point deficit to defeat the San Diego Chargers, 28-24. December 12—Raiders down Chiefs in final seconds in Kansas City, 21-16, to clinch 17th winning season in last 18 years and earn 200th league win in club's history. December 18—Raiders record first million-dollar home league game gate in NFL history while downing the Rams, 37-31.

1983

January 2—In game added to original schedule as part of strike settlement, Raiders beat Chargers in San Diego, 41-34, to finish shortened 1982 league season with a league-best 8-1-0 record. Raiders win 10th Division Championship since 1967 and enter playoffs for the 12th time. January 8—Raiders triumph, 27-10, over Cleveland Browns in Coliseum in first round of playoffs and record 16th postseason game win since 1967. January 15—Record playoff gate established as 90,688 tickets issued for Raiders Coliseum playoff game against the Jets, won by New York, 17-14. Only 651 no-shows as home crowd of 90,037 is top non-Super Bowl attendance in recent years of NFL play. April 13—Federal District Court jury awards Los Angeles Raiders almost \$35,000,000 in compensatory damages from NFL for anti-trust and bad faith violations. Los Angeles Memorial Coliseum awarded nearly \$15

million in damages in same decision. April 26—Raiders select USC offensive tackle Don Mosebar in first round of college draft. May 5-Raiders hold their first workouts at new Los Angeles area facility in El Segundo during off-season rookie camp. May 19—Raider veterans have initial opportunity to utilize team's new facilities at first mini-camp held in Los Angeles. May 31-50,000 watt KRLA Radio becomes the flagship station of the expanding Raider Radio Network for 1983-85. July 15-Raiders open 1983 training camp at El Rancho Motel complex in Santa Rosa. July 22—California State Superior Court upholds the Raiders move to Los Angeles by ruling against City of Oakland and for the Raiders in Eminent Domain case heard in Monterey County. Court rules City does not have the right to acquire the Raiders through condemnation. August 6—Raiders begin 24th season of play in preseason opener against San Francisco in the L.A. Coliseum. September 4-Raiders open 24th season with 20-10 victory over Bengals in Cincinnati. September 17-E.W. McGah, courageous Raider General Partner and the only remaining original partner, who added stability and credibility to the franchise for three decades, dies at age 84. September 19—With 27-14 win over Miami in Coliseum, Raiders raise Monday Night Football record to an incredible 20-2-1. November 13—Raiders down Bills in final seconds in Buffalo, 27-24, to clinch 18th winning season in last 19 years.

1984

January 1—Raiders triumph, 38-10, over Pittsburgh Steelers in AFC Playoff Game before AFC record playoff crowd (92,434 tickets issued). January 8—Raiders down Seattle Seahawks, 30-14, before largest championship game crowd in AFC history (92,335 tickets issued) to win 11th conference championship. January 22-Raiders win World Championship of Professional Football for third time in eight years by defeating Washington Redskins, 38-9, in Super Bowl XVIII at Tampa Stadium in Tampa, Florida before crowd of 72,290 and a world-wide radio and television audience of over 125 million. January 24—World Champion Raiders presented with key to City of Los Angeles in ceremony on steps of City Hall before record crowd for sports celebration. February 28-Federal Court of Appeals upholds unanimous jury verdict for Raiders reached earlier in Federal District Court on both the antitrust count and the bad faith charges. May 26-Raiders players and staff receive World Championship rings in ceremony at Beverly Hilton Hotel. July 16—California State Superior Court again upholds Raiders move to Los Angeles by ruling against City of Oakland and for the Raiders in Eminent Domain case. July 28-Former cornerback Willie Brown becomes third Raider player inducted into Pro Football Hall of Fame in Canton, Ohio. September 2—Raiders open 25th anniversary season with 24-14 win over Oilers in Houston. September 16—Raiders down Chiefs in Kansas City, 22-20, to earn Tom Flores his 50th league win since becoming head coach in 1979. October 28—92,469 tickets issued for game against Denver in the Los Angeles Memorial Coliseum sets all-time Raider record. November 5-United States Supreme Court upholds Raider victory in antitrust case against the NFL by refusing to alter previous favorable decisions for the Raiders made by United States Federal Court of Appeals panel and United States Federal District Court jury. November 25-Raiders down Indianapolis Colts, 21-7, in Coliseum to clinch 19th winning season in last 20 years. December 9—Raiders assured of postseason playoff berth for 14th time in last 18 years. December 10—With 24-3 win over Detroit in Pontiac Silverdome, Raiders raise Monday Night Football record to an unparalleled 22-3-1. December 22—Raiders lose, 13-7, at Seattle in AFC Wild Card Playoff Game.

1985

January 27—Eight Raiders play with victorious AFC All-Stars who down NFC, 22-14, in Pro Bowl in Honolulu. April 9—Raiders enter into agreement to hold preseason training camps in Oxnard. April 30—Raiders select Florida State wide receiver Jessie Hester in first round of college draft. July 18—Raiders open first Southern California preseason training camp in Oxnard. August 3—Raiders host first Family Day in Southern California before club record 12,000 fans at Oxnard High. September 3—Largest crowd in Los Angeles Chamber of Commerce sports banquet history turns out to honor Raiders prior to opening of season.

September 8—Raiders open 26th season in Coliseum with 31-0 shutout of N.Y. Jets before largest first home crowd in team history. September 22—92,487 tickets issued for home game against San Francisco in the Los Angeles Memorial Coliseum sets all-time Raider ticket record and new NFL league game gate record. November 15—California State Court of Appeals rules in favor of the Raiders in the Eminent Domain case initiated by the City of Oakland. Court determines that Oakland's "proposed exercise of eminent domain power would violate the commerce clause of the U.S. Constitution." December 1—Raiders defeat Falcons, 34-24, in Atlanta to clinch 20th winning season in last 21 years. December 15—Raiders earn playoff berth for 15th time in last 19 years and fourth time in their four seasons in Los Angeles by downing Seattle, 13-3, in Coliseum. Win assures Raiders of 13th Western Division Championship or co-championship. December 23—With 16-6 win over Rams in Anaheim, Raiders raise league's best Monday night record to 24-3-1. Victory gives Tom Flores his 70th league game win in seven years as Raiders head coach.

1986

January 5—Raiders lose to New England, 27-20, in AFC Playoff Game before NFL postseason high of 89,289 in Coliseum. February 27—California State Supreme Court again upholds Raiders move to Los Angeles by refusing to alter previous favorable decision in State Court of Appeals for the Raiders and against City of Oakland in Eminent Domain case. April 29—Raiders select University of Pittsburgh defensive end Bob Buczkowski in first round of college draft. June 11—George Anderson, Raider head trainer since 1960, inducted into National Athletic Trainers' Association Hall of Fame. June 30—U.S. Supreme Court upholds Raiders move to Los Angeles by refusing to alter prior series of favorable decisions in California state courts for Raiders and against City of Oakland in Eminent Domain case. October 12—Raiders defeat Seattle, 14-10, to record 200th league victory against an AFC team. November 2—Raiders set all-time club single game record with 92,496 tickets issued for home game against Denver. November 16—Raiders down Cleveland, 27-14, to win 50th league game since relocation to Los Angeles in 1982.

1987

January 24—Former offensive guard Gene Upshaw becomes fourth Raider voted into Pro Football Hall of Fame, joining center Jim Otto, quarterback-kicker George Blanda and cornerback Willie Brown. April 28—Raiders select Missouri offensive tackle John Clay in first round of college draft. July 22—Raiders open new training camp headquarters at Radisson Hotel in Oxnard. August 8—Former Raider offensive guard Gene Upshaw inducted into Pro Football Hall of Fame in ceremony at Canton, Ohio, with presentation speech made by Raider Owner-Managing General Partner Al Davis. September 13—Raiders open 28th league season with 20-0 shutout victory against Packers in Green Bay. November 30—Raiders become first NFL team to win 250 league games since 1960 by defeating Seattle, 37-14. Win raises Raiders Monday Night Football record to league-best 25-5-1. December 27—Ticket count of 86,011 for Raiders home game against Chicago is tops in NFL for 1987.

1988

January 20—Tom Flores retires as Raiders head football coach after nine years and 91 wins including two World Championships. January 30—Former wide receiver Fred Biletnikoff becomes fifth Raider voted into Pro Football Hall of Fame. February 29—Mike Shanahan named as head coach of the Raiders. April 24—Raiders have three first round draft choices for first time in club history, select Notre Dame wide receiver Tim Brown, University of Tennessee cornerback Terry McDaniel and University of Illinois defensive end Scott Davis. July 30—Former Raider wide receiver Fred Biletnikoff inducted into Pro Football Hall of Fame in ceremony at Canton, Ohio with presentation speech made by Raider Owner-Managing General Partner Al Davis. September 26—Raiders defeat Broncos in overtime, 30-27, in Denver to run Monday Night Football record to 26-5-1. November 16—Raiders agree to settlement offer for damages from City of Oakland to complete victory in Eminent Domain case that began in 1980. December 18—Final game loss to Seahawks in Coliseum prevents Raiders from winning AFC Western Division title and being in playoffs.

January 21—Former 15-year offensive tackle Art Shell becomes sixth Raider voted into Pro Football Hall of Fame, joining teammates center Jim Otto, quarterback-kicker George Blanda, cornerback Willie Brown, guard Gene Upshaw and wide receiver Fred Biletnikoff. March 4—Raiders agree to settlement offer for damages from National Football League to complete Federal Anti-Trust case won by Raiders over right to relocate. April 23—Raiders use second round choice obtained in draft-day trade with Dallas Cowboys to select Penn State guard Steve Wisniewski as Raiders top pick in 1989 college player draft. August 5—Former Raider offensive tackle Art Shell inducted into Pro Football Hall of Fame in ceremony in Canton, Ohio with presentation speech made by Raider Owner-Managing General Partner Al Davis. October 3—Art Shell named as head coach of Raiders, replacing Mike Shanahan who was released the previous day. October 9—Art Shell records first win as head coach with 14-7 victory over N.Y. Jets in Giants Stadium to run Monday Night Football record to 27-6-1. December 3—Raiders defeat Denver Broncos, 16-13, in overtime before 90,016, largest ticket count in NFL in 1989.

1990

January 27—Ted Hendricks, who wore the Silver and Black from 1975-83, becomes seventh Raider voted into Pro Football Hall of Fame. April 22—Raiders select Arizona defensive end Anthony Smith in first round of college draft. August 4—Ted Hendricks inducted into Pro Football Hall of Fame in ceremony in Canton, Ohio, with presentation speech made by Raider Owner Al Davis. August 5—Raiders play New Orleans Saints in historic Wembley Stadium in London in first Raider preseason game ever in a foreign country. September 9—Raiders open 31st season and ninth in Los Angeles with 14-9 win over Denver Broncos in the L.A. Memorial Coliseum for the Silver and Black's 150th home league game victory. December 10—Win over Detroit, 38-31, in Pontiac Silverdome earns Raiders their 275th league game victory — most by any NFL team since 1960. December 30—Win over San Diego Chargers, 17-12, in Coliseum earns Raiders their 14th AFC Division Championship and 16th season in the playoffs.

1991

January 13—Raiders defeat Cincinnati Bengals, 20-10, to record 20th postseason victory. Coliseum ticket count of 92,488 is largest in NFL for the 1990 season. April 21—Raiders select University of Southern California quarterback Todd Marinovich in first round of college player draft. May 24—Raider Owner Al Davis presented first NFL Players Association Award of Excellence "for his contributions to the men who played the game." August 4—Raiders pay first visit to Japan to play preseason game against the Miami Dolphins. September 29—Raiders defeat San Francisco, 12-6, before 92,488 at Los Angeles Memorial Coliseum, top ticket count in NFL for 1991.

1992

January 25—Raiders Owner-Leader Al Davis voted into Pro Football Hall of Fame. February 2—Eight Raider players, as many as any other NFL team, play in Pro Bowl in Honolulu. April 26—Raiders select Clemson defensive lineman Chester McGlockton in first round of draft. August 1—Raiders Owner-Leader Al Davis inducted into Pro Football Hall of Fame in ceremony in Canton, Ohio, with presentation speech made by former Raiders head coach and TV analyst John Madden. August 8—Los Angeles Raiders begin second decade of play since relocating from Oakland on the road with preseason game against the 49ers in San Francisco.

1993

February 7—Raider cornerback Terry McDaniel, who along with defensive lineman Howie Long represented the Raiders, scoops up fumble and returns it 27 yards for touchdown to lead AFC over NFC in Pro Bowl in Honolulu. **February 17**—Renovation begins on Los Angeles Memorial Coliseum to provide more "intimate" facility for Raiders and their fans.

Stadium capacity will be reduced from NFL-high 92,488 to 67,800. **April 25**—Raiders select Texas A&M safety Patrick Bates in the first round of college player draft. **September 5**—Raiders play first game in renovated Coliseum, beating Minnesota Vikings, 24-7, in 1993 NFL league season opener.

1994

January 2—In front of a sellout crowd of 67,800 at the Coliseum, the Raiders overcome a 17-point fourth quarter deficit to beat Denver, 33-30, in overtime to qualify for the playoffs for the 18th time. January 9—The Raiders, in front of another sellout at the Coliseum, beat Denver for the third time during the 1993 season in the AFC Wild Card Playoff, 42-24. January 15—The Raiders, playing in sub-zero temperatures in Buffalo, narrowly lose to the Bills, 29-23, falling one win short of the AFC Championship Game. April 24—The Raiders select Michigan State linebacker Rob Fredrickson in the first round of the 1994 college player draft. July 31—The Silver and Black travel overseas for their third American Bowl in five years to play in Barcelona, Spain against Denver. The game was played in Montjuic Stadium, the site of the opening and closing ceremonies of the 1992 Summer Olympics.

1995

February 2—Mike White becomes 10th head coach in 35-year history of the Raiders, replacing Art Shell. April 22—The Raiders select University of Washington running back Napoleon Kaufman in the first round of the 1995 draft. June 23—Letter of intent is signed between the Raiders and the Oakland Coliseum. August 7—Agreement is signed during ceremony held in locker room at Oakland-Alameda County Coliseum. Coliseum representatives declared a sold out stadium for 1995 and Board President George Vukasin stated that the Raiders will enjoy "sellouts" for decades to come. August 12—Raiders play first home preseason game after relocating to Oakland against St. Louis Rams at Oakland-Alameda County Coliseum. September 3—Raiders kick off their 23rd league season in Oakland with a 1995 home opener against defending AFC Champion San Diego Chargers.

1996

March 27—Raiders announce plans to hold summer training camp in Napa, Calif. with team being housed at the Napa Marriott Hotel and practices held on the grounds of the adjacent Redwood Middle School. April 20—The Raiders select Ohio State tight end Rickey Dudley in the first round of the 1996 draft. June 17—Raiders move into Alameda facility, just one mile from the team's old training facility on Doolittle Drive. "This is the final step in a tremendous process of relocating the organization. This state-of-the-art facility will provide the Raiders organization a positive, winning environment. When completed, this facility will be the finest in all of professional sports and will provide a solid base for years to come, as the true greatness of the Raiders is in its future." July 12—Raiders open training camp in Napa. July 27—Raiders open 1996 preseason vs. Cowboys in Dallas. September 1—Raiders open their 37th league season of pro football with inaugural league contest in Baltimore vs. Ravens. September 15—Raiders open 1996 home league schedule against Jacksonville in newly-renovated Oakland-Alameda County Coliseum.

1997

January 25—Former defensive back Mike Haynes becomes the ninth Raider voted into Pro Football Hall of Fame. January 30—Raiders name Joe Bugel — whose coaching career has spanned four decades — as head coach. Bugel, 56, becomes the 11th head coach in the organization's 37 years of professional football competition. Bugel is a veteran with over 30 years of coaching, including 21 in the NFL and the last two with the Silver and Black as the team's assistant head coach/offense. February 2—Three Raiders play in Pro Bowl in Honolulu: wide receiver Tim Brown, cornerback Terry McDaniel and defensive tackle Chester McGlockton. March 31—The Raiders moved up eight spots in the first round of the NFL Draft, acquiring the second overall selection in a trade with the New Orleans Saints. April 19—Raiders select USC defensive lineman Darrell Russell in the first round of the 1997 NFL

Draft. May 8—The Silver and Black and Susquehanna Radio Corp. announce that Raider games will be carried on "The Ticket," 1050 AM, the Bay Area's newest all-sports radio station. July 19—Raiders open second year of training camp in Napa. July 26—Former Raider cornerback Mike Haynes inducted into Pro Football Hall of Fame in ceremony in Canton, Ohio. August 31—Silver and Black open their 38th league season of pro football and 25th year as Oakland Raiders with inaugural league contest vs. the Tennessee Oilers in Memphis. September 8—Raiders open 1997 home league schedule on Monday Night against Kansas City Chiefs at the Oakland- Alameda County Coliseum. December 21—Tim Brown passed Pro Football Hall of Famer Fred Biletnikoff for the top spot on the Raiders all-time receiving list after catching a 20-yard pass from Jeff George in the first quarter of Raiders-Jacksonville contest. Biletnikoff, the Raiders receivers coach, had 589 career catches. Brown also set a Raiders record for receptions in a single game against Jacksonville with 14, breaking his own record of 12 on Nov. 19, 1995 against Dallas.

1998

January 22—Jon Gruden named as head coach of the Oakland Raiders. Gruden, 34, becomes the youngest head coach employed in the NFL and the third-youngest in the history of the Silver and Black. Raiders Owner Al Davis was 33 when he was named head coach and general manager in 1963 while John Madden was 32 when he was promoted to head coach in 1969. February 1—Three Raiders play in Pro Bowl: wide receiver Tim Brown, defensive tackle Chester McGlockton and guard Steve Wisniewski. April 19—Raiders select Michigan defensive back Charles Woodson with the fourth overall pick in the 1998 draft. Woodson is the first primarily defensive player to ever win the Heisman. The Raiders made a draft day trade to acquire Tampa Bay's first round pick and select Florida tackle Mo Collins. July 21—Raiders open training camp in Napa. August 8—Raiders open 1998 preseason in Dallas vs. Cowboys. September 6—Raiders open league season on the road with Sunday night contest in Kansas City against Chiefs. December 26—Raiders play regular season finale vs. their season opening opponent, Kansas City, this time at Network Associates Coliseum.

1999

February 7—Two Raider players — second-year defensive tackle Darrell Russell and rookie cornerback Charles Woodson — play in the NFC-AFC Pro Bowl in Honolulu. **April 17**—Raiders select University of Georgia offensive lineman Matt Stinchcomb in the first round of the NFL Draft. **July 23**—Raiders open training camp in Napa, Calif. **August 7**—Raiders open 1999 preseason in St. Louis vs. Rams. Former Raider running back Eric Dickerson is inducted into Pro Football Hall of Fame in ceremony in Canton, Ohio. **September 12**—Raiders open 40th regular season in Green Bay vs. Packers.

2000

February 6—Three Raider players, quarterback Rich Gannon, defensive tackle Darrell Russell and cornerback Charles Woodson, play in the NFC-AFC Pro Bowl in Honolulu. Another Raider, Tim Brown, was voted to his eighth Pro Bowl (which ties a Raiders record) but did not play. **April 15**—Raiders select Florida State placekicker Sebastian Janikowski in the first round of the NFL Draft. **July 21**—Raiders open training camp in Napa. **July 29**—Former Raider greats Howie Long and Ronnie Lott inducted into Pro Football Hall of Fame in Canton, Ohio ceremony. **August 5**—Raiders open 2000 preseason in St. Louis vs. Super Bowl champion Rams. **September 3**— Raiders open 41st regular season at home vs. San Diego Chargers.

2001

January 6—Raiders, AFC West Champs and following a bye, defeat Miami Dolphins 27-0 in Divisional Playoff game at Network Associates Coliseum. January 14—Raiders host AFC Championship Game vs. Baltimore Ravens. February 4—Four Raider players — quarterback Rich Gannon, cornerback Charles Woodson, and offensive linemen Lincoln Kennedy and Steve Wisniewski — play for victorious AFC in Pro Bowl at Honolulu that was coached by

Jon Gruden and his Raiders assistants. Gannon is also named the game's MVP. April 21—Raiders select Florida State defensive back Derrick Gibson in the first round of the NFL Draft. July 20—Raiders open training camp in Napa. August 4—Raiders open 2001 preseason vs. Dallas Cowboys at Network Associates Coliseum. August 27—Raiders face Cowboys in Monday Night American Bowl preseason contest in Mexico City. September 9— Raiders open 42nd regular season in Kansas City vs. Chiefs.

2002

January 12—Raiders, AFC West Champs for the second straight year, defeat New York Jets, 38-24, in Wild Card Playoff game at Network Associates Coliseum. January 19—Raiders lose controversial Divisional Playoff Game to New England Patriots, 16-13, in overtime. February 9—Five Raider players — wide receiver Tim Brown, quarterback Rich Gannon, cornerback Charles Woodson, offensive lineman Lincoln Kennedy and punter Shane Lechler - play for victorious AFC in Pro Bowl at Honolulu. Gannon is named the game's MVP for the second straight year. March 12-Offensive Coordinator Bill Callahan is named as the 13th head coach in Raiders history. April 20-Raiders select Miami defensive back Phillip Buchanon and Northwestern linebacker Napoleon Harris in the first round of the NFL Draft. July 25— Raiders open training camp in Napa. August 3—Raiders Legend Dave Casper is inducted into Pro Football Hall of Fame in ceremony at Canton, Ohio. August 9—Raiders open 2002 preseason against Cowboys in Dallas. September 8—Raiders open 43rd regular season of pro football competition against the Seattle Seahawks at Network Associates Coliseum. September 15—Rich Gannon sets an NFL record for most completions in non-overtime game with 43 during 30-17 win at Pittsburgh. September 29—With 151 yards during 52-25 win over Tennessee, Jerry Rice becomes the NFL's all-time leader in yards from scrimmage. In same game, Rod Woodson returns interception 82 yards for score to become NFL leader for most career interception return yards. November 11—Rich Gannon sets NFL record for consecutive completions with 21 during 34-10 win at Denver. November 17—Tim Brown breaks Gene Upshaw's Raiders record for most games played in Silver and Black (217). November 24—Raiders reach 400-win mark in regular and postseason contests with 41-20 win over Arizona. December 2-Tim Brown joins Raiders teammate Jerry Rice and Cris Carter as only the third player in NFL history to catch 1,000 passes during 26-20 win over N.Y. Jets. December 22—Raiders clinch third straight AFC West title with 28-16 win over Denver. After connecting on 18 passes in that game. Rich Gannon sets new NFL single season completions record (404).

2003

January 19—Raiders record 25th postseason victory — most of any AFC team — in 41-24 win over Tennessee for AFC Championship before second-largest crowd (62,544) in Oakland postseason history. January 26—Raiders become only team in pro football history to play in Super Bowls in four different decades with appearance in Super Bowl XXXVII in San Diego. February 2—Four Raiders — quarterback Rich Gannon, tackle Lincoln Kennedy, wide receiver Jerry Rice and safety Rod Woodson — play in Pro Bowl in Honolulu. April 19—Raiders select defensive back Nnamdi Asomugha and defensive lineman Tyler Brayton in the first round of the 2003 NFL Draft. September 7—Raiders open 44th season in a nationally televised game at Tennessee against the Titans.

2004

January 26—The Raiders name Norv Turner head coach. January 31—Bob Brown was selected for induction into the Pro Football Hall of Fame. April 24—Raiders select offensive tackle Robert Gallery in the first round of the 2004 NFL Draft. May 7—The Raiders accept an offer to have its 2004 games broadcast on KSFO 560 AM, the Bay Area's Talk Leader. KSFO, the popular Bay Area talk radio station, will serve as the anchor for the multi-state, multi-station Raiders Radio Network. Raider broadcasts will include extensive pre-and postgame shows as well as Raider-specific programming during the week. July 30—Raiders open training camp in Napa. August 7—Bob Brown becomes 15th Raider to be inducted

into the Pro Football Hall of Fame. **August 14**—Raiders open preseason play on road vs. San Francisco 49ers. **September 12**—Raiders begin 45th season of pro football competition with regular season opener against Steelers in Pittsburgh. **September 19**—Raiders begin home slate vs. Buffalo.

2005

February 12—Defensive end Derrick Burgess, among the top free agent acquisitions in the NFL, represents the Raiders in the Pro Bowl. Burgess led the NFL in sacks with a team-record 16. **April 24**—Raiders select cornerback Fabian Washington in the first round of the 2005 NFL Draft. **July 28**—Raiders open training camp in Napa. **August 13**—Raiders open preseason play on road vs. San Francisco 49ers. **September 8**—Raiders begin 46th season of pro football competition with regular season opener vs. Patriots in New England in Thursday night NFL inaugural contest for 2005. **September 18**—Raiders begin home slate against Kansas City.

2006

February 10—Pro Football Hall of Famer Art Shell returns for his second stint as Raiders head coach. April 29—Raiders select University of Texas defensive back Michael Huff in the first round of the 2006 NFL Draft. July 24—Raiders open training camp in Napa. August 5—John Madden, former Raiders head coach and leading pro football television analyst, inducted into the Pro Football Hall of Fame with presentation speech made by Raider Owner Al Davis. August 6—Raiders open preseason play in Hall of Fame game vs. Philadelphia in Canton, Ohio. September 11—Raiders begin 47th season of pro football competition with regular season opener vs. San Diego Chargers in nationally televised prime time-contest on ESPN at McAfee Coliseum in Oakland.

2007

January 23—Lane Kiffin introduced as new Raiders head coach. April 28—Raiders select LSU quarterback JaMarcus Russell with the first overall pick in the 2007 NFL Draft. July 26—Raiders open training camp in Napa. August 11—Raiders open preseason vs. Arizona Cardinals at McAfee Coliseum in Oakland. September 9—Raiders begin 48th season of pro football competition with regular season opener vs. Detroit Lions at McAfee Coliseum. December 2—Raiders record 400th all-time regular season victory with 34-20 win over Denver Broncos at McAfee Coliseum.

2008

April 26—Raiders select Arkansas running back Darren McFadden in the first round of the 2008 NFL Draft. July 24—Raiders open training camp in Napa. August 8—Raiders open preseason vs. San Francisco 49ers at McAfee Coliseum in Oakland. September 8—Raiders begin 49th season of pro football competition with regular season opener on Monday Night vs. Denver Broncos at McAfee Coliseum. September 30—Tom Cable introduced as Raiders interim head coach. October 19—Sebastian Janikowski sets a franchise and NFL overtime record by kicking a 57-yard field goal to beat the New York Jets, 16-13. November 9—Sebastian Janikowski becomes Raiders all-time scoring leader, surpassing Pro Football Hall of Famer George Blanda's franchise mark of 863 career points.

2009

February 4—Raiders name Tom Cable permanent head coach. February 8—Cornerback Nnamdi Asomugha and punter Shane Lechler represent the Raiders at the Pro Bowl. April 26—Raiders select Maryland wide receiver Darrius Heyward-Bey in the first round of the 2009 NFL Draft. July 29—Raiders open training camp in Napa. August 8—Former Raiders safety Rod Woodson inducted into the Pro Football Hall of Fame. August 13—Raiders open preseason vs. Dallas Cowboys at Oakland-Alameda County Coliseum. September 14—Raiders begin 50th season of pro football competition with regular season opener on Monday Night vs. San Diego Chargers at Oakland-Alameda County Coliseum.

RAIDERS RADIO NETWORK

or the sixth straight year, The Oakland Raiders, The Team of the Decades, will broadcast their games on KSFO 560 AM, the Bay Area's Talk Leader.

This year, Oakland Raiders broadcasts on KSFO will include extensive pre- and postgame shows as well as Raiders-specific programming during the week.



KSFO Radio has enjoyed a very successful relationship with Oakland Raiders football. The Raiders Commitment to Excellence and commitment to winning in 2009 is the quality of professional sports that KSFO is excited about presenting on the radio.

KSFO 560 AM is the Bay Area's Talk Leader, committed to presenting "The News and Views You Won't Hear Anywhere Else" along with Oakland Raiders football. KSFO Radio is the talk radio station broadcasting at 560 AM in San Francisco, throughout Northern California and online at www.KSFO.com.

Greg Papa returns for his 13th season broadcasting the Silver and Black. Papa also serves the Bay Area as the radio and television voice of the San Francisco Giants after previously handling broadcast duties for the Oakland Athletics. Papa got his start in broadcasting in 1984 as the Indiana Pacers back-up announcer and in 1986, did play-by-play for the Golden State Warriors.

Papa will once again team up with former Raiders quarterback and Head Coach Tom Flores. Flores is one of only two people in NFL history to have a Super Bowl ring as a player, assistant coach and head coach. He earned his rings as a reserve quarterback with the Kansas City Chiefs in Super Bowl IV, as a Raiders assistant coach in Super Bowl XI and as a head coach of the Silver and Black in Super Bowls XV and XVIII.

Raiders Legends George Atkinson and David Humm will again collaborate on the preand postgame shows, as will KSFO Radio's Rich Walcoff.



GREG PAPA



TOM FLORES



GEORGE ATKINSON



DAVID HUMM

RAIDERS RADIO NETWORK AFFILIATES

CALIFORNIA			NEVADA		
KSFO	560 AM	San Francisco Flagship	KBZZ	1270 AM	Reno
KCBL/KVBL	1340 AM	Fresno & Visalia	NEW MEXICO)	
KRKC	1490 AM	King City	KBZU	96.3 FM	Albuquerque
KLSX	97.1 FM	Los Angeles			
KHKK	104.1 FM	Modesto	OREGON		
KHTK	1140 AM	Sacramento	KUIK	1360 AM	Hillsboro/Portland
KYNS	1340 AM	San Luis Obispo			
KWST	1430 AM	El Centro	HAWAII		
KGAM	1450 AM	Palm Springs	KMVI	550 AM	Maui
KSUE	1240 AM	Susanville	KHLO	850 AM	Hilo
KRER	101.7 FM	Chico	KKON	970 AM	Kona

RAIDERS SPANISH/NAVAJO RADIO

aiders fans can listen to veteran broadcasters Armando Botello and Angel Dinamita call the action on KZSF 1370 AM — "La Kaliente," the official flagship Spanish radio station for the Oakland Raiders 2009 season.



La Kaliente is a full power radio station based in San Jose and covers the entire Bay Area. One of the most listened to radio stations in the Bay Area for its variety of programming, air personalities and its format content which is Hispanic Regional Mexican, La Kaliente has almost 100 hours of sports shows per month, plus talk shows and music. La Kaliente is also the official station of Chivas Mexican Championship Soccer Team, broadcasting all of their games live directly from Mexico.

Botello enters his fourth season as part of the Raiders Spanish radio broadcasts and will be in charge of the color analyst duties this season. With more than 30 years of experience, Botello has held positions ranging from television to print to radio in Sacramento's local media scene. Botello has served as the Spanish radio play-by-play announcer for the Sacramento Kings for the past 11 years. He has co-hosted "Voz y Voto," a weekly political television show broadcast by the Unvision Network throughout California. He was inducted into the California Chicano News Media Association Hall of Fame in 2002.

Dinamita enters his third season with the Raiders as part of the Raiders Spanish radio broadcasts and will be the play-by-play announcer this season. He's currently on KSTN-FM's "La Ponderosa" and is the station's operations manager. Born in Ciudad Juarez, Chihuahua

Mexico, Dinamita has won various awards during his career including "DJ of the Year" in 1996.

Popular Los Angeles radio personality Victor Zaragoza along with veteran journalist Sal Acevedo are each entering their third season as the Spanish radio team's sideline reporters.

Zaragoza, a 20-year radio veteran, currently hosts a morning show at Hot 92.3 in Los Angeles.

Acevedo is editor-in-chief for Primer Round Magazine and Boxingtimes.com en Español as well as a feature writer and radio reporter for Fightbeat.com.



ARMANDO BOTELLO



ANGEL DIMANITA

RAIDERS IN NAVAJO

The Oakland Raiders will broadcast one 2009 home game — Nov. 15 vs. Kansas City — in Navajo through an agreement with KTNN 660 AM. Ten Raider games have been broadcast in Navajo over the past four seasons — two in 2008, four in 2007, two in 2006 and two in 2005. L.A. Williams and Ray Tsosie, both award-winning newscasters, will again call the action.



L.A. WILLIAMS



RAY TSOSII

Williams, KTNN's sports and rodeo direc-

tor, began her broadcasting career with KTNN in 1993 and since then has broadcast a variety of sports including football, basketball and volleyball. Williams recently brought home a gold medal for Outstanding Media Coverage at the North American Indigenous games in Denver.

Valuajo Nation

Tsosie, who's considered a Navajo Nation radio icon, was named outstanding newscaster in 1999 by the Arizona Broadcasting Associa-

tion for his work in broadcasting Navajo news. Tsosie burst upon the broadcasting scene when he took the opportunity to host the KTNN 660 AM morning show. KTNN, "The Voice of the Navajo Nation," broadcasts a 50,000-watt clear channel signal from its Window Rock, Ariz. studio that reaches the entire western United States and Northern Mexico.

RAIDERS TV

ilver and Black Productions, the Raiders inhouse television production operation, provides viewers with innovative, cutting edge and behind-the-scenes content devoted solely to The Oakland Raiders. Two dynamic television shows air in the Bay Area as well as in additional television outlets throughout California, Oregon, and Nevada. These shows feature the personalities that make up the NFL's most dynamic organization.

In 2009, popular radio personality JT the Brick will again join the Raiders television broadcasting team for the preseason. JT the Brick will be joined with The Voice of the Oakland Raiders, Greg Papa; two-time Super



JIM PLUNKETT AND GREG PAPA

Bowl winning Head Coach Tom Flores; Super Bowl XV MVP Jim Plunkett and Super Bowl XI Championship-winning defensive back George Atkinson. The cast will not only provide inside analysis of the Raiders as they make final preparations for the season, but relive some great moments of the Raiders 50 seasons of excellence.

"The Silver and Black Show" consists of an in-depth, comprehensive, week-by-week analysis of the Raiders throughout the 2009 NFL season. The show also offers a retrospective look at the previous week's Raiders game and a breakdown of the upcoming contest with a look at the matchups. Features on players past and present are part of the cutting-edge program profiling the Silver and Black. Papa hosts the half-hour show alongside Plunkett.

"The Raiders Report" is a half-hour long show which combines analysis and a behind the scenes look at the Oakland Raiders hosted by JT the Brick with further analysis from Papa and Plunkett. "The Raiders Report" focuses on longer, in-depth pieces featuring the Team of the Decades. All shows are produced by the Raiders own Silver and Black Productions. The shows originate from Silver and Black Productions state-of-the-art production facility located within the Raiders 100,000-square foot Alameda facility. Archived episodes can be found online at www.raiders.com.

RAIDERS TELEVISION NETWORK

KTVU/KICU (Bay Area): Fox

KAME (Reno): Fox KCRA (Sacramento): NBC

KERO (Bakersfield): ABC

KHSL (Chico): CBS

KMVU (Medford): Fox

KPSP (Palm Springs): CBS

KTLA (Los Angeles): CW

KVMY (Las Vegas): NBC

RAIDERS.COM

he Raiders were among the first professional sports teams to launch an official web site when the team went online in 1995. Since then, the site has evolved into one of the top online destinations in sports.

In late 2002, the Raiders broke new ground again with the launch of Raiders en Español (www.raidersenespanol.com), the first complete Spanish-language web site in the NFL. Raiders.com also offers original and translated content in Chinese, German, Japanese and Tagalog. The official web site of the Silver and Black is the first and only official team web site in the NFL to offer original content in six different languages.




In March 2007, www.raiders.com was re-launched, the first such undertaking since August 2002. In April 2008, www.raidersenespanol.com was re-launched for the first time since its inception. Both sites feature new technology and content. Raiders.com continues to provide comprehensive photography, official press releases, transactions, player biographies, profiles on current and former players and team personnel, press conference video and more.


During games, fans can access the Raiders.com Game Center and check out live updates, view action photos and listen to a live audio stream from the Raiders flagship radio station — KSFO 560. Comprehensive game recaps, postgame press conferences and complete game statistics are available after each game.

In addition, complete NFL Draft, team mini-camp, training camp and Raiderette coverage can be found at www.raiders.com. Since 2004, the team has offered live coverage of the NFL Draft in English and Spanish.

In 2009, The Official Web Site of The Oakland Raiders — www.raiders.com — and its sister site — www.raidersenespanol.com — will continue to use cutting edge technology to provide the Raider Nation with news, information, team history and entertainment, offering visitors an in-depth, state-of-the-art look at the Silver and Black.



THE RAIDER IMAGE



HE RAIDER IMAGE, LLC (The Image) is the official team shop of The Oakland Raiders. All stores are owned and operated by The Oakland Raiders out of the team's headquarters in Alameda. The Image began as a retail catalog while the team was in Los Angeles.

In addition, The Image currently operates 16 brick and mortar locations throughout California.

The Raider Image online store opened for business in September 1999 on the Raiders official web site, Raiders. com. The Image e-commerce store provides the best selection of Raider merchandise to Raider fans around the world. In August 2000, the Raiders followed up their Internet success with their first store located in Southland Mall in Hayward, giving Bay Area fans an opportunity to shop in a store dedicated to Raiders merchandise.

There are six Bay Area Raider Image locations — including Hegenberger Gateway in Oakland, Oakridge Mall in San Jose, Sunvalley Mall in Concord, Southland Mall in Hayward, NewPark Mall in Newark and West Gate Center in San Leandro.

The Image has also expanded outside of the Bay Area with stores in Arden Fair Mall in Sacramento, Fashion Fair Mall in Fresno, Weberstown Mall in Stockton, Solano Mall in Fairfield and Roseville Galleria in Roseville. To serve our Southern California fans, locations were opened at Lakewood Mall, Montebello Town Center, Ontario Mills and Moreno Valley Mall. In addition, The Image added a new twist with the June 2003 opening of its Signature Store at Universal City Walk in Universal City.

The successful chain of stores will continue to expand to meet the growing needs of Raider fans around the world.

For more information, please contact: www.raiders.com 1-800-RAIDERS

The Raider Image Southland Mall, Hayward 510-783-9100

The Raider Image Sunvalley Mall, Concord 925-687-3600

The Raider Image Arden Fair Mall, Sacramento 916-922-4300

The Raider Image Lakewood Mall, Lakewood 562-272-7300

The Raider Image NewPark Mall, Newark 510-797-4200

The Raider Image Solano Mall, Fairfield 707-421-2724

The Raider Image Montebello Town Center, Montebello 323-725-7600

> The Raider Image West Gate Center, San Leandro 510-568-2900

The Raider Image Universal City Walk, Universal City* 818-763-4000

The Raider Image Ontario Mills Mall, Ontario 909-476-3800

The Raider Image Weberstown Mall, Stockton 209-475-9100

The Raider Image Oakridge Mall, San Jose 408-578-7000

The Raider Image Hegenberger Gateway, Oakland 510-632-0202

The Raider Image Fashion Fair Mall, Fresno 559-226-5064

The Raider Image Moreno Valley Mall, Moreno Valley 951-571-0057

The Raider Image Roseville Galleria, Roseville 916-791-0109

* - Raiders Signature Store

THE OAKLAND RAIDERS FACILITY

he Oakland Raiders permanent facility sits on approximately 13 acres in the Harbor Bay Business and Research Park in Alameda. The state-of-the-art facility is located just west of the Oakland International Airport, about one mile from the team's former training facility on Doolittle Drive in Oakland and about three miles from the Oakland-Alameda County Coliseum.

The 100,000-square foot facility houses the team's executive and administrative offices as well as coaches offices, player meeting rooms, locker rooms, training facil-



ity, television and radio studios and media center. Three full-sized practice fields are located on the property. The Silver and Black moved football and business operations into the facility in mid-June 1996 and in 1997, major improvements and renovations were made at the facility to suit the team's present needs. In 2002, the Raiders installed FieldTurf, an all-weather, state-of-the-art synthetic turf.

OAKLAND-ALAMEDA COUNTY COLISEUM

akland Raiders home games are played at the Oakland-Alameda County Coliseum in Oakland. The Coliseum opened on Sept. 18, 1966 with the Raiders playing hosts to the Kansas City Chiefs. The Coliseum, located three miles from Oakland International Airport, was built by the City of Oakland and Alameda County.

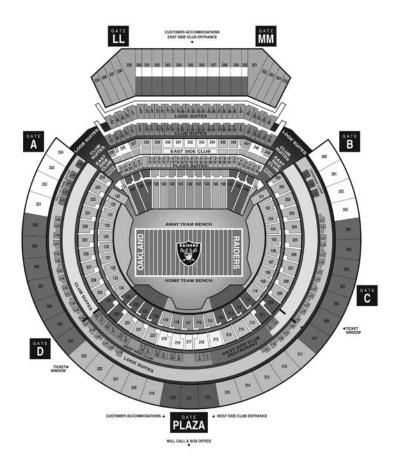
The all-time Coliseum record for football attendance is 62,748 fans on Jan. 14, 2001, when the Raiders played hosts to the Baltimore Ravens in the AFC Championship Game.



The Coliseum underwent a major renovation that began during the Raiders 1995 season. The remodeled Coliseum's capacity is now 63,132, including added luxury suites, club levels, two new club lounges, new locker rooms, remodeled press box, new video scoreboards and additional amenities. The playing surface is natural grass. Nearly 100 million people have passed through the turnstiles of the Coliseum, which rests on 120 acres. Originally known as the Oakland-Alameda County Coliseum, it was re-named Network Associates Coliseum in October 1998, then was re-named McAfee Coliseum in 2005. The Oakland-Alameda County Coliseum reverted to its original name in 2008.

TICKET INFORMATION

For ticket and suite information, call 1-800-RAIDERS or visit www.raiders.com



RAIDERS TRAIN IN NAPA

The Oakland Raiders are now in their 14th year of summer training in Napa, Calif.

The Raiders are housed at the Napa Valley Marriott Hotel and Conference Center with practice sessions held at the adjacent Redwood Middle School.

The state-of-the-art facility located in the Napa Valley has two, 100-yard practice fields with an additional 50-yard field.

The Raiders summer training facility also consists of a 10,000-square foot field house that includes locker rooms, showers, training and equipment quarters. There's an additional 3,000-square foot outdoor weight training area.

The facilities serve the Raiders during the summer training camp period and are available for Napa youth activities and other community functions during the year.

MEDIA INFORMATION

OAKLAND RAIDERS P.R.: 510-864-5001, ext. 3028

PRESS BOX: 510-567-0702, 0703 PRESS BOX FAX: 510-382-1520

CREDENTIAL REQUESTS: Credential requests will be honored only for working media on specific assignment for a recognized news or sports organization. Credentials will not be issued to freelance writers or photographers unless requested by a recognized news or sports organization. All credential requests must be issued to the Raiders Public Relations Department on the official Credential Request Form. The Credential Request Form can be faxed or emailed to you by request via email (raiderspr@raiders.com). Please send all completed forms to: 2009 MEDIA CREDENTIALS, c/o Oakland Raiders, 1220 Harbor Bay Parkway, Alameda, Calif. 94502 or by fax to 510-864-5160, and email all headshots to raiderspr@raiders.com. All season-long requests must be received by Aug. 1 prior for the 2009 season and all game-by-game requests must be received by noon, Monday, prior to the home game.

P.R. FAX: 510-864-5160

VISITING P.R.: 510-567-0704

PARKING: Media parking is limited. Every effort will be made to accommodate requests for parking passes, but parking cannot be provided for all credentialed media. The appropriate parking pass will be required for access to stadium parking. TV trucks which provide satellite, uplink or microwave functions will need to make prior arrangements with Ron Little (rlittle@coliseum.com) at the Oakland-Alameda County Coliseum at 510-383-4817 to secure locations.

MEDIA WILL CALL: The Media Will Call booth is located on the east side of the "F" parking lot in a kiosk. Each person must pick up their own credential and present corresponding photo identification. Media Will Call will open three hours before the scheduled kickoff. Club entrance and west side customer accommodations and will be clearly marked. Media credentials will not be honored at any other gate. All media must check in at the media entrance before entering the Oakland-Alameda County Coliseum. Individuals and their belongings will be searched upon entry into the stadium.

MEDIA ENTRANCE: The media entrance is located on the Plaza Level between the West Side Club entrance and West Side customer accommodations and will be clearly marked. Media credentials will not be honored at any other gate. All media must check in at the media entrance before entering the Oakland-Alameda County Coliseum. Individuals and their belongings will be searched upon entry into the stadium.

MEDIA DINING ROOM: Individuals will need to present a valid credential to access the media dining room. The media dining room is located on Level 1 of the Oakland-Alameda County Coliseum and can be accessed by via the press elevator.

PHOTOGRAPHERS: Sideline access for NFL games is limited to photographers and videographers on assignment for a recognized news or sports organization. All field photographers must remain outside the bench areas and outside the yellow border surrounding the playing field. All media (photographers, videographers and sideline reporters) staying on the field during the game must wear a vest which can be obtained at Media Will Call.

POSTGAME INTERVIEWS: Raiders Head Coach Tom Cable conducts his postgame news conference in a room adjacent to the Raiders locker room. Selected players will also be brought into the interview room following the game. The opponent's head coach and selected players will be available in the interview room located adjacent to the visitor's locker room.

PRESS BOX, SERVICES: The press box and all broadcast positions are located on Level 3 accessed by the press elevator. Programs, lineups, depth charts, statistics and game notes are provided. Game stats are provided at the end of each quarter. Complete team and individual statistics, lineups and substitutions, scoring summary, coaches and players comments and quarter summaries are available after the game. If postgame faxing of final stats or playby-play is needed, contact a member of the Raiders P.R. staff. There is a nominal charge for faxing postgame stats, as agreed upon by the Pro Football Writers Association.

BAY AREA MEDIA

NEWSPAPERS

ALAMEDA JOURNAL

Mike Wood

ASSOCIATED PRESS

Greg Beacham Janie McCauley Josh Dubow

CONTRA COSTA TIMES

Tom Barnidge (S.E.) Steve Corkran (Beat) Gary Peterson Mike Lefkow Cam Inman

FAIRFIELD DAILY REPUBLIC

Paul Farmer (S.E.) Brian Arnold Tony Wade

FRESNO BEE

Matt Llovd (S.E.) Matt James

MARIN INDEPENDENT JOURNAL

Dave Allen (S.E.)

NAPA VALLEY REGISTER

Marty James (E.S.E.) Randy Johnson (S.E) Erin Lawley

OAKLAND TRIBUNE

Jon Becker (S.E.) Steve Corkran (Beat) Jerry McDonald Carl Steward Monte Poole

POST NEWSPAPERS

Paul Cohh

Victor Martinez SACRAMENTO BEE

Bill Bradley (S.E.) Paul Gutierrez (Beat) Ailene Voisin

SAN FRANCISCO CHRONICLE

Al Saracevic (S.E.) David White (Beat) Ron Kroichick Scott Ostler Gwen Knapp Ray Ratto Tom Fitzgerald Bruce Jenkins

SAN FRANCISCO EXAMINER

Dylan Kruse (S.E.) Jim Pimentel Patrick Patterson

SAN JOSE MERCURY NEWS

Bud Geracie (S.E.) Ann Killion Tim Kawakami Mark Purdy John Ryan

SANTA ROSA PRESS DEMOCRAT

Bill Pinella (S.E.) Phil Barber (Beat) Lowell Cohn Bob Padecky

SPORTS XCHANGE Frank Coonev

Rick Vacak Howard Balzer STOCKTON RECORD

Bob Highfill (S.E.) Scott Linesburgh Lori Gilbert Roger Phillips Sam Smith Jason Anderson

VACAVILLE REPORTER

Tim Roe (S.E.) Matt Miller

VALLEJO TIMES-HERALD

Dan Nied Derek Wilson John Swartz

TELEVISION

KGO, Channel 7 (ABC)

Mike Shumann Larry Beil Colin Resch

KPIX, Channel 5 (CBS)

Kim Ćovle Dennis O'Donnell Dave Ramezzano Brian Stites Anthony Catchatoorian

KNTV, Channel 11 (NBC)

Craia Fierro Raj Mathai Laura Behnke Laurence Scott

KSTS, Channel 48 (Telemundo)

Ramon Diaz

KTVU, Channel 2 (FOX)

Mark Íbanez Fred Inalis Joe Fonzi Pete Lupetti

KDTV. Channel 14 (Univision)

Hector Pizarro Edgardo Quijano

KCRA, Channel 3 (NBC)

Del Rogers

KXTV. Channel 10 (ABC)

Brian May Rvan Yamamoto

KOVR, Channel 13 (CBS)

Cameron Beck

KTXL, Channel 40 (FOX)

Jim Crandell

KRON, Channel 4 (Ind.)

Gary Radnich Vernon Glenn Jason Applebaum

KICU, Channel 36 (Ind.)

Mike Sklut

KFTY, Channel 50 (Ind.)

Nazy Javid Maria Bremer

Comcast SportsNet Bay Area

Kvleen Bell Willard Ogan

RADIO

KSFO AM 560 FLAGSHIP STATION

Ron Fell John Trinidad Rich Walcoff

KZSF AM 1370 LA KALIENTE

Savino Ruvalcaba

KCBS (740 AM)

Hal Ramey Steve Bitker

KGO (810 AM)

Rich Walcoff Kevin Radich

KFBK (1530 AM)

Pat Walsh

KHTK (1140 AM)

Grant Napear Sean Cunningham Joe Pittman Jodi Bacon Mike Lamb

KNBR (680/1050 AM)

Lee Hammer (P.D.) Dan Dibley Ralph Barbieri Rod Brooks Damon Bruce Paul McCaffrey Bob Fitzgerald Brian Murphy Garv Radnich Tom Tolbert Jennifer Violet Kennedy

KTRB XTRA SPORTS (860 AM)

Kevin Barrett (P.D.)

SPORT BYLINE USA Ron Barr

Doug McCormick

2009 NFL Preseason Schedule

(All Game Times Subject to Change)

Sunday, August 9	HALL OF FAME WEEKEND — AUGUST 8-9 Buffalo vs. Tennessee (Canton, Ohio)
	WEEK 1 — AUGUST 13-17
Thursday, August 13	Arizona at Pittsburgh
, , , , , , , , , , , , , , , , , , , ,	New England at Philadelphia
	Washington at Baltimore
	Dallas at Oakland 7:00p (PT)
Friday, August 14	St. Louis at N.Y. Jets
	Minnesota at Indianapolis
	Denver at San Francisco
Saturday, August 15	Atlanta at Detroit
<i>y</i> . 3	Chicago at Buffalo7:00p (ET)
	Cleveland at Green Bay
	Houston at Kansas City
	Tampa Bay at Tennessee .7:00p (CT) Seattle at San Diego .7:00p (PT)
Monday, August 17	Carolina at N.Y. Giants
Worlday, August 17	Jacksonville at Miami
Thursday, August 20	WEEK 2 — AUGUST 20-24 Philadelphia at Indianapolis FOX 8:00p (ET)
mursuay, August 20	Cincinnati at New England
Friday, August 21	Tennessee at Dallas
	Atlanta at St. Louis
	Kansas City at Minnesota
Saturday, August 22	Carolina at Miami
	Detroit at Cleveland
	Tampa Bay at Jacksonville
	Buffalo at Green Bay
	New Orleans at Houston7:00p (CT)
	N.Y. Giants at Chicago
	Oakland at San Francisco
	San Diego at Arizona. 7:00p (MST) Denver at Seattle. 7:30p (PT)
Monday, August 24	N.Y. Jets at Baltimore
Monday, August 24	• • •
Thursday, August 27	WEEK 3 — AUGUST 27-31 Miami at Tampa Bay
mursuay, August 27	Jacksonville at Philadelphia
	St. Louis at Cincinnati
Friday, August 28	New England at Washington
	Green Bay at Arizona
Saturday, August 29	San Diego at Atlanta
	Indianapolis at Detroit 1:00p (ET) New Orleans at Oakland 1:00p (PT)
	Buffalo at Pittsburgh
	Tennessee at Cleveland
	Baltimore at Carolina8:00p (ET)
	N.Y. Jets at N.Y. Giants
	San Francisco at Dallas
Sunday, August 30	Seattle at Kansas City 7:00p (CT) Chicago at Denver NBC 6:00p (MT)
Monday, August 31	Minnesota at Houston
monday, riagaot o .	
Thursday, September 3	WEEK 4 — SEPTEMBER 3-4 Detroit at Buffalo
mursuay, September 3	Philadelphia at N.Y. Jets
	Baltimore at Atlanta
	Indianapolis at Cincinnati
	N.Y. Giants at New England
	Washington at Jacksonville
	Cleveland at Chicago 7:00p (CT) Green Bay at Tennessee 7:00p (CT)
	Kansas City at St. Louis
	Miami at New Orleans
	Pittsburgh at Carolina
	Arizona at Denver
Friday Contacts :	Oakland at Seattle
Friday, September 4	Houston at Tampa Bay 7:00p (ET) Dallas at Minnesota 7:00p (CT)
	San Francisco at San Diego
	5a

2009 NFL REGULAR SEASON SCHEDULE

THURSDAY, SEPTEMBER 10 (FIRST WEEKEND)	SUNDAY, OCTOBER 4 (FOURTH WEEKEND)
TENNESSEE AT PITTSBURGH8:30p (ET)	(BYES: ARIZONA, ATLANTA, CAROLINA, PHILADELPHIA)
SUNDAY, SEPTEMBER 13	DETROIT AT CHICAGO
MIAMI AT ATLANTA	CINCINNATI AT CLEVELAND 1:00p (ET)
KANSAS CITY AT BALTIMORE 1:00p (ET)	OAKLAND AT HOUSTON 12:00p (CT)
PHILADELPHIA AT CAROLINA 1:00p (ET)	SEATTLE AT INDIANAPOLIS
DENVER AT CINCINNATI 1:00p (ET)	TENNESSEE AT JACKSONVILLE 1:00p (ET) N.Y. GIANTS AT KANSAS CITY
MINNESOTA AT CLEVELAND 1:00p (ET)	BALTIMORE AT NEW ENGLAND 1:00p (ET)
N.Y. JETS AT HOUSTON	TAMPA BAY AT WASHINGTON 1:00p (ET)
JACKSONVILLE AT INDIANAPOLIS 1:00p (ET)	BUFFALO AT MIAMI
DETROIT AT NEW ORLEANS	N.Y. JETS AT NEW ORLEANS
SAN FRANCISCO AT ARIZONA	DALLAS AT DENVER2:15p (MT)
WASHINGTON AT N.Y. GIANTS 4:15p (ET)	ST. LOUIS AT SAN FRANCISCO 1:15p (PT)
ST. LOUIS AT SEATTLE 1:15p (PT)	SAN DIEGO AT PITTSBURGH 8:20p (ET)
CHICAGO AT GREEN BAY 7:20p (CT)	MONDAY, OCTOBER 5
MONDAY, SEPTEMBER 14	GREEN BAY AT MINNESOTA 7:30p (CT)
BUFFALO AT NEW ENGLAND 7:00p (ET)	SUNDAY, OCTOBER 11
SAN DIEGO AT OAKLAND	(FIFTH WEEKEND)
SUNDAY, SEPTEMBER 20	(BYES: CHICAGO, GREEN BAY, NEW ORLEANS,
(SECOND WEEKEND)	SAN DIEGO)
CAROLINA AT ATLANTA 1:00p (ET)	CINCINNATI AT BALTIMORE
MINNESOTA AT DETROIT1:00p (ET)	WASHINGTON AT CAROLINA 1:00p (ET)
CINCINNATI AT GREEN BAY	PITTSBURGH AT DETROIT 1:00p (ET)
ARIZONA AT JACKSONVILLE	DALLAS AT KANSAS CITY
NEW ENGLAND AT N.Y. JETS	OAKLAND AT N.Y. GIANTS1:00p (ET)
NEW ORLEANS AT PHILADELPHIA 1:00p (ET)	TAMPA BAY AT PHILADELPHIA 1:00p (ET)
HOUSTON AT TENNESSEE	MINNESOTA AT ST. LOUIS
ST. LOUIS AT WASHINGTON 1:00p (ET)	ATLANTA AT SAN FRANCISCO 1:05p (PT) HOUSTON AT ARIZONA
TAMPA BAY AT BUFFALO 4:05p (ET)	NEW ENGLAND AT DENVER
SEATTLE AT SAN FRANCISCO	JACKSONVILLE AT SEATTLE
PITTSBURGH AT CHICAGO	INDIANAPOLIS AT TENNESSEE
CLEVELAND AT DENVER	MONDAY, OCTOBER 12
N.Y. GIANTS AT DALLAS	N.Y. JETS AT MIAMI8:30p (ET)
MONDAY, SEPTEMBER 21	SUNDAY, OCTOBER 18
INDIANAPOLIS AT MIAMI 8:30p (ET)	(SIXTH WEEKEND)
SUNDAY, SETPEMBER 27	(BYES: DALLAS, INDIANAPOLIS, MIAMI,
(THIRD WEEKEND)	SAN FRANCISCO)
CLEVELAND AT BALTIMORE 1:00p (ET)	HOUSTON AT CINCINNATI 1:00p (ET)
PITTSBURGH AT CINCINNATI 1:00p (ET)	DETROIT AT GREEN BAY
WASHINGTON AT DETROIT 1:00p (ET)	ST. LOUIS AT JACKSONVILLE 1:00p (ET) BALTIMORE AT MINNESOTA
JACKSONVILLE AT HOUSTON 12:00p (CT)	N.Y. GIANTS AT NEW ORLEANS
SAN FRANCISCO AT MINNESOTA	CLEVELAND AT PITTSBURGH
ATLANTA AT NEW ENGLAND	CAROLINA AT TAMPA BAY 1:00p (ET)
KANSAS CITY AT PHILADELPHIA 1:00p (ET) GREEN BAY AT ST. LOUIS	KANSAS CITY AT WASHINGTON 1:00p (ET)
N.Y. GIANTS AT TAMPA BAY	PHILADELPHIA AT OAKLAND
NEW ORLEANS AT BUFFALO 4:05p (ET)	ARIZONA AT SEATTLE 1:05p (PT)
CHICAGO AT SEATTLE 1:05p (PT)	TENNESSEE AT NEW ENGLAND 4:15p (ET)
TENNESSEE AT N.Y. JETS 4:15p (ET)	BUFFALO AT N.Y. JETS
DENVER AT OAKLAND1:15p (PT)	, , ,
MIAMI AT SAN DIEGO	MONDAY, OCTOBER 19
INDIANAPOLIS AT ARIZONA	DENVER AT SAN DIEGO 5:30p (PT)
MONDAY, SEPTEMBER 28	
CAROLINA AT DALLAS 7:30p (CT)	

CUNDAY OCTOBED OF	CUNDAY NOVEMBED 15
SUNDAY, OCTOBER 25 (SEVENTH WEEKEND)	SUNDAY, NOVEMBER 15 ATLANTA AT CAROLINA
(SEVENTH WEEKEND) (BYES: BALTIMORE, DENVER, DETROIT, JACKSONVILLE,	TAMPA BAY AT MIAMI
SEATTLE, TENNESSEE)	DETROIT AT MINNESOTA
CHICAGO AT CINCINNATI 1:00p (ET)	JACKSONVILLE AT N.Y. JETS 1:00p (ET)
GREEN BAY AT CLEVELAND	CINCINNATI AT PITTSBURGH 1:00p (ET)
SAN FRANCISCO AT HOUSTON	NEW ORLEANS AT ST. LOUIS
SAN DIEGO AT KANSAS CITY	BUFFALO AT TENNESSEE
MINNESOTA AT PITTSBURGH 1:00p (ET)	DENVER AT WASHINGTON
INDIANAPOLIS AT ST. LOUIS	KANSAS CITY AT OAKLAND1:05p (PT)
NEW ENGLAND AT TAMPA BAY (LONDON) .5:00p (GMT)	SEATTLE AT ARIZONA
BUFFALO AT CAROLINA	DALLAS AT GREEN BAY
N.Y. JETS AT OAKLAND	PHILADELPHIA AT SAN DIEGO
ATLANTA AT DALLAS	NEW ENGLAND AT INDIANAPOLIS 8:20p (ET)
NEW ORLEANS AT MIAMI	, , ,
ARIZONA AT N.Y. GIANTS	MONDAY, NOVEMBER 16
, , ,	BALTIMORE AT CLEVELAND 8:30p (ET)
MONDAY, OCTOBER 26	THURSDAY, NOVEMBER 19
PHILADELPHIA AT WASHINGTON 8:30p (ET)	(ELEVENTH WEEKEND)*
SUNDAY, NOVEMBER 1	MIAMI AT CAROLINA 8:20p (ET)
(EIGHTH WEEKEND)	SUNDAY, NOVEMBER 22
(BYES: CINCINNATI, KANSAS CITY, NEW ENGLAND,	INDIANAPOLIS AT BALTIMORE 1:00p (ET)
PITTSBURGH, TAMPA BAY, WASHINGTON)	WASHINGTON AT DALLAS
DENVER AT BALTIMORE 1:00p (ET)	CLEVELAND AT DETROIT
HOUSTON AT BUFFALO1:00p (ET)	SAN FRANCISCO AT GREEN BAY 12:00p (CT)
CLEVELAND AT CHICAGO	BUFFALO AT JACKSONVILLE 1:00p (ET)
SEATTLE AT DALLAS	PITTSBURGH AT KANSAS CITY
ST. LOUIS AT DETROIT 1:00p (ET)	SEATTLE AT MINNESOTA
MINNESOTA AT GREEN BAY 12:00p (CT)	ATLANTA AT N.Y. GIANTS 1:00p (ET)
SAN FRANCISCO AT INDIANAPOLIS 1:00p (ET)	NEW ORLEANS AT TAMPA BAY1:00p (ET)
MIAMI AT N.Y. JETS1:00p (ET)	
	ARIZONA AT ST. LOUIS
OAKLAND AT SAN DIEGO1:05p (PT)	
JACKSONVILLE AT TENNESSEE 3:05p (CT)	ARIZONA AT ST. LOUIS
JACKSONVILLE AT TENNESSEE	SAN DIEGO AT DENVER
JACKSONVILLE AT TENNESSEE 3:05p (CT)	SAN DIEGO AT DENVER
JACKSONVILLE AT TENNESSEE 3:05p (CT) CAROLINA AT ARIZONA 2:15p (MT) N.Y. GIANTS AT PHILADELPHIA 4:15p (ET) MONDAY, NOVEMBER 2	SAN DIEGO AT DENVER. 2:15p (MT) N.Y. JETS AT NEW ENGLAND 4:15p (ET) CINCINNATI AT OAKLAND 1:15p (PT) PHILADELPHIA AT CHICAGO * 7:20p (CT)
JACKSONVILLE AT TENNESSEE 3:05p (CT) CAROLINA AT ARIZONA 2:15p (MT) N.Y. GIANTS AT PHILADELPHIA 4:15p (ET)	SAN DIEGO AT DENVER 2:15p (MT) N.Y. JETS AT NEW ENGLAND 4:15p (ET) CINCINNATI AT OAKLAND 1:15p (PT)
JACKSONVILLE AT TENNESSEE 3:05p (CT) CAROLINA AT ARIZONA 2:15p (MT) N.Y. GIANTS AT PHILADELPHIA 4:15p (ET) MONDAY, NOVEMBER 2	SAN DIEGO AT DENVER. 2:15p (MT) N.Y. JETS AT NEW ENGLAND 4:15p (ET) CINCINNATI AT OAKLAND 1:15p (PT) PHILADELPHIA AT CHICAGO * 7:20p (CT) MONDAY, NOVEMBER 23 TENNESSEE AT HOUSTON 7:30p (CT)
JACKSONVILLE AT TENNESSEE 3:05p (CT) CAROLINA AT ARIZONA 2:15p (MT) N.Y. GIANTS AT PHILADELPHIA 4:15p (ET) MONDAY, NOVEMBER 2 ATLANTA AT NEW ORLEANS 7:30p (CT)	SAN DIEGO AT DENVER
JACKSONVILLE AT TENNESSEE	SAN DIEGO AT DENVER
JACKSONVILLE AT TENNESSEE 3:05p (CT) CAROLINA AT ARIZONA 2:15p (MT) N.Y. GIANTS AT PHILADELPHIA 4:15p (ET) MONDAY, NOVEMBER 2 ATLANTA AT NEW ORLEANS 7:30p (CT) SUNDAY, NOVEMBER 8 (NINTH WEEKEND) (BYES: BUFFALO, CLEVELAND, MINNESOTA, N.Y. JETS, OAKLAND, ST. LOUIS)	SAN DIEGO AT DENVER
JACKSONVILLE AT TENNESSEE 3:05p (CT) CAROLINA AT ARIZONA 2:15p (MT) N.Y. GIANTS AT PHILADELPHIA 4:15p (ET) MONDAY, NOVEMBER 2 ATLANTA AT NEW ORLEANS 7:30p (CT) SUNDAY, NOVEMBER 8 (NINTH WEEKEND) (BYES: BUFFALO, CLEVELAND, MINNESOTA, N.Y. JETS, OAKLAND, ST. LOUIS) WASHINGTON AT ATLANTA 1:00p (ET)	SAN DIEGO AT DENVER
JACKSONVILLE AT TENNESSEE	SAN DIEGO AT DENVER. 2:15p (MT) N.Y. JETS AT NEW ENGLAND 4:15p (ET) CINCINNATI AT OAKLAND 1:15p (PT) PHILADELPHIA AT CHICAGO * 7:20p (CT) MONDAY, NOVEMBER 23 TENNESSEE AT HOUSTON 7:30p (CT) THURSDAY, NOVEMBER 26 (TWELFTH WEEKEND)* GREEN BAY AT DETROIT 12:30p (ET) OAKLAND AT DALLAS 3:15p (CT) N.Y. GIANTS AT DENVER 6:20p (MT)
JACKSONVILLE AT TENNESSEE	SAN DIEGO AT DENVER. 2:15p (MT) N.Y. JETS AT NEW ENGLAND 4:15p (ET) CINCINNATI AT OAKLAND 1:15p (PT) PHILADELPHIA AT CHICAGO * 7:20p (CT) MONDAY, NOVEMBER 23 TENNESSEE AT HOUSTON 7:30p (CT) THURSDAY, NOVEMBER 26 (TWELFTH WEEKEND)* GREEN BAY AT DETROIT 12:30p (ET) OAKLAND AT DALLAS 3:15p (CT) N.Y. GIANTS AT DENVER 6:20p (MT) SUNDAY, NOVEMBER 29
JACKSONVILLE AT TENNESSEE 3:05p (CT) CAROLINA AT ARIZONA 2:15p (MT) N.Y. GIANTS AT PHILADELPHIA 4:15p (ET) MONDAY, NOVEMBER 2 ATLANTA AT NEW ORLEANS 7:30p (CT) SUNDAY, NOVEMBER 8 (NINTH WEEKEND) (BYES: BUFFALO, CLEVELAND, MINNESOTA, N.Y. JETS, OAKLAND, ST. LOUIS) WASHINGTON AT ATLANTA 1:00p (ET) ARIZONA AT CHICAGO 12:00p (CT) BALTIMORE AT CINCINNATI 1:00p (ET) HOUSTON AT INDIANAPOLIS 1:00p (ET)	SAN DIEGO AT DENVER. 2:15p (MT) N.Y. JETS AT NEW ENGLAND 4:15p (ET) CINCINNATI AT OAKLAND 1:15p (PT) PHILADELPHIA AT CHICAGO * 7:20p (CT) MONDAY, NOVEMBER 23 TENNESSEE AT HOUSTON 7:30p (CT) THURSDAY, NOVEMBER 26 (TWELFTH WEEKEND)* GREEN BAY AT DETROIT 12:30p (ET) OAKLAND AT DALLAS 3:15p (CT) N.Y. GIANTS AT DENVER 6:20p (MT) SUNDAY, NOVEMBER 29 TAMPA BAY AT ATLANTA 1:00p (ET)
JACKSONVILLE AT TENNESSEE	SAN DIEGO AT DENVER. 2:15p (MT) N.Y. JETS AT NEW ENGLAND 4:15p (ET) CINCINNATI AT OAKLAND 1:15p (PT) PHILADELPHIA AT CHICAGO * 7:20p (CT) MONDAY, NOVEMBER 23 TENNESSEE AT HOUSTON 7:30p (CT) THURSDAY, NOVEMBER 26 (TWELFTH WEEKEND)* GREEN BAY AT DETROIT 12:30p (ET) OAKLAND AT DALLAS 3:15p (CT) N.Y. GIANTS AT DENVER 6:20p (MT) SUNDAY, NOVEMBER 29 TAMPA BAY AT ATLANTA 1:00p (ET) MIAMI AT BUFFALO 1:00p (ET)
JACKSONVILLE AT TENNESSEE	SAN DIEGO AT DENVER. 2:15p (MT) N.Y. JETS AT NEW ENGLAND 4:15p (ET) CINCINNATI AT OAKLAND 1:15p (PT) PHILADELPHIA AT CHICAGO * 7:20p (CT) MONDAY, NOVEMBER 23 TENNESSEE AT HOUSTON 7:30p (CT) THURSDAY, NOVEMBER 26 (TWELFTH WEEKEND)* GREEN BAY AT DETROIT 12:30p (ET) OAKLAND AT DALLAS 3:15p (CT) N.Y. GIANTS AT DENVER 6:20p (MT) SUNDAY, NOVEMBER 29 TAMPA BAY AT ATLANTA 1:00p (ET) MIAMI AT BUFFALO. 1:00p (ET) CLEVELAND AT CINCINNATI 1:00p (ET)
JACKSONVILLE AT TENNESSEE	SAN DIEGO AT DENVER. 2:15p (MT) N.Y. JETS AT NEW ENGLAND 4:15p (ET) CINCINNATI AT OAKLAND 1:15p (PT) PHILADELPHIA AT CHICAGO * 7:20p (CT) MONDAY, NOVEMBER 23 TENNESSEE AT HOUSTON 7:30p (CT) THURSDAY, NOVEMBER 26 (TWELFTH WEEKEND)* GREEN BAY AT DETROIT 12:30p (ET) OAKLAND AT DALLAS 3:15p (CT) N.Y. GIANTS AT DENVER 6:20p (MT) SUNDAY, NOVEMBER 29 TAMPA BAY AT ATLANTA 1:00p (ET) MIAMI AT BUFFALO. 1:00p (ET) INIDIANAPOLIS AT HOUSTON 12:00p (CT)
JACKSONVILLE AT TENNESSEE	SAN DIEGO AT DENVER. 2:15p (MT) N.Y. JETS AT NEW ENGLAND 4:15p (ET) CINCINNATI AT OAKLAND 1:15p (PT) PHILADELPHIA AT CHICAGO * 7:20p (CT) MONDAY, NOVEMBER 23 TENNESSEE AT HOUSTON 7:30p (CT) THURSDAY, NOVEMBER 26 (TWELFTH WEEKEND)* GREEN BAY AT DETROIT 12:30p (ET) OAKLAND AT DALLAS 3:15p (CT) N.Y. GIANTS AT DENVER 6:20p (MT) SUNDAY, NOVEMBER 29 TAMPA BAY AT ATLANTA 1:00p (ET) MIAMI AT BUFFALO. 1:00p (ET) CLEVELAND AT CINCINNATI 1:00p (ET) INDIANAPOLIS AT HOUSTON 12:00p (CT) CHICAGO AT MINNESOTA 12:00p (CT)
JACKSONVILLE AT TENNESSEE	SAN DIEGO AT DENVER. 2:15p (MT) N.Y. JETS AT NEW ENGLAND 4:15p (ET) CINCINNATI AT OAKLAND 1:15p (PT) PHILADELPHIA AT CHICAGO * 7:20p (CT) MONDAY, NOVEMBER 23 TENNESSEE AT HOUSTON 7:30p (CT) THURSDAY, NOVEMBER 26 (TWELFTH WEEKEND)* GREEN BAY AT DETROIT 12:30p (ET) OAKLAND AT DALLAS 3:15p (CT) N.Y. GIANTS AT DENVER 6:20p (MT) SUNDAY, NOVEMBER 29 TAMPA BAY AT ATLANTA 1:00p (ET) MIAMI AT BUFFALO 1:00p (ET) CLEVELAND AT CINCINNATI 1:00p (ET) INDIANAPOLIS AT HOUSTON 12:00p (CT) CHICAGO AT MINNESOTA 12:00p (CT) CAROLINA AT N.Y. JETS 1:00p (ET)
JACKSONVILLE AT TENNESSEE	SAN DIEGO AT DENVER. 2:15p (MT) N.Y. JETS AT NEW ENGLAND 4:15p (ET) CINCINNATI AT OAKLAND 1:15p (PT) PHILADELPHIA AT CHICAGO * 7:20p (CT) MONDAY, NOVEMBER 23 TENNESSEE AT HOUSTON 7:30p (CT) THURSDAY, NOVEMBER 26 (TWELFTH WEEKEND)* GREEN BAY AT DETROIT 12:30p (ET) OAKLAND AT DALLAS 3:15p (CT) N.Y. GIANTS AT DENVER 6:20p (MT) SUNDAY, NOVEMBER 29 TAMPA BAY AT ATLANTA 1:00p (ET) MIAMI AT BUFFALO 1:00p (ET) CLEVELAND AT CINCINNATI 1:00p (ET) INDIANAPOLIS AT HOUSTON 12:00p (CT) CHICAGO AT MINNESOTA 12:00p (CT) CAROLINA AT N.Y. JETS 1:00p (ET) WASHINGTON AT PHILADELPHIA 1:00p (ET)
JACKSONVILLE AT TENNESSEE 3:05p (CT) CAROLINA AT ARIZONA 2:15p (MT) N.Y. GIANTS AT PHILADELPHIA 4:15p (ET) MONDAY, NOVEMBER 2 ATLANTA AT NEW ORLEANS 7:30p (CT) SUNDAY, NOVEMBER 8 (NINTH WEEKEND) (BYES: BUFFALO, CLEVELAND, MINNESOTA, N.Y. JETS, OAKLAND, ST. LOUIS) WASHINGTON AT ATLANTA 1:00p (ET) ARIZONA AT CHICAGO. 12:00p (CT) BALTIMORE AT CINCINNATI 1:00p (ET) HOUSTON AT INDIANAPOLIS 1:00p (ET) KANSAS CITY AT JACKSONVILLE 1:00p (ET) MIAMI AT NEW ENGLAND 1:00p (ET) GREEN BAY AT TAMPA BAY 1:00p (ET) CAROLINA AT NEW ORLEANS 3:05p (CT) DETROIT AT SEATTLE 1:05p (PT) SAN DIEGO AT N.Y. GIANTS 4:15p (PT) TENNESSEE AT SAN FRANCISCO 1:15p (PT)	SAN DIEGO AT DENVER. 2:15p (MT) N.Y. JETS AT NEW ENGLAND 4:15p (ET) CINCINNATI AT OAKLAND 1:15p (PT) PHILADELPHIA AT CHICAGO * 7:20p (CT) MONDAY, NOVEMBER 23 TENNESSEE AT HOUSTON 7:30p (CT) THURSDAY, NOVEMBER 26 (TWELFTH WEEKEND)* GREEN BAY AT DETROIT 12:30p (ET) OAKLAND AT DALLAS 3:15p (CT) N.Y. GIANTS AT DENVER 6:20p (MT) SUNDAY, NOVEMBER 29 TAMPA BAY AT ATLANTA 1:00p (ET) MIAMI AT BUFFALO 1:00p (ET) CLEVELAND AT CINCINNATI 1:00p (ET) INDIANAPOLIS AT HOUSTON 12:00p (CT) CHICAGO AT MINNESOTA 12:00p (CT) CAROLINA AT N.Y. JETS 1:00p (ET) WASHINGTON AT PHILADELPHIA 1:00p (ET) SEATTLE AT ST. LOUIS 12:00p (CT)
JACKSONVILLE AT TENNESSEE 3:05p (CT) CAROLINA AT ARIZONA 2:15p (MT) N.Y. GIANTS AT PHILADELPHIA 4:15p (ET) MONDAY, NOVEMBER 2 ATLANTA AT NEW ORLEANS 7:30p (CT) SUNDAY, NOVEMBER 8 (NINTH WEEKEND) (BYES: BUFFALO, CLEVELAND, MINNESOTA, N.Y. JETS, OAKLAND, ST. LOUIS) WASHINGTON AT ATLANTA 1:00p (ET) ARIZONA AT CHICAGO. 12:00p (CT) BALTIMORE AT CINCINNATI 1:00p (ET) HOUSTON AT INDIANAPOLIS 1:00p (ET) KANSAS CITY AT JACKSONVILLE 1:00p (ET) MIAMI AT NEW ENGLAND 1:00p (ET) GREEN BAY AT TAMPA BAY 1:00p (ET) CAROLINA AT NEW ORLEANS 3:05p (CT) DETROIT AT SEATTLE 1:05p (PT) SAN DIEGO AT N.Y. GIANTS 4:15p (ET) TENNESSEE AT SAN FRANCISCO 1:15p (PT) DALLAS AT PHILADELPHIA 8:20p (ET)	SAN DIEGO AT DENVER. 2:15p (MT) N.Y. JETS AT NEW ENGLAND 4:15p (ET) CINCINNATI AT OAKLAND 1:15p (PT) PHILADELPHIA AT CHICAGO * 7:20p (CT) MONDAY, NOVEMBER 23 TENNESSEE AT HOUSTON 7:30p (CT) THURSDAY, NOVEMBER 26 (TWELFTH WEEKEND)* GREEN BAY AT DETROIT 12:30p (ET) OAKLAND AT DALLAS 3:15p (CT) N.Y. GIANTS AT DENVER 6:20p (MT) SUNDAY, NOVEMBER 29 TAMPA BAY AT ATLANTA 1:00p (ET) MIAMI AT BUFFALO. 1:00p (ET) INDIANAPOLIS AT HOUSTON 12:00p (CT) CHICAGO AT MINNESOTA 12:00p (CT) CAROLINA AT N.Y. JETS 1:00p (ET) WASHINGTON AT PHILADELPHIA 1:00p (ET) SEATTLE AT ST. LOUIS 12:00p (CT) ARIZONA AT TENNESSEE 12:00p (CT)
JACKSONVILLE AT TENNESSEE 3:05p (CT) CAROLINA AT ARIZONA 2:15p (MT) N.Y. GIANTS AT PHILADELPHIA 4:15p (ET) MONDAY, NOVEMBER 2 ATLANTA AT NEW ORLEANS 7:30p (CT) SUNDAY, NOVEMBER 8 (NINTH WEEKEND) (BYES: BUFFALO, CLEVELAND, MINNESOTA, N.Y. JETS, OAKLAND, ST. LOUIS) WASHINGTON AT ATLANTA 1:00p (ET) ARIZONA AT CHICAGO. 12:00p (CT) BALTIMORE AT CINCINNATI 1:00p (ET) HOUSTON AT INDIANAPOLIS 1:00p (ET) KANSAS CITY AT JACKSONVILLE 1:00p (ET) MIAMI AT NEW ENGLAND 1:00p (ET) GREEN BAY AT TAMPA BAY 1:00p (ET) CAROLINA AT NEW ORLEANS 3:05p (CT) DETROIT AT SEATTLE 1:05p (PT) SAN DIEGO AT N.Y. GIANTS 4:15p (ET) TENNESSEE AT SAN FRANCISCO 1:15p (PT) DALLAS AT PHILADELPHIA 8:20p (ET)	SAN DIEGO AT DENVER. 2:15p (MT) N.Y. JETS AT NEW ENGLAND 4:15p (ET) CINCINNATI AT OAKLAND 1:15p (PT) PHILADELPHIA AT CHICAGO * 7:20p (CT) MONDAY, NOVEMBER 23 TENNESSEE AT HOUSTON 7:30p (CT) THURSDAY, NOVEMBER 26 (TWELFTH WEEKEND)* GREEN BAY AT DETROIT 12:30p (ET) OAKLAND AT DALLAS 3:15p (CT) N.Y. GIANTS AT DENVER 6:20p (MT) SUNDAY, NOVEMBER 29 TAMPA BAY AT ATLANTA 1:00p (ET) MIAMI AT BUFFALO. 1:00p (ET) INDIANAPOLIS AT HOUSTON 12:00p (CT) CHICAGO AT MINNESOTA 12:00p (CT) CAROLINA AT N.Y. JETS 1:00p (ET) WASHINGTON AT PHILADELPHIA 1:00p (ET) WASHINGTON AT PHILADELPHIA 1:00p (ET) WASHINGTON AT TENNESSEE 12:00p (CT) KANSAS CITY AT SAN DIEGO 1:05p (PT)
JACKSONVILLE AT TENNESSEE 3:05p (CT) CAROLINA AT ARIZONA 2:15p (MT) N.Y. GIANTS AT PHILADELPHIA 4:15p (ET) MONDAY, NOVEMBER 2 ATLANTA AT NEW ORLEANS 7:30p (CT) SUNDAY, NOVEMBER 8 (NINTH WEEKEND) (BYES: BUFFALO, CLEVELAND, MINNESOTA, N.Y. JETS, OAKLAND, ST. LOUIS) WASHINGTON AT ATLANTA 1:00p (ET) ARIZONA AT CHICAGO. 12:00p (CT) BALTIMORE AT CINCINNATI 1:00p (ET) HOUSTON AT INDIANAPOLIS 1:00p (ET) KANSAS CITY AT JACKSONVILLE 1:00p (ET) MIAMI AT NEW ENGLAND 1:00p (ET) GREEN BAY AT TAMPA BAY 1:00p (ET) CAROLINA AT NEW ORLEANS 3:05p (CT) DETROIT AT SEATTLE 1:05p (PT) SAN DIEGO AT N.Y. GIANTS 4:15p (ET) TENNESSEE AT SAN FRANCISCO 1:15p (PT) DALLAS AT PHILADELPHIA 8:20p (ET)	SAN DIEGO AT DENVER. 2:15p (MT) N.Y. JETS AT NEW ENGLAND 4:15p (ET) CINCINNATI AT OAKLAND 1:15p (PT) PHILADELPHIA AT CHICAGO * 7:20p (CT) MONDAY, NOVEMBER 23 TENNESSEE AT HOUSTON 7:30p (CT) THURSDAY, NOVEMBER 26 (TWELFTH WEEKEND)* GREEN BAY AT DETROIT 12:30p (ET) OAKLAND AT DALLAS 3:15p (CT) N.Y. GIANTS AT DENVER 6:20p (MT) SUNDAY, NOVEMBER 29 TAMPA BAY AT ATLANTA 1:00p (ET) MIAMI AT BUFFALO 1:00p (ET) CLEVELAND AT CINCINNATI 1:00p (ET) CLEVELAND AT CINCINNATI 1:00p (CT) CHICAGO AT MINNESOTA 12:00p (CT) CAROLINA AT N.Y. JETS 1:00p (ET) WASHINGTON AT PHILADELPHIA 1:00p (ET) SEATTLE AT ST. LOUIS 12:00p (CT) KANSAS CITY AT SAN DIEGO 1:05p (PT) JACKSONVILLE AT SAN FRANCISCO 1:05p (PT)
JACKSONVILLE AT TENNESSEE 3:05p (CT) CAROLINA AT ARIZONA 2:15p (MT) N.Y. GIANTS AT PHILADELPHIA 4:15p (ET) MONDAY, NOVEMBER 2 ATLANTA AT NEW ORLEANS 7:30p (CT) SUNDAY, NOVEMBER 8 (NINTH WEEKEND) (BYES: BUFFALO, CLEVELAND, MINNESOTA, N.Y. JETS, OAKLAND, ST. LOUIS) WASHINGTON AT ATLANTA 1:00p (ET) ARIZONA AT CHICAGO. 12:00p (CT) BALTIMORE AT CINCINNATI 1:00p (ET) HOUSTON AT INDIANAPOLIS 1:00p (ET) KANSAS CITY AT JACKSONVILLE 1:00p (ET) MIAMI AT NEW ENGLAND 1:00p (ET) GREEN BAY AT TAMPA BAY 1:00p (ET) CAROLINA AT NEW ORLEANS 3:05p (CT) DETROIT AT SEATTLE 1:05p (PT) SAN DIEGO AT N.Y. GIANTS 4:15p (ET) TENNESSEE AT SAN FRANCISCO 1:15p (PT) DALLAS AT PHILADELPHIA 8:20p (ET)	SAN DIEGO AT DENVER. 2:15p (MT) N.Y. JETS AT NEW ENGLAND 4:15p (ET) CINCINNATI AT OAKLAND 1:15p (PT) PHILADELPHIA AT CHICAGO * 7:20p (CT) MONDAY, NOVEMBER 23 TENNESSEE AT HOUSTON 7:30p (CT) THURSDAY, NOVEMBER 26 (TWELFTH WEEKEND)* GREEN BAY AT DETROIT 12:30p (ET) OAKLAND AT DALLAS 3:15p (CT) N.Y. GIANTS AT DENVER 6:20p (MT) SUNDAY, NOVEMBER 29 TAMPA BAY AT ATLANTA 1:00p (ET) MIAMI AT BUFFALO. 1:00p (ET) MIAMI AT BUFFALO. 1:00p (ET) CLEVELAND AT CINCINNATI 1:00p (ET) INDIANAPOLIS AT HOUSTON 12:00p (CT) CHICAGO AT MINNESOTA 12:00p (CT) CAROLINA AT N.Y. JETS 1:00p (ET) WASHINGTON AT PHILADELPHIA 1:00p (ET) WASHINGTON AT PHILADELPHIA 1:00p (CT) ARIZONA AT TENNESSEE 12:00p (CT) KANSAS CITY AT SAN DIEGO 1:05p (PT) JACKSONVILLE AT SAN FRANCISCO 1:05p (PT) PITTSBURGH AT BALTIMORE* 8:20p (ET)
JACKSONVILLE AT TENNESSEE 3:05p (CT) CAROLINA AT ARIZONA 2:15p (MT) N.Y. GIANTS AT PHILADELPHIA 4:15p (ET) MONDAY, NOVEMBER 2 ATLANTA AT NEW ORLEANS 7:30p (CT) SUNDAY, NOVEMBER 8 (NINTH WEEKEND) (BYES: BUFFALO, CLEVELAND, MINNESOTA, N.Y. JETS, OAKLAND, ST. LOUIS) WASHINGTON AT ATLANTA 1:00p (ET) ARIZONA AT CHICAGO. 12:00p (CT) BALTIMORE AT CINCINNATI 1:00p (ET) HOUSTON AT INDIANAPOLIS 1:00p (ET) KANSAS CITY AT JACKSONVILLE 1:00p (ET) MIAMI AT NEW ENGLAND 1:00p (ET) GREEN BAY AT TAMPA BAY 1:00p (ET) CAROLINA AT NEW ORLEANS 3:05p (CT) CAROLINA AT NEW ORLEANS 3:05p (CT) DETROIT AT SEATTLE 1:05p (PT) SAN DIEGO AT N.Y. GIANTS 4:15p (PT) TENNESSEE AT SAN FRANCISCO 1:15p (PT) DALLAS AT PHILADELPHIA 8:20p (ET) MONDAY, NOVEMBER 9 PITTSBURGH AT DENVER 6:30p (MT)	SAN DIEGO AT DENVER. 2:15p (MT) N.Y. JETS AT NEW ENGLAND 4:15p (ET) CINCINNATI AT OAKLAND 1:15p (PT) PHILADELPHIA AT CHICAGO * 7:20p (CT) MONDAY, NOVEMBER 23 TENNESSEE AT HOUSTON 7:30p (CT) THURSDAY, NOVEMBER 26 (TWELFTH WEEKEND)* GREEN BAY AT DETROIT 12:30p (ET) OAKLAND AT DALLAS 3:15p (CT) N.Y. GIANTS AT DENVER 6:20p (MT) SUNDAY, NOVEMBER 29 TAMPA BAY AT ATLANTA 1:00p (ET) MIAMI AT BUFFALO. 1:00p (ET) CLEVELAND AT CINCINNATI 1:00p (ET) CLEVELAND AT CINCINNATI 1:00p (CT) CHICAGO AT MINNESOTA 12:00p (CT) CAROLINA AT N.Y. JETS 1:00p (ET) WASHINGTON AT PHILADELPHIA 1:00p (ET) SEATTLE AT ST. LOUIS 12:00p (CT) ARIZONA AT TENNESSEE 12:00p (CT) JACKSONVILLE AT SAN DIEGO 1:05p (PT) JICKSONVILLE AT SAN FRANCISCO 1:05p (PT) PITTSBURGH AT BALTIMORE* 8:20p (ET)
JACKSONVILLE AT TENNESSEE 3:05p (CT) CAROLINA AT ARIZONA 2:15p (MT) N.Y. GIANTS AT PHILADELPHIA 4:15p (ET) MONDAY, NOVEMBER 2 ATLANTA AT NEW ORLEANS 7:30p (CT) SUNDAY, NOVEMBER 8 (NINTH WEEKEND) (BYES: BUFFALO, CLEVELAND, MINNESOTA, N.Y. JETS, OAKLAND, ST. LOUIS) WASHINGTON AT ATLANTA 1:00p (ET) ARIZONA AT CHICAGO 12:00p (CT) BALTIMORE AT CINCINNATI 1:00p (ET) HOUSTON AT INDIANAPOLIS 1:00p (ET) KANSAS CITY AT JACKSONVILLE 1:00p (ET) MIAMI AT NEW ENGLAND 1:00p (ET) GREEN BAY AT TAMPA BAY 1:00p (ET) CAROLINA AT NEW ORLEANS 3:05p (CT) DETROIT AT SEATTLE 1:05p (PT) SAN DIEGO AT N.Y. GIANTS 4:15p (ET) TENNESSEE AT SAN FRANCISCO 1:15p (PT) DALLAS AT PHILADELPHIA 8:20p (ET) MONDAY, NOVEMBER 9 PITTSBURGH AT DENVER 6:30p (MT)	SAN DIEGO AT DENVER. 2:15p (MT) N.Y. JETS AT NEW ENGLAND 4:15p (ET) CINCINNATI AT OAKLAND 1:15p (PT) PHILADELPHIA AT CHICAGO * 7:20p (CT) MONDAY, NOVEMBER 23 TENNESSEE AT HOUSTON 7:30p (CT) THURSDAY, NOVEMBER 26 (TWELFTH WEEKEND)* GREEN BAY AT DETROIT 12:30p (ET) OAKLAND AT DALLAS 3:15p (CT) N.Y. GIANTS AT DENVER 6:20p (MT) SUNDAY, NOVEMBER 29 TAMPA BAY AT ATLANTA 1:00p (ET) MIAMI AT BUFFALO. 1:00p (ET) MIAMI AT BUFFALO. 1:00p (ET) CLEVELAND AT CINCINNATI 1:00p (ET) INDIANAPOLIS AT HOUSTON 12:00p (CT) CHICAGO AT MINNESOTA 12:00p (CT) CAROLINA AT N.Y. JETS 1:00p (ET) WASHINGTON AT PHILADELPHIA 1:00p (ET) WASHINGTON AT PHILADELPHIA 1:00p (CT) ARIZONA AT TENNESSEE 12:00p (CT) KANSAS CITY AT SAN DIEGO 1:05p (PT) JACKSONVILLE AT SAN FRANCISCO 1:05p (PT) PITTSBURGH AT BALTIMORE* 8:20p (ET)
JACKSONVILLE AT TENNESSEE 3:05p (CT) CAROLINA AT ARIZONA 2:15p (MT) N.Y. GIANTS AT PHILADELPHIA 4:15p (ET) MONDAY, NOVEMBER 2 ATLANTA AT NEW ORLEANS 7:30p (CT) SUNDAY, NOVEMBER 8 (NINTH WEEKEND) (BYES: BUFFALO, CLEVELAND, MINNESOTA, N.Y. JETS, OAKLAND, ST. LOUIS) WASHINGTON AT ATLANTA 1:00p (ET) ARIZONA AT CHICAGO 12:00p (CT) BALTIMORE AT CINCINNATI 1:00p (ET) HOUSTON AT INDIANAPOLIS 1:00p (ET) KANSAS CITY AT JACKSONVILLE 1:00p (ET) MIAMI AT NEW ENGLAND 1:00p (ET) GREEN BAY AT TAMPA BAY 1:00p (ET) CAROLINA AT NEW ORLEANS 3:05p (CT) DETROIT AT SEATTLE 1:05p (PT) SAN DIEGO AT N.Y. GIANTS 4:15p (ET) TENNESSEE AT SAN FRANCISCO 1:15p (PT) DALLAS AT PHILADELPHIA 8:20p (ET) MONDAY, NOVEMBER 9 PITTSBURGH AT DENVER 6:30p (MT) THURSDAY, NOVEMBER 12 (TENTH WEEKEND)	SAN DIEGO AT DENVER. 2:15p (MT) N.Y. JETS AT NEW ENGLAND 4:15p (ET) CINCINNATI AT OAKLAND 1:15p (PT) PHILADELPHIA AT CHICAGO * 7:20p (CT) MONDAY, NOVEMBER 23 TENNESSEE AT HOUSTON 7:30p (CT) THURSDAY, NOVEMBER 26 (TWELFTH WEEKEND)* GREEN BAY AT DETROIT 12:30p (ET) OAKLAND AT DALLAS 3:15p (CT) N.Y. GIANTS AT DENVER 6:20p (MT) SUNDAY, NOVEMBER 29 TAMPA BAY AT ATLANTA 1:00p (ET) MIAMI AT BUFFALO. 1:00p (ET) CLEVELAND AT CINCINNATI 1:00p (ET) CLEVELAND AT CINCINNATI 1:00p (CT) CHICAGO AT MINNESOTA 12:00p (CT) CAROLINA AT N.Y. JETS 1:00p (ET) WASHINGTON AT PHILADELPHIA 1:00p (ET) SEATTLE AT ST. LOUIS 12:00p (CT) ARIZONA AT TENNESSEE 12:00p (CT) JACKSONVILLE AT SAN DIEGO 1:05p (PT) JICKSONVILLE AT SAN FRANCISCO 1:05p (PT) PITTSBURGH AT BALTIMORE* 8:20p (ET)

THURSDAY, DECEMBER 3	FRIDAY, DECEMBER 25
(THIRTEENTH WEEKEND)*	(SIXTEENTH WEEKEND)*
N.Y. JETS AT BUFFALO (TORONTO) 8:20p (ET)	SAN DIEGO AT TENNESSEE 6:30p (CT)
SUNDAY, DECEMBER 6	SUNDAY, DECEMBER 27
PHILADELPHIA AT ATLANTA	BUFFALO AT ATLANTA
ST. LOUIS AT CHICAGO	OAKLAND AT CLEVELAND1:00p (ET)
DETROIT AT CINCINNATI	SEATTLE AT GREEN BAY
TENNESSEE AT INDIANAPOLIS 1:00p (ET)	HOUSTON AT MIAMI1:00p (ET)
HOUSTON AT JACKSONVILLE 1:00p (ET)	CAROLINA AT N.Y. GIANTS 1:00p (ET)
DENVER AT KANSAS CITY	JACKSONVILLE AT NEW ENGLAND 1:00p (ET)
OAKLAND AT PITTSBURGH1:00p (ET)	TAMPA BAY AT NEW ORLEANS 12:00p (CT)
NEW ORLEANS AT WASHINGTON 1:00p (ET) SAN DIEGO AT CLEVELAND	DENVER AT PHILADELPHIA
MINNESOTA AT ARIZONA	ST. LOUIS AT ARIZONA
DALLAS AT N.Y. GIANTS	DETROIT AT SAN FRANCISCO 1:05p (PT)
SAN FRANCISCO AT SEATTLE 1:15p (PT)	N.Y. JETS AT INDIANAPOLIS 4:15p (ET)
NEW ENGLAND AT MIAMI * 8:20p (ET)	DALLAS AT WASHINGTON * 8:20p (ET)
MONDAY, DECEMBER 7	MONDAY, DECEMBER 28
BALTIMORE AT GREEN BAY	MINNESOTA AT CHICAGO 7:30p (CT)
THURSDAY, DECEMBER 10	SUNDAY, JANUARY 3
(FOURTEENTH WEEKEND)*	(SEVENTEENTH WEEKEND)**
PITTSBURGH AT CLEVELAND 8:20P (ET)	INDIANAPOLIS AT BUFFALO 1:00p (ET)
SUNDAY, DECEMBER 13	NEW ORLEANS AT CAROLINA 1:00p (ET)
NEW ORLEANS AT ATLANTA 1:00p (ET)	JACKSONVILLE AT CLEVELAND 1:00p (ET)
DETROIT AT BALTIMORE 1:00p (ET)	PHILADELPHIA AT DALLAS
GREEN BAY AT CHICAGO 12:00p (CT)	CHICAGO AT DETROIT
SEATTLE AT HOUSTON	PITTSBURGH AT MIAMI 1:00p (ET)
DENVER AT INDIANAPOLIS	N.Y. GIANTS AT MINNESOTA
BUFFALO AT KANSAS CITY	CINCINNATI AT N.Y. JETS1:00p (ET)
CINCINNATI AT MINNESOTA	SAN FRANCISCO AT ST. LOUIS 12:00p (CT)
CAROLINA AT NEW ENGLAND 1:00p (ET)	ATLANTA AT TAMPA BAY 1:00p (ET)
N.Y. JETS AT TAMPA BAY 1:00p (ET)	GREEN BAY AT ARIZONA
ST. LOUIS AT TENNESSEE	BALTIMORE AT OAKLAND1:15p (PT)
WASHINGTON AT OAKLAND1:05p (PT)	WASHINGTON AT SAN DIEGO 1:15p (PT)
SAN DIEGO AT DALLAS	TENNESSEE AT SEATTLE 1:15p (PT)
, , ,	
MONDAY, DECEMBER 14	NOTE:
ARIZONA AT SAN FRANCISCO 5:30p (PT)	*— Sunday night games in Weeks 11-16 subject to change.
THURSDAY, DECEMBER 17	** — Sunday night game in Week 17 TBD
(FIFTEENTH WEEKEND)*	POSTSEASON
INDIANAPOLIS AT JACKSONVILLE 8:20p (ET)	
SATURDAY, DECEMBER 19	Saturday, January 9 AFC and NFC Wild Card Playoffs
DALLAS AT NEW ORLEANS	(NBC)
SUNDAY, DECEMBER 20	Overden January 10 AFO and NEO Wild Cond Discotts
CHICAGO AT BALTIMORE	Sunday, January 10 AFC and NFC Wild Card Playoffs (CBS and FOX)
NEW ENGLAND AT BUFFALO	(OBS and FOX)
CLEVELAND AT KANSAS CITY	Saturday, January 16 AFC and NFC Divisional Playoffs
ATLANTA AT N.Y. JETS	(CBS and FOX)
SAN FRANCISCO AT PHILADELPHIA 1:00p (ET)	
GREEN BAY AT PITTSBURGH 1:00p (ET)	Sunday, January 17 AFC and NFC Divisional Playoffs
HOUSTON AT ST. LOUIS 12:00p (CT)	(CBS and FOX)
MIAMI AT TENNESSEE	Sunday, January 24 AFC and NFC Championship Games
OAKLAND AT DENVER	(CBS and FOX)
TAMPA BAY AT SEATTLE	(0=0 and 1 01)
MINNESOTA AT CAROLINA * 8:20p (ET)	Sunday, January 31 AFC-NFC Pro Bowl in South Florida
MONDAY, DECEMBER 21	(ESPN)
N.Y. GIANTS AT WASHINGTON 8:30p (ET)	Consider February 7 Corres Bend VIII (in Cont. 5)
	Sunday, February 7 Super Bowl XLIV in South Florida
	(CBS)

THE GREATNESS OF THE RAIDERS WILL CONTINUE IN ITS FUTURE









COMMITMENT TO EXCELLENCE