

L

E

new

england

patriots





T H E R A B B I T

1972 media guide

New England Patriots 1972 Schedule

PRE-SEASON GAMES

August 5	vs. Oakland Raiders at Oakland Coliseum, 11 p.m.
August 12	vs. Philadelphia Eagles at Franklin Field, 8 p.m.
August 20	vs. Chicago Bears at Schaefer Stadium, 1 p.m.
August 27	vs. New York Giants at Schaefer Stadium, 1 p.m.
September 2	vs. Denver Broncos at Mile High Stadium, 10 p.m.
September 10	vs. Detroit Lions at Schaefer Stadium, 8 p.m.

REGUL	AR SEASON GAMES
September 17	vs. Cincinnati Bengals at Schaefer Stadium, 1 p.m.
September 24	vs. Atlanta Falcons at Schaefer Stadium, 1 p.m.
October 1	vs. Washington Redskins at Schaefer Stadium, 1 p.m.
October 8	vs. Buffalo Bills at War Memorial Stadium, 1 p.m.
October 15	vs. New York Jets at Schaefer Stadium, 1 p.m.
October 22	vs. Pittsburgh Steelers at Three Rivers Stadium, 1 p.m.
October 29	vs. New York Jets at Shea Stadium, 1 p.m.
November 6	vs. Baltimore Colts at Schaefer Stadium, 9 p.m. (National television game)
November 12	vs. Miami Dolphins at Orange Bowl, 1 p.m.
November 19	vs. Buffalo Bills at Schaefer Stadium, 1 p.m.
November 26	vs. Baltimore Colts at Memorial Stadium, 2 p.m.
December 3	vs. Miami Dolphins at Schaefer Stadium, 1 p.m.
December 10	vs. New Orleans Saints at Tulane Stadium, 1 p.m.
December 17	vs. Denver Broncos at Mile High Stadium, 2 p.m.
NOTE. All times Es	estarn Standard Time

NOTE: All times Eastern Standard Time.

TABLE OF CONTENTS

Ite	em		Pa	ge
1972	Season:			_
	NFL regular season schedule			
	Patriots scheduleInside			
1071				112
19/1	Season: Final individual statistics	92		02
	Final team statistics	02	10	82
	One game superlatives	83	to	84
	Review, game-by-game			
All-Pr	o honors			44
Atten	dance, year-by-year			77
	aphies:			
•	Assistant coaches			
	Bell, Upton			
	Draft choices, 1972			
	Free agents, 1972			
	Loudd, Rommie			
	Kilroy, Frank			
	Mazur, John			
	Owners - Directors Personnel, administrative			
	Sullivan, William H., Jr.			
	Veterans			
Broad	casters			
	directory			
Coach				
	All-time list			
	Head, won-lost records			
	chart			
	choices, 1960 to dateschedule, 1973-78			
	ly Award			
Histori	cal highlights	56	to	59
	on the road			
	e standings, 1960 to date			
Media	information		<u> </u>	19
	irectory	_118 t	o 1	20
Oppor				
	Atlanta Baltimore			
	Buffalo			
	Cincinnati			
	Denver			
	Miami			69
	New Orleans			
	New York Jets			
	Pittsburgh			
	Washington			64
Record	s: Club, all-time	02 +	, ,	ΩĐ
	Department leaders, year-by-year			
	Scoring, individual (all-time)			
	100-yard rushing games			
	300-yard passing games			
Results				
	All-time vs. all opponents			
	Pre-season, year-by-year			
D 4	Regular season, year-by-year	73	to	76
Rosters	:: All-time Patriots	90	•	ດາ
	Defense, numerical			
	Offense, numerical			
	Rookies of 1972			
	Veterans of 1972			
	t Trophy			
Schaef	er Stadium:			
	Fact Sheet		1	
	History Inside			
C !	Records (home and assess)		1	13
	g department			
	rial staff			
Won-lo	st, home and away			67
Won-lo	st vs. all opponents			70

WILLIAM H SULLIVAN, JR



500 NEPONSET AVE DORCHESTER, MASS 02122

Ladies and Gentlemen of the Media:

Once again it is my sincere privilege to extend a personal word of thanks to all members of the "Fourth Estate" in our home area of New England and throughout the National Football League.

Each of you has played an important role in the great events of our 1971 season, and every member of the Patriots family is ever-mindful of the monumental contributions made by members of the media to the success story being written by the Patriots.

The past has been filled with many wonderful developments for the Patriots organization, especially the opening of Schaefer Stadium as our first real home. The 1972 schedule gives rise to the certainty of another thrilling season; and, the long-range schedule shown below guarantees a continuation of the best for the pro football fans of New England.

Speaking for the Board of Directors and all members of the Patriots organization, may I go on record as expressing our appreciation to each of you for your contributions, encouragement, and assistance as we strive to become the best franchise in the National Football League.





PATRIOTS SCHEDULE 1973-1978

Dates and playing sites are still to be established, but the Patriots opposition has been charted through 1978.

In addition to home-and-home meetings with AFC-Eastern Division rivals Baltimore, Buffalo, Miami and New York Jets, the Patriots can look forward to the following competition:

- 1973: AFC — Houston, Kansas City, San Diego. NFC — Chicago, Green Bay, Philadelphia.
- 1974:
- AFC Cleveland, Pittsburgh, Oakland. NFC Minnesota, New York Giants, Los Angeles.
- 1975: AFC — Cincinnati, Houston, San Diego.
- NFC Dallas, St. Louis, San Francisco. 1976:
- AFC Pittsburgh, Denver, Oakland.
 NFC Detroit, Washington, New Orleans.
 AFC Cleveland, Kansas City, San Diego.
- 1977: NFC — Green Bay, Philadelphia, Atlanta.
- 1978: AFC — Cincinnati, Houston, Denver.
 - NFC Chicago, New York Giants, Los Angeles.

Patriots Club Directory

Address: Schaefer Stadium, Route One Foxboro, Mass. 02035

Telephone: All personnel (617) 543-7911 or 361-8500

Ticket office (617) 262-1776

President - William H. Sullivan, Jr. General Manager - Upton Bell

BOARD OF DIRECTORS

Bernard R. Baldwin Dr. John Knowles Robert Marr Charles Mulcahy, Jr. Mrs. Hester Sargent Paul Sonnabend* Joseph E. Sullivan Philip Turner

Forrester A. "Tim" Clark Daniel Marr, Jr.* David H. McConnell* Charles J. Richardson Lee Sargent* (Treasurer) Charles W. Sullivan William H. Sullivan, Jr., (Pres.)

Robert C. Wetenhall *also Vice-Presidents

Executive Committee: William H. Sullivan, Jr., Joseph E. Sullivan, Daniel Marr, Jr. General Counsel: William Finucane

COACHING STAFF

Head Coach	John Mazur
Offensive Coordinator and Backs	Sam Rutigliano
Defensive Coordinator and Line	Dick Evans
Offensive Line	Bruce Beatty
Linebackers	John Meyer
Defensive Backfield	Tom Fletcher
Receivers	Jerry Stoltz
Special Teams	Burnie Miller

ADMINISTRATIVE STAFF					
General Manager					
Assistant to General Manager	Peter Hadhazy				
Director of Public Relations	Pat Horne				
Public Relations Assistant	Denny Lynch				
Director of Player Personnel	Frank "Bucko" Kilroy				
Personnel Assistant	Tom Boisture				
Personnel Assistant	Mike Hickey				
Personnel Assistant	Bob Terpening				
Personnel Assistant					
Personnel Assistant	John Festa				
Director of Pro Personnel	Rommie Loudd				
Area Scout	George Sauer				
Business Manager	Herman Bruce				
Ticket Manager					
Assistant Ticket Manager					
Assistant Ticket Manager					
Stadium Manager	Dan Marcotte				
Surgeon	Dr. Joseph Dorgan				
Physician	Dr. Burton Nault				
Trainer	Tom Healion				
Equipment Manager	George Luongo				
Program Advertising Manager					
Community Relations Director	Bill Elias				
Team Photographer					
Entertainment Director					

WILLIAM H. SULLIVAN, JR. **PRESIDENT**

"Mr. President", as William H. Sullivan, Jr. is known, has had more satisfaction crammed into the past couple of years than most men can hope for in a lifetime. But, this has come to be because Bill Sullivan has been willing — no, anxious — to work harder and give more than most men.

After a decade of trials and tribulations, despair and defeat, the period from April 4, 1970 to March 16, 1972 has been jam-packed with wonderful things for "Mr. President". A tribute to his personal magnetism may be drawn from the fact that those who know him will readily agree Bill Sullivan has earned and deserves

everything he gets.
On April 4, 1970 a plot of land in Foxboro was selected as the site for a stadium Bill had envisioned and pleaded for for more than a decade. On March 16, 1972 he beamed a pre-St. Patrick's Day Irishman's smile and announced that the sale of season tickets had been cutoff at 56,043 by vote of the board of directors. Two fantastic events!

However, sandwiched in between these two memorable dates in Bill's love affair with the Patriots



and professional football, were satisfying events stadium ground-breaking with Commissioner Rozelle and Papa Halas; his oldest Charles W., becoming a member of the board of directors; hiring Upton Bell as general manager—the son of old friend Bert Bell who had served as NFL Commissioner; standing Frank Leahy at the dedication of Schaefer Stadium; seeing a record crowd of 61,457 jammed into the stadium for the Patriots

upset win over Miami; declaring the first cash dividend in the club's history . . . and there's more.

But, don't get the idea everything has been peaches and cream for this tireless and dedicated worker who has progressed from a humble beginning in Lowell to rank as a top business executive and sports leader.

No sir. When Bill Sullivan faced despair, he smiled; when he was confronted with defeat, he made plans for a new battle that would bring victory; when things seemed impossible, he sought avenues of accomplishment; when the outlook appeared darkest, he looked for the sunshine. And, if "Mr. President" were not this rare type of person, there is absolutely no question the Patriots and professional football would have long since departed from the New England

Bill Sullivan has travelled this course. Now, he looks back, and is fully satisfied that it has been worth the price . . . and he looks to the future with pride and the knowledge that his Patriots are towards the top of the pile where he always knew they would be.

Bill graduated from Boston College in 1937 and served as Publicity Director at his alma mater from 1938 to 1940. He had an active hand in the great "glory years of BC football" and during this period he planted the seeds for a life-long friendship with the legendary Frank Leahy who was guiding the Eagles to national fame and the bowl era.

In 1941, Bill went to Notre Dame as a Special Assistant to the Director of Athletics and in February of the following year he enlisted in the U.S. Navy. Following his naval service, he was assigned to the staff of the United States Naval Academy at Annapolis.

In January of 1946, Bill became Director of Public Relations for the old Boston Braves baseball team and remained at this important post for nearly six years. While with the Braves he conceived the "Jimmy Fund" that has since grown to be an internationally known cancer research project designed to study the causes of leukemia in children. While taking part in the birth of this great fund, Bill also handled the public relations promotions for national accounts and coordinated the radio-television activities of Little League baseball.

In June of 1955, he became Assistant to the President of the Metropolitan Coal and Oil Company and less than three years later he assumed the presidency of this multi-million dollar concern, a position he still maintains.

Bill has never lost interest in his alma mater or the Naval Academy. Because of his affiliation with both schools, he was able to lure the Navy grid team to the Heights to help the Eagles dedicate their new football stadium. In addition, he authored the dedication program that became such a popular souvenir that it required a second printing.

In 1959 Bill contacted an old friend, Frank Leahy (then G. M. of the Los Angeles Chargers as well as a member of the AFL expansion committee) to tell of his desire for a franchise. "The Coach" talked with all member clubs and the request was subsequently approved on Nov. 16, 1959.

The rest is history, and Bill has been an integral part of the pro football scene, here and on a national level, ever since. He was a two-time AFL president, served on the all-important merger committee that brought the AFL and NFL together, still serves as one of the three directors of the multi-million dollar NFL Properties.

"Mr. President" and his first lady, Mary, have six children and reside in Wellesley. Charles, is a successful attorney with a prominent New York law firm. Sons Bill and Pat are still laying the ground work for their futures but continue an association with the Patriots in various capacities. The Sullivan daughters are Nancie (Mrs. Miceal Chamberlain), Jeanne (Mrs. Joseph McKeigue) and Kathleen who teaches in this area.

OWNERS-DIRECTORS

BERNARD R. BALDWIN



Close to all sports since his playing days at Browne & Nichols and Harvard... Navy veteran... Nationally known in insurance industry... Member of prestigious Lloyd's Tribunal... Pres. and Chief Executive of Kaler, Carney, Liffler & Co., Inc. and President of the Frank Gair Macomber, Inc.

FORRESTER A. "TIM" CLARK

Succeeded John Ames as an owner of the Patriots . . . Graduate of Harvard University . . . Avid sportsman who retains peak physical condition . . . Has enjoyed a great deal of success in many business ventures including Clark & White Lincoln-Mercury dealership, H.C. Wainwright & Co. and the Wildcat Ski area.



DR. JOHN H. KNOWLES



President of the Rockefeller Foundation . . . Formerly Professor of Medicine at Harvard Medical School and General Director of the Massachusetts General Hospital . . . Graduate of Harvard and Washington Univ. Medical Schools . . . Had been Chief of Mass. General's Pulmonary Disease Unit.

DANIEL MARR, JR.

Patriots vice-president and Executive Committee member . . . successor to his late father, Col. Dan Marr, on the board . . . graduate of Wentworth Institute . . . inventor . . . Pres. of Dan Marr & Son Co., officer of construction oriented Marr Companies . . . Treasurer of Col. Dan Marr Boys Club of Dorchester . . . resident of Milton.



ROBERT MARR



President of Marr Scaffolding Co. and Marr Equipment Corp. . . . Graduate of Notre Dame, past president of ND Club of Boston . . . Pres. of Col. Daniel Marr Boys' Club of Dorchester . . . 1st Lt. in Ancient and Honorables . . . former U.S. Naval officer . . . Past pres. Mass. Building Congress . . . Serves on finance Committee.

OWNERS—DIRECTORS

DAVID H. McCONNELL



Partner in the giant New York based investment firm of McConnell & Wetenhall Co., Inc. . . . Attended the Choate School . . . Entered the U.S. Marine Corps in 1943 . . . Awarded the coveted Navy Cross and many other decorations while serving during World War II . . . Subsequently served in Korean action.

CHARLES MULCAHY, JR.

Graduate of Andover Academy, Harvard University and the Harvard Law School . . . In private law practice in Boston . . . Attorney for Trustees of Boston & Maine Railroad . . . Associated with Boston Bruins and Boston Garden for more than 20 years . . . Chairman of NHL owners committee on players relations.



CHARLES J. RICHARDSON



A native of Wakefield and graduate of Boston College . . . Charlie is associated with ARA Services as Regional vice-president of its New England Food Services Division . . . He was previously affiliated with the Waldorf System, Inc. as president from 1954 to 1967 . . . He has been a member of the board since 1967.

MRS. GEORGE SARGENT

Succeeded her late husband, George, on the board . . . A trustee of Tufts University and the Ethel Walker School . . . Member of Board of Governors of New England Hospitals, Inc. . . . On Board of Overseers of Boston Symphony Orchestra . . . Affectionately known as Hessie by her host of friends.



LEE SARGENT



Vice president and Treasurer for the Patriots . . . Decorated Marine veteran of the Vietnam War . . . served as ball boy during team's first training camp . . . Standout hockey and baseball player at Harvard . . . top amateur golfer . . . Head football coach and Assistant Athletic Director at Noble and Greenough.

OWNERS-DIRECTORS

PAUL SONNABEND



An Alumnus of Cornell . . . Has maintained an active interest in sports since his collegiate days as a standout lacrosse player . . . President of the Sonesta International Hotels Corporation . . . Provides very strong leadership for many civic activities . . . Currently serving as a member of the club's Finance Committee.

CHARLES W. SULLIVAN

Team's first ball boy in 1960 . . . He is graduate of Boston College and BC law school, holds Master's from Harvard Law and studied at Harvard Business School . . . former Infantry captain in Southeast Asia . . . Attorney with prominent Wall Street firm of Sullivan and Cromwell . . . Newest member of the board.



JOSEPH E. SULLIVAN



Treasurer of Sullivan Bros. Printers which is headquartered in Lowell and has auxiliary plants in Miami, Camden, N.J., Philadelphia, Oceanport, N.J., Pawtucket, Boston, and Atlantic City . . . Has nine children, nine honorary degrees, and thirtyfour grand children . . . Also serves on Executive Committee.

PHIL TURNER

Joined the Patriots board of directors following the untimely death of his father, Edgar Turner, who was one of the club's founders . . . Graduate of Babson Institute . . . Treasurer of 7-Up Bottling Co. of Boston since 1961 . . . Formerly managed Howard Johnson restaurant . . . Serves as club's Assistant Treasurer.



ROBERT C. WETENHALL



A partner in the internationally prominent New York investment firm of McConnell & Wetenhall Co., Inc. . . . Attended Philips Exeter Academy and graduated from Princeton and Columbia Universities . . . His investment holdings along with Mr. McConnell include oil, real estate ranching, airlines, and others.

UPTON BELL

GENERAL MANAGER

Pro football is a way of life for Upton Bell who, at 34 years, ranks as the youngest general manager in the National Football League. What this age factor does not show are the personal ingredients of an extremely capable, knowledgeable, and dedicated young man who refuses to accept anything but first place.

This is the type of person club president William H. Sullivan, Jr. put under contract for fellow owners, directors, and the New England Patriots Football Club, Inc., when he brought Upton Bell here to run the franchise.

In the brief time he has been on the local scene, just a year and a half going into the 1972 pre-season training camp, the new general manager has set the Patriots on a course that is designed to make the total organization the best in professional football.

Although mindful of the Patriots' struggles and accomplishments of the past, Bell is dedicated to the

present and the future in order to lend his touch to what he terms, "The Patriots total commitment to winning."

During his first 18 months as the Patriots top executive, Bell has expended all his energies in the direction of revamping the entire organizational structure.

On the football front his trading, drafting, shrewd use of the waiver wire, and acquisition of free agents, he has put new, young blood into the Patriots roster.



Behind the football scene he has brought a new look to the personnel department by getting the Patriots into the nationwide CEPO scouting combine and expanding the entire operation.

The Patriots were at the bottom of the NFL pile when Bell took over as general manager. In a year and a half there has been a marked upswing, and the climb is still in progress.

Bell was born into pro football. His baby-sitters were the robust guys who played for his father's (Bert Bell) Philadelphia Eagles team in the NFL. Later, during his father's 14-year reign as pro football's Commissioner, Bell met just about everyone associated with the NFL.

A native of Philadelphia where he attended Malvern Prep School and LaSalle College where he was regarded as a top basketball prospect, Bell entered pro football in 1960, the same year the Patriots were putting a team on the field for the first time.

His baptism came with the Baltimore Colts via

the non-glamorous chores of cleaning up the locker room, chauffeuring players to and from the airport, and performing menial office chores . . . all for \$65 per week. But, he worked hard and he learned fast . . . and was elevated to serve as assistant to talent scout Keith Molesworth. Upon the latter's death in 1966, Bell was named Director of Player Personnel for the Colts. He was on the move.

During his five year term at Baltimore, Bell played a major role in building the Colts into the No. 1 team in pro football, a distinction they earned by winning the Super Bowl championship in 1971 after appearing in the same game in 1970.

His evaluation of players and their potential was directly responsible for nearly half the players on the Colts Super Bowl roster for the upset victory over Dallas. It was Bell who fingered the likes of Bubba Smith, Jim O'Brien (who kicked the game winning field goal), Ted Hendricks, Eddie Hinton and Norm Bulaich. Seven of his 1970 draftees made the squad and appeared in the Super Bowl, a testimonial to Bell's power of judgement.

Since coming to the Patriots he has exerted his demand for total up-grading of the organization by assembling a front office staff of professionals who operate at peak efficiency and production.

Taking both aspects of the Patriots into account—football and front office—Bell pledges, "The people of New England are great pro football fans and deserve nothing short of the best. I know the Patriots can be the greatest franchise in the National Football League . . . and, that's exactly what we, all of us—coaches, players, front office people—are committed to reaching."

Bell "sells" the Patriots during every waking moment. He makes countless speaking engagements at which he can spread the name and accomplishments of the team, he has set a television package of preseason games that is the envy of many other clubs, he has arranged for the added exposure of a special Monday night "Patriots Highlights" show on television that will give the fans a new insight into the players and display another side of the organization. He is making the rest of the NFL sit up and take notice of the Patriots.

Upton Bell has added a new dimension to the New England Patriots, a viable and productive element that reaches into every facet of the organization. He has instilled a new sense of importance into each department as he continues to point out that each area is as important as the other in the overall picture. That the ticket office and public relations factors are on an equal footing with drafting and players. In essence, Bell is overseeing the proper mixture of football activity with business and financial responsibility and success.

Bell and his wife, Ann, have one son, Christopher, and they reside in Milton.



JOHN MAZUR Head Coach

BIRTHDATE — June 17, 1930
BIRTHPLACE — Plymouth, Pa.
COLLEGE — Notre Dame '52
SEASONS IN COACHING — 18
YEAR WITH PATRIOTS — 4

Ever since his high school days, winning and football have gone hand-in-hand so far as John Mazur is concerned. There has never been any other way with him . . . and that's exactly what he has in mind for the New England Patriots.

Football has been in Mazur's blood since he kicked up dust in the open lots of his native Plymouth, Pennsylvania. Winning has been the result of the effort he has been willing to put into the sport. And, this has always been 110 per cent.

As the Patriots head coach, Mazur carries the awesome responsibility of "putting it all together" on the football field. The team, all 40 guys who go out there to do battle, reflects his attitude, desires and character. Because of this factor, there has been a decided change in the Patriots under his leadership—a change that has seen the team come from a 2-12, disorganized bunch of football players in 1971 to a 6-8, confident "team" in 1972. And, the best has yet to come.

Look at the man's past history, and you'll get a good indication of his future. With Mazur it has been a string of successful accomplishments.

As a schoolboy athlete he was one of the best in the state, sought after by countless colleges around the country. And, rightfully so.

As a high school basketball player his team racked up 69 straight victories; as a baseball player he was good enough to be chased by the old St. Louis Browns who wanted him under contract; as a football player he was eyed by many college coaches.

There was never any question with young John Mazur. Football was his sport. By the same token, there was never any question about the college colors he would wear. He could have enrolled at any number of top-ranked colleges . . . but not him. He accepted the biggest and toughest challenge possible by electing to enter Notre Dame. Mazur comes from coal-miner stock, and those people are not accustomed to backing away from a challenge.

While with the Fighting Irish he came under the influence of one of college football's most dynamic and capable mentors, Frank Leahy. "The Coach" made

an indelible impression on Mazur, an influence that continues to motivate him to this very day.

Mazur was a member of the Notre Dame team that soared to the national collegiate football championship in 1949, and he quarterbacked the Irish through the 1950 and '51 seasons.

After a stint as an officer in the United States Marine Corps., Mazur moved into the pro football picture for the first time as quarterback for the Vancouver, B. C. Lions of the Canadian Football League. An injury forced the end of this brief career, and John launched his colleae coaching career as an assistant at Tulane in New Orleans.

Mazur's first association with New England came when he accepted a post as assistant coach at Boston University. While with the Terriers he met Lou Saban who was then head coach of the Patriots, and when the latter moved on to take control of the Buffalo Bills he fingered John as his chief offensive aide.

Seven great years followed. Mazur and winning were at it again as he developed the two quarterback system with Daryle Lamonica and Jackie Kemp that fired Buffalo to three division championships and two AFL crowns.

When Clive Rush was named head coach of the Patriots in 1969, Mazur was the first assistant he hired and handed him the responsibility of being offensive coordinator.

In the middle of the 1970 campaign, Mazur was moved into the top spot with a team that had a 1-6 record and was on the brink of exploding. Again, he had met the stiff challenge head on . . . and beat the odds.

The results of his efforts during the 1971 season are still fresh in the minds of all Patriots fans. The grooming of Jim Plunkett, the rebirth of team morale, the 6-8 record with its upset wins over Oakland, Baltimore and Miami.

In the drive towards this coveted championship, Mazur has surrounded himself with a staff of assistants in whom he is justifiably proud . . . Dick Evans, Sam Rutigliano, Tom Fletcher, John Meyer, Jerry Stoltz, Burnie Miller, and Bruce Beatty.

Looking ahead to the 1972 campaign, Mazur says, "We are totally committed to winning, and we will strive to continue the improvement begun last year, but we will not be satisfied until we have reached our real goal—the Super Bowl."

Mazur and his wife, Bernadine, reside in Natick with their two children, Cynthia and John, Jr.



SAM RUTIGLIANO Offensive Coordinator BIRTHDATE — JULY 1, 1932 BIRTHPLACE — Brooklyn, N.Y. COLLEGE — Tulsa '56 SEASONS IN COACHING — 16 YEARS WITH PATRIOTS — 2

Successful coaching career has spanned the ranks of high school, college and professional football . . . a native of Brooklyn, he is a graduate of Tulsa where he played three years of varsity football as an end (1954-56) . . . served as head coach at three different high schools: Lafayette (New York City), Greenwich (Conn.) and Chappaqua (N.Y.) . . . named offensive backfield coach at U. Conn. in 1964 . . . joined Lou Saban's staff at Maryland as offensive assistant in 1966 . . . following year he moved with Saban to the Denver Broncos . . . stayed four years with Denver (1967-70), before joining John Mazur and Patriots in February, 1971 . . . accomplished after dinner speaker . . . only Pats coach who holds a master's degree (from Columbia in 1959) . . . Resides in Holliston with his wife Barbara and children Paul, Allison and Kerry.

DICK EVANS Defensive Coordinator BIRTHDATE — May 31, 1918 BIRTHPLACE — Chicago, Illinois COLLEGE — Iowa '41 SEASONS IN COACHING — 16 YEAR WITH PATRIOTS — 2



The "dean" of the Patriots coaching staff, Dick has coached six different pro clubs during his 16-year career in the NFL . . . a native of Chicago, he played college ball at Iowa (1937-39) and later played end with the Green Bay Packers (1940 and '43) and the Chicago Cardinals (1941-42) in the NFL . . . after a service hitch, he launched his coaching career at Long Beach City College (1946-47), moved to Nevada (1948-50) and Loyola of L.A. (1951) . . . pro coaching career began with Chicago Cardinals (1952), continued with Washington Redskins (1955-58) under Joe Kuharich . . . moved with Kuharich to Notre Dame in 1959 . . . joined Paul Brown with Cleveland Browns (1960-63), rejoined Kuharich with Philadelphia Eagles (1964-68) . . . served as scout for Green Bay in 1969 and coached defensive backfield in 1970 . . . lives in Medfield, Mass. with wife Miriam and children Nile, Marty and Sally.



BRUCE BEATTY
Offensive Line Coach

BIRTHDATE — June 15, 1928 BIRTHPLACE — Canton, Ohio COLLEGE — Miami (O.) '51 SEASONS IN COACHING — 22 YEAR WITH PATRIOTS — 4

Bruce begins his fourth season as the Patriots' offensive line coach . . . previous assistant coaching assignments were at Miami of Ohio University (1951-56) and Northwestern University (1956-69) . . . played collegiate football at Miami (O.) as an end, linebacker and All-Conference tackle . . . graduated from the "Cradle of Coaches" in 1951 . . . stayed at his alma mater as an assistant coach to Ara Parseghian (1951-55) . . . joined Parseghian again at Northwestern in 1956 . . . spent 13 years at Northwestern (1956-68) as assistant coach and talent scout . . . joined Pats in February, 1969 . . . native of Canton, Ohio . . . coached Pats' special teams which ranked tops in pro football in several categories in 1969 . . . lives in Marblehead with wife Evelyn.

TOM FLETCHER

Defensive Backfield Coach

BIRTHDATE — November 3, 1928
BIRTHPLACE — Honolulu, Hawaii
COLLEGE — Arizona State '54
SEASONS IN COACHING — 19
YEAR WITH PATRIOTS — 2



Joined the Patriots staff in March, 1971 after a successful 17-year coaching career in both collegiate and professional football . . . played college ball at St. Mary's College (1949-50) and Arizona State (1951-52) . . . earned All-Conference honors as a defensive back at ASU . . . ankle injury shortened his pro career after brief stints with the 49ers and Giants . . . began coaching career as an assistant at Arizona State (1954-57) . . . joined Dan Devine's Univ. of Missouri staff (1958-65) . . . moved into pro ranks as Bill Austin's assistant with Pittsburgh Steelers (1966-68) . . . returned to college ball as defensive coordinator at Univ. of Pittsburgh (1969-70) . . . first year with Pats he helped design defenses that produced nearly double number of interceptions (15) of previous year . . . resides in Medfield with wife, Fran, and daughters, Sue and Sandy.



JOHN MEYER Linebacker Coach

BIRTHDATE — February 20, 1942 BIRTHPLACE — Chicago, Illinois COLLEGE — Notre Dame '65 SEASONS IN COACHING — 4 YEAR WITH PATRIOTS — 4

John is the youngest coach on the Pats staff . . . joined club in February, 1969, after serving as full-time scout and training camp linebacker coach for the Houston Oilers . . . played tackle and linebacker at Notre Dame (1960-64) . . . member of 1963 Fighting Irish squad that also featured Pats assistant Jerry Stoltz as offensive aide . . . drafted eighth by St. Louis Cardinals in 1965 . . . played 1965 season with Cardinals and 1966 campaign with Houston before double knee surgery ended his active playing career . . . leads Pats in calisthenics and agility drills . . . one of the youngest pro coaches . . . holds unique honor of coaching pro club without collegiate coaching experience . . . Lives in Southboro, with wife, Loretta, and daughters, Tracey and Courtney.

BURNIE MILLER

Special Teams Coach

BIRTHDATE — April 28, 1928
BIRTHPLACE — Portsmouth, Va.
COLLEGE — Wofford College '52
SEASONS IN COACHING — 20
YEAR WITH PATRIOTS — 1



Newest member of John Mazur's staff . . . came here from Houston Oilers where he served as defensive backfield coach in 1971 . . . 20 years of coaching experience includes service with two army teams, four different colleges and two pro clubs . . . played tailback at both Tennessee (1947-48) and Wofford (S.C.) College (1950-51) . . . began coaching career in 1952 as assistant with Ft. Benning (Ga.) Army squad . . . first head coaching job came in 1954 at Ft. Bragg, N.C. . . . moved into collegiate ranks in 1955 as freshman coach at Wyoming . . . in 1957 he became defensive backfield coach at Indiana . . . moved to Iowa State (1958-64) as offensive coordinator . . . served on Purdue staff (1965-69) as defensive backfield coach . . . joined Dick Nolan's San Francisco 49er staff in 1970 . . . resides in Franklin with wife, Dawn, and children, Doran and Robin.



JERRY STOLTZ Receivers Coach BIRTHDATE — June 25, 1937 BIRTHPLACE — Belleville, Illinois COLLEGE — Univ. of Toledo '61 SEASONS IN COACHING — 11 YEAR WITH PATRIOTS — 4

Jerry had the distinction of being the first Patriots coach hired specifically to tutor receivers . . . joined Pats in February, 1969, after eight years of collegiate coaching . . . born in Belleville, Illinois, he grew up in Chicago where he was a standout high school athlete . . . attended the University of Toledo where he played three varsity seasons as a quarterback, running back and defensive back . . . earned All-Conference honors as a defensive back in his senior year (1960) . . . played under former Pats head coach Clive Rush as a senior and joined Rush's Toledo staff for two years after graduation in 1961 . . . other collegiate coaching assignments included: Notre Dame (1963), Miami-Ohio (1964-66), Purdue (1967-68) . . . resides in Framingham, with wife, Rosemary, and four children, Mike, Jeri Marie, Kelly and Patrick.

DIRECTOR OF PRO PERSONNEL

ROMMIE LOUDD



Rommie assumed his all-important new role with the Patriots shortly after the arrival of Upton Bell on the scene as the club's general manager . . . the G. M. reasoned that the personnel department should have a full book on every professional player and assigned Rommie with this responsibility . . . the wealth of information accumulated by Rommie is utilized during all trade negotiations . . . joined the Patriots coaching staff in 1966 to rank as the first Negro to be named an assistant coach in the AFL . . . he played linebacker for the Pats in 1961 and '62 and assumed coaching responsibility in this area . . . named Director of Personnel in 1967 and headed the 1969 draft in which the Patriots selected the likes of Carl Garrett, Mike Montler and Ron Sellers . . . in his present capacity he scouts every pro football team in order to up-date his "book" on each player.

TOM HEALION

Head Trainer

First season with the Patriots . . . one of the most respected trainers in the country . . . veteran of Army Medical Corps in Korea . . . first trainer job with Toronto Argonauts in 1954 . . . had stints with Univ. Pittsburgh (1), Northwestern (12) and Indiana (4) . . . trainer for 12 College All-Star teams.



GEORGE LUONGO Equipment Manager



Entering his third year as head equipment manager . . . a native of Winchester . . . helped the Patriots in unofficial capacity for several years before assuming top position . . . former supervisor for a Boston piping contractor . . . in two seasons he has earned a reputation as a top equipment man.

DR. JOSEPH DORGAN

Team Physician

Has been the Patriots "doctor" since the start of the team . . . graduate of Holy Cross and Tufts Medical . . . on the staff of three major hospitals in the Boston area and Chief of Orthopedic Surgery at Malden City Hospital . . . serves team as orthopedic surgeon.



DR. BURT NAULT Associate Team Physician



Graduate of Bowdoin College where he was a grid performer . . . graduated from Cornell Medical School, trained at St. Elizabeth's Hospital in Brighton . . . active sports enthusiast . . . practices in his native, Concord, N.H. . . . accompanies the team on all road trips . . . has handled many critical situations.

PETER SIRAGUSA Entertainment Director

The Patriots answer to the "Music Man" . . . responsible for halftime entertainment at all home games . . . a native of Belmont . . . Director of Music Education for Boston schools . . . also directs Boston College and Boston Fire Dept. bands . . . among the most talented musicians associated with pro football.



PETER HADHAZY Assistant to General Manager



Administrative assistant to General Manager Upton Bell . . . came to Patriots from league headquarters where he held the important post of Player Personnel Director . . . specialized in financial projects, contracts and related matters for NFL . . . valuable man, respected young executive in pro football.

HERMAN BRUCE **Business Manager**

First executive ever hired by the Patriots with the singular assignment of dealing with business matters . . .

came to Patriots from the nationally prominent chemical firm of Hercules, Înc. . . . served as technical sales rep in addition to directing trade shows, conventions and sales meetings.



JOHN FITZGERALD

Ticket Manager

An original Patriot . . . after six years in the Navy he joined United Air Lines and rose to become manager of the Boston office . . . first person hired by the club . . . has handled the mountain of ticket problems in calm, orderly fashion . . . handled switchover to computer programming . . . Top ticket men in the business.



MIKE CHAMBERLAIN

Program Adv. Manager Entering his second year with the Pa-

triots on a fulltime basis . . . handled many special projects in the past . . . primary responsibility is selling advertising space in the Patriots portion of the informative football magazine, Pro, that is on sale in stadia through the NFL . . . also handles special promotions.



WILLIAM FINUCANE

General Counsel



Has served as the Patriots legal counsel since the inception of the team in 1960 . . . regarded as one of the top attorneys in the area . . . a top law executive who has guided the Patriots through any and all legal problems . . . specialist in pro football . . . has written hundreds of contracts in past 12 years.

MEDIA INFORMATION

PAT HORNE Director of Public Relations



After more than 25 years as a Boston newspaperman he has assumed control of the club's public relations operation . . . spent eight years covering the Pats for the Record-American . . . member of Pro Football Hall of Fame selection committee . . . one of the co-founders of NE Pro Football Writers Association.

DENNY LYNCH Assistant Public Relations

Joined Pats in April, 1972 . . . former St. Joseph's College (Phila.) Sports Information Director (1970-72) . . . 1968 graduate of Glassboro (N.J.) State . . . NAIA All-America baseball player in 1967 . . . sportswriter and editor for two N.J. newspapers for seven years . . . served seven years in N.J. National Guard.



Training Camp Headquarters

The Patriots will hold pre-season training at the University of Massachusetts from July 14 to approximately August 26. General manager Upton Bell may be reached there by calling (413) 549-6604; either Pat Horne or Denny Lynch may be reached at the camp site to assist you in all matters. Call (413) 549-1400 (1401/1402).

Press Credentials

All requests for news, radio and television credentials—writers, sportscasters or photographers—must be made to the Public Relations department no later than noontime on Thursday preceding any home game in order to insure issuance.

Travel Arrangements

All requests for travel arrangements and accommodations for media personnel who desire to accompany the Patriots to road games must be made through Pat Horne who may be reached at the above numbers during the training camp period and at Schaefer Stadium (617-543-7911) thereafter.

THE SCOUTING DEPARTMENT

FRANK "BUCKO" KILROY

Director of Player Personnel





BOISTURE

One of the first moves made by Upton Bell when he took over as general manager was to focus attention on the personnel department.

Bell's first major accomplishment was a complete revision of this crucial area that is devoted to ferreting out the most promising players on the collegiate front.



HICKEY

In rapid order, the general manager used his influence to get the Patriots into a national scouting combine (CEPO), re-assigned Rommie Loudd to be Director of Pro Personnel, lured master-scout Bucko Kilroy from Dallas to head the Pats personnel department, and beefed up the operation with full-time scouts.



TERPENING

Under Bucko's supervision, the Patriots scouting department is already one of the best in the NFL. A former Philadelphia great of 13-years standing, Kilroy is the senior scout in pro football and regarded as an excellent judge of talent.



STEINBERG

Tom Boisture, Bob Terpening and Mike Hickey were the first full-time scouts hired. Dick Steinberg and John Festa have since joined the team of talent scouts.



ESTA

Boisture had eight years of college coaching under his belt before joining the Patriots; Terpening came here from the Baltimore personnel department; Hickey is the youngest scout in the NFL at 25 years; Steinberg has had seven years of college coaching and scouting; Festa has the monumental job of heading the office administration in addition to scouting work.

Boisture launched his coaching career as head man at Austin Catholic High School in Detroit where he doubled as football and baseball mentor. One of his more famous charges during this period was Dave DeBusschere who went on to fame with the New York Knicks.

Tom moved to the University of Houston as backfield coach where he served from 1962 to 1965. In 1967 he took over the faltering Holy Cross grid team for a two-year term after serving one season as assistant coach.

Prior to joining the Patriots, Boisture was an assistant coach at Tulsa.

Hickey, a robust 6.6 inch, 275-pounder, hails from Los Angeles and is the son of former San Francisco head coach and present Dallas Cowboy scout "Red" Hickey.

During his collegiate playing days Mike was tight end for the San Diego State Aztecs who won the Small College championship in 1967. Knee injuries wrecked his hopes for a pro career.

Terpening served under Bell in the Colts personnel department after serving as head coach at Baltimore City College High School.

He had served as assistant coach at the same school from 1965 through 1968 before succeeding George Young as the head man.

"Terp" is a graduate of Shepherd College in West Virginia where he was a standout defensive tackle who went on to play semi-pro ball with Daytona of the Southern League.

Former general manager George Sauer, a man with a wealth of experience in scouting and coaching, supplements the fulltime staff by specializing as the Patriots talent scout in the Southwest Conference and that general area of the country.

In more than three decades on the football front, Sauer has had a hand in every phase of the game and is highly regarded for his judgement of collegiate talent.

SECRETARIAL STAFF

Mrs. Dot Doherty and Mrs. Evelyn McDonough (General Manager); Miss Dusty Rhodes (Coaches); Miss JoAnne Hurst (Public Relations); Miss Teri Gough (Business Office); Miss Sheilagh Duggan (Player Personnel); Mrs. Terry Kwiatkowski (Pro Personnel); Mrs. Eileen Maney White and Mrs. Bertha Pittman (Promotions); Mrs. Roberta Hudson (Ticket Office); Miss Judy Mahan (Stadium Manager); Miss Laureen Flanagan (Receptionist).

1972 DEPTH CHART

Wide Receiver VATAHA; RUCKER; SYKES; Baima.

Left Tackle: MONTLER; HAGGERTY; Kelson;

Mitchell.

Left Guard: HAGEN; LENKAITIS; Beyrle;

McClannanan.

Center: MORRIS; Beyrle.

Right Guard: ST. JEAN; S. Adams; BANKS;

Durkovic.

Right Tackle: NEVILLE; McDowell; Leslie; Cason. Tight End: BEER; MOSS; Person; Hoss; Nelson.

Wide Receiver: BRYANT; SELLERS; CRABTREE;

Reynolds; Rideout.

GÁRRETT; GLADIEUX; LAWSON; Running Back: Ashton; Campbell; Matthews;

Mikolayunas.

PLUNKÉTT; TALIAFERRO; Dowling; Quarterback:

Goepel.

Running Back: NANCE; MAITLAND; Tarver;

Hardaway; Black.

DEFENSE

Left End: J. ADAMS; LASSITER; Post. Left Tackle: ROWE; MAY; ARNDT.

Right Tackle: WIRGOWSKI; CASH; Renfrow. Right End: BERGER; White; Hardt; Barton. Left Linebacker: Blanchard; Klimek; Adolfi; Moody. Middle Linebacker: CHEYUNSKI; COLEMAN; Kadziel;

Murtaugh.

Right Linebacker: KINER; EDMUNDS; Price; HOBBS;

ATESSIS.

Left Cornerback: CARWELL; BEVERLY; PRUETT;

Bolton.

Right Cornerback: OUTLAW; JOHNSON; Caraway;

Jackson.

Left Safety: SCOTT; Stawarz; Kolberg; Dahl. Right Safety:

WEBB; HARRIS; McMAHON.

SPECIALISTS

Placekickers: GOGOLAK; Walker; Kline, **Punters:**

Robertson; Spicko; Chartschlaa. Hardt; O'Neil; Becker; Lougheed.

VOICES OF THE PATRIOTS

The Patriots will have a new look in the area of radio and television coverage during the 1972 season.

Gil Santos, who has been associated with the Pats for the past six years, will be back for his second season as the play-by-play man for radio broadcasts of all Patriots games over WBZ. Joining him this season as the color commentator will be former Patriots all-time great Gino Cappelletti.

The Patriots will take a giant step into the local television scene via WBZ-TV (channel 4). Two of the country's most out-standing sportscasters, Ken Coleman and Dick Stockton, will collaborate to present all six Patriots pre-season games on channel 4, and then serve as cohosts for a special Monday night half hour show, "Patriots Highlights", over the same channel.

VETERANS' BIOGRAPHIES

JULIUS ADAMS

Defensive End



BIRTHDATE: 4-26-48
BIRTHPLACE: Lincoln, Ga.
ACQUIRED: Draft (2nd in 1971)

COLLEGE: Texas Southern

HEIGHT: 6-3 WEIGHT: 260 PRO YEAR: 2

PRO CAREER: "The Jewel" developed into one of the most feared pass rushers in the NFL during his rookie season . . . named to the AFC all-rookie team . . . moved into starting lineup when veteran Houston Antwine was injured, remained on the job for the balance of the season . . . great pursuit makes him key man on front four . . . may be playing outside in '72.

COLLEGE CAREER: Pats second round draft choice in '71 . . . great collegiate career at Texas Southern . . . four year starter . . . two-time all-Conference choice, little All-American as senior . . . standout in college all-star game.

DICK ARNDT

Defensive Tackle



BIRTHDATE: 3-12-44
BIRTHPLACE: Bonners Ferry, Idaho

ACQUIRED: FA 1972 COLLEGE: Idaho HEIGHT: 6-4 WEIGHT: 260 PRO YEAR: 5

PRO CAREER: Picked up as free agent during the off season . . . Rams fifth round draft choice in '66 . . . Traded to Green Bay and then to Pittsburgh . . . played 34 games for Steelers over four years . . . waived last year . . . will be tested at defensive tackle. COLLEGE CAREER: Attended Stanford before transfer to Idaho . . . played on both sides of the line as collegiate . . . two-time All Big Sky first team choice . . . played in 1967 Senior Bowl game.

BILL ATESSIS

Linebacker



BIRTHDATE: 7-16-49

BIRTHPLACE: Houston, Texas

ACQUIRED: FA 1971 COLLEGE: Texas HEIGHT: 6-3 WEIGHT: 240 PRO YEAR: 2

PRO CAREER: Signed by Pats as free agent in '71 ... lasted until late cut with defending world champion

Baltimore . . . played in five games here . . . good special teams performer . . . strong pass rusher . . . can play inside and outside.

COLLEGE CAREER: Colts second round draft choice never missed a varsity game at Texas . . . starter on National championship team in '69, had even better year in '70 . . . great speed and durability.

WILLIE BANKS

Guard



BIRTHDATE: 3-17-46
BIRTHPLACE: Greenville, Miss.
ACQUIRED: FA 1972
COLLEGE: Alcorn A&M
HEIGHT: 6-2

HEIGHT: 6-2 WEIGHT: 250 PRO YEAR: 3

PRO CAREER: Joined Patriots as free agent during offseason . . . sixth round draft choice of Redskins in '68 . . . played 19 games for Washington over two years before joining Giants for one season . . . went the distance in one game for N.Y. replacing ailing Pete Case.

COLLEGE CAREER: Nicknamed the "Jolly Green Giant" around Alcorn A&M campus . . . played guard and tackle as collegiate . . . Pittsburgh Courier All-America choice . . . All-Southwest Conference honors.

TOM BEER

Tight End



BIRTHDATE: 12-21-44
BIRTHPLACE: Detroit, Mich.
ACQUIRED: Trade 1970
COLLEGE: Houston
HEIGHT: 6-3
WEIGHT: 235

PRO CAREER: Came to Pats from Denver in a deal that involved Jim Whalen . . . was Broncos second round draft choice in '67 and starter as rookie . . . played tight end first season with Pats, last year packed on 30 pounds to make switch to guard but was restored to tight end corps . . . rated as a strong blocker and good receiver.

PRO YEAR: 6

COLLEGE CAREER: Outstanding collegiate at Houston . . . played entire senior year with busted hand . . . took part in four college all-star games including Chicago . . . on several All-America teams.

		PASS REC	EIVING			
Year	Club	G	No	Yds	Avg	TD
1967	Denver	14	11	155	14.1	0
1968	Denver	14	20	276	13.8	1
1969	Denver	7	9	200	22.2	0
1970	Patriots	14	11	150	13.6	0
1971	Patriots	12	12	191	15.9	3
Caree	r Totals	61	63	972	15.4	4

RON BERGER

Defensive End



BIRTHDATE: 9-30-43 BIRTHPLACE: Detroit, Mich. ACQUIRED: FA 1969

COLLEGE: Wayne State

HEIGHT: 6-9 WEIGHT: 285 PRO YEAR: 4

PRO CAREER: Came to the Pats from the Rams taxi squad in mid-season of '69 . . . immediate hit with fans when he returned kickoff 25 yards in first game as a Patriot . . . played minor league football in Florida and California . . . knee trouble hampered first season . . . rapidly approaching all-Pro status . . . one of the biggest men in pro football.

COLLEGE CAREER: Played college ball at Wayne State University . . . four year veteran . . . small college status found him overlooked by most clubs in annual draft.

RANDY BEVERLY

Cornerback



BIRTHDATE: 4-3-44
BIRTHPLACE: Wildwood, N.J.

ACQUIRED: FA 1970 COLLEGE: Colorado

HEIGHT: 5-11 WEIGHT: 190 PRO YEAR: 6

PRO CAREER: Came to Pats as free agent in 1970 . . . starter for Jets in '68 and '69 before being traded to San Diego . . . one of the big heroes in N.Y.'s Super Bowl upset win over Colts as he picked off two interceptions . . . rated as excellent special teams performer.

COLLEGE CAREER: Jets signed him as free agent in '66 . . . Jr. College All-America choice as well as hoop and track star at Trinidad J.C. . . . great career at Colorado State where he once returned a kickoff 99 yards.

		INTERCE	PTIONS			
Year	Club	G	No	Yds	Avg	TD
1967	N. Y. Jets	14	4	54	13.5	0
1968	N. Y. Jets	13	4	127	31.8	1
1969	N. Y. Jets	13	2	37	18.5	0
1970	Patriots	13	0	0	0.00	0
1971	Patriots	8	2	19	9.5	0
Caree	r Totals	61	12	237	10.8	-

DID YOU KNOW . . .

That the Patriots got seven first downs as the result of penalties in their September 19, 1965, AFL game with Houston.

HUBIE BRYANT

Wide Receiver



BIRTHDATE: 2-10-46

BIRTHPLACE: Pittsburgh, Pa. ACQUIRED: Via Waivers 1971

COLLEGE: Minnesota

HEIGHT: 5-10 WEIGHT: 168 PRO YEAR: 3

PRO CAREER: Signed by Cleveland in '68 and played two seasons in Continental League . . . Joined Steelers in '70 and played in all 14 games . . . led NFL in punt returns in '70 . . .

COLLEGE CAREER: Outstanding athlete who was a three year star in football and track at Minnesota... Big 10 champ in 60 and 220, runnerup in 100.

		PASS REC	EIVING			
Year	Club	G	No	Yds	Avg	TD
1970	Pittsburgh	14	8	154	19.3	0
1971	Patriots	_11	14	212	15.1	1
Caree	r Totals	25	22	366	16.6	1
		PUNT RE	TURNS			
Year	Club		No	Yds	Avg	TD
1970	Pittsburgh		37	159	4.3	0
1971	Patriots		10	24	2.4	0
Caree	r Totals		47	183	3.9	0

LARRY CARWELL

Cornerback



BIRTHDATE: 8-5-44
BIRTHPLACE: Veda, Ga.
ACQUIRED: Trade
COLLEGE: Iowa State

HEIGHT: 6-1 WEIGHT: 181 PRO YEAR: 6

PRO CAREER: Houston's third round choice in 1967 draft . . . two year starter for Oilers before being traded to Pats . . . rugged cornerback who plays aggressively . . . consistent starter since joining Pats . . . 12 interceptions as pro . . . one of the best kickoff and punt return specialists in league.

COLLEGE CAREER: Two year starter at lowa State . . . All-Big Eight selection in '66 . . . set conference record for interception return yards in one game with 123 on two grabs vs. Kansas . . . 10 interceptions in college.

1440	grabs vs. Ka	111343 10	, ,,,,,	.cpmom	, iii conc	gc.
		INTERCER	TIONS			
Year	Club	G	No	Yds	Avg	TD
1967	Houston	9	0	31	0.0	0
1968	Houston	14	4	81	20.3	1
1969	Patriots	13	4	114	28.5	0
1970	Patriots	10	0	0	0.0	0
1971	Patriots	14	5	72	14.4	
Caree	r Totals	60	13	298	22.9	2
		PUNT RE	TURNS			
Year	Club		No	Yds	Avg	TD
1967	Houston		9	154	17.1	0
1968	Houston		27	227	8.4	0
1969	Patriots		5	43	8.6	0
1970	Patriots		4	48	16.0	0
1971	Patriots		0	0	0.0	0
Caree	er Totals		45	472	10.5	0

RICK CASH

Defensive Tackle



BIRTHDATE: 7-1-45 BIRTHPLACE: St. Louis, Mo. ACQUIRED: Trade 1972

COLLEGE: Northeast Missouri

HEIGHT: 6-5 WEIGHT: 248 PRO YEAR: 4

PRO CAREER: Green Bay's 10th round draft choice in '68... traded to Atlanta and then Rams before joining Pats as part of the Fred Dryer trade... Injuries have stopped him from being starter on Rams front four in each of past two seasons... was regular for Falcons.

COLLEGE CAREER: Went to Missouri on a basketball scholarship . . . switched to Northeast Missouri . . . went out for football after becoming friendly with other players . . . played tight end, offensive and defensive tackle.

JIM CHEYUNSKI

Linebacker



BIRTHDATE: 12-29-45

BIRTHPLACE: Bridgewater, Mass. ACQUIRED: Draft (12th in 1968)

COLLEGE: Syracuse

HEIGHT: 6-1 WEIGHT: 225 PRO YEAR: 5

PRO CAREER: Pats 12th round draft choice out of Syracuse in 1968...replaced popular Nick Buoniconti as middle linebacker...in first start, vs. K.C. he made 16 tackles...set club record with 138 tackles in '69...has been durable and steady performer...mobile MLB who keeps showing steady improvement with each season.

COLLEGE CAREER: Outstanding Orangeman after top schoolboy career at West Bridgewater . . . three year college regular . . . honorable mention All-American . . . called defensive signals, led team in tackles two straight years . . . dumped Heisman Trophy winner Gary Beban four times in final college game.

INTERCEPTIONS

Year	Club	G	No	Yds	Avg	TD
1968	Patriots	13	1	21	21.0	0
1969	Patriots	14	1	37	37.0	0
1970	Patriots	11	0	0	0.0	0
1971	Patriots	14	1_	24	24.0	0
Caree	r Totals	52	3	82	27.3	

DID YOU KNOW . . .

Gino Cappelletti led the AFL in scoring five different seasons, 1961-63-64-65-66.

Linebacker

DENNIS COLEMAN



BIRTHDATE: 12-19-48
BIRTHPLACE: Aberdeen, Miss.

ACQUIRED: FA 1971 COLLEGE: Mississippi

HEIGHT: 6-3 WEIGHT: 230 PRO YEAR: 2

PRO CAREER: Miami's sixth round draft choice in '71 . . . stuck with Dolphins until one of the last cuts . . . Picked up as a free agent . . . took part in nine games during his rookie season.

COLLEGE CAREER: Captained Ole Miss in his senior year . . . all-SEC academic team . . . earned all-SEC, AP, UPI, South and coaches honors . . . defensive end as collegiate.

ERIC CRABTREE

Wide Receiver



BIRTHDATE: 11-3-44
BIRTHPLACE: Monessen, Pa.
ACQUIRED: Via Waivers 1971

COLLEGE: Pittsburgh

HEIGHT: 6-0 WEIGHT: 181 PRO YEAR: 7

PRO CAREER: One of three (Vataha and Bryant) wide receivers picked up last year on waivers . . . spent three years with Denver after being Broncos 13th round choice in '66 . . . played at least 12 games in each of six seasons . . . has had two seasons with over 40 catches and more than 700 yards . . . smart receiver with moves and deceptive speed.


COLLEGE CAREER: Product of Univ. of Pittsburgh where he was an outstanding performer . . . rated as one of the school's all-time great players . . . led NCAA University Division in kickoff returns in 1965 . . . Panther fans still compare wide receivers to Eric.

		PASS REC	CEIVING			
Year	Club	G	No	Yds	Avg	TD
1966	Denver	14	1	38	38.0	0
1967	Denver	14	46	716	15.6	5
1868	Denver	14	35	601	17.2	5
1969	Cincinnati	14	40	855	21.4	7
1970	Cincinnati	14	19	231	12.2	2
1971	Cin/Patriots	6	23	222	9.7	3
Caree	r Totals	76	164	2663	16.2	22

DID YOU KNOW ...

That the American and National Conference champions will meet for the 1972 NFL Championship in Super Bowl VII on January 14, 1973 at Los Angeles.

RANDY EDMUNDS



BIRTHDATE: 6-24-46

BIRTHPLACE: Washington, Ga. ACQUIRED: Via Waivers 1971

COLLEGE: Georgia Tech

HEIGHT: 6-2

WEIGHT: 225 PRO YEAR: 5

PRO CAREER: Miami's eighth round draft choice in '68 . . . started every game at left linebacker for two seasons before little injuries started to bother him . . . Dolphins "Unsung Hero" in '68 . . . picked up on waivers last year . . . recapturing rookie form. COLLEGE CAREER: Outstanding linebacker for Georgia Tech . . . set one season record of 128 tackles . . . brought down 285 ball carriers during career . . . had four interceptions, two returned for TDs.

CARL GARRETT





BIRTHDATE: 8-31-47
BIRTHPLACE: Denton, Texas
ACQUIRED: Draft (3rd in 1969)

COLLEGE: New Mexico Highlands

HEIGHT: 5-11 WEIGHT: 210 PRO YEAR: 4

PRO CAREER: Pats third round choice in '69 . . . had sensational '71 campaign as he led club in rushing, punt and kickoff return yards, and was second in pass receiving . . . No. 5 rusher in AFC last year . . . contributed 1699 yards to Patriots cause in '71 . . . had sensational rebound from 1970 season in which injuries proved handicap . . . freshman campaign was fantastic as he beat out O. J. Simpson (Buffalo) for rookie of the year honors . . . had 1909 yards to his credit in first season . . . one of the most exciting running backs in the game . . . can explode for the distance at any time.

COLLEGE CAREER: Led nation in scoring as a sophomore at New Mexico Highlands with 26 touchdowns . . . had 418 points as collegiate . . . gained 3862 yards during college career . . . career high of 1373 as senior . . . first three-time Little All-American since Eddie Lebaron . . . led NMH to three straight conference titles and two NAIA playoffs.

	KUSH	III			
Year Club	G	Att	Yds	Avg	TD
1969 Patriots	14	137	691	5.0	5
1970 Patriots	13	88	272	3.1	4
1971 Patriots	14	181	784	4.3	1
Career Totals	41	406	1747	4.3	10
	PASS REC	CEIVING			
Year Club		No	Yds	Avg	TD
1969 Patriots		29	267	9.2	2
1970 Patriots		26	216	8.3	0
1971 Patriots		22	265	12.0	1
Career Totals		77	748	9.7	3

	PUNT RE	TURNS			
Year Club	G	No	Yds	Avg	TD
1969 Patriots	14	12	159	13.3	0
1970 Patriots	13	17	168	9.9	0
1971 Patriots	14	8	124	15.5	0
Career Totals	41	37	451	12.2	0
	KICKOFF F	RETURNS	5		
Year Club		No	Yds.	Avg	TD
1969 Patriots		28	792	28.3	0
1970 Patriots		24	511	21.3	0
1971 Patriots		24	538	22.4	0
Career Totals		76	1841	24.2	0

BOB GLADIEUX

Running Back



BIRTHDATE: 1-2-47 BIRTHPLACE: Louisville, Ohio ACQUIRED: Draft (8th in 1969) COLLEGE: Notre Dame

HEIGHT: 5-10 WEIGHT: 195

PRO YEAR: 4

PRO CAREER: Patriots eighth round choice in 1969... waived to Buffalo the following year but reclaimed before season was over... fiery competitor who is very popular with fans... standout special teams performer... rushed for 175 yards last season... versatile and eager.

COLLEGE CAREER: Sensational career at Notre Dame . . . second highest scorer in ND's modern history . . . 15 TDs of '68 represent all-time high for school . . . second leading receiver in Irish history . . . starred in two post-season all-star games . . . outgained O. J. Simpson in final college game.

		RUSH	ING			
Year	Club	G	No	Yds	Avg	TD
1969	Patriots	10	0	0	0.0	0
1970	Buffalo/Pats	10	4	8	2.0	0
1971	Patriots	14	37	175	4.7	0
Caree	r Totals	34	41	183	4.5	0
		KICKOFF F	RETURNS			
Year	Club		No	Yds	Avg	TD
1969	Patriots		4	61	15.3	0
1970	Buffalo/Pats		0	0	0.0	0
1971	Patriots		6	85	14.2	0
Caree	r Totals		10	146	14.6	0

CHARLIE GOGOLAK

Kicker



BIRTHDATE: 12-29-44

BIRTHPLACE: Rabahiveg, Hungary

ACQUIRED: Trade 1970 COLLEGE: Princeton

HEIGHT: 5-10 WEIGHT: 161 PRO YEAR: 6

PRO CAREER: First kicker to be a first round draft choice when Redskins selected him in '66 . . . set Washington scoring record with 105 points as rookie ... leg injury in '67 forced tailspin ... picked up by Denver, traded to Pats early in 1970 season ... split kicking duties with Gino Cappelletti in first year ... led club in scoring last year.

COLLEGE CAREER: Great kicking career at Princeton . . . set seven NCAA records, including 50 straight extra points, 81 points in a season, and six field goals in one game . . . brother of Giants kicker, Peter.

		KIC	KING				
Year	Club	G	Xpm	Xpa	Fg	Fga	Pts
1966	Washington	14	39	41	22	34	105
1967	Washington	1	3	3	1	4	6
1968	Washington	14	30	31	9	19	57
1969			Did not	play			
1970	Patriots	6	5	5	2	7	- 11
1971	Patriots	14	28	28	12	21	64
Caree	r Totals	49	105	108	46	85	243

HALVOR HAGEN

Guard



BIRTHDATE: 2-4-47 BIRTHPLACE: Oslo, Norway ACQUIRED: Trade 1971 COLLEGE: Weber State

HEIGHT: 6-5 WEIGHT: 252 PRO YEAR: 4

PRO CAREER: Secured from Dallas via a 1971 trade ... moved into starting offensive guard spot and was big plus for the line ... Cowboys third round draft choice in '69 . . . played defense as rookie . . . switched to other side in '70 . . . can backup at center.

COLLEGE CAREER: Played one year of football at Shoreline Community Jr. College in Seattle before switching to Weber State . . . zoomed to 240 pounds and retained excellent speed . . . noted skier.

MIKE HAGGERTY

Offensive Tackle



BIRTHDATE: 10-14-45 BIRTHPLACE: Oak Ridge, Tenn. ACQUIRED: Trade 1971 COLLEGE: Miami HEIGHT: 6-3

WEIGHT: 0-3 PRO YEAR: 6

PRO CAREER: Picked up in a trade with Steelers prior to last season . . . was Pittsburgh's sixth choice in '67 . . . on NFL all-rookie team . . . made starting status in '70 . . . solid addition to Patriots offensive line.

COLLEGE CAREER: Started out at Univ. of Detroit but switched to Miami when latter dropped football . . . played in Liberty and North-South games . . . big man in standout Miami lines.

RICKIE HARRIS



BIRTHDATE: 5-15-43 BIRTHPLACE: St. Louis, Mo. ACQUIRED: Via Waivers 1971

COLLEGE: Arizona HEIGHT: 5-11 WEIGHT: 182 PRO YEAR: 8

PRO CAREER: Acquired via waivers in 1971 . . . Redskins signed him as a free agent in '65 . . . was Washington's MVP on defense two times . . . top punt and kickoff return man . . . has 3349 yards to his credit in these areas . . . has 12 interceptions in seven seasons . . . worked way to starting safety.

COLLEGE CAREER: Played flanker, defensive back, and return specialist at Arizona . . . Redskins ace Charley Taylor was his big booster . . . earned all-conference honors as sophomore . . . From East LA Jr. College.

		INTERCE	PTIONS			
Year	Club	G	No	Yds	Avg	TD
1965	Washington	14	1	34	34.0	1
1966	Washington	13	1	0	0.0	0
1967	Washington	14	1	0	0.0	0
1968	Washington	14	2	3	1.5	0
1969	Washington	14	4	81	20.3	0
1970	Washington	14	3	67	22.3	0
1971	Patriots	14	0	0	0.0	0
Caree	r Totals	97	12	185	15.4	1
		PUNT RE	TURNS			
Year	Club		No	Yds	Avg	TD
1965	Washington		31	377	12.2	1
1966	Washington		18	108	6.0	1
1967	Washington		23	208	9.0	0
1968	Washington		19	144	7.6	0
1969	Washington		14	158	11.3	1
1970	Washington		14	10	0.7	0
1971	Patriots		5	19	3.8	0
Caree	r Totals		124	1024	8.3	3

BILL HOBBS

Linebacker



BIRTHDATE: 9-18-46

BIRTHPLACE: Mt. Pleasant, Tex.

ACQUIRED: Trade 1972 COLLEGE: Texas A&M

HEIGHT: 6-0 WEIGHT: 221 PRO YEAR: 4

PRO CAREER: Eagles eighth round choice in '69 draft . . . came here in exchange for veteran Houston Antwine . . . played 37 games over three seasons . . . rated as one of the best special teams players in NFL . . . constant threat to block punts . . . great speed and durability.

COLLEGÉ CAREER: Product of Texas A & M where he was AP, UPI All-American for two years . . . Southwest Conference defensive player of the year as junior . . . played in Hula and Blue-Gray games.

DARYL JOHNSON

Cornerback



BIRTHDATE: 8-11-46

BIRTHPLACE: Richmond, Va. ACQUIRED: Draft (8th in 1968)

COLLEGE: Morgan State

HEIGHT: 5-11 WEIGHT: 187 PRO YEAR: 4

PRO CAREER: Coming back after a year's absence due to ankle injury . . . rated as extremely promising cornerback . . . was starter since rookie year of '68 when he was eighth round draft choice . . . very strong versus running game . . . challenges all receivers.

COLLEGE CAREER: All-everything at Morgan State where he played quarterback and defensive back . . . team never lost in his three years . . . NCAA small college player of the year . . . once threw three five TD passes in a game.

		INTERCE	PTIONS			
Year	Club	G	No	Yds	Avg	TD
1968	Patriots	14	1	- 11	11.0	0
1969	Patriots	14	2	23	11.5	0
1970	Patriots	14	2	51	25.5	0
1971	Patriots	0	0	0	0.0	0
Caree	r Totals	42	5	85	17.0	

STEVE KINER

Linebacker



BIRTHDATE: 6-12-47 BIRTHPLACE: Tampa, Fla. ACQUIRED: Trade 1971 COLLEGE: Tennessee

HEIGHT: 6-1 WEIGHT: 220 PRO YEAR: 3

PRO CAREER: Acquired in deal with Dallas in 1971... explosive special teams player for Cowboys as rookie after being club's No. 3 draft choice... moved into Pats starting lineup on weak side... AP defensive player of the week during '71... aggressive, all-out hitter... great blitzer... all-pro potential.

COLLEGE CAREER: Bear Bryant branded him the best Southeastern Conference linebacker since Lee Roy Jordan . . . two-time All-American . . . once made 12 tackles and intercepted two passes while playing with a broken wrist.

INTERCEPTIONS						
Year	Club	G	No	Yds	Avg	TD
1970	Dallas	14	1	28	28.0	0
1971	Patriots	14	4	25	6.3	0
Career	Totals	28	5	53	10.6	0

DID YOU KNOW ...

That Patriots General Manager Upton Bell is the youngest GM in the NFL at 34 years?.

IKE LASSITER



BIRTHDATE: 11-15-40
BIRTHPLACE: Wilson, N.C.
ACQUIRED: Trade 1970
COLLEGE: St. Augustine

COLLEGE: St. Augustine HEIGHT: 6-5

WEIGHT: 266 PRO YEAR: 10

PRO CAREER: Signed by Denver as free agent out of St. Augustine College in '62 . . . played three years for Broncos, four for Oakland before being traded to Pats . . . played in three AFL title games and one all-star clash . . . played in '67 Super Bowl game . . . big pass rush, strong against running game.

COLLEGE CAREER: Originally drafted by L.A. and then Dallas Texans . . . out of small college . . . All-America choice in '61 . . . St. Augustine's MVP as senior . . . also weight man on track team . . . played in All-American Bowl game.

ODELL LAWSON

Running Back



BIRTHDATE: 12-20-48
BIRTHPLACE: Ponca City, Okla.
ACQUIRED: Draft (7th in 1970)
COLLEGE: Langston College

HEIGHT: 6-3 WEIGHT: 218 PRO YEAR: 3

PRO CAREER: Seventh round choice in 1970 draft . . . voted Pats top rookie in '70 . . . filled in for Carl Garrett when bruised ribs hampered latter . . . was top kickoff return man as rookie . . . good pass receiver. COLLEGE CAREER: Racked up over 2000 yards on the ground for Langston College . . . considered excellent blocker . . . All-Oklahoma College Conference as both sophomore and senior . . . speed wowed fans.

		KOSHIIA	G			
Year	Club	G	Att	Yds	Avg	TD
1970	Patriots	14	56	99	1.8	0
1971	Patriots	2	8	8	1.0	-0
Career	Totals	16	64	107	1.7	0
		KICKOFF RET	URNS			
Year	Club		No	Yds	Avg	TD
1970	Patriots		25	546	21.8	0
1971	Patriots		2	47	23.5	0
Career	Totals		27	593	22.0	0

DID YOU KNOW . . .

That end Jim Colclough scored the Patriots first regular season touchdown on a 10-yard pass from Butch Songin in the first regular season AFL game ever played? Denver defeated Boston, 13-10 on Sept. 9, 1960.

BILL LENKAITIS



BIRTHDATE: 6-30-46

BIRTHPLACE: Cleveland, Ohio ACQUIRED: Via Waivers 1971

COLLEGE: Penn State

HEIGHT: 6-4 WEIGHT: 255 PRO YEAR: 5

PRO CAREER: Picked up on waivers prior to the 1971 season . . . San Diego's second round choice in 1968 . . . played 29 games over three seasons for Chargers . . . extremely strong . . . backup man at center . . . solid special team performer.

COLLEGE CAREER: Offensive captain at Penn State as senior . . . earned nationwide attention as collegiate . . . played in Gator Bowl and two post-season all-star games as senior.

ART McMAHON

Safety



BIRTHDATE: 2-24-46
BIRTHPLACE: Newark, N.J.
ACQUIRED: Draft (15th in 1968)
COLLEGE: No. Carolina State

HEIGHT: 6-0 WEIGHT: 190 PRO YEAR: 4


PRO CAREER: One of the most promising defensive backs in Patriots field until injury jinx hit . . . missed half of '70 season, all of the 1971 campaign . . . had 22 interceptions in first 29 games . . .standout special teams performer.

COLLEGE CAREER: Pats 15th round draft choice in the 1968 meeting . . . defensive captain at North Carolina State . . . played three varsity seasons . . . two-time all-Conference choice.

	INTERCEP	TIONS			
Club	G	No	Yds	Avg	TD
Patriots	12	2	27	13.5	0
Patriots	10	0	0	0.0	0
Patriots	7	1	72	72.0	0
Patriots	Did	not Play			
r Totals	29	3	99	33.0	0
	Patriots Patriots Patriots	Club G Patriots 12 Patriots 10 Patriots 7 Patriots Did	Patriots 12 2 Patriots 10 0 Patriots 7 1 Patriots Did not Play	Club G No Yds Patriots 12 2 27 Patriots 10 0 0 Patriots 7 1 72 Patriots Did not Play	Club G No Yds Avg Patriots 12 2 27 13.5 Patriots 10 0 0 0.0 Patriots 7 1 72 72.0 Patriots Did not Play

JACK MAITLAND

Running Back



BIRTHDATE: 2-2-48
BIRTHPLACE: Pittsburgh, Pa.
ACQUIRED: Via Waivers 1971

COLLEGE: Williams

HEIGHT: 6-2 WEIGHT: 211 PRO YEAR: 3

PRO CAREER: Claimed on waivers from Baltimore Colts in 1971 . . . top running back reserve on squad ... had standout rookie year for the Colts ... excellent special teams performer.

COLLEGE CAREER: Colts 16th round draft choice in 1970 . . . well-known throughout New England as star running back at Williams . . . Little All-American and three times All-East.

	RUSHI	ING			
Year Club	G	Att	Yds	Avg	TD
1970 Baltimore	14	74	209	2.8	1
1971 Patriots	14	13	25	1.9	1
Career Totals	28	87	234	2.7	2
	PASS REC	EIVING			
Year Club		No	Yds	Avg	TD
1970 Baltimore		9	67	7.4	1
1971 Patriots		1	6	6.0	0
Career Totals		10	73	7.3	1

ART MAY

Defensive Tackle



BIRTHDATE: 11-16-48
BIRTHPLACE: Bessemer, Ala.
ACQUIRED: FA 1971

COLLEGE: Tuskegee


HEIGHT: 6-3 WEIGHT: 255 PRO YEAR: 2

PRO CAREER: Dropped by Cincinnati on the final cut before the 1971 season, picked up by the Pats . . . big, strong, hard-hitting lineman who moved into starting end spot when Ike Lassiter was hurt . . . regarded as a real comer.

COLLEGE CAREER: Bengals fifth round draft choice . . . three year starter at Tuskegee . . . great natural ability . . . had 79 tackles and 100 assists as senior . . . all-conference three times.

MIKE MONTLER

Offensive Tackle



BIRTHDATE: 1-10-44
BIRTHPLACE: Columbus, Ohio
ACQUIRED: Draft (2nd in 1969)

COLLEGE: Colorado HEIGHT: 6-5

WEIGHT: 254 PRO YEAR: 4

PRO CAREER: Became a starter as a rookie and has never lost this stature . . . converted from tackle to guard in first year . . . moved back to tackle in '71 and did standout job . . . former Marine is extremely strong and very portable.

COLLEGE CAREER: Played with San Diego Marine Base team before returning to college . . . All-American as senior, as well as several other all-star teams . . . Pats second round pick in '69.



BIRTHDATE: 5-5-42

BIRTHPLACE: Washington, D.C. ACQUIRED: Draft (4th in 1964)

COLLEGE: Holy Cross

HEIGHT: 6-4 WEIGHT: 254 PRO YEAR: 9

PRO CAREER: One of the steadiest, most dependable and outstanding players in Patriots history . . . Pats rookie of the year in '65 . . . Unsung hero in '66 . . . all-star every year as a pro . . . one of the top three centers in NFL . . . great pass blocker . . . offensive team captain . . . Club's top Goodwill Ambassador . . . made trip to Viet Nam for NFL to visit with servicemen. COLLEGE CAREER: Pats 4th draft choice in '64 . . . outstanding center and linebacker for HC . . . three year starter . . . AP All-East and Williamson All-America choice . . . played in College all-star and Senior Bowl games.

ROLAND MOSS

Tight End



BIRTHDATE: 9-20-46

BIRTHPLACE: St. Matthews, S.C. ACQUIRED: Via Waivers 1971

COLLEGE: Toledo HEIGHT: 6-4 WEIGHT: 230 PRO YEAR: 4

PRO CAREER: Served with three teams before he was acquired as free agent by Pats prior to '71 season . . . originally drafted by Colts . . . has played in 26 games over three seasons . . . converted back to tight end by Pats.

COLLEGE CAREER: Baltimore's seventh round choice after brilliant career at Toledo . . . great schoolboy receiver . . . turned to running back in college . . . excellent college receiver.

		PASS REC	EIVING			
Year	Club	G	No	Yds	Avg	TD
1969	Baltimore	6	0	0	0.0	0
1970	S.DBuff,	6	2	31	15.5	0
1971	Patriots	14	9	124	13.8	1_
Caree	r Totals	26	11	155	14.1	1
		KICKOFF F	RETURNS			
Year	Club		No	Yds	Avg	TD
1969	Baltimore		0	0	0.0	0
1970	S.DBuff.		7	131	18.7	0
1971	Patriots		0	0	0.0	0
Caree	r Totals		7	131	18.7	0

DID YOU KNOW ...

That in 1967 Jim Nance became the only AFL rushing champion to successfully defend his title?

JIM NANCE

Running Back



BIRTHDATE: 12-30-42 BIRTHPLACE: Indiana, Pa.

ACQUIRED: Draft (19th in 1965)

COLLEGE: Syracuse

HEIGHT: 6-0 WEIGHT: 235 PRO YEAR: 8

PRO CAREER: The 11th ranking rusher in NFL history with 5323 yards to his credit . . . only eight players in game's history have scored more TD's than Bo's 45 . . . his 1458 yards in '66 was the best ever in the old AFL . . . all-everything in 1966 . . . powerhouse running who can turn it on when necessary . . . passed 5000 yard mark with 50-yard TD run against Jets.

COLLEGE CAREER: Pats 19th round choice in '65 . . . may be the most incredible pick in club's history . . . All-American at Syracuse . . . also collegiate heavyweight wrestling champ.

		RUSI	HING			
Year	Club	G	Att	Yds	Avg	TD
1965	Patriots	14	111	321	2.9	5
1966	Patriots	14	299	1458	4.9	- 11
1967	Patriots	14	269	1216	4.5	7
1968	Patriots	12	177	593	3.4	4
1969	Patriots	14	193	750	3.9	6
1970	Patriots	13	145	522	3.6	7
1971	Patriots	13	129	463	3.6	5
Caree	r Totals	94	1323	5323	4.0	45
		PASS RE	CEIVING			
Year	Club		No	Yds	Avg	TD
1965	Patriots		12	83	6.9	0
1966	Patriots		8	103	12.9	0
1967	Patriots		22	196	8.9	1
1968	Patriots		14	51	3.6	0
1969	Patriots		29	168	5.8	0
1970	Patriots		26	148	5.7	0
1971	Patriots		18	95	5.3	0
Caree	r Totals		129	844	6.5	1

TOM NEVILLE

Offensive Tackle



BIRTHDATE: 8-12-43

BIRTHPLACE: Montgomery, Ala. ACQUIRED: Draft (7th in 1965) COLLEGE: Mississippi State

HEIGHT: 6-4 WEIGHT: 260 PRO YEAR: 7

PRO CAREER: Quiet but solid performer of the Pats line . . . has missed only one game since joining club in '65 . . . fires out with great authority . . . excellent pass blocker . . . takes on best defensive linemen week in and week out.

COLLEGE CAREER: Three year regular at Miss. State . . . two time All-SEC selection . . . second team All-America choice . . . played in Liberty Bowl and Blue-Gray game . . . 7th round choice.

JOHN OUTLAW



BIRTHDATE: 1-8-45

BIRTHPLACE: Clarksdale, Miss. ACQUIRED: Draft (10th in 1968)

COLLEGE: Jackson State

HEIGHT: 5-10 WEIGHT: 180 PRO YEAR: 4

PRO CAREER: Missed entire rookie season with knee injury . . . rebounded to play 14 games over next two years and then move into starting spot in '71 when Daryl Johnson injured his ankle . . . fastest guy on squad.

COLLEGE CAREER: Pats 10th round choice in '68 draft . . . led NAIA in punt returns in 1966 with 27.4 average . . . three year starter at running back . . . switched to defensive back as senior.

		INTERCE	PTIONS			
Year	Club	G	No	Yds	Avg	TD
1969	Patriots	9	0	0	0.0	0
1970	Patriots	5	0	0	0.0	0
1971	Patriots	14	3	89	29.7	1
Caree	r Totals	28	3	89	29.7	1

JIM PLUNKETT

Quarterback



BIRTHDATE: 12-5-47

BIRTHPLACE: San Jose, Cal. ACQUIRED: Draft (1st in 1971)

COLLEGE: Stanford

HEIGHT: 6-2 WEIGHT: 220 PRO YEAR: 2

PRO CAREER: Lived up to all his advance billings during his rookie year of '71—and then some . . . stepped in as starter and accomplished an NFL first of leading offense in every play of all 14 games . . . selected as AFC's rookie of the year—and flock of other honors . . . under proper grooming, learned with each game to become complete quarterback . . . only Giants' Charley Conerly threw more TD passes as a rookie . . . durable and tough performer who earned respect of his teammates by great leadership.

COLLEGE CAREER: No. 1 player chosen in the 1971 draft . . . made every All-American team as senior . . . 1970 Heisman Trophy and Maxwell Trophy winner . . . College player of the year . . . holds a number of Conference and NCAA passing records . . . led Stanford to spectacular Rose Bowl upset win over Ohio State . . . played in four all-star games.

			PASSI	NG				
Year	Club	G	Att	Comp	Yds	Int	Pct	TD
1971	Patriots	14	328	158	2158	16	48.2	19
			RUSHI	NG				
Year	Club			Att	Yds	A	vg	TD
1971	Patriots			45	210		4.7	0

Cornerback

PERRY PRUETT



BIRTHDATE: 3-7-49

BIRTHPLACE: Dallas, Texas ACQUIRED: FA 1971

COLLEGE: No. Texas State


HEIGHT: 5-11 WEIGHT: 175 PRO YEAR: 2

PRO CAREER: Has the makings of a fine cornerback prospect who learned a lot during his rookie year of '71 . . . took part in 11 games as reserve and special teams performer . . . determined to make the grade.

COLLEGE CAREER: Outstanding athlete at North Texas State . . . feels his collegiate career was somewhat over-shadowed by Leonard Dunlap who was Colts first round pick in '71.

DAVE ROWE

Defensive Tackle



BIRTHDATE: 6-20-45 BIRTHPLACE: Neptune, N.J. ACQUIRED: Trade 1971 COLLEGE: Penn State

HEIGHT: 6-7 WEIGHT: 280 PRO YEAR: 6

PRO CAREER: Saints second round draft choice in '67 . . . Immediate starter . . . traded to Oilers after a '70 campaign and then to Patriots . . . big, strong, great pursuit and pass rush . . . all-Pro in '68 . . . stepped into starting spot with Pats and has great future.

COLLEGE CAREER: Two-year starter at Penn. State . . . 2nd team all-East and honorable mention All-America . . . made most all-opponent teams . . . played in E-W and Hula Bowl games.

REGGIE RUCKER

Wide Receiver



BIRTHDATE: 9-21-47

BIRTHPLACE: Washington, D.C. ACQUIRED: Via Waivers 1971

COLLEGE: Boston Univ.

HEIGHT: 6-2 WEIGHT: 195 PRO YEAR: 3

PRO CAREER: Picked up from the Giants after the New Yorkers had grabbed him from Dallas . . . on taxi squad with Cowboys as rookie, stepped into Lance Rentzel's shoes as sophomore and did fine job . . . injured foot hurt progress in '71.

COLLEGE CAREER: Three spot standout at Boston Uni-

versity . . . won fame on the Hub scene as a receiver and return sensation . . . baseball and basketball star.

PASS RECEIVING						
Year	Club	G	No	Yds	Avg	TD
1970	Dallas	7	9	200	22.2	1
1971	Patriots	5	4	52	13.0	1
Caree	r Totals	12	13	252	194	

CLARENCE SCOTT

Safety



BIRTHDATE: 5-5-44

BIRTHPLACE: Norristown, Pa.

ACQUIRED: FA 1969 COLLEGE: Morgan State HEIGHT: 6-1

WEIGHT: 186 PRO YEAR: 4

PRO CAREER: Early season injury limited him in just five games in '71 . . . was acquired as a free agent in '69 . . . became starter in sophomore season . . . real hitter who is gunning for big comeback in '72.

COLLEGE CAREER: Played in same backfield as Pats Daryl Johnson at Morgan State . . . tried out with Houston as free agent . . . great collegiate career.

INTERCEPTIONS

HAILKOLI	110113			
G	No	Yds	Avg	TD
14	0	0	0.0	0
14	1	18	18.0	0
5	0	0	0.0	0
33	1	18	18.0	0
KICKOFF R	ETURNS			
	No	Yds	Avg	TD
	6	43	7.2	0
	0	0	0.0	0
	0	0	0.0	0
	6	43	7.2	0
	14 14 5 33	14 0 14 1 5 0 33 1 KICKOFF RETURNS No 6 0	14 0 0 14 1 18 5 0 0 33 1 18 KICKOFF RETURNS No Yds 6 43 0 0 0 0	14 0 0 0 0.0 14 1 18 18.0 5 0 0 0.0 33 1 18 18.0 KICKOFF RETURNS No Yds Avg 6 43 7.2 0 0 0.0 0 0 0.0

RON SELLERS

Wide Receiver



BIRTHDATE: 2-5-47
BIRTHPLACE: Jacksonville, Fla.
ACQUIRED: Draft (1st in 1969)

COLLEGE: Florida State

HEIGHT: 6-4 WEIGHT: 195 PRO YEAR: 4

PRO CAREER: Coming off injury that restricted him to 10 games in '71 . . . caught only 14 passes . . . off-season training has developed speed and stronger legs . . . excellent target who has good moves and ability to make the spectacular catch . . . improving.

COLLEGE CAREER: Patriots No. 1 draft choice in '69 . . . 3598 receptions yards is still NCAA record . . . caught 212 passes for 23 scores . . . two-time All-America choice . . . made every all team in country.

LEN ST. JEAN



BIRTHDATE: 10-27-41

BIRTHPLACE: Newberry, Mich. ACQUIRED: Draft (9th in 1964)

COLLEGE: Northern Michigan

HEIGHT: 5-11 WEIGHT: 250 PRO YEAR: 9

PRO CAREER: Going into his ninth season with the Pats . . . started on defense, was sensation on special teams . . . extremely strong . . . permanent fixture at guard since being moved to offense . . . one of the fastest lineman on squad . . . all-star in 1966.

COLLEGE CAREER: Four year starter at Northern Michigan . . . fullback as freshman, three seasons as defensive end . . . ranks among school's all-time best . . . NAIA All-American, on Williamson all team.

ALFRED SYKES

Wide Receiver



BIRTHDATE: 12-20-47

BIRTHPLACE: Tallahassee, Fla. ACQUIRED: Draft (14th in 1971)

COLLEGE: Florida A&M

HEIGHT: 6-2 WEIGHT: 170 PRO YEAR: 2

PRO CAREER: Played in just four games during his rookie year of '71'... had just one reception ... has great speed and moves to do the job ... needs experience to make the grade.

COLLEGE CAREER: One of the all-time best wide receivers to come from the Rattler squad . . . four years on varsity . . . caught 50 passes for 694 yards as senior . . . had 79-yard job against Tampa.

MIKE TALIAFERRO

Quarterback



BIRTHDATE: 7-26-41 **BIRTHPLACE:** Houston, Texas ACQUIRED: Trade 1968


COLLEGE: Illinois HEIGHT: 6-2 WEIGHT: 205 PRO YEAR: 9

PRO CAREER: Spent entire '71 season as backup man for Jim Plunkett . . . was behind Joe Kapp the previous year . . . came to Pats in 1968 deal with Jets after Joe Namath had been given the qb job . . . threw 19 TD passes in '69 . . . strong arm and capable leader . . . Comeback player of year in '69.

COLLEGE CAREER: Originally drafted by both Jets and Giants after brilliant career at Illinois . . . led Rose Bowl victory as senior . . . academic All-Big Ten and many other all-star teams.

Wide Receiver

RANDY VATAHA



BIRTHDATE: 12-4-48

BIRTHPLACE: Santa Maria, Cal.

ACQUIRED: FA 1971 COLLEGE: Stanford

HEIGHT: 5-10 WEIGHT: 176 PRO YEAR: 2

PRO CAREER: Rams draft choice dropped in pre-season . . . had less than two weeks to make the grade with Patriots . . . came through in sensational fashion as he teamed with former Stanford mate Jim Plunkett . . . led club in receiving in '71, third in the AFC . . . one of three Pats on all-rookie team . . . great speed and uncanny ability to get open . . . immediate hit with Pats fans . . . Unitas Award winner.

COLLEGE CAREER: Two years at Stanford from Golden West J.C. . . . made all-Coast and Pacific Eight . . . caught 83 Plunkett passes for 1535 yards, one for 97 yards . . . helped Rose Bowl upset.

		PASS REC	EIVING			
Year	Club	G	No	Yds	Avg	TD
1971	Patriots	14	51	872	17.1	9

DON WEBB

Safety



BIRTHDATE: 5-22-39

BIRTHPLACE: Jefferson City, Mo. ACQUIRED: Draft (24th in 1961)

COLLEGE: Iowa State

HEIGHT: 5-10 WEIGHT: 182 PRO YEAR: 12

PRO CAREER: The senior member of the Patriots squad ... joined team back in 1961 ... regarded as a deadly and punishing tackler ... played corner before being switched to safety ... one of the fastest in the league ... Sargent Award winner last year ... was Unsung Hero in '69 ... all-star in '69.

COLLEGE CAREER: Pats 24th round choice in 1961 . . . doubled as receiver and defensive back at lowa State . . . caught 77 passes for 720 yards during his career . . . honorable mention UPI and AP all teams.

		INTERCE	TIONS			
Year	Club	G	No	Yds	Avg	TD
1961	Patriots	14	5	153	30.6	2
1962	Patriots	14	0	0	0.0	0
1963	Patriots		Did Not	Play		
1964	Patriots	14	6	43	7.2	0
1965	Patriots	14	2	45	22.5	0
1966	Patriots	14	1	0	0.0	0
1967	Patriots	14	4	91	22.8	0
1968	Patriots	10	0	0	0.0	0
1969	Patriots	14	2	32	16.0	0
1970	Patriots	14	1	2	2.0	0
1971	Patriots	12	0	0	0.0	0
Career	Totals	134	21	366	17.4	2

d

DENNIS WIRGOWSKI



BIRTHDATE: 9-20-47

BIRTHPLACE: Bay City, Mich. ACQUIRED: Draft (9th in 1970)

COLLEGE: Purdue HEIGHT: 6-5

WEIGHT: 257 PRO YEAR: 3

PRO CAREER: Played all 14 games as a rookie in 1970 but injury cut him back to nine in '71 . . . has proven his ability to be one of the best defensive linemen — inside or outside — in the league . . . very strong, good pass rush . . . backup snapper.

COLLEGE CAREER: Outstanding player at Purdue . . . MVP on freshman team as tight end . . . two-way performer as sophomore, concentrated on defensive end for two seasons . . . always very versatile.

TOP 15 PLAYERS—GAMES PLAYED

(REGULAR SEASON ONLY)

Player	Pos.	No. Games	Years Playe
Gino Cappelletti	K-WR	155	1960-70
Jimmy Hunt	DT	144	1960-70
Houston Antwine	DT	139	1961-71
Don Webb*	DB	134	1961-71
Jimmy Colclough	WR	128	1960-68
Charlie Long	OT	126	1961-69
Larry Eisenhauer	DE	117	1961-69
Bob Dee	DE	114 (c)	1960-67
Jon Morris*	С	112 (c)	1964-71
Len St. Jean*	G	112 (c)	1964-71
Larry Garron	HB	111	1960-68
Tommy Addison	LB	110	1960-67
Tommy Neville*	OT	97	1965-71
Babe Parilli	QB	96	1961-67
Jim Nance*	RB	94	1965-71

^{*} denotes players still active.

PATRIOTS ALL-PROS

1960: Tom Addison (LB); Ross O'Hanley (DB)

1961: Charlie Leo (G)

1963: Babe Parilli (QB); Larry Eisenhauer (DE); Nick Buoniconti (LB); Tom Addison (LB)

1964: Babe Parilli (QB); Larry Eisenhauer (DE); Nick Buoniconti (LB); Tom Addison (LB)

1965: Nick Buoniconti (LB)

1966: Jim Nance (RB); Gino Cappelletti (K); Larry Eisenhauer (DE); Houston Antwine (DT); Nick Buoniconti (LB)

1967: Jim Nance (RB); Nick Buoniconti (LB)

1968: Jim Whalen (TE)

⁽c) denotes consecutive games played.

1972 DRAFT CHOICES

STEVE BEYRLE

Guard



BIRTHDATE: 6-15-50

BIRTHPLACE: Hutchinson, Kan. ACQUIRED: Draft (8th in 1972)

COLLEGE: Kansas State

HEIGHT: 6-4 WEIGHT: 245

The 195th player selected at the 1972 meeting . . . No. 3 ranked center in CEPO ratings . . . chosen on the basis of his size and speed . . . projected as offensive guard . . . Nebraska's All-American Rich Glover rated Steve the best offensive center he faced all season . . . rated as strongest lineman on Wildcat squad . . . book says he's classic pro type pass protector . . . played in Blue-Gray and Senior Bowl games.

RON BOLTON

Cornerback



BIRTHDATE: 4-16-50

BIRTHPLACE: Petersburg, Va. ACQUIRED: Draft (5th in 1972)

COLLEGE: Virginia State

HEIGHT: 6-2 WEIGHT: 180

The 124th player chosen . . . has 9.8 speed for the 100 and 4.4 for 40 . . . fluid, smooth runner who can play bump-and-run . . . challenges all receivers . . . extremely quick in open field to earn nickname "The Roach" . . . also known as the "Gamebreaker" for clutch plays . . . very good diagnosis ability, excellent reactions . . . likes to hit and is sure tackler in open field . . . had 19 interceptions during college career.

MEL CARAWAY

Cornerback



BIRTHDATE: 9-24-48

BIRTHPLACE: Dallas, Texas

ACQUIRED: Draft (10th in 1972)

COLLEGE: NE Oklahoma

HEIGHT: 5-11 WEIGHT: 183

The 245th player selected . . . drafted for his speed and quickness . . . three year starter who has explosive speed and extremely quick feet . . . has done a 9.3 100 and 20.7 for 220 . . . was super trackman in college . . . sure open field tackler . . . had 29 unassisted tackles during last season . . . very aggresive competitor . . . may be fastest Patriot since John Outlaw.

RODNEY CASON

Offensive Tackle



BIRTHDATE: 2-9-50

BIRTHPLACE: San Angelo, Texas ACQUIRED: Draft (11th in 1972)

COLLEGE: Angelo State

HEIGHT: 6-5 WEIGHT: 255

The 269th player selected . . . has ideal size for offensive lineman . . . reacts very quickly under fire . . . rated top straight ahead blocker who plays it very aggressively at the line . . . is very good down field blocker and excellent at pass protection . . . super strength in his upper body . . . hailed by some as the best small college lineman in the country . . . two-time NAIA All-America choice, three year starter.

ERIC DAHL

Defensive Back



BIRTHDATE: 5-6-50

BIRTHPLACE: San Francisco, Cal. ACQUIRED: Draft (16th in 1972)

COLLEGE: San Jose State

HEIGHT: 5-11 WEIGHT: 205

The 400th player chosen . . . most clubs eyed him as a wide receiver but Pats have him penciled in as a defensive back . . . played free safety at Washington State for two years before transferring to San Jose State . . . 4.8 speed in gear . . . as wide receiver at SJS, he had 18.9 yard average as junior, 20.9 on team-leading 27 catches as senior . . . great speed and excellent hands . . . second team All-PCAA.

	PASS RECEIVING			
Year	No	Yds	Avg	TI
1970	16	303	18.9	1
1971	27	563	20.9	
Totals	43	868	20.2	9

CLARK HOSS

Tight End



BIRTHDATE: 2-19-49
BIRTHPLACE: Portland, Ore.

ACQUIRED: Draft (7th in 1972)

COLLEGE: Oregon State

HEIGHT: 6-8 WEIGHT: 237

The 165th player picked caught 46 passes for 600 yards during two year varsity stint with "non-passing" team . . . rated as fourth tight end in CEPO Listing . . . big target who knows how to use 4.9 speed once he has the ball . . . can catch in traffic . . .

he thinks he can do it in the pro ranks with blocking ability . . . weight program stacked 30 pounds on his frame over two year period.

	PASS RECEIVING			
Year	No	Yds	Avg	TD
1970	22	316	14.4	2
1971	24	284	11.8	4
Totals	46	600	13.1	6

MIKE KELSON

Offensive Tackle



BIRTHDATE: 10-21-48
BIRTHPLACE: Lexington, Va.
ACQUIRED: Draft (9th in 1972)

COLLEGE: Arkansas

HEIGHT: 6-4 WEIGHT: 255

The 220th player selected . . . size and speed make him strong contender for "Protect Plunkett Platoon" . . . 11th ranked tackle in CEPO ratings . . . great drive off the mark, excellent blocker . . . born in Lexington, Va. in what was once Andrew Jackson's home . . . tri-captain of '71 Razorbacks . . . leader of the big, fast Arkansas offensive line . . . two-time Academic All-Conference . . . player in three bowl games.

JOEL KLIMEK

Linebacker



BIRTHDATE: 5-1-47
BIRTHPLACE: Seanor, Pa.

ACQUIRED: Draft (15th in 1972)

COLLEGE: Pittsburgh

HEIGHT: 6-2 WEIGHT: 225

The 375th player chosen . . . story-book type of player . . . academic problems forced him to leave school in '66 . . . went to work in coal mine, joined the Army, twice-wounded (once just over the heart) and five times decorated in Viet Nam . . . returned to school to become Dean's List student and outstanding pass receiver . . . tough, hard-nosed competitor who will be tested as a linebacker by Pats.

	PASS RECEIVING			
Year	No	Yds	Avg	TD
1970	28	329	11.8	1
1971	39	452	11.6	1
Totals	67	781	11.7	

NIN YOU KNOW . . .

That the first NFL player draft was held in 1936. The first college player drafted was halfback Jay Berwanger (U. of Chicago) by the Philadelphia Eagles' owner Bert Bell, father of Pats GM Upton Bell.

Wide Receiver

TOM REYNOLDS



BIRTHDATE: 4-11-49

BIRTHPLACE: Pasadena, Cal.

ACQUIRED: Draft (2nd in 1972)

COLLEGE: San Diego State

HEIGHT: 6-3 WEIGHT: 200

Patriots top choice, 49th player selected . . . two-time Jr. All-America choice . . . caught NCAA record of 18 TD passes in '69 . . . In 7½ games he grabbed 50 passes . . . his 6.7 catches per game last year ranked him No. 1 in the country . . . great speed and moves, strong runner . . . first team all-PCC and Time All-American . . . College coach thinks he has more potential than Elmo Wright (Chiefs) and J. D. Hill (Bills).

PASS RECEIVING

TASS RECEIVING					
Year	No	Yds	Avg	TD	
1969	50	885	17.7	18	
1971	67	1070	16.0	7	
Totals	117	1955	16.7	25	

ED RIDEOUT

Wide Receiver



BIRTHDATE: 3-14-50

BIRTHPLACE: Medford, Mass. ACQUIRED: Draft (14th in 1972)

COLLEGE: Boston College

HEIGHT: 5-11 WEIGHT: 190

The 350th player selected, only local product chosen by Pats . . . great all-around athlete . . . second in nation in punt returns with 18.1 average . . . has 4.6 speed for 40 . . . great hands, super moves . . . played defensive back as a sophmore . . . quick accelleration off the line . . . spent two seasons as premier pass receiver . . . electrifying performer who can break things open in a flash . . . also a return specialist.

KICKOFF RETURNS

Tear	No	T ds	Avg	טו
1969	25	557	22.2	- 1
1970	6	130	21.6	0
1971	6	132	22.0	0
Totals	37	819	22.1	1
	PUNT RETURNS			
Year	No	Yds	Avg	TD
1969	9	185	9.7	0
1970	9	257	28.5	2
1971	15	272	18.1	1
Totals	33	714	21.6	3
	PASS RECEIVING			
Year	No	Yds	Avg	TD
1970	15	157	10.5	0
1971	27	430	15.9	3

587

14.0

JOHN TARVER

Running Back



BIRTHDATE: 1-1-49

BIRTHPLACE: Bakersfield, Cal. ACQUIRED: Draft (7th in 1972)

COLLEGE: Colorado

HEIGHT: 6-3 WEIGHT: 227

The 166th player chosen . . . ran for more than 1900 yards in junior college . . . considers himself a better blocking back than any player he saw in any bowl game last New Year's Day . . . clocked in 4.5 . . . says he is faster than Penn State's Lydell Mitchell . . . nicknamed the "Battering Buffalo" for his power running . . . can catch the ball coming out of the backfield . . . ran for 1327 yards for Colorado.

RU	SH	IIN	G

rear	NO	T as	AVG	טו
1970	137	650	4.7	8
1971	122	677	5.5	6
Totals	259	1327	5.2	14

JIM WHITE

Defensive End



BIRTHDATE: 9-5-48
BIRTHPLACE: Chicago, III.

ACQUIRED: Draft (3rd in 1972)

COLLEGE: Colorado State

HEIGHT: 6-3 WEIGHT: 256

Pats second choice, 73rd player selected . . . could be the most explosive defensive rookie in the NFL . . . amazed everyone at spring camp with his fast sprint . . . starter for Vancouver for two years . . . considered one of the best defensive linemen in CFL . . . can play inside or outside but fingered for latter . . . could be the fastest defensive lineman in pro ball . . . intense, dedicated player with great ability.

PATRIOTS ROAD HEADQUARTERS

Pre-season:		
City	Hotel	Telephone
Oakland	Marriott (Berkeley)	(415) 548-7920
Philadelphia	Marriott	(215) 667-0200
Denver [.]	Hilton	(303) 266-3911
Regular seasor	n:	
Buffalo	Charter House	(716) 634-2700
Pittsburgh	Hilton	(412) 391-4600
New York	Essex House	(212) 247-0300
Miami	Sonesta Beach	(305) 361-2021
Baltimore	Hilton Inn	(301) 752-1100
New Orleans	Marriott	(504) 581-1000
Denv e r	Continental	(303) 433-6677

FREE AGENTS' BIOGRAPHIES

SAM ADAMS G Prairie View Ht: 6-4 Wt: 252 Born: 9-20-48 at Jasper, Texas Promising offensive lineman who was a standout performer for three years at Prairie View . . . originally drafted by Los Angeles in '70 . . . picked up by the Pats prior to opening of '71 season.

HENRY ADOLFI

Ht: 6-3 Wt: 215

Born: 1-6-50 at Rome, N.Y.

Three year veteran at Amherst College . . . also filled in as center . . . good speed and mobility with excellent quickness . . . had six interceptions and five blocked punts to his credit.

JOSH ASHTON

Ht: 6-1 Wt: 205 Born: 8-24-49 at Eagle Lake, Texas

Patriots 9th round choice in '71 . . . speed merchant running back at Tulsa . . . played last season with BC Lions in CFL . . . great speed and potent outside threat . . . Tulsa's leading rusher for two seasons with 1536 yards . . . grabbed 29 passes for 367 yards . . . also serves as return specialist.

BRIAN BAIMA WR The Citadel Ht: 6-0 Wt: 190 Born: 4-14-49 at Los Angeles, Calif. Number one receiver in the nation in total yards in '71 with 1230 . . . runnerup in receptions with 63 . . . had 13 TD grabs last season . . . player of the year in Southern Conference, honorable mention All-America . . . great speed.

HANK BARTON

DE Portland State

Ht: 6-7 Wt: 240 Born: 3-18-47 at Beird, Oregon

Signed by Patriots as a free agent a year ago . . .

injury put him on the shelf for the entire 1971 season

. . . big, strong defensive end who has all the necessary
tools . . . he's looking for a strong comeback this year.

MARK BECKER DB/K Holy Cross Ht: 6-0 Wt: 185 Born: 12-4-50 at Buffalo, N.Y. Two-way projection as punter and defensive back . . . had a 40.5 average as Holy Cross' No. 1 kicker last season . . . had punting job for three years . . . 41.5 average as junior was 4th best in country . . . once had an 80-yarder.

MARC BLACK RB Texas A & M Ht: 6-2 Wt: 215 Born 10-22-48 at El Paso, Texas Backup running back at Texas A & M where he never did reach full potential . . . excellent speed . . . top track man who missed spring practice each year in order to throw javelin . . . had 584 rushing yards and 164 receiving yards to his credit over three varsity years.

DICK BLANCHARD LB Tulsa Ht: 6-3 Wt: 225 Born: 1-17-49 at Waukesha, Wisc.

Wide receiver in high school, switched to strong side linebacker at Tulsa . . . three year starter and two-time all-Missouri Valley choice . . . exceptionally mobile, tops at pass cover . . . made 310 tackles during his career.

DOUG CAMPBELL

Ht: 6-3

Wt: 205

Born: 11-3-50 at Hornell, N.Y.

Ithaca coach says he's the best running quarterback
he's seen in 20 years . . . shattered a flock of school
records . . . will be tested at a running back spot . . .
ran for 170 first downs on third and fourth down plays
. . . clutch performer . . . rushed for 1598 yards and

passed for a total of 1010 more over two year span.

PETER CHARTSCHLAA K Bennington College Ht: 5-10 Wt: 160 Born: 4-17-49 at LaPlata, Argentina A native of Argentina . . . product of Barrington, R.I. College where he was an outstanding soccer player . . . all-time NCAA soccer scoring king with 144 goals over four year career . . . impressed scouts during Schaefer Stadium workout.

BRIAN DOWLING QB Yale Ht: 6-2 Wt: 210 Born: 4-1-47 at Cleveland Hgts., Ohio Originally drafted by Vikings in '69 . . . joined Patriots as free agent in 1970 . . . has been reserve quarter-back on taxi squad ever since . . . brilliant collegiate at Yale . . . set nine records for Eli and two league marks . . . passed for 2335 yards and 30 scores . . . paced undefeated season in senior year . . . good scrambler who can run with the ball.

ALAN DURKOVIC G Boston University Ht: 6-4 Wt: 250 Born: 3-21-50 at Passaic, N.J. Tight end and punter for Boston University . . . will be tested as a guard . . . great size and was excellent blocker as TE for Terriers . . . caught 46 passes for 729 yards and seven scores . . . 40 yard punting average for two years.

STEVE GOEPEL QB Colgate Ht: 6-2 Wt: 205 Born: 1-22-49 at River Edge, N.J. Formerly with the Dallas cab squad . . . Cowboys 12th pick in '71 . . . three year quarterback starter at Colgate where he authored nine new records . . . In senior year he hit on 44.3 of his passes (137 comp) for 1802 yards and 15 TDs . . . three year totals of 3336 yds. and 25 scores . . . can also punt and place kick . . . impressive during rookie spring camp.

DAN HARDAWAY RB Cameron State Ht: 6-3 Wt: 214 Born: 11-7-48 at Memphis, Tenn. Transferred from Texas Tech to Cameron College . . . power to fill running back spot and good speed for

receiver . . . ran for 993 yards in three seasons, caught 32 passes for 336 yards . . . nicknamed "The Man" around campus.

DAVE HARDT

DE Kentucky

Ht: 6-4 Wt: 248 Born: 6-16-48 at Attleboro, Mass. Native of Attleboro who was standout college player who had three great varsity years at Kentucky . . . Pats sixth round choice in 1971 . . . strong defensive end . . . injury hurt his advancement last season.

HONOR JACKSON

CB Pacific

Ht: 6-1 Wt: 195 Born: 11-21-48 at Mill Valley, Calif.

Came to Patriots in 1971 deal with Dallas . . . decided to retire after brief stint in training camp . . . brilliant receiver at Pacific . . . caught 74 passes for 1236 yds. . . . 4.6 speed . . . coming out of retirement and taking a shot at cornerback spot.

RON KADZIEL LB Stanford Ht: 6-4 Wt: 230 Born: 2-27-49 at Glendora, Calif. Another Stanford product . . . fifth round choice of the Cowboys in '71 . . . quit Dallas cab squad to enter business, lured out of retirement . . . Rose Bowl mate of Plunkett and Vataha . . . converted from tight end to standout linebacker . . . had 56 tackles and two interceptions as senior.

JOHN KLINE K Boston College Ht: 6-2 Wt: 214 Born: 2-24-50 at Downingtown, Pa. Another candidate for the placement kicking job . . . a product of Boston College where he was a standout defensive end and kicker . . . his kickoffs were usually in the end zone . . . banged out a 51-yarder vs. Air Force on his first attempt.

JEFF KOLBERG S Oregon State
Ht: 5-11 Wt: 198 Born: 3-22-49 at Portland Oregon
Second leading pass receiver in Oregon State history
... caught 92 for 1346 yards and 11 TDs ... two year
starter ... has speed, moves and ability to get open
... to be tested as a strong safety by Patriots.

JOE LESLIE OT Dartmouth Ht: 6-4 Wt: 250 Born: 2-21-50 at Tuscon, Ariz. Earned all-Ivy, all-NE and all-East during three year career at Dartmouth . . . has the size speed and intelligence to make it . . . excellent pass blocker . . . first Dartmouth grid product to sign into NFL since 1968 . . . ECAC first team.

SCOTT LOUGHEED P Purdue Ht: 6-0 Wt: 180 Born: 5-14-50 at Ft. Wayne, Ind. A wide receiver at Purdue . . . took care of the punting for three years . . . set Boilermaker record of 38.7 yard average as a sophomore . . . fullback in high school . . . member of the National Honor Society.

DAN McCLANNAHAN G Morningside Ht: 6-2 Wt: 245 Born: 8-9-50 at Logan, lowa Outstanding tight end with great blocking ability who will be tried as guard . . . honorable mention NAIA All-America . . . caught 70 passes for 778 yards and nine scores at Morningside . . . good instincts, reads well on coverages.

LAYNE McDOWELL OT lowa Ht: 6-3 Wt: 255 Born: 8-12-49 at Cedar Rapids, lowa The Patriots 10th round choice in 1971 draft . . . stuck with club as taxi squad member last year . . . top defensive lineman for lowa . . . all Big Ten three times . . . played North-South game.

HENRY MATTHEWS
Ht: 6-3
Wt: 224
Born: 3-17-49 at Akron, Ohio
Used sparingly as ball carrier (105 times for 381 yards)
at Michigan State . . . excellent blocker out of Power-I
. . . switched from wingback to fullback . . . two year
starter who is expected to blossom as pro.

MIKE MIKOLAYUNAS RB Davidson Ht: 6-1 Wt: 208 Born: 2-7-49 at Baltimore, Md. Baltimore's 14th choice in '71 . . . played with Hartford Knights last season . . . three year starter at Davidson . . . caught nationwide high of 16 passes in one '70 game . . . led nation with 87 catches that year . . . three year total of 177 for 1830 yards and 15 scores . . . rushed 130 times for 434 yards . . . pencilled as RB.

BRUCE MITCHELL OT Kansas Ht: 6-5 Wt: 262 Born: 4-3-49 at Washington, D.C. Attended Kansas State Jr. College for one year as a basketball star . . . had 19 pt. per game average . . . switched to Kansas to concentrate on football . . . one year defensive tackle, two on offense . . . good speed for big man.

TED MOODY LB Dartmouth Ht: 6-1 Wt. 225 Born: 3-2-50 at Champaign, Ill. Two year veteran at Dartmouth . . . was middle guard as freshman . . . switched linebacker for limited duty as soph, two seasons at defensive end . . . holds school shot put record at 57 ft.

JERRY MURTAUGH

Ht: 6-2 Wt: 220 Born: 4-30-48 at Omaha, Neb.
Signed as free agent by Patriots in 1971 . . . was on many All-America teams after leading defensive unit of No. 1 ranked Arkansas . . . starting MLB in coaches All-America game . . . injury curtailed progress last season.

JOHN NELSON TE Oklahoma City Ht: 6-5 Wt: 230 Born: 11-28-48 at Andalusia, Ala.

College hoop ace who signed with Dallas as free agent in '71 . . . on Cowboy cab squad throughout season . . . great strength and quickness . . . excellent speed . . . big target for quarterback.

JOHN O'NEIL P U. Mass. Ht: 6-0 Wt: 196 Born: 10-4-49 at Quincy, Mass.

Product of Abington High and Worcester Academy ... has experience as strong safety ... will be punter candidate ... two year punter at UMass ... he had a 37.4 average last season.

SONNY PERSON TE Morgan State Ht: 6-4 Wt: 225 Born: 9-23-48 at Baltimore, Md. Baltimore's third round choice in 1970 . . . cut prior to start of season and spent year on Pittsburgh cab squad . . . was great tight end at Morgan State . . . picked up as free agent by Pats in '71 . . . on reserve,

HOMER POST DE Cal. State
Ht: 6-4 Wt: 255 Born: 11-2-48 at Los Angeles, Calif.

retired list but back for another shot.

Transferred from New Mexico State . . . has pro size, quickness and toughness . . . durable and injury free . . . pencilled for defensive end, has strength to play inside . . . fierce pass rush.

KEN PRICE LB lowa Ht: 6-2 Wt: 225 Born: 4-7-50 at Houston, Texas

Signed by Dallas as a free agent in 1971 . . . waived by Cowboys and picked up by Patriots late in the season . . . activated for the final game of the year . . . strong outside linebacker who has excellent speed and coverage.

BO RENFROW DT No college
Ht: 6-4 Wt: 270 Born: 6-20-49 at Brookhaven, Miss.
Regarded as a diamond in the rough . . . no college
experience . . . spotted in Washington playground by
safety Rick Harris extremely portable sparring

experience . . . spotted in Washington playground by safety Rick Harris . . . extremely portable . . . sparring partner for Muhammad Ali . . . great speed for such a big man.

MITCH ROBERTSON K Texas A & M Ht: 6-2 Wt: 232 Born: 5-8-49 at Gadston, Ala.

Another candidate for the punting job that opened when Tom Janik retired . . . was also a linebacker at Texas A & M . . . played tight end and caught 10 passes for 250 yards . . . had 39.3 yard average in final season.

JOE SPICKO

Ht: 6-0 Wt: 210 Born: 9-16-49 at Warren, Ohio

A punter-place kicker candidate . . . spent some time in Buffalo camp a year ago . . . three year veteran at Univ. of Pittsburgh . . . had 40.3 yd. punting average . . . hit 32 of 35 conversion attempts . . . 55 yds. and up on kickoffs.

TONY STAWARZ CB Miami Ht: 6-1 Wt: 193 Born: 1-17-47 at New Britain, Conn. Oakland's 16th round pick in '71 . . . spent last season with Hartford Knights . . . standout safety at Miami where he had 126 tackles . . . honorable mention All-America . . . also punt return specialist.

MIKE WALKER K No College Ht: 6-0 Wt: 190 Born: 10-18-49 at Lancaster, England Soccer style kicker who hails from England . . . won "Super Foot" contest and tryout with Pats last year . . . retired before season started . . . back to give it another try . . . excellent all-around athlete . . . boomed the ball during special rookie spring camp . . . determined to make it.

ALL-TIME COACHES ROSTER

		Total	Years of
Name	Position	Years	Service
Beatty, Bruce	Offensive Line	3	1969-1971
Bruney, Fred	Defensive Backfield	2	1962-1963
Campbell, Marion	Defensive Line	2	1962-1963
Collier, Joel D.	Defensive Backfield	2	1960-1961
Elias, Bill	Defensive Backfield	2	1969-1970
Evans, Dick	Defensive Coordinator		
	Defensive Line	1	1971
Fletcher, Tom	Defensive Backfield	1	1971
Gibson, Claude	Defensive Backfield	1	1968
Holovak, Mike	Offensive Backfield	11/2	1960-1961
	Head Coach	71/2	1961-1968
Loudd, Rommie	Linebackers	1	1966
Mazur, John	Offensive Backfield	11/2	1969-1970
	Head Coach	1 1/2	1970-1971
Meyer, John	Linebackers	3	1969-1971
Miller, Red	Offensive Line	2	1960-1961
Richardson, Jesse	Defensive Line	5	1965-1969
Rush, Clive	Head Coach	11/2	1969-1970
Rutigliano, Sam	Offensive Coordinator		
	Offensive Backfield	1	1971
Saban, Lou	Head Coach	11/2	1960-1961
Smith, Jerry	Defensive Line	2	1960-1961
Spinney, Art	Offensive Line	7	1962-1968
Stoltz, Jerry	Receivers	3	1969-1971
Taseff, Carl	Defensive Backfield	1	1964
Weber, Chuck	Defensive Line	1	1964
	Defensive Backfield	3	1965-1967
Yewcic, Tom	Offensive Backfield	2	1967-1968

HEAD COACHES RECORDS

Coach	Seasons	Years	W-L-T Record	Pct.
Lou Saban	11/2	1960-61	7-12-0	.368
Mike Holovak	71/2	1961-68	53-47-9	.530
Clive Rush	1 1/2	1969-70	5-16-0	.238
John Mazur	11/2	1970-71	7-14-0	.333

HISTORICAL HIGHLIGHTS

1959

- FRANCHISE: American Football League's eighth franchise awarded to William H. Sullivan, Jr. (Nov. 16)
- FIRST DRAFT: Selected Northwestern running back Ron Burton as the first draft choice and Syracuse running back Gerhard Schwedes as the first territorial choice. (Nov. 22)
- FIRST FOOTBALL EXECUTIVE: Mike Holovak named Director of Personnel after nine years as Boston College head coach. (Dec. 15)
- FIRST PLAYER SIGNED: William H. Sullivan, Jr. signed B.C.'s Jimmy Colclough as the first player to become a Patriot, and H.C.'s Bob Dee followed him. (Dec. 16)

1960

- GENERAL MANAGER: Ed McKeever appointed to this post. (Jan. 14)
- FIRST DRAFTEE TO SIGN: Clemson's quarterback Harvey White was the first draft choice to sign his contract. (Jan. 19)
- ANNOUNCE OWNERS: In addition to William H. Sullivan, Jr., the other owners were announced as: John Ames, Jr., Dean Boylan, Dom DiMaggio, Dan Marr, Ed McMann, George Sargent, Paul Sonnabend, Joseph E. Sullivan and Edgar Turner. (Jan. 29)
- HEAD COACH: Lou Saban signed as club's first head coach. (Feb. 8)
- TEAM NAME, COLORS: Public contest produced team name of Patriots. Red, white and blue selected as team colors. (Feb. 20)
- FIRST HOME FIELD: Boston Mayor John Collins persuades Boston University to open its field to the Patriots. (April 1)
- STOCK ISSUE: First professional sports team in history to issue public stock. (April 2). William Kemble elected to represent 1600 non-voting stockholders.
- INSIGNIA: The uniformed Patriot centering a football is adopted as the team's insignia. It is the work of Boston-Worcester cartoonist Phil Bissell. (April 19)
- FIRST TRAINING CAMP: At the University of Massachusetts during which coach Saban looked at more than 350 players before completion. (July 4 opening).
- FIRST GAME: In the first pre-season game in AFL history, Patriots defeated Buffalo 28-7 at War Memorial Stadium and Bob Dee recovered a fumble for the first touchdown ever scored in the league. (July 30).
- HARVARD STADIUM: First professional sports event ever held at this site as 11,000 fans watched Dallas Texans (to become Kansas City Chiefs) beat Patriots 24-14 in charity game. (Aug. 14)

- FIRST LEAGUE GAME: Played at Boston University Field with 21,597 fans welcoming pro football back to Boston after an 11-year absence. Pats lost upset 13-10 decision to Denver. (Sept. 9)
- FIRST VICTORY: Defensive back Chuck Shonta recovered a fumble on final play of the game and ran for a touchdown to bring a 28-24 win over New York Titans (to become New York Jets) at Polo Grounds. (Sept. 16)
- FIRST SELLOUT: Came at Boston University Field as Pats dropped 24-10 game to Houston before 27,123. (Nov. 18)

1961

- HOLOVAK DEBUT: Mike Holovak made his first appearance on the sidelines as head coach in a 31-31 tie with Houston at B.U. Field. (Oct. 13). Note: He had been named head coach on October 10th.
- MOST POINTS: Patriots had their most productive game ever in a 52-21 win over Buffalo at B.U. Field. (Oct. 22)
- TURNAWAY CROWD: More than 10,000 fans were turned away at the gates at B.U. Field as Patriots beat Texans 28-21. (Nov. 3)

1962

- NEW OWNER: Forrester A. "Tim" Clark took over interests of John Ames. (Jan. 10)
- SARGENT DIES: Co-Founder George Sargent died suddenly. (April 10)
- LOST TITLE: Patriots lost the Eastern Division championship on the final day of the season via a 20-0 loss at Oakland. (Dec. 16) 1963
- NEW HOME FIELD: Announce Patriots home grounds shifted to Fenway Park. (Jan. 6). Note: Played first game there Oct. 11 and beat Oakland 20-14.
- ELECT SULLIVAN: Patriots head William H. Sullivan, Jr. elected President of the AFL for the first of two straight terms that were highlighted by signing \$36 million TV contract with NBC. (Jan. 10)
- TITLE TIE: Lost 35-3 decision to Kansas City and had to settle for a tie with Buffalo for the Eastern Division crown at the end of regular season play. (Dec. 14)
- DIVISION CROWN: Earned Eastern Division championship with a 26-8 win over Buffalo at snow-covered War Memorial Stadium in the only playoff game in AFL history. (Dec. 28)

1964

- LOSE CHAMPIONSHIP: With everything going right for the Chargers, San Diego beat Patriots 51-10 for AFL title. (Jan. 5)
- HEAD COACH ALSO G.M.: Mike Holovak had general manager's duties added to his head coaching responsibilities. (Feb. 18)
- MISS TITLE: Compiled best record in club history (10-3-1) but lost division crown on final day via a 24-14 defeat by Buffalo before 38,021 (record to that point) fans in blizzard-swept Fenway Park. (Dec. 20)

MERGER TALKS: Patriots president William H. Sullivan, Jr. took part in preliminary discussion on AFL-NFL eventual merger. (April 16)

1966

- NEGRO COACH: Rommie Loudd, who had played two seasons for the Patriots, became first member of his race to be appointed a coach when he was named boss of the linebackers. (March 3)
- MERGER: Announce merger of AFL and NFL under banner of National Football League with American and National Conferences. Pats president William H. Sullivan, Jr. served on three-man AFL committee that effected the union. (June 8)
- NEW OWNERS: David H. McConnell and Robert C. Wetenhall of New York purchased the interests of Dean Boylan and Dom DiMaggio. (Aug. 15)
- TITLE ESCAPES: Lost AFL-East title and shot at first Super Bowl in 38-28 defeat by Jets at Shea Stadium. (Dec. 18)

1967

- CHANGE NAME: The team's corporate title was changed to Boston Patriots Football Club, Inc. from American League Professional Football Team of Boston, Inc. (Feb. 18)
- FIRST NFL FOE: Baltimore became first pre-merger NFL team to face the Patriots as Colts won 33-3 preseason game at Harvard Stadium. (Aug. 13)
- season game at Harvard Stadium. (Aug. 13) SAN DIEGO "HOME GAME": Forced to switch home game against Chargers to San Diego as Red Sox use Fenway Park for World Series. (Oct. 8)
- NEW DIRECTOR: Mrs. George Sargent became the club's first woman director when she replaced Francis W. Sargent (brother of her late husband, George) who was to become Governor of Massachusetts. (Nov. 30)

1968

- COLONEL DIES: Colonel Dan Marr, one of the club's cofounders, dies suddenly. (Jan. 19)
- DIRECTOR SHIFT: Mrs. George Sargent passed directorship to son, Lee, a decorated Marine officer in Viet Nam. (March 6)
- BOARD CHANGE: Phil David Fine, Charles J. Richardson, Bernard Baldwin, Daniel and Robert Marr, elected to the Board of Directors. Ed McMann resigned from the board. (March 6)
- SITE SHIFT: Early-season Red Sox game forces Patriots "home" opener against New York Jets to Birmingham, Alabama. New Yorkers won 47-31 before 29,192 fans. (Sept. 22)

1969

- NEW COACH: Clive Rush, New York Jets assistant, named head coach and vice-president replacing Mike Holovak. (Jan. 30)
- NEW GENERAL MANAGER: Former New York Jets personnel head George Sauer appointed to fill this post. (Feb. 11)
- RETURN TO UMASS: Patriots return to the site of their original pre-season training camp. (July 10)

CANADIAN CAPER: Patriots crossed international border for first time for pre-season game with Detroit Lions (22-9 loss) in Montreal's Jarry Park before 8,212 fans. (Aug. 25)

1970

- STADIUM SITE: A plot of land beside Bay State Raceway in Foxboro selected as site for Patriots new home. (April 4)
- FOXBORO OK'S STADIUM: Aspecial town meeting gave overwhelming approval to the stadium proposal. (April 13)
- GROUND BREAKING: NFL Commissioner Pete Rozelle and Chicago Bears head George "Papa Bear" Halas join club president William H. Sullivan, Jr. in ground-breaking ceremonies for Schaefer Stadium. (Sept. 23)
- BATTLE GIANTS: In the historic first meeting between the Giants and Patriots, the New Yorkers took a 16-0 decision at Harvard Stadium. (Oct. 18)
- MAZUR TAKEOVER: Offensive coordinator John Mazur is appointed interim head coach replacing Clive Rush. (Nov. 4)
- NEW DIRECTOR: Charles W. Sullivan replaces Phil David Fine on the Board of Directors as latter moves to important post as head of Stadium Realty Trust. (Nov. 19)

1971

- NEW GENERAL MANAGER: Upton Bell, Director of Player Personnel for the world champion Baltimore Colts, is named General Manager replacing George Sauer. (Feb. 27)
- TEAM RE-NAMED: After brief term as Bay State Patriots, the team's name is officially changed to New England Patriots. (March 22).
- STADIUM DEDICATION: An amazing 326 days after ground-breaking, 60,423 fans jam Schaefer Stadium for the inaugural game in which Patriots beat Giants 20-14 and Gino Cappelletti scores first points with 36 yard field goal. (Aug. 15)
- RECORD CROWD: An all time record crowd for a home game, 61,457, watched the Patriots upset Super Bowl-bound Miami 34-13. (Dec. 5)
- MAZUR RE-HIRED: John Mazur signed a new one year contract as head coach. (Dec. 21)

1972

- FIRST DIVIDEND: The Patriots made financial history by declaring their first cash dividend of 15 cents per share. (Feb. 17)
- SEASON TICKET CUTOFF: In order to make tickets available on a per game basis, the Directors cut off the sale of season tickets at the 56,043 level. (March 16)

In Alemorium ROSS O'HANLEY FEBRUARY 16, 1939 — APRIL 2, 1972

VETERANS ROSTER

Name	Pos.	Ht.	Wt.	Age	College
Adams, Julius	DE	6-3	260	24	Texas Southern
Arndt, Dick	DT	6-4	260	27	Idaho
Atessis, Bill	OLB	6-3	240	23	Texas
Banks, Willie	G	6-2	250	26	Alcorn A&M
Beer, Tom	TE	6-3	235	27	Houston
Berger, Ron	DE	6-9	285	26	Wayne State
Beverly, Randy	СВ	5-11	190	28	Colorado
Bryant, Hubie	WR	5-10	168	26	Minnesota
Carwell, Larry	СВ	6-1	181	28	Colorado
Cash, Rick	DT	6-5	248	27	Northeast Missouri
Cheyunski, Jim	MLB	6-1	225	26	Syracuse
Coleman, Dennis	MLB	6-3	230	23	Mississippi
Crabtree, Eric	WR	6-0	181	27	Pittsburgh
Edmunds, Randy	OLB	6-2	225	26	Georgia Tech
Garrett, Carl	RB	5-11	210	25	New Mexico High.
Gladieux, Bob	RB	5-10	195	25	Notre Dame
Gogalak, Charlie	K	5-10	161	27	Princeton
Hagen, Halvor	G	6-5	252	25	Weber State
Haggerty, Mike	OT	6-3	248	27	Miami
Harris, Rickie	S	5-11	182	29	Arizona
Hobbs, Bill	OLB	6-0	221	26	Texas A&M
Johnson, Daryl	СВ	5-11	187	26	Morgan State
Kiner, Steve	OLB	6-1	220	25	Tennessee
Lassiter, Ike	DE	6-5	266	31	St. Augustine
Lawson, Odell	RB	6-3	218	23	Langston
Lenkaitas, Bill	G	6-4	255	26	Penn State
McMahon, Art	S	6-0	190	26	N. Carolina State
Maitland, Jack	RB	6-2	211	24	Williams
May, Art	DT	6-3	255	23	Tuskegee
Montler, Mike	OT	6-5	254	28	Colorado
Morris, Jon	С	6-4	254	30	Holy Cross
Moss, Roland	TE	6-4	230	25	Toledo
Nance, Jim	RB	6-0	235	29	Syracuse
Neville, Tom	OT	6-4	260	29	Mississippi State
Outlaw, John	CB	5-10	180	27	Jackson State
Plunkett, Jim	QB	6-2	220	24	Stanford
Pruett, Perry	СВ	5-11	175	23	North Texas State
Rowe, Dave	DT	6-7	280	27	Penn State
Rucker, Reggie	WR	6-2	195	24	Boston University
Scott, Clarence	S	6-1	186	28	Morgan State
Sellers, Ron	WR	6-4	200	25	Florida State
St. Jean, Len	G	5-11	250	30	Northern Michigan
Sykes, Alfred	WR	6-2	170	24	Florida A&M
Taliaferro, Mike	QB	6-2	205	30	Illinois
Vataha, Randy	WR	5-10	176	23	Stanford
Webb, Don	S	5-10	182	33	Iowa State
Wirgowski, Dennis	DT	6-5	257	24	Purdue

DEFENSE NUMERICAL ROSTER

10 Stawarz	47 Murtaugh	65 Arndt
15 Bolton	48 Hobbs	70 Wirgowski
19 Caraway	49 Blanchard	71 May
23 Johnson	50 Cheyunski	72 White
24 Kolberg	51 Edmunds	73 Atessis
25 Harris	52 Kadziel	76 Rowe
26 Scott	53 Coleman	77 Renfrow
27 Beverly	54 Price	78 Barton
28 McMahon	55 Aldolfi	83 Hardt
31 Jackson	56 Moody	85 Adams, J.
39 Pruett	57 Kiner	87 Lassiter
41 Carwell	58 Post	88 Berger
42 Webb	59 Klimek	
44 Outlaw	63 Cash	

DID YOU KNOW ...

That the jersey numbers of three all-time great Patriots have been retired from active service: 20—Gino Cappelletti; 79—Jim Hunt; 89—Bob Dee.

ROOKIE ROSTER

Name	Pos.	Ht.	Wt.	Age	College
Adams, Sam	G	6-4	252	23	Prairie View
Adolfi, Henry	LB	6-3	215	22	Amherst
Ashton, Josh	RB	6-1	205	23	Tulsa
Baima, Brian	WR	6-0	190	23	Citadel
Barton, Hank	DE	6-7	240	24	Portland State
Becker, Mark	DB/K	6-0	185	21	Holy Cross
Beyrle, Steve	G	6-4	245	22	Kansas State
Black, Marc	RB	6-2	215	23	Texas A&M
Blanchard, Dick	OLB	6-3	225	23	Tulsa
Bolton, Ron	СВ	6-2	180	22	Virginia State
Campbell, Doug	RB	6-3	205	21	Ithaca
Caraway, Mel	CB	5-11	183	23	North. Oklahoma
Cason, Rod	OT	6-5	255	22	Angelo State
Chartschlaa, Peter	K	5-10	160	23	Bennington College
Dahl, Eric	WR	5-11	205	22	San Jose State
Dowling, Brian	QB	6-2	210	25	Yale
Durkovic, Alan	G	6-4	250	22	Boston University
Goepel, Steve	QB	6-2	205	23	
• •	RB	6-3	214	23	Colgate Cameron State
Hardaway, Dan	DE			24	Kentucky
Hardt, Dave	TE	6-4 6-8	248 237	23	•
Hoss, Clark				23	Oregon State
Jackson, Honor	СВ	6-1	195		Pacific
Kadziel, Ron	MLB	6-4	230	23	Stanford
Kelson, Mike	OT	6-4	255	23	Arkansas
Klimek, Joel	OLB	6-2	225	25	Pittsburgh
Kline, John	K	6-2	214	23	Boston College
Kolberg, Jeff	S	5-11	198	23	Oregon State
Leslie, Joe	OŢ	6-4	250	22	Dartmouth
Lougheed, Scott	P	6-0	180	22	Purdue
McClannahan, Dan	G	6-2	245	22	Morningside
McDowell, Layne	OT	6-3	255	23	lowa
Matthews, Henry	RB	6-3	224	23	Michigan State
Mikolayunas, Mike	RB	6-1	208	23	Davidson College
Mitchell, Bruce	ОТ	6-5	262	23	Kansas
Moody, Ted	LB	6-1	225	22	Dartmouth
Murtaugh, Jerry	MLB	6-2	220	24	Nebraska
Nelson, John	TE	6-5	230	23	Oklahoma City
O'Neil, John	P	6-0	196	22	Massachusetts
Person, Sonny	TE	6-4	225	23	Morgan State
Post, Homer	DE	6-4	255	23	California State
Price, Ken	OLB	6-2	225	22	lowa
Renfrow, Bo	DT	6-4	270	23	No College
Reynolds, Tom	WR	6-3	200	23	San Diego State
Rideout, Ed	WR	5-11	190	22	Boston College
Robertson, Mitch	K	6-2	232	23	Texas A&M
Spicko, Joe	K	6-0	210	22	Pittsburgh
Stawarz, Tony	S	6-1	193	23	Miami
Tarver, John	RB	6-3	227	23	Colorado
Walker, Mike	K	6-0	190	22	England
White, Jim	DE	6-3	256	22	Colorado State

OFFEN	SE NUMER	RICAL ROST	ER
Lougheed	30 Garrett	61	Adams, S.
Robertson	31 Ashton	62	Hagen
Chartschlaa	32 Lawson	63	McClannahan
O'Neil	33 Rucker	64	Montler
Spicko	34 Sellers	67	Lenkaitis
Gogolak	35 Nance	68	Beyrle
Becker	36 Tarver	69	Cason
Kline	37 Mikolay	unas 70	Leslie
Crabtree	38 Campbe	ell 71	Ketson
Goepel	40 Maitland	d 72	Mitchell
Walker	41 Matthey	vs 74	McDowell
Sykes	42 Rideout	75	Haggerty
Dowling	43 Baima	77	Neville
Plunkett	45 Hardaw	ay 80	Nelson
Taliaferro	46 Black	. 81	Person
Vataha	55 Banks	82	Beer
Reynolds	56 Morris	84	Bryant
Gladieux	59 Durkovi		Moss
	Lougheed Robertson Chartschlaa O'Neil Spicko Gogolak Becker Kline Crabtree Goepel Walker Sykes Dowling Plunkett Taliaferro Vataha Reynolds	Lougheed 30 Garrett Robertson 31 Ashton Chartschlaa 32 Lawson O'Neil 33 Rucker Spicko 34 Sellers Gogolak 35 Nance Becker 36 Tarver Kline 37 Mikolay Crabtree 38 Campbe Goepel 40 Maitland Walker 41 Matthew Sykes 42 Rideout Dowling 43 Baima Plunkett 45 Hardaw Taliaferro 46 Black Vataha 55 Banks Reynolds 56 Morris	Robertson 31 Ashton 62 Chartschlaa 32 Lawson 63 O'Neil 33 Rucker 64 Spicko 34 Sellers 67 Gogolak 35 Nance 68 Becker 36 Tarver 69 Kline 37 Mikolayunas 70 Crabtree 38 Campbell 71 Goepel 40 Maitland 72 Walker 41 Mathews 74 Sykes 42 Rideout 75 Dowling 43 Baima 77 Plunkett 45 Hardaway 80 Taliaferro 46 Black 81 Vataha 55 Banks 82 Reynolds 56 Morris 84

The Patriots Play The

CINCINNATI BENGALS

American Conference Central Division SEPTEMBER 17—AT FOXBORO Address: 200 Riverfront Stadium Cincinnati, Ohio 45202.

Office Phone: (513) 621-3550

President: John Sawyer

General Manager: Paul E. Brown

Head Coach: Paul E. Brown

Assistant Coaches: Bill Johnson, Jack Donaldson, Chuck Studley, Chuck Weber, Bill Walsh, Vince Costello.

Public Relations: Al Heim (513-752-9116) Home Field: Riverfront Stadium (56,200)


Colors: Orange, Black and White.

All-time Record: Patriots lead series 2-1-0. Home: 1-0-0 Away: 1-1-0


ALL-TIME REGULAR SEASON RESULTS

Date	Location	Pats	Орр	Att	Results			
12- 1-68	Boston	33	14	17,796	w			
11-16-69	Cincinnati	25	14	27,927	w			
12-20-70	Cincinnati	7	45	60,157	L			
	Totals	65	73	105,880				

	1971 RESULTS			1972 SCHED
37	Philadelphia	14	9-17	at Patriots
10	at Pittsburgh	21	9-24	Pittsburgh
17	at Green Bay	20	10- 1	at Cleveland
13	Miami	23	10-8	Denver
24	Cleveland	27	10-15	at Kansas City
27	at Oakland	31	10-22	at Los Angele
6	at Houston	10	10-29	Houston
9	Atlanta	9	11- 5	at Pittsburgh
24	at Denver	10	11-12	Oakland
28	Houston	13	11-19	Baltimore
31	San Diego	0	11-26	at Chicago
27	at Cleveland	31	12- 3	N.Y. Giants
13	Pittsburgh	21	12- 9	Cleveland
21	at N.Y. Jets	35	12-17	at Houston



MIKE REID



BOB JOHNSON

The Patriots Play The ...

ATLANTA FALCONS

National Conference Western Division SEPTEMBER 24—AT FOXBORO Address: 521 Capital Ave., SW Atlanta, Ga. 30312.

Office Phone: (404) 688-8684

President: Frank Wall

General Manager: Norm Van Brocklin

Head Coach: Norm Van Brocklin

Assistant Coaches: Marion Campbell, Fred Bruney, Bob Griffin, Duane Putnam, Harry Gilmer, Billy Ray

Public Relations: Wilt Browning (404-284-0495)

Tom Bennett (404-876-5225) Home Field: Atlanta Stadium (58,850) Colors: Red, Black, White and Old Gold. All-time Record: No previous meetings.

	1971 RESULTS			1972 SCHEDULE
20	San Francisco	17	9-17	at Chicago
20	at Los Angeles	20	9-24	at Patriots
38	at Detroit	41	10- 1	Los Angeles
9	St. Louis	26	10- 8	Detroit
16	Los Angeles	24	10-15	at New Orleans
28	New Orleans	6	10-22	at Green Bay
31	at Cleveland	14	10-29	San Francisco
9	at Cincinnati	6	11- 5	at Los Angeles
17	N.Y. Giants	21	11-12	New Orleans
28	Green Bay	21	11-20	at Washington
7	at Minnesota	24	11-26	Denver
24	Oakland	13	12- 3	Houston
3	at S. Francisco	24	12-10	at S. Francisco
24	at New Orleans	20	12-17	Kansas City







TOMMY NOBIS

The Patriots Play The . . .

WASHINGTON REDSKINS

National Conference **Eastern Division** OCTOBER 1—AT FOXBORO Address: 13832 Redskin Drive Washington, D.C. 20041 Office Phone: (202) 296-1456

President: Edward Bennett Williams General Manager: George Allen

Head Coach: George Allen

Assistant coaches: Mike McCormack, Ted Marchibroda, Marv Levy, Boyd Dowler, Charley Winner, Lavern Torgeson, Joe Sullivan, Charlie Waller, Ralph Hawkins.

Public Relations: Joe Blair (301-587-2220)

Home Field: Robert F. Kennedy Memorial Stadium (53,041)

Colors: Burgundy and Gold.

All-time Record: No previous meetings.

	1971 RESULTS			1972 SCHEDULE
24	at St. Louis	1 <i>7</i>	9-18	at Minnesota
30	at N.Y. Giants	3	9-24	St. Louis
20	at Dallas	16	10- 1	at Patriots
22	Houston	13	10- 8	Philadelphia
20	St. Louis	0	10-15	at St. Louis
20	at Kansas City	27	10-22	Dallas
24	New Orleans	14	10-29	at N.Y. Giants
7	Philadelphia	7	11- 5	at N.Y. Jets
15	at Chicago	16	11-12	N.Y.Giants
0	Dallas	13	11-20	Atlanta
20	at Philadelphia	13	11-26	Green Bay
23	N.Y. Giants	7	12- 3	at Philadelphia
38	at Los Angeles	24	12- 9	at Dallas
13	Cleveland	20	12-17	Buffalo

NOTE: Additional game in 1971—Lost to San Francisco 20-24 in playoff



CHARLEY TAYLOR



SONNY JURGENSEN

The Patriots Play The . .

BUFFALO BILLS

American Conference
Eastern Division
OCTOBER 8—AT BUFFALO
NOVEMBER 19—AT FOXBORO
Address: 69 West Mohawk Street

Buffalo, N.Y. 14202 Office Phone: (716) 856-1567 President: Ralph C. Wilson, Jr. General Manager: Bob Lustig

Head Coach: Lou Saban Assistant Coaches: Bill Atkins, Jim Dooley, Stan Jones,

Jim Ringo, Bob Shaw, Ed Cavanaugh.

Public Relations: Jack Horrigan (716-876-4607) Don Phinney (716-834-8459)

Home Field: War Memorial Stadium (46,206)

Colors: Royal Blue, White and Scarlet.

All-time Record: Patriots lead series 14-10-1.

Home: 7-5-0 Away 7-5-1
ALL-TIME REGULAR SEASON RESULTS

Date	Location	Pats	Opp	Att	Kesults
9-23-60	Boston	0	13	20,732	L
12- 4-60	Buffalo	14	38	14,335	L
9-23-61	Buffalo	23	21	21,504	w
10-22-61	Boston	52	21	9,398	w
11- 3-62	Buffalo	28	28	33,247	T
11-23-62	Boston	21	10	20,021	w
10-26-63	Buffalo	21	28	29,243	L
12- 1-63	Boston	17	7	16,891	w
12-28-63	Buffalo (a)	26	6	33,044	w
11-15-64	Buffalo	36	28	42,308	w
12-20-64	Boston	14	24	38,021	L
9-11-65	Buffalo	7	45	45,502	L
11-11-65	Boston	7	33	24,415	L
10- 8-66	Buffalo	20	10	45,542	w
12- 4-66	Boston	14	3	39,350	w
9-24-67	Buffalo	23	0	44,290	w
12- 9-67	Boston	16	44	20,627	L
9- 8-68	Buffalo	16	7	38,865	w
10-20-68	Boston	23	6	21,082	w
10-11-69	Buffalo	16	23	46,201	L
11-23-69	Boston	35	21	25,584	w
11- 1-70	Boston	10	45	31,148	L
11-29-70	Buffalo	14	10	31,427	w
11-14-71	Foxboro	38	33	57,446	w
11-28-71	Buffalo	20	27	27,166	L
	Totals	511	510	777,389	

(a) AFL — East Playoff Game.

	1971 RESULTS			1972 SCHEDULE
37	Dallas	49	9-17	N.Y. Jets
14	Miami	29	9-24	S. Francisco
0	at Minnesota	ii 19	10- 1	Baltimore
Ō	Baltimore	43	10- 8	Patriots
17	at N.Y. Jets	28	10-15	at Oakland
3	at San Diego	20	10-22	at Miami
23	St. Louis	28	10-29	Pittsburgh
0	at Miami	34	11- 5	Miami
33	at Patriots	38	11-12	at N.Y. Jets
7	N.Y. Jets	20	11-19	at Patriots
27	Patriots	20	11-26	at Cleveland
0	at Baltimore	24	12- 3	at Baltimore
14	Houston	20	12-10	Detroit
9	at Kansas City	22	12-17	at Washington

The Patriots Play The . . .

NEW YORK IETS

American Conference Eastern Division OCTOBER 15—AT FOXBORO
OCTOBER 29—AT NEW YORK Address: 595 Madison Avenue New York, N.Y. 10022

Office Phone: (212-421-6600)

President: Philip H. Iselin

General Manager: Weeb Ewbank

Head Coach: Weeb Ewbank

Assistant Coaches: Walt Michaels, Wimp Hewgley, Buddy Ryan, Ken Meyer.

Public Relations: Frank Ramos (212-831-8919)

Jim Trecker (212-689-5082)

Home Field: Shea Stadium (60,000)

Colors: Kelly Green and White.

All-time Record: Patriots trail series 8-15-1 Home: 5-5-1 Away 3-10-0*

*Including loss at Birmingham, Alabama.

ALL-TIME REGULAR SEASON RESULTS

Location	Pats	Орр	Att	Results
New York	28	24	19,220	W
Boston	38	21	11,653	w
Boston	20	21	16,683	L
New York	30	37	15,189	L
New York	43	14	14,412	w
Boston	24	1 <i>7</i>	20,015	w
Boston	38	14	24,120	w
New York	24	31	16,769	L
Boston	26	10	22,176	w
New York	14	35	45,033	L
Boston	20	30	18,589	L
New York	27	23	56,511	w
Boston	24	24	27,255	T
New York	28	38	58,921	L
New York	23	30	62,784	L
Boston	24	29	26,790	L
Birmingham	31	47	29,192	L
New York	14	48	62,351	L
Boston	14	23	25,584	L
New York	1 <i>7</i>	23	62,298	L
Boston	21	31	36,607	L
New York	3	17	61,822	L
Foxboro	20	0	61,357	W
	New York Boston Boston New York Boston Boston New York Boston Birmingham New York Boston New York Boston New York Boston New York	New York 28 Boston 38 Boston 20 New York 30 New York 43 Boston 24 Boston 26 New York 24 Boston 26 New York 27 Boston 24 New York 28 New York 23 Boston 24 Birmingham 31 New York 14 Boston 14 New York 17 Boston 21 New York 3	New York 28 24 Boston 38 21 Boston 20 21 New York 30 37 New York 43 14 Boston 24 17 Boston 26 10 New York 24 31 Boston 26 10 New York 14 35 Boston 20 30 New York 27 23 Boston 24 24 New York 28 38 New York 23 30 Boston 24 29 Birmingham 31 47 New York 14 48 Boston 14 23 New York 17 23 Boston 21 31 New York 3 17	New York 28 24 19,220 Boston 38 21 11,653 Boston 20 21 16,683 New York 30 37 15,189 New York 43 14 14,412 Boston 24 17 20,015 Boston 26 10 22,176 New York 24 31 16,769 Boston 26 10 22,176 New York 14 35 45,033 Boston 20 30 18,589 New York 27 23 56,511 Boston 24 24 27,255 New York 28 38 58,921 New York 23 30 62,784 Boston 24 29 26,790 Birmingham 31 47 29,192 New York 14 48 62,351 Boston 14 23 25,584

Totals 557 587 859,046 1972 SCHEDULE 1971 RESULTS 22

13

63,175

0	at Baltimore	22	9-17	at Buffalo
10	at St. Louis	17	9-24	at Baltimore
14	at Miami	10	10- 1	at Houston
0	at Patriots	20	10-8	Miami
28	Buffalo	17	10-15	at Patriots
14	Miami	30	10-22	Baltimore
21	at San Diego	49	10-29	Patriots
13	Kansas City	10	11- 5	Washington
13	Baltimore	14	11-12	Buffalo
20	at Buffalo	7	11-19	at Miami
21	San Francisco	24	11-23	at Detroit
10	at Dallas	52	12- 3	New Orleans
13	Patriots	6	12-11	at Oakland
35	Cincinnati	21	12-17	Cleveland

12-12-71

New York

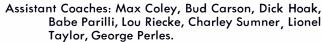
The Patriots Play The

PITTSBURGH STEELERS

American Conference Central Division OCTOBER 22—AT PITTSBURGH Address: 300 Stadium Circle

Pittsburgh, Pa. 15212 Office Phone: (412) 323-1200 President: Arthur J. Rooney General Manager: Dan Rooney

Head Coach: Chuck Noll



Public Relations: Ed Kiely (412-242-0534) Joe Gordon (412-421-1374)

Home Field: Three Rivers Stadium (50,000)

Colors: Gold and Black.

All-time Record: No previous meetings.

	1971 RESULTS			1972 SCHEDULE
15	at Chicago	17	9-17	Oakland
21	Cincinnati	10	9-24	at Cincinnati
21	San Diego	1 <i>7</i>	10- 1	at St. Louis
17	at Cleveland	27	10- 8	at Dallas
16	at Kansas City	38	10-15	Houston
23	Houston	16	10-22	Patriots
21	at Baltimore	34	10-29	at Buffalo
26	Cleveland	9	11- 5	Cincinnati
21	at Miami	24	11-12	Kansas City
17	N.Y. Giants	13	11-19	at Cleveland
10	Denver	22	11-26	Minnesota
3	at Houston	29	12- 3	Cleveland
21	at Cincinnati	13	12-10	at Houston
14	Los Angeles	23	12-17	at San Diego

PATS WON-LOST, SCORING

		1	Hom	e Reco	rd		Aw	ay I	Record	
Year	W	L	T	PF	PA	W	L	T	PF	PA
1960	3	4	0	150	158	2	5	0	136	191
1961	4	2	1	223	166	5	2	0	192	147
1962	6	1	0	177	127	3	3	1	167	168
1963	5	- 1	1	190	90	2	5	0	137	167
1964	4	2	1	161	141	6	1	0	204	156
1965	1	4	2	112	151	3	4	0	132	161
1966	4	2	- 1	158	146	4	2	1	157	137
1967	2	4	0	123	171	1	6	1	157	218
1968	2	4	0	97	132	2	6	0	132	274
1969	2	5	0	122	143	2	5	0	144	173
1970	1	6	0	92	171	1	6	0	57	190
1971	5	2	0	150	129	1	6	0	88	196
Totals	39	37	6	1755	1725	32	51	3	1703	2178

1963 _ _ _ _ _ 1 1 0 36 57

Grand Totals

39 37 6 1755 1725 33 52 3 1739 2235

Note: Six home and eight away games in 1967 and 1968.

The Patriots Play The . . .

BALTIMORE COLTS

American Conference Eastern Division NOVEMBER 6—AT FOXBORO NOVEMBER 26—AT BALTIMORE Address: 600 N. Howard Street

Baltimore, Md. 21201 Office Phone: (301) 685-6400 President: Steve Rosenbloom

General Manager: Don Klosterman Head Coach: Don McCafferty

Assistant Coaches: Dick Bielski, Bob Boyd, Hank Bullough, John Idzik, Bob Miller, John Sandusky.

Public Relations: Ernie Accorsi (301-666-9297) Chip Campbell (301-833-6491)

Home Field: Memorial Stadium (60,238) Colors: Royal Blue, White and Silver. All-time Record: Patriots trail series 1-3-0

> Home: 0-2-0 Away: 1-1-0

ALL-TIME REGULAR SEASON RESULTS

Date	Location	Pats	Орр	Att	Results
10- 4-70	Boston	6	14	38,235	L
10-25-70	Baltimore	3	27	60,240	L
10- 3-71	Foxboro	3	23	61,232	L
12-19-71	Baltimore	21	17	57,942	W
	Totals	33	81	217,649	

	1971 RESULTS			1972 SCHEDULE
22	N.Y. Jets	0	9-17	St. Louis
13	Cleveland	14	9-24	New York Jets
23	at Patriots	3	10- 1	at Buffalo
43	at Buffalo	0	10- 8	San Diego
31	at N.Y. Giants	7	10-15	Dallas
3	at Minnesota	10	10-22	at N.Y. Jets
	Pittsburgh	21	10-29	Miami
24	Los Angeles	17	11- 6	at Patriots
14	at N.Y. Jets	13	11-12	at S. Francisco
14	Miami	1 <i>7</i>	11-19	at Cincinnati
37	at Oakland	14	11-26	Patriots
24	Buffalo	0	12- 3	Buffalo

14 at Miami17 Patriots 21 at Miami 12-16 NOTE: Additional games in 1971 — - Beat Cleveland 20-3 in playoffs; Lost to Miami 0-21 in AFC championship game,



BUBBA SMITH



12-10 at Kansas City

MIKE CURTIS

The Patriots Play The .

MIAMI DOLPHINS

American Conference Eastern Division NOVEMBER 12—AT MIAMI DECEMBER 3—AT FOXBORO

Address: 330 Biscayne Blvd.

Miami, Fla. 33132. Office Phone: (305) 379-1851

Managing General Partner: Joe Robbie

General Manager: None Head Coach: Don Shula

Assistant Coaches: Bill Arnsparger, Howard Schnellenberger, Monte Clark, Tom Keane, Mike Scarry,

Carl Taseff.

Public Relations: Mike Rathet

Charlie Callahan (305-274-0563)

Home Field: Orange Bowl (75,385)

Colors: Aqua and Orange.

All-time Record: Patriots trail series 5-6-0. Home: 3-2-0

Away 2-4-0

Date	Location	Pats	Орр	Att	Results
11-27-66	Miami	20	14	22.754	w
10-15-67	Boston	41	10	23,935	w
12-17-67	Miami	32	41	25,969	L
11-24-68	Boston	10	34	18,305	L
12- 8-68	Miami	7	38	24,242	L
11- 9-69	Boston	16	17	19.821	L
11-30-69	Tampa	38	23	32,121	w
9-20-70	Boston	27	14	32,607	w
12- 6-70	Miami	20	37	51,032	L
10-17-71	Miami	3	41	58,822	L
12- 5-71	Foxboro	34	13	61,457	w
	Totals	248	282	371,065	

ALL-TIME REGULAR SEASON RESULTS

1972 SCHEDULE 1971 RESULTS

10	at Denver	10	9-17	at Kansas City
29	at Buffalo	14	9-24	Houston
10	N.Y. Jets	14	10- 1	at Minnesota
23	at Cincinnati	13	10- 8	at N.Y. Jets
41	Patriots	3	10-15	San Diego
30	at N.Y. Jets	14	10-22	Buffalo
20	at Los Angeles	14	10-29	at Baltimore
34	Buffalo	0	11- 5	at Buffalo
24	Pittsburgh	21	11-12	Patriots
17	at Baltimore	14	11-19	N.Y. Jets
34	Chicago	3	11-27	St. Louis
13	at Patriots	34	12- 3	at Patriots
3	Baltimore	14	12-10	at N.Y. Giants
27	Green Ray	6	12-16	Raltimore

NOTE: Additional games in 1971 — Beat Kansas City 27-24 in playoff; Beat Baltimore 21-0 in AFC championship game; Lost to Dallas 3-24 in Super Bowl.

DID YOU KNOW . . .

Patriots all-time scoring king Gino Cappelletti is the third leading all-time scorer in the history of professional football with 1130 points in 11 seasons.

The Patriots Play The

NEW ORLEANS SAINTS

National Conference
Western Division
DECEMBER 10—AT NEW ORLEANS
Address: 944 St. Charles Street
New Orleans, La. 70130
Office Phone: (504) 524-1421
President: John W. Mecom, Jr.

General Manager: None Head Coach: J. D. Roberts



Public Relations: Larry Liddel (504-888-3116). Home Field: Tulane Stadium (80,997) Colors: Old Gold, Black and White. All-time Record: No previous meetings.

	1971 RESULTS			1972 SCHEDULE
24	Los Angeles	20	9-17	at Los Angeles
20	S. Francisco	38	9-25	Kansas City
13	at Houston	13	10- 1	S. Francisco
14	at Chicago	35	10- 8	at N.Y. Giants
24	Dallas	14	10-15	Atlanta
6	at Atlanta	28	10-22	at S. Francisco
14	at Washington	24	10-29	Philadelphia
21	Oakland	21	11- 5	at Minnesota
26	at S. Francisco	20	11-12	at Atlanta
10	Minnesota	23	11-19	at Detroit
29	at Green Bay	21	11-26	Los Angeles
28	at Los Angeles	45	12- 3	at N.Y. Jets
17	Cleveland	21	12-10	Patriots
20	Atlanta	24	12-17	Green Bay

PATS VS. ALL OPPONENTS

(Regular Season and Post-Season Play)

() 5					,,	
Team	W	L	T	Pct.	PF	PA
Baltimore	1	3	0	.250	33	81
Buffalo	14	10	1	.583	511	510
Cincinnati	2	1	0	.667	65	73
Cleveland	0	1	0	.000	7	27
Dallas	0	1	0	.000	21	44
Denver	10	8	0	.556	416	369
Detroit	0	1	0	.000	7	34
Houston	11	9	1	.550	511	455
Kansas City	5	10	3	.333	320	470
Miami	5	6	0	.455	248	282
Minnesota	0	1	0	.000	14	35
New York Giants	0	1	0	.000	0	16
New York Jets	8	15	1	.335	557	587
Oakland	9	8	1	.529	358	457
St. Louis	0	1	0	.000	0	31
San Diego	7	12	2	.36 8	416	449
San Francisco	0	1	0	.000	10	27
Patriots' Totals	72	89	9	.447	3494	3947

The Patriots Play The . . .

DENVER BRONCOS

American Conference Western Division DECEMBER 17—AT DENVER Address: 5700 Logan Street

Denver, Colorado 80216

Phone: (303) 623-8778 President: Allan R. Phipps General Manager: John Ralston Head Coach: John Ralston

Assistant Coaches: Max Coley, Joe Collier, Dick Coury, Jerry Frei, Bob Gambold, Myrel Moore, Richard

Urich

Public Relations: Bob Peck (303-986-0772) Dick Maxwell (303-756-8523) Home Field: Mile High Stadium (51,500)

Colors: Burnt Orange, Academy Blue and White.

All-time Record: Patriots lead series 10-8-0 Home: 4-4-0 Away: 6-4-0

	ALL-TIME	REGULAR	SEASON	RESULTS	
Date	Location	Pats	Орр		Results
9- 9-60	Boston	10	13	21,597	L
10-23-60	Denver	24	31	12,683	L
9-16-61	Boston	45	1 <i>7</i>	14,479	w
12- 3-61	Denver	28	24	9,303	w
9-21-62	Boston	41	26	21,038	w
11-11-62	Denver	33	29	28,187	w
9-29-63	Denver	10	14	18,636	L
10-18-63	Bos:on	40	21	25,418	w
10- 4-64	Denver	39	10	15,485	w
11-20-64	Boston	12	7	24,979	w
9-24-65	Boston	10	27	26,782	L
12-12-65	Denver	28	20	27,207	W
9-18-66	Denver	24	10	25,337	w
11- 6-66	Boston	10	1 <i>7</i>	18,154	L
9- 3-67	Denver	21	26	35,486	L
9-29-68	Denver	20	17	37,024	w
11- 3-68	Boston	14	35	18,304	L
9-14-69	Denver	7	35	43,679	L
	Totals	416	369	423,778	

9-1	4-69	Denver	/	33	43,6/9
		Totals	416	369	423,778
	1	971 RESULTS			1972 SCHEDULE
10	Miami		10	9-17	Houston
13	at G	reen Bay	34	9-24	at San Diego
3	Kansa	s City	16	10- 1	Kansas City
16	at Oc	ıkland	27	10-8	at Cincinnati
20	San D	iego	16	10-15	Minnesota
27	at Cle	veland	0	10-22	at Oakland
16	at Phi	la del p hia	1 <i>7</i>	10-29	Cleveland
20	Detroi	t .	24	11- 5	at N.Y. Giants
10	Cincin	nati	24	11-12	at Los Angeles
10	at Ka	nsas City	28	11-19	Oakland
22	at Pit	tsburgh .	10	11-26	at Atlanta
6	Chicag	30 0	3	12- 3	at Kansas City
17	at Sai	n Diego	45	12-10	San Diego
13	Oakla	nd	21	12-17	Patriots

DID YOU KNOW ...

The Patriots will play the San Francisco 49ers in the annual pre-season "Hall of Fame Game" at Canton, Ohio in 1973.

PRE-SEASON RESULTS

Date	Site Attendance	Score
1960	(4-1-0)	30010
	at Buffalo (16,000)	Patriots 28, Bills 7
	at Providence (4,706)	Patriots 43, Broncos 6
8/14	at Boston (11,000)	Texans 24, Patriots 14
	at Worcester (7,500)	Patriots 21, Bills 7
	at Amherst (4,000)	Patriots 28, Raiders 14
	(3-1-0)	Dutaine 14 Titure 2
	at Boston (15,387) at Philadelphia (73,916)	Patriots 14, Titans 3 Titans 17, Patriots 7
8/25		Patriots 28, Bills 10
9/ 1		Patriots 15, Bills 12
1962	(2-3-0)	
8/11	at Providence (9,000)	Raiders 21, Patriots 20
	at Buffalo (22,112)	Patriots 12, Bills 7
8/18 9/25	at New Orleans (31,000) at Lowell (11,118)	Oilers 20, Patriots 10 Patriots 17, Titans 10
9/1	at Boston (8,783)	Bills 7, Patriots 6
1963	(0-5-0)	Sins 7, 1 amons c
8/4		Raiders 24, Patriots 17
8/10	at San Diego (16,427)	Chargers 50, Patriots 17
	at Lowell (9,387)	Oilers 21, Patriots 20
8/24 9/ 1	at Buffalo (17,697) at New Brunswick, N.J. (12,500)	Bills 24, Patriots 14 Jets 22, Patriots 20
		Jets 22, Patriots 20
1964 8/ จ	(0-5-0) at Boston (20,087)	Oilers 38, Patriots 7
8/18	at Lowell (6,390)	Jets 23, Patriots 7
	at New Brunswick, N.J. (11,500)	Jets 21, Patriots 20
8/28		Bills 24, Patriots 14
9/4	at Denver (20,568)	Broncos 27, Patriots 17
1965		D'II 00 D 0
8/7 8/13	at Boston (23,674) at Allentown, Pa. (18,000)	Bills 23, Patriots 0 Jets 26, Patriots 16
8/21	at Houston (30,142)	Oilers 27, Patriots 6
8/28	at Norfolk, Va. (9,217)	Jets 17, Patriots 0
9/4	at Kansas City (15,157)	Chiefs 34, Patriots 7
	(1-3-0)	
8/7	at Boston (23,674)	Bills 19, Patriots 13
8/20 8/27	at Anaheim (36,038) at San Diego (15,434)	Patriots 21, Raiders 10 Chargers 31, Patriots 13
9/1	at Mobile (22,000)	Jets 41, Patriots 3
1967	(1-3-0)	•
8/4	at Bridgeport, Conn. (16,000)	Jets 55, Patriots 13
8/13		Colts, 33, Patriots 3
8/20		Patriots 13, Bills 10
8/26	at Boston (15,523)	Redskins 13, Patriots 7
1968 8/10		Saints 19, Patriots 0
8/17		Jets 25, Patriots 3
8/23	at Jacksonville (15,003)	Patriots 19, Dolphins 17
9/2	at Boston (31,404)	Eagles 22, Patriots 20
1969	(2-3-0)	
8/10	at Bowling Green (16,900)	Patriots 21, Bengals 13
8/17 8/25	at Boston (24,084)	Falcons 34, Patriots 16 Lions 22, Patriots 9
8/31	at Montreal (8,212) at Jacksonville (18,375)	Patriots 26, Broncos 10
9/6	at Birmingham (18,000)	Dolphins 13, Patriots 0
1970	(0-4-0)	•
8/16	at Boston (25,584)	Redskins 45, Patriots 21
8/29	at Jackson, Miss. (32,000)	Saints 26, Patriots 20
9/ 5 9/11	at Shreveport, La. (22,000)	Steelers 31, Patriots 3 Broncos 16, Patriots 14
9/11	at Salt Lake City (17,832)	Diolicos 10, Patriots 14
1971 8/8	(1-5-0) at Minneapolis (31,813)	Vikings 17, Patriots 10
8/15		Patriots 20, Giants 14
8/22		Bills 28, Patriots 14
8/29	at Foxboro (53,271)	Rams 31, Patriots 21
9/5	at Foxboro (48,631)	Falcons 45, Patriots 35
9/10 Twelv	at Memphis (28,082) e year record: 15–41–0	Jets 38, Patriots 9
. 44 614	5 / Sai 166014. 15-71-0	

REGULAR SEASON RESULTS

		REGULAR SEA	TOO! I ILL	OLIG	
	•	th in AFL-East, 5-9-0)		n 1.	1
Date 9/9	PF	Opponent	PA 13	Result	Attendance
9/ 16		Denver at New York	24	L L	21,597 19,220
9/23		Buffalo	13	ï	20,732
10/ 8		at Los Angeles	0	w	18,226
10/16		Oakland (at S. F.)	27	L	11,500
10/23	24	at Denver	31	L	12,683
10/28	16	Los Angeles	45	L	13,988
11/ 4		Oakland	28	W	8,446
11/11	38	New York	21	W	11,653
11/18		Dallas	14	w	14,721
11/25		Houston	∂ 24	L	27,123
12/ 4 12/11	14	at Buffalo at Dallas	38 34	i	14,335 20.000
12/11		at Houston	37	ì	22,352
Total	286	ui 110031011	349	•	236,576
		home games played at	Boston Unive	rsity Field	•
		nd in AFL-East, 9-4-1)		•	
Date	PF	Opponent	PA	Result	Attendance
9/9	20	New York	21	L	16,683
9/16	45	Denver	17	W	14,479
9/23	23	at Buffalo	23	W	21,504
10/ 1	30	at New York	37	L	15,189
10/7	27	San Diego	38	L	17,485
10/13 10/22	31 * 52	Houston Buffalo	31 21	T W	15,070 9,398
10/22	18	at Dallas	17	w	20,500
11/3	28	Dallas	21	w	25,063
11/12	17	at Houston	27	ï	35,649
11/17	20	Oakland	17	W	17,169
12/3	28	at Denver	24	W	9,303
12/9	35	Oakland (at S. F.)	21	W	6,500
12/17	41	at San Diego	0	W	21,339
Total			313		245,331
		threat postponed thi ober 20.	s originally so	cheduled	night game
			Roston Univer	reity Field	ı
NOTE:	All	home games played at	Boston Unive	rsity Field	l.
NOTE: 1962 (All Seco	home games played at nd in AFL-East, 9-4-1)			
NOTE:	All	home games played at	Boston Univer	rsity Field Result L	l. Attendance 32,000
NOTE: 1962 (Date 9/8 9/16	All Secon	home games played at nd in AFL-East, 9-4-1) Opponent	PA	Result	Attendance
NOTE: 1962 (Date 9/ 8 9/16 9/21	All Secon PF 28 34 41	home games played at nd in AFL-East, 9-4-1) Opponent at Dallas Houston Denver	PA 42 21 16	Result L W W	Attendance 32,000 32,276 21,038
NOTE: 1962 (Date 9/ 8 9/16 9/21 10/ 5	All Secon PF 28 34 41 43	home games played at nd in AFL-East, 9-4-1) Opponent at Dallas Houston Denver at New York	PA 42 21 16 14	Result L W W W	Attendance 32,000 32,276 21,038 14,412
NOTE: 1962 (Date 9/ 8 9/16 9/21 10/ 5 10/12	All Secon PF 28 34 41 43	home games played at nd in AFL-East, 9-4-1) Opponent at Dallas Houston Denver at New York Dallas	PA 42 21 16 14 27	Result L W W W	Attendance 32,000 32,276 21,038 14,412 23,874
NOTE: 1962 (Date 9/ 8 9/16 9/21 10/ 5 10/12 10/19	All Secon PF 28 34 41 43 7	home games played at nd in AFL-East, 9-4-1) Opponent at Dallas Houston Denver at New York Dallas San Diego	PA 42 21 16 14 27 20	Result L W W W L	Attendance 32,000 32,276 21,038 14,412 23,874 20,888
NOTE: 1962 (Date 9/ 8 9/16 9/21 10/ 5 10/12 10/19	All Secon PF 28 34 41 43 7 24 26	home games played at nd in AFL-East, 9-4-1) Opponent at Dallas Houston Denver at New York Dallas San Diego Oakland	PA 42 21 16 14 27 20 16	Result L W W W L W	Attendance 32,000 32,276 21,038 14,412 23,874 20,888 12,514
NOTE: 1962 (Date 9/ 8 9/16 9/21 10/ 5 10/12 10/19 10/26 11/ 3	All Secon PF 28 34 41 43 7 24 26 28	home games played at nd in AFL-East, 9-4-1) Opponent at Dallas Houston Denver at New York Dallas San Diego Oakland at Buffalo	PA 42 21 16 14 27 20 16 28	Result L W W W L W	Attendance 32,000 32,276 21,038 14,412 23,874 20,888 12,514 33,247
NOTE: 1962 (Date 9/ 8 9/16 9/21 10/ 5 10/12 10/19 10/26 11/ 3 11/11	All Secon PF 28 34 41 43 7 24 26	home games played at nd in AFL-East, 9-4-1) Opponent at Dallas Houston Denver at New York Dallas San Diego Oakland at Buffalo at Denver	PA 42 21 16 14 27 20 16	Result L W W W L W	Attendance 32,000 32,276 21,038 14,412 23,874 20,888 12,514 33,247 28,187
NOTE: 1962 (Date 9/ 8 9/16 9/21 10/ 5 10/12 10/19 10/26 11/ 3	All Secon PF 28 34 41 43 7 24 26 28 33	home games played at nd in AFL-East, 9-4-1) Opponent at Dallas Houston Denver at New York Dallas San Diego Oakland at Buffalo	PA 42 21 16 14 27 20 16 28 29	Result L W W W L W	Attendance 32,000 32,276 21,038 14,412 23,874 20,888 12,514 33,247
NOTE: 1962 (Date 9/ 8 9/16 9/21 10/ 5 10/12 10/19 10/26 11/ 3 11/11 11/18	All Secon PF 28 34 41 43 7 24 26 28 33 17	home games played at nd in AFL-East, 9-4-1) Opponent at Dallas Houston Denver at New York Dallas San Diego Oakland at Buffalo at Denver at Houston	PA 42 21 16 14 27 20 16 28 29 21	Result L W W U L W T W	Attendance 32,000 32,276 21,038 14,412 23,874 20,888 12,514 33,247 28,187 35,250
NOTE: 1962 (Date 9/8 9/16 9/21 10/5 10/12 10/19 10/26 11/3 11/18 11/23 11/30 12/9	All Secon PF 28 34 41 43 7 24 26 28 33 17 21 24 20	home games played at in AFL-East, 9-4-1) Opponent at Dallas Houston Denver at New York Dallas San Diego Oakland at Buffalo at Denver at Houston Buffalo New York at San Diego	PA 42 21 16 14 27 20 16 28 29 21 10 17	Result L W W L W L W U U W W T W U U W U W W W U U W W U W W W	Attendance 32,000 32,276 21,038 14,412 23,874 20,888 12,514 33,247 28,187 35,250 20,021 20,015 19,887
NOTE: 1962 (Date 9/ 8 9/16 9/21 10/ 5 10/12 10/19 11/ 3 11/11 11/23 11/30 12/ 9 12/16	All Secon PF 28 34 41 43 7 24 26 28 33 17 21 24 20 0	home games played at and in AFL-East, 9-4-1) Opponent at Dallas Houston Denver at New York Dallas San Diego Oakland at Buffalo at Denver at Houston Buffalo New York	PA 42 21 16 14 27 20 16 28 29 21 10 17 14	Result L W W L W T W U	Attendance 32,000 32,276 21,038 14,412 23,874 20,888 12,514 33,247 28,187 35,250 20,021 20,015 19,887 8,000
NOTE: 1962 (Date 9/ 8 9/16 9/21 10/ 5 10/12 10/19 10/26 11/ 3 11/11 11/18 11/23 11/30 12/ 9 12/16	All Secon PF 28 34 41 43 7 24 26 28 33 17 21 24 20 0 346	home games played at nd in AFL-East, 9-4-1) Opponent at Dallas Houston Denver at New York Dallas San Diego Oakland at Buffalo at Denver at Houston Buffalo New York at San Diego at Oakland	PA 42 21 16 14 27 20 16 28 29 21 10 17 14 20 295	Result L W W L W T W L W U	Attendance 32,000 32,276 21,038 14,412 23,874 20,888 12,514 33,247 28,187 35,250 20,021 20,015 19,887 8,000 321,609
NOTE: 1962 (Date 9/86 9/16 9/21 10/5 10/12 10/19 10/26 11/3 11/18 11/23 11/30 12/9 12/16 Total NOTE:	All Second PF 28 34 41 43 7 24 26 28 33 17 21 24 20 0 346 All	home games played at and in AFL-East, 9-4-1) Opponent at Dallas Houston Denver at New York Dallas San Diego Oakland at Buffalo at Denver at Houston Buffalo New York at San Diego at Oakland	PA 42 21 16 14 27 20 16 28 29 21 10 17 14 20 295 t Boston Univ	Result L W W L W T W L W T W L W C C C C C C C C C C C C C C C C C	Attendance 32,000 32,276 21,038 14,412 23,874 20,888 12,514 33,247 28,187 35,250 20,021 20,015 19,887 8,000 321,609
NOTE: 1962 (Date 9/88 9/16 9/21 10/5 10/19 10/26 11/3 11/11 11/18 11/30 12/9 12/16 NOTE: ception	All Second PF 28 34 41 43 7 24 26 28 33 17 21 24 20 0 346 All of	home games played at nd in AFL-East, 9-4-1) Opponent at Dallas Houston Denver at New York Dallas San Diego Oakland at Buffalo at Denver at Houston Buffalo New York at San Diego at Oakland	PA 42 21 16 14 27 20 16 28 29 21 10 17 14 20 295 t Boston Univ	Result L W W L W T W L W T W L W C C C C C C C C C C C C C C C C C	Attendance 32,000 32,276 21,038 14,412 23,874 20,888 12,514 33,247 28,187 35,250 20,021 20,015 19,887 8,000 321,609
NOTE: 1962 (Date 9/8 9/16 9/21 10/5 10/19 10/19 11/3 11/11 11/18 11/23 11/30 12/9 12/16 Total NOTE: ception Stadiou	All Second PF 28 34 41 43 7 24 26 28 33 17 21 24 20 0 346 All of m.	home games played at and in AFL-East, 9-4-1) Opponent at Dallas Houston Denver at New York Dallas San Diego Oakland at Buffalo at Denver at Houston Buffalo New York at San Diego at Oakland home games played a	PA 42 21 16 14 27 20 16 28 29 21 10 17 14 20 295 t Boston Univ	Result L W W L W T W L W L C C C C C C C C C C C C C C C C	Attendance 32,000 32,276 21,038 14,412 23,874 20,888 12,514 33,247 28,187 35,250 20,021 20,015 19,887 8,000 321,609
NOTE: 1962 (Date 9/ 8 9/16 9/21 10/ 5 10/19 10/26 11/ 13 11/11 11/18 11/23 11/30 12/ 9 12/ 16 Total NOTE: ception Stadiou 1963 (All Second PF 28 34 41 43 7 24 26 28 33 17 21 24 20 0 346 All of m.	home games played at and in AFL-East, 9-4-1) Opponent at Dallas Houston Denver at New York Dallas San Diego Oakland at Buffalo at Denver at Houston Buffalo New York at San Diego at Oakland AFL-Eastern Division (0)	PA 42 21 16 14 27 20 16 28 29 21 10 17 14 20 295 † Boston Univ	Result L W W L W T W L W C C C C C C C C C C C C C C C C C	Attendance 32,000 32,276 21,038 14,412 23,874 20,888 12,514 33,247 28,187 35,250 20,021 20,015 19,887 8,000 321,609 Id with exact Harvard
NOTE: 1962 (Date 9/8 9/16 9/21 10/5 10/19 10/19 11/3 11/11 11/18 11/23 11/30 12/9 12/16 Total NOTE: ception Stadiou	All Second PF 28 34 41 43 7 24 26 28 33 17 21 24 20 0 346 all of m. Won	home games played at and in AFL-East, 9-4-1) Opponent at Dallas Houston Denver at New York Dallas San Diego Oakland at Buffalo at Denver at Houston Buffalo New York at San Diego at Oakland home games played a	PA 42 21 16 14 27 20 16 28 29 21 10 17 14 20 295 t Boston Univ	Result L W W L W T W L W L C C C C C C C C C C C C C C C C	Attendance 32,000 32,276 21,038 14,412 23,874 20,888 12,514 33,247 28,187 35,250 20,021 20,015 19,887 8,000 321,609
NOTE: 1962 (Date 9/8 9/16 9/21 10/5 10/12 10/19 10/26 11/3 11/30 11/30 12/9 12/16 Total NOTE: ception Stadius Date 1963 (All Second PF 28 34 41 43 7 24 26 28 33 17 21 24 20 0 346 All of m. Won PF	home games played at and in AFL-East, 9-4-1) Opponent at Dallas Houston Denver at New York Dallas San Diego Oakland at Buffalo at Denver at Houston Buffalo New York at San Diego at Oakland AFL-Eastern Division (Opponent	PA 42 21 16 14 27 20 16 28 29 21 10 17 14 20 295 t Boston Univon which was	Result L W W L W T W L W W L C ersity Fie	Attendance 32,000 32,276 21,038 14,412 23,874 20,888 12,514 33,247 28,187 35,250 20,021 20,015 19,887 8,000 321,609 dd with exat Harvard
NOTE: 1962 (Date 9/8 9/16 9/21 10/5 10/12 10/19 11/13 11/11 11/18 11/23 11/30 12/9 12/16 Total NOTE: ception Stadius 1963 (Date 9/8 9/14 9/22	All Second 14 43 7 24 426 28 33 17 21 24 20 0 346 All of m. Won PF 38 13 20	home games played at and in AFL-East, 9-4-1) Opponent at Dallas Houston Denver at New York Dallas San Diego Oakland at Buffalo at Denver at Houston Buffalo New York at San Diego at Oakland home games played at 9/16 game vs. Houston Opponent New York at San Diego at Oakland	PA 42 21 16 14 27 20 16 28 29 21 10 17 14 20 295 t Boston Univon which was Championship, PA 14 17 14	Result L W W L W T W L W L Played 8-7-1) Result W L	Attendance 32,000 32,276 21,038 14,412 23,874 20,888 12,514 33,247 28,187 35,250 20,021 20,015 19,887 8,000 321,609 31,609 31,609 dwith exattendance 24,120 26,097 17,131
NOTE: 1962 (Date 9/8 9/16 9/21 10/5 10/12 10/19 10/26 11/3 11/31 11/38 11/30 12/9 12/16 Total NOTE: ception Stadius Date 9/8 9/14 9/12 9/29	All Secon PF 28 34 41 43 7 24 62 8 33 17 21 24 20 0 346 All of m. Won PF 38 13 20 10	home games played at and in AFL-East, 9-4-1) Opponent at Dallas Houston Denver at New York Dallas San Diego Oakland at Buffalo at Denver at Houston Buffalo New York at San Diego at Oakland home games played at 9/16 game vs. Houston Opponent New York at San Diego at Oakland	PA 42 21 16 14 27 20 16 28 29 21 10 17 14 20 295 t Boston Univon which was Championship, PA 14 17	Result L W W L W T W W L W W L Cersity Fie played 8-7-1) Result W L W L	Attendance 32,000 32,276 21,038 14,412 23,874 20,888 12,514 33,247 28,187 35,250 20,021 20,015 19,887 8,000 321,609 did with exat Harvard Attendance 24,120 26,097 17,131 18,636
NOTE: 1962 (Date 9/8 9/16 9/21 10/5 10/12 10/19 10/26 11/3 11/30 12/9 12/16 Total NOTE: ception Stadius 1963 (Date 9/8 9/14 9/22 9/29 10/5	All Second 17 24 41 43 7 24 26 8 33 17 21 24 20 0 346 All of m. Won PF 38 13 20 10 24	home games played at and in AFL-East, 9-4-1) Opponent at Dallas Houston Denver at New York Dallas San Diego Oakland at Buffalo at Denver at Houston Buffalo New York at San Diego at Oakland home games played at 9/16 game vs. Houston Opponent New York at San Diego at Oakland do game vs. Houston Denver at New York at San Diego at Oakland	PA 42 21 16 14 27 20 16 28 29 21 10 17 14 20 295 t Boston Univon which was Championship, PA 14 17 14 17	Result L W W L W T W L W U Ersity Fie played 8-7-1) Result W L U L	Attendance 32,000 32,276 21,038 14,412 23,874 20,888 12,514 33,247 28,187 35,250 20,021 20,015 19,887 8,000 321,609 dd with exat Harvard Attendance 24,120 26,097 17,131 18,636 16,769
NOTE: 1962 (Date 9/8 9/16 9/21 10/5 10/12 10/19 10/26 11/3 11/18 11/30 12/9 12/16 Total NOTE: ception Stadiuu 1963 (Date 9/8 9/14 9/22 9/29 10/5 10/11	All Second 143	home games played at and in AFL-East, 9-4-1) Opponent at Dallas Houston Denver at New York Dallas San Diego Oakland at Buffalo at Denver at Houston Buffalo New York at San Diego at Oakland home games played at 9/16 game vs. Houston AFL-Eastern Division (Opponent New York at San Diego at Oakland at Denver at New York at San Diego at Oakland at Denver at New York Oakland	PA 42 21 16 14 27 20 16 28 29 21 10 17 14 20 295 t Boston Univon which was Championship, PA 14 17 14 11 14 31	Result L W W L W T W L W U C Played 8-7-1) Result W L W U U W U W U U W U W U U W U W U U W U W U U W U W U W U W U W U W U W U W U W U W W U W U W W U W W U W W U W W W U W W W W W U W	Attendance 32,000 32,276 21,038 14,412 23,874 20,888 12,514 33,247 28,187 35,250 20,021 20,015 19,887 8,000 321,609 Id with exat Harvard Attendance 24,120 26,097 17,131 18,636 16,769 26,494
NOTE: 1962 (Date 9/8 9/16 9/21 10/5 10/12 10/19 11/13 11/13 11/23 11/30 12/9 12/16 Total NOTE: ception Stadious 1963 (Date 9/8 9/14 9/22 9/29 10/5 10/18	All Second PF 28 34 41 43 7 24 266 28 33 17 21 24 20 0 3466 m. Won PF 38 13 20 10 24 40 40	home games played at and in AFL-East, 9-4-1) Opponent at Dallas Houston Denver at New York Dallas San Diego Oakland at Buffalo at Denver at Houston Buffalo at Denver at Houston Buffalo at Denver at Houston Buffalo home games played at San Diego at Oakland home games played at 9/16 game vs. Houston AFL-Eastern Division (Opponent New York at San Diego at Oakland at Denver at New York Oakland Denver	PA 42 21 16 14 27 20 16 28 29 21 10 17 14 20 295 t Boston Univon which was Championship, PA 14 17 14 31 14 21	Result L W W L W T W L W U L W U U W U U W U U W U U U W U U U U	Attendance 32,000 32,276 21,038 14,412 23,874 20,888 12,514 33,247 28,187 35,250 20,021 20,015 19,887 8,000 321,609 sld with exather example e
NOTE: 1962 (Date 9/8 9/16 9/21 10/5 10/12 10/19 10/26 11/3 11/11 11/18 11/23 11/30 12/9 12/16 Total NOTE: ception Stadius 1963 (Date 9/8 9/14 9/22 9/29 10/5 10/11 10/18 10/26	All Second PF 28 34 41 43 724 26 28 31 721 24 20 0 346 m. PF 38 13 20 10 24 20 40 21	home games played at and in AFL-East, 9-4-1) Opponent at Dallas Houston Denver at New York Dallas San Diego Oakland at Buffalo at Denver at Houston Buffalo New York at San Diego at Oakland home games played at 9/16 game vs. Houston Opponent New York at San Diego at Oakland dat Denver at New York at San Diego at Oakland at Denver at New York Oakland Denver at Buffalo	PA 42 21 16 14 27 20 16 28 29 21 10 17 14 20 295 t Boston Univon which was Championship, PA 14 17 14 31 14 31 14 21	Result L W W L W T W W L W W L ersity Fie played 8-7-1) Result W L W L W L W L W L W L U W L U W L U W L U W L U W L U W L U W L U W L U W L U W L U W L U W L U W L U W L U W L U W L U W L U U U U	Attendance 32,000 32,276 21,038 14,412 23,874 20,888 12,514 33,247 28,187 35,250 20,021 20,015 19,887 8,000 321,609 1d with exat Harvard Attendance 24,120 26,097 17,131 18,636 16,769 26,494 25,418 29,243
NOTE: 1962 (Date 9/8 9/16 9/21 10/5 10/12 10/19 10/26 11/3 11/30 12/9 12/16 Total NOTE: ception Stadiau Date 9/8 9/14 9/22 9/29 10/5 10/11 10/18 10/26 11/1	All Second 143 7 24 26 28 33 17 21 24 20 346 All of m. Worn PF 38 13 20 40 40 40 45	home games played at and in AFL-East, 9-4-1) Opponent at Dallas Houston Denver at New York Dallas San Diego Oakland at Buffalo at Denver at Houston Buffalo New York at San Diego at Oakland home games played at 9/16 game vs. Houston Opponent New York at San Diego at Oakland benver at New York at San Diego at Oakland Denver at New York Oakland Denver at New York Oakland Denver at Buffalo Houston	PA 42 21 16 14 27 20 16 28 29 21 10 17 14 20 295 t Boston Univon which was Championship, PA 14 17 14 17 14 21 28 3	Result L W W L W T W L W W L W W L W W L W W L L W L W	Attendance 32,000 32,276 21,038 14,412 23,874 20,888 12,514 33,247 28,187 35,250 20,021 20,015 19,887 8,000 321,609 dd with exat Harvard Attendance 24,120 26,097 17,131 18,636 16,769 26,494 25,418 29,243 31,185
NOTE: 1962 (Date 9/8 9/16 9/21 10/5 10/12 10/19 10/26 11/3 11/30 12/9 12/16 Total NOTE: ception Stadius 1963 (Date 9/8 9/14 9/22 9/29 10/5 10/11 10/18 10/26 11/1 11/10	All Second 143 7 24 26 28 33 17 21 24 20 346 13 20 10 10 40 21 45 6	home games played at and in AFL-East, 9-4-1) Opponent at Dallas Houston Denver at New York Dallas San Diego Oakland at Buffalo at Denver at Houston Buffalo New York at San Diego at Oakland home games played at 9/16 game vs. Houston Opponent New York at San Diego at Oakland at Denver at New York Oakland Denver at New York Oakland Denver at New York Oakland Denver at Buffalo Houston San Diego	PA 42 21 16 14 27 20 16 28 29 21 10 17 14 20 295 t Boston Univon which was Championship, PA 14 17 14 14 21 28 3 7	Result L W W L W T W L W U C Print W L W L W L W L W L W L W L W L W L W	Attendance 32,000 32,276 21,038 14,412 23,874 20,888 12,514 33,247 28,187 35,250 20,021 20,015 19,887 8,000 321,609 1d with exat Harvard Attendance 24,120 26,097 17,131 18,636 16,769 26,494 25,418 29,243 31,185 28,402
NOTE: 1962 (Date 9/8 9/16 9/21 10/5 10/19 10/26 11/13 11/11 11/18 11/23 11/30 12/9 12/16 Total NOTE: ception Stadion Stadion 1963 (Date 9/8 9/14 9/22 9/29 10/5 10/11 10/18 10/26 11/17 111/17	All Second 143 7 24 26 28 33 17 21 24 20 346 All of m. Worn PF 38 13 20 40 40 40 45	home games played at and in AFL-East, 9-4-1) Opponent at Dallas Houston Denver at New York Dallas San Diego Oakland at Buffalo at Denver at Houston Buffalo New York at San Diego at Oakland home games played at 9/16 game vs. Houston Opponent New York at San Diego at Oakland benver at New York at San Diego at Oakland Denver at New York Oakland Denver at New York Oakland Denver at Buffalo Houston	PA 42 21 16 14 27 20 16 28 29 21 10 17 14 20 295 t Boston Univon which was Championship, PA 14 17 14 17 14 21 28 3	Result L W W L W T W L W W L W W L W W L W W L L W L W	Attendance 32,000 32,276 21,038 14,412 23,874 20,888 12,514 33,247 28,187 35,250 20,021 20,015 19,887 8,000 321,609 dd with exat Harvard Attendance 24,120 26,097 17,131 18,636 16,769 26,494 25,418 29,243 31,185
NOTE: 1962 (Date 9/8 9/16 9/21 10/5 10/12 10/19 10/26 11/3 11/30 12/9 12/16 Total NOTE: ception Stadius 1963 (Date 9/8 9/14 9/22 9/29 10/5 10/11 10/18 10/26 11/1 11/10	All Secol PF 28 34 41 43 7 24 266 28 33 17 21 24 20 0 3466 In Secol PF 38 120 10 24 45 20 40 21 45 6 24	home games played at nd in AFL-East, 9-4-1) Opponent at Dallas Houston Denver at New York Dallas San Diego Oakland at Buffalo at Denver at Houston Buffalo at Denver at Houston Buffalo home games played at San Diego at Oakland AFL-Eastern Division (Opponent New York at San Diego at Oakland at Denver at New York Oakland Denver at New York Oakland Denver at Buffalo Houston San Diego Kansas City	PA 42 21 16 14 27 20 16 28 29 21 10 17 14 20 295 t Boston Univ on which was Championship, PA 14 17 14 11 14 21 28 3 7 24	Result L W W L W T W U L W U U U W U U U U W U U U U U U U	Attendance 32,000 32,276 21,038 14,412 23,874 20,888 12,514 33,247 28,187 35,250 20,021 20,015 19,887 8,000 321,609 Id with exat Harvard Attendance 24,120 26,097 17,131 18,636 16,769 26,494 25,418 29,243 31,185 28,402 17,270

12/14 3 at Kansas City	35	L	12,598
Total 327	257		313,716
EASTERN DIVISION CHAMPIONSHIP 12/28 26 at Buffalo	8	w	22 044
AFL CHAMPIONSHIP	•	W	33,044
1/5 10 at San Diego	51	L	31,270
Grand			-
Total 363	314	•••	378,030
NOTE: All home games played at Fenv vs. New York which was played at B			
1964 (Second in AFL-East, 10-3-1)	031011 00	nege Alu	min Stadiom.
Date PF Opponent	PA	Result	Attendance
9/13 17 at Oakland	14	W	21,126
9/20 33 at San Diego	28 10	W W	20,568
9/27 26 New York 10/ 4 39 at Denver	10	W	22,716 15,485
10/ 9 17 San Diego	26	ï	35,096
10/16 43 Oakland	43	T	23,279
10/23 24 Kansas City	7	w	27,400
10/31 14 at New York 11/ 6 25 Houston	35 24	L W	45,033 28,161
11/15 36 at Buffalo	28	w	42,308
11/20 12 Denver	7	W	24,979
11/29 34 at Houston	17	W	17,560
12/ 6 31 at Kansas City 12/20 14 Buffalo	24	w	13,166
12/20 14 Buffalo Total 365	24 297	L	38,021 374,898
NOTE: All home games played at Fenw		with excep	
vs. New York which was played at B			
1965 (Third in AFL-East, 4-8-2)			
Date PF Opponent	PA	Result	Attendance
9/11 7 at Buffalo 9/19 10 at Houston	24 31	Ļ	45,502
9/19 10 at Houston 9/24 10 Denver	27	L	32,445 26,782
10/ 3 17 at Kansas City	27	ī	26,773
10/ 8 10 Oakland	24	L	24,824
10/17 13 San Diego	13	Ţ	20,924
10/24 21 at Oakland	30	L W	20,858
10/31 22 at San Diego 11/ 7 7 Buffalo	6 33	L	33,366 24,415
11/14 20 New York	30	ī	18,589
11/21 10 Kansas City	10	T	13,056
11/28 27 at New York	23	W	59,334
12/12 28 at Denver 12/18 42 Houston	20 14	W W	27,027 14,508
Total 244	312	**	388,583
NOTE: All home games played at Fenw			555,555
1966 (Second in AFL-East, 8-4-2)			
Date PF Opponent	PA	Result	Attendance
9/10 0 at San Diego	24	L	29,539
9/18 24 at Denver 9/25 24 Kansas City	10 43	W	25,337 22,641
10/ 2 24 New York	24	Ť	27,255
10/ 8 20 at Buffalo	10	W	45,542
10/23 35 San Diego	17	W	32,371
10/30 24 Oakland	21	w	26,941
11/ 6 10 Denver 11/13 27 Houston	1 <i>7</i> 21	K K	18,154 23,426
11/20 27 at Kansas City	27	Ť	41,475
11/27 20 at Miami	14	W	22,754
12/ 4 14 Buffalo	3	W	39,350
12/11 38 at Houston	14	w	17,100
12/18 28 at New York Total 315	38 283	L	58,921 430 806
Total 315 NOTE: All home games played at Fen		ζ.	430,806
1967 (Last in AFL-East, 3-10-1)	,		
Date PF Opponent	PA	Result	Attendance
9/ 3 21 at Denver	26	L	35,486
9/ 9 14 at San Diego	28	L	39,337
9/17 7 at Oakland	35 0	L W	26,289 44 290
9/24 23 at Buffalo 10/ 8* 31 at San Diego	31	W T	44,290 23,620
10/15 41 Miami	10	w	23,935
10/22 14 Oakland	48	L	25,057

10/29	23	at New York	30	L	62,784
11/5	18	Houston	7	W	19,422
11/12	10	Kansas City	33	L	23,010
11/19	24	New York	29	L	26,790
11/26	6	at Houston	27	L	28,044
12/9	16	Buffalo	44	L	20,627
12/17	32	at Miami	41	L	25,969
Total	280		389		424,660

* Scheduled as home game, played at San Diego because of World Series at Fenway Park. NOTE: All home games played in Fenway Park with exception of 10/15 vs. Miami which was played at Boston College Alumni Stadium.

1968 (Fourth in AFL-East, 4-10-0)

Date PF	Opponent	PA	Result	Attendance
9/8 16	at Buffalo	7	W	38,865
9/22* 31	New York	47	L	29,192
9/29 20	at Denver	17	W	37,024
10/6 10	at Oakland	41	L	44,253
10/13 0	Houston	16	L	32,502
10/20 23	Buffalo	6	W	21,082
10/27 14	at New York	48	L	62,351
11/3 14	Denver	35	L	18,304
11/10 17	San Diego	27	L	19,278
11/17 17	at Kansas City	31	L	48,271
11/24 10	Miami	34	L	18,305
12/ 1 33	Cincinnati	14	W	17,796
12/8 7	at Miami	38	L	24,242
12/15 17	at Houston	45	L	34,198
Total 229		406		445,663

* Scheduled as home game, played in Birmingham, Alabama, because of conflict with major league baseball.

NOTE: All home games played at Fenway Park.

1969 (Tied	for third in AFL-East, 4-10-0)			
Date	PF	Opponent	PA	Result	Attendance
9/14	7	at Denver	35	L	43,679
9/21	0	Kansas City	31	L	22,002
9/28	23	Oakland	38	L	19,069
10/5	14	New York	23	L	25,584
10/11	16	at Buffalo	23	L	46,201
10/19	10	San Diego	13	L	18,346
10/26	17	at New York	23	L	62,298
11/2	24	Houston	0	w	19,006
11/9	16	Miami	17	L	19,821
11/16	25	at Cincinnati	14	w	27,927
11/23	35	Buffalo	21	w	25,584
11/30	38	Miami (at Tampa)	23	w	32,121
12/ 7	18	at San Diego	28	L	33,146
12/14	23	at Houston	27	L	39,215
Total	266		316		433,999

NOTE: All home games played at Boston College Alumni Stadium.

1970	(Fitth	in AFC-East, 2-12-0)			
Date	PF	Opponent	PA	Result	Attendance
9/20	27	Miami	14	w	32,607
9/27	21	New York	31	L	36,607
10/4	6	Baltimore	14	L	38,235
10/11	10	at Kansas City	23	L	50,698
10/18	0	New York Giants	16	L	39,091
10/25	3	at Baltimore	27	L	60,240
11/ 1	10	Buffalo	45	L	31,148
11/8	0	at St. Louis	31	L	46,466
11/15	14	San Diego	16	L	30,597
11/22	3	at New York	17	L	61,822
11/29	14	at Buffalo	10	w	31,427
12/6	20	at Miami	37	L	51,032
12/13	14	Minnesota	35	L	37,819
12/20	7	at Cincinnati	45	L	60,157
Total	149		361		607,946
NOTE	AII	hama manasa alamad	U	A!!	•

NOTE: All home games played at Harvard Stadium. 1971 (Third in AFC-East, 6-8-0)

Date	PF	Opponent	PA	Result	Attendance
9/19	20	Oakland	6	w	55,405
9/26	7	Detroit	34	L	61,057
10/3	3	Baltimore	23	L	61,232
10/10	20	New York Jets	0	w	61.357

10/17	7 3 at Miami	4	1 L	58,8 22
10/24	4 21 at Dallas	4	4 L	65,408
10/31		2	7 L	45,092
11/ 2	7 28 Houston	2	0 W	53,153
11/14		3	3 W	57,446
11/2	I 7 at Cleveland	2	7 L	65,238
11/28	3 20 at Buffalo	2	7 L	27,166
12/ 5	5 34 Miami	1	3 W	61,457
12/12	2 6 at New York	1	3 L	63,175
12/19	21 at Baltimore	1	7 W	57,942
Total	238	32	5	793,950
NOTE	: All home games played at	Schaefer	Stadium.	
	DATC VC ALL			LITC
	PATS VS. ALL	OPI		N12
VS.	CINCINNATI (2-1-0)	1962	at Pats 4	1, Broncos 16
1968				at Broncos 29
1969	· · · · · · · · · · · · · · · · · · ·	1963		at Broncos 14
1970				0, Broncos 21
	,	1964		at Broncos 10
VS. A	NTLANTA (0-1-0)		at Pats 1:	2, Broncos 7
1971	at Pats 35, Falcons 45	1965		0, Broncos 27
				at Broncos 20
	BUFFALO (14-10-1)	1966		at Broncos 17
1960	at Pats O, Bills 13			0, Broncos 17
	Pats 14, at Bills 38	1967		at Broncos 26
1961	Pats 23, at Bills 21	1968		at Broncos 17
	at Pats 52, Bills 21	10/0		4, Broncos 35
1962	,	1969	Pats /, at	Broncos 35
	at Pats 21, Bills 10	VS. N	IEW YORK	JETS (8-15-1)
1963		1960	Pats 28, (at Jets 24
	at Pats 17, Bills 7 *Pats 26, at Bills 6		at Pats 3	
1964		1961	at Pats 2	
1 704	at Pats 14, Bills 24			at Jets 37
1965		1962		
.,,,,	at Pats 7, Bills 33	10/2		4, Jets 17
1966		1963		8, Jets 14
	at Pats 14, Bills 13	1964		at Jets 31 6, Jets 10
1967	Pats 23, at Bills 0	1704	Pats 14, 6	
	at Pats 16, Bills 44	1965	at Pats 2	
1968	Pats 16, at Bills 7			at Jets 23
	at Pats 23, Bills 6	1966		4, Jets 24
1969				at Jets 38
1070	at Pats 35, Bills 21	1967	Pats 23,	at Jets 30
1970	at Pats 10, Bills 45 Pats 14, at Bills 10		at Pats 2	4, Jets 29
1971		1968	Pats 31 v	s. Jets 47
1771	Pats 20, at Bills 27			ngham, Ala.)
	1 u13 20, u1 bill3 27		Pats 14, a	
VS.	BALTIMORE (1-3-0)	1969	at Pats 1	
1970			Pats 17, 0	
	Pats 3, at Colts 27	1970	at Pats 2	
1971	at Pats 3, Colts 23	1971	Pats 3, at	
	Pats 21, at Colts 17	17/1	at Pats 2 Pats 6, at	
			. u.s 0, u	
	MIAMI (5-6-0)	VS. C	CLEVELAND	(0-1-0)
1966	Pats 20, at Dolphins 14	1971	Pats 7, a	t Browns 27
1967	at Pats 41, Dolphins 10			
	Pats 32, at Dolphins 41		ALLAS (0-	
1968	at Pats 10, Dolphins 34	1971	Pats 21, c	it Cowboys 44
10/0	Pats 7, at Dolphins 38	VS D	ETROIT (0-	1_0)
1969	at Pats 16, Dolphins 17 Pats 38 vs. Dolphins 23	1971		', Lions 34
1970	(Played at Tampa) Pats 27, Dolphins 14		OUSTON	
. // 0	Pats 20, at Dolphins 37	1960), Oilers 24
1971	Pats 3, at Dolphins 41	10/1	rats 21, c	ıt Oilers 37 I, Oilers 31
	at Pats 34, Dolphins 13	1961		
	, a.c e., serpinio 19	1049		t Oilers 27
VC F	DENVER (10-8-0)	1962		l, Oilers 21 It Oilers 21
1960	at Pats 10, Broncos 13	1963		5, Oilers 3
. 200	Pats 24, at Broncos 31	. 700	Pats 46. c	of Oilers 28
1961	at Pats 45, Broncos 17	1964		6, Oilers 24
	Pats 28, at Broncos 24			t Oilers 27
	•		•	

1965 Pats 10, at Oilers 31	VS. KANSAS CITY (5-10-3)
at Pats 42, Oilers 14	1960 at Pats 42, Chiefs 14
1966 at Pats 27, Oilers 21	Pats 0, at Chiefs 34
Pats 38, at Oilers 14	1961 Pats 18, at Chiefs 17
1967 at Pats 18, Oilers 7	at Pats 28, Chiefs 21
Pats 6, at Oilers 27	1962 Pats 28, at Chiefs 42
1968 at Pats 0. Oilers 16	at Pats 7, Chiefs 27
Pats 17, at Oilers 45	1963 at Pats 24, Chiefs 24
1969 at Pats 24, Oilers 0	Pats 3, at Chiefs 35
Pats 23, at Oilers 27	1964 at Pats 24, Chiefs 7
1971 at Pats 28, Oilers 20	Pats 31, at Chiefs 24
u u z., c z.	1965 Pats 17, at Chiefs 27
VS. NEW YORK GIANTS (0-1-0)	at Pats 10. Chiefs 10
1970 at Pats 0, Giants 16	1966 at Pats 24, Chiefs 43
	Pats 27, at Chiefs 27
VS. MINNESOTA (0-1-0)	1967 at Pats 10, Chiefs 33
1971 at Pats 14, Vikings 35	1968 Pats 17, at Chiefs 31
NC CAN EDANGICO (0.1.0)	1969 at Pats 0, Chiefs 31
VS. SAN FRANCISCO (0-1-0)	1970 Pats 10, at Chiefs 23
1971 Pats 10, at 49ers 27	•
VC CT 101110 (0.1.0)	VS. SAN DIEGO (7-12-2)
VS. ST. LOUIS (0-1-0)	1960 Pats 35, at Chargers 0
1970 Pats 0, at Cardinals 31	at Pats 16, Chargers 45
	1961 at Pats 28, Chargers 38
VS. OAKLAND (9-8-1)	Pats 41, at Chargers 0
1960 Pats 14, at Raiders 27	1962 at Pats 24, Chargers 20
at Pats 34, Raiders 28	Pats 20, at Chargers 14
1961 at Pats 20, Raiders 17	1963 Pats 13, at Chargers 17
Pats 35, at Raiders 21	at Pats 6, Chargers 13
1962 at Pats 26, Raiders 16	1964 *Pats 10, at Chargers 51
Pats 0, at Raiders 20	Pats 33, at Chargers 28
1963 Pats 20, at Raiders 14	at Pats 17, Chargers 26
at Pats 20, Raiders 14	1965 at Pats 13, Chargers 13
1964 Pats 17, at Raiders 14	Pats 22, at Chargers 6
at Pats 43, Raiders 43	1966 Pats 0, at Chargers 24
1965 at Pats 10, Raiders 24	at Pats 35, Chargers 17
Pats 21, at Raiders 30	1967 Pats 14, at Chargers 28
1966 at Pats 24, Raiders 21	Pats 31, at Chargers 31
1967 Pats 7, at Raiders 35	1968 at Pats 17, Chargers 27
at Pats 14, Raiders 48	1969 at Pats 10, Chargers 13
1968 Pats 10, at Raiders 41	Pats 18, at Chargers 28
1969 at Pats 23, Raiders 38	1970 at Pats 14, Chargers 16
1971 at Pats 20, Raiders 6	*Championship game.

PATS ALL-TIME ATTENDANCES

					_
Year	Home Games	Att.	Away Games	Att.	Total
1960	7	118,260	7	118,316	236,576
	,	110,200	,	110,310	
1961	7	115,347	7	129,984	245,331
1962	7	150,626	7	170,983	321,609
1963	7	169,780	7	208,250	313,716
1964	7	199,652	7	175,246	374,898
1965	7	143,098	7	245,485	388,583
1966	7	190,138	7	240,668	430,806
1967(a)	6	138,841	8	285,819	424,660
1968(a)	6	127,267	8	318,396	445,663
1969	7	149,412	7	284,587	433,999
1970	7	246,104	7	361,842	607,946
1971	7	411,107	7	382,843	793,950
Totals	82	2.159.632	86	2.922.419	5.017.737

(POST-SEASON GAMES)

(a) One home game rescheduled and played away from home.

ONE GAME RECORDS

Largest Home Crowd: 61,457 vs. Miami at Schaefer Stadium on Dec. 5, 1971.

Smallest Home Crowd: 8,446 vs. Oakland at Boston University Field on Nov. 11, 1960.

Largest Away Crowd: 65,708 at Dallas on Nov. 24, 1971. Smallest Away Crowd: 6,500 vs. Oakland at San Francisco on Dec. 9, 1961.

1971 REVIEW

SEPT. 19: AT FOXBORO (ATT. 55,405)

0 0 14 6 - 20**Patriots** O

O — Banaszak, 4 run (kick failed)

NE — Sellers, 33 pass from Plunkett (Gogolak kick)

NE — Moss, 20 pass from Plunkett (Gogolak kick)

NE — Gogolak, 46 FG

NE - Gogolak, 22 FG

Pats celebrated first regular season game ever played at Schaefer Stadium with upset victory over Raiders . . . Plunkett made his NFL regular season debut by completing 6 of 15 passes for 127 yards and 2 TD's . . . Garrett paced the ground attack with 78 yards on 16 attempts . . . Strong defensive play, led by Dennis Wirgowski and Larry Carwell, caused Oakland to make numerous mistakes . . . six fumbles, two bad center snaps, and a missed 21-yard field goal attempt spelled Oakland's doom.

SEPT. 26: AT FOXBORO (ATT. 61,057)

Detroit	3	14	3	14 - 34
Patriots	0	0	7	0 - 7

D - Mann, 23 FG

D — Taylor, 3 run (Walker kick)

D — Lucci, 25 interception return (Walker kick)

– Mann, 27 FG

NE — Vataha, 61 pass from Plunkett (Gogolak kick)

D — Owens, 74 pass from Landry (Mann kick)

D - Owens, 2 run (Mann kick)

Lions jumped off to a 20-0 lead, converting three turnovers into TD's . . . Pats fans got first look at Plunkett-to-Vataha scoring combination in the third period via a 61-yard TD play . . . Cheyunski was the Pats defensive standout with 13 unassisted tackles (also 7 assists) . . . Nance made first appearance and led Pats rushers with 65 yards on 11 carries.

OCT. 3: AT FOXBORO (ATT. 61,232)

Baltimore	14	3	0	6 — 23
Patriots	0	3	0	0 — 3

B — Matte, 2 run (O'Brien kick)

B — Nottingham, 1 run (O'Brien kick)

NE — Gogolak, 34 FG

B - O'Brien, 42 FG

B — O'Brien, 41 FG B — O'Brien, 50 FG

Colts dominated every statistical category . . . their defense limited Plunkett to 62 passing yards . . . Outlaw's 19-yard interception return of a Morrall pass setup Pats only score, a 34-yard Gogolak field goal just before halftime . . . O'Brien set Schaefer Stadium mark with 50-yard field goal in second period . . . Garrett was Pats leading rusher with 39 yards.

OCT. 10: AT FOXBORO (ATT. 61,357)

New York	0	0	0	0 — 0
Patriots	0	0	13	7 — 20

NE — Vataha, 15 pass from Plunkett (kick failed)

NE — Sellers, 6 pass from Plunkett (Gogolak kick)

NE — Nance, 50 run (Gogolak kick)

Poor, rainy weather caused problems . . . nine fumbles in the game, each team lost two . . . Kiner and Wirgowski led Patriots' defensive unit to first regular season shutout since 1969 . . . Plunkett connected on two second period scoring aerials to Vataha and Sellers . . Nance surpassed the 5000-yard career rushing mark with a fourth period 50-yard TD romp . . . Pats gained statistical superiority over an opponent for the first time in season . . . established season highs in total offense and rushing yardage . . . Namath-less Jets managed meager 8 yards net passing yardage . . . Pats earned first regular season victory over the Jets since 1965 . . . First shutout in Jets history.

OCT. 17: AT MIAMI (ATT. 58,822)

Patriots	0	3	0	0 — 3
Miami	21	10	7	3 — 41

M — Twilley, 22 pass from Griese (Yepremian kick)

M — Warfield, 32 pass from Griese (Yepremian kick)

M — Twilley, 14 pass from Griese (Yepremian kick)

NE — Gogolak, 51 FG

M — Yepremian, 34 FG

M — Warfield, 14 pass from Griese (Yepremian kick)

M — Kiick, 1 run (Yepremian kick)

M — Yepremian, 42 FG

Miami's offensive unit scored the first three times it handled the ball . . . Griese heaved four TD passes . . . Gogolak's second period 51-yard field goal was his longest of the season, and averted the shutout . . . Patriots' running game was stymied by the strong Dolphin defense led by Buoniconti . . . Pats did not penetrate past Miami's 30-yard line during the game . . . Regular season record dropped to 2-3.

OCT. 24: AT IRVING, TEXAS (ATT. 65,708)

Patriots	7	0	0	14 - 21
Dallas	10	24	0	10 — 44

D — Thomas, 56 run (Clark kick)

D - Clark, 16 FG

NE — Nance, 1 run (Gogolak kick)

D — Staubach, 2 run (Clark kick)

D — Clark, 17 FG

D — Hayes, 35 pass from Staubach (Clark kick)

D — Hayes, 28 pass from Staubach (Clark kick)

D - Clark, 12 FG

NE — Vataha, 33 pass from Plunkett (Gogolak kick)

D — Williams, 2 run (Clark kick)

NE — Beer, 31 pass from Plunkett (Gogolak kick)

Dallas celebrated opening of new Texas Stadium with high-scoring victory . . . Cowboys scored on the fourth play of the game on Thomas' 56-yard run . . . Nance tallied his second TD of the season on 1-yard plunge to bring Pats within three points, 10-7 . . . Staubach threw two TD passes and scored on a two-yard run to spark Dallas' second period scoring spree . . . Plunkett connected on scoring strikes to Vataha and Beer in final period . . . Largest crowd of the season to view Patriots in action.

OCT. 31: AT SAN FRANCISCO (ATT. 45,092)

	•			
Patriots	0	0	7	3 — 10
San Francisco	7	6	0	14 — 27

SF — Willard, 1 run (Gossett kick)

SF - Gossett, 35 FG

SF — Gossett, 41 FG

NE — Vataha, 23 pass from Plunkett (Gogolak kick)

NE — Gogolak, 32 FG

SF — G. Washington, 71 pass from Brodie (Gossett kick)

SF — Blue, 25 fumble return (Gossett kick)

Pats rallied from 13-0 deficit to 13-10 in fourth period . . . Plunkett to Vataha 23-yard aerial and Gogolak field goal drew Pats within three points . . . 49ers scored on first play after field goal on 71-yard Brodie to Washington pass play, and iced victory with 25-yard fumble return by Blue . . . Pats defense played fine game, holding 49er rushers to just 71 yards and collecting three interceptions . . . Kiner and Harris led defensive stats with six tackles each.

NOV. 7: AT FOXBORO (ATT. 53,155)

Houston	0	6	7	7 — 20
Patriots	7	7	0	14 — 28

NE — Bryant, 10 pass from Plunkett (Gogolak kick)

H - Moseley, 25 FG

NE - Maitland, 2 run (Gogolak kick)

H - Moseley, 41 FG

H — Joiner, 28 pass from Pastorini (Moseley kick)

H — Pastorini, 1 run (Moseley kick)

NE — Nance, 4 run (Gogolak kick)

NE — Garrett, 2 run (Gogolak kick)

Pats jumped off to a 14-3 lead in first half, but Oilers fought back to go ahead, 20-14 early in the final period . . . Timely interceptions by Kiner and Cheyunski set up final two scores for New England . . . Maitland and Bryant scored their only TD's of the year on the receiving end of Plunkett passes . . . Garrett and Nance ground scores wrapped things up.

NOV. 14: AT FOXBORO (ATT. 57,446)

Buffalo	7	13	10	3 — 33
Patriots	7	21	7	3 — 38

B — Hill, 68 punt return (Leypoldt kick)

NE — Vataha, 16 pass from Plunkett (Gogolak kick)

NE — Beer, 10 pass from Plunkett (Gogolak kick)

B — Briscoe, 15 pass from Harris (Leypoldt kick)

B — Leypoldt, 17 FG

NE — Garrett, 80 pass from Plunkett (Gogolak kick)

NE — Moss, 10 blocked punt return (Gogolak kick) B - Leypoldt, 48 FG

NE — Crabtree, 31 pass from Plunkett (Gogolak kick)

B — Leypoldt, 17 FG B — James, 2 fumble return (Leypoldt kick)

NE — Gogolak, 38 FG

B — Leypoldt, 12 FG

Wildest game of the year . . . 71 points scored in the game without a point being scored on the ground . . . lead changed hands four times . . . Pats' special teams gave up first TD of the season on Ike Hill's 68-yard punt return, but came back to gain their first tally of the campaign on Moss' 10-yard blocked punt return . . . Plunkett fired 80-yard pass to Garrett for longest Pats scoring play to date . . Plunkett had his finest outing of the year, 9 for 16 passing for 218 yards and 4 TD's . . . Pats boosted season's record to 4-5.

NOV. 21: AT CLEVELAND (ATT. 65,238)

Patriots	0	7	0	0 — 7
Cleveland	10	0	7	10 — 27

C — Kelly, 7 pass from Nelsen (Cockroft kick)

C — Cockroft, 34 FG

NE — Beer, 18 pass from Plunkett (Gogolak kick)

C — Pitts, 35 pass from Nelsen (Cockroft kick)

C — Kelly, 1 run (Cockroft kick)

C — Cockroft, 31 FG

First meeting ever of these two teams . . . Pats bid to boost the season's record to the .500 level was sidetracked by strong Cleveland defense, led by linebacker Andrews (2 interceptions) . . . Browns moved out to a 10-0 first period lead, and Pats were forced to play first period catchup for the eighth time in ten games . . . Pats offense was slowed by four pass interceptions and a blocked field goal . . . Second largest crowd of the season to see Patriots in action.

DEC. 12: AT NEW YORK (ATT. 63,175)

Patriots	0	3	0	3 — 6
New York	3	0	10	0 - 13

NY — Howfield, 16 FG

NE — Gogolak, 34 FG

NY — Riggins, 1 run (Howfield kick)

NY — Howfield, 42 FG

NE - Gogolak, 47 FG

Pats lost their chance for a possible .500 season when they dropped hard-fought battle . . . Each team kicked two field goals, but the deciding score came in the opening seconds of the second half when Wise recovered fumble on the Pats' one-yard line . . . Riggins blasted over for the only TD of the contest . . . Pats stopped two New York drives within the 10-yard line in the second period . . . Outlaw recovered a fumble in the end zone for a touchback and Carwell intercepted a Namath-to-Maynard pass on the Pats' 7-yard line . . Pats defense held Namath to 95 yards . . . Pats lost sixth straight Shea Stadium appearance, last victory there was Nov. 28, 1965.

DEC. 19: AT BALTIMORE (ATT. 57,942)

Patriots 0 14 0 7 — 21
Baltimore 0 3 7 7 — 17

NE — Vataha, 2 pass from Plunkett (Gogolak kick)

B - O'Brien, 12 FG

NE — Outlaw, 60 interception return (Gogolak kick)

B — Hinton, 31 pass from Unitas (O'Brien kick)

NE — Vataha, 88 pass from Plunkett (Gogolak kick)

B — Hinton, 13 pass from Unitas (O'Brien kick)

Patriots pulled off their second major upset in the final three games . . . first victory ever over the Colts, and first regular season win over a former NFL team since the merger . . . Plunkett completed 10 of 17 passes for 170 yards, including two TD tosses to Vataha . . . fourth period 88-yard Plunkett-to-Vataha pass was longest in Pats history . . . Pats defense gave up two Unitas-to-Hinton TD passes, but also intercepted two aerials . . . Outlaw returned one interception 60 yards for a TD, longest of the season . . . Pats-Colts series record stands at 1-3.

NOV. 28: AT BUFFALO (ATT. 27,166)

Patriots	3	3	7	7 — 20
Buffalo	0	17	0	10 — 27

NE — Gogolak, 40 FG

B — J. D. Hill, 11 pass from Shaw (Leypoldt kick)

NE — Gogolak, 17 FG

B — J. D. Hill, 47 pass from Shaw (Leypoldt kick)

B - Leypoldt, 48 FG

NE - Nance, 1 run (Gogolak kick)

B - Simpson, 7 run (Leypoldt kick)

NE — Sellers, 12 pass from Plunkett (Gogolak kick)

B - Leypoldt, 41 FG

Shaw tossed two TD passes to J. D. Hill as the Bills avenged earlier 38-33 defeat . . . Kiner led Pats defensive unit with 8 tackles and five assists . . . Cornerback James plagued Pats for second straight game, intercepting two passes . . . Garrett had an outstanding day rushing for 127 yards, catching two passes for 35 yards and ripping off a 50-yard punt return . . . Pats had two chances to score in the final two minutes, but four incomplete passes and a roughing the kicker penalty killed the rally.

DEC. 5: AT FOXBORO (ATT. 61,457)

Miami	7	3	3	0 - 13
Patriots	17	3	14	0 - 34

M — Morris, 94 kickoff return (Yepremian kick)

NE - Nance, 6 run (Gogolak kick)

NE — Vataha, 26 pass from Plunkett (Gogolak kick)

NE - Gogolak, 37 FG

M — Yepremian, 26 FG

NE — Gogolak, 35 FG M — Yepremian, 30 FG

NE — Vataha, 25 pass from Plunkett (Gogolak kick)

NE — Carwell, 53 interception return (Gogolak kick)

Patriots earned the second of three major upsets of the season as they rallied from a 7-0 deficit for fifth victory in twelve outings . . . Morris' 94-yard return of the opening kickoff put the Dolphins ahead at the outset, but the Pats stormed back to tie the score on a 58-yard drive, climaxed by Nance's six-yard run . . . Plunkett tossed his first of two TD passes to Vataha later in the period, and the Pats were never headed . . . Carwell's 53-yard interception of Griese's pass in the third period clinched the victory . . . Weisacosky and Webb led the Pats defense which limited Miami's vaunted running game to just 98 yards . . . Plunkett had an outstanding passing day, connecting on 16 of 23 for 233 yards and two TDs . . . All-time record crowd for Pats home game.

1971 TEAM STATISTICS

1771	, \	. 017	\ 		
TEAM STATISTICS			P	ATS	OPP.
FIRST DOWNS			19	90	237
Rushing			1	35	106
Passing				94	111
Penalty			•	11	20
NET TOTAL OFFENSE			35	56	4072.1
Total No. Plays			71	86	857
Avg. Gain per Play				4.5	4.8
NET RUSHING OFFENSE			160	69	1918
Total Rushing Plays			4	19	481
Avg. Gain per Play				4.0	4.0
NET PASSING OFFENS			188	37	2154
Yds. Lost Att. to Pas	5		36/3	19	26/258
Attempts/Completion	s		330/1	59	350/170
Had Intercepted				16	15
Percent Complete				48.2	48.6
Touchdowns				19	16
Avg. Gain per Atte	mpt			5.7	6.2
Avg. Gain per Com				11.9	12.7
PUNTING (No./Avg.)	•		87/	37.4	68/37.5
Had Blocked				0	1
PUNT RETURNS (No./Y	'ds.)		31/16	1	36/315
Avg. Gain per Retur	n			5.2	8.8
KICKOFF RETURNS (No.	./Yds.)		64/13	54	49/1427
Avg. Gain per Retur	'n			21.2	29.1
PENALTIES (No./Yds.)			67/6		58/559
FUMBLES/LOST			26/	16	35/14
TOTAL POINTS			2:	38	325
TOUCHDOWNS			:	29	35
Rushing				7	14
Passing			•	19	16
Other				3	5
P.A.T.			28/		34
FIELD GOALS (Att./Mad	le)		21/	12	34/27
SCORE BY PERIODS					
PATS	41	64	69		— 238
OPP.	82	105	54	84	— 325

INDIVIDUAL LEADERS 1971

		RU	SHING			
Player		Att.	Yds.	Avg.	L.	TD
Garrett		181	784	4.3	38	1
Nance		129	463	3.6	50	5
Plunkett		45	210	4.7	16	0
Gladieux		37	175	4.7	31	1
Maitland		13	25	1.9	6	1
Lawson		8	8	1.0	6	0
Bryant		4	1	0.3	1	0
Crabtree		2	11	5.5	18	0
Neville		0	-8	_	-8	0
Totals		419	1,669	4.0	_	7
		PA	SSING			
Player	Att.	Comp.	Yds.	Int.	Pct. 1	D Lp.
Plunkett	328	158	2158	16	48.2	9 88
Gladieux	2	1	48	0	50.0	0 48
		REC	EIVING			
Player		No.	Yds.	Avg.	L.	TD
Vataha		51	872	17.1	88	9
Garrett		22	265	12.0	80	1
Nance		18	95	5.3	12	0
Sellers		14	222	15.9	49	3
Bryant		14	212	15.1	48	1
Beer		12	191	15.9	31	3
Moss		9	124	13.8	20	1
Crabtree		9	120	13.3	31	1
Gladieux		6	60	10.0	25	0
Rucker		2	24	12.0	24	0
Sykes		1	15	15.0	15	0
Maitland		1	6	6.0	6	0
Totals		159	2206	13.7		19

Player	No.	Yds.		Avg.	Lg.
Janik	87	325	0	37.4	58
	PUNT R	RETURN	S		
Player	Att.	Yds.	Avg.	L.	TD
Bryant	10	24	2.4	16	0
Garrett	8	124	15.5	50	0
Harris	5	19	3.8	9	0
Gardin	4	14	3.5	5	0
Gladieux	4	0	0.0	. 0	0
Totals	31	181	5.8	-	0
	KICKOFF	RETUR	NS		
Player	No.	Yds.	Avg.	L.	TD
Garrett	24	538	22.4	37	0
Gardin	14	321	22.9	34	0
Bryant	10	252	25.2	45	0
Gladieux	6	85	14.2	20	0
Lawson	2	47	23.5	25	0
Rucker	2	45	22.5	21	0
Maitland	2	40	20.0	21	0
Mallory	1	19	19.0	19	0
Hagen	1	7	7.0	7	0
Janik	1	0	0.0	0	0
Webb	1	0	0.0	0	0
Totals	64	1,354	21.2	_	0
	INTERCE	PTION	S		
Player	No.	Yds.	Avg.	L.	TD
Carwell	5	72	14.4	53	1
Kiner	4	25	6.3	25	0
Outlaw	3	89	29.7	60	1
Beverly	2	19	9.5	19	0
Cheyunski	1	24	24.0	24	0
Totals	15	229	15.3	_	2
	INDIVIDUA	L SCOR	ING		
Player	TD		K	FG	Total
Gogolak	0		28	12	64
Vataha	9		0	0	54
Nance	5		0	0	30
Beer	3		0	0	18
Sellers	3		0	0	18
Moss	2		0	0	12
Garrett	2		0	0	12
Bryant	1		0	0	6
Maitland	1		0	0	6
Carwell	1		0	0	6
Crabtree	1		0	0	6

PUNTING

ONE GAME SUPERLATIVES

TEAM — OFFENSE

Points — 34 vs. Miami Dolphins, 12/5

Outlaw

First Downs — 21 vs. Houston Oilers, 11/7 Total Offense — 337 vs. New York Jets, 10/10

Rush Yards — 207 vs. New York Jets, 10/10 Pass Yards — 223 vs. Miami Dolphins, 12/5

TEAM — DEFENSE Points — 0 by New York Jets, 10/10

First Downs — 11 by New York Jets, 10/10 Total Offense — 133 by New York Jets, 10/10

Rush Yards — 71 by Houston Oilers, 11/7
71 by San Francisco 49ers, 10/31
Pass Yards — 8 by New York Jets, 10/10

Interceptions — 3 vs. Houston Oilers, 11/7

3 vs. San Francisco 49ers, 10/31

INDIVIDUAL

Points — 12, Vataha vs. Miami Dolphins, 12/5 Vataha vs. Baltimore Colts, 12/19

Rushes — 21, Garrett vs. Buffalo Bills, 11/28 Rush Yards — 127, Garrett vs. Buffalo Bills, 11/28 Long Rush — 50, Nance vs. New York Jets, 10/10

Pass Attempts — 35, Plunkett vs. Miami Dolphins, 10/17 Passes Completed — 18, Plunkett vs. New York Jets, 12/12 Pass Yards — 223, Plunkett vs. Miami Dolphins, 12/5

Receptions — 7, Vataha vs. Houston Oilers, 11/7
Vataha vs. Dallas Cowboys, 10/24 Vataha vs. Miami Dolphins, 12/5

Reception Yards — 129, Vataha vs. Miami Dolphins, 12/5 Field Goal — 51, Gogolak vs. Miami Dolphins, 12/19

Interception Return — 60, (TD), Outlaw vs. Baltimore Colts, 12/19
Punt — 58, Janik vs. Dallas Cowboys, 10/24

Punt Return — 50, Garrett vs. Buffalo Bills, 11/28 Kickoff Return — 45, Bryant vs. Baltimore Colts, 10/3

* new club record

PATRIOTS I FADERS YEAR-RY-YEAR

PA	VIKIO 12 F	.CAL	JEK2	TE	AK	-DI-		١K
		RU	JSHIN	IG				
Year	Player		Att	. Y	ds.	Avg.	Lg	TD
1960	Alan Miller		101	4	116	4.2	29	1
1961	Billy Lott		100	4	61	4.7	38	5
1962	Ron Burton		134	5	48	4.0	59	2
1963	Larry Garron		179		50	4.1	47	2
1964	Larry Garron		183		85	3.2	16	2
1965	Jim Nance		111		21	2.9	20	5
1966	Jim Nance		299	14	158	4.9	65	11
1967	Jim Nance		269	12	16	4.5	53	7
1968	Jim Nance		177	5	93	3.4	t30	4
1969	Jim Nance		*193	7	750	3.9	43	6
1970	Jim Nance		145	5	22	3.6	21	7
1971	Carl Garrett		181		84	4.3	38	1
		P.	ASSIN	G				
Year	Player		Comp	Pct	Yds	Int	Lg	TD
1960	Butch Songin	392	187	47.7	247		78	22
1961	Butch Songin	212	98	46.2	142		52	14
1962	Babe Parilli	253	140	55.3	198		67	18
1963	Babe Parilli	337	153	45.4	233		77	13
1964	Babe Parilli	473	228	48.2	346		80	31
1965	Babe Parilli	426	173	40.6	259	_	73	18
1966	Babe Parilli	382	181	47.4	272		63	20
1967	Babe Parilli	344	161	46.8	2317		179	19
1968	Tom Sherman	226	90	39.8	1199		t87	12
1969	Mike Taliaferro	331	160	48.3	216		77	19
1970	Joe Kapp	219	98	44.7	110		48	3
1971	Jim Plunkett	328	76 158	48.2	2158		t88	19
1771	Jiiii Flonken				213	0		• • •
		Pι	NTIN					
Year	Player		No		rds	Avg		Long
1960	Tom Greene		59	2	235	37.9		66
1961	Tom Yewcic		62	2	406	38.8		64
1962	Tom Yewcic		68	2	634	38.7		56
1963	Tom Yewcic		73	2	880	39.4		65
1964	Tom Yewcic		72	2	787	38.7		63
1965	Tom Yewcic		74	3	094	41.8		70
1966	Jim Fraser		53	2	044	38.6		68
1967	Terry Swanson		65		632	40.5		62
1968	Bob Scarpitto		34		382	40.6		87
	Terry Swanson		62		449	39.5		57
1969	Tom Janik		70		903	41.5		56
1970	Tom Janik		86	_	364	39.1		57
1971	Tom Janik		87	3:	249	37.3		58
		PUNT	RET	URN	S			
Year	Player		No		Yds	Avg	Lg	TD
1960	Billy Wells		12		66	5.6	16	0
	- 1 -		23	1	09	4.7	11	0
1961	Fred Bruney				22	5.8	22	0
1961 1962	Ron Burton		21					
1962 1963	Ron Burton Bob Suci		25	2	33	9.3	22	0
1962 1963 1964	Ron Burton		25 20	2	33 36	9.3 6.8	22 40	0
1962 1963 1964 1965	Ron Burton Bob Suci Dave Cloutier Ron Burton		25 20 15	2	33 36 61	9.3 6.8 4.1	22 40 12	0 0 0
1962 1963 1964	Ron Burton Bob Suci Dave Cloutier Ron Burton Tom Hennessey		25 20 15 7	2	33 36 61 39	9.3 6.8 4.1 5.6	22 40 12 11	0 0 0
1962 1963 1964 1965 1966	Ron Burton Bob Suci Dave Cloutier Ron Burton Tom Hennessey Billy Johnson		25 20 15 7 7	2 1	33 36 61 39 37	9.3 6.8 4.1 5.6 5.3	22 40 12 11 12	0 0 0 0
1962 1963 1964 1965	Ron Burton Bob Suci Dave Cloutier Ron Burton Tom Hennessey	ı	25 20 15 7	1	33 36 61 39	9.3 6.8 4.1 5.6	22 40 12 11	0 0 0

1968	Willie Porter	22	135	6.1	24	0
1969 1970	Carl Garrett	12 17	159 168	13.3 9.9	45 62	0
1971	Hubie Bryant	10	24	2.4	16	Ö
	Carl Garrett	8	124	15.5	50	0
		SCORING				
Year	Player	SCORING	PAT	FG		Total
1960	Gino Cappelletti	0	36	8		60
1961	Gino Cappelletti	8	48	17		147
1962	Gino Cappelletti	5 2	38	20 22		128 113
1963 1964	Gino Cappelletti Gino Cappelletti	7	35 38	22 25		155
1965	Gino Cappelletti	9	27	17		132
1966	Gino Cappelletti	6	35	16		119 95
1967 1968	Gino Cappelletti Gino Cappelletti	3 2	29 26	16 15		83
1969	Gino Cappelletti	Õ	26	14		68
1970	Jim Nance	7	0	0		42
1971	Charlie Gogolak	0	28	12		64
	PA	SS RECEIV	ING			
Year	Player	No	Yds	Avg	Lg	TD
1960	Jim Colclough	49	666	13.6	46	9
1961	Gino Cappelletti	45	768	17.1 21.7	53 78	8 10
1962 1963	Jim Colclough Jim Colclough	40 42	868 793	18.8	76 56	3
1964	Gino Cappelletti	49	865	17.7	58	7
1965	Jim Colclough	40	677	16.9	41	3
1966	Gino Cappelletti Art Graham	37 51	680 673	18.4 13.2	57 42	9 4
1967	Art Graham	41	606	14.8	t79	4
1968	Jim Whalen	47	718	15.3	t87	7
1969	Garl Garrett	29 38	267	9.2 14.5	34 48	2 4
1970 1971	Ron Sellers Randy Vataha	51	550 872	17.1	188	9
	KIC	VOEE DETI	IDNIC			
V		KOFF RETU	JRNS Yds	A	1	TD
Year 1960	Player Dick Christy	24	617	Avg 25.7	Lg 46	0
1961	Larry Garron	16	438	27.4	89	1
1962	Larry Garron	24	686	28.5	95	1 0
1963 1964	Larry Garron J.D. Garrett	28 32	693 749	24.7 23.4	58 42	0
1965	Jay Cunningham	17	374	22.0	45	Ö
1966	Joe Bellino	18	410	22.8	43	0
1967 1968	Jay Cunningham Willie Porter	30 36	627 812	20.9 22.6	41 61	0
1969	Carl Garrett	28	792	28.3	63	Ö
1970	Odell Lawson	25	546	21.8	52	0
1971	Carl Garrett	24	538	22.4	37	0
	PASS	INTERCEP	TION	S		
Year	Player	No	Yds	Avg	Lg	TD
1960	Gino Cappelletti	4 4	68 26	17.0 6.5	24 12	0
1961	Harry Jacobs Don Webb	5	153	30.6	59	2
1962	Ross O'Hanley	5	83	16.6	28	0
10/0	Dick Felt	5	73	14.6	22	0
1963 1964	Bob Suci Ron Hall	8 11	294 148	36.7 13.5	98 50	0
1965	Ron Hall	3	35	11.7	29	ŏ
	Nick Buoniconti	3	31	10.3	26	0
1966	Ron Hall Tom Hennessey	6 6	159 99	26.5 16.5	87 33	0
1967	Don Webb	4	91	22.8	41	Ö
	Nick Buoniconti	4	7	1.8	7	0
1968	Leroy Mitchell	7 4	41 114	5.9 28.5	20 38	0
1969 1970	Larry Carwell Daryl Johnson	2	51	28.5 25.5	38 42	0
1971	Larry Carwell	5	72	14.4	t53	1

PATRIOTS ALL-TIME SCORING

PAIRIOI	J A	LL-II/VL	300	KIING	
Name	TD	XP	FG	S	TP
Cappelletti, Gino (a)	42	350	176	0	1130
				_	
Nance, Jim	46	0	0	0	276
Garron, Larry	42	0	0	0	252
Colclough, Jim (b)	39	4	0	0	238
Graham, Art	20	0	0	0	120
Burton, Ron	19	0	0	0	114
Whalen, Jim	17	0	0	0	102
Parilli, Babe (c)	15	2	Ō	Ö	92
Lott, Bill	15	Õ	Ö	Ö	90
	13				78
Garrett, Carl		0	0	0	
Sellers, Ron	13	0	0	0	78
Gogolak, Charlie	0	33	14	0	75
Romeo, Tony (c)	9	2	0	0	56
Vataha, Randy	9	0	0	0	54
Crawford, Jim (b)	7	4	0	0	46
Frazier, Charlie	7	0	0	0	42
Garrett, J. D.	6	0	0	Ō	36
Stephens, Tom	6	ő	Ö	ŏ	36
Christy, Dick	5	ŏ	Ö	0	30
	5				
Crump, Harry		0	0	0	30
Johnson, Joe	4	0	0	0	24
Lofton, Oscar	4	0	0	0	24
Marsh, Aaron	4	0	0	0	24
Miller, Al	4	0	0	0	24
Webb, Don	4	0	0	0	24
Beer, Tom	3	Ö	Ō	Ö	18
Rademacher, Bill	3	ŏ	Ö	Ŏ	18
	3	Ö	Ö	Ö	18
Songin, Butch		_			
Trull, Don	3	0	0	0	18
Yewcic, Tom	3	0	0	0	18
Cappadona, Bob (c)	2	2	0	0	14
Hunt, Jim	2	0	0	1	14
Charles, John	2	0	0	0	12
Gamble, R. C.	2	0	0	0	12
Moss, Roland	2	0	0	0	12
Suci, Bob	2	0	Ō	Ö	12
Thomas, Gene	2	Ö	Ö	Ö	12
Turner, Bake	2	ŏ	Ö	Ö	12
	1	Ö	0	1	
Buoniconti, Nick					8
Johnson, Daryl	1	0	0	1	8
Addison, Tom	1	0	0	0	6
Beach, Walter	1	0	0	0	6
Bellino, Joe	- 1	0	0	0	6
Bruney, Fred	- 1	0	0	0	6
Bryant, Hubie	1	0	0	0	6
Carwell, Larry	1	0	0	0	6
Crabtree, Eric	i	Ö	Ö	Ö	6
	i	ŏ	ő	ŏ	6
Cunningham, Jay	i	ŏ	ő	0	6
Hall, Ron					
King, Claude	1	0	0	0	6
Knief, Gayle	1	0	0	0	6
Leo, Bobby	1	0	0	0	6
Livingston, Walt	1	0	0	0	6
Maitland, Jack	1	0	0	0	6
Moore, Leroy	1	0	0	0	6
Neumann, Tom	1	0	0	0	6
O'Hanley, Ross	i	Ö	Ō	Ö	6
Outlaw, John	i	ő	Ö	Ö	6
	i	ŏ	Ö	Ŏ	
Philpott, Ed	-				6
Scarpitto, Bob	1	0	0	0	6
Shonta, Chuck	1	0	0	0	6
Wells, Billy	- 1	0	0	0	6
Witt, Mel	1	0	0	0	6
Hammond, Kim (c)	0	2	0	0	2
Jones, Ezell	0	0	0	1	2
Satcher, Doug	Ō	Ō	Ō	i	2
Canale, Justin	Ö	ì	Ö	Ö	ī
Team Scoring (d)	ő	Ö	Ö	6	12
-	_				
Grand Totals	411	400	190	11	3458
(a) four 2-pointors: (b)	****	2-nointers:	(c) one	2-nointer	(d) AFI

⁽a) four 2-pointers; (b) two 2-pointers; (c) one 2-pointer; (d) AFL credited safety to team.

LEAGUE STANDINGS

		190	U			
1	EAST	ERN D	IVISIO	N		
Team	W	L	T	PCT.	PF	PA
Houston	10	4	0	.714	379	285
New York		7	0	.500	332	399
Buffalo		8	1	.385	296	303
BOSTON		9	0	.357	286	349
		ERN D				
Los Angeles	10	4	0	.714	373	336
Dallas		6	0	.571	362	253
Oakland Denver		8 9	0 1	.429 .308	319 309	388 393
Deliver	-	,	•	.500	307	3/3
		10/				
		196	•			
	AST	ERN D	IVISIO	N		
Team	W	L	T	PCT.	PF	PA
Houston	10	3	1	.769	513	242
BOSTON		4	1	.692	413	313
New York		7	0	.500	301	390
Buffalo		8	0	.429	294	342
		ERN D				
San Diego		2	0	.857	396	219
Dallas		. 8	0	.429	334	343
Denver Oakland		11	0	.214 .143	251 237	432 458
Oaklana	2	12	U	.143	237	458
			_			
		196	2			
E	AST	ERN DI	visio	N		
Team	W	L	T	PCT.	PF	PA
Houston	11	3	0	.786	387	274
BOSTON		4	1	.692	346	295
Buffalo		6	1	.538	309	272
New York	5	9	0	.357	278	423
		ERN D				
Dallas		3	0	.786	389	233
Denver		7	0	.500	353	334
San Diego Oakland	4	10 13	0	.286 .071	314 213	392 370
Ouklaila	•	13	U	.071	213	370
		196	3			
_						
Team E	ASTI W	ERN DI L	VISIO T		PF	D.A
BOSTON	w 7	6	i	PCT. .538	304	PA 291
Buffalo	7	6	i	.538	327	257
Houston		8	ò	.429	302	372
New York		8	1	.385	249	399
V	VEST	ERN D	IVISIO	N		
San Diego		3	0	.786	399	255
Oakland		4	0	.714	363	282
Kansas City		.7	2	.417	347	263
Denver	2	11	1	.154	301	473
		1964	4			
		190	•			
E	ASTI	ERN DI	VISIO	N		
Team	W	L	Ţ	PCT.	PF	PA
Buffalo		2	0	.857	400	242
	10	3	1	.769	365	297
New York	5 4	8 10	1 0	.385 .286	278 310	315 355
		IU ERN D I			310	333
San Diego	8 8	EKN DI 5	ivisio 1	.615	341	300
Kansas City	7	7	0	.500	366	306
Oakland	5	7	i	.417	303	350
Denver	2	11	i	.154	240	438

		170				
	AST	ERN D	ivisio	N		
Team	w	L	T	PCT.	PF	PA
Buffalo		3	i	.769	313	226
New York		8	i	.385	285	303
BOSTON	4	8	2	.338	244	302
Houston		10	ō	.286	298	429
		ERN D			270	727
San Diego		EKN D		.818	0.40	007
		_	3		340	227
Oakland		5	1	.615	298	239
Kansas City		5	2	.583	322	285
Denver	4	10	0	.286	303	392
		196	6			
		170	•			
E	AST	ERN D	IVISIO	N		
Team	w	L	т	PCT.	PF	PA
Buffalo	9	4	i	.692	358	255
BOSTON	8	4	2	.667	315	283
New York	_	6	2	.500	322	312
Houston		11	ō	.214	335	396
Miami	3	ii	Ö	.214	213	362
		ERN D			210	002
Kansas City		2	1	.846	448	276
Oakland		5	i	.615	315	288
San Diego	7	6	i	.538	335	284
Denver		10	ò	.286	196	381
	•		•	.200	1,70	•••
		196	7			
		.,,	•			
E	AST	ERN D	IVISIO	N		
Team	W	L	T	PCT.	PF	PA
Houston		4	- 1	.692	258	199
New York		5	1	.615	371	329
Buffalo	4	10	0	.286	237	285
Miami	4	10	0	.286	219	407
BOSTON	3	10	1	.231	280	389
V	VEST	ERN D	IVISIO	N		
Oakland		1	0	.929	468	233
Kansas City	9	5	0	.643	408	254
San Diego		5	- 1	.615	360	352
Denver	3	11	0	.214	256	409
			_			
		196	8			
	Δςτ	ERN DI	VISIO	N		
			******	• •		
Team	w	1	т .	PCT	DE	DΛ
Team New York	W 11	L 3	T	PCT. 786	PF 419	PA 280
New York	11	3	0	.786	419	280
New York Houston	11 7	3 7	0	.786 .500	419 303	280 248
New York Houston Miami	11 7 5	3 7 8	0 0 1	.786 .500 .385	419 303 276	280 248 355
New York Houston Miami BOSTON	11 7 5 4	3 7 8 10	0 0 1 0	.786 .500 .385 .286	419 303 276 229	280 248 355 406
New York Houston Miami BOSTON Buffalo	11 7 5 4 1	3 7 8 10 12	0 0 1 0	.786 .500 .385 .286 .077	419 303 276	280 248 355
New York Houston Miami BOSTON Buffalo	11 7 5 4 1 VEST	3 7 8 10 12 ERN D	0 0 1 0 1 1	.786 .500 .385 .286 .077	419 303 276 229 199	280 248 355 406 367
New York Houston Miami BOSTON Buffalo V Oakland	11 7 5 4 1 VEST	3 7 8 10 12 ERN D	0 0 1 0 1 IVISIC 0	.786 .500 .385 .286 .077 ON	419 303 276 229 199	280 248 355 406 367
New York Houston Miami BOSTON Buffalo V Oakland Kansas City	11 7 5 4 1 VEST 12	3 7 8 10 12 ERN D 2 2	0 0 1 0 1 1 IVISIC	.786 .500 .385 .286 .077 ON .857 .857	419 303 276 229 199 453 371	280 248 355 406 367 233 170
New York Houston Miami BOSTON Buffalo V Oakland Kansas City San Diego	11 7 5 4 1 VEST 12 12 9	3 7 8 10 12 ERN D 2 2 5	0 0 1 0 1 1 IVISIC 0 0	.786 .500 .385 .286 .077 ON .857 .857 .643	419 303 276 229 199 453 371 382	280 248 355 406 367 233 170 310
New York Houston Miami BOSTON Buffalo V Oakland Kansas City San Diego Denver	11 7 5 4 1 VEST 12 12 9 5	3 7 8 10 12 ERN D 2 2 2 5	0 0 1 0 1 1 IVISIO 0 0	.786 .500 .385 .286 .077 ON .857 .857 .643 .357	419 303 276 229 199 453 371 382 255	280 248 355 406 367 233 170 310 404
New York Houston Miami BOSTON Buffalo V Oakland Kansas City San Diego	11 7 5 4 1 VEST 12 12 9 5	3 7 8 10 12 ERN D 2 2 5	0 0 1 0 1 1 IVISIC 0 0	.786 .500 .385 .286 .077 ON .857 .857 .643	419 303 276 229 199 453 371 382	280 248 355 406 367 233 170 310
New York Houston Miami BOSTON Buffalo V Oakland Kansas City San Diego Denver	11 7 5 4 1 VEST 12 12 9 5	3 7 8 10 12 ERN D 2 2 5 9	0 0 1 0 1 1 IVISIO 0 0 0	.786 .500 .385 .286 .077 ON .857 .857 .643 .357	419 303 276 229 199 453 371 382 255	280 248 355 406 367 233 170 310 404
New York Houston Miami BOSTON Buffalo V Oakland Kansas City San Diego Denver Cincinnati	11 7 5 4 1 VEST 12 12 9 5 3	3 7 8 10 12 ERN D 2 2 5 9 11	0 0 1 0 1 1 1 1 1 1 1 1 0 0 0 0 0 0 0 0	.786 .500 .385 .286 .077 ON .857 .857 .643 .357 .214	419 303 276 229 199 453 371 382 255	280 248 355 406 367 233 170 310 404
New York Houston Miami BOSTON Buffalo V Oakland Kansas City San Diego Denver Cincinnati	11 7 5 4 1 VEST 12 12 9 5 3	3 7 8 10 12 ERN D 2 2 5 9 11 196 ERN D	0 0 1 0 1 IVISIO 0 0 0 0	.786 .500 .385 .286 .077 ON .857 .857 .643 .357 .214	419 303 276 229 199 453 371 382 255 215	280 248 355 406 367 233 170 310 404 329
New York Houston Miami BOSTON Buffalo V Oakland Kansas City San Diego Denver Cincinnati	11 7 5 4 1 VEST 12 12 9 5 3	3 7 8 10 12 ERN D 2 2 5 9 11 196 ERN D	0 0 1 0 1 IVISIO 0 0 0 0 0	.786 .500 .385 .286 .077 ON .857 .857 .643 .357 .214	419 303 276 229 199 453 371 382 255 215	280 248 355 406 367 233 170 310 404 329
New York Houston Miami BOSTON Buffalo V Oakland Kansas City San Diego Denver Cincinnati	11 7 5 4 1 1 VEST 12 9 5 3	3 7 8 10 12 ERN D 2 2 5 9 11 196 ERN D L	0 0 1 0 1 IVISIO 0 0 0 0 0	.786 .500 .385 .286 .077 DN .857 .643 .357 .214	419 303 276 229 199 453 371 382 255 215	280 248 355 406 367 233 170 310 404 329 PA 269
New York Houston Miami BOSTON Buffalo V Oakland Kansas City San Diego Denver Cincinnati	11 7 5 4 1 1 VEST 12 12 9 5 3	3 7 8 10 12 ERN D 2 2 5 9 11 196 ERN D L	0 0 1 0 1 1VISIC 0 0 0 0 0 0	.786 .500 .385 .286 .077 ON .857 .857 .643 .357 .214	419 303 276 229 199 453 371 382 255 215	280 248 355 406 367 233 170 310 404 329 PA 269 279
New York Houston Miami BOSTON Buffalo V Oakland Kansas City San Diego Denver Cincinnati	11 7 5 4 1 12 12 12 9 5 3	3 7 8 10 12 ERN D 2 2 5 9 11 196 ERN D L 4 6	0 0 1 0 1 IVISIO 0 0 0 0 0 0	.786 .500 .385 .286 .077 ON .857 .857 .643 .357 .214	419 303 276 229 199 453 371 382 255 215	280 248 355 406 367 233 170 310 404 329 PA 269 279 316
New York Houston Miami BOSTON Buffalo V Oakland Kansas City San Diego Denver Cincinnati E New York Houston BOSTON Buffalo	11 7 5 4 1 12 12 12 9 5 3	3 7 8 10 12 ERN D 2 2 5 9 11 196 ERN D L 4 6 10 10	0 0 1 0 1 1 1 1 1 1 1 1 1 1 1 0 0 0 0 0	.786 .500 .385 .286 .077 .0N .857 .857 .643 .357 .214	419 303 276 229 199 453 371 382 255 215 PF 353 278 266 230	280 248 355 406 367 233 170 310 404 329 PA 269 279 316 359
New York Houston Miami BOSTON Buffalo Oakland Kansas City San Diego Denver Cincinnati E New York Houston BOSTON Buffalo Miami	11 7 5 4 1 12 12 12 9 5 3	3 7 8 10 12 ERN D 2 2 5 9 11 196 ERN D L 4 6 10 10	0 0 1 0 1 1 1 1 1 1 1 1 1 1 1 1 0 0 0 0	.786 .500 .385 .286 .077 ON .857 .857 .643 .357 .214 ON .714 .500 .286 .286 .231	419 303 276 229 199 453 371 382 255 215	280 248 355 406 367 233 170 310 404 329 PA 269 279 316
New York Houston Miami BOSTON Buffalo Oakland Kansas City San Diego Denver Cincinnati E New York Houston BOSTON Buffalo Miami	11 7 5 4 1 12 12 9 5 3 *** *** *** *** *** *** *** *** ***	3 7 8 10 12 ERN D 2 2 5 9 11 196 ERN L 4 6 10 10 10 10 10 ERN D	9 IVISIO 0 0 0 0 0 0 1 IVISIO 1 1 IVISIO	.786 .500 .385 .286 .077 ON .857 .643 .357 .214 ON .714 .500 .286 .231	419 303 276 229 199 453 371 382 255 215 PF 353 278 266 230 233	280 248 355 406 367 233 170 310 404 329 PA 269 279 316 359 332
New York Houston Miami BOSTON Buffalo V Oakland Kansas City San Diego Denver Cincinnati New York Houston BOSTON Buffalo Miami V Oakland	11 7 5 4 1 VEST 12 12 9 5 3 W 10 6 4 4 3 VEST W 12	3 7 8 10 12 ERN D 2 2 5 9 11 196 ERN D 4 6 10 10 10 10 10 ERN D	0 0 1 0 1 1 1 1 1 1 1 1 1 1 1 1 1 1 1 1	.786 .500 .385 .286 .077 ON .857 .857 .643 .357 .214 ON PCT. .714 .500 .286 .286 .231	419 303 276 229 199 453 371 382 255 215 PF 353 278 266 230 233	280 248 355 406 367 233 170 310 404 329 PA 269 279 316 359 332
New York Houston Miami BOSTON Buffalo V Oakland Kansas City San Diego Denver Cincinnati E New York Houston BOSTON Buffalo Miami V Oakland Kansas City	11 7 5 4 1 WEST 12 12 9 5 3 WEST W 10 6 4 4 3 WEST 12 11	3 7 8 10 12 ERN D 2 2 5 9 11 196 ERN D 4 6 10 10 10 10 10 10 13	0 0 1 0 1 1 1 1 1 1 1 1 1 1 1 1 1 1 1 1	.786 .500 .385 .286 .077 ON .857 .857 .643 .357 .214 ON .PCT. .714 .500 .286 .281 .286 .281 .286	419 303 276 229 199 453 371 382 255 215 PF 353 278 266 230 233	280 248 355 406 367 233 170 310 404 329 PA 269 279 316 359 332 242 177
New York Houston Miami BOSTON Buffalo V Oakland Kansas City San Diego Denver Cincinnati New York Houston BOSTON Buffalo Miami V Oakland Kansas City San Diego	11 7 5 4 1 VEST 12 12 9 5 3 WEAST W 10 6 4 4 3 VEST 12 12 12 12 12 12 12 13 14 15 16 16 16 16 16 16 16 16 16 16 16 16 16	3 7 8 10 12 ERN D 2 2 5 9 11 196 ERN D 4 6 10 10 10 10 10 10 10 10 10 10 10 10 10	0 0 1 0 1 1 1 1 1 1 1 1 1 1 1 1 1 1 1 1	.786 .500 .385 .286 .077 ON .857 .857 .643 .357 .214 .500 .286 .231 ON .923 .786 .571	419 303 276 229 199 453 371 382 255 215 PF 353 278 266 230 233 377 359 288	280 248 355 406 367 233 170 310 404 329 PA 269 279 316 359 332 242 177 276
New York Houston Miami BOSTON Buffalo V Oakland Kansas City San Diego Denver Cincinnati E New York Houston BOSTON BUffalo Miami V Oakland Kansas City San Diego Denver Cincinnati	11 7 5 4 1 1 VEST 12 12 9 5 3 WEST 10 6 4 4 3 3 VEST 12 11 8 5	3 7 8 10 12 ERN D 2 2 5 9 11 196 ERN D 4 6 10 10 10 10 10 10 8	0 0 1 1 0 1 1 1 1 1 1 1 1 1 1 1 1 1 1 1	.786 .500 .385 .286 .077 ON .857 .643 .357 .214 ON .714 .500 .286 .231 ON .923 .786 .571 .385	419 303 276 229 199 453 371 382 255 215 PF 353 278 266 230 233 377 359 288 297	280 248 355 406 367 233 170 404 329 PA 269 279 316 359 332 242 177 276 344
New York Houston Miami BOSTON Buffalo V Oakland Kansas City San Diego Denver Cincinnati New York Houston BOSTON Buffalo Miami V Oakland Kansas City San Diego	11 7 5 4 1 VEST 12 12 9 5 3 WEAST W 10 6 4 4 3 VEST 12 12 12 12 12 12 12 13 14 15 16 16 16 16 16 16 16 16 16 16 16 16 16	3 7 8 10 12 ERN D 2 2 5 9 11 196 ERN D 4 6 10 10 10 10 10 10 10 10 10 10 10 10 10	0 0 1 0 1 1 1 1 1 1 1 1 1 1 1 1 1 1 1 1	.786 .500 .385 .286 .077 ON .857 .857 .643 .357 .214 .500 .286 .231 ON .923 .786 .571	419 303 276 229 199 453 371 382 255 215 PF 353 278 266 230 233 377 359 288	280 248 355 406 367 233 170 310 404 329 PA 269 279 316 359 332 242 177 276

AMERIC				NFEREN	CE	
T			INIÈIC		DE	
Team	W	L	Ţ	PCT.	PF	PA
Baltimore		2	1	.846	321	234
		4 10	0	.71 <i>4</i> .286	297 255	228 286
New York Buffalo		10	0 1	.231	204	337
BOSTON		12	0	.231	149	361
			IVISIO		149	301
Cincinnati		6	0	.571	312	255
Cleveland		7	ő	.500	286	265
Pittsburgh		9	ő	.357	210	272
Houston		10	ĭ	.231	217	352
			ivisio		217	032
Oakland		4	2	.667	300	293
Kansas City		5	2	.583	272	244
San Diego		6	3	.455	282	278
Denver		8	ĭ	.357	253	264
NATION	AL F	ООТВА		NFEREN		
			IVISIC			
San Francisco		3	1	.769	352	267
Los Angeles		4	1	.692	325	202
Atlanta		.8	2	.333	206	261
New Orleans		11	1	.154	172	347
			IVISIO		225	1.40
Minnesota		2	0	.857	335	143
Detroit*		4	0	.714	347	202
Chicago	0	8	0	.429	256	261
Green Bay		8 EDN D	0 IVISIO	.429	196	293
Dallas		EKN D	0	.714	299	221
N.Y. Giants		5	0	.643	301	270
St. Louis		5	1	.615	325	228
Washington		8	0	.429	297	314
Philadelphia		10	1	.231	241	332
rimaderpina	•	10		.231	241	332
		197	1			
AMERICA			IVISIO		CE	
Team	w	L	T	PCT.	PF	PA
Miami	10	3	1	.769	315	174
Baltimore		4	0	.714	313	140
New England		8	Ō	.429	238	325
N.Y. Jets	6	8	0	.429	212	299
Buffalo	1	13	0	.071	184	394
		RAL D	IVISIO	N		
Cleveland	9	5	0	.643	285	273
Pittsburgh		8	0	.429	246	292
Houston	4	9	1	.308	251	330
Cincinnati	4					-
		10	0	.286	284	265
	WEST	ERN D	IVISIO	N	284	265
Kansas City	WEST 10	ERN D	IVISIO 1	.769	284 302	265 208
Kansas City Oakland	WEST 10 8	3 4	IVISIO 1 2	.769 .667	284 302 344	265 208 278
Kansas City Oakland San Diego	10 8 6	3 4 8	1 2 0	.769 .667 .429	284 302 344 311	265 208 278 341
Kansas City Oakland San Diego Denver	10 8 6 4	3 4 8 9	1 2 0 1	.769 .667 .429 .308	284 302 344 311 203	265 208 278
Kansas City Oakland San Diego Denver NATIONA	10 8 6 4	3 4 8 9 OOTBA	1 2 0 1 LL CO	.769 .667 .429 .308	284 302 344 311 203	265 208 278 341
Kansas City Oakland San Diego Denver NATION	WEST 10 8 6 4 AL FO EASTI	SOUTBA	IVISIO 1 2 0 1 LL CO	.769 .667 .429 .308 NFERENC	284 302 344 311 203	265 208 278 341 275
Kansas City Oakland San Diego Denver NATION Dallas	WEST 10 8 6 4 AL FOEASTI	ERN D 3 4 8 9 DOTBA ERN D 3	IVISIO 1 2 0 1 LL CO IVISIO 0	.769 .667 .429 .308 NFERENC N	284 302 344 311 203 CE 406	265 208 278 341
Kansas City Oakland San Diego Denver NATION Dallas Washington	WEST 10 8 6 4 AL FOEASTI	SOUTBA	IVISIO 1 2 0 1 LL CO	.769 .667 .429 .308 NFERENC	284 302 344 311 203	265 208 278 341 275 222 190
Kansas City Oakland San Diego Denver NATION I Dallas Washington Philadelphia	NEST 10 8 6 4 AL FO EASTI 11 9 6	ERN D 3 4 8 9 DOTBA ERN D 3 4	IVISIO 1 2 0 1 IL CO IVISIO 0 1	.769 .667 .429 .308 NFERENC N .786 .692	284 302 344 311 203 CE 406 276	265 208 278 341 275
Kansas City Oakland San Diego Denver NATION Dallas Washington	NEST 10 8 6 4 AL FO EASTI 11 9 6	8 9 DOTBA ERN D 3 4 7	IVISIO 1 2 0 1 IL CO IVISIO 0 1	.769 .667 .429 .308 NFERENCY N .786 .692 .462	284 302 344 311 203 CE 406 276 221	265 208 278 341 275 222 190 302
Kansas City Oakland San Diego Denver NATION Dallas Washington Philadelphia St. Louis N.Y. Giants	10 8 6 4 AL FC EASTI 11 9 6 4	3 4 8 9 DOTBAERN D 3 4 7 9 10	0 1 2 0 1 1	.769 .667 .429 .308 NFERENC N .786 .692 .462 .308 .286	284 302 344 311 203 CE 406 276 221 231	265 208 278 341 275 222 190 302 279
Kansas City Oakland San Diego Denver NATION/ Dallas Washington Philadelphia St. Louis N.Y. Giants	10 8 6 4 AL FC EASTI 11 9 6 4	3 4 8 9 DOTBAERN D 3 4 7 9 10	1 2 0 1 1	.769 .667 .429 .308 NFERENC N .786 .692 .462 .308 .286	284 302 344 311 203 CE 406 276 221 231	265 208 278 341 275 222 190 302 279
Kansas City Oakland San Diego Denver NATION Dallas Washington Philadelphia St. Louis N.Y. Giants	10 8 6 4 AL FC EASTI 11 9 6 4 4 CENT	2001BA 2001BA 2001BA 2001BA 2001BA 3001 4001 7001 9001 9001 9001 9001 9001 9001 9	1 2 0 1 1	.769 .667 .429 .308 NFERENC N .786 .692 .462 .308 .286	284 302 344 311 203 3EE 406 276 221 231 228	265 208 278 341 275 222 190 302 279 362
Kansas City Oakland San Diego Denver NATION Dallas Washington Philadelphia St. Louis N.Y. Giants Minnesota	NEST 10 8 6 4 AL FC EASTI 11 9 6 4 4 CENT 11	2001BA 8 9 2001BA ERN D 3 4 7 9 10 RAL D	1 2 0 1 1 1 1 1 1 1 1 1	.769 .667 .429 .308 NFERENC N .786 .692 .462 .308 .286 N	284 302 344 311 203 CE 406 276 221 231 228 245	265 208 278 341 275 222 190 302 279 362 139
Kansas City Oakland San Diego Denver NATION Dallas Washington Philadelphia St. Louis N.Y. Giants Minnesota Detroit	NEST 10 8 6 4 AL FC EASTI 11 9 6 4 4 CENT 11 7	ERN D 3 4 8 9 COTBA ERN D 3 4 7 9 10 RAL D 3 6	1 2 0 1 1 1 1 1 1 1 1 1	.769 .667 .429 .308 NFERENC N .786 .692 .462 .308 .286 N N .786	284 302 344 311 203 CE 406 276 221 231 228 245 341	265 208 278 341 275 222 190 302 279 362 139 286
Kansas City Oakland San Diego Denver NATION/ Dallas Washington Philadelphia St. Louis N.Y. Giants Minnesota Detroit Chicago Green Bay	10 8 6 4 AL FC EASTI 11 9 6 4 4 CENT 11 7 6 4 WEST	ERN D 3 4 8 9 9 OOTBAERN D 3 4 7 9 10 C RAL D 6 8 8 ERN D	1	. 769 .667 .429 .308 NFERENC N .786 .692 .462 .308 .286 N N .786 .538 .429 .333 N	284 302 344 311 203 CE 406 276 221 231 228 245 341 185 274	265 208 278 341 275 222 190 302 279 362 139 286 276 298
Kansas City Oakland San Diego Denver NATION Dallas Washington Philadelphia St. Louis N.Y. Giants Minnesota Detroit Chicago Green Bay San Francisco	10 8 6 4 4 FCEASTI 11 9 6 4 4 4 CENT 11 7 6 4 4 WEST 1 9	ERN D 3 4 8 9 DOTBA ERN D 3 4 7 9 10 RAL D 3 6 8 8 ERN D 5		. 769 .667 .429 .308 NFERENC N .786 .692 .462 .308 .286 N .786 .538 .429 .333 N N	284 302 344 311 203 CE 406 276 221 231 228 245 341 185 274 300	265 208 278 341 275 222 190 302 279 362 139 286 276 298
Kansas City Oakland San Diego Denver NATION/ Dallas Washington Philadelphia St. Louis N.Y. Giants Minnesota Detroit Chicago Green Bay San Francisco Los Angeles	## WEST 10	ERN D 3 4 8 9 DOTBA ERN D 3 4 7 9 10 D 3 6 8 8 ERN D 5 5		. 769 .667 .429 .308 NFERENC N .786 .692 .308 .286 N .786 .538 .429 .333 N .643 .615	284 302 344 311 203 CE 406 276 221 231 228 245 341 185 274 300 313	265 208 278 341 275 222 190 302 279 362 139 286 276 298
Kansas City Oakland San Diego Denver NATION/ Dallas Washington Philadelphia St. Louis N.Y. Giants Minnesota Detroit Chicago Green Bay San Francisco Los Angeles Atlanta	## VEST 10	200TBA 8 9 00TBA 200		. 769 .667 .429 .308 NFERENC N .786 .692 .462 .308 .286 N .786 .538 .429 .333 N .643 .615 .538	284 302 344 311 203 2E 406 276 221 231 228 245 341 185 274 300 313 274	265 208 278 341 275 222 190 302 279 362 139 286 276 298 216 260 277
Kansas City Oakland San Diego Denver NATION/ Dallas Washington Philadelphia St. Louis N.Y. Giants Minnesota Detroit Chicago Green Bay San Francisco Los Angeles	## WEST 10	ERN D 3 4 8 9 DOTBA ERN D 3 4 7 9 10 D 3 6 8 8 ERN D 5 5		. 769 .667 .429 .308 NFERENC N .786 .692 .308 .286 N .786 .538 .429 .333 N .643 .615	284 302 344 311 203 CE 406 276 221 231 228 245 341 185 274 300 313	265 208 278 341 275 222 190 302 279 362 139 286 276 298

PATRIOTS ALL-TIME ROSTER

PAIRIC	713	ALL-TIME ROSTER	
Name Po:	sition	School	Year
Adams, JuliusDT-	DE	Texas Southern	1971
Addison, Tom		South Carolina	1960-1967
Allard, Don		Boston College	1962
Antwine, Houston		Southern Illinois	1961-1971
Atchason, Jack		Western Illinois	1960
Atessis, BillAvezzano, Joe		Texas Florida State	1971 1963
Bailey, Bill		Cincinnati	1969
Ballou, Mike		UCLA	1970
Beach, Walter		Central Michigan	1960-1961
Beer, Tom	TE	Houston	1970-1971
Bellino, Joe		Navy	1965-1967
Bennett, Phil	LB	Miami	1960
Berger, Ron	DE	Wayne State	1969-1971
Beverly, Randy	DB	Colorado State	1970-1971
Biscaha, Joe Blanks, Sid	DE	Richmond Texas A & I	1960 1968-1970
Boudreaux, Jim		Louisiana Tech	1966-1968
Bramlett, John		Memphis State	1968-1970
Brown, BarryTE		Florida	1969-1970
Brown, Bill E	LB	Syracuse	1960
Bruney, Fred	DB	Ohio State	1960-1962
Bryant, Hubie		Minnesota	1971
Bugenhagen, GaryT		Syracuse	1969-1970
Buoniconti, Nick		Notre Dame	1962-1967
Burton, Ron Byrd, Dennis		Northwestern North Carolina State	1960-1965 1968
Cagle, JohnDT-LB		Clemson State	1969
Canale, Justin		Mississippi	1965-1968
Canale, Whit	DE	Tennessee	1968
Cappadona, Bob	RB	Northeastern	1966-1967
Cappelletti, GinoWR-K-		Minnesota	1960-1970
Carwell, Larry		Iowa State	1968-1971
Caveness, Ron Charles, John		Arkansas Purdue	1968-1969 1967-1969
Cheyunski, Jim	IR	Syracuse	1968-1971
Christy, Richard		North Carolina	1960
Clark, Phil		Northwestern	1971
Cloutier, Dave	DB	Maine	1964
Cohen, Abe		Chattanooga	1960
Colclough, JimV		Boston College	1960-1968
Coleman, Dennis		Mississippi Maryland	1971
Corcoran, JimV		Pittsburgh	1968 1971
Crawford, Jim		Wyoming	1960-1964
Cross, Bob	OT	Kilgore Jr. College	1960
Crouthamel, Jake		Dartmouth	1960
Crow, Albert		William & Mary	1960
Crump, Harry		Boston College	1963
Cudzik, Walt		Purdue	1960-1963
Cunningham, Jay Danenhauer, Bill	DE DR	Bowling Green Emporia	1965-1967 1960
Davis, Jack	G	Maryland	1960
Davis, Jack Dawson, Bill LB-TE-	DE	Florida State	1965
Dee. Bob	DE	Holy Cross	1960-1967
Delucca, Gerry	ОТ	Mid. Tennessee State	1960-1964
Dimitrott, Iom	ΆB	Miami (O)	1960
Discenzo, Tony	OT	Michigan State	1960
Dukes, Mike		Clemson	1964-1965
Edmonds, Randy	DE FD	Georgia Tech Boston College	1971 1962-1969
Eisenhauer, Larry Farley, Dick	SS	Boston University	1902-1909
Farmer, Lonnie		Chattanooga	1964-1966
Feldhausen, Paul		Northland	1968-1969
Felt, Dick	DB	Brigham Young	1962-1966
Fraser, Jim		Wisconsin	1966
Frazier, Charley V	VR T	Texas Southern	1968-1970
Funchess, Tommy	_l	Jackson State	1968-1970
Fussell, Tom	DR DR	LSU South Carolina State	1967 1968-1969
Gardin, Ron V	VR	Arizona	1900-1909
Garrett, Carl	RB	New Mexico Highlands	1969-1971
•		•	

Garrett, J. D.	RB	Grambling	1964-1967
Garron, Larry		Western Illinois	1960-1968
Gladieux, Bob		Notre Dame Princeton	1969-1971 1970-1971
Gogolak, Charlie Graham, Art	WP	Boston College	1963-1968
Graham, Milt		Colgate	1961-1963
Graves, White		LSU	1965-1967
Green, Jerry		Georgia Tech	1960
Greene, Tom		Holy Cross	1960
Hagen, Halvor		Weber State	1971
Haggerty, Mike		Miami	1971
Hall, Ron Hammond, Kim		Missouri Valley Florida State	1961-1967 1968-1970
Harris, Rickie		Arizona	1971
Hauser, Art		Xavier	1960
Henke, Karl		Tulsa	1969
Hennessey, Tom		Holy Cross	1965-1966
Herock, Ken		West Virginia	1969
Huarte, John		Notre Dame	1966-1967
Hudson, Bill Hunt, Jim Lee		Clemson Prairie View	1965 1961-1970
Ilg, Ray		Colgate	1967-1968
Jacobs, Harry		Bradley	1960-1962
Jacobs, Ray	DT	Howard Payne	1969
Jagielski, Harry		Indiana	1960-1961
Janik, Tom	P-S	Texas A & I	1969-1971
Johnson, Billy		Nebraska	1966-1969
Johnson, Daryl	DB	Morgan State	1967-1971 1965-1966
Johnson, Ellis		S. E. Louisiana Boston College	1960-1961
Johnson, Preston		Florida A & M	1968
Jones, Ezell		Minnesota	1969-1970
Kapp, Joe		California	1970
Kecman, Dan		Maryland	1970
Khayat, Ed		Mississippi	1966
Kimber, Bill		Florida State	1961
Kiner, Steve		Tennessee Houston	1971 1962
King, Claude Klein, Dick		Iowa State	1961-1962
Knief, Gayle		Morningside	1970
Koontz, Ed		Catawba	1968
Larson, William		Western Illinois	1960
Lassiter, Ike		St. Augustine's	1970-1971
Lawson, Odell		Langston	1970-1971
Lee, Robert Lenkaitis, Bill		Missouri Penn State	1960 1971
Leo, Bobby		Harvard	1967-1968
Leo, Charlie		Indiana	1960-1962
Lindquist, Paul	DT	New Hampshire	1961
Livingston, Walt		Heidelberg	1960
Lofton, Oscar		S. E. Louisiana	1960
Long, Charlie Long, Mike		Chattanooga Brandeis	1961-1969 1960
Lott, Billy	RB	Mississippi	1961-1963
Loudd, Rommie	LB	UCLA	1961-1962
Loukas, Angelo	G	Northwestern .	1970
Maitland, Jack	RB	Williams	1971
Mallory, Irvin		Virginia Union	1971
Mangum, John	DT	Southern Mississippi	1966-1967
	DE	Faratana Mantalas	10/0 10/0
Marsh, Aaron		Eastern Kentucky	1968-1969 1971
Marsh, Aaron May, Art	DE	Tuskegee	1971
Marsh, Aaron	DE DE		
Marsh, Aaron May, Art McComb, Don McGee, George McKinnon, Don	DE DE T LB	Tuskegee Bradley Southern Dartmouth	1971 1960 1960 1963-1964
Marsh, Aaron May, Art McComb, Don McGee, George McKinnon, Don McMahon, Art	DE DE T LB	Tuskegee Bradley Southern Dartmouth North Carolina State	1971 1960 1960 1963-1964 1968-1971
Marsh, Aaron May, Art McComb, Don McGee, George McKinnon, Don McMahon, Art Meixler, Ed	DE DE T DE LB LB	Tuskegee Bradley Southern Dartmouth North Carolina State Boston University	1971 1960 1960 1963-1964 1968-1971 1965
Marsh, Aaron May, Art McComb, Don McGee, George McKinnon, Don McMahon, Art Meixler, Ed Miller, Al	DE DE T LB LB LB	Tuskegee Bradley Southern Dartmouth North Carolina State Boston University Boston College	1971 1960 1960 1963-1964 1968-1971 1965
Marsh, Aaron May, Art McComb, Don McGee, George McKinnon, Don McMahon, Art Meixler, Ed Miller, Al Mirich, Rex	DE DE T LB LB RB DT	Tuskegee Bradley Southern Dartmouth North Carolina State Boston University Boston College Northern Arizona	1971 1960 1960 1963-1964 1968-1971 1965
Marsh, Aaron May, Art McComb, Don McGee, George McKinnon, Don McMahon, Art Meixler, Ed Miller, Al	DE DE T LB LB RB DT DB	Tuskegee Bradley Southern Dartmouth North Carolina State Boston University Boston College	1971 1960 1960 1963-1964 1968-1971 1965 1960
Marsh, Aaron May, Art McComb, Don McGee, George McKinnon, Don McMahon, Art Meixler, Ed Miller, Al Mirich, Rex Mitchell, Leroy Montler, Mike Moore, Leroy	DE DE DE LB RB DT DB T DE	Tuskegee Bradley Southern Dartmouth North Carolina State Boston University Boston College Northern Arizona Texas Southern Colorado Ft. Valley State	1971 1960 1960 1963-1964 1968-1971 1965 1960 1970 1967 1967 1969-1971
Marsh, Aaron May, Art McComb, Don McGee, George McKinnon, Don McMahon, Art Meixler, Ed Miller, Al Mirich, Rex Mitchell, Leroy Montler, Mike Moore, Leroy Morris, Jon	DE DE DE LB RB DT DB T DE C	Tuskegee Bradley Southern Dartmouth North Carolina State Boston University Boston College Northern Arizona Texas Southern Colorado Ft. Valley State Holy Cross	1971 1960 1960 1963-1964 1968-1971 1965 1960 1970 1967 1969-1971 1961-1962
Marsh, Aaron May, Art McComb, Don McGee, George McKinnon, Don McMahon, Art Meixler, Ed Miller, Al Mirich, Rex Mitchell, Leroy Montler, Mike Moore, Leroy	DE D	Tuskegee Bradley Southern Dartmouth North Carolina State Boston University Boston College Northern Arizona Texas Southern Colorado Ft. Valley State	1971 1960 1960 1963-1964 1968-1971 1965 1960 1970 1967 1967 1969-1971

Nance, JimRB	Syracuse	1965-1971
Neighbors, BillyG	Alabama	1962-1965
Neumann, TomRB	Northern Michigan Mississippi State	1963 1965-1971
Neville, Tommy T Nichols, Bob	Boston University	1967-1968
Oakes, DonOT	Virginia Tech	1963-1968
O'Hanley, Ross DB	Boston College	1960-1965
Outlaw, JohnDB	Jackson State	1969-1971
Parilli, BabeQB	Kentucky	1961-1967
Perkins, WillisG	Texas Southern	1961
Philpott, EdLB	Miami (O)	1967-1971
Plunkett, JimQB Porter, WillieDB	Stanford	1971
	Texas Southern Iowa	1968 1971
Price, Kenny	North Texas State	1971
Purvis, VicWR	Southern Mississippi	1966-1967
Pyne, GeorgeT	Olivet	1965
Rademacher, BillWR	Northern Michigan State	1969-1970
Ratkowski, RayRB	Notre Dame	1961
Ray, EddieRB-P	LSU	1970
Richardson, Al	Grambling Alabama	1960 1962-1964
Richardson, Jesse DT Richardson, Tom WR	Jackson State	1969-1970
Robotti, FrankLB-RB	Boston College	1961
Romeo, TonyTE	Florida State	1962-1967
Romine, AlDB	Florence State	1961
Rowe, DaveDT	Penn State	1971
Rucker, ReggieWR	Boston University	1971
Rudolph, JackLB	Georgia Tech Tulane	1960-1965 1960-1962
Sardisco, Tony G Satcher, Doug LB	Southern Mississippi	1966-1968
Scarpitto, Bob WR	Notre Dame	1968
Schmidt, BobT	Minnesota	1964
Schottenheimer, Marty LB	Pittsburgh	1969-1970
Schwedes, Gerhardt RB	Syracuse	1960-1961
Scott, ClarenceS	Morgan State Florida State	1969-1971
Sellers, Ron WR Sherman, Tom QB-DB	Penn State	1969-1971 1968-1969
Shonta, Chuck DB	Eastern Michigan	1960-1967
	Purdue	1961
Simerson, JohnOT	rurave	1701
Singer, CarlT	Purdue	1966-1968
Singer, CarlT Smith, Hal DT	Purdue UCLA	1966-1968 1960
Singer, Carl T Smith, Hal DT Snyder, Al WR	Purdue UCLA Holy Cross	1966-1968 1960 1964
Singer, Carl T Smith, Hal DT Snyder, AI WR Soltis, Bob DB	Purdue UCLA Holy Cross Minnesota	1966-1968 1960 1964 1960-1961
Singer, Carl T Smith, Hal DT Snyder, Al WR Solfis, Bob DB Songin, Ed (Butch) QB	Purdue UCLA Holy Cross Minnesota Boston College	1966-1968 1960 1964 1960-1961 1960-1961
Singer, Carl T Smith, Hal DT Snyder, AI WR Soltis, Bob DB	Purdue UCLA Holy Cross Minnesota	1966-1968 1960 1964 1960-1961
Singer, Carl T Smith, Hal DT Snyder, Al WR Soltis, Bob DB Songin, Ed (Butch) QB St. Jean, Lennie G Stephens, Tom DE-TE Stolberg, Eric WR	Purdue UCLA Holy Cross Minnesota Boston College Northern Michigan Syracuse Indiana	1966-1968 1960 1964 1960-1961 1960-1961 1964-1971
Singer, Carl T Smith, Hal DT Snyder, Al WR Solfis, Bob DB Songin, Ed (Butch) QB St. Jean, Lennie G Stephens, Tom DE-TE Stolberg, Eric WR Striegal, Bill LB	Purdue UCLA Holy Cross Minnesota Boston College Northern Michigan Syracuse Indiana College of Pacific	1966-1968 1960 1964 1960-1961 1960-1961 1964-1971 1960-1964 1971
Singer, Carl T Smith, Hal DT Snyder, Al WR Soltis, Bob DB Songin, Ed (Butch) QB St. Jean, Lennie G Stephens, Tom DE-TE Stolberg, Eric WR Striegal, Bill LB Suci, Bob DB	Purdue UCLA Holy Cross Minnesota Boston College Northern Michigan Syracuse Indiana College of Pacific Michigan State	1966-1968 1960 1964 1960-1961 1960-1961 1964-1971 1960-1964 1971 1960 1963
Singer, Carl T Smith, Hal DT Snyder, Al WR Soltis, Bob DB Songin, Ed (Butch) QB St. Jean, Lennie G Stephens, Tom DE-TE Stolberg, Eric WR Striegal, Bill LB Suci, Bob DB Swanson, Terry K	Purdue UCLA Holy Cross Minnesota Boston College Northern Michigan Syracuse Indiana College of Pacific Michigan State Massachusetts	1966-1968 1960 1964 1960-1961 1960-1961 1964-1971 1960-1964 1971 1960 1963 1967-1968
Singer, Carl T Smith, Hal DT Snyder, Al WR Soltis, Bob DB Songin, Ed (Butch) QB St. Jean, Lennie G Stephens, Tom DE-TE Stolberg, Eric WR Striegal, Bill LB Suci, Bob DB	Purdue UCLA Holy Cross Minnesota Boston College Northern Michigan Syracuse Indiana College of Pacific Michigan State	1966-1968 1960 1964 1960-1961 1960-1961 1964-1971 1960-1964 1971 1960 1963
Singer, Carl T Smith, Hal DT Snyder, AI WR Soltis, Bob DB Songin, Ed (Butch) QB St. Jean, Lennie G Stephens, Tom DE-TE Stolberg, Eric WR Striegal, Bill LB Suci, Bob DB Swanson, Terry K Sykes, Alfred WR Taliaferro, Mike QB Thomas, Gene RB	Purdue UCLA Holy Cross Minnesota Boston College Northern Michigan Syracuse Indiana College of Pacific Michigan State Massachusetts Florida A & M Illinois Florida A & M	1966-1968 1960 1964 1960-1961 1960-1961 1960-1964 1971 1960 1963 1967-1968 1971 1968-1971
Singer, Carl T Smith, Hal DT Snyder, Al WR Soltis, Bob DB Songin, Ed (Butch) QB St. Jean, Lennie G Stephens, Tom DE-TE Stolberg, Eric WR Striegal, Bill LB Suci, Bob DB Swanson, Terry K Sykes, Alfred WR Taliaferro, Mike QB Thomas, Gene RB Toner, Ed DT	Purdue UCLA Holy Cross Minnesota Boston College Northern Michigan Syracuse Indiana College of Pacific Michigan State Massachusetts Florida A & M Illinois Florida A & M Massachusetts	1966-1968 1960 1964 1960-1961 1960-1961 1960-1964 1971 1960 1963 1967-1968 1971 1968-1971 1968
Singer, Carl T Smith, Hal DT Snyder, Al WR Soltis, Bob DB Songin, Ed (Butch) QB St. Jean, Lennie G Stephens, Tom DE-TE Stolberg, Eric WR Striegal, Bill LB Suci, Bob DB Swanson, Terry K Sykes, Alfred WR Taliaferro, Mike QB Thomas, Gene RB Toner, Ed DT Towns, Bobby DB	Purdue UCLA Holy Cross Minnesota Boston College Northern Michigan Syracuse Indiana College of Pacific Michigan State Massachusetts Florida A & M Illinois Florida A & M Massachusetts Georgia	1966-1968 1960 1964 1960-1961 1960-1961 1964-1971 1960-1964 1971 1963 1967-1968 1971 1968-1971 1968-1970
Singer, Carl T Smith, Hal DT Snyder, AI WR Soltis, Bob DB Songin, Ed (Butch) QB St. Jean, Lennie G Stephens, Tom DE-TE Stolberg, Eric WR Striegal, Bill LB Suci, Bob DB Swanson, Terry K Sykes, Alfred WR Taliaferro, Mike QB Thomas, Gene RB Toner, Ed DT Towns, Bobby DB Trull, Don QB	Purdue UCLA Holy Cross Minnesota Boston College Northern Michigan Syracuse Indiana College of Pacific Michigan State Massachusetts Florida A & M Illinois Florida A & M Massachusetts Georgia Baylor	1966-1968 1960 1964 1960-1961 1960-1961 1960-1964 1971 1960 1963 1967-1968 1971 1968-1971 1968 1967-1970 1961
Singer, Carl T Smith, Hal DT Snyder, Al WR Soltis, Bob DB Songin, Ed (Butch) QB St. Jean, Lennie G Stephens, Tom DE-TE Stolberg, Eric WR Striegal, Bill LB Suci, Bob DB Swanson, Terry K Sykes, Alfred WR Taliaferro, Mike QB Thomas, Gene RB Toner, Ed DT Towns, Bobby DB Trull, Don QB Turner, Bake WR	Purdue UCLA Holy Cross Minnesota Boston College Northern Michigan Syracuse Indiana College of Pacific Michigan State Massachusetts Florida A & M Illinois Florida A & M Massachusetts Georgia	1966-1968 1960 1964 1960-1961 1960-1961 1960-1964 1971 1960 1963 1967-1968 1971 1968-1971 1968 1967-1970
Singer, Carl T Smith, Hal DT Snyder, Al WR Soltis, Bob DB Songin, Ed (Butch) QB St. Jean, Lennie G Stephens, Tom DE-TE Stolberg, Eric WR Striegal, Bill LB Suci, Bob DB Swanson, Terry K Sykes, Alfred WR Taliaferro, Mike QB Thomas, Gene RB Toner, Ed DT Towns, Bobby DB Trull, Don QB Turner, Bake WR Washington, Clyde DB	Purdue UCLA Holy Cross Minnesota Boston College Northern Michigan Syracuse Indiana College of Pacific Michigan State Massachusetts Florida A & M Illinois Florida A & M Massachusetts Georgia Baylor Texas Tech	1966-1968 1960 1964 1960-1961 1960-1961 1960-1964 1971 1960 1963 1967-1968 1971 1968-1971 1968 1967-1970 1961
Singer, Carl T Smith, Hal DT Snyder, AI WR Soltis, Bob DB Songin, Ed (Butch) QB St. Jean, Lennie G Stephens, Tom DE-TE Stolberg, Eric WR Striegal, Bill LB Suci, Bob DB Swanson, Terry K Sykes, Alfred WR Taliaferro, Mike QB Thomas, Gene RB Toner, Ed DT Towns, Bobby DB Trull, Don QB Turner, Bake WR Washington, Clyde DB Watson, Dave G	Purdue UCLA Holy Cross Minnesota Boston College Northern Michigan Syracuse Indiana College of Pacific Michigan State Massachusetts Florida A & M Illinois Florida A & M Massachusetts Georgia Baylor Texas Tech Stanford Purdue Georgia Tech	1966-1968 1960 1964 1960-1961 1960-1961 1960-1964 1971 1960 1963 1967-1968 1971 1968-1971 1968 1967-1970 1961 1967
Singer, Carl T Smith, Hal DT Snyder, AI WR Soltis, Bob DB Songin, Ed (Butch) QB St. Jean, Lennie G Stephens, Tom DE-TE Stolberg, Eric WR Striegal, Bill LB Suci, Bob DB Swanson, Terry K Sykes, Alfred WR Taliaferro, Mike QB Thomas, Gene RB Toner, Ed DT Towns, Bobby DB Trull, Don QB Turner, Bake WR Vataha, Randy WR Washington, Clyde DB Watson, Dave G Webb, Don S	Purdue UCLA Holy Cross Minnesota Boston College Northern Michigan Syracuse Indiana College of Pacific Michigan State Massachusetts Florida A & M Illinois Florida A & M Massachusetts Georgia Baylor Texas Tech Stanford Purdue Georgia Tech Iowa State	1966-1968 1960 1964 1960-1961 1960-1961 1960-1964 1971 1960 1963 1967-1968 1971 1968-1971 1968 1967-1970 1961 1967 1970 1971 1960-1961 1963-1964 1963-1971
Singer, Carl T Smith, Hal DT Snyder, Al WR Soltis, Bob DB Songin, Ed (Butch) QB St. Jean, Lennie G Stephens, Tom DE-TE Stolberg, Eric WR Striegal, Bill LB Suci, Bob DB Swanson, Terry K Sykes, Alfred WR Taliaferro, Mike QB Thomas, Gene RB Toner, Ed DT Towns, Bobby DB Trull, Don QB Trurner, Bake WR Vataha, Randy WR Washington, Clyde DB Watson, Dave G Webb, Don S Weisacosky. Ed LB	Purdue UCLA Holy Cross Minnesota Boston College Northern Michigan Syracuse Indiana College of Pacific Michigan State Massachusetts Florida A & M Illinois Florida A & M Massachusetts Georgia Baylor Texas Tech Stanford Purdue Georgia Tech Iowa State Miami	1966-1968 1960 1964 1960-1961 1960-1961 1960-1964 1971 1960 1963 1967-1968 1971 1968-1971 1968 1967-1970 1961 1967 1970 1971 1960-1961 1963-1964 1963-1971
Singer, Carl T Smith, Hal DT Snyder, Al WR Soltis, Bob DB Songin, Ed (Butch) QB St. Jean, Lennie G Stephens, Tom DE-TE Stolberg, Eric WR Striegal, Bill LB Suci, Bob DB Swanson, Terry K Sykes, Alfred WR Taliaferro, Mike QB Thomas, Gene RB Toner, Ed DT Towns, Bobby DB Trull, Don QB Trurner, Bake WR Vataha, Randy WR Washington, Clyde DB Watson, Dave G Webb, Don S Weisacosky, Ed LB Wells, Billy RB	Purdue UCLA Holy Cross Minnesota Boston College Northern Michigan Syracuse Indiana College of Pacific Michigan State Massachusetts Florida A & M Illinois Florida A & M Massachusetts Georgia Baylor Texas Tech Stanford Purdue Georgia Tech Iowa State Miami Michigan State	1966-1968 1960 1964 1960-1961 1960-1961 1960-1964 1971 1960 1963 1967-1968 1971 1968-1971 1968 1967-1970 1961 1967 1970 1971 1960-1961 1963-1964 1963-1971 1971
Singer, Carl T Smith, Hal DT Snyder, AI WR Soltis, Bob DB Songin, Ed (Butch) QB St. Jean, Lennie G Stephens, Tom DE-TE Stolberg, Eric WR Striegal, Bill LB Suci, Bob DB Swanson, Terry K Sykes, Alfred WR Taliaferro, Mike QB Thomas, Gene RB Toner, Ed DT Towns, Bobby DB Trull, Don QB Turner, Bake WR Watshington, Clyde DB Watson, Dave G Webb, Don S Weisacosky, Ed LB Wells, Billy RB West, Mel DB	Purdue UCLA Holy Cross Minnesota Boston College Northern Michigan Syracuse Indiana College of Pacific Michigan State Massachusetts Florida A & M Illinois Florida A & M Massachusetts Georgia Baylor Texas Tech Stanford Purdue Georgia Tech Iowa State Miami Michigan State Missouri	1966-1968 1960 1964 1960-1961 1960-1961 1960-1964 1971 1960 1963 1967-1968 1971 1968-1971 1968 1967-1970 1961 1967 1970 1971 1960-1961 1963-1971 1963-1971 1971 1960-1961
Singer, Carl T Smith, Hal DT Snyder, Al WR Soltis, Bob DB Songin, Ed (Butch) QB St. Jean, Lennie G Stephens, Tom DE-TE Stolberg, Eric WR Striegal, Bill LB Suci, Bob DB Swanson, Terry K Sykes, Alfred WR Taliaferro, Mike QB Thomas, Gene RB Toner, Ed DT Towns, Bobby DB Trull, Don QB Truner, Bake WR Vataha, Randy WR Washington, Clyde DB Watson, Dave G Webb, Don S Weisacosky, Ed LB Wells, Billy RB West, Mel DB Whalen, Jim TE White, Harvey QB	Purdue UCLA Holy Cross Minnesota Boston College Northern Michigan Syracuse Indiana College of Pacific Michigan State Massachusetts Florida A & M Illinois Florida A & M Massachusetts Georgia Baylor Texas Tech Stanford Purdue Georgia Tech Iowa State Miami Michigan State	1966-1968 1960 1964 1960-1961 1960-1961 1960-1964 1971 1960 1963 1967-1968 1971 1968-1971 1968 1967-1970 1961 1967 1970 1971 1960-1961 1963-1964 1963-1971 1971
Singer, Carl T Smith, Hal DT Snyder, Al WR Soltis, Bob DB Songin, Ed (Butch) QB St. Jean, Lennie G Stephens, Tom DE-TE Stolberg, Eric WR Striegal, Bill LB Suci, Bob DB Swanson, Terry K Sykes, Alfred WR Taliaferro, Mike QB Thomas, Gene RB Toner, Ed DT Towns, Bobby DB Trull, Don QB Trull, Don QB Trurner, Bake WR Vataha, Randy WR Washington, Clyde DB Watson, Dave G Webb, Don S Weisacosky, Ed LB Wells, Billy RB West, Mel DB White, Harvey QB Whittingham, Fred LB	Purdue UCLA Holy Cross Minnesota Boston College Northern Michigan Syracuse Indiana College of Pacific Michigan State Massachusetts Florida A & M Illinois Florida A & M Massachusetts Georgia Baylor Texas Tech Stanford Purdue Georgia Tech Iowa State Miami Michigan State Missouri Boston College Clemson California Poly	1966-1968 1960 1964 1960-1961 1960-1961 1960-1964 1971 1960 1963 1967-1968 1971 1968-1971 1968 1967-1970 1961 1967 1970 1971 1963-1964 1963-1971 1960 1961 1960 1961
Singer, Carl T Smith, Hal DT Snyder, AI WR Soltis, Bob DB Songin, Ed (Butch) QB St. Jean, Lennie G Stephens, Tom DE-TE Stolberg, Eric WR Striegal, Bill LB Suci, Bob DB Swanson, Terry K Sykes, Alfred WR Taliaferro, Mike QB Thomas, Gene RB Toner, Ed DT Towns, Bobby DB Trull, Don QB Turner, Bake WR Wataha, Randy WR Washington, Clyde DB Watson, Dave G Webb, Don S Weisacosky, Ed LB Wells, Billy RB West, Mel DB Whalen, Jim TE White, Harvey QB Whittingham, Fred LB Williamson, John (J.R.) LB-C	Purdue UCLA Holy Cross Minnesota Boston College Northern Michigan Syracuse Indiana College of Pacific Michigan State Massachusetts Florida A & M Illinois Florida A & M Massachusetts Georgia Baylor Texas Tech Stanford Purdue Georgia Tech lowa State Miami Michigan State Missouri Boston College Clemson California Poly Louisiana Tech	1966-1968 1960 1964 1960-1961 1960-1961 1960-1964 1971 1960 1963 1967-1968 1971 1968-1971 1967 1970 1971 1960-1961 1963-1971 1971 1960-1961 1963-1971 1971 1960 1961 1965-1968 1960 1970
Singer, Carl T Smith, Hal DT Snyder, AI WR Soltis, Bob DB Songin, Ed (Butch) QB St. Jean, Lennie G Stephens, Tom DE-TE Stolberg, Eric WR Striegal, Bill LB Suci, Bob DB Swanson, Terry K Sykes, Alfred WR Taliaferro, Mike QB Thomas, Gene RB Toner, Ed DT Towns, Bobby DB Trull, Don QB Turner, Bake WR Vataha, Randy WR Washington, Clyde DB Watson, Dave G Webb, Don S Weisacosky, Ed LB Wells, Billy RB West, Mel DB Whalen, Jim TE White, Harvey QB Whitingham, Fred LB Williamson, John (J.R.) LB-C	Purdue UCLA Holy Cross Minnesota Boston College Northern Michigan Syracuse Indiana College of Pacific Michigan State Massachusetts Florida A & M Illinois Florida A & M Massachusetts Georgia Baylor Texas Tech Stanford Purdue Georgia Tech Iowa State Miami Michigan State Missouri Boston College Clemson California Poly Louisiana Tech Arizona State	1966-1968 1960 1964 1960-1961 1960-1961 1960-1964 1971 1960 1963 1967-1968 1971 1968-1970 1967 1970 1971 1960-1961 1963-1964 1963-1971 1960 1961 1965-1968 1960 1970 1965-1968
Singer, Carl T Smith, Hal DT Snyder, AI WR Soltis, Bob DB Songin, Ed (Butch) QB St. Jean, Lennie G Stephens, Tom DE-TE Stolberg, Eric WR Striegal, Bill LB Suci, Bob DB Swanson, Terry K Sykes, Alfred WR Taliaferro, Mike QB Thomas, Gene RB Toner, Ed DT Towns, Bobby DB Trull, Don QB Turner, Bake WR Vataha, Randy WR Washington, Clyde DB Watson, Dave G Webb, Don S Weisacosky, Ed LB Wells, Billy RB West, Mel DB Whalen, Jim TE White, Harvey QB Whittingham, Fred LB Willson, Ed Wilson, Ed WR WR Washington, John (J.R.) LB-C Wilson, Ed Wirgowski, Dennis DE	Purdue UCLA Holy Cross Minnesota Boston College Northern Michigan Syracuse Indiana College of Pacific Michigan State Massachusetts Florida A & M Illinois Florida A & M Massachusetts Georgia Baylor Texas Tech Stanford Purdue Georgia Tech Iowa State Miami Michigan State Missouri Boston College Clemson California Poly Louisiana Tech Arizona State Purdue	1966-1968 1960 1964 1960-1961 1960-1961 1960-1964 1971 1960 1963 1967-1968 1971 1968-1970 1967 1970 1971 1960-1961 1963-1970 1971 1960 1961 1963-1971 1960 1961 1965-1968 1960 1970 1970 1970 1970 1970 1970 1970 197
Singer, Carl T Smith, Hal DT Snyder, AI WR Soltis, Bob DB Songin, Ed (Butch) QB St. Jean, Lennie G Stephens, Tom DE-TE Stolberg, Eric WR Striegal, Bill LB Suci, Bob DB Swanson, Terry K Sykes, Alfred WR Taliaferro, Mike QB Thomas, Gene RB Toner, Ed DT Towns, Bobby DB Trull, Don QB Trull, Don QB Trurner, Bake WR Vataha, Randy WR Washington, Clyde DB Watson, Dave G Webb, Don S Weisacosky, Ed LB Wells, Billy RB West, Mel DB Whalen, Jim TE White, Harvey QB Whittingham, Fred LB Willson, Ed QB Wirgowski, Dennis DE Witt, Mel DT	Purdue UCLA Holy Cross Minnesota Boston College Northern Michigan Syracuse Indiana College of Pacific Michigan State Massachusetts Florida A & M Illinois Florida A & M Massachusetts Georgia Baylor Texas Tech Stanford Purdue Georgia Tech Iowa State Miami Michigan State Missouri Boston College Clemson California Poly Louisiana Tech Arizona State Purdue Arlington State	1966-1968 1960 1964 1960-1961 1960-1961 1960-1964 1971 1960 1963 1967-1968 1971 1968 1967-1970 1961 1967-1970 1971 1960-1961 1963-1971 1960 1961 1965-1968 1960 1970 1970 1970 1968-1970 1968-1970 1968-1970 1968-1970
Singer, Carl T Smith, Hal DT Snyder, AI WR Soltis, Bob DB Songin, Ed (Butch) QB St. Jean, Lennie G Stephens, Tom DE-TE Stolberg, Eric WR Striegal, Bill LB Suci, Bob DB Swanson, Terry K Sykes, Alfred WR Taliaferro, Mike QB Thomas, Gene RB Toner, Ed DT Towns, Bobby DB Trull, Don QB Turner, Bake WR Vataha, Randy WR Washington, Clyde DB Watson, Dave G Webb, Don S Weisacosky, Ed LB Wells, Billy RB West, Mel DB Whalen, Jim TE White, Harvey QB Whittingham, Fred LB Willson, Ed Wilson, Ed WR WR Washington, John (J.R.) LB-C Wilson, Ed Wirgowski, Dennis DE	Purdue UCLA Holy Cross Minnesota Boston College Northern Michigan Syracuse Indiana College of Pacific Michigan State Massachusetts Florida A & M Illinois Florida A & M Massachusetts Georgia Baylor Texas Tech Stanford Purdue Georgia Tech Iowa State Miami Michigan State Missouri Boston College Clemson California Poly Louisiana Tech Arizona State Purdue	1966-1968 1960 1964 1960-1961 1960-1961 1960-1964 1971 1960 1963 1967-1968 1971 1968-1970 1967 1970 1971 1960-1961 1963-1970 1971 1960 1961 1963-1971 1960 1961 1965-1968 1960 1970 1970 1970 1970 1970 1970 1970 197

PATRIOTS ALL-TIME INDIVIDUAL RECORDS

The following records relate to service with the Patriots only.

SERVICE

MOST SEASONS

11 Gino Cappelletti, 1960-70 Jim Hunt, 1960-70 Houston Antwine, 1961-71 10 Don Webb, 1961-62, 64-71 MOST CONSECUTIVE SEASONS

Gino Cappelletti, 1960-70 Jim Hunt, 1960-70 Houston Antwine, 1961-71

Jim Colclough, 1960-68 Larry Eisenhauer, 1961-69 Larry Garron, 1960-68 Charlie Long, 1961-69

MOST GAMES

153 Gino Cappelletti, 1960-70 147 Jim Hunt, 1960-70 MOST CONSECUTIVE GAMES

152 Gino Cappelletti, 1960-70

SCORING

MOST SEASONS LEADING LEAGUE

5 Gino Cappelletti, 1961, 63-66
MOST POINTS, LIFETIME

1130 Gino Cappelletti, 1960-70 276 Jim Nance, 1965-71 MOST POINTS, SEASON

155 Gino Cappelletti, 1964 (7-td, 38-xp*, 25-fg) 147 Gino Cappelletti, 1961 (8-td, 48-xp, 25-fg)

*includes one two-point conversion

MOST POINTS, GAME

28 Gino Cappelletti, vs. Hou., Dec. 18, 1965 (2-td, 4-xp, 4-fg) 24 Gino Cappelletti, vs. Buff., Nov. 15, 1964 (3-td, 6-xp*)

*includes one two-point conversion MOST CONSECUTIVE GAMES SCORING

31 Gino Cappelletti, 1966-68 27 Gino Cappelletti, 1963-64

TOUCHDOWNS

MOST SEASONS LEADING LEAGUE

None

None

MOST TOUCHDOWNS, LIFETIME
46 Jim Nance, 1965-71
42 Gino Cappelletti, 1960-70
Larry Garron, 1960-68

MOST TOUCHDOWNS, SEASON
11 Billy Lott, 1961
Jim Nance, 1966
10 Jim Colclough, 1962

MOST TOUCHDOWNS, GAME
3 Billy Lott, vs. Buff., Oct. 22, 1961 (3-p)
Billy Lott, vs. Oak., Dec. 9, 1961 (2-r, 1-p)
Larry Garron, vs. Oak., Oct. 16, 1964 (1-r, 2-p)
Gino Cappelletti, vs. Buff., Nov. 15, 1964 (3-p)
Larry Garron, vs. S.D., Oct. 23, 1966 (1-r, 2-p)
Jim Whalen, vs. Miami, Oct. 15, 1967 (3-p)

POINTS AFTER TOUCHDOWN (KICKS)

MOST SEASONS LEADING LEAGUE (ATTEMPTS)

None

MOST ATTEMPTS, LIFETIME 353 Gino Cappelletti, 1960-70 33 Charlie Gogolak, 1970-71

MOST ATTEMPTS, SEASON

MOST ATTEMPIS, SEASON
50 Gino Cappelletti, 1961
40 Gino Cappelletti, 1962
MOST ATTEMPTS, GAME
7 Gino Cappelletti, vs. Buff., Oct. 22, 1961
6 Gino Cappelletti, vs. Den., Sept. 16, 1961
Gino Cappelletti, vs. Hou., Nov. 1, 1963
Gino Cappelletti, vs. Miami, Oct. 15, 1967

MOST SEASONS LEADING LEAGUE (MADE)

None

MOST MADE, LIFETIME
342 Gino Cappelletti, 1960-70
33 Charlie Gogolak, 1970-71

MOST MADE, SEASON
48 Gino Cappelletti, 1961
38 Gino Cappelletti, 1962

MOST MADE, GAME
7 Gino Cappelletti, vs. Buff., Oct. 22, 1961
6 Gino Cappelletti, vs. Den., Sept. 16, 1961
Gino Cappelletti, vs. Hou., Nov. 1, 1963
MOST CONSECUTIVE PATS

106 Gino Cappelletti, 1963-66

FIELD GOALS

MOST SEASONS LEADING LEAGUE, ATTEMPTS

3 Gino Cappelletti, 1961, 63-64 MOST ATTEMPTS, LIFETIME 333 Gino Cappelletti, 1960-70 28 Charlie Gogolak, 1970-71

28 Charlie Gogolak, MOST ATTEMPTS, SEASON

39 Gino Cappelletti, 1964 38 Gino Cappelletti, 1963

MOST ATTEMPTS, GAME

7 Gino Cappelletti, vs. S.D., Sept. 20, 1964
Gino Cappelletti, vs. Buff., Sept. 24, 1967
Gino Cappelletti, vs. Cin., Nov. 16, 1969
6 Gino Cappelletti, vs. Cin., Nov. 16, 1969
Gino Cappelletti, vs. N.Y. Jets, Sept. 27, 1964
Gino Cappelletti, vs. Den., Oct. 4, 1964
Gino Cappelletti, vs. Hou., Dec. 18, 1965
MOST SEASONS LEADING LEAGUE (MADE)

MOST SEASONS LEADING LEAGUE (MADE)
3 Gino Cappelletti, 1961, 63-64

MOST MADE, LIFETIME
176 Gino Cappelletti, 1960-70
14 Charlie Gogolak, 1970-71

MOST MADE, SEASON
25 Gino Cappelletti, 1964
22 Gino Cappelletti, 1963

MOST MADE, GAME
6 Gino Cappelletti, vs. Den., Oct. 4, 1964
4 done 7 times by Gino Cappelletti.
Last: vs. Hou., Dec. 18, 1965

MOST MADE, GAME (NO MISSES)
6 Gino Cappelletti, vs. Den., Oct. 4, 1964

MOST CONSECUTIVE GAMES MADE
11 Gino Cappelletti, 1963-64

11 Gino Cappelletti, 1963-64 LONGEST FIELD GOAL

53

Gino Cappelletti, vs. N.Y. Jets, Nov. 28, 1965 Gino Cappelletti, vs. Den., Nov. 20, 1964 Charlie Gogolak, vs. Miami, Oct. 17, 1971

MISCELLANEOUS SCORING

LONGEST FIELD GOAL RETURN

91 Ron Burton, vs. Den., Nov. 11, 1962 (TD)

RUSHING

ATTEMPTS

MOST SEASONS LEADING LEAGUE, ATTEMPTS

3 Jim Nance, 1966-67, 69 MOST ATTEMPTS, LIFETIME

1323 Jim Nance, 1965-71 759 Larry Garron, 1960-68 MOST ATTEMPTS, SEASON

299 Jim Nance, 1966 269 Jim Nance, 1967

MOST ATTEMPTS, GAME

38

Jim Nance, vs. Oak. 30, 1966 (208 yards) Jim Nance, vs. Buff., Sept. 24, 1967 (185 yards)

YARDAGE

MOST SEASONS LEADING LEAGUE, YARDAGE

2 Jim Nance, 1966-67 MOST YARDS GAINED, LIFETIM 5323 Jim Nance, 1965-71 2981 Larry Garron, 1960-68 LIFETIME

MOST YARDS GAINED, SEASON 1458 Jim Nance, 1966 1216 Jim Nance, 1967 MOST YARDS GAINED (GAME)

Jim Nance, vs. Oak., Oct. 30, 1966 (38 att) Jim Nance, vs. Buff., Sept. 24, 1967 (34 att) 208 185

LONGEST

85 Larry Garron, vs. Buff., Oct. 22, 1961 (td) Carl Garrett, vs. Miami, Nov. 9, 1969 (td) R۸

AVERAGE GAIN

HIGHEST AVG. GAIN, LIFETIME (450 ATTS)

4.02 Jim Nance, 1965-71 (1,323-5,323) 3.93 Larry Garron, 1960-68 (759-2,981) HIGHEST AVG. GAIN, SEASON (100 ATTS)

5.04 Carl Garrett, 1969 (137-691) 4.88 Jim Nance, 1966 (299-1,458) HIGHEST AVG. GAIN, GAME (10 ATTS) 11.60 Larry Garron, vs. Buff., Oct. 22, 1961 (10-116) 10.77 Larry Garron, vs. Oak., Oct. 26, 1962 (13-140)

TOUCHDOWNS

MOST SEASONS LEADING LEAGUE

1 Jim Nance, 1966
MOST TOUCHDOWNS, LIFETIME

45 Jim Nance, 1965-71 15 Vito (Babe) Parilli,

MOST TOUCHDOWNS, SEASON

11

Jim Nance, 1966 Jim Nance, 1967

Jim Nance, 1970
MOST TOUCHDOWNS, GAME
2 by many players.
Last: Jim Nance, vs. S.D., Dec. 7, 1969

PASSING

MOST SEASONS LEADING LEAGUE None

ATTEMPTS

MOST ATTEMPTS, LIFETIME

2413 Vito (Babe) Parilli, 1961-67

680 Myron (Mike) Taliaferro, 1968-71
MOST ATTEMPTS, SEASON

473

473 Vito (Babe) Parilli, 1964 426 Vito (Babe) Parilli, 1965 MOST ATTEMPTS, GAME 50 Vito (Babe) Parilli, vs. N.Y. Jets, Nov. 14, 1965 48 Tom Sherman, vs. K.C., Nov. 17, 1968

COMPLETIONS

MOST COMPLETIONS, LIFETIME 1140 Vito (Babe) Parilli, 1961-67 305 Myron (Mike) Taliaferro, 1968-71

MOST COMPLETIONS, SEASON

MOST COMPLETIONS, SEASON

228 Vito (Babe) Parilli, 1964

187 Ed (Butch) Songin, 1960

MOST COMPLETIONS, GAME

25 Ed (Butch) Songin, vs. Dall. Texans, Nov. 18, 1960

Vito (Babe) Parilli, vs. K.C., Nov. 17, 1963

Vito (Babe) Parilli, vs. Oak., Oct. 16, 1964

22 Vito (Babe) Parilli, vs. N.Y. Jets, Nov. 14, 1965

EFFICIENCY (PCT.)

MOST SEASONS LEADING LEAGUE

1 Vito (Babe) Parilli, 1961 HIGHEST EFFICIENCY, LIFETIME (500 ATTEMPTS) 4724 Vito (Babe) Parilli, 1961-67 4718 Ed (Butch) Songin, 1960-61

Ed (Butch) Songin

HIGHEST EFFICIENCY, SEASON (QUALIFIERS)
.553 Vito (Babe) Parilli, 1962
.525 Vito (Babe) Parilli, 1961
HIGHEST EFFICIENCY, GAME (20 ATTEMPTS)
.800 Vito (Babe) Parilli, vs. Miami, Oct. 15, 1967 (20-16) Ed (Butch) Songin, vs. Dall. Texans, Nov. 18, 1960

(35-25)

YARDAGE

MOST SEASONS LEADING LEAGUE
1 Vito (Babe) Parilli, 1964
MOST YARDS, LIFETIME
16,747 Vito (Babe) Parilli, 1961-67

Myron (Mike) Taliaferro, 1968-71

16,747 Vito (Babe) 3,920 Myron (Mike T YARDS, SEASON MOST

3,465 Vito (Babe) Parilli, 1964 Vito (Babe) Parilli, 1966

MOST

3,405 VIII (Babe) Parllin, 1000 YARDS, GAME
422 Vito (Babe) Parilli, vs. Oak., Oct. 16, 1964
379 Vito (Babe) Parilli, vs. N.Y. Jets, Dec. 17, 1966

19, 1971 (to Randy

LONGEST COMPLETION 88 Jim Plunkett

Jim Plunkett, vs. Balt., Dec. 19, 1971 (to Randy Vataha) Tom Sherman, vs. N.Y. Jets, Oct. 27, 1968 (to Jim

TOUCHDOWNS

MOST SEASONS LEADING LEAGUE

1 Vito (Babe) Parilli, 1964 TOUCHDOWNS, LIFETIME

132

Vito (Babe) Parilli, 1961-67 Ed (Butch) Songin, 1960-61 36 Ed (Butch) Songin, TOUCHDOWNS, SEASON

MOST

MOST TOUCHDOWNS, SEASON

31 Vito (Babe) Parilli, 1964
22 Ed (Butch) Songin, 1960

MOST TOUCHDOWNS, GAME

5 Vito (Babe) Parilli, vs. Buff., Nov. 15, 1964

Vito (Babe) Parilli, vs. Miami, Oct. 15, 1967

4 Ed (Butch) Songin, vs. Den., Sept. 16, 1961

Vito (Babe) Parilli, vs. Oak., Oct. 16, 1964

Jim Plunkett, vs. Buff., Nov. 14, 1971

HAD INTERCEPTED

MOST SEASONS LEADING LEAGUE (FEWEST)

2 Vito (Babe) Parilli, 1961 (tied) -62

1 Ed (Butch) Songin, 1961 (tied)

MOST SEASONS LEADING LEAGUE (MOST)

1 Vito (Babe) Parilli, 1964 (tied)

FEWEST HAD INTERCEPTED, LIFETIME (500 ATTEMPTS)

24 Ed (Butch) Songin, 1960-61

36 Myron (Mile) Taliaferro 1968-71

24 Ed (Butch) Songin, 1960-61
36 Myron (Mike) Taliaferro, 1968-71

MOST HAD INTERCEPTED, LIFETIME
138 Vito (Babe) Parilli, 1961-67

FEWEST HAD INTERCEPTED, SEASON (QUALIFIERS)
8 Vito (Babe) Parilli, 1962 (253 att)
9 Vito (Babe) Parilli, 1961 (198 att)
Ed (Butch) Songin, 1961 (212 att)

MOST HAD INTERCEPTED, SEASON
27 Vito (Babe) Parilli 1964

That intercepted, Season
27 Vito (Babe) Parilli, 1964
26 Vito (Babe) Parilli, 1965

FEWEST HAD INTERCEPTED, GAME (MOST ATTEMPTS)
0 Ed (Butch) Songin, vs. Hou., Dec. 18, 1960 (43 att)
Myron (Mike) Taliaferro, vs. Balt., Oct. 4, 1970 (38 att)

MOST HAD INTERCEPTED, GAME
6 Vito (Raba) Parilli vs. Den. Sept. 3, 1967

MOST HAD INTERCEPTED, GAME
6 Vito (Babe) Parilli, vs. Den., Sept. 3, 1967
5 Vito (Babe) Parilli, vs. N.Y. Jets, Oct. 31, 1964
Vito (Babe) Parilli, vs. Buff., Sept. 11, 1965
Myron (Mike) Taliaferro, vs. N.Y. Jets, Oct. 27, 1968

MOST CONSECUTIVE ATTEMPTS, NONE INTERCEPTED
128 Ed (Butch) Songin, 1960-61
105 Ed (Butch) Songin, 1960

LOWEST PERCENTAGE OF INTERCEPTIONS, SEASON
3.2 Vito (Babe) Parilli, 1962 (8-253)
3.8 Ed (Butch) Songin, 1960 (15-392)

PASS RECEPTIONS

MOST SEASONS LEADING LEAGUE

None

MOST RECEPTIONS, LIFETIME

292 Gino Cappelletti, 1960-70 283 Jim Colclough, 1960-68 MOST RECEPTIONS, SEASON

Art Graham, 1966 Randy Vataha, 1971 Jim Colclough, 1960 Gino Cappelletti, 1964

MOST RECEPTIONS, GAME

11 Art Graham, vs. K.C., Nov. 20, 1966 (134 yards) 10 Tony Romeo, vs. K.C., Nov. 17, 1963 (149 yards) MOST CONSECUTIVE GAMES, RECEPTIONS 42 Jim Colclough, 1960-63 27 Cine Consultative 4064 63

Gino Cappelletti, 1961-63

YARDAGE

MOST SEASONS LEADING LEAGUE

None

MOST YARDS, LIFETIME

5,001 Jim Colclough, 1960-68 4,589 Gino Cappelletti, 1960-70 YARDS, SEASON 872 Randy Vataha, 1971 MOST

868 Jim Colclough, 1962 MOST

YARDS, GAME
167 Art Graham, vs. Hou., Nov. 6, 1964 (8)
158 Ron Sellers, vs. Hou., Dec. 14, 1969 (3)

LONGEST RECEPTION Randy Vataha, vs. Balt., Dec. 19, 1971 (from Jim

Plunkett) Jim Whalen, vs. N.Y. Jets, Oct. 27, 1968 (from Tom Sherman)

AVERAGE GAIN

HIGHEST AVG. GAIN, LIFETIME (175 MIN.)

17.7 Jim Colclough, 1960-68 (283-5,001) 15.7 Gino Cappelletti, 1960-70 (292-4,58 HIGHEST AVG. GAIN, SEASON (35 MIN.) 21.7 Jim Colclough, 1962 (40-868)

21.7 18.4

18.4 Gino Cappelletti, 1965 (37-680) **HIGHEST AVG. GAIN, GAME (4 MIN.)**35.5 Jim Colclough, vs. N.Y. Jets, Oct. 6, 1962 (4-142)
35.0 Aaron Marsh, vs. N.Y. Jets, Sept. 22, 1968 (4-140)

TOUCHDOWNS

MOST SEASONS LEADING LEAGUE

MOST TOUCHDOWNS, LIFETIME

None

42 Gino Cappelletti, 1960-70

1960-68

39 Jim Colclough, 1960-TOUCHDOWNS, SEASON MOST

Jim Colclough, 1962 Jim Colclough, 1960-61 10

9 Jim Colclough, 1960-6 Gino Cappelletti, 1965 Randy Vataha, 1971 MOST TOUCHDOWNS, GAME

Billy Lott, vs. Buff., Oct. 22, 1961 Gino Cappelletti, vs. Buff., Nov. 15, 1964 Jim Whalen, vs. Mia., Oct. 15, 1967 3

INTERCEPTIONS BY

MOST SEASONS LEADING LEAGUE

None

MOST INTERCEPTIONS, LIFETIME

27 Ron Hall, 1961-67

24 Nick Buoniconti, 1962-68

MOST INTERCEPTIONS, SEASON

11 Ron Hall, 1964

8 Bob Suci, 1963

MOST INTERCEPTIONS, GAME

3 Gino Cappelletti, vs. Oak., Oct. 16, 1960

Ross O'Hanley, vs. Hou., Nov. 18, 1962

Ron Hall, vs. S.D., Sept. 20, 1964

Nick Buoniconti, vs. Buff., Oct. 20, 1968

Nick Buoniconti, vs. Buff., Oct. 20, 1968 MOST CONSECUTIVE GAMES

Fred Bruney, 1962 Don Webb, 1964 Don Webb, 196 Ron Hall, 1966

1966 Tom Hennessey, 196 Leroy Mitchell, 1968

YARDAGE

MOST YEARS LEADING LEAGUE 1 Bob Suci, 1963

MOST YARDS, LIFETIME

476

Ron Hall, 1961-67 Don Webb, 1961-62, 64-71

MOST YARDS, SEASON

277 Bob Suci, 1963 159 Ron Hall, 1966 YARDS, GAME

MOST

Bob Suci, vs. Hou., Nov. 1, 1963 (2) Ron Hall, vs. Den., Sept. 18, 1966 (1) 110 87

LONGEST RETURN

98 Bob Suci, vs. Hou., Nov. 1, 1963 (TD) 87 Ron Hall, vs. Den., Sept. 18, 1966

TOUCHDOWNS

MOST TOUCHDOWNS, LIFETIME

64-71

2 John Charles, 1967-69 Bob Suci, 1963 Don Webb, 1961-62, 6 MOST TOUCHDOWNS, SEASON

2 Don Webb, 1961 Bob Suci, 1963 MOST TOUCHDOWNS, GAME

1 by many players. Last: John Outlaw, vs. Balt., Dec. 19, 1971

PUNTING

MOST YEARS LEADING LEAGUE

None

PUNTS

MOST SEASONS LEADING LEAGUE

None

MOST PUNTS, LIFETIME

377 Tom Yewcic, 1961-67 243 Tom Janik, 1969-71 MOST PUNTS, SEASON

87 Tom Janik, 1971 86 Tom Janik, 1970 MOST PUNTS, GAME

Jim Fraser, vs. N.Y. Jets, Oct. 2, 1966 Tom Greene, vs. Hou., Dec. 18, 1960 Tom Yewcic, vs. Buff., Dec. 1, 1963 Tom Yewcic, vs. Buff., Nov. 15, 1964 Bob Scarpitto, vs. Oak., Oct. 6, 1968

YARDAGE

MOST YARDS, LIFETIME 14,553 Tom Yewcic, 1961-67 9,516 Tom Janik, 1969-71 9,516 Tom Janik, 1000 YARDS, SEASON 3.364 Tom Janik, 1970 — Janik, 1971

3,364 Tom Janik, 1970 3,249 Tom Janik, 1971 YARDS, GAME

MOST

Bob Scarpitto, vs. Oak., Oct. 6, 1968 (10) Tom Yewcic, vs. Buff., Nov. 15, 1964 (10) 417

LONGEST PUNT

87 Bob Scarpitto, vs. Den., Sept. 29, 1968

Jim Fraser, vs. Den., Sept. 18, 1966

AVERAGE YARDAGE

MOST SEASONS LEADING LEAGUE

None

HIGHEST AVERAGE, LIFETIME (100 PUNTS) 40.0 Terry Swanson, 1967-68 (127) 39.2 Tom Janik, 1969-71 (243) HIGHEST AVERAGE, SEASON (QUALIFIERS) 41.8 Tom Yewcic, 1965 41.5 Tom Janik, 1969 HIGHEST AVERAGE, GAME (4 PUNTS) 50.8 Terry Swanson, vs. Cin. Dec. 1, 191

50.8 Terry Swanson, vs. Cin., Dec. 1, 48.8 Tom Yewcic, vs. Den., Sept. 29,

PUNT RETURNS

MOST SEASONS LEADING LEAGUE (RETURNS)

MUSI SEASUNS LEADING LEAGUR 1 Fred Bruney, 1961 Ron Burton, 1962 MOST PUNT RETURNS, LIFETIME 56 Ron Burton, 1960-65 37 Carl Garrett, 1969-71 MOST PUNT RETURNS, SEASON

MOST PUNT RETURNS **SEASON**

25 Bob Suci, 1963 23 Fred Bruney, 1961

MOST PUNT_RETURNS, GAME

- 1961
- Fred Bruney, vs. Buff., Sept. 23, 1967 Ron Burton, vs. Oak., Sept. 13, 1964 Ron Burton, vs. S.D., Dec. 17, 1961 Billy Johnson, vs. K.C., Nov. 17, 1968

YARDAGE

MOST SEASONS LEADING LEAGUE

None

MOST YARDS, LIFETIME 451

Carl Garrett, 1969-71 Ron Burton, 1960-65 389

MOST

YARDS, SEASON 233 Bob Suci, 1963 168 Carl Garrett, 1970

MOST

YARDS, GAME

126 Billy Johnson, vs. Hou., Nov. 5, 1967
62 Ron Burton, vs. Hou., Nov. 12, 1961
Carl Garrett, vs. N.Y. Jets, Sept. 27, 1970

LONGEST PUNT RETURN

Ron Burton, vs. Hou., Nov. 12, 1961 Carl Garrett, vs. N.Y. Jets, Sept. 27

Billy Johnson, vs. Hou., Nov. 5, 1967

AVERAGE YARDAGE

MOST SEASONS LEADING LEAGUE

ST AVERAGE RETURN, LIFETIME (20 RETURNS) 12.2 Carl Garrett, 1969-71 (37-451) 9.3 Bob Suci, 1963 (25-233) ST AVERAGE RETURN, SEASON (QUALIFIERS) HIGHEST

12.2

HIGHEST

9.9 Carl Garrett, 1970 9.3 Bob Suci, 1963 HIGHEST AVERAGE RETURN, GAME (3 RETURNS) 15.3 Bob Suci, vs. Den., Oct. 18, 1963 (3) 12.7 Willie Porter, vs. Miami, Nov. 24, 1968 (3)

TOUCHDOWNS ON PUNT RETURNS None

KICKOFF RETURNS

MOST SEASONS LEADING LEAGUE (RETURNS)

None

None
MOST KICKOFF RETURNS, LIFETIME
89 Larry Garron, 1960-68
76 Carl Garrett, 1969-71
MOST KICKOFF RETURNS, SEASON
36 Willie Porter, 1968
32 J.D. Garrett, 1964
MOST KICKOFF RETURNS, GAME
8 Willie Porter, vs. N.Y. Jets, Sept. 22, 1968
6 by many players

6 by many players.

Last: Carl Garrett, vs. Dall. Cowboys, Oct. 24, 1971

YARDAGE

MOST SEASONS LEADING LEAGUE None

MOST YARDS, LIFETIME

2,299 Larry Garron, 1960-68 1,841 Carl Garrett, 1969-71 YARDS, SEASON

1,841 Ca YARDS, 812 Willie Porter, 1969 792 Carl Garrett, 1969 MOST YARDS, GAME 175 Carl Co

175 Carl Garrett, vs. Buff., Oct. 11, 1969 173 Larry Garron, vs. Buff., Nov. 3, 1962 Willie Porter, vs. N.Y. Jets, Sept. 22, 1968 LONGEST KICKOFF RETURN

95

Larry Garron, vs. Buff., Nov. 3, 1962 (TD) Ron Burton, vs. Dall. Texans, Nov. 3, 1961 (TD) 91

AVERAGE YARDAGE

SEASONS LEADING LEAGUE

None

HIGHEST AVERAGE RETURN, LIFETIME (20 RETURNS)
25.8 Larry Garron, 1960-68, (89-2,299)
25.7 Dick Christy, 1960 (24-617)

HIGHEST AVERAGE RETURN, SEASON (QUALIFIERS)

HIGHEST

28.5 Larry Garron, 1962 28.3 Carl Garrett, 1969 ST AVERAGE RETURN, GAME (3 RETURNS) 49.3 Ron Burton, vs. Dall. Texans, Nov. 3, 1961 (3) 44.3 Larry Garron, vs. Hou., Oct. 13, 1961 (3)

TOUCHDOWNS

MOST TOUCHDOWNS, LIFETIME

2 Larry Garron, 1960-68 1 Ron Burton, 1960-65 MOST TOUCHDOWNS, SEASON

Ron Burton, 1961

Larry Garron, 1961 Larry Garron, 1962 MOST TOUCHDOWNS, GAME

Larry Garron, vs. Hou., Oct. 13, 1961 (89 yards) Ron Burton, vs. Dall. Texans, Nov. 3, 1961 (91 yards) Larry Garron, vs. Buff., Nov. 3, 1962 (95 yards)

FUMBLES

MOST FUMBLES, LIFETIME 42 Vito (Babe) Parilli,

1961-67

1960-68

MOST FUMBLES, SEASON
10 Jim Nance, 1967

9 Dick Christy, 1960 Larry Garron, 1964 MOST FUMBLES, GAME 4 Vito (Babe) Parilli, vs. Den., Nov. 6, 1966 3 Tom Yewcic, vs. Oak., Dec. 16, 1962 Tom Yewcic, vs. N.Y. Jets, Oct. 5, 1963

OWN RECOVERIES

MOST RECOVERED, LIFETIME 19 Vito (Babe) Parilli, 19 12 Larry Garron, 1960-68 MOST RECOVERED, SEASON With (Parks) Parilli, 14

1961-67

Vito (Babe) Parilli, 1963 Vito (Babe) Parilli, 1964

MOST RECOVERED, GAME

Larry Garron, vs. Den., Sept. 21, 1962 Vito (Babe) Parilli, vs. S.D., Sept. 14, 1963 Vito (Babe) Parilli, vs. K.C., Oct. 23, 1964

OPPONENTS' RECOVERIES

MOST RECOVERED, LIFETIME

15 Jim Hunt, 1960-70 13 Bob Dee, 1960-67 MOST RECOVERED, SEASON 5 Bob Dee, 1961

Jack Rudolph, 1960

4 Jack Rudolph, 1960
Larry Eisenhauer, 1964

MOST RECOVERED, GAME
2 Jack Rudolph, vs. L.A. Chargers, Oct. 8, 1960
Hal Smith, vs. Den., Oct. 23, 1960
Bob Dee, vs. Buff., Oct. 22, 1961
Ross O'Hanley, vs. Den., Sept. 21, 1962
Larry Eisenhauer, vs. K.C., Oct. 23, 1964
Ed Philpott, vs. Oak., Oct. 22, 1967
Ray Jacobs, vs. N.Y. Jets, Oct. 26, 1969
Clarence Scott, vs. Minn., Dec. 13, 1970

YARDAGE

MOST YARDS, LIFETIME

82 Don Webb, 1961-62, 64-**7**1 67 Jim Hunt. 1960-70

67 Jim Hunt, 19 MOST YARDS, SEASON

52 Chuck Shonta, 1960

51 Jim Hunt, 1968 MOST YARDS, GAME

52 51 Chuck Shonta, vs. N.Y. Titans, Sept. 17, 1 Jim Hunt, vs. Hou., Dec. 15, 1968 (1-opp) Sept. 17, 1960 (1-opp)

LONGEST RETURN 52 Chuck S

Chuck Shonta, vs. N.Y. Titans, Sept. 17, 1960 (TD) Jim Hunt, vs. Hou., Dec. 15, 1968

TOUCHDOWNS

OWN FUMBLES RECOVERED

Vito (Babe) Parilli, vs. Dall. Texans, Nov. 3, 1961 (O yards)

OPPONENTS' FUMBLES RECOVERED

Chuck Shonta, vs. N.Y. Titans, Sept. 17, 1960 (52 yards)
Tom Stephens, vs. S.D., Oct. 7, 1961 (10 yards)
Don Webb, vs. Dall. Texans, Oct. 29, 1961 (49 yards)
Nick Buoniconti, vs. Hou., Dec. 8, 1963 (7 yards)
Ed Philpott, vs. N.Y. Jets, Sept. 22, 1968 (10 yards)
Daryl Johnson, vs. Hou., Nov. 2, 1969 (32 yards)

PATRIOTS ALL-TIME TEAM RECORDS

OFFENSE

SCORING

MOST POINTS, SEASON 413 1961

1964 365

FEWEST POINTS, SEASON

149 1970 229

1968

MOST POINTS, GAME
52 Buffalo, Oct. 22, 1961
46 Houston, Dec. 8, 1963
FEWEST POINTS, GAME
0 Many times.

Last: St. Louis, Nov. 8, 1970

MOST POINTS, EACH QUARTER

1st: 19 Cincinnati, Nov. 16, 1969
2nd: 24 Cincinnati, Dec. 1, 1968
3rd: 22 Dallas, Nov. 18, 1960
4th: 22 Oakland, Oct. 16, 1964
MOST CONSECUTIVE GAMES, SCORING

42 1963 (Sept. 8) through 1965 MOST TOUCHDOWNS, SEASON

1961 52

1962, 1964 41

TOUCHDOWNS, SEASON 8 1970 FEWEST 18

26

1968

MOST TOUCHDOWNS, GAME

Buffalo, Oct. 22, 1961 Many times.

MOST POINTS ÁFTER TOUCHDOWN, SEASON

1961 48

1962 38 FEWEST POINTS AFTER TOUCHDOWN, SEASON

17

1970 1968 26

MOST POINTS AFTER TOUCHDOWN, GAME

Buffalo, Oct. 22, 1961

Many times

MOST FIELD GOALS ATTEMPTED, SEASON

1964 39

1963 38

FEWEST FIELD GOALS ATTEMPTED, SEASON 21 1971

22 1970

MOST FIELD GOALS ATTEMPTED, GAME

San Diego, Sept. 20, 1964 Buffalo, Sept. 24, 1967

Cincinnati, Nov. 16, 1969 New York Jets, Sept. 27, 1964 Denver, Oct. 4, 1964

Denver, Oct. 4, 1964
Houston, Dec. 18, 1965
MOST FIELD GOALS MADE, SEASON
25 1964
22 1963
FEWEST ELECTROSA FEWEST FIELD GOALS MADE, SEASON

1960, 1970

12 1971 MOST FIELD GOALS MADE, G. 6 Denver, Oct. 4, 1964

Many times.

FIRST DOWNS

MOST FIRST DOWNS, SEASON

1966 243

238 1961

FEWEST FIRST DOWNS, SEASON

166 1969 181 1968

MOST FIRST DOWNS, GAME

Houston, Dec. 11, 196 Oakland, Dec. 9, 1961 31 29

MOST FIRST DOWNS, RUSHING, SEASON 100 1962, 1966

1961 93

FEWEST FIRST DOWNS, RUSHING, SEASON 55

1965

63 1970

MOST FIRST DOWNS, RUSHING, GAME 17 Oakland, Dec. 9, 1961 14 Denver, Nov. 11, 1962 MOST FIRST DOWNS, PASSING, SEASON

144 1964

1965 130

FEWEST FIRST DOWNS, PASSING, SEASON 87 1969

94 1968, 1971

MOST FIRST DOWNS, PASSING, GAME 20 Oakland, Oct. 16, 1964 16 Kansas City, Nov. 17, 1963

MOST FIRST DOWNS, PENALTY, SEASON 1965 29

25 1961

FEWEST FIRST DOWNS, PENALTY, SEASON 11

1971 15 1969

MOST FIRST DOWNS, PENALTY, 7 Houston, Sept. 19, 1965 5 Miami, Dec. 17, 1967 GAME

NET YARDS GAINED

(Rushing and Passing)

MOST NET YARDS GAINED, SEASON

4,736 4,536 1962

1966

FEWEST NET YARDS GAINED, SEASON

2,626 3,127 1970

1968

MOST NET YARDS GAINED, GAME

470

Miami, Dec. 17, 1967 Houston, Dec. 11, 1966

RUSHING

MOST ATTEMPTS, SEASON

471 1966 432 1962, 1963

FEWEST ATTEMPTS, SEASON

334 1970 363 1960

MOST ATTEMPTS, GAME

55 Oakland, Oct. 30, 1966 49 Houston, Nov. 5, 1967

MOST YARDS, SEASON 1,970 1962 1,963 1966

FEWEST YARDS, SEASON 1,040 1970

1,117 1965 YARDS, GAME MOST

281 Oakland, Oct. 30, 1966 253 Oakland, Oct. 26, 1962

MOST TOUCHDOWNS, SEASON

16

FEWEST TOUCHDOWNS, SEASON

1963

1971 1965 1968

MOST TOUCHDOWNS, GAME 4 New York Jets, Sept. 8, 1963

Many times.

PASSING

MOST	ATT 476 475	EMPTS, SEASON
FEWE	ST A 330	
MOST	338	1969 EMPTS, GAME
IVIUST	50	Houston, Sept. 19, 1965 New York Jets, Nov. 14, 1965
MOST	COM	PLETIONS, SEASON
	229	1964
	223	1960
FEWE		OMPLETIONS, SEASON
	159	1971
MOST	160	1968 PLETIONS, GAME
WIUSI		
	26	Dallas, Nov. 18, 1960 Kansas City, Nov. 17, 1963
MOST	NET	YARDS GAINED, SEASON
3	.166	1964
2	,766	1962
FEWE	ST N	ET YARDS GAINED, SEASON
1	,586 ,765	1970 1968
MOST	NET	VAPDS CAINED CAME
WOST	405	YARDS GAINED, GAME Oakland, Oct. 16, 1964
	366	Kansas City, Nov. 17, 1963
MOST	TOU	CHDOWNS, SEASON
	31	1964
	29	1961
FEWES		DUCHDOWNS, SEASON 1970
	7 16	1968
MOST		CHDOWNS, GAME
	5	Many times.
		Last: Buffalo, Nov. 15, 1964
	. 4	Many times.
MOST	HAD 33	INTERCEPTED, SEASON 1968
	32	1967
FEWES		AD INTERCEPTED, SEASON
	13	1962
	16	1971
MOST	HĂD	INTERCEPTED, GAME Denver, Sept. 3, 1967 Buffalo, Dec. 9, 1967
	0	Ruffalo Dec 9 1967
		Kansas City, Oct. 11, 1970
	5	Many times.
		PUNTING
MOST		TS, SEASON
	96 87	1968 1971
FFWFS		JNTS, SEASON
	64	1961
	65	1967
MOST	11	IS, GAME
	10	Houston Dec 18 1960
	10	Buffalo, Dec. 1, 1963; Nov. 15, 1964
		New York Jets, Oct. 2, 1966 Houston, Dec. 18, 1960 Buffalo, Dec. 1, 1963; Nov. 15, 1964 Oakland, Oct. 6, 1968
		DS, SEASON
3,	,831	1968
EEWES	364 T V	1970 ARDS, SEASON
2	406	1961
2.	632	1967
MOST	YARI	DS, GAME
	436	Oakland, Oct. 6, 1968 Buffalo, Nov. 15, 1964
HIGHE	41/ ST Δ'	Buffalo, Nov. 15, 1964 VG., SEASON
4	ł I.5	1969
4	10.5	1967
LOWES	T AV	/G., SEASON
	35.8 36.5	1960 1966
HIGHE	.σ.σ ST Δ'	VG., GAME
5	8.0	Cincinnati, Dec. 1, 1968
4	18.8	Denver, Sept. 29, 1963

PUNT RETURNS

MOST RETURNS, SEASON 1967 43 1963 40 FEWEST RETURNS, SEASON 23 1969 24 1966 MOST RETURNS, GAME Houston, Nov. 5, 1967 San Diego, Dec. 17, 196 Oakland, Sept. 22, 1963 1961 Denver, Oct. 18, 1963 Oakland, Sept. 13, 1964 Kansas City, Nov. 17, 1968 New York Jets, Oct. 10, 1971 MOST YARDS, SEASON 1967 1963 412 373 FEWEST YARDS, SEASON 138 1962 143 1966 MOST YARDS, GAME 137 Houston, Nov. 5, 1967 75 San Diego, Dec. 17, 1961 Denver, Oct. 18, 1963 HIGHEST AVG., SEASON 9.6 1967 9.5 1970 LOWEST AVG., SEASON 5.3 1962, 1968 1965 MOST TOUCHDOWNS, SEASON None MOST TOUCHDOWNS, GAME None KICKOFF RETURNS MOST RETURNS, SEASON 73 1967 1968 FEWEST RETURNS, SEASON 49 1961 50 1963 MOST RETURNS, GAME 10

Buffalo, Dec. 9, 1967 Oakland, Oct. 16, 1964 New York Jets, Sept. 22, 1968 Dallas, Oct. 24, 1971 Dallas, Oct. MOST YARDS, SEASON 1,442 1968 1,436 1967 1,436 FEWEST YARDS, SEASON 1,095 1963 1,136 1961 1,095 1963 YARDS, GAME 245 Dallas, Oct. 24, 1971 225 Houston, Dec. 18, 1960 EST AVG., SEASON 23.7 1960 23.2 1961 MOST VG., SEASON 1967 LOWEST AVG., 19.7 1965 19.8 TOUCHDOWNS, SEASON MOST 1961 1962 MOST TOUCHDOWNS, GAME

1 Houston, Oct. 13, 1961
Dallas, Nov. 3, 1961
Buffalo, Nov. 3, 1962

PENALTIES

MOST PENALTIES, SEASON 1970 1969 88 FEWEST PENALTIES, SEASON 52 1962 53 1964 MOST PENALTIES, GAME
11 Oakland, Oct. 6, 1968
10 New York Jets, Oct. 27, 1968

MOST YARDS, SEASON 849 1970 83**7** 1969 YARDS, SEASON **FEWEST** 456 1962

1964 467 MOST YARDS, GAME

114 New York Titans, Sept. 17, 1960 New York Jets, Oct. 27, 1968 111

FUMBLES

MOST FUMBLES, SEASON 37 1962, 1967

36 1960

FUMBLES, SEASON FEWEST

15 1969 1970 18

MOST FUMBLES, GAME

MOST FUMBLES, GAME
6 Oakland, Oct. 16, 1960
Dallas, Oct. 12, 1962
Denver, Nov. 6, 1966
Kansas City, Nov. 12, 1967
Miami, Dec. 17, 1967
5 Denver, Sept. 16, 1961
Oakland, Oct. 26, 1962
Kansas City, Nov. 17, 1963
Oakland, Oct. 22, 1967
New York Jets, Oct. 10, 1971
MOST TOTAL RECOVERED, SEASON
35 1961

35 1961 34 1960 34

TOTAL RECOVERED, SEASON **FEWEST**

19 1969 21 1965

MOST TOTAL RECOVERED, GAME
7 Kansas City, Oct. 23, 1964 (4-3)
6 Los Angeles, Oct. 8, 1960 (3-3)
Denver, Sept. 21, 1962 (3-3) Denver, Sept. 21, 1962 (3-)
Denver, Sept. 21, 1962 (3-)
Denver, Nov. 6, 1966 (1-5)
MOST OWN RECOVERED, SEASON
17 1962, 1963
15 1961, 1967

FEWEST OWN RECOVERED, SEASON

1969, 1970 1968, 1971

MOST OWN RECOVERED, GAME
4 Oakland, Dec. 16, 1962
Kansas City, Oct. 23, 1964

3 Many times.

MOST OPPONENTS' RECOVERED, SEASON 20 1960, 1961 17 1967, 1968 17 1967, 1968, 1970 FEWEST OPPONENTS' RECOVERED, SEASON

1965 1962

10 MOST OPPONENTS' RECOVERED, GAME

Denver, Nov. 6, 1966 Denver, Oct. 23, 1960 Denver, Sept. 16, 1961 Miami, Oct. 15, 1967 Minnesota, Dec. 13, 1970

DEFENSE

POINTS ALLOWED

FEWEST POINTS ALLOWED, SEASON

257 1963 1966 283

MOST POINTS ALLOWED, SEASON

1968 406 1967 389

389 1967
FEWEST POINTS ALLOWED, GAME

0 Los Angeles, Oct. 8, 1960
San Diego, Dec. 17, 1961
Buffalo, Sept. 24, 1967
Houston, Nov. 2, 1969
New York Jets, Oct. 10, 1971

MOST POINTS ALLOWED, GAME
48 0akland, Oct. 22, 1967
New York Jets, Oct. 27, 1968
45 Los Angeles, Oct. 28, 1960

45 Los Angeles, Oct. 28, 1960

MOST POINTS ALLOWED, SHUTOUT GAME 41 San Diego, Dec. 17, 1961 35 Los Angeles, Oct. 8, 1960

FIRST DOWNS ALLOWED

FEWEST TOTAL FIRST DOWNS ALLOWED, SEASON 219

1962 220

TOTAL FIRST DOWNS ALLOWED, SEASON MOST

278 1969 243 1961, 1964, 1966 ST TOTAL FIRST DOWNS ALLOWED, GAME FEWEST

7 Houston, Dec. 18, 1965 8 Kansas City, Oct. 23, 1964 MOST TOTAL FIRST DOWNS ALLOWED, GAME

28 Oakland, Oct. 6, 1968 Minnesota, Dec. 13, 1970 FEWEST RUSHING FIRST DOWNS ALLOWED, SEASON 59 1963

61 1967

MOST RUSHING FIRST DOWNS ALLOWED, SEASON

1969 142 115 1970

FEWEST RUSHING FIRST DOWNS ALLOWED, GAME

O Houston, Nov. 1, 1963
Miami, Oct. 15, 1967
Buffalo, Oct. 20, 1968
MOST RUSHING FIRST DOWNS ALLOWED, GAME

17 Denver, Sept. 24, 1965 15 Houston, Dec. 14, 1969 FEWEST PASSING FIRST DOWNS ALLOWED, SEASON 105 1970 111

1971 MOST PASSING FIRST DOWNS ALLOWED, SEASON

1964 165 153 1966

FEWEST PASSING FIRST DOWNS ALLOWED, GAME

2 Miami, Nov. 9, 1969 New York Jets, Oct. 10, 1971 New York Jets, Dec. 12, 1971 MOST PASSING FIRST DOWNS ALLOWED, GAME 17

Houston, Oct. 13, 1961 Minnesota, Dec. 13, 19

Minnesota, Dec. 13, 1970
FEWEST PENALTY FIRST DOWNS ALLOWED, SEASON 13 1965 1964

MOST PENALTY FIRST DOWNS ALLOWED, SEASON 28 1968 24 1960

FEWEST PENALTY FIRST DOWNS ALLOWED, GAME 0 Many times.
MOST PENALTY FIRST DOWNS ALLOWED, GAME

Oakland, Oct. 6, 1968 New York Jets, Oct. 27, 1968

NET YARDS ALLOWED

(Rushing and Passing)

FEWEST NET YARDS ALLOWED, SEASON

3,848 1963 4,072 1971

MOST NET YARDS ALLOWED, SEASON 1969

4,810 4,534 1962

FEWEST NET YARDS ALLOWED, GAME

115 Houston, Dec. 18, 1965

121 New York Jets, Oct. MOST NET YARDS ALLOWED, Óct. 10, 197 VED, GÁME

540 Houston, Oct. 13, 1961

528 New York Jets, Dec. 17, 1966

RUSHING ALLOWED

FEWEST ATTEMPTS ALLOWED, SEASON

310 1963

350 1961 MOST ATTEMPTS ALLOWED, SEASON

1969 528

503 1970 MOST ATTEMPTS ALLOWED, GAME

50

Houston, Oct. 13, 1968 Denver, Sept. 24, 1965 49

FEWEST YARDS ALLOWED, RUSHING, SEASON 1,041 1961

1,107 1963 YARDS ALLOWED, RUSHING, SEASON MOST 2,359 1969 2,074 1970

FEWEST YARDS ALLOWED, RUSHING, GAME
2 San Diego, Dec. 17, 1961
19 Houston, Nov. 1, 1963
MOST YARDS ALLOWED, RUSHING, GAME
272 Kansas City, Oct. 11, 1970
265 Dallas, Sept. 8, 1962
FEWEST TOUCHDOWNS ALLOWED, RUSHING, SEASON 1966 1961

MOST TOUCHDOWNS ALLOWED, RUSHING, SEASON 1968 22

20 1960, 1970 MOST TOUCHDOWNS ALLOWED, RUSHING, GAME

New York Jets, Oct. 27, 1968 Oakland, Nov. 4, 1960 Dallas, Sept. 8, 1962

PASSING ALLOWED

FEWEST ATTEMPTS ALLOWED, PASSING, SEASON 334 1970 348 1969

MOST ATTEMPTS ALLOWED, PASSING, SEASON 530 1964 509 1966

FEWEST ATTEMPTS ALLOWED, PASSING, GAME

10 Miami, Nov. 9, 1969
12 New York Jets, Dec. 12, 1971
MOST ATTEMPTS ALLOWED, PASSING, GAME
56 Denver, Sept. 21, 1962
New York Jets, Oct. 2, 1966
FEWEST COMPLETIONS ALLOWED, PASSING, SEASON

170 1971 1970 177

MOST COMPLETIONS ALLOWED, PASSING, SEASON 1964 261 247 1966

FEWEST COMPLETIONS ALLOWED, PASSING, GAME

FEWEST COMPLETIONS ALLOWED, PASSING, GAME

4 Buffalo, Nov. 3, 1962
New York Jets, Oct. 10, 1971

MOST COMPLETIONS ALLOWED, PASSING, GAME
28 New York Jets, Oct. 2, 1966
27 Houston, Oct. 13, 1961
Denver, Sept. 21, 1962
Houston, Nov. 29, 1964

FEWEST NET YARDS ALLOWED, PASSING, SEASON
2154 1071

2,154 1971 2,187 1970 MOST NET YARDS ALLOWED, PASSING, SEASON 3,356 1966

3,356 1966
3,217 1964

FEWEST NET YARDS ALLOWED, PASSING, GAME

8 New York Jets, Oct. 10, 1971
42 Denver, Sept. 24, 1965

MOST NET YARDS ALLOWED, PASSING, GAME
448 Houston, Oct. 13, 1961
392 Houston, Sept. 16, 1962

FEWEST TOUCHDOWNS ALLOWED, PASSING, SEASON

1971 16

17 1965 MOST TOUCHDOWNS ALLOWED, PASSING, SEASON 1967 28

27 1961 MOST TOUCHDOWNS ALLOWED, PASSING, GAME Kansas City, Sept. 25, 1966 Oakland, Oct. 22, 1967

INTERCEPTIONS BY

MOST INTERCEPTIONS BY, SEASON

1964 31 29 1963

FEWEST INTERCEPTIONS BY, SEASON 8 1970

15 1971 MOST INTERCEPTIONS BY, GAME 6 Houston, Nov. 1, 1963

Houston, Nov. 1, 1963 New York Jets, Sept. 27, 1964

MOST YARDS, SEASON 645 1963 427 1964 FEWEST YARDS, SEASON 184 1970

MOST YARDS, GAME

MOST YARDS, GAME
204 Houston, Nov. 1, 1963
132 New York Jets, Sept. 8, 1963
MOST TOUCHDOWNS, SEASON
3 1962, 1963
2 1961, 1967, 1971
FEWEST TOUCHDOWNS, SEASON
0 1960, 1965, 1966, 1970
1 1964, 1968, 1969
MOST TOUCHDOWNS, GAME
2 Houston, Nov. 1, 1963

100-PLUS RUSHING GAMES

DATE	PLAYER	OPPONENT	ATT.	YARDS
10-23-60	Ron Burton	Denver	16	127
11-11-60	Dick Christy	New York Titans	11	105
10-22-61	Larry Garron	Buffalo	10	116
9-16-62	Ron Burton	Houston	17	118
10-26-62	Larry Garron	Oakland	13	140
12- 8-63	Larry Garron	Houston	17	107
10- 4-64	J.D. Garrett	Denver	12	121
9-18-66	Jim Nance	Denver	24	126
10-23-66	Jim Nance	San Diego	25	108
10-30-66	Jim Nance	0akland	38	208
11-13-66	Jim Nance	Houston	22	104
11-20-66	Jim Nance	Kansas City	22	107
11-27-66	Jim Nance	Miami	23	133
12- 4-66	Jim Nance	Buffalo	24	109
12-11-66	Jim Nance	Houston	17	146
9-24-67	Jim Nance	Buffalo	34	185
10- 8-67	Jim Nance	San Diego	29	127
10-15-67	Jim Nance	Miami	20	113
11- 5-6 7	Jim Nance	Houston	26	108
11-26-6 7	Jim Nance	Houston	18	109
12-17-67	Jim Nance	Miami	24	164
12- 8-68	Jim Nance	Miami	19	111
11- 9-69	Jim Nance	Miami	17	109
11-16-69	Jim Nance	Cincinnati	24	125
10-10-71	Carl Garrett	New York Jets	15	111
11-28-71	Carl Garrett	Buffalo	21	12 7

300-PLUS PASSING GAMES

DATE	PLAYER	OPPONENT	ATT.	COMP.	YARDS
10- 5-63	Tom Yewcic	New York Jets	38	18	304
10-18-63	Babe Parilli	Denver	31	21	331
11-17-63	Babe Parilli	Kansas City	45	25	354
10-16-64	Babe Parilli	0akland ³	47	25	405
11-29-64	Babe Parilli	Houston	36	20	333
12-17-66	Babe Parilli	New York Jets	38	21	3 7 9

BIRTHDAYS IN SEASON

-	• · · · · · • · · · · · · · · · · · · ·	•	
8/ 5/41	Larry Carwell	10/27/41	Len St. Jean
8/ 9/50	Dan McClannahan	11/ 2/48	Homer Post
8/11/46	Daryl Johnson	11/ 3/50	Doug Campbell
8/12/43	Tom Neville	11/ 3/44	Eric Crabtree
8/12/49	Layne McDowell	11/ 7/48	Dan Hardaway
8/24/49	Josh Ashton	11/15/40	Ike Lassiter
8/31/47	Carl Garrett	11/16/48	Art May
9/3/48	Sonny Person	11/21/48	Honor Jackson
9/5/48	Jim White	11/28/48	John Nelson
9/18/46	Bill Hobbs	12/ 4/50	Mark Becker
9/20/48	Sam Adams	12/ 4/48	Randy Vataha
9/20/46	Roland Moss	12/ 5/47	Jim Plunkett
9/20/47	Dennis Wirgowski	12/19/48	Dennis Coleman
9/21/47	Reggie Rucker	12/20/47	Alfred Sykes
9/24/48	Mel Caraway	12/21/44	Tom Beer
9/30/43	Ron Berger	12/29/45	Jim Cheyunski
10/14/45	Mike Haggerty	12/29/44	Charlie Gogolak
10/18/49	Mike Walker	12/30/47	Odell Lawson
10/21/48	Mike Kelson	12/30/42	Jim Nance

DRAFT YEAR BY YEAR

FIRST SELECTIONS

1960: 1—Buddy Allen (HB) Utah State; 2—Ron Burton (HB) Northwestern; 3—Dale Chamberlain (FB) Miami, O.; 4—Henry Christopher (E) SMU; 5—Dan Colchicco (WR) San Jose State; 6—Jack Cummings (QB) North Carolina St.; 7—James Davis (C) Oklahoma; 8—Sarafine Fazio (C) Pittsburgh; 9—Max Fugler (C) LSU; 10—Jim Gardner (T) Duke; 11—James Goodyear (T/G) Wake Forest; 12—Dave Harris (HB) Kansas; 13—Al Henderson (T) Colorado State; 14—James Hickman (T/G) Penn State; 15—Robert Kranz (RB) Penn State; 16—Joe Kulbacki (RB) Purdue; 17—Dee Mackey (E) E. Texas State; 18—Leon Manley (G) W. Texas State; 19—Cliff Manning (T/G) Hardin-Simmons; 20—Pete Manning (E) Wake Forest; 21—Edward Mazurek (T) Xavier, O.; 22—Bill Meglen (G) Utah State; 23—Frank Mestnik, (RB) Marquette; 24—Ron Mix (T) USC; 25—Irvin Nikolai (WR) Stanford; 26—Jim Prestel (T) Idaho; 27—Bob Salerno (G) Colorado; 28—Gerhard Schwedes (RB) Syracuse; 29—Richard Soergel (QB) Oklahoma State; 30—Larry Wagner (T) Vanderbilt; 31—Harvey White (QB) Clemson; 32—Tirey Wilemon (RB) SMU; 33—Gary Wisener (WR) Baylor.

SECOND SELECTIONS

1960: 1—Dave Ames (HB) Richmond; 2—James Boeke (T/G) Heidelberg; 3—Billy Brewer (QB) Ole Miss.; 4—Emanuel Congedo (T/G) Villanova; 5—Pat Dye (T/G) Georgia; 6—John Farrington (WR) Prairie View; 7—Rich Grecni (C) Ohio U.; 8—Bud Jones (WR) SMU; 9—Don Kacmarek (T/G) North Dakota; 10—John Lawrence (T/G) North Carolina St.; 11—Ron Maltony (T/G) Purdue; 12—Bobby Pate (RB) Presbyterian; 13—Jack Rudolph (LB) Georgia Tech; 14—Frank Sally (T/G) California; 15—Bob Spada (E) Duke; 16—Pete Tunney (HB) Occidental; 17—Jim Webster (HB) Marquette; 18—John Wilcox (T/G) Oregon.

1961: 1—Tommy Mason (HB) Tulane; 2—Rip Hawkins (C) North Carolina; 3—Danny LaRose (E) Missouri; 4—Mike Zeno (G) Virginia Tech; 5—Fran Tarkenton (QB) Georgia; 6—Larry Eisenhauer (T) Boston College; 7—Paul Terhes (QB) Bucknell; 8—Charles Long (G) Chattanooga; 9—Roland Lakes (C) Wichita; 10—Richard Mueller (E) Kentucky; 11—Mel West (HB) Missouri; 12—Wayne Harris (C) Arkansas; 13—Dan Underwood (T) McNeese State; 14—James Wright (QB) Memphis State; 15—choice traded to Dallas; 16—George Balthazar (T) Tennessee A&I; 17—Ray Ratkowski (HB) Notre Dame; 18—Tom Rodgers (HB) Kentucky; 19—Joe Bellino (HB) Navy; 20—Clarence Childs (HB) Florida A&M; 21—Dan Oakes (G) VPI; 22—Bob Johnson (E) Michigan; 23—Darrel DeDecker (C) Illinois; 24—Don Webb (HB) Iowa State; 25—Robert Minihane (T) Boston University; 26—Charles Granger (T) Southern U.; 27—Terry Huxhold (T) Wisconsin; 28—Bryant Harvard (QB); Auburn; 29—Ernie McMillan (T) Illinois; 30—George Hulz (T) Mississippi Southern.

1962: 1—Gary Collins (E) Maryland; 2—LeRoy Jackson (HB) W. Illinois; 3—Sherwyn Thorson (G) lowa; 4—Choice to Houston; 5—Choice to Dallas; 6—Bill Neighbors (T) Alabama; 7—John Schopf (T) Michigan; 8—Benny McRae (HB) Michigan; 9—Bill Triplett (FB) Miami, (Ohio); 10—John Knight (HB) Valparaiso; 11—Choice to Buffalo; 12—Choice to Oakland; 13—Nick Buoniconti (G) Notre Dame; 14—Charles Sieminski (T) Penn State; 15—Gerry Goerlitz (G) N. Michigan; 16—Ken Byers (G) Cincinnati; 17—Scott Maentz (E) Michigan; 18—Tom Chandler (T) Florida A&M; 19—Ron Meyers (E) Villanova; 20—Tom Neck (HB) LSU; 21—John Traynham (HB) V.M.I.; 22—Bob Asack (T) Columbia; 23—Walt Crate (HB) Penn Military; 24—Don Christman (C) Richmond; 25—Bob Stem (C) Syracuse; 26—Jim Field (QB) L.S.U.; 27—Al Gursky (HB) Penn State; 28—Charles Dickerson (T) Illinois; 29—Julius Fincke (T) McNeese State; 30—John L. Finn (T) Louisville; 31—Mike Ingram (G) Ohio State; 32—Charles Taylor (HB) Mississippi; 33—Steve Jastrzembski (E) Pittsburgh; 34—Ray Lardani (T) Miami (Fla.).

(Choose 6th & 7th)

1963: 1—Art Graham (E) Boston College; 2—LeRoy Jordan (C) Alabama; 3—Bob Vogel (T) Ohio State; 4—Bob Reynolds (T) Bowling Green; 5—Lou Cioci (G) Boston College; 6—Sam Silas (T) Southern Illinois; 7—Dick Williamson (E) Alabama; 8—Rod Foster (G) Ohio State; 9—Jim Simon (E) Miami; 10—Don McKinnon (C) Dartmouth; 11a—(Houston) Dave Hayes (FB) Penn State; 11b—Dave Watson (G) Georgia Tech; 12a—(Buffalo) Bill Gambrell (HB) South Carolina; 12b—Tim Gauntner (HB) John Carroll; 13a—No choice; 13b—Ralph Ferrissi (FB) S. Conn.; 14—Whaley Hall (T) Mississippi; 15—Bob Dentel (C) Miami; 16—No choice; 17—Tom Neumann (HB) Michigan; 18—Dave O'Brien (T) Boston College; 19—Pat McCarthy (QB) Holy Cross; 20—Jim Bradshaw (HB) Chattanooga; 21—Gary Sherman (B) Bowling Green; 22—Nate Craddock (FB) Parsons; 23—Al Snyder (HB) Holy Cross; 24—Dick Schultz (T) Ohio; 25—Dennis Gaubatz (G) Louisiana State U.; 26—Jim Tullis (HB) Florida A&M; 27—Dave Adams (T) Arkansas; 28—Ron Whaley (HB) Chattanooga; 29—Dick Kelly (G) Georgia.

1964: 1—Jack Concannon (QB) Boston College; 2—Jim Kelly (E)
Notre Dame; 3—Choice to Denver; 4—Jon Morris (E) Holy
Cross; 5—Choice to San Diego; 6—Jim Mazurek (G) Syracuse;
7—T. W. Alley (T) William & Mary; 8—J. D. Garrett (HB)
Grambling; 8a—Roger LaLonde (T) Muskingum; 9—Leonard
St. Jean (E) N. Michigan; 10—Choice to Buffalo; 11—John
Barrett (HB) Boston College; 12—Choice to Kansas City; 13—
Joe Scarpate (DB) No. Carolina State; 14—Jim Wilson (T)
Georgia; 15—Tony Gibbons (T) John Carroll; 16—Pete Pedro
(HB) West Texas Szate; 17—Gary Wood (QB/HB) Cornell; 18—
Joe Tiller (T) Montana State; 19—Bill Dawson (E) Florida State;
20—Lonnie Farmer (LB) Chattanooga; 21—Tony Lawrence (T)
Bowling Green; 22—Dave Archer (T) Syracuse; 23—Dave
Humenick (T) Notre Dame; 24—Larry Bartolameoli (T) West.
Michigan; 25—Bryan Generalovich (E) Pittsburgh; 26—Dick
Niglio (HB) Yale.

1965: 1—Jerry Rush (T) Michigan State; 2—Choice to Houston; 3—Jim Whalen (OE) Boston College; 4—Ellis Johnson (HB) SE Louisiana; 5—Corwyn Aldredge (E) NW Louisiana; 6—Justin Canale (G) Mississippi State; 7—Tom Neville (T) Mississippi State; 8—Fred Brown (E) Miami; 9—Bob Malone (T) Louisiana Tech; 10—Choice to Buffalo; 11—John Frechette (T) Boston College; 12—Jim Weatherly (DB) Mississippi; 13—Charlie Green (QB) Wittenberg; 14—Jay Cunningham (HB) Bowling Green; 15—Ted Rodosevitch (G) Cincinnati; 16—George Pyne (T) Olivet; 17—White Graves (DB) LSU; 17a—Dave Lee (OE) Louisiana Tech; 18—Ed Meixler (LB) Boston University; 19—Jim Nance (FB) Syracuse; 20—Fred Fugazzi (FB) Missouri Valley.

RED SHIRT

1965: 1—Dave McCormick (T) LSU; 2—Bob Kowlowski (T) Virginia;
 3—Bob Cappadonna (FB) Northeastern; 4—Dick Arrington (G)
 Notre Dame; 5—Dennis Smith (DE) Cincinnati; 6—Billy Ezell
 (DB) LSU; 7—John Hankinson (QB) Minnesota; 8—Beau Colle
 (DB) LSU; 9—Charles Brown (T) Tulsa; 10—Dave Hettema (T)
 New Mexico; 11—Roy Schmidt (G) Long Beach State; 12—Leon Standridge (E) San Diego State.

1966: 1—Karl Singer (T) Purdue; 2—Jim Boudreaux (T) Louisiana Tech; 3—Harold Lucas (T) Michigan State; 4—Choice to New York; 5—John Mangum (T) Mississippi Southern; 6—Dan Irby (T) Louisiana Tech; 7—Jim Battles (T) Southern University; 8—Sam Montgomery (DB) Southern; 9—Doug Satcher (LB) Mississippi Southern; 10—Dennis Brewster (T) BYU; 11—Choice to New York; 12—Dick Fugere (LB) Cincinnati; 13—Tom Carr (FB) Bates State; 14—Bob Hall (DB) Brown; 15—Billy Laird (QB) Louisiana Tech; 16—Buddy Owens (G) Michigan State; 17—Dick Capp (DE) Boston College; 18—John Pincavage (E/DB) Virginia; 19—Joe Novogratz (G) Pittsburgh; 20—Paul Soule (HB) Bowdoin.

RED SHIRT

1966: 1—Willie Townes (T) Tulsa; 2—Ken Avery (LB) Mississippi Southern; 3—Ed Toner (G) U. Massachusetts; 4—Heath Wingate (T) Bowling Green; 5—Ray Perkins (E) Alabama; 6— Joe Avezzano G) Florida State; 7—Brent Caston (DB) Mississippi; 8—Tom Schaefer (FB) Chattanooga; 9—Jack White (QB) Penn State; 10—Bob Ellis (HB) Massachusetts; 11— Jay Marion (HB) Wyoming.

- 1967: 1—John Charles (DB) Purdue; 2—Choice to Kansas City; 3—Choice to New York Jets; 4—Ed Philpott (DE) Miami (Ohio); 5—Melvin Witt (DE) Arlington State; 6—Ron Medlen (DE) SMU; 7—Robert Leo (HB) Harvard; 8—Tom Fussell (DT) LSU; 9—Charlie Thornhill (DB) Michigan State; 10—John Runnels (LB) Penn State; 11—Leroy Mitchell (FL) Texas Southern; 12—Dave Davis (T) Harvard; 13—Ray IIf (LB) Colgate; 14—Bobby Beard (DB) Auburn; 15—Tom Folliard (LB) Mississippi State; 16—Dick Nocera (HB) Southern Connecticut; 17—Bobby Nichols (TE) Boston University.
- 1968: 1—Dennis Byrd (DT) North Carolina State; 2—Tom Funchess (T) Jackson State; 3—Aaron Marsh (FL) Eastern Kentucky; 4—R. C. Gamble (RB) South Carolina State; 5—Jim Smithberger (DB) Notre Dame; 6—Choice to Cincinnati; 7—John Schneider (QB) Toledo; 8—Daryl Johnson (DB) Morgan State; 9—Choice to Houston; 10—John Outlaw (DB) Jackson State; 11—Paul Feldhausen (T) Northern Wisconsin; 12—James Cheyunski (LB) Syracuse; 13—Max Huber (T) Brigham Young; 14—Henry McKay (E) Guilford; 15—Art McMahon (DB) North Carolina State; 16—Charles Fulton (RB) Tennessee; 17—Ed Koontz (LB) Catawba.
- 1969: 1—Ron Sellers (SE) Florida State; 2—Mike Montler (G) Colorado;
 3—Carl Garrett (RB) N. M. Highlands; 4—Choice to Denver thru Kansas City; 5—Onree Jackson (QB) Alabama A&M; 6—Choice to Oakland; 7—Rick Hackley (T) New Mexico State; 8—Bob Gladieux (RB) Notre Dame; 9—Steve Alexakos (G/LB) San Jose State, from Buffalo; 9a—Joe Walker (DE) Albany State; 10—Dennis Devlin (DB) Wyominq; 11—Barry Gallup (SE) Boston College; 12—Richard Lee (DT) Grambling; 13—Joe Leasey (LB) Alcorn A&M; 14—John Cagle (LB) Clemson; 15—Brant Conley RB/P) Tulsa; 16—Jim Vuono (LB) Adams State; 17—George Muse (LB/DB) Grambling.

(Drafted Alternately 4th & 5th)

- 1970: 1—Phil Olsen (DT) Utah State; 2—Choice to Houston; 3—Mike Ballou (LB) UCLA; 4—Eddie Ray (DB) LSU; 5—Choice from Miami, Bob Olson (LB) Notre Dame; 5a—Choice to New York Jets; 6—Choice to Buffalo; 7—Odell Lawson (RB) Langston, Okla.; 8—Choice to New York Jets; 9—Dennis Wirgowski (DE) Purdue; 10—Henry Brown (K/WR) Missouri; 11—Dennis Bramlett (T) Texas-El Paso; 12—Greg Roero (DT) New Mexico Highlands; 13—Ronnie Shelley (DB) Troy State; 14—Garvie Craw (RB/TE) Michigan: 15—Kent Schoolfield (WR) Florida A&M; 16—Otis McDaniel (DE) Tuskegee; 17—Joe Killingsworth (WR) Oklahoma.
- 1971: 1-Jim Plunkett (QB) Stanford; 2-Julius Adams (DT) Texas Southern; 3-Choice to Buffalo thru Oakland; 4-Choice to Denver; 5-Tim Kelly (LB) Notre Dame; 6-David Hardt (TE) Kentucky; 7-Choice to Oakland; 8-Choice to Buffalo; 9-Josh Ashton (RB) Tulsa; 10-Layne McDowell (T) Iowa; 11-Dan Schneiss (TE) Nebraska; 12-John Rodman (T) Northwestern; 13-Lewis Swain (DB) Alabama A&M; 14-Alfred Sykes (WR) Florida A&M; 15-Nick McGarry (TE) Massachusetts; 16-Jim Zikmund (DB) Kearney State; 17-Ronald Leigh (DE) Elizabeth City State.
- 1972: 1—Choice to Minnesota; 1a—Choice to New York Giants from Los Angeles: 2—Choice to Dallas; 2a—Choice from Kansas City, Tom Reynolds (WR) San Diego State; 3—Choice to Dallas; 3a—Choice from Washinaton thru Los Anaeles. Jim White (DE) Colorado State; 4—Choice to Dallas; 5—Choice to Baltimore; 5a—Choice from Oakland, Ron Bolton (DB) Norfolk State; 6—Choice to Atlanta thru New York Giants; 7—Clark Hoss (TE) Oregon State; 7a—Choice from San Diego, John Tarver (RB) Colorado; 8—Steve Beyrle (G) Kansas State; 9—Mike Kelson (T) Arkansas; 10—Mel Carawav (DB) Northeast Oklahoma: 11—Rod Cason (T) Angelo State; 12—Steve Booras (DE) Mesa Jr. Colleae; 13—Sam Elmore (DB) Eastern Michiaan; 14—Ed Rideout (WR) Boston Colleae; 15—Joel Klimek (TE) Pittsburgh; 16—Eric Dahl (DB) San Jose State; 17—Junior Ah You (LB) Arizona State.

STADIUM FACTS

LOCATION: Route One,

Foxboro, Mass.

GROUND BREAKING: Sept. 23, 1970

FIRST GAME: Aug. 15, 1971 CONSTRUCTION TIME: 326 days APPROX. COST: \$6.7 million

FINANCING: Private (Sale of 400,000-plus shares of

stock in Stadium Realty Trust)

BUILDER: Stadium Realty Trust DESIGNER: David M. Berg

ARCHITECTURAL CONSULTANT: Finch/Heery

GENERAL CONTRACTOR: J. F. White Co.

ELECTRICAL CONTRACTOR: Fischback & Moore Co.

PLUMBING CONTRACTOR: Limbach Co.

STADIUM AREA: 15 acres STADIUM LENGTH: 700 feet STADIUM WIDTH: 700 feet STEEL USED: 660 tons

CONCRETE USED: 15,000 cubic yards BOWL EXCAVATION: 250,000 cubic yards

EXCAVATION DEPTH: 35 feet

SEATING CAPACITY: 61,114 (Boxes-5,604; Sideline-48,710; End zone-6,723; Wheelchair-77)

SEAT CONSTRUCTION: Aluminum

NO. OF LEVELS: Three NO. OF SECTIONS: 91

WIDTH OF SECTION: Avg. 40 feet REST ROOMS: 12 (640 units)

FOOD LOCATIONS: 20

PARKING SPACES: Cars-16,000; buses-300 PUBLIC ADDRESS SYSTEM: 12 speakers

LIGHTNING: Three towers with 324 mercury lamps (1500 watts per); 200 candle power per sq. ft. on field.

PLAYING SURFACE: Poly-Turf (75,000 square feet weighing 600 pounds on asphalt bed and shock pad)

PRESS BOX: Two tiers, 250 feet from sideline (accomodates 150 on each level)

ADMINISTRATION BUILDING: Three levels of steel frame structure housing Patriots offices (7600 sq. ft.), private club (9600 sq. ft.), locker rooms, etc.

SCOREBOARD: 15 ft. x 40 ft. (electrical)
MESSAGE BOARD: 15 ft. x 40 ft. (electrical)

POST-SEASON SCHEDULE

Saturday, Dec. 23—AFC and NFC Divisional Playoffs (CBS and NBC)
Sunday, Dec. 24—AFC and NFC Divisional Playoffs (CBS and NBC)

Sunday, Dec. 31—AFC Championship Game (NBC) NFC Championship Game (CBS)

Sunday, Jan. 14—Super Bowl VII at Los Angeles (NBC) Weekend of Jan. 21—AFC-NFC Pro Bowl at Dallas (CBS)

SCHAEFER STADIUM RECORDS

TEAM RECORDS

- Points Scored: (One team) 38 by Patriots vs. Buffalo (33), 11-14-71. (Two teams) 71 by Patriots (38) vs. Buffalo (33), 11-14-71.
- Points, one period: (One team) 21 by Patriots vs. Buffalo, 11-14-71. (Two teams) 34 by Patriots (21) vs. Buffalo (13), 11-14-71.
- Points, one half: (One team) 28 by Patriots vs. Buffalo, 11-14-71. (Two teams) 48 by Patriots (28) vs. Buffalo (20), 11-14-71.
- Touchdowns: Total, 5 by Patriots vs. Buffalo, 11-14-71. Rushing, 3 by Patriots vs. Houston, 11-7-71.
 Passing, 4 by Patriots vs. Buffalo, 11-14-71.
- First downs: Total, 24 by Baltimore, 10-3-71. Rushing, 12 by Oakland, 9-16-71. Passing, 14 by Baltimore, 10-3-71.
- Offense: Total, 368 yards by Detroit, 9-26-71. Plays, 71 by Patriots vs. Houston, 11-7-71.
- Rushing: Total (net), 207 by Patriots vs. Oakland, 10-10-71. Plays, 37 by Patriots vs. Oakland, 10-10-71.
- Passing: Total (net), 260 by Houston, 11-7-71.
 Total (gross), 260 by Houston, 11-7-71.
 Attempts, 36 by Houston, 11-7-71.
 36 by Buffalo, 11-14-71. Complete, 19 by Baltimore, 10-3-71.
- Punts: 10 by New York Jets, 10-10-71.
- Penalties: Total, 8 by Houston, 11-7-71. 8 by Patriots vs. New York Jets, 10-10-71. Yards, 102 by Patriots vs. New York Jets, 10-10-71.
- Return yardage: Total, 272 by Miami, 12-5-71.
 Punts, 98 by Buffalo, 11-14-71. Kickoffs, 245 by Miami, 12-5-71.

INDIVIDUAL RECORDS

- Touchdowns: Total, 2 by Randy Vataha vs. Miami, 12-5-71. 2 by Steve Owens, Detroit, 9-26-71. Rushing, 1 by 11 players. Passing, 2 by Randy Vataha, vs. Miami, 12-5-71.
- Points: 15 by John Leypoldt, Buffalo, 11-14-71. Rushing: Net yards, 111 by Carl Garrett, vs. New York Jets, 10-10-71. Attempts, 22 by John Riggins, New York Jets, 10-10-71. Longest, 50 by Jim Nance (TD), vs. New York Jets, 10-10-71.
- Passing: Net Yards, 260 by Dan Pastorini, Houston, 11-7-71. Attempts, 36 by Dan Pastorini, Houston, 11-7-71. Complete, 18 by Dan Pastorini, Houston, 11-7-71. Touchdowns, 4 by Jim Plunkett, vs. Buffalo, 11-14-71. Longest, 80 Plunkett to Garrett (TD) vs. Buffalo, 11-14-71.
- Pass Receiving: Yards, 129 by Randy Vataha, vs. Miami, 12-5-71. Number, 7 by Randy Vataha, vs. Miami, 12-5-71. Longest, 80 by Carl Garrett (TD) from Plunkett vs. Buffalo, 11-14-71.
- Punts: Most, 10 by Steve O'Neal, New York Jets, 10-10-71. Longest, 64 by Dave Lee, Baltimore, 10-3-71.
- Punt Returns: Most, 6 by Ike Hill, Buffalo, 11-14-71. Yards, 98 by Ike Hill, Buffalo, 11-14-71. Longest, 68 by Ike Hill, Buffalo, 11-14-71. Touchdowns, 1 by Ike Hill, Buffalo, 11-14-71.
- Kickoff Returns: Most, 4 by three players (Carl Garrett, NE; Clarence Davis, Oakland; Charlie Leigh, Miami, 1971. Yards, 101 by Clarence Davis, Oakland, 9-19-71.
- Longest, 94 by Mercury Morris, Miami, 12-5-71. Touchdowns, 1 by Mercury Morris, Miami, 12-5-71.
- Interceptions: Most, 1 by 11 players. Yards, 53 by Larry Carwell, vs. Miami, 12-5-71. Longest return, 53 by Larry Carwell, vs. Miami, 12-5-71. Touchdowns, 1 by Mike Lucci, Detroit, 9-26-71. 1 by Larry Carwell, vs. Miami, 12-5-71.
- Field Goals: Most, 4 by John Leypoldt, Buffalo, 11-14-71. Longest, 50 by Jim O'Brien, Baltimore, 10-3-71.
- Point After: Most, 5 by Charlie Gogolak, vs. Buffalo, 11-14-71.

MEMORIAL AWARDS

George L. Sargent Memorial Trophy



George L. Sargent was a co-founder of the Patriots and at the time of his untimely death on April 10, 1962, he was serving the team as Treasurer, Vice-President, and member of the Board of Directors.

His name is carried on within the organization by his wife, Mrs. George L. Sargent, and his son, Lee, both of whom are members of the Board of Directors.

The memorial plaque, established by a group of his closest friends, is presented annually to the Patriots most valuable player as selected by his teammates at the close of the season.

Past winners are:

Year	Player Position
1962	Babe Parilli, Quarterback
1963	Larry Garron, Running Back
1964	Gino Cappelletti, Kicker-Receiver
1965	Nick Buoniconti, Linebacker
1966	Jim Nance, Running Back
1967	Tommy Addison, Linebacker
1968	Houston Antwine, Defensive Tackle
1969	Mike Taliaferro, Quarterback
1970	Jimmy Hunt, Defensive Tackle
1971	Don Webb, Defensive Back

John B. Gillooly Memorial Award



The Board of Directors voted by acclamation to establish the John B. Gillooly Memorial Award in honor of the mild-mannered and witty columnist of the Record American - Sunday Advertiser shortly after his sudden death on May 17, 1968.

The award is presented to the New England journalist — writer, sportscaster or cartoonist — who best exemplifies the high qualities of the late columnist and is determined by a vote of media members throughout the six state area.

Past winners:

Year	Winner Affiliation
1969	Tim Horgan, Herald-Traveler columnist.
1970	Ray Fitzgerald, Globe columnist.
1971	Bob Coyne, Record-American cartoonist.
1972	Don Gillis, channel 5 Sportscaster.

NFL REGULAR SEASON SCHEDULE

(All times Local, Daylight or Standard)

(All times Local, Daylight or Standard)	
SUNDAY, SEPTEMBER 17 (First Week):	
Atlanta at Chicago	1:00
Cincinnati at New England	1:00
Green Bay at Cleveland	1:00 2:00
Houston at Denver Miami at Kansas City	3:00
New Orleans at Los Angeles	1:00
New York Giants at Detroit	1:00
New York Jets at Buffalo	1:00
Oakland at Pittsburgh	1:00
Philadelphia at Dallas	1:00
St. Louis at Baltimore	2:00
San Diego at San Francisco	1:00
MONDAY, SEPTEMBER 18:	
Washington at Minnesota	8:00
SUNDAY, SEPTEMBER 24 (Second Week):	
Atlanta at New England	1:00 1:00
Cleveland at Philadelphia Dallas at New York Giants	1:00
Denver at San Diego	1:00
Houston at Miami	1:00
Los Angeles at Chicago	1:00
Minnesota at Detroit	3:00
New York Jets at Baltimore	2:00
Oakland at Green Bay	1:00
Pittsburgh at Cincinnati	1:00
St. Louis at Washington	1:00 1:00
San Francisco at Buffalo MONDAY, SEPTEMBER 25:	1:00
Kansas City at New Orleans	8:00
SUNDAY, OCTOBER 1 (Third Week):	0.00
Baltimore at Buffalo	1:00
Cincinnati at Cleveland	1:00
Dallas vs. Green Bay at Milwaukee	1:00
Detroit at Chicago	1:00
Kansas City at Denver	2:00
Los Angeles at Atlanta	1:00
Miami at Minnesota	3:00 1:00
New York Jets at Houston Pittsburgh at St. Louis	1:00
San Diego at Oakland	1:00
San Francisco at New Orleans	1:00
Washington at New England	1:00
MONDAY, OCTOBER 2:	
New York Giants at Philadelphia	9:00
SUNDAY, OCTOBER 8 (Fourth Week):	
Chicago at Green Bay	1:00
Denver at Cincinnati	1:00
Detroit at Atlanta Kansas City at Cleveland	1:00 1:00
Miami at New York Jets	1:00
New England at Buffalo	1:00
New Orleans at New York Giants	1:00
Philadelphia at Washington	1:00
Pittsburgh at Dallas	1:00
St. Louis at Minnesota	1:00
San Diego at Baltimore	2:00
San Francisco at Los Angeles MONDAY, OCTOBER 9:	1:00
Oakland at Houston	8:00
SUNDAY, OCTOBER 15 (Fifth Week):	0.00
Atlanta at New Orleans	1:00
Buffalo at Oakland	1:00
Chicago at Cleveland	1:00
Cincinnati at Kansas City	1:00
Dallas at Baltimore	4:00
Houston at Pittsburgh	1:00
Los Angeles at Philadelphia	1:00 2:00
Minnesota at Denver New York Giants at San Francisco	1:00
146M TOTA CIGINS UI SUN TTUNCISCO	1.50

New York Jets at New England	1:00
San Diego at Miami Washington at St. Louis	1:00 1:00
MONDAY, OCTOBER 16:	1:00
Green Bay at Detroit	8:00
SUNDAY, OCTOBER 22 (Sixth Week):	
Atlanta vs. Green Bay at Milwaukee	1:00
Baltimore at New York Jets	1:00
Buffalo at Miami Cincinnati at Los Angeles	1:00 1:00
Cleveland at Houston	1:00
Dallas at Washington	4:00
Denver at Oakland	1:00
New England at Pittsburgh New Orleans at San Francisco	1:00
Philadelphia at Kansas City	1:00 1:00
St. Louis at New York Giants	1:00
San Diego at Detroit	1:00
MONDAY, OCTOBER 23:	
Minnesota at Chicago SUNDAY, OCTOBER 29 (Seventh Week):	8:00
Chicago at St. Louis	1:00
Cleveland at Denver	2:00
Houston at Cincinnati	1:00
Kansas City at San Diego	1:00 1:00
Los Angeles at Oakland Miami at Baltimore	4:00
Minnesota at Green Bay	1:00
New England at New York Jets	1:00
Philadelphia at New Orleans	1:00
Pittsburgh at Buffalo San Francisco at Atlanta	1:00 1:00
Washington at New York Giants	1:00
MONDAY, OCTOBER 30:	
Detroit at Dallas	8:00
SUNDAY, NOVEMBER 5 (Eighth Week):	1:00
Atlanta at Los Angeles Chicago at Detroit	1:00
Cincinnati at Pittsburgh	1:00
Dallas at San Diego	1:00
Denver at New York Giants	1:00
Houston at Cleveland Miami at Buffalo	1:00 1:00
New Orleans at Minnesota	1:00
Oakland at Kansas City	3:00
St. Louis at Philadelphia	1:00
San Francisco vs. Green Bay at Milwaukee Washington at New York Jets	1:00 1:00
MONDAY, NOVEMBER 6:	1.00
Baltimore at New England	9:00
SUNDAY, NOVEMBER 12 (Ninth Week):	
Baltimore at San Francisco	1:00 1:00
Buffalo at New York Jets Denver at Los Angeles	1:00
Detroit at Minnesota	3:00
Green Bay at Chicago	1:00
Kansas City at Pittsburgh	1:00
New England at Miami New Orleans at Atlanta	1:00 1:00
New York Giants at Washington	1:00
Oakland at Cincinnati	1:00
Philadelphia at Houston	1:00
St. Louis at Dallas MONDAY, NOVEMBER 13:	1:00
Cleveland at San Diego	6:00
SUNDAY, NOVEMBER 19 (Tenth Week):	
Baltimore at Cincinnati	1:00
Buffalo at New England	1:00
Dallas at Philadelphia Green Bay at Houston	1:00 1:00
Minnesota at Los Angeles	1:00
New Orleans at Detroit	1:00
New York Giants at St. Louis	1:00
New York Jets at Miami	1:00

Oakland at Denver	12:00
Pittsburgh at Cleveland	1:00
San Diego at Kansas City	1:00
San Francisco at Chicago	1:00
MONDAY, NOVEMBER 20:	• • •
Atlanta at Washington	9:00
THURSDAY, NOVEMBER 23 (Eleventh Week): (Thanksgiving)	
New York Jets at Detroit	12:00
San Francisco at Dallas	2:30
SUNDAY, NOVEMBER 26:	
Buffalo at Cleveland	1:00
Cincinnati at Chicago Denver at Atlanta	1:00 1:00
Green Bay at Washington	1:00
Houston at San Diego	1:00
Kansas City at Oakland	1:00
Los Angeles at New Orleans	1:00
Minnesota at Pittsburgh	1:00
New England at Baltimore	2:00 1:00
Philadelphia at New York Giants MONDAY, NOVEMBER 27:	1:00
St. Louis at Miami	9:00
SUNDAY, DECEMBER 3 (Twelfth Week):	
Buffalo at Baltimore	2:00
Chicago at Minnesota	1:00
Cleveland at Pittsburgh	1:00
Dallas at St. Louis	3:00 1:00
Denver at Kansas City Detroit at Green Bay	1:00
Houston at Atlanta	1:00
Miami at New England	1:00
New Orleans at New York Jets	1:00
New York Giants at Cincinnati	1:00
Oakland at San Diego	1:00
Washington at Philadelphia MONDAY, DECEMBER 4	1:00
Los Angeles at San Francisco	6:00
SATURDAY, DECEMBER 9 (Thirteenth Week)	
Cleveland at Cincinnati	1:00
Washington at Dallas	3:00
SUNDAY, DECEMBER 10 Atlanta at San Francisco	1:00
Baltimore at Kansas City	3:00
Chicago at Philadelphia	1:00
Detroit at Buffalo	1:00
Green Bay at Minnesota	1:00
Los Angeles at St. Louis	1:00
Miami at New York Giants New England at New Orleans	1:00 1:00
Pittsburgh at Houston	1:00
San Diego at Denver	12:00
MONDAY, DECEMBER 11	
New York Jets at Oakland	6:00
SATURDAY, DECEMBER 16 (Fourteenth Week)	
Baltimore at Miami Minnesota at San Francisco	1:00
SUNDAY, DECEMBER 17	1:00
Buffalo at Washington	1:00
Chicago at Oakland	1:00
Cincinnati at Houston	1:00
Cleveland at New York Jets	1:00
Detroit at Los Angeles	1:00
Green Bay at New Orleans	1:00
Kansas City at Atlanta	1:00
New England at Denver New York Giants at Dallas	12:00 1:00
Philadelphia at St. Louis	1:00
Pittsburgh at San Diego	1:00

NFL DIRECTORY

LEAGUE HEADQUARTERS

410 Park Avenue, New York 10022

Telephone: (212) 758-1500 Commissioner: Pete Rozelle

Executive Director: Jim Kensil

Director of Personnel: Mark Duncan

Director of Public Relations: Don Weiss

Treasurer: Bill Ray

Broadcast Coordinator: Bob Cochran Director of Security: Jack Denahy Player Relations: Bill Granholm Player Relations: Buddy Young Player Personnel: Dick Myers Security: Bernard Jackson

Public Relations: Joe **B**rowne

AMERICAN FOOTBALL CONFERENCE

President: Lamar Hunt, Kansas City Chiefs Assistant to President: Val Pinchbeck, Jr. Director of Information: Harold Rosenthal Supervisor of Officials: Mel Hein

NATIONAL FOOTBALL CONFERENCE President: George Halas, Sr., Chicago Bears Assistant to President: Jan VanDuser Director of Information: Jim Heffernan Supervisor of Officials: Art McNally

ATLANTA FALCONS

521 Capitol Avenue, S.W., Atlanta 30312 (404) 688-8684

Press Contacts: Head Coach—Norm Van Brocklin PR Director—Wilt Browning (404) 284-0495 PR Assistant—Tom Bennett (404) 876-5225

BALTIMORE COLTS

600 N. Howard Street, Baltimore 21201 (301) 685-6400

Press Contacts: Head Coach—Don McCafferty PR Director—Ernie Accorsi (301) 666-9297 PR Assistant—Chip Campbell (301) 833-6491

BUFFALO BILLS

69 West Mohawk Street, Buffalo 14202 (716) 856-1567

Press Contacts: Head Coach—Lou Saban PR Director—Jack Horrigan (716) 876-4607 PR Assistant—Don Phinney (716) 834-8459

CHICAGO BEARS

173 West Madison Street, Chicago 60602 (312) 332-5400

Press Contacts: Head Coach—Abe Gibron PR Director—Dan Desmond (312) 465-8218

CINCINNATI BENGALS

200 Riverfront Stadium, Cincinnati 45202 (513) 621-3550

Press Contacts: Head Coach—Paul Brown PR Director—Al Heim (513) 752-9116

```
CLEVELAND BROWNS
Cleveland Stadium, Cleveland 44114
(216) 696-5568
Press Contacts: Head Coach—Nick Skorich
     PR Director—Nate Wallack (216) 464-1685
     Publicity Manager—Ed Uhas (216) 234-4580
                 DALLAS COWBOYS
6116 North Central Expressway, Dallas 75206
(214) 369-3211
Press Contacts: Head Coach—Tom Landry
     PR Director—Curt Mosher (214) 231-2916
PR Assistant—Doug Todd (214) 424-8319
                 DENVER BRONCOS
5700 Logan Street, Denver 80216
(303) 623-8776
Press Contacts: Head Coach—John Ralston
     PR Director—Bob Peck (303) 986-0772
     PR Assistant—Dick Maxwell (303) 756-8523
                   DETROIT LIONS
1401 Michigan Ave., Detroit 48216
(313) 965-6644
Press Contacts: Head Coach—Joe Schmidt
     PR Director—Lyall Smith (313) 646-1345
     PR Assistant—Elliott Trumbull (313) 647-4598
                GREEN BAY PACKERS
1265 Lombardi Ave., Green Bay 54305
(414) 494-2351
Press Contacts: Head Coach—Dan Devine
     PR Director—Chuck Lane (414) 435-3332
                  HOUSTON OILERS
6910 Fannin Street, Houston 77025
(713) 748-2780
Press Contacts: Head Coach—Bill Peterson
     PR Director—Dan Downs (713) 668-3575
     Publicity—Jim McLemore (713) 729-3640
                KANSAS CITY CHIEFS
5605 East 63rd Trafficway, Kansas City, Mo. 64130
(816) 924-9300
Press Contacts: Head Coach—Hank Stram
     PR Director—Bob Sprenger
PR Assistant—Bob Knighton (913) 362-1364
                LOS ANGELES RAMS
10271 West Pico Blvd., Los Angeles 90064
(213) 277-4700
Press Contacts: Head Coach—Tommy Prothro
    PR Director—Jerry Wilcox (714) 962-3912
PR Director—Jack Geyer (213) 823-3517
                  MIAMI DOLPHINS
330 Biscayne Blvd., Miami 33132
(305) 379-1851
Press Contacts: Head Coach—Don Shula
     PR Director—Mike Rathet
    Publicity—Charlie Callahan (305) 274-0563
                MINNESOTA VIKINGS
7110 France Ave. South, Edina, Minn. 55435
(612) 920-4805
Press Contacts: Head Coach—Harry P. (Bud) Grant
```

PR Director—Bill McGrane (612) 935-5092 PR Assistant—Sherm Pinkham (612) 884-7724

NEW ORLEANS SAINTS

944 St. Charles Ave., New Orleans 70130 (504) 524-1421

Press Contacts: Head Coach—J. D. Roberts PR Director—Larry Liddell (504) 888-3116

NEW YORK GIANTS

10 Columbus Circle, New York 10019

(212) 582-7272

Press Contacts: Head Coach—Alex Webster PR Director—Ed Croke (914) 631-0973

PR Assistant—Tom Power (212) 447-0680

NEW YORK JETS

595 Madison Ave., New York 10022 (212) 421-6600

Press Contacts: Head Coach—Weeb Ewbank PR Director—Frank Ramos (212) 831-8919 PR Assistant—Jim Trecker (212) 689-5082

OAKLAND RAIDERS

7811 Oakport Street, Oakland 94621 (415) 562-5900

Press Contacts: Head Coach—John Madden PR Director—Tom Grimes (415) 522-0429 PR Assistant—Ken Bishop (415) 322-8574

PHILADELPHIA EAGLES

Broad and Pattison Aves., Philadelphia 19148 (215) 463-2500

Press Contacts: Head Coach—Ed Khayat PR Director—Jim Gallagher (215) 279-7989 PR Assistant—Chick McElrone (215) 583-6273

PITTSBURGH STEELERS

300 Stadium Circle, Pittsburgh 15212 (412) 323-1200

Press Contacts: Head Coach—Chuck Noll

PR Director—Ed Kiely (412) 242-0534 PR Assistant—Joe Gordon (412) 421-1374

ST. LOUIS CARDINALS

200 Stadium Plaza, St. Louis 63102

(314) 421-0777

Press Contacts: Head Coach—Bob Hollway PR Director—Joe Rhein (618) 233-1431

SAN DIEGO CHARGERS

P.O. Box 20666, San Diego 92120

(714) 280-2111

Press Contacts: Head Coach—Harland Svare PR Director—Jerry Wynn (714) 286-2338 PR Assistant—Walter Hoye (714) 286-4676

SAN FRANCISCO 49ers

1255 Post Street, San Francisco 94109


(415) 771-1149 Press Contacts: Head Coach—Dick Nolan

PR Director—George McFadden (415) 941-7625 PR Assistant—John McCasey (415) 582-7983

WASHINGTON REDSKINS

13832 Redskin Drive, Dulles Airport, Washington 20041 (703) 471-9100

Press Contacts: Head Coach—George Allen PR Director—Joe Blair (301) 587-2220



SCHAEFER STADIUM ... INCREDIBLE!

Incredible! That's the adjective most frequently used by those who view Schaefer Stadium and listen to the fantastic story behind the construction of this gigantic monument to the magnetism of professional football and the loyal fans who did not want to lose it. Only those who lived with the "stadium situation" for more than a decade will ever truly appreciate the merit of that one word testimonial. Incredible!

After years of frustration, rebuff and rejection, and faced with the loss of a pro football team that had been fighting against nearly impossible odds to survive in this region, the "stadium situation" virtually exploded nothingness to reality.

In between these two states is the incredible tale . . . theater magnate and raceway owner E. M. Loew offering free land as a stadium site; interested town leaders, led by Selectman Jerry Rodman, uncovering a 98.3 per cent approval of the project at a Special Town Meeting; the financial genius of Phil David Fine getting the "Trust" together; Patriots president William H. Sullivan, Jr. expending himself to assure success of the stock offering; structural specialist Dan Marr, Jr., another of the Pats owners, working tirelessly with designer Dave Berg, consulting architects Finch/Heery of Atlanta, and the J. F. White Construction Co.

The aforementioned, along with all Patriots owners, directors and 2600 stockholders, the 4000 of the Realty Trust, and the people of Foxboro, did, indeed, write an incredible page in the annals of professional football.

This beautiful edifice is under the management of a five man board of trustees. Heading the group is Managing Trustee Fine who is joined by David W. Donahue, Rexford A. Bristol, Joseph P. Healey and Robert H. Watts.

The Schaefer Stadium story has been "incredible" . . . but, with the Patriots on the move, the best is yet to come!

NEW FOLLS POUTY FO

Salutes The POWERFUL PATRIOTS and their HIGH-POWERED Fans

