





TABLE OF CONTENTS

Biograpl	hies:
----------	-------

_		
	Assistant coaches	6-7
	Fairbanks, Chuck	5
	First year players	
	Sullivan, William H., Jr.	
	Veteran players	
	100	
Buildir	g the Patriots	27
Histori	cal Highlights of Club	51
Hotels	on the Road	41
Listing	s:	
_	1 00-Yard Rushing Games	44
	100 Games Players	
	300-Yard Passing Games	
	Attendance, Year-by-Year, home and away	
	Awards, 1976	
	Awards, Post-Season	
	Club Directory	
	Crowds, Largest	
	Extra Points scorers	
	Extra Points, by kick	
	Field goals, all-time	
	Field Goals, Year-by-Year	
	Head Coaches, Won and Lost	
	Interceptors, Top 10	
	Kickoff Returners, Top 20	
	Last Time It Happened	
	Leaders, Various Categories, Year-by-Year	
	Passers, Top 10	
	Points, By Kick	
	Punters, Top 10	
	Punt Returners, Top 20	
	Receivers, Top 30	
	Retired Players	
	Rushers, Top 30	
	Scorers, Top 30	
	Scoring, Home and Away Year-by-Year Top Draft Choices, Year-by-Year	
	Top Draft Choices, Tear-by-Tear	
Media	Contacts	107
Oppon	ents:	
	Pre-Season	35-36
	Regular Season	
	AMPLES .	
Record	s:	
	1976, Set In	96
	Club, all-time	77-92
	Schaefer Stadium	97-102
Results		
	AFC, 1976 Standing	97
19	976 Game by Game review	59-60
Pr	e-Season, Team by Team, Year-by-Year Regular Season, Team by Team, Year-by-Year	36-40
	Regular Season, learn by learn, Year-by-Year	50, 52-58
Rosters		_
	Coaches, all-time	
	Draft Choices, all-time	
	First Year Players 1977	
	Patriots, all-time	
	Veterans, 1977	28
Schaef	er Stadium Story	104
Schedu	loe.	
		100 104
	NFL 1977 Complete	
	rumois, 17//	Z

New England Patriots 1977 Schedule

(ALL TIMES LOCAL) PRE-SEASON GAMES

FRE	-JEAJON GAMES
August 6	vs. New York Giants
	at Giants Stadium, 8:00 p.m.
August 13	vs. Green Bay Packers
	at County Stadium, 8:00 p.m.
August 22	vs. Philadelphia Eagles
	at Veterans Stadium, 7:30 p.m.
August 28	vs. Pittsburgh Steelers at Schaefer Stadium, 2:00 p.m.
September 4	vs. Washington Redskins
September 4	at Schaefer Stadium, 2:00 p.m.
September 11	vs. Atlanta Falcons
Copiolinaei II III	at Schaefer Stadium, 2:00 p.m.
PEGIII	AR SEASON GAMES
September 18	
	at Schaefer Stadium 1:00 p.m.
September 26 (Mo	nday Night) vs. Cleveland Browns
•	at Cleveland Stadium, 9:00 p.m.
October 2	vs. New York Jets
	at Shea Stadium, 1:00 p.m.
October 9	vs. Seattle Seahawks
	at Schaefer Stadium, 1:00 p.m.
October 16	vs. San Diego Chargers
0 . 1 . 00	at San Diego Stadium, 1:00 p.m.
October 23	vs. Baltimore Colts at Schaefer Stadium, 4:00 p.m.
October 30	vs. New York Jets
October 30	at Schaefer Stadium, 1:00 p.m.
November 6	vs. Buffalo Bills
	at Schaefer Stadium, 1:00 p.m.
November 13	vs. Miami Dolphins
	at Orange Bowl. 1:00 p.m.
November 20	vs. Buffalo Bills
	at Rich Stadium, 1:00 p.m.
November 27	vs. Philadelphia Eagles
	at Schaefer Stadium, 1:00 p.m.
December 4	vs. Atlanta Falcons at Atlanta Stadium, 1:00 p.m.
December 11	vs. Miami Dolohins
December 11	at Schaefer Stadium, 1:00 p.m.
December 18	vs. Baltimore Colts
	at Memorial Stadium, 4:00 p.m.

Press Credentials

All requests for news, radio and television credentials—writers, sportscasters or photographers—must be made to the Public Relations department no later than noontime on Thursday preceding any home game in order to insure issuance.

Patriots Club Directory

Address: Schaefer Stadium, Route One Foxboro, Ma. 02035

Telephones: All personnel (617) 543-7911 Boston number (617) 262-1776

> President — William H. Sullivan, Jr. General Manager — Chuck Fairbanks

BOARD OF DIRECTORS

Paul Sonnabend (Vice President) Charles W. Sullivan Walter T. Sullivan

Head Coach

Miss Mary H. Sullivan (Treasurer) William H. Sullivan, Jr. Thomas J. White

...... Chuck Fairbanks

GENERAL COUNSEL: William Finucane
ASSISTANT TREASURER: Jeannette Allen

COACHING STAFF

Ass't Head Coach, Defensive Coodinator/Line Hank Bullough

Offensive Coordinator, Running Backs	Ron Erhardt
Offensive Line	Leon McLaughlin
Receivers	Ray Perkins
Quarterbacks	John Polonchek
Linebackers	Charlie Sumner
Defensive Backfield	Dick Walker
Special Teams	
Coaches Administrative Aide	Ernie Adams
ADMINISTRATIVE STAFF	
General Manager	Chuck Fairbanks
Assistant General Manager	Jim Valek
Director of Player Personnel	Frank "Bucko" Kilroy
Director of Public Relations	Pat Horne
Ticket Sales, Promotions	. Miceal Chamberlain
Ticket Manager	John Fitzgerald
Stadium Manager	Patrick Sullivan
Business Manager	Tom Hoffman
Trainer	Tom Healion
Assistant Trainer	Mark Hanak
Equipment Manager	George Luongo
Assistant Equipment Manager	
Personnel Assistant	Tom Boisture
Personnel Assistant	Mike Holovak
Personnel Assistant	
Personnel Assistant	•
Assistant Ticket Manager	•
Assistant Ticket Manager	
Orthopedic Consultant	•
Assoc. Team Physician	•
Assoc. Team Physician	
Team Dentist	the state of the s
Game Films	
Team Photographer	
Entertainment Director	Peter Siragusa

Secretarial Staff: Nancy Bagley (Personnel), Gay Belknap (Business Office), Evelyn McDonough (Ass't Gen. Mgr.), Mary Mahan (Receptionist), Jean Conley Nee (President), Marita Nunes (Stadium Office), Cynthia O'Brien (Coaches), Helene Proulx (Public Relations), Judith Quimby (Personnel).

Administrative Assistant ...

Dorothea Doherty

WILLIAM H. SULLIVAN, JR.

PRESIDENT

Until 1959 New England had been a graveyard for more than a half dozen professional football teams. William H. "Billy" Sullivan, Jr. changed that.

On November 18, 1959, Billy was awarded the eighth franchise in the fledgling American Football League. He has made an indelible impact on the nation's No. 1 sport since that great day. He did get a team on the field. From 1961 to 1964 he was President of the AFL and served on the television committee that authored a \$36 million contract with NBC to guarantee survival of the young league. He was a key member



of the AFL's team that hammered out the merger format with the NFL, he still serves as a director of both NFL Properties and Films.

Since starting his love affair with pro football, Billy has travelled through many valleys and over many peaks. By undaunted determination and a boundless capacity for hard work, he kept the Patriots alive until locating the team in its present 61,279-seat Schaefer Stadium home, and assumed full control of the franchise by purchasing 88 per cent of the voting stock on Nov. 7, 1975 and all of the non-

voting stock on Dec. 8, 1976.

Billy graduated from Boston College in 1937, served as Publicity Director at his alma mater from 1938-1940. In 1941 he went to Notre Dame as special assistant to the Director of Athletics. After a hitch on the staff of the U. S. Naval Academy, he joined the Boston Braves baseball team as Director of Public Relations in 1946. During his six-year tenure with the Braves he conceived the "Jimmy Fund" that has since grown to be an internationally known cancer research program studying leukemia in children.

In 1955 he joined Metropolitan Petroleum Co. and became President of the company in 1958. And, although no one can figure out how he does it, Billy also serves on the Board of Directors of a dozen or more major businesses, banks and charities.

Whether it's the Metropolitan oil business or the Patriots fortunes in the NFL, Billy Sullivan has the same, unwavering philosophy, "The best is yet to come."

CHUCK FAIRBANKS

GENERAL MANAGER AND HEAD COACH

Charles Leo "Chuck" Fairbanks became the sixth in a line of Patriots' head coaches when he joined the organization in the dual capacity of general managerhead coach on January 26, 1973.

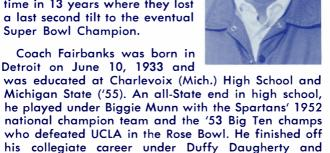
Coach Fairbanks came to the Patriots from a remarkably successful career as a college football coach during which he led Oklahoma to a fantastic 52-15-1 record over six years. Prior to his term with the Sooners, his coaching career had run the full cycle from high school ranks through collegiate assistant, and has spanned more than two decades.

Since assuming control of the helm of the Patriots forces, coach Fairbanks has more than lived up to the reputation that preceded him to New England—strong organizer, promotes the image of oneness among his

charges, strives for solidarity and believes in esprit de corps. All of these qualities are applied on the field via his role as head coach. and in the front office which he directs as the General Manager.

In 1976, after three patient years of rebuilding, led the Patriots to an 11-3 record, best in the history of the franchise, and into the playoffs for the first time in 13 years where they lost a last second tilt to the eventual Super Bowl Champion.

Coach Fairbanks was born in



He launched his coaching career in 1955 as a student assistant at Michigan State's spring drills. His first head coaching assignment was at Ishpeming (Mich) High School, 1955-57, and he moved to the collegiate ranks under Frank Kush at Arizona State where he served as defensive backfield coach from 1958-61. From 1962 to 64 he was backfield coach at Houston and in '65 he was named assistant head coach under Bill Yeoman. The following year he became defensive backfield coach at Oklahoma and took over the top post in 1967.

earned a berth in the Blue-Gray all-star classic.

ASSISTANT COACHES

HANK BULLOUGH Michigan State

Ass't Head Coach, Defensive Coordinator/Line

Born 1-24-34 at Scranton, Pa. . . . standout defensive tackle on same Michigan State team as coach Fairbanks . . . on 1955 College All-Star team that beat Cleveland . . . played guard for Packers in '55 and '58 . . . Spartans' defensive coordinator for 11 years before moving to pro ranks . . . three seasons with Baltimore grooming linebackers before joining Patriots in 1973.

RON ERHARDT Jamestown

Offensive Coordinator/Running Backs

Born 2-27-32 at Mandan, N.D. . . . played his college football as a quarterback for Jamestown (N.D.) College . . . followed two year hitch in military with seven seasons as high school coach during which he had a 45-9-2 record . . . became defensive chief at North Dakota State in '63 and head coach in '66 . . . four time coach of the year in college division with 62-7-1 record.

LEON MCLAUGHLIN

UCLA

Offensive Line

Born 5-30-25 at San Diego . . . four year starter at linebacker and center for UCLA . . centered the Los Angles Rams line for five years, 1951-55 . . . coaching career has spanned more than two decades with stops at high school, collegiate and professional levels . . . has worked with the lines at Los Angeles, Detroit Pittsburgh and Green Bay . . . joined the Patriots for the 1977 season.

RAY PERKINS

Alabama

Receivers

Born 11-6-41 at Mount Olive, Miss. . . . all-America receiver at Alabama in '66, played on two national championship teams with Crimson . . . in final college season caught 33 passes for 490 yards . . seventh round choice of Colts . . five seasons with Baltimore caught 93 for 1538 yards and 11 scores . . . played in two Super Bowl games . . . joined Patriots staff in 1974.

JOHN POLONCHEK

Michigan State

Ouarterbacks

Born 1-1-28 at Granastov, Czechoslovakia . . . four year DB-RB at MS 1946-49 . . . graduate assistant at MS until called to military service 1952-55 . . joined Duffy Daugherty's MS staff 1956-58, Colorado offensive backs coach 1959-61 . . . spent next five years as businessman and parttime scout for Jets . . Raiders offensive backfield coach 1967-71, receivers coach with Packers 1972-74.

CHARLIE SUMNER

William & Mary

Linebackers

Born 10-19-30 at Radford, Va. . . . affiliated with pro football for over two decades since playing quarterback and running back at W&M . . . starting defensive back with Bears in rookie season, played six years . . . to Minnesota in expansion . . coached Oakland secondary for six years, with Pittsburgh in '69 (defensive backs three years. linebackers one), joined Patriots in 1973.

DICK WALKER

John Carroll

Defensive Backs

Born 1-21-33 at Cleveland . . . four year performer at center and linebacker for John Carroll, '55 . . . launched coaching career as high school assistant . . . head job seven years brought 51-11-3 record . . . two years at Toledo before joining Ohio State as DB coach in '69 . . . major role in Buckeyes successes, produced seven all-Americans in eight seasons . . . joined Patriots for 1977 season.

TOM YEWCIC Michigan State

Special Teams, Pro Scouting

Born 5-9-33 at Conemaugh, Pa. . . . two-time, two-sport all-American for Spartans . . . outstanding catcher, four years in Detroit Tiger organization . . . teammate of Coach Fairbanks and quarterbacked 1954 Rose Bowl win over UCLA . . . played with Toronto Argonauti in 1960, with Patriots as punter and QB from 1961-66 . . . coached backs for Patriots 67-68, college coaching 69-72, NE Colonials head coach 73, joined Patriots 1974.

Coaches Administrative Aide

Born 3-31-53 at Waltham . . . a 1975 product of Northwestern university . . . joined Patriots organization immediately after graduation on a training program basis . . handles many of the administrative needs of the coaching staff with primary responsibilities in the areas of computer analysis, statistics and film exchange.

HEAD COACHES RECORDS

Coach	Seasons	Years	W-L-T Record	Pct.
LOU SABAN	11/2	1960-61	7-12-0	.368
MIKE HOLOVAK	7 1/2	1961-68	53 -47- 9	.530
CLIVE RUSH	11/2	1969-70	5-16-0	.238
JOHN MAZUR	2	1970-72	9-21-0	.300
PHIL BENGTSON	1/2	1970	1- 4-0	.200
CHUCK FAIRBANKS	4	1973-76	26-30	.464

ALL-TIME COACHES ROSTER

Name	Position	Total Years	Years of Service
Beatty, Bruce	Offensive Line	4.,	1969-1972
Bengtson, Phil	Head Coach (Int.)	1/2	1972
Bruney, Fred	Defensive Backfield	2	1962-1963
Bullough, Hank	Defensive Line	4	1973-1976
Campbell, Marion	Defensive Line	2	1962-1963
Collier, Joel D.	Defensive Backfield	2	1960-1961
Dotsch, Rollie	Outside Linebackers	2	1975-1976
Elias, Bill	Defensive Backfield	2	1969-1970
Erhardt, Ron	Offensive Backfield	4	1973-1976
Evans, Dick	Defensive Line	2	1971-1972
Fairbanks, Chuck	Head Coach	4	1973-1976
Fletcher, Tom	Defensive Backfield	2	1971-1972
Gibson, Claude	Defensive Backfield	1	1968
Holovak, Mike	Offensive Backfield	11/2	1960-1961
	Head Coach	7 ½	1961-1968
Loudd, Rommie	Linebackers	1	1966
Mazur, John	Offensive Backfield	11/2	1969-1970
•	Head Coach	2	1970-1972
Meyer, John	Linebackers	4	1969-1972
Miller, Red	Offensive Line	6 19	60-61, 73-76
Nelsen, Bill	Quarterbacks	2	1973-1974
Perkins, Ray	Receivers	3	1974-1976
Polonchek, John	Quarterbacks	2	1975-1976
Richardson, Jesse	Defensive Line	5	1965-1969
Rush, Clive	Head Coach	11/2	1969-1970
Rutigliano, Sam	Off. Backs-Receivers	3	1 97 1-1973
Saban, Lou	Head Coach	11/2	1960-1961
Smith, Jerry	Defensive Line	2	1960-1961
Spinney, Art	Offensive Line	7	1 9 62-1968
Stoltz, Jerry	Receivers	4	1969-1972
Sumner Charlie	Linebackers	4	1973-1976
Taseff, Carl	Defensive Backfield	1	1964
Valek, Jim	Special Teams	3	1973-1975
Weaver, Larrye	Defensive Backfield	4	1973-1976
Waber, Chuck	Def. Line/Backfield	4	1964-1967
Yewcic, Tom	Off. Backs/Spec. Teams	4 19	67-68, 75-76

The New England Patriots have had seven head coaches since the start of the franchise in 1960 . . . Mike Holovak's seven and one-half year term ranks him at the top of the longevity listing: Chuck Fairbanks now in his fifth year, is No. 2 on the list . . . The team has had 30 different assistant coaches over the years . . . Art Spinney served as the offensive line coach for seven years to head the longevity listing of assistant coaches.

VETERANS' BIOGRAPHIES

JULIUS THOMAS ADAMS

DE

6-4, 260 Texas Southern

7th Yr. (D-2, 71)

Born 4-26-78 at Macon, Ga. . . . greut collegiate career at Texas Southern where he was a four year starter, two time all-conference choice . . . Patriots No. 2 draft choice in '71 who had a great game in the annual College All-Star affair . . . AP defensive lineman of the week honors for leading 34-13 upset win over Miami 12-5-71 . . . UPI all-rookie team in 1971 . . . standout season in '74 in which his 7½ sacks led team . . honorable mention UPI all-AFC, rated among top defensive linemen in NFL by Pro Quarterback Magazine . . . Foxboro Jaycees MVP for '74 season . . . to prove versatility has started at three different positions for Patriots—DE, DT and LB . . foot injury limited his play to nine games in '75, including eight starts . . . credited with five sacks . . . in 1976 he played major role in team leading the NFL in sack differential and least scored on team in AFC-East . . . took part in more plays (875) and had more tackles (47½) than another other defensive lineman while also turning in six sacks and a dozen pressures. PRO STATS: Recovered one fumble in 1971; recovered one fumble in 1973. Blocked one PAT in 1974. Games played — 1971-14, 1972-11, 1973-14, 1974-14, 1975-9, 1976-14.

SAM EDWARD (SARDINES) ADAMS G 6-3, 255 Prairie View 6th Yr. (W-Dallas, 71)

Born 9-20-48 at Jasper, Texas . . . three year regular at Prairie View where he played both tackle and guard . . . originally selected by Los Angeles in the supplemental draft of 1970 . . . released by Rams, he signed on with Dallas and was subseauently picked up by the Patriots print to the '71 season and served on cab squad . . . started seven games at guard in '72 . . . moved to tackle (plaved both sides) in '73 and started eight games while playing in 12 games . . . underwent successful knee surgery after '73 season . . . cams back strong in '74, shifted from tackle to right guard and had great year . . . in 1976 gained national attention by revealing that a can of sardines was his lucky charm, accounting for new nickname . . . played major part in team being second best rushing club in NFL, best in Patriots' history . . . has started 40 of 42 regular season games over past three years.

PRO STATS: Recovered one fumble in 1972. Games played — 1972-7, 1973-12, 1974-14, 1975-13, 1976-14.

PETER G. (PETE) BARNES OLB 6-1, 240 Southern Univ. 11th Yr. (W-Tampa, 76)

Born 8-31-45 at Keatchie, La. . . . three time all-conference choice while at Southern U. . . . NAIA all-America choice in both football and baseball . . . drafted by Dodgers as centerfielder, selected in sixth round of pro football draft by Houston . . . played two years with Oilers (including 1967 AFC title game against Oakland), traded to San Diego and after playing out his option signed on with St. Louis in 1973 . . . played three years with Cardinals and missed only two games before being traded to Tampa on 9-8-76 . . . waived by Buccaneers two days later and signed on as free agent with Patriots on 9-13-76 . . in 1976 he took part in 13 games and started last seven . . . turned in eight sacks, including two big ones in crucial game against Calts late in season, to lead this department in NFL for linebackers . . has played in 130 games as a pro. PRO STATS: Intercepted five passes in 1969, three in 1970, two in 1971, one in 1972, one in 1973 two in 1975; Recovered one fumble in 1976. Games played: 1967-8, 1968-14, 1969-13, 1970-14, 1971-14, 1972-14, 1973-12, 1974-14, 1975-14, 1976-13.

DOUGLAS LEE (DOUG) BEAUDOIN 6-1, 195 Minnesota 2

3 (75

6-1, 195 Minnesota 2nd Yr. (D-9, 76)
Born 5-15-54 at Dickinson, North Dakota . . . North Dakota's high school "Athlete of the Year" in 1972 while attending Jamestown (ND)
High School . . . earned all-State and all-America honors as a senior

in both football and basketball . . . moved to Minnesota where he became four-year varsity starter . . . spent freshman year as a run-ningback (513 yards rushing, 4 TDs), before switching to free safety for last three years . . . credited with being finest pure athlete on Minnesota squad . . . led team in interceptions (4) as a sophomore . . . earned all-Big 10 second team honors in 1975 . . . good speed, strong tackler . . . in his rookie season with Patriots he played in nine games . . . illness forced him to sit out the last three games of the season.

PRO STATS: Fumbled once in 1976. Games played: 1976-9.

RICHARD ALLEN BISHOP 6-1, 260 Louisville

NT 2nd Yr. (FA, 76)

Born 3-23-50 at Cleveland . . . three year starter at Louisville . . . fifth round draft choice of Cincinnati in 1974 and stuck with Bengals until final cut before start of regular season . . . spent 1975 and 1976 seasons as regular performer in CFL for Hamilton and Ottawa . . . re-signed with Cincinnati as free agent and waived during 1976 pre-season . . . signed as free agent with Patriots on 9-5-76 . . . played in opener against Baltimore, waived next day, resigned five days later and played in remaining 13 games . . . turned in 6½ sacks and 33 tackles.

PRO STATS: Recovered two fumbles in 1976. Games played: 1976-14.

GREGORY EARL (GREG) BOYD 6-6 270 San Diego State

1st Yr. (D-6, 76)

Born 9-15-52 at Merced, California . . . prepped at Edison High School in Fresno, California, but didn't play football . . . began athletic career at Fresno Junior College where he was all-conference for two years in football and also participated in track (shotput) . . . earned honorable mention JC all-America honors in football as a sophomore . . . became part-time starter during first season at San Diego State (1974) and blossomed into full-time starting defensive end as a senior . . . strongest member of Aztec team with bench press of 450-pounds . . . nicknamed "Too Strong" by teammates . . . good size, strength and speed . . . in 1976 he had to sit out the entire season with a knee injury.

MARLIN OLIVER BRISCOE WR 5-11, 176 Nebraska (Omaha) 10th Yr. (T-Det., 76)

Born 9-10-45 at Oakland, Calif. . . . NAIA All-American quarterback . . . Denver's 14th round draft choice in 1968 . . . played 11 games as quarterback during rookie year . . . completed 93 of 224 passes (41.5 per cent) for 1589 yards, 14 touchdowns and 13 interceptions . . . released by Broncos, he signed as free agent with Buffalo on 8-21-69 . . . Bills moved him to WR spot and he responded with 32 catches and five TD's . . . selected to Pro Bowl in 1970 when he led AFC with 57 catches for 1036 yards . . . traded to Miami on 6-7-72 and played on Dolphins Super Bowl teams in '73 and 74 . . . traded to St. Louis 5-6-75 and from Cardinals to San Diego 8-20-75 . . . waived after three games and signed as free agent with Detroit on 10-16-75 and was Lions third best receiver . . . acquired by Patriots via trade on 9-6-76 . . . took part in all 14 games during 1976 season and had 13.6 reception average.

		- 1	RECEIVI	NG			
Year	Club	G	No.	Yds.	Avg.	Lg.	TD
1968	Denver	11	As	quarterba	ck	_	
1969	Buffalo	14	32	532	16.6	50	5
1970	Buffalo	14	57	1036	18.2	48	8
1971	Buffalo	14	44	603	13.7	75t	5
1972	Miami	10	16	279	17.4	51t	4
1973	Miami	14	30	447	14.9	53	2
1974	Miami	4	11	132	12.0	20	1
1975	SanDiego/Det.	11	24	372	15.5	89t	4
1976	Patriots	14	10	136	13.6	21	1,
Totals	9 Years	106	224	3527	15.8	75t	30

OTHER STATS: Passed for 224-93-1589-14-13 and rushed for 41-308-3 in 1968; rushed three times for 19 yards in 1970; rushed twice for minus five yards in 1973; rushed once for 17 yards in 1974; rushed twice for minus three yards in 1975; thrown for nine yard loss while attempting one pass in 1976.

2nd Yr. (D-1b, 76)

Born 7-14-54 at Portland, Oregon . . . great size, speed, strength and intelligence . . . prep all-American at Jesuit High School in Beaverton, Oregon as a fullback and center . . . three-year starter at Colorado as a center . . . great size and speed for an offensive lineman . . . co-captained Buffalos to 9-2 season year and earned all-America honors from Time and Sporting News in addition to a bevvy of other honors . . . second offensive lineman selected in 1976 draft, 12th player chosen . . . in rookie season he served as backup center, snapped long ones, and had spots as second tight end in two-tight end formation . . . in latter role caught a TD pass against Jets . . . played in all 14 games and was standout on special teams.

PRO STATS: Caught one pass (TD) for six yards, recovered one fumble in 1976. Games played: 1976-14.

STEVEN BRUCE (STEVE) BURKS WR 6-5, 210 Arkansas State 3rd Yr. (D-4b, 75)

Born 8-6-53 at Little Rock, Arkansas . . . all-America and all-state at Cabot (Ark.) High . . . won state decathlon and lettered in three sports . . . one of the best offensive players ever to play at ASU . . . played four different positions during varsity career (QB, Punter, WR, RB) . . . rushed for 1351 yards on 347 attempts (3.9 avg.) and scored 26 rushing TDs in four-year career . . . punted for last three years (145 punts, 5653 yds., 39.0 avg.) . . . caught 29 passes for 552 yards (19.0 avg.), 4 TDs . . . also team's leading passer last two seasons completing 61 of 134 (45.5 avg.) for 698 yards, 4 TDs, 7 interceptions . . all-conference punter in 1972 . . . set Southland Conference scoring records in 1973 for one game (42 points on 7 TDs against Abilene Christian) and season (110 pts.) . . . in rookie year played 13 games as WR and special teams man, also caught longest pass of the season with 76-yarder against Dallas . . . in 1976 he was hottest receiver in training camp until knee injury interfered . . . forced him to miss six games, first five of the season.

RECEIVING Yds. TD G No. Avg. Year Club Lg. 76 1975 **Patriots** 13 6 158 26.3 17 0 1976 **Patriots** 8 2 27 13.5 21 8 185 23.1 76 0 **Totals 2 years**

OTHER STATS: Returned four kickoffs for 65 yards in 1975; rushed once for two yards in 1976.

DONALD C. (DON) CALHOUN 6-0, 215 Kansas State 4th Yr. (FA, 75)

Born 4-29-52, at Muskogee, Oklahoma . . . gained 1300 yards in varsity career at Kansas State as both fullback and halfback . . . teammate of QB Steve Grogan . . . led Wildcats in rushing as a junior with 608 yards (4th best in K-State history) . . . drafted on 10th round in 1974 by Buffalo . . . played in all 14 games as a rookie and first six games of 1975 before being waived by Bills . . . signed as free agent with Patriots 11/22/75 . . . played final five games for Patriots . . . earned starting assignment vs. NY Jets on 12/7/75 and rushed for 103 yards on 15 carries including 38-yard TD . . . caught longest scoring pass of season (62 yards) from Steve Grogan vs. Buffalo . . . 1976 big year for him as he contributed 721 yards (5.6 avg. best in NFL) to team's record 2948 ground yards . . . ranked as 21st best rusher in NFL, 12th in AFC . . . in late season drive towards playoff spot he had four games in a row over 100 yards including 177 against Denver, third best in club's history 1776 Club "Unsung Hero" of season.

	_		RUSHII	NG						
Year	Club		G	Att.	Yds.	Avg.	LG	TD		
1974	Buffalo		14	21	88	4.2	15	0		
1975	1975 Buffalo/Patriots		Buffalo/Patriots		11	42	184 4.4		38t	1
1976	Patriots		14	129	721	5.6	54	1		
Totals	3 Years		39	192	993	5.2	54	2		
			RECEIVI	NG						
Year	Club	G	No.	Yds.	Α	vg.	Lg.	TD		
1974	Buffalo	14	2	10		5.0	-	0		
1975	Ruf /Pats	11	5	111	2	2 2		1.		

1976	Patriots	14	12	56	4.7	12	0
Totals	3 Years	39	19	177	9.3	-	1

OTHER STATS: Returned 6 kickoffs for 90 yards in 1974; returned one kickoff for 17 yards in 1975; returned 9 kickoffs for 183 yards, fumbled four times and recovered two fumbles in 1976.

ALBERT MORRIS (AL) CHANDLER 6-3, 228 Oklahoma 4th Yr. (FA, 76)

Born 11-18-50, at Oklahoma City, Oklahoma . . . earned all-Big 8 honors two straight years and named to several all-America teams at Oklahoma under Chuck Fairbanks . . . college roommate of Ray Hamilton for four years at OU . . . drafted on second round in 1973 by Cincinnati . . . played 27 of possible 28 regular season games for Bengals over two seasons, mostly as special teams performer (caught one pass for 9 yards) . . rated as an outstanding blocker . . . traded to San Francisco June 11, 1975, for a 1976 draft choice . . . waived on final cut by 49ers . . . signed as free agent with Patriots April 6, 1976 . . . standout performer on special teams as well as being extremely competent backup tight end . . . filled in as starter in three games and had three touchdowns to show for his five receptions.

PRO STATS: Caught one pass for nine yards in 1974; caught five passes for 49 yards and three touchdowns, recovered two fumbles in 1976. Games played: 1973–13, 1974–14, 1976–14.

RICHARD RAYMOND (DICK) CONN S 6-0, 185 Georgia 4th Yr. (FA, 75)

Born 1-9-51, at Louisville, Kentucky . . . signed as free agent with Pittsburgh in 1974 after three-year varsity career at the University of Georgia (teammate of Andy Johnson's) . . . played in 12 regular season games for Steelers in 1974 and appeared in Super Bowl IX, mostly as special teams player and fifth defensive back . . . waived during 1975 training camp and signed with Jacksonville of WFL until league folded . . . signed as free agent with Patriots 11-26-75 and played in three games . . . played in 13 games in 1976, one starting assignment and most special teams.

PRO STATS: Returned 10 punts for 69 yards and one kickoff for 34 yards in 1974; returned two kickoffs for 29 yards in 1976. Games played: 1974-12, 1975-13, 1976-13.

STEPHEN PAUL (STEVE) CORBETT 6-4, 255 Boston College 2nd Yr. (D-2α, 74)

Born 8-11-51 at Dover, N.H. . . . High School all-America and all-New Hampshire at St. Thomas Aquinas in Dover, N.H. . . . Two-year starter at guard at B.C., before switching to center as a senior . . . outstanding speed made him one of the fastest linemen in collegiate football in 1973 . . . as a youngster, he served as ballboof for Patriots basketball team during team's off-season charity appearance in Dover, N.H. . . . named first string center on Sporting News all-America team and Time magazine squad . . . sidelined by injury during '74 training camp and had to sit out entire season . . . in 1975 he played all 14 games on special teams and both guard positions . . . in 1976 a pre-season injury forced him to the sidelines for the entire campaign.

PRO STATS: Games played — 1975-14, 1976-0.

SAMUEL LEWIS (SAM BAM) CUNNINGHAM, JR. FB 6-3, 230 Southern Cal. 5th Yr. (D-1b, 73)

Born 8-15-50 at Santa Barbara, Calif. . . . schoolboy all-America choice at Santa Barbara High where he was a linebacker . . . three year veteran at Southern Cal . . . squad's second most productive rusher as a sophomore (488 yds.), led the list in '71 with 755 yards until knee injury sidelined him for last two games . . . used as blocking back during his senior year and paced Trojans to national championship and Rose Bowl win over Ohio State in which he scored four TDs . . . ranks high among Southern Cal's all-time rushers with 1569 yards . . . crunching blocker and capable pass receiver . . . noted for his daring dives and short yardage bursts . . . outstanding track man who won two CIF shot put titles, also a 9.8 sprinter . . . SC

track coach Vern Wolfe says he is the fastest sprinter for the first 10 yards he's ever coached . . . grid coach John McKay has said that using him as a blocking back instead of a running back may be the biggest mis-use of a player in his coaching career . . . made Kodak Coaches and NEA all-America teams . . . knee ligament strain curtailed his activity in annual Chicago All-Star game . . . Patriots second choice in the first round of the 1973 draft . . . played in all 14 games and started 10 in 1973 . . . led team in rushing with 516 yards which ranks as best rookie total in club's history, among the best by any Patriot ball carrier . . . one of five finalists for AFC Rookie of the Year title . . . well on his way to a sensational year in '74 until he suffered a broken leg vs. Jets in 10th game . . . three rushing TDs vs. Bills on 10-20-74 set new club record . . had 1025 yards in rushing and receiving . . . named UPI second team all-AFC . . earned 1974 MVP honors from 1776 Club, NEA Third Down Trophy winner . . leading rusher, second in scoring (48 pts.), third in receiving in 1975 . . . in 1976 he led club in rushing with 824 yards despite missing three games with shoulder injury . . . ranked 8th in AFC, 13th in NFL . . . 4.8 avg. was third best (OJ with 5.2 and teammate Calhoun with 5.6) in entire league . . . led club in its record year of 2948 yards, fifth best in NFL history . . . nearing 3000 yard mark in career . . . now third in all-time club rushing list, fifth in scoring with 162 points . . . had four 100 yard games, eight in four years.

		RUSHIN	IG			
Club	G	Att.	Yds.	Avg.	Lg.	TD
Patriots	14	155	516	3.3	25	4
Patriots	10	166	811	4.9	75t	9
Patriots	13	169	666	3.9	17	6
Patriots	11	172	824	4.8	24	3
4 years	48	662	2817	4.3	75t	22
		RECEIVI	NG			
Club	G	No.	Yds.	Avg.	Lg.	TD
Patriots	14	15	144	9.6	34t	1
Patriots	10	22	214	9.7	37	2
Patriots	13	32	253	7.9	24	2
Patriots	- 11	27	299	11.1	41	0
4 years	48	96	910	9.5	41	5
	Patriots Patriots Patriots Patriots 4 years Club Patriots Patriots Patriots Patriots Patriots Patriots	Patriots 14 Patriots 10 Patriots 13 Patriots 11 4 years 48 Club G Patriots 14 Patriots 10 Patriots 13 Patriots 11	Patriots 14 155 Patriots 10 166 Patriots 13 169 Patriots 11 172 4 years 48 662 Club G No. Patriots 14 15 Patriots 10 22 Patriots 13 32 Patriots 11 27	Patriots 14 155 516 Patriots 10 166 811 Patriots 13 169 666 Patriots 11 172 824 4 years 48 662 2817 RECEIVING Club G No. Yds. Patriots 14 15 144 Patriots 10 22 214 Patriots 13 32 253 Patriots 11 27 299	Patriots 14 155 516 3.3 Patriots 10 166 811 4.9 Patriots 13 169 666 3.9 Patriots 11 172 824 4.8 4 years 48 662 2817 4.3 RECEIVING Club G No. Yds. Avg. Patriots 14 15 144 9.6 Patriots 10 22 214 9.7 Patriots 13 32 253 7.9 Patriots 11 27 299 11.1	Patriots 14 155 516 3.3 25 Patriots 10 166 811 4.9 75t Patriots 13 169 666 3.9 17 Patriots 11 172 824 4.8 24 4 years 48 662 2817 4.3 75t RECEIVING Club G No. Yds. Avg. Lg. Patriots 14 15 144 9.6 34t Patriots 10 22 214 9.7 37 Patriots 13 32 253 7.9 24 Patriots 11 27 299 11.1 41

OTHER STATS: Fumbled 10 times, recovered two fumbles for minus 2 yards in 1973; fumbled twice in 1974; fumbled 12 times, recovered two fumbles in 1975; fumbled five times and recovered one fumble in 1976.

PETER MARTIN (PETE) CUSICK 6-1, 255 Ohio State 2nd Yr. (D-3, 75)

Born 10-27-52 at San Bernadino, California . . . played six different positions on the Lakewood (Ohio) High School team . . . went to Ohio State as a fullback/ linebacker, played three years as starting DT . . . all-Big Ten DT as a junior and senior . . . named to three all-America squads in 1974: Sporting News (first team), UPI (second team), AP (third team) . . . noted for great strength and quickness . . . played in three straight Rose Bowl games . . . played in post-season North-South, and Senior Bowl all-star games . . . uncle Pete Manning was a WR at Wake Forest who was drafted in 1960 by the Patriots and later played two years with the Chicago Bears . . . another uncle, Chuck Cusick is equipment manager for the Cleveland Browns . . . spent summer vacations at Hudson (Mass.) as a young-Patriots and later played two years with the Chicago Bears . . . another uncle, Chuck Cusick is equipment manager for the Cleveland Browns . . . spent summer vacations at Hudson (Mass.) as a young-ster, visiting maternal grandparents . . in rookie season he took part in all but one game as nose tackle and special teams performer . . in 1976 a pre-season training camp injury forced him to the shelf for the entire campaign.

PRO STATS: Games played — 1975-13, 1976-0.

DONALD RAY (IKE) FORTE
6-0, 202 Arkansas 2nd Yr. (D-2, 76)

Born 3-8-54 at Texarkana, Texas . . . launched collegiate career at Tyler (Texas) Jr. College where he earned JC all-America honors

, , in soph year he gained 1175 yards . . . switched to Arkansas for next two years . . . second leading rusher in SWC as junior (983 yards, 10 TD's) . . . third leading all-time rusher for Razorbacks with 361-1957-19 . . . team MVP and outstanding offensive player award as senior . . . all-SWC honors . . . nicknamed after late President Dwight Eisenhower as an infant . . . 35th player selected in 1976 draft fourth by Patriots . . . in rookie season he took part in 1976 draft, fourth by Patriots . . . in rookie season he took part in 10 games as hamstring injury had him on the shelf early in season . . rushed for 100 yards and made major contribution on special teams.

RUSHING

Yds. Year Club G No. Avg. Lg. TD 1976 **Patriots** 10 25 100 4.0 26 OTHER STATS: Caught six passes for nine yards (one TD), fumbled once, returned three kickoffs $62\,$ yards in 1976.

TIMOTHY RICHARD (TIM) FOX 2nd Yr. (D-1c, 76) 5-11, 190 Ohio State

Born 11-1-53 at Canton, Ohio . . . 21st player selected in 1976 NFL draft . . . third first round pick of Patriots (Houston's choice acquired from San Francisco in Jim Plunkett trade) . . , four-year letterman and three-year starter under Woody Hayes at OSU . . . defensive co-captain of 1975 Buckeye squad which earned an 11-0 regular season record . . . as a senior he led Big Ten in punt returns (22 for 256 yards, 1 TD) and ranked 12th nationally (just behind Mike Haynes) . . . played in 43 of 46 games during collegiate career, including four Rose Bowl games . . . during his stay at OSU, Buckeyes posted a 40-5-1 won-lost record . . . career stats include five interceptions for 45 yards (9.0 avg., one TD) and 24 punt returns for 289 yards (12.0 avg., one TD) . . . named first-team all-America in 1975 by UPI, NEA, Kodak (American Football Coaches Assn.), Walter Camp Foundation, Sporting News and Football Writers . . . all-Big Ten first team choice by AP and UPI . . . played in Japan Bowl post-season all-star game . . . academic all-conference as a communications major . . . outstanding rookie season in 1976 as he played all but one game at the crucial free safety spot . . . also turned in top effort on special teams, especially in blocking . . . graded out among best members of secondary . . . turned in 52 tackles and 27 assists also contributed three interceptions and four fumble recoveries and Pro FB Writers all-rookie honors.

INTERCEPTIONS

Year Club G No. Avg. TD Lg. 1976 **Patriots** 13 3 67 22.3 29 0

Born 4-3-53 at Seattle, Washington . . . moved to Hawaii at a

OTHER STATS: Recovered four fumbles in 1976.

RUSSELL ROSS (RUSS) FRANCIS 6-6, 240 3rd Yr. (D-1, 75) Oregon

young age . . . father (Ed) was professional wrestler and wrestling promoter (still active) . . . attended schools in Honolulu . . . excellent three-sport athlete (football, basketball, baseball) at Kailua High . . . quarterback and team captain in football . . . moved to Dexter, Oregon, midway through senior year . . . outstanding baseball pitcher (Kansas City Royals' 9th round choice in 1974 draft) . . . tried throwing javelin for track team as a senior, set national prep record of 259'9" which still stands . . . ranked as the number three javelin thrower in the country by Track and Field News . . . potential competitor in Olympics before sore arm sidetracked career . . . switched to tight end on Oregon frosh team . . . as sophomore with varsity he was starting tight end until ankle injury in third game of the season (68-3 loss to Oklahoma) . . . came back in junior year to catch 31 passes for 495 yards (15.9 avg.) and tie for third in Pac-8 . . . as junior he was named to all-Pac 8 first team, all-West Coast (by both AP and UPI) and honorable mention all American . . . did not play football in 1974 . . . career pass receiving stats: 39 catches for 588 yards (15.1 avg.,), 4 touchdowns (longest reception, 67 yards) . . . 16th player chosen in 1975 draft . . . standout performance in College all-star game in 1975 . . .

played 14 games started 11 as a rookie . . . caught passes in 13 consecutive games before breaking streak in season's finale at Baltimore . . . named to all-rookie team by UPI and Football Digest . . .

TE

second leading Patriot receiver (35 catches) . . . strong runner after pass reception, tough to bring down one-on-one . . . flies single and twin-engine airplanes (earned pilot's license in 1974) . . . in 1976 he won rave notices from every head coach in the NFL and was voted to Pro Bowl team . . . also earned numerous other all-star honors . . . great year blocking and also chipped in with 367 reception-yards and three touchdowns . . . great playoff game performance against Raiders in which he caught four passes for 96 yards and one score . . . biggest day of the year was against Steelers with six catches for 139 yards and one TD.

RECEIVING Yds. Year Club G No. Avg. TD Lg. 1975 14 35 636 18.2 48 4 **Patriots** 1976 **Patriots** 13 26 367 14.1 48 3 48 Totals 2 years 27 61 1003 16.4 7

OTHER STATS: Fumbled once in 1975; fumbled once, recovered one fumble and rushed twice for 12 yards in 1976.

WILLIE JAMES GERMANY, JR. 5th Yr. (W-Hou., 76) 6-0. 198 Morgan State

Born 5-9-49 at Columbus, Ga. . . . outstanding performer at Morgan State in Baltimore and selected in seventh round of 1971 draft by Washington Redskins . . . rode cab squad in '71 and traded to Atlanta on 8-31-72 . . . played a dozen games for Falcons during 1972 season before being waived to Detroit during 1973 pre-season
. . . played six games for Lions in 1973 before being traded to
Philadelphia and then released . . . signed as free agent with Houston in 1975 and started every regular season game as strong safety . . . beat Patriots in '75 opener when he recovered fumble and went 48 yards for game's only score . . . waived to Patriots on 9-23-76 and played in 10 games during regular season.

PRO STATS: Returned two kickoffs for five yards, fumbled twice, recovered one fumble in 1972; returned one kickoff for no yards in 1973; intercepted two passes and recovered two fumbles in 1975. Games played: 1972-12, 1973-6, 1975-14, 1976-10.

LEON GRAY

OT

CB

6-3, 255 5th Yr. (W-Miami, 73) Jackson State

Born 11-15-51 at Olive Branch, Miss. . . . all-around student/athlete throughout high school and college careers . . . great schoolboy performer who was also president of the Student Government Association and high school band (trumpet player) . . . four year performer at Jackson State . . . flood of honors in senior year—team MVP, all-SWAC, Playboy and Ebony all-America squads, Pittsburgh Courier squad . . . National Football Hall of Fame Honor Student, in Who's Who Among College Athletes and American College Students . . one of 10 children . . . known as "Big Dog" at Jackson State because of his size (295 pounds) . . . third round draft choice of Miami in 1973 . . . Patriots picked him up on waivers from Dolphins on final cut . . . played in last nine games of the season, eight starting assignments at left tackle . . . continued great development during '74 season . . . in 1976 he continued to win plaudits for his work against some of the best defensive linemen in the NFL and was rewarded with Pro Bowl berth . . . key factor in club's rushing accomplishments which ranked as fifth best in history of NFL . . . Coca-Cola "Gold Helmet" winner, UPI all-AFC . . . has started in 50 consecutive games since Joining Patriots in 1973.

PRO STATS: recovered one fumble in 1973, recovered two fumbles in 1975; recovered one fumble in 1976. Games Played: 1973-9, 1974-14, 1975-14, 1976-14.

STEVEN JAMES (STEVE) GROGAN QB Kansas State 3rd Yr. (D-5a, 75)

Born 7-24-53 at San Antonio, Texas . . . all-state selection in football and basketball at Ottawa (Ka.) High . . . at K-State became third ranked all-time passer behind Lynn Dickey (Houston) and Dennis Morrison (49ers) . . . backup to Morrison when sophomore . . . took over starting job for past two years . . . career passing stats: 166 completions in 371 attempts (44.7 pct.), 2213 yards, 12 touchdowns,

26 interceptions . . . career rushing: 339 attempts for 585 yards, 6 touchdowns . . . most productive year was as a junior when he had 1050 yards through the air and rushed for 664 yards while passing for four scores and rushing for five others . . . served as 1974 tricaptain . . . part-time punter last two years (7 punts, 279 yards, 39.9 avg.) . . . caught one pass in career, a 22-yarder for TD in 1974 . . . top student in physical education, two-time Big Eight all-academic team selectee . . . played in 1974 Blue-Gray and All-America bowl games . . . fifth round draft choice in 1975 . . . played 13 regular season games, starting seven of last eight . . . led club in all passing categories . . . tied Patriots' single-game record with 25 pass completions at Buffalo, Nov. 23 . . . his 365 yards passing helped establish club total offense record of 498 yards in that game . . . in 1976 he had a banner season leading team to all-time best mark of 11-3 . . . top rusher in NFL among quarterbacks with 397 yards, 27th in AFC among all bail-carriers . . . this contribution helped team set new rushing mark of 2948 yards . . . 18 TD passes put him in tie for 4th place among NFL quarterbacks . . . scored 13 times for 78 points to rank third among non-kickers in NFL . . . 12 rushing touchdowns established new all-time record for quarterbacks (Johnny Lujack, Bears 1950; Tobin Rote, Packers, 1956) . . . 13 TD's is new Patriots record . . . developed outstanding leadership qualities . . . took part in Super Stars competition and became first player to ever score in all seven events . . . earned flock of post-

seasor	ı awara,									
				PASS	ING					
Year	Club	G	Att.	Comp.	Pct.	Yds.	TD	Int.	Lg.	LAP
1975	Patriots	13	274	139	50.7	1976	11	18	62t	22-207
1976	Patriots	14	302	145	48.0	1903	18	20	58t	18-155
Totals	2 years	27	576	284	49.3	3879	29	38	62t	40-362
	•			RUSH	IING					
Year	Club		G	No	. 1	'ds.	Avg	3.	Lg.	TD
1975	Patriots		13	30)	110	3.	7	14	3
1976	Patriots		14	60) ;	397	6.	6	41t	12
Totals	2 years		27	90) !	507	5.	6	41 t	15

OTHER STATS: Fumbled six times, recovered one fumble in 1975, fumbled seven times and recovered three fumbles, one for a touchdown in 1976.

RAYMOND LEE (SUGAR BEAR) HAMILTON NT 6-1, 250 Oklahoma 5th Yr. (D-14, 73)

Born 1-20-51 at Omaha, Neb. . . . one of 12 children . . . outstanding 3-sport star (football, track and wrestling) in high school . . . three year varsity veteran at Oklahoma who had a shot at five different positions . . . settled at defensive tackle and because of his speed and quickness was regarded as the kingpin of the OU pass rush . . . honored as the National Lineman of the Week on one occasion . . . two-time all-Big 8 all-star . . . Dean's List student . . . nickname of "Sugar Bear" has hung over from his teenage days . . . Patriots 14th round selection in 1973 draft, originally projected as linebacker . . . outstanding rookie season in which he started every game as left defensive end . . . tied for team lead in quarterback sacks with seven . . . won Foxboro Jaycees "Unsung Hero" Award . . . defensive line coach Hank Bullough feels that Hamilton has the allimportant reach to be able to make the first move on the opposing linemen . . . rated as one of the best pass-rushers since Bob Dee and Larry Eisenhauer . . . moved into nose tackle spot in '74 as Patriots switched to three-man front . . . ranked as one of the top defensive linemen in NFL by Pro Quarterback magazine survey in 1975 . . . has started 56 consecutive games, more than other active Patriot player . . . credited with 241/2 quarterback sacks in four years . . . tied club record by scoring TD on fumble recovery (23 yards) at St. Louis in 1975 . . . named "Unsung Hero" for 1975 by 1776 Club . . . in 1976 ranked second among defensive linemen for number of Tackles with 45 as he took part in more than 600 plays . . . had 61/2 sacks to show for his efforts . . . continues great off-season work for National Alliance of Businessmen in placement of youngsters in education-related positions . . . winner of the highly coveted Unitas Award.

PRO STATS: Recovered two fumbles in 1973; recovered two fumbles in 1974; recovered two fumbles (one for TD) in 1975; recovered two fumbles in 1976. Games played: 1973-14, 1974-14, 1975-14, 1976-14.

G

Born 4-4-51 at Canton, Ga.... three sport (football, track, wrestling) standout in high school and college ... nicknamed "Ham Hocks" by college line coach . . . earned eight varsity letters at Alabama as well as coach Bear Bryant naming him as the best offensive lineman he had ever coached . . . two-time all-America choice who swept up every award available to an offensive lineman during his final season with the Crimson Tide — included were all-America honors from Walter Camp, NEA, Football News, AP, UPI, Gridiron Magazine, Time, Sporting News, Universal Sports; Lineman of the Year from Touchdown Clubs in Columbus (Ohio), Miami, Birmingham, Washington, Atlanta . . . all-SEC three times . . . Jacobs Awards for blocking . . . one of four finalist for Lombardi Award . . . heaviest player in Alabama history . . . father (Herb) played in NFL with Giants . . . Patriots first of three choices in the first round of 1973 draft, fourth player selected from college ranks, after great showing in Cotton and Hula Bowl games . . . made good showing against Miami Dolphins in College all-star game . . . dispelled all fears about his ability to make the switch from straight ahead blocking required in Wishbone to drop-back and pulling required in pros . . . freak accident produced a broken leg and caused him to miss final game of the 1973 season after starting 13 straight games . . . outstanding rookie season produced more honors — on Pro Football Weekly and Football Digest all-Rookie teams, Rookie of Year with Foxboro Jaycees and 1776 Club, Cardinal Cushing Trophy as Patriots MVP on offense . . . development continued during '74 as he was key factor in protecting the quarterback and helping running game to go over 2000-yards for first time in club's history . . . started all 14 games . . . named starter on Sporting News and Pro Quarterback all-AFC teams, honorable mention on UPI all-AFC . . . started all 14 regular season games in 1975 . . . in 1976 he earned league-wide recognition as one of the best guards in the NFL and was named to Pro Bowl squad . . . joins with Leon Gray (LT) to give Patriots best left side in the league . . . key factor in club rushing to record 2948 yards . . . dynamite blocker, great speed . . . earned countless post-season honors . . . has started 55 of 56 games since becoming a Patriot.

PRO STATS: Recovered one fumble and returned one kickoff for 0 yards in 1973; recovered one fumble for two yards and TD in 1974. Games played: 1973–13, 1974–14, 1975–14, 1976–14.

CRAIG LEWIS HANNEMAN 6-4, 245 Oregon State

5th Yr. (T-Pitt., 74)

DE

Born 7-1-49 at Salom, Oregon . . . outstanding defensive tackle for OS for three seasons . . . earned second team AP all-America honors as senior, played in three post-season bowl games . . . Pittsburgh's sixth round draft choice in 1971 . . . on cab squad first year, made squad as DE (goal line defense and special teams) in 1972 when he played in all but one game . . Steelers third DE in 1973 . . . started all six pre-season games for Pittsburgh in 1974 . . . acquired by Patriots via trade on 9-11-74 . . . missed five games during 1974 season, but saw a lot of action . . . started first three games in 1975, played in eight others before broken leg sidelined him for last three contests . . . did not play during 1976 season . . . is capable of playing both inside and outside on defensive line.

PRO STATS: Recovered one fumble in 1974. Games played—1972-13, 1973-14, 1974-9, 1975-11, 1976-0.

MICHAEL JAMES (MIKE) HAYNES CB 6-2, 195 Arizona State 2nd Yr. (D-7a, 76)

Born 7-1-53 at Dennison, Texas . . . fifth player selected in the NFL draft, first defensive back chosen . . . grew up in Los Angeles . . . four-year letterman and three-time all-conference (WAC) selection under coach Frank Kush at ASU . . earned all-WAC honors at two positions as a junior (CB and return specialist) . . ranked as top defensive back in the nation for two seasons . . projected as a wide receiver as a freshman, but immediately earned starting right corner slot and remained top defensive player all four years . . . holds ASU career record for interceptions with 17, including 11 in 1974 when he led the nation . . . also lead team in return yardage

for two years . . . scored six TDs in four years (three on punt returns, two interceptions, one kickoff return) . . . 11th in the nation just ahead of Tim Fox) in punt returns as a senior . . . named to first team all-America squads by AP, NEA, Kodak (American Football Coaches Assn.), Sporting News, Football News, Time Magazine (pro scouts poll) . . . played in three post-season all-star games, East-West Shrine, Hula Bowl and Japan Bowl . . . selected as outstanding defensive player in 1976 Japan Bowl . . . also participated in track in which he was WAC long-jump champ as a sophomore . . . first defensive back chosen by the Patriots on the first round since John Charles in 1967 . . . sensational freshman year in 1976 earned him an avalanche of honors ranging from Pro Bowl squad to Bert Bell Award . . . in addition to leading the club (runnerup for honors in AFC) in interceptions with eight, he wiped out eight different team records . . he wrote seven new records in the area of punt returns . . . became first player in Patriot history to return a punt for TD when he scampered 89-yards with one against Bills . . . handled 45 returns (no fair catches), most in the AFC . . . 608 return yards led AFC, second in NFL . . . 13.5 avg. ranks No. 1 in NFL on all-time listing . . . graded out tops among defensive backs while turning in 54 tackles and three fumble recoveries.

		INT	ERCEPTI	ONS			
Year	Club	G	No.	Yds.	Avg.	Lg.	TD
1976	Patriots	14	8	90	11.3	28	0
		PUI	NT RETU	RNS			
Year	Club	G	No.	Yds.	Avg.	Lg.	TD
1976	Patriots	14	45	608	13.5	89t	2

OTHER STATS: Recovered three fumbles, fumbled three times in 1976.

ROBERT LEE (BOB) HOWARD CB 6-2, 177 San Diego State 11th Yr. (T-S.D., 75)

Born 11-24-44, at Tallulah, Louisiana . . . former San Diego State standout who was drafted by Chargers on second round in 1967 . . . starting cornerback for eight consecutive seasons for Chargers . . played 116 of possible 126 regular season games through 1975 season . . listed among top active interceptors in AFC . . . acquired by trade 7-2-75 from San Diego for Patriots' fifth draft choice in 1976 . . . started all 14 games at left cornerback in 1975 . . . scored first pro TD on interception (44 yards) at San Diego . . . in 1976 he had one of the best year's of his long career . . . graded out among the best DB's on squad as he took part in nearly 1000 plays . . . led secondary in defending against 23 passes and had 43 tackles . . three interceptions upped his career total to 27 to put him in a tie for 7th place among active DB's in AFC.

Year	Team	INTERCEP	No.	Yds.	Avg.	LG	TD
		_					
1967	San Diego	14	0	0	0.0	0	0
1968	San Diego	14	1	0	0.0	0	0
1969	San Diego	14	6	50	8.3	19	0
1970	San Diego	14	2	19	9.5	19	0
1971	San Diego	14	4	47	11.8	29	0
1972	San Diego	5	0	0	0.0	0	0
1973	San Diego	13	5	25	5.0	25	0
1974	San Diego	14	3	52	17.3	23	0
1975	Patriots	14	3	52	17.3	44t	- 1
1976	Patriots	14	3	28	9.3	15	0
Totals	10 years	130	27	273	10.1	44t	1

OTHER STATS: Recovered two fumbles, 1968; fumbled once and recovered two fumbles, 1969; recovered one fumble for seven yards, 1970; recovered two fumbles, 1971; recovered two fumbles for two yards, 1973; recovered one fumble in 1975.

SAMUEL KAY (SAM) HUNT ILB 6-1, 250 Stephen F. Austin 4th Yr. (D-15, 74)

Born 8-6-51 at Longview, Texas . . . four year starter . . . led team to best-ever 9-3 record in '73 . . . defensive MVP in Poultry Game at Gainsville, Ga. . . . two-time Defensive Player of the Week in Lone Star Conf. in 1973 . . . anchored defense as middle linebacker and team co-captain . . . seven interceptions, one for TD in '73 . . . averaged 10 tackles per game during 35 varsity games . . . conference "Freshman of the Year" in '70 . . . surprise of the '74 draft

for Patriots . . . stepped into starting job as inside linebacker in 3-4 defense . . . had one sack and three interceptions to his credit . . . made all-Rookie teams of Pro Football Weekly and Football Digest . . . named Rookie of the Year by 1776 Club . . . second on team in '75 with 99 tackles , . . also had two sacks and three fumble recoveries for fine all-around season . . . in 1974 he led the inside linebackers in tackles with 74 . . . returned an interception 68 yards against Tampa, third longest interception return for a TD in the NFL . . . this was bi ghelp in having Patriots as the NFL leader in interception return yardage.

PRO STATS: three interceptions for 66 yards, one kickoff return for 21 yards in 1974; recovered three fumbles for 13 yards in 1975; recovered two fumbles and two interceptions for 106 yards (one for TD) in 1976. Games played: 1974-14, 1975-13, 1976-14.

ANDERSON SIDNEY (ANDY) JOHNSON HB 6-0, 202 Georgia 4th Yr. (D-5a, 74)

Born 10-18-52 at Athens, Ga. . . . all-America quarterback in 1969 at Athens High School and led team to the State AAA title, all-region selection in basketball and baseball . . . star quarterback on Georgia freshman team in 1970 with a total offense of 1978 yards in five games (681 yards passing on 39 out of 84 and 397 rushing on 73 attempts) . . . his rushing total set a freshman record . . . took over varsity spot in 1971 and was named the nation's top sophomore quarterback by Football News as he was No. 2 rusher in the SEC with 87 yards per game and runnerup for SEC scoring honors with 78 points on 13 touchdowns . . . defeated Maryland 17-16 in thrilling '74 Peach Bowl . . . 1799 total rushing figure set SEC record . averaged 4.2 yards per carry rushing for three varsity seasons, 431 carries for 1799 yards . . . drafted by Orioles in baseball but opted for pro football career . . . played in every game as rookie in NFL, three starting assignments as wide receiver and rest as running back and special teams performer . . . blossomed into fulltime RB at midseason 1975, started final nine games . . . second leading rusher with 488 yards . . . 66-yard TD scamper vs. Colts was longest by a Patriot in '75 . . . became only second Patriot to rush for over 100 yards in two consecutive games (124 vs. Colts and 103 vs. 49ers) versatile performer, returns punts and kickoffs, could fill-in as emergency QB . . . nicknamed "A.J." by teammates . . .versatile performer who proved this out during the 1976 season by being club's third highest scorer (60), third best rusher (699) and leading receiver (29-343) . . . his 10 touchdowns was second only to Steve Grogan in this department . . . his 69-yard TD jaunt against Tampa was longest rush of the year . . . Foxboro JC "Unsung Hero" of the vear.

			RUSHIN	IG			
Year	Club	G	No.	Yds.	Avg.	LG	TD
1974	Patriots	14	2	-4	-2.0	-2	0
1975	Patriots	14	117	488	4.2	66t	3
1976	Patriots	14	169	699	4.1	69t	6
Totals	3 years	42	288	1183	4.1	69t	9
			RECEIVII	NG			
Year	Club	G	No.	Yds.	Avg.	Lg.	סז
1974	Patriots	14	8	147	18.4	34	0
1975	Patriots	14	26	294	11.3	29	1
1976	Patriots	14	29	343	11.3	53	4
Totals	3 years	42	63	784	12.4	87	5

OTHER STATS: Returned 15 kickoffs for 303 yards, rushed twice for minus 4 yards, recovered 1 fumble, had 3 fair catches in 1974; returned 10 kickoffs for 188 yards, returned six punts for 60 yards, four fair catches and four fumbles in 1975; fumbled five times and threw two incomplete passes in 1976.

SHELBY LEWIS JORDAN OT 6-7, 260 Washington (Missouri) 2nd Yr. (FA, 74)

Born 1-23-52 at St. Louis, Mo. . . . small college all-American and honorable mention AP Little all-America in 1972 . . . four year varsity performer, three as defensive tackle and senior year as all-conference linebacker . . . Houston's 7th round choice in 1973 . . . cab squad, injured reserved and waived during '73 . . . signed as free

agent with Patriots 4-2-74 . . . showed great promise during '74 training camp before injury sidelined him for entire season . . . started all 14 regular season games at right tackle in '75, replacing injured Tom Neville . . . did not play during the 1976 season.

PRO STATS: recovered two fumbles for 12 yards in 1975. Games played — 1975-14, 1976-0.

GEORGE STEPHEN (STEVE) KING 6-4, 228 Tulsa 5th Yr. (FA, 73)

Born 6-10-51 at Quinton, Okla. . . . played three seasons at Tulsa as linebacker and defensive end . . . as a junior he made 20 tackles against Louisville and was named Missouri Valley lineman of the week . . . honored as league's top tackling lineman in 1972 . . . signed as free agent in 1973 and played in seven games, mostly as a special teams performer . . . earned starting spot as outside linebacker in '74 as team went to four linebacker alignment . . . had $3\frac{1}{2}$ sacks to his credit during standout season . . . started first four games of '75 right outside LB spot, switched to left side and started four other games after George Webster suffered season-ending knee injury . . . in 1976 he started the first seven games of the season at outside spot before injury sidelined him for three games. He returned to play in the last four games.

PRO STATS: Intercepted one pass for 9 yards in 1974. Games played — 1973-7, 1974-14, 1975-14, 1976-11.

WILLIAM EDWARD (LENK) LENKAITIS C 6-4, 252 Penn State 10th Yr. (W-S.D., 71)

Born 6-30-46 at Cleveland, Ohio . . . "The Doctor" received his dental degree during the 1973-74 off-season . . . Science major (Dean's List and National Honor Society) at Penn State where he played center for three seasons under Rip Engle and Joe Paterno . . . captained the Lions in 1967 . . . all-East and honorable mention all-America in senior year . . . played in Gator, Hula, All-American and College All-Star games . . . second round draft choice of San Diego in 1968 . joined Chargers mid-way through '68 season and made kickoff tackle on his first pro play . . . became starting guard in 1970 . . . Patriots picked him up on waivers prior to start of 1971 season during which he was fulltime guard, part time center and solid special teams performer . . . waived on final pre-season cut in '73 but recalled after second game when center Jon Morris injured his knee .. played remaining 12 games at center despite fact he had hardly played the position since 1967 . . . started every game at center during '74 season . . . his experience big factor in continued development of offensive line . . . for his steady work, he was named winner of the Unsung Hero award by 1776 Club . . . only practicing dentist among active NFL players . . . knee injury caused him to miss final three games of '75, after starting 37 consecutive games at center since 1973 . . . in 1976 he came back strong and started every game in what many observers feel was his best season ever ... experience and ability made it possible for him to "quarterback" the offensive line to the team's best rushing accomplishments in history . . . voted the Dodge-NFL Man of the Year among the Patriots . . . budding dental practice in Foxboro area is bringing him wide off-field recognition — and position as team's official dentist . . . teamed with Randy Vataha to open racquetball facility in local suburb.

PRO STATS: Recovered one fumble in 1970; fumbled once and recovered two fumbles in 1975. Games played — 1968-6, 1969-14, 1970-9, 1971-14, 1972-14, 1973-12, 1974-14, 1975-11, 1976-14.

MELVIN T. (MEL) LUNSFORD DE 6-3, 260 Central St. (Ohio) 5th Yr. (T-Wash., 73)

Born 6-13-50 at Cincinnati, Ohio . . . standout three year performer at Central State,, Ohio where he played in 35 straight games . . . NAIA all-America choice in 1970 and '71 . . . three time District 22 all-star . . . played in Blue-Gray and Black all-star bowl games . . . Oakland's third choice in the 1972 draft . . . stops at Atlanta and Washington before arriving at Patriots in trade for draft choice during 1973 pre-season . . . was on 47-man roster for entire season, played in four games . . . another player whose input increased greatly with

switch to three man front . . . missed one game in 1974, but started all others at end spot . . . turned in five sacks and had a fumble recovery . . . started first four games of '75, then retired from football for personal reasons . . . returned to the NFL wars in 1976 and had a great season with 40 tackles and 12 pressures to show for his 678 plays as defense allowed fewer points than any team in the AFC-East.

PRO STATS: Recovered one fumble in 1974, recovered two fumbles in 1976. Games played: 1974-13, 1975-4, 1976-14.

PRENTICE MC CRAY, JR. S 6-1, 190 Arizona State 4th Yr. (FA, 74)

Born 3-1-51 at Stockton, Calif. . . . two-year starter at cornerback for Arizona State and also served as punt return specialist . . . four interceptions over career, returned two for touchdowns to equal college record . . Detroit's 8th round choice in 1973 draft . . . Lions' cut him late in pre-season . . . signed on with Patriots as a free agent on 4-3-74 . . . strong training camp showing earned him starting safety job which he held for entire season . . . had three interceptions for 61 yards and one fumble recovery during '74 . . . made all-rookie teams chosen by Football Digest and Pro Football Weekly . . . has missed only one defensive play in three full seasons (42 straight games) . . . recorded 89 tackles and one QB sack in 1975. . . . another banner year in 1976 as he took part in 932 plays and led secondary with 67 tackles while contributing 23 assists . . . set two club records by returning two interceptions for touchdowns and 118 return yards against Jets on 11-21 . . . was first Patriot in history to return two interceptions for ID's, 11th in NFL history . . . 182 yards in interception returns was best in AFC, 36.4 average was best in NFL.

INTERCEPTIONS									
1974	Patriots	14	3	61	20.3	33	0		
1975	Patriots	14	0	0	0.0	0	0		
1976	Patriots	14	5	182	36.4	63t	2		
Totals	3 Years	42	8	243	30.4	63t	2		

OTHER STATS: Recovered one fumble in 1974; recovered two fumbles in 1976.

ANTHONY EUGENE (TONY) MC GEE DE 6-4, 250 Bishop (Texas) 7th Yr. (T-Chi., 74)

Born 1-18-49 at Battle Creek, Mich. . . . two year performer at Wyoming before switching to Bishop (Dallas) to finish collegiate career . . . Chicago's third round draft choice in 1971 . . . played in 42 consecutive games for Bears over three seasons as regular defensive lineman (tackle and end) . . . figured in 16 sacks and seven fumbles while at Chicago . . . traded to the Patriots just prior to opening of the 1974 season . . . played in all 14 games (started against Cleveland and turned in $4\frac{1}{2}$ sacks . . . ankle injury limited playing time early in '75 season . . moved into starting lineup for last 10 games . . led club with $6\frac{1}{2}$ QB sacks . . . has played in 83 of 84 regular season games as a pro . . . in 1976 he paced the team in sacks for the second straight year as he turned in $12\frac{1}{2}$. . . during his 457 plays he also had 29 tackles and 17 pressures . . . his big sack tally was major factor in Patriots being third in this department in entire NFL.

PRO STATS: Recovered three fumbles in 1971; recovered four fumbles in 1973. Games played — 1971-14, 1972-14, 1973-14, 1974-14, 1975-13, 1976-14.

ROBERT CHARLES (BOB) MC KAY OT 6-5, 265 Texas 8th Yr. (T-Clev., 76)

Born 12-27-47 at Seminole, Texas . . . three-year starter for Texas' famed Longhorn championship teams . . . earned all-America honors in 1969 . . . Cleveland's first round draft choice in 1970, 21st player selected in the '70 draft . . . played tackle for first four pro years, also saw duty as a guard in 1974 and '75 . . . acquired by trade from Cleveland for CB Ron Bolton on 4-8-76 . . . in 1976 he stepped in to Patriots picture by starting every game at right tackle . . . with Tommy Neville sharing the responsibilities, club had benefit

of talents of two experienced linemen on way to numerous offensive records.

PRO STATS: Recovered one fumble, 1973. Games Played — 1970-8, 1971-14, 1972-10, 1973-14, 1974-14, 1975-5, 1976-14.

ARTHUR CLARK (ART) MOORE 6-5, 260 Tulsa 3rd Yr. (W.-S.-F., 73)

Born 4-4-51 at Daingerfield, Texas . . . three year performer at Tulsa who earned all-Missouri Valley honors in 1972 . . . once made 23 tackles in a game against Montana . . . in senior year he had 32 tackles and 58 assists . . . sixth round draft choice of San Francisco in 1973 . . . 49ers worked him at defensive tackle but also took a look at him on the offensive line . . . Patriots picked him up via waivers in the final cut of 1973 . . . played in all but one regular season game as a rookie . . . led team with two blocked field goals, also had four sacks to his credit . . . shared nose tackle spot with Ray Hamilton during 1974 until sidelined by injury . . . was having a standout year until knee injury forced him to the sidelines for last three games . . . played in first four games of 1974 before being forced to the sidelines for the remainder of the year with a gastric condition. PRO STATS: Recovered one fumble, blocked two field goals in 1973. Blocked one field goal and one PAT in 1974. Games played—1973-13, 1974-11, 1975-0, 1976-0.

STEVEN (STEVE) NELSON ILB 6-2, 228 N. Dakota State 4th Yr. (D-2b, 74)

Born 4-26-51 at Farmington, Minn. . . . aggressive, hard-hitting player . . . known for making the big play in crucial situations . . . played under former NDSU coach Ron Erhardt, Patriots' offensive backfield coach . . . MVP of squad as both junior and senior . . . team captain in 1973 . . . played defensive end as a sophomore, strongside linebacker for last two years . . . earned all-North Central Con-ference honors at both DE and LB . . . three-sport standout at Anoka (Minn.) High, earning all-state honors in football under tutelage of his father, Stan, a highly-successful coach for more than 20 years . . . played freshman season at Augsburg College (Minn.) before joining Bisons as a sophomore . . . in rookie year with Patriots he had starting inside linebacker spot in 1974 opener but injury forced him to miss next three games . . . won back starting job for last 10 games of the year . . . had one fumble recovery and one sack . . . outstanding sophomore season in 1975 climaxed by team MVP awards from 1776 Club, Foxboro Jaycees and NEA Third Down Trophy . . started every game and led team with 142 tackles . . . also picked off two interceptions and had two QB sacks . . . set club record with 18 individual tackles vs. Jets . . . another banner year in 1976 as he turned in 63 tackles . . . suffered dislocated knee cap in second Baltimore game and missed remainder of regular season but returned in time to take part in the playoff game against Raiders. PRO STATS: recovered one fumble in 1974; intercepted two passes for eight yards in 1975, recovered three fumbles in 1976. Games played: 1974-11, 1975-14, 1976-10.

THOMAS OLIVER (TOM) NEVILLE, JR. OT 6-4, 255 Mississippi State 12th Yr. (D-7, 65)

Born 8-12-43 at Montgomery, Alabama . . . three year performer at Miss. State . . . two-time all-SEC choice and second team all-America selection . . . standout in Liberty Bowl and Blue-Gray game . . . was drafted 9th by Pittsburgh, but accepted offer frcm Patriots who selected him seventh in the 1965 draft . . . quiet but effective performer who broke into starting lineup as rookie in 1965 and was AFL all-star as a sophomore . . . his home town of Montgomery honored him with a "Tommy Neville Appreciation Day" on April 19, 1971 . . . has played 146 games for Patriots, only two players have played more . . . broken leg in 1975 training camp placed him on injured reserve list for entire season . . . teammates selected him honorary captain for '75 following training camp injury . . . made strong comeback in 1976 and took part in all 14 games sharing the RT spot with Bob McKay . . . won the Jim Hunt Memorial Award as the team's outstanding lineman.

PRO STATS: Recovered one fumble in 1967, 1970, 1971, and 1973. Games played—1965-14, 1966-14, 1967-14, 1968-14, 1969-14, 1970-13, 1971-14, 1972-13, 1973-8, 1974-14, 1975-0, 1976-14.

WILLIS THOMAS (TOM) OWEN 6-1, 200 Wichita State 4th Yr. (T-S.F., 76)

Born 9-1-52 at Shreveport, Louisiana . . . schoolbay rival of QB Steve Grogan (Ottawa, Kansas) while at Turner High, Kansas City . . . Three-year starter at Wichita State, becoming the QB following tragic air crash that virtually wiped out school's football team . . . once threw two TD passes in the final two minutes to win 14-12 over Arkansas . . 13th round draft choice of San Francisco in 1974 . . . started seven games as a rookie . . . emerged as 49ers' top QB in second half of season, leading the club to four victories in last five games . . named on Pro Football Weekly 1974 all-rookie team . . played four games in 1975 as 49ers' top reserve QB . . . came to New England along with three draft choices in the Jim Plunkett trade 4-5-76 . . . known as more traditional drop-back passer rather than scrambler . . strong, accurate thrower . . active for the entire 1976 season as Grogan's backup but got into just two games . . . threw five passes during the campaign.

Year Club	G	Att.	Comp	. Yds.	Pc†.	TD	Int.	LG	LAP
1974 San Francisco	10	184	88	1327	47.8	10	15	68t	25-202
1975 San Francisco	4	51	24	318	47.1	- 1	2	24	6-57
1976 Patriots	2	5	1	7	20.0	0	0	7	0-0
Totals 3 years	16	240	113	1652	47.0	12	17	681	31-259

PASSING

OTHER STATS: Rushed 16 times for 36 yards and 1 TD, fumbled four times and recovered one fumble in 1974; rushed once for one yard, fumbled once and recovered one fumble in 1975.

CHARLES MICHAEL (MIKE) PATRICK 6-0, 195 Mississippi State Park (FA, 75)

Born 9-6-52 at Austin, Texas . . . native of Biloxi, Mississippi . . . standout punter at Mississippi State where he set school record for longest punt and highest career punting average (three varsity seasons) . . . 1974 Playboy Magazine pre-season all-America selection . . . played in the Sun Bowl at conclusion of 1974 season . . . signed as free agent by Patriots on February 20, 1975 . . had fine rookie season as club's regular punter . . finished 10th among AFC punters (rated on average) . . booted 62-yarder in season's opener vs. Houston, longest punt by a Patriot since 1968 . . ranks as third all-time Patriot punters after only two seasons . . . strong leg with cbility to put the ball out of bounds inside the 20 . . . in 1976 his /0.1 average ranked him within the top one-third in the NFL . . only five punters in the NFL had less return yards . . . had a dozen inside the 20, another dozen touchbacks, and just 37 returned out of 67.

			PUNIIN	IG			
Year	Club	G	No.	Yds.	Avg.	Lg.	Blk.
1975	Patriots	14	83	3223	38.8	62	0
1976	Patriots	14	67	2688	40.1	52	0
Totals	2 Years	28	150	5911	39.4	62	0

JESS WILLARD PHILLIPS, JR. FB 6-1, 210 Michigan State 10th Yr. (W-Oak., 76)

Born 2-28-47 at Beaumont, Tex. . . . one of the finest athletes ever produced in Beaumont which is a mecca of standout high school athletes . . . all-Big Ten defensive back on Spartans super teams of mid-60's . . fourth round draft choice of Cincinnati in 1968 . . . played rookie season as defensive back and switched to running back next year . . . traded to New Orleans for two draft choices 1973 and became Saints leading rusher in first season, second best the following year . . . traded to Oakland on 7-10-75 and become Raiders fourth most productive rusher . . . broke off 66-yarder for Oakland's longest rush of the 1975 campaign . . acquired by Patriots via waivers from Oakland on 9-13-76 . . . played in 13 games during 1976 as well as playoff game against Raiders in which he contributed one TD in 24-21 loss . . rushed for 164 yards . . . led club in kickoff returns with 397 yards for 28.4 average which was third best in entire NFL . . . had a 71-yarder, only six had longer

. . has rushed for 3541 yards during his nine seasons to rank No. 11 among AFC active ball carriers.

RUSHING

Year	Club	G	No.	Yds.	Avg.	Lg.	TD
1968	Cincinnati	14	1	7	7.0	7	0
1969	Cincinnati	14	118	578	4.9	83	3
1970	Cincinnati	14	163	648	4.0	76	4
1971	Cincinnati	14	94	420	4.5	31	0
1972	Cincinnati	13	48	207	4.3	20	1
1973	New Orleans	14	198	663	3.3	20	0
1974	New Orleans	14	174	556	3.2	14	2
1975	Oakland	14	63	298	4.7	66	1
1976	Patriots	13	24	164	6.8	46	1
Totals	9 Years	124	883	3541	4.0	83	12
			RECEIVII	NG			
Year	Club	G	No.	Yds.	Avg.	Lg.	TD
1968	Cincinnati	14	0	0	0.0	0	0
1969	Cincinnati	14	13	128	9.8	31	0
1970	Cincinnati	14	31	124	4.0	17	1
1971	Cincinnati	14	22	125	5.7	19	- 1
1972	Cincinnati	13	10	50	5.0	15	0
1973	New Orleans	14	22	169	7.7	34	0
1974	New Orleans	14	11	55	5.0	17	0
1975	Oakland	14	4	25	6.3	22	0
1976	Patriots	13	1	18	18.0	18	0

114 OTHER STATS: Intercepted three passes in 1968; fumbled once in 1976.

694

6.1

124

9 Years

Totals

JAMES CHRISTOPHER (JIM) ROMANISZYN **ILB** 6-1, 230 Edinboro State (Pa.) 4th Yr. (FA, 76)

Born 9-17-51, at Titusville, PA . . . outstanding football and basketball player at Edinboro State . . . offensive player throughout college as runningback, tight end, flanker and even quarterback . . . first runningback in college's history to gain 1,000 yards both rushing and receiving . . . drafted on 13th round by Cleveland in 1973 . . . converted to linebacker upon entering the pros, played in 28 regular season games for the Browns over two seasons . . . good special teams player . . . waived just before regular season opener in 1975 . . . signed as free agent with Patriots on 12-22-75 . . . in his first season with club he played in 11 games, had two starting assignments . . . missed last three games with shoulder injury.

PRO STATS: Returned two kickoffs for 21 yards and recovered one fumble in 1973; returned five kickoffs for 48 yards and fumbled once in 1974; recovered one fumble in 1976. Games played: 1973-14, 1974-14, 1975-0, 1976-11.

JOHN MAURICE (DEAC) SANDERS CB 6-1, 175 South Dakota 3rd Yr. (FA, 74)

Born 1-11-50 at Chicago, III. . . . three-year collegiate veteran who played corner, safety and wide receiver in addition to serving as punt return specialist . . . all-Conference honors two years, honorable Little all-America as senior . . . was a world history teacher in Kansas City when Patriots signed him as free agent on 4-3-74 . . . back-up safety at outset of 1974 season but became starting cornerback after four games . . . switched to free safety and started all 14 games in '75 . . . great sense of timing and nose for the ball . . . led club in fumble recovering (4), blacked extra points (2) and blocked punts (1) . . . third leading tackler with 94 . . . achilles injury in second game of 1976 season forced him to the sidelines for the balance of the campaign.

INTERCEPTIONS								
Year	Club	G	No.	Yds.	Avg.	LG	TD	
1974	Patriots	14	5	57	11.4	23t	1	
1975	Patriots	14	1	18	18.0	18	0	
1976	Patriots	2	0	0	0.0	0	0	
Totals	3 years	30	6	75	12.5	23t	1	

PRO STATS: recovered one fumble in 1974; recovered four fumbles, blocked two extra points and blocked one punt in 1975.

STEVEN DONALD (STEVE) SCHNARR 6-2, 220 Otterbein (Ohio)

2nd Yr. (FA, 76)

Born 7-30-52 at Philadelphia . . . three year veteran at Otterbein (Ohio) where he had great senior year . . . set team records for most carries in season (161), most yards in a game (222) as he racked up 756 yards and 10 touchdowns . . . top offensive player in Ohio AC . . . signed as free agent with Buffalo and stuck with Bills as team's outstanding special teams performer . . . sidelined throughout 1976 season.

PRO STATS: Returned 4 kickoffs 80 yards in 1975. Games played — 1975-12, 1976-0.

RODERICK (ROD) SHOATE 6-1, 215 Oklahoma

OLB 2nd Yr. (D-2, 75)

FB

Born 4-26-53 at Spiro, Oklahoma . . . played fullback and linebacker for Spiro High . . . was standout linebacker in all-state game in 1971 three year regular at Oklahoma . . . Barry Switzer, who replaced Chuck Fairbanks as head coach, says, "He is the best linebacker to ever pull on a uniform at Oklahoma" . . . great speed and movement to the ball . . . physique is along the lines of a lineman upstairs and a running back from the hips down . . . referred to as the Spiro Superman . . . three-time Big 8 choice, three-time all-America . . . consensus all-America in 1974 (AP, UPI, Walter Camp, Kodak, Football Writers, Football News, etc.) . . . 41st played selected in 1975 draft . . . played in North-South and Senior Bowl all-star games . . . appeared in first four 1975 regular season games as captain of special teams . . . suffered broken leg at Cincinnati and was placed on injured reserve list for remainder of season . . . was having great comeback in 1976 until he suffered a knee injury in final pre-season game and had to sit out the season.

PRO STATS: Games played - 1975-4, 1976-0.

JOHN MICHAEL SMITH 6-0, 190 Southampton (Eng).

4th Yr. (FA, 74)

Born 12-30-48 at Leafield, England . . . visited this country as soccer instructor at summer camp and was asked to try kicking football . . . earned free agent tryout with Patriots in 1973 and was traded to Pittsburgh mid-way through training camp . . . waived by Steelers, returned to this area to gain experience kicking for NE Colonials . . . led Atlantic Coast League scoring, his 36 straight conversions and 19 of 21 field goals including a 48-yarder . . . powerful left-footed kicker re-signed with Patriots as free agent on 4-7-74 and won kicking job during training camp . . . great 1974 season in which he accounted for 90 points to rank runnerup to Roy Gereia for AFC scoring title, fourth highest in the NFL . . . outkicked every opponent and had 11 no-returns . . . earned all-rookie honors with Pro Football Weekly and Football Digest . . . Foxboro Jaycees' Rookie of the Year . . . led club in scoring (60 points) in 1975 for second straight year . . . only regular NFL kicker who did not miss an extra point in '75 . ranks as second best Patriots kicker in every category behind Gino Cappelletti . . . fifth best scorer with 237 points . . . 87 points in 1976 had him as team leader for third straight year . . . third in scoring among AFC kickers, 7th in the NFL . . . had a 49-yarder, longest by a Patriot since 1971.

-	•				
		KICKING	;		
Year	Club	G	PATs	FGM-FGA	PTS.
1974	Patriots	14	42-43	16-22	90
1975	Patriots	14	33-33	9-17	60
1976	Patriots	14	42-46	15-25	87
Totals	3 vears	42	117-122	40-64	237

DARRYL STINGLEY

WR

6-0, 193

Purdue

5th Yr. (D-1c, 73)

Born 9-18-51 at Chicago, Ill. . . . high school honor student and two sport star who was named Chicago schoolboy athlete of the year in 18-88 . . . all-star, all-America, National Football Hall of Fame and Knute Rockne Award in senior year of high school . . . burning speed made him sensational receiver for three seasons at Purdue . . . ranks with school's all-time receiver with 69 catches for 1256 yards . . .

top season was as junior when he caught 36 for 734 yards . . . rushed 112 times during final two seasons for 474 yards . . . also handled punt and kickoff returns . . had 2083 yards to his credit as a Boilermaker . . . all-Big Ten choice, played in North-South, Coaches All-America, Chicago All-Star and Senior Bowl games . . . Patriots third choice (acquired from Chicago in Carl Garrett trade) in first round of 1973 draft . . . played all 14 games as rookie, started 10 of them . . . Patriots' third best receiver with 23 catches for 339 yards . . . 1973 AFC All-Rookie team by PFW . . . was showing great progress until broken arm in fifth game sidelined him for the remainder of the 1974 season . . . started all 14 games in 1975 . . . versatile performer, emerged as club's top punt returner with 15 returns for 113 yards . . . in 1976 he topped club's wide receivers with 17 catches... his 21.8 average ranks as third best in AFC among regular WR's... had 58-yarder for TD, longest reception of his career . . . ran eight reverses with 5.6 yard average.

			SECEIAL	NG			
Year	Club	C	No.	Yds.	Avg.	Lg.	TD
1973	Patriots	14	23	339	14.7	25	2
1974	Patriots	5	10	139	13.9	20t	1
1975	Patriots	14	21	378	18.0	45	2
1976	Patriots	13	17	370	21.8	58t	4
Totals	4 years	46	71	1226	17.3	58t	9

OTHER STATS: Returned six kickoffs for 143 yards, returned three punts for 21 yards, fumbled once, rushed six times for 64 yards in 1973; rushed five times for 63 yards and one TD in 1974; returned 15 punts for 113 yards, two fair catches, two kickoff returns for 44 yards, two fumbles and one fumble recovery in 1975; one fumble, eight rushes for 45 yards in 1976.

FREDERICK NEIL (FRED) STURT G 3rd Yr. (FA, 76) 6-4, 255 **Bowling Green**

Born 1-6-51, at Toledo, Ohio . . . played defensive line as a sophomore, switched to offense and saw action as both a guard and tackle in final two years at Bowling Green . . . two-year starter, gained all-conference honors and all-America honorable mention as a senior . . . 3rd round draft choice of St. Louis in 1973 . . . spent rookie season on Cardinals' injured reserve list . . . traded to Washington for a player and two draft choices in 1974, played seven regular season games for Redskins . . . waived late in 1975 pre-season by Washington . . . signed as free agent with Patriots January 3, 1976. . . . took part in all 14 games in 1976 with some outstanding work on special teams in addition to backing up on the offensive line.

PRO STATS: Games Played — 1974-7, 1975-0, 1976-14.

DAVID JOE (DAVE) TIPTON Western Illinois 6-2, 252

3rd Yr. (FA, 76)

C

Born 12-10-53 at Superior, Wis. . . . played four varsity seasons at Western Illinois as a defensive tackle . . . also capable of long snaps from center . . . originally signed as free agent with Patriots in 1975 but waived on final pre-season cut . . . later signed back with Patriots and played in four regular season games before being released . . . signed with San Diego as free agent and played two games . . . released by Chargers during 1976 pre-season and joined Patriots on 10-6-76 . . . played in eight games. PRO STATS: Recovered one fumble in 1976. Games played: 1975-6,

RANDEL EDWARD (RANDY) VATAHA WR 7th Yr. (FA, 71) 170 Stanford 5-10,

Born 12-4-48 at Santa Maria, Calif . . . schoolboy running back who entered Golden West Jr. College (Calif) when not sought by college recruiters . . . switched to Stanford where sensational career produced 83 receptions for 1535 yards and 11 touchdowns . . . capped things off by helping out in big upset win over Ohio State in 1971 Rose Bowl . . . made all-Coast and Pac 8 star teams, played in All-American Bowl game . . . holds Stanford record with 97-yard TD catch . . . LA's 17th round draft choice in 1971 . . cut by Rams with three games remaining in pre-season, picked up by Patriots with nine days left

before seasonal opener . . . sensational rookie year earned him a spot on the UPI's AFC all-rookie team, a Gipper Award for receiving and the Johnny Unitas Award . . . tied the club record with 51 catches in 1971, set new marks with 88-yard TD catch and 872 yards as he played in all 14 games . . . thigh bruise forced him to miss two games during 1974 season, first misses since junior high school days . . . led club in receiving in 1975 . . . cheek bone injury forced him to miss first two regular season games of 1976 . . . now ranks seventh on all-time scoring list and fifth on listing of receivers with 178 which makes him No. 1 among active players.

			RECEIV	ING			
Year	Club	G	No.	Yds.	Avg.	Lg.	TD
1971	Patriots	14	51	872	17.1	88t	9
1972	Patriots	14	25	369	14.8	44	2
1973	Patriots	14	20	341	17.1	48	2
1974	Patriots	12	25	561	22.4	59t	3
1975	Patriots	14	46	720	15.7	47	6
1976	Patriots	12	- 11	192	17.5	44	_1
Totals	6 years	80	178	3055	17.2	88t	23

OTHER STATS: Rushed twice for minus 15 yards and recovered one fumble for 46 yards and a TD in 1973; rushed three times for 21 yards, fumbled once and recovered one fumble in 1974; rushed once for four yards in 1975.

GEORGE D. WEBSTER 6-4, 235 Michigan State 11th Yr. (T-Pitt., 74)

Born 11-25-45 at Anderson, South Carolina . . . two-time all-America choice at Michigan State . . . college's greatest player in history . . . twice team MVP . . . Houston's first round draft choice in 1967, fifth player selected . . AFL Rookie of the Year in '67 . . all-Pro in '67, '68 and '69 . . . outstanding defensive player in 1969 all-star game . . . named on AFL all-time team . . . traded to Pittsburgh mid-way through 1972 season . . . acquired by Patriots during 1974 pre-season training camp . . experience enabled him to anchor four linebacker alignment . . . had 4½ sacks, recovered one fumble during great season in which he played every game and started last 12 . . . named Unsung Hero by Jaycees in 1974 . . . started 10 games in '75 before knee injury forced him to sidelines for last four games . . . during 1976 he played in all but one game as he made very strong comeback . . . has played in 114 games over his 10 year career.

PRO STATS: Intercepted one pass for 23 yards in 1967, intercepted one pass for nine yards in 1968, intercepted two passes for 35 yards and recovered one fumble in 1969; recovered two fumbles in 1972; returned one kickoff nine yards in 1973; recovered one fumble in 1974; one interception in 1975; one fumble recovery in 1976. Games played: 1967-14, 1968-14, 1969-14, 1970-7, 1971-10, 1972-6, 1973-12, 1974-14, 1975-10, 1976-13.

STEVEN GREGORY (STEVE) ZABEL OLB 6-4, 228 Oklahoma 8th Yr. (T-Phil., 75)

Born 3-20-48 at Minneapolis, Minnesota . . . attended University of Oklahoma where he played tight end and linebacker for Chuck Fairbanks . . . earned all-America and all-Big 8 honors . . . team captain . . . played in East-West, Hula Bowl and College All-Star game . . . drafted by Philadelphia in first round of 1970 NFL draft . . . played tight end, middle linebacker and outside linebacker for Eagles during five-year tenure . . . defensive captain last two years . . . acquired by Patriots in trade on July 15, 1975 . . . started nine games at right outside linebacker in '75 . . . credited with 72 tackles, three QB sacks and a fumble recovery . . . 1976 was one of his best ever as he turned in 88 tackles to lead all the linebackers . . . started all 14 games and earned Foxboro JC award as Defensive MVP.

PRO STATS: Caught eight passes for 119 yards and one TD in 1970; caught two passes for four yards, one interception for four yards, carried once in minus five yards, recovered two fumbles and returned one kickoff for no yards in 1971; two interceptions for 13 yards in 1973; two interceptions for 12 yards, recovered two fumbles in 1974; recovered one fumble in 975; recovered three fumbles in 1976. Games played: 1970-14, 1971-14, 1972-7, 1973-11, 1974-14, 1975-13, 1976-14.

BUILDING THE PATRIOTS

Year	Draft	Trades	WAIVERS/FA
1965	Neville (7)		
1971	J. Adams (2)		S. Adams (W-Dal) Lenkaitis (W-SD) Vataha (FA)
		FAIRBANKS ERA	
1973	Cunningham (1b) Hamilton (14) Hannah (1a) Stingley (1c)	Lunsford (Wash)	Gray (W-Mia) King (FA) Moore (W-SF)
1974	Corbett (2a) Hunt (15) Johnson (5a) Nelson (2b)	Hanneman (Pitt) McGee (Chi) Webster (Pitt)	McCray (FA) Sanders (FA) Smith (FA)
1975	Burks (4) Cusick (3) Francis (1) Grogan (5) Shoate (2)	Howard (SD) Zabel (Phil)	Calhoun (FA) Conn (FA) Jordan (FA) Patrick (FA)
1976	Beaudoin (9) Boyd (6) Brock (1b) Forte (2) Fox (1c) Haynes (1a) Thomas (11)	Briscoe (Det) McKay (Clev) Owen (SF)	Barnes (W-Tam) Bishop (FA) Chandler (FA) Germany (W-Hous) Phillips (W-Oak) Romanilzyn (FA) Sturt (FA) Tipton (FA)
1977	Alexander (10b) Benson (8) Brown (3) Clayborn (1a) Costict (11) Hasselbeck (2b) Ivory (2a) Morgan (1b) Preston (12) Rasmussen (10a) Skinner (4) Smith, K. (7) Vogele (9)		Bateman (FA) Cunniff (FA) Hieber (FA) Hillier (FA) Jackson (FA) Jerome (FA) LaFargue (FA) Labe (FA) Lobdell (FA) Martin (FA) McCartney (FA) McClinton (FA) Sergienko (FA) Seymour (FA) Thompson (FA) Wasick (FA) Westbrook (FA) White (FA)

BEST DAYS OF '76

RUSHING: Don Calhoun, 177 yards on 25 attempts vs. Denver

on November 28.

PASSING: Steve Grogan, 257 yards on 13 of 32 vs. Pittsburgh

on September 26.

RECEIVING: Russ Francis, 139 yards on six receptions vs.

Pittsburgh on September 26.

SCORING: Two touchdowns by many players.

1977 VETERAN ROSTER

				NF	L	
Name	Pos.	Hgt.	Wgt.	Exp	o. Birthdate	College
ADAMS, Julius	DE	6-4	260	7	4-16-48	Texas Southern
ADAMS, Sam	G	6-3	255	6	9-20-48	Prairie View
BARNES, Pete	OLB	6-1	240	11	8-31-45	Southern Univ.
BEAUDOIN, Doug	S	6-1	195	2	5-15-54	Minnesota
BISHOP, Richard	NT	6-1	260	2	3-23-50	Louisville
BOYD, Greg	DE	6-6	270	1	9-15-52	San Diego St.
BRISCOE, Marlin	WR	5-11	176	10	9-10-45	NebraOmaha
BROCK, Pete	G/T	6-5	260	2	7-14-54	Colorado
BURKS, Steve	WR	6-5	210	3	8-6-53	Arkansas St.
CALHOUN, Don	FB	6-0	215	4	4-29-52	Kansas State
CHANDLER, AI	TE	6-3	228	4	1-18-50	Oklahoma
CONN, Dick	S	6-0	185	4	1-9-51	Georgia
CORBETT, Steve	G	6-4	255	2	8-11-51	Boston College
CUNNINGHAM, Sam	FB	6-3	230	5	8-15-50	Southern Cal.
CUSICK, Pete	NT/G	6-1	255		10-27-52	Ohio State
FORTE, Ike	НВ	6-0	202	2	3-8-54	Arkansas
FOX, Tim	S	5-11	190	2	11-1-53	Ohio State
FRANCIS, Russ	TE	6-6	240	3	4-3-53	Oregon
GERMANY, Willie	СВ	6-0	198	5	5-9-49	Morgan State
GRAY, Leon	OT	6-3	255	5	11-15-51	Jackson State
GROGAN, Steve	QB	6-4	205	3	7-24-53	Kansas State
HAMILTON, Raymond	NT	6-1	250	5	1-20-51	Oklahoma
HANNAH, John	G	6-2	265	5	4-4-51	Alabama
HANNEMAN, Craig	DE	6-4	245	5	7-1-49	Oregon State
HAYNES, Mike	CB	6-2	195	2	7-1-53	Arizona State
HOWARD, Bob	CB	6-2	177	11	12-24-44	San Diego St.
HUNT, Sam	ILB	6-1	250	4	8-6-51	S. F. Austin
JOHNSON, Andy	HB	6-0	202	4	10-18-52	Georgia
JORDAN, Shelby	OT	6-7	260	2	1-23-52	Washing. (MO)
KING, Steve	OLB	6-4	228	5	6-10-51	Tulsa
LENKAITIS, Bill	С	6-4	252	10	6-30-46	Penn State
LUNSFORD, Mel	DE	6-3	260	5	6-13-50	Central S. (OH)
MC CRAY, Prentice	S	6-1	190	4	3-1-51	Arizona State
MC GEE, Tony	DE	6-4	250	7	1-18-49	Bishop (TX)
MC KAY, Bob	OT	6-5	265	8	12-27-47	Texas
MOORE, Arthur	NT	6-5	260	4	4-4-51	Tulsa
NELSON, Steve	ILB	6-2	228	4	4-26-51	N. Dakota St.
NEVILLE, Tom	OT	6-4	255	12	8-12-43	Mississippi St.
OWEN, Tom	QB	6-1	200	4	9-1-52	Wichita State
PATRICK, Mike	P	6-0	195	3	9-6-52	Mississippi St.
PHILLIPS, Jess	FB	6-1	210	10	2-28-47	Michigan State
ROMANISZYN, Jim	ILB	6-1	230	4	9-17-51	Edinboro (PA)
SANDERS, John	CB	6-1	175	3	1-11-51	South Dakota
SCHNARR, Steve	FB	6-2	220	2	7-30-53	Otterbein
SHOATE, Rod	OLB	6-1	215	2	4-26-53	Oklahoma
SMITH, John	K	6-0	190	4	12-30-49	Southampton
STINGLEY, Darryl	WR	6-0	193	5	9-18-51	Purdue
STURT, Fred	G	6-4	255	3	1-6-51	Bowling Green
TIPTON, Dave	Ċ	6-2	252	3	12-10-53	W. Illinois
VATAHA, Randy	WR	5-10		7	12-4-48	Stanford
WEBSTER, George	OLB	6-4	235	11	11-25-45	Mirhigan St.
ZABEL, Steve	OLB	6-4	228	8	3-20-48	Oklahoma
•						

ROSTER NOTES: At press time for our 1977 Media Guide, the Patriots veteran and first year rosters list 84 players . . . offensive tackle Tommy Neville has No. 1 billing in length of service as he enters his 12th season, all with the Patriots . . . Tommy also has top spot in age, 34 last August 12 . . . youngest player on either roster is kicker Tim Mazzetti who did not turn 21 until February first of this year . . . rookie tight end Don Hasselbeck and offensive tackle Shelby Jordan top the height chart at 6.7 each, five players hold up the other end at 5.10 . . . Greg Boyd carries the most weight at 270 pounds and Randy Vataha is the lightweight at 170 . . . in addition to one punter and two kickers, there are 46 offensive players, 35 defensive and one (Pete Cusick) who is listed on both sides of the line.

1977 FIRST YEAR ROSTER

	NFL					
Name	Pos.	Hgt.	Wgt.	Ex	p. Birthdate	College
ALEXANDER, Giles	DE	6-6	250	R	10-4-54	Tulsa
BATEMAN, Bob	QB	6-5	195	- 1	2-15-54	Brown
BENSON, Brad	G	6-3	25/5	R	11-25-55	Penn State
BROWN, Sidney	CB	6-0	180	R	1-27-56	Oklahoma
CLAYBORN, Raymond	CB	6-1	181	R	1-22-55	Texas
COSTICT, Ray	ILB	6-0	214	R	3-19-55	Mississippi St.
CUNNIFF, Kevin	OLB	6-2	230	R	3-25-54	Boston College
HASSELBECK, Don	TE	6-7	245	R	4-1-55	Colorado
HIEBER, Lynn	QB	6-2	202	- 1	3-6-54	Indiana (Pa.)
HILLIER, Stan	NT	6-3	240	R	12-30-53	Northeastern
IVORY, Horace	HB	6-0	197	R	8-8-54	Oklahoma
JACKSON, Levi	HB	5-10	210	R	1-18-55	Michigan St.
JEROME, James	OLB	6-4	225	- 1	2-8-54	Syracuse
LA FARGUE, Rich	С	6-4	251	- 1	3-12-54	Arkansas
LAKE, Ricky	FB	6-1	225	- 1	2-16-50	Georgia
LOBDELL, Felix	HB	5-10	195	- 1	1-8-51	Western Illinois
MARTIN, Clifford	FB	6-3	215	R	2-18-54	Grambling
MAZZETTI, Tim	K	6-1	174	R	2-1-56	Pennsylvania
MC CARTNEY, Ed	TE	6-3	230	- 1	4-26-52	NE Oklahoma
MC CLINON, Rury	CB	6-2	200	1	9-21-52	Xavier
MORGAN, Stanley	WR	5-10	180	R	2-17-55	Tennessee
PRESTON, Dave	HB	5-11	198	R	F-29-55	Bowling Green
RASMUSSEN, John	OT	6-4	260	R	3-3-55	Wisconsin
SERGIENKO, George	С	6-2	255	- 1	7-9-51	American Int'l.
SEYMOUR, Mark	TE	6-3	220	- 1	10-10-54	Wyoming
SKINNER, Gerald	OT	6-4	260	R	9-12-54	Arkansas
SMITH, Ken	WR	6-1	190	R	11-1-53	Arkansas (PB)
THOMPSON, Ralph	WR	6-1	185	- 1	10-19-54	Vermont
VOGELE, Jerry	ILB	63	240	R	4-25-55	Michigan
WASICK, Dave	ILB	6-3	235	- 1	12-25-53	San Jose St.
WESTBROOK, Don	WR	5-10	188	- 1	11-1-52	Nabraska
WHITE, Paul	S	6-0	185	R	1-31-54	Towson

NOTE: R denotes player making first appearance in NFL camp, while players designated with 1 have attended an AFL camp in the past.

BIOGRAPHIES OF 1977 FIRST YEAR PLAYERS

GILES LEIGH ALEXANDER
6-6, 260 Tulsa (D-10b, 77)

Born 10-4-54 at Houston . . . outstanding all-State performer in high school . . great size and outside pass ruch . . . three year veteran who earned AP honorable mentions as senior . . . good footwork and knows how to use his hands . . . outstanding junior year in which he turned in 59 tackles . . . has led team's defense for two seasons.

ROBERT WILLIAM (BOB) BATEMAN QB 6-5, 194 Brown (FA, 77)

Born 2-15-54 at Darien, Conn. . . . two year starter at Vermont who switched to Brown after latter dropped football . . . at Vermont he was 452-214-2821-20 . . . at Brown he earned all-New England honors and honorable mention in all-American listings as he finished 13th in NCAA total offense with 1553 yards, second in division II passing . . Cincinnati's seventh round draft choice in 1976 . . . stuck with Bengals through most of pre-season training camp before going to Toronto for a testing.

BRAD WILLIAM BENSON G
6-3, 255 Penn State (D-8, 77)

Born 11-25-55 at Altoona, Pa. . . . standout high school football star and state wrestling champion . . . competed as heavyweight wrestler

at Penn State for two years . . . earned starting tackle spot with three games left in sophomore season and went on to play in 27 straight games as both tackle and guard . . . Joe Paterno's offensive captain as senior . . . AP honorable mention all-America as junior . . . numerous honors after senior season.

SIDNEY LOUIS BROWN 6-0, 180 C

CB

Oklahoma

(D-3, 77)

Born 1-27-56 at New Orleans . . . standout at St. Augustine High School and joined Sooners as a linebacker before being converted to defensive back . . . has size and speed to go with quick hands and feet . . . excellent on deep man-to-man coverage and deadly open field tackler . . . regarded as a big play type of player . . . third game injury prevented him from going much higher in the c'raft than the 82nd spot in which he was selected by Patriots . . . turned in five interceptions during his career and had 114 tackles with big 31 solos and 20 assists as junior . . . led team in tackles as junior, was No. 2 as sophomore.

RAYMOND DE WAYNE CLAYBORN 6-1, 181 Texas (Austin)

CB (D-1a, 77)

Born 1-2-55 at Fort Worth . . . 16th player selected in 1977 draft, Patriots first choice in opening round . . . ranked as one of the most versatile athletes in Longhorn history because of football and track accomplishments . . . two-time track MVP who has been electronically timed at 9.46 for the 100 . . . runs third leg on 440-relay team (46 seconds) and has done 21.7 in the 220 . . . running back as sophomore, picked up 209 yards on 74 carries, had 23 more on pass receptions, five touchdowns . . . also played a little in secondary . . . converted to fulltime defensive back for last two seasons and turned in six interceptions along with 23 pass blocks . . . also a return specialist who turned in more than 1000 yards in this department — 477 on punts and 582 on kickoffs . . . his 35 punt returns in 1976 ranks as school record . . . turned a kickoff 95 yards for a TD against BC in 1974 . . . had TD punt returns of 64, 65 and 85 yards . . . because of speed and ability to read defenses he has great range . . . outstanding acceleration and hitting ability.

RAY CHARLES COSTICT

ILB

6-0, 214 Mississippi State

(D-11, *77*)

Born 3-19-55 at Moss Point, La... 4.8 yard average fullback as freshman before being converted to linebacker with Bulldags... three year starter on strong side and turned in an incredible 462 rackles, many during his outstanding work on special teams... great senior year in which he had 175 hits (67 solos, 88 assists), 3 fumble recoveries and 10 sacks... this followed a junior year of 156 tackles and seven sacks... AP third team all-America, unnanimous all-SEC two years, SEC defersive player of the year in 76... big play guy who was Patriots 11th round choice.

KEVIN GERARD CUNNIFF

OLB

TE

6-2, 230 Boston College

(FA, 77)

Born 3-25-54 at Medford, Mass. . . . high school quarterback, tailback and defensive back . . . hard-hitting linebacker with Boston College where he played key role in Eagles defense.

DONALD WILLIAM (DON) HASSELBECK 6-7, 245 Colorado

(D-2b, 77)

Born 4-1-55 at Cincinnati . . . outstanding football/baske'ball star at LaSalle High . . . took over tight end spot for Buffs with two games remaining in freshman season when J. V. Cain (Cardinals) was injured and started every game from than on . . . during regular season play he caught 51 passes for 612 yards and three TDs, added 7-102-1 in bowl games . . . ranks fourth in all-time CU receptions, fifth in yardage . . . numerous all-America and academic honors throughout collegiate career . . . good speed and agility . . . can catch the ball in a crowd . . has exceptional strength and is rated as an outstanding blocker . . . Fine Arts major who is an accomplished metal sculptor and painter . . . 52nd player selected in 1977 draft, Patriots second choice in second round.

LYNN ALAN HIEBER

6-2, 202

Indiana (Pa)

(FA, 77)

QB

Born 3-6-54 at Allison Park, Pa. . . . AP and NAIA College Division all-America choice in addition to being ECAC Player of the Year in 1975 . . . ranked third among College Division passers as he hit on 157 of 300 for 2179 yards and 11 scores . . . led the nation in total offense averaging 250.3 yards per game . . . during his three year career he was 707-371-4941-30 . . . Cincinnati's 15th round choice in 1976 who lasted until late pre-season cut.

STANLEY ROBERT (STAN) HILLIER 6-3, 240 Northeastern

NT (FA, 77)

Born 12-30-53 at Holbrook, Mass. . . . three year veteran for the Huskies . . . regarded as the king pin to the Northeastern defense during his senior year . . . strength and speed make him an aggressive pass rusher.

HORACE ORLANDO IVORY 6-0, 197 Oklahoma

HB

(D-2a, 77)

Born 8-8-54 at Fort Worth . . . launched collegiate career at Javaro (Tx) Junior College . . . two outstanding seasons for Sooners . . . excellent outside runner, explosive inside . . . has many speeds, above average blocker, good hands . . has played both fullback and halfback . . . 655 yards rushing (6.4 avg) as a junior and 741 yards (6.7 avg) as senior . . . scored 16 touchdowns for OU . . . his 6.7 per carry average was best in the nation in 76 . . . big play guy . . named Chevrolet offensive player of the game for 102 yard performance vs. Nebraska during 20-17 win, 62 yards for

102 yard performance vs. Nebraska during 20-17 win, 62 yards for TD to break 10-10 with Iowa, 33-yarder beat Texas in '75, had 159 yard day against Missouri . . . Patriots first choice in second round of 1977 draft, 44th player taken.

LEVI JACKSON

HB

5-10, 210

Michigan State

(FA, 77)

Born 1-18-55 at Detroit . . . explosive, powerful runner who has excellent speed . . . solid blocker and very durable . . . was heading towards MSU all-time rushing record until switch in offense before senior year put emphasis on passing game and restricted him to just 80 carries . . . sensational junior year in which he had 1063 yards on 230 attempts . . . as a sophomore he clicked for a 6.2 per carry average on 153 attempts . . . four year tally came out to 2287 yards on 474 attempts . . . he ranks as the No. 2 rushing man on MSU's all-time listing just 367 yards away from the top spot . . . turned in a dozen touchdowns during his career . . . signed as free agent with Patriots on 5-10-77.

JAMES LLOYD (JIM) JEROME

OLB

6-4, 225 Syracuse

(FA, 77)

Born 2-8-54 at Watertown, N.Y.... three year starter with Syracuse who tried out with the Patriots in 1976... played defensive end for Orangemen ... good tackler and pass rusher ... was low hurdles champ in college.

RICHARD DAVID (RICH) LA FARGUE 6-4, 251 Georgia

/FΔ 77

Born 3-12-54 at Dewitt, Ark. . . . three year performer who started for two seasons . . . earned all-SWC honors . . . handled crucial post in veer offense . . . also long snapper . . . played in Senior and Cotton bowls . . . Philadelphia's 8th round choice in 1976 and lasted through most of pre-season camp . . . signed as free agent with Patriots 12-14-76.

RICHARD ALAN (RICKY) LAKE

FB

6-1, 225

Georgia

(FA, 77)

Born 2-16-50 at Dalton, Georgia . . . Southeast Conference sophomore of the year at Georgia where he had great three year career . . . free agent with Atlanta in 1973, spent past two seasons with Jacksonville of WFL . . . power runner who is top blocker and good pass receiver . . . with Patriots during 1976 pre-season camp and stuck until late cut . . . resigned with Patriots.

FELIX EDWARD LOBDELL

5-10, 195 Western Illinois

(FA, 77)

HB

Born 1-8-51 at Peoria, III. . . . versatile performer in college and had great senior year in which he rushed for 906 yards on 162 carries and had 10 touchdowns . . . excellent speed . . . signed as free agent with Washington on 1-30-75 but missed entire season with injury . . . was with Houston last year and signed with Patriots as free agent on 12-14-76.

CLIFFORD JEROME MARTIN 6-3, 215 Grambling

FB (FA, 77)

Born 2-18-54 at Stanford, Fla. . . . outstanding three year career . . . operates best out in the open . . . capable pass receiver and blocker . . . led team in rushing three years in a row . . . one of the most productive running backs in Grambling history . . . clicked for 2010 yards on 374 attempts for 5.3 average every time he rushed with the ball . . . contributed 19 touchdowns to Tigers cause . . . signed as free agent with Patriots on 5-5-77.

TIMOTHY ALAN (TIM) MAZZETTI 6-1, 174 Pennsylvania

(FA, 77)

K

Born 2-1-56 at Sao Paulo, Brazil . . . brought up kicking a soccer ball . . . as sophomore at Penn. he spent afternoons with soccer team (all-lvy fullback) and evening's practicing with football kicks . . . served both sports as a junior as he led soccer team with six goals and was 14-for-15 in PATs and seven field goals (pair of school record 42-yarders) for grid squard . . . as senior he was 7/7 in PATs, 7-for-12 in FGs with a new record of 54 yards . . . can boom the ball into the end zone with consistency . . . joined Patriots as a free agent on 5-5-77.

CLARENCE EDWARD (ED) MC CARTNEY 6-3, 230 NE Oklahoma

(FA, 76)

TE

Born 4-16-52 at Baird, Texas . . . caught 93 passes for 1385 yards and 12 touchdowns during two outstanding college seasons . . . earned many collegiate honors . . . Patriots 9th round choice in 1974 . . . with New York Giants in 1975 and stuck until the final preseason cut . . . resigned with Patriots in 1976 but did not play back for another shot with determination to make the club.

RUDOLPH (RUDY) MC CLINON, JR.

CB

6-2, 191

Xavier

(FA, 7

(D-1b, 77)

Born 9-21-52 at Cincinnati . . . good hitter who served as starter for three seasons . . . has speed and quick reactions, enough to block nine kicks during his junior year . . . Cincinnati's 12th round choice in 1974 . . . has been in CFL for past two seasons.

STANLEY DOUGLAS MORGAN 5-10. 180 Tennessee

WR

Born 2-17-55 at Easley, S. C. . . . the "Stanley Steamer" had a fantastic and versatile record while a Volunteer . . . in four seasons with varsity he moved from wide receiver to running back to wingback without much drop-off in productivity . . . accounted for 4713 yards during his career, 9.2 yard average for every time he touched the ball . . . as a freshman wide receiver he collected 511 yards for his best-ever in this department . . . the next two years as a running back he hit for 750 and 831 respectively . . . switched to wingback as a senior he responded with 715 combined yards on rushing and receiving . . . his 236 points makes him No 2 on the Vols all-time scoring list . . . also second in rushing with 2023 yards for a 5.6 average . . 10th in receiving with 48-1075-22.4-8 . . . second in return yards with 852 on punts and 763 on kickoffs . . . holds team record for single game output with 202 yards vs Hawaii in 1975 . . . great speed, acceleration and cutting ability make him difficult to cover . . . great hands . . makes the big play, makes things happen . . . on May 9th nearly 700 Easley friends and neighbors honored him at "Stanley Morgan Day" . . numerous honors earned after senior campaign . . Patriots second choice in first round of 1977 draft, 25th player selected.

R!CHARD DAVID (DAVE) PRESTON 5-11, 198 Bowling Green

HB (D-12, 77)

Born 5-29-55 at Dayton, Ohio . . . rushed for 1007 yards as high school senior . . . strong, fluid runner wha has great balance . . . three year starter at BG who had thirteen 100-yard games during career . . . during four seasons he rushed for 3423 yards and scored 246 points . . . sophomore season with 1414 yards and 114 points was his best . . . set 10 conference records . . . numerous football and academic honors (NCAA Post-Graduate scholarship winner in 1976) . . . Patriots 12th round choice in '77, he was 333rd of 335 players taken in the draft.

JOHN CHARLES (RAZZ) RASMUSSEN 6-4, 260 Wisconsin

OT (D-10a, 77)

Born 3-3-55 at Milwaukee . . . three year veteran who has slimmed down from 310 pounds he carried as a sophomore . . . size is now one of his most important assets . . . aggressive pass rusher who has strength and persuit . . . gets off the ball quickly, is tough to run against . . . to be played on offensive.

GEORGE MICHAEL SERGIENKO

C

6-2, 255 American International

(FA, 77)

Born July 9, 1951 at Chicopee, Mass. . . . played both tackle and center for four varsity seasons at AIC . . . had tryout with Ottawa (CFL) and Dallas Cowboys in 1974 . . . waived by Cowboys and signed as free agent by Patriots in 1975 . . . cut late in training camp . . . his father (George, Sr.) played for Boston Yanks and Brooklyn Dodgers for four years in old AAFC . . . back for another shot with Patriots.

MARK HERBERT SEYMOUR 6-3, 220 Wyoming

TE (FA, 77)

Born 10-10-54 at Detroit . . . went to Wyoming as tight end but when hole opened in offensive line he made switch to guard and had great season . . . moved back to tight end and developed into one of the best in school's history . . . strong blocker, good hands and speed . . . three brothers (John, Jim and Paul) were outstanding collegiate players . . . Jim and Paul known in pro ranks . . . tried out with Denver in 1976 . . . signed as free agent with Patriots' on 2-10-77.

GERALD LYNN (GERRY) SKINNER 6-4, 260 Arkansas

OT (D-4, 77)

Born 9-12-54 at Malvern, Ark. . . . was over 300 pounds as freshman, but back to improve speed and maneuverability . . . became starter for Razorbacks mid-way through freshman year and played in 40 games, 33 in a row . . . coach Frank Broyles says he could be best offensive lineman to come out of Arkansas . . . good balance and body control, has speed off ball . . . all-SWC in '75, played in East-West and Senior bowl games . . . AP and FB News all-American honorable mention . . . Patriots fourth round choice in '77 draft, 109th player selected.

KENNETH WAYNE (KEN) SMITH 6-1, 190 Arkansas (Pine Bluff)

WR (D-7, 77)

Born 11-1-53 at Little Rock, Ark. . . . regarded as explosive starter off the line with above average hands . . . three year starter at Pine Bluff who has had some duty as a return specialist . . . during his career he pulled in 44 passes for 637 yards and five touchdowrs . . . best season was as a jurior when he had 22 for 331 yards . . . Patriots 7th round choice in '77, 193rd player selected.

RALPH EDWARD (ROCKY) THOMPSON 6-1, 185 Vermont

WR (FA, 77)

Born 10-19-54 at Newburgh, N.Y. starter for Vermont as sophomore and led all receivers with 25 catches . . . when school dropped football program did not play in 1975, was with Toronto during 1976 pre-season . . . signed on with Patriots as free agent . . . has speed and hands to do the job.

JERRY MICHAEL VOGELE

6-3, 240 Michigan

ILB (D-9, 77)

Born 4-25-55 at Cincinnati . . . all-star basketball and football honors in high school . . . ran at fullback for Wolverine's freshman team . . . switched to linebacker when he joined varsity . . . three year performer who has been a key to Michigan defenses . . . great

senior year in which he was in on 77 stops . . . Patriots 9th round choice in '77.

DAVID WASICK

ILB

6-3, 235

San Jose State

FA, 77)

Born 12-25-53 at Los Angeles . . . outstanding three year performer at San Jose State . . . drafted by Kansas City in 1975 cut pre-season injury put him on the shelf . . . waived by Chiefs in 1976, he was picked up by Jets but again injury forced him to sit out season . . . Patriots picked him up as free agent.

DONALD JOSEPH WESTBROOK, JR. 5-10, 188 Nebraska

TBROOK, JR. WR Nebraska (FA, 77)

Born 11-1-52 at Cheyenne, Wyoming . . . great three year career for Nebraska . . . picked up 581 yards rushing as he played I-back as sophomore and wing back for two years . . No. 2 receiver in Big Eight in '74 with 33 catches for 508 yards . . . Baltimore's sixth round draft choice in 1975 who was late camp cut . . . played briefly for Philadelphia of WFL . . . claimed by Tampa as free agent a year ago . . . signed as free agent with Patriots 12-14-76.

PAUL RICHARD WHITE

S

6-0, 185

Towson (Md)

(FA, 77)

Born 1-31-54 at Jarrettsville, Md. . . . three year starter who earned reputation as hitter . . . has speed to be a good coverage man . . . one of the first free agents signed by Patriots after 1977 draft.

1976 AWARDS

CHUCK FAIRBANKS: Football News "Man of the Year"; NFL "Coach of the Year" by Football Digest, New York Daily News, Pro Football Weekly and Sporting News; AFC Coach of the Year by Kansas City 101 Club, AP, UPI, Pro Football Writers, New York Daily News, inducted into the Oklahoma University Hall of Fame.

PETE BROCK: PFBWA Rookie team (second).

DON CALHOUN: 1776 Club Unsung Hero.

SAM CUNNINGHAM: UPI all-AFC (HM).

TIM FOX: UPI all-Rookie: PFBWA and Football Digest all-Rookie.

RUSS FRANCIS: Pro Bowl, New York Daily News all-Pro; AP all-Pro (2nd); NEA all-Pro (2nd); PFBWA all-Pro (2nd).

LEON GRAY: Pro Bowl; Coca-Cola Gold Helmet; UPI all-AFC (2nd).

STEVE GROGAN: Foxboro Jaycee Offense MVP; AP Offense Payer of the Year (HM); AP all-Pro (HM); UPI all-AFC (HM); 1776 Club MVP; RCA/AA Quaterback of the Year (Runnerup).

RAYMOND HAMILTON: Unitas Award.

JOHN HANNAH: Pro Bowl (starter); All-Pro honors from PFBWA, AP, Pro FB Weekly, New York Daily News, UPI, Sporting News, Sports Publications of America; NEA all-Pro (2nd); all-AFC from AP, UPI, Pro FB Weekly; Football Digest "Lineman of the Year" NFL; Coca-Cola Gold Helmet.

MIKE HAYNES: Pro Bowl; NEA/Old Spice Bert Bell Award as AFC Rookie of the Year; NFL Rookie of the Year by Foxboro Jaycees, 1776 Club, New York Daily News; Defensive Rookie of the Year by Football Digest, AP and Pro FB Weekly; Defensive Player of the Year by UPI (runnerup); AFC Rookie of the Year by UPI, Sporting News, New York Daily News; All-Pro by Sporting News, SPA, AP (second team), PFBWA (second team), NEA (second team); All-AFC by AP and UPI; all-Rookie team by PFBWA, UPI and Football Digest.

ANDY JOHNSON: Foxboro Jaycees Unsung Hero.

BILL LENKAITIS: Patriots "Man of the Year" by NFL/Dodge.

PRENTICE McCRAY: All-AFC by UPI (HM).

TOM NEVILLE: 1776 Club Hunt Memorial Award (Outstanding Lineman).

JOHN SMITH: All-AFC by UPI (HM).

STEVE ZABEL: Foxboro Jaycee Defense MVP.

Pre-Season Opponents

NEW YORK GIANTS

National Conference Eastern Division AUGUST 6 - AT E. RUTHERFORD, N.J.

Head Coach: John McVay

Public Relations: Ed Croke (Tom Powers)

Office: (201) 935-8111 Colors: Red, White and Blue

00.0.0.	Rou, mino	411G D100			
Date	Location	Pats	Орр	Att	Result
8-15-71	Foxboro	20	14	60,423	W
8-27-72	Foxboro	10	31	51,470	L
8-12-73	Foxboro	7	13	49,209	L
8-11-74	Foxboro	6	21	17,992	L
8-10-75	Foxboro	14	28	40,726	L
8- 1-76	Foxboro	13	7 (OT)	30,032	W
C:	1.4.0	70	11.4	0.40.050	

Giants lead 4-2 70

GREEN BAY PACKERS

National Conference Central Division AUGUST 13 - AT MILWAUKEE

Head Coach: Bart Starr

Public Relations: Chuck Lane (Lee Remmel)

Office: (414) 494-2351 Colors: Green and Gold.

Date 8-30-75	Location Milwaukee	Pats 20	Opp 17 (OT)	Att 51,769	Results W
8-15-76	Foxboro	14	16	30,552	L
Series tied	1-1	34	33	82,321	

PHILADELPHIA EAGLES

National Conference Eastern Division AUGUST 22 - AT PHILADELPHIA

Head Coach: Dick Vermeil

Public Relations: Jimmy Gallagher (Chick McElrone)

Office: (215) 463-0341 Colors: Green, White and Silver

Date	Location	Pats	Орр	Att	Results
9- 2-68	Boston	20	22	31,404	L
8-12-72	Philadelphia	20	29	30,000	L
9- 8-74	Foxboro	27	17	35,412	w
8-22-75	Philadelphia	24	10	40,156	w
9- 5-76	Foxboro	20	7	32,254	W
Patriots le	ad 3-2	111	85	169.226	

PITTSBURGH STEELERS

American Conference Central Division

AUGUST 28 — AT FOXBORO Head Coach: Chuck Noll

Public Relations: Ed Kiely (Joe Gordon)

Office: (412) 323-1200 Colors: Black and Gold

Location Opp Results 9- 4-70 Shreveport, La. 22,000 3 31

Pre-Season Opponents

WASHINGTON REDSKINS

National Conference **Eastern Division**

SEPT. 4 — AT FOXBORO Head Coach: George Allen

Public Relations: Mike Menchel (Charlie Taylor)

Office: (703) 471-9100 Colors: Burbundy and Gold

Date	Location	Pats	Орр	Att	Results
8-26-67	Boston	7	13	15,523	L
8-16-70	Boston	21	45	25,584	L
9- 2-73	Foxboro	14	35	50,369	L
8- 2-75	Washington	21	16	16,405	W
Redskins le	ead 3-1	63	109	107.881	

Redskins lead 3-1 107,881

ATLANTA FALCONS

National Conference Western Division

SEPT. 11 — AT FOXBORO Head Coach: Leeman Bennett

Public Relations: Wilt Browning (Hal Hayes)

Office: (404) 577-7486

W L

Team

Colors: Red, Black, White and Old Gold Location Date Pats Opp Att Results 8-17-69 24,084 Boston 16 34 L 9- 5-71 **Foxboro** 35 45 48,631 L 8-18-73 **Atlanta** 10 27 56,239 w 8-21-76 28 17 30,619 **Atlanta** Falcons lead 3-1 89 123 159,537

Pre-Season Record vs. All Opponents Pct.

PF

PA Attendance

T

.cum	•••	_	•		• • •		Anchadiec
Atlanta	1	4	0	.200	89	123	159,573
Baltimore	0	- 1	0	.000	3	33	29,313
Buffalo	6	6	0	.500	178	178	192,317
Chicago	1	0	0	1.000	27	1 <i>7</i>	50,892
Cincinnati	1	0	0	1.000	21	13	16,900
Cleveland	0	- 1	0	.000	27	30	36,016
Denver	2	4	0	.333	1 45	135	116,609
Detroit	1	2	0	.333	64	86	106,000
Green Bay	1	- 1	0	.500	34	33	82,321
Houston	0	4	0	.000	43	106	90,616
Kansas City	0	2	0	.000	21	58	26,157
Los Angeles	0	1	0	.000	21	31	53,271
Miami	1	1	0	.500	19	30	33,003
Minnesota	1	- 1	0	.500	46	27	72,031
New Orleans	2	2	0	.500	58	54	1 <i>7</i> 1,11 <i>7</i>
N.Y. Giants	2	4	0	.333	70	114	249,852
N.Y. Jets	2	10	0	.167	129	298	238,110
Oakland	2	3	1	.400	127	11 <i>7</i>	156,334
Philadelphia	2	3	0	.400	97	99	169,226
Pittsburgh	0	1	0	.000	3	31.	22,000
San Diego	2	3	0	.400	101	1 45	110,526
San Francisco	0	- 1	0	.000	7	20	19,685
Washington	1	3	0	.250	63	109	107,881
TOTALS	28	57	1	.325	1393	1887	2,309,750

PRE-SEASON RESULTS YEAR-BY-YEAR

Score

Attendance

Date Site

Date	Site Attendance	Score
1960	(4-1-0)	
7/30	at Buffalo (16,000)	Patriots 28, Bills 7
8/ 5	at Providence (4,706)	Patriots 43, Broncos 6
8/14	at Boston (11,000)	Texans 24, Patriots 14
8/21	at Worcester (7,500)	Patriots 21, Bills 7
8/28	at Amherst (4,000)	Patriots 28, Raiders 14
1961	(3-1-0)	
8/10	at Boston (15,387)	Patriots 14, Titans 3
8/19	at Philadelphia (73,916)	Titans 17, Patriots 7
8/25	at Providence (4,762)	Patriots 28, Bills 10
9/ 1	at Buffalo (9,022)	Patriots 15, Bills 12
1962	(2-3-0)	
8/11	at Providence (9,000)	Raiders 21, Patriots 20
8/15	at Buffalo (22,112)	Patriots 12, Bills 7
8/18	at New Orleans (31,000)	Oilers 20, Patriots 10
8/25	at Lowell (11,118)	Patriots 17, Titans 10
9/ 1	at Boston (8,783)	Bills 7, Patriots 6
1963	(0-5-0)	
8/ 4	at Oakland (9,721)	Raiders 24, Patriots 17
8/10	at San Diego (16,427)	Chargers 50, Patriots 17
8/14	at Lowell (9,387)	Oilers 21, Patriots 20
8/24	at Buffalo (17,697)	Bills 24, Patriots 14
9/1	at New Brunswick, N.J. (12,500)	Jets 22, Patriots 20
1964	(0-5-0)	
8/ 9	at Boston (20,087)	Oilers 38, Patriots 7
8/18	at Lowell (6,390)	Jets 23, Patriots 7
8/22	at New Brunswick, N.J. (11,500)	Jets 21, Patriots 20
8/28	at Buffalo (12,566)	Bills 24, Patriots 14
9/5	at Denver (20,568)	Broncos 27, Patriots 17
1965	(0-5-0)	
8/ 8	at Boston (23,674)	Bills 23, Patriots 0
8/13	at Allentown, Pa. (18,000)	Jets 26, Patriots 16
8/21	at Houston (30,142)	Oilers 27, Patriots 6
8/28	at Norfolk, Va. (9,217)	Jets 17, Patriots 0
9/4	at Kansas City (15,157)	Chiefs 34, Patriots 7
1966	(1-3-0)	
8/ 7	at Boston (23,291)	Bills 19, Patriots 13
8/20	at Anaheim (36,038)	Patriots 21, Raiders 10
8/27	at San Diego (11,894)	Chargers 31, Patriots 13
9/1	at Mobile (22,000)	Jets 41, Patriots 3
1967	(1-3-0)	
8/ 4	at Bridgeport, Conn. (16,000)	Jets 55, Patriots 13
8/13	at Boston (29,313)	Colts, 33, Patriots 3
8/20	at Rochester, N.Y. (15,300)	Patriots 13, Bills 10
8/26	at Boston (15,523)	Redskins 13, Patriots 7
1968	(1-3-0)	61. 10 B : 1 : 6
8/10	at New Orleans (54,400)	Saints 19, Patriots 0
8/17	at Richmond, Va. (14,000)	Jets 25, Patriots 3
8/23	at Jacksonville (15,003)	Patriots 19, Dolphins 17
9/2	at Boston (31,404)	Eagles 22, Patriots 20
1969	(2-3-0)	Desciose 01 Provide 10
8/10	at Bowling Green (16,900)	Patriots 21, Bengals 13
8/17	at Boston (24,084)	Falcons 34, Patriots 16 Lions 22, Patriots 9
8/25	at Montreal (8,212)	
8/31	at Jacksonville (18,375)	Patriots 26, Broncos 10 Dolphins 13, Patriots 0
9/ 6	at Birmingham (18,000)	Doiphins 13, Patriots 0
1970	(0-4-0)	Radakina 45 Patriota 03
8/16	at Boston (25,584)	Redskins 45, Patriots 21 Saints 26, Patriots 20
8/29	at Jackson, Miss. (32,000)	Steelers 31, Patriots 3
9/4	at Shreveport, La. (22,000)	Broncos 16, Patriots 14
9/11	at Salt Lake City (17,832)	broncos 10, Patriots 14
1971	(1-5-0)	Vikings 17 Passings 10
8/8	at Minneapolis (31,813)	Vikings 17, Patriots 10
8/15	at Foxboro (60,423)	Patriots 20, Giants 14
8/22	at Buffalo (31,610)	Bills 28, Patriots 14 Rams 31, Patriots 21
8/29 9/5	at Foxboro (53,271) at Foxboro (48.631)	Falcons 45. Patriots 21
71 3		. G.COHS TO. PURIOUS 33

9/ 5 at Foxboro (48,631) 9/10 at Memphis (28,082)

Rams 31, Patriots 21 Falcons 45, Patriots 35 Jets 38, Patriots 9

1972	(2-4-0)	
8/5	at Oakland (53,661)	Raiders 31, Patriots 24
8/12	at Philadelphia (30,000)	Eagles 29, Patriots 20
8/20	at Foxboro (50,892)	Patriots 27, Bears 17
8/27	at Foxboro (51,470)	Giants 31, Patriots 10
9/2	at Denver (37,128)	Broncos 49, Patriots 24
9/10	at Foxboro (47,684)	Patriots 34, Lions 30
1973	(1-5-1)	
7/28	at Canton, Ohio (19,685)	49ers 20, Patriots 7
8/ 5	at Foxboro (43,914)	Patriots 17, Raiders 17
8/12	at Foxboro (49,209)	Giants 13, Patriots 7
8/18	at Atlanta (56,239)	Falcons 27, Patriots 10
8/25	at New Orleans (64,131)	Patriots 31, Saints 6
9/ 2	at Foxboro (50,369)	Redskins 35, Patriots 14
9/7	at Detroit (50,104)	Lions 34, Patriots 21
1974	(4-2-0)	
8/ 2	at Washington (16,405)	Patriots 21, Redskins 16
8/11	at Foxboro (17,992)	Giants 21, Patriots 6
8/18	at Foxboro (20,546)	Patriots 7, Saints 3
8/24	at San Diego (18,903)	Patriots 23, Chargers 14
8/31	at Spokane, Wash. (18,000)	Broncos 27, Patriots 21
9/8	at Foxboro (35,412)	Patriots 27, Eagles 17
1975	(3-2-0)	
8/10	at Foxboro (40,726)	Giants 28, Patriots 14
8/17	at Foxboro (40,218)	Patriots 36, Vikings 10
8/22	at Philadelphia (40,156)	Eagles 24, Patriots 10
8/30	at Milwaukee (51,769)	Patriots 20, Packers 17 (OT)
9/ 7	at Foxboro (39,502)	Patriots 31, Chargers 24
1976:	(3-3-0)	
8/ 1	at Foxboro (30,032)	Patriots 13, Giants 7 (OT)
8/6	at Norman, Ok. (23,800)	Chargers 26, Patriots 17
8/15	at Foxboro (30,552)	Packers 16, Patriots 14
8/21	at Atlanta (30,619)	Patriots 28, Falcons 17
8/30	at Cleveland (36,016)	Browns 30, Patriots 27
9/5	at Foxboro (32,254)	Patriots 27, Eagles7

PRE-SEASON RESULTS TEAM-BY-TEAM

Seventeen year record: 28-57-1

	TEAM	1-BY	-TEAM	M	
	ı	BALTIMO	ORE		
Date	Location	Pats	Орр	Att	Results
8-13-67	Boston (Harvard)	3	33	29,313	L
		BUFFAI	ıo		
Date	Location	Pats	Орр	Att	Results
7-30-60	Buffalo	28	7	16,000	w
8-21-60	Worcester	21	7	7,500	w
8-25-61	Providence	28	10	4,762	w
9- 1-61	Buffalo	15	12	9,022	W
8-15-62	Buffalo	12	7	22,112	w
9- 1-62	Boston (BU)	6	7	8,783	L
8-24-63	Buffalo `	14	24	17,697	L
8-28-64	Buffalo	14	24	12,566	L
8- 8-65	Boston (BC)	0	23	23,674	L
8- 7-66	Boston (BC)	13	19	23,291	L
8-20-67	Rochester, N.Y.	13	10	29,313	w
8-22-71	Buffalo	14	28	31.610	L
SERIES TIED	6-6.	178	178	206,330	
		CHICAC	30		
Date	Location	Pats	Орр	Att	Results
8-20-72	Foxboro	27	17	50,892	W
	С	INCINN	IATI		
Date	Location	Pats	Орр	Att	Results
8-10-69	Bowling Green, K	y. 21	13	16,990	W
		CLEVELA	ND		
Date	Location	Pats	Орр	Att	Results
8-30-76	Cleveland	27	30	36,016	L
Date 8-20-72 Date 8-10-69	Location Foxboro C Location Bowling Green, K	CHICAC Pats 27 INCINN Pats y. 21 CLEVELA Pats	Opp 17 IATI Opp 13	Att 50,892 Att 16,990	Results W Results

		DENIM	F.D.		
Date	Location	DENVI Pats	ек Орр	Att	Results
8- 5-60	Providence	43	6	4,706	W
9- 5-64	Denver	17	27	20,568	ï
8-31-69	Jacksonville	26	10	18,375	W
9-11-70	Salt Lake City	14	16	17,832	L
9- 2-72	Denver	24	49	27,128	L
8-31-74	Spokane	21	27	18,000	L
BRONCOS	LEAD 4-2.	145	135	116,609	
		DETRO	ПТ		
Date	Location	Pats	Орр	Att	Results
8-25-69	Montreal	9	22	8,212	L
9-10-72	Foxboro	34	30	47,684	w
9- 7-73	Detroit	21	34	50,014	L
LIONS LEA	AD 2-1.	64	86	105,910	
Date	Location	HOUST(Pats	ON Opp	Att	Results
8-18-62	New Orleans	10	20 20	31,000	L
8-14-63	Lowell	20	21	9,387	ī
8- 9-64	Boston (Fenway)	7	38	20,087	ī.
8-21-65	Houston	6	27	30,142	L
OILERS LE	AD 4-0.	43	106	90,616	
			0.TV		
Date	Location K	ANSAS Pats	Орр	Att	Results
8-14-60	Boston (Harvard)		24	11,000	L
9- 4-65	Fansas City	7	34	15,157	ī
CHIEFS LE		21	58	26,157	
Date	Location LC	OS ANG Pats	SELES Opp	Att	Results
8-29-71	Foxboro	21	31	53,271	L
0-27-71	TOXBOTO	21	•	30,271	•
		MIAN			
Date	Location	Pats	Орр	Att	Results
8-23-68 9- 6-69	Jackonville Birmingham	19 0	17 13	15,003 18,000	W L
SERIES TIE	<u>_</u>	19	30	33,003	
		• • •		55,555	
Date	A Location	AINNES Pats		A	Results
8- 8-71	Minneapolis	10	Орр 17	Att 31,813	Kesuirs L
8-17-75	Foxboro	36	10	40,218	w
SERIES TIE		46	27	72,031	
				•	
Date	NE Location	W ORL	EANS Opp	Att	Results
8-10-68	New Orlenas	10	19	54,400	L
8-29-70	Jackson, Miss.	20	26	32,000	i
8-25-73	New Orleans	31	6	64,131	w
8-18-74	Foxboro	7	3	20,546	W
SERIES TIE	D 2-2.	68	54	171,077	
	A I PA	N VOD	/ IETS		
Date	Location NEV	N YORI Pats	Opp Opp	Att	Results
8-10-61	Boston (BU)	14	3	15,387	W
8-19-61	Philadelphia	7	17	73,916	L
8-25-62	Lowell	10	17	11,118	W
9- 1-63	New Brunswick, N		22	12,500	L
8-18-64	Lowell	. 7	23	6,390	Ļ
8-22-64	New Brunswick, N		21	11,500	ļ.
8-13-65 8-28-65	Allentown, PA	16	26 17	18,000	L
9- 1-66	Norfolk, VA Mobile, AL	0 3	17 41	9,217 22,000	t
8- 4-67	Bridgeport, CT	13	55	16,000	i
8-17-69	Richmond, VA	3	25	14,000	i
9-10-71	Memphis, TN	9	38	20,082	i_
JETS LEAD		129	298	230,110	

		OAKLA	ND		
Date	Location	Pats	Орр	Att	Results
8-28-60	Amherst	28	14	4,000	W
R-11-62	Providence	20	21	9,000	L
8- 4-63	Oakland	17	24	9,721	L
8-20-66	Anaheim, CA	21	10	36,038	W
8- 5-72	Oakland	24	31	53,661	L
R- 5-73	Foxboro	17	17	43,914	T
RAIDERS L	EAD 3-2-1.	127	117	156,334	

		SAN DIE	GO		
Da*e	Location	Pats	Орр	Att	Results
8-10-63	San Diego	17	50	16,427	L
8-27-66	San Diego	13	31	11,894	L
8-24-74	San Diego	23	14	18,903	W
9- 7-75	Foxboro	31	24	39,502	W
8- 6-76	Norman, OK	17	26	23,800	L
CHARGERS	IFAD 3-2	101	1.45	110 526	

SAN FRANCISCO						
Da+e	Location	Pats	Орр	Att	Results	
7-28-73	Canton, Ohio	17	20	19,685	L	

POST-SEASON AWARDS

1776 CLUB

MOST VALUABLE PLAYER: 1962—Ron Burton; 1963—Babe Parilli; 1964—Babe Parilli; 1965—Nick Buoniconti; 1966—Jim Nance; 1967—Jim Nance; 1968—Jim Whalen; 1969—Carl Garrett; 1970—John Bramlett; 1971—Jim Plunkett; 1972—Reggie Rucker; 1973—Mack Herron; 1974—Sam Cunningham; 1975—Steve Nelson; 1976—Steve Grogan.

ROOKIE OF THE YEAR: 1962—Nick Buoniconti; 1963—Art Graham; 1964—Jon Morris; 1965—Tom Hennessey; 1966—Robert Cappadonna; 1967—Ed Phil pott; 1968—Tom Sherman; 1969—Carl Garrett; 1970—Odell Lawson; 1971—Randy Vataha; 1972—Josh Ashton; 1973—John Hannah; 1974—Sam Hunt; 1975—Russ Francis; 1976—Mike Haynes.

UNSUNG HERO: 1962—Larry Garron; 1963—Milt Graham; 1964—Charlie Long; 1965—Jon Morris; 1966—Len St. Jean; 1967—Don Webb; 1968—Houston Antwine; 1969—Jim Cheyunski; 1970—Len St. Jean; 1971—Tom Beer; 1972 — Jon Morris; 1973 — Ron Bolton; 1974—Bill Lenkaitis; 1975—Ray Hamilton; 1976—Don Calhoun.

LEADERSHIP AWARD: 1975—Steve Grogan. HUNT MEMORIAL: 1976—Tom Neville.

FOXBORO JAYCEES

MOST VALUABLE PLAYER: 1970—Houston Antwine; 1971—Jim Plunkett; 1972—Reggie Rucker; 1973—Mack Herron; 1974—Julius Adams; 1975—Sam Cunningham (O) and Steve Nelson (D); 1976—Steve Grogan (O) and Steve Zabel (D).

ROOKIE OF THE YEAR: 1970—Odell Lawson; 1971—Randy Vataha; 1972—Josh Ashton; 1973—John Hannah; 1974—John Smith; 1975—Russ Francis; 1976—Mike Haynes.

UNSUNG HERO: 1970—Ron Berger; 1971—Steve Kiner; 1972—Jim Cheyunski; 1973—Ray Hamilton; 1974— George Webster; 1975—Bill Lenkaitis; 1976— Andy Johnson.

SEPTEMBER 18 — AT FOXBORO

KANSAS CITY CHIEFS

AFC, Western Division Head Coach: Paul Wiggin (3rd Year, 10-18-0)

PR: Bob Sprenger (Doug Kelly)

Phone: (816) 924-9300 Series: Patriots trail 5-11-3 (Home 3-5-2, Away 2-6-1)



ALL-TIME REGULAR SEASON RESULTS

Date	Location	Pats	Орр	Att	Results
11-18-60	Boston	42	14	14,721	W
12-11-60	Dallas	0	34	12,000	L
10-29-61	Dallas	18	17	20,500	W
11- 3-61	Boston	28	21	25,063	W
9- 8-62	Dallas	28	42	32,000	L
10-12-62	Boston	7	27	23,874	L
11-17-63	Boston	24	24	17,270	T
12-14-63	Kansas City	3	35	12,598	L
10-23-64	Boston	24	7	27,400	W
12- 6-64	Kansas City	31	24	13,166	w
10- 3-65	Kansas City	17	27	26,773	L
11-21-65	Boston	10	10	13,056	T
9-25-66	Boston	24	43	22,641	L
11-20-66	Kansas City	27	27	41,475	T
11-12-67	Boston	10	33	23,010	L
11-17-68	Kansas City	17	31	48.271	L
9-21-69	Boston	0	31	22,002	L
10-11-70	Kansas City	10	23	50,698	L
9-23-73	Foxboro	7	. 10	57,918	
	Totals	427	480	504,436	

1976 RESULTS: Chargers L 16-30; Raiders L 21-24; Saints L 17-27; Bills L 17-50; Redskins W 33-30; Dolphins W 20-17 (OT); Broncos L 26-35; Bucs W 28-19; Steelers L 0-45; Raiders L 10-21; Bengals L 24-27; Chargers W 23-20; Broncos L 16-17; Browns W 39-14.

1977 SCHEDULE: 9-18 at New England; 9-25 San Diego; 10-3 Oakland; 10-9 at Denver; 10-16 Baltimore; 10-23 at San Diego; 10-30 at Cleveland; 11-16 Green Bay; 11-13 at Chicago; 11-20 Denver; 11-27 at Houston; 12-4 Cincinnati; 12-11 Seattle; 12-18 at Oakland.

CHIEFS LEADERS IN 1976 . . .

SCORING Jan Stenerud, 90 RUSHING

MacArthur Lane, 162-542-5 Mike Livingston, 338-189-2682-12 **PASSING**

RECEIVING MacArthur Lane, 66-686-1 Larry Williams, 25-688-0 Larry Brunson, 31-387-0 **KO RETURNS PUNT RETURNS**

PATRIOTS HOTELS

	TAIRIO 15 HOTELS							
Game	Hotel	Phone						
Giants	Sheraton	(201) 288-6100						
Packers	Marc Plaza	(414) 271-7250						
Eagles	Sheraton	(215) 365-4150						
Browns	Marriott	(216) 252-5333						
Jets	Sheraton	(914) 576-3700						
Chargers	Sheraton Sheraton	(714) 291-2900						
Dolphins	Sonesta Beach	(305) 361-2021						
Bills	Sheraton	(716) 681-2400						
Falcons	Sonesta	(404) 231-1234						
Colts	Hilton	(301) 752-1100						

SEPTEMBER 26 - AT CLEVELAND

CLEVELAND BROWNS

AFC, Central Division Head Coach: Forrest Gregg (3rd Year, 12-16-0)

PR: Nate Wallack (Ed Uhas) Phone: (216) 696-5568 Series: Patriots trail 0-2.

(Home 0-1-0, Away 0-1-0)



ALL-TIME REGULAR SEASON RESULTS

Date	Location	Pats	Орр	Att	Results
11-21-71	Cleveland	7	27	65,238	L
11-10-74	Foxboro	14	21	61,279	L
	Totals	21	48	126,517	

1976 RESULTS: Jets W 38-17; Steelers L 14-31; Broncos L 13-44; Bengals L 24-45; Steelers W 18-16; Falcons W 20-17; Chargers W 21-17; Bengals L 6-21; Houston W 21-7; Eagles W 24-3; Bucs W 24-7; Dolphins W 17-13; Oilers W 13-10; Chiefs L 14-39.

1977 SCHEDULE: 9-18 at Cincinnati; 9-26 New England; 10-2 Pittsburgh; 10-9 Oakland; 10-16 at Houston; 10-23 at Buffalo; 10-30 Kansas City; 11-6 Cincinnati; 11-13 at Pittsburgh; 11-20 at Giants; 11-27 Los Angeles; 12-4 at San Diego; 12-11 Houston; 12-18 at Seattle.

BROWNS LEADERS IN 1976...

SCORING — Don Cockroft, 72
RUSHING — Greg Pruitt, 209-1000-4
PASSING — Brian Sipe, 312-178-2113-17
RECEIVING — Reggie Rucker, 49-676-8
KO RETURNS — Steve Holden, 19-461-0
PUNT RETURNS — Rickey Feacher, 13-142-0

WON-LOST, HOME AND AWAY

			Home	Recor	d		Aw	ay I	Record	
Year	W	L	T	PF	PA	W	L	T	PF	PA
1960	3	4	0	150	158	2	5	0	136	191
1961	4	2	1	223	166	5	2	0	190	147
1962	6	1	0	177	127	3	3	1	169	168
1963	5	- 1	1	190	90	2	5	0	137	167
1964	4	2	1	161	141	6	1	0	204	156
1965	1	4	2	112	141	3	4	0	132	161
1966	4	2	1	158	146	4	2	1	157	137
1967	2	4	0	123	171	1	6	1	157	218
1968	2	4	0	97	132	2	6	0	132	274
1969	2	5	0	122	143	2	5	0	144	173
1970	1	6	0	92	171	1	6	0	57	198
1971	5	2	0	150	129	1	6	0	88	196
1972	2	5	0	127	203	1	6	0	65	243
1973	3	4	0	128	134	2	5	0	130	166
1974	3	4	0	171	133	4	3	0	177	156
1975	2	5	0	132	153	1	6	0	126	205
1976	6	1	0	217	95	5	2	0	159	141
Totals	55	56	6	2530	2433	45	73	3	2360	3089
1963			(POST S	EASON	GAMES)	1	0	36	57
1976			_			Ö	ı'ı	ŏ	21	24
		_	_				_	_		
Totals	-	-	=	3 1. 1 55	(1.	2	0	57	81
Gr. Totals	55	56	6	2530	2433	46	75	3	2417	3170
Note: Six	home	and	eigh	it away	games	in 1967 a	nd 19	68.		

OCTOBER 2 - AT NEW YORK OCTOBER 30 — AT FOXBORO

NEW YORK JETS

AFC, Eastern Division Head Coach: Walt Michaels (First Year)

PR: Frank Ramos (Ed Wisneski)

Phone: (212) 421-6600

Series: Patriots trail 11-22-1 (Home 6-9-1, Away 5-13-0*)

*Including loss at Birmingham, Ala.



ALL-TIME REGULAR SEASON RESULTS

Date	Location	Pats	Орр	Att	Result
9-16-60	New York	28	24	19,220	W
11-11-60	Boston	38	21	11,653	W
9- 9-61	Boston	20	21	16,683	L
10- 1-61	New York	30	37	15,189	L
10- 6-62	New York	43	14	14,412	W
11-30-62	Boston	24	17	20,015	W
9- 8- 63	Boston	38	14	24,120	W
10- 5-63	New York	24	31	16,769	L
9-27-64	Boston	26	10	22,176	W
10-31-64	New York	14	35	45,033	L
11-14-65	Boston	20	30	18,589	L
11-28-65	New York	27	23	59, 33 4	W
10- 2-66	Boston	24	24	27,255	T
12-18-66	New York	28	38	58,921	L
10-29-67	New York	23	30	62,784	L
11-19-67	Boston	24	29	26,790	L
9-22-68	Birmingham	31	47	29,192	L
10-27-68	New York	14	48	62,351	L
10- 5-69	Boston	14	23	25,584	L
10-26-69	New York	17	23	62,298	L
9-27-70	Boston	21	31	36,040	L
11-22-70	New York	3	17	61,822	L
10-10-71	Foxbo ro	20	0	61,357	W
12-12- 7 1	New York	6	13	63,175	L
10-15-72	Foxboro	13	41	60,999	L
10-29-72	New York	10	34	62,867	L
10-14-73	Foxboro	7	9	58,659	L
11-11-73	New York	13	33	60,737	L
10-13-74	New York	24	0	61,400	W
11-17-74	Foxboro	16	21	61,279	L
10- 5-7 5	New York	7	36	61,415	L
12- 7-75	Foxboro	28	30	57,53 9	L
10-18-76	Foxboro	41	7	51,236	W
11-21-76	New York	38	24	58,5 09	W
	Totals	754	835	1,455,942	

1976 RESULTS: Browns L 17-38; Broncos L 3-46; Dolphins L 0-16; 49ers L 6-17; Bills W 17-14; Patriots L 7-41; Colts L 0-20; Bills W 19-14; Dolphins L 7-27; Bucs W 34-0; Patriots L 24-38; Colts L 16-33; Redskins L 16-37; Bengals L 3-42.

1977 SCHEDULE: 9-18 at Houston; 9-25 Baltimore; 10-2 New England; 10-9 at Buffalo; 10-16 at Miami; 10-23 Oakland; 10-30 at New England; 11-6 Miami; 11-13 Seattle; 11-20 at Baltimore; 11-27 Pittsburgh; 12-4 at New Orleans; 12-11 Buffalo; 12-18 at Philadelphia.

JETS LEADERS IN 1976

SCORING Pat Leahy, 49

Clark Gaines, 157-724-3 Joe Namath, 230-114-1090-4 RUSHING PASSING

Clark Gaines, 41-400-2 Lou Piccone, 31-788-0 Lou Piccone, 21-173-1 RECEIVING

KO RETURNS **PUNT RETURNS**

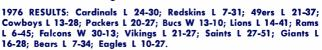
OCTOBER 9 — AT FOXBORO

SEATTLE SEAHAWKS

AFC, Western Division Head Coach: Jack Patera (2nd Year, 2-12-0)

PR: Don Anderson (Gary Wright)

Phone: (206) 827-9777 Series: First meeting



1977 SCHEDULE: 9-18 Baltimore; 9-25 at Cincinnati; 10-2 Denver; 10-9 at New England; 10-16 Tampa Bay; 10-23 at Miami; 10-30 Buffalo; 11-6 at Oakland; 11-13 at Jets; 11-20 Houston; 11-27 San Diego; 12-4 at Pittsburgh; 12-11 at Kansas City; 12-18 Cleveland.

SEAHAWKS LEADERS IN 1976

John Leypoldt, 43 **SCORING** RUSHING Sherman Smith, 119-537-4 Jim Zorn, 439-208-2571-12 **PASSING RECEIVING** Steve Largent, 54-705-4

KO RETURNS Lyle Blackwood, 9-215-0 Lyle Blackwood, 19-132-0 **PUNT RETURNS**

100-PLUS RUSHING GAMES

DATE	PLAYER	OPPONENT	ATT.	YARDS
10-23-60	Ron Burton	Denver	16	127
11-11-60		New York Titans	iĭ	105
10-22-61	Larry Garron	Buffalo	10	116
9-16-62	Ron Burton	Houston	17	118
10-26-62	Larry Garron	Oakland	13	140
12- 8-63		Houston	17	107
10- 4-64	J.D. Garrett	Denver	12	121
9-18-66	Jim Nance	Denver	24	126
10-23-66	Jim Nance	San Diego	25	108
	Jim Nance	Oakland	38	208
11-13-66		Houston	22	104 107
	Jim Nance	Kansas City	22	107
11- 2 7-66	Jim Nance	Miami	23	133 109
12- 4-66	Jim Nance	Buffalo	24	109
12-11-66	Jim Nance	Houston	17	146
9-24-67		Buffalo	34	185
10- 8-67	Jim Nance	San Diego	29	127
10-15-67	Jim Nance	Miami	20	113
11- 5-67	Jim Nance	Houston	2 6	108
11 -26 -67	Jim Nance	Houston	18	1 0 9
12-17-67	Jim Nance	Miami	12 24 28 22 23 24 17 34 29 26 18 24 19	164
12- 8-68 11- 9-69	Jim Nance	Miami	19	111
11- 9-69	Jim Nance	Miami	17 24 15	109
11-16-69	Jim Nance	Cincinnati	24	125
10-10-71	Carl Garrett	New York Jets	15	111
11-28-71	Carl Garrett	Buffalo	21 23	127
10- 1-72	Josh Ashton	Washington Buffalo	23	108
10-20-74 10-27-74	Sam Cunningham		11 22	125
10-27-74 11 -17- 74	Sam Cunningham	Minnesota	22	129
10-12-75	Sam Cunningham Mack Herron	New York Jets Cincinnati	21 13	113 119
10-12-75	Andy Johnson	Baltimore	18	124
10-19-75	Andy Johnson	San Francisco	21	103
11-23-75	Sam Cunningham	Buffalo	19	100
12- 7-75	Don Calhoun	New York Jets	15	103
9-19-76	Sam Cunningham	Miami	21	106
10- 3-76	Sam Cunningham	0akland	21	101
10-18-76	Steve Grogan	New York Jets		103
10-24-76	Sam Cunningham	Buffalo	22	118
11- 7-76	Sam Cunningham	Buffalo	25	141
11-14-76	Don Calhoun	Baltimore	24	141
11-21-76	Don Calhoun Don Calhoun Don Calhoun	New York Jets	22	109
11-28-76	Don Calhoun	Denver	25	177
12- 5-76	Don Calhoun	New Orlenas	22	177
12-12-76	Andy Johnson	Tampa	21 7 22 25 24 22 25 25	127
44		3 2000	••	-
~~				

OCTOBER 16 - AT SAN DIEGO

SAN DIEGO CHARGERS

AFC, Western Division Head Coach: Tommy Prothro (4th Year, 13-29-0)

PR: Rick Smith (Jerry Prosi) Phone: (714) 280-2111 Series: Patriots trail 8-12-2 (Home 3-7-1, Away 5-5-1)



ALL-TIME REGULAR SEASON RESULTS

Date	Location	Pats	Орр	Att	Results
10- 8-60	Los Angeles	0	35	18,226	L
10-28-60	Boston	16	45	13,988	L
10- 7-61	Boston	27	38	17,748	L
12-17-61	San Diego	41	0	21,339	w
10-19-62	Boston	24	20	20,888	w
12- 9-62	San Diego	20	14	19,887	w
9-14-63	San Diego	13	1 7	26,097	L
11-10-63	Boston	6	7	28,402	L
9-20-64	San Diego	33	28	20,568	w
10- 9-64	Boston	17	26	35,096	L
10-17-65	Boston	13	13	20,924	T
10-31-65	San Diego	22	6	33,366	w
9-10-66	San Diego	0	24	29,539	L
19-23-66	Boston	35	17	32,371	w
~9- 9-67	San Diego	14	28	39,337	L
10- 8-67	San Diego	31	31	23,620	T
11-10-68	Boston	17	27	19,278	L
10-19-69	Boston	10	13	18,346	L
12- 7-69	San Diego	18	28	33,146	L
11-15-70	Boston	14	16	30,595	L
12- 2-73	Foxboro	30	14	58,15 0	W
11- 9-75	San Diego	33	19	26,090	W
	Totals	469	431	587,003	

1976 RESULTS: Chiefs W 30-16; Bucs W 23-0; Cardinals W 43-24; Broncos L 0-26; Raiders L 17-27; Oilers W 30-27; Browns L 17-21; Steelers L 0-23; Colts L 21-37; Broncos L 0-17; Bills W 34-13; Chiefs L 20-23; 49ers W 13-7 (OT); Raiders L 0-24.

1977 SCHEDULE: 9-18 at Oakland; 9-25 at Kansas City; 10-2 Cincinnati; 10-9 at New Orleans; 10-16 New England; 10-23 Kansas City; 10-30 at Miami; 11-6 at Detroit; 11-13 Denver; 11-20 Oakland; 11-27 at Seattle; 12-4 Cleveland; 12-11 at Denver; 12-18 Pittsburgh.

CHARGERS LEADERS IN 1976 . . .

SCORING — Charlie Joiner, 42

RUSHING — Rickey Young, 162-802-4
PASSING — Dan Fouts, 359-208-2535-14
RECEIVING — Charlie Joiner, 50-1056-7
KO RETURNS — Terry Owens, 25-551-0
PUNT RETURNS — Mike Fuller, 33-436-0

SAN DIEGO SERIES NOTES: The 22 games played between the Patriots and Chargers have been played at eight different sites ranging from the Coliseum in LA when they were the Los Angeles Chargers to Schaefer Stadium in Foxboro. In between were Boston University, Balboa, Fenway Park, San Diego Stadium, Boston Colege and Harvard Stadium . . . the largest crowd to ever see the two teams face each other was 58,150 at Foxboro on 12-2-73 . . . the smallest crowd was 13,988 at Boston University on 10-28-60.

OCTOBER 23 — AT FOXBORO DECEMBER 18 — AT BALTIMORE

BALTIMORE COLTS

AFC, Eastern Division Head Coach: Ted Marchibroda (3rd Year, 21-8-0)

PR: Wilt Browning (Marge Blatt)

Phone: (301) 667-4400 Series: Patriots trail 6-8-0

(Home 3-4-0, Away 3-4-0)



ALL-TIME REGULAR SEASON RESULTS

Date	Location	Pats	Орр	Att	Results
10- 4-70	Boston	6	14	38,235	L
10-25-70	Baltimore	3	27	60,240	L
10- 3-71	Foxboro	3	23	61,232	L
12-19-71	Baltimore	21	17	57,942	W
11- 6-72	Foxboro	17	24	60,999	L
11-26-72	Baltimore	0	31	54,907	L
10- 7-73	Foxboro	24	16	57,044	W
12-16-73	Baltimore	13	18	52,065	L
10- 6-74	Foxboro	42	3	59,502	W
11-24-74	Baltimore	2 7	17	38, 97 1	w
10-19-75	Foxboro	21	10	56,844	w
12-21-75	Baltimore	21	34	50,801	L
9-12-76	Foxboro	13	27	43,637	L
11-14-76	Baltimore	21	_14	60,020	W
	Totals	232	275	752,439	

1976 RESULTS: Patriots W 27-13; Bengals W 28-27; Cowboys L 27-30; Bucs W 2-17; Dolphins W 28-14; Bills W 31-13; Jets W 20-0; Oilers W 38-14; Chargers W 37-21; Patriots L 14-21; Dolphins W 17-16; Jets W 33-16; Cardinals L 17-24; Bills W 58-20.

Additional games in 1976 — Lost to Pittsburgh 24-30 in AFC playoff.

1977 SCHEDULE: 9-18 at Seattle; 9-25 at Jets; 10-2 Buffalo; 10-9 Miami; 10-16 at Kansas City; 10-23 at New England; 10-30 Pittsburgh; 11-7 Washington; 11-13 at Buffalo; 11-20 Jets; 11-27 at Denver; 12-5 at Miami; 12-11 Detroit; 12-18 New England.

COLTS LEADERS IN 1976 . . .

SCORING —
RUSHING —
PASSING —

RECEIVING

Toni Linhart, 109

Lydell Mitchell, 289-1200-5
Bert Jones, 343-207-3104-24
Lydell Mitchell, 60-555-3

KO RETURNS — How PUNT RETURNS — How

Howard Stevens, 30-710 Howard Stevens, 39-315-0

WBZ AND THE PATRIOTS

The New England Patriots and WBZ will have a total relationship during the 1977 season. As usual, all 20 Patriots games will be aired over WBZ radio and its network of more than a dozen stations scattered throughout New England with Gil Santos (play-by-play) and Gino Cappelletti (color commentary). In addition, five Patriots pre-season games will be televised via WBZ-TV (Channel 4) with Len Berman (play-by-play) and Jim Nance (color commentary) handling the assignment.

NOVEMBER 6 — AT FOXBORO NOVEMBER 20 - AT BUFFALO

BUFFALO BILLS

AFC, Eastern Division Head Coach: Jim Ringo (2nd Year, 0-9)

PR: Budd Thalman (Rusty Martin)

Phone: (716) 648-1800

Series: Patriots trail 15-18-1 (a) (Home 8-9-0, Away 7-9-1)



ALL-TIME REGULAR SEASON RESULTS

Date 9-23-60	Location Boston	Pats O	Орр 13	Att 20,732	Results L
12- 4-60	Buffalo	14	38	14.335	i
9-23-61	Buffalo	23	21	21,504	w
10-22-61	Boston	52	21	9.398	w
11- 3-62	Buffalo	28	28	33,247	Ť
11-23-62	Boston	21	10	20,021	w
10-26-63	Buffalo	21	28	29,243	ï
12- 1-63	Boston	17	7	16.981	w
11-15-64	Buffalo	36	28	42.308	w
12-20-64	Boston	14	24	38,021	ï
9-11-65	Buffalo	7	45	45.502	ī
11- 7-65		7	23	45,502 24,415	i
11- 7-65 1 0 - 8-66	Boston Buffalo	20	10	45,542	w
		14	3	39.350	w
12- 4-66	Boston	23	0	45,748	w
9-24-67	Buffalo		44		ï
12- 9-67	Boston Buffalo	16		20,62 7 38,865	w
9- 8-68		16	7 6		w
10-20-68	Boston	23	_	21,082	ï
10-11-69	Buffalo	16	23	46,201	w
11-23-69	Boston	35	21	25,584	, W
11- 1-70	Boston	10	45	31,148	w
11-29-70	Buffalo	14	10	31,427	
11-14-71	Foxboro	38	33	57,446	w
11-28-71	Buffalo	20	27	27,166	Ļ
10- 8-72	Buffalo	14	38	41,749	ŗ
11-19-72	Foxboro	24	27	60,999	Ļ
9-16-73	Foxboro	13	31	56,114	L
12- 9-73	Buffalo	13	37	75,841	L.
10-20-74	Buffalo	28	30	80,020	L.
11- 3-74	Foxboro	28	29	61,279	L
11-23-75	Buffalo	31	45	69,207	L
12-14-75	Foxboro	14	34	59,646	L
10-24-76	Buffalo	26	22	50,383	W
11- 7-76	Foxboro	20	10	61,279	W
	Totals	696	797	1,360,862	

(a)—12-28-62 East Playoff Games at Buffalo — Patriots won 26-6 (Att. 33,044). Not included in above list.

1976 RESULTS: Dolphins L 21-30; Oilers L 3-13; Bucs W 14-9; Chiefs W 50-17; Jets L 14-17; Colts L 13-31; Patriots L 22-26; Jets L 14-19; Patriots L 10-20; Cowboys L 10-17; Chargers L 13-34; Lions L 14-27; Dolphins L 27-47; Colts L 20-58.

1977 SCHEDULE: 9-18 Miami; 9-25 at Denver; 10-2 at Baltimore; 10-9 Jets; 10-16 Atlanta; 10-23 Cleveland; 10-30 at Seattle; 11-6 at New England; 11-13 Baltimore; 11-20 New England; 11-28 at Oakland; 12-4 Washington; 12-11 at Jets; 12-17 at Miami.

BILLS LEADERS IN 1976.

SCORING

Bob Chandler, 60 O. J. Simpson, 290-1503-8 RUSHING Joe Ferguson, 151-74-1086-9 **PASSING** RECEIVING

Bob Chandler, 61-824-10 Keith Moody, 26-605-0 **KO RETURNS PUNT RETURNS** Keith Moody, 16-166-1

NOVEMBER 13 — AT MIAMI DECEMBER 11 — AT FOXBORO

MIAMI DOLPHINS

AFC, Eastern Division Head Coach: Don Shula (15th Year, 155-53-5)

PR: Bob Kearney (Charlie Callahan)

Phone: (305) 379-1851 Series: Patriots trail 7-14-0 (Home 5-5-0, Away 2-9-0)



ALL-TIME REGULAR SEASON RESULTS

Date	Location	Pats	Орр	Att	Results
11-27-66	Miami	20	14	22,754	w
10-15-67	Boston	41	10	23,955	w
12-17-67	Miami	32	41	25,969	L
11-24-68	Boston	10	34	18,305	L
12- 8-68	Miami	7	38	24,242	L
11- 9-69	Boston	16	17	19,821	L
11-30-69	Tampa	38	23	32,121	W
9-20-70	Boston	27	14	32,607	w
12- 6-70	Miami	20	37	51, 032	L
10-17-71	Miami	3	41	58,822	L
1 2 - 5-71	Foxboro	34	13	61,4 57	W
11-12-72	Miami	0	52	80,010	L
12- 3-72	Foxboro	21	37	60,999	L
9-30-73	Miami	23	44	80,047	L
10-28-73	Foxboro	14	30	61,279	L
9 -15- 7 4	Foxboro	34	24	55,006	W
1 2 -15 -7 4	Miami	27	34	79,420	L
9-28-75	Foxboro	14	22	61,279	L
12- 1-75	Miami	7	20	68,480	L
9-19-76	Foxboro	30	14	46,227	W
10-31-76	Miami	3	10	57,984	L
	Totals	421	569	1,017,285	

1976 RESULTS: Bills W 30-21; Patriots L 14-30; Jets W 16-0; Rams L 28-31; Colts L 14-28; Chiefs L 17-20 (OT); Bucs W 23-20; Patriots W 10-3; Jets W 27-7; Steelers L 3-14; Colts L 16-17; Browns L 13-17; Bills W 45-27; Vikings L 7-29.

1977 SCHEDULE: 9-18 at Buffalo; 9-25 at San Francisco; 10-2 Houston; 10-9 at Baltimore; 10-16 Jets; 10-23 Seattle; 10-30 San Diego; 11-6 at Jets; 11-13 New England; 11-20 at Cincinnati; 11-24 at St. Louis; 12-5 Baltimore; 12-11 at New England; 12-17 Buffalo.

DOLPHINS LEADERS IN 1976 . .

SCORING — Garo Yepremian, 77
RUSHING — Benny Malone, 186-797-4
PASSING — Bob Griese, 272-162-2097-11
RECEIVING — Nat Moore, 33-625-4
KO RETURNS — Duriel Harris, 17-559-0
PUNT RETURNS — Freddie Solomon, 13-205-1

300-PLUS PASSING GAMES

000.200			. , ,,,,,,,,,,,,,,,,,,,,,,,,,,,,,,,,,,,		, ,, ,	
	DATE	PLAYER	OPPONENT	ATT.	COMP.	YARDS
	10- 5-63	Tom Yewcic	New York Jets	38	18	304
	10-18-63	Babe Parilli	Denver	31	21	331
	11-17-63	Babe Parilli	Kansas City	45	25	354
	10-16-64	Babe Parilli	Oakland	47	25	405
	11-29-64	Babe Parilli	Houston	36	20	333
	1 2 -1 7- 66	Babe Parilli	New York Jets	38	21	379
	11 - 18 -7 3	Jim Plunkett	Green Bay	32	18	348
	11-23-75	Steve Grogan	at Buffalo	46	25	36 5

NOVEMBER 27 — AT FOXBORO

PHILADELPHIA EAGLES

NFC, Eastern Division Head Coach: Dick Vermeil (2nd Year, 4-10-0)

PR: Jim Gallagher (Chick McElrone)

Phone: (215) 463-2500 Series: Patriots trail 0-1 (Home 0-0, Away 0-1)



ALL-TIME REGULAR SEASON RESULTS

Opp Date Location Pats Att Results 11- 4-73 Philadelphia 23 24 65,070 L

1976 RESULTS: Cowboys L 7-27; Giants W 20-7; Redskins L 17-20; Falcons W 14-13; Cardinals L 14-33; Packers L 13-28; Vikings L 12-31; Giants W 10-0; Cardinals L 14-17; Browns L 3-24; Raiders L 7-26; Redskins L 0-24; Cowboys L 7-26; Seahawks W 27-10.

1977 SCHEDULE: 9-18 Tampa Bay; 9-25 at Los Angeles; 10-2 at Detroit; 10-9 at Giants; 10-16 St. Louis; 10-23 Dallas; 10-30 at Washington; 11-6 New Orleans; 11-13 Washington; 11-20 at St. Louis; 11-27 at New England; 12-4 at Dallas; 12-11 Giants; 12-18 Jets.

EAGLES LEADERS IN 1976.

Horst Muhlmann, 51 **SCORING** Mike Hogan, 123-561-0 Mike Boryla, 246-123-1247-9 RUSHING **PASSING RECEIVING** Harold Carmichael, 42-503-5 KO RETURNS Larry Marshall, 30-651-0 **PUNT RETURNS** Larry Marshall, 27-290-0

DECEMBER 4-AT ATLANTA

ATLANTA FALCONS

NFC, Western Division Head Coach: Leeman Bennett (First Year)

PR: Charlie Dayton

Phone: (404) 688-8684 Series: Patriots lead 1-0.

(Home 1-0, Away 0-0)



ALL-TIME REGULAR SEASON RESULTS

Location **Pats** Opp Att Results Date 9-24-72 Foxboro 21 20 60,999 W 1976 RESULTS: Rams L 14-30; Lions L 10-24; Bears W 10-0; Eagles

L 13-14; Saints L 0-30; Browns L 17-23; 49ers L 0-15; Saints W 23-20; Seahawks L 13-30; 49ers W 21-16; Cowboys W 17-10; Oilers L 14-20; Rams L 0-60; Packers L 20-24.

1977 SCHEDULE: 9-18 Los Angeles; 9-25 at Washington; 10-2 Giants; 10-9 at San Francisco; 10-16 at Buffalo; 10-23 at Chicago; 10-30 Minnesofa; 11-6 San Francisco; 11-13 Detroit; 11-20 at New Orleans; 11-27 at Tampa Bay; 12-4 New England; 12-11 at Los Angeles; 12-18 New Orleans.

FALCONS LEADERS IN 1976 . .

Nick Mike-Mayer, 49 **SCORING** Bubba Bean, 124-428-2 RUSHING

Steve Bartkowski, 120-57-677-2 **PASSING** Alfred Jenkins, 41-710-6 RECEIVING **KO RETURNS** Rolland Lawrence, 21-521-0

PUNT RETURNS Rolland Lawrence, 54-376-0

PATRIOTS VS. ALL OPPONENTS

IN REGULAR SEASON PLAY

Team	W	L	T	.Pct.	PF	PA
Atlanta	1	0	0	1.000	21	20
Baltimore	6	8	0	.429	232	275
Buffalo	15	18	1	.455	696	797
Chicago	1	0	0	1.000	13	10
Cincinnati	2	3	0	.400	82	131
Cleveland	0	2	0	.000	21	48
Dallas	0	2	0	.000	52	7 8
Denver	- 11	9	0	.540	475	428
Detroit	0	2	0	.000	17	64
Green Bay	- 1	0	0	1.000	33	24
Houston	12	10	1	.545	543	462
Kansas City	5	11	3	.313	327	480
Los Angeles	1	0	0	1.000	20	14
Miami	7	14	0	.333	421	569
Minnesota	1	1	0	.500	31	49
New Orleans	2	0	0	1.000	44	16
New York Giants	1	1	0	.500	28	36
New York Jets	- 11	22	1	.333	754	835
Oakland	10	9	- 1	.526	432	515
Philadelphia	0	1	0	.000	23	24
Pittsburgh	1	2	0	.333	50	81
St. Louis	0	2	0	.000	1 7	5 5
San Diego	9	11	2	.450	469	431
San Francisco	1	1	0	.500	34	43
Washington	1	0	0	1.000	24	23
Tampa	- 1	0	0	1.000	31	14
Patriots' Total	100	129	9	.437	4890	5522

ALL-TIME ATTENDANCES

	ALL-11/	WE AI	ICINL	JAINCE.)
	Home		Away		
Year	Games	Att.	Games	Att.	Total
1960	7	118,260	7	110,316	228,576
1961	7	115,610	7	129,984	245,594
1962	7	150,626	7	170,983	321,609
1963	7	169,870	7	143,936	313,806
1964	7	199,652	7	175,246	374,898
1965	7	143,098	7	245,485	388,583
1966	7	190,138	7	240,668	430,806
1967(a)	6	138,861	8	287,279	426,140
1968(a)	6	127,267	8	318,396	445,663
1969	7	149,412	7	284,587	433,999
1970	7	245,537	7	361,842	607,379
1971	7	411,109	7	383,143	794,252
1972	7	426,993	7	402,159	829,152
1973	7	410,443	7	416,805	827,248
1974	7	420,903	7	411,595	832,498
1975	7	411,490	7	379,112	790,602
1976	7	378,994	7	387,432	766,426
Tota!s	117	4,208,263	121	4,848,968	9,057,231
		(POST-SEAS	ON GAM	ES)	
1963	-	0 - 000-1 0	2	64,314	64,314
1976	-		1	54,037	54,037
TOTALS	_		3	118,351	118,351
Grand To:	als 117	4.208,263	124	4,967,319	9,175,582

⁽a) One home game rescheduled and played away from home.

ONE GAME RECORDS

Largest Home Crowd: 61,457 vs. Miami at Schaefer Stadium on Dec. 5, 1971.

Smallest Home Crowd: 8,446 vs. Oakland at Boston University Field on Nov. 11, 1960. Largest Away Crowd: 80,047 at Miami, Sept. 30, 1973.

Largest Away Crowd: 80,047 at Miami, Sept. 30, 1973.
Smallest Away Crowd: 6,500 vs. Oakland at San Francisco
on Dec. 9, 1961.

HISTORICAL HIGHLIGHTS

- Nov. 16, 1959 American Football League's eighth franchise awarded to William H. Sullivan, Jr.
- Nov. 22, 1959 Selected Northwestern running back Ron Burton as first draft choice and Syracuse running back Gerhard Schwedes as first territorial choice.
- Dec. 20, 1959 Clemson quarterback Harvey White first player
- Feb. 20, 1960 Public contest produced team name of Patriots. Red, white, and blue selected as team colors.
- April 1, 1960 Boston University Field Patriots first home field.
- April 2, 1960 First professional sports team in history to issue public stock.
- April 19, 1960 Uniformed Patriot centering a football (creative work of Boston-Worcester cartoonist Phil Bissell) adopted as team insignia.
- July 4, 1960 Open first pre-season training camp at UMass, 350 players attend.
- July 30, 1960 In first pre-season game in AFL history Patriots defeated Bills 28-7 at Buffalo (War Memorial Stadium). DE Bob Dee recovered fumble for the league's first touchdown.
- Aug. 14, 1960 First professional sports event ever staged in Harvard Stadium found Patriots losing 24-14 decision to Dallas Texans (to become Kansas City Chiefs) before 11,000 fans.
- Sept. 9, 1960 A crowd of 21,597 was on hand at BU Field to welcome pro football back to Boston after 11-year absence. Patriots lost first regular season game 13-10 to Denver.
- Sept. 16, 1960 Defensive back Chuck Shonta recovered a fumble on the final play of the game and ran for a touchdown to bring a 28-24 win over New York Titans (to become New York Jets) at Polo Grounds, N. Y. for Patriots first regular season victory.
- Oct. 11, 1963 First game in Fenway Park, beat Oakland 20-14.
- Dec. 28, 1963 Won Eastern Division (AFL) title in 26-8 victory over Buffalo in league's only playoff game ever held.
- Jan. 5, 1964 Lost AFL title in 51-10 game with San Diego Chargers.
- Feb. 18, 1967 Team's corporate title changed to Boston Patriots Football Club, Inc. from American League Professional Football Team of Boston, Inc.
- April 4, 1970 Foxboro selected as site for Patriots new home. (Special town meeting gave okay on 4-13-70).
- March 22, 1971 Team renamed New England Patriots.
- Aug. 15, 1971 Schaefer Stadium dedication game (Gino Cappelletti's 36-yard field goal first points scored in 20-14 win over New York Giants before 60,423 fans).
- Jan. 26, 1973 Chuck Fairbanks named head coach and general manager.
- Nov. 7, 1975 President William H. Sullivan, Jr., became first majority owner in team's history when he purchased additional voting stock to give him 88 per cent of the franchise's voting stock.
- April 5, 1976 Major trade sent quarterback Jim Plunkett to San Francisco for four draft choices (two firsts in 1976, first and second in 1977) and quarterback Tom Owen.
- July 10, 1976 Open training camp at new site, Bryant College in Smithfield, R.I. Team had been at UMass from 1969 thru 1975.
- Dec. 5, 1976 Patriots beat New Orleans 27-6 to qualify for a place in the playoffs — first time under current AFC-NFC system, first playoff opportunity since 1963.
- Dec. 8, 1976 Non voting stockholders approve offer of \$15 per share made by Bill Sullivan to purchase all outstanding nonvoting stock.
- Dec. 18, 1976 Lost playoff game to Oakland, 24-21, in last 10 seconds.
- Jan. 31, 1977 Filed articles of merger to reorganize the corporation under the New Patriots, Inc. headed by Bill Sullivan.

REGULAR SEASON RESULTS

Date	PF	Opponent	PA	Result	Attendance
9/9	10	Denver	13	L	21,597
9/16	28	at New York	24	W	19,220
9/23	0	Buffalo	13	L	20,732
10/8	35	at Los Angeles	0	W	18,226
10/16	14	Oakland (at S. F.)	27	L	11,500
10/23	24	at Denver	31	L	12,683
10/28	16	Los Angeles	45	L	13,988
11/4	34	Oakland	28	W	8,446
11/11	38	New York	21	W	11,653
11/18	42	Dallas	14	W	14,721
11/25	10	Houston	24	L	27,123
12/4	14	at Buffalo	38	L	14,335
12/11	0	at Dallas	34	L	12,000
12/18	21	at Houston	37	L	22,352
Total	286		349		228,576

NOTE: All home games played at Boston University Field.

Date	PF	nd in AFL-East, 9-4-1) Opponent	PA	Result	Attendance
9/9	20	New York	21	L	16,683
9/16	45	Denver	17	W	14,479
9/23	23	at Buffalo	21	W	21,504
10/ 1	30	at New York	37	L	15,189
10/ 7	27	San Diego	38	L	17,748
10/13	31	Houston	31	T	15,070
10/22*	52	Buffalo	21	W	9,398
10/29	18	at Dallas	17	W	20,500
11/ 3	28	Dallas	21	W	25,063
11/12	15	at Houston	27	L	35,649
11/17	20	Oakland	17	W	17,169
12/3	28	at Denver	24	W	9,303
12/ 9	35	Oakland (at S. F.)	21	W	6,500
12/17	41	at San Diego	0	W	21,339
Total 4	113	-	313		245.594

^{*} Hurricane threat postponed this originally scheduled night game from October 20.

NOTE: All home games played at Boston University Field.

1962 (Secor	nd in AFL-East, 9-4-1)			
Date	PF	Opponent	PA	Result	Attendance
9/8	28	at Dallas	42	L	32,000
9/16	34	Houston	21	w	32,276
9/21	41	Denver	16	W	21,038
10/6	43	at New York	14	W	14,412
10/12	7	Dallas	27	L	23,874
10/19	24	San Diego	20	W	20,888
10/26	26	Oakland	16	w	12,514
11/3	28	at Buffalo	28	T	33,247
11/11	33	at Denver	29	w	28,187
11/18	17	at Houston	21	L	35,250
11/23	21	Buffalo	10	w	20,021
11/30	24	New York	1 7	W	20,015
12/ 9	20	at San Diego	14	W	19,887
12/16	0	at Oakland	20	L	8,000

Total 346 295 321,609 NOTE: All home games played at Boston University Field with exception of 9/16 game vs. Houston which was played at Harvard Stadium.

1963 (F	irst	in AFL-East, 7-6-1)			
Date	PF	Opponent	PA	Result	Attendance
9/8	38	New York	14	W	24,120
9/14	13	at San Diego	17	L	26,097
9/22	20	at Oakland	14	W	17,13 1
9/29	10	at Denver	14	L	18,636
10/ 5	24	at New York	31	L	16,769
10/11	20	Oakland	14	W	26,494

10/18 40 Denver	21	W	25,418
10/26 21 at Buffalo	28	L	29,243
11 / 1 45 Houston	3	W	31,185
11/10 6 San Diego	7	L	28,402
11/17 24 Kansas City	24	T	1 <i>7,</i> 270
12/ 1 17 Buffalo	7	W	16,981
12/ 8 46 at Houston	28	W	23,462
12/14 3 at Kansas City	35	L	12,598
Total 327 EASTERN DIVISION CHAMPIONSHIP	257		313,806
12/28 26 at Buffalo AFL CHAMPIONSHIP	8	W	33,044
1/ 5 10 at San Diego	51	L	31,270
Grand Total 363	316		378,120

NOTE: All home games played at Fenway Park with exception of 9/8 vs. New York which was played at Boston College Alumni Stadium.

1964	(Seco	nd in AFL-East, 10-3-1)			
Date	PF	Opponent	PA	Result	Attendance
9/13	17	at Oakland	14	W	21,126
9/20	33	at San Diego	28	W	20,568
9/27	26	New York	10	W	22,716
10/4	39	at Denver	10	W	15,485
10/9	17	San Diego	26	L	35,096
10/16	43	Oakland	43	T	23,279
10/23	24	Kansas City	7	W	27,400
10/31	14	at New York	3 5	L	45,033
11/6	25	Houston	24	W	28,161
11/15	36	at Buffalo	28	W	42,308
11/20	12	Denver	7	W	24,979
11/29	34	at Houston	1 <i>7</i>	W	17,560
12/6	31	at Kansas City	24	W	13,166
12/20	14	Buffalo	24	L	38,021
Total	365		297		374,898

NOTE: All home games played at Fenway Park with exception of 9/27 vs. New York which was played at Boston College Alumni Stadium.

1965	(Thire	l in AFL-East, 4–8–2)			
Date	PF	Opponent	PA	Result	Attendance
9/11	7	at Buffalo	24	L	45,502
9/19	10	at Houston	31	L	32,445
9/24	10	Denver	27	L	26,782
10/3	17	at Kansas City	27	L	26, 773
10/8	10	Oakland	24	L	24,824
10/17	13	San Diego	13	T	20,924
10/24	21	at Oakland	30	L	20,858
10/31	22	at San Diego	6	w	33,366
11/7	7	Buffalo	23	L	24,415
11/14	20	New York	30	L	18,589
11/21	10	Kansas City	10	Ť	13,056
11/28	27	at New York	23	w	59,334
12/12		at Denver	20	w	27,207
12/18	42	Houston	14	w	14,508
Total	244		302		388.583

NOTE: All home games played at Fenway Park.

)			
Seco	nd in AFL-East, 8–4–2)			
PF	Opponent	PA	Result	Attendance
0	at San Diego	24	L	29,539
24	at Denver	10	W	25,337
24	Kansas City	43	L	22,641
24	New York	24	T	27,255
20	at Buffalo	10	W	45,542
35	San Diego	1 <i>7</i>	W	32,371
24	Oakland	21	W	26,941
10	Denver	17	L	18,154
27	Houston	21	W	23,426
27	at Kansas City	27	T	41,475
20	at Miami	14	W	22,754
14	Buffalo	3	W	39,350
	PF 0 24 24 24 20 35 24 10 27 27	o at San Diego 24 at Denver 24 Kansas City 24 New York 20 at Buffalo 35 San Diego 24 Oakland 10 Denver 27 Houston 27 at Kansas City 20 at Miami	PF Opponent PA 0 at San Diego 24 24 at Denver 10 24 Kansas City 43 24 New York 24 20 at Buffalo 10 35 San Diego 17 24 Oakland 21 10 Denver 17 27 Houston 21 27 at Kansas City 27 20 at Miami 14	PF Opponent PA Result 0 at San Diego 24 L 24 at Denver 10 W 24 Kansas City 43 L 24 New York 24 T 20 at Buffalo 10 W 35 San Diego 17 W 24 Oakland 21 W 10 Denver 17 L 27 Houston 21 W 27 at Kansas City 27 T 20 at Miami 14 W

12/11 12/18	38 28	at Houston at New York	14 38	W	1 7, 100 58,921
	315 All	home games played at F	283 enway Par	k.	430,806
1967 (I	Fifth PF	in AFL-East, 3-10-1) Opponent	PA	Result	Attendan ce
9/ 3	21	at Denver	26	L	35,488
9/ 9	14	at San Diego	28	L	39,337
9/17 9/24	7 23	at Oakland at Buffalo	35 0	L W	26,289 45,748
7/24 10/ 8*		at San Diego	31	Ť	23,620
10/15	41	Miami	10	W	23,955
10/22 10/ 29	14 23	Oakland at New York	48 30	L	25,05 7 62,784
11/ 5	18	Houston	7	w	19,422
11/12		Kansas City	33	L	23,010
1/19	24 6	New York	29 27	L.	26,790
1/26 2/ 9	16	at Houston Buffalo	44	i i	28,044 20,627
2/17	32	at Miami	41	L	25,969
	280		389		426,140
		as home game, played	at San Di	ego becau	use of World
		enway Park. Iome games played in Fen	way Park w	ith avean	tion of 10/15
		which was played at Bos			
		h in AFL-East, 4-10-0)		D la	
Oate 9/8	PF 16	Opponent at Buffalo	PA 7	Result W	Attendance 38.865
9/22*		New York	47	ï	29,192
9/29	20	at Denver	17	w	37,024
0/ 6 0/13	10	at Oakland Houston	41 16	L	44,253 32,502
0/13 0/20	23	Buffalo	6	w	21,082
0/27	14	at New York	48	Ĺ	62,351
1/3	14	Denver	35	Ļ	18,304
I/10 I/17	17 17	San Diego at Kansas City	27 31	L	19,278 48,271
1/24	10	Miami	34	Ĺ	18,305
2/ 1	33	Cincinnati	14	w	17,796
2/ 8 2/15	7 17	at Miami at Houston	38 45	L	24,242 34,198
	229	ui ilousion	406	-	445,663
		as home game, played in		ım, Alaba	
f confl	lict y	with major league baseb	all.	_	
IOIE:	AII I	nome games played at F	enway Par	к.	
969 (T	ied	for third in AFL-East, 4-1	0-0)		
ate	PF	Opponent	PA	Result	Attendance
9/14	7	at Denver	35	Ļ	43,679
9/21 9/28	0 23	Kansas City Oakland	31 38	L	22,002 19,069
0/5	14	New York	23	i	25,584
0/11	16	at Buffalo	23	L	46,201
0/19	10	San Diego	13 23	L	18,346
0/26 I/ 2	17 24	at New York Houston	23 0	w	62,298 19,006
1/9	16	Miami	17	ï	19,821
1 / 16	25	at Cincinnati	14	W	27,927
1/23 1/30	35 38	Buffalo Miami (at Tampa)	21 23	w	25,584 32 ,121
1/30 2/7	30 18	Miami (at Tampa) at San Diego	23 28	Ľ	32,121 33,146
2/14	23	at Houston	27	i_	39,215
	66		316	2 3 11	433,999
OTE:	All I	nome games played at l	Boston Coll	ege Alum	nni Stadium.
9 7 0 /F	:EsL	in AEC East 2 10 0)			
	itth PF	in AFC-East, 2-12-0) Opponent	PA	Result	Attendance
9/20	27	Miami	14	W	32,607
9/27	21	New York Jets	31	L	36,040

10/4	6	Baltimore	14	L	38,235
10/11	10	at Kansas City	23	L	50,698
10/18	0	New York Giants	16	L	39,091
10/25	3	at Baltimore	27	L	60,240
11/ 1	10	Buffalo	45	L	31,148
11/8	΄ο	at St. Louis	31	L	46,466
11/15	14	San Diego	16	L	30,597
11/22	3	at New York Jets	17	L	61,822
11/29	14	at Buffalo	10	W	31,4 2 7
12/ 6	20	at Miami	37	L	51,032
12/13	14	Minnesota	35	L	37,819
12/20	7	at Cincinnati	45	L	60,157
Total	149		361		607,379

NOTE: All home games played at Harvard Stadium.

1971 (Third	in AFC-East, 6-8-0)			
Date	PF	Opponent	PA	Result	Attendance
9/19	20	Oakland	6	W	55,405
9/26	7	Detroit	34	L	61,057
10/3	3	Baltimore	23	L	61,232
10/10	20	New York Jets	0	W	61,357
10/17	3	at Miami	41	L	58,822
10/24	21	at Dallas	44	L	65,708
10/31	10	at San Francisco	27	L	45,092
11/ 7	28	Houston	20	w	53,155
11/14	38	Buffalo	33	W	57,446
11/21	7	at Cleveland	27	L	65,238
11/ 2 8	20	at Buffalo	27	L	27,166
12/5	34	Miami	13	W	61,457
12/12	6	at New York Jets	13	L	63,175
12/19	21	at Baltimore	17	W	57,942

325

794,252

NOTE: All home games played at Schaefer Stadium.

Total 238

	,	in AFC-East, 3-11 -0)			
Date	PF	Opponent	PA	Result	Attend ance
9/17	7	Cincinnati	31	L	60,999
9/24	21	Atlanta	20	W	60,999
10/ 1	24	Washington	23	W	60,999
10/8	14	at Buffalo	38	L	41,749
10/15	13	New York Jets	41	L	60,999
10/22	3	at Pittsburgh	33	L	46,081
10/29	10	at New York Jets	24	L	62,867
11/6	17	Baltimore	24	L	60,999
11/12	0	at Miami	52	L	80,010
11/19	24	Buffalo	27	L	60,999
11/26	0	at Baltimore	31	L	54,907
12 /3	21	Miami	37	L	60,999
12/10	17	at New Orleans	10	w	64,889
12/17	21	at Denver	45	L	51,656
Total	192		446		829,152

1973	(Thire	d in AFC-East, 5-9-0)			
Date	PF	Opponent	PA	Result	Attendance
9/16	13	Buffalo	31	L	56,114
9/23	7	Kansas City	10	L	57,918
9/30	23	at Miami	44	L	80,047
10/ 7	24	Baltimore	16	w	57,044
10/14	7	N. Y. Jets	9	L	58,659
10/21	13	at Chicago	10	w	5 5 ,701
10/28	14	Miami	30	L	61,279
11/4	23	at Philadelphia	2 4	L	65,070
11/11	13	at N. Y. Jets	33	L	60,737
11/18	33	Green Bay	24	w	61,279
11/25	32	at Houston	0	w	27,344
12/ 2	30	San Diego	14	W	58,150
12/ 9	13	at Buffalo	37	L	75,841
12/16	13	at Baltimore	18	L	52,065
Total 2	258		300		827.248

1974 (Tied third in AFC-East, 7-7-0)			
Date PF Opponent	PA	Result	Attendance
9/15	24	W	55,006
9/22 28 at New York Glants 9/29 20 Los Angeles	20 14	W W	49,267
10/ 6 42 Baltimore	3	w	61, 27 9 59,502
10/13 24 at New York Jets	0	w	61,400
10/20 28 at Buffalo	30	ï	80,020
10/27 17 at Minnesota	14	w	48,497
11/ 3 28 Buffalo	29	Ü	61,279
11/10 14 Cleveland	21	L	61,279
11/17 16 New York Jets	21	L	61,279
11/24 27 at Baltimore	17	W	38,971
12/ 1 26 at Oakland	41	L	54,020
12/8 17 Pittsburgh	21	L	61,279
12/15 27 at Miami	34		79,420
Totals 348	289		832,498
1975 (Fifth in AFC-East, 3-11-0)			
Date PF Opponent	PA	Result	Attendance
9/21 0 Houston	7	L	54,212
9/28 14 Miami	22	L	61,279
10/ 5 0 at New York Jets	36	L	61,415
10/12 10 at Cincinnati	27	L	55,856
10/19 21 Baltimore	10	W	56,844
10/26 24 San Francisco	16	w	60,691
11/ 2 17 at St. Louis 11/ 9 33 at San Diego	24 19	L W	47,263
11/ 9 33 at San Diego 11/16 31 Dallas	19 34	W L	26,090
11/23 31 at Buffalo	45	i	61,279 69,207
12- 1 7 at Miami	20	i	68,480
12- 7 28 New York Jets	30	ī	57,539
12/14 14 Buffalo	34	ī	59,646
12/21 21 at Baltimore	31	L	50,801
Total 258	358		790,602
1976 (Tied First in AFC-East, 11-3-0)			
Date PF Opponent	PA	Result	Attendance
9/12 13 Baltimore	2 7	Kesuit L	43,637
9/19 30 Miami	14	w	46,227
9/26 30 at Pittsburgh	27	w	50.350
10/ 3 48 Oakland	17	W	61,279
10/10 10 at Detroit	30	L	63,711
10/18 41 New York Jets	7	W	51,236
10/24 26 at Buffalo	22	W	50,383
10/31 3 at Miami	10	L	57,984
11/ 7 20 Buffalo	10	W	61,279
11/14 21 at Baltimore	14	W	60,020
1!/21 38 at New YorkJets	24	W	58,509
11/28 38 Denver 12/ 5 27 New Orleans	14	W W	61,279
12/ 5 27 New Orleans 12/12 31 at Tampa	6 14	w	54,057 46 47.5
		44	
Total 376 AFC PLAYOFF	260		820,463
12/18 21 at Oakland	24	L	54 037
Gr. T. 397	260		820,463

10-4 vs. NFC SINCE '72

The Patriots have shown a remarkable turnabout in their success against NFC teams over the past five years as opposed to their efforts in the first two years after the AFL-NFL merger. The Patriots failed to show a single victory in the first two years, dropping six in a row. Since then, the Patriots have posted a 10-4 record and of the four losses, only one has been by more than a touchdown.

REGULAR SEASON RESULTS TEAM-BY-TEAM

		CHICAG	0		
Date	Location	Pats	Орр	Att	Results
10-21-73	Chicago	13	10	55,701	W
Date	Location	CINCINN Pats	ATI Opp	Att	Results
12- 1-68	Boston	33	14	17,796	W
11-16-69	Cincinnati	25	14	27,927	w
12-20-70	Cincinnati	7	45	60,157	L
9-17-72	Foxboro	7	31	60,999	
Bengals L	.ead 3-2.	82	131	222,738	
		DALLA			
Date 10-24-71	Location Dallas	Pats 21	Орр 44	Att 65.708	Results L
11-16-75	Foxboro	31	34	61,279	i
	Totals	52	78	126,987	
Cowboys	Lead 2-0.	52	78	126,987	
		DENVE	R		
Date	Location	Pats	Орр	Att	Results
9- 9-60	Boston	10	13	21,597	Ļ
10-23-60 9-16-61	Denver	24 45	31 1 <i>7</i>	12,683	L W
12- 3-61	Boston Denver	45 28	24	14,479 9,303	w
9-21-62	Boston	41	16	21,038	w
11-11-62	Denver	10	14	18,636	ï
10-18-63	Boston	40	21	25,418	w
10- 4-64	Denver	39	10	15,485	w
11-20-64	Boston	12	7	24,979	w
9-24-65	Boston	10	27	27,782	L
12-12-65	Denver	28	20	27,207	W
9-18-66 11- 6-66	Denver	24 10	10 1 <i>7</i>	25,337	W L
9- 3-67	Boston Denver	10 21	1/ 26	18,154 35,488	i
9-29-68	Denver	20	17	37,024	w
11- 3-68	Boston	14	35	18,304	ï
9-14-69	Denver	7	35	43,679	L
12-17-72	Denver	21	45	51,656	L
11-28-76	Foxboro	38	14	61,279	W
Patriots Le	ead 11-9.	475	428	537,915	
_		DETROI	_		
Date	Location	Pats	Орр	Att	Results
9-26-71 10-10-76	Foxboro Detroit	7 10	34 30	61,057 63,711	L
Lions Lea		17	64	124,768	
		GREEN BA		121,700	
Date	Location	Pats	Орр	Att	Results
11-18-73	Foxboro	33	24	61,279	W
		HOUSTO	N		
Date	Location	Pats	Орр	Att	Results
11-25-60	Boston	10	24	27,123	L
12-18-60	Houston	21	37	22,352	L
10-13-61	Boston	31	31	15,070	Ţ
11-12-61	Houston	15	27	35,649	L
9-16-62 11-18-62	Boston Houston	34 17	21 21	32,276 35,250	W L
11-10-02	Boston	45	3	31,185	w
12- 8-63	Houston	46	28	23,462	w
11- 6-64	Boston	25	24	28,161	w
11-29-64	Houston	34	17	17,560	W
9-19-65	Houston	10	31	32,445	L
12-18-65	Boston	42	14	14,508	W
11-13-66	Boston	27	21	23,426	W
12-11-66 11- 5-67	Houston Boston	38 18	14 7	17,100 19,422	W W
11-26-67	Houston	6	27	28,044	Ľ
10-13-68	Boston	ŏ	16	32,502	i
12-15-68	Houston	17	45	34,198	L

11- 2-69	Boston	24	0	19,006	W
12-14-69	Houston	23	27	39,215	L
11- 7-71	Foxboro	28	20	53,153	W
11-25-73	Houston	32	0	27,344	w
9-21-75	Foxboro	0	7	54,212	
Patriots Lea	id 10-1.	543	462	662,663	
		LOS ANGE	LES		
Date	Location	Pats	Орр	Att	Results
9-29-74	Foxboro	20	14	61,279	W
		MINNESO	TA		
Date	Location	Pats	Орр	Att	Results
12- 3-70	Boston	14	35	37,819	L
10-27-74	Minneapolis	17	14	48,497	W
Series Tied	1-1.	31	49	86,316	
		NEW ORLE			
Date	Location	Pats	Орр	Att	Results
12-10-72 12- 5-76	New Orleans Foxboro	17 27	10 6	64,889	W W
-		44		54,057	**
Patriots Le			16	118,946	
_		W YORK C		_	
Date 10-18-70	Location Boston	Pats	Opp	Att	Results
9-22-74	New Haven	0 28	16 20	39,091 49,267	L W
Series Tied	1-1.	28	36	88,358	
Series Tied	1-1.		_	00,330	
5		OAKLAN			
Date 10-16-60	Location San Francisco	Pats 14	Opp 27	Att 11,500	Results L
11- 4-60	Boston	34	28	8,446	w
11-17-61	Boston	20	17	17,169	w
12- 9-61	San Francisco	35	21	6,500	W
10-26-62	Boston	26	16	12,514	W
12- 6-62	Oakland	0	20	8,000	L
9-22-63 10-11-63	Oakland Boston	20 20	14 14	17,131	W W
9-13-64	Oakland	20 17	14	26,494 21,126	w
10-16-64	Boston	43	43	23,279	Ť
10- 8-65	Boston	10	24	24,824	Ĺ
10-24-65	Oakland	21	30	20,858	L
10-30-66	Boston	24	21	26,941	w
9-17-67	Oakland	7	35	26,289	L L
10-22-67 10- 6-68	Boston Oakland	14 10	48 41	25,057 44,253	i
9-28-69	Boston	23	38	19,069	i
9-19-71	Foxboro	20	6	55,405	w
12- 1-74	Oakland	26	41	54,020	L
10- 3-76	Foxboro	48	17	61,279	W
Patriots Lea	d 10-9-1.	432	515	510,154	
		PITTSBURG	3H		
Date	Location	Pats	Орр	Att	Results
10-22-72 12- 8-74	Pittsburgh Foxboro	3 17	33 21	46,081 61,279	L
9-26-76	Pittsburgh	30	27	50,350	w
Steelers Lea		50	81	157,710	
Sieeleis Lec	iu 2-1.			137,710	
Date	Location	ST. LOUI Pats	S Орр	Att	Results
11- 8-70	St. Louis	0	31	46,466	L
11- 2-75	St. Louis	17	24	47,263	L
Cardinals Le	ead 2-0.	17	55	93,729	
	s	AN FRANC	isco	•	
Date	Location	Pats	Орр	Att	Results
10-31-71	San Francisco	10	27	45,092	L
10-26-75	Foxboro	24	16	60.691	W
Series Tied	1-1.	34	43	105,783	
_		TAMPA	_		
Date	Location	Pats	Орр	Att	Results
12-12-76	Tampa Bay	31	14	46,476	W
Date	Location	WASHINGT		A 4.4	Donular
10- 1-72	Location Foxboro	Pats 24	Opp 23	Att 60,999	Results W
RO 1-72	. 3,20.0			35,,,,	**

1976 IN REVIEW

Sept. 12 at Foxboro:

Baltimore

New England

New England	3	3	·	•		
B—Linhart 28 FG; NE— 12 pass from Jones (I (Linhart kick); B—Linha B—Mitchell 10 run (Lin	Linhart k art 32 F	ick); B- G; NE-	-Doughty -Johnson	6 pass	from	Jones
Sept. 19 at Foxboro:						
Miami	0	7	0	7	_	14
New England	0	13	7	10	_	30
NE—Johnson 15 pass f	rom Gro	gan (kic	k blocke	d); M—T	illman 5	pass
from Griese (Yepremia						
Johnson 29 pass from Bulaich 1 run (Yepren (Smith kick). (A-46, 22	nian kicl					
Sept. 26 at Pittsburgh:						
New England	6	3	14	7	-	30
Pittsburgh	7	6	7	7	_	27
P—Harris 3 run (Gerel						
P—Gerela 32 FG; NE— (Gerela kick); NE—Frai						
Stingley 58 pass from (
kick); P—Grossman 11						
Oct. 3 at Foxboro:						
Oakland	0	10	0	7	-	17
New England	7	14	14	13	-	48
NE—Johnson 2 run (Sm						
(Smith kick); O—Biletn NE—Briscoe 16 pass fr						
NE—Stingley 15 pass f	rom Gro	gan (Sm	ith kick)	; NE— (Grogan :	2 run
(Smith kick); NE—Grog	jan 10 i	run (Smi	ith kick)	; NE—Pl		
(kick blocked); O—Rae 1	run (Ste	infort ki	ck). (A-6	1,279)		
Oct. 10 at Detroit:						
New England	0	3	7	0	20	10
Detroit	13	7	ó	10		30
D—Bussey 5 run (kick					Landry (
kick); D—Sanders 5 pas						
NE—Vataha 35 pass fro				D—D. Hil	I 3 pass	from
Landry (Mann kick); D—	Mann 36	FG. (A-	63, 711)			
Oct. 18 at Foxboro:						
New York Jets	0	0	7	0	-	7
New England	7	13	21	0	-	41
NE-Johnson 4 run (Sn						
kick); NE—Johnson 10						
41 run (Smith kick); N' NE—Cunningham 14 r						
kick). (A-51, 236)	on (Sinn	ii kick);	NE—Co	illioon i	1 1011 (31111111
Oct. 24 at Buffalo:						
New England	0	6	13	7	-	26
Buffalo	0	3	6	13	-	22
NE—Smith 44 FG; B— Francis 9 pass from Gr						
1 run (Smith kick); B-	-Simpson	32 run	(Chand	ler pass	failed):	NE-
Grogan 10 run (Smit	h kick);	B—Cha	ndler 4	pass f	rom Ma	rangi
(Jakowenko kick); B—Si	mpson 2	run (kicl	c failed).	(A-50, 3	83)	
Oct. 31 at Miami:						
New England	0	3	0	0	0.000	3
Miami	Ŏ	10	Ŏ	Ŏ	2	10

Nov. 7 at Foxboro:

. ...

buttalo	U	3	U	,	_	10
New England	3	10	7	0	2-0	20
NE-Smith 46 FG; N	E—Smith	33 FG;	NE—Ha	ynes 89	punt	return
(Smith kick); B—Jako	wenko 31	FG; N	E—Cunni	ngham	8 run	(Smith
kick); B—Marangi 6 ru	n (Jakowe	enko kick). (A-61,	279)		

Nov. 14 at Baltimore:

New England	7	14	0	0	-	21
Baltimore	7	7	0	0	-	14
B—Carr 22 pass from	Jones (Li	inhart kic	k): NE-	Chandle	r 2 pass	from

Grogan (Smith kick); NE—Grogan 2 run (Smith kick); B—McCauley 3 run (Linhart kick); NE— Grogan 3 run (Smith kick). (A-60, 020)

Nov. 21 at New York: New England

INEW LIIGIUIIU		•	•	10		•
New York Jets	10	7	0	7		24
NY-Leahy 19 FG;	NY—Buttle 2	23 fumb	ole retur	n (Leah	y kick);	NE-
Johnson 15 pass fro	om Grogan (S	mith kic	k); NE—	Stingley	17 pass	from
Grogan (Smith kick); NE—McCra	y 63 in	terceptio	n return	(Smith	kick);
NY-Barkum 11 po	ass from Na	math (Leahy k	ick); NI	E—McCro	ıy 55
interception return	Smith kick); N	NE—Bro	ck 6 pas	s from (Grogan (Smith
kick); NE-Smith 28	FG; NE—Gai	ines 26	pass fro	om Todd	(Leahy	kick).
(A-58, 509)			-		-	

Nov. 28 at Foxboro:

Denver	0	0	7	7	_	14
New England	7	24	0	7	_	38
NE—Grogan 1 run	(Smith kick);	NE—S	mith 49	FG; N	E—Chand	ller 3
pass from Grogan	(Smith kick);	NE—H	laynes 6	2 punt	return (Smith
kick); NE—Johnson	1 run (Smit	h kick)	; NE—Jo	ohnson	1 run (Smith
kick); D—Keyworth,	1 run (Turne	r kick);	NE—For	te 3 rui	n (Smith	kick);
D—Odoms 11 pass f	rom Penrose	Turner	kick). (A	-61, 279)	

Dec. 5 at Foxboro:

New Orleans	0	3	0	3		6
New England	0	13	0	14	B	27
NE—Chandler 12 pass	from G	rogan (l	cick fo	iled); NE	—Grogo	ın 11
run (Smith kick); NO-	Szaro 50	FG; NO	-Sza	ro 29 FG	, NE-G	rogan
10 run (Smith kick); I	NE—Fort	e 6 pass	from	Grogan	(Smith	kick).
(A-50, 057).		•		•		-

Dec. 12 at Tampa:

New England	0	7	7	17		31
Tampa Bay	0	14	0	0	-	14
T—Williams 17 run (C	Green kid	k); NE—	-Johnsoi	1 69 run	(Smith	kick);
T-M. Owens 27 pas	s from	Spurrier	(Green	kick); NI	E—John	son 9
run (Smith kick); NE-	-Hunt 68	intercep	tion ret	urn (Smitl	h kick);	NE-
Smith 30 FG: NE Group	ın 1 run (Zabel kid	k). (A-4	6.475).		

Dec 18 at Oakland

Dec. To al Oakialia.						
New England	7	0	14	0	-	21
Oakland	3	7	0	14	-	24

NE—A. Johnson 1 run (Smith kick); O—Mann 40 FG; O—Biletnikoff 31 pass from Stabler (Mann kick); NE—Francis 26 pass from Grogan (Smith kick); NE—Phillips 3 run (Smith kick); O—VanEeghen 1 run (Mann kick); O—Stabler 1 run (Mann kick). (A-54, 037).

10 LARGEST CROWDS TO SEE THE PATRIOTS PLAY

Date	Crowd	City	Result
9-30-73	80,047	Miami	Dolphins 44, Patriots 23
10-20-74	80,020	Buffalo	Bills 30, Patriots 28
11-12-72	80,010	Miami	Dolphins 52, Patriots 0
12-15-74	79,420	Miami	Dolphins 34, Patriots 27
12- 9-73	75,841	Buffalo	Bills 37, Patriots 13
8-19-61	73,916	Philadelphia	N.Y. Titans 17, Patriots 7
11-23-75	69,207	Buffalo	Bill 45, Patriots 31
12- 1-75	68,480	Miami	Dolphins 20, Patriots 7
10-24-71	65,708	Dallas	Cowboys 44, Patriots 21
11-21-71	65,238	Cleveland	Browns 27, Patriots 7

PATRIOTS LEADERS YEAR-BY-YEAR

-				_
ΚI	IJS	нι	N	G

Year	Player	Att.	Yds.	Avg.	Lg	TD
1960	Alan Miller	101	416	4.2	33	1
1961	Billy Lott	100	461	4.7	38	5
1962	Ron Burton	134	548	4.0	59	2
1963	Larry Garron	179	750	4.1	t47	2
1964	Larry Garron	183	585	3.2	16	2
1965	Jim Nance	111	321	2.9	20	5
1966	Jim Nance	299	1458	4.9	t65	11
1967	Jim Nance	269	1216	4.5	53	7
1968	Jim Nance	177	593	3.4	t30	4
1969	Jim Nance	193	750	3.9	43	6
1970	Jim Nance	145	522	3.6	21	7
1971	Carl Garrett	181	784	4.3	38	- 1
1972	Josh Ashton	128	546	4.3	35	3
1973	Sam Cunningham	155	516	3.3	25	4
1974	Mack Herron	231	824	3.6	28	7
1975	Sam Cunningham	169	666	3.9	17	6
1976	Sam Cunningham	172	824	4.8	24	3

PASSING

Year	Player	Λtt	Comp	Pct	Yds	Int	Lg	TD
1960	Butch Songin	392	187	47.7	2476	15	78	22
1961	Butch Songin	212	98	46.2	1429	9	t58	14
1962	Babe Parilli	253	140	55.3	1988	8	t67	18
1963	Babe Parilli	337	153	45.4	2335	24	t77	13
1964	Babe Parilli	473	228	48.2	3465	27	†80	31
1965	Babe Parilli	426	173	40.6	2597	26	t73	18
1966	Babe Parilli	382	181	47.4	2721	20	†63	20
1967	Babe Parilli	344	161	46.8	2317	24	t79	19
1968	Tom Sherman	226	90	39.8	1199	16	t87	12
1969	Mike Taliaferro	331	160	48.3	2160	18	77	19
1970	Joe Kapp	219	98	44.7	1104	17	48	3
1971	Jim Plunkett	32 8	158	48.2	2158	16	t88	19
1972	Jim Plunkett	355	169	47.6	2196	25	62	8
1973	Jim Plunkett	376	193	51.3	2550	17	64	13
1974	Jim Plunkett	352	173	49.1	2457	22	t69	19
1975	Steve Grogan	274	139	50.7	1976	18	t62	-11
1976	Steve Grogan	302	145	48.0	1903	20	t58	18

PUNTING

Tear	Player	No	Tds	Avg	Long
1960	Tom Greene	59	2235	37.9	66
1961	Tom Yewcic	62	2406	38.8	64
1962	Tom Yewcic	68	2634	38.7	56
1963	Tom Yewcic	73	2880	39.4	65
1964	Tom Yewcic	72	2787	38.7	63
1965	Tom Yewcic	74	3094	41.8	70
1966	Jim Fraser	53	2044	38.6	68
1967	Terry Swanson	65	2632	40.5	62
1968	Bob Scarpitto	34	1382	40.6	87
	Terry Swanson	62	2449	39.5	57
1969	Tom Janik	70	2903	41.5	56
1970	Tom Janik	86	3364	39.1	57
1971	Tom Janik	87	3249	37.3	58
1972	Pat Studstill	75	285 9	38.1	57
1973	Bruce Barnes	55	2134	38.8	53
1974	Bruce Barnes	45	1604	35.6	50
1975	Mike Patrick	83	3223	38.8	62
1976	Mike Patrick	67	2688	40.1	52

PUNT RETURNS

Year	Player	No	Yds	Avg	Lg	TD
1960	Billy Wells	12	66	5.6	16	0
1961	Fred Bruney	23	109	4.7	11	0
1962	Ron Burton	21	122	5.8	22	0
1963	Bob Suci	25	233	9.3	22	0
1964	Dave Cloutier	20	136	6.8	40	0
1965	Ron Burton	15	61	4.1	12	0
1966	Tom Hennessey	7	39	5.6	11	0

1967	Jay Cunningham	17	105	6.2	44	0
	Joe Bellino	15	129	8.6	18	0
1968 1969	Willie Porter Carl Garrett	22 12	135 159	6.1 13.3	24 45	0
1970	Carl Garrett	17	168	9.9	62	Ö
1971	Carl Garrett	8	124	15.5	50	0
1972 1973	Carl Garrett Mack Herron	6 27	36 282	6.0	27 54	0
1974	Mack Herron	35	202 517	10.8 14.8	66	0
1975	Darryl Stingley	15	113	7.5	29	Ō
1976	Mike Haynes	45	608	13.5	t89	2
	KICI	KOFF RET	UKNS			
Year	Player	No No	Yds	Avg	Lg	1D
1960	Dick Christy	24	617	25.7	46	0
1961	Larry Garron	16	438	27.4	89	. !
1962 1963	Larry Garron Larry Garron	24 28	686 693	28.5 24.7	t95 58	1
1964	J.D. Garrett	32	749	23.4	42	Ö
1965	Jay Cunningham	17	374	22.0	45	0
1966 1967	Joe Bellino Jay Cunningham	18 30	410 627	22.8 20.9	43 41	0
1968	Willie Porter	36	812	20.9	61	0
1969	Carl Garrett	28	792	28.3	63	Ö
1970	Odell Lawson	25	546	21.8	52	0
1971 1972	Carl Garrett	24 16	538 410	22.4 25.6	37 49	0
1973	Mack Herron	41	1092	26.6	t92	1
1974	Mack Herron	28	629	18.0	62	Ö
1975	Allen Carter	32	879	27.5	t99	1
1976	Jess Phillips	14	397	28.4	71	0
	PASS	INTERCE	PTiON	S		
Year	Player	No	Yds	Avg	Lg	TD
1960	Gino Cappelletti	4	68	17.0	24	0
1961	Don Webb	5	153	30.6	59	2
1962 1963	Ross O'Hanley Bob Suci	5 8	83 294	16.6 36.7	28 98	0
1964	Ron Hall	11	148	13.5	50	0
1965	Ron Hall	3	35	11.7	29	0
1966	Ron Hall	6	159	26.5	87	0
1967 1968	Don Webb Leroy Mitchell	4 7	91 41	22.8 5.9	41 20	0
1969	Larry Carwell	4	114	28.5	38	Ö
1970	Daryl Johnson	2	51	25.5	42	0
1971	Larry Carwell	5	72	14.4	t53	1
1972 1973	Honor Jackson Ron Bolton	4 6	133 65	33.3 10.8	55 56	0
1974	Ron Bolton	7	18	2.6	10	0
1975	Ron Bolton	5	33	6.6	15	Ŏ
1976	Mike Haynes	8	90	11.3	28	0
		SCORING	3			
Year	Player	TD	PAT	FG	;	Total
1960	Gino Cappelletti	0	36	8	3	60
1961	Gino Cappelletti	8	48	17		147
1962 1963	Gino Cappelletti Gino Cappelletti	5 2	38 35	20 22		128 113
1964	Gino Cappelletti	7	38	25		155
1965	Gino Cappelletti	9	27	17		132
1966	Gino Cappelletti	6	35	16		119
1967	Gino Cappelletti	3 2	29 26	16 15		95
1968 1969	Gino Cappelletti Gino Cappelletti	0	26 26	14	-	83 68
1970	Jim Nance	7	0	Ġ	-	42
1971	Charlie Gogolak	0	28	12		64
1972	Carl Garrett	5	0			30
1973 1974	Jeff White John Smith	0	21 42	14 16		63 90
1975	John Smith	Ö	33	9		60
1976	John Smith	0	42	15	5	87

PASS RECEIVING

Year	Player	No	Yds	Avg	Lg	TD
1960	Jim Colclough	49	666	13.6	61	9
1961	Gino Cappelletti	45	768	17.1	53	8
1962	Jim Colclough	40	868	21.7	1 78	10
1963	Jim Colclough	42	793	18.8	t56	3
1964	Gino Cappelleti	49	865	17.7	t58	7
1965	Jim Colclough	40	677	16.9	41	3
1966	Art Graham	51	673	13.2	42	4
1967	Art Graham	41	606	14.8	t79	4
1968	Jim Whalen	47	718	15.3	t87	7
1969	Carl Garrett	29	267	9.2	34	2
1970	Ron Sellers	38	550	14.5	48	4
1971	Randy Vataha	51	872	17. 1	t88	9
1972	Reggie Rucker	44	681	15.5	62	3
1973	Reggie Rucker	53	743	14.0	64	3
1974	Mack Herron	38	474	12.5	18	5
1975	Randy Vataha	46	720	15.7	47	6
1976	Andy Johnson	29	343	11.8	53	4

EXTRA POINT SCORERS

Year	Player	PAT Kick	PAT Run	PAT Pass
1960		30 - 32	3 - 4	0 - 0
	Crawford		0 - 0	1 - 1
1961	Cappelletti	48 - 50	1 - 2	0 - 0
1962	Cappelletti	38 - 40	0 - 0	1 - 1
1963		35 - 36	0 - 1	0 - 0
1964	Cappelletti	36 - 36	1 - 1	0 - 0
	Colclough		0 - 0	2 - 2
	Parilli		0 - 2	0 - 0
1965	Cappelletti	27 - 27	0 - 0	0 - 0
1966		35 - 36	0 - 0	0 - 0
	Cappadonna		0 - 0	1 - 1
	Romeo		0 - 0	1 - 1
1967	Cappelletti	29 - 30	0 - 0	0 - 0
	Canale	1 - 1	0 - 0	0 - 0
	Nance		0 - 1	0 - 0
	Parilli		0 - 0	0 - 1
1968	Cappelletti	26 - 26	0 - 0	0 - 0
1969	Cappelletti	26 - 27	0 - 0	0 - 0
	Hammond		1 - 1	0 - 0
	Taliaferro			0 - 1
	Janik			0 - 1
	Team (Bad snap &	0 - 2	0 - 0	0 - 0
	fumble)			
1970	Cappelletti	12 - 13		
	Gogolak	5 - 5		
1971	Gogolak	28 - 28		
	Team (fumble)	0 - 1		
1972	Walker	15 - 15		
	Gogolak	9 - 9		
1973	White	21 - 25		
	Bell	4 - 5		
	Team	0 - 1		
1974	J. Smith	42 - 43		
1975	J. Smith	33 - 33		
1976	J. Smith	42 - 46		
	Zabel	1 - 1		
	Team	0 - 1		
	All Time Totals	5/2 5/0	4 12	6 - 0

EXTRA POINTS BY KICK

News	PAT Made	PAT Att.	Pct.
Name			
Gino Cappelletti	342	353	.969
John Smith	117	122	.959
Charlie Gogolak	42	42	1.000
Jeff White	21	25	.840
Mike Walker	15	15	1.000
Bill Bell	4	5	.800
Justin Canale	1	1	1.000
Team	0	4	.000
Totals	542	567	.955

F G KICKERS YEAR-BY-YEAR

Year	Name	FGM	FGA	PCT.	LG
1960	Gino Cappelletti	8	21	.381	34
	Jim Crawford	0	1	.000	0
	Walter Cudzik	0	1	.000	0
1961	Gino Cappelletti	17	32	.531	46
1962	Gino Cappelletti	20	37	.541	46
1963	Gino Cappelletti	22	38	.578	47
1964	Gino Cappelletti	25	39	.641	51
1965	Gino Cappelletti	17	27	.630	53
1966	Gino Cappelletti	16	32	.500	49
1967	Gino Cappelletti	16	31	.516	45
1968	Gino Cappelletti	15	27	.555	42
1969	Gino Cappelletti	14	34	.412	43
1970	Gino Cappelletti	6	15	.400	41
	Charlie Gogolak	2	7	.286	32
1971	Charlie Gogolak	12	21	.571	51
1972	Charlie Gogolak	6	8	.750	42
	Mike Walker	2	8	.250	36
1973	Bill Bell	1	4	.250	36
	Jeff White	14	25	.560	48
1974	John Smith	16	22	. 72 7	46
1975	John Smith	9	1 7	.529	46
1976	John Smith	15	25	.600	49
Team	Total—17 Years	253	472	.536	-

POINTS BY KICKING

				PAT	PAT	Total
Name	Year	FGM	FGA	Made	Att.	Points
Gino Cappelletti	1964	25	39	36	36	111
Gino Cappelletti	1963	22	38	35	36	101
Gino Cappelletti	1961	17	32	48	50	99
Gino Cappelletti	1962	20	37	38	40	98
John Smith	1974	16	22	42	43	90
John Smith	1976	15	25	42	46	87
Gino Cappelletti	1966	16	32	35	36	83
Gino Cappelletti	1965	1 7	27	27	27	78
Gino Cappelletti	1967	16	31	29	30	77
Gino Cappelletti	1968	15	27	26	26	7 1
Gino Cappelletti	1969	14	34	26	27	68
Charlie Gogolak	1971	12	21	28	28	64
Jeff White	1973	14	25	21	25	63
John Smith	1975	9	17	33	33	60
Gino Cappelletti	1960	8	21	30	32	54
Gino Cappelletti	1970	6	15	12	13	30
Charlie Gogolak	1972	6	8	9	9	27
Mike Walker	19 7 2	2	8	15	15	21
Charlie Gogolak	1970	2	7	5	5	11
Bill Bell	19 73	1	4	4	5	7
Justin Canale	1967	0	0	1	1	1
Jim Crawford	1960	0	1	0	0	0
Walt Cudzik	1960	0	1	0	0	0
Team		0	0	0	4	0
TOTALS (9 Kickers)		238	447	500	521	1214

ALL TIME FIELD-GOAL KICKERS

Kicker	FGM	FGA	Pct.
Gino Cappelletti	176	333	.529
John Smith	40	64	.625
Charlie Gogolak	20	36	.556
Jeff White	14	25	.560
Mike Walker	2	8	.250
Bill Bell	1	4	.250
Jim Crawford	0	1	.000
Walt Cudzik	0	1	.000
Team Totals — 8 kickers	238	447	.532

PATRIOTS ALL-TIME ROSTER

Acks, RonLB	College Illinois	Year(s)
		1972-1973
Adams, BobTE	Pacific	1973-1974
Adams, JuliusDT-DE	Texas Southern	1971-1976
Adams, SamOT	Prairie View	1972-1976
Addison, TomLB	South Carolina Boston College	1960-1967 1962
Allard, DonQB Anderson, BobRB	Colorado	1975
Anderson, RalphS	W. Texas State	1973
Antwine, HoustonDT	Southern Illinois	1961-1971
	Tulsa	1972-1974 1960
	Western Illinois Texas	1971
	Florida State	1963
Bailey, BillRB	Cincinnati	1969
	Texas Southern	1975
Ballou, MikeLB Banks, WillieG	UCLA Alcom A & M	1970 1973
	UCLA	1973-1974
	Southern University	1976
Barnes, RodrigoLB	Rice	1974-1975
	Central Michigan	1960-1961
	Minnesota Houston	1976 1970-1972
	Kansas	1973
	Navy	1965-1967
Bennett, PhilLB	Miami	1960
	Wayne State	1969-1972
	Colorado State Richmond	1970-19 7 1 1960
	Louisville	1976
	Nebraska	1976
Blanchard, DickLB	Tulsa	1972
	Texas A & I	1969-1970
	Norfolk State Louisiana Tech	1972-1975 1966-1968
	Arizona	1973
Bramlett, JohnLB	Memphis State	1969-1970
	Nebraska (Omaha)	1976
	Colorado Florida	1976 1 9 69-1 970
	Syracuse	1960
	Ohio State	1960-1962
	Minnesota	1971-1972
	Syracuse Notre Dame	196 9-1970 1962-1968
	Arkansas State	1975-1976
Burton, RonRB	Northwestern	1960-1965
	North Carolina State	1968
	Clemson State Kansas State	1969
	Kansas State Mississippi State	1975-19 7 6 1965-1968
	Tennessee	1968
Cappadona, BobRB		1966-1967
		1960-1970
	Southern Cal. Southern Cal	1975-1976 1974
		1969-1972
Cash, RickDT		1972-1973
		1968-1 9 69
		1976
	~	1 973 1974
		1967-1969
Cheyunski, Jim LB S	Syracuse	1968-1972
		1960
		1972
		1 974 1971
Cloutier, Dave DB		1964
Cohen, AbeG	Chattanooga	1960
Colclough, JimWR B	Boston College	1960-1968

Name	Position	College	Year(s)
Coleman, Dennis	LB	Mississippi	1971
Conn, Dick		Georgia Boston College	1975-1976 1975
Corcoran, Jim	QB	Maryland	1968
Crabtree, Eric	WR	Pittsburgh	1971
Crawford, Jim Cross, Bob	RB	Wyoming Kilgore Jr. College	1960-1964 1960
Crouthamel, Jake	RB	Dartmouth	1960
Crow, Albert	DT	William & Mary	1960
Crump, Harry		Boston College Purdue	1 96 3 1960-1963
Cudzik, Walt Cunningham, Jay	DB	Bowling Green	1965-1967
Cunningham, Sam	RB	Southern Cal	1973-1976
Cusick, Pete	NT	Ohio State Nebraska	1975 1974
Damkroger, Mau ry Danenhauer, Bill	DE	Emporia	1960
Davis, Jack	G	Maryland	1960
Dawson, BillLB		Florida State	1965
Dee, Bob Delucca, Gerry	OT	Holy Cross Mid. Tennessee State	1960-1967 1960-1964
Dimitroff, Tom	QB	Miami (O)	1960
Discenzo, Tony	OT	Michigan State	1960
Dorsey, Nate Dowling, Brian	QB	Mississippi Valley Yale	1 973 19 72- 19 73
Dressler, Doug	RB	Chico State	1975
Dukes, Mike	LB	Clemson	1964-1965
Du Lac, Bill Dumler, Doug		Eastern Michigan Nebraska	1974-1975 1973-1975
Durko, Sandy	5	Southern Cal	1973-1974
Edmonds, Randy	LB	Georgia Tech	1971
Eisenhauer, Larry Farmer, Lonnie		Boston College Chattanooga	1962-1969 1964-1966
Feacher, Ricky Feldhausen, Paul	WR	Miss. Valley State	1976
Feldhausen, Paul	ОТ	Northland	1968-1969
Felt, DickForte, lke		Brigham Young Arkansas	1962-1966 1976
Foster, Will	LB	E. Michigan	1973-1974
Fox, Tim		Ohio State	1976
Francis, Russ Fraser, Jim		Oregon Wisconsin	1975-1976 1 9 66
Frazier, Charley	WR	Texas Southern	1969-1970
Funchess, Tommy	OT	Jackson State	1968-1970
Fussell, Tom Gallaher, Allen		LSU Southern Cal	1967 1974
Gamble, R. C.		South Carolina State	1968-1969
Gardin, Ron	WR	Arizona	19 71
Garrett, Carl		New Mexico Highlands Gramblina	1969-19 72 1964-1967
Garron, Larry	RB	Western Illinois	1960-1968
Geddes, Bob	LB	UCLA	1973-1975
Germany, Willie Gipson, Paul		Morgan State	1976 1973
Gladieux, Bob	RB	Houston Notre Dame	1973 1969-19 72
Gogolak, Charlie Gonzalez, Noe	K	Princeton	19 70-1972
Gonzalez, Noe	RB	SW Texas State Wisconsin	1974 1974 1975
Graham, Art	WR	Wisconsin Boston College	1974-1975 196 3- 1968
Graham, Milt	OT	Colgate	1961-1963
Graves, White		LSU	1965-1967
Gray, Le on		Jackson State Georgia Tech	1973-1976 1960
Greene, Tom	QB	Holy Cross	1960
Grogan, Steve	QB	Kansas State	1975-1976
Hagen, Halvor Haggerty, Mike	OT-DF	Weber State Miami	1971-1972 1971
Hall, Ron	DB	Missouri Valley	1961-196 7
Hamilton, Ray	DE	Oklahoma	1973-1976
Hammond, Kim Hannah, John		Florida State Alabama	1968-19 70 1973-1976
Hanneman, Craig		Oregon State	1974-1975
Harris, Rickie	DB	Arizona	1971-1972
Hauser, Art Hayman, Conway		Xavier Delaware	1960 1 972
Haynes, Mike		Arizona State	1976
•			

Name		College	Year(s)
Henke, Karl		Tulsa Holy Cross	1969 1965-1966
Hennessey, Tom Herock, Ken		West Virginia	1969
Herron, Mack	RB	Kansas State	1973-1975
Hinton, Eddie		Oklahoma	1974
Hoey, George Howard, Bob		Michigan San Diego State	1 972-1973 1975-1976
Huarte, John		Notre Dame	1966-1967
Hudson, Bill		Clemson	1965
Hunt, Jim Lee Hunt, Kevin		Prairie View Doane	1960-1970 1 973
Hunt, Sam		S. F. Austin	1974-1976
Ilg, Ray		Colgate	1967-1968
Imhof, Martin Jackson, Honor		San Diego State Pacific	1975 197 2-1973
Jacobs, Harry		Bradley	1960-1962
Jacobs, Ray	DT	Howard Payne	1969
Jagielski, Harry	DT	Indiana	1960-1961 1969-1971
Janik, Tom Jenkins, Ed	RB	Texas A & I Holy Cross	1974
Johnson, Andy	RB	Georgia	1974-1976
Johnson, Billy	DB	Nebraska	1966-1969
Johnson, Daryl Johnson, Ellis		Morgan State S. E. Louisiana	1968-1971 1965 -1 966
Johnson, Joe	OE	Boston College	1960-1961
Johnson, Preston		Florida A & M	1968
Jones, Ezell Jordan, Shelby		Minnesota Washington (Mo.)	1969-1970 1975
Kadziel, Ron		Stanford	1972
Kapp, Joe		California	1970
Kecman, Dan Keeton, Durwood		Maryland Oklahoma	1970 1975
Khayat, Ed		Tulane	1966
Kimber, Bill	OE	Florida State	1961
Kiner, Steve King, Claude		Tennessee Houston	1971,1973 1962
King, Steve		Tulsa	1973-1976
Klein, Dick	OT	Iowa State	1961-1962
Knief, Gayle Koontz, Ed		Morningside Catawba	1970 1968
Larson, William		Western Illinois	1960
Lassiter, Ike		St. Augustine's	1970-1971
Lawson, Odell Lee, Robert		Langston Missouri	1970-1971 1960
Lenkaitis, Bill		Penn State	1971-1976
Leo, Bobby		Harvard	1967-1968
Leo, Charlie Lindquist, Paul		Indiana New Hampshire	1960-1962 1961
Livingston, Walt		Heidelberg	1960
Lofton, Oscar		S. E. Louisiana	1960
Long, Charlie Long, Mike		Chattanooga Brandeis	1961-1969 1960
Lott, Billy	RB	Mississippi	1961-1963
Loudd, Rommie Loukas, Angelo		UCLA Northwestern	1961-1962
Lunsford, Mel		Central (O.) State	1 97 0 1973-1976
Maitland, Jack	RB	Williams	1971-1972
Mallory, Irvin		Virginia Union Southern Mississippi	1971 1966-1967
Marsh, Aaron		Eastern Kentucky	1968-1969
Marshall, Al	WR	Boise State	1974
Martin, Donald	СВ	Yale Nahanaha	1973
Massey, Jim		Nebraska Linfield	1973 1974-1975
Mass, Wayne	OT	Miami	1972
Matthews, Henry		Michigan State	1972
May, Art McCall, Bob		Tuskegee Arizona	1971 1973
McKay, Bob	OT	Texas	1976
McComb, Don	DE	Bradley	1960
McCray, Prentice		Arizona State Iowa State	1974-1976 1974
McGee, George	ОТ	Southern	1960
McGee, Tony	DE	Bishop (Tex.)	1974-1976

Name	Position	College	Year(s)
McKinnon, Don		Dartmouth	1963-1964
McMahon, Art		North Carolina State Tampa	1968-19 7 2 1975
McQuay, Leon Meixler, Ed		Boston University	1965
Mildren, Jack	S	Oklahoma	1974
Miller, Al		Boston College	1960
Mirich, Rex Mitchell, Leroy	DR	Northern Arizona Texas Southern	1970 1967-1968
Montler, Mike	OT	Colorado	1969-1972
Moore, Arthur		Tulsa	1973-1976
Moore, Leroy Morris, Jon	DE	Ft. Valley State Holy Cross	1961-1962 1964-1974
Mosier, John	TE	Kansas	1973
Moss, Roland	TE	Toledo	1971
Murphy, Bill Nance, Jim		Cornell	1968
Neighbors, Billy		Syracuse Alabama	1965-1971 1962-1965
Nelson, Steve	LB	North Dakota State	1974-1976
Neumann, Tom		Northern Michigan	1963
Neville, Tommy Nichols, Bob	TE	Mississippi State Boston University	1965-74, 76 1967-1 9 68
Oakes, Don	OT	Virginia Tech	1963-1968
O'Hanley, Ross		Boston College	1960-1965
Osley, Willie		Illinois Jackson State	1974 1969-1972
Owen, Tom		Wichita State	1976
Parilli, Babe		Kentucky	1961-1967
Patrick, Mike Patton, Jerry		Mississippi State Nebraska	1975-1976 1975
Perkins, Willis		Texas Southern	1961
Philpott, Ed		Miami (O)	1967-1971
Phillips, JessPlunkett, Jim		Michigan State Stanford	1976 1971-1975
Pope, Ken		Oklahoma	1974
Porter, Willie	DB	Texas Southern	1968
Price, Kenny	LB	lowa	1971 1971
Pruett, Perry	VB	North Texas State Southern Mississippi	1966-1967
Pyne, George	OT	Olivet	1965
Rademacher, Bill	WR	Northern Michigan State Notre Dame	1969-1970 1961
Ratkowski, Ray Ray, Eddie	RB-P	LSU	1970
Reilly, Kevin	LB	Villanova	1975
Reynolds, Bob		Bowling Green	1972-1973
Reynolds, Tom		San Diego State Grambling	1972 1960
Richardson, Jesse	DT	Alabama	1962-1964
Richardson, Tom		Jackson State	1969-1970
Robotti, Frank	LB-KB LB	Boston College Edinboro State (PA)	1961 1976
Romeo, Tony	TE	Florida State	1962-1967
Romine, Al	DB	Florence State	1961
Rucker Reagie	WR	Penn State Boston University	1971-1973 1971-1974
Rucker, Reggie Rudolph, Jack	LB	Georgia Tech	1960-1965
Sanders, John	S	South Dakota	1974-1976
Sardisco, Tony Satcher, Doug		Tulane Southern Mississippi	1960-1962 1966-1968
Scarpitto, Bob	WR	Notre Dame	1968
Schmidt, Bob	OT	Minnesota	1964
Schottenheimer, Marty Schubert, Steve	WP LB	Pittsburgh UMas s	1969-1970 1974
Schwedes, Gerhardt	RB	Syracuse	1960-1961
Scott, Clarence	DB	Morgan State	1969-1972
Sellers, RonSherman, Tom		Florida State Penn State	1969-19 7 1 1968-1969
Shiner, Dick	QB	Maryland	1973-1974
Shoate, Rod	LB	Oklahoma	1975
Shonta, Chuck Simerson, John		Eastern Michigan Purdue	1960-1967 196 1
Singer Carl	OT	Purdue	1966-1968
Smith, Donnell	DE	Southern Univ.	1973-1974
Smith, Hal	DT	UCLA	1960
Smith, John	K	Southhampton (England)	1974-1976

Name	Position	College	Year(s)
Snyder, Al	WR	Holy Cross	1 96 4
Soltis, Bob	DB	Minnesota	1960-1961
Songin, Ed (Butch)	QB	Boston College	1960-1961
Stenger, Brian	LB	Notre Dame	1973
Stephens, Tom	DE-TE	Syracuse	1960-1964
Stingley, Darryl		Purdue	1973-1976
St. Jean, Lennie	G	Northern Michigan	1964-1973
Stolberg, Eric		Indiana	1 9 71
Striegal, Bill		College of Pacific	1960
Studstill, Pat		Houston	1 972
Sturt, Fred	G	Bowling Green	1976
Suci. Bob	DB	Michigan State	1963
Swanson, Terry	K	Massachusetts	1967-1968
Sweet, Joe	WR	Tennessee State	1974
Sykes, Alfred		Florida A & M	1971
Taliaferro, Mike	QB	Illinois	1968-1971
Tanner, John		Tennessee Tech	1973-1974
Tarver, John	RB	Colorado	1972-1974
Thomas, Donnie		Indiana	1976
Thomas, Gene	RB	Florida A & M	1968
Tipton, Dave		Western Illinois	1975-1976
Toner, Ed		Massachusetts	1967-1970
Towns, Bobby		Georgia	1961
Trull, Don		Baylor	1967
Turner, Bake		Texas Tech	1970
Vataha, Randy		Stangord	1971-1976
Walker, Mike	K	None	1972
Washington, Clyde		Purdue	1960-1961
Watson, Dave		Georgia Tech	1963-1964
Webb, Don		Iowa State	1961-1971
Webster, George		Michigan State	1974-1976
Weisacosky, Ed		Miami	1971-1972
Welch, Claxton		Oregon	1973
Wells, Billy		Michigan State	1960
West, Mel		Missouri	1961
Whalen, Jim		Boston College	1965-1969
White, Harvey		Clemson	1960
White, Jeff		Texas El Paso	1 97 3
White, Jim		Colorado State	1972
Whittingham, Fred		California Poly	1970
Williamson, John (J.R		Louisiana Tech	1968-1970
Wilson, Ed		Arizona State	1965
Wilson, Joe	RB	Holy Cross	1974
Windsor, Bob	TE	Kentucky	1972-1975
Wirgowski, Dennis	DE	Purdue	1970-1972
Witt, Mel	DT	Arlington State	1967-1970
Wright, Elmo	WR	Houston	1975
Yates, Bob	OT-G-C	Syracuse	1960-1965
Yewcic, Tom	P-QB	Michigan State	1961-1966
Zabel, Steve		Oklahoma	1975-1976
•			

20-79-89 RETIRED







HUNT



DEE

Over the 16-year history of the Patriots only three players have been honored by having their jersey numbers retired from active service—No. 20 of kicker/wide receiver Gino Cappelletti; No. 79 of defensive tackle Jimmy Hunt; No. 89 of defensive end Bob Dee.

PATRIOTS WITH "100" GAMES

(REGULAR SEASON ONLY)

Player	Pos.	No. Games	Years Played
Gino Cappelletti	K-WR	153	1960-70
Jim Lee Hunt	DT	147	1960-70
Tommy Neville*	OT	146	1965-76
Len St. Jean	G	140 (c)	1964-73
Houston Antwine	DT	137	1961-71
Don Webb	DB	134	1961-71
Jon Morris	С	131	1964-74
Jimmy Colclough	WR	126	1960-68
Charlie Long	OT	124	1961-69
Larry Eisenhauer	DE	115	1961-69
Bob Dee	DE	112 (c)	1960-67
Tommy Addison	LB	108	1960-67
* donotos still activo			

denotes still active.

(c) denotes consecutive games played.

LAST TIME IT HAPPENED

KICKOFF RETURN FOR TD:

By Patriot: Allen Carter, at Baltimore, 12-21-75 (99 yards)

By Opponent: Greg Pruitt, Cleveland, 11-10-74 (88 yards)

PUNT RETURN FOR TD:

By Patriots: Mike Haynes vs. Denver, 11 -28-76 (62 yards)

By Opponent: Terry Metcalf, at St. Louis, 11-2-75 (69 yards)

INTERCEPTION FOR TD:

By Patriot: Sam Hunt at Tampa, 12-12-76 (68 yards)

By Opponent: Nelson Munsey, at Baltimore, 12-21-75 (30 yards)

FUMBLE RETURN FOR TD:

By Patriot: Steve Grogan vs. NY Jets, 10-18-76 (6 yards)

By Opponent: Greg Butler at NY Jets, 11-21-76 (23 yards)

BLOCKED PUNT RETURNED FOR TD:

By Patriot: Roland Moss vs. Buffalo, 11-14-71 (10 yards)

By Opponent: Frank Emanuel at Miami, 12-8-68 (0 yards)

BLOCKED FG RETURNED FOR TD:

By Patriot: Larry Carwell vs. Cincinnati, 9-17-72 (45 yards)

By Opponent: Lloyd Mumphord at Miami, 12-6-70 (51 yards)

100-YARD RUSHING GAME:

By Patriot: Andy Johnson at Tampa, 12-12-76 (127 yeads)

By Opponent: Benny Malone at Miami, 10-31-76 (119 yards)

100-YARD RECEIVING GAME:

By Patriot: Russ Francis at Pittsburgh, 9-26-76 (139 yards) By Opponent: Bob Chandler, Buffalo, 11-7-76 (104 yards)

TOP DRAFT CHOICES, 1960-75

1960—Ron Burton (RB) Northwestern, territorial pick Gerhard Schwedes (RB) Syracuse; 1961—Tommy Mason (RB) Tulane; 1962 -Gary Collins (TE) Maryland; 1963—Art Graham (WR) Boston College; 1964—Jack Concannon (QB) Boston College; 1965— Jerry Rush (DT) Michigan State; 1966—Karl Singer (OT) Purdue; 1967—John Charles (DB) Purdue; 1968—Dennis Byrd (DT) North Carolina State; 1969—Ron Sellers (WR) Florida State; 1970— Phil Olsen (DT) Utah State; 1971—Jim Plunkett (QB) Stanford; 1972—Tom Reynolds (WR) San Diego State; 1973—John Hannah (G) Alabama, Sam Cunningham (RB) Southern Cal., and Darryl Stingley (WR) Purdue; 1974—Steve Corbett (G) Boston College and Steve Nelson (LB) North Dakota State; 1975—Russ Francis (TE) Oregon; 1976—Mike Haynes (CB) Arizona State, Pete Brock (C) Colorado, Tim Rox (S) Ohio State. 1977—Raymond Clayborn (DB) Texas, Stanley Morgan (WR) Tennessee.

ALL-TIME DRAFT LIST

		- u	
Name		College	Selected
Adams, Dave		Arkansas Texas Southern	27-1963 2-1971
Adams, Julius Ah You, Junior		Arizona State	17-1972
Aldredge, Corwyn		NW Louisiana	5-1965
Alexakos, Steve		San Jose State	9-1969
Alexander, Giles		Tulsa	10b-1977
Allen, Buddy		Utah State William & Mary	1960 7-1964
Alley, T. W Ames, Dave		Richmond	1960
Anderson, Todd		Stanford	17-1976
Archer, Dave		Syracuse	22-1964
Arrington, Dick	G	Notre Dame	4-1965
Asack, Bob		Columbia	22-1962
Ashton, Josh		Tulsa Southern Mississippi	9-1971 2-1966
Avezzano, Joe		Florida State	6-1966
•			
Ballou, Mike		UCLA	3-1970
Balthazar, George		Tennessee A & I UCLA	16-1961 12-1973
Barnes, Bruce		Boston College	11-1964
Bartolameoli, Larry		West Michigan	24-1964
Battle, Charles		Grambling	5b-1974
Battles, Jim		Southern University	7-1966
Beard, Bobby	DB	Auburn	14-1967
Beaudoin, Doug Bell, Nathan		Minnesota Tulane	9-1976 12-1976
Bellino, Joe		Navy	19-1961
Bennett, Phil	RB	Boston College	13-1974
Benson, Brad	G	Penn State	8-1977
Betts, Stu		Northern Michigan	8-1976
Beyrle, Steve		Kansas State Heidelbera	8-1972 1960
Bolton, Ron		Norfolk, State	5a-1972
Booras, Steve		Mesa Jr. College	12-1972
Boudreaux, Jim		Louisiana Tech	2-1966
Bowens, Cecil		Kentucky	14-1974
Boyd, Greg Bradshaw, Jim		San Diego State Chattanooga	6-1976 20-1963
Bramlett, Dennis		Texas-El Paso	11-1970
Brewer, Billy		Mississippi	1960
Brewster, Dennis		BYU	10-1966
Brock, Pete		Colorado	16-1976
Brooks, Perry Brown, Charlie		Southern University Tulsa	7-1976 9-1965
Brown, Cliff		Tuskegee	16-1976
Brown, Fred		Miami	8-1965
Brown, Henry	K-WR	Missouri	10-1970
Brown, Sidney		Oklahoma	3-1977
Buoniconti, Nick Burks, Steve	WP_P	Notre Dame Arkansas State	13-1962 4b-1975
Burton, Ron	HB	Northwestern	1960
Byers, Ken	G	Cincinnati	16-1962
Cyrd, Dennis	DT	North Carolina State	1-1968
Cagle, John	I B	Clemson	14-1969
Callaway, Buster		Texas A & M	9-1973
Canale, Justin		Mississippi State	6-1965
Capp, Dick	DE	Boston College	17-1966
Cappadonna, Bob	DR PB	Northeastern Northeast Oklahoma	3-1965 10-1972
Caraway, Mel Carr, Tom	FB	Bates State	13-1966
Carter, Allen	RB	Southern California	4a-1975
Cason, Rod	T	Angelo State	11-1972
Caston, Brent	DB	Mississippi	7-1966
Chandler, Tom Chamberlain, Dale	e FR	Florida A & M Miami	18-1962 1960
Charles, John	DB	Purdue	1-1967
Cheyunski, James	LB	Syracuse	12-1968
Childs, Clarence	HB	Florida A & M	20-1961
Christman, Don	С	Richmond	24-1962

Name		ı College	Selected
Christopher, Henry		Southern Methodist	1960
Cioco, Lou	G	Boston College	5-1963
Clayborn, Raymond		Texas	1a-1977
Clayton, Don		Murray (KY) State	15-1975
Colleman, Bernard		Bethune-Cookman LSU	15-1976
Colle, Beau		Maryland	8-1965 1-1962
Colichicco, Dan	WR	San Jose State	1960
Concannon, Jack	QB	Boston College	1-1964
Concannon, Jack Congedo, Emanuel	T-G	Villanova	1960
Conley, Brant		Tulsa	15-1969
Corbett, Steve		Boston College	2a-1974
Costict, Ray		Mississippi State	11-1977
Craddock, Nate		Parsons	22-1963
Crate, Walt		Penn Military	23-1962
Craw, Garvie		Michiyan	14-1970
Cummings, Jack		North Carolina State	1960 14-1965
Cunningham, Jay Cunningham, Sam		Bowling Green Southern California	1b-1973
Cusick, Pete	DT	Ohio State	3-1975
obsiek, roid		Sind State	0.770
Dahl, Eric	DR	San Jose State	16-1972
Damkroger, Maury	IR	Nebraska	7-1974
Davis, Charles	RB	Alcorn A & M	3b-1973
Davis, Charles Davis, Dave	T	Harvard	12-1967
Davis, James		Oklahoma	1960
Dawson, Bill	Е	Florida State	19-1964
DeDecker, Darrel		Illinois	23-1961
Dentel, Bob		Miami	15-1963
Devlin, Dennis		Wyoming	10-1969
Dickerson, Charles		Illinois	28-1962 5-1973
Dumler, Doug Dusek, Brad		Nebraska Texas A & M	3-1973 3a-1973
Dye, Pat	T-G	Georgia	1960
Dye, I'di	2)	Ceorgia	1700
Eisenhauer, Larry	т.	Boston College	6-1961
Ellis, Bob	HR	Massachusetts	10-1966
Elmore, Sam		Eastern Michigan	13-1972
Ezell, Billy		LSU	6-1965
Farmer, Lonnie	LB	Chattanooga	20-1964
Farrington, John	WR	Prairie View	1960
Feacher, Ricky		Mississippi Valley State	10-1976
Feldhausen, Paul 🚞		Northern Wisconsin	11-1968
Ferrissi, Ralph		S. Connecticut	13b-1963
Field, Jim		LSU	24-1962
Fincke, Julius		McNeese State	29-1962 30-1962
Finn, John L. Folliard, Tom		Louisville Mississippi State	17-1967
Forte, Ike	RB	Arkansas	2-1976
Foster, Eddie	OT	Oklahoma	12-1974
Foster, Rod		Ohio State	8-1963
Fox, Tim		Ohio State	1c-1976
Francis, Russ	TE	Oregon	1-1975
Frechette, John		Boston College	11-1965
Freeman, Steve	DB	Mississippi State	5b-1975
Fugazzi, Fred	. FB	Missouri Valley	20-1965
Fugere, Dick	LB	Cincinnati	12-1966 1960
Fugler, Max Futon, Charles		LSU Tennessee	16-1968
Funchess, Tom		Jackson State	2-1968
Fussell, Tom		LSU	8-1967
the state of the s	0000		
Gallaher, Allen	OT	Southern California	4-1973
Gallup, Barry	SE	Boston College	11-1969
Gamble, R. C.		South Carolina State	4-1968
Gambrell, Bill		South Carolina	12a-1963
Gardner, Jim	T	Duke	1960
Garnett, Rene		Idaho State New Mexico Highlands	11-1975 3-1969
Garrett, Carl Garrett, J. D.	KD	Gramblina	8-1964
Gaubatz, Dennis		Louisiana State U.	25-1963
Gaunter, Tim		John Carroll	12b-1963

Name		College	Selected
Generalovich, Bryan Gibbons, Tony		Pittsburgh John Carroll	25-1964 15-1964
Gibson, Archie	RB	Utah State	11-1974
Gladieux, Bob		Notre Dame	8-1969
Goerlitz, Gerry		Northern Michigan	17-1962
Goodyear, James		Wake Forest	1960 14-1975
Gossom, Tom		Auburn Boston College	1-1963
Granger, Charles	тт	Southern University	26-1961
Graves, White	DB	LSU	1 <i>7</i> -1965
Grecni, Rich		Ohio University	1960
Green, Charles		Wittenberg Kansas State	13-1965 5a-1975
Gursky, Al		Penn State	27-1962
-			
Hackley, Rick		New Mexico	7-1969
Hall, Bob Hall, Whaley		Brown Mississippi	14-1966 14-1963
Hamilton, Ray	LB	Oklahoma	14-1973
Hankinson, John	QB	Minnesota	7-1965
Hannah, John		Alabama	1a-1973
Hardt, David Harris, Dave		Kentucky Kansas	6-1971 1960
Harris, Wayne		Arkansas	12-1961
Harvard, Bryant		Auburn	28-1961
Harvey, Joe		Northern Michigan	13-1975
Hasselback, Don		Colorado North Carolina	2b-1977 2-1961
Hawkins, Rip		Penn State	2-1961 11a-1963
Haynes, Mike	CB	Arizona State	1a-1976
Henderson, Al		Colorado State	1960
Hettema, Dave		New Mexico	10-1965
Hickman, James Holloway, Condredge		Penn State Tennessee	1960 12b-1975
Horton, Myke	OT	UCLA	17-1975
Horton, Myke		Oregon State	7-1972
Huber, Max		Brigham Young	13-1968
Hudson, Gary Hulz, George	DB	Boston College Southern Mississippi	17-1974
Humenick, Dave	 	Notre Dame	30-1961 23-1964
Hunt, Sam	LB	Stephen F. Austin	15-1974
Huxhold, Terry	T	Wisconsin	27-1961
Ilg, Ray	IR	Colgate	13-1967
Ingram, Mike		Ohio State	31-1962
Irby, Dan	T	Louisiana Tech	6-1966
Ivory, Horace	RB	Oklahoma	2a-1977
Jackson, LeRoy	HR	Western Illinois	2-1962
Jackson, Onree	QB	Alabama A & M	5-1969
Jastrzemski, Steve		Pittsburgh	33-1962
Johnson, Andy	RB	Georgia	5a-1974
Johnson, Bob	DR	Michigan Morgan State	22-1961 8-1968
Johnson, Ellis	HB	SE Louisiana	4-1965
Jones, Bud	WR	Southern Methodist Univ.	1960
Jones, Jim		Central Michigan	13-1976
Jordan, LeRoy	С	Alabama	2-1963
Kacmarek, Don	T-G	North Dakota	1960
Kelly, Dick	G	Georgia	29-1963
Kelly, Jim		Notre Dame Notre Dame	2-1964
Kelly, Tim Kelson, Mike		Notre Dame Arkansas	5-1971 9-1972
Kendon, Matt	DT	Idaho State	12a-1975
Killingsworth, Joe	WR	Oklahoma	17-1970
Klimek, Joel	TE	Pittsburgh	15-1972
Knight, John Koontz, Ed	LB (Valparaiso Catawba	10-1962 17-1968
Kowlowski, Bob	T	Virginia	2-1965
Kranz, Robert	RB	Penn State	1960
Kulbacki, Joe		Purdue	1960
Kutter, Mike	rg (Concordia, MN	16-1973

		College	Selected
Laird, Billy	QB	Louisiana Tech	15-1966
Lakes, Roland		Wichita Muskingum	9-1961 8a-1964
LaLonde, Roger Lardani, Ray	T	Miami (FL)	34-1962
LeRose, Danny	E	Missouri	3-1961
Lawrence, John	. T-G	North Carolina	1960
Lawrence, Tony	Т	Bowling Green	21-1964
Lawson, Odell Leasey, Joe	IR	Langston Oklahoma Alcorn A & M	7-1970 13-1969
Lee, Dave	OE	Louisiana Tech	17a-1965
Lee, Richard	DT	Grambling	12-1969
Leight, Ronald Leo, Robert	DE	Elizabeth City State	17-1971
Leo, Robert Long, Charles	HR	Harvard Chattanooga	7-1967 8-1961
Lowry, Alan	DB	Texas	13-1973
Lucas, Harold	T	Michigan State	3-1966
		-	
McAshan, Eddie	OB	Georgia Tech	17-1973
McCarthy, Pat		Holy Cross	19-1963
McCartney, Ed	LB	Northeast Oklahoma	9-1974
McCormick, Dave		LSU	1-1965
McRae, Benny McDaniel, Otis		Michigan Tuskegee	8-1962
McDowell, Layne	T	luskegee lowa	16-1970 10-1971
McGarry, Nick	TE	Massachusetts	15-1971
McKay, Henry	E	Guilford	14-1968
McKinnon, Don		Dartmouth	10-1963
McMahon, Art McMillan, Ernie	DB	North Carolina State	15-1968 29-1961
memman, Erme	•	IIIIIOIS	27-1701
	_		
Mackey, Dee	E	East Texas State Michigan	1960 17-1962
Maentz, Scott Malone, Bob	T	Louisiana Tech	9-1965
Maltony, Bob	T-G	Purdue	1960
Mangum, John	T	Southern Mississippi	5-1966
Manley, Leon	G	West Texas State	1960
Manning, Cliff Manning, Pete		Hardin-Simmons Wake Forest	1960 1960
Marbury, Kerry	RB	West Virginia	16-1975
Marion, Jay	HB	Wyoming	11-1966
Marsh, Aaron	FL	Eastern Kentucky	2-1968
Mason, Tommy May, Homer	HB	Tulane Texas A & M	1-1961 11-1973
Mazurek, Edward	T	Xavier OH	1960
Mazurek, Jim	G	Syracuse	6-1964
Medlen, Ron	DE	Southern Methodist	6-1967
Meglen, Bill		Utah State	1960
Meixler, Ed Mestnik, Frank		Boston University Marquette	18-1965 1960
Meyers, Ron	E	Villanova	19-1962
Minihane, Robert	T	Boston Unifersity	25-1961
Mitchell, Leroy	FL	Texas Southern	11-1967
Mix, Rox Montgomery, Sam	DR	Southern California Southern	1960 8-1966
Montler, Mike	G	Colorado	2-1969
Morgan, Stanley	WR	Tennessee	1b-1977
Morris, Jon	С	Holy Cross	4-1964
Mueller, Richard	R-DR	Kentucky Grambling	10-1961 17-1969
	.5-50	o. ambing	17-1707
Nance, Jim	FB	Syracuse	19-1965
Neck, Tom	_ HB	LSU	20-1962
Neighbors, Bill	T_	Alabama	6-1962
Nelson, Steve	LB	North Dakota State	2b-1974
Neumann, Tom Neville, Tom Nichols, Bobby	T T	Michigan Mississippi State	17-1963 7-1965
Nichols, Bobby	TE	Boston University	17-1967
Niglio, Dick	_ HB	Yale	26-1964
Nikolai, Irving	WR	Stanford	25-1960
Nocera, Dick	HB	Southern Connecticut Pittsburgh	16-1967 19-1966
Novogratz, Joe	0		17-1700

Name	Position	ı College	Selected
Oakes, Dan		Virginia Tech	21-1961
O'Brien, Dave		Boston College	18-1963
Olsen, Bob	LB	Notre Dame	5-1970
Olsen, Phil Outlaw, John		Utah State Jackson State	1-1970 10-1968
Owens, Buddy		Michigan State	16-1966
Owens, boday		micinguii siuic	10 1700
Pate, Bobby		Presbyterian	1960 16-1964
Pedro, Pete Perkins, Ray		West Texas State Alabama	5-1966
Philpott, Ed		Miami (OH)	4-1967
Pincavage, John		Virginia	18-1966
Plunkett, Jim	QB	Stanford	1-1971
Prestel, Jim	T	Idaho	1960
Preston, Dave		Bowling Green	12-1977 15-1973
Pugh, Condie Pyne, George		Norfolk State Olivet	16-1965
Tylic, Octorge	•	Oliver .	101700
Quehl, David	WR	Holy Cross	14-1976
Ramsey, Chuck		Wake Forest	6-1974
Rasmussen, John Ratkowski, Ray		Wisconsin Notre Dame	10a-1977 17-1961
Ray, Eddie		LSU	4-1970
Reynolds, Bob	T	Bowling Green	4-1963
Reynolds, Tom		San Diego State	2a-1972
Rideout, Ed		Boston College	14-1972
Rodgers, Tom Rodman, John		Kentucky Northwestern	18-1961 12-1971
Rodosevitch, Ted	G	Cincinnati	15-1965
Roero, Greg		New Mexico Highlands	12-1970
Rudolph, Jack		Georgia Tech	1960
Runnels, John		Penn State	10-1967
Rush, Jerry Ruster, Dan		Michigan State Oklahoma	1-1965 10-1973
Salerno, Bob	G	Colorado	1960
Sally, Frank		California	1960
Sarafine, Fazio	С	Pittsburgh	1960
Satcher, Doug	LB	Southern Mississippi	9-1966
Scarpati, Joe		North Carolina State Chattanooga	13-1964 8-1966
Schneider, John	QB	Toledo	7-1968
Schneiss, Dan	TE	Nebraska	11-1971
Schmidt, Roy		Long Beach State	11-1965
Schoolfield, Kent		Florida A & M	15-1970
Schopf, John Schultz, Dick		Michigan Ohio	7-1962 24-1963
Schwedes, Gerhard	RB	Syracuse	1960
Sellers, Ron	SE	Florida State	1-1969
Selmon, Lucious		Oklahoma	16-1974
Shelley, Ronnie	DB	Troy State Bowling Green	13-1970 21-1963
Sherman, Gary Shoate, Rod	LB	Oklahoma	2-1975
Sieminshi, Charles	T	Penn State	14-1962
Silas, Sam		Southern Illinois	6-1963
Simon, Jim	E	Miami	9-1963
Singer, Karl Skinner, George	I	Purdue Arkansas	1-1966 4-1977
Smith, Dennis	DE	Cincinnati	5-1965
Smith, Ken	WR	Arkansas (Pine Bluff)	7-1977
Smithberger, Jim	DB	Notre Dame	5-1968
Snyder, Al		Holy Cross	23-1963
Soergel, Richard Soule, Paul		Oklahoma State Bowdoin	1960 20-1966
Spada, Bob	E	Duke	1960
Standridge, Leon	Е	San Diego State	12-1965
Etem, Bob		Syracuse	25-1962
Stingley, Darryl		Purdue	1c-1973
St. Jean, Leonard Swain, Lewis		Northern Michigan Alabama A & M	9-1964 13-1971
Sykes, Alfred		Florida A & M	14-1971

Name	Position	n College	Selected
Tarkenton, Fran	QB	Georgia	5-1961
Tarver, John	RB	Colorado	7a-1972
Taylor, Charles	НВ	Mississippi	32-1962
Terhes, Paul	QB	Bucknell	7-1961
Thomas, Donnie	LB	Indiana	11-1976
Thornhill, Charlie	DB	Michigan State	9-1967
Thorson, Sherwyn	G	lowa	3-1962
Tiller, Joe	T	Montana State	18-1964
Toner, Ed	G	Massachusetts	3-1966
Townes, Willie	T	Tulsa	1-1966
Trayham, John	НВ	VMI	21-1962
Triplett, Bill	FB	Miami	9-1962
Tullis, Jim	НВ	Florida A & M	26-1963
Tunney, Pete		Occidental	1960
, , , , , , , , , , , , , , , , , , ,			
Underwood, Dan	T	McNeese State	13-1961
Vogel, Bob		Ohio State	3-1963
Vogele, Jerry		Michigan	9-1977
Vuono, Jim	LB	Adams State	16-1969
Wagner, Larry		Vanderbile	1960
Walker, Joe		Albany State	9a-1969
Watson, Dave		Georgia Tech	11b-1963
Weatherly, Jim		Mississippi	12-1965
Webb, Don		lowa State	24-1966
Webster, Jim		Marquette	1960
West, Mel		Missouri	11-1961
Whalen, Jim		Boston College	3-1965
Whaley, Ron	HB	Chattanooga	28-1963
White, Harvey	QB	Clemson	1960
White, Jack		Penn State	9-1966
White, Jim		Colorado State	3a-1973
Wilcox, John		Oregon	1960
Wilemon, Tirey		Southern Methodist	1960
Williams, Lawrence		Texas Tech	7-1975
Williamson, Dick		Alabama	7-1963
Wilson, Jim		Georgia	14-1964
Wingate, Heath		Bowling Green	4-1966
Wirgowski, Dennis		Purdue	9-1970
Wisener, Gary		Baylor	1960
Witt, Melvin		Arlington State	5-1967
Wood, Gary		Cornell	17-1964
Wright, James	QB	Memphis State	14-1961
7 Mil	_	Windston Task	4.1071
Zeno, Mike	6	Virginia Tech	4-1961

BOSTON AND PRO FOOTBALL

Kearney State

16-1971

Pro football goes back more than 50 years in the Boston area, to the Bulldogs who played the 1926 season at Fenway Park. Folding after just one season, Bulldogs II didn't come along for their single season until 1929. In 1932 there was the Boston Braves, changed the name to Boston Redskins for the 1933-36 seasons and then became the Washington Redskins in 1937. The Boston Shamrocks lasted from 1936 thru 1938 and the Boston Bears came in for the 1940 season. The Boston Yanks were on the scene for 1944-48 before becoming the New York Bulldogs for two years, the New York Yanks for two seasons (1950-51), the Dallas Texans in 1952, and what is now the Baltimore Colts in 1953. The Patriots brought pro football back to the area in 1960.

Zikmund, Jim

PATRIOTS ALL-TIME INDIVIDUAL RECORDS

The following records relate to service with the Patriots only.

SERVICE

MOST SEASONS

Gino Cappelletti, 1960-70 Jim Hunt, 1960-70 Houston Antwine, 1961-71 Jon Morris, 1964-74

MOST GAMES

153 Gino Cappelletti, 1960-70 147 Jim Hunt, 1960-70 Len St. Jean, 1964-73 MOST CONSECUTIVE GAMES

152 Gino Cappelletti, 1960-70

SCORING

MOST SEASONS LEADING LEAGUE
5 Gino Cappelletti, 1961, 63-66
MOST POINTS, LIFETIME

MOST POINTS, LIFETIME
1130 Gino Cappelletti, 1960-70
276 Jim Nance, 1965-71

MOST POINTS, SEASON
155 Gino Cappelletti, 1964 (7-td, 38-xp*, 25-fg)
147 Gino Cappelletti, 1961 (8-td, 48-xp, 25-fg)

**Selvidappen Attack Point Parish Cappelletti, 1961 (8-td, 48-xp, 25-fg)

*includes one two-point conversion
MOST POINTS, GAME

28 Gino Cappelletti, vs. Hou., Dec. 18, 1965 (2-td, 4-xp, 4-fg)
24 Gino Cappelletti, vs. Buff., Nov. 15, 1964 (3-td, 6-xp*)

*includes one two-point conversion

MOST CONSECUTIVE GAMES SCORING
24 Cino Consultation 1965 69

31 Gino Cappelletti, 1966-68 28 John Smith, 1975-76

TOUCHDOWNS

MOST TOUCHDOWNS, LIFETIME

MOST TOUCHDOWNS, LIFETIME

46 Jim Nance, 1965-71 (45-r, 1-p)
42 Gino Cappelletti, 1960-70 (42-p)
Larry Carron, 1960-68 (15-r, 26-p, 1rt)

MOST TOUCHDOWNS, SEASON

13 Steve Grogan, 1976 (12-r, 1-f)
12 Mack Herron, 1974 (7-r, 5-p)

MOST TOUCHDOWNS, GAME
3 Billy Lott, vs. Buff., Oct. 22, 1961 (3-p)
Billy Lott, vs. Buff., Oct. 22, 1961 (2-r, 1-p)
Larry Garron, vs. Oak., Oct. 16, 1964 (1-r, 2-p)
Gino Cappelletti, vs. Buff., Nov. 15, 1964 (3-p)
Larry Garron, vs. S. D., Oct. 23, 1966 (1-r, 2-p)
Jim Whalen, vs. Miami, Oct. 15, 1967 (3-p)
Sam Cunningham at Buffalo, Oct. 20, 1974 (3-r)
Mack Herron vs. Buffalo, Nov. 3, 1974 (1-r, 2-p)
Sam Cunningham at Buffalo, Nov. 3, 1975 (2-r, 1-p)

POINTS AFTER TOUCHDOWN (KICKS)

MOST ATTEMPTS, LIFETIME
353 Gino Cappelletti, 1960-70
122 John Smith, 1974-76

MOST ATTEMPTS, SEASON
50 Gino Cappelletti, 1961
46 John Smith, 1976

MOST ATTEMPTS, GAME
7 Gino Cappelletti, vs. Buff., Oct. 22, 1961
7 John Smith, vs. Oakland, Oct. 3, 1976

MOST MADE, LIFETIME
342 Gino Cappelletti, 1960-70
117 John Smith, 1974-76

MOST MADE, SEASON
48 Gino Cappelletti, 1961
42 John Smith, 1974 and 1976

1961

MOST MADE, GAME
7 Gino Cappelletti, vs. Buff., Oct. 22, 1961
6 Gino Cappelletti, vs. Den., Sept. 16, 1961
Gino Cappelletti, vs. Hou., Nov. 1, 1963
John Smith, vs. Oak., Oct. 3, 1976
John Smith, vs. Balt., Oct 6, 1974
MOST CONSECUTIVE PATS
106 Cino Cappelletti, 1963 66

106 Gino Cappelletti, 1963-66

FIELD GOALS

MOST SEASONS LEADING LEAGUE, ATTEMPTS 3 Gino Cappelletti, 1961, 63-64 MOST ATTEMPTS, LIFETIME

333 Gino Cappelletti, 1960-70
64 John Smith, 1974-76
MOST ATTEMPTS, SEASON
39 Gino Cappelletti, 1964
38 Gino Cappelletti, 1963
MOST ATTEMPTS, GAME
7 Gino Cappelletti, 1963

7 Gino Cappelletti, vs. S.D., Sept. 20, 1964
Gino Cappelletti, vs. Buff., Sept. 24, 1967
Gino Cappelletti, vs. Cin., Nov. 16, 1969
6 Gino Cappelletti, vs. Cin., Nov. 16, 1969
6 Gino Cappelletti, vs. Den., Oct. 4, 1964
Gino Cappelletti, vs. Hou., Dec. 18, 1965
MOST SEASONS LEADING LEAGUE (MADE)

MOST SEASONS LEADING LEAGUE (MADE)
3 Gino Cappelletti, 1961, 63-64

MOST MADE, LIFETIME
176 Gino Cappelletti, 1960-70
40 John Smith, 1974-76

MOST MADE, SEASON
25 Gino Cappelletti, 1964
22 Gino Cappelletti, 1963

MOST MADE, GAME
6 Gino Cappelletti, vs. Den., Oct. 4, 1964
4 done 9 times
Last: John Smith at San Diego, Nov. 9, 1975

MOST MADE, GAME (NO MISSES)

MOST MADE, GAME (NO MISSES)
6 Gino Cappelletti, vs. Den., Oct. 4, 1964
MOST CONSECUTIVE GAMES MADE

11 Gino Cappelletti, Nov. 1, 1963 to Oct. 9, 1964 LONGEST FIELD GOAL MADE 53 Gino Cappelletti, vs. N.Y. Jets, Nov. 28, 1965 51 Gino Cappelletti, vs. Denver, Nov. 20, 1964 Charlie Gogolak, vs. Miami, Oct. 17, 1971

MISCELLANEOUS SCORING

FIELD GOAL RETURN FOR TD

91 Ron Burton, vs. Den., Nov. 11, 1962 (TD) BLOCKED FIELD GOAL RETURN

45 Larry Carwell, vs. Cinci., Sept. 17, 1971 (TD) BLOCKED PUNT FOR TD

Leroy Moore vs. Oakland, Nov. 17, 1961 Don Webb vs. San Diego, Dec. 17, 1961 20

SAFETY

Team vs. LA Chargers, Oct. 28, 1960
Team vs. Kansas City, Nov. 17, 1963
Jack Rudolph at Houston, Dec. 8, 1963
Jack Rudolph vs. Denver, Nov. 20, 1964
Jay Cunningham at San Diego, Oct. 31, 1965
Team vs. Houston, Dec. 18, 1965 (ball out of end zone)
Nick Buoniconti vs. Houston, Nov. 5, 1967
Jim Hunt vs. Buffalo, Dec. 9, 1967
Doug Satcher, vs. Cincinnati, Dec. 1, 1968
Daryl Johnson at Cincinnati, Nov. 16, 1969
Ezell Jones at Miami, Nov. 30, 1969 (at Tampa)
Steve Kiner at Houston, Nov. 25, 1973
(NOTE: See fumble section for scoring on fumbles)

RUSHING **ATTEMPTS**

MOST SEASONS LEADING LEAGUE, ATTEMPTS
3 Jim Nance, 1966-67, 69
MOST ATTEMPTS, LIFETIME

1323 Jim Nance, 1965-71 763 Larry Garron, 1960-68 MOST ATTEMPTS, SEASON 299 Jim Nance, 1966 269 Jim Nance, 1967

MOST ATTEMPTS, GAME

38 Jim Nance, vs. Oak., Oct. 30, 1966 (208 yards)

34 Jim Nance, vs. Buff., Sept. 24, 1967 (185 yards)

RUSHING YARDAGE

MOST SEASONS LEADING LEAGUE, YARDAGE

MOST

MOST SEASONS LEADING LEAGUE, YARDAWE
2 Jim Nance, 1966-67

MOST YARDS GAINED, LIFETIME
5323 Jim Nance, 1965-71
2981 Larry Garron, 1960-68

MOST YARDS GAINED, SEASON
1458 Jim Nance, 1966
1216 Jim Nance, 1967

MOST YARDS GAINED (GAME)
208 Jim Nance, vs. Oak., Oct. 30, 1966 (38 att)
185 Jim Nance, vs. Buff., Sept. 24, 1967 (34 att)

LONGEST

LONGEST

85 Larry Garron, vs. Buff., Oct. 22, 1961 (td) 80 Carl Garrett, vs. Miami, Nov. 9, 1969 (td)

AVERAGE GAIN RUSHING

HIGHEST AVG. GAIN, LIFETIME (450 ATTS)

4.25 Sam Cunningham, 1973-76 (662-2817) 4.02 Jim Nance, 1965-71 (1,323-5,323) 3.93 Larry Garron, 1960-68 (759-2,981)

HIGHEST AVG. GAIN, SEASON (100 ATTS) 5.59 Don Calhoun, 1976 (129-721) 5.04 Carl Garrett, 1969 (137-691)

HIGHEST AVG. GAIN, GAME (10 ATTS)
11.60 Larry Garron, vs. Buff., Oct. 22, 1961 (10-116)
11.36 Sam Cunningham, at Buffalo Oct. 20, 1974

RUSHING TOUCHDOWNS

MOST SEASONS LEADING LEAGUE

1 Jim Nance, 1966

MOST TOUCHDOWNS, LIFETIME

45 Jim Nance, 1965-71 22 Sam Cunningham, 1973-76 22

MOST TOUCHDOWNS, SEASON

12 Steve Grogan, 19 11 Jim Nance, 1966

MOST TOUCHDOWNS, GAME
3 Sam Cunningham at Buffalo, Oct. 20, 1974

by many players Last: Andy Johnson at Tampa, Dec. 12, 1976

PASSING ATTEMPTS

MOST ATTEMPTS, LIFETIME
2413 Vito (Babe) Parilli, 1961-67

1503 Jim Plunkett, 1971-75 MOST ATTEMPTS, SEASON 473 Vito (Babe) Parilli, 1964 426 Vito (Babe) Parilli, 1965

MOST ATTEMPTS. GAME

50 Vito (Babe) Parilli, vs. N.Y. Jets, Nov. 14, 1965 48 Tom Sherman, vs. K.C., Nov. 17, 1968

COMPLETIONS

MOST COMPLETIONS, LIFETIME
1140 Vito (Babe) Parilli, 1961-67
729 Jim Plunkett, 1971-75
MOST COMPLETIONS, SEASON
228 Vito (Babe) Parilli, 1964
193 Jim Plunkett, 1973
MOST COMPLETIONS, GAME
25 Ed (Butch) Soncin, vs. Dall. Texans, Nov. 18, 1960
Vito (Babe) Parilli, vs. K.C., Nov. 17, 1963
Vito (Babe) Parilli, vs. Oak., Oct. 16, 1964
Steve Grogan, at Buffalo, Nov. 23, 1975
22 Vito (Babe) Parilli, vs. N.Y. Jets, Nov. 14, 1965

PASSING EFFICIENCY (Pct.)

MOST SEASONS LEADING LEAGUE

1 Vito (Babe) Parilli, 1961 HIGHEST EFFICIENCY, LIFETIME (500 ATTEMPTS)

. 4950 Steve Grogan, 1975-76 .4850 Jim Plunkett, 1971-75 HIGHEST EFFICIENCY, SEASON (QUALIFIERS) .553 Vito (Babe) Parilli, 1962 .525 Vito (Babe) Parilli, 1961

HIGHEST EFFICIENCY, GAME (20 ATTEMPTS)
.800 Vito (Babe) Parilli, vs. Miami, Oct. 15, 1967 (20-16)
.714 Ed (Butch) Songin, vs. Dall. Texans, Nov. 18, 1960 (35-25)

PASSING YARDAGE

MOST SEASONS LEADING LEAGUE Vito (Babe) Parilli, 1964

MOST YARDS, LIFETIME 16,747 Vito (Babe) Parilli, 1961-67 9,932 Jim Plunkett, 1971-75

MOST YARDS, SEASON 3,465 Vito (Babe) Parilli, 1964 2,721 Vito (Babe) Parilli, 1966

MOST YARDS, GAME
422 Vito (Babe) Parilli, vs. Oak., Oct. 16, 1964
379 Vito (Babe) Parilli, vs. N.Y. Jets, Dec. 17, 1966

LONGEST COMPLETION

88 Jim Plunkett, vs. Balt., Dec. 19, 1971 (to Randy Vataha-td)

87 Tom Sherman, vs. N.Y. Jets, Oct. 27, 1968 (to Jim

TOUCHDOWNS (Passing)

MOST SEASONS LEADING LEAGUE

Whalen-td)

Vito (Babe) Parilli, 1964

MOST TOUCHDOWNS, LIFETIME

132 Vito (Babe) Parilli, 1961-67 62 Jim Plunkett, 1971-75

MOST TOUCHDOWNS, SEASON 31 Vito (Babe) Parilli, 1964 22 Ed (Butch) Songin, 1960

MOST TOUCHDOWNS, GAME
5 Vito (Babe) Parilli, vs. Buff., Nov. 15, 1964
Vito (Babe) Parilli, vs. Miami, Oct. 15, 1967
4 Ed (Butch) Songin, vs. Den., Sept. 16, 1961
Vito (Babe) Parilli, vs. Oak., Oct. 16, 1964
Jim Plunkett, vs. Buff., Nov. 14, 1971

HAD INTERCEPTED

MOST SEASONS LEADING LEAGUE (FEWEST)

Vito (Babe) Parilli, 1961 (tied) Ed (Butch) Songin, 1961 (tied)

MOST SEASONS LEADING LEAGUE (MOST) Vito (Babe) Parilli, 1964 (tied)

FEWEST HAD INTERCEPTED, LIFETIME (500 ATTEMPTS)
24 Ed (Butch) Songin, 1960-61
40 Steve Grogan, 1975-76

MOST HAD INTERCEPTED, LIFETIME 138 Vito (Babe) Parilli, 1961-67

FEWEST HAD INTERCEPTED, SEASON (QUALIFIERS)

8 Vito (Babe) Parilli, 1962 (253 att)

9 Vito (Babe) Parilli, 1961 (198 att)

Ed (Butch) Songin, 1961 (212 att)

MOST HAD INTERCEPTED, SEASON 27 Vito (Babe) Parilli, 1964 26 Vito (Babe) Parilli, 1965

FEWEST HAD INTERCEPTED, GAME (MOST ATTEMPTS)

Ed (Butch) Songin, vs. Hou., Dec. 18, 1960 (43 att) Jim Plunkett, at Miami, Dec. 15, 1974 (41 att.) Myron (Mike) Taliaferro, vs. Balt., Oct. 4, 1970 (38 att)

MOST HAD INTERCEPTED, GAME
6 Vito (Babe) Parilli, vs. Den., Sept. 3, 1967
5 Vito (Babe) Parilli, vs. N.Y. Jets, Oct. 31, 1964
Vito (Babe) Parilli, vs. Buff., Sept. 11, 1965
Myron (Mike) Taliaferro, vs. N.Y. Jets, Oct. 27, 1968
Steve Grogan, at Baltimore, Dec. 21, 1975

MOST CONSECUTIVE ATTEMPTS, NONE INTERCEPTED
128 Ed (Butch) Songin, 1960-61
105 Ed (Butch) Songin, 1960

LOWEST PERCENTAGE OF INTERCEPTIONS, SEASON 3.2 Vito (Babe) Parilli, 1962 (8-253) 3.8 Ed (Butch) Songin, 1960 (15-392)

PASS RECEPTIONS

MOST RECEPTIONS, LIFETIME

292 Gino Cappelletti, 1960-70 283 Jim Colclough, 1960-68

MOST RECEPTIONS, SEASON

Reggie Kucker, 1973 Art Graham, 1966

Randy Vataha, 1971

MOST RECEPTIONS, GAME

Art Graham, vs. K.C., Nov. 20, 1966 (134 yards) Tony Romeo, vs. K.C., Nov. 17, 1963 (149 yards)

MOST CONSECUTIVE GAMES, RECEPTIONS 42 Jim Colclough, 1960-63 27 Gino Cappelletti, 1961-63

RECEPTION YARDAGE

MOST YARDS, LIFETIME 5,001 Jim Colclough, 1960-68 4,589 Gino Cappelletti, 1960-70

MOST YARDS, SEASON 872 Randy Vataha, 1971 868 Jim Colclough, 1962

MOST YARDS, GAME 167 Art Graham, vs. Hou., Nov. 6, 1964 (8) 158 Ron Sellers, vs. Hou., Dec. 14, 1969 (3) .5/ 158

LONGEST RECEPTION 88 Randy Vata

Randy Vataha, vs. Balt., Dec. 19, 1971 (from Jim Plunkett-td)

87 Jim Whalen, vs. N.Y. Jets, Oct. 27, 1968 (from Tom Sherman-td)

AVERAGE GAIN

HIGHEST AVG. GAIN, LIFETIME (150 MIN.) 17.7 Jim Colclough, 1960-68 (283-5,001) 17.2 Randy Vataha, 1971-76 (178-3055)

HIGHEST AVG. GAIN, SEASON (35 MIN.) 21.7 Jim Colclough, 1962 (40-868) 18.4 Gino Cappelletti, 1965 (37-680)

HIGHEST AVG. GAIN, GAME (4 MIN.)
35.5 Jim Colclough, vs. N.Y. Jets, Oct. 6, 1962 (4-142)
35.0 Aaron Marsh, vs. N.Y. Jets, Sept. 22, 1968 (4-140)

TOUCHDOWNS RECEIVING

MOST TOUCHDOWNS, LIFETIME 42 Gino Cappelletti, 1960-39 Jim Colclough, 1960-68

1960-70

MOST TOUCHDOWNS, SEASON

Jim Colclough, 1962 Jim Colclough, 1960-61 Gino Cappelletti, 1965 Randy Vataha, 1971

MOST TOUCHDOWNS, GAME
3 Billy Lott, vs. Buff., Oct. 22, 1961
Gino Cappelletti, vs. Buff., Nov. 15, 1964
Jim Whalen, vs. Mia., Oct. 15, 1967

INTERCEPTIONS BY

MOST INTERCEPTIONS, LIFETIME 27 Ron Hall, 1961-67 24 Nick Buoniconti, 1962-68

MOST INTERCEPTIONS, SEASON 11 Ron Hall, 1964 8 Bob Suci, 1963

Mike Haynes, 1976

MOST INTERCEPTIONS, GAME
3 Gino Cappelletti, vs. Oak., Oct. 16, 1960
Ross O'Hanley, vs. Hou., Nov. 18, 1962
Ron Hall, vs. S.D., Sept. 20, 1964
Nick Buoniconti, vs. Buff., Oct. 20, 1968
Mike Haynes at N.Y. Jets, Nov. 21, 1976

MOST CONSECUTIVE GAMES

Mike Haynes, 1976

By Eight Players

INTERCEPTION YARDAGE

MOST YEARS LEADING LEAGUE

1 Bob Suci, 1963 MOST YARDS, LIFETIME 476 Ron Hall, 1961-67 366 Don Webb, 1961-62, 64-71

MOST YARDS, SEASON

277

Bob Suci, 1963 Prentice McCray, 1976 182

MOST YARDS, GAME

Prentice McCray, at N.Y. Jets, Nov. Bob Suci, vs. Hou., Nov. 1, 1963 (2) Nov. 21, 1976 (2)

110

LONGEST RETURN 98 Bob Suc

Bob Suci, vs. Hou., Nov. 1, 1963 (TD) Ron Hall, vs. Den., Sept. 18, 1966

INTERCEPTION TOUCHDOWNS

MOST TOUCHDOWNS, LIFETIME
2 John Charles, 1967-69
Bob Suci, 1963
Don Webb, 1961-62, 64-71
Prentice McCray, 1976

MOST TOUCHDOWNS, SEASON
2 Don Webb, 1961
Bob Suci, 1963
Prentice McCray, 1976

MOST TOUCHDOWNS, GAME
2 Prentice McCray at N.Y. Jets, Nov. 21, 1976

PUNTING PUNTS

MOST PUNTS, LIFETIME

377 Tom Yewcic, 1961-67 243 Tom Janik, 1969-71 MOST PUNTS, SEASON

Tom Janik, 1971 Tom Janik, 1970

MOST PUNTS, GAME

11 Jim Fraser, vs. N.Y. Jets, Oct. 2, 1966
10 Tom Greene, vs. Hou., Dec. 18, 1960
Tom Yewcic, vs. Buff., Dec. 1, 1963
Tom Yewcic, vs. Buff., Nov. 15, 1964
Bob Scarpitto, vs. Oak., Oct. 6, 1968

PUNTING YARDAGE

MOST YARDS, LIFETIME 14,553 Tom Yewcic, 1 9,516 Tom Janik, 19 Tom Yewcic, 1961-67 Tom Janik, 1969-71

MOST YARDS, SEASON 3,364 Tom Janik, 1970 3,249 Tom Janik, 1971

MOST YARDS, GAME 436 Bob Scarpitto, vs. Oak., Oct. 6, 1968 (10) 417 Tom Yewcic, vs. Buff., Nov. 15, 1964 (10)

LONGEST PUNT 87 Bob

Bob Scarpitto, vs. Den., Sept. 29, 1968 Jim Fraser, vs. Den., Sept. 18, 1966

AVERAGE YARDAGE

HIGHEST AVERAGE, LIFETIME (100 PUNTS)

40.0 Terry Swanson, 1967-68 (127) 39.4 Mike Patrick 1975-76 (150)

HIGHEST AVERAGE, SEASON (QUALIFIERS)
41.5 Tom Janik, 1969
41.8 Tom Yewcic, 1965

HIGHEST AVERAGE, GAME (4 PUNTS)
50.8 Terry Swanson, vs. Cin., Dec. 1, 1968 (4)
48.8 Tom Yewcic, vs. Den., Sept. 29, 1963 (4)

PUNT RETURNS

MOST SEASONS LEADING LEAGUE (RETURNS)

Fred Bruney, 1961 Ron Burton, 1962

MOST PUNT RETURNS, LIFETIME

74 Mack Herron, 1973-7 56 Ron Burton, 1960-65

MOST PUNT RETURNS, SEASON 45 Mike Haynes, 1976 35 Mack Herron, 1974

MOST PUNT_RETURNS, GAME

6 Fred Bruney, vs. Buff., Sept. 23, 1961 Ron Burton, vs. Oak., Sept. 13, 1964 Mack Herron vs. Cleveland, Nov. 10, 1974 5 Ron Burton, vs. S.D., Dec. 17, 1961 Billy Johnson, vs. K.C., Nov. 17, 1968

MOST PUNT RETURNS TD, CAREER

Mike Haynes, 1976

MOST PUNT RETURNS, TD, GAME

1 Mike Haynes vs. Buff., Nov. 7, 1976
Mike Haynes vs. Den., Nov. 28, 1976

PUNT RETURN YARDAGE

MOST YARDS, LIFETIME 888 Mack Herron, 1973-75 608 Mike Haynes, 1976

MOST YARDS, SEASON 608 Mike Haynes, 1976 517 Mack Herron, 1974

MOST YARDS, GAME
156 Mike Haynes vs. Buff., Nov. 7, 1976
126 Billy Johnson, vs. Hou., Nov. 5, 1967

LONGEST PUNT RETURN

Mike Haynes, vs. Buff., Nov. 7, 1976 Mack Herron vs. Baltimore, Oct. 6, 1974 89

AVERAGE YARDAGE

HIGHEST AVERAGE RETURN, LIFETIME (20 RETURNS)
12.0 Mack Herron, 1973-75 (74-888)
11.3 Carl Garrett, 1969-72 (43-487)

HIGHEST AVERAGE RETURN, SEASON (QUALIFIERS)
14.8 Mack Herron, 1974
10.8 Mack Herron, 1973

HIGHEST AVERAGE RETURN, GAME (3 RETURNS)

39.0 Mike Haynes vs. Buff., Nov. 7, 1976 (4) 33.0 Mike Haynes vs. Den., Nov. 28, 1976 (3)

TOUCHDOWNS ON PUNT RETURNS

None

KICKOFF RETURNS

MOST KICKOFF RETURNS, LIFETIME 92 Carl Garrett, 1969-72 89 Larry Garron, 1960-68

MOST KICKOFF RETURNS, SE 41 Mack Herron, 1973 36 Willie Porter, 1968 SEASON

MOST KICKOFF RETURNS, GAME

Willie Porter, vs. N.Y. Jets, Sept. 22, 1968

by many players.
Last: Allen Carter, at Baltimore, Dec. 21, 1975

KO RETURN YARDAGE

MOST YARDS, LIFETIME

2,299 Larry Garron, 1960-68 2,251 Carl Garrett, 1969-1972

MOST YARDS, SEASON

1,092 Mack Herron, 1973 879 Allen Carter, 1975

MOST

YARDS, GAME 206 Allen Carter, at Baltimore, Dec. 21, 175 Carl Garrett, vs. Buff., Oct. 11, 1969

LONGEST KICKOFF RETURN

Allen Carter, at Balt., Dec. 21, 1975 (TD Larry Garron, vs. Buff., Nov. 3, 1962 (TD)

AVERAGE YARDAGE

HIGHEST AVERAGE RETURN, LIFETIME \20 RETURNS)
27.5 Allen Carter, 1975 (32-879)
25.8 Larry Garron, 1960-68, (89-2,299)

HIGHEST AVERAGE RETURN, SEASON (QUALIFIERS) 1962

28.6 Larry Garron, 1962 28.3 Carl Garrett, 1969

HIGHEST AVERAGE RETURN, GAME (3 RETURNS)
49.3 Ron Burton, vs. Dall. Texans, Nov. 3, 1961
46.0 Mack Herron, vs. S.D., Dec. 2, 1973 (3)

TOUCHDOWNS (Kickoff Returns)

MOST TOUCHDOWNS, LIFETIME

Larry Garron, 1960-68 Ron Burton, 1960-65

Mack Herron, 1973-75 Allen Carter, 1975 MOST TOUCHDOWNS, SEASON

Ron Burton, 1961

Allen Carter, 1975 Larry Garron, 1961 Larry Garron, 1962 Mack Herron, 1973

MOST TOUCHDOWNS, GAME

1 Larry Garron, vs. Hou., Oct. 13, 1961 (89 yards)
Ron Burton, vs. Dall. Texans, Nov. 3, 1961 (91 yards)
Larry Garron, vs. Buff., Nov. 3, 1962 (95 yards)
Mack Herron, vs. S.D., Dec. 2, 1973 (92 yards)
Allen Carter, at Baltimore, Dec. 21, 1975 (99 yards)

FUMBLES

MOST FUMBLES, LIFETIME 42 Vito (Babe) Parilli, 19 37 Larry Garron, 1960-68

MOST FUMBLES, SEASON
12 Mack Herron, 1974
Sam Cunningham, 1975
10 Jim Nance, 1967 Sam Cunningham, 1973

MOST FUMBLES, GAME

4 Vito (Babe) Parilli, vs. Den., Nov. 6, 1966

3 Tom Yewcic, vs. Oak., Dec. 16, 1962

Tom Yewcic, vs. N.Y. Jets, Oct. 5, 1963

Mack Herron vs. Cleveland, Nov. 10, 1974

Mack Herron at Balt., Nov. 24, 1974

Mack Herron, at N.Y. Jets, Oct. 5, 1975

Sam Cunningham at Buff., October 24, 1976

OWN RECOVERIES

MOST RECOVERED, LIFETIME 19 Vito (Babe) Parilli,

1961-67

12 Larry Garron, 1960-68

MOST RECOVERED, SEASON
6 Vito (Babe) Parilli, 1963
5 Vito (Babe) Parilli, 1964

MOST RECOVERED, GAME

2 Larry Garron, vs. Den., Sept. 21, 1962
Vito (Babe) Parilli, vs. S.D., Sept. 14, 196:
Vito (Babe) Parilli, vs. K.C., Oct. 23, 1964
Mack Herron, vs. Miami, Oct. 28, 1973
Mack Herron vs. Cleveland, Nov. 10, 1974

OPPONENTS' RECOVERIES

MOST RECOVERED, LIFETIME 15 Jim Hunt, 1960-70 13 Bob Dee, 1960-67

MOST RECOVERED, SEASO!! 5 Bob Dee, 1961 4 Jack Rudolph, 1960 1964

Larry Eisenhauer, 1 John Sanders, 1975

MOST RECOVERED, GAME
2 By 14 Players
Last: Tim Fox at Buff., Oct. 24, 1976

FUMBLE RETURN YARDAGE

MOST YARDS, LIFETIME 82 Don Webb, 1961-62, 64-71 67 Jim Hunt, 1960-70 MOST YARDS, SEASON 52 Chuck Shonta, 1960 51 Jim Hunt, 1968

51 Jim Hunt, 1968
YARDS, GAME
52 Chuck Shonta, vs. N.Y. Titans, Sept. 17, 1960 (1-opp)
51 Jim Hunt, vs. Hou., Dec. 15, 1968 (1-opp)

LONGEST RETURN 52 Chuck Shonta, vs. N.Y. Titans, Sept. 17, 1960 (TD) 51 Jim Hunt, vs. Hou., Dec. 15, 1968

MOST

TOUCHDOWNS (On Fumbles)

OWN FUMBLES RECOVERED FOR TD

Five Players

Last: Steve Grogan vs. N.Y. Jets, Oct. 18, 1976 (6 yds.)

OPPONENTS' FUMBLES RECOVERED FOR TD

Eight Players

Last: Ray Hamilton at St. Louis, Nov. 2, 1975 (23 yds.)

PATRIOTS ALL-TIME TEAM RECORDS

OFFENSE VICTORIES

MOST VICTORIES, SEASON

1976

1964 10

MOST CONSECUTIVE VICTORIES

1976 1974, 1964

SCORING

MOST POINTS, SEASON 413 1961

413 1976 376

FEWEST POINTS, SEASON

149 229 1970

1968

MOST POINTS, GAME
52 Buffalo, Oct. 22, 1961
48 Oakland, Oct. 3, 1976

FEWEST POINTS, GAME (SHUTOUT) 10 times

Last: Houston, Sept. 21, 1975

MOST POINTS, EACH QUARTER

1st: 21 at Miami, Dec. 15, 1974
2nd: 24 Cincinnati, Dec. 1, 1968
Denver, Nov. 28, 1976
3rd: 22 Dallas, Nov. 18, 1960
4th: 22 Oakland, Oct. 16, 1964

MOST CONSECUTIVE GAMES, SCORING 42 1963 (Sept. 8) through 1965 (Dec. 18)

MOST TOUCHDOWNS, SEASON

52 1961 52 1961 48 1976

TOUCHDOWNS, SEASON **FEWEST**

18 1970

26 1968

MOST TOUCHDOWNS, GAME 7 Buffalo, Oct. 22, 1961 Oakland, Oct. 3, 1976

MOST POINTS AFTER TOUCHDOWN, SEASON

1961 48

43 1976

FEWEST POINTS AFTER TOUCHDOWN, SEASON 1970

17 26 1968

MOST POINTS AFTER TOUCHDOWN, GAME

Buffalo, Oct. 22, 1961 Many times

Last: vs. Oakland, Oct. 3, 1976

MOST FIELD GOALS ATTEMPTED, SEASON 39 1964

38 1963

FEWEST FIELD GOALS ATTEMPTED, SEASON 1972 1975 16 17

MOST FIELD GOALS ATTEMPTED GAME

San Diego, Sept. 20, 1964 Buffalo, Sept. 24, 1967 Cincinnati, Nov. 16, 1969 New York Jets, Sept. 27, 1964 Denver, Oct. 4, 1964

Denver, Oct. 4, 1964 Houston, Dec. 18, 1965

MOST FIELD GOALS MADE, SEASON

1964 1963

FEWEST FIELD GOALS MADE, SEASON

1960, 1970, 1972

9 1975

MOST FIELD GOALS MADE, GAME

Denver, Oct. 4, 1964 Many times.

Last: John Smith, at San Diego, Nov. 9, 1975

FIRST DOWNS

MOST FIRST DOWNS, SEASON

260 255 1976 1974

FEWEST FIRST DOWNS, SEASON 166 1969

181 1968

MOST FIRST DOWNS, GAME
31 Houston, Dec. 11, 1966
29 Oakland, Dec. 9, 1961
New York Jets, Oct. 18, 1976

MOST FIRST DOWNS, RUSHING, SEASON 1976

123 1974

FEWEST FIRST DOWNS, RUSHING, SEASON 55 1965

1970 63

MOST FIRST DOWNS, RUSHING, GAMI 18 New York Jets, Oct. 18, 1976 17 Oakland, Dec. 9, 1961 GAME

MOST FIRST DOWNS, PASSING, SEASON

1964 144 133 1975

FEWEST FIRST DOWNS, PASSING, SEASON 87 1969

87 94 1968, 1971

MOST FIRST DOWNS, PASSING, GAME 20 Oakland, Oct. 16, 1964 18 at Buffalo, Nov. 23, 1975 MOST FIRST DOWNS, PENALTY, SEASON

1975

FEWEST FIRST DOWNS, PENALTY, SEASON

1971 1969, 1976 15

MOST FIRST DOWNS, PENALTY, GAME
7 Houston, Sept. 19, 1965
5 Miami, Dec. 17, 1967
Baltimore, Oct. 7, 1973 at San Diego, Nov. 9, 1975

TOTAL OFFENSE

(Net Yards Rushing and Passing)

MOST NET YARDS GAINED, SEASON 4,736 1962

4,694 1976

FEWEST NET YARDS GAINED, SEASON

2,626 3,127 1970

1968

MOST NET YARDS GAINED, GAME 498 at Buffalo, Nov. 23, 1975 475 New York Jets, Oct. 18, 1976

RUSHING OFFENSE

MOST ATTEMPTS, SEASON 591 1976 520 1974

FEWEST ATTEMPTS, SEASON

334 1970 363 1960

MOST ATTEMPTS, GAME

Denver, Nov. 28, 1976 Oakland, Oct. 30, 1966

MOST YARDS, SEASON 2,948 1976 2,134 1974

FEWEST YARDS, SEASON

1,040 1970 1,117 1965

MOST YARDS, GAME

332 Denver, Nov. 28, 1976 330 New York Jets, Oct. 18, 1976

MOST TOUCHDOWNS, SEASON 1976

21 1974

FEWEST TOUCHDOWNS, SEASON

1971

1965, 1968 8

MOST TOUCHDOWNS, GAME

4 New York Jets, Sept. 8, 1963
Oakland, Oct. 3, 1976
New York Jets, Oct. 18, 1976

FORWARD PASSING OFFENSE

MOST ATTEMPTS, SEASON

476 1964 475 1960

FEWEST ATTEMPTS, SEASON

309 1976 330 1971

MOST ATTEMPTS, GAME

Houston, Sept. 19, 1965 New York Jets, Nov. 14, 1965

MOST COMPLETIONS, SEASON

229 1964 223 1960

FEWEST COMPLETIONS, SEASON

159 1971

MOST COMPLETIONS, GAME
27 Dallas, Nov. 18, 1960
26 Kansas City, Nov. 17, 1963

MOST NET YARDS GAINED, SEASON 3,166 1964 2,766 1962

FEWEST NET YARDS GAINED, SEASON 1,586 1970

1,746 1976

MOST NET YARDS GAINED, GAME 405 Oakland, Oct. 16, 1964 366 Kansas City, Nov. 17, 1963

MOST TOUCHDOWNS, SEASON 31

1964 1961

29

FEWEST 7 TOUCHDOWNS, SEASON

1970

13 1973

MOST TOUCHDOWNS, GAME

5 Many times

Last: Buffalo, Nov. 15, 1964

Many times. Last: Cleveland, Nov. 21, 1971

MOST HAD INTERCEPTED, SEASON 33 1968 32 1967

HAD INTERCEPTED, SEASON 3 1962 FEWEST

1971 16

MOST HAD INTERCEPTED, GAME

6 Denver, Sept. 3, 1967
Buffalo, Dec. 9, 1967
Kansas City, Oct. 11, 1970
5 Eight times

Last: Detroit, Oct. 10, 1976

PUNTING

MOST PUNTS, SEASON 96 1968 87 1971

FEWEST PUNTS, SEASON

MOST PUNTS, GAME

11 New York Jets, Oct. 2, 1966
10 Houston, Dec. 18, 1960
Buffalo, Dec. 1, 1963; Nov. 15, 1964
Oakland, Oct. 6, 1968

MOST YARDS, SEASON 3,831 1968 3,364 1970

FEWEST YARDS, SEASON 2,297 1973 2,406 1961

MOST YARDS, GAME
436 Oakland, Oct. 6, 1968
417 Buffalo, Nov. 15, 1964

HIGHEST AVG., SEASON 41.5 1969 40.5 1967

LOWEST AVG., SEASON 35.8 1960 36.5 1966

HIGHEST AVG., GAME 50.8 Cincinnati, Dec. 1, 1968 48.8 Denver, Sept. 29, 1963

PUNT RETURNS

MOST RETURNS, SEASON 48 1976 43 1967

FEWEST RETURNS, SEASON

16 1972 23 1969

MOST RETURNS, GAME

URNS, GAME Houston, Nov. 5, 1967 San Diego, Dec. 17, 1961 Oakland, Sept. 22, 1963 Denver, Oct. 18, 1963 Oakland, Sept. 13, 1964 Kansas City, Nov. 17, 1968 New York Jets, Oct. 10, 1971 Cleveland, Nov. 10, 1974

MOST YARDS, SEASON 628 1976 533 1974

FEWEST YARDS, SEASON

37 1972 138 1962

MOST YARDS, GAME 167 Buffalo, Nov. 7, 1976 137 Houston, Nov. 5, 1967

HIGHEST AVG., SEASON 13.3 1974 13.1 1976

LOWEST AVG., SEASOF: 2.3 1972 5.3 1962, 1968

MOST TOUCHDOWNS, SEASON

2 1976

MOST TOUCHDOWNS, GAME

Buffalo, Nov. 7, 1976 Denver, Nov. 28, 1976

KICKOFF RETURNS

MOST RETURNS, SEASON

1968 71

FEWEST RETURNS, SEASON

1976 49 1961

MOST RETURNS, GAME

10 Buffalo, Dec. 9, 1967

9 Oakland, Oct. 16, 1964

New York Jets, Sept. 22, 1968

Dallas, Oct. 24, 1971

MOST YARDS, SEASON 1,520 1975 1,442 1968 FEWEST YARDS, SEASON 1,087 1976 1,095 1963 YARDS, GAME 245 Dallas, Oct. 24, 1971 230 at Baltimore, Dec. 21, 1975 MOST HIGHEST AVG., 24.1 1973 23.7 1960 **SEASON** LOWEST AVG., SEASON 19.7 1967 19.8 1965 MOST TOUCHDOWNS, SEASON 1961 1962, 1973, 1975 MOST TOUCHDOWNS, GAME

1 Houston, Oct. 13, 1961
Dallas, Nov. 3, 1961
Buffalo, Nov. 3, 1962
San Diego, Dec. 2, 1973
at Baltimore, Dec. 21, 1975 **PENALTIES** MOST PENALTIES, SEASON 102 1976 89 1975 **FEWEST PENALTIES, SEASON** 50 1973 1962 52 MOST PENALTIES, GAME
11 Oakland, Oct. 6, 1968
at St. Louis, Nov. 2, 1975
at Buffalo, Nov. 23, 1975
at Miami, Oct. 31, 1976 MOST YARDS, SEASON 914 1976 849 1970 FEWEST YARDS, SEASON 456 1962 1964 467 MOST YARDS, GAME 124 Oakland, Oct. 3, 1976 122 at Minnesota, Oct. 27, 1974 **FUMBLES** MOST FUMBLES, SEASON 51 1973 51 1973 43 1975 FEWEST FUMBLES, SEASON 15 1969 1970 18 MOST FUMBLES, GAME BLES, GAME
Baltimore, Oct. 7, 1973
Oakland, Oct. 16, 1960
Dallas, Oct. 12, 1962
Denver, Nov. 6, 1966
Kansas City, Nov. 12, 1967
Miami, Dec. 17, 1967
New York Jets, Nov. 11, 1973
at Miami, Dec. 15, 1974 8 MOST TOTAL RECOVERED, SEASON 43 1973 36 1975 FEWEST TOTAL RECOVERED, SEASON 19 1969 21 1965 MOST TOTAL RECOVERED, GAME at Pittsburgh, Sept. 26, 1976 (2-6) Kansas City, Oct. 23, 1964 (4-3) MOST OWN RECOVERED, SEASON 25 1973 1975 21

FEWEST OWN RECOVERED, SEASON

MOST OWN RECOVERED, GAME

Baltimore, Oct. 7, 1973 Oakland, Dec. 16, 1962 Kansas City, Oct. 23, 1964

MOST OPPONENTS' RECOVERED, SEASON 1976

20 1960, 1961

FEWEST OPPONENTS' RECOVERED, SEASON 1965

10

1962

MOST OPPONENTS' RECOVERED, GAME

at Pittsburgh, Sept. 26, 1976 Denver, Nov. 6, 1966

DEFENSE POINTS ALLOWED

FEWEST POINTS ALLOWED, SEASON 236 1976

257 1963

MOST POINTS ALLOWED, SEASON

446 406 1972 1968

406 1968
FEWEST POINTS ALLOWED, GAME

0 Los Angeles, Oct. 8, 1960
San Diego, Dec. 17, 1961
Buffalo, Sept. 24, 1967
Houston, Nov. 2, 1969
New York Jets, Oct. 10, 1971
Houston, Nov. 25, 1973
at New York Jets, Oct. 13, 1974

MOST POINTS ALLOWED, GAME
52 Miami, Nov. 12, 1972
48 Oakland, Oct. 22, 1967
New York Jets, Oct. 27, 1968

MOST POINTS ALLOWED, SHUTOUT GAME
52 Miami, Nov. 12, 1972
41 San Diego, Dec. 17, 1961
35 Los Angeles, Oct. 8, 1960

FIRST DOWNS ALLOWED

FEWEST TOTAL FIRST DOWNS ALLOWED, SEASON 219 1967 219

215 1973

MOST TOTAL FIRST DOWNS ALLOWED, SEASON 289 1972 278 1969

FEWEST TOTAL FIRST DOWNS ALLOWED, GAME

Houston, Dec. 18, 1965 Houston, Sept. 21, 1975 Kansas City, Oct. 23, 1964

MOST TOTAL FIRST DOWNS ALLOWED, GAME

Miami, Nov. 12, 1972 Oakland, Oct. 6, 1968 Minnesota, Dec. 13, 1970

FEWEST RUSHING FIRST DOWNS ALLOWED, SEASON 59 1963 61 1967

RUSHING FIRST DOWNS ALLOWED, SEASON 1972 1969, 1973

FEWEST RUSHING FIRST DOWNS ALLOWED, GAME Houston, Nov. 1, 1963 Miami, Oct. 15, 1967 Buffalo, Oct. 20, 1968

MOST RUSHING FIRST DOWNS ALLOWED, GAME
19 New York Jets, Oct. 15, 1972
19 vs. Buffalo, Dec. 14, 1975

Buffalo, Sept. 16, 1973

FEWEST PASSING FIRST DOWNS ALLOWED, SEASON 105 1970

67 1973 MOST PASSING FIRST DOWNS ALLOWED, SEASON 165 1964

1966

FEWEST PASSING FIRST DOWNS ALLOWED, GAME

New York Jets, Oct. 14, 1973 Miami, Nov. 9, 1969 New York Jets, Oct. 10, 1971 New York Jets, Dec. 12, 1971 San Diego, Dec. 2, 1973 San Diego, Dec. 2, 19 Buffalo, Dec. 9, 1973

MOST PASSING FIRST DOWNS ALLOWED, GAME Houston, Oct. 13, 1961 Minnesota, Dec. 13, 1970

FEWEST PENALTY FIRST DOWNS ALLOWED, SEASON

1973

1974 1965 11

13

MOST PENALTY FIRST DOWNS ALLOWED, SEASON 28 1968

1960

FEWEST PENALTY FIRST DOWNS ALLOWED, GAME Many times. Last: at Tampa, Dec. 12, 1976

MOST PENALTY FIRST DOWNS ALLOWED, GAME

Oakland, Oct. 6, 1968 New York Jets, Oct. 27, 1968

TOTAL DEFENSE

(Net Rushing and Passing)

FEWEST NET YARDS ALLOWED, SEASON 3.848 1963

3,848 4,022

1976

MOST NET YARDS ALLOWED, SEASON 5,248 1972

5,248 **4,810** 1969

FEWEST NET YARDS ALLOWED, GAME

Houston, Dec. 18, 1965 New York Jets, Oct. 10, 1971 121

MOST NET YARDS ALLOWED, GAME
540 Houston, Oct. 13, 1961
528 New York Jets, Dec. 17, 1966

RUSHING ALLOWED

FEWEST ATTEMPTS ALLOWED, SEASON

350 1961 310 1963

MOST ATTEMPTS ALLOWED, SEASON

560 1973 555 1975

MOST ATTEMPTS ALLOWED, GAME
58 New York Jets, Oct. 14, 1973
54 New York Jets, Oct. 15, 1972

FEWEST YARDS ALLOWED, RUSHING, SEASON 1,041 1961 1,107 1963

MOST YARDS ALLOWED, RUSHING, SEASON 1973 2,850 1973 2,717 1972

FEWEST YARDS ALLOWED, RUSH 2 San Diego, Dec. 17, 1961 19 Houston, Nov. 1, 1963

MOST YARDS ALLOWED, RUSHING, GAME 360 Buffalo, Sept. 16, 1973 349 vs. Buffalo, Dec. 14, 1975

FEWEST TOUCHDOWNS ALLOWED, RUSHING, SEASON 1966 1961

RUSHING, GAME

q

MOST TOUCHDOWNS ALLOWED, RUSHING, SEASON 27

1968

MOST TOUCHDOWNS ALLOWED, RUSHING, GAME
6 New York Jets, Oct. 27, 1968
4 Oakland, Nov. 4, 1960
Dallas, Sept. 8, 1962
Buffalo, Sept. 16, 1973

OPPONENTS PASSING ALLOWED

FEWEST ATTEMPTS ALLOWED, PASSING, SEASON 240 1973 325 1972 MOST ATTEMPTS ALLOWED, PASSING, SEASON 530 1964 530 1964 509 1966 FEWEST ATTEMPTS ALLOWED, PASSING, GAME
7 New York Jets, Oct. 14, 1973
Buffalo, Dec. 9, 1973
9 New York Jets, Oct. 15, 1972 MOST ATTEMPTS ALLOWED, PASSING, GAME
56 Denver, Sept. 21, 1962
New York Jets, Oct. 2, 1966 FEWEST COMPLETIONS ALLOWED, PASSING, SEASON 134 1973 170 1971 MOST COMPLETIONS ALLOWED, PASSING, SEASON 196 261 1964 247 1966 FEWEST COMPLETIONS ALLOWED, PASSING, GAME
1 New York Jets, Oct. 14, 1973
2 Buffalo, Dec. 9, 1973 MOST COMPLETIONS ALLOWED, PASSING, GAME New York Jets, Oct. 2, 1966 Houston, Oct. 13, 1961 Denver, Sept. 21, 1962 Houston, Nov. 29, 1964 28 27 FEWEST NET YARDS ALLOWED, PASSING, SEASON 1,338 1973 2,154 1971 MOST NET YARDS ALLOWED, PASSING, SEASON 3,356 1966 3,217 1964 FEWEST NET YARDS ALLOWED, PASSING, GAME

0 New York Jets, Oct. 14, 1973

8 New York Jets, Oct. 10, 1971 MOST NET YARDS ALLOWED, F PASSING, GAME 448 Houston, Oct. 13, 1961 392 Houston, Sept. 16, 1962 FEWEST TOUCHDOWNS ALLOWED, PASSING, SEASON 1973 1971 MOST TOUCHDOWNS ALLOWED, PASSING, SEASON 28 27 1967 1961 MOST TOUCHDOWNS ALLOWED, PASSING, GAME 5 Kansas City, Sept. 25, 1966
Oakland, Oct. 22, 1967 INTERCEPTIONS BY PATRIOTS MOST INTERCEPTIONS BY, SEASON 1964 31 29 1963 **FEWEST** INTERCEPTIONS BY, SEASON 1970 1972 10 MOST INTERCEPTIONS BY, GAME at New York Jets, Nov. 21, 1976 Houston, Nov. 1, 1963 New York Jets, Sept. 27, 1964 MOST INTERCEPTIONS YARDS, SEASON 645 1963 FEWEST YARDS, SEASON 105 1973 MOST INTERCEPTION YARDS, GAME
204 Houston, Nov. 1, 19£3
145 at New York Jets, Nov. 21, 1976
MOST TOUCHDOWNS, BY INTERCEPTIONS, SEASON
3 1962, 1963, 1976
2 1974, 1971, 1967, 1961
FEWEST TOUCHDOWNS, SEASON
0 1960, 1965, 1966, 1970, 1972, 1973
1 1964, 1968, 1969, 1975
MOST TOUCHDOWNS, BY INTERCEPTION, GAME
2 Houston, Nov. 1, 1963
at New York Jets, Nov. 21, 1976 165 1975

TOP 30 SCORERS

(Ranked by number of points scored)

Name	Years	R	P	0	K	R	P	FG	TP
Cappelletti, Gino	60-70	0	42	0	342	4	0	176	1130
Nance, Jim	65-71	45	- 1	0	0	0	0	0	276
Garron, Larry	60-68	14	26	2	0	0	0	0	252
Colclough, Jim	60-68	0	39	0	0	0	2	0	238
Smith, John*	74-76	0	0	0	117	0	0	40	237
Cunningham, Sam*	73-76	22	5	0	0	0	0	0	162
Vataha, Randy*	71-76	0	23	1	0	0	0	0	144
Graham, Art	63-68	0	20	0	0	0	0	0	120
Burton, Ron	60-65	9	8	2	0	0	0	0	114
Garrett, Carl	69-72	15	3	0	0	0	0	0	108
Gogolak, Charlie	70-72	0	0	0	42	0	0	20	102
Whalen, Jim	65-69	0	17	0	0	0	0	0	102
Grogan, Steve*	75-76	15	0	1	0	0	0	0	96
Herron, Mack	73-75	9	6	1	0	0	0	0	96
Parilli, Babe	61-67	15	0	0	0	1	0	0	92
Lott, Billy	61-63	7	8	0	0	0	0	0	90
Johnson, Andy*	74-76	9	5	0	0	0	0	0	84
Sellers, Ron	69-71	0	13	0	0	0	0	0	78
White, Jeff	1973	0	0	0	21	0	0	14	63
Rucker, Reggie	71-74	0	10	0	0	0	0	0	60
Stingley, Darryl*	73-76	- 1	9	0	0	0	0	0	60
Romeo, Tony	62-67	0	9	0	0	0	1	0	56
Plunkett, Jim	71-75	9	0	0	0	0	0	0	54
Tarver, John	72-74	7	1	0	0	0	0	0	48
Crawford, Jim	60-64	5	2	0	0	0	2	0	46
Francis, Russ*	75-76	0	7	0	0	0	0	0	42
Frazier, Charlie	69-70	0	7	0	0	0	0	0	42
Christy, Dick	1960	4	2	0	0	0	0	0	36
Garrett, J. D.	64-67	3	2	1	0	0	0	0	36
Stephens, Tom	60-64	0	5	1	0	0	0	0	36
Windsor, Bob	72-75	0	6	0	0	0	0	0	36

TOP 10 PASSERS

(Ranked by number of pass attempts)

Name	Years	Att.	Comp.	Yards	TD	Int.
Babe Parilli	61-67	2413	1140	16747	132	138
Jim Plunkett	71-75	1503	729	9932	62	87
Mike Taliaferro	68-70	680	305	3920	27	44
Butch Songin	60-61	604	285	3905	36	24
Steve Grogan	75-76	576	284	3879	29	40
Tom Sherman	1968	226	90	1199	12	16
Joe Kapp	1970	219	98	1104	3	17
Tom Yewcic	61-66	206	87	1374	12	12
Don Trull	1967	81	27	442	1	7
Tom Greene	1960	63	27	251	1	6

TOP 10 INTERCEPTORS

(Ranked by number of career interceptions)

Name	Years	No.	Yds.	Avg.	Long	TD
Ron Hall	61-67	29	476	16.4	87	1
Nick Buoniconti	62-68	24	223	9.3	41	0
Don Webb	61-70	21	366	17.4	59	2
Ron Bolton	72-75	18	116	6.4	56	0
Tom Addison	60-65	16	103	6.4	17	1
Ross O'Hanley	60-65	15	288	19.2	61	1
Chuck Shonta	60-67	15	261	17.4	52	0
Dick Felt	62-66	12	199	16.6	35	0
Larry Carwell	69-72	10	186	18.6	53t	- 1
Leroy Mitchell	67-68	10	50	5.0	20	0

TOP 30 RUSHERS

(Ranked by number of yards gained)

Player	Years	Att.	Yds.	Avg.	LG	TD
Jim Nance	65-71	1323	5323	4.0	65t	45
Larry Garron	60-68	763	2981	3.9	85t	14
Sam Cunningham*	73-76	662	2817	4.3	75t	22
Carl Garrett	69-72	537	2235	4.2	80t	15
Ron Burton	60-65	429	1536	3.6	77	9
Mack Herron	73-75	353	1298	3.7	53	9
Andy Johnson*	74-76	288	1183	4.1	69t	9
Jim Crawford	60-64	302	1078	3.6	39t	5
Josh Ashton	72-74	247	950	3.8	35	3
Babe Parilli	61-67	228	949	4.2	33	15
Don Calhoun*	75-76	152	825	5.4	54	2
Jim Plunkett	71-75	159	817	5.1	37	9
Billy Lott	61-63	143	573	4.0	38	8
John Tarver	72-74	155	554	3.6	28	7
Steve Grogan*	75-76	90	507	5.6	41t	15
J. D. Garrett	64-67	116	434	3.7	58	3
Tom Yewcic	61-66	72	424	5.9	46	4
Alan Miller	1960	101	416	4.1	33	- 1
Dick Christy	1960	78	363	4.7	48	4
R. C. Gamble	68-69	94	346	3.7	45t	- 1
Bob Gladieux	69-72	65	239	3.7	31	0
Gene Thomas	1968	88	215	2.4	25	2
Darryl Stingley*	73-76	25	211	8.4	27	- 1
Bob Cappadonna	66-67	50	188	3.8	13	- 1
Jess Phillips*	1976	24	164	6.8	46	- 1
Tom Neumann	1963	44	148	3.4	17	0
Claude King	1962	21	144	6.8	71t	1
Harry Crump	1963	49	120	2.5	21	5
Odell Lawson	70-71	64	107	1.7	15	0
Ike Forte*	1976	25	100	4.0	26	1

TOP 30 RECEIVERS

(Ranked by number of pass receptions)

Players	Years	No.	Yds.	Avg.	LG	TD
Gino Cappelletti	60-70	292	4589	15.7	63t	42
Jim Colclough	60-68	283	5001	17.7	78t	39
Art Graham	63-68	199	3107	15.6	80t	20
Larry Garron	60-68	185	2502	13.5	92	26
Randy Vataha*	71-76	178	3055	17.2	88t	23
Jim Whalen	65-69	153	2487	16.3	87t	17
Jim Nance	65-71	129	844	6.5	45	1
Reggie Rucker	71-74	126	1884	15.0	69t	10
Ron Burton	60-65	111	1205	10.9	73t	8
Tony Romeo	62-67	110	1724	15.7	62	10
Carl Garrett	69-72	107	1158	10.8	80t	3
Sam Cunningham*	73-76	96	910	9.5	41	5
Ron Sellers	69-71	79	1477	18.7	77	13
Bob Windsor	72-74	74	915	12.4	36	6
Darryl Stingley*	73-76	71	1226	17.3	58t	9
Andy Johnson*	74-76	63	784	12.4	53	5
Russ Francis*	75-76	61	1003	16.4	48	7
Mack Herron	73-75	61	789	12.9	29	6
Jim Crawford	60-64	52	501	9.6	44	2
Tom Stephens	60-64	41	506	12.3	53	5
Billy Lott	61-63	36	395	11.0	55t	7
Josh Ashton	72-74	33	320	9.7	51	1
Bob Adams	73-74	31	441	14.2	30	0
Alan Miller	1960	29	284	9.8	48t	2
John Tarver	72-74	29	200	6.9	22	- 1
Bake Turner	1970	28	428	15.3	43	2
Charley Frazier	68-70	28	392	14.0	50t	7
Aaron Marsh	68-69	27	439	16.3	70t	4
Dick Christy	1960	26	268	10.3	53	2
Tom Beer	70-72	25	381	15.2	31t	3

TOP 20 KO RETURNERS

(Ranked by yards gained)

Players	Years	No.	Yds.	Avg.	LG	TD
Larry Garron	60-68	89	2299	25.8	95t	2
Carl Garrett	69-72	92	2251	24.5	63	0
Mack Herron	73-75	71	1796	25.3	92t	1
Jay Cunningham	65-67	64	1372	21.4	45	0
Ron Burton	60-65	46	1119	24.3	91t	- 1
J. D. Garrett	64-67	48	1054	22.0	42	0
Joe Bellino	65-67	43	905	21.0	43	0
Allen Carter*	75-76	33	898	27.2	99t	1
Willie Porter	1968	36	812	22.6	61	0
Dick, Christy (d)	1960	24	617	25.7	1,0000	0
Odell Lawson	70-71	27	593	22.0	52	0
Andy Johnson*	74-76	25	491	15.6	73	0
Billy Johnson	66-69	24	453	18.9	36	0
Jess Phillips*	1976	14	397	28.4	7 1	0
Reggie Rucker	71-74	15	375	25.0	43	0
Bob Suci	1963	17	360	21.1	35	0
Ron Gardin	1971	14	321	22.9	34	0
Josh Ashton	72-74	15	309	20.6	31	0
Sid Blanks	69-70	13	283	21.8	29	0
Billy Wells	1960	- 11	275	28.5	33	0

TOP 20 PUNT RETURNERS

(Ranked by yards gained)

Players	Years	No.	Yds.	Avg.	LG	TD
Mack Herron	73-75	74	888	12.0	66	0
Mike Haynes*	1976	45	608	13.5	89t	2
Carl Garrett	69-72	43	487	11.3	62	0
Ron Burton	60-65	56	389	6.9	62	0
Bob Suci	1963	25	233	9.3	2 2	0
Bill Johnson	66-69	23	195	8.6	52	0
Tom Stephens	60-64	19	151	7.9	37	0
Fred Bruney	60-62	30	148	4.9	18	0
Joe Bellino	65-67	19	148	7.8	31	0
Jay Cunningham	65-67	22	140	6.4	44	0
Dave Cloutier	1964	20	136	6.8	40	0
Darryl Stingley*	73-76	19	136	7.2	29	0
Willie Porter	1968	22	135	6.1	24	0
Sid Blanks	69-70	14	93	6.6	34	0
Larry Carwell	69-72	13	93	7.1	45	0
Dick Christy	1960	8	73	9.1	_	0
Billy Wells	1960	12	66	5.6	_	0
Bobby Leo	67-68	7	66	9.4	51	0
Tom Hennessey	65-66	12	60	5.0	11	0
Andy Johnson*	74-76	6	60	10.0	15	0

TOP 10 PUNTERS

(Career Statistics-ranked by number of punts)

Name	Year	No.	Yards	Avg.	LG	BLK
Tom Yewcic	61-66	377	14,553	38.6	70	9
Tom Janik	69-71	243	9,516	39.2	58	1
Mike Patrick*	75-76	150	5,911	39.4	62	0
Terry Swanson	67-68	127	5,081	40.0	62	2
Bruce Barnes	73-74	100	3,738	37.4	53	0
Pat Studstill	1972	75	2,859	38.1	57	1
Tom Greene	1960	61	2,253	36.9	66	- 1
Jim Fraser	1966	55	2,044	37.2	68	2
Bob Scarpitto	1968	34	1,382	40.6	87	2
Dave Chapple	1974	26	967	37.2	57	0

1976 RECORDS

OFFENSIVE TEAM RECORDS BROKEN

Most victories in a season — 11 (10 in 1964)

Most consecutive victories — 6 (5 in 1964 and 1974)

Most Total 1st Downs — 260 (255 — 1974)

Most 1st Downs, rushing, season — 150 (123 — 1974)

Most 1st Downs, rushing, game — 18 vs. Jets 10-18-76 (17 Oakland 12-9-61)

Most rushing attempts, season — 591 (520 — 1974)

Most rushing attempts, game - 62 vs.

Denver 11-28-76 (55 Oakland 10-30-66)

Most rushing yards, season — 2948 (2134 — 1974)

Most rushing yards, game — 332 vs.
Denver 11-28-76 (281 vs. Oakland 10-30-66)

Most rushing TD's, season — 24 (21 — 1974) Fewest pass attempts, season — 309 (330 -

Fewest pass completions, season — 146 (159 — 1971) Most punt returns, season — 48 (43 — 1967)

Most punt return yards, season — 628 (533 -

Most punt return yards, game — 167 vs. Buffalo 11-7-76 (137 vs. Houston 11-5-67)

Most punt returns for TD, season -2 (none)

Most punt returns for TD, game — 1 vs. Buffalo 11-7-76 and 1 vs. Denver 11-28-76 (none)

Fewest kickoff returns, season — 46 (49 — 1961)

Fewest kickoff return yards, season — 1087 (1095 — 1963)

Most penalties, season -102 (89 -1975)

Most penalty yards, season — 918 (849 — 1970)

Most penalty yards, game — 124 (122 at Minnesota 10-27-74)

Most opponents' fumbles recovered, season -

27 (20 - 1960 and 1961)

Most opponents' fumbles recovered, game -

6 at Pittsburgh 9-26-76 (5 Denver 11-6-66)

DEFENSIVE TEAM RECORDS BROKEN

Fewest points allowed, season — 236 (257 — 1963)

Most interceptions by Patriots, game

7 at NY Jets 11-21-76 (6 twice)

TEAM RECORDS TIED

Most TD's, game — 7 vs. Oakland 10-3-76 (Buffalo 10-22-61) Most rushing TD's, game — 4 vs. Oakland 10-3-76 and vs.

NY Jets 10-18-76 (vs. NY Jets 9-8-63)

Most penalties, game - 11 at Miami 10-31-76 (3 other times)

Most Patriots TD's by interception, season -3 (ties in 1962 and 1963)

Most Patriots' TD's by interception, game

2 at NY Jets 11-21-76 (2 Houston, 11-1-63)

INDIVIDUAL RECORDS BROKEN

Most TD's, season — 13 Steve Grogan (12 rush, 1 fum. ret.) (12 Mack Herron, 1974)

Highest career passing pct. (500 att.) — Steve Grogan 49.5 pct. (48.5 Jim Plunkett 1971-75)

Most rushing TD's, season — 12 Steve Grogan (11 Jim Nance, 1966)

Interceptions in most consecutive games

4, Mike Haynes (old record held by 8 players)

Most interception yards, game -

118 Prentice McCray (2) and NY Jets 11-21-76 (110, Bob Suci)

Most interception TD's, game — 2 Prentice McCray at NY Jets

11-21-76 (1 many players 1963)

Most punt returns, season — 45 Mike Haynes (35 Mack Herron, 1974)

Most punt return yards, season

608 Mike Haynes (517 Mack Herron, 1974)

Most punt return yards, game — 156 Mike Haynes vs. Buffalo, 11-7-76 (126 Billy Johnson vs. Houston, 11-5-67)

Longest punt return — 89 (TD) Mike Haynes vs.

Buffalo 11-7-76 (66, Mack Herron vs. Baltimore, 10-6-74)

Most punt returns for TD, career & season — 2 Mike Haynes (none)

Most punt returns for TD, game

1 Mike Haynes (twice - vs. Buffalo 11-7-76 and vs.

Denver 11-28-76) (none)

NOTE: Old record in parenthesis.

AFC '76 FINISH

		EASTER	N DIVISI	ON		
Baltimore	11	3	0	.786	417	246
New England	11	3	0	.786	376	236
Miami	6	8	0	.429	263	264
N.Y. Jets	3	11	0	.214	169	383
Buffalo	2	12	0	.143	245	363
		CENTRA	L DIVISI	ON		
Pittsburgh	10	4	0	.714	342	
Cincinnati	10	4	0	.714	335	210
Cleveland	9	5	0	.643	267	287
Houston	5	9	0	.357	222	273
		WESTER	N DIVISI	ON		
Oakland	13	1	0	.929	350	237
Denver	9	5	0	.643	315	206
San Diego	6	8	0	.42 9	2 48	285
Kansas City	5	9	0	.357	290	376
Tampa Bay	0	14	0	.000	125	412

SCHAEFER STADIUM **TEAM RECORDS**

POINTS SCORED, ONE TEAM:

- 48, Patriots vs. Oakland, 10-3-76
- 42, Patriots vs. Baltimore, 10-6-74 41, Patriots vs. N.Y. Jets, 10-18-76 N.Y. Jets, 10-15-72

POINTS SCORED, TWO TEAMS:

- 71, Patriots (38) vs. Buffalo (33), 11-14-71 65, Patriots (48) vs. Oakland (17), 10-3-76 Dallas (34) vs. Patriots (31), 11-16-75

POINTS SCORED, ONE PERIOD, ONE TEAM:

- 24, Patriots vs. Denver (2nd), 11-28-76
- 21, Patriots vs. Buffalo (2nd), 11-14-71 Patriots vs. N.Y. Jets (3rd), 10-18-76

POINTS SCORED, ONE PERIOD, TWO TEAMS:

34, Patriots (21), vs. Buffalo (13) (2nd), 11-14-71

POINTS SCORED, ONE HALF, ONE TEAM:

- 31, Patriots vs. Denver (1st), 11-28-76
- 28, Patriots vs. Buffalo (1st), 11-14-71
- 27, Patriots vs. Oakland (2nd), 10-3-76

POINTS SCORED, ONE HALF, TWO TEAMS:

48, Patriots (28) vs. Buffalo (20) (1st), 11-14-71

TOUCHDOWNS, ONE TEAM, ONE GAME:

- 7, Patriots vs. Oakland, 10-3-76
- 6, Patriots vs. Baltimore, 10-6-74 Patriots vs. N.Y. Jets, 10-18-76

TOUCHDOWNS, TWO TEAMS:

- 9, Patriots (7) vs. Oakland (2), 10-3-76
- 8, Patriots (5) vs. Buffalo (3), 11-14-71

TOUCHDOWNS RUSHING, ONE TEAM:

4, N.Y. Jets, 10-15-72 Buffalo, 9-16-73

Patriots vs. Oakland, 10-3-76 Patriots vs. N.Y. Jets, 10-18-76

TOUCHDOWNS RUSHING, TWO TEAMS:

5, Patriots (4) vs. Oakland (1), 10-3-76 N.Y. Jets (3) vs. Patriots (2), 12-7-75

TOUCHDOWNS, PASSING, ONE TEAM:

4, Patriots vs. Buffalo, 11-14-71

TOUCHDOWNS, PASSING, TWO TEAMS:

- 5, Patriots (4) vs. Buffalo (1), 11-14-71
- 4, Patriots (3) vs. Miami (1), 9-16-76 Patriots (3) vs. Oakland (1), 10-3-76

FIRST DOWNS, ONE TEAM: 29, Miami, 12-3-72

- Patriots vs. N.Y. Jets, 10-18-76 27, Patriots vs. Oakland, 10-3-76
- 26, Buffalo, 12-14-75

FIRST DOWNS, TWO TEAMS:

- 52, Patriots (27) vs. Oakland (25), 10-3-76
- 49, Patriots (29) vs. N.Y. Jets (20), 10-18-76

FIRST DOWNS, RUSHING, ONE TEAM:

- 21, Patriots vs. Denver, 11-28-76
- 19, N.Y. Jets, 10-15-72
- **Buffalo, 12-14-75**
- 18, Patriots vs. N.Y. Jets, 10-18-76

FIRST DOWNS, RUSHING, TWO TEAMS:

24, Patriots (15) vs. Oakland (9), 10-3-76 Patriots (18) vs. N.Y. Jets (6), 10-18-76 Patriots (21) vs. Denver (3), 11-28-76

FIRST DOWNS, PASSING, ONE TEAM:

- 14, Patriots vs. Green Bay, 11-18-73 Baltimore, 10-3-71
 - Baltimore, 9-12-76 Buffalo, 11-3-74
- Oakland, 10-3-76 12, Buffalo, 11-7-76

FIRST DOWNS, PASSING, TWO TEAMS:

- 24, Miami (13) vs. Patriots (11), 9-15-74
- 23, Baltimore (14) vs. Patriots (9), 9-12-76 Oakland (14) vs. Patriots (9), 10-3-76
- 22, Patriots (11), vs. N.Y. Jets (11), 10-18-76 Buffalo (14) vs. Patriots (8), 11-3-74

TOTAL OFFENSE, ONE TEAM:

- 501, Miami, 12-3-72
- 475, Patriots vs. N.Y. Jets, 10-18-76
- 468, Patriots vs. Oakland, 10-3-76
- 468, Patriots vs. Buffalo, 12-14-75
- 430, Patriots vs. Miami, 9-19-76

TOTAL OFFENSE, TWO TEAMS:

- 789, Patriots (468) vs. Oakland (321), 10-3-76
- 785, Patriots (424) vs. N.Y. Jets (361), 12-7-75 784, Patriots (475) vs. N.Y. Jets (309), 10-8-76

TOTAL PLAYS, ONE TEAM:

- 80, Patriots vs. Miami, 9-19-76
- 79, Buffalo, 11-7-76
- 78, Patriots vs. Houston, 9-21-75
- 77, Patriots vs. Denver, 11-28-76

TOTAL PLAYS, TWO TEAMS:

- 150, Patriots (75) vs. N.Y. Jets (75), 10-18-76
- 142, Buffalo (74) vs. Patriots (68), 12-14-75
- 141, Oakland (72) vs. Patriots (69), 10-3-76

RUSHING YARDS (NET), ONE TEAM:

- 360, Buffalo, 9-16-73
- 349, Buffalo, 12-14-75
- 333, N.Y. Jets, 10-15-72
- 332, Patriots vs. Denver, 11-28-76
- 330, Patriots vs. N.Y. Jets, 10-18-76

RUSHING YARDS (NET), TWO TEAMS:

- 446, Patriots (330), vs. N.Y. Jets (116), 10-18-76
- 435, Buffalo (349) vs. Patriots (86), 12-14-75
- 410, Patriots (296) vs. Oakland (114), 10-3-76

RUSHING PLAYS, ONE TEAM:

- 62, Patriots vs. Denver, 11-28-76
- 58, N.Y. Jets, 10-14-73 54, N.Y. Jets, 10-15-72 53, Buffalo, 12-14-75
- 52, Patriots vs. Houston, 9-21-75 Patriots vs. Oakland, 10-3-76

RUSHING PLAYS, TWO TEAMS:

- 85, Patriots (52) vs. Houston (33), 9-21-75
- 83, Buffalo (53) vs. Patriots (30), 12-14-75 Patriots (51) vs. Baltimore (32), 10-19-75
- 82, N.Y. Jets (53) vs. Patriots (29), 12-7-75

PASSING (NET) ONE TEAM:

- 340, Patriots vs. Green Bay, 11-18-73
- 261, Patriots vs. N.Y. Jets, 12-7-75
- 260, Houston, 11-7-71 224, Buffalo, 11-7-76

PASSING (GROSS), ONE TEAM:

- 348, Patriots vs. Green Bay, 11-18-73
- 273, Patriots vs. N.Y. Jets, 12-7-75
- 272, Patriots vs. Buffalo, 12-14-75
- 264, Patriots vs. Dallas, 11-16-75

PASS ATTEMPTS, ONE TEAM:

- 46, N.Y. Jets, 10-18-76
- 44, Oakland, 10-3-76

Patriots Best: 32, vs. N.Y. Jets, 11-17-74

PASS COMPLETIONS, ONE TEAM:

- 25, N.Y. Jets, 10-18-76 24, Oakland, 10-3-76

Patriots Best: 17, vs. Buffalo, 12-14-75

PUNTS, ONE TEAM:

- 11, Baltimore, 10-19-75
- 10, N.Y. Jets, 10-10-71
- 9, Patriots vs. Baltimore, 10-19-75 Houston, 9-21-75

PUNT YARDS, ONE TEAM:

- 403, Baltimore, 10-19-75
- 378, N.Y. Jets, 10-10-71
- 348, Houston, 9-21-75

Patriots Best: 321 vs. Houston, 9-21-75

PENALTIES, ONE TEAM:

- 11, Miami, 12-3-72
- Buffalo, 9-16-73
- 10, Patriots vs. Oakland, 10-3-76 Patriots vs. N.Y. Jets, 10-18-76 Patriots vs. New Orleans, 12-5-76

PENALTIES, TWO TEAMS:

- 18, Patriots (10) vs. Oakland (8), 10-3-76
- 17, Miami (9) vs. Patriots (8), 9-28-75 Patriots (9) vs. N.Y. Jets (8), 11-17-74

PENALTY YARDS, ONE TEAM:

- 124, Patriots vs. Oakland, 10-3-76
- 115, Miami, 12-3-72
- 102, Patriots vs. N.Y. Jets, 10-10-71

PENALTY YARDS, TWO TEAMS:

209 Patriots (124) vs. Oakland (85), 10-3-76

RETURN YARDAGE, ONE TEAM:

285, Buffalo, 11-3-74

265, Patriots vs. Buffalo, 11-7-76

272, Miami, 12-5-71

249, Cleveland, 11-10-74 220, Patriots vs. Denver, 11-28-76

PUNT RETURN YARDS, ONE TEAM:

167, Partiots vs. Buffalo, 11-7-76

101, Patriots vs. Denver, 11-28-76

98, Buffalo, 11-14-71

KICKOFF RETURN YARDS, ONE TEAM:

245, Miami, 12-5-71

196, Miami, 9-15-74 168, Patriots vs. Buffalo, 11-3-74

162, Patriots vs. Dallas, 11-16-75

SCHAEFER STADIUM INDIVIDUAL RECORDS

TOUCHDOWNS, TOTAL:

3, Emerson Boozer, N.Y. Jets, 10-15-72 Mack Herron, vs. Buffalo, 11-3-74 Five players (Vataha, Johnson, Stingley, Herron and Steve Owens of Detroit) have scored two.

TOUCHDOWNS, RUSHING

3, Emerson Boozer, N.Y. Jets, 10-15-72 Four players (Grogan twice, Johnson and Cunningham) have scored twice.

TOUCHDOWNS, RECEIVING:

2, by many players (Vataha and Stingley twice, Johnson, Rucker, Herron, Charlie Taylor of Washington, Glenn Doughty of Baltimore).

POINTS, TOTAL:

18, Emerson Boozer, N.Y. Jets, 10-15-72 Mack Herron, vs. Buffalo, 11-3-74

15, John Leypoldt, Buffalo, 11-14-71

POINTS, KICKING:

15, John Leypoldt, Buffalo, 11-14-71

RUSHING YARDS:

250, O. J. Simpson, Buffalo, 9-16-73

177, Don Calhoun vs. Denver, 11-28-76

168, John Riggins, N.Y. Jets, 10-15-72

141, Sam Cunningham vs. Buffalo, 11-7-76

RUSHING ATTEMPTS:

32, John Riggins, N.Y. Jets, 10-15-72

29, Franco Harris, Pittsburgh, 12-8-74

25, Sam Cunningham vs. Buffalo, 11-7-76 Don Calhoun vs. Denver, 11-28-76

RUSHING, LONGEST:

80, O. J. Simpson, Buffalo (TD), 9-16-73 50, Jim Nance vs. N.Y. Jets (TD), 10-10-71

46, Jess Phillips vs. N.Y. Jets, 10-18-76

PASSING YARDS:

340, Jim Plunkett vs. Green Bay, 11-18-73

273, Steve Grogan vs. N.Y. Jets, 12-7-75

272, Steve Grogan vs. Buffalo, 12-14-75

264, Jim Plunkett vs. Dallas, 11-16-75 260, Dan Pastorini, Houston, 11-7-71

PASSING ATTEMPTS:

- 41, Bert Jones, Baltimore, 10-6-74 Norm Snead, San Francisco, 10-26-75
- 36, Dan Pastorini, Houston, 11-7-71
- 35, Ken Stabler, Oakland, 10-3-76
- 32, Jim Plunkett vs. N.Y. Jets, 11-17-74
- 30, (twice by Grogan and twice by Plunkett)

PASS COMPLETIONS:

- 22, Bert Jones, Baltimore, 10-6-74
- 22, Norm Snead, San Francisco, 10-26-75
- 20, Ken Stabler, Oakland, 10-3-76 18, Jim Plunkett vs. Baltimore, 11-6-72
- Dan Pastorini, Houston, 11-7-71 17, Steve Grogan vs. Buffalo, 12-14-75

PASSING TOUCHDOWNS:

- 4, Jim Plunkett vs. Buffalo, 11-14-71
- 3, Steve Grogan vs. Oakland, 10-3-76 Steve Grogan vs. Miami, 9-19-76 (Also done twice by Plunkett)

PASS, LONGEST:

- 80, Jim Plunkett to Carl Garrett (TD) vs. Buffalo, 11-14-71
- 76, Jim Plunkett to Steve Burks vs. Dallas, 11-16-75
- 74, Greg Landry to Steve Owens, Detroit, 9-26-71

RECEIVING YARDS:

- 149, Randy Vataha vs. N.Y. Jets, 12-7-75
- 141, Charley Taylor, Washington, 10-1-72 136, Dave Casper, Oakland, 10-3-76
- 129, Randy Vataha vs. Miami, 12-5-71

RECEIVING, TOTAL:

- 12, Dave Casper, Oakland, 10-3-76
- 9, Marlin Briscoe, Miami, 9-15-74
- 8, By four players including Carl Garrett vs. Baltimore, 11-6-72

RECEIVING, LONGEST:

- 80, Carl Garrett (from Plunkett) vs. Buffalo, 11-14-71
- 76, Steve Burks (from Plunkett) vs. Dallas, 11-16-75
- 74, Steve Owens (from Landry), Detroit, 9-26-71

INTERCEPTIONS:

- 3, Jackie Wallace, Baltimore, 9-12-76
- 2, By six players including Honor Jackson vs. Miami, 12-3-72

INTERCEPTIONS, TOUCHDOWNS:

1, Mike Lucci, Detroit, 9-26-71 Larry Carwell vs. Miami, 12-5-71 Ken Ellis, Green Bay, 11-18-73 Russ Washington, Buffalo, 11-3-74

INTERCEPTIONS, LONGEST RETURN:

- 72, Russ Washington, Buffalo (TD), 11-3-74
- 53, Prentice McCray vs. Oakland, 10-3-76
- 52, Larry Carwell vs. Miami (TD), 12-5-71

PUNTS, TOTAL:

- 11, David Lee, Baltimore, 10-19-75
- 10, Steve O'Neal, N.Y. Jets, 10-10-71
- 9, Mike Patrick vs. Baltimore, 10-19-75

PUNTS, YARDS:

- 403, David Lee, Baltimore, 10-19-75
- 378, Steve O'Neal, N.Y. Jets, 10-10-71
- 338, Don Cockroft, Cleveland, 11-10-74
- 321, Mike Patrick vs. Houston, 9-21-75
- **PUNTS, LONGEST:** 64, David Lee, Baltimore, 10-3-71
 - 62, Mike Patrick vs. Miami, 9-21-75
 - 61, Dick Seiple, Miami, 9-28-75

PUNT RETURNS, TOTAL:

- 6, Mack Herron vs. Cleveland, 11-10-74 Ike Hill, Buffalo, 11-14-71 5, Mack Herron vs. N.Y. Jets, 11-17-74
- Mike Haynes vs. New Orleans, 12-5-76

PUNT RETURNS, YARDS:

- 156, Mike Haynes vs. Buffalo, 11-7-76
 - 99, Mike Haynes vs. Denver, 11-28-76
- 98, Ike Hill, Buffalo, 11-14-71

PUNT RETURNS, LONGEST

- 89, Mike Haynes vs. Buffalo (TD), 11-7-76
- 68, Ike Hill, Buffalo (TD), 11-14-71
- 62, Mike Haynes vs. Denver (TD), 11-28-76

PUNT RETURNS, TOUCHDOWNS:

1, Mike Haynes vs. Buffalo, 11-7-76 Mike Haynes vs. Denver, 11-28-76 Ike Hill, Buffalo, 11-14-71 Bernie Parrish, Cincinnati, 9-17-72

KICKOFF RETURNS, TOTAL:

- 5, Mack Herron vs. Miami, 10-28-73 Nat Moore, Miami, 9-15-74
- 4, By seven players.

KICKOFF RETURNS, YARDS:

- 152, Wallace Francis, Buffalo, 11-3-74
- 146, Nat Moore, Miami, 9-15-74
- 138, Mack Herron vs. San Diego, 12-2-73

KICKOFF RETURNS, LONGEST:

- 94, Mercury Morris, Miami (TD), 12-5-71
- 88, Greg Pruitt, Cleveland (TD), 11-10-74

Patriots Best: 53, Eddie Hinton vs. Buffalo, 11-3-74

KICKOFF RETURNS, TOUCHDOWNS:

1, Mack Herron vs. San Diego, 12-2-73 Mercury Morris, Miami, 12-5-71 Greg Pruitt, Cleveland, 11-10-74

FIELD GOALS, TOTAL:

4, John Leypoldt, Buffalo, 11-14-71

FIELD GOALS, LONGEST:

- 50, Jim O'Brien, Baltimore, 10-3-71 Rich Szaro, New Orleans, 12-5-76
- 49, John Smith vs. Denver, 11-28-76

PAT, MADE:

- 6, John Smith vs. Oakland, 10-3-76 John Smith vs. Baltimore, 10-6-74
- 5, Four times, including twice by John Smith.

SCHAEFER STADIUM FANS

Year	Pre-Season	Regular	Total
1971	162,325	411,109	573,434
1972	150,046	426,993	577,039
1973	143,492	410,443	553,935
1974	73,950	420,903	494,853
1975	120,446	411,490	531,936
1976	92,838	378,994	471,832
Totals	743,097	2,459,932	3,203,029

SCHAEFER STADIUM

Schaefer Stadium was built at the cost of \$6.7 million and financed through the private sale of more than 400,000 shares of stock in Stadium Realty Trust. The official ground breaking ceremony took place on Sept. 23, 1970, and 326 days later (Aug. 15, 1971) the first game was played at the new Foxboro facility in which the Patriots posted a 20-14 victory over the New York Giants before 60,423 fans.

With space to park 16,000 automobiles surrounding the stadium, the site covers an area of 15 acres and is as long as it is wide, 700 feet. In the process of excavating the bowl shape for the stadium, 250,000 cubic yards of earth were removed from the 35-feet deep hole. The J. F. White Construction Co. then used 15,000 cubic yards of concrete and 660 tons of steel to erect the stadium.

In 1976 the original Poly-Turf playing surface was removed, an entirely new drainage system installed, the field crown raised four inches, and the entire field resurfaced with a new Super-Turf carpet. Lighting is provided by three towers with 324 mercury lamps (1500 watts per), 200 candle power per square foot on the playing field.

Seating is constructed of aluminum with a capacity of 61,279. There are 5604 special box (chairs) seats, 48,710 seats on the sidelines, and 6965 end zone seats.

Through the 1976 season there have been 60 pre-season and regular season games played in Schaefer Stadium. A total of 3,203,029 fans (53,383 per game) have watched the Patriots games at Schaefer Stadium.

NFL REGULAR SEASON SCHEDULE

(All times local)

(All times local)	
SUNDAY, SEPTEMBER 18 (First Weekend):	
Baltimore at Seattle	1:00
Cleveland at Cincinnati	1:00
Dallas at Minnesota	3:00
Detroit at Chicago	1:00
Green Bay at New Orleans	1:00
Kansas City at New England	1:00
Los Angeles at Atlanta	1:00
Miami at Buffalo	1:00
NewYork Jets at Houston	3:00
St. Louis at Denver	2:00
San Diego at Oakland	1:00
Tampa Bay at Philadelphia	1:00
Washington at New York Giants	1:00
MONDAY, SEPTEMBER 19:	
San Francisco at Pittsburgh	9:00

CATURDA	V CENTENDED 04 (C 1 W . . 1)	
SATURDA	Y, SEPTEMBER 24 (Second Weekend): Minnesota at Tampa Bay	8:00
SUNDAY,	SEPTEMBER 25:	0.00
•	Atlanta at Washington	1:00
	Baltimore at New York Jets	1:00
	Buffalo at Denver Chicago at St. Louis	2:00 1:00
	Houston at Green Bay	1:00
	Miami at San Francisco	1:00
	New Orleans at Detroit	1:00
	New York Giants at Dallas	1:00
	Oakland at Pittsburgh Philadelphia at Los Angeles	4:00 1:00
	San Diego at Kansas City	1:00
	Seattle at Cincinnati	1:00
MONDAY	, SEPTEMBER 26:	
	New England at Cleveland	9:00
SUNDAY,	OCTOBER 2 (Third Weekend):	
	Buffalo at Baltimore	2:00
	Cincinnati at San Diego Denver at Seattle	1:00 1:00
	Green Bay at Minnesota	1:00
	Houston at Miami	4:00
	New England at New York Jets	1:00
	New Orleans at Chicago	1:00
	New York Giants at Atlanta Philadelphia at Detroit	1:00 1:00
	Pittsburgh at Cleveland	1:00
	St. Louis at Washington	4:00
	San Francisco at Los Angeles	1:00
	Tampa Bay at Dallas	1:00
MONDAY	, OCTOBER 3: Oakland at Kansas City	8:00
	•	0.00
SUNDAY,	OCTOBER 9 (Fourth Weekend): Atlanta at San Francisco	1:00
	Cincinnati vs. Green Bay at Milwaukee	1:00
	Dallas at St. Louis	3:00
	Detroit at Minnesota	1:00
	Kansas City at Denver	2:00
	Miami at Baltimore	2:00 1:00
	New York Jets at Buffalo Oakland at Cleveland	1:00
	Philadelphia at New York Giants	1:00
	Pittsburgh at Houston	1:00
	San Diego at New Orleans	1:00
	Seattle at New England	1:00
MONDAY	Washington at Tampa Bay , OCTOBER 10:	4:00
MONDAI	Los Angeles at Chicago	8:00
	•	
SUNDAY,	OCTOBER 16 (Fifth Weekend):	1:00
	Atlanta at Buffalo Baltimore at Kansas City	12:00
	Chicago at Minnesota	1:00
	Cleveland at Houston	1:00
	Denver at Oakland	1:00
	Green Bay at Detroit	1:00 1:00
	New England at San Diego New Orleans at Los Angeles	1:00
	New York Jets at Miami	4:00
	St. Louis at Philadelphia	1:00
	San Francisco at New York Giants	1:00 1:00
	Tampa Bay at Seattle Washington at Dallas	3:00
MONDAY	OCTOBER 17:	5.00
	Cincinnati at Pittsburgh	9:00
CHAIRAY	OCTOBED 22 (Sinah Washand)	
SUNDAY,	OCTOBER 23 (Sixth Weekend): Atlanta at Chicago	1:00
	Baltimore at New England	4:00
	Cleveland at Buffalo	1:00
	Dallas at Philadelphia	1:00
	Denver at Cincinnati Detroit at San Francisco	1:00 1:00
	Delivir at 3an Francisco	1:00

	Green Bay at Tampa Bay	1:00
	Houston at Pittsburgh	1:00
	Kansas City at San Diego New Orlenas at St. Louis	1:00 1:00
	New York Giants at Washington	1:00
	Oakland at New York Jets	1:00
	Seattle at Miami	1:00
MONDA	r, OCTOBER 24:	
	Minnesota at Los Angeles	6:00
SUNDAY	, OCTOBER 30 (Seventh Weekend):	
	Buffalo at Seattle	1:00
	Chicago at Green Bay	1:00 1:00
	Detroit at Dallas Houston at Cincinnati	1:00
	Kansas City at Cleveland	1:00
	Los Angeles at New Orleans	1:00
	Minnesota at Atlanta	1:00
	New York Jets at New England Oakland at Denver	1:00 2:00
	Philadelphia at Washington	1:00
	Pittsburgh at Baltimore	4:00
	San Diego at Miami	1:00
	Tampa Bay at San Francisco	1:00
MONDAY	7, OCTOBER 31: New York Giants at St. Louis	8:00
	New York Glants at St. Louis	8:00
SUNDAY	NOVEMBER 6 (Eighth Weekend):	
	Buffalo at New England	1:00
	Chicago at Houston	1:00 1:00
	Cincinnati at Cleveland Dallas at New York Giants	1:00
	Green Bay at Kansas City	1:00
	Miami at New York Jets	1:00
	New Orleans at Philadelphia	1:00
	Pittsburgh at Denver	2:00 3:00
	St. Louis at Minnesota San Diego at Detroit	1:00
	San Francisco at Atlanta	1:00
	Seattle at Oakland	1:00
MONDAY	Tampa Bay at Los Angeles	1:00
MONDAT	7, NOVEMBER 7: Washington at Baltimore	9:00
	Trasmington at Dammere	,,,,,
SUNDAY,	NOVEMBER 13 (Ninth Weekend):	
	Baltimore at Buffalo	1:00 3:00
	Cincinnati at Minnesota Cleveland at Pittsburgh	1:00
	Denver at San Diego	1:00
	Detroit at Atlanta	1:00
	Houston at Oakland	1:00
	Kansas City at Chicago Los Angeles vs. Green Bay at Milwaukee	1:00 1:00
	New England at Miami	1:00
	New York Giants at Tampa Bay	1:00
	San Francisco at New Orleans	1:00
	Seattle at New York Jets	1:00
MONDAY	Washington at Philadelphia , NOVEMBER 14:	1:00
MONDAI	St. Louis at Dallas	8:00
CUNDAY	NOVEMBER OF Trush Washers I	
SUNDAY,	NOVEMBER 20 (Tenth Weekend) Atlanta at New Orleans	1:00
	Cleveland at New York Giants	1:00
	Dallas at Pittsburgh	4:00
	Denver at Kansas City	1:00
	Houston at Seattle Los Angeles at San Francisco	1:00 1:00
	Miami at Cincinnati	1:00
	Minnesota at Chicago	1:00
	New England at Buffalo	1:00
	New York Jets at Baltimore	2:00
	Philadelphia at St. Louis Oakland at San Diego	1:00 1:00
	Tampa Bay at Detroit	1:00

MONDA	Y, NOVEMBER 21: Green Bay at Washington	9:00
THURSDA	AY, NOVEMBER 24 (Eleventh Weekend):	
	Chicago at Detroit	12:30
SUNDAY	Miami at St. Louis 7, NOVEMBER 27:	2:30
	Atlanta at Tampa Bay	1:00
	Baltimore at Denver	2:00
	Dallas at Washington	4:00
	Kansas City at Houston Los Angeles at Cleveland	1:00 1:00
	Minnesota at Green Bay	1:00
	New Orleans at San Francisco	1:00
	New York Giants at Cincinnati	1:00
	Philadelphia at New England	1:00 1:00
	Pittsburgh at New York Jets San Diego at Seattle	1:00
MONDA	Y, NOVEMBER 28:	1.00
	Buffalo at Oakland	6:00
SUNDAY	, DECEMBER 4 (Twelfth Weekend):	
	Chicago at Tampa Bay Cincinnati at Kansas City	1:00 1:00
	Cleveland at San Diego	1:00
	Denver at Houston	1:00
	Detroit at Green Bay	1:00
	New England at Atlanta	1:00
	New York Jets at New Orleans Philadelphia at Dallas	3:00 1:00
	Oakland at Los Angeles	1:00
	St. Louis at New York Giants	1:00
	San Francisco at Minnesota	1:00
	Seattle at Pittsburgh Washington at Buffalo	1:00 1:00
MONDA	Y, DECEMBER 5:	1:00
	Baltimore at Miami	9:00
SÁTURDA	AY, DECEMBER 10 (Thirteenth Weekend):	
	Pittsburgh at Cincinnati	1:00
SUNDAY	Washington at St. Louis , DECEMBER 11:	2:30
JUNDAT	Atlanta at Los Angeles	1:00
	Buffalo at New York Jets	1:00
	Detroit at Baltimore	2:00
	Green Bay at Chicago	1:00
	Houston at Cleveland Miami at New England	1:00 1:00
	Minnesota at Oakland	1:00
	New York Giants at Philadelphia	1:00
	Seattle at Kansas City	1:00
HONDAY	San Diego at Denver	2:00
MONDA	r, DECEMBER 12: Dallas at San Francisco	6:00
	Tampa Bay at New Orleans	1:00
SATURDA	AY, DECEMBER 17 (Fourteenth Weekend)	
	Los Angeles at Washington	1:00
	Buffalo at Miami Minnesota at Detroit	4:00 9:00
SUNDAY	DECEMBER 18	9:00
	Chicago at New York Giants	1:00
	Cincinnati at Houston	1:00
	Cleveland at Seattle	1:00
	Denver at Dallas	1:00 1:00
	KansasCity at Oakland New England at Baltimore	4:00
	New Orleans at Atlanta	1:00
	New York Jets at Philadelphia	1:00
	Pittsburgh at San Diego	1:00
	St. Louis at Tampa Bay San Francisco vs. Green Bay at Milwaukee	1:00 1:00
	Jun Truncisco vs. Green day at Milwaukee	1:00

LOCAL MEDIA CONTACTS **NEWSPAPERS**

ASSOCIATED PRESS, 260 Summer Street, Boston. Dave O'Hara (357-8100)

ATTLEBORO SUN, 34 S. Main St., Attleboro. Peter Gobis (222-7000)

BOSTON GLOBE, 135 Morrissey Blv., Dorchester. Will McDonough (929-2856)

BOSTON HERALD-AMERICAN, 300 Harrison Avenue. Dick Dew (426-3000) John Czarnecki (426-3000)

LAWRENCE TRIBUNE, 100 Turnpike Dr., N. Andover. Rick Stewart (685-1000)

LOWELL SUN, 15 Kearney Square, Lowell.

George McGuane (455-5671) LYNN ITEM, 38 Exchange Street, Lynn. Red Hoffman (593-7700)

NEW BEDFORD TIMES, 555 Pleasant St., New Bedford. Don Harrington (997-7411)

PATRIOT LEDGER, 13 Temple Street, Quincy Ron Hobson (472-7000)

PAWTUCKET TIMES, 23 Exchange St., Pawtucket, R.I. Ted Mulcahey (401-733-4000)

PROVIDENCE JOURNAL (R.I.), 75 Fountain Street. Mike Madden (401-277-7340)

SALEM NEWS, 155 Washington Street. Bill Kipouras (744-0600)

SPRINGFIELD UNION-NEWS, 1860 Main Street. Carlo Imelio (413-787-5153)

Steve Kelly (413-787-5153)
WORCESTER GAZETTE, 20 Franklin Street.
Dick Cerasuolo (523-4385)

WORCESTER TELEGRAM, 20 Franklin Street. Al Whitmarsh (523-4385)

UNITED PRESS, 20 Ashburton Place, Boston. Gil Peters (227-4000)

RADIO / TELEVISION

WBZ (4), 1150 Soldiers Field Road, Boston. Len Berman (787-7019)

WBZ (1030) 1150 Soldiers Field Road, Boston. Gil Santos (787-7249) Bob Lobell (787-7249)

WCVB (5), TV Place, Needham. Don Gillis (449-0400)

WEEI (590) 4450 Prudential Tower, Boston. John Carlson (262-8516)

WHDH (850) 441 Stuart St., Boston. Dan Davis (247-0850)

WJAR (10), 176 Weybosset Street, Providence. Chris Clark (401-751-5700)

WMEX (1510) 111 Broadway, Boston. Steve Fredericks (426-1700)


WNAC (7), 5 Government Center, Boston. Bob Gamere (742-9000)

WPRI (12), 25 Catamore Blvd., East Providence Bob McCreary (401-438-7200)

WTEV (6), TV Center, New Bedford. Mike Lyon (993-2651)

Notes

At every game, \$100 for each Patriots point scored will be donated to the Boys Clubs by Frito-Lay, Inc.



ALL-PROS ... Russ, Hog, Leon & Mike